

WEEK 5 at CLEVELAND BROWNS SUN. OCT. 9, 2022 | 10:00 AM PT



GAME RELEASE

714.540.7100 + chargers.com + @chargers



Josh.Rupprecht@chargers.nfl.com

Jennifer.Rojas@chargers.nfl.com

Jamaal.LaFrance@chargers.nfl.com

Brock.Anderson@chargers.nfl.com

Danny.Markino@chargers.nfl.com

Jordan.Colquitt@chargers.nfl.com 🔑 Leonie.Strehl@chargers.nfl.com

The Los Angeles Chargers stay on the road for the second-straight week, heading to Cleveland to play the Browns on Sun., Oct. 9. The teams kick off at 10:00 a.m. PT from FirstEnergy Stadium. Greg Gumbel, Adam Archuleta and AJ Ross have the call on CBS, while Matt "Money" Smith, Daniel Jeremiah and Shannon Farren will broadcast on the Chargers Radio Network airwaves on ALT FM-98.7. Adrian Garcia-Marquez and Francisco Pinto will present the game in Spanish on Que Buena FM 105.5/94.3.

Winners of 13 of the last 17 matchups with Cleveland, the Chargers hold an 18-9-1 advantage in the regular-season series against the Browns. Los Angeles won the last matchup in Cleveland in 2018, 38-14. The Bolts are also undefeated in all 13 matchups when scoring 25-plus points against the Browns.

Los Angeles is the home of the NFL's No. 1 passing offense, averaging 307.3 net vards per game. The Bolts are also are ranked seventh in the NFL in total offense (371.8 total net yards per game). Justin Herbert leads all NFL passers with 1,250 yards in 2022, adding nine touchdown passes for a 102.2 passer rating. Austin Ekeler punched in three scrimmage scores in Week 4, his fourth career game with at least three touchdowns. Khalil Mack ranks second in the AFC with five sacks on the season and Bryce Callahan has tied a career high with two interceptions on the year.

Cleveland's rushing attack is led by running back Nick Chubb, who paces the AFC with 459 rushing yards and five touchdowns. Quarterback Jacoby Brissett has connected with wide receiver Amari Cooper 20 times for 228 yards and a pair of touchdowns. The Browns defense is led by pass rushers Myles Garrett and Jadeveon Clowney, who have combined for 4.5 sacks on the season.

Los Angeles plays Weeks 6 and 7 at home before a Week 8 bye. The Bolts host Denver next week on Monday Night Football, with kickoff from SoFi Stadium slated for 5:15 p.m. PT on Mon., Oct. 17.

5.0 OLB Khalil Mack's 5.0 sacks in 2022 rank second in the AFC. Entering Week 5, his five sacks are already tied for the sixth-most through the first five games of a season in team history.

300 QB Justin Herbert looks to top 300 passing yards in his eighth-straight road game to tie for the longest streak in NFL history. He would also set the alltime record for the most 300-yard games by any player through their first three career seasons (20).

TELEVISION: CBS

Play-by-play: Greg Gumbel Analysts: Adam Archuleta Sideline: AJ Ross

NATIONAL RADIO: COMPASS

Play-by-play: Chris Carrino Analyst: Brian Baldinger

CHARGERS RADIO: ALT FM-98.7

Play-by-play: Matt "Money" Smith Analyst: Daniel Jeremiah Sideline: Shannon Farren

SPANISH RADIO:

QUE BUENA FM-105.5/94.3 Play-by-play: Adrian Garcia-Marquez Analyst: Francisco Pinto

CHARGERS MOBILE APP: Official team news, full game stats, live local Chargers games on the Chargers mobile app. For more details, visit Chargers.com/app.

*Geographic and device restrictions apply. Local & primetime games only. Data charges may apply.

REGULAR SEASON (2-2)

Wk	Date	Opponent	TV 1	'ime*/Res.
1	Sun., Sept. 11	LAS VEGAS	CBS	W, 24-19
2	Thurs., Sept. 15	at Kansas City	PRIME	L, 27-24
3	Sun., Sept. 25	JACKSONVILLE	CBS	L, 38-10
4	Sun., Oct. 2	at Houston	CBS	W, 34-24
5	Sun., Oct. 9	at Cleveland	CBS	10:00 a.m.
6	Mon., Oct. 17	DENVER	ESPN	5:15 p.m.
7	Sun., Oct. 23	SEATTLE	FOX	1:25 p.m.
8	_	BYE	_	_
9	Sun., Nov. 6	at Atlanta	FOX	10:00 a.m.
10	Sun., Nov. 13	at San Francisco	NBC	5:20 p.m.
11	Sun., Nov. 20	KANSAS CITY	CBS	1:25 p.m.
12	Sun., Nov. 27	at Arizona	CBS	1:05 p.m.
13	Sun., Dec. 4	at Las Vegas	CBS	1:25 p.m.
14	Sun., Dec. 11	MIAMI	CBS	1:05 p.m.
15	Sun., Dec. 18	TENNESSEE	CBS	1:25 p.m.
16	Mon., Dec. 26	at Indianapolis	ESPN	5:15 p.m.
17	Sun., Jan. 1	L.A. RAMS	NBC	5:20 p.m.
18	Jan. 7/Jan. 8	at Denver	TBD	TBD
			*AII	Times Pacific

HOME GAMES IN CAPS

Team	W	L	T	Pct.	PF	PA
Kansas City	3	1	0	.750	129	96
L.A. Chargers	2	2	0	.500	92	108
Denver	2	2	0	.500	66	68
Las Vegas	1	3	0	.250	96	100

Content Page	Content Page
The 2022 Schedule2	Austin Ekeler Notes 31
Browns Series History3	Mike Williams Notes 34
The Matchup4	Derwin James Jr. Notes 36
Connections 6	Khalil Mack Notes37
Don Coryell7	J.C. Jackson Notes 39
Tom Telesco 8	Other Player Notes 40
Brandon Staley11	Career Stats vs. Browns 41
Assistant Coaches 12	2022 Statistics
Team Notes	Game Summaries48
Uniform Records 16	Rosters & Transactions50
Justin Herbert Notes 17	Media Information 58
Keenan Allen Notes27	

BREAKING DOWN THE 2022 SCHEDULE

	DINLA	WING DOMN THE	COLC OUILDOLL
	SERIES BREAKDOWN	2022 RECORD	NOTES
RAIDERS	ALL-TIME: 57-66-2 HOME: 29-33-1 AWAY: 28-33-1 LAST: W, 24-19 — 2022 vs. Raiders	OVERALL: 1-3-0 HOME: 1-1-0 AWAY: 0-2-0 STANDING: 4th AFC West	The Chargers have won 13 of the past 19 home contests and 12 of the past 18 road games against the Raiders. The season opener at SoFi Stadium marks the team's earliest home contest against the Raiders since the two squared off in Week 2 of the 1980 season.
	ALL-TIME: 57-66-1 HOME: 31-29-1 AWAY: 26-37-0 LAST: L, 27-24 — 2022 at Chiefs	OVERALL: 3-1-0 HOME: 1-0-0 AWAY: 2-1-0 STANDING: 1st AFC West	Seven of the past 12 games in the series at Kansas City have been decided by seven or fewer points. The Bolts have a 2-2 record against the Chiefs in <i>Thursday Night Football</i> games. The Chargers have an all-time regular-season home record against Kansas City of 31-29-1.
	ALL-TIME: 9-4-0 HOME: 5-1-0 AWAY: 4-3-0 LAST: L, 38-10 — 2022 vs. Jaguars	OVERALL: 2-2-0 HOME: 1-0-0 AWAY: 1-2-0 STANDING: 1st AFC South	The Week 3 matchup marks the 13th regular-season meeting between the teams. The Bolts have won nine of the 12 previous matchups, including all five home games. Los Angeles recorded its first win at SoFi Stadium against the Jaguars in 2020, 39-29.
S	ALL-TIME: 6-3-0 HOME: 2-2-0 AWAY: 4-1-0 LAST: W, 34-24 — 2022 at Texans	OVERALL: 0-3-1 HOME: 0-1-1 AWAY: 0-2-0 STANDING: 4th AFC South	The Chargers sport a 5-3 record in the all-time series against Houston, with the teams squaring off at NRG Stadium for the second-straight season. Four of the last five contests in the series have been decided by one score or less.
	ALL-TIME: 18-9-1 HOME: 9-4-0 AWAY: 9-5-1 LAST: W, 47-42 — 2021 vs. Browns	OVERALL: 2-2-0 HOME: 1-1-0 AWAY: 1-1-0 STANDING: 1st AFC North	Winners of 13 of the last 17 matchups with Cleveland, the Chargers hold an 18-9-1 advantage in the regular-season series against the Browns. Los Angeles won the last matchup in Cleveland in 2018, 38-14. The Bolts are also undefeated in all 13 matchups when scoring 25-plus points against the Browns.
The second	ALL-TIME: 54-69-1 HOME: 36-26-0 AWAY: 18-43-1 LAST: W, 34-13 — 2021 vs. Broncos	OVERALL: 2-2-0 HOME: 2-0-0 AWAY: 0-2-0 STANDING: 3rd AFC West	The Bolts hold a 36-26 regular-season home record against Denver. Los Angeles won the 2021 home finale, 34-13, as Justin Herbert set the team's single-season passing touchdowns record. Nine of the last 12 matchups in the Mile High City have been decided by one score, including five of them by less than seven points.
	ALL-TIME: 25-26-0 HOME: 14-10-0 AWAY: 11-16-0 LAST: W, 25-17 — 2018 vs. Seahawks	OVERALL: 2-2-0 HOME: 1-1-0 AWAY: 1-1-0 STANDING: 4th NFC West	The Chargers have won three of the last four games against the former division foe, including a 25-17 victory in Seattle in 2018. The Seahawks have a 26-25 advantage in the all-time series. Neither team has won a matchup in the series by double digits since 1998.
	ALL-TIME: 3-8-0 HOME: 1-6-0 AWAY: 2-2-0 LAST: W, 20-17 — 2020 vs. Falcons	OVERALL: 2-2-0 HOME: 1-1-0 AWAY: 1-1-0 STANDING: 2nd NFC South	The matchup will mark just the 12th meeting in series history, with the Bolts having won each of the past two matchups by three points, including a 2016 overtime win over the eventual NFC Champions. Games between the teams have been close as eight of the 11 games in series history were decided by one score.
Ş	ALL-TIME: 8-6-0 HOME: 5-3-0 AWAY: 3-3-0 LAST: W, 29-27 — 2018 vs. 49ers	OVERALL: 2-2-0 HOME: 2-0-0 AWAY: 0-2-0 STANDING: 1st NFC West	In seven of 14 games against the 49ers, the Chargers have posted 20-plus points, including the last five (all victories). Los Angeles has come away victorious in the last two contests at San Francisco. The Week 10 matchup will mark the first time ever the Bolts and 49ers play on Sunday Night Football.
	ALL-TIME: 10-4-0 HOME: 7-1-0 AWAY: 3-3-0 LAST: W, 45-10 — 2018 vs. Cardinals	OVERALL: 2-2-0 HOME: 0-2-0 AWAY: 2-0-0 STANDING: 3rd NFC West	The Chargers hold a 10-4 (.714) all-time advantage against Arizona. Los Angeles has won four of the last five games, including a 45-10 victory in 2018, where Philip Rivers started the game by setting an NFL record with 25 consecutive completions.
	ALL-TIME: 14-17-0 HOME: 10-8-0 AWAY: 4-9-0 LAST: L, 29-21 – 2020 vs. Dolphins	OVERALL: 3-1-0 HOME: 2-0-0 AWAY: 1-1-0 STANDING: 1st AFC East	Los Angeles topped the Dolphins last in 2019 as running back Austin Ekeler scored a pair of touchdowns (one rushing, one receiving) and the defense totaled five sacks on the day. Los Angeles has a 10-1 record in the series when scoring at least 25 points.
	ALL-TIME: 27-15-1 HOME: 18-3-1 AWAY: 9-12-0 LAST: L, 23-20 — 2019 at Titans	OVERALL: 2-2-0 HOME: 1-1-0 AWAY: 1-1-0 STANDING: 2nd AFC South	The Chargers are 27-15-1 (.643) against the former AFL West rival. Los Angeles has won 10 of the past 12 games overall, including seven straight as the home team. In the seven-straight home wins, the Bolts average 32.9 points and 406.4 net yards per game.
U	ALL-TIME: 17-10-0 HOME: 6-6-0 AWAY: 11-4-0 LAST: W, 30-24 (OT) — 2019 vs. Colts	OVERALL: 1-2-1 HOME: 1-1-0 AWAY: 0-1-1 STANDING: 3rd AFC South	For the first time since 2016, Los Angeles heads to Indianapolis, where the Bolts have an 11-4 regular-season record. The Chargers have won five of the last seven matchups. The two teams have also met twice on <i>Monday Night Football</i> , with the Chargers holding a 2-0 advantage.
	ALL-TIME: 5-7-0 HOME: 3-1-0 AWAY: 2-6-0 LAST-1 35-23 — 2021 at Pams	OVERALL: 2-2-0 HOME: 1-1-0 AWAY: 1-1-0 STANDING: 2nd NEC West	The Chargers have won three-straight home games against the Rams. The teams have split the last four matchups overall and the Bolts have a 5-7 record in the all-time series. The Sunday night bout will be the first-ever prime-time matchup between the teams.

LAST: L, 35-23 — 2021 at Rams | **STANDING:** 2nd NFC West

prime-time matchup between the teams.

CHARGERS-BROWNS SERIES HISTORY

SERIES BREAKDOWN

All-Time Series Record	18-9-1 (.661)
Regular Season Series Record	18-9-1 (.661)
Chargers All-Time at Browns	9-5-1 (.633)
Current Streak	W, Three (3) games
Last Meeting Oct. 10), 2021 vs. Cle. – W, 47-42
Longest Chargers Win StreakF	our (4) games (2003-09)
Longest Browns Win Streak T	hree (3) games (1983-86)
Head Coach Brandon Staley vs. Brown	s 1-0 (1.000)
Staley All-Time vs. Browns*	2-0 (1.000)
Most Career GP vs. Browns	G Matt Feiler (6)
*(Including years as assistant coach)	

TEAM SUPERLATIVES AGAINST BROWNS

Most Points Scored
Fewest Points Allowed
Average Points Scored
Average Points Allowed
Most Points (Combined) 89 — Oct. 10, 2021 vs. Cle.
Fewest Points (Combined) 13 — Oct. 28, 2012 at Cle.
Largest Margin of Victory 30 — Sept. 7, 1981 at Cle.
Most Total Net Yards
Fewest Total Net Yards Allowed 257 — Dec. 19, 2004 at Cle.
Most First Downs
Fewest First Downs Allowed 11 — Dec. 19, 2004 at Cle.
Most Net Passing Yards
Fewest Net Passing Yards Allowed66 — Oct. 28, 1973 at Cle.
Most Rushing Yards
Fewest Rushing Yards Allowed 26 — Dec. 3, 1995 vs. Cle.
Most Takeaways
Fewest Giveaways

MOST RECENT SINGLE-GAME HIGHS

Category	Date	Орр.	Player	No.
Completions	Oct. 20, 1991	vs. Cle.	J.Friesz	33
Comp. Pct.*	Dec. 5, 1982	at Cle.	D.Fouts	78.3
Passing Yards	Oct. 10, 2021	vs. Cle.	J.Herbert	398
Passing TDs	Oct. 10, 2021	vs. Cle.	J.Herbert	4
Passer Rating*	Sept. 7, 1981	at Cle.	D.Fouts	157.1
Rushing Yards	Oct. 19, 2003	at Cle.	L.Tomlinson	200
Rushing TDs	Oct. 14, 2018	at Cle.	M.Gordon III	3
Receptions	Dec. 3, 2017	vs. Cle.	K.Allen	10
Receiving Yards	Sept. 7, 1981	at Cle.	C.Joiner	191
Receiving TDs	Oct. 10, 2021	vs. Cle.	M.Williams	2
Scrim. Yards	Oct. 19, 2003	at Cle.	L.Tomlinson	221
Scrim. TDs	Oct. 14, 2018	at Cle.	M.Gordon III	3
Tackles	Oct. 10, 2021	vs. Cle.	D.James Jr.	16
Sacks	Dec. 5, 1999	vs. Cle.	R.Johnson	3.0
Interceptions	Oct. 14, 2018	at Cle.	D.King	2
FGs Made	Dec. 3, 2017	vs. Cle.	T.Coons	4
Net Punt Avg.**	Oct. 10, 2021	vs. Cle.	T.Long	53.0
		*/	lin. 20 Pass Atte	empts
		*	*Min. Three (3)	Punts

ALL-TIME GAMES AGAINST BROWNS

Date	Opponent	Result	Venue
Nov. 1, 1970	at Cleveland	. W, 27-10 Cleveland M	unicipal Stad.
Nov. 13, 1972	vs. Cleveland	. L, 21-17 San Di	iego Stadium
Oct. 28, 1973	at Cleveland	T, 16-16 Cleveland Mu	unicipal Stad.
Nov. 3, 1974	vs. Cleveland	. W, 36-35San Di	iego Stadium
Oct. 24, 1976	at Cleveland	L, 21-17 Cleveland Mu	unicipal Stad.
Dec. 4, 1977	vs. Cleveland	. W, 37-14 San Di	iego Stadium
Sept. 7, 1981	at Cleveland	W, 44-14 Cleveland M	unicipal Stad.
Dec. 5, 1982	at Cleveland	W, 30-13 Cleveland M	unicipal Stad.
Sept. 25, 1983.	vs. Cleveland	L, 30-24 (OT) Jack Mu	urphy Stadium
Sept. 29, 1985.	vs. Cleveland	. L, 21-7 Jack Mui	phy Stadium
Dec. 21, 1986	at Cleveland	L, 47-17 Cleveland Mu	unicipal Stad.
Nov. 1, 1987	vs. Cleveland	W, 27-24 (OT) Jack Mu	urphy Stadium
Sept. 23, 1990.	at Cleveland	W, 24-14 Cleveland M	unicipal Stad.
Oct. 20, 1991	vs. Cleveland	L, 30-24 (OT) Jack Mu	urphy Stadium
Nov. 15, 1992	at Cleveland	W, 14-13 Cleveland M	unicipal Stad.
Dec. 3, 1995	vs. Cleveland	. W, 31-13 Jack Mui	phy Stadium
Dec. 5, 1999	vs. Cleveland	. W, 23-10 Qualco	mm Stadium
Oct. 7, 2001	at Cleveland	L, 20-16 Cleveland Bro	owns Stadium
Oct. 19, 2003	at Cleveland	W, 26-20Cleveland Br	owns Stadium
Dec. 19, 2004.	at Cleveland	W, 21-0 Cleveland Bro	owns Stadium
Nov. 5, 2006	vs. Cleveland	. W, 32-25 Qualco	mm Stadium
Dec. 6, 2009	at Cleveland	W, 30-23Cleveland Br	owns Stadium
Oct. 28, 2012	at Cleveland	L, 7-6Cleveland Bro	wns Stadium
Oct. 4, 2015	vs. Cleveland	. W, 30-27 Qualco	mm Stadium
Dec. 24, 2016	at Cleveland	L, 20-17 FirstEnd	ergy Stadium
Dec. 3, 2017	vs. Cleveland	. W, 19-10 Stu	bHub Center
Oct. 14, 2018	at Cleveland	W, 38-14 FirstEnd	ergy Stadium
Oct. 10, 2021	vs. Cleveland	W, 47-42	SoFi Stadium

Did not play from 1996-98 after relocation to Baltimore, but rejoined as an expansion franchise in 1999

THE MATCHUP

AT THE HELM



BRANDON STALEY

Chargers Head Coach

Overall Record:	11-10 (.524)
Reg. Season Record:	11-10 (.524)
Postseason Record:	0-0 (.000)
Record vs. Texans:	0-1 (.000)
Road Record (Reg.):	5-5 (.500)

Hometown: Perry, Ohio College: Dayton ('04) / Mercyhurst ('05)

Brandon Staley was named the 17th head coach in franchise history on Jan. 17, 2021. In his first season at the helm, Staley helped further develop QB Justin Herbert, who went on to set the NFL record for most passing yards (9,350), passing touchdowns (69) and pass completions (839) by any quarterback in their first two seasons, becoming the first 5,000-yard passer in team history and setting the franchise's single-season passing touchdowns record (38).

Staley served as the defensive coordinator in 2020 for the Los Angeles Rams after spending three seasons as the outside linebackers coach for Denver (2019) and Chicago (2017-18). As one of the most progressive defensive minds in football, Staley overhauled a Rams defense to become the best defense in football in 2020. The unit ranked No. 1 in total defense, passing defense and scoring defense while finishing as the third-best rushing defense.

Prior to coaching in the NFL, Staley spent three seasons (2013, '15-16) at John Carroll as defensive coordinator/secondary coach and the 2014 season as defensive coordinator/linebackers at James Madison. In his final season as a collegiate coach, Staley earned National Coordinator of the Year honors for Division III by leading his unit to rank third in the nation in total defense (218.0 ypg) and fourth in scoring defense (12.6 ppg).

Staley played quarterback at the University of Dayton, serving as a team captain and was a two-year starter. The Flyers posted a 16-5 record with Staley starting under center from 2003-04. Following his time at Dayton, Staley played one season with his twin brother, Jason, at Mercyhurst College, playing there in 2005. A native of Perry, Ohio, Staley and his wife, Amy, have three sons — Colin, Will and Grant.



KEVIN STEFANSKI

Browns Head Coach

Overall Record:	22-17 (.564)
Reg. Season Record:	21-16 (.568)
Postseason Record:	1-1 (.500)
Record vs. Chargers:	0-1 (.000)
Home Record (Reg.):	13-6 (.684)

Hometown: Philadelphia, Pa. College: Penn ('04)

Kevin Stefanski was named the 18th full-time head coach in Cleveland Browns history on January 13, 2020. He spent the previous 14 seasons with the Minnesota Vikings, where he moved up the coaching ladder from assistant to the head coach to offensive coordinator.

In his first season with the Browns, Stefanski led the team to their first playoff appearance since 2002 and first playoff victory in 26 years. He notched the most wins (11) by a first-year Browns head coach since Hall of Famer Paul Brown had 12 in the team's inaugural season in 1946. Stefanski was named NFL Coach of the Year following the 2020 season.

A team captain as a senior in 2003, Stefanski was part of one of the most successful stretches in the history of the Penn Quaker football program. The team won three lvy League titles (2000, 2002 and 2003), and went 10-0 in 2003 to become the first undefeated Penn team in a decade. During Stefanski's tenure, the squad posted a 42-7 overall record and a 32-3 mark in lvy League play and he was twice honored as an Honorable Mention All-lvy choice in 2002 and 2004.

Stefanski earned a bachelor's degree in communications from Pennsylvania and attended St. Joseph's Prep in Philadelphia. Stefanski's father, Ed, was a basketball standout at Penn and works in the front office of the Detroit Pistons. Stefanski and wife, Michelle, have a daughter and two sons.

2022 TEAM RANKINGS





2-2 T-2nd (AFC West) 2-2 T-1st (AFC North)

OFFENSE (NFL RANK)

23.0 (12th)Points Per Game26.3 (T-6th)
371.8 (7th) Net Yds. Per Game 348.8 (T-4th)
64.5 (32nd) Net Rushing Yds. Per Game187.3 (2nd)
307.3 (1st) Net Passing Yds. Per Game 197.5 (25th)
5.63 (12th) Scrimmage Yds. Per Play5.48 (14th)
2/109 Opp. Interceptions/Return Yds 2/14
4/-21 (1st)
4/2
40.7% (11th) Third Down Pct
56.3% (T-15th)Red Zone TD Pct56.3% (T-15th)
29:50 (17th) Time of Possession Avg
4 (T-5th)

DEFENSE (NFL RANK)

27.0 (30th) Points Per Game23.8 (19th)
349.5 (20th) Net Yds. Per Game 326.0 (9th)
109.8 (T-14th) Net Rushing Yds. Per Game 113.3 (17th)
239.8 (17th) Net Passing Yds. Per Game 212.8 (13th)
5.87 (23rd) Scrimmage Yds. Per Play 5.74 (20th)
5/61
11/-79 (T-6th)
4/0
42.0% (T-21st) Third Down Pct 36.4% (13th)
53.3% (15th)
5 (20th)4 (T-21st)

+1 (T-8th) +1 (T-8th)

SPECIAL TEAMS (NFL RANK)

44.4 (31st) Punts-Avg. Yds. (Gross)46.0 (20th)
42.4 (15th) Punts-Avg. Yds. (Net) 40.4 (25th)
9.4 (13th)Punt Returns-Avg. Per 5.5 (26th)
4.0 (T-3rd)Punt Returns-Avg. Per Allowed 14.7 (31st)
18.6 (25th) Kickoff Returns-Avg. Per 22.4 (T-14th)
24.0 (T-24th) Kickoff Returns-Avg. Per Allowed 21.3 (T-16th)
5/6 (T-18th)Field Goals Made/Attempted 8/8 (T-1st)

PENALTIES (NFL RANK)

21/161 (T-8th) Penalties Against/Yds. . . . 26/184 (T-23rd)

WITHIN STRIKING DISTANCE

WR Keenan Allen

- Needs a catch to extend his catch streak to 50 straight games

- Needs 16 receiving yards to be the sixth player to total 6,000 receiving yards since the start of the 2017 season.

 Needs two touchdown catches to reach 50 for his career.

 Needs 139 receiving yards on third down to be the first player to haul in 3,000 third-down receiving yards since he entered the NFL in 2013.

CB Bryce Callahan

Needs an interception for his third of the year to set a single-season career high.

WR DeAndre Carter

Needs a touchdown catch to reach five for his career, which would be the most ever by a player from Sacramento State.

RB Austin Ekeler

- Needs a rushing touchdown and receiving touchdown for his eighth career game with a touchdown run and catch, breaking a tie with Hall of Famer LaDainian Tomlinson for the most by a player in franchise history.
- Needs two touchdowns to reach 50 for his career.

TE Gerald Everett

Needs two receiving touchdowns to reach four on the year and tie a single-season career high.

QB Justin Herbert

- Needs 50 completions to reach 1,000 for his career. He would be the fastest (38 games) and second-youngest (24 years, 213 days) to do so in NFL history.

 Needs 300 passing yards to register his 20th career 300-yard game to set the all-time record for 300-yard passing performances through the first three seasons of a career.

 A 300-yard performance would be his eighth-consecutive road game to eclipse that mark, tying for the longest streak of road games with 300-plus passing yards in NFL history (Rich Gannon).

 Needs one passing touchdown to extend his streak of games with a touchdown pass to 26 consecutive.

 Needs two touchdown passes to reach 80 for his career and become the fourth quarterback in history to do so within the first 40 games of a career (Patrick Mahomes, Dan Marino and Kurt Warner). Sunday would mark Herbert's 37th career game. Needs three touchdowns to record his 16th career game with

- Needs three touchdowns to record his 16th career game with three-plus passing scores to move into sole possession of the
 - A three-plassing touchdown performance with zero interceptions would mark his 10th game of three-plus passing scores and no picks, good for the most in NFL history through a player's first three career seasons.

CB J.C. Jackson

Needs three defensive takeaways to reach 30 for his career. His 27 career takeaways are the most by any NFL defender since he entered the league in 2018.

S Derwin James Jr.

Needs 13 tackles to reach 300 for his career.

OLB Khalil Mack

- Needs 2.5 sacks to tie for the most sacks in history by a Charger through the first five games of a single season (DE Melvin Ingram III in 2017).
- Needs one strip-sack to reach 20 for his career and become just the second defender since he entered the NFL in 2014 to reach that mark.

CB Asante Samuel Jr.

Needs five passes defensed to become the fifth Charger in history to register 20 pass breakups in the first two seasons of a career.

WR Mike Williams

- Needs 100 receiving yards to register his fifth-consecutive road game eclipsing that mark to match the longest streak in history by an AFC Player (Chad Johnson).

 Needs two touchdown catches to reach 30 for his career.

2022 INDIVIDUAL LEADERS





2-2 T-2nd (AFC West)

2-2 T-1st (AFC North)

PASSING	YARDS
Herbert1,250	Brissett
RUSHING	YARDS
Ekeler140	Chubb 459
Michel 58	Hunt200
Kelley55	Brissett 80
RECEIVING	S YARDS
Williams258	Cooper
Everett211	Njoku
Ekeler 188	Peoples-Jones
Carter 166	Bryant 81
POINTS S	CORED
Hopkins26	York33
Ekeler 18	Chubb
Three Tied 12	Two Tied 12
INTERCEI	PTIONS
Callahan 2	Delpit
Three Tied1	Ward
SAC	KS
Mack 5.0	Garrett 3.0
Bosa1.5	Clowney 1.5
Fox1.5	Two Tied 1.0
TACKLES	(SOLO)
Tranquill	Johnson III 23 (23)
James Jr 30 (19)	Owusu-Koramoah21 (19)
Samuel Jr 16 (14)	Delpit 19 (15)
Murray Jr 16 (9)	Phillips 19 (11)
KICKOFF RETU	JRNS (AVG.)
Carter 8 (19.0)	Ford 6 (24.2)
Kelley1 (15.0)	Bell 1 (12.0)
PUNT RETURN	S (AVG.); FC
Cartor 5 (9.4): 4	Folton 7 (6 0): 1

Carter 5 (9.4); 4	Felton 7	(6.0	");	l
-------------------	----------	------	-----	---

FIELD GOALS

Hopkins 5/6 (83.3%) York.........8/8 (100.0%)

PUNTS (GROSS/NET AVG.)

Bojorquez... 15 (46.0/40.4)

CHARGERS-BROWNS CONNECTIONS

COLLEGE CONNECTIONS

		ELLOE COMMEDITIONS	
6	LAC	RB Sony Michel	2014-17
	LAC	OL Jamaree Salyer	2018-21
	CLE	RB Nick Chubb	2014-17
	CLE	S Richard LeCounte III	2017-20
种	LAC LAC CLE CLE	LB Drue Tranquill DL Jerry Tillery S Alohi Gilman LB Jeremiah Owusu-Koramoah DE Isaac Rochell	2014-18 2015-18 2017-19 2017-20 2013-16
A	LAC LAC CLE CLE CLE	P JK Scott Derrick Ansley 2010- (Secondary) Isaac Shewmaker (Def. Quality Control) WR Amari Cooper S Ronnie Harrison Jr. T Jedrick Wills	2014-17 11, '16-17 2016-19 2012-14 2015-17 2016-18
Ucla	LAC LAC LAC	RB Joshua Kelley DL Otito Ogbonnia Tom Donatell (Asst. Secondary) RB Demetric Felton	2018-19 2018-21 2015-16 2016-20
LSU	LAC	C/G Will Clapp	2014-17
	CLE	S Grant Delpit	2017-19
	CLE	LB Jacob Phillips	2017-19
	CLE	C Ethan Pocic	2013-16
	CLE	Jonathan Decoster (Off. Asst.)	2017-19
O	LAC	QB Justin Herbert	2016-19
	CLE	CB Thomas Graham Jr.	2017-19
Ð	LAC	LB Kenneth Murray Jr.	2017-19
	CLE	DE Isaiah Thomas	2017-21
DHIDSTATE	LAC	Chandler Whitmer (Off. G	<u>(C) 2019</u>
	CLE	DT Tommy Togiai	2018-20
10EDQ	LAC	T Storm Norton	2012-16
	CLE	RB Kareem Hunt	2013-16
<u> </u>	LAC	LB Amen Ogbongbemiga CB A.J. Green	2016-20 2016-19
5	LAC	FB Zander Horvath	2018-21
	CLE	WR David Bell	2019-21
Y	LAC	CB Michael Davis	2013-16
	CLE	LB Sione Takitaki	2014-18
N	LAC CLE	Cody Cejda (Spec. Asst. to Head Co	2009-20 bach) 2018-20
M	LAC	CB J.C. Jackson	2016-17
	LAC	Chris Beatty (WRs)	2016-18
	CLE	G Michael Dunn	2012-16
X	LAC	Joe Lombardi (Off. Coord	d.) 1999
	CLE	Mike Priefer (ST Coord.)	1999
NOSUS.	LAC	QB Easton Stick	2014-18
	LAC	LB Derrek Tuszka	2015-19
	CLE	T Joe Haeg	2011-15

NOTEWORTHY RONDS

Chargers **Head Coach Brandon Staley** is a native of Perry, Ohio, in neighboring Lake County. Prior to accepting his first NFL coaching position in 2017, **Staley** served as the Defensive Coordinator at John Carroll University (2013, '15-16), located in nearby University Heights, which is also the alma mater of **General Manager Tom Telesco** ('95) and **Pass Game Specialist Tom Arth** ('03).

Browns Executive Vice President, Football Operations & General Manager Andrew Berry entered the NFL in 2009 as a scouting assistant under Telesco with the Colts.

Bolts Senior Director of College Scouting Kevin Kelly (2001-08), Area Scout Donovan Beidelschies (2005-12), Area Scout Patrick Ryan (2012) and Scouting Assistant Jaylen Bannerman-Oden (2020) have prior experience contributing to Cleveland's personnel staff.

Cleveland **DE Isaac Rochell** (2017-20) **Senior Executive Advisor to the GM Jimmy Raye III** (1996-2012) and **Director, Strength & Conditioning Larry Jackson** (2017) have spent time within the Chargers organization.

Los Angeles C Corey Linsley (Boardman), T Storm Norton (Toledo), Pass Game Specialist Tom Arth (Cleveland) and Tight Ends Coach Kevin Koger (Toledo) are Ohio natives, while Cleveland G Joel Bitonio (Long Beach) and P Corey Bojorquez (Bellflower) hail from L.A. County.

Browns **S John Johnson III** played a major role in **Staley**'s top-ranked Rams defense in 2020, which finished ranked No. 1 in the NFL in total defense, passing defense and scoring defense.

Browns Special Teams Coordinator Mike Priefer's father, Chuck Priefer, served as the special teams coordiator for the Chargers from 1992 to 1996.

PRO CONNECTIONS

T Storm Norton (2017-18) Special Teams Coordinator Ryan Ficken (2007-21) Head Coach Kevin Stefanski (2006-19)

QB Kellen Mond (2021)

Defensive Coordinator Joe Woods (2006-13)

Sr. Offensive Asst. Kevin Rogers (2006-10)

QBs Coach Drew Petzing (2014-19)
Pass Game Coordinator/DBs Coach Jeff Howard (2013-19)
Special Teams Coordinator Mike Priefer (2011-18)
Asst. Special Teams Stephen Bravo-Brown (2018)
Pass Game Coord./WRs Coach Chad O'Shea (2006-08)
Assistant DBs Coach Brandon Lynch (2013)

Assistant DBs Coach Brandon Lynch (2013) Strength and Conditioning Asst. Evan Marcus (2014-15)

Head Coach Brandon Staley (2019)
CB Bryce Callahan (2019-21)
Def. Coord. Renaldo Hill (2009-10, '19-20)
Dir. of Sports Perf. Anthony Lomando (2012-20)
Run Game Coord./DL Coach Jay Rodgers (2009-14)
Asst. Special Teams Coach Chris Gould (2015-21)
Offensive Assistant Mike Hiestand (2019-21)

Defensive Coordinator Joe Woods (2015-18) Special Teams Coord. Mike Priefer (2009-10) TEs Coach T.C. McCartney (2019)

Head Coach Brandon Staley (2020) TE Gerald Everett (2017-20) DL Morgan Fox (2016-20) DL Sebastian Joseph-Day (2018-21) LB Troy Reeder (2019-21)



S John Johnson III (2017-20)

G Matt Feiler (2015-20) LB Derrek Tuszka (2021) Asst. OL Coach Shaun Sarrett (2012-20)



T Chris Hubbard (2013-17) QB Joshua Dobbs (2017-18, '20-21) T Joe Haeg (2021)

C Corey Linsley (2014-20) TE Richard Rodgers (2014-17)



Offensive Coordinator Alex Van Pelt (2012-17)

TE Gerald Everett (2021) Asst. Secondary Coach Tom Donatell (2017-20)



DE Jadeveon Clowney (2019) C Ethan Pocic (2017-21)

LBs Coach Michael Wilhoite (2012-16)
Pass Game Coord./
QBs Coach Shane Day (2007-09, '19-20)



Defensive Coordinator Joe Woods (2019) DL Coach Chris Kiffin (2018-19) LBs Coach Jason Tarver (2001-10, '15-17) TEs Coach T.C. McCartney (2015, '17-18)

OLB Khalil Mack (2014-17)



WR Amari Cooper (2015-18) Defensive Coordinator Joe Woods (2014) LBs Coach Jason Tarver (2012-14)

Underlined indicates coaching or administrative roles.


Italicized indicates coaches who were players at the time.

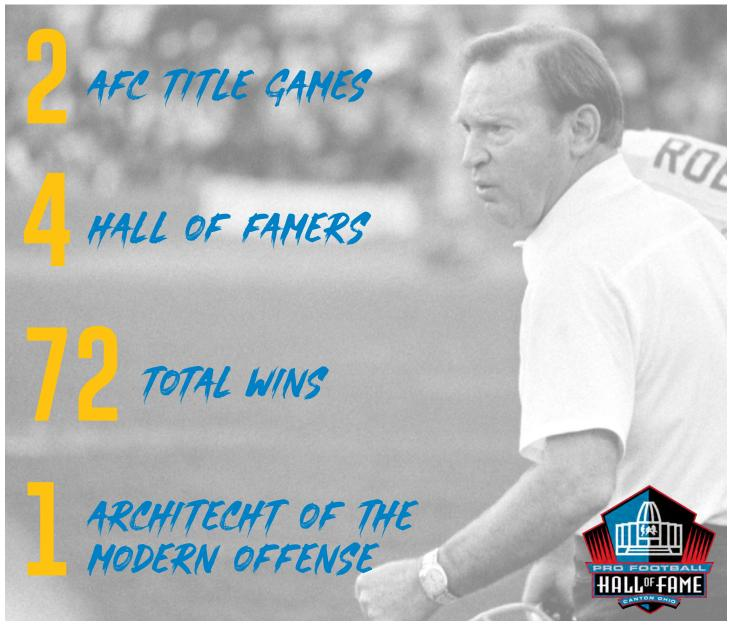
DON CORYELL

Pro Football Hall of Fame Contributor Candidate

In August, legendary Chargers Coach Don Coryell was named the sole contributory candidate for the 2023 Pro Football Hall of Fame Class. If he receives at least 80 percent approval from the 49-person Selection Committee in January, he will be enshrined as a Pro Football Hall of Famer as a member of the Class of 2023.

Coryell revolutionized offensive football in his nine seasons (1978-86) coaching the Chargers, setting the course for the future of prolific passing attacks. He led the team to 72 total wins (69 in the regular season, three in the postseason) and four playoff seasons, including a pair of AFC Championship Game appearances. With the Chargers, he coached four players that went on to be named to the Pro Football Hall of Fame: QB Dan Fouts, DE Fred Dean, WR Charlie Joiner and TE Kellen Winslow.





TOM TELESCO

TELESCO'S DRAFT HISTORY

Chargers **General Manager Tom Telesco** has drafted 69 players since joining the team in 2013. Those draft picks have combined to play 2,202 games and make 1,195 starts in the regular season (43 games played with 26 starts in the postseason) for the Bolts.

2022 CHARGERS DRAFT SELECTIONS

			Reg. Season		Postseasor	
Pos.	Player	Drafted	GP	GS	GP	GS
G	Zion Johnson	1-17	4	4	0	0
S	JT Woods	3-79	2	0	0	0
RB	Isaiah Spiller	4-123	0	0	0	0
DL	Otito Ogbonnia	5-160	3	0	0	0
OL	Jamaree Salyer	6-195	4	1	0	0
DB	Ja'Sir Taylor	6-214	4	0	0	0
DB	Deane Leonard	7-236	4	0	0	0
FB	Zander Horvath	7-260	4	0	0	0
Tota	s		25	5	0	0

2021 CHARGERS DRAFT SELECTIONS

			Reg. S	eason	Postseason	
Pos.	Player	Drafted	GP	GS	GP	GS
Т	Rashawn Slater	1-13	19	19	0	0
CB	Asante Samuel Jr.	2-47	16	16	0	0
WR	Joshua Palmer	3-77	21	9	0	0
TE	Tre' McKitty	3-97	15	5	0	0
OLB	Chris Rumph II	4-118	20	0	0	0
G/T	Brenden Jaimes	5-159	10	0	0	0
LB	Nick Niemann	6-185	21	0	0	0
RB	Larry Rountree III	6-198	12	0	0	0
DB	Mark Webb Jr.	7-241	7	0	0	0
Tota	s		141	49	0	0

2020 CHARGERS DRAFT SELECTIONS

			Reg. S	eason	Posts	eason
Pos.	Player	Drafted	GP	GS	GP	GS
QB	Justin Herbert	1-6	36	36	0	0
LB	Kenneth Murray Jr.	1-23	31	26	0	0
RB	Joshua Kelley	4-112	28	0	0	0
WR	Joe Reed	5-151	11	0	0	0
S	Alohi Gilman	6-186	30	4	0	0
WR	KJ Hill Jr.	7-220	21	0	0	0
Tota	ls		157	66	0	0

2019 CHARGERS DRAFT SELECTIONS

			Reg. S	eason	Postseason	
Pos.	Player	Drafted	GP	GS	GP	GS
DL	Jerry Tillery	1-28	51	29	0	0
S	Nasir Adderley	2-60	38	33	0	0
T	Trey Pipkins III	3-91	42	14	0	0
LB	Drue Tranquill	4-130	34	14	0	0
QB	Easton Stick	5-166	1	0	0	0
OLB	Emeke Egbule	6-200	32	0	0	0
DL	Cortez Broughton	7-242	11	0	0	0
Tota	ls		209	90	0	0



2018 CHARGERS DRAFT SELECTIONS

			Reg. S	season	Posts	eason
Pos.	Player	Drafted	GP	GS	GP	GS
S	Derwin James Jr.	1-17	40	40	2	2
OLB	Uchenna Nwosu	2-48	62	25	2	0
DL	Justin Jones	3-84	51	35	2	2
LB	Kyzir White	4-119	47	37	0	0
C/G	Scott Quessenberry	5-155	63	10	2	0
WR	Dylan Cantrell	6-191	0	0	0	0
RB	Justin Jackson	7-251	43	6	2	0
Tota	s		306	153	10	4

2017 CHARGERS DRAFT SELECTIONS

			Reg. S	Season	Posts	eason
Pos.	Player	Drafted	GP	GS	GP	GS
WR	Mike Williams	1-7	76	51	2	2
G	Forrest Lamp	2-38	25	18	0	0
C/G	Dan Feeney	3-71	63	57	2	2
S	Rayshawn Jenkins	4-113	61	32	2	2
DB	Desmond King II	5-151	53	23	2	2
Т	Sam Tevi	6-190	58	44	2	2
DE	Isaac Rochell	7-225	51	9	2	0
Tota	ls		386	234	12	10

2016 CHARGERS DRAFT SELECTIONS

			Reg. S	Season	Posts	eason
Pos.	Player	Drafted	GP	GS	GP	GS
OLB	Joey Bosa	1-3	82	77	2	2
TE	Hunter Henry	2-35	55	49	1	1
С	Max Tuerk	3-66	0	0	0	0
LB	Joshua Perry	4-102	15	1	0	0
LB	Jatavis Brown	5-175	56	23	0	0
Р	Drew Kaser	6-179	36	0	0	0
FB	Derek Watt	6-198	64	13	2	0
G	Donavon Clark	7-224	0	0	0	0
Tota	S		308	163	5	3

TOM TELESCO



TELESCO'S DRAFT HISTORY

2015 CHARGERS DRAFT SELECTIONS

			Reg. S	eason	Posts	eason
Pos.	Player	Drafted	GP	GS	GP	GS
RB	Melvin Gordon III	1-15	67	63	2	2
LB	Denzel Perryman	2-48	69	51	0	0
CB	Craig Mager	3-83	24	10	0	0
LB	Kyle Emanuel	5-153	63	32	2	0
DE	Darius Philon	6-192	54	19	2	0
Tota	ls		277	175	6	2

2014 CHARGERS DRAFT SELECTIONS

			Keg. 5	eason	Posts	eason
Pos.	Player	Drafted	GP	GS	GP	GS
СВ	Jason Verrett	1-25	25	21	0	0
LB	Jeremiah Attaochu	2-50	38	13	0	0
G	Chris Watt	3-89	17	8	0	0
DT	Ryan Carrethers	5-165	24	3	0	0
RB	Marion Grice	6-201	0	0	0	0
WR	Tevin Reese	7-240	0	0	0	0
Total	S		104	45	0	0

2013 CHARGERS DRAFT SELECTIONS

			Reg. S	season	Posts	eason
Pos.	Player	Drafted	GP	GS	GP	GS
Τ	D.J. Fluker	1-11	59	59	2	2
LB	Manti Te'o	2-38	38	34	2	2
WR	Keenan Allen	3-76	117	112	4	3
CB	Steve Williams	5-145	31	4	0	0
LB	Tourek Williams	6-179	44	6	2	0
QB	Brad Sorensen	7-221	0	0	0	0
Total	s		289	215	10	7

Current Chargers are bolded in Powder Blue

TELESCO'S PRO BOWLERS

Throughout his tenure with the Chargers, **Tom Telesco** has acquired or extended 14 players that went on to earn Pro Bowl nods, including seven players that were acquired via draft pick.

Year Acq.	BOWLERS ACQUIRED C Player	How Acq.	Pro Bowls
2013	WR Keenan Allen	Drafted (3-76)	5
2014	S Adrian Phillips	UDFA	1
	CB Jason Verrett	Drafted (1-25)	1
2015	RB Melvin Gordon III	Drafted (1-15)	2
	QB Philip Rivers	Extension	3
2016	DE/OLB Joey Bosa	Drafted (1-3)	4
	CB Casey Hayward Jr.	UFA (G.B.)	2
2017	DE Melvin Ingram III	Extension	3
	T Russell Okung	UFA (Den.)	1
2018	S Derwin James Jr.	Drafted (1-17)	2
	C Mike Pouncey	FA	1
2020	QB Justin Herbert	Drafted (1-6)	1
2021	C Corey Linsley	UFA (G.B.)	1
	T Rashawn Slater	Drafted (1-13)	1
Totals	14 Players	28	Pro Bowls

ROOKIE RECOGNITION

7 Drafted Players

16 Pro Bowls

Since joining the Bolts in 2013, **Tom Telesco** has drafted players that received recognition for their play — notably 2016 NFL Defensive Rookie of the Year **Joey Bosa** and 2020 NFL Offensive Rookie of the Year **Justin Herbert**.

Bosa twice earned NFL Defensive Rookie of the Month in 2016 (October and December) en route to winning conensus Defensive Rookie of the Year honors. Last year, **Asante Samuel Jr.**, also won Defensive Rookie of the Month for September.

In 2020, Herbert was named the NFL Offensive Rookie of the Month for October and November, tossing 10-plus touchdowns in both months. He posted a 122.2 passer rating in October — the best by a rookie in the month in NFL history (min. 50 attemps). He was widely recognized after his record-setting season as Offensive Rookie of the Year.

CHARGERS TO WIN NFL ROOKIE OF THE MONTH, ACQUIRED SINCE 2013

Season	Player	Phase	<u>Month</u>
2016	DE Joey Bosa	Defense	October
	DE Joey Bosa	Defense	December
2020	QB Justin Herbert	Offense	October
	QB Justin Herbert	Offense	November
2021	CB Asante Samuel Jr.	Defense	September

TOM TELESCO

LEAGUE HONORS

Over the course of his career as General Manager of the Chargers, **Tom Telesco** has acquired or extended 13 different players that earned AFC Player of the Month or AFC Player of the Week.

Last year, **Justin Herbert** won AFC Offensive Player of the Week three times — including in back-to-back weeks — to become the first Charger to do so since Hall of Fame **RB LaDainian Tomlinson** won the award four times in 2006.

Joey Bosa won AFC Defensive Player of the Week in 2019 following a Week 8 win at Chicago where he totaled 12 tackles (eight solo), two sacks and six tackles for loss.

After a monumental win on *Thursday Night Football* in Kansas City in 2018, **Mike Williams** was named AFC Offensive Player of the Week. He recorded in seven catches for 76 yards (10.9 avg.) and two touchdowns, while adding a 19-yard touchdown run. Williams also hauled in the game-winning two-point conversion in the waning seconds of the game.

CHARGERS TO WIN AFC PLAYER OF THE WEEK OR AFC PLAYER OF THE MONTH, ACQUIRED SINCE 2013

<u>Season</u>	Player	Phase	Week
2016	P Drew Kaser	Special Teams	Week 6 vs. Den.
	LB Denzel Perryman	Defense	Week 7 at Atl.
	RB Melvin Gordon III	Offense	Week 9 vs. Ten.
2017	RB Melvin Ingram III	Defense	September
	RB Melvin Gordon III	Offense	Week 5 at NYG
	WR Travis Benjamin	Special Teams	Week 7 vs. Den.
	CB Casey Hayward Jr.	Defense	November
2018	CB Desmond King II	Defense	Week 9 at Sea.
	CB Desmond King II	Special Teams	Week 13 at Pit.
	K Michael Badgley	Special Teams	Week 14 vs. Cin.
	WR Mike Williams	Offense	Week 15 at K.C.
2019	P Ty Long	Special Teams	Week 1 vs. Ind.
	DE Joey Bosa	Defense	Week 8 at Chi.
2020	CB Casey Hayward Jr.	Defense	Week 1 at Cin.
2021	QB Justin Herbert	Offense	Week 9 at Phi.
	QB Justin Herbert	Offense	Week 13 at Cin.
	QB Justin Herbert	Offense	Week 14 vs. NYG



PEWA SIIPERI ATIVES

Selections made by **Tom Telesco** have garnered league-wide recognition. He has drafted 12 players that were named All-Rookie by the *Professional Football Writers of America*.

Three picks by Telesco earned *PFWA* Rookie of the Year honors — **Keenan Allen** for offense in 2013, **Joey Bosa** for defense in 2016 and **Justin Herbert** overall and for offense in 2020.

Derwin James Jr., was named All-NFL by the *PFWA* as a rookie. He is one of four Telesco draft selections (Allen, once; Bosa, three times; James, once; **Rashawn Slater**, once) to be named All-AFC.

Below is a look at Telesco's draft picks that have been recognized by the *PFWA* as All-NFL, All-AFC or All-Rookie:

CHARGERS DRAFT PICK SUPERLATIVES FROM *PFWA*WHILE WITH TEAM, SINCE 2013

<u>Drafted</u>	Player	All-NFL	All-AFC	All-Rookie
2013	Keenan Allen	0	1	1
	D.J. Fluker	0	0	1
2016	Joey Bosa	0	3	1
	Jatavis Brown	0	0	1
	Hunter Henry	0	0	1
2017	Dan Feeney	0	0	1
2018	Derwin James Jr.	1	1	1
2019	Drue Tranquill	0	0	1
2020	Justin Herbert	0	0	1
	Kenneth Murray Jr.	0	0	1
2021	Nick Niemann	0	0	1
	Rashawn Slater	0	1	1
Totals	12 Players	1	6	12

BRANDON STALEY



COACHING AT AN ALL-STAR LEVEL

Since entering the NFL coaching ranks in 2017, **Brandon Staley** has coached 10 different players to be named an all-star. All 10 selections have come in the last four seasons.

BOLTS PRO BOWLERS ACQUIRED OR EXTENDED, SINCE 2013 Staley Position Pro Bowlers Season Team 2018 **Outside Linebackers** Chicago OLB Khalil Mack 2019 Denver **Outside Linebackers** OLB Von Miller 2020 **Defensive Coordinator** L.A. Rams DL Aaron Donald, CB Jalen Ramsev L.A. Chargers Head Coach 2021 WR Keenan Allen, OLB Joey Bosa, QB Justin Herbert, S Derwin James Jr., C Corey Linsley, T Rashawn Slater **Totals 10 Pro Bowls** 10 Players

A BEAST IN THE EAST

Brandon Staley led the Bolts to a win in the Eastern Time Zone in his first career game as an NFL head coach. Not only did he coach the team to a victory out East, but it was in the early time slot as well. It was the first season-opening win for the Chargers in the Eastern Time Zone and early time slot since 2002.

ACTIVE HEAD COACH WINS IN EASTERN TIME ZONE, PACIFIC TIME ZONE TEAMS, REGULAR SEASON, SINCE 2021

<u>Rank</u>	Coach (Team)	Wins	Losses	Ties	Pct.
1.	Kyle Shanahan (S.F.)	4	0	0	1.000
	Sean McVay (LAR)	3	0	0	1.000
3.	Brandon Staley (LAC)	3	1	0	.750
4.	Pete Carroll (Sea.)	2	2	0	.500
5.	Josh McDaniels (L.V.)	0	0	0	_

GO FOR THE BALL

Since taking over as head coach in 2021, **Brandon Staley's** defense has been among the NFL's best at forcing fumbles and recording strip sacks.

Over the last two seasons, the Chargers have an NFL-high 14 strip sacks. The Bolts are also tied for the AFC lead and rank tied for No. 3 in the NFL over that span with 23 forced fumbles.

STRIP SACKS	. NFL.	SINCE	2021
-------------	--------	-------	------

Rank	Team	Strip Sacks
1.	Los Angeles Chargers	14
2.	Arizona Cardinals	10
	Philadelphia Eagles	10
4.	Kansas City Chiefs	9
	Minnesota Vikings	9

FORCED FUMBLES, NFL, SINCE 2021

Rank	Team	Forced Fumbles
1.	Arizona Cardinals	28
2.	San Francisco 49ers	25
3.	Los Angeles Chargers	23
	Kansas City Chiefs	23
5.	Cincinnati Bengals	22

The Los Angeles defense led the AFC in 2021 with 19 forced fumbles on the season — also ranking No. 3 in the NFL. The 19 forced fumbles tied the team's 2007 season as the most by a Chargers team in the last 20 years.

The Bolts also led the NFL with 11 strip sacks, which were the most by a Chargers defense in 20 seasons.

FORCED FUMBLES, NFL, 2021

Rank	Team	Forced Fumbles
1.	San Francisco 49ers	22
2.	Arizona Cardinals	21
3.	Los Angeles Chargers	19
4.	Indianapolis Colts	18
	Kansas City Chiefs	18
	Pittsburgh Steelers	18

STRIP SACKS, NFL, 2021

Rank	Team	Strip Sacks
1.	Los Angeles Chargers	11
2.	Arizona Cardinals	10
3.	Chicago Bears	8
4.	Dallas Cowboys	7
	Los Angeles Rams	7
	Minnesota Vikings	7
	San Francisco 49ers	7

ASSISTANT COACHES



RYAN FICKEN

SPECIAL TEAMS COORDINATOR

16TH NFL SEASON

1ST SEASON WITH CHARGERS



JOE LOMBARDI

OFFENSIVE COORDINATOR

17TH NFL SEASON

2ND SEASON WITH CHARGERS



TOM ARTH

PASS GAME SPECIALIST

4TH NFL SEASON

1ST SEASON WITH CHARGERS



PASSING GAME COORDINATOR/QUARTERBACKS

14TH NFL SEASON

2ND SEASON WITH CHARGERS



PERKIGN FUDIEN
RUNNING BACKS
2ND NFL SEASON
2ND SEASON WITH CHARGERS



OFFENSIVE ASSISTANT
4TH NFL SEASON
1ST SEASON WITH CHARGERS



BKENUAN NUUENT OFFENSIVE LINE10TH NFL SEASON
1ST SEASON WITH CHARGERS



SHAUN SARRETT

ASSISTANT OFFENSIVE LINE
11TH NFL SEASON
2ND SEASON WITH CHARGERS



GIFF SMITH OUTSIDE LINEBACKERS13TH NFL SEASON

7TH SEASON WITH CHARGERS



PAI WHILE
OFFENSIVE ASSISTANT
3RD NFL SEASON
1ST SEASON WITH CHARGERS



MICHAEL WILHUILE
LINEBACKERS
11TH NFL SEASON
2ND SEASON WITH CHARGERS



RENALDO HILL
DEFENSIVE COORDINATOR
15TH NFL SEASON
2ND SEASON WITH CHARGERS



UERRIGE ANDLE I
SECONDARY
3RD NFL SEASON
2ND SEASON WITH CHARGERS



UNITY DEALLY
WIDE RECEIVERS
2ND NFL SEASON
2ND SEASON WITH CHARGERS



TOM DUNATELL

ASSISTANT SECONDARY

6TH NFL SEASON

2ND SEASON WITH CHARGERS



CHRIS GOULD

ASSISTANT SPECIAL TEAMS

8TH NFL SEASON

1ST SEASON WITH CHARGERS



TIGHT ENDS
4TH NFL SEASON
2ND SEASON WITH CHARGERS



JAY KUUUEKO

RUN GAME COORDINATOR/DEFENSIVE LINE

14TH NFL SEASON

2ND SEASON WITH CHARGERS



ISAAC SHEWMAKER
DEFENSIVE QUALITY CONTROL
2ND NFL SEASON
2ND SEASON WITH CHARGERS



JOHN TIMU

DEFENSIVE ASSISTANT

5TH NFL SEASON

2ND SEASON WITH CHARGERS



CHANULER WHIIMER
OFFENSIVE QUALITY CONTROL
2ND NFL SEASON
2ND SEASON WITH CHARGERS



ANTHUNY LUMANUU


DIRECTOR OF SPORTS PERFORMANCE

14TH NFL SEASON

2ND SEASON WITH CHARGERS

TEAM NOTES

WEICOME TO LA



24 players on Los Angeles' active roster are new this season.

HOW NEW CHARGERS	WERE ACQUIRED
How Acquired	New Players
Draft Selections	8
Undrafted Free Agents	0
Veteran Free Agents	14
Practice Squad Signings	0
Trades	1
Waiver Claims	1
Totals	24

NEW CHARGERS ON THE ACTIVE ROSTER

Pos.	Player	Exp.	How Acq.
СВ	Bryce Callahan	8	Free Agent
WR	DeAndre Carter	5	UFA (Washington)
C/G	Will Clapp	5	Free Agent
TE	Gerald Everett	6	UFA (Seattle)
DL	Morgan Fox	6	Free Agent
LS	Josh Harris	11	UFA (Atlanta)
FB	Zander Horvath	R	Draft Selection (7-260)
CB	J.C. Jackson	5	UFA (New England)
DL	Austin Johnson	7	UFA (N.Y. Giants)
G	Zion Johnson	R	Draft Selection (1-17)
DL	Sebastian Joseph-Day	5	UFA (L.A. Rams)
DB	Deane Leonard	R	Draft Selection (7-236)
OLB	Khalil Mack	9	Trade (Chicago)
RB	Sony Michel	5	Free Agent
DL	Otito Obonnia	R	Draft Selection (5-160)
LB	Troy Reeder	4	Free Agent
TE	Richard Rodgers	7	Free Agent
OL	Jamaree Salyer	R	Draft Selection (6-195)
Р	JK Scott	4	Free Agent
RB	Isaiah Spiller	R	Draft Selection (4-123)
DB	Ja'Sir Taylor	R	Draft Selection (6-214)
OLB	Derrek Tuszka	3	Waivers (Tennessee)
OLB	Kyle Van Noy	9	Free Agent
S	JT Woods	R	Draft Selection (3-79)

COACH LOCATIONS

For the 2022 season, 15 members of the Chargers coaching staff will be down on the sideline while eight others will be up in the booth. The location of each coach can be seen below:

CHARGERS COACHES DOWN ON THE SIDELINE (15)

Name	Position
Brandon Staley	Head Coach
Ryan Ficken	Special Teams Coordinator
Derrick Ansley	Secondary
Chris Beatty	Wide Receivers
Cody Cejda	Special Assistant to the Head Coach
Shane Day	. Passing Game Coordinator/Quarterbacks
Derrick Foster	Running Backs
Chris Gould	Assistant Special Teams
Kevin Koger	Tight Ends
Brendan Nugent	Offensive Line
Jay Rodgers	Run Game Coordinator/Defensive Line
Giff Smith	Outside Linebackers
	Defensive Assistant
Pat White	Offensive Assistant
Michael Wilhoite	Linebackers

CHARGERS COACHES UP IN THE BOOTH (8)

Name	Position
Renaldo Hill	Defensive Coordinator
Joe Lombardi	Offensive Coordinator
Tom Arth	Pass Game Specialist
Tom Donatell	Assistant Secondary
Mike Hiestand	Offensive Assistant
Shaun Sarrett	Assistant Offensive Line
Isaac Shewmaker	Defensive Quality Control
Chandler Whitmer	Offensive Quality Control

TELEVISION RATINGS

Los Angeles faced Kansas City in the first-ever *Thursday Night Football* game broadcast exclusively on Prime Video. The game garnered 13.0 million viewers, making it the sixth-most-watched broadcast that week.

MOST-WATCHED TV TELECASTS, SEPT. 12-SEPT. 18, 2022

Rank	Date	Program	Network	Viewership
1.	Sept. 18	Cin. at Dal.	CBS	27.5 M
2.	Sept. 18	Chi. at G.B.	NBC	20.5 M
3.	Sept. 12	Den. at Sea.	ABC/ESPN/ESPN	2 19.8 M
4.	Sept. 18	T.B. at N.O.	FOX	16.2 M
5.	Sept. 18	N.E. at Pit.	CBS	14.2 M
6.	Sept. 15	LAC at K.C.	AMAZON	13.0 M
7.	Sept. 18	60 Minutes	CBS	10.2 M

BOLTS PACE TOP 100



The Chargers posted a league-leading eight selections in the NFL's Top 100 Players of 2022 list, as voted on by the players. Seven of L.A.'s eight selections ranked in the top-60 on this year's register, pacing the league and joining the Seattle Seahawks in 2017 as the only teams ever with seven top-60 players.

Headlined by **CB J.C. Jackson**, who ranked No. 20 on the annual selection list, the eight Chargers are the most for the Bolts in a single season since the annual ranking's inception in 2011.

NFL TOP 100 SELECTIONS BY TEAM, 2022

Rank	Team	Total Selections
1.	Los Angeles Chargers	8
2.	San Francisco 49ers	7
3.	Dallas Cowboys	6
	Tampa Bay Buccaneers	6
5.	Six Tied	5

OLB Joey Bosa earned his sixth career placement on the list, securing the highest rank of his career following the 2021 season, while **WR Keenan Allen** tabbed his fifth career nod with a career-best No. 35 position. Bosa has earned a spot on the NFL Top 100 in each of his six accrued seasons.

All-Pro **T Rashawn Slater** and **RB Austin Ekeler** appeared on the list for the first time in their careers, as seven of the eight Chargers either matched or surpassed prior career-high marks.

CHARGERS NFL TOP 100 SELECTIONS, 2022

Rank	Pos.	Player	Tot. Selec.	High. Rk.
20	CB	J.C. Jackson	2	20 (2022)
30	OLB	Joey Bosa	6	30 (2022)
35	WR	Keenan Allen	5	35 (2022)
40	QB	Justin Herbert	2	40 (2022)
43	S	Derwin James	2	31 (2018)
46	RB	Austin Ekeler	1	46 (2022)
60	С	Corey Linsley	2	60 (2022)
73	T	Rashawn Slater	1	73 (2022)

HOT OFFENSIVE START

After ranking fourth in total offense and tied for No. 2 in passing last season, the Chargers offense has continued to flash in 2022. The team is averaging an NFL-best 307.3 net passing yards per game. Meanwhile, the Chargers rank seventh in the NFL and fourth in the AFC with 371.7 total net yards per game this season.

QB Justin Herbert has been able to dial up deep passes, completing nine passes of 20-plus air yards on the year to tie for third in the AFC in 2022.

NET PASSING YARDS PER GAME, NFL, 2022

Rank	Team	Net Passing Yards/Game
1.	Los Angeles Chargers	307.3
2.	Buffalo Bills	297.0
3.	Miami Dolphins	291.8
4.	New York Jets	277.0
5.	Detroit Lions	272.8

TOTAL NET YARDS PER GAME, NFL, 2022

Rank	Team	Net Passing Yards/Game
1.	Detroit Lions	436.8
2.	Philadelphia Eagles	435.5
3.	Buffalo Bills	412.5
4.	Cleveland Browns	384.8
	Kansas City Chiefs	384.8
6.	Green Bay Packers	377.5
7.	Los Angeles Chargers	371.8
8.	New York Jets	364.5

COMPLETIONS, 20-PLUS AIR YARDS, AFC, 2022

Rank	Team	Completions of 20+ Air Yards
1.	New England Patrio	ots 11
2.	Pittsburgh Steelers	10
3.	Los Angeles Charg	ers 9
	Buffalo Bills	9
	Denver Broncos	9
	Miami Dolphins	9
7.	Two Other Teams	6

SACKS ALLOWED

The Los Angeles offense has allowed just four sacks on the year, the fewest in the NFL. It's the least sacks allowed by a Chargers offense through the first four games of a season since 2003 (four sacks allowed).

FEWEST SACKS ALLOWED, NFL, 2022

Rank	Team	Sacks Allowed
1.	Los Angeles Chargers	4
2.	Cleveland Browns	5
	Detroit Lions	5
	Kansas City Chiefs	5
5.	Dallas Cowboys	6
	Jacksonville Jaguars	6
	Seattle Seahawks	6

TEAM NOTES

FOURTH-DOWN FINESSE

After leading the NFL with 22 fourth-down conversions last season, Los Angeles has converted six attempts this year, tying for the second-most fourth-down conversions in the AFC.

FOURTH DOWN CONVERSIONS, AFC, 2022

Rank	Team	Fourth Down Conversions
1.	Cleveland Browns	6
2.	Los Angeles Chargers	5
	Buffalo Bills	5
	Jacksonville Jaguars	5
	Las Vegas Raiders	5
	New York Jets	5
7.	Miami Dolphins	3

HOLD THE LINE

The Bolts defense has held the line on third-and-short this year, allowing just three conversions on 11 attempts on third down with one to two yards to go. The 27.3 conversion percentage allowed leads the NFL this season.

THIRD DOWN DEFENSE, 1-2 YARDS TO GO, NFL, 2022

Rank	Team	Att.	Conv.	Conv. Pct.
1.	L.A. Chargers	11	3	27.3
2.	N.Y. Giants	11	4	36.4
3.	Jacksonville	8	3	37.5
	Tennessee	8	3	37.5
5.	Seven Other Teams			50.0

MAKE SOMETHING HAPPEN

Chargers receivers have made something happen after the catch better than any group in the NFL, leading the league with 632 yards after catch this season.

MOST YARDS AFTER CATCH, NFL, 2022

Rank	Team	Yards After Catch
1.	Los Angeles Chargers	632
2.	Green Bay Packers	602
3.	Kansas City Chiefs	580
4.	Cincinnati Bengals	578
5.	Los Angeles Rams	566

DEEP CONNECTIONS

QB Justin Herbert has completed passes of 40 or more yards to **WR** Mike Williams 12 times in his career, good for the most completions of 40-plus yards between two players since 2020.

40-PLUS YARD COMPLETIONS BETWEEN TWO PLAYERS, NFL, SINCE 2020

Rank	Passer	Receiver	<u>Completions</u>
1.	QB Justin Herbert	WR Mike Williams	12
2.	QB Josh Allen	WR Stefon Diggs	11
	QB Kirk Cousins	WR Justin Jefferson	11
4.	QB Aaron Rodgers	WR Davante Adams	9
	QB Aaron Rodgers	WR Marquez Valdes-	Scantling 9
	QB Matthew Stafford	WR Cooper Kupp	9
	QB Russell Wilson	WR Tyler Lockett	9

Herbert and **WR Jalen Guyton** have connected five times on passes of 50 or more yards over the last three seasons, tying for the second-most completions of 50-plus yards between two players since 2020. Herbert and Williams have also converted four passing plays of 50-plus yards, tying for the sixth-most in the NFL over that span.

50-PLUS YARD COMPLETIONS BETWEEN TWO PLAYERS, NFL, SINCE 2020

Rank	Passer	Receiver	Completions
1.	QB Joe Burrow	WR Ja'Marr Chas	e 6
2.	QB Justin Herbert	WR Jalen Guytor	5
	QB Josh Allen	WR Stefon Diggs	5
	QB Joe Burrow	WR Tee Higgins	5
	QB Jimmy Garoppolo	WR Deebo Samu	el 5
	QB Kirk Cousins	WR Justin Jeffers	son 5
	QB Russell Wilson	WR Tyler Lockett	5
8.	QB Justin Herbert	WR Mike William	s 4
	QB Justin Herbert	WR Tyron Johnson	on 4
	Three Other Combinat	ions	4

UNIFORM RECORDS

NEW UNIFORM RECORD

In April 2020, the Bolts unveiled new, sleek uniforms to make the best uniform in sports even better — marking a new era of Chargers football as the team moved into SoFi Stadium. Below is the team's record for the uniform colors as well as combinations.

RECORD BY UNIFORM, PANTS AND COMBOS, SINCE 2020 Uniform Color Home Road Overall Powder Blue Uniform 8-4 0-2 8-6 White Uniform 0-3 8-7 8-10 Navy Blue Color Rush 0-2 0-1 0-3 Royal Blue Color Rush..... 2-0 0-0 2-0

Pants Color	Home	Road	Overall
Gold Pants	3-3	4-5	7-8
White Pants	5-4	4-4	9-8
Navy Blue Color Rush	0-2	0-1	0-3
Royal Blue Color Rush	2-0	0-0	2-0

Uniform/Pant Combos	Home	Road	Overall
Powder Uni/Gold Pants	3-2	0-1	3-3
Powder Uni/White Pants	5-2	0-1	5-3
White Uni/Gold Pants	. 0-1	4-4	4-5
White Uni/White Pants	0-2	4-3	4-5
Navy Blue Color Rush	0-2	0-1	0-3
Royal Blue Color Rush	2-0	0-0	2-0















UNIFORM RECORD SINCE THE MERGER

Since the 1970 NFL-AFL Merger, the Bolts have donned several different uniforms. Below is a look since 1970 of the team's record in specific uniform and pant colors as well as uniform combinations:

RECORD BY UNIFORM, PANTS AND	COMBOS, S	INCE 1970
Uniform Color Home	Road	<u>Overall</u>
Powder Blue Uniform 32-37-2	4-6-1	36-43-3
White Uniform 63-38	141-211-2	204-249-2
Navy Blue Uniform 103-89	16-18	119-107
Royal Blue Uniform 19-21	6-4	25-25

Pants Color	Home	Road	Overall
Gold Pants	59-51-2	46-71-3	105-122-5
White Pants	131-115	48-70	179-185
Navy Blue Pants	22-18	73-98	95-116
Royal Blue Pants	5-1	0-0	5-1

Uniform/Pant Combos	Home	Road	Overall
Powder Uni/Gold Pants	. 9-15-2	1-4-1	10-19-3
Powder Uni/White Pants	. 23-22	3-2	26-24
White Uni/Gold Pants	. 36-16	39-63-2	75-79-2
White Uni/White Pants	. 10-9	30-51	40-60
Royal Uni/Royal Pants	. 5-1	0-0	5-1
Navy Uni/Navy Pants	. 5-5	1-1	6-6
Royal Uni/Gold Pants		6-4	20-24
Navy Uni/White Pants	. 98-84	15-17	113-101
White Uni/Navy Pants	. 17-13	72-97	89-110

Helmet Color and Combos	Home	Road	Overall
White Helmet	87-72-2	64-85-3	151-157-5
White Uni/White Pants	6-6	14-10	20-16
White Uni/Gold Pants	6-2	9-21-2	15-23-2
Powder Uni/Gold Pants	9-15-2	1-4-1	10-19-3
Powder Uni/White Pants	23-22	3-2	26-24
Navy Uni/Navy Pants	5-4	1-1	6-5
Royal Uni/Royal Pants	5-1	0-0	5-1
White Uni/Navy Pants	9-6	32-40	41-46
Navy Uni/White Pants	24-16	4-7	28-23
Navy Helmet	130-113	103-154	233-267
Navy Uni/Navy Pants	0-1	0-0	0-1
Navy Uni/White Pants	74-68	11-10	85-78
Royal Uni/Gold Pants	14-20	6-4	20-24
White Uni/Gold Pants	30-14	31-42	61-56
White Uni/Navy Pants	8-7	40-57	48-64
White Uni/White Pants	4-3	15-41	19-44

HERBERT AS A PRO

Since entering the NFL, **Justin Herbert** leads the AFC in completions and ranks inside the top five in the NFL in passing yards, passing touchdowns and total touchdowns. His 19 games with 300-plus passing yards lead the NFL since 2020.

PASSING COMPLETIONS LEADERS, NFL, SINCE 2020

<u>Rank</u>	Team/s	Player	<u>Completions</u>
1.	T.B.	QB Tom Brady	992
2.	LAC	QB Justin Herbert	950
3.	K.C.	QB Patrick Mahomes	923
4.	Buf.	QB Josh Allen	918
5.	Atl./Ind.	QB Matt Ryan	884

PASSING YARDS LEADERS, NFL, SINCE 2020

Rank	Team/s	Player	Passing Yards
1.	T.B.	QB Tom Brady	11,007
2.	K.C.	QB Patrick Mahomes	10,685
3.	LAC	QB Justin Herbert	10,600
4.	Buf.	QB Josh Allen	10,178
5.	Det./LAR	QB Matthew Stafford	9,985

PASSING TOUCHDOWNS LEADERS, NFL, SINCE 2020

Rank	Team	Player	Passing Touchdowns
1.	G.B.	QB Aaron Ro	odgers 91
2.	T.B.	QB Tom Brad	dy 89
3.	K.C.	QB Patrick M	Mahomes 86
4.	Buf.	QB Josh Alle	en 83
5.	LAC	QB Justin He	erbert 78
6.	Min.	QB Kirk Cou	isins 74

MOST TOTAL TOUCHDOWNS, NFL, SINCE 2020

<u>Rank</u>	Team	Player	Total Touchdowns
1.	Buf.	QB Josh Allen	99
2.	G.B.	QB Aaron Rodgers	97
3.	T.B.	QB Tom Brady	94
4.	K.C.	QB Patrick Mahomes	90
5.	LAC	QB Justin Herbert	86
6.	Min.	QB Kirk Cousins	76

MOST GAMES WITH 300-PLUS PASSING YARDS, NFL, SINCE 2020

Rank	Team	Player	Games
1.	LAC	QB Justin Herbert	19
2.	T.B.	QB Tom Brady	17
3.	Buf.	QB Josh Allen	16
4.	K.C.	QB Patrick Mahomes	15
5.	L.V.	QB Derek Carr	13



CAPTAIN CLUTCH

Justin Herbert has been clutch late in games dating back to his rookie season. In his career, Herbert has engineered eight gamewinning drives in the fourth quarter or overtime.

Six of Herbert's game-winning drives in the fourth quarter or overtime capped comeback victories, including all five last year.

JUSTIN HERBERT'S CAREER GAME-WINNING DRIVES

<u>Game</u>	<u>Drive Length</u> Ga	<u>ame-Winning Score</u>
Dec. 13, 2020 vs. Atl.	6 plays, 49 yds (0:31)	Badgley 43-yd FG
Dec. 17, 2020 at L.V.	5 plays, 75 yds (1:49)	Herbert 1-yd TD run*
Dec. 27, 2020 vs. Den.	7 plays, 56 yds (2:01)	Badgley 37-yd FG
Sept. 12, 2021 at Was.	3 plays, 3 yds (0:45)	M.Williams 3-yd TD rec.
Sept. 26, 2021 at K.C.	8 plays, 59 yds (1:10) I	M.Williams 4-yd TD rec.
Oct. 10, 2021 vs. Cle.	5 plays, 48 yds (0:31)	Ekeler 3-yd TD run
Nov. 7, 2021 at Phi.	15 plays, 64 yds (6:05	5) Hopkins 29-yd FG
Nov. 21, 2021 vs. Pit.	3 plays, 75 yards (1:15)	M.Williams 53-yd TD rec.
	*Game-winning	drive was in overtime

HERBERT'S FOURTH QUARTER/OVERTIME COMEBACK WINS

Date	Opponent	4Q/OT Defi	icit Resul
Dec. 17, 2020	at Las Vegas	24-27	W, 30-27 (OT
Sept. 12, 2021	at Washington	13-16	W, 20-16
Sept. 26, 2021	at Kansas City	21-24	W, 30-24
Oct. 10, 2021	vs. Cleveland	35-42	W, 47-42
Nov. 7, 2021	at Philadelphia	16-17	W, 27-24
Nov. 21, 2021	vs. Pittsburgh	34-37	W, 37-34

Herbert posted a game-winning drive in the fourth quarter or overtime of three-straight games in 2020, becoming just the third rookie to do so since the 1970 NFL-AFL merger. The two others — Ben Roethlisberger (2004) and Vince Young (2006) — also won Offensive Rookie of the Year honors from *The Associated Press*.

ROOKIE QUARTERBACKS WITH THREE CONSECUTIVE GAME-WINNING DRIVES, SINCE 1970

Season	Team	Quarterback	Consecutive Games
2020	LAC	Justin Herbert*	3 (Dec. 13 — Dec. 27)
2006	Ten.	Vince Young*	3 (Nov. 26 - Dec. 10)
2004	Pit.	Ben Roethlisberger*	3 (Dec. 5 — Dec. 18)
		*Won AP Offen	sive Rookie of the Year



AMONG THE GAME'S BEST

Justin Herbert leads all NFL passers this season with 1,250 yards. He's also among the AFC and NFL leaders in 2022 in completions, passing touchdowns and passer rating.

PASSING YARDS LEADERS, NFL, 2022

Rank	Team	Player	Passing Yards
1.	LAC	QB Justin Herbert	1,250
2.	Buf.	QB Josh Allen	1,227
3.	Det.	QB Jared Goff	1,126
4.	Ind.	QB Matt Ryan	1,125
5.	Phi.	QB Jalen Hurts	1,120

PASSING COMPLETIONS LEADERS, NFL, 2022

<u>Team</u>	<u>Player</u>	<u>Completions</u>
Ari.	QB Kyler Murray	113
Buf.	QB Josh Allen	113
LAC	QB Justin Herbert	111
Was.	QB Carson Wentz	107
LAR	QB Matthew Stafford	106
T.B.	QB Tom Brady	106
	Ari. Buf. LAC Was. LAR	Ari. QB Kyler Murray Buf. QB Josh Allen LAC QB Justin Herbert Was. QB Carson Wentz LAR QB Matthew Stafford

PASSING TOUCHDOWNS LEADERS, NFL, 2022

Rank	Team	Player	Passing Touchdowns
1.	Bal.	QB Lamar Jackson	11
	Det.	QB Jared Goff	11
	K.C.	QB Patrick Mahome	s 11
4.	Buf.	QB Josh Allen	10
5.	LAC	QB Justin Herbert	9
6.	_	Four Other Players	8

PASSER RATING LEADERS, QUALIFIED PASSERS, NFL, 2022

Rank	Team	Player	Passer Rating
1.	Mia.	QB Tua Tagovailoa	109.9
2.	K.C.	QB Patrick Mahomes	108.4
3.	Sea.	QB Geno Smith	108.0
4.	Bal.	QB Lamar Jackson	105.1
5.	LAC	QB Justin Herbert	102.2
6.	Buf.	QB Josh Allen	101.0

MAKING AN IMPACT

Justin Herbert has thrown a touchdown pass in 25-straight games. It's the second-longest active streak in the NFL and is the third-longest streak in team history.

Herbert has also thrown for 300-plus yards in seven consecutive road games, the second-longest streak in NFL history.

MOST CONSECUTIVE GAMES WITH A PASSING TOUCHDOWN, CHARGERS HISTORY

Rank	Quarterback	Dates Consec. (<u>Games</u>
1.	Philip Rivers	Dec. 9, 2012-Oct. 23, 2014	28
2.	Philip Rivers	Oct. 1, 2017-Dec. 13, 2018	27
3.	Justin Herbert	Dec. 13, 2020-Present	25
4.	Philip Rivers	Oct. 4, 2009-Nov. 22, 2010	23
5.	Dan Fouts	Oct. 14, 1979-Nov. 9, 1980	20

MOST CONSECUTIVE ROAD GAMES WITH 300-PLUS PASSING YARDS, NFL HISTORY

Rank	Quarterback	Dates Consec.	Games
1.	Rich Gannon	Dec. 30, 2001-Dec. 8, 2002	8
2.	Justin Herbert	Nov. 7, 2021-Present	7
3.	Drew Brees	Nov. 13, 2011-Oct. 21, 2012	6
	Drew Brees	Sept. 17, 2006-Dec. 10, 2006	6
5.	Five Other Strea	ks	5

THE LAW OF AVERAGES

Justin Herbert ranks No. 2 in NFL history averaging 294.4 passing yards per game among players with at least 1,000 attempts. Meanwhile, Herbert's 98.4 career passer rating ranks No. 9 in NFL history (min. 1,000 att.).

PASSING YARDS PER GAME LEADERS, MIN. 1,000 ATT., NFL HISTORY

Rank	Team/s	Player	Passing Yards/Game
1.	K.C.	QB Patrick Mahomes	s 300.0
2.	LAC	QB Justin Herbert	294.4
3.	S.D./N.O.	QB Drew Brees	280.0
3.	Cin.	QB Joe Burrow	279.9
5.	Ind.	QB Andrew Luck	275.2

PASSER RATING LEADERS, MIN. 1,000 ATT., NFL HISTORY

Rank	ream/s	Player	Passer Rating
1.	K.C.	QB Patrick Mahomes	106.0
2.	Hou./Cle.	QB Deshaun Watson	104.5
3.	G.B.	QB Aaron Rodgers	104.4
4.	Sea./Den.	QB Russell Wilson	101.5
5.	Cin.	QB Joe Burrow	98.9
6.	Bal.	QB Lamar Jackson	98.7
7.	S.D./N.O.	QB Drew Brees	98.7
8.	N.E./S.F.	QB Jimmy Garoppolo	98.6
9.	LAC	QB Justin Herbert	98.4
10.	Dal.	QB Dak Prescott	98.2

DIAL IT UP DEEP

Justin Herbert has been one of the NFL's top deep passers since entering the professional ranks in 2020, leading the NFL with 29 completions of 40-plus yards over that span. His four completions this season of at least 40 yards is tied for third in the NFL. Herbert's 15 career completed passes of at least 50 yards rank No. 4 since the start of the 2020 season.

COMPLETIONS OF 40-PLUS YARDS, NFL, SINCE 2020

<u>Rank</u>	Team/s	Player	<u>Completions</u>
1.	LAC	QB Justin Herbert	29
2.	G.B.	QB Aaron Rodgers	26
	Det./LAR	QB Matthew Stafford	26
4.	L.V.	QB Derek Carr	25
5.	T.B.	QB Tom Brady	24

COMPLETIONS OF 50-PLUS YARDS, NFL, SINCE 2020

Rank	Team/s	Player	Completions
1.	Cin.	QB Joe Burrow	16
2.	Sea./Den.	QB Russell Wilson	15
3.	Det./LAR	QB Matthew Stafford	14
4.	LAC	QB Justin Herbert	13
5.	G.B.	QB Aaron Rodgers	11
	L.V.	QB Derek Carr	11
	Ten.	QB Ryan Tannehill	11

The third-year passer is tied for the league lead with three touchdowns of at least 70 yards over the last three years. Herbert ranks tied for second in the NFL since 2020 with seven passing scores of at least 50 yards and is tied for No. 3 with 11 touchdowns of 40-plus yards.

PASSING TOUCHDOWNS OF 70-PLUS YARDS, NFL, SINCE 2020

Rank	Team/s	Player	Passing TDs
1.	LAC	QB Justin Herbert	3
	Cle./Car.	QB Baker Mayfield	3
	Cin.	QB Joe Burrow	3
	G.B.	QB Aaron Rodgers	3
5.	_	Seven Other Players	2

PASSING TOUCHDOWNS OF 50-PLUS YARDS, NFL, SINCE 2020

Rank	Team/s	Player	Passing TDs
1.	Cin.	QB Joe Burrow	10
2.	LAC	QB Justin Herbert	7
	Sea./Den.	QB Russell Wilson	7
	Det./LAR	QB Matthew Stafford	7
5.	Cle./Car.	QB Baker Mayfield	6

PASSING TOUCHDOWNS OF 40-PLUS YARDS, NFL, SINCE 2020

<u> </u>	ieam/s	Player	Passing I Ds
1.	Cin.	QB Joe Burrow	12
	Sea./Den.	QB Russell Wilson	12
3.	LAC	QB Justin Herbert	11
	K.C.	QB Patrick Mahomes	11
5.	_	Three Other Players	9



AIR IT OUT

Justin Herbert is one of the top deep passers in the league because of his arm strength. Since coming into the NFL in 2020, he leads the league with six completions of 50-plus air yards and 14 completions of 40-plus air yards.

COMPLETIONS OF 50-PLUS AIR YARDS, NFL, SINCE 2020

<u>Rank</u>	Team/s	Player	<u>Completions</u>
1.	LAC	QB Justin Herbert	6
2.	Sea./Den.	QB Russell Wilson	5
3.	Phi./Ind./Was.	QB Carson Wentz	4
4.	Det./LAR	QB Matthew Stafford	3
5.	_	Four Other Players	2

COMPLETIONS OF 40-PLUS AIR YARDS, NFL, SINCE 2020

Team/s	Player	<u>Completions</u>
LAC	QB Justin Herbert	14
Sea./Den.	QB Russell Wilson	13
Det./LAR	QB Matthew Stafford	13
L.V.	QB Derek Carr	12
Ari.	QB Kyler Murray	11
	Sea./Den. Det./LAR L.V.	LAC Sea./Den. Det./LAR L.V. QB Justin Herbert QB Russell Wilson QB Matthew Stafford QB Derek Carr

Herbert ranks No. 2 in the NFL with 26 completions of at least 30 air yards and is one of three players with at least 10 touchdowns of 30-plus air yards over that span.

COMPLETIONS OF 30-PLUS AIR YARDS, NFL, SINCE 2020

<u>Rank</u>	Team/s	Player	Completions
1.	Sea./Den.	QB Russell Wilson	28
2.	LAC	QB Justin Herbert	26
3.	Ari.	QB Kyler Murray	25
	Buf.	QB Josh Allen	25
	G.B.	QB Aaron Rodgers	25
	L.V.	QB Derek Carr	25
	Det./LAR	QB Matthew Stafford	25

PASSING TOUCHDOWNS OF 30-PLUS AIR YARDS, NFL, SINCE 2020

<u> Rank</u>	Team/s	Player	Passing TDS
1.	Sea./Den.	QB Russell Wilson	12
2.	K.C.	QB Patrick Mahomes	11
3.	LAC	QB Justin Herbert	10
4.	Det./LAR	QB Matthew Stafford	9
5.	_	Two Other Players	8

MR. OCTOBER

Since entering the NFL, **Justin Herbert** has been one of the top quarterbacks during the month of October. His 105.4 career passer rating in October is the third-best while his 7.4 passing touchdown percentage ranks No. 4 in NFL history during the month among players with at least 200 October passing attempts.

In eight career starts during the month of October, Herbert has tossed 22 passing scores. His 22 passing touchdowns are the second-most in the last three Octobers by any quarterback. His 7.4 passing touchdown percentage in the month is the best in the NFL over the past three Octobers (min. 200 att.).

PASSER RATING, MIN. 200 ATT., OCTOBER, NFL HISTORY

ieam/s	Player	<u>Passer Rating</u>
Hou./Cle.	QB Deshaun Watson	113.6
G.B.	QB Aaron Rodgers	108.0
LAC	QB Justin Herbert	105.4
Ari.	QB Kyler Murray	104.4
Sea./Den.	QB Russell Wilson	103.0
	Hou./Cle. G.B. LAC Ari.	Hou./Cle. QB Deshaun Watson G.B. QB Aaron Rodgers LAC QB Justin Herbert Ari. QB Kyler Murray

PASSING TD PCT., MIN. 200 ATT., OCTOBER, NFL HISTORY

Rank	Team/s	Player	Passing TD Pct.
1.	LAR/Cle.	QB Frank Ryan	8.8
2.	Hou./Cle.	QB Deshaun Watson	8.5
3.	Was.	QB Sammy Baugh	7.5
4.	LAC	QB Justin Herbert	7.4
5.	Buf./Oak.	QB Daryle Lamonica	7.4

PASSING TOUCHDOWNS, OCTOBER, NFL, SINCE 2020

<u>Rank</u>	Team	Player	<u>Starts</u>	Passing TDs
1.	T.B.	QB Tom Brady	10	30
2.	LAC	QB Justin Herbert	8	22
3.	Ari.	QB Kyler Murray	10	21
	G.B.	QB Aaron Rodgers	9	21
5.	_	Two Other Players		19

PASSING TD PCT., MIN. 200 ATT., OCTOBER, NFL, SINCE 2020

Rank	Team	Player	Passing TD Pct.
1.	LAC	QB Justin Herbert	7.4
2.	T.B.	QB Tom Brady	7.3
3.	G.B.	QB Aaron Rodgers	6.8
4.	Ari.	QB Kyler Murray	6.4
5.	Ten.	QB Ryan Tannehill	6.1

In October 2020, Herbert set an NFL record by recording a 122.2 passer rating in the month — the best by a rookie quarterback in October (min. 50 att.).

PASSER RATING, ROOKIE QBs, MIN. 50 ATT., OCTOBER, NFL HISTORY

Rank	Season	Team	Quarterback	Passer Rating
1.	2020	LAC	Justin Herbert	122.2
2.	2004	Pit.	Ben Roethlisberge	r 116.7
3.	2017	Hou.	Deshaun Watson	116.0

THREADING THE NEEDLE ON THIRD DOWN

In his 26 career starts, **Justin Herbert** has been the one of the best passers in the NFL at moving the chains on third down. He has completed 227 passes on 265 attempts (62.2 pct.) for 2,858 yards and 29 touchdowns with 11 interceptions (100.5 passer rating). Herbert's 2,858 passing yards and 227 completions on lead the NFL on third down since 2020.

Herbert tied for the league lead with 14 touchdown passes on third down in 2020, good for the most by a rookie in the last 40 seasons. He added 13 touchdowns in 2021 and two this year, giving him 29 third-down passing scores since entering the professional ranks, which is good for the second-most over that span.

THIRD DOWN PASSING YARDS, NFL, SINCE 2020

Rank	Team/s	Player	Passing Yards
1.	LAC	QB Justin Herbert	2,858
2.	Det./LAR	QB Matthew Stafford	2,766
3.	K.C.	QB Patrick Mahomes	2,740
4.	L.V.	QB Derek Carr	2,708
5.	G.B.	QB Aaron Rodgers	2,605

THIRD DOWN PASSING TOUCHDOWNS, NFL, SINCE 2020

Rank	Team	Player	Passing Touchdowns
1.	T.B.	QB Tom Brady	33
2.	LAC	QB Justin Herbert	29
3.	G.B.	QB Aaron Rodgers	27
4.	Buf.	QB Josh Allen	25
	K.C.	QB Patrick Mahome	es 25

Herbert's 100.5 passer rating on third down ranks fifth in the NFL and No. 3 in the AFC over the last three years among players with at least 100 passing attempts on third down.

THIRD DOWN PASSER RATING, MIN. 100 ATT., NFL, SINCE 2020

Rank	Team	Player	Passer Rating
1.	G.B.	QB Aaron Rodgers	109.1
2.	T.B.	QB Tom Brady	108.2
3.	K.C.	QB Patrick Mahomes	105.8
4.	Cin.	QB Joe Burrow	103.2
5.	LAC	QB Justin Herbert	100.5
6.	Det./LAR	QB Matthew Stafford	98.8

Herbert leads the NFL with 168 passing first downs on third down over the past three seasons. He threw for 12 third-down conversions in 2021's Week 1 win at Washington, the most passing first downs in a single game on third down since Andrew Luck did so in 2012. Herbert sported a league-leading 79 passing first downs on third down in 2021.

THIRD DOWN PASSING FIRST DOWNS, NFL, SINCE 2020

Rank	Team/s	Player	Passing First Downs
1.	LAC	QB Justin Herbert	168
2	K.C.	QB Patrick Mahomes	158
3.	Atl./Ind.	QB Matt Ryan	152
4.	T.B.	QB Tom Brady	150
5.	_	Two Other Players	148

CLOSING IN ON 1,000 COMPLETIONS

After setting the rookie completions record in 2020, **Justin Herbert** has now completed 950 career passes, closing in on the most through a player's first three seasons ever. His 839 completions through last year were already the most by a player through their first two seasons in NFL history.

MOST COMPLETIONS, FIRST THREE PROFESSIONAL SEASONS, NFL HISTORY

Rank	Team	Player	Completions
1.	Ind.	QB Andrew Luck	1,062
2.	Ari.	QB Kyler Murray	1,057
3.	L.V.	QB Derek Carr	1,055
4.	Mia.	QB Ryan Tannehill	1,029
5.	Ind.	QB Peyton Manning	1,014
_	LAC	QB Justin Herbert	950

Herbert is 50 completions away from reaching 1,000 career for his career. He can set the NFL record (Matthew Stafford, 41 games) for the fastest player to 1,000 in history and can be the second-youngest player in NFL history to do so (Kyler Murray, 24 years, 140 days). He was already the fastest player to 900 career completions (35 games) and third-youngest (23 years, 298 days) in NFL history to reach 800 completions.

FEWEST GAMES TO 900 COMPLETIONS. NFL HISTORY

Rank	Team	Player	Games
1.	LAC	QB Justin Herbert	35
2.	Det.	QB Matthew Stafford	38
3.	K.C.	QB Patrick Mahomes	39
	Phi.	QB Carson Wentz	39
5.	Ari.	QB Kyler Murray	40
	Oak.	QB Derek Carr	40

FEWEST GAMES TO 1,000 COMPLETIONS, NFL HISTORY

Rank	Team	Player	Games
1.	Det.	QB Matthew Stafford	41
2.	K.C.	QB Patrick Mahomes	42
3.	Ari.	QB Kyler Murray	43
	Phi.	QB Carson Wentz	43
_	LAC	QB Justin Herbert	36

YOUNGEST PLAYERS TO 1.000 COMPLETIONS. NFL HISTORY

Rank	Team	Player	Age (Years-Days)	
	Ari.	QB Kyler Murray	24-140	
	N.E.	QB Drew Bledsoe	24-221	
	Jax.	QB Blake Bortles	24-248	
	Ind.	QB Peyton Manning	24-275	
	T.B.	QB Jameis Winston	24-288	
	Det.	QB Matthew Stafford	24-299	
	T.B.	QB Josh Freeman	24-324	
_	LAC	QB Justin Herbert	24-213*	

*Age as of Oct. 9, 2022

HERBERT HITS 10K

Justin Herbert, who set the record for passing yards through a player's first two seasons (9,350), has now thrown for 10,600 yards in his career. He is the only player ever to reach 9,000 yards in his first two seasons.


MOST PASSING YARDS, FIRST THREE PROFESSIONAL SEASONS. NFL HISTORY

	0======================================			
Rank	Team	Player	Passing Yards	
1.	Ind.	QB Andrew Luck	12,957	
2.	Ind.	QB Peyton Manning	12,287	
3.	T.B.	QB Jameis Winston	11,636	
4.	Ari.	QB Kyler Murray	11,480	
5.	Mia.	QB Dan Marino	11,431	
_	LAC	QB Justin Herbert	10,600	

Herbert reached 10,000 career passing yards in his 35th career game, good for the second-fastest to do so in NFL history. He was already the second-fastest (32 games) and third-youngest (23 years, 305 days) in NFL history to reach 9,000 passing yards.

FEWEST GAMES TO 10,000 PASSING YARDS, NFL HISTORY

Rank	Team	Player	Games
1.	K.C.	QB Patrick Mahomes	34
2.	LAC	QB Justin Herbert	35
3.	StL	QB Kurt Warner	36
4.	Det.	QB Matthew Stafford	37
5.	Ind.	QB Andrew Luck	38
	Mia.	QB Dan Marino	38
	StL	QB Marc Bulger	38



TOUCHDOWN MACHINE

After setting the all-time rookie record with 31 touchdown passes in 2020, **Justin Herbert** threw 38 passing scores in 2021 and nine this year. He is the only player in history to have 30 or more in each of his first two seasons, while his 69 touchdown passes and 77 total scores (passing and receiving) were each the most in NFL history through the first two seasons of a career.

Herbert now has 78 career passing scores and 86 total touchdowns. His 78 passing touchdowns rank tied for the sixth-most through a player's first three seasons. Herbert reached 80 total scores in his 33rd career game, the second-fastest in NFL history, and has a chance this season to become the youngest player in history to reach 100 career passing touchdowns.

MOST TOUCHDOWN PASSES, FIRST THREE PROFESSIONAL SEASONS. NFL HISTORY

Rank	Team	Player	Passing Touchdowns
1.	Mia.	QB Dan Marii	no 98
2.	Ind.	QB Andrew L	Luck 86
3.	Ind.	QB Peyton M	lanning 85
4.	L.V.	QB Derek Ca	err 81
5.	Cin.	QB Andy Dal	Iton 80
6.	LAC	QB Justin He	erbert 78
7.	K.C.	QB Patrick M	lahomes 76

MOST TOTAL TOUCHDOWNS, FIRST THREE PROFESSIONAL SEASONS, NFL HISTORY

Rank	Team	Player	Total Touchdowns
1.	Mia.	QB Dan Marino	100
2.	Ind.	QB Andrew Luck	98
3.	Buf.	QB Josh Allen	92
	Car.	QB Cam Newton	92
5.	Ari.	QB Kyler Murray	90
_	LAC	QB Justin Herbert	86

FEWEST GAMES TO 80 TOTAL TOUCHDOWNS, NFL HISTORY

Rank	Team	Player	Games
1.	K.C.	QB Patrick Mahomes	31
2.	LAC	QB Justin Herbert	33
3.	Mia.	QB Dan Marino	34

YOUNGEST PLAYERS TO REACH 100 CAREER PASSING TOUCHDOWNS, NFL HISTORY

Rank	Team/s	Player Age	(Years-Days)
1.	Mia.	QB Dan Marino	24-357
2.	K.C.	QB Patrick Mahomes	25-52
3.	Hou.	QB Deshaun Watson	25-104
4.	Buf.	QB Josh Allen	25-219
5.	Ind.	QB Peyton Manning	25-232
_	LAC	QB Justin Herbert	24-206*

*Age as of Oct. 2, 2022

BIG-TIME PERFORMER

Since entering the NFL, **Justin Herbert** has put up big-time performances. Herbert is among the all-time leaders through a player's first three career seasons after his eight 300-yard games and six three-touchdown performances in 2020 both were the most ever by a rookie.

Herbert has topped 300 passing yards 19 times in his career, tying Andrew Luck for the most by a player through their first three seasons in NFL history. He has also thrown for at least three touchdowns in 15 career games, ranking tied for No. 2 over a player's first three seasons.

GAMES WITH 300-PLUS PASSING YARDS, FIRST THREE PROFESSIONAL SEASONS, NFL HISTORY

Rank	Team	Player	Games
1.	LAC	QB Justin Herbert	19
	Ind.	QB Andrew Luck	19
3.	K.C.	QB Patrick Mahomes	17
	StL	QB Kurt Warner*	17
5.	Mia.	QB Dan Marino*	16

GAMES WITH THREE-PLUS PASSING TOUCHDOWNS, FIRST THREE PROFESSIONAL SEASONS, NFL HISTORY

Rank	Team	Player Gai	mes
1.	Mia.	QB Dan Marino*	18
2.	LAC	QB Justin Herbert	15
	K.C.	QB Patrick Mahomes	15
4.	Ind.	QB Peyton Manning*	13
	StL	QB Kurt Warner*	13

*Pro Fooball Hall of Famer

In Week 1, Herbert posted his ninth career game with three-plus touchdown passes and zero interceptions, tying for the most by any player in history through the first three seasons of a career.

Herbert also has seven career games with multiple passing touchdowns and a rushing score, tying for the third-most by a player through their first three professional seasons.

GAMES WITH THREE PASSING TOUCHDOWNS AND ZERO INTERCEPTIONS, FIRST THREE PROFESSIONAL SEASONS, NFL HISTORY

<u> Rank</u>	ream	Player	Games
1.	LAC	QB Justin Herbert	9
	K.C.	QB Patrick Mahomes	9
3.	LAR	QB Jared Goff	8
	Oak.	QB Derek Carr	8

GAMES WITH MULTIPLE PASSING TDs AND A RUSHING TD, FIRST THREE PROFESSIONAL SEASONS, NFL HISTORY

Rank	Team	Player	Games
1.	Car.	QB Cam Newton	10
2.	Ari.	QB Kyler Murray	9
3.	LAC	QB Justin Herbert	7
	Buf.	QB Josh Allen	7
	Dal.	QB Dak Prescott	7

JUSTIN HERBERT IN PRIMETIME

A PRIME-TIME PRODIGY

Since entering the NFL, **Justin Herbert** has made seven starts in primetime, leading the Bolts to a 3-4 record in those games. He has led the Chargers to wins on each of the regularly-slated prime-time games — *Thursday Night Football*, *Sunday Night Football* and *Monday Night Football*.

He has been one of the best quarterbacks under the lights since entering the NFL in 2020, with his 101.7 passer rating in primetime games ranking No. 7 in the NFL over the last three seasons with 100 prime-time passing attempts.

PRIME-TIME PASSER RATING, MIN. 100 ATT., SINCE 2020

<u>Rank</u>	<u>Team/s</u>	Player	Passer Rating
1.	G.B.	QB Aaron Rodgers	128.7
2.	Buf.	QB Josh Allen	111.6
3.	N.O.	QB Drew Brees	109.6
4.	Cin.	QB Joe Burrow	108.0
5.	Dal.	QB Dak Prescott	107.1
6.	K.C.	QB Patrick Mahomes	102.4
7.	LAC	QB Justin Herbert	101.7
8.	L.V.	QB Derek Carr	100.1
9.	Sea./Den.	QB Russell Wilson	98.6

SUNDAY NIGHT FOOTBALL

In 2021, **Justin Herbert** appeared in two games on *Sunday Night Football*, totaling 765 passing yards and six touchdowns with two interceptions on 64-of-105 passing (61.0 pct.) for a 94.3 passer rating. The 94.3 rating is in the top-15 in NFL history in games played on Sunday night (min. 100 attempts).

Herbert made his first career appearance on *Sunday Night Football* in Week 11 against Pittsburgh, throwing for 382 yards and three touchdowns with an interception on 31-of-40 passing (73.2 pct.) for a 116.1 passer rating. He added 90 rushing yards to become the first player ever to have at least 350 yards passing and 90 yards rushing in a single game.

His 116.1 passer rating was the best in a quarterback's first career start on *SNF* with at least 40 passing attempts since the program began in 2006. It was also the best passer rating by a quarterback ever in their first career start in Sunday night game (min. 40 att.).

PASSER RATING LEADERS, FIRST CAREER START IN A SUNDAY NIGHT GAME, MIN. 40 ATT., NFL HISTORY

<u>Rk.</u>	<u>Team</u>	Game	<u>Player Pas</u>	<u>ser Rtg.</u>
1.	LAC	Nov. 21, 2021 vs. Pit.	QB Justin Herbert	116.1
2.	Ari.	Oct. 4, 2005 vs. S.F.	QB Josh McCown	109.4
3.	StL	Nov. 18, 2001 at N.E.	QB Kurt Warner	105.4

MONDAY NIGHT FOOTBALL

After setting the *Monday Night Football* rookie record in 2020 for single-game touchdown passes, **Justin Herbert** added three passing scores in the Week 4 win, making him just the fourth player to have seven or more touchdown passes in their first two starts on *MNF* since the program began in 1970. Herbert has thrown for 486 yards and seven scores on 45-of-72 passing (62.5 pct.) for a 114.7 passer rating on Monday night — which ranks as the seventh-best rating in *MNF* history (min. 50 att.).

MOST TOUCHDOWN PASSES, FIRST TWO CAREER STARTS ON MONDAY NIGHT FOOTBALL, ALL-TIME

Rank	Team	Player	Passing TDs
1.	Buf.	Josh Allen	8
2.	LAC	Justin Herbert	7
	K.C.	Patrick Mahomes	7
	K.C.	Len Dawson	7

PASSER RATING LEADERS, MIN. 50 PASSING ATTEMPTS, MONDAY NIGHT FOOTBALL HISTORY

Rank	Team/s	Player	Passer Rating
1.	Dal.	QB Dak Prescott	124.3
2.	Ten./L.V./Atl.	QB Marcus Mariota	123.7
3.	Bal.	QB Lamar Jackson	123.0
4.	Hou./Cle.	QB Deshaun Watson	122.3
5.	Buf.	QB Josh Allen	119.7
6.	S.F.	QB Colin Kaepernick	117.2
7.	LAC	QB Justin Herbert	114.7
8.	Was.	QB Sonny Jurgensen	114.2

THURSDAY NIGHT FOOTBALL

As a rookie in 2020, **Justin Herbert** recorded his first career comeback win in the fourth quarter or overtime in Week 15 at Las Vegas, leading the Bolts to a 30-27 overtime victory. He finished the game with 314 passing yards and two touchdowns on 22-of-32 passing (68.8 pct.) for a 121.1 passer rating. Herbert added a rushing touchdown in overtime to secure the victory.

At 22 years, 282 days old, Herbert became the second-youngest player to mount a come-from-behind win in the fourth quarter or overtime of a Thursday night game in NFL history.

YOUNGEST QUARTERBACKS TO LEAD A COME-FROM-BEHIND WIN IN FOURTH QUARTER OR OVERTIME, THURSDAY NIGHT GAMES, NFL HISTORY

Rk.	Team	Game	Player Age (Yr	s-Days)
1.	S.F.	Dec. 14, 2006 at Sea.	QB Alex Smith	22-221
2.	LAC	Dec. 17, 2020 at L.V.	QB Justin Herbert	22-282
3.	Dal.	Dec. 1, 2016 at Min.	QB Dak Prescott	23-125

AFC OFFENSIVE PLAYER RECOGNITION

Three times in 2021, **Justin Herbert** was named AFC Offensive Player of the Week (Weeks 9, 13 and 14). He was the first Charger to win a Player of the Week honor in back-to-back weeks since Hall of Fame **RB LaDainian Tomlinson** did so in Weeks 14 and 15 of his 2006 MVP season.

Herbert was also the first quarterback to earn the recognition in consecutive weeks since Baltimore's Lamar Jackson did so in his 2019 MVP campaign (Weeks 9 and 10).

AFC OFFENSIVE PLAYER OF THE WEEK AWARDS — 3

Game	Week	Cmp-Att	Yards	TD	Rating
Nov. 7, 2021 at Phi.	9	32-38	356	2	123.2
Dec. 5, 2021 at Cin.	13	26-35	317	3	118.4
Dec. 12, 2021 vs. NYG	14	23-31	275	3	133.1

TARGET ACOUIRED

Justin Herbert has thrown touchdowns to 15 players, including 12 with multiple scores. He's most frequently thrown touchdowns to **WR Mike Williams**, who has caught 16 scores from Herbert. The first passing score of his career went to **WR Jalen Guyton**, who also caught the first touchdown of his career on the play.

HERBERT'S CAREER TOUCHDOWN PASSES BY RECEIVER Pagaiver Touchdown Passes

Receiver	TOUCHGOWN Passes
WR Mike Williams	
WR Keenan Allen	
RB Austin Ekeler	
WR Jalen Guyton	6
TE Donald Parham Jr	
WR Joshua Palmer	
TE Jared Cook	
TE Hunter Henry	
WR Tyron Johnson	
TE Gerald Everett	
FB Zander Horvath	
FB Gabe Nabers	
TE Stephen Anderson	
WR DeAndre Carter	
TE Virgil Green	<u></u>
Total (15 Receivers)	78

A 5.000-YARD VIEW

Justin Herbert became the first 5,000-yard passer in franchise history, throwing for 5,014 yards in 2021. He is now one of just nine players in NFL history to pass for 5,000 yards in a single season, doing so in the season finale. At 23 years, 305 days of age that day, he became the third-youngest player in history to register 5,000 passing yards in a single season.

With 302 rushing yards on the season, Herbert had the most rushing yards by any 5,000-yard passer in NFL history. He was the fourth quarterback to total at least 5,000 passing yards and 100 rushing yards in the same season.

YOUNGEST PLAYERS TO THROW FOR 5,000 PASSING YARDS, SINGLE SEASON, NFL HISTORY

<u>Rank</u>	Season	Team	<u>Player Ag</u>	<u>je (Years-Days)</u>
1.	1984	Mia.	QB Dan Marino	23-93
2.	2018	K.C.	QB Patrick Mahome	s 23-104
3.	2021	LAC	QB Justin Herbert	23-305
4.	2011	Det.	QB Matthew Staffor	d 23-328

QUARTERBACKS WITH 5,000 PASSING YARDS AND 100 RUSHING YARDS, SINGLE SEASON, NFL HISTORY

<u>Season</u>	Team	Quarterback	Pass Yds	Rush Yds
2021	LAC	Justin Herbert	5,014	302
2019	T.B.	Jameis Winston	5,109	250
2018	K.C.	Patrick Mahomes	5,097	272
2011	N.E.	Tom Brady	5,235	109

LEGGING IT OUT

In the team's *Sunday Night Football* victory over Pittsburgh in Week 11 of the 2021 season, **Justin Herbert** threw for 382 yards and ran for 90 yards, becoming the only player to ever top 350 yards passing and 90 yards rushing in a single game. He was the fifth player ever to run for 90 yards and pass for 300 in the same game.

QUARTERBACKS WITH 300 PASSING YARDS AND 90 RUSHING YARDS, SINGLE GAME, NFL HISTORY

Season	Team	Quarterback	Pass Yds	Rush Yds
2022	Bal.	Lamar Jackson	318	119
2021	Buf.	Josh Allen	308	109
2021	LAC	Justin Herbert	382	90
2015	Car.	Cam Newton	340	100
2014	Sea.	Russell Wilson	313	106
2011	Phi.	Mike Vick	315	90
1989	Phi.	Randall Cunningham	306	92

A ROOKIE CAMPAIGN FOR THE AGES

AWARDS

- · The Associated Press Offensive Rookie of the Year
- · Professional Football Writers of America Rookie of the Year
- PFWA Offensive Rookie of the Year
- · PFWA All-Rookie Selection
- NFL Offensive Rookie of the Month (October)
- NFL Offensive Rookie of the Month (November)
- FedEx NFL Air Player of the Week Week 11 vs. NYJ (fan vote)
- Voted by fans as the Pepsi Zero Sugar Rookie of the Year
- Nine-time Pepsi Zero Sugar Rookie of the Week (voted by fans)

RECORDS AT THE TIME

- Most passing touchdowns by a rookie quarterback ever (31).
- · Most total touchdowns by a rookie in NFL history (36).
- Most consecutive games by a rookie quarterback with multiple passing touchdowns in NFL history (seven).
- Most performances by a rookie quarterback with 300-plus passing yards in NFL history (eight).
- Most performances by a rookie quarterback with three-plus touchdowns in NFL history (six).
- Most games by a rookie quarterback with multiple touchdown passes in NFL history (10).
- Most completions ever by a rookie quarterback (396).
- Youngest player ever to throw 30 touchdowns in a single season, doing so at 22 years, 299 days old.
- Tied for the longest streak of game-winning drives (three games) in the fourth quarter or overtime by a rookie quarterback in the Super Bowl era (since 1966).
- Recorded the first win in pro football history by a rookie quarterback while posting 300 passing yards, three touchdown passes, a rushing score and no interceptions.
- Most passing touchdowns by a rookie quarterback in a game (four) and a half (three) in Monday Night Football history.
- Tied for the longest streak of games with three-plus touchdown passes by a rookie quarterback in NFL history (four).
- Tied for the most 300-yard passing performances in a player's first two career games (two).
- Became the first player since at least 1970 to register over 1,500 passing yards and a 100-plus passer rating through the first five games of a career.
- Set marks for the most passing attempts, completions, passing yards and touchdown passes by a rookie quarterback in Chargers history.
- Recorded the most single-game rushing yards by a quarterback in team annals (66 in Week 7 vs. Jax.).

ACCOMPLISHMENTS AND OTHER NOTES AT THE TIME

- Ranked second among rookie quarterbacks in NFL history with 4.336 passing yards on the season.
- Joined Patrick Mahomes as the only players in history to eclipse 4,000 passing yards in the first 14 starts of a career.
- Became the second player in NFL history to top 250 passing yards in each of the first seven games of a career (Mahomes).
- Threw a touchdown pass in each of his first 10 games played, the second-longest streak to open an career in NFL history.
- Threw for 277 yards in the first half of Week 11, the most by any rookie quarterback in a first half over the last 40 seasons.
- Became the third quarterback in NFL history to have 300 passing yards and a rushing score in a debut.
- Threw for the fourth-most passing yards in a debut since 1970.
- Became the first quarterback to throw a touchdown and run for a score in the first half of a debut since 1954.

OFFENSIVE ROOKIE OF THE YEAR

Justin Herbert earned widespread recognition as the Offensive Rookie of the Year, including as the 10th quarterback in history to win the honor from *The Associated Press*. Herbert was also selected by *Professional Football Writers of America* as Rookie of the Year and Offensive Rookie of the Year — becoming the second and seventh quarterback to win those awards, respectively. He is the first player in history to be recognized with all three honors.

QBs TO WIN AP OFFENSIVE ROOKIE OF THE YEAR

Season	Team	Player	Total TDs
2020	LAC	Justin Herbert	36
2019	Ari.	Kyler Murray	24
2016	Dal.	Dak Prescott	29
2012	Was.	Robert Griffin III	27
2011	Car.	Cam Newton	35
2010	StL	Sam Bradford	19
2008	Atl.	Matt Ryan	17
2006	Ten.	Vince Young	19
2004	Pit.	Ben Roethlisberger	18
1970	Buf.	Dennis Shaw	10

HOT OUT OF THE GATE

Justin Herbert kicked off his career with a pair of historic streaks. As a rookie, he tossed a touchdown pass in each of the first 10 games of his career, just one less than the all-time record. Herbert's streak of games with 250-plus passing yards to start a career ended at seven contests, ranking second in NFL history.

PLAYERS WITH A PASSING TOUCHDOWN, CONSECUTIVE GAMES TO START CAREER, NFL HISTORY

Rank	Team	Player	Consecutive Games
1.	Was.	QB Mark Rypien	11
2.	LAC	QB Justin Herbert	10
3.	Den.	QB Jay Cutler	9

PLAYERS WITH 250 PASSING YARDS, CONSECUTIVE GAMES TO START CAREER, NFL HISTORY

Rank	Team	Player	Consecutive Games
1.	K.C.	QB Patrick Mahomes	10
2.	LAC	QB Justin Herbert	7
3.	_	Seven Other Players	2

Herbert threw 31 touchdowns in 2020, eclipsing 30 in the season finale. At 22 years, 299 days of age that day, he became the youngest player in history to register 30 touchdown passes in a single season, besting a mark set by Ravens QB Lamar Jackson.

YOUNGEST PLAYERS TO THROW 30 TOUCHDOWN PASSES, SINGLE SEASON, NFL HISTORY

Rank	Season	Team	Player	Age (Years-Days)
1.	2020	LAC	QB Justin Herbe	rt 22-299
2.	2019	Bal.	QB Lamar Jacks	on 22-339

A BIG-TIME ROOKIE

In 2020, **Justin Herbert** posted the most passing touchdowns (31) and total touchdowns (36) by a rookie quarterback in NFL history.

He also registered a rookie-record six games with three-plus touchdowns. Four of those games were in a row, joining Deshaun Watson as the only rookie quarterbacks in NFL history with three or more consecutive games of three-plus touchdown passes.

Herbert had a seven-game streak with multiple touchdown passes, good for the longest by a rookie quarterback in NFL history and tied for the third-best in team history. He finished the year with a rookie-record 10 multi-touchdown games.

PASSING TOUCHDOWNS, ROOKIE QBs, NFL HISTORY

<u>Rank</u>	Season	Team	Player	Passing TDs
1.	2020	LAC	Justin Herbert	31
2.	2018	Cle.	Baker Mayfield	27
3.	2012	Sea.	Russell Wilson	26
	1998	Ind.	Peyton Manning	26

TOTAL TOUCHDOWNS, ROOKIE QBs, NFL HISTORY

Rank	Season	Team	Player	Total TDs
1.	2020	LAC	Justin Herbert	36
2.	2011	Car.	Cam Newton	35
3.	2012	Sea.	Russell Wilson	30

GAMES WITH MULTIPLE PASSING TOUCHDOWNS, ROOKIE QUARTERBACKS, NFL HISTORY

Rank	Season	Team	Player	Games
1.	2020	LAC	Justin Herbert	10
2.	2018	Cle.	Baker Mayfield	9

With 4,336 passing yards, Herbert recorded the second-most passing yards in NFL history among rookie quarterbacks. Herbert completed 396 passes and tossed for 300-plus yards in eight games, the most by a rookie quarterback in history.

PASSING YARDS, ROOKIE QBs, NFL HISTORY

<u>Rank</u>	Season	<u>Team</u>	<u> Player</u>	Passing Yards
1.	2012	Ind.	Andrew Luck	4,374
2.	2020	LAC	Justin Herbert	4,336
3.	2011	Car.	Cam Newton	4,051
4.	2015	T.B.	Jameis Winston	4,042

GAMES WITH 300-PLUS PASSING YARDS, ROOKIE QUARTERBACKS, NFL HISTORY

Rank	Season	Team	Player	Games
1.	2020	LAC	Justin Herbert	8
2.	2012	Ind.	Andrew Luck	6

COMPLETIONS, ROOKIE QBs, NFL HISTORY

Rank	Season	<u>Team</u>	Player	<u>Completions</u>
1.	2020	LAC	Justin Herbert	396
2.	2016	Phi.	Carson Wentz	379
3.	2021	Jax.	Trevor Lawrence	359

EFFICIENCY AT ITS FINEST

With a 98.3 passer rating in 2020, **Justin Herbert** had the No. 5 rating by a rookie quarterback in NFL history (min. 200 att.). Herbert's 289.1 passing yards per game ranked No. 1 in NFL history among rookie QBs with at least 200 passing attempts.

PASSE	R RATING,	ROOKIE	QBs, MIN. 200 ATT.,	NFL HISTORY
Rank	Season	Team	Player	Passer Rating
1.	2016	Dal.	Dak Prescott*	104.9
2.	2017	Hou.	Deshaun Watson	103.0
3.	2012	Was.	Robert Griffin III*	102.4
4.	2012	Sea.	Russell Wilson	100.0
5.	2020	LAC	Justin Herbert*	98.3
6.	2004	Pit.	Ben Roethlisberge	r* 98.1
7	1983	Mia	Dan Marino	96.0

PASSIN Rank	Season	AME, KU Team	OKIE QBs, MIN. 200 ATT Player Passii	ng Yds/Game
1.	2020	LAC	Justin Herbert*	289.1
2.	2012	Ind.	Andrew Luck	273.4
3.	2020	Cin.	Joe Burrow	268.8
4.	2018	Cle.	Baker Mayfield	266.1
5.	2011	Car.	Cam Newton*	253.2
			*Won AP Offensive Roo	kie of the Year





AMONG THE LEAGUE LEADERS

Since the start of the 2017 season, **Keenan Allen** ranks No. 2 in the NFL with 513 catches. He's also registered 5,984 receiving yards, good for sixth in the league over that span.

RECEPTIONS LEADERS, NFL, SINCE 2017

Rank	Team/s	Player	Receptions
1.	G.B./L.V.	WR Davante Adams	532
2.	LAC	WR Keenan Allen	513
3.	K.C.	TE Travis Kelce	506
4.	Min./Buf.	WR Stefon Diggs	490
5.	LAR	WR Cooper Kupp	475

RECEIVING YARDS LEADERS, NFL, SINCE 2017

<u>Rank</u>	Team/s	Player	Receiving Yards
1.	K.C./Mia.	WR Tyreek Hill	6,514
2.	G.B./L.V.	WR Davante Adams	6,485
3.	K.C.	TE Travis Kelce	6,466
4.	Min./Buf.	WR Stefon Diggs	6,166
5.	Hou./Ari.	WR DeAndre Hopkin	s 6,094
6.	LAC	WR Keenan Allen	5,984
7.	T.B.	WR Mike Evans	5,958

Allen's 32 touchdown grabs over that span ranks tied for third in the AFC since 2017.

RECEIVING TOUCHDOWNS LEADERS, AFC, SINCE 2017

Rank	Team/s	Player	Receiving TDs
1.	K.C./Mia.	WR Tyreek Hill	52
2.	K.C.	TE Travis Kelce	46
3.	LAC	WR Keenan Allen	32
	Bal.	TE Mark Andrews	32
5.	Hou.	WR DeAndre Hopkins	31
6.	LAC	WR Mike Williams	28

A FIVE-YEAR SPAN FOR THE AGES

Keenan Allen has topped 95 receptions in each season since 2017, becoming the second player in NFL history to do so in five-straight years. Over that span, Allen led the NFL in receptions and ranked fifth in receiving yards. He is one of 10 players in history to top 500 receptions over any five-year span and can be the seventh player ever to record 600 catches over the course of any six-year span.

CONSECUTIVE SEASONS WITH 95-PLUS RECEPTIONS, NFL HISTORY

Rank	Team/s	Player	No. of Seasons
1.	Pit.	WR Antonio Brown	6 (2013-18)
2.	LAC	WR Keenan Allen	5 (2017-Present)
3.	Hou./Ari.	WR DeAndre Hopkins	4 (2017-20)
	Ind.	WR Marvin Harrison*	4 (1999-2002)
	S.F.	WR Jerry Rice*	4 (1993-96)

*Pro Football Hall of Famer

PLAYERS WITH 500 CATCHES IN A FIVE-YEAR SPAN, NFL HISTORY

<u>Season</u>	<u>is Team/</u>	<u>'s Player</u>	<u>Receptions</u>
2017-21	LAC	WR Keenan Allen	509
	G.B.	WR Davante Adams	506
2016-20	N.O.	WR Michael Thomas	510
	Hou./A	ri. WR DeAndre Hopkir	ns 508
2015-19	Atl.	WR Julio Jones	519
	Hou.	WR DeAndre Hopkir	ns 504
2014-18	Pit.	WR Antonio Brown	576
	Atl.	WR Julio Jones	524
2013-17	Pit.	WR Antonio Brown	582
2012-16	Pit.	WR Antonio Brown	547
2011-15	Pit.	WR Antonio Brown	510
2009-13	N.E./D	en. WR Wes Welker	522
2008-12	N.E.	WE Wes Welker	560
2007-11	N.E.	WR Wes Welker	554
2002-0	6 Ind.	WR Marvin Harrison	500
2001-05	5 Ind.	WR Marvin Harrison	514
2000-0	4 Ind.	WR Marvin Harrison	534
1999-20	003 Ind.	WR Marvin Harrison	563
1998-20	002 Ind.	WR Marvin Harrison	528
1994-98	B Min.	WR Cris Carter	507
1993-97	Min.	WR Cris Carter	515
1992-96	S.F.	WR Jerry Rice	524

THIRD-DOWN PHENOM

Since the beginning of his historic span, **Keenan Allen** has also been the NFL's top receiver on third down, totaling 149 catches for 1,992 yards and moving the chains on 123 of those receptions — leading the NFL in receptions and receiving first downs, while ranking No. 2 in receiving yards over that span. He ranks tied for sixth since 2017 with 14 touchdown grabs on third down.

Allen continued his third-down dominance in 2021. He had 31 catches for 414 yards and two touchdowns on third down, with 25 of those receptions moving the chains.

THIRD DOWN RECEPTIONS, NFL, SINCE 2017

Rank	Team/s	Player	Receptions
1.	LAC	WR Keenan Allen	149
2.	LAR	WR Cooper Kupp	139
3.	G.B./L.V.	WR Davante Adams	126
4.	K.C.	TE Travis Kelce	118
4.	Hou./Ari.	WR DeAndre Hopkins	115
	Min./Buf.	WR Stefon Diggs	115

THIRD DOWN RECEIVING YARDS, NFL, SINCE 2017

Rank	Team/s	Player	Receiving Yards
1.	LAR	WR Cooper Kupp	2,066
2.	LAC	WR Keenan Allen	1,992
3.	G.B./L.V.	WR Davante Adams	1,8837
4.	K.C./Mia.	WR Tyreek Hill	1,804
5.	K.C.	TE Travis Kelce	1,617

RECEIVING FIRST DOWNS, THIRD DOWN, NFL, SINCE 2017

Rank	Team/s	Player	Rec. First Downs
1.	LAC	WR Keenan Allen	123
2.	LAR	WR Cooper Kupp	109
3.	K.C.	TE Travis Kelce	99
	G.B./L.V.	WR Davante Adams	99
5.	K.C./Mia.	WR Tyreek Hill	96

RECEIVING TOUCHDOWNS, THIRD DOWN, NFL, SINCE 2017

Rank	Team/s	Player	Receiving TDs
1.	LAR	WR Cooper Kupp	17
	K.C./Mia.	WR Tyreek Hill	17
3.	Hou./Ari.	WR DeAndre Hopkins	15
	Min./Buf.	WR Stefon Diggs	15
	G.B./L.V.	WR Davante Adams	15
6.	LAC	WR Keenan Allen	14
	T.B.	WR Mike Evans	14
8.	Det./Jax.	WR Marvin Jones Jr.	12



HIT THE CENTURY MARK

Keenan Allen reached 100 receptions for the fourth season in his career in 2021, tying for the sixth-most 100-catch campaigns in history. The California product reached the mark each of the last three seasons, tying for the third-longest streak in NFL history.

MOST 100-CATCH SEASONS, NFL HISTORY

	MOST TO SALOTI SEASONS, IN ETHIS ISSUE			
Rank	Team/s	Player	No. of Seasons	
1.	Pit.	WR Antonio Brown	6	
	Den./Chi./NYJ	WR Brandon Marsha	II 6	
3.	Ari.	WR Larry Fizgerald	5	
	Hou.	WR Andre Johnson	5	
	N.E.	WR Wes Welker	5	
6.	LAC	WR Keenan Allen	4	
	Hou./Ari.	WR DeAndre Hopkin	s 4	
	Ind.	WR Marvin Harrison	4	
	Ind.	WR Reggie Wayne	4	
	S.F.	WR Jerry Rice	4	

CONSECUTIVE 100-CATCH SEASONS. NFL HISTORY

		100 OA10110EA00110,	=
Rank	Team/s	Player	No. of Seasons
1.	Pit.	WR Antonio Brown	6 (2013-18)
2.	Ind.	WR Marvin Harrison	4 (1999-2002)
3.	LAC	WR Keenan Allen	3 (2019-Present)
	Hou./Ari.	WR DeAndre Hopkins	3 (2018-20)
	N.O.	WR Michael Thomas	3 (2017-19)
	Ari.	WR Larry Fitzgerald	3 (2015-17)
	Den.	WR Brandon Marshall	3 (2007-09)
	N.E.	WR Wes Welker	3 (2007-09)
	Det.	WR Herman Moore	3 (1995-97)
	S.F.	WR Jerry Rice	3 (1994-96)

THE TOP TARGET

In 2020, **Keenan Allen** not only made team history with a recordsetting 16 catches in the Bolts' Week 11 win, he also set an NFL record by registering his sixth career game of 13-plus receptions. Allen also became the fifth player in NFL history with multiple performances of 15 or more catches.

Allen caught 12 passes for 104 yards in the Week 9 win at Philadelphia in 2021, marking his record-setting ninth career performance with at least 12 receptions and 100 receiving yards.

MOST GAMES WITH 13-PLUS RECEPTIONS, NFL HISTORY

Rank	Team	Player	Games
1.	LAC	WR Keenan Allen	6
2.	N.E.	WR Wes Welker	5
	Pit.	WR Antonio Brown	5

MOST GAMES WITH 15-PLUS RECEPTIONS, NFL HISTORY

<u>Rank</u>	Team	Player	<u>Games</u>
1.	LAC	WR Keenan Allen	2
	Dal.	TE Jason Witten	2
	Den.	WR Brandon Marshall	2
	N.E.	WR Wes Welker	2
	Pit.	WR Antonio Brown	2

MOST GAMES WITH 12-PLUS CATCHES AND 100-PLUS RECEIVING YARDS, NFL HISTORY

<u>Rank</u>	Team	Player	<u>Games</u>
1.	LAC	WR Keenan Allen	9
2.	Ind.	WR Marvin Harrison	8
	N.E.	WR Wes Welker	8

KEENAN KEEPS ON CATCHING

Keenan Allen has caught a pass in 49-straight games, good for the 11th-best streak in team history. He can become the third Charger to record multiple 50-game reception streaks.

MOST CONSECUTIVE GAMES WITH A RECEPTION, CHARGERS HISTORY

Rk.	Player	Dates Consec. G	<u>ames</u>
1.	TE Antonio Gates	Nov. 23, 2003-Nov. 30, 2008	80
2.	WR Charlie Joiner	Dec. 10, 1978-Sept. 16, 1984	78
3.	TE Antonio Gates	Oct. 23, 2011-Nov. 13, 2016	77
4.	TE Kellen Winslow	Sept. 2, 1979-Oct. 28, 1985	73
5.	WR Keenan Allen	Sept. 15, 2013-Dec. 9, 2018	67
6.	RB Ronnie Harmon	Sept. 1, 1991-Sept. 10, 1995	66
7.	RB LaDainian Tomlinson	Sept. 9, 2001-Dec. 26, 2004	63
8.	RB LaDainian Tomlinson	Sept. 25, 2005-Nov. 30, 2008	58
9.	WR Tony Martin	Sept. 11, 1994-Oct. 5, 1997	53
10.	TE Freddie Jones	Aug. 31, 1997-Oct. 8, 2000	51
11.	WR Keenan Allen	Dec. 22, 2018-Present	49
12.	WR Tyrell Williams	Jan. 3, 2016-Nov. 18, 2018	43

A HISTORIC TRACK RECORD

Keenan Allen has 734 receptions in 117 career regular-season games. He has a chance to be among the fastest players to reach 800 career receptions in NFL history.

FEWEST GAMES TO 800 RECEPTIONS. NFL HISTORY

Rank	Team/s	Player	Games
1.	Pit.	WR Antonio Brown	126
2.	Atl.	WR Julio Jones	127
3.	Ind.	WR Marvin Harrison	131
4.	Hou.	WR Andre Johnson	137
5.	Den./Mia./Chi./NYJ	WR Brandon Marshall	140
_	LAC	WR Keenan Allen	117

In Week 12 last year, Allen eclipsed 700 career receptions, doing so in his 111th game to tie Antonio Brown for the fastest player to reach that mark in NFL history. Allen also tied Brown as the fastest player in league annals to reach 600 career catches (96 games) by hauling in a team-record 16 receptions in 2020's Week 11 win against the New York Jets.

FEWEST GAMES TO 700 RECEPTIONS, NFL HISTORY

<u>Rank</u>	<u>Team</u>	Player	<u>Games</u>
1.	LAC	WR Keenan Allen	111
	Pit.	WR Antonio Brown	111
3.	Atl.	WR Julio Jones	112
4.	Ind.	WR Marvin Harrison	114

FEWEST GAMES TO 600 RECEPTIONS, NFL HISTORY

Rank	Team/s	Player	Games
1.	LAC	WR Keenan Allen	96
	Pit.	WR Antonio Brown	96
3.	Atl.	WR Julio Jones	97
4.	Ari./Bal.	WR Anquan Boldin	98

Allen caught nine passes in his 99th career game in 2020's Week 14 win against Atlanta, setting an all-time record for the most catches through the first 100 games of a career. Allen added a catch in the 100th game of his career to add to his record-setting mark.

RECEPTIONS, FIRST 100 CAREER GAMES, NFL HISTORY

Rank	Team/s	Player	Receptions
1.	LAC	WR Keenan Allen	624
2.	Pit.	WR Antonio Brown	622
3.	Atl.	WR Julio Jones	619
4.	Ari./Bal.	WR Anquan Boldin	614
5.	Ind.	WR Marvin Harrison	591

TRIPLE-THREAT

From Weeks 11-13 in 2017, **Keenan Allen** became the first player in NFL history to post three-consecutive games with 10-plus receptions, 100-plus receiving yards and a touchdown catch.

KEENAN ALLEN RECEIVING STATS, WEEK 11-13, 2017

<u>Week</u>	Date	Opp.	Rec.	Yds	Avg.	Lg	TD
11	Nov. 19, 2017	vs. Buf.	12	159	13.3	29	2
12	Nov. 23, 2017	at Dal.	11	172	15.6	42t	1
13	Dec. 3, 2017	vs. Cle.	10	105	10.5	26	1

Allen capped off the season with an interception in the road finale at the New York Jets. The pick made him the first player in NFL history to have 90-plus catches and an interception in the same season. Allen also joined Hall of Famers Don Hutson (1942) and Randy Moss (2009) as the third player in league annals to register 1,000-plus receiving yards and an interception in the same season.

PLAYERS WITH 1,000 RECEIVING YARDS AND AN INT, SINGLE SEASON, NFL HISTORY

Season	Team	Player	Rec.	Rec. Yds	<u>INTs</u>
2017	LAC	WR Keenan Allen	102	1,393	1
2009	N.E.	WR Randy Moss*	83	1,264	1
1942	G.B.	E Don Hutson*	74	1,211	7

*Pro Football Hall of Famer



KEENAN KEEPS CLIMBING

Keenan Allen is among the elite pass catchers in franchise history. His 734 career receptions are the most ever by a Bolts wide receiver and rank No. 2 in franchise history. Allen ranks fourth in receiving yards (8,601), No. 4 in touchdown catches (48) and fifth in total touchdowns (49) in Chargers history.

Allen has 14 career games with 10-plus catches, the most ever by any Charger, while his 31 100-yard receiving games ranks No. 2.

CAREER RECEPTIONS, CHARGERS HISTORY

Rank	Seasons	Player	Receptions
1.	2003-18	TE Antonio Gates	955
2.	2013-Present	WR Keenan Allen	734
3.	1976-86	WR Charlie Joiner*	586
4.	1979-87	TE Kellen Winslow*	541
5.	2001-09	RB LaDainian Tomlinson*	530
6.	1962-70	FL Lance Alworth*	493

CAREER RECEIVING YARDS, CHARGERS HISTORY

Rank	Seasons	Player	Receiving Yards
1.	2003-18	TE Antonio Gates	11,841
2.	1962-70	FL Lance Alworth*	9,584
3.	1976-86	WR Charlie Joiner*	9,203
4.	2013-Present	WR Keenan Allen	8,601
5.	1966-76	WR Gary Garrison	7,533

CAREER RECEIVING TOUCHDOWNS, CHARGERS HISTORY

Rank	Seasons	Player	Receiving TDs
1.	2003-18	TE Antonio Gates	116
2.	1962-70	FL Lance Alworth*	81
3.	1966-76	WR Gary Garrison	58
4.	2013-Present	WR Keenan Allen	48
5.	1976-86	WR Charlie Joiner*	47

CAREER TOUCHDOWNS, CHARGERS HISTORY

Rank	Seasons	Player	Touchdowns Touchdowns
1.	2001-09	RB LaDainian Tomlinsor	ı* 153
2.	2003-18	TE Antonio Gates	116
3.	1962-70	FL Lance Alworth*	83
4.	1966-76	WR Gary Garrison	58
5.	2013-Present	WR Keenan Allen	49
6.	2017-Present	RB Austin Ekeler	48
7.	2015-19	RB Melvin Gordon III	47
	1976-86	WR Charlie Joiner*	47

GAMES WITH 100-PLUS RECEIVING YDS, CHARGERS HISTORY

Rank	Seasons	Player	Games
1.	1962-70	FL Lance Alworth*	41
2.	2013-Present	WR Keenan Allen	31
3.	1979-87	TE Kellen Winslow*	24
4.	1976-86	WR Charlie Joiner*	23
	1966-76	WR Gary Garrison	23
		*5 - 11 11	

*Pro Football Hall of Famer

AUSTIN EKELER

AN OLD HEAD ON YOUNG SHOULDERS

With a touchdown grab on a 14-yard catch-and-run in Week 4, **Austin Ekeler** became the youngest running back in the common draft era (since 1967) to reach 25 career touchdown catches.

The dynamic receiving back was already the second running back in the common draft era to reach 20 career receiving scores before turning 27-years-old. He was 26 years, 181 days old when he hauled in his 20th touchdown reception in Week 10 of 2021.

YOUNGEST TO REACH 25 CAREER RECEIVING TDs, RUNNING BACKS, COMMON DRAFT ERA (SINCE 1967)

Rank	Team/s	Player	Age (Years-Days)
1.	LAC	Austin Ekeler	27-138
2.	Ind./StL	Marshall Faulk	28-265
3.	N.E.	James White	28-335
4.	Phi.	Brian Westbrook	29-13
5.	S.D./N.O.	Darren Sproles	29-193

RUNNING BACKS TO REACH 20 CAREER RECEIVING TOUCHDOWNS BEFORE TURNING 27-YEARS-OLD, COMMON DRAFT ERA (SINCE 1967)

Season	Team	Player	Age (Years-Days)
2021	N.O.	Alvin Kamara	26-161
2021	LAC	Austin Ekeler	26-181
1977	Min.	Chuck Foreman	26-333

HAULING IN PASSES

With 27 receptions this season, **Austin Ekeler** ranks third among all AFC players in 2022. His 309 career receptions are a conference-best and rank third in the NFL among running backs since he entered the league in 2017.

RECEPTIONS LEADERS, AFC, 2022

Rank	Team	Player	Receptions
1.	Buf.	WR Stefon Diggs	31
	Mia.	WR Tyreek Hill	31
3.	LAC	RB Austin Ekeler	27
4.	K.C.	TE Travis Kelce	26
	L.V.	WR Davante Adams	26

RECEPTIONS LEADERS, RUNNING BACKS, NFL, SINCE 2017

<u>Rank</u>	Team	Player	<u>Receptions</u>
1.	N.O.	RB Alvin Kamara	378
2.	Car.	RB Christian McCaffrey	376
3.	LAC	RB Austin Ekeler	309
4.	N.E.	RB James White	276
5.	Dal.	RB Ezekiel Elliott	261



KFFPING SCORF

After tying for an NFL-best 20 scrimmage touchdowns last year, Austin Ekeler reached the end zone three times in 2022. His 23 scrimmage touchdowns over the last two seasons are the most in the NFL over the last two seasons are the most over that span.

Ekeler's 142 points scored in that time are the most among nonkickers since the start of the 2021 season.

SCRIMMAGE TOUCHDOWNS LEADERS, NFL, SINCE 2021

Rank	Team	Player	Scrimmage TDs
1.	LAC	RB Austin Ekeler	23
2.	Ind.	RB Jonathan Taylor	21
3.	LAR	WR Cooper Kupp	20
4.	Ari.	RB James Conner	19
5.	N.E.	RB Damien Harris	18

POINTS LEADERS, NON-KICKERS, NFL, SINCE 2021

Rank	Team	Player	Points Scored
1.	LAC	RB Austin Ekeler	142
2.	Ind.	RB Jonathan Taylor	126
3.	LAR	WR Cooper Kupp	122
4.	Ari.	RB James Conner	114
5.	N.E.	RB Damien Harris	108

VAC ATTACK

Austin Ekeler leads the NFL this season with 235 yards after catch. He led the conference in 2019 with 940 yards after catch and ranks No. 1 in the NFL since the start of that season with 2,276 yards after catch.

YARDS AFTER CATCH LEADERS, NFL, 2022

Rank	Team	Player	Yards After Catch
1.	LAC	RB Austin Ekeler	235
2.	Phi.	TE Dallas Goedert	204
3.	S.F.	WR Deebo Samuel	191
4.	LAR	WR Cooper Kupp	178
5.	_	Two Other Players	173

YARDS AFTER CATCH LEADERS, NFL, SINCE 2019

Rank	Team/s	Player	Yards After Catch
1.	LAC	RB Austin Ekeler	2,276
2.	LAR	WR Cooper Kupp	2,087
3.	S.F.	WR Deebo Samuel	1,830
4.	N.O.	RB Alvin Kamara	1,742
5.	G.B./L.V.	WR Davante Adams	1,691

AUSTIN EKELER



MULTI-TOUCHDOWN AFFAIRS

Austin Ekeler registered his first three-touchdown game in Week 1 of 2019, helping the Bolts defeat Indianapolis in overtime. With his three-touchdown game last week at Houston, Ekeler's four career games with at least three scrimmage scores ranks tied for No. 2 in the NFL since the start of the 2019 season.

The dynamic running back now has seven career games with a rushing and receiving touchdown, the most in the NFL since the start of the 2019 season and tied for the fourth-most since he came into the league in 2017.

Ekeler's seven career games with a rushing touchdown and receiving touchdown are tied for the most in franchise history.

GAMES WITH THREE-PLUS SCRIMMAGE TOUCHDOWNS, NFL. SINCE 2019

Rank	Team/s	Player	Games
1.	Ten.	RB Derrick Henry	5
2.	LAC	RB Austin Ekeler	4
	GB	RB Aaron Jones	4
4.	Min./Buf.	WR Stefon Diggs	3

GAMES WITH A RUSHING TOUCHDOWN AND RECEIVING TOUCHDOWN, NFL, SINCE 2019

Rank	Team	Player	<u>Games</u>
1.	LAC	RB Austin Ekeler	7
2.	Car.	RB Christian McCaffrey	5
	Dal.	RB Ezekiel Elliott	5
4.	G.B.	RB Aaron Jones	4
	N.O.	RB Alvin Kamara	4

In 2021's Week 11 win against Pittsburgh on Sunday Night Football, Ekeler scored four scrimmage touchdowns (two rushing, two receiving). He was the only AFC player that season to score a touchdown in each quarter of a single game. It marked Ekeler's third game of the season with a rushing score and a touchdown catch. He had an NFL-best four such performances in 2021, tying for the second-most in a season in NFL history.

GAMES WITH A RUSHING TOUCHDOWN AND RECEIVING TOUCHDOWN, SINGLE SEASON, NFL HISTORY

Rank	Season	Team	Player	Games
1.	1975	Min.	RB Chuck Foreman	5
2.	2021	LAC	RB Austin Ekeler	4
	_	_	Eight Other Players	4

HANDS TEAM

Austin Ekeler has solidified himself as one of the most dynamic receiving backs in the NFL. He already has the most receiving scores by a running back through their first six seaons in the common draft era (since 1967).

The Western State Colorado product ranks tied for No. 7 in receiving touchdowns among running backs in the common draft era. His 25 receiving touchdowns are tied for the fourth-most in the common draft era by a running back with a single team.

RECEIVING TOUCHDOWNS THROUGH FIRST SIX SEASONS, RBs, NFL, COMMON DRAFT ERA (SINCE 1967)

Rank	Team	Player	Receiving TDs
1.	LAC	Austin Ekeler	25
2.	N.E.	James White	24
3.	Min.	Chuck Foreman	23
	Phi.	Brian Westbrook	23
5.	N.O.	Alvin Kamara	20

CAREER RECEIVING TOUCHDOWNS, RUNNING BACKS, NFL, COMMON DRAFT ERA (SINCE 1967)

Rank	Team/s	Player	Receiving TDs
1.	Ind./StL	Marshall Faulk	36
2.	S.D./N.O./Phi.	Darren Sproles	32
3.	Phi./S.F.	Brian Westbrook	30
	S.D./Cin./T.B./Cle.	James Brooks	30
5.	Ari./Was./Buf./N.E.	Larry Centers	28
6.	Phi./Mia./N.E./NYJ	Keith Byars	27
7.	LAC	Austin Ekeler	25
	N.E.	James White	25
8.	Buf./S.D./Hou.*	Ronnie Harmon	24
			*Houston Oilers

RECEIVING TOUCHDOWNS WITH A SINGLE TEAM, RBs, NFL, COMMON DRAFT ERA (SINCE 1967)

Rank	Team	Player	Receiving TDs
1.	Eagles	Brian Westbrook	29
2.	Bengals	James Brooks	27
	Rams	Marshall Faulk	27
4.	Chargers	Austin Ekeler	25
	Patriots	James White	25
6.	Vikings	Chuck Foreman	23

Ekeler has hauled in at least two receiving scores in each of his first five seasons, joining Hall of Famer Marcus Allen as the only running backs to do so since the 1970 NFL-AFL Merger. There has not been a running back over that span to have two or more receiving scores in each of their first six pro seasons.

SEASONS WITH MULTIPLE RECEIVING TDs, FIRST FIVE PROFESSIONAL SEASONS. RBs. NFL. SINCE 1970

Rank	Team	Player	No. of Seasons
1.	Chargers	Austin Ekeler	5
	Raiders	Marcus Allen	5
3.	_	16 Other Players	4

AUSTIN EKELER

SIGNED, SEALED, DELIVERED



In Week 5 of the 2021 season, **Austin Ekeler** hauled in a receiving score and ran in two others in the fourth quarter to seal the victory over Cleveland. He became the first player in over a decade and just the fifth since at least 1991 to have three scrimmage touchdowns in a single fourth quarter.

PLAYERS WITH THREE-PLUS SCRIMMAGE TOUCHDOWNS IN A SINGLE FOURTH QUARTER, NFL, SINCE 1991

<u>Season</u>	Week	Team	<u>Player</u>	Scrimmage TDs
2021	5	LAC	RB Austin Ekeler	3
2009	8	Hou.	RB Ryan Moats	3
2008	12	Atl.	RB Michael Turner	3
2002	1	K.C.	RB Priest Holmes	3
1991	16	S.D.	RB Rod Bernstine	3

100 MILES AND RUNNIN'

In the team's 45-10 win over Jacksonville in 2019, **Austin Ekeler** recorded the 35th 100-yard rushing and 100-yard receiving performance in league annals on just 12 offensive touches — the fewest in a 100/100 performance in NFL history.

Ekeler's effort was the fourth such performance by an undrafted running back in the common draft era (since 1967) and the third in team history (second by a Charger in the regular season.)

PLAYERS WITH 100 RUSHING YDS AND 100 RECEIVING YDS, SINGLE GAME, MAX. 15 TOUCHES, NFL HISTORY

Season	Team	Player	Rush Yds	Rec. Yds	Touches
2019	LAC	Austin Ekeler	101	112	12
1986	Dal.	Herschel Walker	122	170	15
1954	ChiC*	Ollie Matson	115	161	15
				*Chicago	Cardinals

PLAYERS WITH 100 RUSHING YARDS AND 100 RECEIVING YARDS, SINGLE GAME, CHARGERS HISTORY

Season	Player	Rush Att	Rush Yds	Rec.	Rec. Yds
2019	Austin Ekeler	8	101	4	112
1985	Lionel James	12	127	5	118
1963	Keith Lincoln*	13	206	7	123

*Only postseason 100/100 performance in pro football history

END ZONE EKELER

With 12 rushing touchdowns and eight receiving scores last year, **RB Austin Ekeler** registered the sixth season in NFL history with at least eight rushing scores and eight touchdown catches. He's the only AFC player ever to do so.

Ekeler hauled in eight receiving scores for the second season in his career, joining Hall of Fame RB Marshall Faulk (2000 and '01) as the only running backs in the common draft era (since 1967) with multiple seasons of eight-plus touchdown grabs.

PLAYERS WITH EIGHT RUSHING TOUCHDOWNS AND EIGHT TOUCHDOWN CATCHES, SINGLE SEASON, NFL HISTORY

<u>Season</u>	Team	Player	Rush TDs	Rec. TDs
2021	LAC	RB Austin Ekeler	12	8
2001	StL	RB Marshall Faulk	12	9
2000	StL	RB Marshall Faulk	18	8
1975	Min.	RB Chuck Foreman	13	9
1966	Dal.	RB Dan Reeves	8	8
1949	NYG	RB Gene Roberts	9	8
2000 1975 1966	StL Min. Dal.	RB Marshall Faulk RB Chuck Foreman RB Dan Reeves	18 13 8	

UNDER THE LIGHTS

In four prime-time games in 2021, **Austin Ekeler** scored nine scrimmage touchdowns, tying for the second-most in a single season in NFL history. His six scrimmage scores on *Sunday Night Football* tied for the most in a season ever (Dez Bryant in 2014, Randy Moss in 2007, LaDainian Tomlinson in 2006).

MOST PRIME-TIME SCRIMMAGE TOUCHDOWNS, SINGLE SEASON, NFL HISTORY

Rank	Season	Team	Player	Scrimmage TDs
1.	2007	N.E.	WR Randy Mos	s 11
2.	2021	LAC	RB Austin Ekele	er 9
	1995	Dal.	RB Emmitt Smit	th 9

EKELER NEARS 50 TOUCHDOWNS

Austin Ekeler is closing in on 50 career touchdowns, needing just two in order to reach the half-century mark. He would become the second running back and fifth player in team history to do so.

CAREER TOUCHDOWNS, CHARGERS HISTORY

Rank	Seasons	Player '	<u>Touchdowns</u>
1.	2001-09	RB LaDainian Tomlinson	* 153
2.	2003-18	TE Antonio Gates	116
3.	1962-70	FL Lance Alworth*	83
4.	1966-76	WR Gary Garrison	58
5.	2013-Present	WR Keenan Allen	49
6.	2017-Present	RB Austin Ekeler	48
7.	2015-19	RB Melvin Gordon III	47
	1976-86	WR Charlie Joiner*	47
		*Dua Faathall	11-11 -6

*Pro Football Hall of Famer

MIKE WILLIAMS



CLUTCH SCORING GRABS

Since entering the NFL in 2017, **Mike Williams** has recorded a league-leading seven go-ahead scores in the fourth quarter or overtime.

GO-AHEAD TOUCHDOWNS IN FOURTH QUARTER OR OVERTIME, NFL, SINCE 2017

Rank	Team/s	Player	Go-Ahead TDs
1.	LAC	WR Mike Williams	7
2.	LAC/Den.	RB Melvin Gordon III	6
	LAR	WR Cooper Kupp	6
4.	G.B.	WR Davante Adams	5
	Hou./Ari.	WR DeAndre Hopkins	5
	L.V.	RB Josh Jacobs	5
	Ten.	RB Derrick Henry	5

Williams hauled in seven touchdowns from **QB Justin Herbert** in the fourth quarter or overtime in 2021 — five were go-ahead scores and another was a game-tying touchdown.

His five go-ahead touchdowns in the fourth quarter or overtime set a single-season NFL record, while his six game-tying or go-ahead scores in the fourth quarter or overtime were also an all-time best in a season. Williams' seven touchdown grabs in the fourth quarter tied for the most in a season since at least 1991.

GO-AHEAD TOUCHDOWNS IN FOURTH QUARTER OR OVERTIME, SINGLE SEASON, NFL HISTORY

Rank	Season	Team	Player	Go-Ahead TDs
1.	2021	LAC	WR Mike Williams	5
2.	2021	LAR	WR Cooper Kupp	4
	2014	Min.	RB Matt Asiata	4
	2012	Atl.	RB Michael Turner	4
	1989	G.B.	WR Sterling Sharp	e 4
	1985	Hou.*	RB Mike Rozier	4
	1985	S.F.	RB Roger Craig	4
	1979	StL	RB Ottis Andersor	n 4

*Houston Oilers

GAME-TYING OR GO-AHEAD TOUCHDOWNS IN FOURTH QUARTER OR OVERTIME, SINGLE SEASON, NFL HISTORY

<u>Rank</u>	Season	<u>Team</u>	Player	Go-Ahead TDs
1.	2021	LAC	WR Mike Williams	6
2.	1989	G.B.	WR Sterling Sharp	pe 5
3.	_	_	15 Other Players	4

STREAK OF BIG ROAD PERFORMANCES

Mike Williams is currently on a streak of four consecutive road games with 100-plus receiving yards. It's tied for the eighth-longest streak of road games in NFL history. With another performance of 100 or more yards at Cleveland, Williams would tie former Cincinnati WR Chad Johnson for the longest such streak by an AFC player in history.

MOST CONSECUTIVE ROAD GAMES WITH 100-PLUS RECEIVING YARDS, NFL HISTORY

Rk.	Player	Dates	Consec. Games
1.	WR Calvin Johnson	Nov. 4, 2012-Sept.	22, 2013 6
	WR Jerry Rice	Nov. 12, 1995-Oct.	6, 1996 6
	WR Michael Irvin	Sept. 4, 1995-Nov.	19, 1995 6
	WR Jerry Rice	Oct. 14, 1990-Dec.	30, 1990 6
5.	WR Steve Smith	Sept. 25, 2005-No	v. 20, 2005 5
	WR Mushin Muhammad	Oct. 31, 2004-Dec.	26, 2004 5
	WR Chad Johnson	Nov. 10, 2002-Sept	t. 14, 2003 5
8.	WR Mike Williams	Dec. 5, 2021-Prese	nt 4
	20 Other Streaks		4

BIG-PLAY MIKE WILLIAMS

Mike Williams led the AFC and tied for an NFL-high nine receptions of 40-plus yards in 2021. Over the last two seasons, his 10 catches of at least 40 yards lead the league. Since his breakout year in his second pro season in 2018, Williams' 21 catches of 40 or more yards rank No. 2 in the NFL.

RECEPTIONS OF 40-PLUS YARDS, NFL, SINCE 2021

Rank	Team	Player	40-Yard Reception	S
1.	LAC	WR Mike Willia	ims 1	0
	S.F.	WR Deebo San	nuel 1	0
3.	LAR	WR Cooper Ku	рр	9
4.	Cin.	WR Ja'Marr Ch	ase	8
5.	Min.	WR Justin Jeff	erson	7
	Sea.	WR Tyler Lock	ett	7

RECEPTIONS OF 40-PLUS YARDS, NFL, SINCE 2018

Rank	Team	Player 40-Yard Recep	tions
1.	K.C./Mia.	WR Tyreek Hill	25
2.	LAC	WR Mike Williams	22
3.	Min./Buf.	WR Stefon Diggs	21
4.	T.B.	WR Mike Evans	19
5.	G.B./K.C.	WR Marquez Valdes-Scantling	18
	LAR	WR Cooper Kupp	18
	Sea.	WR Tyler Lockett	18

MIKE WILLIAMS

WILLIAMS ABOVE AVERAGE

Since entering the NFL in 2017, **Mike Williams** has 245 catches for 3,920 yards for a career receiving average of 16.0 yards. His career average is the third-best in the NFL since 2017 among players with at least 200 catches. Williams' 20.4 average in 2019 is still the best in a single-season over that span (min. 40 rec.).

RECEIVING AVG. LEADERS, MIN. 200 REC., NFL, SINCE 2017 Rank Team/s Player Receiving Avg. 1. Det./NYG WR Kenny Golladay 16.3

1.	Det./NYG	WR Kenny Golladay	16.3
2.	Ten./Phi.	WR A.J. Brown	16.2
3.	LAC	WR Mike Williams	16.0
4.	T.B.	WR Mike Evans	15.5

RECEIVING AVERAGE LEADERS, SINGLE SEASON, MIN. 40 RECEPTIONS, NFL, SINCE 2017

Rank	Season	Team	Player	Rec. Avg.
1.	2019	LAC	WR Mike Williams	20.4
2.	2019	Ten.	WR A.J. Brown	20.2
3.	2018	T.B.	WR DeSean Jackson	18.9

LOOK UP AT THE LEADERBOARD

Mike Williams ranks No. 4 in the AFC over the last five seasons in receiving touchdowns, hauling in 28 in that span. He also ranks tied for fifth in touchdown grabs over the last two years.


RECEIVING TOUCHDOWNS LEADERS, AFC, SINCE 2018

Rank	Team/s	Player	Receiving TDs
1.	K.C./Mia.	WR Tyreek Hill	45
2.	K.C.	TE Travis Kelce	38
3.	Bal.	TE Mark Andrews	32
4.	LAC	WR Mike Williams	28
5.	LAC	WR Keenan Allen	26

RECEIVING TOUCHDOWNS LEADERS, AFC, SINCE 2021

Rank	Team/s	Player	Receiving TDs
1.	Cin.	WR Ja'Marr Chase	15
2.	Buf.	WR Stefon Diggs	14
3.	Bal.	TE Mark Andrews	12
	K.C.	TE Travis Kelce	12
5.	LAC	WR Mike Williams	11
	K.C./Mia.	WR Tyreek Hill	11
7.	LAC	RB Austin Ekeler	9
	_	Four Other Players	9

WILLIAMS PERFORMS AT ARROWHEAD



With his 15-yard touchdown grab in the third quarter of Week 2 at Kansas City, **Mike Williams** registered his seventh career touchdown (six receiving, one rushing) at GEHA Field at Arrowhead Stadium. His seven scores are the most ever by any visiting player at Arrowhead Stadium.

Williams finished the day with eight receptions for 113 yards (14.1 avg.) and the touchdown. The performance made him the only visiting player in history to record three-straight games at Arrowhead Stadium with 100-plus receiving yards and a touchdown.

MOST TOUCHDOWNS SCORED, VISITING PLAYERS, ARROWHEAD STADIUM, ALL-TIME

<u>Rank</u>	Team	Player	GP [^]	TDs
1.	Chargers	WR Mike Williams	6	7
	Chargers	RB LaDainian Tomlinson*	9	6
	Chargers	TE Antonio Gates	15	6
	Colts	WR Marvin Harrison*	4	6
	Den./NYJ	WR Eric Decker	6	6
6.	Chargers	RB Gary Anderson	4	5
	Broncos	WR Haven Moses	10	5
	Broncos	TE Shannon Sharpe*	11	5

^Games played at GEHA Field at Arrowhead Stadium *Pro Football Hall of Famer

DERWIN JAMES JR.



A DEFENSIVE CHESS PIECE

With a seven-yard sack in the first quarter of the Week 1 win over the Raiders, **Derwin James Jr.**, who appeared in his 37th career NFL game that day, reached 6.5 career sacks. He has the secondmost sacks among defensive backs since he entered the NFL in 2018 with less than 50 games played.

SACKS, DEFENSIVE BACKS, FEWER THAN 50 GAMES PLAYED, NFL, SINCE 2018

Rank	Team/s	Player	GP	Sacks
1.	Mia.	S Brandon Jones	35	7.0
2.	LAC	S Derwin James Jr.	40	6.5
3.	K.C.	CB L'Jarius Sneed	28	6.0
	T.B.	S Antoine Winfield Jr.	33	6.0
	NYG/Was.	S Landon Collins	47	6.0
4.	Car.	S Eric Reid	29	5.0

DERWIN'S PICKS AND SACKS BY PASSER

Derwin James Jr., has recorded five interceptions and 6.5 sacks in his career. He has brought down Baker Mayfield the most, totaling 1.5 sacks of the Oklahoma product. Below is a look at his career regular-season sacks and interceptions by passer:

REGULAR-SEASON CAREER INTS BY PASSER (5)

<u>INTS</u>	Passer	Most Recent INT
1	QB Derek Carr	Oct. 4, 2021 vs. L.V.
	QB Jared Goff	Sept. 23, 2018 at LAR
	QB Drew Lock	Nov. 28, 2021 at Den.
	QB Ben Roethlisberger	Dec. 2, 2018 at Pit.
	QB Josh Rosen	Nov. 25, 2018 vs. Ari.

REGULAR-SEASON CAREER SACKS BY PASSER (6.5)

Sacks	Passer	Most Recent Sack
1.5	. QB Baker Mayfield	Oct. 10, 2021 vs. Cle.
1.0	. QB Josh Allen	Sept. 16, 2018 at Buf.
	QB C.J. Beathard	Sept. 30, 2018 vs. S.F.
	QB Derek Carr	Sept. 11, 2022 vs. L.V.
	QB Patrick Mahomes	Sept. 9, 2018 vs. K.C.
0.5	. QB Joe Burrow	Dec. 5, 2021 at Cin.
	QB Dak Prescott	Sept. 19, 2021 vs. Dal.

GO TWO-FORTY

Derwin James Jr., is one of just four defensive backs since at least 1991 to record 250 tackles, five interceptions and a sack within the first 40 games of a career. His 287 tackles were the most by any defensive back through their first 40 career games since at least 1991.

DBs WITH 250 TACKLES, FIVE INTERCEPTIONS AND A SACK, FIRST 40 CAREER GAMES, NFL, SINCE 1991

Seasons	Team	Player	Sacks	INTs	Tackles
2018-22	LAC	S Derwin James Jr.	6.5	5	287
2015-17	NYG	S Landon Collins	4.0	7	281
2010-13	G.B.	S Morgan Burnett	3.0	6	265
2004-07	NYG	S Gibril Wilson	6.0	8	275

TACKLES, DBs, FIRST 40 CAREER GAMES, NFL, SINCE 1991

<u>Rank</u>	<u>Team</u>	Player	<u> Tackies</u>
1.	LAC	S Derwin James Jr.	287
2.	Jax.	S Johnathan Cyprien	282
3.	NYG	S Landon Collins	281
4.	Atl.	S Keanu Neal	278
5.	NYG	S Gibril Wilson	275



A GAME-WRECKER

Derwin James Jr., posted 118 tackles, two interceptions, two sacks, three forced fumbles, five passes defensed, seven tackles for loss and seven quarterback hits in 2021. H became the fourth defensive back since at least 2000 to have 100 tackles, three forced fumbles, mutliple sacks and multiple interceptions in a single season.

DEFENSIVE BACKS WITH 100 TACKLES, THREE FORCED FUMBLES, MULTIPLE SACKS AND MULTIPLE INTERCEPTIONS, SINGLE SEASON, NFL, SINCE 2000

<u>Season</u>	Team	Player	Sacks	<u>FF</u>	<u>Tackles</u>
2021	LAC	S Derwin James Jr.	2.0	3	118
2019	Ten.	CB Logan Ryan	4.5	4	113
2004	N.E.	S Rodney Harrison	3.0	3	129
2000	Car.	S Mike Minter	2.0	3	116

KHALIL MACK



AMONG THE GAME'S BEST

With 5.0 sacks and five tackles for loss this year, **Khalil Mack** is among the NFL leaders four weeks into the 2022 season.

SACKS LEADERS, NFL, 2022

Rank	Team	Player	<u>Sacks</u>
1.	S.F.	DL Nick Bosa	6.0
2.	Pit.	LB Alex Highsmith	5.5
3.	LAC	OLB Khalil Mack	5.0
	G.B.	LB Rashan Gary	5.0
5.	_	Seven Other Players	4.0

TACKLES FOR LOSS LEADERS, NFL, 2022

<u>Rank</u>	<u>Team</u>	Player	Tackles for Loss
1.	L.V.	DE Maxx Crosby	8
2.	Was.	DT Jonathan Allen	7
3.	Dal.	LB Micah Parsons	6
	Min.	OLB Za'Darius Smith	6
	S.F.	DL Nick Bosa	6
6.	LAC	OLB Khalil Mack	5
	_	12 Other Players	5

A VERSATILE DEFENDER

On Kansas City's second drive of the Week 2 matchup, **Khalil Mack** and **LB Drue Tranquill** forced a third-and-16 by bringing down Chiefs QB Patrick Mahomes for a nine-yard loss to reach 3.5 sacks for the season. The takedown brought Mack to 80.0 career sacks, making him is the only player to eclipse that mark and have multiple interceptions returned for a touchdown since he entered the NFL in 2014.

SACKS LEADERS WITH MULTIPLE INTERCEPTIONS RETURNED FOR TOUCHDOWNS, ACTIVE NFL PLAYERS

Rank	Team/s	Player	INT-TDs	Sacks
1.	Hou./Ari.	DE J.J. Watt	2	104.0
2.	Cin./Sea./K.C.	DE Carlos Dunlap II	2	98.0
3.	Oak./Chi./LAC	OLB Khalil Mack	2	81.5
4.	T.B.	LB Lavonte David	2	27.0

MACK ATTACK

Since entering the NFL in 2014, **Khalil Mack** has totaled 81.5 sacks, good for the fifth-most in over that span. He's one of football's top defenders at forcing turnovers, ranking No. 2 in strip-sacks and tied for second in forced fumbles since entering the professional ranks.

Mack's 235 career hurries lead the league since he entered the NFL in 2014, while his 388 pressures rank No. 2 over that span.

SACKS LEADERS, NFL, SINCE 2014

Rank	Team/s	Player	Sacks
1.	LAR	DL Aaron Donald	100.0
2.	N.E./Ari./L.V.	OLB Chandler Jones	90.0
3.	N.O.	DE Cameron Jordan	87.0
4.	Den./LAR/Buf.	OLB Von Miller	83.5
5.	Oak./Chi./LAC	OLB Khalil Mack	81.5
6.	K.C./Ind./Bal.	OLB Justin Houston	77.5

STRIP-SACKS LEADERS, NFL, SINCE 2014

Rank	Team/s	Player Str	<u>ip Sacks</u>
1.	N.E./Ari./L.V.	OLB Chandler Jones	26
2.	Oak./Chi./LAC	OLB Khalil Mack	19
3.	StL/LAR/Mia./Dal./Chi.	LB Robert Quinn	18
4.	LAR	DL Aaron Donald	17
	Jax./Min./Bal./L.V./Ind.	DE Yannick Ngakoue	17

FORCED FUMBLES LEADERS, NFL, SINCE 2014

Rank	Team/s	Player Forced Fu	<u>ımbles</u>
1.	N.E./Ari./L.V.	OLB Chandler Jones	29
2.	Oak./Chi./LAC	OLB Khalil Mack	24
	T.B.	LB Lavonte David	24
4.	LAR	DL Aaron Donald	23
	StL/LAR/Mia./Dal./Chi.	LB Robert Quinn	23
6.	Pit.	LB T.J. Watt	22

QUARTERBACK HURRIES LEADERS. NFL. SINCE 2014

Rank Team/s		Player Hur			
1.	Oak./Chi./LAC	OLB Khalil Mack	235		
2.	LAR	DL Aaron Donald	202		
3.	Den./LAR/Buf.	OLB Von Miller	196		
4.	Was./Phi.	LB Ryan Kerrigan	195		
5.	Buf./Hou.	DL Jerry Hughes	194		
	N.O.	DE Cameron Jordan	194		

DEFENSIVE PRESSURES LEADERS. NFL. SINCE 2014

Rank	Team/s	Player	Pressures	
1.	LAR	DL Aaron Donald	428	
2.	Oak./Chi./LAC	OLB Khalil Mack	388	
3.	Den./LAR/Buf.	OLB Von Miller	366	
	N.O.	DE Cameron Jordan	366	
5.	Hou./Ari.	DE J.J. Watt	365	

KHALIL MACK

MACK'S SACKS AND PICKS BY PASSER

Khalil Mack has sacked 37 different players in the regular season for a total of 81.5 career sacks. He dropped QB Brock Osweiler six times in his career, including five times in a single game. Mack has also picked off three passes, including two that he returned for a touchdown. Below is a look at his career regular-season sacks and interceptions by quarterback:

REGULAR-SEASON CAREER SACKS BY PASSER (81.5)

Caste		Most Descrit Cools
<u>Sacks</u>	Passer	Most Recent Sack
	QB Brock Osweiler	Nov. 21, 2016 at Oak.
5.5	QB Aaron Rodgers	Oct. 17, 2021 at Chi.
	QB Alex Smith	Dec. 10, 2017 at K.C.
	QB Trevor Siemian	Nov. 26, 2017 vs. Den.
4.0	QB Derek Carr	Sept. 11, 2022 L.V.
	QB Kirk Cousins	Dec. 20, 2020 at Min.
3.0	QB Tom Brady	Oct. 8, 2020 vs. T.B.
	QB Jared Goff	Oct. 3, 2021 vs. Det.
	QB Josh McCown	Sept. 17, 2017 vs. NYJ
	QB Dak Prescott	Dec. 5, 2019 vs. Dal.
2.0		Sept. 23, 2018 at Ari.
	QB Teddy Bridgewater	Oct. 18, 2020 at Car.
	QB Joe Flacco	Sept. 15, 2019 at Den.
	QB Daniel Jones	Sept. 20, 2020 vs. NYG
	QB Colin Kaepernick	Dec. 7, 2017 vs. S.F.
	QB Case Keenum	Sept. 23, 2019 at Was.
	QB Patrick Mahomes	Sept. 15, 2022 at K.C.
	QB Marcus Mariota	Nov. 29, 2015 at Ten.
	QB Baker Mayfield	Sept. 26, 2021 at Cle.
	QB Philip Rivers	Oct. 27, 2019 vs. LAC
	QB Geno Smith	Dec. 3, 2017 vs. NYG
	QB Matthew Stafford	Nov. 11, 2018 vs. Det.
	QB Jameis Winston	Oct. 30, 2016 at T.B.
1.0		Oct. 23, 2016 at Jax.
	QB Drew Brees	Nov. 1, 2020 vs. N.O.
	QB Joe Burrow	Sept. 19, 2021 vs. Cin.
	QB Jay Cutler	Oct. 4, 2015 at Chi.
	QB Ryan Fitzpatrick	Sept. 30, 2018 vs. T.B.
	QB DeShone Kizer	Sept. 9, 2018 at G.B.
	QB Eli Manning	Dec. 2, 2018 at NYG
	QB Davis Mills	Oct. 2, 2022 at Hou.
	QB Cam Newton	Nov. 27, 2016 vs. Car.
	QB Kyle Orton	Dec. 21, 2014 vs. Buf.
	QB Tyrod Taylor	Dec. 4, 2016 vs. Buf.
	QB Deshaun Watson	Dec. 13, 2020 vs. Hou.
	QB Russell Wilson	Sept. 17, 2018 vs. Sea.
0.5	QB Matt Ryan	Sept. 27, 2020 at Atl.

REGULAR-SEASON CAREER INTS BY PASSER (3)

<u>INTs</u>	Passer	Most Recent INT
1	QB Kirk Cousins	Nov. 16, 2020 vs. Min.
	QB DeShone Kizer	Sept. 9, 2018 at G.B.
	OR Cam Newton	Nov 27 2016 vs Car



BRING THE HEAT

With 5.0 sacks on the year, **OLB Khalil Mack** has the fourth-most sacks in Chargers history through the first four games of a season. He's 2.5 sacks away from tying for the most by a Charger in the first five games of a season.

SACKS THROUGH FIRST FIVE GAMES OF A SEASON, CHARGERS HISTORY

<u>Rank</u>	Season	Player	Sacks
1.	2017	DE Melvin Ingram III	7.5
2.	2010	LB Shaun Phillips	6.0
	2006	LB Shaun Phillips	6.0
4.	2006	LB Shawne Merriman	5.5
	1986	DE Lee Williams	5.5
6.	2022	OLB Khalil Mack	5.0
	1985	DE Lee Williams	5.0

AN ELECTRIC DEBUT

In his Chargers debut, **Khalil Mack** posted six tackles (five solo), four quarterback hits and three sacks, including a strip-sack to seal the game in the fourth quarter.

According to the Elias Sports Bureau, Mack became the seventh player to post three or more sacks when making a debut with a team since sacks became an official stat in 1982.

PLAYERS WITH THREE-PLUS SACKS IN A TEAM DEBUT, SINCE 1982

<u>Team</u>	Player	Game	<u>Sacks</u>
LAC	OLB Khalil Mack	Sept. 11, 2022 vs. L.V.	3.0
Jax.	DE Calais Campbell	Sept. 10, 2017 at Hou.	4.0
K.C.	DE Vonnie Holliday	Sept. 7, 2003 vs. S.D.	3.0
Ten.	DE Carlos Hall	Sept. 8, 2002 vs. Phi.	3.0
Ind.	DE Chad Bratzke	Sept. 12, 1999 vs. Buf.	3.0
Atl.	DE Gary Burley	Sept. 2, 1984 at N.O.	3.0
Cle.	LB Chip Banks	Sept. 12, 982 at Sea.	3.0

The three sacks were good for the second-most in a single game for his career, trailing only a five-sack performance at Denver in 2015. Mack is the first Charger to post three sacks on Kickoff Weekend since **LB Shawne Merriman** in 2006.

J.C. JACKSON

MR_INT

Entering his fifth season in the NFL, **J.C. Jackson** has logged 25 interceptions. His 25 picks are already among the most through a player's first five pro seasons in the Super Bowl era (since 1966).

INTERCEPTIONS THROUGH FIRST FIVE SEASONS, NFL, SUPER BOWL ERA (SINCE 1966)

Rank	Team/s	Player	Interceptions
1.	Det.	CB Lem Barney	35
2.	Dal.	CB Everson Walls	34
3.	K.C.	S Gary Barbaro	31
4.	Mia.	S Jake Scott	29
5.	Oak.	CB Lester Hayes	28
6.	K.C./LAR/Bal.	CB Marcus Peters	27
	Bal.	S Ed Reed	27
8.	Sea.	CB Richard Sherman	26
	Pit.	S Darren Perry	26
	Phx.*/Ari.	CB Aeneas Williams	26
	Sea.	S Kenny Easley	26
	Sea.	S John Harris	26
13.	N.E./LAC	CB J.C. Jackson	25
	_	Six Other Players	25
		*51	

*Phoenix Cardinals

BALL HAWK

J.C. Jackson has logged 27 total takeaways (25 interceptions, two fumble recoveries) in his career. He leads all NFL players in takeaways and interceptions since he entered the league in 2018.

INTERCEPTION LEADERS, NFL, SINCE 2018

Rank	Team/s	Player	Interceptions
1.	N.E./LAC	CB J.C. Jackson	25
2.	Mia.	CB Xavien Howard	23
3.	Buf.	S Jordan Poyer	17
	Den.	S Justin Simmons	17
5.	Dal.	CB Trevon Diggs	16
	Hou./K.C./N.O.	S Tyrann Mathieu	16
	Mia./Pit.	S Minkah Fitzpatrick	16
	Det./Sea.	S Quandre Diggs	16
	Ten.	S Kevin Byard	16

DEFENSIVE TAKEAWAY LEADERS, NFL, SINCE 2018

<u>Rank</u>	<u>Team/s</u>	Player	<u>Takeaways</u>
1.	N.E./LAC	CB J.C. Jackson	27
2.	Mia.	CB Xavien Howard	26
3.	Buf.	S Jordan Poyer	21
	Hou./K.C./N.O.	S Tyrann Mathieu	21
	Mia./Pit.	S Minkah Fitzpatrick	21
6.	Den.	S Justin Simmons	19



J.C.'S INTERCEPTIONS BY PASSER

J.C. Jackson has recorded 25 career interceptions, including Bills QB Josh Allen four times. Below is a look at his career regular-season interceptions by passer:

REGULAR-SEASON CAREER INTS BY PASSER (25)

INTs	Passer	Most Recent INT
4	. QB Josh Allen	Nov. 1, 2020 at Buf.
3	. QB Sam Darnold	Nov. 7, 2021 at Car.
2	. QB Andy Dalton	Dec. 15, 2019 at Cin.
	QB Ryan Tannehill	Nov. 28, 2021 vs. Ten.
	QB Zach Wilson	Sept. 19, 2021 at NYJ
1	. QB Ryan Fitzpatrick	Sept. 13, 2020 vs. Mia.
	QB Joe Flacco	Nov. 9, 2020 at NYJ
	QB Jimmy Garoppolo	Oct. 25, 2020 vs. S.F.
	QB Justin Herbert	Dec. 6, 2020 at LAC
	QB Lamar Jackson	Nov. 15, 2020 vs. Bal.
	QB Trevor Lawrence	Jan. 2, 2022 vs. Jax.
	QB Drew Lock	Oct. 18, 2020 vs. Den.
	QB Patrick Mahomes	Dec. 8, 2019 vs. K.C.
	QB Matt Ryan	Nov. 18, 2021 at Atl.
	QB Tua Tagovailoa	Dec. 20, 2020 at Mia.
	QB Mitchell Trubisky	Oct. 21, 2018 at Chi.
	QB Mike White	Oct. 24, 2021 vs. NYJ

OTHER PLAYER NOTES

OFF TO A FAST START

In each of his first two career games, **FB Zander Horvath** hauled in touchdown receptions. He became the only fullback since the 1970 NFL-AFL Merger to score in each of his first two career games.

Horvath became the fourth seventh-round draft selection since the 1970 NFL-AFL Merger and first since 2008 to record a touchdown grabs in each of his first two career games. The Purdue product also joined TE Freddie Jones as the only Chargers to record a receiving touchdown in each of their first two career games.

GAMES WITH RECEIVING TOUCHDOWN, FIRST TWO CAREER GAMES, SEVENTH-ROUND DRAFT PICK, SINCE 1970

<u>Season</u>	Team	Player	No.
2022	LAC	FB Zander Horvath	2
2008	NYJ	WR Chansi Stuckey	2
2006	N.O.	WR Marques Colston	2
1997	Buf.	TE Jay Riemersma	2

Horvath's touchdown grab in his NFL debut made him the fourth NFL fullback to score in his first career game since the 1970 NFL-AFL Merger. The 2022 seventh-round selection is also the fifth Chargers draft choice to score a touchdown in his NFL debut over that span.

TOUCHDOWNS, NFL DEBUT, FULLBACKS, SINCE 1970

Game	Team	Player	Touchdowns
Sept. 1, 2022 vs. L.V.	LAC	Zander Horvati	1 1
Sept. 8, 2016 vs. Car.	Den.	Andy Janovich	1
Sept. 13, 1999 at Den.	Mia.	Rob Konrad	1
Sept. 9, 1990 at Det.	T.B.	Reggie Cobb	1

RECEIVING TOUCHDOWNS, NFL DEBUT, CHARGERS DRAFT PICK, SINCE 1970

<u>Season</u>	Game	Player	Receiving TDs
2022	Week 1 vs. L.V.	FB Zander Horvath	1
1997	Week 1 at Cin.	TE Freddie Jones	1
1981	Week 1 at Cle.	RB James Brooks	1
1978	Week 1 at Sea.	WR John Jeffersor	1 2
1971	Week 1 vs. K.C.	WR Mike Montgom	nery 1



SAMUEL SHINES IN SEPTEMBER

CB Asante Samuel Jr., earned NFL Defensive Rookie of the Month for September last year after picking off two passes within his first three career games. To kick off the 2022 season, Samuel registered the third interception of his career.

INTERCEPTIONS, SEPTEMBER, NFL, SINCE 2021

<u>Rank</u>	Team/s	Player	<u>Interceptions</u>
1.	N.O./Bal.	S Marcus Williams	4
	Cin.	LB Logan Wilson	4
	Dal.	CB Trevon Diggs	4
4.	LAC	CB Asante Samuel Jr.	3
	Buf.	S Jordan Poyer	3
	T.B.	S Mike Edwards	3
7.	-	18 Other Players	2

Samuel is tied for the AFC lead over the past two years in September with eight passes defensed.

PASSES DEFENSED, SEPTEMBER, NFL, SINCE 2021

		,	_, ~
Rank	Team/s	Player	Passes Defensed
1.	Dal.	CB Trevon Diggs	12
2.	LAC	CB Asante Samuel Jr.	8
	Mia.	CB Xavien Howard	8
4.	Jax.	S Rayshawn Jenkins	7
5.	_	11 Other Players	6

24							NAS	IR AD	DERL	.EY								S
REGULAR Date	SEASON I	DEFENSE Res.	GP/GS	Tot	Solo	Asst	Sks	Yds	TFL	QBH	INT	Yds	Lg	TD	PD	FF	FR	Yds
10/10/21	Cle.	W	1/1	8	7	1	0.0	0	1	0	0	0	_	0	0	0	0	0
Totals		1-0	1/1	8	7	1	0.0	0	1	0	0	0	_	0	0	0	0	0

13		K	EENAN	ALLE	N		V	VR
REGULAR:	SEASON R Opp.	ECEIVIN Res.	G GP/GS	Rec.	Yds	Avg.	Lg	TD
10/04/15	Cle.	W	1/1	4	72	18.0	31	 1
12/03/17	Cle.	W	1/1	10	105	10.5	6	1
10/14/18	at Cle.	W	1/1	4	62	15.5	20	0
10/10/21 Cle.		W	1/1	6	75	12.5	37	0
Totals		4-0	4/4	24	314	13.1	37	2

7		GE	RALD	EVERE	Ш			TE
REGULAR S	SEASON R Opp.	ECEIVIN Res.	G GP/GS	Rec.	Yds	Avg.	La	TD
09/22/19	at Cle.	W	1/1	2	15	7.5	11	0
Totals		1-0	1/1	2	15	7.5	11	0

82		DE	ANDRE	CART	TER		V	VR
REGULAR	SEASON R	ECEIVIN	IG					
Date	### Company	Res.	GP/GS	Rec.	Yds	Avg.	Lg	TD
12/02/18	Cle.	W	1/1	6	32	5.3	11	0
11/15/20	at Cle.	L	1/0	0	0	_	_	0
Totals		1-1	2/1	6	32	5.3	11	0
REGULAR	SEASON K	ICK RET	URNING					
Date	Opp.	Res.	GP	Ret.	Yds	Avg.	Lg	TD
12/02/18	Cle.	W	1	1	23	23.0	23	0
11/15/20	at Cle.	L	1	0	0	_	_	0
Totals		1-1	2	1	23	23.0	23	0
REGULAR	SEASON P	UNT RET	TURNING					
Date	Opp.	Res.	FC	Ret.	Yds	Avg.	Lg	TD
12/02/18	Cle.	W	0	1	0	0.0	0	0
11/15/20	at Cle.	L	1	1	9	9.0	9	0
Totals		1-1	1	2	9	9.0	19	0

23							BRY	CE CA	LLAH	IAN								CB
REGULAR	EGULAR SEASON DEFENSE																	
Date	Opp.	Res.	GP/GS	Tot	Solo	Asst	Sks	Yds	TFL	QBH	INT	Yds	Lg	TD	PD	FF	FR	Yds
12/24/17	Cle.	W	1/0	3	3	0	0.0	0	0	0	1	21	21	0	1	0	0	0
10/21/21	at Cle.	L	1/1	5	3	2	0.0	0	1	0	0	0	_	0	0	0	0	0
Totals		1-1	2/1	8	6	2	0.0	0	1	0	0	0	_	0	1	0	0	0

95						C	HRIS1	TIAN (COVIN	IGTON								DL
REGULAR	GULAR SEASON DEFENSE																	
Date	Opp.	Res.	GP/GS	Tot	Solo	Asst	Sks	Yds	TFL	QBH	INT	Yds	Lg	TD	PD	FF	FR	Yds
10/15/17	Cle.	W	1/1	2	1	1	0.0	0	1	0	0	0	_	0	0	0	0	0
12/02/18	Cle.	W	1/0	0	0	0	0.0	0	0	0	0	0	_	0	0	0	0	0
09/17/20	at Cle.	L	1/1	3	1	2	0.0	0	0	0	0	0	_	0	0	0	0	0
10/25/20	Cle.	L	1/1	2	0	2	0.0	0	0	0	0	0	_	0	0	0	0	0
10/10/21	Cle.	W	1/1	2	2	0	0.0	0	0	0	0	0	-	0	0	0	0	0
Totals		3-2	5/4	9	4	5	0.0	0	1	0	0	0	-	0	0	0	0	0

7							CH	IASE	DANIEL	ı					QB
REGULAR	SEASON I	PASSING													
Date	Opp.	Res.	GP/GS	Cmp	Att	Pc	t.	Yds	Y/A	TD	INT	Lg	Sacks	Yds Lost	Rating
10/24/10	Cle.	W	1/0	0	0	0.0)	0	0.00	0	0	_	0	0	0.0
Totals		3-1	4/1	0	0	0.0)	0	0.00	0	0	-	0	0	0.0
REGULAR	SEASON I	RUSHING													
Date	Opp.	Res.	GP/GS	Att	Yds	Avg.	Lg	TD							
10/24/10	Cle.	L	1/0	0	0	_	_	0							
Totals		0-1	1/0	0	0	_	-9	0							

43							MIC	CHAE	_ DAV	IS								CB
REGULAR Date	SEASON D Opp.	EFENSE Res.	GP/GS	Tot	Solo	Asst	Sks	Yds	TFL	QBH	INT	Yds	Lg	TD	PD	FF	FR	Yds
12/03/17	Cle.	W	1/0	0	0	0	0.0	0	0	0	0	0	_	0	0	0	0	0
10/14/18	at Cle.	W	1/0	3	3	0	0.0	0	0	0	0	0	_	0	0	0	0	0
10/10/21	Cle.	W	1/1	3	3	0	0.0	0	0	0	0	0	_	0	0	0	0	0
Totals		3-0	3/1	6	6	0	0.0	0	0	0	0	0	_	0	0	0	0	0

30							AUST	IN EK	ELER						RB
REGULAR	GULAR SEASON OFFENSE														
Date	Opp.	Res.	GP/GS	Att	Yds	Avg.	Lg	TD	Rec.	Yds	Avg.	Lg	TD	Scrim. Yds	Scrim. TD
12/03/17	Cle.	W	1/0	4	19	4.8	9	0	2	21	10.5	16	0	40	0
10/14/18	at Cle.	W	1/0	7	60	8.6	20	0	0	19	_	_	0	60	0
10/10/21	Cle.	W	1/1	17	66	3.9	9	2	5	53	10.6	19t	1	119	3
Totals		3-0	3/1	28	145	5.2	20	2	7	74	10.6	19t	1	210	3

56							M	ORGA	N FO	X								LB
REGULAR S	SEASON D Opp.	EFENSE Res.	GP/GS	Tot	Solo	Asst	Sks	Yds	TFL	QBH	INT	Yds	Lg	TD	PD	FF	FR	Yds
09/22/19	at Cle.	W	1/0	1	0	1	0.0	0.0	0	0	0	0	_	0	0	0	0	0
Totals		1-0	1/0	1	0	1	0.0	0.0	0	0	0	0	_	0	0	0	0	0

32							AL	OHI G	ILMA	N								S
REGULAR Date	SEASON D	DEFENSE Res.	GP/GS	Tot	Solo	Asst	Sks	Yds	TFL	QBH	INT	Yds	Lq	TD	PD	FF	FR	Yds
10/10/21	Cle.	W	1/0	1	1	0	0.0	0	0	0	0	0	_	0	0	0	0	0
Totals		1-0	1/0	1	1	0	0.0	0	0	0	0	0	-	0	0	0	0	0

10							JUS	STIN H	IERBER	lT					QB
REGULAR	SEASON F	PASSING													
Date	Opp.	Res.	GP/GS	Cmp	Att	Pc	t.	Yds	Y/A	TD	INT	Lg	Sacks	Yds Lost	Rating
10/10/21	Cle.	W	1/1	26	43	60).5	398	9.62	4	0	72t	2	17	122.0
Totals		1-0	1/1	26	43	60).5	398	9.62	4	0	72t	2	17	122.0
REGULAR	SEASON F	RUSHING													
Date	Opp.	Res.	GP/GS	Att	Yds	Avg.	Lg	TD							
10/10/21	Cle.	W	1/1	4	29	7.3	11	1							
Totals		1-0	1/1	4	29	7.3	11	1							

16		D	USTI	N HO	PKIN	S			K
REGULAR S	SEASON K	ICKING							
Date	Opp.	Res.	GP	FGM	FGA	Pct.	Lg	XPM	<u>Pts</u>
10/02/16	Cle.	W	1	1	1	100.0	49	4	7
09/27/20	at Cle.	L	1	0	0	0.0	-	2	2
Totals		1-1	2	1	1	100.0	49	6	9

5		J	SHUA	PALM	ER		V	VR
REGULAR	SEASON F	RECEIVIN	-					
Date	Opp.	Res.	GP/GS	Rec.	Yds	Avg.	Lg	TD
10/10/21	Cle.	W	1/0	2	12	6.0	7	0
Totals		1-0	1/0	2	12	6.0	7	0

27							J.I	C. JA	CKSO	N								CB
REGULAR	SEASON I	DEFENSE																
Date	Opp.	Res.	GP/GS	Tot	Solo	Asst	Sks	Yds	TFL	QBH	INT	Yds	Lg	TD	PD	FF	FR	Yds
10/27/19	Cle.	W	1/0	1	1	0	0.0	0	0	1	0	0	_	0	0	0	0	0
11/14/21	Cle.	W	1/1	0	0	0	0.0	0	0	0	0	0	_	0	2	0	0	0
Totals		2-0	2/1	1	1	0	0.0	0	0	1	0	0	_	0	2	0	0	0

3							DERV	VIN J	AMES	JR.								S
REGULAR	SEASON D	EFENSE																
Date	Opp.	Res.	GP/GS	Tot	Solo	Asst	Sks	Yds	TFL	QBH	INT	Yds	Lg	TD	PD	FF	FR	Yds
10/14/18	at Cle.	W	1/1	5	4	1	0.5	1	0	1	0	0	_	0	0	0	0	0
10/10/21	Cle.	W	1/1	16	9	7	1.0	4	1	1	0	0	_	0	0	1	0	0
Totals		2-0	2/2	21	13	8	1.5	5	1	2	0	0	_	0	0	1	0	0

98							AUS	TIN J	OHNS	ON								DL
REGULAR S	SEASON D	EFENSE																
Date	Opp.	Res.	GP/GS	Tot	Solo	Asst	Sks	Yds	TFL	QBH	INT	Yds	Lg	TD	PD	FF	FR	Yds
10/16/16	Cle.	W	1/0	0	0	0	0.0	0	0	0	0	0	_	0	0	0	0	0
10/22/17	at Cle.	W	1/0	0	0	0	0.0	0	0	0	0	0	_	0	0	0	0	0
09/08/19	at Cle.	W	1/0	3	2	1	0.0	0	0	0	0	0	_	0	0	0	0	0
12/20/20	Cle.	L	1/0	3	2	1	0.0	0	1	0	0	0	-	0	0	0	0	0
Totals		3-1	4/0	6	4	2	0.0	0	1	0	0	0	_	0	0	0	0	0

69						SE	BAST	IAN J	OSEP	H-DA	Y							DL
REGULAR S	SEASON D Opp.	EFENSE Res.	GP/GS	Tot	Solo	Asst	Sks	Yds	TFL	QBH	INT	Yds	Lg	TD	PD	FF	FR	Yds
09/22/19	at Cle.	W	1/1	1	0	1	0.0	0.0	0	0	0	0	_	0	0	0	0	0
Totals		1-0	1/1	1	0	1	0.0	0.0	0	0	0	0	_	0	0	0	0	0

25						,	JOSH	UA KE	LLEY						RB
REGULAR Date	SEASON (Opp.	OFFENSE Res.	GP/GS	Att	Yds	Avg.	Lg	TD	Rec.	Yds	Avg.	Lg	TD	Scrim. Yds	Scrim. TD
10/10/21	Cle.	W	1/0	2	17	8.5	14	0	0	0	-	_	0	17	0
Totals		1-0	1/0	2	17	8.5	14	0	0	0	_	_	0	17	0

52							Kŀ	IALIL	MAC	K								OLB
REGULAR S	SEASON D	EFENSE																
Date	Орр.	Res.	GP/GS	Tot	Solo	Asst	Sks	Yds	TFL	QBH	INT	Yds	Lg	TD	PD	FF	FR	Yds
10/26/14	at Cle.	L	1/1	6	4	2	0.0	0	2	1	0	0	_	0	0	0	0	0
09/27/15	at Cle.	W	1/1	4	3	1	2.0	11	2	4	0	0	_	0	0	1	0	0
09/26/21	at Cle.	L	1/1	2	2	0	2.0	21	2	2	0	0	_	0	0	0	0	0
Totals		1-2	3/3	12	9	3	4.0	32	6	7	0	0	_	0	0	1	0	0

20							SON	Y MIC	HEL						RB
REGULAR Date	SEASON (OFFENSE Res.	GP/GS	Att	Yds	Avg.	Lg	TD	Rec.	Yds	Avg.	Lg	TD	Scrim. Yds	Scrim. TD
10/27/19	Cle	W	1/1	21	74	3.5	16	0	0	0	0	_	0	74	0
Totals		1-0	1/1	21	74	3.5	16	0	0	0	0	_	0	74	0

31							NIC	CK NI	EMAN	N								LB
REGULAR Date	SEASON I Opp.	DEFENSE Res.	GP/GS	Tot	Solo	Asst	Sks	Yds	TFL	QBH	INT	Yds	Lg	TD	PD	FF	FR	Yds
10/10/21	Cle.	W	1/0	0	0	0	0.0	0	0	0	0	0	_	0	0	0	0	0
Totals		1-0	1/0	0	0	0	0.0	0	0	0	0	0	_	0	0	0	0	0

57						Α	MEN	OGBO	NGBE	MIGA								LB
REGULAR Date	SEASON D	DEFENSE Res.	GP/GS	Tot	Solo	Asst	Sks	Yds	TFL	QBH	INT	Yds	Lg	TD	PD	FF	FR	Yds
10/10/21	Cle.	W	1/0	0	0	0	0.0	0	0	0	0	0	_	0	0	0	0	0
Totals		1-0	1/0	0	0	0	0.0	0	0	0	0	0	-	0	0	0	0	0

89		DON	ALD PA	ARHAN	/ JR.			TE
REGULAR Date	SEASON F	RECEIVIN Res.	G GP/GS	Rec.	Yds	Avg.	Lg	TD
10/10/21	Cle.	W	1/1	2	29	14.5	22t	1
Totals	OIC.	1-0	1/1	2	29	14.5	22t	1

82		RIC	CHARD	RODG	ERS			TE
REGULAR:	SEASON R Opp.	ECEIVIN Res.	G GP/GS	Rec.	Yds	Avg.	La	TD
12/10/17	at Cle.	W	1/0	0	0			0
11/22/20	at Cle.	L	1/1	2	48	24.0	29	1
Totals		1-1	2/1	2	48	24.0	29	1

42							TR	OY R	EEDE	R								LB
REGULAR S	SEASON D Opp.	EFENSE Res.	GP/GS	Tot	Solo	Asst	Sks	Yds	TFL	QBH	INT	Yds	Lg	TD	PD	FF	FR	Yds
09/22/19	at Cle.	W	1/1	1	0	1	0.0	0.0	0	0	0	0	_	0	0	0	0	0
Totals		1-0	1/1	1	0	1	0.0	0.0	0	0	0	0	_	0	0	0	0	0

94							CHF	RIS RI	UMPH	Ш								OLB
REGULAR Date	SEASON I Opp.	DEFENSE Res.	GP/GS	Tot	Solo	Asst	Sks	Yds	TFL	QBH	INT	Yds	Lg	TD	PD	FF	FR	Yds
10/10/21	Cle.	W	1/0	0	0	0	0.0	0	0	0	0	0	_	0	0	0	0	0
Totals		1-0	1/0	0	0	0	0.0	0	0	0	0	0	_	0	0	0	0	0

26							SAN	TE SA	MUE	L JR.								CB
REGULAR Date	SEASON I Opp.	DEFENSE Res.	GP/GS	Tot	Solo	Asst	Sks	Yds	TFL	QBH	INT	Yds	Lg	TD	PD	FF	FR	Yds
10/10/21	Cle.	W	1/1	3	3	0	0.0	0	0	0	0	0	_	0	0	0	0	0
Totals		1-0	1/1	3	3	0	0.0	0	0	0	0	0	-	0	0	0	0	0

99							JEI	RRY T	ILLEF	RY								DL
REGULAR :	SEASON D	DEFENSE Res.	GP/GS	Tot	Solo	Asst	Sks	Yds	TFL	QBH	INT	Yds	Lg	TD	PD	FF	FR	Yds
10/10/21	Cle.	W	1/1	6	2	4	0.0	0	0	0	0	0	_	0	0	0	0	0
Totals		1-0	1/1	6	2	4	0.0	0	0	0	0	0	-	0	0	0	0	0

49							DRU	E TR	ANQU	ILL								LB
REGULAR Date	SEASON I Opp.	DEFENSE Res.	GP/GS	Tot	Solo	Asst	Sks	Yds	TFL	QBH	INT	Yds	Lg	TD	PD	FF	FR	Yds
10/10/21	Cle.	W	1/1	10	6	4	0.0	0	1	0	0	0	_	0	0	0	0	0
Totals		1-0	1/1	10	6	4	0.0	0	1	0	0	0	-	0	0	0	0	0

49							DER	REK	TUSZ	KA								OLB
REGULAR S	SEASON D	EFENSE																
Date	Opp.	Res.	GP/GS	Tot	Solo	Asst	Sks	Yds	TFL	QBH	INT	Yds	Lg	TD	PD	FF	FR	Yds
10/31/21	at Cle.	W	1/0	1	1	0	0.0	0	0	0	0	0	-	0	0	0	0	0
01/03/22	Cle.	W	1/0	2	2	0	1.0	5	1	1	0	0	_	0	0	0	0	0
Totals		2-0	2/0	3	3	0	1.0	5	1	1	0	0	_	0	0	0	0	0

8							KY	LE V	AN NO	Υ								LB
REGULAR	SEASON I	DEFENSE																
Date	Opp.	Res.	GP/GS	Tot	Solo	Asst	Sks	Yds	TFL	QBH	INT	Yds	Lg	TD	PD	FF	FR	Yds
10/27/19	Cle.	W	1/1	1	1	0	1.0	9	1	1	0	0	_	0	0	0	0	0
11/14/21	Cle.	W	1/1	5	5	0	1.0	4	1	1	0	0	_	0	0	1	0	0
Totals		2-0	2/2	6	6	0	2.0	13	2	2	0	0	_	0	0	1	0	0

81		M	IKE W	ILLIAI	MS		V	VR
REGULAR	SEASON R	ECEIVIN	G					
Date	Opp.	Res.	GP/GS	Rec.	Yds	Avg.	Lg	TD
10/14/18	at Cle.	W	1/0	1	5	4.0	4	0
10/10/21	Cle.	W	1/1	8	165	20.6	72t	2
Totals		2-0	2/1	9	169	18.8	72t	2

2022 LOS ANGELES CHARGERS OFFENSIVE STATISTICS

Won 2, Lost 2									Rushing A.Ekeler			No. 45	Yds 140	Avg 3.1	Long 20t	TD 2
0/44/0000	147	04.4	^						S.Michel			22	58	2.6		0
9/11/2022	W	24 - 1	-		as Vega				J.Kelley			13	55	4.2		0
9/15/2022	L	24 - 2			at Kansa	•		;	•			11	4	0.4		0
9/25/2022	L	10 - 3			Jacksonville Jaguars				J.Herbert							
10/2/2022	W	34 - 2	24	a	at Houst	on Texa	ans		J.Palmer			1	4	4.0		0
					Los Ang	geles	Opp	onent	Z.Horvath			1	2	2.0		0
						gers			D.Carter			1	-5	-5.0		0
Total First Dov	vns					77		74	Team			94	258	2.7		2
Rushing						17		13	Opponents			81	439	5.4	75t	2
Passing						55		55	Danahdan			NI.	V-I-	A		TD
•						5		6	Receiving			No.	Yds	_	Long	TD
Penalty 3rd Down: Mad	I ~ / A 44				_	24/59			A.Ekeler			27	188	7.0		1
	ie/All							21/50	M.Williams			18	258	14.3		2
3rd Down Pct.					40	0.7%	4	2.0%	G.Everett			16	211	13.2		2
4th Down: Mad	le/Att					5/9		3/7	J.Palmer			14	159	11.4	45	1
4th Down Pct.						5.6%		2.9%	D.Carter			11	166	15.1	35	1
Possession Av	vg.				2	9:50	;	30:10	S.Michel			5	31	6.2	9	0
Total Net Yard	S					1487		1398	J.Kelley			5	23	4.6	9	0
Avg. Per Game)				3	371.8	;	349.5	K.Allen			4	66	16.5	42	0
Total Plays						264		238	T.McKitty			4	28	7.0		0
Avg. Per Play						5.6		5.9	Z.Horvath			3	7	2.3		2
Net Yards Rus	hina					258		439	J.Guyton			2	64	32.0		0
Avg. Per Game	_					64.5		109.8	M.Bandy			2	49	24.5		0
Total Rushes						94		81				0	0			0
Net Yards Pas	eina					1229		959	R.Rodgers					0.0		
	_					307.3		239.8	Team			111	1250	11.3		9
Avg. Per Game					3				Opponents			100	1038	10.4	58	9
Sacked/Yards L	LOST					4/21		11/79	Interceptions			No.	Yds	Ava	Long	TD
Gross Yards						1250		1038	B.Callahan			2	11	5.5	_	0
Attempts/Comp						5/111		6/100	N.Adderley			1	30	30.0		0
Completion Pct					60	6.9%	6	8.5%	,			1	20	20.0		0
Had Intercepted	d					2		5	D.Tranquill							
Punts/Average	Э				18	44.4	12	2/54.3	A.Samuel			1	0	0.0		0
Net Punting A	vg.					42.4		48.7	Team			5	61	12.2		0
Penalties/Yard	ls				21	/161	2	0/142	Opponents			2	109	54.5	99t	1
Fumbles/Ball I	Lost					4/2		4/0	Punting	No	Yds	Avg	Net	тв і	n Lg	В
Touchdowns						11		12	J.Scott	18	799	44.4	42.4		8 53	
Rushing						2		2	Team	18	799	44.4	42.4	-	8 53	Õ
Passing						9		9		12	651	54.3	48.7	1	6 74	0
Returns						Ö		1	Opponents	12	051	54.5	40.7	'	0 /4	U
	- d-		01	02	02	Q4	ОТ	Pts	Punt Returns		R	et FC	Yds	Avg	Long	TD
Score By Perio	ous		Q1	Q2	Q3				D.Carter			5 4	47	9.4	12	0
Team			13	48	17	14	0	92	Team			5 4	47	9.4	12	0
Opponents			3	30	39	36	0	108	Opponents			9 7	36	4.0		Ŏ
Scoring	TD	Ru	Pa	Rt	PAT	FG	2Pt	Pts	• •					7.0	.5	
D.Hopkins	0	0	0	0	11/11	5/6	0	26	Kickoff Returns			No.	Yds	Avg	Long	TD
A.Ekeler	3	2	1	0	0/0	0/0	0	18	D.Carter			8	152	19.0	30	0
G.Everett	2	0	2	0	0/0	0/0	0	12	J.Kelley			1	15	15.0	15	0
M.Williams	2	0	2	0	0/0	0/0	0	12	Team			9	167	18.6	30	0
Z.Horvath	2	0	2	0	0/0	0/0	0	12	Opponents			1	24	24.0	24	0
J.Palmer	1	Ö	1	0	0/0	0/0	0	6								
D.Carter	1	Ö	1	Ö	0/0	0/0	Ö	6	Field Goals		1-19	20-29	30-	39 40	-49	50+
Team	11	2	9	Ö	11/11	5/6	Ö	92	D.Hopkins		0/0	2/ 2			1/ 2	0/0
Opponents	12	2	9	1	10/10	8/9	1		Team		0/ 0	2/ 2	2	2	1/ 2	0/ 0
• •						0/9	'	100	Opponents		1/ 1	4/ 4	1/	/1 ·	1/ 2	1/ 1
2-Pt. Conversion										O==-						
Sacks: K.Mack			•			nes 1.0), J.Til	lery	Fumbles Lost: D.					2		
1.0, S.Joseph 1	1.0 Tea	m: 11.	0, Opp	onen	ts: 4.0				Opponent Fumbl	e Re	coverie	es: Total:	U			
Danaine			A 44	C	. Val-	0	O/	Vale	144 TD TD0/			m40/ l =	Ca-	l. a.4	D-4	in a

Passing Att Cmp Yds Cmp% Yds/Att TD TD% Int% Long Sack Lost Rating Int 166 111 1250 166 111 1250 1.2% 54 4/ 21 1.2% 54 4/ 21 J.Herbert 2 66.9% 7.5 9 5.4% 102.2 66.9% 5.4% 2 4/ 102.2 Team 7.5 9 1.2% 54 21 58 11/ 79 Opponents 146 100 1038 68.5% 7.1 6.2% 5 3.4% 95.1

2022 LOS ANGELES CHARGERS DEFENSIVE STATISTICS

Official Press Box Totals — Confirmed by league review.

	— Tackles ·	_							— Fu	ımbles —
Player Solo	Assisted	Total	Sacks	Yards 1	Tackles for Loss	QB Hits	Interceptions	Passes Def.	Forced	Recoveries
Drue Tranquill22	11	33	0	0	0	1	1	2	0	0
Derwin James Jr 19	11	30	1	7	2	2	0	3	0	0
Asante Samuel Jr 14	2	16	0	0	1	0	1	4	0	0
Kenneth Murray Jr 9	7	16	0	0	2	1	0	0	0	0
Khalil Mack	3	15	5	34	5	7	0	0	1	0
Nasir Adderley9	6	15	0	0	0	0	1	1	1	0
Sebastian Joseph-Day 8	7	15	1	6	4	2	0	0	0	0
Kyle Van Noy 10	4	14	0	0	1	1	0	2	0	0
Bryce Callahan9	5	14	0	0	1	1	2	4	0	0
Michael Davis	2	13	0	0	0	0	0	0	0	0
J.C. Jackson 6	1	7	0	0	0	0	0	0	0	0
Joey Bosa5	2	7	1.5	12.5	2	4	0	0	1	0
Austin Johnson5	2	7	0	0	0	0	0	0	0	0
Otito Ogbonnia6	0	6	0	0	1	0	0	0	0	0
Jerry Tillery 4	1	5	1	7	0	1	0	0	1	0
Morgan Fox 2	3	5	1.5	12.5	1	4	0	1	0	0
Alohi Gilman2	1	3	0	0	0	0	0	0	0	0
Christian Covington 0	2	2	0	0	0	0	0	0	0	0
Chris Rumph II0	1	1	0	0	0	1	0	1	0	0
Totals 153	71	224	11	79	20	25	5	18	4	0
Defensive Backs 70	<i>2</i> 8	98	1	7	4	3	4	12	1	0
Linebackers 41	22	63	0	0	3	3	1	4	0	0
Outside Linebackers 17	6	23	6.5	46.5	7	11	0	1	2	0
Defensive Line25	15	40	3.5	25.5	6	8	0	1	1	0

Player	Total Tackles
Chris Rumph II	4
Nick Niemann	
Drue Tranquill	
Ja'Sir Taylor	
Michael Bandy	
Josh Harris	
Dustin Hopkins	
Zander Horvath	

2022 GAME SUMMARIES

WFFK 1 vs. LAS VFGAS



A.Ekeler

CHARGERS 24 RAIDERS 19



Sunday, Sept. 11, 2022 SoFi Stadium — Inglewood, Calif.

GAME STATISTICS

TEAM	1	2	3	4	ОТ	F
Las Vegas	3	0	10	6	_	19
L.A. Chargers	3	14	7	0	_	24

SCORING SUMMARY

Team	Q	Time	Play
Chargers	1	9:03	D.Hopkins 43 yd. Field Goal (12-50, 5:57)
Raiders	1	2:29	D.Carlson 23 yd. Field Goal (14-70, 6:34)
Chargers	2	9:34	Z.Horvath 1 yd. pass (D.Hopkins kick) (9-67, 3:44)
Chargers	2	0:35	D.Carter 23 yd. pass (D.Hopkins kick) (2-31, 0:10)
Raiders	3	12:39	B.Bolden 18 yd. pass (D.Carlson kick) (5-75, 2:21)
Chargers	3	6:42	G.Everett 18 yd. pass (D.Hopkins kick) (11-73, 5:57)
Raiders	3	1:03	D.Carlson 55 yd. Field Goal (11-38, 5:39)
Raiders	4	4:32	D.Adams 3 vd. pass (pass failed) (7-61, 3:01)

TEAM STATISTICS

	LV	LAC
FIRST DOWNS:		18
TOTAL NET YARDS:	320	355
NET RUSHING YARDS:	64	76
NET PASSING YARDS:	256	279
PENALTIES/YARDS:	3-11	5-21
3RD DOWN EFFICIENCY (%):	5-11 (45.5%)	6-14 (42.9%)
SCORING DRIVES (%):	4-11 (36.3%)	4-11 (36.3%)
PUNTS/NET AVERAGE:	2-53.0	4-49.0
SACKS/YARDS:	0/0	6/39
FUMBLES/LOST:	3/0	1/0
POINTS OFF TURNOVERS:		7
AVG. DRIVE START:	OWN 25	OWN 34
TIME OF POSSESSION:	27:28	32:32

INDIVIDUAL TOP PERFORMERS



	PASS	ı	N	G
-				

	CITIE		103	עו	11.4	1 1		CITIE	Δ 1.1	103		1141	- NI
J.Herbert	26	34	279	3	0	129.4	D.Carr	22	37	295	2	3	69.1
						RUS	HING						

J.Jacobs

ATT YDS AVG LG TD 14 36 2.6 8 0 J.Ja

				R	ECE	IVING					
	REC	YDS	AVG	LG	TD		REC	YDS	AVG	LG	TD
K.Allen	4	66	16.5	42	0	D.Adams	10	141	14.1	41	1
D.Carter	3	64	21.3	30	1	D.Waller	4	79	19.8	31	0
G.Everett	3	56	18.0	25	1	H.Renfrow	3	21	7.0	9	0
A.Ekeler	4	36	9.0	13	0	B.Bolden	2	21	10.5	18	1

TACKLES (SOLO) - LAC: D.James Jr. 6 (6), K.Mack 6 (5), Murray/Tranquill 5 (3); **LV:** J.Abram 12 (9), M.Crosby 10 (8), N.Hobbs 9 (6).

SACKS - LAC: K.Mack 3-17, J.Bosa 1.5-12.5, D.James Jr. 1-7, M.Fox 0.5-2.5; **LV:** None.

INTERCEPTIONS - LAC: D.Tranquill 1-20-0, B.Callahan 1-2-0, A.Samuel Jr. 1-0-0; LV: None.

STARTERS

SIARIERS									
WR K.Allen	OLBJ.Bosa	WR H.Renfrow	DE C.Jones						
LT R.Slater	DL A.Johnson	LT K.Miller	DTA.Billings						
LG M.Feiler	DL.S.Joseph-Day	LG J.Simpson	DTB.Nichols						
C C.Linsley	OLBK.Mack	C A.James	DEM.Crosby						
RG Z.Johnson	LBD.Tranquill	RG D.Parham	MLBD.Perryman						
RT T.Pipkins III	LB K.Murray Jr.	RT J.Eluemunor	OLB D.Deablo						
TE G.Everett	CBB.Callahan	TE D.Waller	CB A.Averett						
WR J.Palmer	CBM.Davis	WR D.Adams	CB N.Hobbs						
WR M.Williams	S N.Adderley	WR M.Hollins	CBR.Ya-Sin						
QB J.Herbert	S D.James Jr.	QB D.Carr	FST.Moehrig						
RB A.Ekeler	CB A.Samuel Jr.	RB J.Jacobs	SS J.Abram						

WFFK 2 AT KANSAS CITY



CHIEFS 27 CHARGERS 24



Thursday, Sept. 15, 2022

GEHA Field at Arrowhead Stadium - Kansas City, Mo.

GAME STATISTICS

TEAM	1	2	3	4	ОТ	F
L.A. Chargers	3	7	7	7	_	24
Kansas City	0	7	7	13	_	27

SCORING SUMMARY

Team	Q	Time	Play
Chargers	1	5:58	D.Hopkins 31 yd. Field Goal (11-67, 4:41)
Chargers	2	14:57	Z.Horvath 1 yd. pass (D.Hopkins kick) (8-58, 3:50)
Chiefs	2	11:38	J.McKinnon 9 yd. pass (M.Ammendola kick) (7-75, 3:19)
Chargers	3	9:52	M.Williams 15 yd. pass (D.Hopkins kick) (11-75, 5:08)
Chiefs	3	7:22	Ju.Watson 41 yd. pass (M.Ammendola kick) (7-75, 2:30)
Chiefs	4	14:58	M.Ammendola 19 yd. Field Goal (9-35, 4:01)
Chiefs	4	10:29	Ja.Watson 99 yd. INT return (M.Ammendola kick)
Chiefs	4	3:20	M.Ammendola 31 yd. Field Goal (5-72, 0:35)
Chargers	4	1:11	J.Palmer 7 yd. pass (D.Hopkins kick) (9-73, 2:09)

TEAM STATISTICS

	LAC	KC
FIRST DOWNS:	21	15
TOTAL NET YARDS:	401	319
NET RUSHING YARDS:		93
NET PASSING YARDS:	326	226
PENALTIES/YARDS:		6-54
3RD DOWN EFFICIENCY (%):	5-16 (31.3%)	4-12 (33.3%)
SCORING DRIVES (%):	4-12 (25.0%)	4-11 (36.3%)
PUNTS/NET AVERAGE:	6-45.0	6-55.5
SACKS/YARDS:	1/9	2/8
FUMBLES/LOST:		0/0
POINTS OFF TURNOVERS:	0	7
AVG. DRIVE START:	OWN 24	OWN 27
TIME OF POSSESSION:		26:23

INDIVIDUAL TOP PERFORMERS



PASSING

	CMP	' ATT	YDS	TD	IN.	T RT		CMP	ATT	YDS	TD	INT	RT
J.Herbert	33	48	334	3	1	100.5	P.Mahomes	24	35	235	2	0 10	06.2

RUSHING

	ALL	נעו	AVG	LG	עו		ALL	נעז	AVG	LG	עו
A.Ekeler J.Kelley			2.8 5.5			C.Edwards-Helaire J.McKinnon					0

RECEIVING

	REC	YDS	AVG	LG	TD		REC	YDS	AVG	LG	TD
M.Williams	8	113	14.1	39	1	T.Kelce	5	51	10.2	19	0
G.Everett	6	71	11.8	26	0	Ju.Watson	2	50	25.0	41	1
A.Ekeler	9	55	6.1	21	0	M.Hardman	3	49	16.3	30	0
D.Carter	3	55	18.3	35	0	C.Edwards-Helaire	4	44	11.0	21	0

TACKLES (SOLO) - LAC: D.James Jr. 9 (6), D.Tranqull 7 (4), J.Jackson 6 (6); **KC:** W.Gay 11 (6), N.Bolton 10 (5), L.Sneed 8 (7).

SACKS - LAC: K.Mack 0.5-4.5, D.Tranquill 0.5-4.5; KC: C.Jones 2-8.

INTERCEPTIONS - LAC: None; KC: Ja.Watson 1-99-1.

STARTERS

	SIAK	IERS	
WR D.Carter	OLBJ.Bosa	WR J.Smith-Schuster	DE F.Clark
LT R.Slater	DL A.Johnson	LT O.Brown	DT C.Jones
LG M.Feiler	DL.S.Joseph-Day	LG J.Thuney	DT D.Nnadi
C C.Linsley	OLBK.Mack	C C.Humphrey	DEG.Karlaftis
RG Z.Johnson	LBD.Tranquill	RG T.Smith	LBN.Bolton
RT T.Pipkins III	LB K.Murray Jr.	RT A.Wylie	LB W.Gay
TE G.Everett	CBB.Callahan	TE T.Kelce	CB Ja.Watson
WR J.Palmer	CBJ.Jackson	WR M.Valdes-Scantling	CB R.Fenton
WR M.Williams	S N.Adderley	WR M.Hardman	CBL.Sneed
QB J.Herbert	S D.James Jr.	QB P.Mahomes	SJ.Thornhill
RB A.Ekeler	CB A.Samuel Jr.	RB C.Edwards-Helaire	SJ.Reid

WEEK 3 vs. JACKSONVILLE



JAGUARS 38 CHARGERS 10



Sunday, Sept. 25, 2022 SoFi Stadium – Inglewood, Calif.

GAME STATISTICS

TEAM	1	2	3	4	ОТ	F
Jacksonville	0	16	15	7	_	38
L.A. Chargers	0	7	3	0	_	10

SCORING SUMMARY

Team	Q	<u>Time</u>	Play
Jaguars	2	14:57	R.Patterson 22 yd. Field Goal (12-63, 5:14)
Jaguars	2	13:52	R.Patterson 23 yd. Field Goal (4-0, 0:49)
Jaguars	2	10:23	Z.Jones 14 yd. pass (R.Patterson kick) (5-28, 1:58)
Chargers	2	6:10	M.Williams 15 yd. pass (D.Hopkins kick) (9-75, 4:13)
Jaguars	2	1:02	R.Patterson 23 yd. Field Goal (11-70, 5:08)
Chargers	3	11:51	D.Hopkins 25 yd. Field Goal (10-68, 3:09)
Jaguars	3	10:38	J.Robinson 50 yd. run (R.Patterson kick) (5-75, 1:13)
Jaguars	3	1:15	C.Kirk 4 yd. pass (14-60, 8:27)
Jaguars	4	4:54	M.Jones 11 yd. pass (R.Patterson kick) (14-68, 9:10)

TEAM STATISTICS

	JAX	LAC
FIRST DOWNS:		16
TOTAL NET YARDS:	413	312
NET RUSHING YARDS:	151	26
NET PASSING YARDS:	262	286
PENALTIES/YARDS:	2-10	7-54
3RD DOWN EFFICIENCY (%):	8-15 (53.3%)	. 5-13 (38.5%)
SCORING DRIVES (%):	7-11 (63.6%)	.2-10 (20.0%)
PUNTS/NET AVERAGE:		
SACKS/YARDS:	1/11	0/0
FUMBLES/LOST:		
POINTS OFF TURNOVERS:		0
AVG. DRIVE START:	OWN 36	OWN 24
TIME OF POSSESSION:	38:27	

INDIVIDUAL TOP PERFORMERS



PASSING

	CMP	ATT	YDS	TD	INT	RT		CMP	ATT	YDS	TD	INT	RT
J.Herbert	25	45	297	1	1	74.0	T.Lawrence	28	39	262	3	0	115.5

RUSHING

	AII	YDS	AVG	LG	ID		AII	YDS	AVG	LG	ΙD
S.Michael	5	22	4.4	8	0	J.Robinson	17	100	5.9	50	1
J.Herbert	1	7	7.0	7	0	T.Etienne	13	45	3.5	9	0

RECEIVING

REC	YDS	AVG	LG	TD		REC	YDS	AVG	LG	TD
6	99	16.5	12	0	Z.Jones	10	85	8.5	16	1
2	64	32.0	54	0	C.Kirk	6	72	12.0	35	1
8	48	6.0	12	0	M.Jones	4	33	8.3	11	1
3	31	10.3	17	0	T.Etienne	3	30	10.0	15	0
	6	6 99 2 64 8 48	6 99 16.5 2 64 32.0 8 48 6.0	6 99 16.5 12 2 64 32.0 54 8 48 6.0 12	6 99 16.5 12 0 2 64 32.0 54 0 8 48 6.0 12 0	6 99 16.5 12 0 Z.Jones 2 64 32.0 54 0 C.Kirk 8 48 6.0 12 0 M.Jones	6 99 16.5 12 0 Z.Jones 10 2 64 32.0 54 0 C.Kirk 6 8 48 6.0 12 0 M.Jones 4	6 99 16.5 12 0 Z.Jones 10 85 2 64 32.0 54 0 C.Kirk 6 72 8 48 6.0 12 0 M.Jones 4 33	6 99 16.5 12 0 Z.Jones 10 85 8.5 2 64 32.0 54 0 C.Kirk 6 72 12.0 8 48 6.0 12 0 M.Jones 4 33 8.3	6 99 16.5 12 0 Z.Jones 10 85 8.5 16 2 64 32.0 54 0 C.Kirk 6 72 12.0 35 8 48 6.0 12 0 M.Jones 4 33 8.3 11

TACKLES (SOLO) - LAC: D.Tranquill 11 (9), M.Davis 10 (8), D.James 9 (4); JAX: F.Oluokon 8 (7), D.Lloyd 7 (5), T.Herndon 6 (5).

SACKS - LAC: None; JAX: D.Smoot 1-11.

INTERCEPTIONS - LAC: None; JAX: D.Lloyd 1-10-0.

	SIAR	IERS	
WR M.Williams	OLBK.Mack	WR C.Kirk	DL R.Robertson-Harris
LT R.Slater	DL A.Johnson	LT C.Robinson	DL F.Fatukasi
LG M.Feiler	DL.S.Joseph-Day	LG B.Bartch	OLB J.Allen
C W.Clapp	DL M.Fox	C L.Fortner	OLB T.Walker
RG Z.Johnson	LB K.Van Noy	RG B.Scherff	LBF.Oluokun
RT T.Pipkins III	LB K.Murray Jr.	RT J.Taylor	LB D.Lloyd
TE G.Everett	CBB.Callahan	TE E.Engram	CBT.Herndon
WR J.Palmer	CBM.Davis	WR M.Jones	CBD.Williams
WR D.Carter	S N.Adderley	WR Z.Jones	CB T.Campbell
QB J.Herbert	S D.James Jr.	QB T.Lawrence	FS A.Cisco
RB A.Ekeler	CB A.Samuel Jr.	RB J.Robinson	SS R.Jenkins



CHARGERS 34 TEXANS 24



Sunday, Oct. 2, 2022 NRG Stadium — Houston, Texans

GAME STATISTICS

TEAM	1	2	3	4	ОТ	F
L.A. Chargers	7	20	0	7	_	34
Houston	0	7	7	10	_	24

SCORING SUMMARY

Team	Q	Time	Play
Chargers	1	12:00	G.Everett 18 yd. pass (D.Hopkins kick) (3-25, 1:28)
Chargers	2	12:57	A.Ekeler 10 yd. run (D.Hopkins kick) (9-64, 4:22)
Chargers	2	10:00	A.Ekeler 20 yd. run (D.Hopkins kick) (3-73, 1:18)
Texans	2	9:48	D.Pierce 75 yd. run (K.Fairbairn kick) (1-75, 0:12)
Chargers	2	4:35	D.Hopkins 23 yd. Field Goal (10-77, 5:13)
Chargers	2	0:00	D.Hopkins 37 yd. Field Goal (9-49, 0:57)
Texans	3	1:12	R.Burkhead 8 yd. pass (K.Fairbairn kick) (8-87, 4:30)
Texans	4	10:02	B.Cooks 18 yd. pass (K.Fairbairn kick) (5-93, 2:53)
Texans	4	8:30	K.Fairbairn 40 yd. Field Goal (46, 1:28)
Chargers	4	2:28	A.Ekeler 14 yd. pass (D.Hopkins kick) (12-84, 6:02)

TEAM STATISTICS

	LAC	HOU
FIRST DOWNS:		16
TOTAL NET YARDS:		346
NET RUSHING YARDS:		131
NET PASSING YARDS:		215
PENALTIES/YARDS:	2-10	7-54
3RD DOWN EFFICIENCY (%):		
SCORING DRIVES (%):	. 6-12 (50.0%)	4-12 (33.3%)
PUNTS/NET AVERAGE:	4-46.3	3-52.0
SACKS/YARDS:	4/31	1/2
FUMBLES/LOST:		1/0
POINTS OFF TURNOVERS:		3
AVG. DRIVE START:	OWN 34	OWN 29
TIME OF POSSESSION:	31:39	28:21

INDIVIDUAL TOP PERFORMERS



PASSING

l	CMF	' ATT	YDS	TD	IN	T RT		CMP	ATT	YDS	TD	INT	RT
J.Herbert	27	39	340	2	0	113.2	D.Mills	26	35	246	2	2	88.5

RUSHING

	ATT	YDS	AVG	LG	TD		ATT	YDS	AVG	LG	TD
A.Ekeler	13	60	4.6	20	2	D.Pierce	14	131	9.4	75	1
J.Kellev	4	15	3.8	6	0						

RECEIVING

	REC	YDS	AVG	LG	TD		REC	YDS	AVG	LG	TD
M.Williams	7	120	17.1	50	0	N.Collins	3	82	27.3	58	0
G.Everett	5	61	12.2	18	1	B.Cooks	7	57	8.1	20	1
A.Ekeler	6	49	8.2	21	1	R.Burkhead	5	39	7.8	13	1
M.Bandy	2	49	24.5	25	0	J.Akins	2	33	16.5	30	0

TACKLES (SOLO) - LAC: D.Tranquill 11 (6), D.James 6 (3), A.Samuel 5 (5); **HOU:** S.Nelson 7 (6), K.Grugier-Hill 7 (6), J.Pitre 7 (3).

SACKS - LAC: M.Fox 1-10, K.Mack 1-8, J.Tillery 1-7, S.Joseph-Day 1-6; **HOU:** T.Booker 0.5-1, R.Green 0.5-1.

INTERCEPTIONS - LAC: N.Adderley 1-30-0, B.Callahan 1-9-0; HOU: None.

	STAR	TERS
M.Williams	OLBK.Mack	WR N.C
J.Salyer	DL A.Johnson	LT L.Tu

WR M.Williams	OLBK.Mack	WR N.Collins	DEJ.Greenard
LT J.Salyer	DL A.Johnson	LT L.Tunsil	DTM.Collins
LG M.Feiler	DL.S.Joseph-Day	LG K.Green	DTR.Lopez
C W.Clapp	OLB K.Van Noy	C S.Quessenberry	DEJ.Hughes
RG Z.Johnson	LBD.Tranquill	RG A.Cann	LB. K.Grugier-Hill
RT T.Pipkins III	LB K.Murray Jr.	RT T.Howard	LBC.Kirksey
TE G.Everett	CBB.Callahan	TE O.Howard	LB B.Cashman
TE T.McKitty	CBM.Davis	WR B.Cooks	CB D.Stingley
WR J.Palmer	S N.Adderley	WR C.Moore	CBS.Nelson
QB J.Herbert	S D.James Jr.	QB D.Mills	S J.Pitre
RB A.Ekeler	CB A.Samuel Jr.	RB D.Pierce	SJ.Owens

2022 LOS ANGELES CHARGERS NUMERICAL ROSTER

ACTIV	E ROSTER								
No.	Name	Pos.	Ht.	Wt.	Age	Exp.	College	Hometown	How Acq.
1	DeAndre Carter Easton Stick	WR	5-8	190	29	5	Sacramento State	San Jose, Calif.	UFA (Was)-'22
2	Derwin James Jr.	QB S	6-1 6-2	224 215	27 26	4 5	North Dakota State Florida State	Omaha, Neb. Haines City, Fla.	D5-'19 D1-'18
4 5	Chase Daniel	QВ	6-0	229	35	13	Missouri	Southlake, Texas	FA-'21
5	Joshua Palmer	WR	6-1	210	23	2	Tennessee	Brampton, Ontario, Canada	D3a-'21
6 7	Dustin Hopkins Gerald Everett	K TE	6-2 6-3	193 240	32 28	9 6	Florida State South Alabama	Austin, Texas Atlanta, Ga.	FA-'21 UFA (Sea)-'22
8	Kyle Van Noy	LB	6-3	250	31	9	Brigham Young	Reno, Nev.	FA-'22
9	Kenneth Murray Jr.	LB	6-2	241	23	3	Oklahoma	Houston, Texas	D1b-'20
10	Justin Herbert	QB WR	6-6 6-3	236 215	24 27	3 2	Oregon	Eugene, Ore.	D1a-'20 FA-'19
11 13	Jason Moore Jr. Keenan Allen	WR	6-3 6-2	213	30	10	Findlay California	Oberlin, Ohio Greensboro, N.C.	D3-'13
16	JK Scott	Р	6-5	208	26	4	Alabama	Denver, Colo.	FA-'22
20	Sony Michel	RB	5-11	215	27	5	Georgia	Orlando, Fla.	FA-'22
22 23	JT Woods Bryce Callahan	S CB	6-2 5-9	193 188	22 30	R 8	Baylor Rice	San Antonio, Texas Moscow, Idaho	D3-'22 FA-'22
24	Nasir Adderley	S	6-0	206	25	4	Delaware	Philadelphia, Pa.	D2-'19
25	Joshua Kelley	RB	5-11	212	24	3	UCLA	Lancaster, Calif.	D4-'20
26 27	Asante Samuel Jr. J.C. Jackson	CB CB	5-10 6-1	180 198	23 26	2 5	Florida State Maryland	Fort Lauderdale, Fla. Immokalee, Fla.	D2-'21 UFA (NE)-'22
28	Isaiah Spiller	RB	6-1	215	21	R	Texas A&M	Spring, Texas	D4-'22
30	Austin Ekeler	RB	5-10	200	27	6	Western State Colorado	Eaton, Colo.	FA-'17
31 32	Nick Niemann	LB S	6-3 5-10	234 201	24 25	2 3	lowa	Sycamore, III.	D6a-'21 D6-'20
32 33	Alohi Gilman Deane Leonard	DB	5-10 6-0	195	25 22	S R	Notre Dame Mississippi	Laie, Hawaii Calgary, Alberta, Canada	D7a-'22
36	Ja'Sir Taylor	DB	5-10	185	23	Ř	Wake Forest	Asbury Park, N.J.	D6b-'22
40	Zander Horvath	FB	6-3	230	23	R	Purdue	Mishawaka, Ind.	D7b-'22
42 43	Troy Reeder Michael Davis	LB CB	6-3 6-2	245 196	28 27	4 6	Delaware	Wilmington, Del.	FA-'22 FA-'17
43 47	Josh Harris	LS	6-2 6-1	224	33	11	Brigham Young Auburn	Glendale, Calif. Carrollton, Ga.	UFA (Atl)-'22
49 52	Drue Tranquill	LB	6-2	234	27	4	Notre Dame	Fort Wayne, Ind.	D4-'19
	Khalil Mack	OLB	6-3	269	31	9	Buffalo	Fort Pierce, Fla.	T (Chi)-'22
56 57	Morgan Fox Amen Ogbongbemiga	DL LB	6-3 6-0	275 231	28 24	6	Colorado State-Pueblo Oklahoma State	Fountain, Colo. Calgary, Alberta, Canada	FA-'22 FA-'21
59	Derrek Tuszka	OLB	6-5	246	25	2 3	North Dakota State	Warner, S.D.	W (Ten)-'22
63	Corey Linsley	C į	6-3	301	31	9	Ohio State	Boardman, Ohio	UFA (GB)-'21
64	Brenden Jaimes	G/T	6-5 6-4	300 325	23 22	2 R	Nebraska	Austin, Texas	D5-'21
68 69	Jamaree Salyer Sebastian Joseph-Day	OL DL	6-4 6-4	323 310	27	5	Georgia Rutgers	Atlanta, Ga. Stroudsburg, Pa.	D6a-'22 UFA (LAR)-'22
71	Matt Feiler	G	6-6	330	30	6	Bloomsburg	Strasburg, Pa.	UFA (Pit)-'21
74	Storm Norton	T	6-7	317	28	3	Toledo	Toledo, Ohio	FA-'20
76 77	Will Clapp Zion Johnson	C/G G	6-5 6-3	311 316	26 22	5 R	Louisiana State Boston College	New Orleans, La. Bowie, Md.	FA-'22 D1-'22
79	Trey Pipkins III	Ť	6-6	307	26	4	Sioux Falls	Apple Valley, Minn.	D3-'19
81	Mike Williams	WR	6-4	218	28	6	Clemson	Santee, S.C.	D1-'17
82	Richard Rodgers	TE TE	6-4	257	30	7 2	California	Wordey Changle Fla	FA-'22 D3b-'21
88 89	Tre' McKitty Donald Parham Jr.	TE	6-4 6-8	246 237	23 25	3	Georgia Stetson	Wesley Chapel, Fla. Lakeland, Fla.	FA-'20
93	Otito Ogbonnia	DL	6-4	320	22	R	UCLA	Houston, Texas	D5-'22
94	Chris Rumph II	OLB	6-2	244	23	2	Duke	Gainesville, Fla.	D4-'21
95 98	Christian Covington Austin Johnson	DL DL	6-2 6-4	300 314	28 28	8 7	Rice Penn State	Vancouver, British Columbia, C Galloway, N.J.	Canada FA-'21 UFA (NYG)-'22
99	Jerry Tillery	DL	6-6	295	25	4	Notre Dame	Shreveport, La.	D1-'19
DDAC	FICE SQUAD								
No.	Name	Pos.	Ht.	Wt.	Age	Exp.	College	Hometown	How Acq.
	Mark Webb Jr.	DB	6-1	207	24	2	Georgia	Philadelphia, Pa.	D7-'21
29 34 37	Larry Rountree III	RB	5-10	211	23	2	Missouri	Raleigh, N.C.	D6b-'21
37	Kemon Hall	CB	5-11	190	25	2	North Texas	Calhoun City, Miss.	W (Dal)-'21
39 41	Michael Jacquet Raheem Layne	CB S	6-2 5-11	201 192	25 23	2 R	Louisiana-Lafayette Indiana	Beaumont, Texas Deland, Fla.	FA-'22 FA-'22
54	Carlo Kemp	OLB	6-3	281	24	1	Michigan	Boulder, Colo.	FA-'22
58	Tyreek Maddox-Williams	LB	6-0	228	24	R	Rutgers	Philadelphia, Pa.	FA-'22
73	Foster Sarell	T T	6-6	322	24	1	Stanford	Tacoma, Wash.	FA-'21
78 80	Zack Bailey Joe Reed	WR	6-5 6-0	300 224	26 24	2 2	South Carolina Virginia	Summerville, S.C. Charlotte Court House, Va.	W (Was)-'22 D5-'20
83	Michael Bandy	WR	5-10	190	24	1	San Diego	La Mirada, Calif.	FA-'21
84	John Hightower	WR	6-2	190	26	2	Boise State	Upper Marlboro, Md.	FA-'22
87	Hunter Kampmoyer	TE DL	6-4 6-4	243 280	24	1 2	Oregon Northwestern	Bishop, Calif.	FA-'21 FA-'20
92 96	Joe Gaziano Breiden Fehoko	DL	6-3	300	26 25	2	Louisiana State	Scituate, Mass. Honolulu, Hawaii	FA-20 FA-20
DECE	RVE/INJURED								
No.	Name	Pos.	Ht.	Wt.	Age	Exp.	College	Hometown	How Acq.
15	Jalen Guyton	WR	6-1	212	25	3	North Texas	Allen, Texas	FA-'19
53	Damon Lloyd	LB	6-0	235	24	2	Indiana (Pa.)	Avingdon, Md.	FA-'21
60	Isaac Weaver	Ç	6-6	310	24	R	Old Dominion	Marietta, Ga.	FA-'22
62 70	Andrew Trainer Rashawn Slater	T T	6-7 6-4	320 315	24 23	R 2	William & Mary Northwestern	Alexandria, Va. Sugar Land, Texas	FA-'22 D1-'21
91	Forrest Merrill	DL	6-0	322	26	1	Arkansas State	Willard, Mo.	FA-'21
97	Joey Bosa	OLB	6-5	280	27	7	Ohio State	Fort Lauderdale, Fla.	D1-'16
RESER	RVE/NON-FOOTBALL II	NJURY							
No.	Name	Pos.	Ht.	Wt.	Age	Exp.	College	Hometown	How Acq.
48	Stone Smartt	TE	6-4	226	24	R	Old Dominion	Sacramento, Calif.	FA-'22

2022 LOS ANGELES CHARGERS ALPHABETICAL ROSTER

ACTIV	/E ROSTER Name	Pos.	Ht.	Wt.	DOB	Exp.	College	Hometown	How Acq.
24	Adderley, Nasir	S	6-0	206	5/31/97	4	Delaware	Philadelphia, Pa.	D2-'19
13	Allen, Keenan	WR	6-2	211	4/27/92	10	California	Greensboro, N.C.	D3-'13
23	Callahan, Bryce	CB	5-9	188	10/23/91	8	Rice	Moscow, Idaho	FA-'22
1 76	Carter, DeAndre Clapp, Will	WR C/G	5-8 6-5	190 311	4/10/93 12/10/95	5 5	Sacramento State Louisiana State	San Jose, Calif. New Orleans, La.	UFA (Was)-'22 FA-'22
95	Covington, Christian	DL	6-2	300	10/16/93	8	Rice	Vancouver, British Columbia, (
4	Daniel, Chase	QB	6-0	229	10/7/86	13	Missouri	Southlake, Texas	FA-'21
43 30	Davis, Michael Ekeler, Austin	CB RB	6-2 5-10	196 200	1/6/95 5/17/95	6 6	Brigham Young Western State Colorado	Glendale, Calif. Eaton, Colo.	FA-'17 FA-'17
7	Everett, Gerald	TE	6-3	240	6/25/94	6	South Alabama	Atlanta, Ga.	UFA (Sea)-'22
71	Feiler, Matt	G	6-6	330	7/7/92	6	Bloomsburg	Strasburg, Pa.	UFA (Pit)-'21
56 32	Fox, Morgan Gilman, Alohi	DL S	6-3 5-10	275 201	9/12/94 9/17/97	6 3	Colorado State-Pueblo Notre Dame	Fountain, Colo. Laie, Hawaii	FA-'22 D6-'20
32 47	Harris, Josh	LS	6-1	224	4/27/89	3 11	Auburn	Carrollton, Ga.	UFA (Atl)-'22
10	Herbert, Justin	QB	6-6	236	3/10/98	3	Oregon	Eugene, Ore.	D1a-'20
6	Hopkins, Dustin	K	6-2	193	10/1/90	9	Florida State	Austin, Texas	FA-'21
40 27	Horvath, Zander Jackson, J.C.	FB CB	6-3 6-1	230 198	12/10/98 11/17/95	R 5	Purdue Maryland	Mishawaka, Ind. Immokalee, Fla.	D7b-'22 UFA (NE)-'22
64 3	Jaimes, Brenden	G/T	6-5	300	5/28/99	2	Nebraska	Austin, Texas	D5-'21
	James Jr., Derwin	S	6-2	215	8/3/96	5	Florida State	Haines City, Fla.	D1-'18
98 77	Johnson, Austin Johnson, Zion	DL G	6-4 6-3	314 316	5/8/94 11/18/99	7 R	Penn State Boston College	Galloway, N.J. Bowie, Md.	UFA (NYG)-'22 D1-'22
69	Joseph-Day, Sebastian	ĎL	6-4	310	3/21/95	5	Rutgers	Stroudsburg, Pa.	UFA (LAR)-'22
25	Kelley, Joshua	RB	5-11	212	11/20/97	3	UCLA	Lancaster, Calif.	D4-'20
33 63	Leonard, Deane	DB C	6-0 6-3	195 301	11/20/99 7/27/91	R 9	Mississippi Ohio State	Calgary, Alberta, Canada	D7a-'22 UFA (GB)-'21
52	Linsley, Corey Mack, Khalil	OLB	6-3	269	2/22/91	9	Buffalo	Boardman, Ohio Fort Pierce, Fla.	T (Chi)-'22
88	McKitty, Tre'	TE	6-4	246	1/12/99	2	Georgia	Wesley Chapel, Fla.	D3b-'21
20	Michel, Sony	RB	5-11	215	2/17/95	5	Georgia	Orlando, Fla.	FA-'22
11 9	Moore Jr., Jason Murray Jr., Kenneth	WR LB	6-3 6-2	215 241	6/23/95 11/16/98	2 3	Findlay Oklahoma	Oberlin, Ohio Houston, Texas	FA-'19 D1b-'20
31	Niemann, Nick	LB	6-3	244	12/2/97	2	lowa	Sycamore, Ill.	D6a-'21
74	Norton, Storm	T	6-7	317	5/16/94	3	Toledo	Toledo, Ohio	FA-'20
57 93	Ogbongbemiga, Amen Ogbonnia, Otito	LB DL	6-0 6-4	231 320	9/4/98 8/25/00	2 R	Oklahoma State UCLA	Calgary, Alberta, Canada Houston, Texas	FA-'21 D5-'22
5	Palmer, Joshua	WR	6-1	210	9/22/99	2	Tennessee	Brampton, Ontario, Canada	D3-22 D3a-'21
89	Parham Jr., Donald	TE	6-8	237	8/16/97	3	Stetson	Lakeland, Fla.	FA-'20
79 42	Pipkins III, Trey	T LB	6-6 6-3	307 245	9/5/96	4	Sioux Falls	Apple Valley, Minn.	D3-'19
82	Reeder, Troy Rodgers, Richard	TE	6-4	245 257	9/13/94 1/22/92	4 7	Delaware California	Wilmington, Del. Worcester, Mass.	FA-'22 FA-'22
94	Rumph II, Chris	OLB	6-2	244	10/19/98	2	Duke	Gainesville, Fla.	D4-'21
68	Salyer, Jamaree	OL	6-4	325	7/13/00	R	Georgia	Atlanta, Ga.	D6a-'22
26 16	Samuel Jr., Asante Scott, JK	CB P	5-10 6-5	180 208	10/3/99 10/30/95	2 4	Florida State Alabama	Fort Lauderdale, Fla. Denver, Colo.	D2-'21 FA-'22
28	Spiller, Isaiah	RB	6-1	215	8/9/01	Ř	Texas A&M	Spring, Texas	D4-'22
_2	Stick, Easton	QB	6-1	224	9/15/95	4	North Dakota State	Omaha, Neb.	D5-'19
36 99	Taylor, Ja'Sir Tillery, Jerry	DB DL	5-10 6-6	185 295	1/8/99 10/8/96	R 4	Wake Forest Notre Dame	Asbury Park, N.J. Shreveport, La.	D6b-'22 D1-'19
49	Tranguill, Drue	LB	6-2	234	8/15/95	4	Notre Dame	Fort Wayne, Ind.	D4-'19
59	Tuszka, Derrek	OLB	6-5	246	8/17/97	3	North Dakota State	Warner, S.D.	W (Ten)-'22
8 81	Van Noy, Kyle Williams, Mike	LB WR	6-3 6-4	250 218	3/26/91 10/4/94	9 6	Brigham Young Clemson	Reno, Nev. Santee, S.C.	FA-'22 D1-'17
22	Woods, JT	S	6-2	193	6/10/00	R	Baylor	San Antonio, Texas	D3-'22
DDAG	TICE COLLAD								
No.	TICE SQUAD Name	Pos.	Ht.	Wt.	DOB	Exp.	College	Hometown	How Acq.
_	Bailey, Zack	T	6-5	300		2	South Carolina	Summerville, S.C.	W (Was)-'22
78 83	Bandy, Michael	WR	5-10	190	11/8/95 12/5/97 10/15/96	1	San Diego	La Mirada, Calif.	FA-'21
96	Fehoko, Breiden	DL	6-3	300	10/15/96	2	Louisiana State	Honolulu, Hawaii	FA-'20
92 37	Gaziano, Joe Hall, Kemon	DL CB	6-4 5-11	280 190	9/27/96 6/2/97	2 2	Northwestern North Texas	Scituate, Mass. Calhoun City, Miss.	FA-'20 W (Dal)-'21
84	Hightower, John	WR	6-2	190	5/31/96	2	Boise State	Upper Marlboro, Md.	FA-'22
39	Jacquet, Michael	CB	6-2	201	1/29/97	2	Louisiana-Lafayette	Beaumont, Texas	FA-'22
87 54	Kampmoyer, Hunter Kemp, Carlo	TE OLB	6-4 6-3	243 281	2/6/98 1/1/98	1 1	Oregon Michigan	Bishop, Calif. Boulder, Colo.	FA-'21 FA-'22
41	Layne, Raheem	S	5-11	192	7/2/99	Ŕ	Indiana	Deland, Fla.	FA-'22
58	Maddox-Williams, Tyreek	LB	6-0	228	10/28/97	R	Rutgers	Philadelphia, Pa.	FA-'22
80	Reed, Joe	WR	6-0	224	1/4/98	2	Virginia	Charlotte Court House, Va.	D5-'20
34 73	Rountree III, Larry Sarell, Foster	RB T	5-10 6-6	211 322	2/13/99 8/28/98	2 1	Missouri Stanford	Raleigh, N.C. Tacoma, Wash.	D6b-'21 FA-'21
29	Webb Jr., Mark	ĎВ	6-1	207	9/10/98	2	Georgia	Philadelphia, Pa.	FA-'21 D7-'21
RESE	RVE/INJURED								
No.	Name	Pos.	Ht.	Wt.	DOB	Exp.	College	Hometown	How Acq.
97	Bosa, Joey	OLB	6-5	280	7/11/95	7	Ohio State	Fort Lauderdale, Fla.	D1-'16
15 57	Guyton, Jalen	WR	6-1 6-0	212	6/7/97	3	North Texas	Allen, Texas	FA-'19
53 91	Lloyd, Damon Merrill, Forrest	LB DL	6-0 6-0	235 322	5/8/98 8/15/96	2 1	Indiana (Pa.) Arkansas State	Avingdon, Md. Willard, Mo.	FA-'21 FA-'21
70	Slater, Rashawn	T	6-4	315	3/26/99	2	Northwestern	Sugar Land, Texas	D1-'21
62	Trainer, Andrew	T	6-7	320	12/18/97	R	William & Mary	Alexandria, Va.	FA-'22
60	Weaver, Isaac	С	6-6	310	2/14/98	R	Old Dominion	Marietta, Ga.	FA-'22
	RVE/NON-FOOTBALL IN			3655	202	-	O allana	Hamatan	
No. 48	Name Smartt Stone	Pos. TE	Ht. 6-4	Wt. 226	DOB 10/4/98	Exp.	College Old Dominion	Hometown Sacramento, Calif.	How Acq. FA-'22
40	Smartt, Stone	16	0-4	220	10/4/98	ĸ	Old Dollillion	Sacramento, Call.	FA- 22

2022 LOS ANGELES CHARGERS POSITION ROSTER

QUAR No.	RTERBACKS (3) Name	Pos.	Ht.	Wt.	Age	Exp.	College	Hometown	How Acq.
2	Easton Stick	QB	6-1	224	27	4	North Dakota State	Omaha, Neb.	D5-'19
4	Chase Daniel	QB	6-0	229	35	13	Missouri	Southlake, Texas	FA-'21
10	Justin Herbert	QB	6-6	236	24	3	Oregon	Eugene, Ore.	D1a-'20
RUNN No.	IING BACKS (5) Name	Pos.	Ht.	Wt.	Amo	Evm	College	Hometown	How Acq.
20	Sony Michel	RB	5-11	215	Age 27	Exp. 5	Georgia	Orlando, Fla.	FA-'22
25	Joshua Kelley	RB	5-11	212	24	3	UCLA	Lancaster, Calif.	D4-'20
28	Isaiah Spiller	RB	6-1	215	21	R	Texas A&M	Spring, Texas	D4-'22
30 40	Austin Ekeler	RB FB	5-10	200	27 23	6 R	Western State Colorado Purdue	Eaton, Colo.	FA-'17
40	Zander Horvath	FB	6-3	230	25	К	Purdue	Mishawaka, Ind.	D7b-'22
WIDE No.	RECEIVERS (5) Name	Pos.	Ht.	Wt.	Age	Exp.	College	Hometown	How Acq.
1	DeAndre Carter	WR	5-8	190	29	5	Sacramento State	San Jose, Calif.	UFA (Was)-'22
5	Joshua Palmer	WR	6-1	210	23	2	Tennessee	Brampton, Ontario, Canada	D3a-'21
11 13	Jason Moore Jr. Keenan Allen	WR WR	6-3 6-2	215 211	27 30	2 10	Findlay California	Oberlin, Ohio Greensboro, N.C.	FA-'19 D3-'13
81	Mike Williams	WR	6-4	218	28	6	Clemson	Santee, S.C.	D1-'17
TIGHT	ΓENDS (4)								
No.	Name	Pos.	Ht.	Wt.	Age	Exp.	College	Hometown	How Acq.
7	Gerald Everett	TE	6-3	240	28	6	South Alabama	Atlanta, Ga.	UFA (Sea)-'22
82	Richard Rodgers	TE	6-4 6-4	257	30 23	7	California	Worder Changle Fla	FA-'22
88 89	Tre' McKitty Donald Parham Jr.	TE TE	6-4 6-8	246 237	23 25	2	Georgia Stetson	Wesley Chapel, Fla. Lakeland, Fla.	D3b-'21 FA-'20
OFFE	NSIVE LINEMEN (8)					-		,	
No.	Name	Pos.	Ht.	Wt.	Age	Exp.	College	Hometown	How Acq.
63	Corey Linsley	С	6-3	301	31	9	Ohio State	Boardman, Ohio	UFA (GB)-'21
64	Brenden Jaimes	G/T	6-5	300	23	2	Nebraska	Austin, Texas	D5-'21
68 71	Jamaree Salyer Matt Feiler	OL G	6-4 6-6	325 330	22 30	R 6	Georgia Bloomsburg	Atlanta, Ga.	D6a-'22 UFA (Pit)-'21
74	Storm Norton	T	6-7	330 317	28	3	Toledo	Strasburg, Pa. Toledo. Ohio	FA-'20
76	Will Clapp	Ċ/G	6-5	311	26	5	Louisiana State	New Orleans, La.	FA-'22
77	Zion Johnson	G	6-3	316	22	R	Boston College	Bowie, Md.	D1-'22
79	Trey Pipkins III	T	6-6	307	26	4	Sioux Falls	Apple Valley, Minn.	D3-'19
DEFE No.	NSIVE LINEMEN (6) Name	Pos.	Ht.	Wt.	Age	Exp.	College	Hometown	How Acq.
56	Morgan Fox	DL	6-3	275	28	6	Colorado State-Pueblo	Fountain, Colo.	FA-'22
69	Sebastian Joseph-Day	DL	6-4	310	27	5	Rutgers	Stroudsburg, Pa.	UFA (LAR)-'22
93 95	Otito Ogbonnia Christian Covington	DL DL	6-4 6-2	320 300	22 28	R 8	UCLA Rice	Houston, Texas Vancouver, British Columbia, C	D5-'22 Canada FA-'21
98	Austin Johnson	DL	6-2 6-4	300 314	28 28	o 7	Penn State	Galloway, N.J.	UFA (NYG)-'22
99	Jerry Tillery	DL	6-6	295	25	4	Notre Dame	Shreveport, La.	D1-'19
	BACKERS (6)								
No.	Name	Pos.	Ht.	Wt.	Age	Exp.	College	Hometown	How Acq.
8	Kyle Van Noy	LB	6-3	250	31	9	Brigham Young	Reno, Nev.	FA-'22 D1b-'20
9 31	Kenneth Murray Jr. Nick Niemann	LB LB	6-2 6-3	241 234	23 24	3 2	Oklahoma Iowa	Houston, Texas Sycamore, III.	D16-'20 D6a-'21
42	Troy Reeder	LB	6-3	245	28	4	Delaware	Wilmington, Del.	FA-'22
49	Drue Tranquill	LB	6-2	234	27	4	Notre Dame	Fort Wayne, Ind.	D4-'19
57	Amen Ogbongbemiga	LB	6-0	231	24	2	Oklahoma State	Calgary, Alberta, Canada	FA-'21
OUTS No.	IDE LINEBACKERS (3) Name	Pos.	Ht.	Wt.	Age	Exp.	College	Hometown	How Aca.
52	Khalil Mack	OLB	6-3	269	31	9	Buffalo	Fort Pierce, Fla.	T (Chi)-'22
59	Derrek Tuszka	OLB	6-5	246	25	3	North Dakota State	Warner, S.D.	W (Ten)-'22
94	Chris Rumph II	OLB	6-2	244	23	2	Duke	Gainesville, Fla.	D4-'21
DEFE No.	NSIVE BACKS (10) Name	Pos.	Ht.	Wt.	Age	Exp.	College	Hometown	How Aca.
3	Derwin James Jr.	S	6-2	215	26	5	Florida State	Haines City, Fla.	D1-'18
22	JT Woods	Š	6-2	193	22	R	Baylor	San Antonio, Texas	D3-'22
23	Bryce Callahan	CB	5-9	188	30	8	Rice	Moscow, Idaho	FA-'22
24	Nasir Adderley	S	6-0	206	25	4	Delaware	Philadelphia, Pa.	D2-'19
24 26 27 32	Asante Samuel Jr. J.C. Jackson	CB CB	5-10 6-1	180 198	23 26	2 5	Florida State Maryland	Fort Lauderdale, Fla. Immokalee, Fla.	D2-'21 UFA (NE)-'22
32	Alohi Gilman	S	5-10	201	25	3	Notre Dame	Laie, Hawaii	D6-'20
33	Deane Leonard	DB	6-0	195	22	R	Mississippi	Calgary, Alberta, Canada	D7a-'22
36 43	Ja'Sir Taylor	DB CB	5-10 6-2	185	23 27	R 6	Wake Forest	Asbury Park, N.J.	D6b-'22
	Michael Davis	CD	6-2	196	21	O	Brigham Young	Glendale, Calif.	FA-'17
SPEC No.	IALISTS (3) Name	Pos.	Ht.	Wt.	Age	Exp.	College	Hometown	How Acq.
6	Dustin Hopkins	K	6-2	193	32	9	Florida State	Austin, Texas	FA-'21
16	JK Scott	Р	6-5	208	26	4	Alabama	Denver, Colo.	FA-'22
47	Josh Harris	LS	6-1	224	33	11	Auburn	Carrollton, Ga.	UFA (Atl)-'22

HOW THE 2022 CHARGERS WERE BUILT

YEAR	NFL DRAFT	FREE AGENCY	TRADE/WAIVERS
2013	WR Keenan Allen (3)		
2014			
2015			
2016			
2017	WR Mike Williams (1)	CB Michael Davis (UDFA)	
		RB Austin Ekeler (UDFA)	
2018	S Derwin James Jr. (1)		
2019	S Nasir Adderley (2)	WR Jason Moore Jr. (UDFA)	
	T Trey Pipkins III (3)		
	QB Easton Stick (5)		
	DL Jerry Tillery (1)		
	LB Drue Tranquill (4)		
2020	S Alohi Gilman (6)	T Storm Norton	
	QB Justin Herbert (1a)	TE Donald Parham Jr.	
	RB Joshua Kelley (4)		
	LB Kenneth Murray Jr. (1b)		
2021	G/T Brenden Jaimes (5)	DL Christian Covington	
	TE Tre' McKitty (3b)	QB Chase Daniel	
	LB Nick Niemann (6a)	G Matt Feiler (UFA-Pit)	
	WR Joshua Palmer (3a)	K Dustin Hopkins	
	OLB Chris Rumph II (4)	C Corey Linsley (UFA-GB)	
	CB Asante Samuel Jr. (2)	LB Amen Ogbongbemiga (UDFA)	
2022	FB Zander Horvath (7b)	CB Bryce Callahan	OLB Khalil Mack (T-Chi)
	G Zion Johnson (1)	WR DeAndre Carter (UFA-Was)	OLB Derrek Tuszka (W-Ten)
	DB Deane Leonard (7a)	C/G Will Clapp	
	DL Otito Ogbonnia (5)	TE Gerald Everett (UFA-Sea)	
	OL Jamaree Salyer (6a)	DL Morgan Fox	
	RB Isaiah Spiller (4)	LS Josh Harris (UFA-Atl)	
	DB Ja'Sir Taylor (6a)	CB J.C. Jackson (UFA-NE)	
	S JT Woods (3)	DL Austin Johnson (UFA-NYG)	
		DL Sebastian Joseph-Day (UFA-LAR)	
		RB Sony Michel	
		LB Troy Reeder	
		TE Richard Rodgers	
		P JK Scott	
		LB Kyle Van Noy	

2022 LOS ANGELES CHARGERS COACHES

Head Coach	
Defensive Coordinator	Renaldo Hill
Offensive Coordinator	Joe Lombardi
Secondary	Derrick Ansley
Pass Game Specialist	Tom Arth
Wide Receivers	Chris Beatty
Passing Game Coordinator/Quarterbacks	Shane Day
Assistant Secondary	Tom Donatell
Running Backs	
Assistant Special Teams	
Offensive Assistant	
Tight Ends	Kevin Koger

Offensive Line	Brendan Nugent
Run Game Coordinator/Defensive Line	Jay Rodgers
Assistant Offensive Line	
Defensive Quality Control	Isaac Shewmaker
Outside Linebackers	Giff Smith
Defensive Assistant	John Timu
Offensive Assistant	Pat White
Offensive Quality Control	Chandler Whitmer
Linebackers	Michael Wilhoite
Special Assistant to the Head Coach	Cody Cejda
Director of Sports Performance	Anthony Lomando
Head Strength & Conditioning	Jonathan Brooks
Assistant Strength & Conditioning	Lucius Jordan

2022 LOS ANGELES CHARGERS DEPTH CHART

Depth Chart is unofficial and compiled by Chargers Communications

OFFENSE

WR	13	Keenan Allen	5	Joshua Palmer	11	Jason Moore Jr.
LT	68	Jamaree Salyer	74	Storm Norton		
LG	71	Matt Feiler	64	Brenden Jaimes		
С	63	Corey Linsley	76	Will Clapp		
RG	<u>77</u>	Zion Johnson	64	Brenden Jaimes		
RT	79	Trey Pipkins III	74	Storm Norton		
TE	7	Gerald Everett	89	Donald Parham Jr.	88	Tre' McKitty
					82	Richard Rodgers
WR	81	Mike Williams	1	DeAndre Carter		
QB	10	Justin Herbert	4	Chase Daniel	2	Easton Stick
FB	40	Zander Horvath				
RB	30	Austin Ekeler	25	Joshua Kelley — OR —	20	Sony Michel
					28	Isaiah Spiller

DEFENSE

EDGE	8	Kyle Van Noy	59	Derrek Tuszka		
DL	69	Sebastian Joseph-Day	56	Morgan Fox		
DL	98	Austin Johnson	95	Christian Covington		
DL	99	Jerry Tillery	<u>93</u>	Otito Obgonnia		
EDGE	52	Khalil Mack	94	Chris Rumph II		
LB	9	Kenneth Murray Jr.	42	Troy Reeder	57	Amen Ogbongbemiga
LB	49	Drue Tranquill	8	Kyle Van Noy	31	Nick Niemann
СВ	27	J.C. Jackson	43	Michael Davis	<u>36</u>	Ja'Sir Taylor
S	24	Nasir Adderley	22	JT Woods	<u>36</u>	Ja'Sir Taylor
S	3	Derwin James Jr.	32	Alohi Gilman	<u>33</u>	Deane Leonard
СВ	26	Asante Samuel Jr.	23	Bryce Callahan	<u>33</u>	Deane Leonard

SPECIALISTS

K	6	Dustin Hopkins		
P	16	JK Scott		
КО	6	Dustin Hopkins		
Н	16	JK Scott		
LS	47	Josh Harris		
KR	1	DeAndre Carter	24	Nasir Adderley
PR	1	DeAndre Carter	23	Bryce Callahan

NOTE: Rookies are <u>underlined</u>

2022 LOS ANGELES CHARGERS PRONUNCIATION GUIDE

Nasir Adderley nah-SEER ADD-er-lee	Michael Jacquetjuh-KWET	Otito Ogbonnia oh-TEET-oh oh-BONE-yuh								
Austin EkelerECK-ler	Brenden Jaimes HIGH-miss	Donald Parham Jr par-HAM								
Breiden Fehoko BRAY-dun fuh-HO-ko	Zion Johnson ZEYE-uhn	Jamaree Salyer SAL-yur								
Matt Feiler FEYE-luhr	Sony Michel SO-nee mish-ELL	Rashawn Slaterruh-SHAWN								
Alohi Gilmanuh-LOW-hee	Nick Niemann KNEE-min	Derrek Tuszka TUSS-kuh								
Kemon Hall KEY-mahn	Amen Ogbongbemiga	Ja'Sir Taylor JAH-sear								
Zander Horvath	AY-mihn awg-BONG-buh-mee-guh									

2022 TRANSACTIONS BY DATE

- Jan. 11 Signed WR Michael Bandy, DL Andrew Brown, LB Cole Christiansen, DB Ben DeLuca, OLB Emeke Egbule, WR Maurice Ffrench, G Ryan Hunter, TE Hunter Kampmoyer, DL Forrest Merrill, WR Jason Moore Jr., and T Foster Sarell to Reserve/Future contracts.
- Jan. 18 Signed WR Joe Reed to Reserve/Future contract.
- Feb. 2 Signed OLB Jamal Davis II to Reserve/ Future contract.
- March 8 Signed WR Mike Williams to contract extension.
- March 15 Extended exclusive rights tenders to WR Jalen Guyton, T Storm Norton and TE Donald Parham Jr. Released T Bryan Bulaga.
- March 16 Traded 2022 second-round selection and 2023 sixth-round selection to Chicago for OLB Khalil Mack.
- March 17 Signed DL Sebastian Joseph-Day.
- March 18 Signed CB J.C. Jackson and DL Austin Johnson. Re-signed DL Christian Covington and QB Chase Daniel.
- March 21 Signed LS Josh Harris and P JK Scott.
- March 22 Signed TE Gerald Everett.
 April 11 Signed WR DeAndre Carter.
- April 12 Signed LB Troy Reeder. Re-signed WR Jalen Guyton and TE Donald Parham Jr.
- April 18 Re-signed T Storm Norton.
- April 26 Signed C/G Will Clapp.
- April 30 Traded two 2022 seventh-round selections to Chicago for 2023 sixth-round selection.
- May 5 Signed CB Bryce Callahan and LB Kyle Van Noy.
- May 13 Signed WR Trevon Bradford, RB Leddie Brown, FB Zander Horvath, TE Erik Krommenhoek, S Raheem Layne, DB Deane Leonard, LB Tyreek Maddox-Williams, RB Kevin Marks Jr., K James McCourt, DL Otito Ogbonnia, QB Brandon Peters, OL Jamaree Salyer, CB Brandon Sebastian, OLB Ty Shelby, TE Stone Smartt, DB Ja'Sir Taylor, S Skyler Thomas, T Andrew Trainer and C Isaac Weaver.
- May 17 Claimed T Zack Bailey off waivers.
- May 18 Signed DL Morgan Fox.
- May 31 Signed G Zion Johnson.

- June 10 Signed RB Isaiah Spiller.
- June 13 Signed S JT Woods.
- July 19 Declared Non-Football Injury for TE Stone Smartt.
- July 22 Signed OLB Carlo Kemp.
- July 26 Declared LB Kenneth Murray Jr., Physically Unable to Perform.
- July 31 Signed TE Sage Surratt.
- Aug. 9 Signed C/G Cameron Hunt. Waived/ Injured T Andrew Trainer.
- Aug. 10 Placed T Andrew Trainer on Reserve/ Injured.
- Aug. 15 Waived WR Maurice Ffrench, QB Brandon
 Peters and S Skyler Thomas. Waived/
 Injured DL Forrest Merrill and C Isaac
 Weaver.
- Aug. 16 Placed DL Forrest Merrill and C Isaac Weaver on Reserve/Injured.
- Aug. 17 Signed S Derwin James Jr., to contract extension.
- Aug. 22 Removed LB Kenneth Murray Jr., from Active/Physically Unable to Perform. Waived C/G Cameron Hunt and K James McCourt.
- Aug. 23 Signed CB Michael Jacquet. Placed TE Stone Smartt on Reserve/Non-Football Injury. Waived/Injured CB Tevaughn Campbell, LB Damon Lloyd and OLB Ty Shelby.
- Aug. 24 Placed CB Tevaughn Campbell, LB Damon Lloyd and OLB Ty Shelby on Reserve/ Injured.
- Aug. 30 Released DL Christian Covington, Waived T Zack Bailey, WR Michael Bandy, WR Trevon Bradford, DL Andrew Brown, RB Leddie Brown, LB Cole Christiansen, OLB Jamal Davis II, DB Ben DeLuca, OLB Emeke Egbule, DL Joe Gaziano, CB Kemon Hall, G Ryan Hunter, CB Michael Jacquet, TE Hunter Kampmoyer, OLB Carlo Kemp, TE Erik Krommenhoek, S Raheem Lavne, LB Tyreek Maddox-Williams, RB Kevin Marks Jr., WR Jason Moore Jr., FB Gabe Nabers, WR Joe Reed, T Foster Sarell, CB Brandon Sebastian and DB Mark Webb Jr. Waived/Injured TE Sage Surratt. Reached injury settlements with OLB Ty Shelby and TE Sage Surratt.

- Aug. 31 Signed RB Sony Michel. Waived RB Larry Rountree III. Signed T Zack Bailey, WR Michael Bandy, DL Christian Covington, DL Joe Gaziano, CB Kemon Hall, CB Michael Jacquet, TE Hunter Kampmoyer, OLB Carlo Kemp, S Raheem Layne, LB Tyreek Maddox-Williams, WR Jason Moore Jr., WR Joe Reed, T Foster Sarell and DB Mark Webb Jr., to practice squad.
- Sept. 2 Signed RB Larry Rountree III to practice squad.
- Sept. 5 Signed TE Richard Rodgers to practice squad.
- Sept. 10 Activated CB Kemon Hall (standard elevation) and TE Richard Rodgers (standard elevation) from practice squad.
- Sept. 12 Signed DL Christian Covington to active roster. Waived DL Breiden Fehoko. Reverted CB Kemon Hall and TE Richard Rodgers to practice squad.
- Sept. 13 Reached injury settlement with CB Tevaughn Campbell.
- Sept. 14 Signed DL Breiden Fehoko to practice squad.
- Sept. 15 Activated WR Jason Moore Jr. (standard elevation) and TE Richard Rodgers (standard elevation) from practice squad.
- Sept. 16 Reverted WR Jason Moore Jr., and TE Richard Rodgers to practice squad.
- Sept. 24 Activated TE Richard Rodgers (standard elevation) from practice squad.
- Sept. 26 Reverted TE Richard Rodgers to practice squad.
- Sept. 27 Claimed OLB Derrek Tuszka off waivers. Placed WR Jalen Guyton on Reserve/ Injured.
- Sept. 28 Signed WR Jason Moore Jr., and TE Richard Rodgers to active roster. Placed OLB Joey Bosa and T Rashawn Slater on Reserve/Injured. Signed WR John Hightower to practice squad.
- Oct. 1 Activated WR Michael Bandy (standard elevation) from practice squad.
- Oct. 3 Reverted WR Michael Bandy to practice squad.

2022 TRANSACTIONS BY PLAYER

Bailey, Zack — T	Ffrench, Maurice — WR	Maddox-Williams, Tyreek — LB
May 17 Claimed off Waivers	Jan. 11 Signed to Reserve/Future contract	May 13 Signed
Aug. 30 Waived	Aug. 15 Waived	Aug. 30 Waived
Aug. 31 Signed to practice squad	Gaziano, Joe — DL	Aug. 31 Signed to practice squad
Bandy, Michael — WR	Aug. 30 Waived	Marks Jr., Kevin — RB
Jan. 11 Signed to Reserve/Future contract	Aug. 31 Signed to practice squad	May 13 Signed
Aug. 30 Waived	Guyton, Jalen — WR	Aug. 30 Waived
Aug. 31 Signed to practice squad	Jan. 11 Extended exclusive rights tender	McCourt, James — K
Oct. 1 Activated from practice squad	April 12 Re-signed	May 13 Signed
(standard elevation)	Sept. 27 Placed on Reserve/Injured	Aug. 22 Waived
Oct. 3 Reverted to practice squad	Hall, Kemon — CB	Merrill, Forrest — DL
Bosa, Joey — OLB	Aug. 30 Waived	Jan. 11 Signed to Reserve/Future contract
Sept. 28 Placed on Reserve/Injured	Aug. 31 Signed to practice squad	Aug. 15 Waived/Injured
Bradford, Trevon — WR	Sept. 10 Activated from practice squad	Aug. 16 Placed on Reserve/Injured
May 13 Signed	(standard elevation)	Michel, Sony — RB
Aug. 30 Waived	Sept. 12 Reverted to practice squad	April 26 Signed
Brown, Andrew — DL	Harris, Josh — LS	Moore Jr., Jason — WR
Jan. 11 Signed to Reserve/Future contract	March 21 Signed	Jan. 11 Signed to Reserve/Future contract
Aug. 30 Waived	Hightower, John – WR	Aug. 30 Waived
Brown, Leddie – RB	Sept. 28 Signed to practice squad	Aug. 31 Signed to practice squad
May 13 Signed	Horvath, Zander — FB	Sept. 15 Activated from practice squad
Aug. 30 Waived	May 13 Signed	(standard elevation)
Bulaga, Bryan — T	Hunt, Cameron — C/G	Sept. 16 Reverted to practice squad
March 15 Released	Aug. 9 Signed	Sept. 28 Signed to active roster
Callahan, Bryce — CB	Aug. 22 Waived	Murray Jr., Kenneth — LB
May 5 Signed	Hunter, Ryan — G	July 26 Declared Physically Unable to Perform
Campbell, Tevaughn — CB	Jan. 11 Signed to Reserve/Future contract	Aug. 22 Passed Physical
Aug. 23 Waived/Injured	Aug. 30 Waived	Nabers, Gabe — FB
Aug. 24 Placed on Reserve/Injured	Jackson, J.C. — CB	Aug. 30 Waived
Sept. 13 Reached injury settlement	March 18 Signed	Norton, Storm — T
Carter, DeAndre — WR	Jacquet, Michael — CB	March 11 Extended exclusive rights tender
April 11 Signed	Aug. 23 Signed	April 18 Re-signed
Christiansen, Cole — LB	Aug. 30 Waived	Ogbonnia, Otito — DL
Jan. 11 Signed to Reserve/Future contract	Aug. 31 Signed to practice squad	May 13 Signed
Aug. 30 Waived	James Jr., Derwin — S	Parham Jr., Donald — TE
Clapp, Will — C/G	Aug. 17 Signed contract extension	March 11 Extended exclusive rights tender
April 26 Signed	Joseph-Day, Sebastian — DL	April 12 Re-signed
Covington, Christian — DL	March 17 Signed	Peters, Brandon — QB
March 18 Re-signed	Johnson, Austin — DL	May 13 Signed
Aug. 30 Waived	March 18 Signed	Aug. 15 Waived
Aug. 31 Signed to practice squad	Kampmoyer, Hunter — TE	Reed, Joe – WR
Sept. 12 Signed to active roster	Jan. 11 Signed to Reserve/Future contract	Jan. 18 Signed to Reserve/Future contract
Daniel, Chase — QB	Aug. 30 Waived	Aug. 30 Waived
March 18 Re-signed	Aug. 31 Signed to practice squad	Aug. 31 Signed to practice squad
Davis II, Jamal — OLB	Krommenhoek, Erik — TE	Reeder, Troy — LB
Jan. 11 Signed to Reserve/Future contract	May 13 Signed	April 12 Signed
Aug. 30 Waived	Aug. 30 Waived	Rodgers, Richard — TE
DeLuca, Ben — DB	Layne, Raheem — S	Sept. 5 Signed to practice squad
Jan. 11 Signed to Reserve/Future contract	May 13 Signed	Sept. 10 Activated from practice squad
Aug. 30 Waived	Aug. 30 Waived	(standard elevation)
Egbule, Emeke — OLB	Aug. 31 Signed to practice squad	Sept. 12 Reverted to practice squad
Jan. 11 Signed to Reserve/Future contract	Leonard, Deane — DB	Sept. 15 Activated from practice squad
Aug. 30 Waived	May 13 Signed	(standard elevation)
Everett, Gerald — TE	Lloyd, Damon — LB	Sept. 16 Reverted to practice squad
April 22 Signed	Aug. 23 Waived/Injured	Sept. 24 Activated from practice squad
Fehoko, Breiden – DL	Aug. 24 Placed on Reserve/Injured	(standard elevation)
Sept. 12 Waived	Mack, Khalil — OLB	Sept. 26 Reverted to practice squad
Sept. 14 Signed to practice squad	March 16 Traded for from Chicago	Sept. 28 Signed to active roster

Rountree III, Larry - RB

Aug. 31 Waived

Sept. 2 Signed to practice squad

Salyer, Jamaree — OL

May 13 Signed

Sarell, Foster - T

Jan. 11 Signed to Reserve/Future contract

Aug. 30 Waived

Aug. 31 Signed to practice squad

Scott, JK — P March 21 Signed

Sebastian, Brandon — CB

May 13 Signed

Aug. 30 Waived

Shelby, Ty — OLB May 13 Signed

Aug. 23 Waived/Injured

Aug. 24 Placed on Reserve/Injured

Aug. 30 Reached injury settlement

Slater, Rashawn — T

Sept. 28 Placed on Reserve/Injured

Smartt, Stone — TE

May 13 Signed

July 19 Declared Non-Football Injury

Aug. 23 Placed on Reserve/Non-Football Injury

Spiller, Isaiah — RB

June 10 Signed

Surratt, Sage — TE July 31 Signed

Aug. 30 Waived/Injured and reached injury

settlement

Taylor, Ja'Sir — DB

May 13 Signed

Thomas, Skyler — S

May 13 Signed

Aug. 15 Waived

Trainer, Andrew - T

May 13 Signed

Aug. 9 Waived/Injured

Aug. 10 Placed on Reserve/Injured

Tuszka, Derrek — OLB

Sept. 27 Claimed off Waivers

Van Noy, Kyle - LB

May 5 Signed

Weaver, Isaac — C

May 13 Signed

Aug. 15 Waived/Injured
Aug. 16 Placed on Reserve/Injured

Webb Jr., Mark - DB

Aug. 30 Waived
Aug. 31 Signed to practice squad

Williams, Mike - WR

May 8 Signed

Woods, JT — S

June 13 Signed

MEDIA INFORMATION



GAME-DAY MEDIA PARKING: Media attending Chargers home games have been assigned reserved areas to park at SoFi Stadium. All parking will be distributed electronically. As a reminder, parking is limited and is being provided as a courtesy.

MEDIA ENTRANCE: All credentialed media must enter through southeast media gate between entries 10 & 11 near Media Will Call and are subject to search procedures. Please be prepared to open all cases and bags for inspection by SoFi Stadium security personnel. All items will be inspected and tagged for security purposes. Please make sure bags are identifiable and limit carry-in items to only what is necessary. Please remove any security tags from prior games.

PRESS WILL CALL

Press Will Call is located at the southeast media gate between entries 10 & 11.

PRESS BOX

Media can access the press box by entering SoFi Stadium through the southeast media gate. Once on the concourse, turn left and walk along the concourse around the South end zone until reaching elevators in the southwest corner of the stadium. Take the elevators up to level 7 to access the press box.

CHARGERS MEDIA SITE


Chargers.com/media is available to assist media with coverage leading up to each game of the 2021 season. The media site contains digital copies of all press materials. Credential requests on the site must be submitted by the sports director, sports editor or photo editor to be considered.

CHARGERS GAME RELEASE

Stats and notes in Los Angeles Chargers Game Releases are found utilizing a variety of sources, including STATS LLC, Sportradar, Stathead and the Elias Sports Bureau.

LOS ANGELES CHARGERS COMMUNICATIONS CONTACTS											
NAME	TITLE	DESK PHONE	EMAIL								
Josh Rupprecht	Senior Vice President, Communications & External Affairs	657.356.2190	Josh.Rupprecht@Chargers.NFL.com								
Jennifer Rojas	Vice President, Marketing Communications & Alumni Affairs	657.356.2162	Jennifer.Rojas@Chargers.NFL.com								
Jamaal LaFrance	Senior Manager, Football Communications	657.356.2063	Jamaal.LaFrance@Chargers.NFL.com								
Brock Anderson	Manager, Football Communications	657.356.2082	Brock. Anderson@Chargers. NFL.com								
Danny Markino	Senior Coordinator, Football Communications	657.356.2068	Danny.Markino@Chargers.NFL.com								
Jordan Colquitt	Coordinator, Marketing Communications & Alumni Affairs	657.356.2045	Jordan.Colquitt@Chargers.NFL.com								
Leonie Strehl	Coordinator, Marketing Communications & Alumni Affairs	657.356.2140	Leonie.Strehl@Chargers.NFL.com								

MEDIA INFORMATION





Chargers Preseason Television Network Flagship or Affiliate **CHARGERS RADIO NETWORK:** iHeartMedia Los Angeles will again air all regular season and postseason Chargers games on ALT 98.7 FM — Los Angeles' New Alternative — complete with a two-hour pregame and one-hour postgame show.

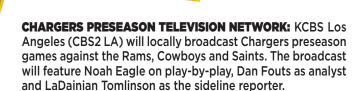
Calls from Matt "Money" Smith, Daniel Jeremiah and Shannon Farren will be heard over the airwaves across Los Angeles and eight affiliate stations in California, Nevada and Oregon.

The Chargers Spanish broadcast called by Adrian Garcia-Marquez and Francisco Pinto will be locally broadcast on Que Buena 105.5/94.3 FM.

CHARGERS RADIO NETWORK AFFILIATES

Los Angeles (KYSR-FM & KBUE-FM)*
Bakersfield (KBFP-AM)
Eugene, OR (KORE-AM)
Fresno (KALZ-FM / KRZR-AM)
Las Vegas (KXNT-AM)
Modesto/Stockton (KFIV-AM)
Palm Springs/Yucca Valley (KNWZ-FM, KNWH-AM)
San Bernardino (KATY-FM)
San Diego (KOGO-AM)

*Flagship Stations



In the preseason, the Spanish radio broadcast of Garcia-Marquez and Pinto will be simulcast on Estrella TV.

CHARGERS TELEVISION NETWORK AFFILIATES

Los Angeles (KCBS-TV & Estrella TV)*
Bakersfield (KBAK-TV)
Fresno (KSEE-TV)
Honolulu (KGMB-TV)
Monterey (KSBW-TV)
Sacramento (KQCA-TV)
Salt Lake City (KTVX-TV)
San Diego (KFMB-TV)

*Flagship Stations



ALL-TIME SERIES HISTORY

	REGULAR SEASON					POSTSEASON				PRESEASON			
Franchise W	L	т	Pct.	PF	PA	w	L	Pct.	PF	PA	w	L	т
Arizona Cardinals ¹ 10	4	0	.714	367	277	0	0	_			14	11	0
Atlanta Falcons 3	8	0	.273	150	230	0	0	_			4	2	0
Baltimore Ravens5	8	0	.385	242	287	1	0	1.000	23	17	0	0	0
Buffalo Bills24	11	2	.686	916	636	1	2	.333	27	57	0	1	0
Carolina Panthers1	6	0	.143	109	168	0	0	_			0	0	0
Chicago Bears 6	7	0	.462	249	220	0	0	_			4	3	0
Cincinnati Bengals	14	0	.611	871	778	1	1	.500	34	37	0	0	0
Cleveland Browns ² 18	9	1	.661	697	554	0	0	_			1	0	1_
Dallas Cowboys 5	7	0	.417	278	276	0	0	_			9	8	0
Denver Broncos 54	69	1	.439	2,669	2,634	0	1	.000	17	24	5	2	0
Detroit Lions 7	5	0	.583	254	263	0	0	_			0	1	0
Green Bay Packers 2	10	0	.167	212	353	0	0	_			2	1	1
Houston Texans6	3	0	.667	247	192	0	0	_			1	0	0
Indianapolis Colts ³ 17	10	0	.630	646	473	2	1	.667	71	76	2	2	0
Jacksonville Jaguars9	4	0	.692	385	255	0	0	-			0	0	0
Kansas City Chiefs ⁴ 57	66	1	.463	2,541	2,770	1	0	1.000	17	0	5	2	0
Las Vegas Raiders⁵ 57	66	2	.464	2,736	2,739	0	1	.000	27	34	7	7	0
Los Angeles Rams ⁶ 5	7	0	.417	313	325	0	0	_			20	19	0
Miami Dolphins	17	0	.452	696	685	2	2	.500	76	-124	3	1	0
Minnesota Vikings 6	8	0	.429	330	345	0	0	_			3	11	1
New England Patriots ⁷	24	2	.368	771	976	1	3	.250	112	96	5	2	0
New Orleans Saints 7	6	0	.538	350	264	0	0	_			4	6	0
New York Giants 8	5	0	.615	356	302	0	0	_			5	3	0
New York Jets ⁸	12	1	.657	1,030	733	0	2	.000	31	37	4	2	1
Philadelphia Eagles 8	5	0	.615	262	266	0	0	_			3	1	0
Pittsburgh Steelers 9	23	0	.281	616	834	2	1	.667	72	76	1	2	0
San Francisco 49ers 8	6	0	.571	323	374	0	1	.000	26	49	22	27	0
Seattle Seahawks25	26	0	.490	1,067	1,066	0	0				5	13	0
Tampa Bay Buccaneers 8	4	0	.667	331	250	0	0	_			0	0	0
Tennessee Titans ⁹ 27	15	1	.643	1,108	944	1	3	.250	50	57	7	3	0
Washington Football Team ¹⁰ 5	7	0	.417	259	284	0	0				1	0	0
ALL-TIME TOTALS 470	472	11	.499	21,381	20,753	12	18	.400	583	684	137	127	4

Note: Prior to 1972, tie games were not included in winning percentage.

¹⁻Known as St. Louis Cardinals (1960-87) and Phoenix Cardinals (1988-93)

^{2–}Did not play from 1996-98 after relocation to Baltimore, but rejoined as an expansion franchise in 1999

³⁻Known as Baltimore Colts (1960-83)

^{4–}Known as Dallas Texans (1960-62)

^{5–}Known Los Angeles Rams (1960-94 and 2016-present) and St. Louis Rams (1995-2015)

⁶⁻Known as Boston Patriots (1960-70)

⁷⁻Known as Titans of New York (1960-62)

⁸⁻Known as Oakland Raiders (1960-81 and 1995-2019) and Los Angeles Raiders (1982-94)

⁹⁻Known as Houston Oilers (1960-96) and Tennessee Oilers (1997-98)

¹⁰⁻Known as Washington Redskins (1960-2019)

CHARGERS RECORD WHEN

	-	2022 Seaso			17-Presen			00-Prese	
O. cours II	Home	Road	Overall	Home	Road	Overall	Home	Road	Overa
Overall	1-1	1-1	2-2	22-21	22-20	44-41	101-78	79-99 56 70	180-17
On Grass On Artificial Surfaces	0-1 1-0	0-1 1-0	0-2 2-0	12-13 10-8	14-15 8-5	26-28 18-13	91-70 10-8	56-70 23-29	147-14 33-3
In Indoor Stadiums	0-0	1-0	1-0	0-0	3-4	3-4	0-0	23-29 9-13	9-1
In Open-Air Stadiums	1-1	0-1	1-0	22-21	19-16	41-37	101-78	70-86	171-16
When Winning the Coin Toss	0-1	1-1	1-2	12-12	10-9	22-21	58-34	40-47	98-8
When Losing the Coin Toss	1-0	0-0	0-0	11-9	12-11	22-20	44-43	39-52	82-9
When Receiving the Opening Kick	1-0	0-0	1-0	13-12	23-25	53-40	37-51	88-91	125-14
vs. Division Opponents*	1-0	0-1	1-1	7-9	7-9	14-18	37-32	28-41	65-7
vs. AFC (since 1970 NFL-AFL merger)	1-1	1-1	2-2	16-16	16-16	32-32	75-59	60-74	135-13
vs. NFC (since 1970 NFL-AFL merger)	0-0	0-0	0-0	6-5	6-4	12-9	26-19	19-25	45-4
In August/September**	1-1	0-1	1-2	3-8	5-4	8-12	21-19	16-22	37-4
In October	0-0	1-0	1-0	6-4	5-5	11-9	25-15	17-30	42-4
In November	0-0	0-0	0-0	5-4	4-6	9-10	23-20	18-24	41-4
In December	0-0	0-0	0-0	7-5	7-4	14-9	29-23	25-21	54-4
In January	0-0	0-0	0-0	1-0	1-1	2-1	3-1	3-2	6-
During Day Games	1-1	1-0	2-1	20-17	19-14	39-31	83-62	66-84	149-14
During Night Games	0-0	0-1	0-1	2-4	3-6	5-10	18-16	13-15	31-3
Outdoor Games with a Temperature < 40° F	0-0	0-0	0-0	0-0	2-1	2-1	0-0	13-12	13-1
Outdoor Games with a Temperature > 80° F	0-1	0-1	0-2	2-6	5-2	7-8	11-13	7-6	17-1
On Thursday	0-0	0-1	0-1	0-1	3-2	3-3	4-2	4-4	8-
On Friday	0-0	0-0	0-0	0-0	0-0	0-0	0-0	1-0	1-
On Saturday	0-0	0-0	0-0	0-1	0-1	0-2	0-3	1-4	1-
On Sunday/Early Games (Before 3 p.m. ET)	0-0	1-0	1-0	1-0	10-8	11-8	1-0	40-47	41-4
On Sunday/Late Afternoon Games (3-6 p.m. ET)	1-1	0-0	1-1	19-17	8-6	27-23	82-61	26-34	108-9
On Sunday/Night Games (After 6 p.m. ET)	0-0	0-0	0-0	1-1	1-1	2-2	9-5	3-5	12-1
On Monday	0-0 1-0	0-0 1-1	0-0 2-1	1-1 16-5	0-2 13-5	1-3 29-10	5-7 75-31	4-5 46-28	9-1 121-5
When Scoring First When Opponent Scores First	0-1	0-0	0-1	6-16	9-15	15-31	26-47	46-28 33-71	59-11
In Overtime Games	0-0	0-0	0-0	1-2	1-3	2-5	4-6	6-12	10-1
When Leading after First Quarter	0-0	1-1	1-1	15-4	9-5	24-9	71-20	36-22	107-4
When Leading at Halftime	1-0	1-1	2-1	19-7	16-6	35-13	78-24	54-27	132-5
When Leading after Third Quarter	1-0	1-1	2-1	20-5	14-5	34-10	87-19	52-26	139-4
When Trailing after First Quarter	0-0	0-0	0-0	2-14	7-14	9-28	12-45	24-53	36-9
When Trailing at Halftime	0-1	0-0	0-1	1-14	6-13	7-27	13-48	21-67	34-11
When Trailing after Third Quarter	0-1	0-0	0-1	1-15	8-13	9-28	10-57	21-67	31-12
When Tied at Halftime	0-0	0-0	0-0	1-0	0-1	1-1	9-6	4-6	13-1
When Tied after the Third Quarter	0-0	0-0	0-0	1-1	0-2	1-3	4-2	6-6	10-
When Chargers had 100-yard Rusher	0-0	0-0	0-0	2-0	4-2	6-2	33-4	32-10	65-1
When Chargers had 100-yard Receiver	0-0	1-1	1-1	11-10	11-5	22-15	41-25	31-29	72-5
When Chargers had 300-yard Passer	0-0	1-1	1-1	10-12	10-6	20-18	28-23	26-27	54-5
When Opponent had 100-yard Rusher	0-1	1-0	1-1	6-6	4-6	10-12	8-18	14-28	22-4
When Opponent had 100-yard Receiver	1-0	0-0	1-0	7-4	5-4	12-8	31-25	18-36	49-6
When Opponent had 300-yard Passer	0-0	0-0	0-0	1-3	1-5	2-8	20-13	8-30	28-4
With a Positive Turnover Margin	1-0	1-0	2-0	14-0	16-4	30-4	65-9	51-18	116-2
With a Negative Turnover Margin	0-1	0-1	0-2	3-15	2-11	5-26	16-52	16-61	32-11
With an Even Turnover Margin	0-0	0-0	0-0	5-6	4-5	9-11	18-17	12-20	30-3
With a +3 or higher Turnover Margin	1-0	1-0	1-0	3-0	2-0	5-0	15-1	14-1	27-
With a +2 Turnover Margin	0-0	0-0	0-0	6-0	3-1	9-1	29-2	13-5	42-
With a +1 Turnover Margin	0-0	1-0	1-0	5-0	11-3	16-3	21-7	25-12	46-1
With a -1 Turnover Margin	0-0	0-1	0-1	2-5	1-7	3-12	13-20	10-28	23-4
With a -2 Turnover Margin	0-1	0-0	0-1	1-6	1-1	2-7	3-15	5-16	8-3
With a -3 or lower Turnover Margin	0-0	0-0	0-0	0-4	0-3	0-7	2-16	1-17	3-3
When Recording 0 Takeaways	0-1	0-1	0-2	5-10	3-6	8-16	11-28	10-33	21-6
When Recording 1 Takeaway	0-0	0-0	0-0	7-9	7-8	14-17	32-30	28-35	60-6
When Recording 2-plus Takeaways	1-0	1-0	2-0	10-2	12-6	22-8	58-20	41-31	99-5
When Recording 0 Giveaways	1-0	0-0	1-0	14-2	12-1	26-3	41-7	38-7	79-1
When Recording 1 Giveaway	0-0	1-1	1-1 0-1	7-5	6-7	13-12	35-16	19-29	54-4
When Recording 2-plus Giveaways When Recording 0 Interceptions	0-1 0-1	0-0 0-1	0-1	1-14 8-14	4-12 6-7	5-26 14-21	24-56	24-61 20-47	47-11 46-9
When Recording 0 Interceptions When Recording 1 Interception	0-1	0-1 0-0	0-2	8-14 9-6	6-7 9-10		26-44 36-25	20-47 34-41	46-9 70-6
When Recording 1 Interception When Recording 2-plus Interceptions	1-0	1-0	2-0	9-6 5-0	9-10 7-3	18-16 12-3	36-25 39-8	25-11	70-6 64-1
			2-0	16-5					
When Throwing 1 Interceptions	1-0 0-1	1-0 0-1			14-3 6-11	30-8 12-17	57-16 71-20	48-22	105-3
When Throwing 1 Interception	0-1		0-2	6-6	6-11	12-17	31-28	22-42	53-7
When Throwing 2-plus Interceptions	0-0 1-1	0-0 1-1	0-0	0-10	2-6 12-16	2-16	13-34	9-35	22-6
When Recovering 0 Fumbles When Recovering 1 Fumble	0-0	0-0	2-2 0-0	14-14 7-7	12-16 6-4	26-30	47-48 46-25	40-64 27-28	87-11 73-5
When Recovering 1 Fumble When Recovering 2-plus Fumbles	0-0	0-0	0-0	7-7 1-0	6-4 4-0	13-11 5-0	46-25 8-5	27-28 12-7	73-5 20-1
when recovering 2-bing Littings						35-21	62-38		118-7
When Losing O Eumbles	1 ^								
When Losing 0 Fumbles When Losing 1 Fumble	1-0 0-1	0-1 1-0	1-1 1-1	18-10 4-9	17-11 3-8	7-17	32-27	56-40 17-40	49-6

Note: Home and Road indicate status as home or road team even in neutral site and international games.

*All games against divisional opponents from AFL West and AFC West (with exception of 1982 strike-shortened year): Cincinnati Bengals (1968-69), Dallas Texans (1960-62), Denver Broncos (1960-present), Kansas City Chiefs (1963-present), Las Vegas Raiders (2020-present), Los Angeles Raiders (1982-94), Oakland Raiders (1960-81 and 1995-2019), Seattle Seahawks (1977-2001) and Tampa Bay Buccaneers (1976).

**Had one August regular-season game in team history, a 41-7 road loss to the New England Patriots on Aug. 31, 1997.

THE LAST TIME . . .

Regular season in regular font | Postseason in italics

RUSHING

200 Yards Rushing, Individual

LaDainian Tomlinson, Dec. 28, 2003 vs. Oakland (243 yards) CHARGERS OPPONENT Adrian Peterson, Nov. 4, 2007 at Minnesota (296 yards)

CHARGERS Keith Lincoln, AFL Championship, Jan. 5, 1964 vs. Boston (206 yards)

OPPONENT -

100 Yards Rushing, Individual

CHARGERS Austin Ekeler, Oct. 4, 2021 vs. Las Vegas (117 yards) Dameon Pierce, OCt. 2, 2022 at Houston (131 yards) OPPONENT

Darren Sproles, AFC Wild Card, CHARGERS

Jan. 3, 2009 vs. Indianapolis (105 yards)

OPPONENT -Sony Michel, AFC Divisional,

Jan. 13, 2019 at New England (129 yards)

100 Yards Rushing, One Half, Individual

CHARGERS -Melvin Gordon, Oct. 29, 2017 at New England

(113 yards in first half)

OPPONENT -Josh Jacobs, Jan. 9, 2022 at Las Vegas

(112 yards in second half and overtime)

CHARGERS Keith Lincoln, AFL Championship,

Jan. 5, 1964 vs. Boston (176 yards in first half)

OPPONENT -Sony Michel, AFC Divisional,

Jan. 13, 2019 at New England (105 yards in first half)

Two 100-Yard Rushers

CHARGERS - Darren Sproles (122 yards) and LaDainian Tomlinson (116 yards)

Dec. 16, 2007, vs. Detroit

OPPONENT -Frank Gore (158 yards) and Colin Kaepernick (151 yards),

Dec. 20, 2014 at San Francisco

CHARGERS Never OPPONENT -Never

Four Touchdowns Rushing, Individual

CHARGERS LaDainian Tomlinson, Oct. 14, 2007 vs. Oak. (3, 27, 13, 41 yards)

OPPONENT Never CHARGERS Never OPPONENT Never

Three Touchdowns Rushing, Individual

CHARGERS Melvin Gordon, Oct. 15, 2018, at Cleveland (4, 10, 11 yards)

OPPONENT Darrel Young, Nov. 3, 2013 at Washington (1, 1, 4 yards)

Never

CHARGERS — OPPONENT — Sony Michel, AFC Divisional,

Jan. 13, 2019 at New England (1, 14, 5 yards)

Two Touchdowns Rushing, Individual

CHARGERS Austin Ekeler, Oct. 2, 2022 at Houston (10, 20 yards)

OPPONENT Rex Burkhead, Dec. 26, 2021 at Houston (25, 1 yards)

Darren Sproles, AFC Wild Card, CHARGERS

Jan. 3, 2009 vs. Indianapolis (9, 22 yards)

OPPONENT -Sony Michel, AFC Divisional.

Jan. 13, 2019 at New England (1, 14, 5 yards)

PASSING

500 Yards Passing, Individual

CHARGERS Philip Rivers, Oct. 18, 2015 at Green Bay (503 yards)

OPPONENT Never CHARGERS Never

OPPONENT Never

400 Yards Passing, Individual

CHARGERS -Philip Rivers, Nov. 18, 2018 vs. Denver (401 yards)

OPPONENT Patrick Mahomes, Dec. 16, 2021 vs. Kansas City (410 yards)

CHARGERS Dan Fouts, AFC Divisional,

Jan. 2, 1982 at Miami (433 yards) OPPONENT -Peyton Manning, AFC Divisional,

Jan. 13, 2008 at Indianapolis (402 yards)

300 Yards Passing, Individual

Justin Herbert, Oct. 2, 2022 at Houston (340 yards) CHARGERS

OPPONENT Patrick Mahomes, Dec. 16, 2021 vs. Kansas City (410 yards)

CHARGERS Philip Rivers, AFC Divisional,

Jan. 13, 2019 at New England (331 yards)

Tom Brady, AFC Divisional, OPPONENT -

Jan. 13, 2019 at New England (343 yards)

Six Touchdown Passes, Individual

CHARGERS -Dan Fouts, Nov. 22, 1981 at Oakland (12, 15, 29, 4, 5, 6 yards)

OPPONENT Never **CHARGERS** Never OPPONENT Never

Five Touchdown Passes, Individual

CHARGERS Drew Brees, Oct. 31, 2004 vs. Oakland (17, 13, 23, 5, 1 yards)

OPPONENT Tom Brady, Oct. 4, 2020 at Tampa Bay (3, 6, 28, 19, 9 yards) CHARGERS Never

OPPONENT -Never

Four Touchdown Passes, Individual

CHARGERS Justin Herbert, Oct. 4, 2021 vs. Cleveland (22, 72, 42, 19 yards) OPPONENT Tom Brady, Oct. 4, 2020 at Tampa Bay (3, 6, 28, 19, 9 yards)

CHARGERS Never

OPPONENT Don Strock, AFC Divisional,

Jan. 2, 1982 at Miami (1, 40, 15, 50 yards)

Three Touchdown Passes, Individual

Justin Herbert, Sept. 11, 2022 vs. Las Vegas (1, 23, 18 yards) **CHARGERS** OPPONENT Trevor Lawrence, Sept. 25, 2022 vs. Jacksonville (14, 4, 11 yards)

CHARGERS Philip Rivers, AFC Divisional,

Jan. 13, 2019 at New England (43, 1, 8 yards)

Peyton Manning, AFC Divisional, OPPONENT -

Jan. 13, 2008 at Indianapolis (25, 9, 55 yards)

Six Interceptions Thrown, Individual

CHARGERS Ed Luther, Oct. 31, 1983 vs. Washington

OPPONENT Peyton Manning, Nov. 11, 2007 vs. Indianapolis

CHARGERS Never OPPONENT Never

Five Interceptions Thrown, Individual

Craig Whelihan, Dec. 13, 1998 at Seattle CHARGERS

OPPONENT Nathan Peterman, Nov. 19, 2017 vs. Buffalo

CHARGERS Dan Fouts, AFC Second Round, Jan. 16, 1983 at Miami

OPPONENT -George Blanda, AFL Championship, Dec. 24, 1961 vs. Houston Oilers

Four Interceptions Thrown, Individual

Philip Rivers, Nov. 18, 2019 vs. Kansas City in Mexico City, Mexico Nathan Peterman, Nov. 19, 2017 vs. Buffalo CHARGERS

OPPONENT

CHARGERS Stan Humphries, AFC Wild Card, Dec. 31, 1995 vs. Indianapolis

OPPONENT George Blanda, AFL Championship, Dec. 24. 1961 vs. Houston Oilers

RECEIVING

10 or More Receptions, Individual

CHARGERS Keenan Allen, Nov. 7, 2021 at Philadelphia (12 receptions) **OPPONENT** Zay Jones, Sept. 25, 2022 vs. Jacksonville (10 receptions)

CHARGERS Ronnie Harmon, AFC Wild Card.

Dec. 31, 1995 vs. Indianapolis (10 receptions)

James White, AFC Divisional, OPPONENT -

Jan. 13, 2019 at New England (15 receptions)

200 Yards Receiving, Individual

CHARGERS Malcom Floyd, Oct. 10, 2010 at Oakland (213 yards) Chad Johnson, Nov. 12, 2006 at Cincinnati (260 yards) OPPONENT

CHARGERS Never OPPONENT Never

100 Yards Receiving, Individual
CHARGERS — Mike Williams, Oct. 2, 2022 at Houston (120 yards) **OPPONENT** Davante Adams, Sept. 11, 2022 vs. Las Vegas (141 yards)

CHARGERS Keenan Allen, AFC Divisional,

Jan. 12, 2014 at Denver (142 vards)

Julian Edelman, AFC Divisional, OPPONENT -Jan. 13, 2019 at New England (151 yards)

100 Yards Receiving, One Half, Individual CHARGERS — Mike Williams, Jan. 9, 2022 at Las Vegas

(111 yards in second half and overtime) Travis Kelce, Dec. 16, 2021 vs. Kansas City OPPONENT

(161 yards in second half and overtime) Keenan Allen, AFC Divisional,

Jan. 12, 2014 at Denver (142 yards in second half)

OPPONENT -Julian Edelman, AFC Divisional,

Jan. 13, 2019 at New England (107 yards in first half)

Two 100-Yard Receivers

CHARGERS

CHARGERS Keenan Allen (108 yards) and Melvin Gordon (102 yards),

Sept. 9, 2018 vs. Kansas City

Travis Kelce (191 yards) and Tyreek Hill (148 yards), OPPONENT

Dec. 16, 2021 vs. Kansas City

Chris Chambers (133 yards) and Vincent Jackson (114 yards), **CHARGERS**

AFC Wild Card, Jan. 6, 2008

OPPONENT -Tony Nathan (114 yards) and Duriel Harris (106 yards),

AFC Divisional, Jan. 2, 1982

Five Touchdown Receptions, Individual

CHARGERS Kellen Winslow, Nov. 22, 1981 at Oakland (15, 29, 4, 5, 3 yards)

OPPONENT Never _ CHARGERS Never **OPPONENT** Never

Four Touchdown Receptions, Individual

Kellen Winslow, Nov. 22, 1981 at Oakland (15, 29, 4, 5, 3 yards) Daryl Turner, Sept. 15, 1985 vs. Seattle (34, 15, 30, 7 yards) CHARGERS

OPPONENT

CHARGERS Never OPPONENT Never

Three Touchdown Receptions, Individual

Danny Woodhead, Dec. 20, 2015 vs. Miami (20, 9, 9 yards) CHARGERS

OPPONENT Emmanuel Sanders, Oct. 23, 2014 at Denver (2, 31, 3 yards)

CHARGERS

Jerry Rice, Super Bowl XXIX at Joe Robbie Stadium. OPPONENT

Jan. 29, 1995 vs. San Francisco (44, 15, 7 yards)

Two Touchdown Receptions, Individual

CHARGERS Keenan Allen, Dec. 5, 2021 at Cincinnati (4, 7 yards)

Hunter Renfrow, Jan. 2, 2022 at Las Vegas (12, 2 yards) **OPPONENT**

Keenan Allen, AFC Divisional, **CHARGERS**

Jan. 12, 2014 at Denver (16, 16 yards)

Michael Crabtree, AFC Wild Card, OPPONENT -

Jan. 6, 2019 at Baltimore (31, 7 yards)

COMBINATION

100 Yards Rushing and Receiving, Individual

Austin Ekeler, Dec. 8, 2019 at Jacksonville CHARGERS (101 yards rushing, 112 yards receiving) Essex Johnson, Sept. 30, 1973 vs. Cincinnati OPPONENT -

(121 yards rushing, 116 yards receiving)

CHARGERS Keith Lincoln, AFC Championship, Jan. 5, 1964 vs. Boston

(206 yards rushing, 123 yards receiving)

OPPONENT -

300-Yard Passer, 100-Yard Rusher and 100-Yard Receiver

Philip Rivers (314 yards passing), CHARGERS -

Austin Ekeler (101 yards rushing), Austin Ekeler (112 vards receiving).

Dec. 8, 2019 at Jacksonville Baker Mayfield (305 yards passing), OPPONENT -

Nick Chubb (161 yards rushing), David Njoku (149 yards receiving),

Oct. 10, 2021 vs. Cleveland

Dan Fouts (333 yards passing), CHARGERS

Chuck Muncie (126 yards rushing), Wes Chandler (124 yards receiving), Kellen Winslow (102 yards receiving),

AFC Wild Card, Jan. 9, 1983 at Pittsburgh

OPPONENT -Tom Brady (343 yards passing),

Sony Michel (129 yards rushing), Julian Edelman (151 yards receiving),

AFC Divisional, Jan. 13, 2019 at New England

INTERCEPTIONS

Four Interceptions, Individual

CHARGERS Never

OPPONENT Kwamie Lassiter, Dec. 27, 1998 at Arizona (4 interceptions)

CHARGERS Never

Vernon Perry, AFC Divisional, OPPONENT

Dec. 29, 1979 vs. Houston Oilers (4 interceptions)

Three Interceptions, Individual

CHARGERS Antonio Cromartie, Nov. 11, 2007 vs. Indianapolis (3 interceptions)

OPPONENT Kwamie Lassiter, Dec. 27, 1998 at Arizona (4 interceptions)

CHARGERS Never

OPPONENT Vernon Perry, AFC Divisional,

Dec. 29, 1979 vs. Houston Oilers (4 interceptions)

Two Interceptions, Individual

Kyzir White, Oct. 17, 2021 at Baltimore (2 interceptions) CHARGERS

OPPONENT Patrick Surtain II, Nov. 28, 2021 at Denver (2 interceptions)

CHARGERS Glen Edwards, AFC Divisional,

Jan. 3, 1981 vs. Buffalo (2 interceptions)

Jason Belser, AFC Wild Card, OPPONENT -

Dec. 31, 1995 vs. Indianapolis (2 interceptions)

Interception Returned for Touchdown

Tevaughn Campbell, Nov. 22, 2020 vs. New York Jets CHARGERS

(6 yards of Joe Flacco)

OPPONENT Jaylen Watson, Sept. 15, 2022 at Kansas City

(99 yards of Justin Herbert) CHARGERS Never

OPPONENT Never

SACKS

Five Sacks, Individual

CHARGERS Leslie O'Neal, Nov. 16, 1986 vs. Dallas (5.0 sacks)

OPPONENT Never **CHARGERS** Never OPPONENT Never

Four-and-One-Half Sacks, Individual

CHARGERS -Leslie O'Neal, Nov. 16, 1986, vs. Dallas (5.0 sacks) Hugh Douglas, Oct. 18, 1998 vs. Philadelphia (4.5 sacks) OPPONENT

CHARGERS Never OPPONENT Never

Four Sacks, Individual

CHARGERS -OPPONENT -Antwan Barnes, Dec. 18, 2011 vs. Baltimore (4.0 sacks) Justin Houston, Dec. 28, 2014 at Kansas City (4.0 sacks)

CHARGERS Never OPPONENT Never

Three-and-One-Half Sacks, Individual

Kendall Reyes, Dec. 23, 2012 at New York Jets (3.5 sacks) CHARGERS OPPONENT Justin Houston, Dec. 28, 2014 at Kansas City (3.5 sacks)

CHARGERS Never OPPONENT Never

Three Sacks, Individual

CHARGERS Khalil Mack, Sept. 11, 2022 vs. Las Vegas (3.0 sacks) OPPONENT Dee Ford, Dec. 13, 2015 at Kansas City (3.0 sacks)

CHARGERS Never OPPONENT Never

Two-and-One-Half Sacks, Individual

Khalil Mack, Sept. 11, 2022 vs. Las Vegas (3.0 sacks) CHARGERS -OPPONENT Clelin Ferrell, Nov. 7, 2019 at Oakland (2.5 sacks)

CHARGERS Burt Grossman, AFC Wild Card,

Jan. 2, 1993 vs. Kansas City (2.5 sacks)

OPPONENT -

Two Sacks, Individual

CHARGERS Khalil Mack, Sept. 11, 2022 vs. Las Vegas (3.0 sacks) **OPPONENT** Chris Jones, Sept. 15, 2022 at Kansas City (2.0 sacks)

Melvin Ingram, AFC Wild Card, CHARGERS

Jan. 6, 2019 at Baltimore (2.0 sacks)

OPPONENT -Shaun Phillips, AFC Divisional,

Jan. 12, 2014 at Denver (2.0 sacks)

TOUCHDOWNS

Five Touchdowns, Individual

CHARGERS Kellen Winslow, Nov. 22, 1981 at Oakland (15-, 29-, 4-, 5-, 3-yard receptions)

OPPONENT **CHARGERS** Never OPPONENT Never

Four Touchdowns, Individual

CHARGERS -Austin Ekeler, Nov. 21, 2021 vs. Pittsburgh

(10-, 17-yard receptions; 6-, 5-yard runs) Harvey Williams, Nov. 16, 1997, vs. Oakland

OPPONENT -(8-, 32-yard receptions; 1-, 1-yard runs)

CHARGERS -Never

OPPONENT Never

Three Touchdowns, Individual

CHARGERS Austin Ekeler, Oct. 2, 2022 at Houston

(14-yard receptions; 10-, 20-yard runs)

OPPONENT -Tyreek Hill, Sept. 9, 2018, vs. Kansas City

(58-, 1-yard receptions; 91-yard punt return)

CHARGERS -Never

Sony Michel, AFC Divisional, OPPONENT

Jan. 13, 2019 at New England (1-, 14-, 5-yard runs)

FIELD GOALS AND PATS

Six Field Goals Made, Individual

CHARGERS Greg Davis, Oct. 5, 1997 at Oakland (30, 22, 38, 43, 33, 33 yards) OPPONENT -Phil Dawson, Nov. 5, 2006 vs. Cleveland

(37, 20, 42, 30, 36, 35 yards)

CHARGERS Never OPPONENT Never

Five Field Goals Made, Individual

CHARGERS - Nate Kaeding, Sept. 10, 2012 at Oakland

(23, 28, 19, 41, 45 yards)

OPPONENT -Daniel Carlson, Jan. 9, 2022 at Las Vegas

(24, 31, 52, 40, 47 vards)

Michael Badgley, AFC Wild Card, CHARGERS Jan. 6, 2019 at Baltimore (21, 53, 40, 34, 47 yards)

OPPONENT -Never

Four Field Goals Made, Individual

Michael Badgley, Dec. 27, 2020 vs. Denver CHARGERS

(37, 43, 25, 37 yards)

OPPONENT -Daniel Carlson, Jan. 9, 2022 at Las Vegas

(24, 31, 52, 40, 47 yards)

Michael Badgley, AFC Wild Card, CHARGERS

Jan. 6, 2019 at Baltimore (21, 53, 40, 34, 47 yards)

OPPONENT -Never

50-Yard Field Goal, Individual

Dustin Hopkins, Dec. 26, 2021 at Houston (50 yards) CHARGERS Daniel Carlson, Jan. 9, 2022 at Las Vegas (52 yards) OPPONENT

CHARGERS Michael Badgley, AFC Wild Card,

Jan. 6, 2019 at Baltimore (53 yards) Stephen Gostkowski, AFC Divisional,

OPPONENT -Jan. 14, 2007 vs. New England (50 yards)

Blocked Field Goal Attempt

 Darrell Stuckey, Nov. 23, 2014 vs. St. Louis CHARGERS

(46-yard Greg Zuerlein attempt)

Cody Davis, Dec. 6, 2020 vs. New England OPPONENT -(58-yard Michael Badgley attempt)

CHARGERS Leroy Jones, AFC Divisional, Jan. 2, 1982 at Miami

(34-yard Uwe von Schamann attempt)

OPPONENT -Never

Two-Point Conversion

CHARGERS Austin Ekeler pass from Justin Herbert,

Jan. 9. 2022 at Las Vegas

OPPONENT -Clyde Edwards-Helaire pass from Patrick Mahomes,

Dec. 16, 2021 vs. Kansas City

Keenan Allen pass from Philip Rivers, AFC Divisional, CHARGERS

Jan. 13, 2019 at New England Kevin Faulk run, AFC Divisional.

OPPONENT -Jan. 14, 2007 vs. New England

Point After Touchdown Missed

CHARGERS Dustin Hopkins, Dec. 5, 2021 at Cincinnati

(First attempt, wide right) OPPONENT -Evan McPherson, Dec. 5, 2021 at Cincinnati

(First attempt, wide right)

Rolf Benirschke, AFC Second Round. CHARGERS

Jan. 16, 1993 at Miami (First attempt, wide right)

OPPONENT -Never

Blocked Point After Touchdown

Isaac Rochell, Sept. 27, 2020 vs. Carolina CHARGERS

(Joey Slye, first attempt)

OPPONENT -Denico Autry, Dec. 31, 2017 vs. Oakland

(Nick Rose, third attempt)

CHARGERS Never **OPPONENT** Never

PUNTING

80-Yard Punt

CHARGERS

OPPONENT Dustin Colquitt, Dec. 2, 2007 at Kansas City (81 yards)

CHARGERS Never OPPONENT Never

70-Yard Punt

CHARGERS Mike Scifres, Sept. 21, 2014 at Buffalo (72 yards) OPPONENT Kevin Huber, Sept. 13, 2020 at Cincinnati (70 yards)

CHARGERS Never

OPPONENT Ray Guy, AFC Championship,

Jan. 11, 1981 vs. Oakland (71 yards)

60-Yard Punt

Ty Long, Oct. 17, 2021 at Baltimore (69 yards) CHARGERS OPPONENT Riley Dixon, Dec. 12, 2021 vs. N.Y. Giants (63 yards)

CHARGERS Mike Scifres, AFC Divisional,

Jan. 12, 2014 at Denver (62 yards)

Hunter Smith, AFC Wild Card, OPPONENT -

Jan. 3, 2009 vs. Indianapolis (63 yards)

Blocked Punt

Jerry Attaochu of Drew Butler, Sept. 8, 2014 at Arizona CHARGERS OPPONENT Miles Killebrew of Ty Long, Nov. 21, 2021 vs. Pittsburgh

CHARGERS Never

Lou Piccone of Rick Partridge, AFC Divisional, **OPPONENT**

Jan. 3, 1981 vs. Buffalo

10 or More Punts, Individual

CHARGERS Drew Kaser, Nov. 12, 2017 at Jacksonville

(10 punts for 485 yards)

OPPONENT -Chad Stanley, Sept. 15, 2002 vs. Houston

(10 punts for 406 yards)

CHARGERS Never OPPONENT Never

No Punts

CHARGERS _ Dec. 26, 2021 at Houston OPPONENT Sept. 19, 2010 vs. Jacksonville

CHARGERS Never

OPPONENT AFC Divisional, Jan. 12, 2014 at Denver

OTHER SPECIAL TEAMS

Kickoff Returned for Touchdown

CHARGERS Andre Roberts, Jan. 2, 2022 vs. Denver (101 yards)

Mecole Hardman, Dec. 29, 2019 at Kansas City (104 yards) OPPONENT **CHARGERS** Andre Coleman, Super Bowl XXIX at Joe Robbie Stadium,

Jan. 29, 1995 vs. San Francisco (98 yards)

OPPONENT -Never

Punt Returned for Touchdown

Desmond King, Oct. 6, 2019 vs. Denver (68 yards) CHARGERS

Gunner Olszewski, Dec. 6, 2020, vs. New England (70 yards) **OPPONENT**

CHARGERS Wes Chandler, AFC Divisional, Jan. 2, 1982 at Miami (58 yards)

Santonio Holmes, AFC Divisional, OPPONENT

Jan. 11, 2009 at Pittsburgh (67 yards)

Blocked Punt Returned for Touchdown

Jacob Hester, Oct. 25, 2009 at Kansas City

(Recovered own blocked Dustin Colquitt punt in end zone)

Daniel Thomas, Oct. 25, 2020 vs. Jacksonville OPPONENT -

(Recovered own blocked Ty Long punt,

returned recovery 16 yards)

CHARGERS -Never OPPONENT -Never

Recovered Own Onside Kick Attempt

CHARGERS Darrell Stuckey of Nick Novak kick,

Nov. 18, 2012 at Denver

Keion Crossen of Riley Dixon kick, OPPONENT -

Dec. 12, 2021 vs. New York Giants **CHARGERS** Richard Marshall of Nick Novak kick,

AFC Divisional, Jan. 12, 2014 at Denver

OPPONENT -Never

OTHER DEFENSE

Shutout Posted

CHARGERS Oct. 22, 2017 vs. Denver Broncos (21-0 Chargers win) **OPPONENT** Dec. 6, 2020 vs. New England (45-0, Patriots win)

AFC Wild Card, Jan. 2, 1993 vs. Kansas City (Chargers win, 17-0) CHARGERS

OPPONENT AFC Divisional, Jan. 10, 1993 at Miami (Dolphins win, 31-0)

Fumble Returned for Touchdown

Tevaughn Campbell, Dec. 5, 2021 at Cincinnati (61 yards) CHARGERS Ifeadi Odenigbo, Dec. 15, 2019 vs. Minnesota (56 yards) OPPONENT

CHARGERS Never

OPPONENT Guy Ruff, AFC Wild Card, Jan. 9, 1983 at Pittsburgh

(Recovered opening kickoff fumble in end zone)

Safety Scored

CHARGERS Jan. 3, 2021 at Kansas City

(Chad Henne sacked by Isaac Rochell in end zone)

OPPONENT -22, 2020 vs. N.Y. Jets

(Ty Long ran out of bounds out of the back of the end zone)

AFC Divisional, Jan. 8, 1995 vs. Miami CHARGERS

(Bernie Parmalee tackled in end zone by Reuben Davis)

OPPONENT -Never

MISCELLANEOUS

No Penalties

CHARGERS Oct. 9, 2011 at Denver (Chargers win, 29-24) OPPONENT Dec. 4, 2005 vs. Oakland (Raiders win, 34-10)

CHARGERS Never

OPPONENT AFC Divisional, Jan. 10, 1993 at Miami (Dolphins win, 31-0)

Game Without Touchdown

CHARGERS Dec. 6, 2020 vs. New England (Patriots win, 45-0) OPPONENT Nov. 11, 2018 at Oakland (Chargers win, 20-6) CHARGERS

AFC Championship, Jan. 20, 2008 at New England

(Patriots win, 21-12)

OPPONENT -AFC Wild Card, Jan. 6, 2008 vs. Tennessee (Chargers win, 17-6)

50 Points, Game

CHARGERS Nov. 19, 2017 vs. Buffalo (Chargers win, 54-24) OPPONENT Oct. 1, 2000 at St. Louis (Rams win, 57-31) **CHARGERS** AFL Championship, Jan. 5, 1964 vs. Boston

(Chargers win, 51-10)

OPPONENT -Never

40 Points, Game

CHARGERS Dec. 5, 2021 at Cincinnati (Chargers win, 41-22)

Dec. 26, 2021 at Houston (Texans win, 41-29) OPPONENT CHARGERS

AFC Divisional, Jan. 2, 1982 at Miami (Chargers win, 41-38)

OPPONENT -

AFC Divisional, Jan. 13, 2019 at New England

(Patriots win, 41-28)

600 Yards Total Offense, Game

Dec. 20, 1982 vs. Cincinnati (661 yards) CHARGERS OPPONENT Oct. 1, 2000 at St. Louis (614 yards)

AFL Championship, Jan. 5, 1964 vs. Boston (610 yards) **CHARGERS**

OPPONENT Never

500 Yards Total Offense, Game

CHARGERS -Dec. 8, 2019 at Jacksonville (525 yards) Nov. 21, 2021 vs. Pittsburgh (533 yards) OPPONENT

CHARGERS AFC Divisional, Jan. 2, 1982 at Miami (564 yards)

OPPONENT Never

STANDINGS || CAPTAINS || TIME SPENT IN LEAD

AFC NFC 3-1 0-0

2022 NFL STANDINGS

AFC East														
Team	W	L	T	Pct.	PF	PA	Home	Road	Div					
Mia.	3	1	0	.750	98	91	2-0	1-1	2-0					
Buf.	3	1	0	.750	114	58	1-0	2-1	0-1					

2-1 0-1 NYJ 2 2 0 .500 76 101 0-2 2-0 0-0 2-2 0-0 NE 1 3 0 .250 74 98 0-1 1-2 0-1 1-2 0-1

AFC North

Team	W	L	T	Pct.	PF	PA	Home	Road	Div	AFC	NFC
Cle.	2	2	0	.500	105	95	1-1	1-1	1-0	1-1	1-1
Bal.	2	2	0	.500	119	100	0-2	2-0	0-0	2-2	0-0
Cin.	2	2	0	.500	91	70	1-1	1-1	0-1	2-1	0-1
Pit.	1	3	0	.250	74	90	0-2	1-1	1-1	1-3	0-0

AFC South

Team	W	L	T	Pct.	PF	PA	Home	Road	Div	AFC	NFC
Jax.	2	2	0	.500	105	67	1-0	1-2	1-0	2-0	0-2
Ten.	2	2	0	.500	75	101	1-1	1-1	1-0	2-1	0-1
Ind.	1	2	1	.275	57	85	1-1	0-1-1	0-2-1	1-2-1	0-0
Hou.	0	3	1	.125	73	93	0-1-1	0-2	0-0-1	0-2-1	0-1

AFC West

Team	W	L	T	Pct.	PF	PA	Home	Road	DIV	AFC	NFC
K.C.	3	1	0	.750	129	96	1-0	2-1	1-0	1-1	2-0
LAC	2	2	0	.500	92	108	1-1	1-1	1-1	2-2	0-0
Den.	2	2	0	.500	66	68	2-0	0-2	0-1	1-1	1-1
L.V.	1	3	0	.250	96	100	1-1	0-2	1-1	1-2	0-1

NFC East

W	<u> </u>		PCt.	PF	PA	Home	Koad	DIA	NFC	AFC
4	0	0	1.000	115	71	2-0	2-0	1-0	3-0	1-0
3	1	0	.750	71	62	2-1	1-0	2-0	2-1	1-0
3	1	0	.750	76	71	2-1	1-0	0-1	2-1	1-0
1	3	0	.250	73	107	1-1	0-2	0-2	0-3	1-0
	4 3 3	4 0 3 1 3 1	4 0 0 3 1 0 3 1 0	4 0 0 1.000 3 1 0 .750 3 1 0 .750	4 0 0 1.000 115 3 1 0 .750 71 3 1 0 .750 76	4 0 0 1.000 115 71 3 1 0 .750 71 62 3 1 0 .750 76 71	4 0 0 1.000 115 71 2-0 3 1 0 .750 71 62 2-1 3 1 0 .750 76 71 2-1	4 0 0 1.000 115 71 2-0 2-0 3 1 0 .750 71 62 2-1 1-0 3 1 0 .750 76 71 2-1 1-0	4 0 0 1.000 115 71 2-0 2-0 1-0 3 1 0 .750 71 62 2-1 1-0 2-0 3 1 0 .750 76 71 2-1 1-0 0-1	4 0 0 1.000 115 71 2-0 2-0 1-0 3-0 3 1 0 .750 71 62 2-1 1-0 2-0 2-1 3 1 0 .750 76 71 2-1 1-0 0-1 2-1 1 3 0 .250 73 107 1-1 0-2 0-2 0-3

NFC North

Team	W	L	T	Pct.	PF	PA	Home	Road	Div	NFC	AFC
Min.	3	1	0	.850	86	80	2-0	1-1	2-0	3-1	0-0
G.B.	3	1	0	.750	75	69	2-0	1-1	1-1	2-1	1-0
Chi.	2	2	0	.500	64	77	2-0	0-2	0-1	1-2	1-0
Det.	1	3	0	.250	140	141	1-2	0-1	0-1	1-3	0-0

NFC South

Team	W	L	Т	Pct.	PF	PA	Home	Road	Div	NFC	AFC
T.B.	2	2	0	.500	82	68	0-2	2-0	1-0	2-1	0-1
Atl.	2	2	0	.500	103	101	1-1	1-1	0-1	1-2	1-0
Car.	1	3	0	.250	78	85	1-2	0-1	1-0	1-1	0-2
N.O.	1	3	0	.250	76	96	0-2	1-1	1-2	1-2	0-1

NFC West

Team	W	L	T	Pct.	PF	PA	Home	Road	Div	NFC	AFC
S.F.	2	2	0	.500	71	46	2-0	0-2	2-0	1-1	0-1
LAR	2	2	0	.500	70	94	1-1	1-1	1-1	2-2	0-1
Ari.	2	2	0	.500	88	103	0-2	2-0	0-1	1-1	1-1
Sea.	2	2	0	.500	95	115	1-1	1-1	0-1	1-2	1-0

z—Clinched Division and No. 1 Seed (First-Round Bye)

TEAM CAPTAINS

WR Keenan Allen, OLB Joey Bosa, RB Austin Ekeler, QB Justin Herbert, S Derwin James Jr., DL Sebastian Joseph-Day, C Corey Linsley and OLB Khalil Mack were named season-long captains prior to Week 1. Select game captains are chosen to represent the team in the coin toss each week. Below is a list of the game captains for each game in 2022:

Date		Opponent	Game Captains
Sept. 11		Las Vegas	. Keenan Allen, Derwin James Jr.
Sept. 15	at	Kansas City	Derwin James Jr.
Sept. 25		Jacksonville	Derwin James Jr., Khalil Mack
Oct. 2	at	Houston Derv	vin James Jr., Sebastian Joseph-Day
Oct. 9	at	Cleveland	
Oct. 17		Denver	
Oct. 23		Seattle	
Nov. 6	at	Atlanta	
Nov. 13	at	San Francisco	
Nov. 20		Kansas City	
Nov. 27	at	Arizona	
Dec. 4	at	Las Vegas	
Dec. 11		Miami	
Dec. 18		Tennessee	
Dec. 26	at	Indianapolis	
Jan. 1		L.A. Rams	
Jan. 7/8	at	Denver	

TIME SPENT IN THE LEAD

			Time with	Chargers
<u>Date</u>		Opponent Result	Leading	<u>Trailing</u>
Sept. 11		Las VegasW, 24-19	46:08	0:00
Sept. 15	at	Kansas CityL, 27-24	36:00	10:29
Sept. 25		Jacksonville L, 38-10	0:00	44:57
Oct. 2	at	Houston W, 34-24	57:00	0:00
Oct. 9	at	Cleveland		
Oct. 17		Denver		
Oct. 23		Seattle		
Nov. 6	at	Atlanta		
Nov. 13	at	San Francisco		
Nov. 20		Kansas City		
Nov. 27	at	Arizona		
Dec. 4	at	Las Vegas		
Dec. 11		Miami		
Dec. 18		Tennessee		
Dec. 26	at	Indianapolis		
Jan. 1		L.A. Rams		
Jan. 7/8	at	Denver		
Season T	otal		2:19:08	55:26
Season A	vera	ge	34:47	13:51

y-Clinched Division

x—Clinched Playoff Berth

WEEKLY RANKINGS

2022 WEFKLY NEL RANKINGS

			Offense	•		Defense	!
Week	Орр.	Total	Rush	Pass	Total	Rush	Pass
1	LV	T-16	T-24	8	12	4	21
2	at KC	10	T-28	T-4	13	7	19
3	Jax	11	32	2	19	T-11	20
4	at Hou	7	32	1	20	T-14	17
5	at Cle						
6	Den						
7	Sea						
8	BYE						
9	at Atl						
10	at SF						
11	KC						
12	at Ari						
13	at LV						
14	Mia						
15	Ten						
16	at Ind						
17	LAR						
18	at Den						
Charge	ers in 2021	4	21	T-2	23	30	12
Charge	ers in 2020	9	18	6	10	18	9
Charge	ers in 2019	10	<i>2</i> 8	6	6	18	5
Charge	ers in 2018	11	15	10	9	9	9
Charge	ers in 2017	4	24	1	15	<i>31</i>	3
Charge	ers in 2016	14	<i>2</i> 6	8	16	10	20
Charge	ers in 2015	9	<i>31</i>	4	20	<i>27</i>	T-14
Charge	ers in 2014	18	<i>30</i>	10	9	<i>2</i> 6	4
Charge	ers in 2013	5	13	4	23	12	29
Charge	ers in 2012	<i>31</i>	<i>27</i>	24	9	6	18
Charge	ers in 2011	6	16	6	16	20	<i>13</i>
Charge	ers in 2010	1	15	2	1	4	1
Charge	ers in 2009	10	<i>31</i>	5	16	20	11
Charge	ers in 2008	11	20	7	25	11	<i>31</i>
Charge	ers in 2007	20	7	26	14	16	14
Charge	ers in 2006	4	2	16	10	7	13
	ers in 2005	10	9	12	13	1	<i>2</i> 8
Charge	ers in 2004	10	6	16	18	3	<i>31</i>
Charge	ers in 2003	14	6	19	27	T-25	21
Charge	ers in 2002	16	8	22	30	11	<i>32</i>
Charge	ers in 2002	16	8	22	30	11	<i>32</i>

2022 REGULAR-SEASON RANKINGS

LOS ANGELES CHARGERS (Team)	
Category NFL	AFC
Turnover Margin (+1)	T-4
Points Scored (23.0)	8
Points Allowed (27.0)	16
Total Offense (371.8)7	4
Rushing (64.5)32	7
Passing (307.3)	1
Total Defense (349.5)	10
vs. Rush (109.8)	T-9
vs. Pass (239.8)	8
Third-Down Offense (40.7%)	6 12
Third-Down Defense (42.0%)	T-8
Red-Zone Defense (53.3%)	5
Red-Zolle Deletise (33.3%)	3
LOS ANGELES CHARGERS (Individual)	
Category	AFC
Passing	
Passing Rating: Justin Herbert (102.2)	4
Rating: Justin Herbert (102.2) 5 Yards: Justin Herbert (1,250) 1	4
Rating: Justin Herbert (102.2) 5	•
Rating: Justin Herbert (102.2) 5 Yards: Justin Herbert (1,250) 1 Touchdowns: Justin Herbert (9) 5 Rushing	1
Rating: Justin Herbert (102.2)	12
Rating: Justin Herbert (102.2) 5 Yards: Justin Herbert (1,250) 1 Touchdowns: Justin Herbert (9) 5 Rushing Attempts: Austin Ekeler (45) T-27 Yards: Austin Ekeler (140) T-40	1 4 12 T-19
Rating: Justin Herbert (102.2) 5 Yards: Justin Herbert (1,250) 1 Touchdowns: Justin Herbert (9) 5 Rushing Attempts: Austin Ekeler (45) 7-27 Yards: Austin Ekeler (140) 7-40 Touchdowns: Austin Ekeler (2) 7-10	12
Rating: Justin Herbert (102.2) 5 Yards: Justin Herbert (1,250) 1 Touchdowns: Justin Herbert (9) 5 Rushing Attempts: Austin Ekeler (45) 7-27 Yards: Austin Ekeler (140) 7-40 Touchdowns: Austin Ekeler (2) 7-10 Receiving	1 4 12 T-19 T-5
Rating: Justin Herbert (102.2) 5 Yards: Justin Herbert (1,250) 1 Touchdowns: Justin Herbert (9) 5 Rushing Attempts: Austin Ekeler (45) 7-27 Yards: Austin Ekeler (140) 7-40 Touchdowns: Austin Ekeler (2) 7-10 Receiving Receptions: Austin Ekeler (27) 7-6	1 4 12 T-19 T-5
Rating: Justin Herbert (102.2) 5 Yards: Justin Herbert (1,250) 1 Touchdowns: Justin Herbert (9) 5 Rushing Attempts: Austin Ekeler (45) 7-27 Yards: Austin Ekeler (140) 7-40 Touchdowns: Austin Ekeler (2) 7-10 Receiving Receptions: Austin Ekeler (27) 7-6 Yards: Mike Williams (258) 24	12 T-19 T-5 3
Rating: Justin Herbert (102.2) 5 Yards: Justin Herbert (1,250) 1 Touchdowns: Justin Herbert (9) 5 Rushing Attempts: Austin Ekeler (45) T-27 Yards: Austin Ekeler (140) T-40 Touchdowns: Austin Ekeler (2) T-10 Receiving Receptions: Austin Ekeler (27) T-6 Yards: Mike Williams (258) 24 Touchdowns: Everett / Horvath / Williams (2) T-17	1 4 12 T-19 T-5
Rating: Justin Herbert (102.2) 5 Yards: Justin Herbert (1,250) 1 Touchdowns: Justin Herbert (9) 5 Rushing Attempts: Austin Ekeler (45) 7-27 Yards: Austin Ekeler (140) 7-40 Touchdowns: Austin Ekeler (2) 7-10 Receiving Receptions: Austin Ekeler (27) 7-6 Yards: Mike Williams (258) 24 Touchdowns: Everett / Horvath / Williams (2) 7-17 Defense	12 T-19 T-5 3 14 T-10
Rating: Justin Herbert (102.2)	11 4 12 T-19 T-5 3 14 T-10
Rating: Justin Herbert (102.2)	11 4 12 T-19 T-5 3 14 T-10 T-9 T-12
Rating: Justin Herbert (102.2)	11 4 12 T-19 T-5 3 14 T-10 T-9 T-12 T-4
Rating: Justin Herbert (102.2)	11 4 12 T-19 T-5 3 14 T-10 T-9 T-12

GAME-BY-GAME STARTERS

	CCC	MCI	VE	CTA	DT	ERS
u	rre	IVƏI	VE	JIA	ĸı	ERJ

			WR	WR	TE	LT	LG	С	RG	RT	QB	RB	FB	3WR	2TE
Sept. 11		LV	K.Allen	M.Williams	G.Everett	R.Slater	Z.Johnson	C.Linsley	M.Feiler	T.Pipkins III	J.Herbert	A.Ekeler	_	J.Palmer	_
Sept. 15	at	KC	D.Carter	M.Williams	G.Everett	R.Slater	Z.Johnson	C.Linsley	M.Feiler	T.Pipkins III	J.Herbert	A.Ekeler	_	J.Palmer	_
Sept. 25		Jax	D.Carter	M.Williams	G.Everett	R.Slater	Z.Johnson	W.Clapp	M.Feiler	T.Pipkins III	J.Herbert	A.Ekeler	_	J.Palmer	_
Oct. 2	at	Hou	J.Palme	r M.Williams	G.Everett	J.Salyer	Z.Johnson	W.Clapp	M.Feiler	T.Pipkins III	J.Herbert	A.Ekeler	_	_	T.McKitty
Oct. 9	at	Cle													
Oct. 17		Den													
Oct. 23		Sea													
Nov. 6		Atl													
Nov. 13	at	SF													
Nov. 20		KC													
Nov. 27	at	Ari													
Dec. 4	at	LV													
Dec. 11		Mia													
Dec. 18		Ten													
Dec. 26	at	Ind													
Jan. 1		LAR													
Jan. 7/8	at	Den													

DEFENSIVE STARTERS

			OLB	DL	DL	OLB	LB	LB	СВ	СВ	S	S	3CB	3S
Sept. 11		LV	K.Mack	A.Johnson	S.Joseph-Day	J.Bosa	K.Murray Jr.	D.Tranquill	M.Davis	A.Samuel Jr.	D.James Jr.	N.Adderley	B.Callahan	
Sept. 15	at	KC	K.Mack	A.Johnson	S.Joseph-Day	J.Bosa	K.Murray Jr.	D.Tranquill	J.Jackson	A.Samuel Jr.	D.James Jr.	N.Adderley	B.Callahan	
Sept. 25		Jax	K.Mack	A.Johnson	S.Joseph-Day	M.Fox (DL)	K.Murray Jr.	K.Van Noy	M.Davis	A.Samuel Jr.	D.James Jr.	N.Adderley	B.Callahan	
Oct. 2	at	Hou	K.Mack	A.Johnson	S.Joseph-Day	K.Van Noy	/ K.Murray Jr.	D.Tranquill	J.Jackson	A.Samuel Jr.	D.James Jr.	N.Adderley	B.Callahan	
Oct. 9	at	Cle												
Oct. 17		Den												
Oct. 23		Sea												
Nov. 6	at	Atl												
Nov. 13	at	SF												
Nov. 20		KC												
Nov. 27	at	Ari												
Dec. 4	at	LV												
Dec. 11		Mia												
Dec. 18		Ten												
Dec. 26	at	Ind												
Jan. 1		LAR												
Jan. 7/8	at	Den												

WEEKLY INACTIVES

Las Vegas: Easton Stick, J.C. Jackson, Isaiah Spiller, Kemon Hall, Brendan Jaimes, Donald Parham Jr., Breiden Fehoko Sept. 11 Sept. 15 at Kansas City: Easton Stick, Keenan Allen, JT Woods, Isaiah Spiller, Brendan Jaimes, Donald Parham Jr., Christian Covington Sept. 25 Jacksonville: Keenan Allen, J.C. Jackson, Isaiah Spiller, Corey Linsley, Donald Parham Jr., Christian Covington Oct. 2 Houston: Easton Stick, Keenan Allen, JT Woods, Isaiah Spiller, Donald Parham Jr., Otito Ogbonnia at Oct. 9 Cleveland: at Oct. 17 Denver: Seattle: Oct. 23 Nov. 6 Atlanta: at Nov. 14 at San Francisco: Nov. 20 Kansas City: Nov. 27 at Arizona Dec. 4 Las Vegas: at

Dec. 11	Miami:
Dec. 18	Tennessee:
Dec. 26 a	t Indianapolis:
Jan. 1	L.A. Rams:
Jan. 7/8 a	t Denver:

SEASON TOTALS	(26)
Name	No.
Donald Parham Jr.	4
Isaiah Spiller	4
Keenan Allen	3
Easton Stick	3
Christian Covington	2
J.C. Jackson	2
Brendan Jaimes	2
JT Woods	2
Breiden Fehoko	1
Kemon Hall	1

Corey Linsley 1 Otito Ogbonnia 1

CHARGERS AND OPPONENT WEEKLY LEADERS

REGULAR-SEASON WEEKLY LEADERS, LOS ANGELES CHARGERS

			Scoring	Pass Yds.	- 1	Carries	- 1	Rush Yds.	- 1	Catches		Rec. Yds.		 Tackles (So 	olo)	Sacks	
Sept. 11		Las Vegas:	Four Tied 6	Herbert	279	Ekeler	14	Ekeler	36	Two Tied	4	Allen	66	James Jr.	6 (6)	Mack	3.0
Sept. 15	at	Kansas City:	Three Tied 6	' Herbert	343	Ekeler	14 i	Ekeler	39	Williams	8	Williams	113	James Jr.	9 (3)	Two Tied	0.5
Sept. 25		Jacksonville:	Williams 6	Herbert	297	Michel	5¦	Michel	22	Ekeler	8	Palmer	99	Tranquill	11 (9)	None	_
Oct. 2	at	Houston:	Ekeler 18	! Herrbert	340	Ekeler	13 i	Ekeler	60	Williams	7	Williams	120	Tranquill	11 (6)	Four Tied	1.0
Oct. 9	at	Cleveland:		! !	- '	l I	-			l I		! !		! !		l I	
Oct. 17		Denver:		I.	i	ı	i			!		i		i		ı	
Oct. 23		Seattle:		! !	- '	l I	-			! !		! !		! !		l I	
Nov. 6	at	Atlanta:		ı	i	ı	i			ı		i		i		ı	
Nov. 14	at	San Francisco:		! !	- 1	l I	- !			l I				! !		l I	
Nov. 20		Kansas City:		ı	i	i	i			l		i		i		i	
Nov. 27	at	Arizona		! !		l i	- !			l I		! !		!		l I	
Dec. 4	at	Las Vegas:		ı	i	İ	i		-	ı		i		i		i	
Dec. 11		Miami:		! !] 	- !			l I		:		:		 	
Dec. 18		Tennessee:		i	- 1	i	i		i	i		i		i		i	
Dec. 26	at	Indianapolis:					- !			l I		:		:			
Jan. 1		L.A. Rams:		i	- 1	i	i		i	i		i		i		i	
Jan. 7/8	at	Denver:		! !] 	- :			 		! !		:		! !	
•												-		•		•	

REGULAR-SEASON WEEKLY LEADERS, OPPONENT

				, .													
			Scoring	Pass Yds.		Carries		Rush Yds.		Catches		Rec. Yds.		· Tackles (Solo)	Sacks	
Sept. 11		Las Vegas:	Carlson 7	Carr	295	Jacobs	10	Jacobs	57	Adams	10	Adams	141	Abram	12 (9)	None	
Sept. 15	at	Kansas City:	Ammendola 8	Mahomes	235	Edwards-Helaire	8	Edwards-Helaire	74	Kelce	5	Kelce	51	i Gay	11 (5)	Jones	2.0
Sept. 25		Jacksonville:	Patterson 12	Lawrence	262	Robinson	17	Robinson	100	Z.Jones	10	Z.Jones	85	Oluokun	8 (7)	Smoot	1.0
Oct. 2	at	Houston:	Four Tied 6	Mills	246	Pierce	14	Pierce	131	Cooks	7	Collins	82	Two Tied	7 (6)	Two Tied	0.5
Oct. 9	at	Cleveland:		:		!		!		! !		!		:			
Oct. 17		Denver:		i		i		i		i		i		i		i	
Oct. 23		Seattle:		:				!		! !		1		!			
Nov. 6	at	Atlanta:		i		i		i		i		i		i		i	
Nov. 14	at	San Francisco:		!						:		1				!	
Nov. 20		Kansas City:		i				i		i		i		;			
Nov. 27	at	Arizona		!		!		!		! !		!		!		!	
Dec. 4	at	Las Vegas:		i				i		i		i		;			
Dec. 11		Miami:		!		!		!		!		!		!		!	
Dec. 18		Tennessee:		i				i		i		i		;			
Dec. 26	at	Indianapolis:		1		!		!		!		!		!		!	
Jan. 1		L.A. Rams:		i				i		i		i		i		i	
Jan. 7/8	at	Denver:		1				!		! !		!		!		!	

REGULAR-SEASON PLAYER PARTICIPATION

2022 Season	1	2	3	4	5	6	7	9	10	11	12	13	14	15	16	17	18	Se	ason	Total	s
Player	LV	at KC	JAX	at HOU		DEN	SEA	at ATL		KC	at ARI		MIA	TEN	at IND	LAR	at DEN		GP		INA
Adderley, Nasir	S	S	S	S														4	4	0	0
Allen, Keenan	WR	INA	INA	INA														1	1	0	3
Bailey, Zack	PS	PS	PS	PS														0	0	0	0
Bandy, Michael	PS	PS	PS	SUB														0	1	0	0
Bosa, Joey Callahan, Bryce	OLB CB	OLB CB	SUB CB	IR CB														2	3 4	0	0
Carter, DeAndre	SUB	WR	WR	SUB														2	4	0	Ö
Clapp, Will	SUB	SUB	C	SUB														1	4	ŏ	ŏ
Covington, Christian	PS	INA	INA	SUB														0	1	0	2
Daniel, Chase	DNP	SUB	DNP	DNP														0	1	3	0
Davis, Michael	СВ	SUB	СВ	SUB														2	4	0	0
Ekeler, Austin	RB TE	RB TE	RB TE	RB TE														4	4 4	0	0
Everett, Gerald Fehoko, Breiden	INA	PS	PS	PS														0	1	0	1
Feiler, Matt	LG	ĹĞ	ĹĞ	ĹĞ														4	4	ŏ	ò
Fox, Morgan	SUB	SUB	DL	SUB														1	4	0	0
Gaziano, Joe	PS	PS	PS	PS														0	0	0	0
Gilman, Alohi	SUB	SUB	SUB	SUB														0	4	0	0
Guyton, Jalen Hall, Kemon	SUB	SUB PS	SUB PS	IR PS														0	3	0	0 1
Harris, Josh	SUB	SUB	SUB	SUB														0	4	0	Ó
Herbert, Justin	QB	QB	QB	QB														4	4	ŏ	ŏ
Hightower, John	_	-	_	PS														0	0	0	0
Hopkins, Dustin	SUB	SUB	SUB	SUB														0	4	0	0
Horvath, Zander	SUB	SUB	SUB	SUB														0	4	0	0
Jackson, J.C.	INA	CB PS	INA PS	CB PS														2	2	0	2
Jacquet, Michael Jaimes, Brenden	PS INA	INA	DNP	DNP														0	Ö	2	0 2
James Jr., Derwin	S	S	S	S														4	4	ō	ō
Johnson, Austin	DL	DL	DL	DL														4	4	Ō	Ō
Johnson, Zion	RG	RG	RG	RG														4	4	0	0
Joseph-Day, Sebastian		DL	DL	DL														4	4	0	0
Kampmoyer, Hunter Kelley, Joshua	PS SUB	PS SUB	PS SUB	PS SUB														0	0 4	0	0
Kemp, Carlo	PS	PS	PS	PS														ŏ	ō	Ö	Ö
Layne, Raheem	PS	PS	PS	PS														Ŏ	Ö	Ö	Ö
Leonard, Deane	SUB	SUB	SUB	SUB														0	4	0	0
Linsley, Corey	C	C	INA	C														3	3	0	1
Lloyd, Damon Mack, Khalil	IR OLB	IR OLB	IR OLB	IR OLB														0	0 4	0	0
Maddox-Williams, Tyreek	PS	PS	PS	PS														ō	ō	Ö	ŏ
McKitty, Tre'	SUB	SUB	SUB	TE														Ĭ	4	ŏ	Ö
Merrill, Forrest	IR	IR	IR	IR														0	0	0	0
Michel, Sony	SUB	SUB	SUB	SUB														0	4	0	0
Moore Jr., Jason Murray Jr., Kenneth	PS LB	DNP LB	PS LB	SUB LB														0	1 4	1	0
Niemann, Nick	SUB	SUB	SUB	SUB														ō	4	Ö	Ö
Norton, Storm	SUB	SUB	SUB	SUB														Ŏ	4	Ō	Ö
Ogbongbemiga, Amen		SUB	SUB	SUB														0	4	0	0
Ogbonnia, Otito	SUB	SUB	SUB	INA														0	3	0	1
Palmer, Joshua Parham Jr., Donald	WR INA	WR INA	WR INA	WR INA														4	4 0	0	0 4
Pipkins III, Trey	RT	RT	RT	RT														4	4	ŏ	Ö
Reed, Joe	PS	PS	PS	PS														0	0	0	0
Reeder, Troy	SUB	SUB	SUB	SUB														0	4	0	0
Rodgers, Richard	SUB	SUB	SUB	SUB														0	4 0	0	0
Rountree III, Larry Rumph II, Chris	PS SUB	PS SUB	PS SUB	PS SUB														0	4	0	0
Salyer, Jamaree	SUB	SUB	SUB	LT														Ĭ	4	ŏ	ŏ
Samuel Jr., Asante	CB	СВ	CB	CB														4	4	0	0
Sarell, Foster	PS	PS	PS	PS														0	0	0	0
Scott, JK	SUB	SUB	SUB	SUB														0	4	0	0
Slater, Rashawn Smartt, Stone	LT NFI	LT NFI	LT NFI	IR NFI														3	3 0	0	0
Spiller, Isaiah	INA	INA	INA	INA														ŏ	ŏ	ŏ	4
Stick, Easton	INA	INA	DNP	INA														Ŏ	Ö	ĭ	3
Taylor, Ja'Sir	SUB	SUB	SUB	SUB														0	4	0	0
Tillery, Jerry	SUB	SUB	SUB	SUB														0	4	0	0
Trainer, Andrew	IR I B	IR LB	IR SUB	IR I B														0	0 4	0	0
Tranquill, Drue Tuszka, Derrek	LB —	- LB	208	LB SUB														0	1	0	0
Van Noy, Kyle	SUB	SUB	LB	OLB														2	4	Ö	ŏ
Weaver, Isaac	IR	IR	ĪR	IR														0	0	0	Ö
Webb Jr., Mark	PS	PS	PS	PS														0	0	0	0
Williams, Mike Woods, JT	WR SUB	WR INA	WR SUB	WR INA														0	4	0	0
**************************************	JUD	IIIA	300	IIIA															2	J	4

STARTERS FOR EACH GAME IN BOLD:

DNP — Did Not Play, DNR — Reserve/Did Not Report, E/CP — Exempt/Commissioner Permission, INA — Inactive, IR — Reserve/Injured, IR/DFR — Reserve Injured; Designated for Return, COVID — Reserve/COVID-19, NF/IL — Non-Football Illness List, PS — Practice Squad, PS/INJ — Practice Squad; Injured List, PUP — Reserve/Physically Unable to Perform, SUB — Substitute, SUS — Reserve/Suspended, 2RB — Started as Second Running Back, 2TE — Started as Second Tight End, 3TE — Started as Third Tight End, CB — Started as Additional Cornerback, 3S — Started as Third Safety, 3WR — Started as Third Wide Receiver.

REGULAR SEASON SINGLE-GAME HIGHS

INDIVIDUAL

Passing

Longest Scoring Pass — 23, J.Herbert to D.Carter, Sept. 11 vs. L.V. Longest Non-Scoring Pass — 54, J.Herbert to J.Guyton, Sept. 25 vs. Jax.

Most Passing Attempts — 48, J. Herbert, Sept. 15 at K.C.

Most Completions — 33, J.Herbert, Sept. 15 at K.C.

Most Passing Yards — 340, J.Herbert, Oct. 2 at Hou.

Most Passing Touchdowns — 3, Last: J.Herbert, Sept. 15 at K.C.

Highest Completion Percentage (min. 20 att.) — 76.4, J.Herbert,

Sept. 11 vs. L.V.

Highest Passer Rating (min. 20 att.) — 129.4, J.Herbert, Sept. 11 vs. L.V.

Rushino

Longest Scoring Run — 20, A.Ekeler, Oct. 2 at Hou.
Longest Non-Scoring Run — 14, A.Ekeler, Oct. 2 at Hou.
Most Rushing Attempts — 14, A.Ekeler, Sept. 11 vs. L.V.
Most Rushing Yards — 60, A.Ekeler, Oct. 2 at Hou.
Most Rushing Touchdowns — 2, A.Ekeler, Oct. 2 at Hou.

Receiving

Most Receptions − 8, Last: A.Ekeler, Sept. 25 vs. Jax.

Most Receiving Yards − 120, M.Williams, Oct. 2 at Hou.

Most Receiving Touchdowns − 1, Last: Ekeler/Everett, Oct. 2 at Hou.

Total Offense

Most Total Yards from Scrimmage — 109, A.Ekeler, Oct. 2 at Hou. **Most Touchdowns** — 3, A.Ekeler, Oct. 2 at Hou.

Special Teams

Longest Punt — 53, J.Scott, Sept. 15 at K.C. Longest Field Goal — 43, D.Hopkins, Sept. 11 vs. L.V. Most Attempted Field Goals — 2, D.Hopkins, Oct. 2 at Hou. Most Made Field Goals — 2, D.Hopkins, Oct. 2 at Hou.

Returns

Longest Kickoff Return — 30, D.Carter, Sept. 15 at K.C. Longest Punt Return — 12, Last: D.Carter, Oct. 2 at Hou. Longest Interception Return — 30, N.Adderley, Oct. 2 at Hou. Longest Fumble Return — None.

Most Interceptions — 1, two tied, Oct. 2 at Hou.

Defense

Most Tackles — 11, Last: D.Tranquill, Oct. 2 at Hou..

Most Solo Tackles — 9, D.Tranquill, Sept. 25 vs. Jax.

Most Sacks — 3.0, K.Mack, Sept. 11 vs. L.V.

Most Passes Defensed — 2, Last: Callahan/James, Oct. 2 at Hou.

TEAM

Most, Offense

First Downs — 22, Oct. 2 at Houston
Rushing Attempts — 31, Sept. 11 vs. Las Vegas
Rushing Yards — 81, Oct. 2 at Houston
Rushing Touchdowns — 2, Oct. 2 at Houston
Passing Attempts — 48, Sept. 15 at Kansas City
Completions — 33, Sept. 15 at Kansas City
Net Passing Yards — 338, Oct. 2 at Houston
Touchdowns Thrown — 3, Last: Sept. 15 at Kansas City
Offensive Plays — 74, Sept. 15 at Kansas City
Total Offense — 419, Oct. 2 at Houston
Time of Possession — 33:37, Sept. 15 at Kansas City

Most, Turnovers

Turnovers — 2, Last: Sept. 25 vs. Jacksonville **Interceptions Thrown** — 2, Sept. 15 at Kansas City **Fumbles** — 2, Oct. 2 at Houston **Fumbles Lost** — 1, Last: Oct. 2 at Houston

Longest Scoring Drives

Plays – 12, Last: Oct. 2 at Houston Yards – 79, Oct. 2 at Houston Time – 6:02, Oct. 2 at Houston

Shortest Scoring Drives

Plays — 2, Sept. 11 vs. Las Vegas Yards — 31, Sept. 11 vs. Las Vegas Time — 0:10, Sept. 11 vs. Las Vegas

Fewest, Defense

First Downs Allowed — 15, Sept. 15 at Kansas City
Rushing Attempts Allowed — 13, Sept. 11 vs. Las Vegas
Rushing Yards Allowed — 64, Sept. 11 vs. Las Vegas
Passing Attempts Allowed — 35, Last: Oct. 2 at Houston
Completions Allowed — 22, Sept. 11 vs. Las Vegas
Net Passing Yards Allowed — 215, Oct. 2 at Houston
Total Plays Allowed — 53, Oct. 2 at Houston
Total Yards Allowed — 319, Sept. 15 at Kansas City

Most, Defense

Takeaways — 3, Sept. 11 vs. Las Vegas Interceptions — 3, Sept. 11 vs. Las Vegas Fumbles Forced — 3, Sept. 11 vs. Las Vegas Fumbles Recovered — None. **Passes Defensed** — 6, Sept. 11 vs. Las Vegas **Sacks** — 6.0, Sept. 11 vs. Las Vegas

GAME-BY-GAME PASSES DEFENSED

Sept. 11 Sept. 15 Sept. 25	at	Kansas City:	Bryce Callahan (2), Asante Samuel Jr. (2), Austin Johnson (1), Drue Tranquill (1). Kyle Van Noy (2), Asante Samuel Jr. (1). Drue Tranquill (1), Derwin James Jr. (1), Asante Samuel Jr. (1), Chris Rumph II (1).
Oct. 2	at		Bryce Callahan (2), Derwin James Jr. (2), Nasir Adderley (1).
Oct. 9	at	Cleveland:	• • • • • • • • • • • • • • • • • • • •
Oct. 17		Denver:	
Oct. 23		Seattle:	
Nov. 6	at	Atlanta:	
Nov. 14	at	San Francisco:	
Nov. 20		Kansas City:	
Nov. 27	at	Arizona	
Dec. 4	at	Las Vegas:	
Dec. 11		Miami:	
Dec. 18		Tennessee:	
Dec. 26	at	Indianapolis:	
Jan. 1		L.A. Rams:	
Jan. 7/8	at	Denver:	

SEASON TOTALS	(16)
Name	No.
Bryce Callahan	4
Asante Samuel Jr.	4
Derwin James Jr.	3
Drue Tranquill	2
Kyle Van Noy	2
Nasir Adderley	1
Austin Johnson	1
Chris Rumph II	1

GAME-BY-GAME SACKS

Sept. 11 Sept. 15 Sept. 25	at	•	Khalil Mack (3.0), Joey Bosa (1.5), Derwin James Jr. (1.0), Morgan Fox (0.5). Khalil Mack (0.5), Drue Tranquill (0.5). None.
Oct. 2	at	Houston:	Khalil Mack (1.0), Sebastian Joseph-Day (1.0), Morgan Fox (1.0), Jerry Tillery (1.0),
Oct. 9	at	Cleveland:	
Oct. 17		Denver:	
Oct. 23		Seattle:	
Nov. 6	at	Atlanta:	
Nov. 14	at	San Francisco:	
Nov. 20		Kansas City:	
Nov. 27	at	Arizona	
Dec. 4	at	Las Vegas:	
Dec. 11		Miami:	
Dec. 18		Tennessee:	
Dec. 26	at	Indianapolis:	
Jan. 1		L.A. Rams:	
Jan. 7/8	at	Denver:	

SEASON TOTALS	(11.0)
Name	No.
Khalil Mack	5.0
Morgan Fox	1.5
Joey Bosa	1.5
Derwin James Jr.	1.0
Jerry Tillery	1.0
Sebastian Joseph-Day	1.0

24 S NASII	R ADDERLEY		1 WR DEAND	RE CARTER	
DEFENSIVE			RECEIVING		
Category No.	Opp.	Date	Category No.	Opp.	Date
Total Tackles10	at L.V.	Jan. 9, 2022	Receptions 6*	vs. Ten.	Dec. 29, 2019
Solo Tackles 8*	vs. Dal.	Sept. 19, 2021	Receiving Yards 65	vs. Ten.	Dec. 29, 2019
Takles for Loss	at Hou.	Dec. 26, 2021	Receiving TDs 1*	vs. L.V.	Sept. 11, 2022
Sacks	at Cin.	Dec. 5, 2021	Receiving Long50	at NYJ	Dec. 15, 2019
INTs	at Hou.	Oct. 2, 2022			
Passes Defensed 1* Fumbles Forced 1*	at Hou. vs. L.V.	Oct. 2, 2022	RUSHING		
Fumbles Recovered1	at Buf.	Sept. 11, 2022 Nov. 29, 2020	Category No.	Opp.	Date
Tumbles Recovered	at bai.	1404. 23, 2020	Rushing Attempts	at Car. at G.B.	Nov. 21, 2021 Oct. 24, 2021
13 WR KE	ENAN ALLEN		Rushing Yards27 Rushing Long27	at G.B.	Oct. 24, 2021 Oct. 24, 2021
IO WK KE	INAN ALLEN		Rushing Long	at O.B.	000. 24, 2021
RECEIVING			SCRIMMAGE		
Category No.	Орр.	<u>Date</u>	<u>Category</u> No.	Opp.	Date
Receptions	vs. NYJ	Nov. 22, 2020	Touches6*	vs. Ten.	Dec. 29, 2019
Receiving Yards	vs. Hou.	Sept. 22, 2019	Scrimmage Yards73	vs. N.O.	Oct. 10, 2021
Receiving TDs2*	at Cin.	Dec. 5, 2021	Receiving TDs 1*	vs. L.V.	Sept. 11, 2022
Receiving Long54	at Sea.	Nov. 4, 2018	VICK DETUDAL		
RUSHING			KICK RETURN Category No.	Onn	Data
<u>Category</u> No.	Opp.	Date	Category No. Returns	Opp. at Phi.	Date Dec. 23, 2018
Rushing Attempts 4	at Cle.	Oct. 14, 2018	Return Yards152	at Atl.	Oct. 3, 2021
Rushing Yards41	at Cle.	Oct. 14, 2018	Return TDs	at Atl.	Oct. 3, 2021
Rushing Long	at Sea.	Nov. 4, 2018	Longest Return101t	at Atl.	Oct. 3, 2021
SCRIMMAGE	•		PUNT RETURN		
Category No.		<u>Date</u>	Category No.	Орр.	Date
Touches16 Scrimmage Yards186	vs. NYJ vs. Hou.	Nov. 22, 2020 Sept. 22, 2019	Returns	vs. Jax. vs. Jax.	Dec. 30, 2018 Dec. 30, 2018
Scrimmage TDs2*	vs. Hou. vs. Hou.	Sept. 22, 2019 Sept. 22, 2019	Longest Return42	vs. Jax. at Ten.	Sept. 30, 2018
30111111111111111111111111111111111111	V3. 110G.	3cpt. 22, 2013	Longest Retain	at ion.	3cpt. 30, 2010
97 OLB J	OEY BOSA		4 OB CHAS	E DANIEL	
DEEDICIVE			PACCING		
DEFENSIVE	0	Data	PASSING	0	Date
Category No. Total Tackles8*		Date Nov. 29, 2020	Category No. Completions27	Opp.	Date Nov. 22, 2018
Solo Tackles	at Buf.	Nov. 29, 2020	Attempts39	at NYG	Dec. 2, 2018
Tackles for Loss6	at Buf.	Nov. 29, 2020	Comp. Pct.**73.3	vs. Min.	Nov. 29, 2019
Sacks	at Buf.	Nov. 29, 2020	Yards	at NYG	Dec. 2, 2018
Passes Defensed1*	at Buf.	Nov. 29, 2020	TDs2	at Det.	Nov. 22, 2018
Forced Fumbles1*	vs. L.V.	Sept. 11, 2022	Longest Comp48	at S.D.	Dec. 29, 2013
Fumbles Recovered1	at Buf.	Nov. 29, 2020	Passer Rating**106.8	at Det.	Nov. 22, 2018
oo l on nave	E CALLAUAN		DUCUING		**Min. 20 Att.
23 CB BRYC	E CALLAHAN		RUSHING Category No.	0	Date
DEFENSIVE			Category No. Rushing Attempts	Opp. at S.D.	Dec. 29, 2013
Category No.	Opp.	Date	Rushing Yards59	at S.D.	Dec. 29, 2013
Total Tackles8*	at G.B.	Sept. 14, 2020	Rushing Long	at S.D.	Dec. 29, 2013
Solo Tackles 8	vs. Ten.	Sept. 9, 2018			·
Tackles for Loss1*	vs. Jax.	Sept. 25, 2022			
Sacks	vs. L.V.	Oct. 17, 2021			
INTs1*	at Hou.	Oct. 2, 2022			
Passes Defensed3	vs. NYJ	Oct. 28, 2018			
Forced Fumbles	vs. Pit. vs. K.C.	Sept. 24, 2017 Oct. 25, 2020			
I WILLIAM RECOVELLES	vs. N.C.	OCI. 23, 2020	I		

43 CB MICH	AEL DAVIS		32 S ALOHI	GILMAN	
DEFENSIVE			DEFENSIVE		
Category No.	Opp.	Date	Category No.	Opp.	Date
Total Tackles 10	vs. Jax.	Sept. 25, 2022	Total Tackles6*	vs. Min.	Nov. 14, 2021
Solo Tackles8	vs. Jax.	Sept. 25, 2022	Solo Tackles 6	at K.C.	Sept. 26, 2021
INTs	vs. Atl.	Dec. 13, 2020	INTs	at K.C.	Sept. 26, 2021
Passes Defensed 4	vs. NYG	Dec. 12, 2021	Passes Defensed 1	at K.C.	Sept. 26, 2021
Fumbles Recovered2	at K.C.	Sept. 26, 2021	10 Len 10070	LUCDDEDT	
30 RB AUST	IN EKELED		10 QB JUSTII	I HEKBEKI	
•	IN LNLLLN		PASSING		
RUSHING			Category No.	Opp.	Date
Category No.	Орр.	Date	Completions	vs. NYJ	Nov. 22, 2020
Rushing Attempts 19	at Cin.	Sept. 13, 2020	Attempts	at L.V. at Phi.	Jan. 9, 2022
Rushing Yards117	vs. L.V.	Oct. 4, 2021	Comp. Pct.**	vs. Cle.	Nov. 7, 2021 Oct. 10, 2021
Rushing TDs2*	at Hou.	Oct. 2, 2022	TDs4*	vs. Cle. vs. Cle.	Sept. 26, 2021
Rushing Long	at Den.	Dec. 30, 2018	Longest Comp	at T.B.	Oct. 4, 2020
			Passer Rating**137.9	at T.B.	Oct. 4, 2020
RECEIVING			Passer Rating	at I.D.	**Min. 20 Att.
Category No.	Орр.	<u>Date</u>	RUSHING		MIII. 20 Att.
Receptions	vs. Den.	Sept. 6, 2019		0	Data
Receiving Yards	at Ten.	Oct. 20, 2019	Category No. Rushing Attempts	Opp. vs. Pit.	Date
Receiving TDs2*	vs. Pit.	Nov. 21, 2021	Rushing Yards90	vs. Pit. vs. Pit.	Nov. 21, 2021 Nov. 21, 2021
Receiving Long84	at Jax.	Dec. 8, 2019	Rushing TDs	vs. Fit.	Dec. 16, 2021
CODIMMACE			Rushing Long36	vs. R.C. vs. Pit.	Nov. 21, 2021
SCRIMMAGE	•	D-1-	Rushing Long	V3. FIL.	1404. 21, 2021
Category No.	Opp.	Date Name 20 2020	g I v dustin	HOPKINS	
Touches	at Buf.	Nov. 29, 2020	אן ט	IIUI KIND	
Scrimmage Yards213 Scrimmage TDs4	at Jax. vs. Pit.	Dec. 8, 2019 Nov. 21, 2021	KICKING		
Schillinge 1DS4	VS. PIL.	1404. 21, 2021	Category No.	Opp.	Date
7 LTC OCDAL	D EVENETT		Most FG Made5	at NYG	Sept. 25, 2016
/ IE GERAL	D EVERETT		Longest FG Made56	vs. Car.	Oct. 14, 2018
			Most XP Made5*	at Dal.	Nov. 26, 2020
RECEIVING	•	D-1-	Points Scored	vs. N.O.	Nov. 15, 2015
Category No.	Opp.	Date			·
Receptions	at G.B.	Nov. 10, 2019	27 CB J.C.	IVCKGUN	
Receiving Yards	vs. Was. vs. K.C.	Sept. 17, 2017	21 00 3.0. (JAUNUUN	
Receiving Long69	vs. K.C. vs. Was.	Nov. 19, 2018 Sept. 17, 2017	DEFENSIVE		
Receiving Long09	vs. vvas.	3ept. 17, 2017	Category No.	Opp.	Date
EQ LINE MOD	OAN FOW		Total Tackles7*	vs. NYJ	Dec. 30, 2018
56 UL MUI	KGAN FUX		Solo Tackles 6*	vs. Mia.	Dec. 29, 2019
DEFENSIVE			Tackles for Loss	vs. Jax.	Jan. 2, 2022
DEFENSIVE		.	INTs	at Car.	Nov. 7, 2021
Category No.	Opp.	<u>Date</u>	Passes Defensed 4	vs. Dal.	Oct. 17, 2021
Total Tackles4*	at N.O.	Jan. 2, 2022	Forced Fumbles1	vs. Ten.	Nov. 28, 2021
Solo Tackles	vs. Was.	Nov. 21, 2021	Fumbles Recovered 1*	at K.C.	Oct. 5, 2020
Sacks	at Hou.	Oct. 2, 2022			
Tackles for Loss	vs. Ari.	Jan. 3, 2021	3 S DERWIN .	JAMES JR.	
Passes Defensed	at T.B.	Nov. 23, 2020			
Forced Fumbles	vs. Was at Ari.	Nov. 21, 2021 Nov. 14, 2021	DEFENSIVE		
i dilibies Recovered	at All.	1407. 14, 2021	Category No.	Орр.	<u>Date</u>
			Total Tackles17	vs. Cle.	Oct. 10, 2021
			Solo Tackles	vs. Min.	Nov. 14, 2021
			Tackles for Loss 2*	at Dan	NAV 20 2/\21

*Most Recent

Tackles for Loss 2*

INTs1*

Passes Defensed3

Forced Fumbles 1*

Sacks.....1.0*

at Den.

vs. L.V.

at Den.

at Pit.

vs. N.E.

Nov. 28, 2021

Sept. 11, 2022

Nov. 28, 2021

Dec. 2, 2018

Oct. 31, 2021

2017				0010000	
98 DL	AUSTIN	JOHNSON		88 TE TRE'	MCKITTY
DEFENSIVE				RECEIVING	
Category	No.	Opp.	Date	Category No.	Opp.
Total Tackles	6*	at LAC	Dec. 12, 2021	Receptions	vs. Den.
Solo Tackles	4	at Chi.	Jan. 2, 2022	Receiving Yards	vs. Den.
Tackles for Loss		at Dal.	Oct. 10, 2021	Receiving Long12	at Hou.
Sacks		at Dal.	Oct. 10, 2021		
Fumble Recoveries	1	vs. Dal.	Dec. 19, 2021	20 RB SON'	Y MICHEL
69 DL SEB	ASTIAN	LINSEPH-I	1AY	RUSHING	
00 02 020	NO I IMI	OUGET II I	/n i	Category No.	Opp.
DEFENSIVE				Rushing Attempts	at Min.
Category	No.	Opp.	Date	Rushing Yards133	at NYJ
Total Tackles	9	at Ind.	Sept. 19, 2021	Rushing TDs3	at NYJ
Solo Tackles		vs. Ari.	Oct. 3, 2021	Rushing Long	vs. L.V.
Sacks		at Hou.	Oct. 2, 2022	Rushing Zong	10. =
Tackles for Loss		at Hou.	Oct. 2, 2022	RECEIVING	
Passes Defensed	1*	vs. N.E.	Dec. 10, 2020	Category No.	Opp.
Forced Fumbles		vs. S.F.	Nov. 29, 2020	Receptions	at Bal.
			, , , , ,	Receiving Yards 60	vs. NYJ
97 60	IUGHII	A KELLEY		Receiving TDs1*	vs. N 13 vs. Ten.
21 RD	JUOUL	A KELLET		Receiving Long	vs. ieii. vs. NYJ
RUSHING				Receiving Long	V5. IN 1J
Category	No.	Opp.	Date	SCRIMMAGE	
Rushing Attempts	23	vs. K.C.	Sept. 20, 2020	<u>Category</u> No.	Opp.
Rushing Yards		vs. K.C.	Sept. 20, 2020	Touches	at Min.
Rushing TDs	1*	at Buf.	Nov. 29, 2020	Scrimmage Yards145	at NYJ
Rushing Long	26	at Cin.	Sept. 13, 2020	Scrimmage TDs3	at NYJ
RECEIVING				9 LB KENNETH	MIIDDAY ID
Category	No.	Opp.	Date	O LD KENNETH	MUNNAI JN
Receptions	5*	vs. L.V.	Nov. 8, 2020	DEFENSIVE	
Receiving Yards		vs. K.C.	Sept. 20, 2020	Category No.	Opp.
Receiving Long		vs. K.C.	Sept. 20, 2020	Total Tackles14	vs. N.E.
3 3 3				Solo Tackles	vs. N.E.
SCRIMMAGE				Tackles for Loss	vs. N.E.
Category	No.	Opp.	Date	Passes Defensed 1*	vs. Jax.
Touches		vs. K.C.	Sept. 20, 2020	l dases bereitsed	V3. Jun.
Scrimmage Yards		vs. K.C.	Sept. 20, 2020	31 LB NICK	NIEMANN
KICK RETURN				DEFENSIVE	
Category	No.	Opp.	Date	Category No.	Opp.
Returns		at L.V.	Dec. 17, 2020	Total Tackles4	at Bal.
Return Yards		at L.V.	Dec. 17, 2020	Solo Tackles	at Bal.
Longest Return		at L.V.	Dec. 17, 2020	INTs1	vs. NYG
En la			Dec. 17, 2020	11415	V3. IV10
52 UL	'R KHYI	IL MACK		57 LB AMEN OG	BONGMEMIC
DEFENSIVE				DEFENSIVE	
Category	No.	Opp.	Date	Category No.	Opp.
Total Tackles		vs. Ari.	Oct. 19, 2014	Total Tackles8	at Bal.
Solo Tackles		vs. Ari.	Oct. 19, 2014	Solo Tackles 3*	at Hou.
Tackles for Loss	5	at Den.	Dec. 13, 2015	l Cooks 10	Min

*Most Recent

Dec. 13, 2015

Dec. 13, 2015

Nov. 16, 2020

Oct. 27, 2019

Sept. 23, 2019

Oct. 3, 2021

at Den.

vs. Min.

vs. LAC

at Was.

vs. Det.

Passes Defensed2

Forced Fumbles.....2

Fumbles Recovered.....1*

vs. Min.

Jan. 2, 2022 Jan. 2, 2022 Dec. 26, 2021

Dec. 26, 2021 Nov. 25, 2018 Oct. 21, 2019 Sept. 27, 2020

> Jan. 2, 2022 Jan. 3, 2021 Nov. 7, 2021 Jan. 3, 2021

Dec. 26, 2021 Nov. 15, 2018 Oct. 21, 2019

Dec. 6, 2020 Dec. 6, 2020 Dec. 6, 2020 Dec. 6, 2020 Oct. 25, 2020

Oct. 17, 2021 Oct. 17, 2021 Dec. 12, 2021

Oct. 17, 2021 Dec. 26, 2021

Nov. 14, 2021

O I WILL	וטווטו	4 I MLWILK	
RECEIVING			
Category	No.	Opp.	Date
Receptions	. 6	vs. Jax.	Sept. 25, 2022
Receiving Yards	. 99	vs. Jax.	Sept. 25, 2022
Receiving TDs	.1*	at L.V.	Jan. 2, 2022
Receiving Long	. 45	vs. Jax.	Sept. 25, 2022

5 I MID TOCHILA DALMED

89 TE	DONALD I	PARHAM JR.	
RECEIVING			
Category	No.	Орр.	<u>Date</u>
Receptions	4	vs. Pit.	Nov. 21, 2021
Receiving Yards	47	vs. Den.	Dec. 27, 2020
Receiving TDs	1*	at Phi.	Nov. 7, 2021
Receiving Long	26	vs. Den.	Dec. 27, 2020

42 LB TROY REEDER						
DEFENSIVE Category	No.	Opp.	Date			
Total Tackles		vs. S.F.	Nov. 29, 2020			
Solo Tackles	12	vs. S.F.	Nov. 29, 2020			
Tackles for Loss	2	at Was.	Oct. 11, 2020			
Sacks	3.0	at Was.	Oct. 11, 2020			
Passes Defensed	1*	vs. S.F.	Jan. 9, 2022			
INTs	1*	at Sea.	Oct. 7, 2021			
Forced Fumbles	1*	vs. Ari.	Oct. 20, 2019			

35 RB LARR	<u>y rountree iii</u>	
RUSHING		
Category No.	. Opp.	Date
Rushing Attempts 11	vs. L.V.	Oct. 4, 2021
Rushing Yards31	vs. L.V.	Oct. 4, 2021
Rushing TDs	vs. Min.	Nov. 14, 2021
Rushing Long	at Was.	Sept. 12, 2021
SCRIMMAGE		
<u>Category</u> No	. Орр.	Date
Touches	vs. L.V.	Oct. 4, 2021
Scrimmage Yards31	vs. L.V.	Oct. 4, 2021
KICK RETURN		
Category No.	. Opp.	Date
Returns 2*	vs. Cle.	Oct. 10, 2021
Return Yards45	vs. Cle.	Oct. 10, 2021

94 OLB	CHRIS	S RUMPH II	
DEFENSIVE Category	No.	Орр.	Date
Total Tackles	.3* .2 .1	vs. NYG at Cin. vs. NYG vs. NYG	Dec. 12,2021 Dec. 5, 2021 Dec. 12,2021 Dec. 12,2021
26 CB AS	ANTE	SAMUEL JR.	

DEFENSIVE		
Category No.	Opp.	Date
Total Tackles7	vs. Pit.	Nov. 21, 2021
Solo Tackles 5	vs. Pit.	Nov. 21, 2021
Tackles for Loss 1	at Was.	Sept. 12, 2021
INTs 1*	vs. L.V.	Sept. 11, 2022
Passes Defensed 3	vs. Dal.	Sept. 19, 2021

16	P JK	SCOTT	
PUNTING Category	No.	Opp.	Date
Longest Punt	.67	at Sea.	Nov. 15, 2018
Most Punts	.9	at Chi.	Sept. 5, 2019
Best Net Avg	.51.7	vs. Det.	Oct. 14, 2019
Most In20	.5	at Chi.	Sept. 5, 2019

PASSING			
Category	No.	Opp.	Date
Completions	1	vs. Jax.	Oct. 25, 2020
Attempts	4	vs. Jax.	Oct. 25, 2020
Yards	4	vs. Jax.	Oct. 25, 2020
Longest Comp	4	vs. Jax.	Oct. 25, 2020

2 | OB EASTON STICK

- OLIMI		
No.	Opp.	Date
7	vs. Dal.	Sept. 19, 2021
4	vs. Dal.	Sept. 19, 2021
2	vs. Den.	Jan. 2, 2022
1.0*	at Hou.	Oct. 2, 2022
1*	vs. NYJ	Nov. 22, 2020
1*	at Hou.	Oct. 2, 2022
1	vs. L.V.	Nov. 8, 2020
	No. 7 4 2 10* 1*	7 vs. Dal. 4 vs. Dal. 2 vs. Den. 10* at Hou. 1* vs. NYJ

49 | LB DRUE TRANQUILL

DEFENSIVE			
Category	No.	Opp.	Date
Total Tackles	14	at Oak.	Nov. 7, 2019
Solo Tackles	9	vs. Jax.	Sept. 25, 2022
Tackles for Loss	3	at Den.	Dec. 1, 2019
Sacks	1.0	at Cin.	Dec. 5, 2021
Passes Defensed	1*	vs. Jax.	Sept. 25, 2022
INTs	1	vs. L.V.	Sept. 11, 2022

59 | LB DERREK TUSZKA

DEFENSIVE

Category	No.	Орр.	<u>Date</u>
Total Tackles	.3	vs. Ten.	Dec. 19, 2021
Solo Tackles	.2	vs. Cle.	Jan. 2, 2022
Tackles for Loss	.1*	vs. Cle.	Jan. 2, 2022
Sacks	.1.0*	vs. Cle.	Jan. 2, 2022
Fumbles Forced	.1	vs. Ten.	Dec. 19, 2021

8 OLB KYLE VAN NOY

DEFENSIVE

Category	No.	Opp.	Date
Total Tackles		at Ten.	Nov. 11, 2018
Solo Tackles	9	vs. Hou.	Sept. 24, 2017
Tackles for Loss	5	vs. Cin.	Dec. 6, 2020
Sacks	3.0	vs. Cin.	Dec. 6, 2020
Passes Defensed	3	vs. Ten.	Nov. 28, 2021
INTs	1*	at Atl.	Nov. 18, 2021
INT TDs	1*	at Atl.	Nov. 18, 2021
Forced Fumbles	2	at Buf.	Sept. 29, 2019
Fumble Recoveries	1*	vs. Dal.	Oct. 17, 2021

81 | WR MIKE WILLIAMS

RECEIVING		
Category No.	Opp.	Date
Receptions9	at L.V.	Jan. 9, 2022
Receiving Yards	vs. Cle.	Oct. 10, 2021
Receiving TDs2*	vs. Cle	Oct. 10, 2021
Receiving Long64t	at N.O.	Oct. 12, 2020

RUSHING

Category	No.	Opp.	Date
Rushing Attempts	.1*	vs. G.B.	Nov. 3, 2019
Rushing Yards	.19	at K.C.	Dec. 13, 2018
Rushing TDs	.1	at K.C.	Dec. 13, 2018
Rushing Long	.19t	at K.C.	Dec. 13, 2018

SCRIMMAGE

Category No.	Opp.	Date
Touches9	at L.V.	Jan. 9, 2022
Scrimmage Yards165	vs. Cle.	Sept. 26, 2021
Scrimmage TDs 3	at K.C.	Dec. 13, 2018

DEFENSIVE

Category	No.	Opp.	Date
INT	1	vs. Den.	Dec. 27, 2020

CAPSULES



NASIR ADDERLEY * 24

SAFETY | DELAWARE 6-0 | 206 lbs | PHILADELPHIA, PA. DRAFT 2 — 2019 EXPERIENCE: 4TH NFL SEASON 4TH YEAR WITH CHARGERS

2022: Started each of the club's first four games at S, totaling 15 tackles (nine solo) and one interception in the secondary...Secured first INT of the season in Week 4, picking off Texans QB Davis Mills on the game's opening drive...vs. Las Vegas (Sept. 11): Started at S for the 30th time in his career and tallied four solo tackles, along with the second career forced fumble...Jarred the ball away from WR Hunter Renfrow in the third quarter, contributing to a defensive unit that forced three turnovers and six sacks, helping the Bolts start the season 1-0...at Kansas City (Sept. 15): Notched three tackles (one solo)...vs. Jacksonville (Sept. 25): Totaled four tackles (one solo) in the home bout against the Jaguars...at Houston (Oct. 2): Tallied first INT of the season after picking off QB Davis Mills on the game's opening drive, giving the ball to the offense with favorible field position...On the following series, the Bolts took an early 7-0 lead...Finished the game with four tackles (three solo).

2022, LOS ANGELES CHARGERS															
Date Opp.	Res.	Games P/S	Tot	So		kles Sk	Yd	TFL	No.			tions TD	PD	Fum	bles FR
09/11 LV 09/15 at KC 09/25 Jax 10/02 at Hou 10/09 at Cle 10/17 Den 10/23 Sea 11/6 at Atl 11/13 at SF	W L L W	1/1 1/1 1/1 1/1 1/1	4 3 4 4	4 2 1 3	0 1 3 1	0.0 0.0 0.0 0.0	12 0 0 0	0 0 0	0 0 0 1	0 0 0 30	30	0 0 0	0 0 0 1	1 0 0 0	0000
11/20 KC 11/27 at Ari 12/04 at LV 12/11 Mia 12/18 Ten 12/26 at Ind 01/01 LAR 01/07 at Den	2-2	4/4	15	9	6	0.0	0	0		0	30	0	1		0

				VASIR	ADDI	ERLEY	NFL:	STATI	STICS	5							
			-1	ackles	_					– Inter	cepti	ons —		— F	umble	es —	
Year	Team GP	GS	Total	Solo	Asst	Sacks	Yds	TFL	No.	Yds	Lg	TD	PD	ı FF	FR	Yds	ST Tackles
2019	Los Angeles Chargers4	0	0	0	0	0.0	0	0	0	0		0	0	0	0	0	2
2020	Los Angeles Chargers15	14	69	58	11	0.0	0	Ó	1	39	39	Ó	3	0	1	0	0
2021	Los Angeles Chargers15	15	97	67	30	0.5	3.5	3	0	0	_	0	5	1	1	0	2
2022	Los Angeles Chargers4	4	15	9	6	0.0	0	0	1	30	30	Ó	1	1	0	0	0
NFL To	tals38	33	181	134	47	0.5	3.5	3	2	69	39	0	9	2	2	0	4
				– K i	ickoff	Returns	_			_	Punt I	Retur	ns —			– All	-Purpose —
Year	Team		No.	Yd	ls A	Avg.	Lg	TD	No.	FC	Yds	Avg	j. L	.g 1	[D		Yards
2020	Los Angeles Chargers			31	8 :	28.0	76	0	0	0	0				0		318

19


48

16.0

Los Angeles Chargers.....

NFL Totals 14

48



KEENAN ALLEN ≠ 13

WIDE RECEIVER | CALIFORNIA 6-2 | 211 lbs | GREENSBORO, N.C. DRAFT 3 — 2013 EXPERIENCE: 9TH NFL SEASON 9TH YEAR WITH CHARGERS

2022: Opened the season with four catches for a team-best 66 yards through the air, including a 42-yard grab along the sideline in the second quarter to help the Bolts break a 3-3 stalemate prior to halftime...Inactive (knee) Weeks 2 through 4...vs. Las Vegas (Sept. 11): Hauled-in four receptions for a team-high 66 yards (16.5 avg.), including a long reception of 41 yards...Reached the first-down marker on two of his four grabs...In the second quarter, caught a deep ball on the right sideline to place the Bolts at the Raiders' 11-yard line, setting up an eventual go-ahead score...at Kansas City (Sept. 15): Inactive (knee).

	202	2, LO	S AN	IGEL	ES	CI	HAR	GE	RS			
Date Opp.		mes P/S N		ceiving Avg.		TD	Att		shing Avg.	La	TD	Scrim Yds
09/11 LV 09/15 at KC 09/25 Jax 10/02 at Hou 10/09 at Cle 10/17 Den 10/23 Sea 11/06 at At SF 11/20 KC 11/27 at Ari 12/04 at LV 12/11 Mia 12/18 Ten 12/26 at Ind 01/01 LAR	W L (4 66 - II - II	active -	42 - -	0	0	0	_	-9	0	66
'22 TOTALS	1-1	1/1	4 66	16.5	42	0	0	0	-	-	0	66

					KEENAN	ALLEN	NFL	STATI	STICS						
					— R	eceiving	_				— Rus	hing —			— Scrimmage –
Year	Team	GP	GS	No.	Yds	Avg.	Lg	TD	Att	Yo	ds	Avg.	Lg	TD	Yards
2013	San Diego	15	14	71	1,046	14.7	43t	8	0		0	_	_	0	1,046
2014	San Diego		14	77	783	10.2	35	4	0		0	_	_	0	783
2015	San Diego	8	8	67	725	10.8	38	4	0		0	_	_	0	725
2016	San Diego	1	1	6	63	10.5	15	0	0		0	_	_	0	63
2017	Los Angeles Char		15	102	1.393	13.7	51	6	2		9	4.5	6	0	1,402
2018	Los Angeles Char		14	97	1.196	12.3	54	6	9	7	75	8.3	28	Õ	1.271
2019	Los Angeles Char		16	104	1,199	11.5	45	6	3		16	5.3	18	ŏ	1,215
2020	Los Angeles Char		13	100	992	9.9	28	8	1		-1	-1.0	-1	ŏ	991
2021	Los Angeles Char		16	106	1.138	10.7	42	6	0		0	-1.0		ŏ	1.138
2021	Los Angeles Charg		10	4	66	16.5	42	Ö	0		0	_	_	ő	66
			- 1				54 54		15		•				
NFL 10	tals	117	112	734	8,601	11.7	54	48	15	9	9	6.6	28	0	8,700
					— Kick	off Retur	ns —			_	Punt I	Returns	_		- All-Purpose
Year	Team			No.	Yds	Avg.	Lg	TD	No.	FC	Yds	Avg.	Lg	TD	Yards
2013	San Diego			0	0			0	15	13	125	8.3	28	0	1,171
2014	San Diego			0	0	_	_	0	11	11	99	9.0	29	0	882
2015	San Diego				0	_	_	0	3	4	5	1.7	5	0	730
2016	San Diego				Ō	_	_	Ō	0	Ó	Ō	_	_	Ö	63
2017	Los Angeles Char				ŏ	_	_	Õ	ŏ	Õ	ŏ	_	_	ŏ	1,461
2018	Los Angeles Char				25	25.0	25	ŏ	1 1	1	ő	0.0	0	ŏ	1,277
2019	Los Angeles Char				0	25.0	_	ő	o o	'n	ő	0.0	_	ŏ	1,215
2020	Los Angeles Charg				ŏ			ő	ŏ	ŏ	ő			ŏ	991
2020	Los Angeles Charg				0	_	_	0	0	ő	0	_	_	0	1.138
2021					0	_	_	0	0	0	0	_	_	0	1,136
	Los Angeles Charg								_						
NFL TO	tals	• • • • • • • • • • • • • • • • • • • •		1	25	25.0	25	0	30	29	229	7.6	29	0	8,888
POSTS	SEASON				— R	eceivina	_				— Rus	ihina —			— Scrimmage -
Year	Team	GP	GS	No.	Yds	Avg.	Lg	TD	Att	Yo	ls	Avg.	Lg	TD	Yards
2013	San Diego	2	2	8	163	20.4	49	2	0		0	_		0	163
2018	Los Angeles Charg	gers2	1	6	112	18.7	43t	1	0		Ō	_	_	Ö	112
	ason Totals		3	14	275	19.6	49	3	0		0	_	_	0	275
D00=				•	141.1										A !! .
	SEASON					off Retur						Returns			- All-Purpose
Year	Team			No.	Yds	Avg.	Lg	TD	No.	FC	Yds	Avg.	Lg	TD	Yards
2013	San Diego				0	-	_	0	0	2	0	_	_	0	163
2018	Los Angeles Charg	gers		0	0	-	_	0	0	0	0	_	_	0	112
Dostse	ason Totals				0			0	0	2	0			0	275



MICHAEL BANDY * 83

WIDE RECEIVER | SAN DIEGO 5-10 | 190 lbs | LA MIRADA, CALIF. FREE AGENT — 2021 EXPERIENCE: 2ND NFL SEASON 2ND YEAR WITH CHARGERS

2022: Activated for the Week 4 road win at Houston (Gameday Elevation), securing two catches for 49 yards (24.5 avg.)...at **Houston (Oct. 2):** Hauled in two catches for 49 yards (24.5 avg.)... Hauled in both grabs in the second quarter, the latter of which went for 25 yards on third-and-five to set up the offense's final score before halftime, taking a 20-point lead into the intermission.

	20	22, L	.05	AN	GEL	.ES	C	HAF	RGE	RS			
Date Opp.	Res.	Games P/S	No.	Yds	eiving Avg.	Lg		Att		shing Avg.	Lg	TD	Scrim Yds
09/11 LV 09/15 at KC 09/25 Jax 10/02 at Hou 10/09 at Cle 10/17 Den 10/23 Sea	W L L W	0/0 0/0 0/0 1/0	=	Practi Practi Practi	ce Squ ce Squ	iad — iad — iad —		0	0	-	_	0	45
11/06 at Atl 11/13 at SF 11/20 KC 11/27 at Ari 12/04 at LV 12/11 Mia 12/18 Ten 12/26 at Ind													
01/01 LAR 01/07 at Den '22 TOTALS	2-2	1/0	2	45	24.5	25	0	0	0	_	_	0	45

			M	IICHAEL	BAND'	Y NFL	STAT	ISTICS						
				— Re	eceiving	_			_	- Rusi	hing —			— Scrimmage —
Year	Team GP	GS	No.	Yds	Avg.	Lg	TD	Att	Yds		Avg.	Lg	TD	Yards
2021	Los Angeles Chargers1	0	0	0	_		0	0	0		_		0	0
2022	Los Angeles Chargers1	0	2	45	24.5	25	0	0	0		_	_	0	49
NFL To	tals2	0	2	45	24.5	25	0	0	0		-	_	0	49
				— Kicke	off Retur	ns —			— Р	unt R	eturns	_		— Return —
Year	Team		No.	Yds	Avg.	Lg	TD	No.	FC	Yds	Avg.	Lg	TD	Yards
2021	Los Angeles Chargers		4	88	22.0	27	0	0	0	0			0	88
2022	Los Angeles Chargers		0	0	_	_	0	0	0	0	_	_	0	0
NFL To				88	22.0	27	0	0	0	0	_	_	0	88



JOEY BOSA * 97

OUTSIDE LINEBACKER | OHIO STATE
6-5 | 280 lbs | FORT LAUDERDALE, FLA.
DRAFT 1 — 2016
EXPERIENCE: 7TH NFL SEASON
7TH YEAR WITH CHARGERS

2022: Placed on Reserve/Injured (knee) following Week 3... Appeared in each of the first three games, starting Weeks 1 and 2 at OLB, amassing seven tackles (five solo), two tackles for loss, 1.5 sacks and one forced fumble...In the season-opening win, totaled 1.5 sacks (12.5 yards) in the second half to take his sack total to 59.5 career sacks through 76 career starts and 80 career appearances...Added a forced fumble to log his first of the season and eighth strip-sack since the beginning of last season, which leads all NFL defenders...vs. Las Vegas (Sept. 11): Secured 1.5 sacks to take his career total of Raiders QB Derek Carr to 7.5, the most of any QB he has taken down...In the third quarter, on a double-reverse pass attempt by the Raiders, trapped WR Davante Adams who was attempting to pass and brought Adams down for a solo sack...In the fourth quarter, partnered with DL Morgan Fox to split a drop of Carr, jarring loose the ball and securing his first strip sack of the season and eight since the beginning of last year, which leads the NFL...Finished the game with three tackles (two solo) in the season-opening win, helping the defensive unit total six sacks and three takeaways...at Kansas City (Sept. 15): Totaled three tackles (two solo), including one tackle for loss...Corralled

	20)22, L	.05	A	NG	EL	ES	CH	AR	RGI	ER	S			
Date 0	pp. Res	Games P/S	Tot	So		kles Sk	Yd	TFL	No.			tions TD	PD	Fum	bles FR
09/11 L'	V W	1/1	3		1	1.5	12	1	0	0	=	0	0	1	
09/15 at K		1/1	3 3 1		1	0.0	0	1	0		_		0	0	0
	ax L	1/0		- 1		0.0	0	0	0	0	_	0	0	0	0
10/02 at H		0/0	-	– Inj	ured	Rese	rve –								
10/09 at C															
	en 💮														
10/23 S															
11/6 at A															
11/13 at S															
11/20 K															
11/27 at A															
12/04 at L															
	1ia														
	en														
12/26 at Ir															
	AR														
01/07 at D		=/0		_	_			_		_					
'22 TOTALS	2-2	3/2	7	5	2	1.5	12	2	0	0	_	0	0	1	0

WR Mecole Hardman on an end around on the game's opening drive, dropping the runner for a four-yard loss...vs. Jacksonville (Sept. 25): Secured a run stop of RB Travis Etienne in the first quarter before sustaining an injury.

				JOE	Y BO	SA NF	L STA	ATISTI	CS								
				Tackles						– Inter	cepti	ons –		- F	umble	es —	
Year	Team GP	GS	Total	Solo	Asst	Sacks	Yds	TFL	No.	Yds	Lg	TD	PD	⊢ FF Î	FR	Yds	ST Tackles
2016	San Diego	11	41	29	12	10.5	71.5	17	0	0		0	0	1	0	0	0
2017	Los Angeles Chargers16	16	70	54	16	12.5	66	11	0	0	_	0	1	4	1	0	0
2018	Los Angeles Chargers7	6	23	18	5	5.5	42.5	7	0	Ó	_	0	0	0	1	0	Ö
2019	Los Angeles Chargers16	16	67	47	20	11.5	78.5	18	0	Ó	_	0	0	1	0	0	Ö
2020	Los Angeles Chargers12	10	39	29	10	7.5	28	15	0	0	_	0	1	0	1	0	Ö
2021	Los Angeles Chargers16	16	51	36	15	10.5	70	5	Ö	Ö	_	Ō	Ó	7	Ó	Ö	Ö
2022	Los Angeles Chargers3	2	7	5	2	1.5	12	2	0	0	_	0	0	1	0	0	Ó
	tals82	77	298	218	80	59.5	388.5	75	0	0	-	0	2	14	3	0	0
POSTS	SEASON			Tackles	_				-	– Inter	cepti	ons -		- F	umble	es —	
Year	Team GP	GS	Total	Solo	Asst	Sacks	Yds	TFL	No.	Yds	Lg	TD	PD	FF	FR	Yds	ST Tackles
2018	Los Angeles Chargers2	2	3	2	1	1.0	6	1	0	0		0	0	0	0	0	0
Dostse	ason Totals2	2	3	2	1	1.0	6	1	0	0		0	0	0	0	0	0



BRYCE CALLAHAN * 23

CORNERBACK | RICE 5-9 | 188 lbs | MOSCOW, IDAHO FREE AGENT — 2022 EXPERIENCE: 8TH NFL SEASON 1ST YEAR WITH CHARGERS

2022: Started each of the first four games at CB, primarily covering the slot...Through four games, has totaled 14 tackles (nine solo), two interceptions, four passes defensed, which is tied for the team lead, and one tackle for loss...In his first game as a member of the Chargers, the Week 1 win over Las Vegas, secured his first interception since 2020...Collected second interception in the fourth quarter of the Week 4 win at Houston, sealing the road win for the Bolts...vs. Las Vegas (Sept. 11): Picked off QB Derek Carr in the fourth quarter on a pass intended for WR Hunter Renfrow, finishing the game with five tackles (two solo) in primary coverage of Renfrow...Added an additional pass defense on the following drive on a pass intended for WR Davante Adams, logging his second defelection of the game...Supported the defense in the season-opening win, helping the unit total six sacks and three takeaways...at Kansas City (Sept. 15): Logged two solo stops in pass coverage...vs. Jacksonville (Sept. 25): Registered four tackles (two solo), including one tackle for loss, matching his single-game career best...Dropped WR Zay Jones for a oneyard loss after closing on a short pass to the left...at Houston (Oct. 2): Notched three solo stops and his second interception of the season, returned for nine yards, in the winning effort...Picked

	20)22, L	OS	A	NG	EL	ES	CH	AR	G	ER	S			
Date O	pp. Res.	Games P/S	Tot	So		ckles Sk	Yd	TFL			rcep Lg			Fum	bles FR
09/11 LV		1/1				0.0	0	0	1	2	2	0	2	0	0
09/15 at K		1/1	2	2	ō	0.0	Ō	Ō	0	ō	_	Ō	ō		ō
09/25 Ja		1/1	5 2 4 3	2	2	0.0 0.0 0.0	0	1	0	0	_	Ō	Ō	0 0	ō
10/02 at H		1/1	3	3	0	0.0	0	0	1	9	9	0	2	0	0
10/09 at C		,													
10/17 D	en														
10/23 S	ea														
11/6 at A	tl														
11/13 at SI	F														
11/20 K	С														
11/27 at A															
12/04 at L\	/														
12/11 M	ia														
12/18 Te															
12/26 at In	ıd														
	AR														
01/07 at D	en														
'22 TOTALS	2-2	4/4	14	9	5	0.0	0	1	2	11	9	0	4	0	0

off QB Davis Mills in the fourth quarter to help seal a victory, his second INT of the season...Earlier in the drive, batted a pass away to secure his first pass breakup of the day...Matched a season-best with two passes defensed.

				BRYCI	E CAL	LAHAN	I NFL	STAT	ISTIC	S							
			-1	Fackles	_				-	- Inter	cepti	ons -		-F	umble	es —	
Year	Team GP	GS	Total	Solo	Asst	Sacks	Yds	TFL	No.	Yds	Ľg	TD	PD	FF	FR	Yds	ST Tackles
2015	Chicago	3	21	20	1	1.0	0	4	0	0	_	0	3	0	0	0	0
2016	Chicago 11	10	31	30	1	0.0	0	0	0	0	_	0	5	0	0	0	1
2017	Chicago	6	25	20	5	1.0	12	1	2	73	52	0	6	1	0	0	0
2018	Chicago	10	45	39	6	2.0	12	6	2	12	12	0	6	0	0	0	0
2020	Denver10	10	42	36	6	0.0	0	1	2	0	0	0	5	0	1	0	0
2021	Denver	6	30	26	4	1.0	1	3	0	0	_	0	4	0	0	0	0
2022	Los Angeles Chargers4	4	14	9	5	0.0	0	1	2	11	9	0	4	0	0	0	0
NFL To	tals	49	207	179	28	5.0	25	16	8	96	52	0	33	1	1	0	1



DEANDRE CARTER * 82

WIDE RECEIVER | SACRAMENTO STATE
5-8 | 190 lbs | SAN JOSE, CALIF.
FREE AGENT — 2022
EXPERIENCE: 5TH NFL SEASON
1ST YEAR WITH CHARGERS

2022: Through four games with the Bolts, ranks fourth on the team with 166 yards on 11 catches (15.1 avg.) with one touchdown... In the return phase, has returned eight kickoffs for 152 yards (19.0 avg.) with a long of 30 yards and five punts for 47 yards (9.4 avg.) with a long of 12 yards...Led the Chargers' offensive attack with a team-best 150 yards through the first three games...In his first game as a member of the Chargers, totaled three catches for 64 yards (21.3 avg.) with a touchdown...vs. Las Vegas (Sept. 11): In the season opener, secured three catches for 64 yards (21.3 avg.) with a touchdown...On a second-and-eight in the second quarter, helped move the chains with a short pass across the middle. adding vardage after the catch to secure a fresh set of downs... On the next play, caught a pass deep down the Raiders' sideline for 30 yards, his longest grab of the day...Later in the quarter, capitalized off of a defensive takeaway and found a crease down the left seam, which QB Justin Herbert placed a strike down, to secure the touchdown grab, his first as a Charger...In the return phase, fair caught one punt...at Kansas City (Sept. 15): Caught three passes for 55 yards (18.3 avg.), including a 35-yard grab on fourth-and-one in the fourth quarter...Added two kickoff returns for 43 yards (21.5 avg.) with a long return of 30 yards and two punt returns for 17 yards (8.5 avg.) with a long of 12 yards...vs. Jacksonville (Sept. 25): Tallied third-straight game with at least three receptions, securing three grabs for 31 yards (10.3 avg.), converting two catches for first downs...On third-and-six in the second quarter, registered a 17-yard catch-and-run to extend the drive on the Chargers' lone touchdown-scoring series of the game...Returned one punt for six yards (6.0 avg.) and two kickoffs for 41 yards (20.5 avg.) with a long of 27 yards...On the receiving end of a pass that helped QB Justin Herbert reach 10,000 career rushing yards, doing so in Herbert's 35th career game to mark the second-fastest by any player in league history...at Houston (Oct. 2): Hauled in two passes for 16 yards (8.0 avg.)...Added two punt returns for 24 yards (12.0 avg.) and four kickoff returns for 68 yards (17.0 avg.).

		20	22, L	.05	AN	GEL	ES	C	HAI	RGE	RS			
OFFENSI	VE STA	TISTIC	:S	ı					ı					
			Games			eiving					shing			Scrim
Date	Opp.	Res.	P/S	No.		Avg.			Att	Yds	Avg.	Lg		Yds
09/11 09/15 at	LV	W	1/0	3	64 55	21.3 18.3	30 35	1	0	0	_	_	0	64 55
09/15 at	. KC Jax	Ė	1/1 1/1	3	31	10.3	17	0	0	-5	-5.0	-5	0	26
10/02 at		W	1/0	2	16	8.0	14	0	o	-3	-3.0	-3	0	16
10/02 at		**	1/0		10	0.0		·	"	Ŭ			·	10
10/17	Den													
10/23	Sea													
11/06 at														
	SF													
11/20	KC													
11/27 at 12/04 at														
12/04 at	Mia													
12/11	Ten													
12/26 at														
01/01	LAR													
01/07 at														
'22 TOT	IL5	2-2	4/2	11	166	15.1	35	1	1	-5	-5.0	-5	0	161
			4/2	111	166	15.1	35	1	1	-5	-5.0	-5	0	161
RETURN			4/2 Games		166 Kickof			1	1		-5.0 Returi		0	161 Ret.
RETURN Date	STATIS	TICS Res.	,		Kickof Yds			1 TD	1 Att	Punt Yds		ns		
Pate 09/11	STATIS	Res.	Games Played	No.	Kickof Yds	f Retu Avg.	rns Lg	TD 0	Att 0	Punt Yds	Returi Avg.	ns Lg	TD 0	Ret. Yds
Date 09/11 09/18 at	Opp. LV KC	Res.	Games Played 0 1	No. 0 2	Kickof Yds 0 43	f Retu Avg. — 21.5	rns Lg — 30	TD 0 0	Att 0 2	Punt Yds 0 17	Returi Avg. – 8.5	ns Lg — 12	TD 0 0	Ret. Yds 0 60
Date 09/11 09/18 at 09/25	Opp. LV KC Jax	Res. W L L	Games Played 0 1	No. 0 2 2	Kickof Yds 0 43 41	f Retu Avg. - 21.5 20.5	rns Lg — 30 27	TD 0 0 0	0 2 1	Punt Yds 0 17 6	Return Avg. - 8.5 6.0	ns Lg — 12 6	TD 0 0 0	Ret. Yds 0 60 47
Date 09/11 09/18 at 09/25 10/02 at	Opp. LV KC Jax Hou	Res.	Games Played 0 1	No. 0 2	Kickof Yds 0 43	f Retu Avg. — 21.5	rns Lg — 30	TD 0 0	Att 0 2	Punt Yds 0 17	Returi Avg. – 8.5	ns Lg — 12	TD 0 0	Ret. Yds 0 60
Date 09/11 09/18 at 09/25 10/02 at 10/09 at	Opp. LV KC Jax Hou Cle	Res. W L L	Games Played 0 1	No. 0 2 2	Kickof Yds 0 43 41	f Retu Avg. - 21.5 20.5	rns Lg — 30 27	TD 0 0 0	0 2 1	Punt Yds 0 17 6	Return Avg. - 8.5 6.0	ns Lg — 12 6	TD 0 0 0	Ret. Yds 0 60 47
Date 09/11 09/18 at 09/25 10/02 at	Opp. LV KC Jax Hou	Res. W L L	Games Played 0 1	No. 0 2 2	Kickof Yds 0 43 41	f Retu Avg. - 21.5 20.5	rns Lg — 30 27	TD 0 0 0	0 2 1	Punt Yds 0 17 6	Return Avg. - 8.5 6.0	ns Lg — 12 6	TD 0 0 0	Ret. Yds 0 60 47
Date 09/11 09/18 at 09/25 10/02 at 10/09 at 10/17 10/23 11/06 at	STATIS Opp. LV KC Jax Hou Cle Den Sea Atl	Res. W L L	Games Played 0 1	No. 0 2 2	Kickof Yds 0 43 41	f Retu Avg. - 21.5 20.5	rns Lg — 30 27	TD 0 0 0	0 2 1	Punt Yds 0 17 6	Return Avg. - 8.5 6.0	ns Lg — 12 6	TD 0 0 0	Ret. Yds 0 60 47
Date 09/11 09/18 at 09/25 10/02 at 10/09 at 10/17 10/23 11/06 at 11/13 at	STATIS' Opp. LV KC Jax Hou Cle Den Sea Atl SF	Res. W L L	Games Played 0 1	No. 0 2 2	Kickof Yds 0 43 41	f Retu Avg. - 21.5 20.5	rns Lg — 30 27	TD 0 0 0	0 2 1	Punt Yds 0 17 6	Return Avg. - 8.5 6.0	ns Lg — 12 6	TD 0 0 0	Ret. Yds 0 60 47
Date 09/11 09/18 at 09/25 10/02 at 10/09 at 10/17 10/23 11/06 at 11/13 at 11/20	Opp. LV KC Jax Hou Cle Den Sea Atl SF KC	Res. W L L	Games Played 0 1	No. 0 2 2	Kickof Yds 0 43 41	f Retu Avg. - 21.5 20.5	rns Lg — 30 27	TD 0 0 0	0 2 1	Punt Yds 0 17 6	Return Avg. - 8.5 6.0	ns Lg — 12 6	TD 0 0 0	Ret. Yds 0 60 47
RETURN Date 09/11 09/18 at 09/25 10/02 at 10/09 at 10/17 10/23 11/06 at 11/13 at 11/20 11/27 at 11/27	Opp. LV KC Jax Hou Cle Den Sea Atl SF KC Ari	Res. W L L	Games Played 0 1	No. 0 2 2	Kickof Yds 0 43 41	f Retu Avg. - 21.5 20.5	rns Lg — 30 27	TD 0 0 0	0 2 1	Punt Yds 0 17 6	Return Avg. - 8.5 6.0	ns Lg — 12 6	TD 0 0 0	Ret. Yds 0 60 47
Date 09/11 09/18 at 09/25 10/02 at 10/09 at 10/17 10/23 11/06 at 11/13 at 11/20 11/27 at 12/04 at	STATIS' Opp. LV KC Jax Hou Cle Den Sea Atl SF KC Ari LV	Res. W L L	Games Played 0 1	No. 0 2 2	Kickof Yds 0 43 41	f Retu Avg. - 21.5 20.5	rns Lg — 30 27	TD 0 0 0	0 2 1	Punt Yds 0 17 6	Return Avg. - 8.5 6.0	ns Lg — 12 6	TD 0 0 0	Ret. Yds 0 60 47
Date 09/11 09/18 at 09/25 10/02 at 10/09 at 10/17 10/23 11/06 at 11/13 at 11/20 11/27 at 12/04 at 12/11	Opp. LV KC Jax Hou Cle Den Sea Atl SF KC Ari LV Mia	Res. W L L	Games Played 0 1	No. 0 2 2	Kickof Yds 0 43 41	f Retu Avg. - 21.5 20.5	rns Lg — 30 27	TD 0 0 0	0 2 1	Punt Yds 0 17 6	Return Avg. - 8.5 6.0	ns Lg — 12 6	TD 0 0 0	Ret. Yds 0 60 47
Date 09/11 09/18 at 09/25 10/02 at 10/09 at 10/17 10/23 11/06 at 11/13 at 11/27 at 12/04 at 12/11 12/18	STATIS' Opp. LV KC Jax Hou Cle Den Sea Atl SF KC Arri LV Mia Ten	Res. W L L	Games Played 0 1	No. 0 2 2	Kickof Yds 0 43 41	f Retu Avg. - 21.5 20.5	rns Lg — 30 27	TD 0 0 0	0 2 1	Punt Yds 0 17 6	Return Avg. - 8.5 6.0	ns Lg — 12 6	TD 0 0 0	Ret. Yds 0 60 47
Date 09/11 09/18 at 09/25 10/02 at 10/09 at 10/17 10/23 11/06 at 11/13 at 11/20 11/27 at 12/04 at 12/11	STATIS' Opp. LV KC Jax Hou Cle Den Sea Atl SF KC Arri LV Mia Ten	Res. W L L	Games Played 0 1	No. 0 2 2	Kickof Yds 0 43 41	f Retu Avg. - 21.5 20.5	rns Lg — 30 27	TD 0 0 0	0 2 1	Punt Yds 0 17 6	Return Avg. - 8.5 6.0	ns Lg — 12 6	TD 0 0 0	Ret. Yds 0 60 47
Date 09/18 at 09/25 10/02 at 10/02 at 10/03 at 11/06 at 11/13 at 11/20 at 12/14 12/16 at 12/18 12/26 at 12/26 a	STATIS Opp. LV KC Jax Hou Cle Den Sea Atl SF KC Ari LV Mia Ten Ind LAR	Res. W L L	Games Played 0 1	No. 0 2 2	Kickof Yds 0 43 41 68	f Retu Avg. - 21.5 20.5	rns Lg — 30 27	TD 0 0 0	0 2 1	Punt Yds 0 17 6	Return Avg. - 8.5 6.0	ns Lg — 12 6	TD 0 0 0	Ret. Yds 0 60 47

			Di	EANDRE	CARTE	R NFI	L STAT	ISTICS	S					
				— R	eceivina	_			_	- Rusł	nina —			— Scrimmage —
Year	Team GP	GS	Att	Yds	Avg.	Lg	TD	No.	Yds		lvg.	Lg	TD	Yards
2018	Philadelphia	1	2	21	10.5	11	0	1	7	7	_	_	0	21
	Houston7	3	20	195	9.8	50	0	0	0		_	_	0	202
2019	Houston16	3	11	162	14.7	46	0	0	0		_	_	0	162
2020	Houston9	0	1	8	8.0	8	0	0	0		_	_	0	8
2020	Chicago 4	0	0	0	_	_	0	0	0		-	_	0	0
2021	Washington17	6	24	296	12.3	26	3	10	89		8.9	27	0	385
2022	Los Angeles Chargers 4	2	11	166	15.1	35	1	1	-5		-5.0	-5	0	161
NFL To	tals 64	16	69	848	12.3	50	4	12	91	I	7.6	27	0	939
				— Kick	off Retur	ns —			— P	unt R	eturns	_		- All-Purpose -
Year	Team		No.	Yds	Avg.	Lg	TD	No.	FC	Yds	Avg.	Lg	TD	Yards
2018	Philadelphia		10	204	20.4	30	0	10	0	103	10.3	42	0	328
2018	Houston		9	221	24.6	30	0	16	8	146	9.1	30	0	569
2019	Houston		14	308	22.0	31	0	22	18	214	9.7	23	0	684
2020	Houston			250	20.8	29	0	11	4	96	8.7	19	0	384
2020	Chicago			0	_	_	0	4	7	30	7.5	13	0	30
2021	Washington			904	25.1	101t	1	16	19	134	8.4	16	0	1,423
2022	Los Angeles Chargers		8	152	19.0	30	0	5	4	47	9.4	12	0	360
NFL To	tals		89	2,039	22.9	101t	1	84	60	770	9.2	42	0	3,778
POSTS	EASON			— Re	eceiving	_			-	- Rusł	ning —			— Scrimmage —
Year	Team GP	GS	No.	Yds	Avg.	Lg	TD	Att	Yds		lvg.	Lg	TD	Yards
2018	Houston1	0	0	0	_	_	0	0	0		_	_	0	0
2019	Houston2	1	2	22	11.0	17	0	0	0		_	_	0	22
2020	Chicago	0	3	17	5.7	8	0	1	3		3.0	3	0	20
Postsea	ason Totals4	1	5	39	7.8	17	0	1	3	3	3.0	3	0	42
DOSTS	EASON			– Kick	off Retur	ns —			_ 0	unt D	eturns	_		- All-Purpose -
Year	Team		No.	- Kick	Avg.	Lg	TD	No.	FC	Yds	Avg.	_ Lg	TD	Yards
2018	Houston			26	26.0	26	0	0	2	0			0	26
2019	Houston			60	20.0	26	Ö	2	2	22	11.0	11	Ö	82
2020	Chicago			0	_	_	Ö	Ō	3	0	_	_	Ö	0
NFL To	tals			86	21.5	26	0	2	7	22	11.0	11	0	108



WILL CLAPP ≠ 76

CENTER/GUARD | LOUISIANA STATE 6-5 | 311 lbs | NEW ORLEANS, LA. FREE AGENT — 2022 EXPERIENCE: 5TH NFL SEASON 1ST YEAR WITH CHARGERS

2022: Appeared in the first three games of the season, making his first start for the Chagers at C in Week 3 against the Jaguars... Contributed on special teams, primarily the field goal protection unit, in his first game with the Chargers, the club's season-opening win...vs. Las Vegas (Sept. 11): Appeared in five special teams snaps on the field goal protection unit...at Kansas City (Sept. 15): Appeared in 43 offensive snaps after C Corey Linsley left the game due to injury...Protected QB Justin Herbert to two touchdown drives in the second half...Contributed to four special teams snaps...vs. Jacksonville (Sept. 25): Started at C and and blocked for Herbert to help him surpass 900-career completions and 10,000-career passing yards...at Houston (Oct. 2): Played in six special teams snaps, primarily playing on the field goal protection unit.

Year	Team GP	GS
2018	New Orleans3	1
2019	New Orleans	3
2020	New Orleans8	C
2021	New Orleans	3
2022	Los Angeles Chargers4	•
	tals	8
POSTS	SEASON	
W	Team GP	GS
Year		
2020	New Orleans	C



CHRISTIAN COVINGTON * 95

DEFENSIVE LINE | RICE 6-2 | 300 lbs | VANOUVER, B.C., CANADA FREE AGENT — 2021 EXPERIENCE: 8TH NFL SEASON 2ND YEAR WITH CHARGERS

2022: Made season debut in Week 4 at Houston...Elevated to the active roster prior to Week 2 and was listed as inactive (healthy scratch) for the following two games...**at Houston (Oct. 2):** Made season debut, contributing two tackles in run support.

	20	22, L	.05	Al	NGEL	ES	CH	AR	G	ER	5			
Date Opp.	Res.	Games P/S	Tot	So	Tackles As Sk	Yd	TFL				tions			bles FR
09/11 LV 09/15 at KC 09/25 Jax 10/02 at Hou 10/09 at Cle	L L W	0/0 0/0 0/0 1/0	2	=	ctice Squ - Inactive - Inactive 2 0.0	-	0	0	0	_	0	0	0	0
10/09 at Cle 10/17 Den 10/23 Sea 11/6 at Atl 11/13 at SF														
11/20 KC 11/27 at Ari 12/04 at LV 12/11 Mia														
12/18 Ten 12/26 at Ind 01/01 LAR 01/07 at Den														
'22 TOTALS	2-2	1/0	2	0	2 0.0	0	0	0	0	-	0	0	0	0

			еш	DICTIA	M CO	VINGTI	OM MI	T QT	TOITA	ire							
				Tackles		VINUI	JN NI	LJII		– Inter	conti	one –	_		umble	ne —	
Year	Team GP	GS	_ Total	Solo	– Asst	Sacks	Yds	TFL	⊢ No.	- inter Yds	cepu Lg	TD	- PD	∟ FE	umbi FR	yds	ST Tackles
2015	Houston15	0	8	5	3	2.0	24	4	0	0		0	0	0	0	0	0
2016	Houston16	5	26	16	10	1.0	2	2	0	0	_	0	1	0	0	0	0
2017	Houston7	2	16	10	6	1.0	12	1	0	0	_	0	0	1	0	0	0
2018	Houston12	2	15	8	7	3.5	21	4	0	0	_	0	0	0	0	0	0
2019	Dallas16	6	28	20	8	1.0	4	4	0	0	_	0	1	0	0	0	0
2020	Cincinnati	14	39	14	25	0.0	0	0	0	0	_	0	0	0	0	0	0
2021	Los Angeles Chargers16	3	52	30	22	1.0	6	3	0	0	_	0	0	1	0	0	0
2022	Los Angeles Chargers1	0	2	0	2	0	0	0	0	0	_	0	0	0	0	0	0
NFL To	tals99	32	187	103	83	9.5	69	18	0	0	_	0	2	2	0	0	0
POSTS	SEASON		_	Fackles	_				-	– Inter	cepti	ons -		-F	umble	es —	
Year	Team GP	GS	Total	Solo	Asst	Sacks	Yds	TFL	No.	Yds	Lg	TD	PD	FF	FR	Yds	ST Tackles
2015	Houston1	0	2	0	2	0.0	0	0	0	0	_	0	0	0	0	0	0
2016	Houston2	0	2	1	1	0.0	0	0	0	0	_	0	0	0	0	0	0
2018	Houston1	0	0	0	0	0.0	0	0	0	0	_	0	0	0	0	0	0
Postsea	ason Totals4	0	4	1	3	0.0	0	0	0	0	_	0	0	0	0	0	0



CHASE DANIEL * 4

GUARTERBACK | MISSOURI6-0 | 229 lbs | SOUTHLAKE, TEXAS
FREE AGENT — 2021
EXPERIENCE: 13TH NFL SEASON
2ND YEAR WITH CHARGERS

2022: Made season debut in Week 2 at Kansas City, appearing on one snap following an injury to QB Justin Herbert...Active, did not play, in the season-opening win over the Raiders, as well as Weeks 3-4...at Kansas City (Sept. 15): Saw action on one snap, handing off to RB Sony Michel on a four-yard gain, in the fourth quarter... vs. Jacksonville (Sept. 25): Active, did not play.

	20)22, L	OS	ANG	ELE	S CH	AR	GER	2S		
Date Opp.	Res.	Games P/S	Att	Cmp	Pct.	Pas Yards	sing TD	Int	Lg	Sk	Rating
09/11 LV 09/15 at KC 09/29 Jax 10/02 at Hou 10/09 at Cle 10/17 Den 11/06 at Atl 11/13 at SF 11/20 KC 11/27 at Ari 12/04 at LV 12/11 Mia 12/18 Ten 10/01/01 LAR	W L L W	0/0 1/0 0/0 0/0	0	0	0.0	– Did No O – Did No – Did No	0 ot Pla	0 y –	-	0	-
01/07 at Den '22 TOTALS	2-2	1/0	0	0	0.0	0	0	0	-	0	

				CHA	SE DA	NIEL N	IFL ST	TATIS	TICS	5								
							— Pas	sing –	•						— Ru	shing	_	
Year	Team GP	GS	Att	Cmp	Pct.	Yards	Y/A	TD	Int	Lg	Sk			Att		Avg.		TD
2010	New Orleans	0	3	2	66.7	16	5.3	0	0	9	1	10	79.9	2	16	8.0	16	0
2011	New Orleans	0	5	4	80.0	29	5.8	0	0	14	0	0	90.8	3	-3	-1.0	-1	0
2012	New Orleans	0	1	1	100.0	10	10.0	0	0	10	0	0	108.3	3	17	5.7	19	0
2013	Kansas City 5	1	38	25	65.8	248	6.5	1	1	48	2	11	81.9	14	52	3.7	29	0
2014	Kansas City3	1	28	16	57.1	157	5.6	0	0	30	4	17	73.1	4	15	3.8	9	0
2015	Kansas City2	0	2	2	100.0	4	2.0	0	0	6	0	0	79.2	2	-2	-1.0	-1	0
2016	Philadelphia 1	0	1	1	100.0	16	16.0	0	0	16	0	0	118.8	0	0	_	_	0
2017	New Orleans 1	0	0	0	_	0	_	0	0	0	0	0	_	3	-2	-0.7	0	0
2018	Chicago	2	76	53	69.7	515	6.8	3	2	46	9	40	90.6	13	3	0.2	4	0
2019	Chicago	1	64	45	70.3	435	6.8	3	2	37	7	48	91.6	6	6	1.0	4	0
2020	Detroit 4	0	43	29	67.4	264	6.1	1	2	28	3	29	72.2	2	16	8.0	11	0
2021	Los Angeles Chargers1	0	0	0	_	0	_	0	0	0	0	0	_	0	0	_	_	0
2022	Los Angeles Chargers1	Ö	Ŏ	Ö	_	Ö	_	Ö	Ö	Ö	Ö	Ö	_	Ŏ	Ō	_	_	Ö
	tals	5	261	178	68.2	1,694	6.5	8	7	48	26	155	85.0	52	118	2.3	29	0
						,												
POSTS	SEASON						— Pas	sing –							— Ru	shing	—	
Year	Team GP	GS	Att	Cmp	Pct.	Yards	Y/A	TĎ	Int	Lg	Sk	Lost	Rating	Att	Yds	Avg.	Lg	TD
2010	New Orleans 1	0	0	0	_	0		0	0	Ō	0	0	_	0	0	_		0
2011	New Orleans 2	0	0	0	_	0	_	0	0	0	0	0	_	0	0	_	_	0
2015	Kansas City1	0	0	0	_	0	_	0	Ó	Ó	0	0	_	2	-2	-1.0	-1	0
	son Totals	0	0	0	_	0	_	0	0	0	0	0	_	2	-2	-1.0	-1	0



MICHAEL DAVIS * 43

CORNERBACK | BRIGHAM YOUNG 6-2 | 196 lbs | GLENDALE, CALIF. FREE AGENT — 2017 EXPERIENCE: 6TH NFL SEASON 6TH YEAR WITH CHARGERS

2022: Through four games, has collected 13 tackles (11 solo)... Set a single-game career-high with 10 tackles (eight solo) in Week 3 against the Jaguars...Totaled three solo stops in the season-opening win against the Raiders...vs. Las Vegas (Sept. 11): Started at CB and notched three solo stops in the winning effort... Helped anchor the defense in the Week 1 victory of the division-rival Raiders as the unit toaled six sacks and three takeaways... at Kansas City (Sept. 15): Saw action on a team-high 26 special teams snaps...vs. Jacksonville (Sept. 25): Set a single-game career-high with 10 tackles (eight solo) in coverage...at Houston (Oct. 2): Contributed on special teams.

	20	22, L	OS	A	NG	EL	ES	CH	AR	G	ER	5			
Date Opp.	Res.	Games P/S	Tot	So		ckles Sk	Yd	TFL	No.		rcept	tions TD		Fum	bles FR
09/15 at KC 09/25 Jax 10/02 at Hou 10/09 at Cle 10/17 Den 10/23 Sea 11/6 at Atl 11/13 at SF 11/20 KC 11/27 at Ari 12/04 at LV 12/11 Mia 12/18 Ten 12/26 at Ind 01/01 LAR	W L L W	1/1 1/0 1/1 1/0	3 0 10 0	3 0 8 0	0 0 2 0	0.0 0.0 0.0 0.0	0 0 0 0	0 0 0	0 0 0	0 0 0 0		0000	0 0 0 0	0 0 0 0	0 0 0
'22 TOTALS	2-2	4/2	13	11	2	0	0	0	0	0	-	0	0	0	0

				MICH	IAFI	DAVIS	MEL	STATI	STIC	2							
				MITOI	INLL	DUALO	MI L	UIMII	0110	U							
			-1	Tackles	_					Inter	rcepti	ons -	-	— F	umble	es —	
Year	Team GP	GS	Total	Solo	Asst	Sacks	Yds	TFL	No.	Yds	Lg	TD	PD	FF	FR	Yds	ST Tackles
2017	Los Angeles Chargers15	0	4	3	1	0.0	0	0	0	0		0	1	0	0	0	14
2018	Los Angeles Chargers16	9	44	35	9	0.0	0	0	0	0	_	0	8	1	0	0	6
2019	Los Angeles Chargers12	12	39	31	8	0.0	0	0	2	15	15	0	9	0	0	0	0
2020	Los Angeles Chargers16	14	63	48	15	0.0	0	2	3	86	78t	1	14	0	0	0	1
2021	Los Angeles Chargers14	14	54	42	12	0.0	0	1	1	0	0	0	12	0	2	0	0
2022	Los Angeles Chargers4	2	13	11	2	0	0	0	0	0	_	0	0	0	0	0	0
NFL To	tals77	51	217	170	47	0.0	0	3	6	101	78t	1	44	1	2	0	21
POS ₁	rseason		-1	Tackles	_					Inter	rcepti	ons -	-	— F	umble	es —	
Year	Team GP	GS	Total	Solo	Asst	Sacks	Yds	TFL	No.	Yds	Ĺġ	TD	PD	FF	FR	Yds	ST Tackles
2018	Los Angeles Chargers2	2	7	5	2	0.0	0	0	0	0		0	2	0	0	0	0
Dostse	ason Totals	2	7	5	2	0.0	0	0	0	0		0	2	0	0	0	0



AUSTIN EKELER * 30

RUNNING BACK | WESTERN STATE COLORADO 5-10 | 200 lbs | EATON, COLO. FREE AGENT — 2017 EXPERIENCE: 6TH NFL SEASON 6TH YEAR WITH CHARGERS

2022: Through the first four games, leads the Chargers in both rushing yards and rush attempts, as well as receptions... On the season, has 45 rushes for 140 yards (3.1 avg.) and two touchdowns, with 27 receptions for 188 yards (7.0 avg.) and one touchdown receiving, totaling 328 yards and three touchdowns from scrimmage...Over the last two seasons, leads the NFL with 23 scrimmage scores...His 27 catches rank third in the AFC...Found the end zone on three occassions in the Week 4 win over Houston. marking his fourth-career three-plus TD outing, which ties for second-most across the NFL since 2019 and are second-most by any player in Chargers history...Reached 25 career receiving touchdows in the win over Houston, becoming the youngest running back in the common draft era to reach the mark (27 years, 138 days)...Has moved the chains on 16 occasions...vs. Las **Vegas (Sept. 11):** Led the rushing attack in the win over Las Vegas with 14 carries for 36 yards (2.6 avg.), adding a team-high four receptions out of the backfield for 36 yards (9.0 avg.) through the air...Of his four receptions, three went for first downs...at Kansas City (Sept. 15): Accounted for a team-best nine catches, totaling 55 yards receiving, as well as 39 yards on 14 rushing attempts (2.8 avg.) to secure 94 scrimmage yards...vs. Jacksonville (Sept. 25): Led the offense with eight catches for 48 yards (6.0 avg.)... On his second reception of the game, helped QB Justin Herbert reach his 900th career completion in his 35th career game, doing so faster than any passer in league history...at Houston (Oct. 2): Rushed 13 times for 60 yards (4.6 avg.) and two touchdowns,

	20	22, L	.05	AN	GEI	LES	C	HAI	RGE	RS			
Date Opp.	Res.	Games P/S	Att		shing Avg.	Lg	TD	No.	Red Yds	eiving Avg.	Lg	TD	Scrim Yds
09/11 LV	W	1/1	14	36	2.6	8	0	4	36	9.0	13	0	72
09/15 at KC	L	1/1	14	39	2.8	8	0	9	55	6.1	21	0	94
09/25 Jax	L	1/1	4	5	1.3	3	0	8	48	6.0	12	0	53
10/02 at Hou	W	1/1	13	60	4.6	20t	2	6	49	8.2	21	1	109
10/09 at Cle													
10/17 Den													
10/23 Sea													
11/06 at Atl													
11/13 at SF 11/20 KC													
11/20 KC 11/27 at Ari													
12/04 at LV													
12/04 at LV 12/11 Mia													
12/18 Ten													
12/16 at Ind													
01/01 LAR													
01/07 at Den													
'22 TOTALS	2-2	4/4	45	140	3.1	20t	2	27	188	7.0	21	1	328

adding 49 yards receiving on six catches with a touchdown to total 109 yards from scrimmage, helping the unit net a season-high 419 yards of total offense...Found the end zone three times in the final three quarters, registering his fourth-career three-plus-TD performance...Took scrimmage TD total since the start of last season to 23, the most by any player in the NFL... Reached 25 career receiving touchdows in the win over Houston, becoming the youngest running back in the common draft era to reach the mark (27 years, 138 days).

			A	USTIN	EKELEF	RNFL	STATI	STICS					
					Rushing -	-				Receiving ·	_		— Scrimmage —
Year	Team GP	GS	Att	Yds	Avg.	Lg	TD	No.	Yds	Avg.	Lg	TD	Yards
2017	Los Angeles Chargers16	0	47	260	5.5	35t	2	27	279	10.3	38	3	539
2018	Los Angeles Chargers14	3	106	554	5.2	41	3	39	404	10.4	44t	3	958
2019	Los Angeles Chargers16	8	132	557	4.2	35	3	92	993	10.8	84t	8	1,550
2020	Los Angeles Chargers10	10	116	530	4.6	27	1	54	403	7.5	28	2	933
2021	Los Angeles Chargers16	16	206	911	4.4	28	12	70	647	9.2	40	8	1,558
2022	Los Angeles Chargers 4	4	45	140	3.1	20t	2	27	188	7.0	21	1	328
NFL To	tals	41	652	2,952	4.5	41	23	309	2,914	9.4	84t	25	5,866
W	=		NI -		off Retur			N		int Return	-		- All-Purpose -
Year	Team		No.	Yds	Avg.	Lg	<u>TD</u>	No.		<u>Yds Avg.</u>	Lg	<u>TD</u>	Yards
2017	Los Angeles Chargers		5	85	17.0	22	0	0	0	0 –	_	0	624
2018	Los Angeles Chargers		0	0	_	_	0	0	0	0 –	_	0	958
2019	Los Angeles Chargers		0	0	_	_	0	0	0	0 -	_	0	1,550
2020	Los Angeles Chargers		0	0	_	_	0	0	0	0 -	_	0	933
2021	Los Angeles Chargers		0	0	_	_	0	0	0	0 -	_	0	1,558
2022	Los Angeles Chargers		0	0			0	0	0	0 –		0	219
NFL To	tals	•••••	5	85	17.0	22	0	0	0	0 –	_	0	5,842
POSTS	SEASON			— Re	eceiving	_			_	Rushing -			– Scrimmage –
Year	Team GP	GS	No.	Yds	Avg.	Lg	TD	Att	Yds	Avg.	Lg	TD	Yards
2018	Los Angeles Chargers2	0	11	29	2.6	7	0	7	33	4.7	9	0	62
	ason Totals	0	11	29	2.6	7	0		33	4.7	9	0	62



GERALD EVERETT ≠ 7

TIGHT END | SOUTH ALABAMA 6-3 | 240 lbs | ATLANTA, GA. UDA (SEA) — 2022 EXPERIENCE: 6TH NFL SEASON 1ST YEAR WITH CHARGERS

2022: In his four games as a member of the Chargers, caught 16 passes for 211 yards (13.2 avg.) with a long of 26 yards and two touchdown...His 211 receiving yards rank sixth by a tight end in the NFL this season, and the most through the first fourth games of a season in his career...vs. Las Vegas (Sept. 11): Opened the season with three receptions for 54 yards (18.0 avg.) and a touchdown... On the opening drive, with the Chargers facing a third-and-eight, hauled in a pass across the middle to secure a first down and propel the offense's opening drive to an eventual score...On the offense's first possession of the second half, caught a contested attempt in coverage inside of the Raiders' five-yard line, pushing his way into the end zone for his first touchdown as a member of the Chargers and the 13th of his career...at Kansas City (Sept. 15): Started at TE and tallied 71 receiving yards on six receptions (11.8 avg.) with a long of 26 yards...His six receptions were tied for the fourth-most in a single game in his career...vs. Jacksonville (Sept. 25): Started at TE and hauled in two catches for 25 yards (12.5) avg.)...at Houston (Oct. 2): Started at TE and caught five passes for 61 yards (12.2 avg) and one touchdown...helped the offense

		20	22, L	.05	AN	GEL	E\$	C	HAF	RGE	RS			
	Opp.	Res.	Games P/S	No.	Yds	eiving Avg.	Lg	TD	Att	Yds	shing Avg.	Lg		Scrim Yds
09/11 09/15 at	KC LV	W	1/1 1/1	3	54 71	18.0 11.8	25 26	1	0	0	Ξ	Ξ	0	54 71
	Jax	ī	1/1	6 2 5	25	12.5	14	ŏ	ŏ	0	_	_	ő	25
10/02 at	Hou	W	1/1	5	61	12.2	18t	1	0	Ō	_	_	Ō	61
10/09 at	Cle													
	Den													
10/23														
11/06 at 1 11/13 at 1														
	KC													
11/27 at														
12/04 at														
	Mia													
	Ten													
12/26 at														
01/01 01/07 at	LAR													
122 TOTAL		2-2	4/4	16	211	13.2	26	2	0	0	_	-	0	211

take advantage of an early takeaway by the defense by catching a 18-yard touchdown pass from QB Justin Herbert.

			GI	ERALD I	EVERET	T NFL	STAT	ISTICS					
				— Re	eceiving	_			— R	Rushing –			— Scrimmage —
Year	Team GP	GS	No.	Yds	Avg.	Lg	TD	Att	Yds	Avg.	Lg	TD	Yards
2017	Los Angeles Rams16	2	16	244	15.3	69	2	1	13	13.0	13	0	257
2018	Los Angeles Rams16	0	33	320	9.7	40t	3	2	16	8.0	12	0	336
2019	Los Angeles Rams13	2	37	408	11.0	33	2	1	0	0.0	0	0	408
2020	Los Angeles Rams16	7	41	417	10.2	40	1	1	2	2.0	2t	1	419
2021	Seattle	12	48	478	10.0	41	4	3	20	6.7	13	0	498
2022	Los Angeles Chargers3	3	11	150	13.6	26	1	0	0	_	_	0	150
	tals	26	186	2,017	10.8	69	13	8	51	6.4	13	1	2,068
POSTS	SEASON			— Re	eceiving	_			— R	Rushing –			– Scrimmage –
Year	Team GP	GS	No.	Yds	Avg.	Lg	TD	Att	Yds	Avg.	Lg	TD	Yards
2017	Los Angeles Rams1	0	1	4	4.0	4	0	0	0			0	4
2018	Los Angeles Rams3	1	2	50	25.0	39	0	0	0	_	_	0	50
2020	Los Angeles Rams2	1	0	0	_	_	0	0	0	_	_	0	0
Postsea	ason Totals	2	3	54	18.0	39	0	0	0	_	_	0	54



BREIDEN FEHOKO * 96

DEFENSIVE LINE | LOUISIANA STATE 6-3 | 300 lbs | HONOLULU, HAWAII FREE AGENT — 2020 EXPERIENCE: 2ND NFL SEASON 3RD YEAR WITH CHARGERS

2022: Inactive (healthy scratch) in the season-opening win.

	20)22, L	OS /	ANG	ELES	S CH	AF	RGI	R	5			
Date Op	p. Res.	Games P/S	Tot S	Tac o As	kies Sk Y	d TFL	No.	Inte				Fum	bles FR
09/11 LV		0/0		— Inac	tive -								
09/15 at KC		0/0	_	Practice	Squad	_							
09/25 Jax		0/0			Squad								
10/02 at Ho		0/0			Squad								
10/09 at Cle		.,											
10/17 De													
10/23 Sea	a												
11/6 at Atl													
11/13 at SF													
11/20 KC													
11/27 at Ari													
12/04 at LV													
12/11 Mia	3												
12/18 Ter													
12/26 at Ind													
01/01 LA													
01/07 at De													
'22 TOTALS	2-2	0/0	0	0 0	0 (0	0	0	-	0	0	0	0

				BREID	EN F	EHOKO	NFL	STAT	ISTIC	S							
	— Tackles — — Interceptions — — Fumbles —																
Year	Team GP	GS	Total	Solo	Asst	Sacks	Yds	TFL	No.	Yds	Ľg	TD	PD	FF	FR	Yds	ST Tackles
2020	Los Angeles Chargers2	0	0	0	0	0.0	0	0	0	0	_	0	0	0	0	0	0
2021	Los Angeles Chargers8	1	13	5	8	0.0	0	0	0	0	_	0	0	0	0	0	0
2022	Los Angeles Chargers 0	0	0	0	0	0.0	0	0	0	0	_	0	0	0	0	0	0
NFL To	tals	1	13	5	8	0.0	0	0	0	0	_	0	0	0	0	0	0



MATT FEILER ≠ 71

GUARD | BLOOMSBURG (PA.) 6-6 | 330 lbs | STRASBURG, PA. UFA (PIT) — 2021 EXPERIENCE: 6TH NFL SEASON 2ND YEAR WITH CHARGERS

2022: Started four games at LG to open the season...Opened the season by anchoring an offensive front that did not allow a sack in the season-opening win against the Raiders...vs. Las Vegas (Sept. 11): Started at LG and helped the offensive line to not surrender a sack on the day...Kept QB Justin Herbert upright as the signal-caller produced the fourth-best passer-rating (129.4) by a Chargers QB in a season opener in franchise history...Protected Herbert as he collected his 80th career total touchdown, doing so in his 33rd career game, the second-fastest by any player in league annals...at Kansas City (Sept. 15): Started at LG...Protected QB Justin Herbert as he threw for 334 yards and three touchdowns, extending his passing touchdown streak to 23 games, which is the second-longest active streak in the NFL and tied for the thirdlongest in Chargers history...vs. Jacksonville (Sept. 25): Started at LG and and blocked for Herbert to help him surpass 900-career completions and 10,000-career passing yards...at Houston (Oct. 2): Started at LG and helped block RB Austin Ekeler en route to his fourth-career three-touchdown game...Protected QB Justin Herbert to help him achieve his 19th-career 300+-passing yard

	MATT FEILER NFL GAMES	
Year	Team GP	GS
2016	Pittsburgh	0
2017	Pittsburgh5	1
2018	Pittsburgh	10
2019	Pittsburgh	16
2020	Pittsburgh	13
2021	Los Angeles Chargers16	16
2022	Los Angeles Chargers4	4
NFL To	tals65	58
POSTS	SEASON	
Year	Team GP	GS
2020	Pittsburgh	1
Postse	ason Totals	1

game, which are tied with QB Andrew Luck for most such games through three seasons in NFL history...helped the offense collect 27 points in the first half, which were the most by the Chargers in the first half since 2018.



MORGAN FOX > 56

DEFENSIVE LINEMAN | COLORADO STATE-PUEBLO 6-3 | 275 lbs | FOUNTAIN, COLO. FREE AGENT — 2022 EXPERIENCE: 6TH NFL SEASON 1ST YEAR WITH CHARGERS

2022: Through four games, has totaled five tackles (two solo) and 1.5 sacks...In his first game as a member of the Chargers, partnered with OLB Joey Bosa to secure a fourth-quarter sack of Raiders QB Derek Carr in the season-opening win against the Raiders...Collected a QB hit on fourth down of the opening drive in Week 3, forcing a failed fourth-down conversion attempt... Dropped Texans QB Davis Mills for a loss of 10 yards on thirdand-21 in the first quarter of Los Angeles' Week 4 road win...vs. Las Vegas (Sept. 11): Secured half of a sack of QB Derek Carr in the fourth quarter to help secure the late victory for the Bolts in his first game with the club...Finished the outing with two tackles...at Kansas City (Sept. 15): Supplied two tackles (one solo) in run support...vs. Jacksonville (Sept. 25): Started at DL... On fourth-and-five on the game's opening drive, registered a QB hit on Trevor Lawrence to help force the incompletion and failed fourth-down attempt of the Jaguars...at Houston (Oct. 2): Tallied one sack in the road win...Dropped QB Davis Mills for a loss of 10 yards on third-and-21, forcing an ensuing Texans punt...Finished the game with one solo stop.

	20	22, L	OS	A	NG	EL	ES	CH	AR	GI	ER	5			
Date Opp.	Res.	Games P/S	Tot	So	Ta As	ckles Sk	Yd	TFL	No.			tions TD	PD	Fum	bles FR
09/11 LV 09/15 at KC 09/25 Jax 10/02 at Hou 10/09 at Cle 10/17 Den 10/23 Sea 11/6 at Atl 11/13 at SF 11/20 KC 11/27 at Ari 12/04 at LV 12/11 Mia 12/18 Ten 12/26 at Ind 01/01 LAR	W L L W	1/0 1/0 1/1 1/1 1/0	2 2 0 1	0 1 0 1	2 1 0 0	0.5 0.0 0.0 1.0	2.5 0 0 10	0 0 0 1	0 0 0 0	0 0 0 0	-	0 0 0 0	0 0 0	0 0 0 0	0 0 0
'22 TOTALS	2-2	4/1	5	2	3	1.5	12.5	1	0	0	-	0	0	0	0

				MOR	GAN	FOX NI	FL ST	ATIST	rics								
			_			. 071 111											
			-	Fackles	_				-	– Inter	'cepti	ons -	-	— F	umbl	es —	
Year	Team GP	GS	Total	Solo	Asst	Sacks	Yds	TFL	No.	Yds	Lg	TD	PD	FF	FR	Yds	ST Tackles
2016	Los Angeles Rams4	0	5	3	2	0.0	0	1	0	0	_	0	0	1	1	0	0
2017	Los Angeles Rams16	1	19	14	5	2.5	0	2	0	0	_	0	0	1	1	0	0
2019	Los Angeles Rams16	3	18	12	6	2.0	9	3	0	0	_	0	0	0	0	0	0
2020	Los Angeles Rams16	2	27	21	6	6.0	56	8	0	0	_	0	2	1	1	0	0
2021	Carolina	9	34	16	18	1.5	8	2	0	0	_	0	0	1	1	3	0
2022	Los Angeles Chargers4	1	5	2	3	1.5	12.5	1	0	Ó	_	0	0	0	0	0	0
NFL To	tals73	16	108	68	40	13.5	99.0	17	0	0	-	0	2	4	4	3	0
POSTS	SEASON		-1	Fackles	_				-	– Inter	cepti	ons -	-	– F	umbl	es —	
Year	Team GP	GS	Total	Solo	Asst	Sacks	Yds	TFL	No.	Yds	Lg	TD	PD	FF	FR	Yds	ST Tackles
2017	Los Angeles Rams1	0	5	4	1	0.5	1.5	0	0	0	_	0	0	0	0	0	0
2020	Los Angeles Rams2	1	3	3	0	1.0	6	2	0	0	_	0	0	0	0	0	0
Postsea	ason Totals3	1	8	7	1	1.5	7.5	2	0	0		0	0	0	0	0	0



ALOHI GILMAN + 32

SAFETY | NOTRE DAME
5-10 | 201 lbs | LAIE, HAWAII
DRAFT 6 — 2020
EXPERIENCE: 2ND NFL SEASON
2ND YEAR WITH CHARGERS

2022: Through four games, has totaled three tackles (two solo) defensively...Helped the defense total three takeaways and six sacks in the season-opening win...Contributes on special teams... vs. Las Vegas (Sept. 11): Logged one solo tackle in pass coverage in the victory...Also contributed on special teams...vs. Jacksonville (Sept. 25): Contributed on defense and on special teams...at Houston (Oct. 2): Provided one tackle in pass coverage, stopping RB Rex Burkhead short of the line-to-gain on third down.

	20)22, L	.05	A	NG	EL	ES	CH	AR	RGI	ER	S			
Date O	pp. Res.	Games P/S	Tot	So		ckles Sk	Yd	TFL	No.	Inte Yd	rcep Lg	tions	PD	Fum	bles FR
09/15 at K0 09/25 Ja 009/25 Ja 10/02 at H-10/09 at C1 10/17 D-10/23 Sa 11/6 at Ai 11/20 K0 11/27 at Ai 11/27 at Ai 11/27 at Ai 12/18 M 12/18 M 12/18 at In 12/26 at In 10/19/26 at In 10/19/2	/ W C L ax L ou W le en ea tt = C ri / ia	1/0 1/0 1/0 1/0 1/0	1 1 0 1	1 1 0 0	0 0 0 1	0.0 0.0 0.0 0.0	0 0 0 0	0 0 0 0	0 0 0 0	0 0 0	= = =	0 0 0	0 0 0 0	0 0 0 0	0 0 0 0
01/07 at De '22 TOTALS	en 2-2	4/0	3	2	1	0.0	0	0	0	0	-	0	0	0	0

				ALO	HI GIL	MAN I	NFL S	TATIS	STICS								
			-1	Fackles	_				-	- Inter	cepti	ons –	-	— F	umble	es —	
Year	Team GP	GS	Total	Solo	Asst	Sacks	Yds	TFL	No.	Yds	Ĺg	TD	PD	FF	FR	Yds	ST Tackles
2020	Los Angeles Chargers15	1	3	1	2	0.0	0	0	0	0	_	0	0	0	0	0	4
2021	Los Angeles Chargers 11	3	36	26	10	0.0	0	0	1	0	_	0	1	0	0	0	6
2022	Los Angeles Chargers4	0	3	2	1	0.0	0	0	0	0	_	0	0	0	0	0	0
NFL To	tals	4	42	29	13	0.0	0	0	1	0	_	0	1	0	0	0	10




JALEN GUYTON ≠ 15

WIDE RECEIVER | NORTH TEXAS 6-1 | 212 lbs | ALLEN, TEXAS FREE AGENT — 2019 EXPERIENCE: 3RD NFL SEASON 4TH YEAR WITH CHARGERS

2022: Placed on Reserve/Injured (knee) following Week 3... Caught two passes for 64 yards (32.0 avg.), including a 54-yard grab on a third-and-15 in the third quarter, in Week 3 against Jacksonvill...Departed the game after sustaining a knee injury... Through the first two games, contributed both on offense and on speical teams...**vs. Jacksonville (Sept. 25):** Tallied 64 yards on two receptions (32.0 avg.) in the game, gaining most of the yardage on a 54-yard grab on third-and-15 in the third quarter, prior to exiting the game due to injury.

Date Opp. Res. P/S No. Yds Avg. Lg TD Att Yds Avg. Lg TD Yds		20	22, L	.05	AN	GEL	ES	C	HAI	RGE	RS			
O9/11	OFFENSIVE STA	TISTIC	Games							Ru				Scrim
09/15 at KC L 1/0 0 0 0 0 0 0 0 0 64 10/02 at Hou W 0/0 - Reserve/Injured - 10/17 Den 10/17 Den 10/23 Sea 11/06 at Attl 11/13 at SF 11/20 KC 11/27 at Ari 12/04 at LV 12/11 Mia 12/18 Ten 12/26 at Ind 01/01 LAR 09/11 LV W 0 0 0 0 0 0 0 0 0 64 RETURN STATISTICS Return STATISTICS Opp. Res. Played No. Yds Avg. Lg TD Att Yds Avg. Lg TD Yds 09/15 at KC L 0 0 0 0 0 0 0 0 0 0 09/15 at KC L 0 0 0 0 0 0 0 0 0 0 09/25 Jax L 0 0 - Reserve/Injured - 0 0 0 0 0 10/02 at Hou W 0 - Reserve/Injured - 0 0 0 0 0 0 10/03 Sea 11/06 at Att 11/13 at SF 11/20 KC 11/27 at Ari 12/04 at LV 12/11 Mia 12/18 Ten 12/26 at Ind 01/01 LAR				No.	Yds	Avg.	Lg	TD	Att	Yds	Avg.	Lg	TD	Yds
Color	09/15 at KC 09/25 Jax 10/02 at Hou 10/09 at Cle 10/17 Den 10/23 Sea 11/06 at Atl 11/13 at SF 11/20 KC 11/27 at Ari 12/04 at LV 12/11 Mia 12/18 Ten 12/26 at Ind 01/01 LAR	Ĺ	1/0 1/0	0	0 64			0	0	Ō	-	=	Ō	0
Comparison Com		2-2	3/0	2	64	32.0	54	0	0	0	_	-	0	64
09/11 LV W 0 0 0 0 0 0 0 0 0 0 09/15 at KC L 0 0 0 0 0 0 0 0 0 0 0 0 09/25 Jax L 0 0 0 0 0 0 0 0 0 0 0 0 0 0/25 Jax L 0 0 0 0 0 0 0 0 0 0 0 0 0 0 0				No.				TD	A 44				TD	
09/15 at KC L 0 0 0 0 0 0 0 0 0 10/02 Jax L 0 0 0 0 0 0 0 0 0 0 10/02 at Hou W 0 - Reserve/Injured - 10/17 Den 10/23 Sea 11/06 at Att 11/13 at SF 11/20 KC 11/27 at Ari 12/04 at LV 12/11 Mia 12/18 Ten 12/26 at Ind 01/01 LAR 01/07 at Den						Avg.	Lg				Avg.	Ly		
	09/15 at KC 09/25 Jax 10/02 at Hou 10/09 at Cle 10/17 Den 10/23 Sea 11/06 at Atl 11/13 at SF 11/20 KC 11/27 at Ari 12/04 at LV 12/11 Mia 12/18 Ten 12/26 at Ind 01/01 LAR	L	0	ō	0	– – re/Inju	_ red -	Ō		0	Ξ	Ξ		
	'22 TOTALS	2-2	0	0	0	_	_	0	0	0	_	_	0	0

				JALEN	GUYTO	N NFL	STAT	STICS					
				— Re	eceiving	_			— R	ushing –			— Scrimmage —
Year	Team GP	GS	No.	Yds	Avg.	Lg	TD	Att	Yds	Avg.	Lg	TD	Yards
2019	Los Angeles Chargers3	0	0	0	_	_	0	0	0	_	_	0	0
2020	Los Angeles Chargers16	9	28	511	18.3	72t	3	2	0	0.0	4	0	511
2021	Los Angeles Chargers16	2	31	448	14.5	59t	3	7	34	4.9	21	0	482
2022	Los Angeles Chargers3	0	2	64	32.0	54	0	0	0	_	_	0	64
NFL To	tals	11	61	1,023	16.8	72t	6	9	34	3.8	21	0	1,057



KEMON HALL* 37

CORNERBACK | NORTH TEXAS
5-11 | 190 lbs | CALHOUN CITY, MISS.
DRAFT 2 — 2019
EXPERIENCE: 2ND NFL SEASON
3RD YEAR WITH CHARGERS

2022: Inactive (healthy scratch) in the season-opening win.

	20)22, L	OS	Al	NG	EL	ES	СН	AR	RGI	ER	S			
Date Opp.	Res		Tot	So	Tac As		Yd	TFL				tions		Fum	bles FR
09/11 LV	W	0/0		_	· Inac	tive -	-								
09/15 at KC	L	0/0	-	- Pra	actice	Squ	ad –								
09/25 Jax	L	0/0	-	- Pra	actice	Squ	ad –								
10/02 at Hou	W	0/0	-	- Pra	actice	Squ	ad –								
10/09 at Cle															
10/17 Den															
10/23 Sea															
11/6 at Atl															
11/13 at SF															
11/20 KC															
11/27 at Ari															
12/04 at LV															
12/11 Mia															
12/18 Ten															
12/26 at Ind															
01/01 LAR															
01/07 at Den															
'22 TOTALS	2-2	0/0	0	0	0	0	0	0	0	0	_	0	0	0	0

				KEM	ON H	ALL NE	FL ST	ATIST	ICS								
				Tackles	_				-	– Inter	cepti	ons -	-	— F	umble	es —	
Year	Team GP	GS	Total	Solo	Asst	Sacks	Yds	TFL	No.	Yds	Lg	TD	PD	FF	FR	Yds	ST Tackles
2021	Los Angeles Chargers16	0	1	1	0	0.0	0	0	0	0		0	0	0	0	0	7
2022	Los Angeles Chargers 0	0	0	0	0	0.0	0	0	0	0	_	0	0	0	0	0	0
NFL To	tals16	0	1	1	0	0.0	0	0	0	0	_	0	0	0	0	0	7



JOSH HARRIS * 47

LONG SNAPPER | AUBURN 6-1 | 224 lbs | CARROLLTON, GA. UFA (ATL) — 2022 EXPERIENCE: 11TH NFL SEASON 1ST YEAR WITH CHARGERS

2022: Has successfully supplied snaps in each of the team's first four games...In his first game as a member of the Chargers, provided reliable snaps to P JK Scott as Scott secured a league-high 48.0-yard net average on the day, the second-best singlegame mark (min. three punts) by a punter on Kickoff Weekend in franchise history.

	JOSH HARRIS NFL GAMES
Year	Team GP
2012	Atlanta
2013	Atlanta
2014	Atlanta
2015	Atlanta
2016	Atlanta
2017	Atlanta
2018	Atlanta
2019	Atlanta
2020	Atlanta
2021	Atlanta
2022	Los Angeles Chargers4
NFL To	tals
POSTS	EASON
Year	Team GP
2012	Atlanta
2016	Atlanta3
2017	Atlanta
NFL To	tals



JUSTIN HERBERT * 10

QUARTERBACK | OREGON6-6 | 236 lbs | EUGENE, ORE.
DRAFT 1a — 2020
EXPERIENCE: 3RD NFL SEASON
3RD YEAR WITH CHARGERS

2022: Through the first four weeks of the season, leads the NFL with 1,250 yards passing and ranks top-five in the NFL in passing touchdowns (9) and passer rating (102.2)...On the season, has completed 111-of-166 attempts (66.9 pct.), completing passes of 25-plus yards 11 times, which ties for the third-most among all NFL passers...Has thrown for a touchdown in 25-straight games, the third-longest stretch in franchise history, and has passed for 300plus yards in seven-consecutive road games, the second-longest streak in NFL history...In the Week 4 win over Houston, collected 19th career 300-yard passing outing, which ties for the most by any QB through their first three seasons in league annals...Since entering the league in 2020, has a league-best 29 completions of 40 plus yards and has connected with WR Mike Williams on 12 of those, registering the pair as the league's leader in completions of 40-plus yards among all NFL duos...Threw for three passing scores in each of the first two games, one of just three players in the league to do so through the first two weeks...Has registered 15 three-plus passing score games in his career, which ties Patrick Mahomes as the second-most by any player in their first three NFL seasons in league annals...Propelled the Chargers to the club's third-straight win on Kickoff Weekend behind a three-touchdown, zero-interception performance, registering the fourth-best passer-rating by a Chargers QB in a season opener in franchise history (129.4) in the Week 1 win...In the Week 3 outing against Jacksonville, reached 900 completions and surpassed 10,000 career passing yards in his 35th career outing, which ranked first and second, respectively, among all passers in NFL history...vs. Las Vegas (Sept. 11): Passed for 279 yards on 26-of-34 attempts with three touchdowns and zero interceptions to register a 129.4 passer rating, the fourth-best by any Chargers signal-caller on opening day in franchise history...Through the first three quarters, carried a 143.7 passer rating, which was the second-highest rate by a Chargers QB in any season opener since the merger...Led the Bolts on a 12-play drive to open the game, a series which was capped by a K Dustin Hopkins field goal to mark the second-straight season with an opening-drive score on the first possession of the season...In the second quarter, found WR Keenan Allen down the right sideline for 41 yards to place the Bolts at the Raiders' 11, a series which was capped by a one-yard passing score to rookie FB Zander Horvath...Before the half, turned the defense's takeaway into points by finding WR DeAndre Carter on a 23-yard touchdown down the seam to take a 10-3 lead into the intermission...Opened the second half, after a Raiders possession, with an 11 play, 73-yard touchdown drive that was punctuated by an 18-yard catch-and-run contested score by TE Gerald Everett...Finished the winning effort with a three-for-four mark of passing first downs on third down in the game, logging 41 yards and tossing a touchdown on third down in the outing...at Kansas City (Sept. 15): Threw for 334 yards on 33-of-48 attempts and his second-straight game with three touchdown passes...Tallied eighth career 300-yard, three-TD outing in Week 2 at Kansas City, tying Andrew Luck for the fourth-most by any QB within their first two NFL seasons, and

	20)22, L	.05	ANG	ELE	S CH	AR	GER	S		
Date O	pp. Res.	Games P/S	Att	Cmp	Pct.	Pa: Yards	ssing TD	Int	Lg	Sk	Rating
09/11 LV 09/15 at K0 09/25 Ja 10/02 at H 10/09 at Cl 10/03 Se 11/06 at Al 11/20 K0 11/27 at Al 11/20 at LV 12/18 Te 12/26 at In	C L ax L ou W le en ea tt = C ri /	1/1 1/1 1/1 1/1	34 48 45 39	26 33 25 27	76.5 68.8 55.6 69.2	279 334 297 340	3 3 1 2	0 1 1 0	42 39 54 50	0 2 1 1	129.4 100.5 74.0 113.2
	AR	4/4	166	111	66.9	1,250	9	2	54	4	102.2

15th three-plus passing score game which ties Patrick Mahomes as the second-most by any player in their first three NFL seasons in league annals...Helped the offense score on the opening drive for the second-straight week...Extended streak of consecutive games with a passing touchdown to 23 after connecting with FB Zander Horvath for a one-yard receiving score early in the second quarter...Took a 10-7 lead into halftime off of a 12-of-17 mark for 125 yards and one touchdown to register a 111.2 passer rating... Threw for 209 yards in the second half, his most in a game since Week 18 last season at Las Vegas, and two touchdowns...Brought the game within one score after connecting with WR DeAndre Carter for a 35-yard pass on fourth-and-one on the final offensive drive, capping the series with a five-yard passing touchdown to WR Joshua Palmer...vs. Jacksonville (Sept. 25): Threw for 297 yards and a touchdown on 25-of-45 passing (55.6 pct.) with an interception to register a 74.0 passer rating...Completed a 54-yard pass to WR Jalen Guyton on third-and-15 in the third quarter to register the pair's fifth completion of 50-plus yards between the two, which is tied for the second-most among all duos in the NFL over the last three seasons...With the Guyton 54-yard reception and 45-yard catch-and-run by WR Joshua Palmer in the fourth quarter, extended his league-leading mark of pass completions of 40-plus yards since the start of the 2020 season (28)...at Houston (Oct. 2): Threw for 340 yards and two touchdowns on 27-of-39 passing (69.2 pct.) to register a 113.2 passer rating...Collected 19th career 300-yard outing, the most by any player ever through the first three seasons of a career...Topped 300 passing yards for the seventh-straight time on the road, registering the second-longest streak in NFL history...Matched a season-high with 15 passing first downs...Took touchdown streak to 25-straight games, which is good for the third-best in team history and the second-longest active streak in the NFL...Connected with WR Mike Williams for a50-yard completion in the second quarter, logging the 12th of at least 40 yards between the two, good for the most between two players in the NFL over the last three seasons...Took career total to 29 completions of 40-plus yards, the most by any passer in the NFL since 2020.

JUSTIN HERBERT NFL STATISTICS - Passing - Y/A TD 7.3 31 7.5 38 7.5 9 7.4 78 — Rushing — Year Team GP 2020 Los Angeles Chargers .15 2021 Los Angeles Chargers .17 2022 Los Angeles Chargers .4 NFL Totals .36 595 672 166 **1,433** 218 214 21 **453** Yds Avg. Lg TD 234 4.3 31 5 302 4.8 36 3 4 0.4 7 0 540 4.2 36 8 **GS** 15 17 396 443 111 **Sk** 32 31 4 **Year** 2020 2021 **Rating** Pct. Yards 72t 72t 72t 54 **72t** Att 66.6 4,336 65.9 5,014 66.9 1,250 **66.3 10,600** 10 15 2 55 63 11 234 302 98.3 97.7 102.2 4 36 950 67 98.4 129 540



DUSTIN HOPKINS + 6

KICKER | FLORIDA STATE
6-2 | 193 lbs | AUSTIN, TEXAS
FREE AGENT — 2021
EXPERIENCE: 9TH NFL SEASON
2ND YEAR WITH CHARGERS

2022: Over the first four games, has connected on five-of-six field goal tries (83.3 pct.) with a long make of 47 yards and all 11 PATs... Leads the Chargers with 26 points scored...vs. Las Vegas (Sept. 11): Opened the season going one-for-two on field goal tries, while successfully converting all three extra point attempts...Connected on a 43-yard attempt to close out the opening drive of the game with a score, marking the first time since 2008 that the Chargers have scored on their opening possession of the season in consecutive seasons...vs. Kansas City (Sept. 15): Connected from 31 yards out on the offense's opening drive to take the early lead...Went three-for-three on extra points...vs. Jacksonville (Sept. 25): Connected on a 25-yard field goal to cap the offense's opening drive of the second-half...Added one extra point made in the second quarter...at Houston (Oct. 2): Connected on two second-quarter field goals (23, 37 yards) to help the Chargers register 20 points in the second quarter alone...Added four successful PATs to log a season-best 10 points scored.

			— Fi	eld Goals	_			-1	PAT —		— Total —
Year	Team GP	FG	FGA	Pct.	Lg	Blk	XP	XPA	Pct.	Block	Points
2015	Washington15	25	28	89.3	54	0	39	40	97.5	0	114
2016	Washington16	34	42	81.0	53	0	36	39	92.3	0	138
2017	Washington8	14	17	82.4	49	0	18	19	94.7	0	60
2018	Washington16	26	29	89.7	56	0	25	26	96.2	0	103
2019	Washington16	25	30	83.3	53	0	21	22	95.5	0	96
2020	Washington16	27	34	79.4	51	0	30	32	93.8	0	111
2021	Washington6	12	14	85.7	50	0	10	12	83.3	0	46
	Los Angeles Chargers11	18	20	90.0	50	0	30	32	93.8	0	84
2022	Los Angeles Chargers 4	5	6	83.3	43	0	11	11	100.0	0	26
NFL To	tals	186	220	84.5	56	0	220	233	94.4	0	778

		– 0)-19 Yar	'ds —	_	20-29 Ya	ards —	_	30-39 Ya	rds —		40-49 Ya	rds —	- 5	50+ Yards	s –
Year	Team	FG	FGA	Pct.	FG	FGA	Pct.	FG	FGA	Pct.	FG	FGA	Pct.	FG	FGA	Pct.
2015	Washington	0	0		7	7	100.0	9	9	100.0	7	8	87.5	2	4	50.0
2016	Washington	0	0	_	12	12	100.0	12	14	85.7	7	9	77.8	3	7	42.9
2017	Washington	1	1	100.0	7	7	100.0	2	2	100.0	4	5	80.0	0	2	0.0
2018	Washington	0	0	_	5	5	100.0	7	7	100.0	10	12	83.3	4	5	80.0
2019	Washington	0	0	_	7	8	87.5	8	9	88.9	8	10	80.0	2	3	66.7
2020	Washington	0	0	_	5	5	100.0	7	8	87.5	13	17	76.5	2	4	50.0
2021	Washington	0	0	_	3	3	100.0	2	2	100.0	6	7	85.7	1	2	50.0
	Los Angeles Chargers	1	1	100.0	5	5	100.0	4	4	100.0	7	7	100.0	1	3	33.3
2022	Los Angeles Chargers	0	0	_	2	2	100.0	2	2	100.0	1	2	50.0	0	0	_
NEL To	tals	2	2	100.0	53	54	98.1	53	57	93.0	63	77	21.2	15	30	50.0



ZANDER HORVATH * 45

FULLBACK | PURDUE 6-3 | 230 lbs | MISHAWAKA, IND. DRAFT 7b — 2022 EXPERIENCE: ROOKIE

2022: In his first two games in the NFL, caught a touchdown in each outing, both from one yard out, to become just the fourth seventh-round draft choice to catch two touchdowns within their first two career games...Co-leads the team with WR Mike Williams with two receiving touchdowns through the first three weeks...vs. Las Vegas (Sept. 11): Totaled two catches for six yards (3.0 avg.) with a long reception of five yards and a one-yard touchdown score in the second quarter...Capitalized on the defense's takeaway in the second quarter by ending the ensuing drive with a touchdown, helping the Bolts take a 10-3 lead into halftime...Also contributed on special teams...at Kansas City (Sept. 15): Hauled in his second receiving touchdown in as many weeks, scoring from one yard out to take an early 10-0 lead...Also contributed on special teams...vs. Jacksonville (Sept. 25): Contributed on offense and special teams, playing in 16 snaps, while adding a tackle in punt coverage...at Houston (Oct. 2): Contributed to 18 special teams snaps, adding eight snaps on offense.

	20	22, L	.05	AN	GEL	ES	C	HAI	RGE	RS			
Date Opp.	Res.	Games P/S	Att		shing Avg.	Lg	TD	No.	Red Yds	eiving Avg.		TD	Scrim Yds
09/15 at KC 09/25 Jax 10/02 at Hou 10/09 at Cle 10/17 Den 10/23 Sea 11/06 at Atl 11/13 at SF 11/20 KC 11/27 at Ari 12/04 at LV 12/11 Mia	W L L W	1/0 1/0 1/0 1/0 1/0	1 0 0 0	2 0 0 0	2.0	2	0 0 0 0	2 1 0 0	6 1 0 0	3.0 1.0 —	5 1 — —	1 1 0 0	8 1 0 0
12/18 Ten 12/26 at Ind 01/01 LAR 01/07 at Den *22 TOTALS	2-2	4/0	1	2	2.0	2	0	3	7	2.3	5	2	9

			ZA	NDER	HORVA	TH NF	L STA	TISTICS	3				
	— Rushing — — Receiving —										— Scrimmage —		
Year	Team GP	GS	Att	Yds	Avg.	Lg	TD	No.	Yds	Avg.	Lg	TD	Yards
2022	Los Angeles Chargers 4	0	1	2	2.0	2	0	3	7	2.3	5	2	9
NFL To	tals	0	1	2	2.0	2	0	3	7	2.3	5	2	9



J.C. JACKSON * 27

CORNERBACK | MARYLAND 6-1 | 198 lbs | IMMOKALEE, FLA. UFA (NE) — 2022 EXPERIENCE: 5TH NFL SEASON 1ST YEAR WITH CHARGERS

2022: Made Chargers debut in Week 2 at Kansas City...Inactive (ankle) in the season-opening win vs. Las Vegas and Week 3 vs. Jacksonville...vs. Las Vegas (Sept. 11): Inactive (ankle)...at Kansas City (Sept. 15): Totaled six tackles (five solo) in Chargers debut... Contributed to a defensive unit that held the Chiefs to just seven first downs gained in the first half...vs. Jacksonville (Sept. 25): Inactive (ankle)...at Houston (Oct. 2): Returned to action and started at CB, totaling one solo stop in pass coverage.

		20	22, L	OS	A	NG	EL	ES	CH	AR	RGI	ER	S			
Date	Opp.	Res.	Games P/S	Tot	So		kles Sk	Yd	TFL	No.	Inte Yd				Fum	bles FR
	LV	W	0/0				tive ·									
09/15 at		L	1/1	6	5		. 0	0	0	0	0	_	0	0	0	0
	Jax	L	0/0				tive ·		_	_	_		_	_		_
10/02 at		W	1/1	1	1	0	0	0	0	0	0	_	0	0	0	0
10/09 at																
	Den															
	Sea															
11/6 at																
11/13 at																
	KC															
11/27 at																
12/04 at																
	Mia															
	Ten															
	Ind															
	LAR															
01/07 at		2.2	2/2	-		-	_	_	^	_	^		_	^	•	_
'22 TOTAI	.5	2-2	2/2	7	6	- 1	0	0	0	0	0	_	0	0	0	0

				J.C.	JACI	KSON I	VFL S	TATIS	STICS								
				Fackles	_					- Inte	rcepti	ons -		— F	umble	es —	
Year	Team GP	GS	Total	Solo	Asst	Sacks	Yds	TFL	No.	Yds	Lg	TD	PD	FF	FR	Yds	ST Tackles
2018	New England13	5	24	22	3	0.0	0	1	3	9	9	0	6	0	0	0	0
2019	New England 16	6	36	29	7	0.0	0	0	5	39	19	0	10	0	0	0	0
2020	New England 16	11	40	34	6	0.0	0	1	9	80	30	0	14	0	3	0	0
2021	New England 17	17	58	44	14	0.0	0	2	8	92	88t	1	23	1	0	0	0
2022	Los Angeles Chargers2	2	7	6	1	0.0	0	0	0	0	0	0	0	0	0	0	0
NFL To	tals 64	41	165	135	30	0.0	0	4	25	220	88t	1	53	1	3	0	0
POST	SEASON		-1	Fackles	_					- Inte	rcepti	ons -	-	– F	umble	es —	
Year	Team GP	GS	Total	Solo	Asst	Sacks	Yds	TFL	No.	Yds	Lg	TD	PD	FF	FR	Yds	ST Tackles
2018	New England3	1	7	5	0	0.0	0	0	0	0	_	0	2	0	0	0	0
2019	New England 1	1	1	1	0	0.0	0	0	0	0	_	0	1	0	0	0	0
2021	New England1	1	6	5	0	0.0	0	0	0	0	_	0	0	0	0	0	0
Postsea	ason Totals5	3	14	11	0	0.0	0	0	0	0	_	0	3	0	0	0	0




BRENDEN JAIMES * 64

GUARD/TACKLE | NEBRASKA 6-5 | 300 lbs | AUSTIN, TEXAS DRAFT 5 — 2021 EXPERIENCE: 2ND NFL SEASON 2ND YEAR WITH CHARGERS

2022: Active, did not play in Weeks 3 and 4 after being inactive (healthy scratch) for the first two games of the season.

	BRENDEN JAIMES NFL GAMES	
Year	Team GP	GS
2021	Los Angeles Chargers10	0
2022	Los Angeles Chargers0	0
NFL To	tals	0



DERWIN JAMES JR. * 3


SAFETY | FLORIDA STATE
6-2 | 215 lbs | HAINES CITY, FLA.
DRAFT 1 — 2018
EXPERIENCE: 5TH NFL SEASON
5TH YEAR WITH CHARGERS

2022: Through the first four weeks, ranks second on the team with 30 tackles (11 solo), three passes defensed, two tackles for loss and one sack...Opened the season by anchoring a defense that secured six sacks and three interceptions in the seasonopening win against the Raiders...In the first quarter, came off the edge and sacked Raiders QB Derek Carr to take his career total to 6.5 sacks, the most by any safety in the NFL since 2018 with less than 50 games played...Through his first 40 games, collected 287 career tackles, which registered as the most by any defensive back through their first 40 games in the last 30 years...vs. Las Vegas (Sept. 11): Led the team with six solo stops in the home win on Kickoff Weekend, including his seven-yard sack off of the edge of Derek Carr...at Kansas City (Sept. 15): Started at S and totaled nine tackles (six solo) in the road bout at Kansas City... Contributed to a defensive unit that held the Chiefs to just seven first downs gained in the first half...vs. Jacksonville (Sept. 25): Totaled nine tackles (four solo) and one pass defensed, his first of the season...Deflected a pass intended for TE Evan Engram in the second quarter to log his first pass defensed of the season...at Houston (Oct. 2): Amassed six tackles (three solo) and a season-

		20	22, L	OS	A	NG	EL	ES	CH	AR	RGI	ER:	5			
Date (Opp.	Res.	Games P/S	Tot	So		ckles Sk	Yd	TFL	No.		rcept		PD	Fum	bles
	LV	W	1/1	6	6	0	1.0	7	1	0	0	=	0	0	0	0
09/15 at I		L	1/1	9 9	6	3	0.0	0	1	0	0	_	0	0	0	0
	Jax	L	1/1	9	4	5	0.0	0	0	0	0	_	0	- 1	0 0	0
10/02 at I		W	1/1	6	3	3	0.0	0	0	0	0	_	0	2	0	0
10/09 at (Cle															
	Den															
10/23	Sea															
11/6 at /																
11/13 at 9	SF															
11/20 I	KC															
11/27 at	Ari															
12/04 at I	LV															
12/11 I	Mia															
12/18	Ten															
12/26 at I	Ind															
	LAR															
01/07 at I	Den															
'22 TOTAL	S	2-2	4/4	30	19	11	1.0	7	2	0	0	-	0	3	0	0

best two passes defensed in the road victory...Made 40th career appearance and logged six stops to take his career total to 287, the most by any DB in the NFL through their first 40 career games over the last 30 years.

			[ERWI	N JAI	MES J	R. NF	L STA	TISTI	CS							
			-1	Tackles •	_					- Inter	cepti	ons –		- F	umble	es —	
Year	Team GP	GS	Total	Solo	Asst	Sacks	Yds	TFL	No.	Yds	Lg	TD	PD	FF	FR	Yds	ST Tackles
2018	Los Angeles Chargers16	16	105	75	30	3.5	17	4	3	30	23	0	13	0	0	0	0
2019	Los Angeles Chargers5	5	34	23	11	0.0	0	3	0	0	_	0	1	0	0	0	0
2021	Los Angeles Chargers15	15	118	75	43	2.0	12.5	7	2	20	15	0	5	3	0	0	0
2022	Los Angeles Chargers4	4	30	19	11	1.0	7	2	0	0	_	0	3	0	0	0	0
NFL To	tals 40	40	287	192	95	6.5	36.5	16	5	50	23	0	22	3	0	0	0
POST	SEASON		-1	Tackles •	_				-	- Inter	cepti	ons –		-F	umble	es —	
Year	Team GP	GS	Total	Solo	Asst	Sacks	Yds	TFL	No.	Yds	Ĺg	TD	PD	FF	FR	Yds	ST Tackles
2018	Los Angeles Chargers2	2	14	10	4	0.0	0	3	0	0	_	0	0	0	0	0	0
Postsea	ason Totals2	14	10	4	0.0	0	3	0	0	_	0	0	0	0	0	0	




AUSTIN JOHNSON * 98

DEFENSIVE LINE | PENN STATE 6-4 | 314 lbs | GALLOWAY, N.J. UFA (NYG) — 2021 EXPERIENCE: 7TH NFL SEASON 1ST YEAR WITH CHARGERS

2022: Started each of the first four games along the defensive front, totaling seven tackles (five solo) and one pass defensed...In his first start as a member of the Chargers, anchored a defensive front that totaled six sacks and contributed to three takeaways as a defensive unit...vs. Las Vegas (Sept. 11): Opened the season with a start at DL, securing one solo stop in run support and a pass deflection in the fourth quarter, which led to a third-and-short and an eventual fourth down and turnover on downs...Added a pass defensed after batting down a QB Derek Carr attempt in the fourth quarter...at Kansas City (Sept. 15): Contributed in run support and supported a defensive unit that held the Chiefs to just seven first downs gained in the opening half...Totaled one tackle... vs. Jacksonville (Sept. 25): Logged a solo stop in run support in the fourth quarter...at Houston (Oct. 2): Logged a season-high three solo stops in run support.

	20	22, L	OS	A	NG	EL	ES	CH	AR	G	₽	5			
Date Op	. Res.	Games P/S	Tot	So		kles Sk	Yd	TFL	No.			tions TD		Fum	bles FR
09/11 LV 09/15 at KC 09/25 Jax 10/02 at Hot 10/09 at Cle 10/17 Der 10/23 Sea 11/6 at AtI 11/20 KC 11/27 at Ari 12/04 at LV 12/11 Ten 12/26 at Ind		1/1 1/1 1/1 1/1 1/1	1 1 2 3	1 0 1 3	- 1	0.0 0.0 0.0 0.0	0 0 0 0	0 0 0 0	0 0 0 0	0 0 0	=	0000	1 0 0 0	0 0 0 0	0 0 0
01/01 LAF 01/07 at Der '22 TOTALS		4/4	7	5	2	0.0	0	0	0	0	_	0	1	0	0

				AUST	IN JO	HNSON	I NFL	STAT	ISTIC	S							
			-1	Fackles	_				-	- Inter	cepti	ons -	-	— F	umble	es —	
Year	Team GP	GS	Total	Solo	Asst	Sacks	Yds	TFL	No.	Yds	Lg	TD	PD	FF	FR	Yds	ST Tackles
2016	Tennessee	0	14	7	7	0.5	3	1	0	0	_	0	1	0	0	0	0
2017	Tennessee	3	23	14	9	1.0	0	1	0	0	_	0	1	0	0	0	0
2018	Tennessee	9	22	13	9	1.0	6	1	0	0	_	0	2	0	0	0	0
2019	Tennessee	1	23	11	12	0.0	0	1	0	0	_	0	1	0	0	0	0
2020	New York Giants 16	0	18	8	10	1.0	8	2	0	0	_	0	1	1	0	0	0
2021	New York Giants 17	17	72	31	41	3.5	23.5	6	0	0	_	0	1	0	1	0	0
2022	Los Angeles Chargers4	4	7	5	2	0.0	0	0	0	0	_	0	1	0	0	0	0
NFL To	tals95	34	179	89	90	7.0	40.5	12	0	0	-	0	8	1	1	0	0
POST	SEASON		-1	Fackles	_					- Inter	cepti	ions -		- F	umble	es —	
Year	Team GP	GS	Total	Solo	Asst	Sacks	Yds	TFL	No.	Yds	Ĺġ	TD	PD	FF	FR	Yds	ST Tackles
2017	Tennessee	1	4	2	2	0.0	0	1	0	0	_	0	1	0	0	0	0
2019	Tennessee	0	1	1	0	0.0	0	0	0	0	_	0	0	0	0	0	0
Postse	ason Totals5	1	5	3	2	0.0	0	1	0	0		0	1	0	0	0	0



ZION JOHNSON * 77

GUARD | BOSTON COLLEGE 6-3 | 316 lbs | BOWIE, MD. DRAFT 1 — 2022 EXPERIENCE: ROOKIE

2022: Started at RG in each of his first four-career games...In his first career NFL game and start, anchored an offensive front that did not allow a sack in the season-opening win against the Raiders...has not committed a penalty in his first four games... vs. Las Vegas (Sept. 11): Started at RG and helped the offensive line to not surrender a sack on the day...Kept QB Justin Herbert upright as the signal-caller produced the fourth-best passerrating (129.4) by a Chargers QB in a season opener in franchise history...Protected Herbert as he collected his 80th career total touchdown, doing so in his 33rd career game, the second-fastest by any player in league annals...at Kansas City (Sept. 15): Started at RG...Protected QB Justin Herbert as he threw for 334 yards and three touchdowns, extending his passing touchdown streak to 23 games, which is the second-longest active streak in the NFL and tied for the third-longest in Chargers history...vs. Jacksonville (Sept. 25): Started at RG and blocked for Herbert to help him surpass 900-career completions and 10,000-career passing yards... at Houston (Oct. 2): Started at RG and helped block RB Austin Ekeler en route to his fourth-career three-touchdown game...Protected QB Justin Herbert to help him achieve his 19th-career 300+-passing yard game, which are tied with QB Andrew Luck for most such games through three seasons in NFL history...helped the offense collect 27 points in the first half, which were the most by the Chargers in the first half since 2018.

	ZION JOHNSON NFL GAMES	
Year	Team GP	GS
2022	Los Angeles Chargers4	4
	tals	4



SEBASTIAN JOSEPH-DAY • 69

DEFENSIVE LINE | RUTGERS
6-4 | 310 lbs | STROUDSBURG, PA.
UFA (LAR) — 2022
EXPERIENCE: 5TH NFL SEASON
1ST YEAR WITH CHARGERS

2022: Started each of the first four games along the defensive front, totaling 15 tackles (eight solo), one sack and four tackles for loss...In his first start as a member of the Chargers, anchored a defensive front that totaled six sacks and three interceptions of Raiders QB Derek Carr...Secured first sack as a member of the Chargers in the Week 4 road win, dropping Texans QB Davis Mills for a loss of six yards on third-and-10...vs. Las Vegas (Sept. 11): Stood stout along the defensive front that logged six sacks and nine total quarterback hits in the season-opening win over the Raiders...at Kansas City (Sept. 15): Supplied four tackles (two solo), three of which in occured in run support...Contributed to a defensive unit that held the Chiefs to just seven first downs gained in the first half...vs. Jacksonville (Sept. 25): Registered a seasonhigh seven tackles (four solo) and one tackle for loss...Dropped RB Travis Etienne for a loss of four yards in the fourth quarter...at Houston (Oct. 2): Logged three solo stops, including a six-yard, fourth-quarter, third-down sack to force a fourth-and-long and ensuing Chargers takeaway via interception...Provided two solo stops in run support.

		20	22 , L	OS	A	NG	EL	ES	CH	AR	G	₽	5			
Date 0	pp.	Res.	Games P/S	Tot	So		kles Sk	Yd	TFL	No.			tions TD		Fum	bles FR
09/15 at K 09/25 Jt H 10/02 at H 10/09 at C 10/17 D 10/23 S 11/20 K 11/13 at S 11/20 K 12/11 M 12/18 M 12/18 M 12/16 at Ir	lax Hou Cle Den Sea Atl SF (C Ari V Ilia Ten nd	W L L W	1/1 1/1 1/1 1/1 1/1	0 4 7 4	0 2 4 2 2	3	0.0 0.0 0.0 1.0	0 0 0 6	0 0 2 2 2	0 0 0	0 0 0 0		0 0 0 0	0 0 0	0 0 0 0	0 0 0
'22 TOTALS		2-2	4/4	15	8	7	1.0	6	4	0	0	-	0	0	0	0

			SFF	RASTI	N IN	SEPH-	-NAY	NFI S	TATI!	STICS							
						OEI II	BILL										
			-1	Fackles	_				-	– Intei	rcepti	ions -	-	— F	umbl	es —	
Year	Team GP	GS	Total	Solo	Asst	Sacks	Yds	TFL	No.	Yds	Lg	TD	PD	FF	FR	Yds	ST Tackles
2019	Los Angeles Rams16	15	44	25	19	2.0	10	5	0	0	_	0	1	0	0	0	0
2020	Los Angeles Rams16	16	55	35	20	1.0	10	1	0	0	_	0	3	1	0	0	0
2021	Los Angeles Rams7	7	38	23	15	3.0	18	3	0	0	_	Ó	0	0	Ó	0	Ö
2022	Los Angeles Chargers4	4	15	8	7	1.0	6	4	0	0	_	0	0	0	0	0	0
NFL To	tals43	42	152	91	61	7.0	44.0	13	0	0	_	0	4	1	0	0	0
DOST	SEASON		_1	Fackles	_					– Intei	conti	ons -	_	_ =	umble	06 —	
Year	Team GP	GS	_ Total	Solo	Asst	Sacks	Yds	TFL	No.	Yds	La	TD	PD	⊢ FF	FR	Yds	ST Tackles
2020	Los Angeles Rams2	2	8	2010	A336	0.0	0	0	1401	. 43	-9	- 0	- 0	0	0		O I I I I I I I I I
2021	Los Angeles Rams1	Ó	١ ٥	0	0	0.0	ő	0	١	0	_	ŏ	ŏ	١	ŏ	0	0
		- 3	•	- 9					-					0	0		0
Postse	ason Totals3	2	8	2	6	0.0	0	0	0	0		0	0	0	0	0	. 0



JOSHUA KELLEY * 27

RUNNING BACK | UCLA
5-11 | 212 lbs | LANCASTER, CALIF.
DRAFT 4 — 2020
EXPERIENCE: 3RD NFL SEASON
3RD YEAR WITH CHARGERS

2022: Through the first four weeks of the season, tallied 55 rushing yards on 13 attempts (4.2 avg.) and a 12 yard longest rush, adding 23 receiving yards on five receptions...His 4.4 yardsper-carry ranks as the best on the team...vs. Las Vegas (Sept. 11): Accounted for 21 yards on the ground on four carries (5.3 avg.), adding two receptions for 14 yards (7.0 avg.) through the air for a total of 35 yards from scrimmage...On six touches, reached the line-to-gain for a first down on three occasions... On special teams, added one kickoff return for 15 yards... at Kansas City (Sept. 15): Compiled 22 rushing yards on four attempts (5.5 avg.), adding one reception for three yards... The 5.5 yards-per-carry was the highest on the team and is the highest in his career when he received at least four rushing attempts...vs. Jacksonville (Sept. 25): tallied one rush for negative three yards, adding two receptions for six yards (3.0 avg.)...at Houston (Oct. 2): Compiled four rushes for 15 yards (3.8 avg.).

	20)22, L	.05	AN	GEL	ES	C	HAI	RGE	RS			
Date Opp	. Res.	Games P/S	Att	Ru Yds	shing Avg.	Lg	TD	No.	Red Yds	eiving Avg.	Lg	TD	Scrim Yds
09/11 LV	W	1/0	4	21	5.3	12	0	2	14	7.0	9	0	35
09/15 at KC	L	1/0	4	22	5.5	8	0	1	3	3.0	3	0	25
09/25 Jax	L	1/0	1	-3	-3.0	-3	0	2	6	3.0	8	0	3 15
10/02 at Hou	W	1/0	4	15	3.8	6	0	0	0	_	_	0	15
10/09 at Cle													
10/17 Den													
10/23 Sea													
11/06 at Atl													
11/13 at SF 11/20 KC													
11/20 KC 11/27 at Ari													
12/04 at LV													
12/04 at LV													
12/11 Ifila 12/18 Ten													
12/26 at Ind													
01/01 LAR													
01/07 at Den													
'22 TOTALS	2-2	4/0	13	55	4.2	12	0	5	23	4.6	9	0	78

			,	JOSHUA	KELLE	Y NF	L STAT	ISTICS	3				
				— R	ushing -	-			— R	eceiving ·	_		— Scrimmage —
Year	Team GP	GS	Att	Yds	Avg.	Lg	TD	No.	Yds	Avg.	Lg	TD	Yards
2020	Los Angeles Chargers14	0	111	354	3.2	33	2	23	148	6.4	35	0	502
2021	Los Angeles Chargers10	0	33	102	3.1	14	0	5	38	7.6	17	0	140
2022	Los Angeles Chargers 4	Ó	13	55	4.2	12	0	5	23	4.6	9	0	78
NFL To	tals	0	157	511	3.3	33	2	33	209	6.3	35	0	720
				— Kicko	off Retur	ns —			— Pui	nt Return	s —		— All-Purpose —
Year	Team		No.	Yds	Avg.	Lg	TD	No.	FC Y	ds Avg.	Lg	TD	Yards
2020	Los Angeles Chargers		2	39	19.5	21	0	0	0	0 -	=	0	541
NFL To	tals		2	39	19.5	21	0	0	0	0 -	_	0	541



DEANE LEONARD * 33

DEFENSIVE BACK | OLE MISS6-0 | 195 lbs | CALGARY, ALBERTA, CANADA
DRAFT 7a — 2022
EXPERIENCE: ROOKIE

2022: Through the first four weeks, has primarily contributed on special teams...vs. Las Vegas (Sept. 11): In his NFL debut, logged 15 special teams snaps...at Kansas City (Sept. 15): Contributed on 14 special teams snaps...vs. Jacksonville (Sept. 25): Saw action on 16 special teams plays...at Houston (Oct. 2): Participated on 14 special teams snaps.

	20	22, L	05	A	NG	EL	ES	CH	AR	G	₽	5			
Date Opp.	Res.	Games P/S	Tot	So		ckles Sk	Yd	TFL	No.	Inte	rcep Lg	tions TD	PD	Fum	bles FR
09/11 LV 09/15 at KC 09/25 Jax 10/02 at Hou 10/09 at Cle 10/17 Den 10/23 Sea 11/6 at Atl 11/13 at SF 11/20 KC 11/27 at Ari 12/04 at LV 12/11 Mia	W L L W	1/0 1/0 1/0 1/0 1/0	0 0 0	0 0 0	0 0 0	0.0 0.0 0.0 0.0	0 0 0	0 0 0	0 0 0	0 0 0	=======================================	0 0 0	0 0 0	0 0 0	0 0 0
12/18 Ten 12/26 at Ind 01/01 LAR 01/07 at Den															
'22 TOTALS	2-2	4/0	0	0	0	0.0	0	0	0	0	-	0	0	0	0

				DEANI	E LEO	NARD	NFL S	STATIS	STICS								
	— Tackles — — Interceptions — — Fumbles —																
Year	Team GP	GS	∣ Total	Solo	Asst	Sacks	Yds	TFL	No.	Yds	Lg	TD	PD	FF	FR	Yds	ST Tackles
Year 2022	Los Angeles Chargers4	0	0	0	0	0.0	0	0	0	0	_	0	0	0	0	0	0
NFL To	tals4	0	0	0	0	0.0	0	0	0	0	_	0	0	0	0	0	0



COREY LINSLEY • 63

CENTER | OHIO STATE
6-3 | 301 lbs | BOARDMAN, OHIO
UFA (GB) — 2021
EXPERIENCE: 9TH NFL SEASON
2ND YEAR WITH CHARGERS

2022: Started three of the first four games of the season at C, only missing Week 3 due to a knee injury...Opened the season by anchoring an offensive front that did not allow a sack in the season-opening win against the Raiders...vs. Las Vegas (Sept. 11): Started at C and helped the offensive line to not surrender a sack on the day...Kept QB Justin Herbert upright as the signal-caller produced the fourth-best passer-rating (129.4) by a Chargers QB in a season opener in franchise history...Protected Herbert as he collected his 80th career total touchdown, doing so in his 33rd career game, the second-fastest by any player in league annals... at Kansas City (Sept. 15): Started at C and contributed to the offense's two scoring drives before exiting the game at halftime due to injury...vs. Jacksonville (Sept. 25): Inactive (Knee)... at Houston (Oct. 2): Started at C and helped block RB Austin Ekeler en route to his fourth-career three-touchdown game... Protected QB Justin Herbert to help him achieve his 19th-career 300+-passing yard game, which are tied with QB Andrew Luck for most such games through three seasons in NFL history...helped the offense collect 27 points in the first half, which were the most by the Chargers in the first half since 2018.

	COREY LINSLEY NFL GAMES	
Year	Team GP	GS
2014	Green Bay	16
2015	Green Bay	13
2016	Green Bay	9
2017	Green Bay	16
2018	Green Bay	16
2019	Green Bay	16
2020	Green Bay	13
2021	Los Angeles Chargers16	16
2022	Los Angeles Chargers3	3
NFL To	tals	118
POSTS	SEASON	
Year	Team GP	GS
2014	Green Bay	2
2015	Green Bay	2 3
2016	Green Bay	3
2019	Green Bay	2
2020	Green Bay	2 2
Postse	ason Totals	11

On Reserve/PUP for first seven games of 2016 season. On Reserve/Injured for three games during 2020 season.



KHALIL MACK * 52

OUTSIDE LINEBACKER | BUFFALO 6-3 | 269 lbs | FORT PIERCE, FLA. TRADE (CHI) — 2022 EXPERIENCE: 9TH NFL SEASON 1ST YEAR WITH CHARGERS

2022: Through the first four games, has 15 tackles (12 solo), a team-high 5.0 sacks, five tackles for loss and one forced fumble... Ranks tied for second in the NFL in sacks...In his first game with the Chargers, logged three sacks, the most by a Chargers defender since 2020, including one of which was a strip-sack that took his career total to 19 total strip sacks and 24 forced fumbles, which rank as the second-most by any player in the NFL since 2014...Propelled the defense to six sacks on the day...Logged fifth sack of the season in the Week 4 road win, dropping Texans QB Davis Mills on fourth down, causing a turnover on downs...vs. Las Vegas (Sept. 11): Finished the game with six tackles (five solo) in his first start with the Chargers, creating an instant impact with three sacks, the most by a Bolts defender in a single game since 2020...Opened the performance against the team that drafted him with a tackle for loss of RB Josh Jacobs in the first quarter...Added two sacks of Carr in the second quarter, before closing out the game in the fourth guarter with a strip-sack of Carr on fourth-andeight...at Kansas City (Sept. 15): Dropped QB Patrick Mahomes for nine yards on a second down late in the first quarter, on a Chiefs drive that ultimately culminated with a punt, to find the sack column for the second straight week...Finished the game with

	20	22, L	OS	A	NG	EL	ES	CH	AR	G	ER	5			
Date Opp.	Res.	Games P/S	Tot		As	kles Sk	Yd	TFL	No.	Yd			PD	FF	bles FR
09/11 LV 09/15 at KC 09/25 Jax	W L L	1/1 1/1 1/1	6 2 5 2	5 2 4		3.0 1.0 0.0	17 9 0 8	3 1 0	0 0 0	0	Ξ	0	0	1 0 0	0
10/02 at Hou 10/09 at Cle 10/17 Den	W	1/1	2	1	i	1.0	8	1	0	ŏ	=	ŏ	ő	ő	0
10/23 Sea 11/6 at Atl 11/13 at SF															
11/20 KC 11/27 at Ari 12/04 at LV 12/11 Mia															
12/18 Ten 12/26 at Ind 01/01 LAR															
01/07 at Den '22 TOTALS	2-2	4/4	15	12	3	5.0	34	5	0	0	-	0	0	1	0

two solo tackles...vs. Jacksonville (Sept. 15): Tallied five tackles (four solo), all of which occured in run support...at Houston (Oct. 2): Notched two tackles (one solo) and one fourth-down sack for a loss of eight yards...Added a QB pressure on third down of Houston's opening drive, forcing Mills to throw an interception.

				KHA	LIL N	1ACK I	NFL S	TATIS	TICS								
			-1	Tackles	_				-	- Inte	rcepti	ons –	-	-F	umble	es —	
Year	Team GP	GS	Total	Solo	Asst	Sacks	Yds	TFL	No.	Yds	Ĺg	TD	PD	FF	FR	Yds	ST Tackles
2014	Oakland16	16	76	59	17	4.0	29	16	0	0	_	0	3	1	0	0	0
2015	Oakland16	16	77	57	20	15.0	89	23	0	0	_	0	2	2	0	0	0
2016	Oakland16	16	73	54	19	11.0	75	14	1	6	6t	1	3	5	3	1	0
2017	Oakland16	16	78	61	17	10.5	75.5	15	0	0	_	0	3	1	1	0	0
2018	Chicago	13	47	37	10	12.5	78	10	1	27	27t	1	4	6	2	0	0
2019	Chicago 16	16	47	40	7	8.5	80.5	8	0	0	_	0	4	5	1	0	0
2020	Chicago	16	50	29	21	9.0	64	11	1	33	33	0	3	3	2	0	0
2021	Chicago7	7	19	15	4	6.0	50	6	0	0	_	0	0	0	1	23	0
2022	Los Angeles Chargers4	4	15	12	3	5.0	34	5	0	0	_	0	0	1	0	0	0
NFL To	tals	120	482	364	118	81.5	575.0	108	3	66	33	2	22	24	10	24	0
POST	SEASON		-1	Tackles	_				-	- Inte	rcepti	ons –		-F	umble	es —	
Year	Team GP	GS	Total	Solo	Asst	Sacks	Yds	TFL	No.	Yds	Ĺg	TD	PD	FF	FR	Yds	ST Tackles
2016	Oakland1	1	11	8	3	0.0	0	2	0	0	_	0	0	0	0	0	0
2018	Chicago1	1	6	5	1	0.0	0	1	0	0	_	0	0	0	0	0	0
2020	Chicago1	1	2	1	1	0.0	0	1	0	0	_	0	1	0	0	0	0
Postsea	son Totals3	3	19	14	5	0,0	0	4	0	0	_	0	1	0	0	0	0



TRE' McKITTY * 88

TIGHT END | GEORGIA
6-4 | 246 lbs | WESLEY CHAPEL, FLA.
DRAFT 3b — 2021
EXPERIENCE: 2ND NFL SEASON
2ND YEAR WITH CHARGERS

2022: Appeared in each of the team's first four games of the season, making his first start of the season at Houston...Totaled three catches for 24 yards (8.0 avg.) in the season-opening win against the division-rival Raiders, helping the Bolts start the season with a win on Kickoff Weekend for the third-straight year... vs. Las Vegas (Sept. 11): Amassed 24 yards on three catches (8.0 avg.) with a long grab of 12 yards...at Kansas City (Sept. 15): Played in 39 snaps on offense, as well as four snaps on special teams, against the Chiefs...vs. Jacksonville (Sept. 25): Contributed to the teams' offense and special teams units...at Houston (Oct. 2): Made his first start of the season at TE, collecting one reception for four yards.

	20)22, L	.05	AN	GEL	ES	C	HAI	RGE	RS			
Date Opp	. Res.	Games P/S	No.		eiving Avg.	Lg	TD	Att	Ru Yds	shing Avg.	Lg	TD	Scrim Yds
09/11 LV 09/15 at KC 09/25 Jax 10/02 at Hou 10/09 at Cle 10/17 Den 10/23 Sea 11/20 Sea 11/20 at Kr 11/20 at Kr 11/21 at LV 12/11 Mia 12/18 Ten 12/26 at Ind 01/01 LAR		1/0 1/0 1/0 1/0 1/1	3 0 0 1	24 0 0 4	8.0	12 — 4	0 0 0	0 0 0 0	0 0 0 0			0000	24 0 0 4
'22 TOTALS	2-2	4/1	4	28	7.0	12	0	0	0	-	-	0	28

				TRE' M	CKITTY	NFL	STATI	STICS					
				— Re	ceiving -	_			— R	ushing –	•		— Scrimmage —
Year	Team GP	GS	No.	Yds	Avg.	Lg	TD	Att	Yds	Avg.	Lg	TD	Yards
2021	Los Angeles Chargers 11	4	6	45	7.5	12	0	0	0	_	_	0	45
2022	Los Angeles Chargers 4	1	4	28	7.0	12	0	0	0	_	_	0	28
NFL To	tals	5	10	73	7.3	12	0	0	0	_	_	0	73



SONY MICHEL * 20

RUNNING BACK | GEORGIA
5-11 | 215 lbs | PLANTATION, FLA.
FREE AGENT — 2022
EXPERIENCE: 5TH NFL SEASON
1ST YEAR WITH CHARGERS

2022: In four games, compiled 58 rushing yards on 22 rushes (2.6 avg.) with a long of eight yards, adding 31 yards on five receptions...With seven rushes in the season opener, eclipsed 750 career rushing attempts...vs. Las Vegas (Sept. 11): Rushed seven times for 12 yards (1.7 avg.), adding a first down in the fourth quarter...On the final offensive possession to seal the win, gained three yards on a third-and-two up the middle with less than two minutes remaining...at Kansas City (Sept. 15): Tallied 13 rushing yards on four attempts (3.3. avg.), adding six yards on one reception...vs. Jacksonville (Sept. 25): Compiled five rushes for a team-high 22 yards (2.9 avg), adding one reception for nine yards...at Houston (Oct. 2): Tallied six rushes for 11 yards (1.8 avg), adding three catches for 16 yards (5.3 avg) through the air.

2021: Appeared in all 17 games with the Rams, starting seven at RB...Accounted for 845 yards on 208 carries (4.1 avg.) with four rushing scores, along wit 21 catches for 128 yards (6.1 avg.) and one touchdown through the air...In the postseason, contributed 26 rushes for 80 yards (3.1 avg.) with a long of 35 yards, as the Rams secured the World Championship...at Seattle (Oct. 7): Found te endzone for the first time as a Rams contributor, helping secure a road divisional win...vs. Jacksonville (Dec. 5): Accounted for a then-season-high 121 yards on 24 carries (5.0 avg.) with a long rush of 25 yards in his second start of the season...Went on to start each of the remaining five games of the regular season for the Rams... at Minnesota (Dec. 26): Rushed for a season-high 131 yards on a career-high 27 touches (4.9 avg.) and one touchdown, adding a four-yard reception...Hit pay dirt on the ground in the first quarter to gain an early lead...vs. Arizona (Wild Card, Jan. 17): Notched 13 carries for 58 yards (4.5 avg.) with a long rush of 35 yards in the Wild Card Round win over the Cardinals...at Cincinnati (Super **Bowl LVI, Feb. 13):** Rushed twice for two yards (1.0 avg.).

2020: Started six of nine appearances in 2020, totaling 449 yards on 79 rushing attempts (5.7 avg.) with one touchdown, along with seven receptions for 114 yards to notch a career-best 16.3-yard receiving average...Missed seven games after being placed on Reserve/Injured, Weeks 4 through 11...vs. Miami (Sept. 13): Opened the season with 10 carries for 37 yards (3.7 avg.) in a starting appearance...Found the end zone in the fourth quarter to help secure the Week 1 win over the division-rival Dolphins... vs. Las Vegas (Sept. 27): Rushed nine times for a season-best 117 yards on the ground (13.0 avg.)...Added two catches for 24 yards in the winning effort...vs. N.Y. Jets (Jan. 3): Closed out the regular season with a season-high 16 carries for 76 yards (4.8 avg.), along with three catches for a career-best 60 yards, including a careerlong 31-yard touchdown catch in the fourth quarter, helping solidify the victory.

		20	22, L	.05	AN	GEL	EŞ	C	HAI	RGE	RS			
Date	Opp.	Res.	Games P/S	Att		shing Avg.	Lg	TD	No.	Red Yds	eiving Avg.		TD	Scrim Yds
09/11	LV	W	1/0	7	12	1.7	6	0	0	0	_	_	0	12
	KC	L	1/0	4 5 6	13	3.3	7	0	1	6	6.0	6	0	19 31
	Jax	L	1/0	5	22	2.9	8	0	1	9	9.0	9	0	31
10/02 at		W	1/0	6	11	1.8	4	0	3	16	5.3	9	9	27
10/09 at														
	Den													
	Sea													
11/06 at														
11/13 at														
	KC													
11/27 at	Ari													
12/04 at														
	Mia													
	Ten													
12/26 at														
	LAR													
01/07 at														
'22 TOTAI	.S	2-2	4/0	22	58	2.6	8	0	5	31	6.2	9	0	89

2019: Played in all 16 regular-season games with 14 starts, accruing 912 yards rushing on 247 attempts (3.7 avg.) with a career-high seven touchdowns...Also caught 12 passes for 94 yards (7.83 avg.)...at Miami (Sept. 15): Started and was the team's leading rusher with 21 carriesfor 83 yards (3.95 avg.) and a one-yard touchdown run in the victory...at Washington (Oct. 6): Finished with 19 carries for 91 yards (4.79 avg.) and a touchdown, while also adding three receptions for 32 yards (10.6 avg.) in the victory at Washington...at NY Jets (Oct. 21): Set a regular season career-high with three rushing touchdowns on 19 carries, picking up 42 rushing yards (2.21 avg.) in the win...vs. Buffalo (Dec. 21): Started and rushed 21 times for a season-high 96 yards (4.57 avg.), with a long of 25 yards, in the winning effort...vs. Miami (Dec. 29): Set a new single-season career-best with his seventh rushing score of the year...vs. Tennessee (AFC Wild Card, Jan. 4): Totaled 61 yards on 14 carries (4.36 avg.), along with nine yards on two catches (4.50 avg.), in the AFC Wild Card loss.

2018: As a rookie, totaled a career-high 931 yards on 209 rushes (4.5 avg.) with six touchdowns...Added seven receptions for 50 yards (7.14 avg.) and returned four kickoffs for 77 yards (19.25 avg.)...In the postseason, en route to New England's Super Bowl LIII victory, recorded an NFL rookie record six rushing touchdowns and eclipsed 100 yards on the ground in all three outings... Collected 336 yards on 71 carries (4.7 avg.) in the playoffs along with the six touchdowns...Registered 100 yards rushing on four occasions in the regular season...vs. Miami (Sept. 30): Started and rushed 25 times for 112 yards (4.48 avg.), including his first career touchdown on a 10-yard scamper in the fourth quarter of the victory...at NY Jets (Nov. 25): Started and rushed 21 times for a career-high 133 yards (6.33 avg.) and a touchdown, while adding two receptions for 12 yards (6.0 avg.) in the victory...vs. LA Chargers (AFC Divisonal, Jan. 13): Rushed 24 times for 129 yards (5.38 avg.) with three rushing touchdowns in the postseason win... at Kansas City (AFC Championship, Jan. 20): Started and was a key factor on offense, rushing 29 times for 113 yards (3.90 avg.) with two touchdowns in the AFC Championship victory, including the game-winning touchdown in OT...vs. LA Rams (Super Bowl LIII, Feb. 3): Started and rushed 18 times for 94 yards (5.22 avg.) and scored the game's lone touchdown on a two-yard run in the fourth quarter.

COLLEGE: Over four years at Georgia (2014-17), totaled 3,638 career rushing yardss to rank third all-time in program history... Career rushing mark ranked 16th all-time among all rushers in Southeastern Conference annals upon his final season in Athens, Ga. ...In four seasons, eclipsed 100 yards rushing on 11 occasions, adding 33 career touchdowns on the ground...Named a team captain for each of his final two seasons...As a senior in 2017, accounted for 1,227 yards on just 156 carries, earning Offensive MVP following the Bulldogs' Rose Bowl victory with a four rushing touchdowns, including the game-winning touchdown in double overtime and a 75-yard score to set a new Georgia bowl record, finihing the CFP Semifinal Game with a career-best 181 rushing yards...Voted the team's Offensive MVP as a sophomore in 2016 after rushing for 1,161 yards and eight touchdowns.

PERSONAL: Born in Orlando, Fla. ...Majored in communication studies at Geordia...High School: Attended American Heritage School in Plantation, Fla. ...2013 American Family Insurance USA Today All-USA First Team and All-USA Florida Team...Named USA Today Florida Football Player of the Year and was selected to Florida's Class 5A All-State First Team...A five-year contributor, contributed to the program as an eighth grade student...As a senior in 2013, eushed for 1,833 yards and 24 touchdowns...Also competed in track & field, earning first-place finishes in the 100-meter dash and 200-meter dash at the FHSAA 2A District Meet as a sophomore in 2011.

				SONY N	IICHEL	NFL S	STATIS	TICS					
				— R	ushing -	_			— Re	eceiving	_		— Scrimmage —
Year	Team GP	GS	Att	Yds	Avg.	Lg	TD	No.	Yds	Avg.	Lg	TD	Yards
2018	New England13	8	209	931	4.5	34t	6	7	404	7.1	13	0	981
2019	New England16	14	247	912	3.7	26	7	12	993	7.8	19	0	1,006
2020	New England 9	6	79	449	5.7	48	1	7	403	16.3	31t	1	563
2021	Los Angeles Rams17	7	208	845	4.1	39	4	21	647	6.1	24	1	973
2022	Los Angeles Chargers 4	0	22	58	2.6	8	0	5	31	6.2	9	0	89
NFL To	tals 59	35	765	3,195	4.2	48	18	52	417	8.0	31t	2	3,612
POSTS	SEASON			— Re	ceiving	_			— R	ushing -			— Scrimmage —
Year	Team GP	GS	No.	Yds	Avg.	Lg	TD	Att	Yds	Avg.	Lg	TD	Yards
2018	New England3	2	71	336	4.7	40	6	1	9	9.0	9	0	345
2019	New England1	0	14	61	4.4	25	0	2	9	4.5	7	0	70
2021	Los Angeles Rams 4	1	26	80	3.1	35	0	3	-8	-2.7	0	0	72
Doctco	ason Totals	3	111	477	4.3	40	6	6	10	1.7	9	0	487




JASON MOORE JR. * 11

WIDE RECEIVER | FINDLAY
6-3 | 215 lbs | OBERLIN, OHIO
FREE AGENT — 2019
EXPERIENCE: 2ND NFL SEASON
4TH YEAR WITH CHARGERS

2022: Elevated to the active roster prior to Week 4...Active, did not play after being activated (Gameday Elevation) from the practice squad in Week 2...Made season debut in the Week 4 road win at Houston...at Kansas City (Sept. 15): Active, did not play...at Houston (Oct. 2): Saw action on four offensive snaps.

	20	22 , L	.05	ANG	BEL	ES	C	HAF	RGE	RS			
Date Opp.	Res.	Games P/S	No.	Yds		Lg	TD	Att		shing Avg.	Lg	TD	Scrim Yds
09/11 LV 09/15 at KC 09/25 Jax	W L L	0/0 0/0 0/0	— A	Practic ctive, d Practic	id not	play	-						
10/02 at Hou 10/09 at Cle 10/17 Den 10/23 Sea 11/06 at Atl 11/13 at SF 11/20 KC 11/27 at Ari 12/04 at LV 12/11 Mia 12/18 Ten	W	1/0	0	0		_	0	0	0	_	-	0	0
12/26 at Ind 01/01 LAR 01/07 at Den		- /-											
'22 TOTALS	2-2	1/0	0	0		-	0	0	0		-	0	0

			JAS	SON MI	OORE J	R. NF	L STAT	ISTICS					
				— Re	ceiving	_			— R	Rushing –			— Scrimmage —
Year	Team GP	GS	No.	Yds	Avg.	Lg	TD	Att	Yds	Avg.	Lg	TD	Yards
2019	Los Angeles Chargers10	0	2	43	21.5	32	0	0	0	_	_	0	43
2020	Los Angeles Chargers2	0	0	0	_	_	0	0	0	_	_	0	0
2021	Los Angeles Chargers2	1	3	56	18.7	24	0	0	0	_	_	0	56
2022	Los Angeles Chargers1	0	0	0	_	_	0	0	0	_	_	0	0
NFL To	tals	1	5	99	19.8	32	0	0	0	_	_	0	99



KENNETH MURRAY JR. + 9

LINEBACKER | OKLAHOMA 6-2 | 241 lbs | HOUSTON, TEXAS DRAFT 1b — 2020 EXPERIENCE: 3RD NFL SEASON 3RD YEAR WITH CHARGERS

2022: Made four starts at LB to begin the season...Helped propel a defensive unit that totaled three interceptions and six sacks in the season-opening win over the Raiders, as the Bolts claimed victory in Week 1 for the third-straight season...vs. Las Vegas (Sept. 11): Started at LB and totaled five tackles (two solo)...at Kansas City (Sept. 15): Started at LB and compiled three tackles (one solo)...vs. Jacksonville (Sept. 25): Started at LB and tallied three tackles (two solo) and one tackle for loss...at Houston (Oct. 2): Started at LB, tallying five tackles (three solo)...Helped the Chargers defense limit the Texans to seven points in the first half, the fewest allowed by the defense in the first half since the beginning of the 2021 season.

	20	22, L	05	A	NG	EL	ES	CH	AR	G	ER	5			
Date Opp	. Res.	Games P/S	Tot	So		kles Sk	Yd	TFL	No.		rcept	tions TD	PD	Fum	bles FR
09/11 LV 09/15 at KC 09/25 Jax 10/02 at Hou 10/09 at Cle 10/17 10/23 Sea 11/6 at At 11/13 at SF 11/20 K Cr 11/27 at LV 12/11 Mia 12/04 at LV 12/11 Mia 12/18 Ten 12/26 at Ind 01/01 LARR	W L L W	1/1 1/1 1/1 1/1	5 3 3 5	3 1 2 3			0 0 0	0 0 1 1	0 0 0	0 0 0		0 0 0	0 0 0	0 0 0 0	0 0 0
'22 TOTALS	2-2	4/4	16	9	7	0.0	0	2	0	0	-	0	0	0	0

			KI	ENNETI	H MU	RRAY	JR. N	FL ST	'ATIS'	rics							
	— Tackles — — Interceptions — — Fumbles —																
Year	Team GP	GS	Total	Solo	Asst	Sacks	Yds	TFL	No.	Yds	Ľg	TD	PD	FF	FR	Yds	ST Tackles
2020	Los Angeles Chargers16	16	107	68	39	1.0	4	5	0	0	_	0	3	0	0	0	0
2021	Los Angeles Chargers 11	6	31	17	14	0.0	0	2	0	0	_	0	0	0	0	0	0
2022	Los Angeles Chargers4	4	16	9	7	0.0	0	2	0	Ó	_	0	Ó	0	0	0	0
NEI To	tale 31	26	15.4	0.4	60	10	1	٩	0	_		_	7	0	^	0	0



NICK NIEMANN * 31

LINEBACKER | IOWA 6-3 | 244 lbs | SYCAMORE, ILL. DRAFT 6a — 2021 EXPERIENCE: 2ND NFL SEASON 2ND YEAR WITH CHARGERS

2022: Primarily contributed on special teams through the first three games...Logged first special teams tackles of the season in the Week 4 win at Houston, totaling two stops in coverage...vs. Las Vegas (Sept. 11): Logged 16 special teams snaps played, which tied for the second-most by any player on the team...Helped the Bolts start the season with a win on Kickoff Week for the third-straight year...at Kansas City (Sept. 15): Appeared in 20 special teams snaps. vs. Jacksonville (Sept. 25): Saw action on 16 special teams plays...at Houston (Oct. 2): Contributed on 18 special teams snaps, logging tackles on punt coverage in the fourth quarter and kickoff coverage in the first quarter.

Fumbles FF FR
0 0
0 0
•

				NICK	NIEM	IANN N	IFL S	TATIS	TICS								
			-1	Tackles	_				-	- Inter	cepti	ons -	-	- F	umble	es —	
Year	Team GP	GS	Total	Solo	Asst	Sacks	Yds	TFL	No.	Yds	Ĺg	TD	PD	FF	FR	Yds	ST Tackles
2021	Los Angeles Chargers17	0	8	5	3	0.0	0	0	1	0	0	0	0	0	0	0	14
2022	Los Angeles Chargers4	0	0	0	0	0.0	0	0	0	0	0	0	0	0	0	0	2
NFL To	tals21	0	8	5	3	0.0	0	0	1	0	0	0	0	0	0	0	16



STORM NORTON - 74

TACKLE | TOLEDO

6-7 | 317 lbs | TOLEDO, OHIO

FREE AGENT — 2020

EXPERIENCE: 3RD NFL SEASON

3RD YEAR WITH CHARGERS

2022: Appeared in each of the team's first four games of the season...Primarily contributed on special teams in the season opener, providing protection support on the field goal unit... vs. Las Vegas (Sept. 11): Logged three offensive snaps and five special teams snaps played, contributing primarily on the field goal protection unit...at Kansas City (Sept. 15): Appeared in 34 offensive snaps after RT Trey Pipkins III left the game due to injury...Protected QB Justin Herbert to two touchdown drives in the second half...Contributed to four special teams snaps...vs. Jacksonville (Sept. 25): Appeared in 28 offensive snaps in the second half after LT Rashawn Slater left the game in the third quarter due to an injury...at Houston (Oct. 2): Contributed to six special teams units, playing primarily on the field goal protection unit.

	STORM NORTON NFL GAMES	
Year	Team GP	GS
2018	Minnesota	0
2020	Los Angeles Chargers6	3
2021	Los Angeles Chargers	15
2022	Los Angeles Chargers4	0
NFL To	tals	18




AMEN OGBONGBEMIGA * 57

LINEBACKER | OKLAHOMA STATE
6-0 | 231 lbs | CALGARY, ALBERTA, CANADA
FREE AGENT — 2021
EXPERIENCE: 2ND NFL SEASON
2ND YEAR WITH CHARGERS

2022: Primarily contributed on special teams in the season-opening win over the division-rival Raiders, helping the club secure the third-straight Week 1 victory...vs. Las Vegas (Sept. 11): Logged 16 special teams snaps played, which tied for the second-most by any player on the team...at Kansas City (Sept. 15): Contributed to 20 special teams snaps...vs. Jacksonville (Sept. 25): Played in 16 special teams snaps...at Houston (Oct. 2): Contributed to 18 special teams snaps, which were tied for a team high.

	20	22, L	OS	A	NG	EL	ES	CH	AR	G	ER	5			
Date Opp.	Res.	Games P/S	Tot	So		ckles Sk	Yd	TFL				tions TD		Fum	bles FR
09/11 LV 09/15 at KC	W L	1/0 1/0	0	0	0	0.0	0 0	0	0	0	Ξ	0	0	0	0
09/25 Jax 10/02 at Hou 10/09 at Cle	W	1/0 1/0	0 0	0	0	0.0	0	0	0 0	0	=	0	0	0 0	0
10/17 Den 10/23 Sea															
11/6 at Atl 11/13 at SF 11/20 KC															
11/27 at Ari 12/04 at LV															
12/11 Mia 12/18 Ten 12/26 at Ind															
01/01 LAR 01/07 at Den															
'22 TOTALS	2-2	4/0	0	0	0	0.0	0	0	0	0	-	0	0	0	0

			AM	EN OG	BONG	BEMI	GA NF	L ST/	ATIST	ICS							
			-1	Fackles	_				-	- Inter	cepti	ons -	-	-F	umble	es —	
Year	Team GP	GS	Total	Solo	Asst	Sacks	Yds	TFL	No.	Yds	Ĺġ	TD	PD	FF	FR	Yds	ST Tackles
2021	Los Angeles Chargers15	2	21	13	8	1.0	9	1	0	0	_	0	0	0	0	0	5
2022	Los Angeles Chargers4	0	0	0	0	0	0	0	0	0	_	0	0	0	0	0	0
NFL To	tals	2	21	13	8	1.0	9	1	0	0	_	0	0	0	0	0	5



OTITO OGBONNIA * 93

DEFENSIVE LINE | UCLA 6-4 | 320 lbs | HOUSTON, TEXAS DRAFT 5 — 2022 EXPERIENCE: ROOKIE

2022: Appeared in the first three games, totaling six solo tackles...Supported the defensive front with five solo stops, including one for loss, in Week 3 vs. Jacksonville...In his first NFL game, helped support a defensive unit that totaled six sacks and three interceptions in the season-opening win over the divison-rival Raiders...vs. Las Vegas (Sept. 11): Collected a solo stop in run support in the second quarter...Also contributed on special teams...at Kansas City (Sept. 15): Saw action on 11 defensive snaps...vs. Jacksonville (Sept. 25): Recorded five solo stops, including one tackle for loss, in the outing...In the fourth quarter, dropped RB Travis Etienne for a loss of one yard to register his first NFL tackle for loss...at Houston (Oct. 2): Inactive (healthy scratch).

	20	22, L	OS	A	NG	EL	ES	CH	AR	G	ER	5			
Date Opp.	Res.	Games P/S	Tot	So		ckles Sk	Yd	TFL				tions TD		Fum	bles FR
09/15 at KC 09/25 Jax 10/02 at Hou 10/09 at Cle 10/17 Den 10/23 Sea 11/6 at Atl 11/13 at SF 11/20 KC 11/27 at Ari 12/04 at LV 12/11 Mia 12/18 Ten 12/26 at Ind	W L L L	1/0 1/0 1/0 1/0 0/0	1 0 5	1 0 5	0 0	0.0	0 0 0 -	0 0 1	0 0 0	0 0 0	=	0 0 0	0 0 0	0 0 0	0 0 0
01/01 LAR 01/07 at Den '22 TOTALS	2-2	3/0	6	6	0	0.0	0	1	0	0	_	0	0	0	0

				OTITO	OGBO	DNNIA	NFL S	STATE	STICS	3							ı
	— Tackles — — Interceptions — — Fumbles —																
Year	Team GP	GS	Total	Solo	Asst	Sacks	Yds	TFL	No.	Yds	Lg	TD	PD	FF	FR	Yds	ST Tackles
2022	Los Angeles Chargers3	0	6	6	0	0.0	0	1	0	0	_	0	0	0	0	0	0
NFL To	tals3	0	6	6	0	0.0	0	1	0	0	_	0	0	0	0	0	0



JOSHUA PALMER * 5

WIDE RECEIVER | TENNESSEE
6-1 | 210 lbs | BRAMPTON, ONTARIO, CANADA
DRAFT 3a — 2021
EXPERIENCE: 2ND NFL SEASON
2ND YEAR WITH CHARGERS

2022: Started each of the first four games at WR, totaling 14 catches for 159 yards (11.4 avg.) with one touchdown and a long grab of 45 yards...Experienced a career day in Week 3, leading the Chargers with 99 yards receiving on six receptions (16.5 avg.), all single-game career bests...Tallied a 45-yard catch-and-run in the Week 3 outing to help QB Justin Herbert register his 28th career completion of 40-plus yards, the most by any passer in the NFL since 2020...Has one rush for four yards...vs. Las Vegas (Sept. 11): Caught three passes for five yards (1.7 avg.) with a long of five yards...Rushed once, totaling four yards and a first down on third down on an end-around...at Kansas City (Sept. 15): Collected a season-high four catches for 30 yards, including a five-vard touchdown in the fourth quarter...Secured a first down or a touchdown on three of his four grabs...vs. Jacksonville (Sept. 25): Accounted for a career-high six receptions for 99 yards (16.5 avg.), with five of the grabs occuring in the second half...Moved the chains on five of his six receptions, helping the Chargers' offense gain first downs and sustain drives...Tallied a 45-yard catch-and-run in the Week 3 outing to help QB Justin Herbert register his 28th career completion of 40-plus yards, the most by

	20)22, L	.05	AN	GEL	EŞ	C	HAI	RGE	RS			
Date Op	p. Res.		No.		eiving Avg.	Lg	TD	Att	Ru Yds	shing Avg.	Lg	TD	Scrim Yds
09/11 LV		1/1	3	5	1.7	5	0	1	4	4.0	4	0	9
09/15 at KC		1/1	4	30	7.5	10	1	0	0	_	_	0	30
09/25 Ja:		1/1	6	99	16.5	45	0	0	0	_	_	0	99
10/02 at Ho		1/1	1	25	25.0	25	0	0	0	_	_	0	25
10/09 at Cle													
10/17 De													
10/23 Se 11/06 at At													
11/06 at At													
11/20 KC													
11/27 at Ar													
12/04 at LV													
12/11 Mi													
12/18 Te													
12/26 at Inc													
01/01 LA	R												
01/07 at De	n												
'22 TOTALS	2-2	4/4	14	159	11.4	45	1	1	4	4.0	4	0	163

any passer in the NFL since 2020...at Houston (Oct. 2): Secured one catch, a 25-yard grab on first down in the second quarter, the second-longest play of the day by the offensive unit.

			J	OSHUA	PALMI	ER NF	L STAT	ISTICS					
				— Re	ceiving	_			— R	ushing –			— Scrimmage —
Year	Team GP	GS	No.	Yds	Avg.	Lg	TD	Att	Yds	Avg.	Lg	TD	Yards
2021	Los Angeles Chargers17	5	33	353	10.7	36	4	1	6	6.0	6	0	359 163
2022	Los Angeles Chargers 4	4	14	159	11.4	45	1	1	4	4.0	4	0	163
NEL Tot	tals	9	47	512	10.9	45	5	2	10	5.0	6	0	522



DONALD PARHAM JR. * 89

TIGHT END | STETSON

6-8 | 237 lbs | LAKELAND, FLA.

FREE AGENT — 2020

EXPERIENCE: 3RD NFL SEASON

3RD YEAR WITH CHARGERS

2022: Inactive (hamstring) for the first four weeks of the season.

	20	22, L	.05	ANGE	LES	C	HAI	RGE	RS			
Date Opp.	Res.	Games P/S	No.	Receivi		TD	Att		shing Avg.	Lg	TD	Scrim Yds
09/11 LV 09/15 at KC 09/25 Jax	W L L	0/0 0/0 0/0 0/0 0/0		—Inactiv —Inactiv —Inactiv —Inactiv	e— e— e—				•	•		
'22 TOTALS	2-2	0/0	0	0 0.0	0	0	0	0	-	-	0	0

			DON	IALD P	ARHAM	JR. I	NFL ST	ATISTI	CS						
	— Receiving — — Rushing — — S														
Year	Team GP	GS	No.	Yds	Avg.	Lg	TD	Att	Yds	Avg.	Lg	TD	Yards		
2020	Los Angeles Chargers13	5	10	159	15.9	26	3	0	0		_	0	159		
2021	Los Angeles Chargers14	9	20	190	9.5	22t	3	0	0	_	_	0	190		
2022	Los Angeles Chargers 0	0	0	0	0	0	0	0	0	_	_	0	0		
NFL To	tals27	14	30	349	11.6	26	6	0	0			0	349		



TREY PIPKINS III > 79

TACKLE | SIOUX FALLS
6-6 | 307 lbs | APPLE VALLEY, MINN.
DRAFT 3 — 2019
EXPERIENCE: 4TH NFL SEASON
4TH YEAR WITH CHARGERS

2022: Made four starts at RT to begin the season...Helped the offense record a season-high 34 points in Week 4 against the Texans...Opened the season by anchoring an offensive front that did not allow a sack in the season-opening win against the Raiders...vs. Las Vegas (Sept. 11): Started at RT and helped the offensive line to not surrender a sack on the day...Kept QB Justin Herbert upright as the signal-caller produced the fourthbest passer-rating (129.4) by a Chargers QB in a season opener in franchise history...Protected Herbert as he collected his 80th career total touchdown, doing so in his 33rd career game, the second-fastest by any player in league annals...at Kansas City (Sept. 15): Started at RT...Protected QB Justin Herbert as he threw a touchdown pass to FB Zander Horvath, extending his passing touchdown streak to 23 games, which is the second-longest active streak in the NFL and tied for the third-longest in Chargers history...Left the game due to injury...vs. Jacksonville (Sept. 25): Started at RT and blocked for Herbert to help him surpass 900-career completions and 10,000-career passing yards...at Houston (Oct. 2): Started at RT and helped block RB Austin Ekeler en route to his fourth-career three-touchdown game... Protected QB Justin Herbert to help him achieve his 19th-career 300+-passing yard game, which are tied with QB Andrew Luck for most such games through three seasons in NFL history...helped the offense collect 27 points in the first half, which were the most by the Chargers in the first half since 2018.

	TREY PIPKINS III NFL GAMES	
Year	Team GP	GS
2019	Los Angeles Chargers	3
2020	Los Angeles Chargers	5
2021	Los Angeles Chargers12	2
2022	Los Angeles Chargers4	4
NFL To	tals	14



TROY REEDER * 42

LINEBACKER | DELAWARE 6-3 | 245 lbs | WILMINGTON, DEL. UFA (LAR) — 2022 EXPERIENCE: 4TH NFL SEASON 1ST YEAR WITH CHARGERS

2022: In his first four games as a member of the Chargers, leads the team in special teams snaps contributed to with 83...Helped the Bolts secure the club's third-straight Week 1 victory...vs. Las Vegas (Sept. 11): Shared the team-lead with 19 special teams snaps contributed to...at Kansas City (Sept. 15): Contributed to 25 special teams snaps, which were the second-most by a Chargers player...vs. Jacksonville (Sept. 25): Contributed to a team-high 21 special teams snaps...at Houston (Oct. 2): Contributed to 18 special teams snaps, which were tied for a team high.

	20	22, L	05	A	NG	EL	ES	CH	AR	G	ER	S			
Date Opp.	Res.	Games P/S	Tot	So		ckles Sk	Yd	TFL	No.			tions TD	PD	Fum	bles FR
09/15 at KC 09/15 at KC 10/02 at Hou 10/09 at Cle 10/17 Den 10/23 Sea 11/6 at Atl 11/13 at SF 11/20 KC 11/27 at Ari 12/04 at LV 12/11 Mia 12/18 Ten 12/26 at Ind 01/01 LAR	W L L W	1/0 1/0 1/0 1/0 1/0	0 0 0 0	0 0 0	0 0 0 0	0.0 0.0 0.0 0.0	0 0 0	0 0 0	0 0 0 0	0 0 0 0		0 0 0 0	0 0 0	0 0 0 0	0 0 0
'22 TOTALS	2-2	4/0	0	0	0	0.0	0	0	0	0	-	0	0	0	0

	TROY REEDER NFL STATISTICS																
			-1	Tackles					ALLO	– Inter	cepti	ons -		- F	umble	es —	
Year	Team GP	GS	Total	Solo	Asst	Sacks	Yds	TFL	No.	Yds	Ĺġ	TD	PD	FF	FR	Yds	ST Tackles
2019	Los Angeles Rams16	8	53	32	21	0.0	0	0	0	0	_	0	0	2	0	0	5
2020	Los Angeles Rams16	7	73	46	27	3.0	12	5	0	0	_	0	2	0	0	0	8
2021	Los Angeles Rams17	10	90	48	42	2.0	9	6	2	2	2	0	6	0	0	0	1
2022	Los Angeles Chargers4	0	0	0	0	0.0	0	0	0	0	_	0	0	0	0	0	0
NFL To	tals	25	216	126	90	5.0	21	11	2	2	2	0	8	2	0	0	14
POST	SEASON		-1	Tackles	_					- Inter	cepti	ons -	-	- F	umble	es —	
Year	Team GP	GS	Total	Solo	Asst	Sacks	Yds	TFL	No.	Yds	Ĺġ	TD	PD	FF	FR	Yds	ST Tackles
2020	Los Angeles Rams2	2	20	6	14	0.0	0	0	0	0	_	0	1	0	0	0	0
2021	Los Angeles Rams4	3	16	9	7	0.0	0	0	0	0	_	0	1	0	0	0	0
Postsea	son Totals6	5	36	15	21	0.0	0	0	0	0		0	2	0	0	0	0




RICHARD RODGERS * 82

TIGHT END | CALIFORNIA 6-4 | 257 lbs | WORCESTER, MASS. FREE AGENT — 2022 EXPERIENCE: 7TH NFL SEASON 1ST YEAR WITH CHARGERS

2022: Has appeared in all four games since joining the Chargers prior to Week 1...Activated each of the first three weeks (Gameday Elevation), before being elevated to the active roster prior to Week 4...**vs. Las Vegas (Sept. 11):** Made Chargers debut.

	20	22, L	.05	AN	GEL	ES	C	HAI	RGE	RS			
Date Opp.	Res.	Games P/S	No.		eiving Avg.		TD	Att	Ru Yds	shing Avg.	Lg	TD	Scrim Yds
09/15 at KC 09/25 Jax 10/02 at Hou 10/09 at Cle 10/17 Den 10/23 Sea 11/06 at Atl 11/13 at SF 11/20 KC 11/27 at Ari 12/04 at LV 12/11 Mia 12/18 Ten 12/26 at Ind 01/01 LAR	W L L W	1/0 1/0 1/0 1/0 1/0	0 0 0	0 0 0 0	-	=	0 0 0	0 0 0 0	0 0 0	-	=	0 0 0	0 0 0 0
'22 TOTALS	2-2	4/0	0	0	-	-	0	0	0	-	-	0	0

			RIC	HARD I	RODGEI	RS NF	L STAT	ristics					
				– Re	eceiving	_			— R	ushing –			— Scrimmage —
Year	Team GP	GS	No.	Yds	Avg.	Lg	TD	Att	Yds	Avg.	Lg	TD	Yards
2014	Green Bay	5	20	225	11.3	43	2	0	0			0	225
2015	Green Bay	12	58	510	8.8	61t	8	1	11	11.0	11	0	521
2016	Green Bay	6	30	271	9.0	22	2	0	0	_	_	0	271
2017	Green Bay	1	12	160	13.3	36	1	0	0	_	_	0	160
2018	Philadelphia	0	1	7	7.0	7	0	0	Ó	_	_	0	7
2019	Philadelphia 1	0	0	0	_	_	Ó	0	Ó	_	_	0	0
2020	Philadelphia	4	24	345	14.4	33t	2	0	0	_	_	0	345
2021	Philadelphia 3	Ó	2	11	5.5	9	Ō	Ö	Ö	_	_	Ö	11
2022	Los Angeles Chargers 4	Ó	0	0	_	_	Ö	Ö	Ö	_	_	Ö	0
NFL To	tals	28	147	1,529	10.4	61t	15	0	0	-	_	0	1,540



CHRIS RUMPH II + 94

OUTSIDE LINEBACKER | DUKE 6-2 | 244 lbs | GAINESVILLE, FLA. DRAFT 4 — 2021 EXPERIENCE: 2ND NFL SEASON 2ND YEAR WITH CHARGERS

2022: Contributed both defensively and on special teams in each of the first four games...Owns a team-best four tackles on special teams...vs. Las Vegas (Sept. 11): Played 11 snaps on defense, providing run support and pass rush aid, while also co-leading the team with 19 special teams snaps played...Contributed to a defense that secured six sacks and three takeaways to grant the Bolts the club's third-straight Week 1 victory...at Kansas City (Sept. 15): Totaled two tackles on punt coverage, leading the Chargers in special teams stops in the game...vs. Jacksonville (Sept. 25): Contributed one tackle and one pass defensed... Batted down a QB Trevor Lawrence pass attempt at the line-of-scrimmage on second down in the first quarter, forching a third-and-short...at Houston (Oct. 2): Provided one quarterback hit and one tackle on punt coverage.

	20	22, L	OS	A	NG	EL	ES	CH	AR	GI	R	5			
Date Opp.	Res.	Games P/S	Tot	So	Tac As	kles Sk	Yd	TFL		Inte	rcep	tions TD	PD	Fum	bles FR
09/11 LV 09/15 at KC 09/25 Jax 10/02 at Hou 10/09 at Cle 10/17 Den 10/23 Sea 11/6 at Atl 11/13 at SF 11/20 KC 11/27 at Ari 12/04 at LV 12/11 Mia 12/18 Ten 12/26 at Ind 01/01 LAR	W L L W	1/0 1/0 1/0 1/0 1/0	0 0 1 0	0 0 0 0	0 0 1 0	0.0 0.0 0.0 0.0	0 0 0	0 0 0	0 0 0	0 0 0 0		0	0 0 1 0	0 0 0	0 0 0
'22 TOTALS	2-2	4/0	1	0	1	0.0	0	0	0	0	-	0	1	0	0

				CHRIS	RUM	IPH II I	NFL S	TATIS	STICS								
	— Tackles — — Interceptions — — Fumbles —																
Year																ST Tackles	
2021	Los Angeles Chargers16	0	14	7	7	1.0	5	2	0	0	_	0	0	0	0	0	5
2022	Los Angeles Chargers4	0	0	0	0	0	0	0	0	0	_	0	0	0	0	0	4
NEI To	tals 20	0	14	7	7	10	5	2	0	0		0	0	٥	0	0	9



JAMAREE SALYER * 68

GUARD | GEORGIA 6-4 | 325 lbs | ATLANTA, GA. DRAFT 6a — 2022 EXPERIENCE: ROOKIE

2022: Appeared in each of the team's first four games of the season, making his first career start, playing at LT, in Week 4 against the Texans......Contributed on special teams, primarily the field goal protection unit, in his first career NFL game, the Chargers' season-opening win...vs. Las Vegas (Sept. 11): Contributed to five special teams snaps, primarily on the field goal protection unit...at Kansas City (Sept. 15): Played in four special teams snaps, primarily on the field goal protection unit... vs. Jacksonville (Sept. 25): Contributed to two special teams snaps... at Houston (Oct. 2): Made his first career NFL start, playing at LT, and helped block RB Austin Ekeler en route to his fourth-career three-touchdown game...Protected QB Justin Herbert to help him achieve his 19th-career 300+-passing yard game, which are tied with QB Andrew Luck for most such games through three seasons in NFL history...helped the offense collect 27 points in the first half, which were the most by the Chargers in the first half since 2018.

	JAMAREE SALYER NFL GAMES	
Year	Team GP	GS
2022	Los Angeles Chargers4	1
	tals	1



ASANTE SAMUEL JR. + 26

CORNERBACK | FLORIDA STATE
5-11 | 180 lbs | FORT LAUDERDALE, FLA.
DRAFT 2 — 2021
EXPERIENCE: 2ND NFL SEASON
2ND YEAR WITH CHARGERS

2022: Started each of the first four games at CB, totaling 16 tackles (14 solo), one interception, one tackle for loss and a share of the team-lead with four passes defensed...In the seasonopening win, secured his third career interception, helping the Chargers defense force three interceptions of QB Derek Carr on the afternoon, leading to a season-opening victory over the division-rival Raiders...vs. Las Vegas (Sept. 11): In consistent coverage of Raiders WR Davante Adams, logged an interception and an addition pass defensed, both in coverage of Adams, in the win...With the Raiders driving early in the fourth quarter, picked off a deep pass intended for Adams at the Chargers' two-yard line to prevent a score and secure the second takeaway of the day for Los Angeles' defense...at Kansas City (Sept. 15): Amassed three tackles (two solo) and one pass defensed in pass coverage... On the second-and-goal, batted the ball away from TE Jody Fortson to secure the pass defensed and force a third-and-goal... vs. Jacksonville (Sept. 25): Secured four tackles (three solo) in coverage...Forced an incompletion in coverage of WR Christian Kirk, tallying his team-best fourth pass defensed of the season... at Houston (Oct. 2): Provided five solo stops in pass coverage, one of which registered as a tackle for loss...In the second quarter, snuffed out a short pass to WR Brandin Cooks, dropping Cooks for a loss of three yards to log his second-career tackle for loss and first of the season.

	20	22, L	OS	A	NG	EL	ES	CH	AR	G	R	5			
Date Opp.	Res.	Games P/S	Tot	So	Tac As	kles Sk	Yd	TFL	No.	Inte	rcep	tions TD	PD	Fum	bles FR
09/11 LV 09/15 at KC 09/25 Jax 10/02 at Hou 10/09 at Cle 10/17 Den 10/23 Sea 11/6 at Atl 11/13 at SF 11/20 KC 11/27 at Ari 12/04 at LV 12/11 Mia 12/18 Ten 12/26 at Ind 01/01 LAR	W L L W	1/1 1/1 1/1 1/1	3 4 5	4 2 3 5 5	0	0.0 0.0 0.0 0.0	 	0 0 0 1	1 0 0 0	0 0 0	0	0 0 0	2 1 1 0	0 0 0	0 0 0
'22 TOTALS	2-2	4/4	16	14	2	0.0	0	1	1	0	0	0	4	0	0

			AS	SANTE	SAM	UEL JE	R. NFI	STA	TISTI	CS							
	— Tackles — — — Interceptions — — Fumbles —																
Year	Team GP	GS	Total	Solo	Asst	Sacks	Yds	TFL	No.	Yds	Lg	TD	PD	FF	FR	Yds	ST Tackles
2021	Los Angeles Chargers12	12	43	33	10	0.0	0	1	2	26	26	0	11	0	0	0	0
2022	Los Angeles Chargers4	4	16	14	2	0.0	0	1	1	0	0	0	4	0	0	0	0
NFL To	tals16	16	59	47	12	0.0	0	2	3	26	26	0	15	0	0	0	0



JK SCOTT ≠ 16


PUNTER | ALABAMA
6-5 | 208 lbs | DENVER, COLO.
FREE AGENT — 2022
EXPERIENCE: 4TH NFL SEASON
1ST YEAR WITH CHARGERS

2022: Has punted 18 times, registering a 44.4-yard average (42.4 net) with eight punts being downed inside of the opponent's 20-yard line and zero touchbacks...Through the first four weeks, has eight punts downed inside of the opponent's 20-yard line, which are tied for the fourth-most in the NFL among punters with zero touchbacks and also rank tied for the third-most by a Chargers punter through the first four games (since 2000)...vs. Las Vegas (Sept. 11): In the season-opening win, controlled the field position element by registering a 48.0-yard net average, the highest mark in the NFL in Week 1 and the second-best performance by a Chargers punter on Kickoff Weekend in franchise history...With the help of his coverage unit, closed out the opening quarter by placing a punt inside of the Raiders' fiveyard line, which was ultimately downed at the Las Vegas two-yard line...at Kansas City (Sept. 15): Placed three punts inside of Kansas City's 20-yard line, which ties as the second-most by any punter in the NFL in Week 2...Finished the game with six punts for 243 yards (43.9 avg.) wiht a net mark of 39.5 yards per punt with a long oof 53 yards...vs. Jacksonville (Sept. 15): Tallied a 43.8-yard average (39.3 net) on four punts with a long of 50 yards and one

	20	22, L	.05	AN	GEL	ES	C	HAI	RGE	RS			
Date Opp.	Res.	GP	No.	Yds	Gross Avg.	Lg	ТВ	In20	Net Yds	Net Avg.	Blk.	Ret.	Yds
09/11 LV 09/11 at KC 09/25 Jax	W L L	1 1 1	4 6 4	196 243 175	49.0 43.9 43.8	51 53 50	0	1 3 1	192 237 157	48.0 39.5 39.3	0	2 2 3 2	4 6 18
10/02 at Hou 10/09 at Cle 10/17 Den	w	i	4	185	46.3	53	Ö	3	177	44.3	Ö	2	8
10/23 Sea 11/6 at Atl 11/13 at SF 11/20 KC													
11/27 at Ari 12/04 at LV 12/11 Mia													
12/18 Ten 12/26 at Ind 01/01 LAR													
01/07 at Den '22 TOTALS	2-2	4	18	799	44.4	53	0	8	763	42.4	0	9	36

punt downed inside of Jacksonville's 20-yard line...at Houston (Oct. 2): Matched a season-high with three punts downed inside of Houston's 20-yard line...Finished the day with a 46.3-yard average (44.3 net) on four punts with a long of 53 yards.

				V 000T		0717107	100					
			J	K SCUI	INFL	STATIST	IUS .					
			— Gro	ss —		— Орр	onent —					
Year	Team GP	No.	Yards	Avg.	Lg	Ret	Yards	Net Avg.	In 20	TB	FC	Block
2018	Green Bay	71	3,176	44.7	67	20	206	38.8	19	9	27	1
2019	Green Bay	77	3,386	44.0	66	26	233	39.9	29	4	25	0
2020	Green Bay	46	2,092	45.5	62	17	291	37.0	15	3	10	1
2021	Jacksonville 1	4	159	39.8	47	0	0	39.8	0	0	0	0
2022	Los Angeles Chargers 4	18	799	44.4	53	9	36	42.4	8	0	7	0
	tals	216	9,612	44.5	67	72	766	39.1	71	16	69	2
POST	SEASON		— Gro	ss —		— Орр	onent —					
Year	Team GP	No.	Yards	Avg.	Lg	Ret	Yards	Net Avg.	In 20	TB	FC	Block
2019	Green Bay	8	345	43.1	62	2	36	38.6	2	0	2	0
2020	Green Bay	5	222	44.4	55	2	10	42.4	1	0	2	0
NFL To	tals	13	567	43.6	62	4	46	40.1	3	0	4	0



RASHAWN SLATER - 70

TACKLE | NORTHWESTERN
6-4 | 315 lbs | SUGAR LAND, TEXAS
DRAFT 1 — 2021
EXPERIENCE: 2ND NFL SEASON
2ND YEAR WITH CHARGERS

2022: Placed on Reserve/Injured (biceps) following Week 3... Started each of the first three games at LT...Opened the season by anchoring an offensive front that did not allow a sack in the season-opening win against the Raiders...vs. Las Vegas (Sept. 11): Started at LT and helped the offensive line to not surrender a sack on the day...Kept QB Justin Herbert upright as the signal-caller produced the fourth-best passer-rating (129.4) by a Chargers QB in a season opener in franchise history...Protected Herbert as he collected his 80th career total touchdown, doing so in his 33rd career game, the second-fastest by any player in league annals...at Kansas City (Sept. 15): Started at LT...Protected QB Justin Herbert as he threw for 334 yards and three touchdowns,

	RASHAWN SLATER NFL GAMES	
Year	Team GP	GS
2021	Los Angeles Chargers16	16
2022	Los Angeles Chargers3	3
NFL To	tals	19

extending his passing touchdown streak to 23 games, which is the second-longest active streak in the NFL and tied for the third-longest in Chargers history...vs. Jacksonville (Sept. 25): Started at LT and and blocked for Herbert to help him surpass 900-career completions and 10,000-career passing yards before exiting the game in the third quarter due to an injury.



ISAIAH SPILLER + 28

RUNNING BACK | TEXAS A&M 6-1 | 215 lbs | SPRING, TEXAS DRAFT 4 — 2022 EXPERIENCE: ROOKIE

2022: Inactive (healthy scratch) for the first four games of the season.

		20	22, L	.05	AN	GEL	ES	C	HAI	RGE	RS			
OFFENSI	VE STA	TISTIC	S	l					ı					
Date	Opp.	Res.	Games P/S	No.		eiving Avg.		TD	Att		shing Avg.	l a	TD	Scrim Yds
09/11	LV	W	0/0	NO.		ctive-		עו	ALL	ius	Avy.	Ly	עו	ius
09/15 at		Ë	0/0			ctive-								
09/25	Jax	L	0/0			ctive-								
10/02 at		W	0/0		—Ina	ctive-	•							
10/09 at 10/17	Den													
10/17	Sea													
11/06 at	Atl													
	SF													
11/20 11/27 at	KC													
11/2/ at														
12/11	Mia													
12/18	Ten													
12/26 at														
01/01 01/07 at	LAR													
122 TOTA		2-2	0/0	0	0	0,0	0	0	0	0		_	0	0
RETURN	STATIS	TICS	Games		Kickoff	. Datum				Decemb	Retur			Ret.
Date	Opp.	Res.	Played	No.		Avg.		TD	Att		Avg.		TD	Yds
09/11	LV	W	0		—Ina	ctive-								
09/15 at		Ļ	0			ctive-								
09/25 10/02 at	Jax	L	0			ctive-								
10/02 at		L	U		-IIIa	ctive-								
10/03 at	Den													
10/23	Sea													
11/06 at														
11/13 at 11/20	SF KC													
11/20 11/27 at														
12/04 at														
12/11	Mia													
12/18	Ten													
12/26 at 01/01	Ina LAR													
01/07 at	Den													

			I	SAIAH	SPILLE	R NFI	L STAT	ISTICS					
Year	Team GP	– Lg	TD	— Scrimmage — Yards									
2022	Los Angeles Chargers 0	0	0	0	0	Ō	0	0	0	0	Ō	0	0
NFL To	tals	0	0	0	0	0	0	0	0	0	0	0	0



EASTON STICK * 2

QUARTERBACK | NORTH DAKOTA STATE6-1 | 224 lbs | OMAHA, NEB.
DRAFT 5 — 2019
EXPERIENCE: 4TH NFL SEASON
4TH YEAR WITH CHARGERS

2022: Inactive (healthy scratch) each of the first two weeks before being active, but did not play, in Week 3...Returned to inactive (healthy scratch) in Week 4.

	20	22, L	.05	ANG	ELE	S CH	AR	GER	25		
Date Opp.	Res.	Games P/S	Att	Стр	Pct.	Yards		Int	Lg	Sk	Rating
09/11 LV 09/15 at KC 09/25 Jax 10/02 at Hou 10/09 at Cle 10/17 Den 10/23 Sea 11/06 at Atl 11/13 at SF 11/20 KC 11/27 at Ari 12/04 at LV 12/11 Mia 12/18 Ten 12/26 at Ind 01/01 LAR 01/07 at Den	W L L	0/0 0/0 0/0 0/0 0/0				– Ina – Did N	ctive – ctive – ot Play ctive –	- / –			
'22 TOTALS	2-2	0/0	0	0	0.0	0	0	0	-	0	-

				EASTON S	STICK N	IFL S	TATIS	TICS									
	— Passing — — Rushing — — Rushing — — Rushing — — — Rushing —																
Year	Team GP	GS	Att	Cmp Pct.	Yards	Y/A	TĎ	Int	Lg	Sk	Lost	Rating	Att	Yds	Avg.	Lg	TD
2020	Los Angeles Chargers1	0	1	1 100.0	4	4.0	0	0	4	0	0	83.3	1	-2	-2.0	-2	0
2021	Los Angeles Chargers 0	0	0	0.0	0	_	0	0	_	0	0	0.0	0	0	_	_	0
2022	Los Angeles Chargers 0	0	0	0.0	0	_	0	0	_	0	0	0.0	0	0	_	_	0
NFL To	tals	0	1	1 100.0	4	4.0	0	0	4	0	0	83.3	1	-2	-2.0	-2	0




JA'SIR TAYLOR * 36

DEFENSIVE BACK | OLE MISS 5-10 | 185 lbs | ASBURY PARK, N.J. DRAFT 6b — 2022 EXPERIENCE: ROOKIE

2022: Primarily contributed on special teams in each of the first four games...vs. Las Vegas (Sept. 11): In the fourth quarter, provided quality coverage on JK Scott's punt, tackling Raiders WR Hunter Renfrow after a minimal gain, helping the Chargers' continue to succeed in the game's field position battle...Finished the game with 16 special teams snaps played, which tied for the second-most on the team...at Kansas City (Sept. 15): Saw action on each 22 special teams snaps...vs. Jacksonville (Sept. 25): Contributed to 16 special teams plays...at Houston (Oct. 2): Saw action on 18 special teams snaps.

	20	22, L	05	A	NG	EL	ES	CH	AR	RGI	ER	5			
Date Opp.	Res.	Games P/S	Tot	So		ckles Sk	Yd	TFL	No.		rcept	tions TD	PD	Fum	bles FR
09/11 LV 09/15 at KC 09/25 at Countries of	W L L W	1/0 1/0 1/0 1/0 1/0	0 0 0 0	0 0 0 0	0 0 0 0	0.0 0.0 0.0 0.0	0 0 0 0	0 0 0	0 0 0 0	0 0 0 0	=======================================	0 0 0 0	0 0 0	0 0 0 0	0 0 0
'22 TOTALS	2-2	4/0	0	0	0	0.0	0	0	0	0	-	0	0	0	0

				JA'SI	R TAY	/LOR N	IFL S	TATIS	TICS								
Voor	— Tackles — — Interceptions — — Fumbles — Year Team GP GS Total Solo Asst Sacks Yds TFL No. Yds Lg TD PD FF FR Yds ST Tackles																
2022	Los Angeles Chargers4		1 Otal	<u>3010</u>	ASSL			11-	NO.	1 us		<u> </u>	PD	FF		ius	31 Identes
		- 0	0	- 0	- 0	0.0	- 0	U	U	- 0		- 0	- 0	U	- 0		
NFL To	tals4	0	0	0	0	0.0	0	0	0	0	_	0	0	0	0	0	2



JERRY TILLERY * 99

DEFENSIVE LINE | NOTRE DAME 6-6 | 295 lbs | SHREVEPORT, LA. DRAFT 1 — 2019 EXPERIENCE: 4TH NFL SEASON 4TH YEAR WITH CHARGERS

2022: Contruibuted in each of the first four games, providing support primarily in run defense...Has five tackles (four solo) and one strip sack...vs. Las Vegas (Sept. 11): Saw action on 29 defensive snaps, primarily contributing in run support...at Kansas City (Sept. 15): Secured two tackles (one solo) in run support, dropping RB Clyde Edwards-Helaire on both occasions...vs. Jacksonville (Sept. 25): Registered two solo stops in run support...at Houston (Oct. 2): Tallied first sack of the season, dropping QB Davis Mills for a loss of seven yards in the fourth quarter, also forcing a fumble of Mills to register the Chargers' league-leading 14th strip sack and AFC-leading 23rd forced fumble since the start of last season.

	20)22, L	05	A	NG	EL	ES	CH	AR	RGI	ER	S			
Date Opp.	Res.	Games P/S	Tot	So		kles Sk	Yd	TFL	No.		rcep Lg	tions	PD	Fum	bles FR
09/11 LV 09/15 at KC 09/25 Jax 10/02 at Hou	W L L W	1/0 1/0 1/0 1/0	0 2 2 1	0 1 2 1	0 1 0 0	0.0 0.0 0.0 1.0	0 0 0 7	0 0 0	0 0 0	0 0 0	=	0 0	0 0 0	0 0 0 1	0 0 0
10/09 at Cle 10/17 Den 10/23 Sea 11/6 at Atl															
11/13 at SF 11/20 KC 11/27 at Ari															
12/04 at LV 12/11 Mia 12/18 Ten 12/26 at Ind															
01/01 LAR 01/07 at Den '22 TOTALS	2-2	4/0	5	4	1	1.0	7	0	0	0	_	0	0	1	0

				JERF	RY TIL	LERY	NFL S	STATI	STICS								
	— Tackles — — Interceptions — — Fumbles —																
Year	Team GP	GS	Total	Solo	Asst	Sacks	Yds	TFL	No.	Yds	Ĺg	TD	PD	FF	FR	Yds	ST Tackles
2019	Los Angeles Chargers15	3	17	9	8	2.0	11.5	3	0	0	_	0	0	0	0	0	0
2020	Los Angeles Chargers16	11	30	19	11	3.0	24	3	0	0	_	0	2	2	1	0	0
2021	Los Angeles Chargers16	15	51	24	27	4.5	38	6	0	0	_	0	0	0	0	0	0
2022	Los Angeles Chargers4	0	5	4	1	1.0	7	0	0	0	_	0	0	1	0	0	0
NFL To	tals 51	29	103	56	47	10.5	80.5	12	0	0	_	0	2	3	1	0	0



DRUE TRANQUILL * 49

LINEBACKER | NOTRE DAME
6-2 | 234 lbs | FORT WAYNE, IND.
DRAFT 4 — 2019
EXPERIENCE: 4TH NFL SEASON
4TH YEAR WITH CHARGERS

2022: Tallied three starts at LB and compiled a Chargers secondbest 33 tackles (22 solo)...Anchored a defensive unit that totaled six sacks and three interceptions, one of which was his own, in the season-opening win over the division-rival Raiders...Recorded a career-high nine solo tackles in Week 3 against Jacksonville... vs. Las Vegas (Sept. 11): Started at LB and secured his first career interception, picking off Raiders QB Derek Carr late in the second quarter, returning the takeaway 20 yards to give the offense possession with favorable field position, which the offense turned into a touchdown to take a 10-3 lead into halftime...Finished the game with five tackles three solo...at Kansas City (Sept. 15): Started at LB and compiled a team second-best seven tackles (four solo)...vs. Jacksonville (Sept. 25): Compiled a team-best 11 tackles (nine solo)...His nine solo tackles against the Jaguars were a career high...at Houston (Oct. 2): Started at LB and led the defense in tackles for the second-consecutive week with 11 (six solo)...recorded consecutive weeks with 10+-tackles for the first time in his career... Helped the Chargers defense limit the Texans to seven points in the first half, the fewest allowed by the defense in the first half since the beginning of the 2021 season.

	20	22, L	OS	A	NG	EL	ES	CH	AR	G	₽R	S			
Date Opp.	Res.	Games P/S	Tot	So		kles Sk	Yd	TFL	No.			tions TD		Fum	bles FR
09/11 LV 09/15 at KC 09/25 Jax 10/02 at Hou 10/09 at Cle 10/17 Den 10/23 Sea 11/6 at Atl	W L L W	1/1 1/1 1/0 1/1	5 6 11 11	3 4 9 6	2	0.0 0.0 0.0 0.0	0 0 0	0 0 0	0 0 0	20 0 0 0	20 -	0 0 0	1 0 1 0	0 0 0	0 0 0
11/13 at SF 11/20 KC 11/27 at Ari 12/04 at LV 12/11 Mia 12/18 Ten															
12/26 at Ind 01/01 LAR 01/07 at Den 122 TOTALS	2-2	4/3	33	22	11	0.0	0	0	1	20	20	0	2	0	0

				DRUE	TRAN	IQUILL	NFL.	STAT	ISTIC	S							
	— Tackles — — Interceptions — — Fumbles —																
Year	Team GP	GS	Total	Solo	Asst	Sacks	Yds	TFL	No.	Yds	Ľg	TD	PD	FF	FR	Yds	ST Tackles
2019	Los Angeles Chargers15	3	64	50	14	0.0	0	4	0	0	_	0	1	0	0	0	11
2020	Los Angeles Chargers1	1	1	1	0	0.0	0	0	0	0	_	0	0	0	0	0	0
2021	Los Angeles Chargers14	7	70	42	28	1.5	14	5	0	0	_	0	1	0	1	0	6
2022	Los Angeles Chargers4	3	33	22	11	0.0	0	0	1	20	20	0	2	0	0	0	2
NFL To	tals	14	168	115	53	1.5	14.0	9	1	20	20	0	4	0	1	0	19



DERREK TUSZKA * 59

OUTSIDE LINEBACKER | NORTH DAKOTA STATE 6-5 | 246 lbs | WARNER, S.D. WAIVERS (TENNESSEE) — 2022 EXPERIENCE: 3RD NFL SEASON 1ST YEAR WITH CHARGERS

2022: Made his Chargers debut in Week 4 against the Houston Texans...at Houston (Oct. 2): Contributed to nine snaps with the defense, as well as playing six snaps on special teams.

2022 (**Prior to LAC**): After spending training camp with the Pittsburgh Steelers, was waived during final roster cuts and subsequently claimed by the Tennessee Titans...Started at LB in the Titans' Week 3 win over the Raiders, securing two tackles (one solo)...Inactive each of the first two weeks...**vs. Las Vegas** (**Sept. 25**): Started at LB, his first starting nod with Tennessee, and collected two tackles (one solo) in the outing...Logged lone solo stop in run support, corralling RB Josh Jacobs in the first quarter... Also contributed on special teams.

2021: Appeared in 15 games for the Steelers after being signed to the club's practice squad following training camp with the Denver Broncos...Registered 16 tackles (seven solo), two sacks, two quarterback hits, one tackle for loss and one forced fumble defensively, as well as two tackles in coverage support on special teams...Spent the first three weeks on the practice squad before being elevated to the active roster in Week 4...vs. Cincinnati (Sept. 26): In his first gameday (practice squad) elevation, secured two second-half tackles (one solo) in run support in his Steelers debut...at Cincinnati (Nov. 28): Registered first-career QB hit, knocking down QB Joe Burrow, in the loss to the Bengals...vs. **Tennessee (Dec. 19):** Tallied a career-high three tackles (one solo) and one strip-sack...Late in the fourth quarter, as Tennessee was attempting to mount a comeback-win, dropped QB Ryan Tannehill for a loss of eight yards and jarred the ball loose, registering his first career sack and first career forced fumble on the play...vs. Cleveland (Jan. 3): In the final home game of the season, totaled two solo stops, including one sack in the fourth quarter, in the winning effort...Dropped QB Baker Mayfield for a loss of five yards to force a third-and-long in the fourth quarter, helping thwart a comeback effort of the division-rival Browns.

2020: Appeared in nine games for the Broncos as a rookie after being selected by the club in the seventh round of the 2020 NFL Draft...Primarily contributed on special teams, totaling four tackles in coverage support...Secured two tackles (one solo) on the season defensively...Spent Weeks 8 through 13 on Reserve/Injured (hamstring)...vs. Tennessee (Sept. 14): Made NFL debut, primarily contributing on special teams...Collected first-career NFL tackle on punt coverage on Denver's first punt of the game... at New England (Oct. 18): After an errant snap by the Patriots, touched down QB Cam Newton after Newton had recovered the fumble to register his first career solo tackle and tackle for loss defensively...vs. Las Vegas (Jan. 3): Closed out the season with

	20)22, L	.05	A	NG	EL	ES	СН	AR	RGI	ER	S			
Date 0	pp. Res		Tot	So		kles Sk	Yd	TFL				tions TD		Fum	bles FR
09/11 L\ 09/15 at K 09/25 Ja		0/0 0/0 0/0		- N	lot o	n tea n tea n tea	m —								
10/02 at H 10/09 at C 10/17 D 10/23 S	lou W le en ea	1/0	0	o o		0.0	0	0	0	0	-	0	0	0	0
11/6 at A 11/13 at S 11/20 K 11/27 at A	F C														
12/04 at L' 12/11 M 12/18 To	V Ilia en														
01/07 at D	AR en														
'22 TOTALS	2-2	1/0	0	0	0	0.0	0	0	0	0	-	0	0	0	0

one tackle in run support in the second quarter.

COLLEGE: Over five seasons, three starting at DE, at North Dakota State (2015-19), capped his tenure as Missouri Valley Football Conference Defensive Player of the Year and a First-Team All-America selection in 2019 after collecting 13.5 sacks... Finished career ranked fifth all-time in program history with 29.5 career sacks, accounting for 42 career tackles for loss...Played in 53 games (34 starts), helping lead the Bison to four FCS National Championships and five conference titles...Over his five seasons, including as a redshirt freshman in 2015, North Dakota State garnered a 70-5 record...Appeared in 14 career NCAA playoff games totaling 35 tackles with 12.0 tackles for loss and 10.5 sacks...Graduated from North Dakota State with a bachelor's degree in crop and weed sciences.

PERSONAL: Born in Warner, S.D. ...Owns and operates his own airplane...Brother, Jarrod, also spent five seasons as a defensive end at North Dakota State (2013-17)...**High School:** Attended Warner High School in Warner, S.D. ...Over his prep career, played linebacker, safety, running back, wide receiver, tight end, long snapper, punter and kicker, totaling 342 tackles, 45 tackles for loss, 12 sacks, six forced fumbles, while rushing 138 times for 1,460 yards and catching 14 passes for 247 yards, scoring 23 touchdowns...Also played basketball and competed in track & field.

DERREK TUSZKA NFL STATISTICS — Tackles — Total Solo Asst — Interceptions — . Yds Lg TD — Fumbles — 0 1 **Year** 2020 2021 2022 0.0 2.0 0.0 0.0 Yds | ST Tackles GP FF Team Yds PD Denver......9 Pittsburgh.....15 0 0 NFL Totals......26 2.0



KYLE VAN NOY * 8

OUTSIDE LINEBACKER | BRIGHAM YOUNG 6-3 | 250 lbs | RENO, NEV. FREE AGENT — 2022 EXPERIENCE: 9TH NFL SEASON 1ST YEAR WITH CHARGERS

2022: Tallied 14 tackles (10 solo) with two passes defensed in his first four appearances with the Chargers,making two starts...vs. Las Vegas (Sept. 11): Totaled three tackles (two solo) defensively in his first appearance with Los Angeles...at Kansas City (Sept. 15): Totaled two tackles (one solo) with one quarterback hit and two passes defensed...Recorded at least two passes defensed for the fourth time in his career...vs. Jacksonville (Sept. 25): Made his first start of the season at LB, tallying five tackles (four solo) and a tackle for loss...at Houston (Oct. 2): Made his second-consecutive start, making four tackles (three solo)...Helped the Chargers defense limit the Texans to seven points in the first half, the fewest allowed by the defense in the first half since the beginning of the 2021 season.

	20)22, L	OS	A	NG	EL	ES	CH	AR	G	ER	5			
Date Op	p. Res.	Games P/S	Tot	So		kles Sk	Yd	TFL	No.			tions TD		Fum	bles FR
09/11 LV	W	1/0	3	2		0.0	0	0	0	0	=	0	0	0	0
09/15 at KC	L	1/0	2 5 4	1	1	0.0	0	0	0	0	-	0	2	0 0	0
09/25 Jax		1/1	5	4		0.0	0	1	0	0	_	0	0	0	0
10/02 at Ho		1/1	4	3	1	0.0	0	0	0	0	-	0	0	0	0
10/09 at Cle															
10/17 Dei															
10/23 Sea 11/6 at Atl	1														
11/6 at Atl 11/13 at SF															
11/20 KC															
11/27 at Ari															
12/04 at LV															
12/11 Mia															
12/18 Ten															
12/26 at Ind															
01/01 LAI															
01/07 at Der															
'22 TOTALS	2-2	4/2	14	10	4	0.0	0	1	0	0	-	0	2	0	0

KYLE VAN NOY NFL STATISTICS — Tackles — — Interceptions — — Fumbles —																	
			-1		_						cepti	ons –		-F	umble	es —	
Year	Team GP	GS	Total	Solo	Asst	Sacks	Yds	TFL	No.	Yds	Lg	TD	PD	FF	FR	Yds	ST Tackles
2014	Detroit	0	4	4	0	0.0	0	1	0	0	_	0	0	0	0	0	2
2015	Detroit	0	7	5	2	1.0	1	2	0	0	_	0	0	0	0	0	3
2016	Detroit	7	23	21	2	0.0	0	0	0	0	_	0	1	0	0	0	0
	New England7	2	27	9	18	1.0	8	2	1	0	0	0	2	1	0	0	1
2017	New England13	12	73	58	15	5.5	33.5	7	0	0	_	0	2	0	0	0	1
2018	New England16	16	89	54	18 15 35	3.5	28	5	1	0	0	0	2	1	2	46	3
2019	New England 15	15	56	41	15	6.5	42.5	7	0	0	_	0	3	3	2	22	0
2020	Miami	13	69	46	23	6.0	36	10	0	0	_	0	6	2	2	28	0
2021	New England 16	8	66	42	24	5.0	37	5	1	35	35t	1	10	2	1	0	0
2022	Los Angeles Chargers4	2	14	10	4	0.0	0	1	0	0	_	0	2	0	0	0	0
NFL To	tals115	75	428	290	138	28.5	186	40	3	35	35t	1	28	9	7	96	10
POST	SEASON		-1	Tackles	_				_	- Inter	cepti	ons –		-F	umble	es —	
Year	Team GP	GS	Total	Solo	Asst	Sacks	Yds	TFL	No.	Yds	Ľg	TD	PD	FF	FR	Yds	ST Tackles
2014	Detroit	0	0	0	0	0.0	0	0	0	0	_	0	0	0	0	0	0
2016	New England3	0	7	6	1	0.5	4.5	0	0	0	_	0	1	1	0	0	0
2017	New England 3	3	16	11	5	1.0	9	2	0	0	_	0	1	1	0	0	0
2018	New England3	3	17	15	2	3.0	43	2	0	0	_	0	1	1	0	0	1
2019	New England 1	1	5	4	1	1.0	5	1	0	0	_	0	0	1	0	0	0
2021	New England1	1	3	1	2	0.0	0	0	0	0	_	0	0	0	0	0	0
Deckee	ason Totals12	8	48	37	11	5.5	61.5	5	0	0		0	7	4	0	0	1



MIKE WILLIAMS * 81

WIDE RECEIVER | CLEMSON 6-4 | 218 lbs | SANTEE, S.C. DRAFT 1 — 2017 EXPERIENCE: 6TH NFL SEASON 6TH YEAR WITH CHARGERS

2022: Over the first four weeks, leads the team with 258 yards on 18 catches (14.3 avg.) with a long of 50 yards and two touchdowns...Secured fourth-straight road game with over 100 yards receiving, his eighth since 2019, which both lead the NFL... Against Kansas City in Week 2, hauled in eight passes for 113 yards a touchdown, registering his seventh career touchdown at Arrowhead, the most by any visiting player in the history of GEHA Field at Arrowhead Stadium, and becoming the only visiting player in the history of the complex to record three-straight games with 100-plus receiving yards and a touchdown...Caught his second touchdown in as many weeks against the Jaguars in Week 3...Since the start of last season, leads the NFL with 10 receptions of 40-plus yards...vs. Las Vegas (Sept. 11): Collected two receptions for 10 yards (5.0 avg.) with a long grab of six yards...at Kansas City (Sept. 15): Totaled eight receptions for 113 yards (14.1 avg.) with one touchdown and a long grab of 39 vards...Registered seventh career TD reception at GEHA Field at Arrowhead Stadium, the most all-time by a visiting player, and became the only visiting player with three-straight performances of 100-plus receiving yards and at least one touchdown in the history of the facility...vs. Jacksonville (Sept. 25): Caught one pass, a 15-yard touchdown grab in the second quarter, registering his second receiving score in as many weeks...at Houston (Oct.

	20)22, L	.05	AN	GEL	EŞ	C	HAI	RGE	RS			
Date O	pp. Res.	Games P/S	No.		eiving Avg.	Lg	TD	Att	Ru Yds	shing Avg.	Lg	TD	Scrim Yds
09/11 L\		1/1	2	10	5.0	6	0	0	0	_	_	0	10
09/15 at K0		1/1	8 1	113	14.1	39	1	0	0	_	_	0	113
09/25 Ja		1/1	1	15	15.0	15	- 1	0	0	_	_	0	15
10/02 at H		1/1	7	120	17.1	50	0	0	0	_	_	0	120
10/09 at CI	le												
10/17 D	en												
10/23 Se													
11/06 at At													
11/13 at SF													
11/20 KG													
11/27 at A													
12/04 at L\													
12/11 M	ia												
12/18 Te	en												
12/26 at In													
	AR												
01/07 at D													
'22 TOTALS	2-2	4/4	18	258	14.3	50	2	0	0	_	-	0	258

2): Finished the game with a team-leading 120 yards on seven rexeptions (17.1 avg.) with a long grab of 50 yards...Registered 12th reception of 40-plus yards since the start of last season, which leads the NFL among QB-WR duos...Collected eighth 100-yard receiving performance on the road since the start of the 2019 season, which leads all AFC pass-catchers...Leads the NFL with 10 catches of over 40 yards since the start of last season.

				MIKE W	ILLIAN	1S NF	L STAT	TISTICS					
				— Re	eceiving	_			— R	ushing -			— Scrimmage —
Year	Team GP	GS	No.	Yds	Avg.	Lg	TD	Att	Yds	Avg.	Lg	TD	Yards
2017	Los Angeles Chargers10	1	11	95	8.6	20	0	0	0			0	95
2018	Los Angeles Chargers15	5	43	664	15.4	55t	10	7	28	4.0	19t	1	692
2019	Los Angeles Chargers15	15	49	1.001	20.4	56	2	1	2	2.0	2	0	1,003
2020	Los Angeles Chargers15	11	48	756	15.8	64t	5	1	1	1.0	1	0	757
2021	Los Angeles Chargers16	14	76	1,146	15.1	72t	9	o	Ó	_	_	Ö	1,146
2022	Los Angeles Chargers 4	4	18	258	14.3	50	2	Ö	Ö	_	_	Ö	258
NFL To	tals	50	245	3,920	16.0	72t	28	9	31	3.4	19t	1	3,951
POSTS	SEASON			— Re	eceiving	_			— R	ushing -			— Scrimmage —
Year	Team GP	GS	No.	Yds	Avg.	Lg	TD	Att	Yds	Avg.	Lg	TD	Yards
2018	Los Angeles Chargers2	2	7	110	15.7	28	0	0	0	_	_	0	110
Postsea	ason Totals	2	7	110	15.7	28	0	0	0	_	_	0	110



JT WOODS * 22

SAFETY | BAYLOR 6-2 | 193 lbs | SAN ANTONIO, TEXAS DRAFT 3 — 2022 EXPERIENCE: ROOKIE

2022: Has appeared in two games...Made his NFL debut, contributing on special teams in the club's season-opening win over the Raiders...vs. Las Vegas (Sept. 11): Contributed on special teams...at Kansas City (Sept. 15): Inactive (healthy scratch)...vs. Jacksonville (Sept. 25): Supplied support on special teams...at Houston (Oct. 2): Inactive (healthy scratch).

	20	22, L	OS	A	NG	EL	ES	CH	AR	GI	ER	5			
Date Opp.	Res.	Games P/S	Tot	So		kles Sk	Yd	TFL				tions TD		Fum	bles FR
09/11 LV 09/15 at KC	W	1/0 0/0	0	0	0 Ina	0.0 ctive	0	0	0	0	=	0	0	0	0
09/25 Jax	L	1/0	0	0	0	0.0	0	0	0	0	-	0	0	0	0
10/02 at Hou 10/09 at Cle 10/17 Den 10/23 Sea 11/6 at Atl 11/13 at SF	W	0/0		-	- Ina	ctive ·	_								
11/20 KC 11/27 at Ari 12/04 at LV 12/11 Mia															
12/18 Ten 12/26 at Ind 01/01 LAR 01/07 at Den															
'22 TOTALS	2-2	2/0	0	0	0	0.0	0	0	0	0	-	0	0	0	0

					Jĭ	WOO	DS NFL	L STA	TISTI	CS								
				-1	Tackles	_				-	– Inter	cepti	ons -	-	- F	umble	es —	
Year	Team	GP	GS	Total	Solo	Asst	Sacks	Yds	TFL	No.	Yds	Lg	TD	PD	FF	FR	Yds	ST Tackles
2022	Los Angeles Chargers	2	0	0	0	0	0.0	0	0	0	0	_	0	0	0	0	0	0
NEL To	tals	2	0	0	0	0	0.0	0	0	0	0		0	0	0	0	0	0



*NFL Record

POINTS

Most Seasons Leading League

1 Nate Kaeding, 2009 LaDainian Tomlinson, 2006 John Carney, 1994

Most, Career

1,076 John Carney, 1990-2000

918 LaDainian Tomlinson, 2001-09

Nate Kaeding, 2004-12

Most, Season

186* LaDainian Tomlinson, 2006

146 Nate Kaeding, 2009

144 Nick Novak, 2013

Most, Season, Non-Kickers

186* LaDainian Tomlinson, 2006

124 Austin Ekeler, 2021

120 LaDainian Tomlinson, 2005

Most, Season, Rookie

114 Nate Kaeding, 2004

Josh Lambo, 2015 Dennis Partee, 1968

94 Herb Travenio, 1965

Most, Game

30 Kellen Winslow, Nov. 22, 1981 at Oakland

(10x) Last: Austin Ekeler, Nov. 21, 2021 vs. Pit.

Mike Williams, Dec. 13, 2018 at Kansas City

TOUCHDOWNS

Most Seasons Leading League

3 Lance Alworth, 1964, 1965, 1966

Austin Ekeler, 2021 LaDainian Tomlinson, 2006 Chuck Muncie, 1981

Most. Career

153 LaDainian Tomlinson, 2001-09

Antonio Gates, 2003-18

83 Lance Alworth, 1962-70

Most, Season

LaDainian Tomlinson, 2006 31*

20 Austin Ekeler, 2021 LaDainian Tomlinson, 2005

19 Chuck Muncie, 1981

Most, Game

5 Kellen Winslow, Nov. 22, 1981 at Oakland

(10x) Last: Austin Ekeler, Nov. 21, 2021 vs. Pit.

(46x) Last: A.Ekeler, Oct. 2, 2022 at Hou.

Most Consecutive Games

18* LaDainian Tomlinson, 2004-05

10 LaDainian Tomlinson, 2006

Antonio Gates, 2009-10 Natrone Means, 1993-94 Lance Alworth, 1963

POINTS AFTER TOUCHDOWN

Most Seasons Leading League

2 Nate Kaeding, 2006 Rolf Benirschke, 1981, 1982

Herb Travenio, 1965

Most, Career

Nate Kaeding, 2004-12 349

Rolf Benirschke, 1977-86

293 John Carney, 1990-2000

Most, Season

Nate Kaeding, 2006 58

Rolf Benirschke, 1981 55

Nate Kaeding, 2004

Most, Game

(6x) Last: N.Kaeding, Dec. 28, 2008 vs. Den.

(30x) Last: M.Badgley, Dec. 8, 2019 at. Jax. (54x) Last: D.Hopkins, Nov. 21, 2021 vs. Pit.

Most Consecutive

250 Nate Kaeding, 2004-09

Nick Novak, 2011-14

Rolf Benirschke, 1983-86 87

Most Attempts, Career

352 Rolf Benirschke, 1977-86

Nate Kaeding, 2004-12

298 John Carney, 1990-2000

Most Attempts, Season

Rolf Benirschke, 1981 61

Nate Kaeding, 2006

55 Nate Kaeding, 2004 Bob Thomas, 1985

Most Attempts, Game

Rolf Benirschke, Nov. 22, 1981 at Oakland

(6x) Last: N.Kaeding, Dec. 28, 2008 vs. Den.

6 (38x) Last: M. Badgley, Dec. 8, 2019 at. Jax.

TWO-POINT CONVERSIONS

Most Seasons Leading League

1 Ladarius Green, 2015 Mikhael Ricks, 1999 Ronnie Harmon, 1994

Most, Career

Ronnie Harmon, 1990-95

Keenan Allen, 2013-22

Jared Cook, 2021

Austin Ekeler, 2017-22

Mike Williams, 2017-22

Antonio Gates, 2003-18

Melvin Gordon, 2015-19

Ladarius Green, 2012-15

Legedu Naanee, 2007-10

Dave Kocourek, 1960-65

Most, Season

Ronnie Harmon, 1994

Jared Cook, 2021

Austin Ekeler, 2021 Melvin Gordon, 2018

Antonio Gates, 2018

(33x) Last: Justin Herbert,

Donald Parham Jr., & Mike Williams, 2021

Most, Game

Ladarius Green, Oct. 25, 2015 vs. Oakland

1 (41x) Last: A.Ekeler, Jan. 9, 2022 at L.V. (OT)

FIELD GOALS

Most Seasons Leading League

Nate Kaeding, 2009 John Carney, 1994

Most, Career

261 John Carney, 1990-2000

180 Nate Kaeding, 2004-12

146 Rolf Benirschke, 1977-86

Most. Season

34 Nick Novak, 2013 John Carney, 1994

Nate Kaeding, 2009

John Carney, 1993, 1999 31

Most, Game

(3x) Last: G.Davis, Oct. 5, 1997 at Oakland

(11x) Last: N.Kaeding, Sept. 10, 2012 at Oak.

(36x) Last: M.Badgley, Dec. 27, 2020 vs. Den.

Most, Game, No Misses

6 (3x) Last: G.Davis, Oct. 5, 1997 at Oakland

(10x) Last: N.Kaeding, Sept. 10, 2012 at Oak.

(25x) Last: M.Badgley, Nov. 3, 2019 vs. G.B.

Highest Percentage, Career (min. 100 att.)

87.0 Nate Kaeding, 2004-12 (180-of-207)

84.6 Nick Novak, 2011-14, '17 (110-of-130)

81.6 John Carney, 1990-00 (261-of-320)

Highest Percentage, Season (min. 15 att.)

93.8 Michael Badgley, 2018 (15-of-16)

Nick Novak, 2013 (34-of-37)

91.4 Nate Kaeding, 2009 (32-of-35)

Most Consecutive

32 Nick Novak, 2013-14

John Carney, 1992-93

Nate Kaeding, 2009-10 22

Most Attempts, Career

John Carney, 1990-2000

208 Rolf Benirschke, 1977-86

207 Nate Kaeding, 2004-12

Most Attempts, Season

40 John Carney, 1993

Michael Badgley, 2020

John Carney, 1994 38

Most Attempts, Game

Dick Van Raaphorst, Oct. 8, 1966 at N.Y. Jets

(6x) Last: Steve Christie, Dec. 1, 2002 vs. Den.

(25x) Last: N.Novak, Nov. 19, 2017 vs. Buf. 5

Longest

59 Michael Badgley, Dec. 9, 2018 vs. Cincinnati Nate Kaeding, Dec. 21, 2008 at Tampa Bay

Nate Kaeding, Nov. 29, 2009 vs. Kansas City

RUSHING YARDS

Most Seasons Leading League

- 2 LaDainian Tomlinson, 2006, 2007
- Dick Post, 1968 Paul Lowe, 1965

Most, Career

12,490 LaDainian Tomlinson, 2001-09

4,972 Paul Lowe, 1960-68

4,297 Marion Butts, 1989-93

Most, Season

- 1,815 LaDainian Tomlinson, 2006
- 1,683 LaDainian Tomlinson, 2002
- 1,645 LaDainian Tomlinson, 2003

Most, Game

- 243 LaDainian Tomlinson, Dec. 28, 2003 vs. Oak.
- LaDainian Tomlinson, Dec. 1, 2002 vs. Denver
- LaDainian Tomlinson, Sept. 29, 2002 vs. N.E. Gary Anderson, Dec. 18, 1988 vs. Kansas City

Most Games 100 Yards or More. Career

- LaDainian Tomlinson, 2001-09
- Natrone Means, 1993-99 Paul Lowe, 1960-68
- Ryan Mathews, 2010-14

Most Games 100 Yards or More, Season

- 10 LaDainian Tomlinson, 2006
- LaDainian Tomlinson, 2002 Don Woods, 1974
- Ryan Mathews, 2013 LaDainian Tomlinson, 2007 LaDainian Tomlinson, 2004 LaDainian Tomlinson, 2003 Natrone Means, 1994

Most Consecutive Games, 100 Yards or More

- 9 LaDainian Tomlinson, 2006
- 5 Natrone Means, 1994
- LaDainian Tomlinson, 2007

Most Games 200 Yards or More, Career

- 4 LaDainian Tomlinson, 2001-09
- 1 Gary Anderson, 1985-88

Longest Run

- 87t Melvin Gordon, Oct. 29, 2017 at New England Paul Lowe, Sept. 10, 1961 at Dallas Texans
- Keith Lincoln, Sept. 30, 1962 at Oakland
- LaDainian Tomlinson, Dec. 17, 2006 vs. K.C. 85t

RUSHING TOUCHDOWNS

Most Seasons Leading League

- 3 LaDainian Tomlinson, 2004, 2006, 2007
- Chuck Muncie, 1981
- Paul Lowe, 1961, 1965

Most. Career

- 138 LaDainian Tomlinson, 2001-09
- 43 Chuck Muncie, 1980-84
- 38 Paul Lowe, 1960-68

Most, Season

- LaDainian Tomlinson, 2006 28*
- 19 Chuck Muncie, 1981
- 18 LaDainian Tomlinson, 2005

Most, Game

- 4 LaDainian Tomlinson, Oct. 14, 2007 vs. Oak. LaDainian Tomlinson, Nov. 12, 2006 at Cin. LaDainian Tomlinson, Oct. 15, 2006 at S.F. Chuck Muncie, Nov. 29, 1981 vs. Denver Clarence Williams, Sept. 16, 1979 vs. Buffalo
- (22x), Last: M.Gordon, Oct. 15, 2018 at Cle. (120x), Last: A.Ekeler, Oct. 2, 2022 at Hou.

RUSHING AVERAGE

Most Seasons Leading League (min. 100 att.)

- 2 Paul Lowe, 1960, 1965
- Dickie Post, 1968
 - Brad Hubbert, 1967

Keith Lincoln, 1963

- Highest, Career (minimum 500 att.)
- Paul Lowe, 1960-68
- Keith Lincoln, 1961-66, '68
- Austin Ekeler, 2017-22

Highest, Season (minimum 100 att.)

- 6.45 Keith Lincoln, 1963
- 6.29 Paul Lowe, 1960 Paul Lowe, 1963 5.71

Highest, Game (minimum 10 att.)

- 14.7 Michael Turner, Oct. 7, 2007 at Denver
- Keith Lincoln, Sept. 30, 1962 at Oakland
- Keith Lincoln, Oct. 20, 1963 at Kansas City

RUSHING ATTEMPTS

Most, Career

- 2,880 LaDainian Tomlinson, 2001-09
- Melvin Gordon, 2015-19
- 1.031 Marion Butts, 1989-93

Most, Season

- 372 LaDainian Tomlinson, 2002
- LaDainian Tomlinson, 2006
- Natrone Means, 1994 343

Most. Game

- 39 LaDainian Tomlinson, Oct. 20, 2002 at Oak. Marion Butts, Dec. 17, 1989 at Kansas City
- (3x) Last: L.Tomlinson, Nov. 21, 2004 at Oak.
- LaDainian Tomlinson, Sept. 9, 2001 vs. Was. Gary Brown, Oct. 5, 1997 at Oakland

PASSING ATTEMPTS

Most Seasons Leading League

- Dan Fouts, 1980, 1981
- John Hadl, 1968, 1971 Philip Rivers, 2015

Most. Career

- 7,591 Philip Rivers, 2004-19
- Dan Fouts, 1973-87 5,604
- 3,640 John Hadl, 1962-72

Most, Season

- 672 Justin Herbert, 2021
- 661 Philip Rivers, 2015
- 609 Dan Fouts, 1981

Most, Game

- Philip Rivers, Oct. 18, 2015 at Green Bay 65
- Justin Herbert, Jan. 9, 2022 at Las Vegas (OT) 64
- Philip Rivers, Oct. 25, 2015 vs. Oakland Mark Herrmann, Dec. 22, 1985 at K.C.

PASS COMPLETIONS

Most Seasons Leading League

2 Dan Fouts, 1980, 1981 John Hadl, 1968, 1971 Philip Rivers, 2015

Most, Career

- 4.908 Philip Rivers, 2004-19
- 3,297 Dan Fouts, 1973-1987
- John Hadl, 1962-1972 1,824

Most, Season

- Justin Herbert, 2021 443
- 437 Philip Rivers, 2015
- 396 Justin Herbert, 2020

Most, Game

- Philip Rivers, Oct. 18, 2015 at Green Bay 43
- Philip Rivers, Oct. 25, 2015 vs. Oakland
- Mark Herrmann, Dec. 22, 1985 at K.C. Dan Fouts, Nov. 18, 1984 vs. Miami (OT)

Most Consecutive

- Philip Rivers, Nov. 25, 2018 vs. Arizona 25* Philip Rivers, Sept. 13, 2015 vs. Detroit -Sept. 20, 2015 at Cincinnati
- Philip Rivers, Sept. 13, 2015 vs. Detroit

COMPLETION PERCENTAGE

Most Seasons Leading League (min. 140 att.)

- - Dan Fouts, 1979
 - Tobin Rote, 1963

Highest, Career (minimum 500 att.)

- 66.3 Justin Herbert, 2020-22
- Philip Rivers, 2004-19 64.7
- 62.2 Drew Brees, 2001-05

Highest, Season (minimum 140 att.)

- Philip Rivers, 2018
- 66.9 Justin Herbert, 2022
- Justin Herbert, 2020 66.6
- 96.6 Philip Rivers, Nov. 25, 2018 vs. Ari. (28-of-29)
- Philip Rivers, Nov. 1, 2012 vs. K.C. (18-of-20)
- 0.88 Drew Brees, Oct. 31, 2004 vs. Oak. (22-of-25)

Most Seasons Leading League

- John Hadl, 1965, 1968, 1971

Most, Career

- 59,271 Philip Rivers, 2004-19
- 26.938 John Hadl, 1962-72

- Justin Herbert, 2021
- Philip Rivers, 2015
- Philip Rivers, Sept. 26, 2010 at Seattle
- Dan Fouts, Dec. 11, 1982 at San Francisco

Most Games 300 Yards or More, Season

- Justin Herbert, 2020
- Dan Fouts, 1980

7 Dan Fouts, 1981, 1985

- Most Consecutive Games, 300 Yards or More

 - Justin Herbert, 2020-21, 2021 Philip Rivers, 2010-11, 2016, 2017

John Hadl, 1967

- Dan Fouts, 1973-87 6
- Jim Harbaugh, 1999-2000
- 99t* Stan Humphries, Sept. 18, 1994 at Seattle
- Jack Kemp, Nov. 12, 1961 at Denver 88t Ed Luther, Dec. 3, 1984 vs. Chicago

1 Philip Rivers, 2013

Mark Herrmann, 1985

- Philip Rivers, 2013 69.5
- 68.3
- Highest, Game (minimum 20 att.)

PASSING YARDS

- 4 Dan Fouts, 1979, 1980, 1981, 1982
- 3
- Philip Rivers, 2010

43,040 Dan Fouts, 1973-87

- Most, Season 5.014
- Dan Fouts, 1981 4.802

4,792 Most. Game

503 Philip Rivers, Oct. 18, 2015 at Green Bay

Dan Fouts, Oct. 19, 1980 vs. N.Y. Giants

- Most Games 300 Yards or More, Career
 - 70 Philip Rivers, 2004-19 Dan Fouts, 1973-87
 - 19 Justin Herbert, 2020-22
 - 9 Justin Herbert, 2021
 - Philip Rivers, 2015, 2019
 - Philip Rivers, 2015 Dan Fouts, 1979, 1980-81

Dan Fouts, 1980, 1985

- Most Games 400 Yards or More. Career
 - 11 Philip Rivers, 2004-19
- **Longest Completion**

TOUCHDOWN PASSES

Most Seasons Leading League

- 2 Dan Fouts, 1981, 1982 John Hadl, 1968, 1971
- Philip Rivers, 2008

Most, Career

- 397 Philip Rivers, 2004-19
- 254 Dan Fouts, 1973-87
- 201 John Hadl, 1962-72

Most, Season

- 38 Justin Herbert, 2021
- Philip Rivers, 2008 34
- Philip Rivers, 2016 Dan Fouts, 1981

Most, Game

- Dan Fouts, Nov. 22, 1981 at Oakland 6
- (4x), Last: Drew Brees, Oct. 31, 2004 vs. Oak. 5
- (31x), Last: J.Herbert, Oct. 10, 2021 vs. Cle.

Most Consecutive Games

- 28 Philip Rivers, 2012-14
- 27 Philip Rivers, 2017-18
- 25 Justin Herbert, 2020-22

INTERCEPTIONS THROWN

Most Seasons Leading League

2 Philip Rivers, 2014, 2016

John Hadl, 1968, 1972

Most, Career

- 242 Dan Fouts, 1973-87
- 211 John Hadl, 1962-72
- 198 Philip Rivers, 2004-19

Most, Season

- 32 John Hadl, 1968
- John Hadl. 1972
- John Hadl, 1971 25 Jack Kemp, 1960

Most, Game

- 6 Ed Luther, Oct. 31, 1983 vs. Washington John Hadl, Dec. 8, 1968 vs. Kansas City
- (9x), Last: C.Whelihan, Dec. 13, 1998 at Sea.
- 4 (33x), Last: P.Rivers, Nov. 18, 2019 vs. K.C.

Fewest, Season (minimum 150 att.)

- 3 Ed Luther, 1984 (151 att.)
- 4 Doug Flutie, 2003 (167 att.) John Friesz, 1993 (238 att.)
- 6 Stan Humphries, 1997 (225 att.)

Most Consecutive Attempts, None Intercepted

- 194 Drew Brees, Oct. 17-Dec. 5, 2004
- 170 Philip Rivers, Nov. 27-Dec. 24, 2011
- Dan Fouts, Sept. 27-Oct. 25, 1981

Lowest Percentage, Season (minimum 150 att.)

- 1.2 Justin Herbert, 2022
- Justin Herbert, 2020 Philip Rivers, 2017 John Friesz, 1993
- Drew Brees, 2004
- 1.9 Philip Rivers, 2009

PASSER RATING

Most Seasons Leading League (min. 300 att.)

1 Philip Rivers, 2008

Highest, Career (minimum 500 att.)

- 98.4 Justin Herbert, 2020-22
- 95.1 Philip Rivers, 2004-19
- 84.9 Drew Brees, 2001-05

Highest, Season (minimum 300 att.)

- 105.5 Philip Rivers, 2008, 2013, 2018
- 104.8 Drew Brees, 2004
- 104.4 Philip Rivers, 2009

Highest, Game (minimum 20 att.)

- 157.1 Dan Fouts, Sept. 7, 1981 at Cleveland
- 154.4 Philip Rivers, Dec. 8, 2019 at Jacksonville
- 153.1 Drew Brees, Oct. 31, 2004 vs. Oakland

RECEIVING YARDS

Most Seasons Leading League

- 3 Lance Alworth, 1965, 1966, 1968
- Wes Chandler, 1982
- John Jefferson, 1980

Most, Career

- 11 841 Antonio Gates, 2003-18
- 9,584 Lance Alworth, 1962-70
- 9,203 Charlie Joiner, 1976-86

Most, Season

- 1,602 Lance Alworth, 1965
- 1,393 Keenan Allen, 2017
- 1,383 Lance Alworth, 1966

Most, Game

- Wes Chandler, Dec. 20, 1982 vs. Cincinnati 260
- 243 Wes Chandler, Sept. 15, 1985 vs. Seattle
- Lance Alworth, Oct. 20, 1963 at Kansas City 232

Most Games 100 Yards or More, Career

- Lance Alworth, 1962-70
- 31 Keenan Allen, 2013-21
- Kellen Winslow, 1979-87

Most Games 100 Yards or More, Season

- Lance Alworth, 1965
- Lance Alworth, 1966
- Keenan Allen, 2017

John Jefferson, 1980

Most Consecutive Games, 100 Yards or More

- 5 Lance Alworth, 1966
- 4 Keenan Allen, 2017
 - Wes Chandler, 1982
 - John Jefferson, 1979-80
 - Charlie Joiner, 1976
 - Lance Alworth, 1968
- Lance Alworth, 1965
- Kellen Winslow, 1982
- Kellen Winslow, 1980
- John Jefferson, 1980
- John Jefferson, 1979
- Gary Garrison, 1971
- Lance Alworth, 1967
- Lance Alworth, 1965
- Lance Alworth, 1964

Most Games 200 Yards or More, Career

- Lance Alworth, 1962-70
- Wes Chandler, 1981-87
- Malcom Floyd, 2004-15

Longest Reception

- Tony Martin, Sept. 18, 1994 at Seattle
- Keith Lincoln, Nov. 12, 1961 at Denver
- Bobby Duckworth, Dec. 3, 1984 at Chicago

RECEIVING AVERAGE

Most Seasons Leading League (min. 35 rec.)

- 1 Mike Williams, 2019
 - Malcom Floyd, 2011
 - Wes Chandler, 1982

 - Gary Garrison, 1970 Lance Alworth, 1965

Average per Catch, Career (minimum 250 rec.)

- 19.4 Lance Alworth, 1962-70
- Gary Garrison, 1966-76
- Vincent Jackson, 2005-11 17.5

Average per Catch, Season (minimum 35 rec.)

- 23.2 Lance Alworth, 1965
- Gary Garrison, 1970 22.9
- Gary Garrison, 1968, 1971 21.2

Highest, Game (minimum 5 rec.)

- 36.0 Lance Alworth, Nov. 2, 1963 at New York Jets
- Lance Alwroth, Nov. 15, 1964 at Kansas City
- Lance Alwroth, Dec. 19, 1965 vs. Oakland

RECEPTIONS

Most Seasons Leading League

- 3 Lance Alworth, 1966, 1968, 1969
- Kellen Winslow, 1980, 1981

Most, Career

- Antonio Gates, 2003-18 955
- Keenan Allen, 2013-22 734
- 586 Charlie Joiner, 1976-86

Most, Season

- Keenan Allen, 2021 106
- Keenan Allen, 2019
- Keenan Allen, 2017 102

Most, Game

- Keenan Allen, Nov. 22, 2020 vs. N.Y. Jets 16
- Austin Ekeler, Oct. 6, 2019 vs. Denver Keenan Allen, Sept. 13, 2015 vs. Detroit
- Kellen Winslow, Oct. 7, 1984 at Green Bay Keenan Allen, Dec. 2, 2018 at Pittsburgh Keenan Allen, Oct. 18, 2015 at Green Bay David Boston, Oct. 5, 2003 at Jacksonville Kellen Winslow, Dec. 11, 1983 vs. Kansas City

Most Consecutive Games With a Catch

- Lance Alworth, 1962-69
- Antonio Gates, 2003-08
- 78 Charlie Joiner, 1978-84

RECEIVING TOUCHDOWNS

Most Seasons Leading League

- 3 Lance Alworth, 1964, 1965, 1966
- John Jefferson, 1978, 1980
- Tony Martin, 1996

Wes Chandler, 1982 Most, Career

- 116 Antonio Gates, 2003-18
- Lance Alworth, 1962-70 Gary Garrison, 1966-76

58

- Most, Season
 - Tony Martin, 1996 Lance Alworth, 1965
 - Antonio Gates, 2004
 - John Jefferson, 1978, 1980 Lance Alworth, 1964, 1966
 - 12 Antonio Gates, 2014 Gary Garrison, 1970

Most, Game

- Kellen Winslow, Nov. 22, 1981 at Oakland 5*
- Lance Alworth, Dec. 1, 1968 at Denver (14x) Last: D.Woodhead, Dec. 20, 2015 vs. Mia.

- **Most Consecutive Games** 9 Antonio Gates, 2009-10
 - Lance Alworth, 1963 Lance Alworth, 1967
 - John Jefferson, 1980 Lance Alworth, 1964

SCRIMMAGE YARDS

Most Seasons Leading League

2 Lance Alworth, 1965, 1968 1 LaDainian Tomlinson, 2003

Most, Career

16,445 LaDainian Tomlinson, 2001-09

11,841 Antonio Gates, 2003-18

9,721 Lance Alworth, 1962-70

Most, Season

2,370 LaDainian Tomlinson, 2003

2,323 LaDainian Tomlinson, 2006

2,172 LaDainian Tomlinson, 2002

Most, Game

271 LaDainian Tomlinson, Dec. 1, 2002 vs. Den.

Melvin Gordon, Nov. 6, 2016 vs. Tennessee

LaDainian Tomlinson, Dec. 28, 2003 vs. Oak. Wes Chandler, Dec. 20, 1982 vs. Cincinnati

Most Games 100 Yards or More, Career

LaDainian Tomlinson, 2001-09

Lance Alworth, 1962-70

32 Keenan Allen, 2013-22

Most Games 100 Yards or More, Season

14 LaDainian Tomlinson, 2006

11 LaDainian Tomlinson, 2003

Ryan Mathews, 2011 LaDainian Tomlinson, 2004 LaDainian Tomlinson, 2002

Most Consecutive Games, 100 Yards or More

11 LaDainian Tomlinson, 2006

Melvin Gordon, 2018 Ryan Mathews, 2011

LaDainian Tomlinson, 2007 LaDainian Tomlinson, 2004

Natrone Means, 1994 Lydell Mitchell, 1978

Most Games 200 Yards or More, Career

12 LaDainian Tomlinson, 2001-09

Lance Alworth, 1962-70

Lionel James, 1984-88 Wes Chandler, 1981-87

INTERCEPTIONS

Most Seasons Leading League

1 Casey Hayward, 2016 Eric Weddle, 2011 Antonio Cromartie, 2007

Most, Career

42 Gill Bvrd, 1983-92

29 Dick Harris, 1960-65

26 Rodney Harrison, 1994-2002

Most. Season

10 Antonio Cromartie, 2007

9 Charlie McNeil, 1961

8 (4x) Last: Ryan McNeil, 2001

Most, Game

Antonio Cromartie, Nov. 11, 2007 vs. Ind. Dwayne Harper, Nov. 27, 1995 vs. Oakland Pete Shaw, Nov. 2, 1980 at Cincinnati Clarence Duren, Oct. 30, 1977 at Miami Chris Fletcher, Nov. 30, 1975 at Denver (OT) Joe Beauchamp, Sept. 24, 1972 vs. Denver Leslie "Speedy" Duncan, Sept. 25, 1966 at Oak. Bud Whitehead, Oct. 10, 1965 at Buffalo Dick Harris, Nov. 17, 1963 at Buffalo C.McNeil, Sept. 24, 1961 vs. Houston Oilers C.McNeil, Dec. 18, 1960 vs. Titans of N.Y.

2 (86x) Last: Kyzir White, Oct. 17, 2021 at Bal.

Most Consecutive Games

5 Charlie McNeil, 1961

Greg Jackson, 1998 Gill Byrd, 1989 Mike Fuller, 1977 Bryant Salter, 1972

3 (18x) Last: Stephen Cooper, 2008

INTERCEPTION RETURN YARDS

Most Seasons Leading League

1 Vencie Glenn, 1987

Charlie McNeil, 1961

Most, Career

Gill Byrd, 1983-92 546

Charlie McNeil, 1960-64 502

477 Kenny Graham, 1964-69

Most, Season

Charlie McNeil, 1961 349

Stanley Richard, 1994

Vencie Glenn, 1987 166

Most, Game

C.McNeil, Sept. 24, 1961 vs. Houston Oilers 177*

Woodrow Lowe, Nov. 18, 1979 vs. Pittsburgh 106

103 Vencie Glenn, Nov. 29, 1987 vs. Denver

Longest Return

103t Vencie Glenn, Nov. 29, 1987 vs. Denver

Donald Frank, Oct. 31, 1993 at L.A. Raiders

Leslie "Speedy" Duncan, Oct. 15, 1967 vs. K.C. 100t

INTERCEPTION TOUCHDOWNS

Most Seasons Leading League

1 Clinton Hart, 2005

Jeffery Dale, 1985

John Hendy, 1985

Gill Byrd, 1984

Woodrow Lowe, 1979

Fred Dean, 1977

Leroy Jones, 1977

Kenny Graham, 1969

Joe Beauchamp, 1968

Earl Faison, 1964

Henry Schmidt, 1964

Claude Gibson, 1962

Dick Harris, 1961

Most, Career

Kenny Graham, 1964-69 Dick Harris, 1960-65

Woodrow Lowe, 1976-86

Eric Weddle, 2007-15

Joe Beauchamp, 1966-75

Most, Season

Dick Harris, 1961 3

(9x) Last: Demorrio Williams, 2012

(76x) Last: M.Davis and T.Campbell, 2020

Most, Game

1 (97x) Last: T.Campbell, Nov. 22, 2020 vs. NYJ

SACKS

Most Seasons Leading League

1 Shawne Merriman, 2006

Most, Career

Leslie O'Neal, 1986-95 105.5

Shaun Phillips, 2004-12 69.5

Gary Johnson, 1975-84 670

Most, Season

Gary Johnson, 1980 17.5

Shawne Merriman, 2006 17.0 Leslie O'Neal, 1992 Steve DeLong, 1969

Fred Dean, 1978

Most. Game (since 1982)

5.0 Leslie O'Neal, Nov. 16, 1986 vs. Dallas

Antwan Barnes, Dec. 18, 2011 vs. Baltimore Shaun Phillips, Oct. 3, 2010 vs. Arizona Leslie O'Neal, Oct. 22, 1995 at Seattle Leslie O'Neal, Dec. 6, 1992 at Phoenix Leslie O'Neal, Dec. 22, 1991 vs. Denver

(3x) Last: Kendall Reyes, Dec. 23, 2012 at NYJ

PUNTS

Most Seasons Leading League

1 Paul Maguire, 1962

Most, Career

Darren Bennett, 1995-2003 771

Mike Scifres, 2003-15 756

Dennis Partee, 1968-75 519

Most, Season

95 Darren Bennett, 1998

92 Darren Bennett, 2000

Darren Bennett, 1997, 1999

Most, Game

11 (5x), Last: D.Bennett, Oct. 11, 1998 at Oak.

(10x) Last: D.Kaser, Nov. 12, 2017 at Jax.

(14x), Last: D.Kaser, Dec. 24, 2017 at N.Y. Jets

PUNT YARDS

Most Seasons Leading League

1 Paul Maguire, 1962

Most, Career

34,152 Mike Scifres, 2003-15

33,776 Darren Bennett, 1995-2003

21.417 Dennis Partee, 1968-75

Most, Season

4,248 Darren Bennett, 2000

4.174 Darren Bennett, 1998

3,972 Darren Bennett, 1997

Most. Game

522 Darren Bennett, Oct. 11, 1998 at Oakland

Mike Scifres, Nov. 18, 2012 at Denver

492 Dennis Partee, Nov. 10, 1974 at Kansas City

Longest Punt

82 Paul Maguire, Nov. 19, 1961 vs. Dallas Texans

Dennis Partee, Oct. 17, 1971 at Denver

72 Mike Scifres, Sept. 21, 2014 at Buffalo

PUNTING AVERAGE

Most Seasons Leading League (min. 50 punts)

1 Darren Bennett, 2000

Highest, Career (minimum 100 punts)

47.4 Drew Kaser, 2016-18 46.5 Ty Long, 2019-21

Mike Scifres, 2003-15 45.2

Highest, Season (minimum 50 punts)

48.3 Mike Scifres, 2012

48.1 Drew Kaser, 2017

46.8 Ty Long, 2020

Highest, Game (minimum 4 punts) Mike Scifres, Oct. 17, 2010 at St. Louis

Darren Bennett, Oct. 1, 1995 at Pittsburgh Drew Kaser, Oct. 30, 2016 at Denver Mike Scifres, Oct. 19, 2014 vs. Kansas City

Darren Bennett, Sept. 17, 2000 at Kansas City Darren Bennett, Oct. 6, 1996 at Denver

PUNT RETURN YARDS

Most Seasons Leading League

1 Leslie "Speedy" Duncan, 1965

Most, Career

2,388 Mike Fuller, 1975-80

1651 Leslie "Speedy" Duncan, 1964-70

1,407 Darrien Gordon, 1993-96

Most, Season

537 Darrien Gordon, 1996 489 Eric Metcalf, 1997

475 Darrien Gordon, 1994

Most, Game

168 Eric Metcalf, Nov. 2, 1997 at Cincinnati 136

Mike Fuller, Nov. 21, 1976 at Buffalo Andre Coleman, Sept. 17, 1995 at Philadelphia

Longest Return

95t Leslie "Speedy" Duncan, Nov. 24, 1968 vs. NYJ

Darrien Gordon, Sept. 25, 1994 at L.A. Raiders

Andre Coleman, Sept. 17, 1995 at Philadelphia 88t Mike Fuller, Oct. 9, 1977 at New Orleans

PUNT RETURN AVERAGE

Most Seasons Leading League (min. 20 ret.)

1 Ron Smith, 1973

Leslie "Speedy" Duncan, 1965

Highest, Career (minimum 50 ret.)

13.7 Darrien Gordon, 1993-96

12.0 Leslie "Speedy" Duncan, 1964-70

11.3 Mike Fuller, 1975-80

Highest, Season (minimum 20 ret.)

15.5 Leslie "Speedy" Duncan, 1965

14.9 Darrien Gordon, 1996

13.8 Desmond King, 2018

PUNT RETURN TOUCHDOWNS

Most Seasons Leading League

2 Leslie "Speedy" Duncan, 1965, 1966

Desmond King, 2018 Eric Metcalf, 1997 Andre Coleman, 1995 Darrien Gordon, 1994 Nate Lewis, 1990 Kitrick Taylor, 1990 Ron Smith, 1973

Most, Career

Leslie "Speedy" Duncan, 1964-70

3 Eric Metcalf, 1997

Darrien Gordon, 1993-96

(5x) Last: Desmond King, 2017-19

Most. Season

3 Eric Metcalf, 1997

2 (3x) Last: Darrien Gordon, 1994

1 (19x) Last: Desmond King, 2019

Most, Game

2* Eric Metcalf, Nov. 2, 1997 at Cincinnati

1 (25x) Last: D.King, Oct. 6, 2019 vs. Den.

PUNT RETURNS

Most, Career

212 Mike Fuller, 1975-80

138 Leslie "Speedy" Duncan, 1964-70

124 Lionel James, 1984-88

Most, Season

Mike Fuller, 1979 46

Eric Metcalf, 1997 45

39 Mike Fuller, 1978

Most, Game

(4x) Last: Leon Johnson, Dec. 7, 2003 at Det.

(4x) Last: M.Fuller, Dec. 17, 1978 at Houston Oilers

6 (9x) Last: J.Herndon, Dec. 20, 2015 vs. Mia.

Most Fair Catches, Season

25 Travis Benjamin, 2017

24 Kenny Graham, 1969

Chris Penn, 1999

Darrien Gordon, 1994

Most Fair Catches, Game

Phil McConkey, Dec. 17, 1989 at Kansas City

Travis Benjamin, Oct. 22, 2017 vs. Denver Jeff Graham, Sept. 3, 2000 at Oakland Kenny Graham, Oct. 4, 1969 vs. Cincinnati

KICKOFF RETURN YARDS

Most Seasons Leading League

1 Ronney Jenkins, 2001 Lionel James, 1984 James Brooks, 1982

Most, Career

6,469 Darren Sproles, 2005-10

3,997 Ronney Jenkins, 2000-02

Andre Coleman, 1994-96 3,914

Most, Season

1,541 Ronney Jenkins, 2001

Ronney Jenkins, 2000 1,531

1,528 Darren Sproles, 2005

Most, Game

Ronney Jenkins, Nov. 18, 2001 at Oakland 250

221 Ronney Jenkins, Sept. 10, 2000 vs. N.O.

Richard Goodman, Jan. 1, 2012 at Oakland 215

Longest Return

Richard Goodman, Jan. 1, 2012 at Oakland 105t

103t Darren Sproles, Sept. 14, 2008 at Denver Keith Lincoln, Sept. 16, 1962 vs. Titans of N.Y.

Andre Roberts, Jan. 2, 2022 vs. Denver

KICKOFF RETURN AVERAGE

Most Seasons Leading League (min. 10 ret.)

1 Jimmy Warren, 1964

Highest, Career (minimum 75 ret.)

25.3 Leslie "Speedy" Duncan, 1964-70

25.1 Darren Sproles, 2005-10

24.2 Ronney Jenkins, 2000-02

Highest, Season (minimum 10 ret.)

32.8 Andre Roberts, 2021

Antonio Cromartie, 2006

28.9 Nasir Adderley, 2020

KICKOFF RETURN TOUCHDOWNS

Most Seasons Leading League

2 Anthony Miller, 1988, 1989

Richard Goodman, 2011

Ronney Jenkins, 2001

Andre Coleman, 1995

Nate Lewis, 1991

Jamie Holland, 1988

Keith Lincoln, 1962

Most, Career

Andre Coleman, 1994-96 4

Ronney Jenkins, 2000-02

Darren Sproles, 2005-10

Anthony Miller, 1988-93

Most, Season

Ronney Jenkins, 2001

Andre Coleman, 1995

Andre Coleman, 1994

(14x) Last: Andre Roberts, 2021

Most, Game

1 (20x) Last: A.Roberts, Jan. 2, 2022 vs. Den.

KICKOFF RETURNS

Most Seasons Leading League

1 Lionel James, 1984

James Brooks, 1982

Most. Career

Darren Sproles, 2005-10 258

Andre Coleman, 1994-96

165 Ronney Jenkins, 2000-02

Most, Season

Ronney Jenkins, 2000 67

Darren Sproles, 2005

Andre Coleman, 1995

Most, Game

8 (5x) Last: Darren Sproles, Oct. 26, 2008

at N.O. in London

(13x) Last: D.Sproles, Oct. 19, 2009 vs. Den.

(36x) Last: R.Goodman, Jan. 1, 2012 at Oak.

COMBINED KICK & PUNT RETURN YARDS

Most Seasons Leading League

1 James Brooks, 1982 Leslie "Speedy" Duncan, 1965

Most. Career

7,404 Darren Sproles, 2005-10

5,037 Leslie "Speedy" Duncan, 1964-70

4.240 Andre Coleman, 1994-96

Most, Season

Andre Coleman, 1995 1.737

1.636 Darren Sproles, 2005

1,625 Darren Sproles, 2008

COMBINED KICK & PUNT RETURNS

Most Seasons Leading League

1 Leslie "Speedy" Duncan, 1965

Most, Career

372 Darren Sproles, 2005-10

289 Mike Fuller, 1975-80

Leslie "Speedy" Duncan, 1964-70 272

Most, Season

Andre Coleman, 1995 90

Darren Sproles, 2005 81

Darren Sproles, 2009

SERVICE

Most Seasons

David Binn, 1994-2010

Antonio Gates, 2003-18

Philip Rivers, 2004-19 Dan Fouts, 1973-87

Russ Washington, 1968-82

Don Macek, 1976-89

Doug Wilkerson, 1971-84

Most Games

David Binn, 1994-10 256

236 Antonio Gates, 2003-18

Philip Rivers, 2004-19 228

Junior Seau, 1990-2002 Russ Washington, 1968-82

Most Consecutive Games

Philip Rivers, 2005-19

David Binn, 1994-10

Russ Washington, 1968-80

Most Consecutive Starts

140

Philip Rivers, 2006-19 224

Russ Washington, 1970-80

Walt Sweeney, 1964-73

*NFL Record | †strike-shortened 1982 season

GAMES WON

Most, Season

- 14 2006
- 2009 13
- 12 1961, 1979, 2004, 2018

Fewest, Season

- 2000 1
- 2 1973, 1975
- 4 1962, 1972, 1986, 1991, 1997, 2003, 2015

Most Consecutive

- 15 Nov. 27, 1960-Dec. 3, 1961
- 11 (3x) Last: Oct. 25, 2009-Jan. 3, 2010
- 8 (7x) Last: Oct. 25, 2004-Dec. 13, 2004

Most Consecutive at Home

- 10 Nov. 5, 1978-Nov. 25, 1979
- 9 (3x) Last: Sept. 17, 2006-Sept. 9, 2007
- 8 (4x) Last: Sept. 17, 2006-Dec. 31, 2006

Most Consecutive on Road

- 11 Oct. 2, 1960-Nov. 12, 1961
- 6 (4x) Last: Oct. 14, 2018 -Dec. 30, 2018
- (5x) Last: Oct. 14, 2018 -Dec. 13, 2018

Most Consecutive at Start of Season

- 11 1961
- 6 1994
- 4 1966, 1980, 2002

GAMES LOST

Most, Season

- 15 2000
- 12 1975, 1986, 1991, 1997, 2003, 2015
- 11 1973, 1998, 2001, 2016, 2019

Fewest, Season

- 2 1961, 1965, 2006
- 3 2009, 1963, 1982[†]
- 4 1960, 1979, 2004

Most Consecutive

- 11 (2x) Last: Sept. 3, 2000-Nov. 19, 2000
- 9 (5x) Last: Dec. 4, 2016-Oct. 1, 2017
- 8 (9x) Last: Dec. 4, 2016-Sept. 24, 2017

Most Consecutive at Home

- 7 Nov. 13, 2016-Oct 1, 2017
- 6 (2x) Last: Nov. 13, 2016-Sept. 24, 2017
- 5 (10x) Last: Nov. 18, 2019-Sept. 27, 2020

Most Consecutive on Road

- 11 Oct. 6, 1985-Oct. 26, 1986
- 8 (4x) Last: Sept. 3, 2000-Dec. 17, 2000
- 7 (7x) Last: Nov. 10, 2002-Oct. 5, 2003

Most Consecutive on Road w/o Victory (Ties incl.)

14 Nov. 22, 1970-Nov. 19, 1972

POINTS

Most Seasons Leading League

6 1963, 1965, 1981, 1982, 1985, 2006

Most, Season

- 492 2006
- 478 1981
- 2021 474

Most, Game

- 58 Dec. 22, 1963 vs. Denver
- Nov. 22, 1981 at Oakland
- Oct. 20, 1968 vs. Denver 54 Nov. 19, 2017 vs. Buffalo

Most Game, Both Teams

- Dec. 8, 1985 vs. Pittsburgh
- Dec. 18, 1960 vs. Titans of New York
- 90 Nov. 12, 2006 at Cincinnati

Most, Half

- Nov. 12, 2006 at Cincinnati (2nd half)
- Nov. 5, 1961 vs. Titans of N.Y. (2nd half)
- Nov. 19, 2017 vs. Buffalo (1st half)

Most, Quarter

- Nov. 25, 2018 vs. Arizona (2nd quarter) 28 Nov. 15, 1964 at K.C. (2nd guarter)
 - Nov. 5, 1961 vs. Titans of N.Y. (3rd quarter) Sept, 24, 1961 vs. Houston Oilers (2nd quarter)

Most, Quarter, Both Teams

- 41 Nov. 21, 2021 vs. Pittsburgh (4th quarter) Oct. 10, 2021 vs. Cleveland (4th guarter)
- Dec. 26, 2021 at Houston (4th quarter) Sept. 14, 2008 at Denver (2nd quarter) Oct. 19, 1986 at Kansas City (2nd guarter) Oct. 6, 1963 at Denver (2nd quarter)
 - Oct. 7, 1961 at Boston (2nd quarter)

Fewest, Season

- 188 1973
- 189 1975
- 212 1974

Fewest, Game

0 (29x) Last: Dec. 6, 2020 vs. New England

Most Consecutive Games Not Shutout

- 240 Nov. 7, 1999-Nov. 2, 2014
- Oct. 4, 1992-Oct. 24, 1999
- Sept. 7, 1962-Oct. 26, 1969 105
- 98 Nov. 16, 2014-Nov. 29, 2020

TOUCHDOWNS

Most Seasons Leading League

6 1963, 1979, 1981, 1982, 1985, 2006

Most, Season

- 1981 61
- 60 1985
- 59 2006

Most, Game

- 8 Dec. 8, 1985 vs. Pittsburgh
- Nov. 22, 1981 at Oakland
- (9x) Last: Oct. 10, 2021 vs. Cleveland (37x) Last: Dec. 8, 2019 at Jacksonville 6

Fewest, Season

- 22 1973, 1975
- 23 1998
- 25 1977, 1999

POINTS AFTER TOUCHDOWN

Most Seasons Leading League

5 1965, 1981, 1982, 1985, 2006

Most, Season

- 58 2006
- 55 1981
- 54 2004

Most, Game

- (7x) Last: Dec. 28, 2008 vs. Denver
- (30x) Last: Dec. 8, 2019 at Jacksonville
- 5 (53x) Last: Nov. 21, 2021 vs. Pittsburgh

Fewest, Season

- 19 1973, 1998
- 20 1975
- 21 1977

TWO-POINT CONVERSIONS

Most Seasons Leading League

4 2008, 2010, 2018, 2021

Most, Season

- 7 2021
- 6 2018
- 1994

Most, Game (since 1994)

- 2 Dec. 2, 2018 at Pittsburgh Sept. 9, 2018 vs. Kansas City Oct. 25, 2015 vs. Oakland
- (36x) Last: Jan. 9, 2022 at Las Vegas (OT)

Most Attempts, Season

- 11 2021
- 8 2018
- 7 1994

Most Attempts, Game (since 1994)

- 3 Dec. 26, 2021 at Houston Sept. 9, 2018 vs. Kansas City
- Sept. 4, 1994 at Denver (6x) Last: Oct. 10, 2021 vs. Cleveland
- 1 (47x) Last: Jan. 9, 2022 at Las Vegas (OT)

FIELD GOALS

Most Seasons Leading League

2 1994, 2009

Most, Season

- 34 1994, 2013
- 32 2009
- 31 1993, 1999

Most, Game

- 6 (3x) Last: Oct. 5, 1997 at Oakland
- (11x) Last: Sept. 10, 2012 at Oakland
- (37x) Last: Dec. 27, 2020 vs. Denver
- **Most Attempts, Season**
 - 43 2001
 - 40 1993 38 1994

Most Attempts, Game

- 7 Oct. 8, 1966 at N.Y. Jets
- 6 (6x) Last: Nov. 19, 2017 vs. Buffalo

5 (27x) Last: Nov. 3, 2019 vs. Green Bay

Most, Game, Both Teams

- 9 Sept. 29, 1996 vs. Kansas City
- 8 Nov. 3, 1996 at Indianapolis Nov. 9, 1975 vs. New England
- 7 (16x) Last: Dec. 27, 2020 vs. Denver **Most Attempts, Game, Both Teams**
 - 10 (4x) Last: Dec. 12, 1999 vs. Seattle 9 (3x) Last: Dec. 1, 2002 vs. Denver

(23x) Last: Dec. 27, 2020 vs. Denver

- Fewest Made, Season 6 1974

 - 10 1976 12 1964, 1970, 1973, 1975

Fewest Attempts, Season

- 16 1974
- 19 1970
- 1962, 1976, 1988, 2003

FIRST DOWNS

Most Seasons Leading League (Total)

7 1965, 1969, 1980, 1981, 1982, 1983, 1985

Most, Season

401 2021

1985 380

379 1981

Most, Game

35 Oct. 19, 1986 at Kansas City

Nov. 18, 1984 vs. Miami (OT) 34

Dec. 20, 1982 vs. Cincinnati

Nov. 21, 2021 vs. Pittsburgh Sept. 9, 2018 vs. Kansas City Sept. 15, 2013 at Philadelphia Oct. 31, 2004 vs. Oakland

Most, Game, Both Teams

62 Sept. 15, 1985 vs. Seattle

58 Dec. 29, 2002 vs. Seattle (OT) Sept. 22, 1985 at Cincinnati Nov. 18, 1984 vs. Miami (OT)

Sept. 18, 2011 at New England Dec. 11, 1982 at San Francisco

Fewest, Season

198 1973, 1975

208 1961

217 1962

Fewest, Game

3 Nov. 30, 1975 at Denver (OT)

5 Nov. 16, 2003 at Denver Oct. 5, 1970 vs. Oakland

Dec. 24, 2000 vs. Pittsburgh Nov. 22, 1987 at Seattle

Most Seasons Leading League (Rushing)

3 1963, 1965, 2006

Most by Rushing, Season

137 2006

131 2004

127 1965, 1981

Most by Rushing, Game

19 Nov. 27, 1960 vs. Oakland

18 Oct. 3, 1965 vs. Houston Oilers

17 (3x) Last: Dec. 28, 2008 vs. Denver

Fewest by Rushing, Game

0 Dec. 5, 2010 vs. Oakland

Nov. 14, 1999 at Oakland

(17x) Last: Sept. 25, 2016 at Indianapolis

2 (52x) Last: Sept. 25, 2022 vs. Jacksonville

Most Seasons Leading League (Passing)

7 1968, 1971, 1980, 1981, 1982, 1983, 1985

Most by Passing, Season

259 1985

256 2021 244 1980

Most by Passing, Game

27 Sept. 15, 1985 vs. Seattle

26 Oct. 18, 2015 at Green Bay

Dec. 20, 1982 vs. Cincinnati Oct. 19, 1980 vs. N.Y. Giants

Fewest by Passing, Season

89 1975

93 1973

110 1961

Fewest by Passing, Game

0 Sept. 20, 1998 at Kansas City

1 Nov. 30, 1975 at Denver (OT)

2 (3x) Last: Nov. 16, 2003 at Denver

Most Seasons Leading League (Penalty)

2 1960, 1970

Most by Penalty, Season

39 2013, 2019

37 2004, 2014

36 2016, 2020

Most by Penalty, Game

Nov. 13, 2016 vs. Tennessee

Nov. 15, 1998 vs. Baltimore

Nov. 30, 1997 vs. Denver

(5x) Last: Nov. 30, 2014 at Baltimore

5 (23x) Last: Nov. 21, 2021 vs. Pittsburgh

Fewest by Penalty, Season

11 1975

12 1964

13 1968

NET YARDS GAINED

Most Seasons Leading League

8 1963, 1965, 1980, 1981, 1982, 1983, 1985, 2010

Most. Season

6,744 1981

6.634 2021

6,535 1985

Most, Game

661 Dec. 20, 1982 vs. Cincinnati

593 Nov. 10, 1985 vs. L.A. Raiders

581 Oct. 20, 1968 vs. Denver

Most, Game, Both Teams

1,102 Dec. 20, 1982 vs. Cincinnati

1,057 Oct. 20, 1968 vs. Denver

1,050 Sept. 15, 2013 at Philadelphia

Fewest, Season

3,411 1975

3.622 1973

3.953 1970

Fewest, Game

70 Nov. 2, 1969 at Denver

93 Oct. 5, 1975 vs. Oakland

96 Nov. 16, 2003 at Denver

Most Total Offensive Plays, Season

1,154 1984

1,135 1980

1,129 1981

Fewest Total Offensive Plays, Season

617 1982¹

753 1963

759 1964

RUSHING

Most Seasons Leading League (Attempts)

1 1965

Most Attempts, Season

590 1978

525 2004

2006 522

Most Attempts, Game

Nov. 20, 1977 vs. Oakland

Dec. 16, 2007 vs. Detroit Sept. 10, 1978 vs. Oakland Dec. 3, 1972 vs. Oakland

Nov. 27, 1960 vs. Oakland

Fewest Attempts, Season

267 1982[†]

351 2000

361 1966

Most Seasons Leading League (Yards)

2 1963, 1965

Most Yards, Season

2,578 2006

2,257 1990

2,248 1991

Most Yards, Game

Dec. 28, 2008 vs. Denver

Oct. 13, 1963 vs. N.Y. Jets

Dec. 16, 2007 vs. Detroit

Fewest Yards, Game

2 Dec. 17, 1961 vs. Boston

Nov. 19, 1961 vs. Dallas Texans

11 Nov. 20, 1960 vs. Buffalo

Most Seasons Leading League (Touchdowns)

4 1961, 1981, 1982, 2006

Most Touchdowns, Season

2006

26 1981

25 1979

Fewest Touchdowns, Season

2012, 2015 4

5 1997

6 2014

Most Touchdowns, Game 5 (4x) Last: Dec. 28, 2008 vs. Denver

(22x) Last: Dec. 25, 2009 at Tennessee 3 (48x) Last: Oct. 10, 2021 vs. Cleveland

RUSHING AVERAGE

Most Seasons Leading League

6 1960, 1963, 1965, 1969, 1991, 2003

Most, Season

5.6 1963

Highest, Game

8.52 Dec. 24, 1967 vs. N.Y. Jets 8.44 Dec. 22, 1963 vs. Denver 8.26 Nov. 5, 2006 vs. Cleveland

PASSING

Most Seasons Leading League (Attempts)

3 1968, 1984, 1985

Most Attempts, Season

674 2021 2015 667 662 1984

Most Attempts, Game

65 Oct. 18, 2015 at Green Bay Oct. 19, 1986 at Kansas City Jan. 9, 2022 at Las Vegas (OT)

Oct. 25, 2015 vs. Oakland

Dec. 22, 1985 at Kansas City

Fewest Attempts, Season

337 1975 338 1982[†]

349 1974

Fewest Attempts, Game

6 Dec. 19, 2004 at Cleveland 10 Dec. 18, 1988 vs. Kansas City

11 (2x) Last: Oct. 28, 2007 vs. Houston

Most Seasons Leading League (Completions)

3 1983, 1984, 1985

Most Completions, Season

443 2021 442 2015

413 2020

Most Completions, Game

43 Oct. 18, 2015 at Green Bay

38 Oct. 25, 2015 vs. Oakland

(4x) Last: Nov. 22, 2020 vs. N.Y. Jets

Fewest Completions, Game

1 at Kansas City Sept. 20, 1998

3 vs. Oakland Oct. 5, 1975

4 at Cleveland Dec. 19, 2004 vs. Kansas City Nov. 2, 1986

Most Seasons Leading League (Net Yards)

11 1965, 1968, 1971, 1978, 1979, 1980, 1981, 1982, 1983, 1985, 2017

Most Net Yards Gained, Season

4,870 1985 4,800 2021 4,739 1981

Most Net Yards Gained, Game

494 Sept. 15, 1985 vs. Seattle 488 Oct. 18, 2015 at Green Bay

486 Dec. 20, 1982 vs. Cincinnati Fewest Net Yards Gained, Season

1,610 1975 1,808 1973

2,244 1977 **Fewest Net Yards Gained, Game**

-22 Oct. 5, 1975 vs. Oakland

-19 Sept. 20, 1998 at Kansas City

Sept. 16, 1973 at Washington

Most Seasons Leading League (Touchdowns)

5 1971, 1981, 1982, 1985, 2008

Most Touchdowns, Season

38 2021

37 1985

34 1981, 2008

Fewest Touchdowns, Season

7 1975

9 1973 1977, 1988, 1998 11

Most Touchdowns, Game

Nov. 22, 1981 at Oakland

(9x) Last: Oct. 31, 2004 vs. Oakland

(33x) Last: Oct. 10, 2021 vs. Cleveland

Most Seasons Leading League (Fewest INTs)

2 1966, 2004

Most Had Intercepted, Season

34 1962, 1998

33 1968, 1983, 1986

30 1964, 1973, 1978, 1985, 2000

Most Had Intercepted, Game

Dec. 13, 1998 at Seattle Dec. 8, 1968 vs. Kansas City

(6x) Last: Oct. 24, 1999 vs. Green Bay

(14x) Last: Dec. 27, 1987 at Denver

Fewest Had Intercepted, Season

8 2004

2006

10 2009, 2020

SACKED ATTEMPTING TO PASS

Most Seasons Leading League (Least Sacked)

5 1963, 1964, 1967, 1968, 2017

Most Times, Season

1970 57

2000 53

51 1997

Fewest Times, Season

11 1967

12 1982⁺

18 1968, 2017

Most Times Sacked Opponent, Season

62 1986

61 2006

60 1980

Most Times Sacked Opponent, Game 11 Dec. 23, 2012 at N.Y. Jets

Nov. 16, 1986 vs. Dallas Sept. 24, 1978 vs. Green Bay

(5x) Last: Dec. 24, 2016 at Cleveland

INTERCEPTIONS

Most Seasons Leading League (Interceptions)

3 1961, 2007, 2016

Most, Season

49* 1961

31 1969

30 1964, 2007

Most, Game

(6x) Last: vs. Indianapolis Nov. 11, 2007

(9x) Last: vs. Buffalo Nov. 19, 2017

(30x) Last: at Indianapolis Nov. 28, 2010

Most, Game, Both Teams

10 Dec. 13, 1998 at Seattle

Sept. 21, 1980 at Denver

Nov. 1, 1964 at Oakland

(11x) Last: Nov. 11, 2007 vs. Indianapolis

Fewest, Season

2014

9 1970

10 2005

Most Seasons Leading League (Return Yards)

2 1961, 1964

Most Yards Returned, Season

929* 1961

562 1979

499 1984

Most Yards Returned, Game

Sept. 24, 1961 vs. Houston Oilers

Oct. 29, 1961 vs. Denver 174

171 Nov. 18, 1979 vs. Pittsburgh

Fewest Yards Returned, Season

65 2014

90 1970

123 1999

Most Seasons Leading League (Return TDs)

1 1961

Most Touchdowns by Returns, Season

9* 1961

5 2012

4 1984, 2000

Most Touchdowns by Returns, Game

2 Nov. 28, 2010 at Indianapolis

Oct. 29, 1961 vs. Denver

(92x) Last: Nov. 22, 2020 vs. N.Y. Jets

Most Consecutive Games

46* 1960-63

PUNTS

Most, Season

- 95 1998
- 92 2000
- 90 1997

Most, Game

- 11 (5x) Last: Oct. 11, 1998 at Oakland
- 10 (11x) Last: Nov. 12, 2017 at Jacksonville
- (12x) Last: Dec. 24, 2017 at N.Y. Jets

Fewest, Season

- 23 1982[†]
- 45 1972
- 47 2011

Fewest, Game

- 0 (8x) Last: Sept. 19, 2021 vs. Dallas
- (37x) Last: Dec. 16, 2021 vs. Kansas City
- (82x) Last: Sept. 12, 2021 at Washington

Fewest, Game, Both Teams

- (3x) Last: Sept. 19, 2021 vs. Dallas
- (9x) Last: Dec. 16, 2021 vs. Kansas City
- 3 (16x) Last: Sept. 23, 2018 at L.A. Rams

PUNT YARDS

Most Seasons Leading League (Yards)

1 1962

Most. Season

- 4,248 2000
- 4.174 1998
- 3,972 1997

Most, Game

- 522 Oct. 11, 1998 at Oakland
- 493 Nov. 18, 2012 at Denver
- 492 Nov. 10, 1974 at Kansas City

Fewest, Season

- 868 1982[†]
- 1.813 1972
- 2,123 2021

Most Seasons Leading League (Average)

4 1960, 1969, 1987, 2000

Highest Average, Season

- 48.1 2017
- 47.5 2011
- 47.0 2019

Lowest Average, Season

- 36.3 1978
- 36.5 1979
- 36.8 1975

PUNT RETURNS

Most Seasons Leading League (Returns)

1 1965

Most, Season

- 1978 57
- 52 1979
- 49 2003 Most, Game

(4x) Last: Dec. 7, 2003 at Detroit

- (7x) Last: Dec. 7, 1978 at Houston
- 6 (13x) Last: Dec. 20, 2015 vs. Miami

Fewest, Season

- 12 1982[†]
- 18 2021
- 20 2015

Most Seasons Leading League (Fair Catches)

3 1968, 1969, 1991 **Most Fair Catches, Season**

- 32 1969
 - 26 2015, 2017
 - 25 1991, 1999

Most Fair Catches, Game

- 6 Dec. 17, 1989 at Kansas City
 - Dec. 4, 1978 vs. Chicago
- (3x) Last: Sept. 3, 2000 at Oakland
- (11x) Last: Dec. 24, 2017 at N.Y. Jets

Fewest Fair Catches, Season

- 0 1960, 1961, 1962, 1963, 1964, 1965, 1975
- 1 1976
- 3 1977

PUNT RETURN YARDS

Most Seasons Leading League (Return Yards)

1 1965

- Most, Season 590 1978
 - 559 1996
- 542 1998

Most, Game

- Nov. 2, 1997 at Cincinnati 168
- Sept. 20, 1965 vs. Kansas City 151
- Nov. 5, 1961 vs. Titans of N.Y.

Fewest, Season

- 84 2015
- 100 2020
- 107 2021

Most Seasons Leading League (Average)

3 1965, 1966, 1973

- **Highest Average, Season** 15.5 1961
- 14.7 1996
- 13.4 1965

Lowest Average, Season

- 4.2 2015
- 2019
- 5.6 1970, 2020

PUNT RETURN TOUCHDOWNS

Most Seasons Leading League

7 1965, 1973, 1990, 1994, 1995, 1997, 2018

Most, Season

- 1997
- 1965, 1973, 1990, 1994 2
- 1 (16x) Last: 2019

Most, Game

- 2* Nov. 2, 1997 at Cincinnati
- 1 (25x) Last: Oct. 26, 2019 vs. Denver

KICKOFF RETURNS

Most Seasons Leading League

2 1982, 2003

- Most. Season
 - 84 2003 83 2000
 - 75 1997

Most, Game

- (7x) Last: Nov. 3, 2002 vs. N.Y. Jets
- 8 (15x) Last: Oct. 26, 2008 at N.O. in London
- (51x) Last: Sept. 26, 2010 at Seattle

Most, Game, Both Teams

- Dec. 8, 1985 vs. Pittsburgh
- Dec. 18, 1960 vs. Titans of New York 15 (3x) Last: Oct. 2, 1983 at N.Y. Giants

KICKOFF RETURN YARDS

Most Seasons Leading League

1 1962

Most, Season

- 1,804 2003
- 2000 1,792
- 1,716 2001

Most, Game

- Nov. 18, 2001 at Oakland 269
- 242 Oct. 21, 1973 vs. Atlanta
- Dec. 13, 1964 vs. Kansas City

Fewest, Season

- 474 2017
- 508 2016
- 577 2014

Most Seasons Leading League (Average)

- 3 1988, 1990, 2001
- **Highest Average, Season**
- 26.0 2001
- 25.6 2011
- 25.5 2007

Lowest Average, Season

- 16.5 1961
- 1986 175
- 18.0 1992

KICKOFF RETURN TOUCHDOWNS

Most Seasons Leading League

6 1988, 1989, 1991, 1995, 2001, 2011

Most, Season

- 2 1988, 1994, 1995, 2001
- 1 1962, 1985, 1989, 1991, 1997, 2000, 2004, 2007, 2008, 2011, 2012, 2021

Most, Game

1 (20x) Last: Jan. 2, 2022 vs. Denver

PENALTIES

Most Seasons Leading League (Penalties)

3 1960, 1961, 1988

Most, Season

- 137 1998
- 129 1997

128 1981

- Most, Game
 - Nov. 16, 1997 at Kansas City
 - Nov. 15, 1998 vs. Baltimore 16

15 Nov. 3, 1997 at Indianapolis

- Fewest, Season
 - 63 1969
- 1982[†] 64
- 1966 68 Fewest, Game
 - (5x) Last: Oct. 9, 2011 at Denver 0
 - (28x) Last: Nov. 19, 2017 vs. Buffalo (39x) Last: Dec. 22, 2019 at Oakland

Most Seasons Leading League (Penalty Yards)

- 3 1960, 1961, 1966 **Most Yards, Season**
- 1,229 1998

1,101 1997 1.039 1988

- Most Yards, Game
 - Oct. 13, 1963 vs. N.Y. Jets 148
 - 146 Nov. 15, 1998 vs. Baltimore Nov. 16, 1997 at Kansas City Nov. 16, 1981 at Seattle

FUMBLES

Most Seasons Leading League (Fewest Fumbles)

4 1963, 1966, 1993, 2021

Most, Season

- 44 1985
- 1983 42
- 40 1972, 1973, 1980

Most, Game

- 9 Sept. 24, 1978 vs. Green Bay
- Sept. 30, 1973 vs. Cincinnati
- (5x) Last: Dec. 13, 1987 vs. Pittsburgh

Most by Opponent, Game

- 9 Nov. 15, 1964 at Kansas City
- 7 (3x) Last: Sept. 9, 2001 vs. Washington
- 6 (6x) Last: Dec. 9, 1995 vs. Arizona

Most, Game, Both Teams

- 11 (3x) Last: Oct. 13, 1985 vs. Kansas City
- 10 (5x) Last: Nov. 25, 1990 vs. Seattle
- 9 (7x) Last: Sept. 9, 2001 vs. Washington

Fewest, Season

- 10 2021
- 13 1993
- 14 2009, 2013

Most Seasons Leading League (Fewest Lost Fum.)

5 1963, 1966, 1970, 1979, 1993

Most Lost, Season

- 22 1980, 1981, 1983
- 21 1973, 1978
- 20 1972, 1987, 2000

Most Lost, Game

- 6 Sept. 24, 1978 vs. Green Bay
- 4 (10x) Last: Dec. 10, 2000 at Baltimore
- (40x) Last: Sept. 25, 2016 at Indianapolis

Most Own Recovered, Season

- 25 1985
- 21 1979
- 20 1972, 1973, 1975, 1983

Most Own Recovered, Game

- 5 (5x) Last: Dec. 26, 1999 vs. Oakland
- (7x) Last: Sept. 14, 2014 vs. Seattle
- (42x) Last: Jan. 3, 2016 at Denver

Fewest Own Recovered, Season

- 3 2021
- 4 1963, 2013
- 7 1989, 2009

Most Opponents Recovered, Season

- 22 1986
- 18 1973, 1979, 1980, 1981, 2007
- 17 1960, 1961, 1963, 1983, 1984

Fewest Opponents Recovered, Season

- 3 2019
- 2011
- 5 1963

POINTS ALLOWED

Most Seasons Leading League (Fewest Points)

2 1961, 1963 Most. Season

- 462 1983
- 459 2021
- 441 2003

Most. Game

- 57 at St. Louis Oct. 1, 2000
- 52 at Pittsburgh Nov. 25, 1984
- 51 at Oakland Oct. 29, 1967

Most, Quarter

- 31 Dec. 8, 1963 at Oakland (4th quarter)
- 30 Nov. 20, 1983 at St. Louis Cardinals (2nd quarter)
- 28 (5x) Last: Nov. 28, 1999 at Min. (2nd quarter)

Fewest, Season

- 205 1977
- 219 1961
- 221 1982[†]

Fewest, Game

- 0 (18x) Last: Oct. 22, 2017 vs. Denver
- (16x) Last: Nov. 22, 2009 at Denver
- (19x) Last: Nov. 23, 2017 at Dallas

FIRST DOWNS ALLOWED

Most Seasons Leading League (Fewest Total)

1 2010 Most, Season

- 2021 383
- 1981 365
- 1985 364

Most, Game

- Sept. 14, 2008 at Denver 34
 - Dec. 29, 2002 vs. Seattle
 - Nov. 19, 2000 at Denver
- Sept. 26, 2021 at Kansas City Sept. 23, 2018 at L.A. Rams
 - Nov. 23, 2003 vs. Cincinnati Oct. 4, 2009 at Pittsburgh

Fewest, Season

- 190 1965
- 196 1982[†]
- 224 1962

Fewest, Game

- 5 Dec. 12, 2010 vs. Kansas City
- Sept. 19, 1976 at Tampa Bay Oct. 11, 1998 at Oakland
- Oct. 22, 1961 at Oakland
- (5x) Last: Sept. 15, 2002 vs. Houston

Most by Rushing, Season

- 154 1975
- 144 2021
- 143 1971

Most by Rushing, Game

- (3x) Last: Nov. 22, 1987 at Seattle 19
- Sept. 23, 1962 vs. Houston
- Oct. 16, 1977 vs. New England
- Dec. 18, 1966 vs. Kansas City

Fewest by Rushing, Season

- 54 1965
- 65 1982
- 1969

Fewest by Rushing, Game

- (5x) Last: Nov. 28, 2010 at Indianapolis
- (24x) Last: Sept. 11, 2022 vs. Las Vegas
- (45x) Last: Oct. 2, 2022 at Houston

Most Seasons Leading League (Fewest Passing)

- 1 2014
- Most by Passing, Season
 - 218 1985
 - 216 1981
 - 213 2008

Most by Passing, Game

- Nov. 19, 2000 at Denver
- Sept. 18, 2011 at New England
- (4x) Last: Nov. 15, 2009 vs. Philadelphia

Fewest by Passing, Season

- 105 1977
- 114 1971

116 1965

- **Fewest by Passing, Game** (3x) Last: Dec. 28, 2003 vs. Oakland

 - (6x) Last: Dec. 19, 2004 at Cleveland

(12x) Last: Sept. 11, 2011 vs. Minnesota Most Seasons Leading League (Fewest Penalty)

1 1992

Most by Penalty, Season

- 41 2000, 2004, 2014
- 40 2021
- 35 1981, 1997, 1998

Most by Penalty, Game

- Nov. 5, 2006 vs. Cleveland
- (9x) Last: Sept. 24, 2017 vs. Kansas City

(23x) Last: Jan. 9, 2022 at Las Vegas (OT) **Fewest by Penalty, Season**

- 12 1982[†]
- 13 1969, 1992
- 14 1976

NET YARDS ALLOWED

Most Seasons Leading League (Fewest Net Yards)

4 1961, 1965, 1998, 2010

Most, Season

- 6,265 1985
- 6,122 2021

- 614 Oct. 1, 2000 at St. Louis
- 591
- Sept. 22, 1996 at Oakland

Fewest, Season

- 3,652 1977

- Dec. 12, 2010 vs. Kansas City
- Nov. 1, 1992 vs. Indianapolis

3 1965, 1979, 2004 **Most Attempts, Season**

- 552 1983

- Nov. 30, 1975 at Denver (OT)

Fewest Attempts, Season

- 306 1965
- 355 2004

Fewest Attempts, Game

- 9 Dec. 16, 2007 vs. Detroit
- (2x) Last: Sept. 16, 2012 vs. Tennessee

Most Seasons Leading League (Fewest Yards)

3 1965, 1998, 2005

- Most Yards, Season
- 2,442 1975

2.403 1966 2.361 2021

- Most Yards, Game
- 378 Nov. 4. 2007 at Minnesota
- 355 Dec. 20, 2014 at San Francisco

Nov. 30, 1975 at Denver (OT)

961 1982[†]

1,140 1998

- **Fewest Yards, Game**

 - 11 Dec. 17, 2000 at Carolina

Most Seasons Leading League (Fewest TDs)

- **Most Touchdowns, Season** 26 1983
 - 25 1971, 1981, 1985

23 1973, 1984

- 7 1961, 1965
- 10 (12x) Last: 2012
- 5 Oct. 21, 1973 vs. Atlanta Sept. 18, 1960 at Houston
- 3 (49x) Last: Oct. 17, 2021 at Baltimore

- 6,136 1981

Most, Game

- Dec. 29, 2002 vs. Seattle
- 3,253 1982[†]
- 3,268 1965
- Fewest, Game
 - 58 Oct. 22, 1961 at Oakland

RUSHING ALLOWED

Most Seasons Leading League (Fewest Att.)

- 606 1975
- 559 1973
- **Most Attempts, Game**
 - 61 Oct. 25, 1981 at Chicago (OT)
- Sept. 18, 1977 at Oakland
- 230 1982[†]
- Sept. 7, 1986 vs. Miami

11 (6x) Last: Nov. 3, 2019 vs. Green Bay

- **Fewest Yards, Season**

1.094 1965

- 2 Oct. 22, 1961 at Oakland
- 13 Oct. 5, 1997 at Oakland
- 2 1961, 1963
- **Fewest Touchdowns, Season**
 - 8 1999, 2011
- Most Touchdowns, Game
 - (11x) Last: Nov. 3, 2013 at Washington

PASSING ALLOWED

Most Seasons Leading League (Fewest Att.)

2 1966, 2019

Most Attempts, Season

636 1996

607 2002, 2004

605 2008

Most Attempts, Game

61 Sept. 20, 1987 vs. St. Louis

58 (2x) Last: Oct. 3, 2004 vs. Tennessee

(2x) Last: Sept. 22, 1996 at Oakland

Fewest Attempts, Season

330 1977

341 1973 342 1982⁺

Fewest Attempts, Game

7 Nov. 6, 1977 at Detroit

12 (2x) Last: Dec. 10, 1972 at Denver

13 (4x) Last: Oct. 4, 1987 at Cincinnati

Most Seasons Leading League (Fewest Cmp.)

1 1966

Most Completions, Season

411 2008

375 2002

372 2004

Most Completions, Game

40 Dec. 20, 1982 vs. Cincinnati

39 Oct. 3, 2004 vs. Tennessee

37 Oct. 9, 1994 Kansas City

Fewest Completions, Season

170 1966

172 1977

177 1973

Fewest Completions, Game

3 Sept. 19, 1976 at Tampa Bay

5 (5x) Last: Oct. 4. 1987 at Cincinnati

(6x) Last: Dec. 28, 2003 vs. Oakland

Most Seasons Leading League (Fewest Net Yds)

4 1961, 1964, 1965, 2010

Most Net Yards, Season

4,311 1981

4,295 2002

4.293 1985

Most Net Yards, Game

453 Nov. 10, 2002 at St. Louis

Oct. 1, 2000 at St. Louis

Nov. 19, 2000 at Denver

Fewest Net Yards, Season

1,725 1977

2,155 1966

2,174 1965

Fewest Net Yards, Game

-13 Oct. 4, 1987 at Cincinnati

Sept. 19, 1976 at Tampa Bay

Dec. 28, 2003 vs. Oakland Dec. 6, 1970 vs. Cincinnati

Most Seasons Leading League (Fewest TDs)

4 1963, 1965, 1966, 1979

Most Touchdowns, Season

36 2003

2000 33

31 1997

Most Touchdowns, Game

(8x) Last: Oct. 4, 2020 at Tampa Bay

(30x) Last: Sept. 9, 2018 vs. Kansas City

(112x) Last: Sept. 25, 2016 vs. Jacksonville

Fewest Touchdowns, Season

10 1982[†]

11 1979

13 1966, 1970, 1974

PUNT RETURNS ALLOWED

Most Seasons Leading League (Fewest Returns)

7 1960, 1963, 1966, 1967, 1968, 1982, 2004

Most by Opponents, Season

56 1988

51 1996, 2000

49 1998

Fewest by Opponents, Season

7 1982

16 1968

17 1960, 1972

Most Yards by Opponents, Season

722 2000

612 1996

601 1976

Most Yards by Opponent, Game

160 Sept. 13, 2010 at Kansas City

Dec. 27, 1987 at Denver

145 Dec. 6, 2020 vs. New England

KICKOFF RETURNS ALLOWED

Most Seasons Leading League (Fewest Returns)

1 1975

Most by Opponent, Season

90 2006

88 1981

87 2009

Fewest by Opponent, Season

21 2016

32 2015

34 2020

Most by Opponent, Game

10 (4x) Last: Dec. 16, 2007 vs. Detroit

(7x) Last: Nov. 28, 2010 at Indianapolis

(25x) Last: Nov. 24, 2013 at Kansas City

CAREER TOP-10

1.			GARLER TOT 10			
1.	RUSHING YARDS		PASS ATTEMPTS	_	QUARTERBACK SACKS	
_	LaDainian Tomlinson, 2001-0912,490	1.	Philip Rivers, 2004-19	1.	, ,	
2.	Paul Lowe, 1960-68	2.	Dan Fouts, 1973-875,604	2.		
3.	Marion Butts, 1989-934,297	3.	John Hadl, 1962-72	3.		
4.	Melvin Gordon, 2015-194,240	4.	Stan Humphries, 1992-972,350	4.		
5.	Ryan Mathews, 2010-144,061	5.	Drew Brees, 2001-051,809	5.		
6.	Natrone Means, 1993-95, 98-99 3,885	6.	Justin Herbert, 2020-221,433			
7.	Chuck Muncie, 1980-843,309	7.	Jack Kemp, 1960-62815	7.		
8.	Austin Ekeler, 2017-222,952	8.	John Friesz, 1990-93747	8.	,,	
9.	Don Woods, 1974-80	9.	Doug Flutie, 2001-04737	9.	,	
10.	Keith Lincoln, 1961-66, 68	10.	Jim Harbaugh, 1999-2000 636	10.	,,	
	RUSHING TOUCHDOWNS		PASS COMPLETIONS	Leroy Jones, 1976-83 43.5		43.5
1.	LaDainian Tomlinson, 2001-09138	1.	Philip Rivers, 2004-194,908		INTERCEPTIONS	
2.	Chuck Muncie, 1980-8443	2.	Dan Fouts, 1973-87	1.	Gill Byrd, 1983-92	42
3.	Paul Lowe, 1960-6838	3.	John Hadl, 1962-72	2.		29
4.	Melvin Gordon, 2015-1936	4.	Stan Humphries, 1992-97	3.		
5.	Natrone Means, 1993-95, 98-9934	5.	Drew Brees, 2001-05	4.		
6.	Marion Butts, 1989-9331	6.	Justin Herbert, 2020-22950	5.		
7.	Austin Ekeler, 2017-2223	7.	Doug Flutie, 2001-04408	6.		
	Ryan Mathews, 2010-1423	8.	John Friesz, 1990-93401	7.		
9.	Mike Tolbert, 2008-1120	9.	Jack Kemp, 1960-62389	"	Woodrowe Lowe, 1976-86	
10.	Tim Spencer, 1985-90	10.	Jim Harbaugh, 1999-2000372	1	Bob Howard, 1967-74	
	•				Leslie "Speedy" Duncan, 1964-70	
_	RUSHING ATTEMPTS	_	PASSES INTERCEPTED		INTERCEPTION RETURN YAR	ns
1.	LaDainian Tomlinson, 2001-092,880	1.	Dan Fouts, 1973-87242	I -		
2.	Melvin Gordon, 2015-191,059	2.	John Hadl, 1962-72211	1.		
3.	Marion Butts, 1989-931,031	3.	Philip Rivers, 2004-19198	2.		
4.	Paul Lowe, 1960-681,015	4.	Stan Humphries, 1992-97 73	3.		
5.	Natrone Means, 1993-95, 98-991,013	5.	Drew Brees, 2001-0553	4.		
6.	Ryan Mathews, 2010-14923	6.	Jack Kemp, 1960-6249	5.		
7.	Chuck Muncie, 1980-84773	7.	Ryan Leaf, 1998-200033	6.		
8.	Don Woods, 1974-80713	8.	Tobin Rote, 1963-6432			
9.	Austin Ekeler, 2017-22652	9.	Craig Whelihan, 1995-9829	8.	3 ,	
10.	Keith Lincoln, 1961-66, 68573	10.	Justin Herbert, 2020-2227	9.		
	TOTAL YARDS FROM SCRIMMAGE		RECEIVING YARDS	· ·		
1.	LaDainian Tomlinson, 2001-0916,445	1.	Antonio Gates, 2003-1811,841	1_	INTERCEPTION TOUCHDOW	NS
2.	Antonio Gates, 2003-1811,841	2.	Lance Alworth, 1962-709,584	1.	Kenny Graham, 1964-69	5
3.	Lance Alworth, 1962-709,721	3.	Charlie Joiner, 1976-86	1	Dick Harris, 1960-65	5
4.	Charlie Joiner, 1976-869,191	4.	Keenan Allen, 2013-228,601	3.	Woodrowe Lowe, 1976-86	4
5.	Keenan Allen, 2013-22 8,700	5.	Gary Garrison, 1966-767,533	4.	Eric Weddle, 2007-13	3
6.	Gary Garrison, 1966-76	6.	Kellen Winslow, 1979-87 6,741	1	Joe Beauchamp, 1966-75	3
7.	Kellen Winslow, 1979-87 6,741	7.	Wes Chandler, 1981-87 6,132	6.	Desmond King, 2017-20	2
8.	Wes Chandler, 1981-87 6,197	8.	Anthony Miller, 1988-93 5,582	1	Shaun Phillips, 2004-12	2
9.	Melvin Gordon, 2015-19 6,113	9.	Malcom Floyd, 2004-155,550	1	Demorrio Williams, 2012	2
10.	Paul Lowe, 1960-686,017	10.	Vincent Jackson, 2005-114,754	1	Antonio Cromartie, 2006-09	2
					Clinton Hart, 2004-09	
	PASSING YARDS	l	RECEIVING TOUCHDOWNS		Donnie Edwards, 2002-06	
1.	Philip Rivers, 2004-1959,271	1.	Antonio Gates, 2003-18116	1	Rodney Harrison, 1994-2002	
2.	Dan Fouts, 1973-8743,040	2.	Lance Alworth, 1962-7081	1	Stanley Richard, 1991-94	
3.	John Hadl, 1962-7226,938	3.	Gary Garrison, 1966-7658	1	Donald Frank, 1990-93	
4.	Stan Humphries, 1992-97 16,085	4.	Keenan Allen, 2013-2248	1	Gill Byrd, 1983-92	
→.	Drew Brees, 2001-0512,348	5.	Charlie Joiner, 1976-8647		Gary Johnson, 1975-84	
5.	D1011 D1000, 2001 00111111111111111111111111111	1 -	Kellen Winslow, 1979-8745	1	Leslie "Speedy" Duncan, 1964-70	
	Justin Herbert, 2020-2210,600	6.			Earl Faison, 1961-66	
5.		6.	Wes Chandler, 1981-8741	1		
5. 6.	Justin Herbert, 2020-2210,600		Wes Chandler, 1981-8741 Vincent Jackson, 2005-1137		Charlie McNeil, 1960-64	2
5. 6. 7.	Justin Herbert, 2020-22 10,600 Jack Kemp, 1960-62 5,996 Doug Flutie, 2001-04 4,901 John Friesz, 1990-93 4,396	7.	Vincent Jackson, 2005-1137 Anthony Miller, 1988-9337			2
5. 6. 7. 8.	Justin Herbert, 2020-22 10,600 Jack Kemp, 1960-62 5,996 Doug Flutie, 2001-04 4,901	7.	Vincent Jackson, 2005-1137		Charlie McNeil, 1960-64 Bob Laraba, 1960-61	2
5. 6. 7. 8. 9.	Justin Herbert, 2020-22 10,600 Jack Kemp, 1960-62 5,996 Doug Flutie, 2001-04 4,901 John Friesz, 1990-93 4,396	7. 8.	Vincent Jackson, 2005-1137 Anthony Miller, 1988-9337	1.	Charlie McNeil, 1960-64 Bob Laraba, 1960-61 TOUCHDOWNS SCORED	2 2
5. 6. 7. 8. 9.	Justin Herbert, 2020-22 10,600 Jack Kemp, 1960-62 5,996 Doug Flutie, 2001-04 4,901 John Friesz, 1990-93 4,396 Jim Harbaugh, 1999-2000 4,177 TOUCHDOWN PASSES	7. 8. 10.	Vincent Jackson, 2005-11	1-	Charlie McNeil, 1960-64 Bob Laraba, 1960-61 TOUCHDOWNS SCORED LaDainian Tomlinson, 2001-09 Antonio Gates, 2003-18	153
5. 6. 7. 8. 9. 10.	Justin Herbert, 2020-22 10,600 Jack Kemp, 1960-62 5,996 Doug Flutie, 2001-04 4,901 John Friesz, 1990-93 4,396 Jim Harbaugh, 1999-2000 4,177 TOUCHDOWN PASSES Philip Rivers, 2004-19 397	7. 8. 10.	Vincent Jackson, 2005-11	1.	Charlie McNeil, 1960-64	153
5. 6. 7. 8. 9. 10.	Justin Herbert, 2020-22 10,600 Jack Kemp, 1960-62 5,996 Doug Flutie, 2001-04 4,901 John Friesz, 1990-93 4,396 Jim Harbaugh, 1999-2000 4,177 TOUCHDOWN PASSES Philip Rivers, 2004-19 397 Dan Fouts, 1973-87 254	7. 8. 10.	Vincent Jackson, 2005-11	1. 2.	Charlie McNeil, 1960-64 TOUCHDOWNS SCORED LaDainian Tomlinson, 2001-09 Antonio Gates, 2003-18 Lance Alworth, 1962-70	153
5. 6. 7. 8. 9. 10.	Justin Herbert, 2020-22 10,600 Jack Kemp, 1960-62 5,996 Doug Flutie, 2001-04 4,901 John Friesz, 1990-93 4,396 Jim Harbaugh, 1999-2000 4,177 TOUCHDOWN PASSES Philip Rivers, 2004-19 397 Dan Fouts, 1973-87 254 John Hadl, 1962-72 201	7. 8. 10. 1. 2. 3.	Vincent Jackson, 2005-11	1. 2. 3.	Charlie McNeil, 1960-64 TOUCHDOWNS SCORED LaDainian Tomlinson, 2001-09 Antonio Gates, 2003-18 Lance Alworth, 1962-70 Gary Garrison, 1966-76	153
5. 6. 7. 8. 9. 10.	Justin Herbert, 2020-22 10,600 Jack Kemp, 1960-62 5,996 Doug Flutie, 2001-04 4,901 John Friesz, 1990-93 4,396 Jim Harbaugh, 1999-2000 4,177 TOUCHDOWN PASSES Philip Rivers, 2004-19 397 Dan Fouts, 1973-87 254 John Hadl, 1962-72 201 Stan Humphries, 1992-97 85	7. 8. 10. 1. 2. 3. 4.	Vincent Jackson, 2005-11	1. 2. 3. 4.	Charlie McNeil, 1960-64	
5. 6. 7. 8. 9. 10. 1. 2. 3. 4. 5.	Justin Herbert, 2020-22	7. 8. 10. 1. 2. 3. 4. 5.	Vincent Jackson, 2005-11	1. 2. 3. 4. 5. 6.	Charlie McNeil, 1960-64 Bob Laraba, 1960-61 TOUCHDOWNS SCORED LaDainian Tomlinson, 2001-09 Antonio Gates, 2003-18 Lance Alworth, 1962-70 Gary Garrison, 1966-76 Keenan Allen, 2013-22 Austin Ekeler, 2017-22	
5. 6. 7. 8. 9. 10. 1. 2. 3. 4. 5. 6.	Justin Herbert, 2020-22	7. 8. 10. 1. 2. 3. 4. 5. 6.	Vincent Jackson, 2005-11	1. 2. 3. 4. 5. 6.	Charlie McNeil, 1960-64	
5. 6. 7. 8. 9. 10. 1. 2. 3. 4. 5. 6. 7.	Justin Herbert, 2020-22	7. 8. 10. 1. 2. 3. 4. 5. 6. 7.	Vincent Jackson, 2005-11	1. 2. 3. 4. 5. 6.	Charlie McNeil, 1960-64	
5. 6. 7. 8. 9. 10. 1. 2. 3. 4. 5. 6.	Justin Herbert, 2020-22	7. 8. 10. 1. 2. 3. 4. 5. 6.	Vincent Jackson, 2005-11	1. 2. 3. 4. 5. 6. 7.	Charlie McNeil, 1960-64 Bob Laraba, 1960-61 TOUCHDOWNS SCORED LaDainian Tomlinson, 2001-09 Antonio Gates, 2003-18. Lance Alworth, 1962-70 Gary Garrison, 1966-76 Keenan Allen, 2013-22 Austin Ekeler, 2017-22 Melvin Gordon, 2015-19 Charlie Joiner, 1976-86 Paul Lowe, 1960-68	

POINTS SCORED

1.	John Carney, 1990-2000	1,076
2.	LaDainian Tomlinson, 2001-09	918
3.	Nate Kaeding, 2004-12	889
4.	Rolf Benirschke, 1977-86	766
5.	Antonio Gates, 2003-18	700
6.	Lance Alworth, 1962-70	500
7.	Nick Novak, 2011-14	459
8.	Dennis Partee, 1968-75	380
9.	Gary Garrison, 1966-76	348
10.	Keenan Allen, 2013-22	298
	·	

FIELD GOALS

1.	John Carney, 1990-2000	261
2.	Nate Kaeding, 2004-12	180
3.	Rolf Benirschke, 1977-86	146
4.	Nick Novak, 2011-14, 17	110
5.	Dennis Partee, 1968-75	71
6.	Michael Badgley, 2018-20	52
	Josh Lambo, 2015-16	52
8.	George Blair, 1961-64	50
9.	Steve Christie, 2001-03	42
10.	Ray Wersching, 1973-76	32

FIELD GOAL ATTEMPTS

1.	John Carney, 1990-2000	320
2.	Rolf Benirschke, 1977-86	208
3.	Nate Kaeding, 2004-12	207
4.	Nick Novak, 2011-14, 17	130
5.	Dennis Partee, 1968-75	121
6.	George Blair, 1961-64	80
7.	Ray Wersching, 1973-76	68
8.	Michael Badgley, 2018-20	65
9.	Josh Lambo, 2015-16	64
10.	Dick Van Raaphorst, 1966-67	61

KICKOFF RETURN YARDS

1.	Darren Sproles, 2005-10	6,469
2.	Ronney Jenkins, 2000-02	3,997
3.	Andre Coleman, 1994-96	3,914
4.	Leslie "Speedy" Duncan, 1964-70	3,386
5.	James Brooks, 1981-83	2,305
6.	Kenny Bynum, 1997-2000	2,182
7.	Lionel James, 1984-88	2,094
8.	Nate Lewis, 1990-93	2,047
9.	Artie Owens, 1976-79	1,998
10.	Tim Dwight, 2001-04	1,876

KICKOFF RETURN TOUCHDOWNS

1.	Andre Coleman, 1994-96	. 4
2.	Ronney Jenkins, 2000-02	. 3
3.	Darren Sproles, 2005-10	. 2
	Anthony Miller, 1988-93	. 2
5.	Andre Roberts, 2021	1
	Micheal Spurlock, 2012	1
	Tim Dwight, 2001-04	1
	Richard Goodman, 2010-11	1
	Rodney Harrison, 1994-2002	1
	Nate Lewis, 1990-93	1
	Jamie Holland, 1987-89	1
	Gary Anderson, 1985-88	1
	Keith Lincoln, 1960-66	1

KICKOFF RETURNS

1.	Darren Sproles, 2005-10	258
2.	Andre Coleman, 1994-96	166
3.	Ronney Jenkins, 2000-02	165
4.	Leslie "Speedy" Duncan, 1964-70	134
5.	Kenny Bynum, 1997-2000	107
6.	James Brooks, 1981-83	105
7.	Lionel James, 1984-88	99
8.	Nate Lewis, 1990-93	92
9.	Artie Owens, 1976-79	88
0.	Tim Dwight, 2001-04	80
	- ·	

PUNT RETURN YARDS

1.	Mike Fuller, 1975-80	2,388
2.	Leslie "Speedy" Duncan, 1964-70	1,65
3.	Darrien Gordon, 1993-94, 96	1,40
4.	Lionel James, 1984-88	1,193
5.	Darren Sproles, 2005-10	93!
6.	Eric Parker, 2002-06	88
7.	James Brooks, 1981-83	56
8.	Tim Dwight, 2001-04	508
9.	Eric Metcalf, 1997	489
0.	Desmond King, 2017-20	438
	-	

PUNT RETURN TOUCHDOWNS

1.	Leslie "Speedy" Duncan, 1964-70	4
2.	Eric Metcalf, 1997	3
	Darrien Gordon, 1993-94, 96	3
4.	Desmond King, 2017-20	2
	Darren Sproles, 2005-10	2
	Lionel James, 1984-88	2
	Mike Fuller, 1975-80	
	Ron Smith, 1973	
9.	Travis Benjamin, 2017-18	
	Micheal Spurlock, 2012	
	Tim Dwight, 2001-04	
	Andre Coleman, 1994-96	
	Nate Lewis, 1990-93	
	Kitrick Taylor, 1990-91	
	Keith Lincoln, 1961-68	
	TOTAL ELITOVITY TO COMMISSIONING	1

	PUNT RETURNS	
1.	Mike Fuller, 1975-80	
2.	Leslie "Speedy" Duncan, 1964-70	
3.	Lionel James, 1984-88	124
4.	Darren Sproles, 2005-10	114
5.	Eric Parker, 2002-06	105
6.	Darrien Gordon, 1993-94, 96	103
7.	James Brooks, 1981-83	52
8.	Tim Dwight, 2001-04	46
9.	Desmond King, 2017-20	45
	Eric Metcalf, 1997	45
	SEASONS	
1.	David Binn, 1994-2010	17
2.	Philip Rivers, 2004-16	
	Antonio Gates, 2003-18	
3.	Dan Fouts, 1973-87	
	Russ Washington, 1968-82	
6.	Doug Wilkerson, 1971-84	14
	Don Macek, 1976-89	
8.	Mike Scifres, 2003-15	
	Junior Seau, 1990-2002	13
10.	Jamal Williams, 1998-2009	
	GAMES PLAYED	
1.		256
	Antonio Gatos 2007-19	

 3. Philip Rivers, 2004-19
 228

 4. Junior Seau, 1990-2002
 200

 Russ Washington, 1968-82
 200

 6. Mike Scifres, 2003-15
 195

 Doug Wilkerson, 1971-84
 195

 8. Dan Fouts, 1973-87
 181

 9. Quentin Jammer, 2002-12
 172

 10. Charlie Joiner, 1976-86
 164

 Woodrow Lowe, 1976-86
 164

SINGLE-SEASON TOP-10

	RUSHING YARDS		PASS ATTEMPTS	0	NUARTERBACK SACKS (since 1982)
1.	LaDainian Tomlinson, 20061,815	1.	Justin Herbert, 2021672	1.	Shawne Merriman, 200617.0
2.	LaDainian Tomlinson, 20021,683	2.	Philip Rivers, 2015		Leslie O'Neal, 199217.0
3.	LaDainian Tomlinson, 20031,645	3.	Dan Fouts, 1981609	3 .	Lee Williams, 198615.0
4.	LaDainian Tomlinson, 20071,474	4.	Justin Herbert. 2020595	4.	
5.	LaDainian Tomlinson, 20051,462	5.	Philip Rivers, 2019	5.	Leslie O'Neal, 199013.5
6.	Natrone Means, 1994	6.	Dan Fouts. 1980	6.	Marcellus Wiley. 2001
		7.			
7.	LaDainian Tomlinson, 2004		Philip Rivers, 2011582	7.	Joey Bosa, 201712.5
8.	Ryan Mathews, 20131,255	8.	Philip Rivers, 2016578		Shawne Merriman, 200712.5
9.	LaDainian Tomlinson, 20011,236	9.	Philip Rivers, 2017575		Leslie O'Neal, 199512.5
10.	Marion Butts, 19901,225	10.	Philip Rivers, 2014 570		Leslie O'Neal, 199412.5
	DUCUING TOUGUDOWNS		DACC COMPLETIONS		Leslie O'Neal, 198912.5
	RUSHING TOUCHDOWNS	l	PASS COMPLETIONS		Leslie O'Neal, 198612.5
1.	LaDainian Tomlinson, 200628	1.	Justin Herbert, 2021443		INTERGERTIONS
2.	Chuck Muncie, 198119	2.	Philip Rivers, 2015437		INTERCEPTIONS
3.	LaDainian Tomlinson, 200518	3.	Justin Herbert, 2020396	1.	Antonio Cromartie, 2007 10
4.	LaDainian Tomlinson, 200417	4.	Philip Rivers, 2019	2.	Charlie McNeil, 1961
5.	LaDainian Tomlinson, 200715	5.	Philip Rivers, 2014	3.	
6.	LaDainian Tomlinson, 200214	6.	Philip Rivers, 2013	•.	Dick Harris, 1963
7.	LaDainian Tominison, 200213	7.	Philip Rivers, 2011	l	Claude Gibson, 1962
7. 8.	Austin Ekeler, 202112	8.	Dan Fouts, 1981	l	Bob Zeman, 19618
o.		۱ °۰		7.	
	LaDainian Tomlinson, 2009	10	Philip Rivers, 2017	l ′·	
	Natrone Means, 1994	10.	Philip Rivers, 2010357	l	Eric Weddle, 2011
	Chuck Muncie, 198312	1	PASSES INTERCEPTED	l	Darren Carrington, 1993
	Clarence Williams, 197912	l	PASSES IN I EKCEP I EU	l	Gill Byrd, 1990
	DUCUING ATTEMPTS	1.	John Hadl, 196832	l	Gill Byrd, 1989
	RUSHING ATTEMPTS	2.	John Hadl, 197226	l	Gill Byrd, 1988
1.	LaDainian Tomlinson, 2002372	3.	John Hadl, 197125	l	Danny Walters, 1983 7
2.	LaDainian Tomlinson, 2006		Jack Kemp, 196025		Bryant Salter, 1972 7
3.	Natrone Means, 1994 343	5.	• *		Jim Hill, 1969 7
4.		•	Dan Fouts, 197924		Leslie "Speedy" Duncan, 1966 7
	LaDainian Tomlinson, 2004339		John Hadl, 196224		Bud Whitehead, 1965 7
	LaDainian Tomlinson, 2001339	8.	Dan Fouts, 1986		Dick Harris, 1961 7
7.		١ ٥.	John Hadl, 196722		
	,		•		INTERCEPTION RETURN YARDS
8.	LaDainian Tomlinson, 2003313		Jack Kemp, 196122	_ ا	
9.	Earnest Jackson, 1984		RECEIVING YARDS	1.	Charlie McNeil, 1961
10.	LaDainian Tomlinson, 2008292			2.	Stanley Richard, 1994224
	TOTAL VADDE FROM CERIMMACE	1.	Lance Alworth, 19651,602	3.	Vencie Glenn, 1987
	TOTAL YARDS FROM SCRIMMAGE	2.	Keenan Allen, 2017	4.	Gill Byrd, 1984157
1.	LaDainian Tomlinson, 20032,370	3.	Lance Alworth, 1966	5.	Jeff Dale, 1986153
2.	LaDainian Tomlinson, 2006	4.	John Jefferson, 19801,340	6.	Darren Carrington, 1992152
3.	LaDainian Tomlinson, 20022,172	5.	Lance Alworth, 19681,312	7.	Bob Laraba, 1961151
4.	LaDainian Tomlinson, 20071,949	6.	Kellen Winslow, 19801,290	8.	Woodrow Lowe, 1979150
5.	LaDainian Tomlinson, 20051,832	7.	Anthony Miller, 19891,252	9.	Antonio Cromartie, 2007144
6.	LaDainian Tomlinson, 2004	8.	Lance Alworth, 1964	10.	Dick Harris, 1961140
7.	LaDainian Tomlinson, 20011,603	9.	Tony Martin, 1995		
8.	Lance Alworth, 1965,1,590		Lance Alworth, 19631,205		INTERCEPTION TOUCHDOWNS
۵.	Natrone Means, 19941,585	۱۳.	24.100 /11101011, 1000	1.	Dick Harris, 19613
۶. ۱۸	Melvin Gordon, 2017	1	RECEIVING TOUCHDOWNS	2.	Demorrio Williams, 2012
10.	Meivin Gordon, 2017	_		4.	
	PASSING YARDS	1.	Tony Martin, 199614	l	Clinton Hart, 2005
			Lance Alworth, 196514	l	Stanley Richard, 1994
1.	Justin Herbert, 20215,014	3.	Antonio Gates, 200413	l	Gill Byrd, 1984
2.	Dan Fouts, 19814,802		John Jefferson, 198013	l	Woodrow Lowe, 1979
3.	Philip Rivers, 20154,792		John Jefferson, 197813	l	Kenny Graham, 19692
4.	Dan Fouts, 19804,715		Lance Alworth, 196613	l	Joe Beauchamp, 1968
4.	Philip Rivers, 20104,710		Lance Alworth, 196413	l	Bob Laraba, 1961
6.	Philip Rivers, 20114,624	8.	Antonio Gates, 201412	l	Charlie McNeil, 1961
7.	Philip Rivers, 2019		Gary Garrison, 197012	l	TALIALIDAWAIA CAADED
8.	Philip Rivers, 2017	10.	· ·	l _	TOUCHDOWNS SCORED
9.	Philip Rivers, 20134,478		,	1.	LaDainian Tomlinson, 200631
10.	Philip Rivers, 2016		RECEPTIONS	2.	Austin Ekeler, 202120
	_P , 2010	-		⁻ -	LaDainian Tomlinson, 200520
	TOUCHDOWN PASSES	1.	Keenan Allen, 2021106	4.	Chuck Muncie, 198119
_		2.	Keenan Allen, 2019104	5.	
1.	Justin Herbert, 202138	3.	Keenan Allen, 2017102	ا ا	LaDainian Tomlinson, 200718
2.	Philip Rivers, 200834	4.	Keenan Allen, 2020100	-	
	Philip Rivers, 2016	1	LaDainian Tomlinson, 2003100	7.	
	Dan Fouts, 198133	6.		8.	LaDainian Tomlinson, 2002
5.	Philip Rivers, 201832	1	Austin Ekeler, 201992	1,	Lance Alworth, 1964
	Philip Rivers, 201332	8.	Tony Martin, 1995 90	10.	
7.	Justin Herbert, 202031	9.	Antonio Gates, 200589	l	Lance Alworth, 196514
	Philip Rivers, 201431		Kellen Winslow, 198089	l	
9.	Philip Rivers, 201030	1		l	
	Dan Fouts, 198030			l	
	,	•		•	

POINTS SCORED

1.	LaDainian Tomlinson, 2006	186
2.	Nate Kaeding, 2009	146
3.	Nick Novak, 2013	144
4.	Nate Kaeding, 2006	136
5.	John Carney, 1994	135
6.	Nate Kaeding, 2008	127
7.	Austin Ekeler, 2021	124
	John Carney, 1993	124
9.	Nick Novak, 2011	122
10.	Josh Lambo, 2016	120
	LaDainian Tomlinson, 2005	120

FIELD GOALS

1.	Nick Novak, 2013	34
	John Carney, 1994	34
3.	Nate Kaeding, 2009	32
4.	John Carney, 1999	
	John Carney, 1993	
6.	John Carney, 1996	
7.	Nick Novak, 2011	
	Nate Kaeding, 2008	
9.	Josh Lambo. 2016	
٠.	Josh Lambo, 2015	
	Nate Kaeding, 2006	
	John Carney, 1998	
	John Carney, 1992	
	Joint Carriey, 1992	20

FIELD GOAL ATTEMPTS

	FIELD GOAL AT TEMP 13)
1.	John Carney, 1993	40
2.	John Carney, 1994	38
3.	Nick Novak, 2013	37
4.	John Carney, 1999	36
	John Carney, 1996	36
	Rolf Benirschke, 1980	36
7.	Nate Kaeding, 2009	35
8.	Nick Novak, 2011	34
9.	Michael Badgley, 2020	33
10.	Josh Lambo, 2016	32
	Josh Lambo, 2015	32
	Nate Kaeding, 2008	32
	Wade Richey, 2001	32
	John Carney, 1992	32
	Dennis Partee, 1968	32

KICKOFF RETURN YARDS

1.	Ronney Jenkins, 2001	1,541
2.	Ronney Jenkins, 2000	1,531
3.	Darren Sproles, 2005	1,528
4.	Andre Coleman, 1995	1,411
5.	Darren Sproles, 2008	1,376
6.	Darren Sproles, 2009	1,300
7.	Andre Coleman, 1994	1,293
8.	Darren Sproles, 2010	1,257
9.	Tim Dwight, 2004	1,222
0.	Andre Coleman, 1996	1,210

KICKOFF RETURN TOUCHDOWNS

1.	Ronney Jenkins, 2001	. 2
	Andre Coleman, 1995	. 2
	Andre Coleman, 1994	. 2
4.	Andre Roberts, 2021	1
	Micheal Spurlock, 2012	
	Richard Goodman, 2011	
	Darren Sproles, 2008	
	Darren Sproles, 2007	
	Tim Dwight, 2004	1
	Ronney Jenkins, 2000	1
	Rodney Harrison, 1997	
	Nate Lewis, 1991	1
	Anthony Miller, 1989	
	Jamie Holland, 1988	
	Anthony Miller, 1988	
	Garv Anderson. 1985	
	Keith Lincoln, 1962	
	Keitii Liiicoiii, 1302	!

KICKOFF RETURNS

1.	Ronney Jenkins, 2000	67
2.	Darren Sproles, 2005	63
3.	Andre Coleman, 1995	62
4.	Ronney Jenkins, 2001	58
5.	Andre Coleman, 1996	55
6.	Darren Sproles, 2009	54
7.	Darren Sproles, 2008	53
8.	Darren Sproles, 2010	51
9.	Tim Dwight, 2004	50
	Leon Johnson, 2003	50

PUNT RETURN YARDS

1.	Darrien Gordon, 1996	537
2.	Eric Metcalf, 1997	489
3.	Darrien Gordon, 1994	475
4.	Leslie "Speedy" Duncan, 1965	464
5.	Mike Fuller, 1979	448
6.	Mike Fuller, 1978	436
	Mike Fuller, 1976	436
8.	Leslie "Speedy" Duncan, 1967	434
9.	Mike Fuller, 1975	410
0.	Lionel James, 1987	400

PUNT RETURN TOUCHDOWNS

1.	Eric Metcalf, 1997	3
2.	Darrien Gordon, 1994	2
	Ron Smith, 1973	2
	Leslie "Speedy" Duncan, 1965	2
5.	Desmond King, 2019	1
	Desmond King, 2018	1
	Travis Benjamin, 2017	1
	Micheal Spurlock, 2012	1
	Darren Sproles, 2009	1
	Darren Sproles, 2007	
	Tim Dwight, 2001	1
	Darrien Gordon, 1996	1
	Andre Coleman, 1995	1
	Nate Lewis, 1990	1
	Kitrick Taylor, 1990	1
	Lionel James, 1987	1
	Lionel James, 1984	1
	Mike Fuller, 1977	1
	Mike Fuller, 1975	1
	Leslie "Speedy" Duncan, 1968	1
	Leslie "Speedy" Duncan, 1966	1
	Keith Lincoln, 1961	1

PUNT RETURNS

1.	Mike Fuller, 1979	46
2.	Eric Metcalf, 1997	45
3.	Mike Fuller, 1978	39
4.	Eric Parker, 2006	37
5.	Darrien Gordon, 1996	36
	Darrien Gordon, 1994	36
	Mike Fuller, 1975	36
	Leslie "Speedy" Duncan, 1967	36
9.	Mike Fuller, 1976	33
0.	Latario Rachal, 1998	32
	Lionel James, 1987	32

CHARGERS AND OPPONENT 10 LONGEST

RUNS FROM SCRIMMAGE

CHARGERS

Melvin Gordon, Oct. 29, 2017 at New England Paul Lowe, Sept. 10, 1961 at Dallas Texans 86t Keith Lincoln, Sept. 30, 1962 at Oakland 85t LaDainian Tomlinson, Dec. 17, 2006 vs. K.C. Michael Turner, Dec. 18, 2005 at Indianapolis 83t 80t Brad Hubbert, Dec. 24, 1967 vs. N.Y. Jets Keith Lincoln, Oct. 20, 1963 at Kansas Citv 76t 76 LaDainian Tomlinson, Dec. 1, 2002 vs. Den. Justin Jackson, Oct. 31, 2021 vs. New England 75

Michael Turner, Oct. 7, 2007 at Denver

OPPONENT

74t

90t Colin Kaepernick, Dec. 20, 2014 at S.F. Kenny King, Oct. 12, 1980 at Oakland 89t Damien Williams, Dec. 29, 2019 at K.C. 84t 81 Billy Sims, Sept. 30, 1984 vs. Detroit 77 Napoleon Kaufman, Sept. 22, 1996 at Oak. 75t Dameon Pierce, Oct. 2, 2022 at Houston Jack Spikes, Sept. 10, 1961 at Dallas Texans 74t 71t Corey Dillon, Nov. 2, 1997 at Cincinnati 69t Kareem Hunt, Sept. 24, 2017 vs. K.C. Herman Heard, Oct. 14, 1984 at K.C.

PASS COMPLETIONS

CHARGERS

99t S.Humphries to T.Martin, Sept. 18, 1994 at Sea.
91t J.Kemp to K.Lincoln, Nov. 12, 1961 at Denver
88t E.Luther to B.Duckworth, Dec. 3, 1984 vs. Chi.
85t J.Hadl to L.Alworth, Oct. 17, 1965 at Boston
T.Rote to L.Alworth, Oct. 6, 1963 at Denver

84t P.Rivers to A.Ekeler, Dec. 8, 2019 at Jax. J.Hadl to G.Garrison, Oct. 5, 1968 at N.Y. Jets

83t R.Leaf to J.Graham, Nov. 19, 2000 at Denver 82t T.Rote to L.Alworth, Dec. 6, 1964 vs. N.Y. Jets

81t P.Rivers to D.Sproles, Sept. 20, 2009 vs. Bal. D.Fouts to C.Joiner, Oct. 17, 1976 vs. Hou. Oilers

PPONENT

99t T.Green to M.Boerigter, Dec. 22, 2002 at K.C.
98t J.Lee to W.Dewveall, Nov. 25, 1962 at Hou. Oilers
96t J.Montana to J.Rice, Nov. 27, 1988 vs. S.F.
93t C.Morton to S.Watson, Sept. 27, 1981 at Denver

90t S.DeBerg to J.Birden, Nov. 18. 1990 at K.C. C.Davidson to D.Dorsey, Dec. 2, 1962 vs. Oak. N.O'Donnell to D.Stone, Sept. 1, 1991 at Pit.

87t D.Carr to A.Cooper, Dec. 31, 2017 vs. Oak.
J.Namath to D.Maynard, Nov. 24, 1968 vs. N.Y. Jets
F.Tripucka to A.Frazier, Nov. 12, 1961 at Den.

FIELD GOALS

CHARGERS 59 Michael Badgley, Dec. 9, 2018 vs. Cincinnati

57 Nate Kaeding, Dec. 21, 2008 at Tampa Bay

Nate Kaeding, Nov. 29, 2009 vs. Kansas City

Josh Lambo, Oct. 12, 2015 vs. Pittsburgh Nate Kaeding, Oct. 1, 2006 at Baltimore John Carney, Sept. 17, 2000 at Kansas City John Carney, Sept. 6, 1998 vs. Buffalo John Carney, Nov. 10, 1991 vs. Seattle

Michael Badgley, Oct. 4, 2020 at Tampa Bay Nick Novak, Nov. 27, 2011 vs. Denver Nate Kaeding, Oct. 17, 2004 at Atlanta Steve Christie, Dec. 15, 2002 at Buffalo John Carney, Sept. 1, 1996 vs. Seattle John Carney, Nov. 24, 1991 at N.Y. Jets Chris Bahr, Dec. 24, 1989 vs. Denver Rolf Benirschke, Sept. 21, 1980 at Denver

OPPONENT

61 Brandon McManus, Jan. 2, 2022 vs. Denver 58 Harrison Butker, Sept. 20, 2020 vs. K.C. (OT) Harrison Butker, Sept. 20, 2020 vs. K.C. (OT) Dan Miller, Dec. 26, 1982 vs. Baltimore Colts

56 Greg Zuerlein, Sept. 19, 2021 vs. Dallas Justin Tucker, Dec. 22, 2018 vs. Baltimore Sebastian Janikowski, Oct. 9, 2016 at Oak.

55 Daniel Carlson, Sept. 11, 2022 vs. Las Vegas Jason Elam, Nov. 7, 1999 vs. Denver Gary Anderson, Nov. 25, 1984 at Pittsburgh George Blanda, Dec. 3, 1961 vs. Houston Oilers

PUNTS

CHARGERS

82 Paul Maguire, Nov. 19, 1961 vs. Dallas Texans

73 Dennis Partee, Oct. 17, 1971 at Denver
 72 Mike Scifres, Sept. 21, 2014 at Buffalo

72 Mike Scifres, Sept. 21, 2014 at Buffalo 71 Mike Scifres, Nov. 10, 2011 vs. Oakland

Mike Sciffes, Nov. 10, 2011 vs. Oakland Mike Sciffes, Oct. 1, 2006 at Baltimore Mike Sciffes, Dec. 4, 2005 vs. Oakland Maury Buford, Sept. 12, 1982 at Denver John Hadl, Nov. 8, 1964 at Denver

70 Mike Scifres, Nov. 25, 2007 vs. Baltimore

69 Ty Long, Oct. 17, 2021 at Baltimore Drew Kaser, Oct. 22, 2017 vs. Denver Drew Kaser, Dec. 18, 2016 vs. Oakland

OPPONENT

Dustin Colquitt, Dec. 2, 2007 at Kansas City

79 Drew Butler, Dec. 9, 2012 at Pittsburgh

77 Greg Montgomery, Sept. 19, 1993 vs. Hou. Oilers

75 Kevin Huber, Dec. 1, 2013 vs. Cincinnati

74 Tommy Townsend, Sept. 15, 2022 at Kansas City Bob Grupp, Nov. 4, 1979 at Kansas City

73 Shane Lechler, Sept. 28, 2003 vs. Oakland

72 Ryan Plackemeier, Dec. 24, 2006 at Seattle Chris Gardocki, Oct. 26, 1997 vs. Indianapolis Bob Scarpitto, Oct. 22, 1967 at Denver Jerrel Wilson, Sept. 29, 1963 vs. Kansas City

INTERCEPTION RETURNS

CHARGERS

103t Vencie Glenn, Nov. 29, 1987 vs. Denver

102t Donald Frank, Oct. 31, 1993 at L.A. Raiders

100t Leslie "Speedy" Duncan, Oct. 15, 1967 vs. K.C.

99t Shaun Gayle, Dec. 23, 1995 at N.Y. Giants Stanley Richard, Sept. 4, 1994 at Denver Gill Byrd, Oct. 4, 1984 at Kansas City

90t Desmond King, Nov. 23, 2017 at Dallas Jahleel Addae, Jan. 1, 2017 vs. Kansas City

86 Trevor Williams, Sept. 30, 2018 vs. S.F.

83t Willie Clark, Sept. 22, 1996 at Oakland

OPPONENT

Louis Breeden, Nov. 8, 1981 vs. Cincinnati
 Jaylen Watson, Sept. 15, 2022 at Kansas City
 Janoris Jenkins, Nov. 23, 2014 vs. St. Louis
 Kevin Ross, Sept. 6, 1992 vs. Kansas City

96t Ray Griffin, Nov. 11, 1979 at Cincinnati Bashaud Breeland, Dec. 10, 2017 vs. Was.

91t Chad Greenway, Sept. 27, 2015 at Minnesota Fred Williamson, Sept. 30, 1962 at Oakland

90t Leroy Butler, Sept. 15, 1996 at Green Bay Deion Sanders, Dec. 11, 1994 vs. S.F.

87t Mark McMillian, Dec. 14, 1997 vs. K.C.

KICKOFF RETURNS

CHARGERS

105t Richard Goodman, Jan. 1, 2012 at Oakland103t Darren Sproles, Sept. 14, 2008 at Denver

Keith Lincoln, Sept. 16, 1962 vs. Titans of N.Y. 101t Andre Roberts, Jan. 2, 2022 vs. Denver

99t Micheal Spurlock, Dec. 30, 2012 vs. Oakland

98t Gary Anderson, Nov. 17, 1985 at Denver

95t Nate Lewis, Nov. 17, 1991 vs. New Orleans

94t Jamie Holland, Dec. 18, 1988 vs. Kansas City

93t Ronney Jenkins, Nov. 18, 2001 at Oakland Ronney Jenkins, Sept. 10, 2000 vs. N.O. Anthony Miller, Nov. 20, 1988 at L.A. Rams

OPPONENT

104t Mecole Hardman, Dec. 29, 2019 at. K.C. Ira Mathews, Oct. 25, 1979 at Oakland

103t Percy Harvin, Sept. 11, 2011 vs. Minnesota

101t Leon Washington, Sept. 26, 2010 at Seattle Brian Mitchell, Dec. 6, 1998 at Washington

99t Leon Washington, Sept. 26, 2010 at Seattle Byron Hanspard, Dec. 7, 1997 vs. Atlanta

98t Will Blackwell, Dec. 24, 2000 vs. Pittsburgh

97t Cassius Vaughn, Jan. 2, 2011 at Denver Tim Brown, Sept. 4, 1988 at L.A. Raiders

PUNT RETURNS

CHARGERS

- 95t Leslie "Speedy" Duncan, Nov. 24, 1968 vs. NYJ Darrien Gordon, Sept. 25, 1994 at L.A. Raiders
- Andre Coleman, Sept. 17, 1995 at Philadelphia Mike Fuller, Oct. 9, 1977 at New Orleans
- Eric Metcalf, Nov. 2, 1997 at Cincinnati 85t
- 84t Tim Dwight, Sept. 9, 2001 vs. Washington Ron Smith, Nov. 18, 1973 vs. New Orleans
- Eric Metcalf, Nov. 30, 1997 vs. Denver 83t
- Paul Lowe, Oct. 7, 1961 at Boston
- Darrien Gordon, Sept. 29, 1996 vs. K.C. 81t Lionel James, Sept. 20, 1987 vs. St. Louis Leslie "Speedy" Duncan, Sept. 4, 1966 vs. Buf.

OPPONENT

- 95t Tyreek Hill, Jan. 1, 2017 vs. Kansas City
- 94t Dexter McCluster, Sept. 13, 2010 at K.C.
- Rick Upchurch, Oct. 3, 1976 at Denver
- Tyreek Hill, Sept. 9, 2018 vs. Kansas City 91t
- Tamarick Vanover, Oct. 9, 1995 at Kansas City 86t 82t George Atkinson, Oct. 13, 1968 at Oakland
- 82 Ray Buchanan, Nov. 3, 1996 at Indianapolis
- 81 Dennis Northcutt, Nov. 5, 2006 vs. Cleveland
- Phillip Buchanon, Dec. 28, 2003 vs. Oakland 80t
- Lemar Parrish, Dec. 6, 1970 vs. Cincinnati 79t

FUMBLE RETURNS

CHARGERS

- Eric Weddle, Nov. 30, 2008 vs. Atlanta 86t
- Donnie Edwards, Nov. 10, 2002 at St. Louis
- Vencie Glenn, Oct. 22, 1989 vs. N.Y. Giants 81t
- 79t Marlon McCree, Oct. 29, 2006 vs. St. Louis
- 78t Paul Bradford, Nov. 23, 1997 at San Francisco
- 75t Keith Browner (25 yds.) lateral to Sam Seale(50 yds.), Nov. 20, 1988 at L.A. Rams
- 61t Tevaughn Campbell, Dec. 5, 2021 at Cincinnati Caraun Reid, Sept. 25, 2016 at Indianapolis
- 58t Rick Redman, Oct. 2, 1966 vs. Miami
- Darrell Stuckey, Dec. 7, 2014 vs. New England 53t
- Henry Rolling, Oct. 6, 1991 at. L.A. Raiders 53

OPPONENT

- A.J. Duhe. Oct. 15, 1978 vs. Miami 68
- Tony Carter, Oct. 15, 2012 vs. Denver 65t
- 64t Tyvon Branch, Oct. 10, 2010 at Oakland
- 63t Joey Browner, Sept. 2, 1984 at Minnesota
- Rob Ninkovich, Oct. 24, 2010 vs. N.E. 63
- Carlton Gray, Oct. 27, 1996 at Seattle 62
- 59t George Atkinson, Nov. 25, 1973 at Oakland
- 56t Ifeadi Odenigbo, Dec. 15, 2019 vs. Minnesota
- Robert Lyles, Dec. 6, 1987 at Houston 55t
- Mike Montgomery, Nov. 5, 1972 vs. Dallas

BLOCKED PUNT RETURNS

CHARGERS

- 35t Bob Zeman, Oct. 7, 1961 at Boston
- Derrie Nelson, Nov. 13, 1983 vs. Dallas 19
- Pete Lazetich, Sept. 24, 1972 vs. Denver Gene Selawski, Oct. 22, 1961 at Oakland
- Wayne Davis, Nov. 17, 1985 at Denver 4
- 3
- Steve Heiden, Dec. 17, 2000 at Carolina
- Ot Jacob Hester, Oct. 25, 2009 at Kansas City Darryll Lewis, Sept. 26, 1999 vs. Indianapolis
- Carlos Polk, Sept. 22, 2002 at Arizona Corey Lynch, Sept. 10, 2012 at Oakland 0

OPPONENT

- Frank Warren, Nov. 17, 1991 vs. New Orleans 37t 29t Adam Hayward, Nov. 11, 2012 at Tampa Bay
- 16 Randy McClanahan, Sept. 18, 1977 at Oak.
- 15 Walt Landers, Sept. 24, 1978 vs. Green Bay
- 14 Glen Cadrez, Oct. 13, 2002 vs. Kansas City
- Tyrone Braxton, Oct. 2, 1988 vs. Denver 9 5t Hiram Eugene, Oct. 10, 2010 at Oakland
- 2t Jerry Robinson, Nov. 20, 1986 vs. L.A. Raiders
- Os Nick Schommer, Oct. 31, 2010 vs. Tennessee Rock Cartwright, Oct. 10, 2010 at Oakland

BLOCKED FIELD GOAL RETURNS

CHARGERS

- 72t Leslie "Speedy" Duncan, Nov. 23, 1967 vs. Den.
- 35 Tom Day, Oct. 15, 1967 vs. Kansas City
- 28 Jim Tolbert, Nov. 15, 1971 vs. St. Louis
- 27 Kenny Graham, Nov. 15, 1964 at Kansas City
- Jeff Staggs, Oct. 25, 1970 vs. Houston Oilers 25

OPPONENT

- 66 Tommy Casanova, Sept. 22, 1974 at Cin.
- 65t Matt Ware, Oct. 23, 2005 at Philadelphia
- 60 Louis Wright, Nov. 17, 1985 at Denver
- 54t Doug Evans, Dec. 17, 2000 at Carolina
- Devin McCourty, Dec. 6, 2020 vs. N.E. 44t
- 42t Ray McElroy, Oct. 26, 1997 vs. Indianapolis
- 28 John Barmlett, Nov. 27, 1966 vs. Denver
- 17 Charlie West, Dec. 5, 1971 vs. Minnesota Mike Statton, Oct. 1, 1967 vs. Buffalo
- 16 Daniel Thomas, Oct. 25, 2020 vs. Jax. Fletcher Smith, Oct. 15, 1967 vs. Kansas City

MISSED FIELD GOAL RETURNS

CHARGERS

109t Antonio Cromartie, Nov. 4, 2007 at Min.

INDIVIDUAL POSTSEASON RECORDS

*NFL Record

SCORING

Most Points, Career

- 42 Nate Kaeding, 2004-09
- Rolf Benirschke, 1977-86
- 30 John Carney, 1990-2000

Most Points, Game

- 15 Michael Badgley, AFC Wild Card, Jan. 6, 2019, at Baltimore
- (8x) Last: Keenan Allen, AFC Divisional, Jan. 12, 2014 at Denver
- Rolf Benirschke, AFC Divisional, Jan. 2, 1982 at Miami

Most Touchdowns, Career

- 4 Darren Sproles, 2005-09 LaDainian Tomlinson, 2001-09 Kellen Winslow, 1979-87 Charlie Joiner, 1976-86
- (4x) Last: Keenan Allen, 2013-21
- 2 (6x) Last: Antonio Gates, 2003-18

Most Touchdowns, Game

- 2 (7x) Last: Keenan Allen, AFC Divisional, Jan. 12, 2014 at Denver
- 1 (52x) Last: Antonio Gates, AFC Divisional, Jan. 13, 2019 at New England

Most Points After Touchdown, Career

- 18 Nate Kaeding, 2004-09 Rolf Benirschke, 1977-86
- John Carney, 1990-2000
- 6 George Blair, 1961-64

Most Points After Touchdown, Game

- 6 George Blair, AFL Championship, Jan. 5, 1964 vs. Boston
- Rolf Benirschke, AFC Divisional, 5 Jan. 2, 1982 at Miami
- (2x) Last: Nate Kaeding, AFC Divisional, Jan. 13, 2008 at Indianapolis

Most Two-Point Conversions, Game

1 (4x) Last: Keenan Allen, AFC Divisional, Jan. 13, 2019 at New England

FIELD GOALS

Most. Career

- Nate Kaeding, 2004-09
- John Carney, 1990-2000 Rolf Benirschke, 1977-86
- 5 Michael Badgley, 2018

Most, Game

- 5 Michael Badgley, AFC Wild Card, Jan. 6, 2019 at Baltimore
- Nate Kaeding, AFC Championship, Jan. 20, 2008 at New England
- 3 Ben Agajanian, AFL Championship, Jan. 1, 1961 vs. Houston Oilers

Longest

- John Carney, AFC Wild Card, 54 Dec. 31, 1995 vs. Indianapolis
- 53 Michael Badgley, AFC Wild Card, Jan. 6, 2019 at Baltimore
- Michael Badgley, AFC Wild Card, Jan. 6, 2019 at Baltimore

RUSHING

Most Attempts, Career

- Chuck Muncie, 1980-84
- LaDainian Tomlinson, 2001-09
- Natrone Means, 1993-95, 98-99 63

Most Attempts, Game

- LaDainian Tomlinson, AFC Wild Card, Jan. 8, 2005 vs. New York Jets
- Chuck Muncie, AFC First Round, Jan. 9, 1983 at Pittsburgh
- (2x) Last: Natrone Means, AFC Divisional, Jan. 8, 1995 vs. Miami

Most Yards, Career

- 510 Chuck Muncie, 1980-84
- Paul Lowe, 1960-68
- LaDainian Tomlinson, 2001-09 327

Most Yards, Game

- 206 Keith Lincoln, AFL Championship, Jan. 5, 1964 vs. Boston
- Paul Lowe, AFL Championship, 165 Jan. 1, 1961 at Houston Oilers
- Natrone Means, AFC Divisional, 139 Jan. 8, 1995 vs. Miami

Most Touchdowns, Career

- LaDainian Tomlinson, 2001-09
- Chuck Muncie, 1980-84
- (5x) Last: Melvin Gordon, 2015-19

Most Touchdowns, Game

1 (24x) Last: Melvin Gordon, AFC Divisional, Jan. 13, 2019 at New England

Longest Run

- 67t Keith Lincoln, AFL Championship, Jan. 5, 1964 vs. Boston
- Ronnie Brown, AFC Wild Card, 58t Jan. 5, 2014 at Cincinnati Paul Lowe, AFL Championship,
 - Jan. 5, 1964 vs. Boston
- Keith Lincoln, AFL Championship, Jan. 5, 1964 vs. Boston

PASSING

Most Attempts, Career

- Philip Rivers 2004-19 355
- Dan Fouts 1973-87
- Stan Humphries 1992-97

Most Completions, Career

- Philip Rivers, 2004-19
- Dan Fouts, 1973-1987
- Stan Humphries, 1992-97

Highest Completion Pct., Career (min. 40 att.)

- 73.8 Drew Brees, 2001-04
- Philip Rivers, 2004-19
- Dan Fouts, 1973-87 55.6

Most Attempts, Game

- 53 Dan Fouts, AFC Divisional, Jan. 2, 1982 at Miami (OT)
- Philip Rivers, AFC Divisional, Jan. 13, 2019 at New England
- Stan Humphries, Super Bowl XXIX, Jan. 29, 1995 vs. San Francisco

Most Completions, Game

- Dan Fouts, AFC Divisional,
- Jan. 2, 1982 at Miami (OT) Drew Brees, AFC Wild Card,
- Jan. 8, 2005 vs. New York Jets (2x) Last: Stan Humphries,
 - AFC Wild Card, Dec. 31, 1995 vs. Ind.

Highest Completion Pct, Game (min. 10 att.)

- 75.0 Philip Rivers, AFC Wild Card, Jan. 5, 2014 at Cincinnati
- 73.8 Drew Brees, AFC Wild Card, Jan. 8, 2005 vs. New York Jets
- Philip Rivers, AFC Divisional,
- Jan. 13, 2008 at Indianapolis

Most Yards, Career

- 2,656 Philip Rivers, 2004-19
- Dan Fouts, 1973-87 2,125
- Stan Humphries, 1992-97 1 347

Most Yards, Game

- 433 Dan Fouts, AFC Divisional, Jan. 2, 1982 at Miami (OT)
- Dan Fouts, AFC Championship, Jan. 11, 1981 vs. Oakland
- 333 Dan Fouts, AFC First Round, Jan. 9. 1983 at Pittsburgh

Most Touchdowns, Career

- 14 Philip Rivers, 2004-19
- Dan Fouts, 1973-87
- 6 Stan Humphries, 1992-97

Most Touchdowns, Game

- 3 (5x) Last: Philip Rivers, AFC Divisional, Jan. 13, 2019 at New England
- (6x) Last: Philip Rivers, AFC Divisional, Jan. 12, 2014 at Denver
- (9x) Last: Philip Rivers, AFC Wild Card, Jan. 5, 2014 at Cincinnati

Highest Passer Rating, Career (min. 40 att.)

- 101.2 Drew Brees, 2001-04
- Philip Rivers, 2004-19
- 76.3 Tobin Rote, 1963-64

Highest Passer Rating, Game (min. 10 att.)

- 145.3 Tobin Rote, AFL Championship, Jan. 5, 1964 vs. Boston
- Philip Rivers, AFC Divisional,
- Jan. 13, 2008 at Indianapolis John Had, AFL Championship,

Jan. 5, 1964 vs. Boston Most Games 300 Yards or More, Career

- Dan Fouts, 1973-87
- Philip Rivers, 2004-19
- Drew Brees, 2001-04

Most Games 400 Yards or More, Career

1 Dan Fouts, 1973-87

Longest Completion

- 62t Philip Rivers, AFC Divisional, Jan. 11, 2009 at Pittsburgh
- Philip Rivers, AFC Divisional,
- Jan. 14, 2007 vs. New England

Philip Rivers, AFC Divisional, Jan. 13, 2008 at Indianapolis

Most Interceptions, Career

- Dan Fouts, 1973-87
- Stan Humphries, 1992-97 Philip Rivers, 2004-19

Most Interceptions, Game

- 5 Dan Fouts, AFC Second Round, Jan. 16, 1983 at Miami Dan Fouts, AFC Divisional,
- Dec. 29, 1979 vs. Houston Oilers (3x) Last: Stan Humphries, AFC Wild Card,
- Dec. 31, 1995 vs. Indianapolis (9x) Last: Philip Rivers, AFC Divisional, Jan. 17, 2010 vs. New York Jets

RECEIVING

Most Receptions, Career

- 51 Antonio Gates, 2003-18
- 39 Ronnie Harmon, 1990-95
- 30 Charlie Joiner, 1976-86

Most Receptions, Game

- 13 Kellen Winslow, AFC Divisional, Jan. 2, 1982 at Miami (OT)
- 10 Ronnie Harmon, AFC Wild Card, Dec. 31, 1995 vs. Indianapolis
- 9 (4x) Last: Eric Parker, AFC Wild Card, Jan. 8, 2005 vs. New York Jets

Most Yards, Career

- 540 Antonio Gates, 2003-18
- 539 Charlie Joiner, 1976-86
- 503 Vincent Jackson, 2005-09

Most Yards, Game

- 166 Kellen Winslow, AFC Divisional, Jan. 2, 1982 at Miami (OT)
- 142 Keenan Allen, AFC Divisional, Jan. 12, 2014 at Denver
- 133 Ronnie Harmon, AFC Wild Card, Dec. 31, 1995 vs. Indianapolis

Most Touchdowns, Career

- 4 Kellen Winslow, 1979-87 Charlie Joiner, 1976-86
- 3 (2x) Last: Keenan Allen, 2013-21
- 2 (6x) Last: Antonio Gates, 2003-18

Most Touchdowns, Game

- 2 (4x) Last: Keenan Allen, AFC Divisional, Jan. 12, 2014 at Denver
- 1 (30x) Last: K.Allen, V.Green and A.Gates, AFC Divisional, Jan. 13, 2019 at N.E.

SCRIMMAGE YARDS

Most. Career

- 644 Chuck Muncie, 1980-84
- 540 Antonio Gates, 2003-18
- 539 Charlie Joiner, 1976-86

Most, Game

- 329 Keith Lincoln, AFL Championship, Jan. 5, 1964 vs. Boston
- 187 LaDainian Tomlinson, AFC Divisional, Jan. 14, 2007 vs. New England
- 170 Paul Lowe, AFL Championship, Jan. 1, 1961 at Houston Oilers

INTERCEPTIONS

Most Interceptions, Career

- 3 Drayton Florence, 2003-07 Glen Edwards, 1978-81
- 2 (5x) Last: Quentin Jammer, 2002-09
- 1 (20x) Last: Adrian Phillips, 2014-19

Most Interceptions, Game

- 2 (4x) Last: Glen Edwards, AFC Divisional, Jan. 3, 1981 vs. Buffalo
- 1 (28x) Last: Adrian Phillips, AFC Wild Card, Jan. 6, 2019 at Baltimore

Most Interception Return Yards, Career

- 62 Glen Edwards, 1978-81
- 45 Bud Whitehead, 1961-68
- 40 Darren Carrington, 1991-94

Most Interception Return Yards, Game

- 45 Bud Whitehead, AFL Championship Dec. 24, 1961 vs. Houston Oilers
- 40 Darren Carrington, AFC Wild Card, Jan. 12, 1993 vs. Kansas City
- 35 Bruce Laird, AFC First Round, Jan. 9, 1983 at Pittsburgh Glen Edwards, AFC Divisional, Jan. 2, 1982 at Miami (OT)

Longest Interception Return

- 40 Darren Carrington, AFC Wild Card, Jan. 12, 1993 vs. Kansas City
- 30 Shareece Wright, AFC Wild Card, Jan. 5, 2014 at Cincinnati Antonio Cromartie, AFC Divisional, Jan. 13, 2008 at Indianapolis
- 24 Quentin Jammer, AFC Divisional, Jan. 17, 2010 vs. New York Jets

SACKS

Most, Career (since 1982)

- 3.0 Shawn Lee, 1992-95
- 2.5 Leslie O'Neal, 1992-95
- 2.0 Melvin Ingram, 2012-20 Eric Weddle, 2007-15 Luis Castillo, 2005-11 Shawne Merriman, 2005-10 Raylee Johnson, 1993-2003 Burt Grossman, 1989-93

Most, Game (since 1982)

- Leslie O'Neal, AFC Wild Card, Jan. 2. 1993 vs. Kansas Citv
- 2.0 (6x) Last: Melvin Ingram, AFC Wild Card, Jan. 6, 2019 at Baltimore
- 1.5 Steve Foley, AFC Wild Card, Jan. 8, 2005 vs. New York Jets

PUNTING

Most Punts, Career

- 52 Mike Scifres, 2003-13
- 13 John Kidd, 1990-94
- 11 Bryan Wagner, 1994

Most Punts, Game

- 7 Mike Scifres, AFC Divisional, Jan. 14, 2007 vs. New England John Kidd, AFC Divisional, Jan. 10, 1993 at Miami
- 6 (7x) Last: Donnie Jones, AFC Divisional, Jan. 13, 2019 at New England
- 5 (5x) Last: Donnie Jones, AFC Wild Card, Jan. 6, 2019 at Baltimore

Most Yards, Career

- 2,330 Mike Scifres, 2003-13
- 589 John Kidd, 1990-94
- 474 Bryan Wagner, 1994

Most Yards, Game

- 324 John Kidd, AFC Divisional, Jan. 10, 1993 at Miami
- 316 Mike Scifres, AFC Wild Card, Jan. 3, 2009 vs. Indianapolis (OT)
- 297 Mike Scifres, AFC Wild Card, Jan. 17, 2010 vs. New York Jets

Longest Punt

- 67 Mike Scifres, AFC Wild Card, Jan. 3, 2009 vs. Indianapolis (OT)
- 66 Mike Scifres, AFC Divisional, Jan. 13, 2008 at Indianapolis
- 65 Darren Bennett, AFC Wild Card, Dec. 31, 1995 vs. Indianapolis

Highest, Career (minimum 4 punts)

- 45.3 John Kidd, 1990-94
- 44.8 Mike Scifres, 2003-13
- 43.9 John Hadl, 1962-72

Highest, Game (minimum 2 punts)

- 59.0 Mike Scifres, AFC Divisional, Jan. 13, 2008 at Indianapolis
- 54.5 Darren Bennett, AFC Wild Card, Dec. 31, 1995 vs. Indianapolis
- 52.7 Mike Scifres, AFC Wild Card, Jan. 3, 2009 vs. Indianapolis (OT)

PUNT RETURNS

Most Returns, Career

- 12 Darren Sproles, 2005-09
- 8 Mike Fuller, 1975-80
- 7 Eric Parker, 2002-06

Most Returns, Game

- 5 Eric Parker, AFC Divisional, Jan. 14, 2007 vs. New England
- 4 (2x) Last: Desmond King, AFC Wild Card, Jan. 6, 2019 at Baltimore
- 3 (6x) Last: Darren Sproles, AFC Wild Card, Jan. 3, 2009 vs. Indianapolis (OT)

Most Yards, Career

- 107 Darren Sproles, 2005-09
- 99 Mike Fuller, 1975-80
- 63 Wes Chandler, 1981-87

Most Yards, Game

- 72 Darren Sproles, AFC Wild Card, Jan. 3, 2009 vs. Indianapolis (OT)
- 56 Wes Chandler, AFC Divisional, Jan. 2, 1982 at Miami (OT)
- 46 Desmond King, AFC Wild Card, Jan. 6, 2019 at Baltimore

Longest Return

- 56t Wes Chandler, AFC Divisional, Jan. 2, 1982 at Miami (OT)
- 33 Desmond King, AFC Wild Card, Jan. 6, 2019 at Baltimore

Most Touchdowns, Career

1 Wes Chandler, 1981-87

KICKOFF RETURNS

Most Returns, Career

- 21 Darren Sproles, 2005-09 Andre Coleman, 1994-96
- 17 James Brooks, 1981-83
- 8 Hank Bauer, 1977-82

Most Returns, Game

- 8 Andre Coleman, Super Bowl XXIX, Jan. 29, 1995 vs. San Francisco
- 6 Andre Coleman, AFC Wild Card, Dec. 31, 1995 vs. Indianapolis
- 5 (4x) Last: Desmond King, AFC Divisional, Jan. 13, 2019 at New England

Most Yards. Career

- 537 Darren Sproles, 2005-09
- 483 Andre Coleman, 1994-96
- 276 James Brooks. 1981-83

Most Yards, Game

- 242 Andre Coleman, Super Bowl XXIX, Jan. 29. 1995 vs. San Francisco
- 164 Darren Sproles, AFC Divisional,
- Jan. 11, 2009 at Pittsburgh 147 Leslie "Speedy" Duncan, AFL Championship, Dec. 26, 1964 at Buffalo

Longest Return

- 98t Andre Coleman, Super Bowl XXIX, Jan. 29, 1995 vs. San Francisco
- 72 Desmond King, AFC Wild Card, Jan. 6, 2019 at Baltimore
- 63 Darren Sproles, AFC Divisional, Jan. 11, 2009 at Pittsburgh

Most Touchdowns, Career

1 Andre Coleman, 1994-96

SERVICE

Most Games

- 12 Antonio Gates, 2003-18 David Binn, 1994-2010
- 11 Philip Rivers, 2004-19
- 10 Nick Hardwick, 2004-13 Mike Scifres, 2004-13

TEAM POSTSEASON RECORDS

*NFL Record

POINTS

Most, Quarter

- 24 AFC Divisional, Jan. 2, 1982 at Miami (1st Q)
- 21 AFL Championship,
 - Jan. 5, 1964 vs. Boston (1st Q)
- 17 AFC Divisional, Jan. 12, 2014 at Den. (4th Q)

Most, Quarter, Opponent

21 AFC Divisional,

Jan. 13, 2019 at New England (2nd Q) AFC Divisional, Jan. 10, 1993 at Mia. (2nd Q) AFC Championship,

Jan. 11, 1981 vs. Oakland (1st Q)

20 AFC Second Round,

Jan. 16, 1983 at Miami (2nd Q)

Most Quarter, Both Teams

33 AFC Second Round,

Jan. 16, 1983 at Miami (2nd Q)

28 (4x) Last: AFC Divisional,

Jan. 11, 2009 at Pittsburgh (4th Q)

25 AFC Wild Card, Jan. 6, 2019 at Bal. (4th Q)

Most, Game

- 51 AFL Championship, Jan. 5, 1964 vs. Boston
- 41 AFC Divisional, Jan. 2, 1982 at Miami (OT)
- 31 AFC First Round, Jan. 9, 1983 at Pittsburgh

Most, Game, Opponent

- 49 Super Bowl XXIX, Jan. 29, 1995 vs. S.F.
- 41 AFC Divisional, Jan. 13, 2019 at New England
- 38 AFC Divisional, Jan. 2, 1982 at Miami (OT)

Most, Game, Both Teams

- 79 AFC Divisional, Jan. 2, 1982 at Miami (OT)
- 75 Super Bowl XXIX, Jan. 29, 1995 vs. S.F.
- 69 AFC Divisional, Jan. 13, 2019 at New England

Fewest, Game

- O AFC Divisional, Jan. 10, 1993 at Miami AFL Championship, Dec. 26, 1965 vs. Buffalo
- 3 AFL Championship,

Dec. 24, 1961 vs. Houston Oilers

7 (2x) Last: AFC Championship, Jan. 10, 1982 at Cincinnati

Fewest, Game, Opponent

- 0 AFC Wild Card, Jan. 2, 1993 vs. Kansas City
- 6 AFC Wild Card, Jan. 6, 2008 vs. Tennessee
- 10 (3x) Last: AFC Wild Card,

Jan. 5, 2014 at Cincinnati

Fewest, Game, Both Teams

13 AFL Championship,

Dec. 24, 1961 vs. Houston Oilers

17 AFC Wild Card, Jan. 2, 1993 vs. Kansas City

23 (2x) Last: AFC Wild Card,

Jan. 6, 2008 vs. Tennessee

TOUCHDOWNS

Most, Game

- 7 AFL Championship, Jan. 5, 1964 vs. Boston
- 5 AFC Divisional, Jan. 2, 1982 at Miami (OT)
- 4 (3x) Last: AFC Divisional,

Jan. 13, 2019 at New England

Most, Game, Opponent

- 7 Super Bowl XXIX, Jan. 29, 1995 vs. S.F.
- 5 (4x) Last: AFC Divisional,
 - Jan. 13, 2019 at New England
- 4 (4x) Last: AFC Divisional, Jan. 10, 1993 at Miami

Most, Game, Both Teams

- 10 Super Bowl XXIX, Jan. 29, 1995 vs. S.F. AFC Divisional, Jan. 2, 1982 at Miami (OT)
- 9 AFC Divisional, Jan. 13, 2019 at New England
- 3 (3x) Last: AFC Divisional,
 - Jan. 11, 2009 at Pittsburgh

POINTS AFTER TOUCHDOWN

Most, Game

- 6 AFL Championship, Jan. 5, 1964 vs. Boston
- 5 AFC Divisional, Jan. 2, 1982 at Miami (OT)
- 4 (2x) Last: AFC Divisional,

Jan. 13, 2008 at Indianapolis

Most, Game, Opponent

- 7 Super Bowl XXIX, Jan. 29, 1995 vs. S.F.
- 5 (4x) Last: AFC Divisional,

Jan. 13, 2019 at New England

4 (4x) Last: AFC Divisional,

Jan. 10, 1993 at Miami

Most, Game, Both Teams

- 10 Super Bowl XXIX, Jan. 29, 1995 vs. S.F. AFC Divisional, Jan. 2, 1982 at Miami (OT)
 - 3 (2x) Last: AFC Divisional, Jan. 11, 2009 at Pittsburgh
- 7 (5x) Last: AFC Divisional,

Jan. 13, 2019 at New England

Most Two-Point Conversions, Game

2 Super Bowl XXIX, Jan. 29, 1995 vs. S.F.

Most Two-Point Conversions, Game, Opponent

1 AFC Divisional, Jan. 14, 2007 vs. N.E.

FIELD GOALS

Most, Game

- 5 AFC Wild Card, Jan. 6, 2019 at Baltimore
- 3 AFL Championship,
 - Jan. 1, 1961 at Houston Oilers
 - (6x) Last: AFC Wild Card,
 - Jan. 5, 2014 at Cincinnati

Most, Game, Opponent

- 4 AFC Championship, Jan. 20, 2008 at N.E.
- 3 (2x) Last: AFC Divisional,

Jan. 14, 2007 at New England

2 (7x) Last: AFC Divisional,

Jan. 13, 2019 at New England

Most, Game, Both Teams

- 6 AFC Wild Card, Jan. 6, 2019 at Baltimore
- 4 (3x) Last: AFC Championship,

Jan. 20, 2008 at New England

3 (7x) Last: AFC Wild Card, Jan. 5, 2014 at Cincinnati

FIRST DOWNS

Most, Game

- 33 AFC Divisional, Jan. 2, 1982 at Miami (OT)
- 29 AFC First Round, Jan. 9, 1983 at Pittsburgh
- 28 AFC Divisional, Jan. 8, 1995 vs. Miami

Most, Game, Opponent

- 30 AFC Divisional, Jan. 13, 2019 at New England
- 29 AFC Second Round, Jan. 16, 1983 at Miami
- 28 Super Bowl XXIX, Jan. 29, 1995 vs. S.F.

Most, Game, Both Teams

- 58 AFC Divisional, Jan. 2, 1982 at Miami (OT)
- 55 AFC First Round, Jan. 9, 1983 at Pittsburgh
- 52 AFC Divisional, Jan. 13, 2019 at New England

Fewest. Game

- 10 AFC Divisional, Jan. 10, 1993 at Miami
- 12 AFL Championship, Dec. 26, 1965 vs. Buffalo
- (2x) Last: AFC Divisional, Jan. 12, 2014 at Denver

Fewest, Game, Opponent

- 11 AFC Wild Card, Jan. 6, 2019 at Baltimore
- 14 (3x) Last: AFC Divisional,

Jan. 17, 2010 vs. New York Jets

15 (2x) Last: AFC Wild Card,

Jan. 6, 2008 vs. Tennessee

Fewest, Game, Both Teams

- 25 AFC Wild Card, Jan. 6, 2019 at Baltimore
- 26 AFL Championship, Dec. 26, 1965 vs. Buffalo
- 28 AFC Divisional, Jan. 10, 1993 at Miami

FIRST DOWNS RUSHING

Most, Game

- 12 AFC Divisional, Jan. 14, 2007 at N.E. AFC Divisional, Jan. 8, 1995 vs. Miami
- 11 (5x) Last: AFC Wild Card,
- Jan. 3, 2009 vs. Indianapolis (OT)

 AFC Divisional, Jan. 2, 1982 at Miami (OT)

Most, Game, Opponent

- 15 AFC Second Round, Jan. 16, 1983 at Miami
- 13 (2x) Last: AFC Divisional,
 - Jan. 12, 2014 at Denver
- 12 (2x) Last: AFC Divisional, Jan. 11, 2009 at Pittsburgh

Most, Game, Both Teams

- 20 AFC Second Round, Jan. 16, 1983 at Miami
- 9 (2x) Last: AFC Wild Card,
- Jan. 5. 2014 at Cincinnati
- 7 (3x) Last: AFC Championship, Jan. 20, 2008 at New England

Jan Fewest, Game

- 1 (2x) Last: AFC Divisional,
 - (2x) Last: AFC Divisional, Jan. 12, 2014 at Denver
- 2 (2x) Last: AFC Divisional,
- Jan. 13, 2019 at New England
- 3 (2x) Last: AFC Wild Card,

Jan. 6, 2019 at Baltimore

- Fewest, Game, Opponent
 2 AFC Divisional, Jan. 8, 1995 vs. Miami
 - 7 (7x) Lasty AEC Divisional
 - (3x) Last: AFC Divisional,

Jan. 14, 2007 at New England 4 (5x) Last: AFC Wild Card,

- Jan. 6, 2019 at Baltimore Fewest, Game, Both Teams
 - 7 AFC Wild Card, Jan. 6, 2019 at Baltimore
 - (3x) Last: AFC Divisional,
 - Jan. 17, 2010 vs. New York Jets 9 AFL Championship, Dec. 26, 1965 vs. Buffalo

FIRST DOWNS PASSING

Most, Game

- 21 AFC Divisional, Jan. 2, 1982 at Miami (OT)
- 20 AFC Wild Card, Dec. 31, 1995 vs. Indianapolis
- 19 AFC First Round, Jan. 9, 1983 at Pittsburgh

Most, Game, Opponent

- 21 AFC Divisional, Jan. 13, 2008 at Indianapolis AFC Divisional, Jan. 2, 1982 at Miami (OT)
- 20 AFC Wild Card, Jan. 5, 2014 at Cincinnati
- 19 AFC First Round, Jan. 9, 1983 at Pittsburgh

Most, Game, Both Teams

- 42 AFC Divisional, Jan. 2, 1982 at Miami (OT)
- 38 AFC First Round, Jan. 9, 1983 at Pittsburgh
- 35 AFC Divisional, Jan. 13, 2008 at Indianapolis

Fewest, Game

- 7 (5x) Last: AFC Divisional, Jan. 10, 1993 at Miami
- 8 (3x) Last: AFC Wild Card,
- Jan. 6, 2019 at Baltimore
- 9 (4x) Last: AFC Wild Card, Jan. 5, 2014 at Cincinnati

Fewest, Game, Opponent

- 5 AFC Divisional,
 - Dec. 29, 1979 vs. Houston Oilers
- 6 AFC Divisional, Jan. 17, 2010 vs. N.Y. Jets
- 7 AFC Wild Card, Jan. 6, 2019 at Baltimore

Fewest, Game, Both Teams

- 15 (2x) Last: AFC Wild Card,
 - Jan. 6, 2019 at Baltimore
- 16 (3x) Last: AFC Divisional, Jan. 10, 1993 at Miami
- 17 (2x) Last: AFC Wild Card, Jan. 2, 1993 vs. K.C.

TOTAL NET YARDS GAINED

Most, Game

- 601 AFL Championship, Jan. 5, 1964 vs. Boston
- 564 AFC Divisional, Jan. 2, 1982 at Miami (OT)
- 479 AFC First Round, Jan. 9, 1983 at Pittsburgh Most, Game, Opponent
 - 498 AFC Divisional, Jan. 13, 2019 at New England 466 AFC Divisional, Jan. 2, 1982 at Miami (OT)
- 449 Super Bowl XXIX, Jan. 29, 1995 vs. S.F.

Most, Game, Both Teams

- 1,030 AFC Divisional, Jan. 2, 1982 at Miami (OT)
- 901 AFC First Round, Jan. 9, 1983 at Pittsburgh
- 862 AFL Championship, Jan. 5, 1964 vs. Boston

NET YARDS GAINED RUSHING

Most, Game

- 309 AFL Championship, Jan. 5, 1964 vs. Boston
- 202 AFC Wild Card, Jan. 8, 1995 vs. Miami
- 196 AFC Wild Card, Jan. 5, 2014 at Cincinnati

Most, Game, Opponent

- 219 AFL Championship, Dec. 26, 1964 vs. Buffalo
- 214 AFC Second Round, Jan. 16, 1983 at Miami
- 178 AFC Wild Card, Dec. 31, 1995 vs. Indianapolis

Most, Game, Both Teams

- 384 AFL Championship, Jan. 5, 1964 vs. Boston
- 343 AFL Championship, Dec. 26, 1964 vs. Buffalo
- 323 AFC Wild Card, Dec. 31, 1995 vs. Indianapolis

NET YARDS GAINED PASSING

Most, Game

- 415 AFC Divisional, Jan. 2, 1982 at Miami (OT)
- 351 AFC Championship, Jan. 11, 1981 vs. Oakland
- 333 AFC First Round, Jan. 9, 1983 at Pittsburgh

Most, Game, Opponent

- 402 AFC Divisional, Jan. 13, 2008 at Indianapolis
- 388 AFC Divisional, Jan. 2, 1982 at Miami (OT)
- 349 AFC Championship, Jan. 15, 1995 at Pit.

Most, Game, Both Teams

- 803 AFC Divisional, Jan. 2, 1982 at Miami (OT)
- 714 AFC Divisional, Jan. 13, 2008 at Indianapolis
- 659 AFC Divisional, Jan. 13, 2019 at New England



LOS ANGELES CHARGERS / WEEK 4 / THROUGH MONDAY, OCTOBER 3, 2022

OPPONENTS

```
WON 2, LOST 2
                                           * RUSHING
                                                                    No. Yds
                                                                             Avg Long TD
             Las Vegas
                                    70,240 Ekeler
09/11 W 24-19
                                                                    45 140
                                                                             3.1 20t
                                                                                       2
09/15 L 24-27
               at Kansas City
                                    73,461 Michel
                                                                    22
                                                                        58
                                                                             2.6
                                                                                   8
                                                                                       0
09/25 L 10-38 Jacksonville
                                  67,964 Kelley
                                                                   13
                                                                         55
                                                                             4.2
                                                                                  7
10/02 W 34-24 at Houston
                                   69,071 Herbert
                                                                   11
                                                                         4
                                                                             0.4
                                                                                       Ω
10/09
               at Cleveland
                                           Palmer
                                                                    1
                                                                         4
                                                                             4.0
                                                                                       0
             ac c_
Denver
10/17
                                                                             2.0
                                                                                  2
                                          Horvath
                                                                    1
                                                                         2
                                                                                       n
              Seattle
                                         Carter
                                                                    1
10/23
                                                                        -5 -5.0 -5
               at Atlanta
11/06
                                           TEAM
                                                                   94
                                                                        258
                                                                             2.7
                                                                                  20t
                                        OPPONENTS
* RECEIVING
11/13
               at San Francisco
                                                                   81 439
                                                                             5.4
                                                                                  75t.
              Kansas City
11/20
                                                                  No. Yds
                                                                             Avg Long TD
              at Arizona
                                                                  27 188
                                                                             7.0 21
11/27
                                         Ekeler
12/04
               at Las Vegas
                                           Williams
                                                                   18
                                                                        258 14.3
                                                                                  50
                                                                   16 211 13.2 26
               Miami
                                          Everett
12/11
12/18
               Tennessee
                                          Palmer
                                                                   14 159 11.4 45
12/26
               at Indianapolis
                                          Carter
                                                                   11 166 15.1
                                                                                  35
01/01
               L.A. Rams
                                          Michel
                                                                    5
                                                                        31
                                                                             6.2
                                                                                  9
                                                                   5
01/08
                at Denver
                                          Kelley
                                                                        23
                                                                             4.6
                                                                   4
                    T-A-C
                                          Allen
                                                                        66 16.5 42
                                                                                       Ω
TOTAL FIRST DOWNS
                         77
                                    74
                                           McKitty
                                                                    4
                                                                        28
                                                                             7.0 12
                         17
                                    13
                                                                        7
 Rushing
                                                                    3
                                                                             2 3
                                                                                  5
                                          Horvath
                      55 55 Guyton
5 6 Bandy
24/59 21/50 TEAM
40.7 42.0 OPPONENTS
5/9 3/7 * INTERCEPT
                                                                         64 32.0 54
 Passing
                                                                   2
 Penalty
                                                                        49
                                                                            24.5
                                                                     2
                                                                                  25
                                                                  111 1250 11.3
 3rd Down: Made/Att
                                                                                  54
 3rd Down Pct.
                                                                  100 1038 10.4
                     5/9
                                           * INTERCEPTIONS
 4th Down: Made/Att
                                                                 No. Yds Avg Long TD
 4th Down Pct. 55.6 32.1

SSSESSION AVG. 29:50 30:10

TAIL NET YARDS 1487 1398

371.8 349.5
                                                                   2 11 5.5
1 30 30.0
                                   42.9
                                          Callahan
                                                                            5.5
                                                                                  9
                                                                                       Ω
POSSESSION AVG.
                                          Adderlev
                                                                                  3.0
                                                                                       Ω
TOTAL NET YARDS
                                           Tranquill
                                                                   1 20 20.0
                                                                                  20
                      371.8
264
                                 349.5
238
                                                                      0 0.0
61 12.2
                                          Samuel Jr.
                                                                   1
                                                                                   0
                                                                                       Λ
Total Plays
                                           TEAM
                                                                    5
                                                                                  3.0
 Avg. Per Play
                        5.6
                                  5.9
                                           OPPONENTS
                                                                   2 109 54.5
NET YARDS RUSHING
                                   439
                                           * PUNTING
                       258
                                                           No. Yds Avg Net TB In Lg B
                       64.5
                                           Scott
 Avg. Per Game
                                   109.8
                                                             18 799 44.4 42.4 0 8 53 0
                                   81
                                                             18 799 44.4 42.4 0 8 53 0
                       94
1229
                                           TEAM
 Total Rushes
                                           OPPONENTS
                                 959
NET YARDS PASSING
                                                             12 651 54.3 48.7 1 6 74 0
 Avg. Per Game
                       307.3
                                  239.8 * PUNT RETURNS
                                                                 Ret FC Yds Avg Long TD
                     4/21 11/79
1250 1038
                                           Carter
 Sacked/Yards Lost
                                                                  5 4
                                                                         47 9.4 12 0
 Gross Yards
                                           TEAM
                                                                  5 4
                                                                          47 9.4 12 0
 Att./Completions 166/111
                                           OPPONENTS
                                                                  9 7 36 4.0 13 0
                               146/100
                               68.5 * KICKOFF RETURNS
                                                                  No. Yds Avg Long TD
 Completion Pct. 66.9
                                                                   8 152 19.0 30
 Had Intercepted
                         2
                                    5
                                           Carter
                                           Kelley
PUNTS/AVERAGE
                     18/44.4
                               12/54.3
                                                                   1 15 15.0 15
                               12/48.7
                                                                   9 167 18.6
1 24 24.0
NET PUNTING AVG.
                      18/42.4
                                           TEAM
                                                                                  30
PENALTIES/YARDS
                      21/161
                                20/142
                                           OPPONENTS
                                                                                  24
                                4/0
FUMBLES/BALL LOST
                      4/2
                                           * FIELD GOALS
                                                             1-19 20-29 30-39 40-49 50+
TOUCHDOWNS
                         11
                                   12
                                           Hopkins
                                                             0/ 0 2/ 2 2/ 2 1/ 2 0/ 0
                                                             0/ 0 2/ 2 2/ 2 1/ 2 0/ 0
1/ 1 4/ 4 1/ 1 1/ 2 1/ 1
 Rushing
                          2
                                    2
                                           TEAM
                                    9
                                          OPPONENTS
 Passing
                          9
                                    1
 Returns
                         0
                                           Hopkins: (43G,49N)(31G)(25G)(23G,37G)
                    Q1 Q2 Q3 Q4 OT PTS OPP: (23G,55G)(19G,31G)(22G,23G,23G)(46N,40G)
13 48 17 14 0 92
* SCORE BY PERIODS
TEAM
                     3 30 39 36 0 108
OPPONENTS
* SCORING
              TD-Ru-Pa-Rt K-PAT FG S PTS
              0 0 0 0 11/11 5/60 26
Hopkins
               3 2 1 0
Ekeler
                                     0 18
             2 0 2 0
Everett
                                     0 12
             2 0 2 0
2 0 2 0
1 0 1 0
Horvath
                                     0 12
Williams
                                     0
                                        12
Carter
                                     0
                                        6

    1
    0
    1
    0
    0
    6

    11
    2
    9
    0
    11/11
    5/ 6
    0
    92

    12
    2
    9
    1
    10/10
    8/ 9
    0
    108

Palmer
TEAM
OPPONENTS
2-Pt Conv: TM 0-0, OPP 1-2
SACKS: Mack 5, Bosa 1.5, Fox 1.5, James 1,
Joseph-Day 1, Tillery 1, TM 11, OPP 4
FUM/LOST: Carter 1/1, Ekeler 1/0,
Herbert 1/1, McKitty 1/0
* PASSING
                        Att Cmp Yds Cmp% Yds/Att TD
                                                       TD% Int Int% Long Sack/Lost Rating
Herbert
                        166 111 1250 66.9 7.53 9
                                                       5.4 2 1.2 54 4/ 21 102.2
                        166 111 1250 66.9 7.53 9
146 100 1038 68.5 7.11 9
TEAM
                                                       5.4 2
                                                                1.2 54
                                                                          4/ 21 102.2
```

6.2 5

3.4 58

11/ 79

95.1

CLEVELAND BROWNS / WEEK 4 / THROUGH MONDAY, OCTOBER 3, 2022

```
WON 2, LOST 2
                                          * RUSHING
                                                                  No. Yds Avg Long TD
09/11 W 26-24 at Carolina
09/18 L 30-31 N.Y. Jets
                                 72,205 Chubb
67,431 Hunt
                                                                  81 459
46 200
                                                                            5.7 36
                                                                                     5
                                                                            4.3
                                                                                 24t
                                                                                      1
09/22 W 29-17 Pittsburgh
                                  67,431 Brissett
                                                                  18 80
                                                                            4.4 21
                                                                  2 20 10.0 15
1 -4 -4.0 -4
1 -6 -6.0 -6
10/02 L 20-23 at Atlanta
                                   69,435 Schwartz
                                          Felton
10/09
       New England
               L.A. Chargers
10/16
                                         Njoku
              at Baltimore
10/23
                                        TEAM
                                                                149 749 5.0 36
                                                                 -- /49
96 453
               Cincinnati
10/31
                                          OPPONENTS
                                                                            4.7 42
                                                                  No. Yds
11/13
               at Miami
                                          * RECEIVING
                                                                            Avg Long TD
11/20
              at Buffalo
                                         Cooper
                                                                  20 228 11.4 32 2
                                                                  18 201 11.2 25
12 141 11.8 42
11/27
              Tampa Bay
                                          Njoku
              at Houston
at Cincinnati
12/04
                                          Peoples-Jones
                                                                   12
                                                                  11
                                                                           6.6 24
                                                                       7.3
12/11
                                          Hunt.
                                                                                      1
12/18
              Baltimore
                                          Bryant
                                                                  9
                                                                       81
                                                                            9.0 30
                                                                  6 37 6.2 15
4 47 11.8 20
1 19 19.0 19
1 3 3.0 3
82 830 10.1 42
12/24
               New Orleans
                                          Chubb
                                                                                      0
01/01
               at Washington
                                          Da. Bell
01/08
               at Pittsburgh
                                          Schwartz
                                          Felton
                                                                           3.0 3 0
                    Clev.
                              Opp.
TOTAL FIRST DOWNS
                      96
                                   74
                                          TEAM
                                          OPPONENTS
                                                                  70 905 12.9 75t 5
 Rushing
                                    28
                         46
 Passing
                       4-
7
                                   39
                                          * INTERCEPTIONS
                                                                  No. Yds Avg Long TD
                                                                  1 0
                                                                                 0
                                   7
                                                                           0.0
 Penalty
                                          Ward
                                                                                     0
                      27/60
 3rd Down: Made/Att
                                16/44
                                          Delpit
                                                                   1
                                                                       -4 -4.0
                                                                                 -4
                                 36.4
                      45.0
                                                                      -4 -2.0
                                                                                 0
 3rd Down Pct.
                                          TEAM
                                                                   2
                    6/9
 4th Down: Made/Att
                                  1/1
                                          OPPONENTS
                                                                   2 14 7.0 14 0
 4th Down Pct. 66.7 100.0

200F0STON AVG. 35:38 24:22
                                                           No. Yds Avg Net TB In Lg B
15 690 46.0 40.4 2 8 63 0
                                          * PUNTING
                                          Bojorquez
POSSESSION AVG.
                                1304
TOTAL NET YARDS
                     1539
                                          TEAM
                                                           15 690 46.0 40.4 2 8 63 0
                                 326.0 OPPONENTS
 Avg. Per Game
                      384.8
281
                                                            17 804 47.3 43.8 0 3 61 0
Total Plays
Avg. Per Play
                     281
5.5
749
187.3
149
790
                                  227
                                          * PUNT RETURNS
                                                                Ret FC Yds Avg Long TD
                                  5.7
                                          Felton
                                                                7 1 42 6.0 15 0
                                                                2 1 7 3.5 6 0
NET YARDS RUSHING
                                  453
                                          Peoples-Jones
                                          Rogers
                                                                 2 2 11 5.5 7 0
11 4 60 5.5 15 0
 Avg. Per Game
                                  113.3
                                  96
                     96

790 851

197.5 212.8

5/40 8/54

830 007

127/80
 Total Rushes
                                          TEAM
                                          OPPONENTS
NET YARDS PASSING
                                                                 3 1 44 14.7 18 0
                                                                No. Yds Avg Long TD
6 145 24.2 44 0
 Avg. Per Game
                                  212.8
                                          * KICKOFF RETURNS
                                 8/54
                                          Da. Bell
 Sacked/Yards Lost
                                 905
 Gross Yards
                                                                   1 12 12.0 12 0
 Att./Completions 127/82
                                                                  7 157 22.4 44 0
6 128 21.3 27 0
                               123/70
                                          TEAM
                                          OPPONENTS
 Completion Pct.
Had Intercepted
                               56.9
                    64.6
                                          * FIELD GOALS
                                                            1-19 20-29 30-39 40-49 50+
                         2
                                   2.
PUNTS/AVERAGE
                     15/46.0
                               17/47.3
                                          York
                                                            0/0 3/3 3/3 1/1 1/1
                                17/43.8
                                                            0/ 0 3/ 3 3/ 3 1/ 1 1/ 1
0/ 0 1/ 1 3/ 3 1/ 2 1/ 1
NET PUNTING AVG.
                      15/40.4
                                          TEAM
                                22/193
PENALTIES/YARDS
                     26/184
                                          OPPONENTS
FUMBLES/BALL LOST
                      2/1
                                10/2
                                          York: (26G,34G,36G,58G)(22G)(34G)(29G,45G)
                                          OPP: (34G)(57G)(49N,34G)(30G,21G,45G)
TOUCHDOWNS
                         12
                                  11
 Rushing
                          7
                                    6
 Passing
                          4
                                    5
 Returns
                         1
                                    Ω
* SCORE BY PERIODS
                    Q1 Q2 Q3 Q4 OT PTS
TEAM
                    14 40 12 39 0 105
                   10 35 0 50 0 95
OPPONENTS
             TD-Ru-Pa-Rt K-PAT FG S PTS
* SCORING
             0 0 0 0 9/11 8/8 0 33
5 5 0 0 0 30
2 0 2 0 0 12
York
Chubb
Cooper
             2 1 1 0
1 1 0 0
1 0 1 0
                                    0 12
Hunt
Brissett
                                    0
Nioku
                                    0
Ward
             1 0 0 1 0 6
12 7 4 1 9/11 8/ 8 0 105
11 6 5 0 11/11 6/ 7 0 95
TEAM
OPPONENTS
2-Pt Conv: TM 0-0, OPP 0-0
SACKS: Garrett 3, Clowney 1.5, Elliott 1,
Phillips 1, Harrison 0.5, J. Johnson 0.5,
Togiai 0.5, TM 8, OPP 5
FUM/LOST: Felton 1/0, Njoku 1/1
                                 -- -
```

* PASSING	Att	Cmp	Yds	Cmp%	Yds/Att	TD	TD%	Int	Int%	Long	Sack/	Lost	Rating
Brissett	127	82	830	64.6	6.54	4	3.1	2	1.6	42	5/	40	87.1
TEAM	127	82	830	64.6	6.54	4	3.1	2	1.6	42	5/	40	87.1
OPPONENTS	123	70	905	56.9	7.36	5	4.1	2.	1.6	75t.	8 /	54	86.9

WEEK 4 / THROUGH MONDAY, OCTOBER 3, 2022

TEAM	RANKINGS

American Football Conference										
	Off	Eense		Det						
Total Rush Pass Total Rush Pass										
Balt.	7	2	11	16	9Т	16				
Buff.	1	5	2	*1	2	*1				
Cin.	9	12	6	6	3	10				
Cleve.	2T	1	14	4	11	5				
Denver	13	8	9Т	2	12	2				
Hou.	14	11	13	15	16	9				
Ind.	11	13	7	3	4	3				
Jax	12	7	9Т	8	5	7				
K.C.	2T	4	5	7	*1	13				
L.V.	8	6	8	11	6	12				
L.AC	4	16	*1	10	9Т	8				
Miami	6	15	3	14	7	15				
N.E.	10	3	12	9	15	4				
Jets	5	14	4	5	8	6				
Pitt.	16	10	16	12	14	11				
Tenn.	15	9	15	13	13	14				
Nat	tional	L Foot	ball	Confe	rence					

Tenn.	15	9	15	13	13	14				
Na	tional	L Foot	ball	Confe	rence					
	Of	Eense		Det						
Total Rush Pass Total Rush Pass										
Ariz.	6	9	7	9	2	11				
Atl.	7	3	13	13	8	13				
Car.	16	14	14	10	11	8				
Chi.	15	2	16	11	16	3				
Dallas	13	11	11	4	12	4				
Det.	*1	5	1	16	15	16				
G.B.	3	6	8	3	9	2				
Rams	14	15	10	8	3	10				
Minn.	8	13	6	14	10	14				
N.O.	4	10	3	6	7	7				
Giants	9	*1	15	7	13	6				
Phil.	2	4	2	2	4	5				
S.F.	11	7	12	*1	1	1				
Sea.	5	8	5	15	14	15				
T.B.	12	16	4	5	5	9				
Wash.	10	12	9	12	6	12				

National Football League

	Of	De:	fense				
	Total	Rush	Pass	Total	Rush	Pass	
Ariz.	14	15	15	17	5	23	
Atl.	15	4	29	25	21	25	
Balt.	12	8	21	30	14T	32	
Buff.	3	12	2	*1	3	*1	
Car.	32	24	30	18	25	12	
Chi.	31	3	32	21	32	4	
Cin.	16	26	8	11	4	19	
Cleve.	4T	2	25	9	17	13	
Dallas	26	19	23	7	27	6	
Denver	21	18	18T	4	18	5	
Det.	*1	6	5	32	30	30	
G.B.	6	7	16	5	22	3	
Hou.	27	25	24	29	31	18	
Ind.	19	27	10	6	6	10	
Jax	20	17	18T	14	8	16	
K.C.	4 T	11	7	13	*1	27	
L.V.	13	14	14	22	10	22	
L.AC	7	32	*1	20	14T	17	
Rams	28	30	20	16	7	20	
Miami	10T	29	3	28	11	31	
Minn.	17	22	13	27	23	26	
N.E.	18	10	22	19	26	11	
N.O.	9	16	9	12	20	9	
Giants	22	*1	31	15	28	8	
Jets	8	28	4	10	13	15	
Phil.	2	5	6	3	9	7	
Pitt.	30	23	28	24	24	21	
S.F.	24	9	26	*1	2	2	
Sea.	10T	13	12	31	29	28T	
T.B.	25	31	11	8	12	14	
Tenn.	29	20	27	26	19	28T	
Wash.	23	21	17	23	16	24	
<pre>T = Tied for position * = League Leader</pre>							

WEEK 4 / THROUGH MONDAY, OCTOBER 3, 2022

OFFENSE	Ind.	Denv.	NY-G	G.B.	Atl.	T.B.	Chi.	Minn.
GAMES (Won-Lost)	1-2-1	2-2	3-1	3-1	2-2	2-2	2-2	3-1
FIRST DOWNS	82	66	80	85	86	77	59	92
Rushing	22	20	43	34	36	13	34	22
Passing	55	39	28	46	38	55	17	59
Penalty	5	7	9	5	12	9	8	11
YDS GAINED (tot)	1359	1343	1328	1510	1396	1268	1099	1376
Avg per Game	339.8	335.8	332.0	377.5	349.0	317.0	274.8	344.0
RUSHING (net)	351 87.8	438 109.5	770 192.5	580 145.0	672 168.0	261 65.3	709 177.3	392 98.0
Avg per Game Rushes	101	109.5	134	145.0	131	83	136	89
Yards per Rush	3.5	4.2	5.7	5.0	5.1	3.1	5.2	4.4
PASSING (net)	1008	905	558	930	724	1007	390	984
Avg per Game	252.0	226.3	139.5	232.5	181.0	251.8	97.5	246.0
Passes Att.	154	131	108	134	98	155	67	158
Completed	102	80	68	93	57	106	34	100
Pct Completed	66.2	61.1	63.0	69.4	58.2	68.4	50.7	63.3
Yards Gained	1125	980	642	1000	779	1058	471	1044
Sacked Yards Lost	15 117	12 75	14 84	9 70	7 55	7 51	16 81	7 60
Had intercepted	5	1	3	3	4	1	4	4
Yards Opp Ret	38	0	4	40	83	0	23	24
Opp TDs on Int	0	0	0	1	0	0	0	0
PUNTS	14	21	19	18	9	18	19	16
Avg Yards	44.8	46.0	51.1	47.2	50.0	44.6	48.5	47.5
PUNT RETURNS	11	9	9	8	5	8	5	7
Avg Return	7.5	15.2	7.6	8.0	13.2	8.9	4.0	7.9
Returned for TD	0	0	0	0	0	0	0	0
KICKOFF RETURNS	5	5	4 10 F	5	1 27.0	4	12	10
Avg Return Returned for TD	23.0	16.4 0	18.5	20.8	27.0	21.3	21.6	23.5
PENALTIES	23	37	31	17	16	24	21	16
Yards Penalized	203	286	219	140	114	206	171	95
FUMBLES BY	12	5	4	8	8	6	9	3
Fumbles Lost	4	3	2	4	4	5	3	1
Opp Fumbles	3	8	11	5	3	6	10	4
Opp Fum Lost	2	3	6	3	3	3	3	3
POSS. TIME (avg)		31:27	30:52	32:40	28:58	27:35	27:21	28:20
TOUCHDOWNS	6 1	6 2	7 4	9 3	10 6	8 1	6 4	9 3
Rushing Passing	5	4	3	5 6	3	6	2	5 6
Returns	0	0	0	0	1	1	0	0
EXTRA-PT KICKS	6/6	4/5	5/5	9/9	9/9	7/7	4/6	8/9
2-PT CONVERSIONS	0/0	0/1	1/2	0/0	1/1	0/1	0/0	0/0
FIELD GOALS/FGA	5/7	8/10	9/11	4/4	10/12	9/10	8/8	8/10
POINTS SCORED	57	66	76	75	103	82	64	86
DEFENSE	Ind.	Denv.	NY-G	G.B.	Atl.	T.B.	Chi.	Minn.
POINTS ALLOWED	85	68	71	69	101	68	77	80
OPP FIRST DOWNS	80	72	76	66	87	71	81	88
Rushing	22	27	25	27	32	21	44	32
Passing	47	35	38	35	52	45	29	51
Penalty	11	10	13	4	3	5	8	5
OPP YARDS GAINED	1188	1139	1329	1179	1545	1284	1407	1578
Avg per Game	297.0 358	284.8 456	332.3 564	294.8 507	386.3 505	321.0 427	351.8 733	394.5 524
OPP RUSHING(net) Avg per Game	89.5	114.0	141.0	126.8	126.3	106.8	183.3	131.0
Rushes	116	94	111	102	103	100.0	143	114
Yards per Rush	3.1	4.9	5.1	5.0	4.9	4.3	5.1	4.6
OPP PASSING(net)	830	683	765	672	1040	857	674	1054
Avg per Game	207.5	170.8	191.3	168.0	260.0	214.3	168.5	263.5
Passes Att.	124	129	115	106	149	154	101	139
Completed	85	81	66	76	103	96	61	97
Pct Completed Sacked	68.5 7	62.8 11	57.4 9	71.7 11	69.1 8	62.3 14	60.4 7	69.8 9
Yards Lost	44	88	35	82	60	81	51	52
INTERCEPTED BY	1	1	0	1	4	6	4	3
Yards Returned	0	1	0	0	33	140	41	19
Returned for TD	0	0	0	0	0	1	0	0
OPP PUNT RETURNS	4	9	9	6	4	5	8	7
Avg return	4.8	6.0	14.0	13.7	4.5	6.0	9.9	7.3
OPP KICKOFF RET	9	8	8	11	5	9	5	8
Avg return	22.1	21.4	22.0	24.6	20.2	25.9	19.8	16.0
OPP TOUCHDOWNS	10 3	6 2	5 1	7 2	11 4	8 2	8 5	10
Rushing Passing	3 7	3	4	4	7	6	3	7 3
Returns	0	1	0	1	0	0	0	0
	3	_	3	_	3	3	3	9

WEEK 4 / THROUGH MONDAY, OCTOBER 3, 2022

CAMMES WORL-LOSE 1-3	OFFENSE	Det.	N.E.	Hou.	Jax	LA-C	Clev.	Miami	NY-J
FIRST DOWNS									
Passing									
Passing			33						
YAM S C	Passing	57	38	38	52	55	43	56	59
AVERLINELING (1114)	-								
RUMING (net) 656	YDS GAINED (tot)						1539		
Avg per Game 164.0 128.5 95.0 101.3 64.5 187.3 69.3 87.5 Nauches 112 114 84 110 94 149 80 86 Narda per Rush 5.9 4.5 4.5 4.5 2.7 5.0 3.5 4.1 PASSINIO (TOL 1091 851 828 905 1229 700 116 1108 Avg per Game 272.8 212.8 207.0 226.3 307.3 197.5 291.8 277.0 Passes Att. 152 118 142 144 166 167 1108 Completed 93 79 88 88 811 82 94 111 Pot Completed 61.2 66.9 66.0 65.7 66.9 64.6 67.1 57.5 Yarda Gained 1132 922 908 946 1250 830 1228 1172 Sacked 5									
Rushese 112 114									
PARSING per Rush 5.9 4.5 4.9 4.0 2.7 5.0 3.5 4.1 PASSING crame 272.8 212.8 282.9 995 12.9 790 291.8 277.0 Passes Att. 15.2 118 142 213.4 166 127 291.8 277.0 Completed 61.2 66.9 62.0 65.0 66.9 64.6 177.1 170.2 Sacked 112.2 922.9 998 946 1250 64.0 67.7 71.0 Yards Lost 41 71 80 41 21 46 61 64 Yards Lost 41 16 20 0 0 10 61 4 4 12 4 4 6 6 6 6 9 4 8 10 0 0 0 0 0 0 0 0 0 0 0 0 0 0 0 <th< td=""><td></td><td></td><td></td><td></td><td></td><td></td><td></td><td></td><td></td></th<>									
PASSING (net) 1091									
Passes									
Passes Att. 152									
Completed									
Post Completed 61.2 66.9 66.0 66.7 66.9 64.6 67.1 57.5									
Varde Gained 1132 9922 998 946 1250 830 128 1172 710 Yards Lost 41 71 80 41 21 40 61 64 64 14 21 40 61 64 55 70 6 109 14 46 55 70 6 109 14 46 135 50 11 40 60 135 60 10 10 0 0 0 0 0 0 0 0 0 0 0 0 0 0 0 0 0 0 0 0 0 0 0 0 0 0 0 0 0 0 0 0 0 0 0 0 0 0 0 0 0 0 0 0 0 0 0 0 0 0 0 0 0 0 0 0 0 <td>-</td> <td></td> <td></td> <td></td> <td></td> <td></td> <td></td> <td></td> <td></td>	-								
Sacked 5	_								
Yards Lost 41 71 80 41 21 40 61 64 Yards Opp Ret 67 52 57 6 109 14 46 135 Opp TDs on Int 2 0 0 0 1 0 0 0 PUNTS 4 16 520 12 18 15 14 18 Avg Yards 49.5 43.6 49.2 49.5 44.4 46.0 45.7 45.7 CRUTRED 7.7 10.6 11.5 44.4 9.4 5.5 7.0 14.0 KICKOFF RETURNS 8 10 2 3 9 7 8 7 Avg Return 25.9 26.9 23.0 20 0 0 0 0 0 0 0 0 0 0 0 0 0 0 0 0 0 0 0 0 0 0 0 0 <td></td> <td></td> <td></td> <td></td> <td></td> <td></td> <td></td> <td></td> <td></td>									
Had intercepted 3									
Yards Opp Pet 67 52 57 6 109 14 46 135 Opp TDs on Int 22 0 0 0 1 0 0 0 1 0 0 0 1 1 0 0 0 1 1 0 0 0 0 0 0 0 0 0 0 0 0 0 0 0 0 0 0 0 0 0 0 0 0 0 0 0 0 0 0 0 0 0 0 0 0 0 0 0 0 0 0 0 0 0 0 0 0 0 0 0 0 0 0 0 0 0 0 0 0 0 0 0 0 0 0 0 0 0 0 0 0 0 0 0									
Depto Time 14	_								
PUNTS									
Avg Yards									
PUNT RETURNS									
Avg Return	-								
Returned for TD									
NUMBER N	-								
Returned for TO									
Returned for TD									
PENBLITIES 188	-								
Yards Penalized 188 161 226 157 161 184 132 257 FUMBLES BY 2 6 7 6 4 2 2 7 FUMBLES LOST 1 4 1 4 2 1 0 4 Opp Fumbles 4 6 9 5 4 10 7 5 Opp Fum Lost 2 3 2 2 0 2 3 1 POSS. TIME (avg) 29:20 29:41 27:33 30:59 29:50 35:38 28:46 29:28 TOUCHDOWNS 18 9 7 12 11 12 12 8 Rushing 7 5 2 3 2 7 2 1 Passing 11 3 5 8 9 4 9 7 PETRISTOR 141 6 8/8 7/7 10/10 11/11 9/11									
FUMBLES BY 2 6 7 6 4 2 2 7 Fumbles Lost									
Fumbles Lost									
Opp Fumbles 4 6 9 5 4 10 7 5 Opp Fum Lost 2 3 2 2 0 2 3 12 POSS. TIME (avg) 29:20 29:41 27:33 30:59 29:50 35:38 28:46 29:28 TOUCHDOWNS 18 9 7 12 11 12 12 1 Rushing 7 5 2 3 2 7 2 1 Passing 11 3 5 8 9 4 9 7 REXTRA-PT KICKS 14/16 8/8 7/7 10/10 11/11 1/11 11/12 7/8 2-PT CONVERSIONS 2/2 0/1 0/0 1/2 0/0 0/0 0/0 0/0 POINTS SCORD 140 4/5 8/9 7/8 5/6 8/8 5/6 7/8 POINTS ALLOWED 141 98 93 67 148 <td></td> <td></td> <td></td> <td></td> <td></td> <td></td> <td></td> <td></td> <td></td>									
Opp Fum Lost 2 3 2 2 0 2 3 1 POSS. TIME (avg) 29:20 29:41 27:33 30:59 29:50 35:38 28:46 29:28 RUSHONG 18 9 7 12 11 12 12 1 Passing 11 3 5 8 9 4 9 7 Returns 0 1 0 1 0 1 9 7 Returns 10 1 0 1 9 1 1 0 EXTRA-PT KICKS 14/16 8/8 7/7 10/10 11/11 9/11 11/12 7/8 CPPT COMPRESIONS 2/2 0/1 0/0 1/2 0/0 0/0 0/0 0/0 DEFENSE Det. N.E. Hou. Jax LA-C Clev. Miami MY-J POINTS ALLOWED 141 98 93 67 14									
POSS. TIME (avg) 29:20									
TOUCHDOWNS 18 9 7 12 11 12 12 12 1 Rushing 7 5 2 3 2 7 2 1 Passing 11 3 5 8 9 4 9 7 Returns 0 1 0 1 0 1 1 0 EXTRA-PT KICKS 14/16 8/8 7/7 10/10 11/11 9/11 11/12 7/8 2-PT CONVERSIONS 2/2 0/1 0/0 1/2 0/0 0/0 0/0 0/0 POINTS 20ALS/FGA 4/6 4/5 8/9 7/8 5/6 8/8 5/6 7/8 POINTS SCORED 141 98 93 67 108 95 91 101 DEFENSE Det. N.E. Hou. Jax LA-C Clev. Miami NY-J POINTS ALLOWED 141 98 93									
Rushing									
Passing									
Returns									
EXTRA-PT KICKS	-								
Carrier Conversions		8/8		10/10	11/11		11/12	7/8	
POINTS SCORED 140 74 73 105 92 105 98 76		2/2	0/1	0/0	1/2	0/0	0/0	0/0	0/0
DEFENSE Det. N.E. Hou. Jax LA-C Clev. Miam. NY-J POINTS ALLOWED 141 77 92 76 108 95 91 101 OPP FIRST DOWNS 105 77 92 76 74 74 87 82 Rushing 40 26 33 26 13 28 24 29 Passing 57 47 51 43 55 39 55 46 Penalty 8 4 8 7 6 7 8 7 OPP RASING GAINED 1779 1387 1649 1321 1398 1304 1612 1306 Avg per Game 444.8 346.8 412.3 330.3 349.5 326.0 403.0 326.5 OPP RUSHING(net) 118 106 136 103 81 96 100 117 Yards per Rush 5.6 5.1 5.1	FIELD GOALS/FGA	4/6	4/5	8/9	7/8	5/6	8/8	5/6	7/8
POINTS ALLOWED 141 98 93 67 108 95 91 101 OPP FIRST DOWNS 105 77 92 76 74 74 87 82 Rushing 40 26 33 26 13 28 24 29 Passing 57 47 51 43 55 39 55 46 Penalty 8 4 8 7 6 7 8 7 OPP YARDS GAINED 1779 1387 1649 1321 1398 1304 1612 1306 Avg per Game 444.8 346.8 412.3 330.3 349.5 326.0 403.0 326.5 OPP RUSHING(net) 662 543 688 375 439 453 415 435 Avg per Game 1165.5 135.8 172.0 93.8 109.8 113.3 103.8 109.8 117.7 Avg per Game 1117 8	POINTS SCORED	140	74	73	105	92	105	98	76
POINTS ALLOWED 141 98 93 67 108 95 91 101 OPP FIRST DOWNS 105 77 92 76 74 74 87 82 Rushing 40 26 33 26 13 28 24 29 Passing 57 47 51 43 55 39 55 46 Penalty 8 4 8 7 6 7 8 7 OPP YARDS GAINED 1779 1387 1649 1321 1398 1304 1612 1306 Avg per Game 444.8 346.8 412.3 330.3 349.5 326.0 403.0 326.5 OPP RUSHING(net) 662 543 688 375 439 453 415 435 Avg per Game 1165.5 135.8 172.0 93.8 109.8 113.3 103.8 109.8 117.7 Avg per Game 1117 8		_			_				
OPP FIRST DOWNS 105 77 92 76 74 74 87 82 Rushing 40 26 33 26 13 28 24 29 Passing 57 47 51 43 55 39 55 46 Penalty 8 4 8 7 6 7 8 7 OPP YARDS GAINED 1779 1387 1649 1321 1398 1304 1612 1306 Avg per Game 444.8 346.8 412.3 330.3 349.5 326.0 403.0 326.5 OPP RUSHING(net) 662 543 688 375 439 453 415 435 Avg per Game 165.5 135.8 172.0 93.8 109.8 113.3 103.8 108.8 Rushes 118 106 136 103 81 96 100 117 Yards per Rush 5.6 5.1 5.1						_			
Rushing 40 26 33 26 13 28 24 29 Passing 57 47 51 43 55 39 55 46 Penalty 8 4 8 7 6 7 8 7 OPP YARDS GAINED 1779 1387 1649 1321 1398 1304 1612 1306 Avg per Game 444.8 346.8 412.3 330.3 349.5 326.0 403.0 326.5 OPP RUSHING(net) 662 543 688 375 439 453 415 435 Avg per Game 165.5 135.8 172.0 93.8 109.8 113.3 103.8 108.8 Rushes 118 106 136 103 81 96 100 117 Yards per Rush 5.6 5.1 5.1 3.6 5.4 4.7 4.2 3.7 OPP ASSING(net) 1117 844									
Passing Penalty 57 47 51 43 55 39 55 46 Penalty 8 4 8 7 6 7 8 7 OPP YARDS GAINED 1779 1387 1649 1321 1398 1304 1612 1306 Avg per Game 444.8 346.8 412.3 330.3 349.5 326.0 403.0 326.5 OPP RUSHING(net) 662 543 688 375 439 453 415 435 Avg per Game 165.5 135.8 172.0 93.8 109.8 113.3 103.8 108.8 Rushes 118 106 136 103 81 96 100 117 Yards per Rush 5.6 5.1 5.1 3.6 5.4 4.7 4.2 3.7 OPP PASSING(net) 1117 844 961 946 959 851 1197 871 Avg per Game 279.3									
Penalty 8 4 8 7 6 7 8 7 OPP YARDS GAINED 1779 1387 1649 1321 1398 1304 1612 1306 Avg per Game 444.8 346.8 412.3 330.3 349.5 326.0 403.0 326.5 OPP RUSHING(net) 662 543 688 375. 439 453 415 435 Avg per Game 165.5 135.8 172.0 93.8 109.8 113.3 103.8 108.8 Rushes 118 106 136 103 81 96 100 117 Yards per Rush 5.6 5.1 5.1 3.6 5.4 4.7 4.2 3.7 OPP PASSING(net) 1117 844 961 946 959 851 1197 871 Avg per Game 279.3 211.0 240.3 236.5 239.8 212.8 299.3 217.8 Passes Att. <t< td=""><td>_</td><td></td><td></td><td></td><td></td><td></td><td></td><td></td><td></td></t<>	_								
OPP YARDS GAINED 1779 1387 1649 1321 1398 1304 1612 1306 Avg per Game 444.8 346.8 412.3 330.3 349.5 326.0 403.0 326.5 OPP RUSHING(net) 662 543 688 375 439 453 415 435 Avg per Game 165.5 135.8 172.0 93.8 109.8 113.3 103.8 108.8 Rushes 118 106 136 103 81 96 100 117 Yards per Rush 5.6 5.1 5.1 3.6 5.4 4.7 4.2 3.7 OPP PASSING(net) 1117 844 961 946 959 851 1197 871 Avg per Game 279.3 211.0 240.3 236.5 239.8 212.8 299.3 217.8 Passes Att. 149 130 137 141 146 123 154 119 Complete	_								
Avg per Game 444.8 346.8 412.3 330.3 349.5 326.0 403.0 326.5 OPP RUSHING(net) 662 543 688 375 439 453 415 435 Avg per Game 165.5 135.8 172.0 93.8 109.8 113.3 103.8 108.8 Rushes 118 106 136 103 81 96 100 117 Yards per Rush 5.6 5.1 5.1 3.6 5.4 4.7 4.2 3.7 OPP PASSING(net) 1117 844 961 946 959 851 1197 871 Avg per Game 279.3 211.0 240.3 236.5 239.8 212.8 299.3 217.8 Passes Att. 149 130 137 141 146 123 154 119 Completed 95 83 81 84 100 70 105 79 Packed 7 <td>-</td> <td></td> <td></td> <td></td> <td></td> <td></td> <td></td> <td></td> <td></td>	-								
OPP RUSHING(net) 662 543 688 375 439 453 415 435 Avg per Game 165.5 135.8 172.0 93.8 109.8 113.3 103.8 108.8 Rushes 118 106 136 103 81 96 100 117 Yards per Rush 5.6 5.1 5.1 3.6 5.4 4.7 4.2 3.7 OPP PASSING(net) 1117 844 961 946 959 851 1197 871 Avg per Game 279.3 211.0 240.3 236.5 239.8 212.8 299.3 217.8 Passes Att. 149 130 137 141 146 123 154 119 Completed 95 83 81 84 100 70 105 79 Pct Completed 63.8 63.8 59.1 59.6 68.5 56.9 68.2 66.4 Sacked 7									
Avg per Game 165.5 135.8 172.0 93.8 109.8 113.3 103.8 108.8 Rushes 118 106 136 103 81 96 100 117 Yards per Rush 5.6 5.1 5.1 3.6 5.4 4.7 4.2 3.7 OPP PASSING(net) 1117 844 961 946 959 851 1197 871 Avg per Game 279.3 211.0 240.3 236.5 239.8 212.8 299.3 217.8 Passes Att. 149 130 137 141 146 123 154 119 Completed 95 83 81 84 100 70 105 79 Pct Completed 63.8 63.8 59.1 59.6 68.5 56.9 68.2 66.4 Sacked 7 11 11 9 11 8 7 8 Yards Returned 0 68	J 1								
Rushes 118 106 136 103 81 96 100 117 Yards per Rush 5.6 5.1 5.1 3.6 5.4 4.7 4.2 3.7 OPP PASSING(net) 1117 844 961 946 959 851 1197 871 Avg per Game 279.3 211.0 240.3 236.5 239.8 212.8 299.3 217.8 Passes Att. 149 130 137 141 146 123 154 119 Completed 95 83 81 84 100 70 105 79 Pct Completed 63.8 63.8 59.1 59.6 68.5 56.9 68.2 66.4 Sacked 7 11 11 9 11 8 7 8 Yards Lost 43 63 56 63 79 54 44 50 INTERCEPTED BY 1 3 4									
Yards per Rush 5.6 5.1 5.1 3.6 5.4 4.7 4.2 3.7 OPP PASSING(net) 1117 844 961 946 959 851 1197 871 Avg per Game 279.3 211.0 240.3 236.5 239.8 212.8 299.3 217.8 Passes Att. 149 130 137 141 146 123 154 119 Completed 95 83 81 84 100 70 105 79 Pct Completed 63.8 63.8 59.1 59.6 68.5 56.9 68.2 66.4 Sacked 7 11 11 9 11 8 7 8 Yards Lost 43 63 56 63 79 54 44 50 INTERCEPTED BY 1 3 4 7 5 2 1 6 Yards Returned for TD 0 1 0	J 1								
OPP PASSING(net) 1117 844 961 946 959 851 1197 871 Avg per Game 279.3 211.0 240.3 236.5 239.8 212.8 299.3 217.8 Passes Att. 149 130 137 141 146 123 154 119 Completed 95 83 81 84 100 70 105 79 Pct Completed 63.8 63.8 59.1 59.6 68.5 56.9 68.2 66.4 Sacked 7 11 11 9 11 8 7 8 Yards Lost 43 63 56 63 79 54 44 50 INTERCEPTED BY 1 3 4 7 5 2 1 6 Yards Returned 0 68 36 105 61 -4 31 18 Returned for TD 0 1 0 1									
Avg per Game 279.3 211.0 240.3 236.5 239.8 212.8 299.3 217.8 Passes Att. 149 130 137 141 146 123 154 119 Completed 95 83 81 84 100 70 105 79 Pct Completed 63.8 63.8 59.1 59.6 68.5 56.9 68.2 66.4 Sacked 7 11 11 9 11 8 7 8 Yards Lost 43 63 56 63 79 54 44 50 INTERCEPTED BY 1 3 4 7 5 2 1 6 Yards Returned 0 68 36 105 61 -4 31 18 Returned for TD 0 1 0 1 0 0 0 0 OPP PUNT RETURNS 8 5 13 7 9	_								
Passes Att. 149 130 137 141 146 123 154 119 Completed 95 83 81 84 100 70 105 79 Pct Completed 63.8 63.8 59.1 59.6 68.5 56.9 68.2 66.4 Sacked 7 11 11 9 11 8 7 8 Yards Lost 43 63 56 63 79 54 44 50 INTERCEPTED BY 1 3 4 7 5 2 1 6 Yards Returned 0 68 36 105 61 -4 31 18 Returned for TD 0 1 0 1 0 0 0 0 0 0 0 0 0 0 0 0 0 0 0 0 0 0 0 0 0 0 0 0	, ,								
Completed 95 83 81 84 100 70 105 79 Pct Completed 63.8 63.8 59.1 59.6 68.5 56.9 68.2 66.4 Sacked 7 11 11 9 11 8 7 8 Yards Lost 43 63 56 63 79 54 44 50 INTERCEPTED BY 1 3 4 7 5 2 1 6 Yards Returned 0 68 36 105 61 -4 31 18 Returned for TD 0 1 0 1 0 0 0 0 0 0 0 0 0 0 0 0 0 0 0 0 0 0 0 0 0 0 0 0 0 0 0 0 0 0 0 0 0 0 1									
Pct Completed 63.8 63.8 59.1 59.6 68.5 56.9 68.2 66.4 Sacked 7 11 11 9 11 8 7 8 Yards Lost 43 63 56 63 79 54 44 50 INTERCEPTED BY 1 3 4 7 5 2 1 6 Yards Returned 0 68 36 105 61 -4 31 18 Returned for TD 0 1 0 1 0 0 0 0 0 0 0 0 0 0 0 0 0 0 0 0 0 0 0 0 0 0 0 0 0 0 0 0 0 0 0 0 0 0 0 0 0 0 0 0 0 0 0 1 4 3									
Sacked 7 11 11 9 11 8 7 8 Yards Lost 43 63 56 63 79 54 44 50 INTERCEPTED BY 1 3 4 7 5 2 1 6 Yards Returned 0 68 36 105 61 -4 31 18 Returned for TD 0 1 0 1 0 0 0 0 0 0 0 0 0 0 0 0 0 0 0 0 0 0 0 0 0 0 0 0 0 0 0 0 0 0 0 0 0 0 0 0 0 0 0 0 0 0 0 0 0 0 0 0 0 0 0 0 0 0 0 0 0 0	-								
Yards Lost 43 63 56 63 79 54 44 50 INTERCEPTED BY 1 3 4 7 5 2 1 6 Yards Returned 0 68 36 105 61 -4 31 18 Returned for TD 0 1 0 1 0 0 0 0 0 0 0 0 0 0 0 0 0 0 0 0 0 0 0 0 0 0 0 0 0 0 0 0 0 0 0 0 0 0 0 0 0 0 0 0 0 0 0 0 0 0 0 0 0 0 0 0 0 0 0 0 0 0 0 0 0 0 0 0 0 1 6 3 3	_								
INTERCEPTED BY 1 3 4 7 5 2 1 6 Yards Returned 0 68 36 105 61 -4 31 18 Returned for TD 0 1 0 1 0 0 0 0 0 OPP PUNT RETURNS 8 5 13 7 9 3 7 9 Avg return 9.1 13.2 9.1 7.0 4.0 14.7 10.3 7.7 OPP KICKOFF RET 14 6 8 10 1 6 3 3 Avg return 20.1 19.8 17.1 21.2 24.0 21.3 49.3 24.7 OPP TOUCHDOWNS 19 11 9 9 12 11 11 12 Rushing 10 2 5 4 2 6 2 5 Passing 7 8 4 5 9 5 8 7									
Yards Returned 0 68 36 105 61 -4 31 18 Returned for TD 0 1 0 1 0 0 0 0 OPP PUNT RETURNS 8 5 13 7 9 3 7 9 Avg return 9.1 13.2 9.1 7.0 4.0 14.7 10.3 7.7 OPP KICKOFF RET 14 6 8 10 1 6 3 3 Avg return 20.1 19.8 17.1 21.2 24.0 21.3 49.3 24.7 OPP TOUCHDOWNS 19 11 9 9 12 11 11 12 Rushing 10 2 5 4 2 6 2 5 Passing 7 8 4 5 9 5 8 7									
Returned for TD 0 1 0 1 0 0 0 0 0 OPP PUNT RETURNS 8 5 13 7 9 3 7 9 Avg return 9.1 13.2 9.1 7.0 4.0 14.7 10.3 7.7 OPP KICKOFF RET 14 6 8 10 1 6 3 3 Avg return 20.1 19.8 17.1 21.2 24.0 21.3 49.3 24.7 OPP TOUCHDOWNS 19 11 9 9 12 11 11 12 Rushing 10 2 5 4 2 6 2 5 Passing 7 8 4 5 9 5 8 7									
OPP PUNT RETURNS 8 5 13 7 9 3 7 9 Avg return 9.1 13.2 9.1 7.0 4.0 14.7 10.3 7.7 OPP KICKOFF RET 14 6 8 10 1 6 3 3 Avg return 20.1 19.8 17.1 21.2 24.0 21.3 49.3 24.7 OPP TOUCHDOWNS 19 11 9 9 12 11 11 12 Rushing 10 2 5 4 2 6 2 5 Passing 7 8 4 5 9 5 8 7									
Avg return 9.1 13.2 9.1 7.0 4.0 14.7 10.3 7.7 OPP KICKOFF RET 14 6 8 10 1 6 3 3 Avg return 20.1 19.8 17.1 21.2 24.0 21.3 49.3 24.7 OPP TOUCHDOWNS 19 11 9 9 12 11 11 12 Rushing 10 2 5 4 2 6 2 5 Passing 7 8 4 5 9 5 8 7									
OPP KICKOFF RET 14 6 8 10 1 6 3 3 Avg return 20.1 19.8 17.1 21.2 24.0 21.3 49.3 24.7 OPP TOUCHDOWNS 19 11 9 9 12 11 11 12 Rushing 10 2 5 4 2 6 2 5 Passing 7 8 4 5 9 5 8 7									
Avg return 20.1 19.8 17.1 21.2 24.0 21.3 49.3 24.7 OPP TOUCHDOWNS 19 11 9 9 12 11 11 12 Rushing 10 2 5 4 2 6 2 5 Passing 7 8 4 5 9 5 8 7	-								
OPP TOUCHDOWNS 19 11 9 9 12 11 11 12 Rushing 10 2 5 4 2 6 2 5 Passing 7 8 4 5 9 5 8 7									
Rushing 10 2 5 4 2 6 2 5 Passing 7 8 4 5 9 5 8 7	Avg return	20.1	19.8						
Passing 7 8 4 5 9 5 8 7	-					12	11	11	12
5	OPP TOUCHDOWNS	19	11	9	9				
	OPP TOUCHDOWNS Rushing	19 10	11 2	9 5	9 4	2	6	2	5

WEEK 4 / THROUGH MONDAY, OCTOBER 3, 2022

	Pitt.	Buff.	Sea.	N.O.	Tenn.	Wash.	S.F.	Car.
OFFENSE GAMES (Won-Lost)	1-3	3-1	2-2	1-3	2-2	1-3	2-2	1-3
FIRST DOWNS	69	99	83	74	69	84	68	56
Rushing	25	29	26	23	19	24	29	22
Passing	40	63	48	46	41	52	31	27
Penalty	4	7	9	5	9	8	8	7
YDS GAINED (tot)	1115	1650	1444	1457	1150	1323	1298	1049
Avg per Game	278.8	412.5	361.0	364.3	287.5	330.8	324.5	262.3
RUSHING (net)	389	462	459	446	409	402	541	385
Avg per Game	97.3	115.5	114.8	111.5	102.3	100.5	135.3	96.3
Rushes	97	97	89	88	108	98	123	86
Yards per Rush	4.0	4.8	5.2	5.1	3.8	4.1	4.4	4.5
PASSING (net)	726	1188	985	1011	741	921	757	664
Avg per Game	181.5	297.0	246.3	252.8	185.3	230.3	189.3	166.0
Passes Att.	129	170	133	143	105	172	108	117
Completed	79 61.2	113 66.5	102 76.7	93 65.0	68 64.8	107 62.2	62 57.4	64 54.7
Pct Completed Yards Gained	773	1227	1037	1094	790	1031	798	747
Sacked	8	8	1037	1094	790	17	790	11
Yards Lost	6 47	39	52	83	49	110	41	83
		39	3	63 5	3	5	2	3
Had intercepted	17	31	35	92	56	16	27	20
Yards Opp Ret	0	0	0	92	1	0	0	20
Opp TDs on Int PUNTS	21	7	9	20	19	23	18	20
	45.9	44.6	50.2	48.5	19 56.2	48.7	18 45.2	47.6
Avg Yards	45.9 5	44.6	2	48.5	56.2 7	48.7	45.2 12	47.6
PUNT RETURNS Avg Return	5 7.2	11.1	3.5	5.0	11.9	8.9	10.0	8 9.6
Returned for TD		0	0	0	0	0	0.0	9.6
KICKOFF RETURNS	3	3	8	7	9	10	5	
Avg Return	8.7	21.0	21.9	23.1	23.0	21.9	17.2	11 20.5
Avg keturn Returned for TD		21.0	21.9	23.1	23.0	21.9	0	20.5 0
PENALTIES	24	24	32	34	29	23	24	23
Yards Penalized		167	306	319	262	264	190	250
FUMBLES BY	159	8	5	10	202 6	204 5	190	10
Fumbles Lost	2	4	3	6	3	2	3	3
Opp Fumbles	2	4	7	4	6	2	4	6
Opp Fum Lost	1	2	4	3	3	0	2	1
POSS. TIME (avg)		31:19	28:13	28:33	28:42	32:45	30:41	24:18
TOUCHDOWNS	23·33 7	13	11	9	9	10	8	8
Rushing	4	2	3	4	4	2	4	2
Passing	2	10	6	5	5	8	3	4
Returns	1	1	2	0	0	0	1	2
EXTRA-PT KICKS	6/6	13/13	11/11	6/6	9/9	4/5	8/8	6/6
2-PT CONVERSIONS		0/0	0/0	2/3	0/0	2/5	0/0	0/2
	1/1						5 / 5	٥, ۵
						1/1	5/7	8/8
FIELD GOALS/FGA	8/10	7/8	6/7	4/8	4/5	1/1 73	5/7 71	8/8 78
						1/1 73	5/7 71	8/8 78
FIELD GOALS/FGA	8/10	7/8	6/7	4/8	4/5			
FIELD GOALS/FGA POINTS SCORED	8/10 74	7/8 114	6/7 95	4/8 76	4/5 75	73	71	78
FIELD GOALS/FGA POINTS SCORED DEFENSE	8/10 74 Pitt.	7/8 114 Buff.	6/7 95 Sea.	4/8 76 N.O.	4/5 75 Tenn.	73 Wash.	71 s.f.	78
FIELD GOALS/FGA POINTS SCORED DEFENSE POINTS ALLOWED	8/10 74 Pitt. 90	7/8 114 Buff. 58	6/7 95 Sea. 115	4/8 76 N.O. 96	4/5 75 Tenn. 101	73 Wash. 107	71 S.F. 46	78 Car. 85
FIELD GOALS/FGA POINTS SCORED DEFENSE POINTS ALLOWED OPP FIRST DOWNS	8/10 74 Pitt. 90 91	7/8 114 Buff. 58 68	6/7 95 Sea. 115 96	4/8 76 N.O. 96 74	4/5 75 Tenn. 101 87	73 Wash. 107 77	71 S.F. 46 64	78 Car. 85 80
FIELD GOALS/FGA POINTS SCORED DEFENSE POINTS ALLOWED OPP FIRST DOWNS Rushing	8/10 74 Pitt. 90 91 28	7/8 114 Buff. 58 68 25	6/7 95 Sea. 115 96 30	4/8 76 N.O. 96 74 24	4/5 75 Tenn. 101 87 27	73 Wash. 107 77 16	71 S.F. 46 64 17	78 Car. 85 80 31
FIELD GOALS/FGA POINTS SCORED DEFENSE POINTS ALLOWED OPP FIRST DOWNS Rushing Passing	8/10 74 Pitt. 90 91 28 56 7	7/8 114 Buff. 58 68 25 35	6/7 95 Sea. 115 96 30 53	4/8 76 N.O. 96 74 24 36	4/5 75 Tenn. 101 87 27 51	73 Wash. 107 77 16 50	71 s.f. 46 64 17 38	78 Car. 85 80 31 39
PIELD GOALS/FGA POINTS SCORED DEFENSE POINTS ALLOWED OPP FIRST DOWNS Rushing Passing Penalty OPP YARDS GAINED Avg per Game	8/10 74 Pitt. 90 91 28 56 7 1532 383.0	7/8 114 Buff. 58 68 25 35	6/7 95 Sea. 115 96 30 53 13	4/8 76 N.O. 96 74 24 36 14	4/5 75 Tenn. 101 87 27 51	73 Wash. 107 77 16 50 11	71 S.F. 46 64 17 38 9	78 Car. 85 80 31 39
FIELD GOALS/FGA POINTS SCORED DEFENSE POINTS ALLOWED OPP FIRST DOWNS Rushing Passing Penalty OPP YARDS GAINED	8/10 74 Pitt. 90 91 28 56 7 1532 383.0	7/8 114 Buff. 58 68 25 35 8 938	6/7 95 Sea. 115 96 30 53 13 1712	4/8 76 N.O. 96 74 24 36 14 1313 328.3 499	4/5 75 Tenn. 101 87 27 51 9	73 Wash. 107 77 16 50 11 1487	71 S.F. 46 64 17 38 9	78 Car. 85 80 31 39 10 1384
FIELD GOALS/FGA POINTS SCORED DEFENSE POINTS ALLOWED OPP FIRST DOWNS Rushing Passing Penalty OPP YARDS GAINED Avg per Game OPP RUSHING(net) Avg per Game	8/10 74 Pitt. 90 91 28 56 7 1532 383.0 526 131.5	7/8 114 Buff. 58 68 25 35 8 938 234.5 335 83.8	6/7 95 Sea. 115 96 30 53 13 1712 428.0 616 154.0	4/8 76 N.O. 96 74 24 36 14 1313 328.3 499 124.8	4/5 75 Tenn. 101 87 27 51 9 1569 392.3 473 118.3	73 Wash. 107 77 16 50 11 1487 371.8 448 112.0	71 S.F. 46 64 17 38 9 938 234.5 293 73.3	78 Car. 85 80 31 39 10 1384 346.0
PIELD GOALS/FGA POINTS SCORED DEFENSE POINTS ALLOWED OPP FIRST DOWNS Rushing Passing Penalty OPP YARDS GAINED Avg per Game OPP RUSHING(net) Avg per Game Rushes	8/10 74 Pitt. 90 91 28 56 7 1532 383.0 526 131.5 132	7/8 114 Buff. 58 68 25 35 8 938 234.5 335 83.8 95	6/7 95 Sea. 115 96 30 53 13 1712 428.0 616 154.0	4/8 76 N.O. 96 74 24 36 14 1313 328.3 499 124.8 124	4/5 75 Tenn. 101 87 27 51 9 1569 392.3 473 118.3	73 Wash. 107 77 16 50 11 1487 371.8 448 112.0	71 S.F. 46 64 17 38 9 938 234.5 293 73.3 102	78 Car. 85 80 31 39 10 1384 346.0 536 134.0 131
PIELD GOALS/FGA POINTS SCORED DEFENSE POINTS ALLOWED OPP FIRST DOWNS Rushing Passing Penalty OPP YARDS GAINED Avg per Game OPP RUSHING(net) Avg per Game Rushes Yards per Rush	8/10 74 Pitt. 90 91 28 56 7 1532 383.0 526 131.5 132 4.0	7/8 114 Buff. 58 68 25 35 8 938 234.5 335 83.8 95	6/7 95 Sea. 115 96 30 53 13 1712 428.0 616 154.0 121 5.1	4/8 76 N.O. 96 74 24 36 14 1313 328.3 499 124.8 124 4.0	4/5 75 Tenn. 101 87 27 51 9 1569 392.3 473 118.3 98 4.8	73 Wash. 107 77 16 50 11 1487 371.8 448 112.0 101 4.4	71 S.F. 46 64 17 38 9 938 234.5 293 73.3 102 2.9	78 Car. 85 80 31 39 10 1384 346.0 536 134.0 131 4.1
PIELD GOALS/FGA POINTS SCORED DEFENSE POINTS ALLOWED OPP FIRST DOWNS Rushing Passing Penalty OPP YARDS GAINED Avg per Game OPP RUSHING(net) Avg per Game Rushes Yards per Rush OPP PASSING(net)	8/10 74 Pitt. 90 91 28 56 7 1532 383.0 526 131.5 132 4.0 1006	7/8 114 Buff. 58 68 25 35 8 938 234.5 335 83.8 95 3.5 603	6/7 95 Sea. 115 96 30 53 13 1712 428.0 616 154.0 121 5.1 1096	4/8 76 N.O. 96 74 24 36 14 1313 328.3 499 124.8 124 4.0 814	4/5 75 Tenn. 101 87 27 51 9 1569 392.3 473 118.3 98 4.8	73 Wash. 107 77 16 50 11 1487 371.8 448 112.0 101 4.4 1039	71 S.F. 46 64 17 38 9 938 234.5 293 73.3 102 2.9 645	78 Car. 85 80 31 39 10 1384 346.0 536 134.0 131 4.1 848
PIELD GOALS/FGA POINTS SCORED DEFENSE POINTS ALLOWED OPP FIRST DOWNS Rushing Passing Penalty OPP YARDS GAINED Avg per Game OPP RUSHING(net) Avg per Game Rushes Yards per Rush OPP PASSING(net) Avg per Game	8/10 74 Pitt. 90 91 28 56 7 1532 383.0 526 131.5 132 4.0 1006 251.5	7/8 114 Buff. 58 68 25 35 8 938 234.5 335 83.8 95 3.5 603 150.8	6/7 95 Sea. 115 96 30 53 13 1712 428.0 616 154.0 121 5.1 1096 274.0	4/8 76 N.O. 96 74 24 36 14 1313 328.3 499 124.8 124 4.0 814 203.5	4/5 75 Tenn. 101 87 27 51 9 1569 392.3 473 118.3 98 4.8 1096 274.0	73 Wash. 107 77 16 50 11 1487 371.8 448 112.0 101 4.4 1039 259.8	71 S.F. 46 64 17 38 9 938 234.5 293 73.3 102 2.9 645 161.3	78 Car. 85 80 31 39 10 1384 346.0 536 134.0 131 4.1 848 212.0
FIELD GOALS/FGA POINTS SCORED DEFENSE POINTS ALLOWED OPP FIRST DOWNS Rushing Passing Penalty OPP YARDS GAINED Avg per Game OPP RUSHING(net) Avg per Game Rushes Yards per Rush OPP PASSING(net) Avg per Game Passes Att.	8/10 74 Pitt. 90 91 28 56 7 1532 383.0 526 131.5 132 4.0 1006 251.5	7/8 114 Buff. 58 68 25 35 8 938 234.5 335 83.8 95 3.5 603 150.8	6/7 95 Sea. 115 96 30 53 13 1712 428.0 616 154.0 121 5.1 1096 274.0 126	4/8 76 N.O. 96 74 24 36 14 1313 328.3 499 124.8 124 4.0 814 203.5	4/5 75 Tenn. 101 87 27 51 9 1569 392.3 473 118.3 98 4.8 1096 274.0 143	73 Wash. 107 77 16 50 11 1487 371.8 448 112.0 101 4.4 1039 259.8 138	71 S.F. 46 64 17 38 9 938 234.5 293 73.3 102 2.9 645 161.3 129	78 Car. 85 80 31 39 10 1384 346.0 536 134.0 131 4.1 848 212.0
FIELD GOALS/FGA POINTS SCORED DEFENSE POINTS ALLOWED OPP FIRST DOWNS Rushing Passing Penalty OPP YARDS GAINED Avg per Game OPP RUSHING(net) Avg per Game Rushes Yards per Rush OPP PASSING(net) Avg per Game Passes Att. Completed	8/10 74 Pitt. 90 91 28 56 7 1532 383.0 526 131.5 132 4.0 1006 251.5 156 94	7/8 114 Buff. 58 68 25 35 8 938 234.5 335 83.8 95 3.5 603 150.8 114	6/7 95 Sea. 115 96 30 53 13 1712 428.0 616 154.0 121 5.1 1096 274.0 126 84	4/8 76 N.O. 96 74 24 36 14 1313 328.3 499 124.8 124 4.0 814 203.5 131 76	4/5 75 Tenn. 101 87 27 51 9 1569 392.3 473 118.3 98 4.8 1096 274.0 143 97	73 Wash. 107 77 16 50 11 1487 371.8 448 112.0 101 4.4 1039 259.8 138 81	71 S.F. 46 64 17 38 9 938 234.5 293 73.3 102 2.9 645 161.3 129 84	78 Car. 85 80 31 39 10 1384 346.0 536 134.0 131 4.1 848 212.0 141 88
FIELD GOALS/FGA POINTS SCORED DEFENSE POINTS ALLOWED OPP FIRST DOWNS Rushing Passing Penalty OPP YARDS GAINED Avg per Game OPP RUSHING(net) Avg per Game Rushes Yards per Rush OPP PASSING(net) Avg per Game Passes Att. Completed Pct Completed	8/10 74 Pitt. 90 91 28 56 7 1532 383.0 526 131.5 132 4.0 1006 251.5 156 94 60.3	7/8 114 Buff. 58 68 25 35 8 938 234.5 335 83.8 95 3.5 603 150.8 114 74 64.9	6/7 95 Sea. 115 96 30 53 13 1712 428.0 616 154.0 121 5.1 1096 274.0 126 84 66.7	4/8 76 N.O. 96 74 24 36 14 1313 328.3 499 124.8 124 4.0 814 203.5 131 76 58.0	4/5 75 Tenn. 101 87 27 51 9 1569 392.3 473 118.3 98 4.8 1096 274.0 143 97 67.8	73 Wash. 107 77 16 50 11 1487 371.8 448 112.0 101 4.4 1039 259.8 138 81 58.7	71 S.F. 46 64 17 38 9 938 234.5 293 73.3 102 2.9 645 161.3 129 84 65.1	78 Car. 85 80 31 39 10 1384 346.0 536 134.0 131 4.1 848 212.0 141 88 62.4
PIELD GOALS/FGA POINTS SCORED DEFENSE POINTS ALLOWED OPP FIRST DOWNS Rushing Passing Penalty OPP YARDS GAINED Avg per Game OPP RUSHING(net) Avg per Game Rushes Yards per Rush OPP PASSING(net) Avg per Game COMP PASSING(net) Completed Pct Completed Sacked	8/10 74 Pitt. 90 91 28 56 7 1532 383.0 526 131.5 132 4.0 1006 251.5 156 94 60.3	7/8 114 Buff. 58 68 25 35 8 938 234.5 335 83.8 95 3.5 603 150.8 114 74 64.9	6/7 95 Sea. 115 96 30 53 13 1712 428.0 616 154.0 121 5.1 1096 274.0 126 84 66.7	4/8 76 N.O. 96 74 24 36 14 1313 328.3 499 124.8 124 4.0 814 203.5 131 76 58.0	4/5 75 Tenn. 101 87 27 51 9 1569 392.3 473 118.3 98 4.8 1096 274.0 143 97 67.8 10	73 Wash. 107 77 16 50 11 1487 371.8 448 112.0 101 4.4 1039 259.8 138 81 58.7 9	71 S.F. 46 64 17 38 9 938 234.5 293 73.3 102 2.9 645 161.3 129 84 65.1	78 Car. 85 80 31 39 10 1384 346.0 536 134.0 131 4.1 848 212.0 141 88 62.4
PIELD GOALS/FGA POINTS SCORED DEFENSE POINTS ALLOWED OPP FIRST DOWNS Rushing Passing Penalty OPP YARDS GAINED Avg per Game OPP RUSHING(net) Avg per Game Rushes Yards per Rush OPP PASSING(net) Avg per Game Passes Att. Completed Pct Completed Sacked Yards Lost	8/10 74 Pitt. 90 91 28 56 7 1532 383.0 526 131.5 132 4.0 1006 251.5 156 94 60.3 10 58	7/8 114 Buff. 58 68 25 35 8 938 234.5 335 83.8 95 3.5 603 150.8 114 74 64.9 13 90	6/7 95 Sea. 115 96 30 53 13 1712 428.0 616 154.0 121 5.1 1096 274.0 126 84 66.7 7	4/8 76 N.O. 96 74 24 36 14 1313 328.3 499 124.8 124 4.0 814 203.5 131 76 58.0 7 47	4/5 75 Tenn. 101 87 27 51 9 1569 392.3 473 118.3 98 4.8 1096 274.0 143 97 67.8 10	73 Wash. 107 77 16 50 11 1487 371.8 448 112.0 101 4.4 1039 259.8 138 81 58.7 9 55	71 S.F. 46 64 17 38 9 938 234.5 293 73.3 102 2.9 645 161.3 129 84 65.1 15 111	78 Car. 85 80 31 39 10 1384 346.0 536 134.0 131 4.1 848 212.0 141 88 62.4 635
DEFENSE POINTS SCORED DEFENSE POINTS ALLOWED OPP FIRST DOWNS Rushing Passing Penalty OPP YARDS GAINED Avg per Game OPP RUSHING(net) Avg per Game Rushes Yards per Rush OPP PASSING(net) Avg per Game Passes Att. Completed Pct Completed Sacked Yards Lost INTERCEPTED BY	8/10 74 Pitt. 90 91 28 56 7 1532 383.0 526 131.5 132 4.0 1006 251.5 156 94 60.3 10 58 7	7/8 114 Buff. 58 68 25 35 8 938 234.5 335 83.8 95 3.5 603 150.8 114 74 64.9 13 90 7	6/7 95 Sea. 115 96 30 53 13 1712 428.0 616 154.0 121 5.1 1096 274.0 126 84 66.7 7 41 2	4/8 76 N.O. 96 74 24 36 14 1313 328.3 499 124.8 124 4.0 814 203.5 131 76 58.0 7 47	4/5 75 Tenn. 101 87 27 51 9 1569 392.3 473 118.3 98 4.8 1096 274.0 143 97 67.8 10 10 10 10 10 10 10 10 10 10	73 Wash. 107 77 16 50 11 1487 371.8 448 112.0 101 4.4 1039 259.8 138 81 58.7 9 55	71 S.F. 46 64 17 38 9 938 234.5 293 73.3 102 2.9 645 161.3 129 84 65.1 15 111 4	78 Car. 85 80 31 39 10 1384 346.0 536 134.0 131 4.1 848 212.0 141 88 62.4 6 35 3
DEFENSE POINTS SCORED DEFENSE POINTS ALLOWED OPP FIRST DOWNS Rushing Passing Penalty OPP YARDS GAINED Avg per Game OPP RUSHING(net) Avg per Game Rushes Yards per Rush OPP PASSING(net) Avg per Game Passes Att. Completed Pct Completed Sacked Yards Lost INTERCEPTED BY Yards Returned	8/10 74 Pitt. 90 91 28 56 7 1532 383.0 526 131.5 132 4.0 1006 251.5 156 94 60.3 100 58 7	7/8 114 Buff. 58 68 25 35 8 938 234.5 335 83.8 95 3.5 603 150.8 114 74 64.9 13 90 7 72	6/7 95 Sea. 115 96 30 53 13 1712 428.0 616 154.0 121 5.1 1096 274.0 126 84 66.7 7 41 2	4/8 76 N.O. 96 74 24 36 14 1313 328.3 499 124.8 124 4.0 814 203.5 131 76 58.0 7 47 1 3	4/5 75 Tenn. 101 87 27 51 9 1569 392.3 473 118.3 98 4.8 1096 274.0 143 97 67.8 10 72 3 24	73 Wash. 107 77 16 50 11 1487 371.8 448 112.0 101 4.4 1039 259.8 138 81 58.7 9 55 1	71 S.F. 46 64 17 38 9 938 234.5 293 73.3 102 2.9 645 161.3 129 84 65.1 15 111 4 76	78 Car. 85 80 31 39 10 1384 346.0 536 134.0 131 4.1 848 212.0 141 88 62.4 6 35 3 33
DEFENSE POINTS SCORED DEFENSE POINTS ALLOWED OPP FIRST DOWNS Rushing Passing Penalty OPP YARDS GAINED Avg per Game OPP RUSHING(net) Avg per Game Rushes Yards per Rush OPP PASSING(net) Avg per Game Passes Att. Completed Pct Completed Sacked Yards Lost INTERCEPTED BY Yards Returned Returned for TD	8/10 74 Pitt. 90 91 28 56 7 1532 383.0 526 131.5 132 4.0 1006 251.5 156 94 60.3 10 58 7	7/8 114 Buff. 58 68 25 35 8 938 234.5 335 83.8 95 3.5 603 150.8 114 74 64.9 13 90 7 72 1	6/7 95 Sea. 115 96 30 53 13 1712 428.0 616 154.0 121 5.1 1096 274.0 126 84 66.7 7 41 2	4/8 76 N.O. 96 74 24 36 14 1313 328.3 499 124.8 124 4.0 814 203.5 131 76 58.0 7 47 1 3 0	4/5 75 Tenn. 101 87 27 51 9 1569 392.3 473 118.3 98 4.8 1096 274.0 143 97 67.8 10 72 3 24 0	73 Wash. 107 77 16 50 11 1487 371.8 448 112.0 101 4.4 1039 259.8 138 81 58.7 9 55 1 1 0	71 S.F. 46 64 17 38 9 938 234.5 293 73.3 102 2.9 645 161.3 129 84 65.1 15 111 4 76 1	78 Car. 85 80 31 39 10 1384 346.0 536 134.0 131 4.1 848 212.0 141 88 62.4 6 35 3 33 1
DEFENSE POINTS SCORED DEFENSE POINTS ALLOWED OPP FIRST DOWNS Rushing Passing Penalty OPP YARDS GAINED Avg per Game OPP RUSHING(net) Avg per Game Rushes Yards per Rush OPP PASSING(net) Avg per Game Passes Att. Completed Pct Completed Sacked Yards Lost INTERCEPTED BY Yards Returned Returned for TD OPP PUNT RETURNS	8/10 74 Pitt. 90 91 28 56 7 1532 383.0 526 131.5 132 4.0 1006 251.5 156 94 60.3 10 58 7 104 1	7/8 114 Buff. 58 68 25 35 8 938 234.5 335 83.8 95 3.5 603 150.8 114 74 64.9 13 90 7 72 1 2	6/7 95 Sea. 115 96 30 53 13 1712 428.0 616 154.0 121 5.1 1096 274.0 126 84 66.7 7 41 2 47 1 5	4/8 76 N.O. 96 74 24 36 14 1313 328.3 499 124.8 124 4.0 814 203.5 131 76 58.0 7 47 1 3 0 10	4/5 75 Tenn. 101 87 27 51 9 1569 392.3 473 118.3 98 4.8 1096 274.0 143 97 67.8 10 72 3 24 0 12	73 Wash. 107 77 16 50 11 1487 371.8 448 112.0 101 4.4 1039 259.8 138 81 58.7 9 55 1 0 9	71 S.F. 46 64 17 38 9 938 234.5 293 73.3 102 2.9 645 161.3 129 84 65.1 15 111 4 76 1 3	78 Car. 85 80 31 39 10 1384 346.0 536 134.0 131 4.1 848 212.0 141 88 62.4 6 35 3 33 1
DEFENSE POINTS SCORED DEFENSE POINTS ALLOWED OPP FIRST DOWNS Rushing Passing Penalty OPP YARDS GAINED Avg per Game OPP RUSHING(net) Avg per Game Rushes Yards per Rush OPP PASSING(net) Avg per Game Passes Att. Completed Pct Completed Sacked Yards Lost INTERCEPTED BY Yards Returned Returned for TD OPP PUNT RETURNS Avg return	8/10 74 Pitt. 90 91 28 56 7 1532 383.0 526 131.5 132 4.0 1006 251.5 156 94 60.3 10 58 7 104 1 10 6.3	7/8 114 Buff. 58 68 25 35 8 938 234.5 335 83.8 95 3.5 603 150.8 114 74 64.9 13 90 7 72 1 2 0.0	6/7 95 Sea. 115 96 30 53 13 1712 428.0 616 154.0 121 5.1 1096 274.0 126 84 66.7 7 41 2 47 1 5 6.4	4/8 76 N.O. 96 74 24 36 14 1313 328.3 499 124.8 124 4.0 814 203.5 131 76 58.0 7 47 1 3 0 10 10.4	4/5 75 Tenn. 101 87 27 51 9 1569 392.3 473 118.3 98 4.8 1096 274.0 143 97 67.8 10 72 3 24 0 12 11.3	73 Wash. 107 77 16 50 11 1487 371.8 448 112.0 101 4.4 1039 259.8 138 81 58.7 9 55 1 1 0 9 5.9	71 S.F. 46 64 17 38 9 938 234.5 293 73.3 102 2.9 645 161.3 129 84 65.1 15 111 4 76 1 3 3.0	78 Car. 85 80 31 39 10 1384 346.0 536 134.0 131 4.1 848 212.0 141 88 62.4 6 35 3 33 1 10 5.8
DEFENSE POINTS SCORED DEFENSE POINTS ALLOWED OPP FIRST DOWNS Rushing Passing Penalty OPP YARDS GAINED Avg per Game OPP RUSHING(net) Avg per Game Rushes Yards per Rush OPP PASSING(net) Avg per Game Passes Att. Completed Pct Completed Sacked Yards Lost INTERCEPTED BY Yards Returned Returned for TD OPP PUNT RETURNS Avg return OPP KICKOFF RET	8/10 74 Pitt. 90 91 28 56 7 1532 383.0 526 131.5 132 4.0 1006 251.5 156 94 60.3 10 58 7 104 1 10 6.3 6	7/8 114 Buff. 58 68 25 35 8 938 234.5 335 83.8 95 3.5 603 150.8 114 74 64.9 13 90 7 72 1 2 0.0 11	6/7 95 Sea. 115 96 30 53 13 1712 428.0 616 154.0 121 5.1 1096 274.0 126 84 66.7 7 41 2 47 1 5 6.4	4/8 76 N.O. 96 74 24 36 14 1313 328.3 499 124.8 124 4.0 814 203.5 131 76 58.0 7 47 1 3 0 10 10.4 5	4/5 75 Tenn. 101 87 27 51 9 1569 392.3 473 118.3 98 4.8 1096 274.0 143 97 67.8 10 72 3 24 0 12 11.3	73 Wash. 107 77 16 50 11 1487 371.8 448 112.0 101 4.4 1039 259.8 138 81 58.7 9 55 1 0 9 5.9 2	71 S.F. 46 64 17 38 9 938 234.5 293 73.3 102 2.9 645 161.3 129 84 65.1 15 111 4 76 1 3 3.0 9	78 Car. 85 80 31 39 10 1384 346.0 536 134.0 131 4.1 848 212.0 141 88 62.4 6 35 3 33 1 10 5.8 6
DEFENSE POINTS SCORED DEFENSE POINTS ALLOWED OPP FIRST DOWNS Rushing Penalty OPP YARDS GAINED Avg per Game OPP RUSHING(net) Avg per Game Rushes Yards per Rush OPP PASSING(net) Avg per Game Rushes Yards per Rush OPP PASSING(net) Avg per Game Passes Att. Completed Pct Completed Sacked Yards Lost INTERCEPTED BY Yards Returned Returned for TD OPP PUNT RETURNS Avg return OPP KICKOFF RET Avg return	8/10 74 Pitt. 90 91 28 56 7 1532 383.0 526 131.5 132 4.0 1006 251.5 156 94 60.3 10 58 7 104 1 10 6.3 6.3 6.3 10 6.3 10 6.3 10 6.3 10 6.3 10 6.3 10 6.3 10 6.3 10 6.3 10 6.3 6.3 6.3 6.3 6.3 6.3 6.3 6.3	7/8 114 Buff. 58 68 25 35 8 938 234.5 335 83.8 95 3.5 603 150.8 114 74 64.9 13 90 7 72 1 2 0.0 11 18.3	6/7 95 Sea. 115 96 30 53 13 1712 428.0 616 154.0 121 5.1 1096 274.0 126 84 66.7 7 41 2 47 1 5 6.4 6 6.4	4/8 76 N.O. 96 74 24 36 14 1313 328.3 499 124.8 124 4.0 814 203.5 131 76 58.0 7 47 1 3 0 10 10.4 5 24.2	4/5 75 Tenn. 101 87 27 51 9 1569 392.3 473 118.3 98 4.8 1096 274.0 143 97 67.8 10 72 3 24 0 12 11.3 3 21.3	73 Wash. 107 77 16 50 11 1487 371.8 448 112.0 101 4.4 1039 259.8 138 81 58.7 9 55 1 0 9 5.9 2 42.5	71 S.F. 46 64 17 38 9 938 234.5 293 73.3 102 2.9 645 161.3 129 84 65.1 15 111 4 76 1 3 3.0 9 18.4	78 Car. 85 80 31 39 10 1384 346.0 536 134.0 131 4.1 848 212.0 141 88 62.4 6 35 3 33 1 10 5.8 6 21.3
DEFENSE POINTS SCORED DEFENSE POINTS ALLOWED OPP FIRST DOWNS Rushing Passing Penalty OPP YARDS GAINED Avg per Game OPP RUSHING(net) Avg per Game Rushes Yards per Rush OPP PASSING(net) Avg per Game Passes Att. Completed Pct Completed Sacked Yards Lost INTERCEPTED BY Yards Returned Returned for TD OPP PUNT RETURNS Avg return OPP KICKOFF RET Avg return	8/10 74 Pitt. 90 91 28 56 7 1532 383.0 526 131.5 132 4.0 1006 251.5 156 94 60.3 10 58 7 104 1 10 6.3 6.3 6.3 6.3 10 10 10 10 10 10 10 10 10 10	7/8 114 Buff. 58 68 25 35 8 938 234.5 335 83.8 95 3.5 603 150.8 114 74 64.9 13 90 7 72 1 2 0.0 11 18.3 7	6/7 95 Sea. 115 96 30 53 13 1712 428.0 616 154.0 121 5.1 1096 274.0 126 84 66.7 7 41 2 47 1 5 6.4 6 18.8 13	4/8 76 N.O. 96 74 24 36 14 1313 328.3 499 124.8 124 4.0 814 203.5 131 76 58.0 7 47 1 3 0 10 10.4 5 24.2 8	4/5 75 Tenn. 101 87 27 51 9 1569 392.3 473 118.3 98 4.8 1096 274.0 143 97 67.8 10 72 3 24 0 12 11.3 3 21.3	73 Wash. 107 77 16 50 11 1487 371.8 448 112.0 101 4.4 1039 259.8 138 81 58.7 9 55 1 0 9 55 1 0 9 5.9 2 42.5 11	71 S.F. 46 64 17 38 9 938 234.5 293 73.3 102 2.9 645 161.3 129 84 65.1 15 111 4 76 1 3 3.0 9 18.4 5	78 Car. 85 80 31 39 10 1384 346.0 536 134.0 131 4.1 848 212.0 141 88 62.4 6 35 3 33 1 10 5.8 6 21.3
DEFENSE POINTS SCORED DEFENSE POINTS ALLOWED OPP FIRST DOWNS Rushing Passing Penalty OPP YARDS GAINED Avg per Game OPP RUSHING(net) Avg per Game Rushes Yards per Rush OPP PASSING(net) Avg per Game Rushes Yards per Rush OPP PASSING(net) Avg per Game Passes Att. Completed Pct Completed Sacked Yards Lost INTERCEPTED BY Yards Returned Returned for TD OPP PUNT RETURNS Avg return OPP KICKOFF RET Avg return OPP TOUCHDOWNS Rushing	8/10 74 Pitt. 90 91 28 56 7 1532 383.0 526 131.5 132 4.0 1006 251.5 156 94 60.3 10 58 7 104 1 10 6.3 6.3 6.3 10 10 10 10 10 10 10 10 10 10	7/8 114 Buff. 58 68 25 35 8 938 234.5 335 83.8 95 3.5 603 150.8 114 74 64.9 13 90 7 72 1 2 0.0 11 18.3 7 4	6/7 95 Sea. 115 96 30 53 13 1712 428.0 616 154.0 121 5.1 1096 274.0 126 84 66.7 7 41 2 47 1 5 6.4 6 18.8 13 6	4/8 76 N.O. 96 74 24 36 14 1313 328.3 499 124.8 124 4.0 814 203.5 131 76 58.0 7 47 1 3 0 10 10.4 54 24.2 8 3	4/5 75 Tenn. 101 87 27 51 9 1569 392.3 473 118.3 98 4.8 1096 274.0 143 97 67.8 10 72 3 24 0 12 11.3 3 21.3	73 Wash. 107 77 16 50 11 1487 371.8 448 112.0 101 4.4 1039 259.8 138 81 58.7 9 55 1 0 9 9 59 2 42.5 11	71 S.F. 46 64 17 38 9 938 234.5 293 73.3 102 2.9 645 161.3 129 84 65.1 15 111 4 76 1 3 3.0 9 18.4 5 2	78 Car. 85 80 31 39 10 1384 346.0 536 134.0 131 4.1 848 212.0 141 88 62.4 6 35 3 33 1 10 5.8 6 21.3 8
DEFENSE POINTS SCORED DEFENSE POINTS ALLOWED OPP FIRST DOWNS Rushing Passing Penalty OPP YARDS GAINED Avg per Game OPP RUSHING(net) Avg per Game Rushes Yards per Rush OPP PASSING(net) Avg per Game Passes Att. Completed Pct Completed Sacked Yards Lost INTERCEPTED BY Yards Returned Returned for TD OPP PUNT RETURNS Avg return OPP KICKOFF RET Avg return OPP TOUCHDOWNS	8/10 74 Pitt. 90 91 28 56 7 1532 383.0 526 131.5 132 4.0 1006 251.5 156 94 60.3 10 58 7 104 1 10 6.3 6.3 6.3 6.3 10 10 10 10 10 10 10 10 10 10	7/8 114 Buff. 58 68 25 35 8 938 234.5 335 83.8 95 3.5 603 150.8 114 74 64.9 13 90 7 72 1 2 0.0 11 18.3 7	6/7 95 Sea. 115 96 30 53 13 1712 428.0 616 154.0 121 5.1 1096 274.0 126 84 66.7 7 41 2 47 1 5 6.4 6 18.8 13	4/8 76 N.O. 96 74 24 36 14 1313 328.3 499 124.8 124 4.0 814 203.5 131 76 58.0 7 47 1 3 0 10 10.4 5 24.2 8	4/5 75 Tenn. 101 87 27 51 9 1569 392.3 473 118.3 98 4.8 1096 274.0 143 97 67.8 10 72 3 24 0 12 11.3 3 21.3	73 Wash. 107 77 16 50 11 1487 371.8 448 112.0 101 4.4 1039 259.8 138 81 58.7 9 55 1 0 9 55 1 0 9 5.9 2 42.5 11	71 S.F. 46 64 17 38 9 938 234.5 293 73.3 102 2.9 645 161.3 129 84 65.1 15 111 4 76 1 3 3.0 9 18.4 5	78 Car. 85 80 31 39 10 1384 346.0 536 134.0 131 4.1 848 212.0 141 88 62.4 6 35 3 33 1 10 5.8 6 21.3

WEEK 4 / THROUGH MONDAY, OCTOBER 3, 2022

OFFENSE GAMES (Won-Lost)	Dal. 3-1	LA-R 2-2	Phil. 4-0	Ariz. 2-2	Cin. 2-2	Balt. 2-2	L.V. 1-3	K.C. 3-1	
FIRST DOWNS	69	79	98	89	87	77	87	95	
Rushing	22	17	40	33	18	31	26 56	23	
Passing Penalty	40 7	56 6	49 9	50 6	58 11	39 7	56 5	62 10	
YDS GAINED (tot)	1251	1176	1742	1398	1387	1437	1425	1539	
Avg per Game	312.8	294.0	435.5	349.5	346.8	359.3	356.3	384.8	
RUSHING (net)	416	274	661	448	358	568	452	468	
Avg per Game	104.0	68.5	165.3	112.0	89.5	142.0	113.0	117.0	
Rushes Yards per Rush	104 4.0	82 3.3	153 4.3	108 4.1	117 3.1	105 5.4	91 5.0	105 4.5	
PASSING (net)	835	902	1081	950	1029	869	973	1071	
Avg per Game	208.8	225.5	270.3	237.5	257.3	217.3	243.3	267.8	
Passes Att.	131	150	123	177	157	117	155	147	
Completed	76	106	82	115	101	76	95	97	
Pct Completed	58.0		66.7	65.0	64.3	65.0	61.3	66.0	
Yards Gained Sacked	871 6	1015 16	1120 9	1003 7	1122 16	893 8	1042 10	1106 5	
Yards Lost	36	113	39	53	93	24	69	35	
Had intercepted	1	6	2	2	4	4	4	2	
Yards Opp Ret	15	102	78	40	31	15	46	33	
Opp TDs on Int	0	1	1	1	1	0	0	0	
PUNTS	20	12	16	15	15	14	12	12	
Avg Yards PUNT RETURNS	45.2	45.3 5	45.4 12	48.1 9	46.3 9	46.9	52.2 6	54.5 10	
Avg Return	5 12.4	8.6	6.3	4.9	10.8	5 15.4	4.0	7.4	
Returned for TD	0	0	0	0	0	0	0	0	
KICKOFF RETURNS	5	9	8	6	0	4	3	10	
Avg Return	20.2	19.0	15.0	25.2	0.0	42.0	24.0	23.0	
Returned for TD	0	0	0	0	0	1	0	0	
PENALTIES	27	14	26	30	22	17	23	19	
Yards Penalized FUMBLES BY	208 1	131 4	193 3	280 6	166 5	114 3	148 6	156 7	
Fumbles Lost	1	3	0	0	2	1	1	2	
Opp Fumbles	2	6	9	10	5	7	3	7	
Opp Fum Lost	0	3	5	4	3	3	1	3	
POSS. TIME (avg)		29:57	33:41	32:42	33:57	30:22	29:57	31:33	
TOUCHDOWNS	6	7	15	10	9	15	9	16	
Rushing Passing	2 4	3 4	10 4	4 5	1 8	3 11	2 6	4 11	
Returns	0	0	1	1	0	1	1	1	
EXTRA-PT KICKS	5/6	7/7	13/14	4/4	6/7	14/15	6/7	13/15	
2-PT CONVERSIONS	0/0	0/0	0/1	3/5	2/2	0/0	0/2	1/1	
FIELD GOALS/FGA	10/11	7/7	4/5	6/6	9/11	5/5	12/12	6/7	
POINTS SCORED	71	70	115	88	91	119	96	129	
DEFENSE	Dal.	LA-R	Phil.	Ariz.	Cin.	Balt.	L.V.	K.C.	
POINTS ALLOWED	62	94	71	103	70	100	100	96	
OPP FIRST DOWNS	76	76	76	79	71	95	77	85	
Rushing	28	23	20	19	18	25	27	18	
Passing	40	50	48	54	45	66	45	62	
Penalty	1 2 2 4	1266	1100	6 1371	8 1310	1700	5 1420	5 1210	
OPP YARDS GAINED Avg per Game	1234 308.5	1366 341.5	1109 277.3	342.8	327.5	1700 425.0	1428 357.0	1318 329.5	
OPP RUSHING(net)	550	369	401	348	343	439	413	263	
Avg per Game	137.5	92.3	100.3	87.0	85.8	109.8	103.3	65.8	
Rushes	110	95	80	81	91	88	106	79	
Yards per Rush	5.0	3.9	5.0	4.3	3.8	5.0	3.9	3.3	
OPP PASSING(net) Avg per Game	684 171.0	997 249.3	708 177.0	1023 255.8	967 241.8	1261 315.3	1015 253.8	1055 263.8	
Passes Att.	142	142	149	139	158	177	135	175	
Completed	87	96	84	95	90	114	93	123	
Pct Completed	61.3	67.6	56.4	68.3	57.0	64.4	68.9	70.3	
Sacked	15	7	16	4	7	8	5	11	
Yards Lost	93	49	113	35	50	51	42	91	
INTERCEPTED BY Yards Returned	4 11	4 81	5 53	2 24	4 88	7 67	2 20	1 99	
Returned for TD	0	0	1	0	0	0	0	1	
OPP PUNT RETURNS	8	6	7	11	5	6	6	4	
Avg return	7.0	11.0	4.0	10.5	14.0	9.7	18.0	6.5	
OPP KICKOFF RET	1	2	6	7	4	7	4	8	
Avg return	18.0	24.0	23.5	19.7	15.8	22.4	21.0	27.4	
OPP TOUCHDOWNS Rushing	4 1	10 2	10 4	12 3	5 1	12 4	13 5	12 2	
Passing	3	6	5	8	3	8	7	10	
Returns	0	2	1	1	1	0	1	0	

OFFENSE	NFL/Avg
GAMES (Won-Lost)	
FIRST DOWNS	80.0
Rushing Passing	25.8 46.7
Penalty	7.6
YDS GAINED (tot)	1378.6
Avg per Game RUSHING (net)	344.6 466.8
Avg per Game	116.7
Rushes	105.4
Yards per Rush PASSING (net)	4.4 911.8
Avg per Game	228.0
Passes Att.	137.8
Completed Pct Completed	88.2 64.0
Yards Gained	973.6
Sacked	9.3
Yards Lost Had intercepted	61.8
Yards Opp Ret	42.3
Opp TDs on Int	0.3
PUNTS Avg Yards	16.1 47.5
PUNT RETURNS	7.1
Avg Return	8.7
Returned for TD KICKOFF RETURNS	0.0 6.3
Avg Return	21.8
Returned for TD	0.0
PENALTIES Yards Penalized	23.8 194.2
FUMBLES BY	5.8
Fumbles Lost	2.5
Opp Fumbles	5.8
Opp Fum Lost POSS. TIME (avg)	2.5 30:00
TOUCHDOWNS	9.8
Rushing	3.3
Passing Returns	5.8 0.6
EXTRA POINTS(tot)	94%
Kicks Made/2Pt	50%
FIELD GOALS/FGA POINTS SCORED	7/8 87.7
DEFENSE POINTS ALLOWED	NFL/Avg 87.7
OPP FIRST DOWNS	80.0
Rushing	25.8
Passing	46.7
Penalty OPP YARDS GAINED	7.6 1378.6
Avg per Game	344.6
OPP RUSHING(net)	466.8 116.7
Avg per Game Rushes	105.4
Yards per Rush	4.4
OPP PASSING(net)	911.8 228.0
Avg per Game Passes Att.	137.8
Completed	88.2
Pct Completed	64.0
Sacked Yards Lost	9.3 61.8
INTERCEPTED BY	3.3
Yards Returned	42.3
Returned for TD OPP PUNT RETURNS	0.3 7.1
Avg return	8.7
OPP KICKOFF RET	6.3
Avg return OPP TOUCHDOWNS	21.8 9.8
Rushing	3.3
Passing	5.8
Returns	0.6

AFC / TEAM/OFFENSE RANK

 $\text{Tm} \quad \text{(A)} \quad \text{(B)} \quad \text{(C)} \quad \text{(D)} \quad \text{(E)} \quad \text{(F)} \quad \text{(G)} \quad \text{(H)} \quad \text{(I)} \quad \text{(J)} \quad \text{(K)} \quad \text{(L)} \quad \text{(M)} \quad \text{(N)} \quad \text{(O)} \quad \text{(P)} \quad \text{(Q)}$ 2 1 11 4 14 11 10t 7 BAL 7 2 12 1 1 6 15 1t. BUF 1 3 4 2 6 6 5 1 1 4 6 11 3 5 14 3 5t CIN 9 15 7 4t 13t 7 9 11 15 6 12 16 3 16 7 12 13 1 CLE 2t 8 2 14 10 5 3 2 4 5 14 9t. 9 12 4t 1t 9t 9 DEN 13 9 8 8 1 14 16 15 8t 2 14 8 11 15 12t 13t 5 5t. 5 HOU 14 12 11 13 15 10 13 15 14 5 16 6 IND 11 14 13 13 7 11 13 15 7t 8 16 10 5t 13 16 16 4 4t 5t JAC 12 10 7 9t 8 4 4 8t 15 11 6 11 4 4 KC 2t 4 4 7 5 3 3 2 3 2 8t 11 5t 2 1 1 8 3 8 13 8 9 4t 9 2 16 3 7 LV 8 6 3 1t LAC 4 6 16 16 1 2 2 1 10t 6 6t 9 12 15 8 8 9t MIA 6 1 15 14 3 1 11t 6 9 5 3 13 13 12 14 6 9± 5 6 12 5 16 12 12 10 13t 8 2 16 16 12t 12t NE 10 3 NYJ 5 13 14 9 4 14 9 7 7t 14 6t 3 9t 11 9 10 5t PIT 16 16 10 10 16 16 15 8 13t 13 1 12 15 10 10 12t 12t 1 _ 8t 4 TEN 15 11 9 12 15 7 11t 10 13t 12 5t 1 2 11 12t

AFC / OPPONENT/DEFENSE RANK

 $\text{Tm} \quad \text{(A) (B) (C) (D) (E) (F) (G) (H) (I) (J) (K) (L) (M) (N) (O) (P) (Q) (R) (S) }$ BAL 16 15 9t 13 16 12 5 14 16 3t 13 10 12 2 2t 12t 5t 5 13 3 13 1 BUF 1 2 3 1 1 1 1 11 11 1 8 1 12t 1 1 CIN 6 5 3 6 10 4 8 15 2 1 1 14 1 10 7 4 5t 4 CLE 4 10 11 10 11 11 4t 6 15t 15 8t 9 5t 6 5 8 14 4 10 15 DEN 2 3 12 12 2 2 14 2 3 3t 2 12 3 12t 8 4 4 15 10 HOU 15 12 16 14 9 10 7 7t 9 2 3 5 8 11 12 16 13 12 IND 3 2 4 1 3 9 9 7 9 3 11 12 13 5 4 16 7 JAC 8 5 4 3 10 6 8 7 7 5 6 2 12t 2 KC 7 4 1 2 13 3 LV 11 11 6 7 12 15 11 11 9 12 6 15 6 9 10 12t 3 16 12 16 7t 5 6 16 5t 14 15 12t 2 9 LAC 10 13 9t 16 8 7 5 4t 12 5 2 13 16 16 16 10 10t 7 6 MIA 14 14 7 9 15 16 15 13 12t 15 4 11 16 1 1 7 3 7 12 NE 9 9 15 15 NYJ 5 8 8 5 4 5 9 3 7t 14 15t 13 4 11 12t 13 11 6 13 2 7 10 16 4 8 11 6 PIT 12 6 14 9 14 13 10 5 5t 4 2t 6 1 10t 14 TEN 13 16 13 11 14 14 10 6 12t 2 14 12 8t 11 10 14t 5t 15 15

- (A) Total Yards per Game
- (B) Yards per Play
- (C) Rushing Yards per Game
- (D) Rushing Yards per Attempt
- (E) Passing Net Yards per Game
- (F) Passing Net Yards per Play
- (G) Passing, Percent Had Intercepted
- (H) Sacks per Pass Play
- (I) First Downs per Game
- (J) Third Down Efficiency
- (K) Fourth Down Efficiency
- (L) Punt Return Average
- (M) Kickoff Return Average
- (N) Gross Punting Average
- (O) Net Punting Average
- (P) Points per Game (O) Field Goal Percentage
- Combined Offense/Defense Rank

- (R) Points per Game Differential
- (S) Net Yards per Game Differential

NFC / TEAM/OFFENSE RANK

 $\text{Tm} \quad \text{(A)} \quad \text{(B)} \quad \text{(C)} \quad \text{(D)} \quad \text{(E)} \quad \text{(F)} \quad \text{(G)} \quad \text{(H)} \quad \text{(I)} \quad \text{(J)} \quad \text{(K)} \quad \text{(L)} \quad \text{(M)} \quad \text{(N)} \quad \text{(O)} \quad \text{(P)} \quad \text{(Q)}$ ARI 6 14 9 12 7 13 3 2 4 14 6 14 3 8 5 16 ATL 7 4 9 1 13 15 5 6 8t. 1 3 10 3 CAR 16 13 14 8 14 12 10 12 16 16 12 4 11 9 3 8 1t CHI 15 3 12 2 16 15 16 16 15 11 16 15 8 6 16 1t 13t DAL 13 14 11 9 11 11 9 2 6 13 15 2 12 14 5 1 3 3 7 2t 10 2 4 DET 1 1 6 1 15 7 8 7 8 13t 8 GB 6 6 6 6 5 10 11 10 1t. 3 11 GB 3 6 6 LAR 14 15 15 3 15 10 11 14 14 10 2t 7 13 13 15 15 1t 8 13 9 6 10 9 3 2 13 1 4 10 6 12t MIN 8 4 10 6 7 NO 3 7 13 11 12 9 8t 13 5 8 9t 16 NYG 9 10 1 2 15 16 11 15 9 12 2t 11 14 13 9t 11 16 12 PHI 2 4 11 4 10 1 2 12t 3 5 12 2 4 1 14 SF 11 7 10 12 5 7 14 8 13t 3 15 15 12 13t 14 5 4 2 8 1 8t 16 10 8t 5 7 2 1 4 9 16 9 7 4 5 SEA 5 2 8 8 9 TB 12 11 16 16 4 8 1 11 8 WAS 10 16 12 13 9 14 12 13 2 15 6 6 7 5 4 12 1t.

NFC / OPPONENT/DEFENSE RANK

Tm (A) (B) (C) (D) (E) (F) (G) (H) (I) (J) (K) (L) (M) (N) (O) (P) (Q) (R) (S) ARI 9 14 2 6 11 14 11 16 10 12 ATL 13 11 8 9 13 10 7 11 13 13 15 8 13 5 16 13 14t 12 10t 3 8 5 3 12 11 8 10 CAR 10 4 9 15 11 7 9 12 2 9 7 5 11 8 8 4 10 16 6 7 10 9 16 15 6 14 CHI 11 3 9 1 7 12 11 4t 11 13 11 15 2 8 DAL 4 3 12 11 4 2 5t 3 5t 6 1t 8 4 5 2 4 6 DET 16 15 15 16 16 15 15 14 7 16 16 16 10t 10 9 3 9 9 6 8 GB 3 10 2 5 12 4 2 1 13 15 14 4 14t 5t 3 2 5t 13 12 LAR 8 8 3 10 11 5t. 14 12 14 10 4 15 12 1 1 MIN 14 13 10 8 14 13 8 9 14 7 9 9 1 3 6 8 2 5t 13 5 13 2 11 13 13t 6 7 3 7 7 13 12 4 4t 12 4 NO 6 NYG 7 10 13 13 6 8 16 6 5t 2 15t 16 10 13 14 5t 9 7 5t 1 1 1 5t 2 2 PHI 2 2 4 12 5 1 3 5t 10 1t 2 11 15 16 1 3 11 SF 1 1 1 1 1 3 4 1 4 15t 1 11 15 16 10 10 15 15 14 7 4 10 12 15 SEA 15 16 14 5+ 13+ 14 TB 5 4 5 WAS 12 12 6 2 5 3 9 3 6 15 7 10 14 8 9 3 4t 5 16 8 9 5 9 3 14t 3 4 12 12 14 7 9 14 12 16

- (A) Total Yards per Game
- (B) Yards per Play
- (C) Rushing Yards per Game
- (D) Rushing Yards per Attempt
- (E) Passing Net Yards per Game
- (F) Passing Net Yards per Play
- (F) Passing Net Yards per Play
 (G) Passing, Percent Had Intercepted
- (H) Sacks per Pass Play
- (I) First Downs per Game
- (J) Third Down Efficiency
- (K) Fourth Down Efficiency
- (L) Punt Return Average
- (M) Kickoff Return Average
- (N) Gross Punting Average(O) Net Punting Average
- (P) Points per Game
- (Q) Field Goal Percentage

Combined Offense/Defense Rank

- (R) Points per Game Differential
- (S) Net Yards per Game Differential

NFL / TEAM/OFFENSE RANK

 $\text{Tm} \quad \text{(A)} \quad \text{(B)} \quad \text{(C)} \quad \text{(D)} \quad \text{(E)} \quad \text{(F)} \quad \text{(G)} \quad \text{(H)} \quad \text{(I)} \quad \text{(J)} \quad \text{(K)} \quad \text{(L)} \quad \text{(M)} \quad \text{(N)} \quad \text{(O)} \quad \text{(P)} \quad \text{(Q)}$ 21 6 26 19 20t 12 23t 1 1 17 BAL 12 4 8 3 2 10 7 BUF 3 5 8 2.0 30 6 12 11 10 11 1 13t. 1 CIN 16 29 26 31 8 22 16 29 8t 4 25t 9 32 18 26 13 21t CLE 4t 14 2 8 25 19 8 4 3 5 6t 26 14t 20 25 6t 1t 18t. 16 2t 25 30 23 DEN 21 16 18 19 15t. 2 29 19 24 30 23t HOU 27 23 25 12 24 26 21 23 28t 31 25t 7 10t 9 12 25t 12 10t 28 11 30t 21 IND 19 25 27 2.7 10 20 2.5 2.7 15t. 13 32 29t. JAC 20 18 17 24 18t 15 7 7 13t 16 15t 29 8 7t 10 6t 13t 4t 7 11 7 5 4 3 15t 22 10t 2 1 KC 15 6 3 2 16t LV 13 13 14 10 14 23 18 15 8t 14 2 30t 6 3 14 10 1t LAC 7 12 32 32 1 3 5 1 20t 11 13t 13 25 31 15 12 18t 27 25 9 18t MIA 10t 2 29 28 3 22t 12 17t 10 3t 24 2.7 2 NE 18 11 10 13 22 9 31 22 23t 15 25t 10 3 32 32 23t 23t 13t 3 14t 22 18t 13t NYJ 8 24 28 2.2 4 24 19 13 15t 21 17 PIT 30 30 23 23 28 27 28 14 25t 20 1 23 31 21 23 23t 23t 22t 17 25t 18 15t 6 10t 1 TEN 29 19 20 26 2.7 21t. 23t. 11 2 ARI 14 28 15 20 15 29 4 5 7 29 11 28 5 13 31 14 1t ATL 15 9 4 6 29 8 30 20 10 17 15t 4 2 6 4 8 18t 2.7 17 5 CAR 32 24 14 30 28 26 32 32 23t 12 22 14 17 1t 32 32 CHI 31 26 3 4 32 31 31 26 32 30t 18 11 13 31 1t DAL 26 20 19 27t 10 23 18 2t 10 25t 30 12 5 26 2.0 25 23 DET 1 1 6 1 5 7 12 2 6 19 6t 19 4 7t 9 1 31 GB 6 10 7 9 16 13 13 18 11 25t 17 21 16 19 21t 1t 9 7 LAR 28 31 30 29 20 25 29 30 19 6t 16 24 24 30 29 1t MIN 17 17 22 16 13 21 15 6 5 28 3t 18 7 15 8 15 23t 9 NO 9 8 16 7 9 14 27 24 23t 24 15t 27 12 16 18t 32 NYG 22 21 1 2 31 32 20 31 17t 27 6t 20 26 4 22 18t 21t PHI 2 5 9 21 2 8 10 25 30 23 28 5 18 6 1 4 23t SF 24 15 9 17 26 12 11 16 28t 22 25t 11 28 27 21 27t 29t SEA 10t 3 13 5 12 13t. 2 15t. 32 17 5 3 11 16t. 4 14 8 TB 25 22 31 30 11 17 1 9 20t 25 15t 14 19 29 18 16 11 WAS 23 32 21 21 17 30 24 28 12 6 30t 15 16 10 6 25t 1t

Team/Offense Rank

- (A) Total Yards per Game
- (B) Yards per Play
- (C) Rushing Yards per Game
- (D) Rushing Yards per Attempt
- (E) Passing Net Yards per Game
- (F) Passing Net Yards per Play
- (G) Passing, Percent Had Intercepted
- (H) Sacks per Pass Play
- (I) First Downs per Game
- (J) Third Down Efficiency
- (K) Fourth Down Efficiency
- (L) Punt Return Average
- (M) Kickoff Return Average
- (N) Gross Punting Average
- (O) Net Punting Average
- (P) Points per Game
- (Q) Field Goal Percentage

NFL / OPPONENT/DEFENSE RANK

 $\text{Tm} \quad \text{(A)} \quad \text{(B)} \quad \text{(C)} \quad \text{(D)} \quad \text{(E)} \quad \text{(F)} \quad \text{(G)} \quad \text{(H)} \quad \text{(I)} \quad \text{(J)} \quad \text{(K)} \quad \text{(L)} \quad \text{(M)} \quad \text{(N)} \quad \text{(O)} \quad \text{(P)} \quad \text{(Q)} \quad \text{(R)} \quad \text{(S)}$ BAL 30 29 14t 23 32 23 28 30 8t 27 20 22 4 3t 23t 13t 6 3 19 23t 1 23 BUF 1t. 2 3 1 4 1 5 2 25t 1 2 11 1 CIN 11 11 4 7 19 10 15 29 4t 3 1 29t 1 16 10 8 13t 6 12 CLE 9 20 17 18 13 20 20 16 7t 13 29t 31 16t 14 25 19 13t 9 5 6 8t 2t 9t 19 31 5t. 25t. 17 DEN 4 7 18 20 5 5 26 7 20 HOU 29 22 31 18 19 9 29 18 14t 18 3 17 22t 24t 32 26 11 5 6 6 21 19t 14 20 6 21 22 2 IND 6 6 10 18 25 13t 10t 31 2.2 8 JAC 14 13 8 5 16 17 3 19 10t 15 6t 14t 15 7 7 4 25t 3 KC 13 8 1 3 27 7 31 20 23 16 26 13 30 12 20t 25t 4 8 6 9 LV 22 21 10 22 30 22 31 15t 11t 13 32 13t 28 27 23t 5 18 17 LAC 20 23 14t 31 17 14 8 11 7t 21t 12 3t 24t 32 32 30 20t 22t 11 28 11 13 31 31 27 24t 30 10 22 32 1 7t 11 23 MIA 28 3.0 2. 16 NE 19 18 26 29 11 12 16 8 15t 28 29t 27 10 10 5 22 25t 27t 19 14 13 2 14 22 31 14t 17 NYJ 10 6 15 24 28 12 16 25t 13t 29 9 PIT 24 12 24 10 21 13 4 18 28 26 21t 11 13t 6 3t 15 4 22t 30 28t 29 19 12 24t 5 28 26 13 25t 13t 30 31 TEN 26 30 19 19 16t. 18 23 32 18 24 14t 24 ARI 17 2.7 5 15 23 27 8 30 30 28 25t 21 1.3 ATL 25 24 21 21 25 21 14 23 24t 25 18t 5 12 13 9 25t 20t 15 21 18 7 16t 25 CAR 18 9 25 12 12 9 30 19t 17 11 8 13t 10t 19 29 CHI 21 17 32 30 16 5 13 21 23 6t 21 9 27 28 11 19 20 28 10t 8t 2t 14t 4 11 15 4 27 DAT. 7 2.4 6 2 12t 4 3 12 10 15 DET 32 31 30 32 30 28 29 26 32 32 18t 19 11 20 18 32 3 16 2.0 15 22 2 1 23t 28 27 15 19 7 25t 12t 4 GB 5 22 3 8 24 5 LAR 16 16 7 8 20 22 12t 25 10t 27 21t 25 24t 2 1 18 6 27t 24 MIN 27 26 23 17 26 26 17 17 27 11t 17 16 2 9 17 12 2 12t 25 20t 24 NO 12 10 20 11 9 11 27 24 7t 7 6t 23 26 3 14 24t 10 NYG 15 19 28 2.7 8 15 32 10 10t 2 29t 29t 20 26 29 9t 13t 14 16 3 9 25 7 9 10t 21t 2t 3t 23 29 9t 1 PHI 3 1 3 31 1t 1 2 1 2 3 10 1 6 29t 2 24 24 1 7t 5 SF 1 6 7 31 7t 24t 27 SEA 31 32 29 2.8 28t 32 22 31 29 25 12 2.1 26 21 TB 8 5 12 14 14 6 7 6 4t 20 5 9t 29 17 23 5t 25t 8 18 WAS 23 25 16 16 24 25 28 15 15t 4 6t 8 31 19 21 29 22t 32

Opponent/Defense Rank

- (A) Total Yards per Game
- (B) Yards per Play
- (C) Rushing Yards per Game
- (D) Rushing Yards per Attempt
- (E) Passing Net Yards per Game
- (F) Passing Net Yards per Play
- (G) Passing, Percent Had Intercepted
- (H) Sacks per Pass Play
- (I) First Downs per Game
- (J) Third Down Efficiency
- (K) Fourth Down Efficiency
- (L) Punt Return Average
- (M) Kickoff Return Average
- (N) Gross Punting Average
- (O) Net Punting Average
- (P) Points per Game
- (Q) Field Goal Percentage
- Combined Offense/Defense Rank
- $\hbox{(R) Points per Game Differential}\\$
- (S) Net Yards per Game Differential

AFC / TOTAL OFFENSE

Rank	Team	Total	Rushing	Passing	Total	Rushing	Passing
1)	Buffalo	1650	462	1188	412.5	115.5	297.0
2t)	Cleveland	1539	749	790	384.8	187.3	197.5
2t)	Kansas City	1539	468	1071	384.8	117.0	267.8
4)	L.A. Chargers	1487	258	1229	371.8	64.5	307.3
5)	N.Y. Jets	1458	350	1108	364.5	87.5	277.0
6)	Miami	1444	277	1167	361.0	69.3	291.8
7)	Baltimore	1437	568	869	359.3	142.0	217.3
8)	Las Vegas	1425	452	973	356.3	113.0	243.3
9)	Cincinnati	1387	358	1029	346.8	89.5	257.3
10)	New England	1365	514	851	341.3	128.5	212.8
11)	Indianapolis	1359	351	1008	339.8	87.8	252.0
12)	Jacksonville	1346	441	905	336.5	110.3	226.3
13)	Denver	1343	438	905	335.8	109.5	226.3
14)	Houston	1208	380	828	302.0	95.0	207.0
15)	Tennessee	1150	409	741	287.5	102.3	185.3
16)	Pittsburgh	1115	389	726	278.8	97.3	181.5

AFC / TOTAL DEFENSE

Rank	Team	Total	Rushing	Passing	Total	Rushing	Passing
1)	Buffalo	938	335	603	234.5	83.8	150.8
2)	Denver	1139	456	683	284.8	114.0	170.8
3)	Indianapolis	1188	358	830	297.0	89.5	207.5
4)	Cleveland	1304	453	851	326.0	113.3	212.8
5)	N.Y. Jets	1306	435	871	326.5	108.8	217.8
6)	Cincinnati	1310	343	967	327.5	85.8	241.8
7)	Kansas City	1318	263	1055	329.5	65.8	263.8
8)	Jacksonville	1321	375	946	330.3	93.8	236.5
9)	New England	1387	543	844	346.8	135.8	211.0
10)	L.A. Chargers	1398	439	959	349.5	109.8	239.8
11)	Las Vegas	1428	413	1015	357.0	103.3	253.8
12)	Pittsburgh	1532	526	1006	383.0	131.5	251.5
13)	Tennessee	1569	473	1096	392.3	118.3	274.0
14)	Miami	1612	415	1197	403.0	103.8	299.3
15)	Houston	1649	688	961	412.3	172.0	240.3
16)	Baltimore	1700	439	1261	425.0	109.8	315.3

NFC / TOTAL OFFENSE

Rank	Team	Total	Rushing	Passing	Total	Rushing	Passing
1)	Detroit	1747	656	1091	436.8	164.0	272.8
2)	Philadelphia	1742	661	1081	435.5	165.3	270.3
3)	Green Bay	1510	580	930	377.5	145.0	232.5
4)	New Orleans	1457	446	1011	364.3	111.5	252.8
5)	Seattle	1444	459	985	361.0	114.8	246.3
6)	Arizona	1398	448	950	349.5	112.0	237.5
7)	Atlanta	1396	672	724	349.0	168.0	181.0
8)	Minnesota	1376	392	984	344.0	98.0	246.0
9)	N.Y. Giants	1328	770	558	332.0	192.5	139.5
10)	Washington	1323	402	921	330.8	100.5	230.3
11)	San Francisco	1298	541	757	324.5	135.3	189.3
12)	Tampa Bay	1268	261	1007	317.0	65.3	251.8
13)	Dallas	1251	416	835	312.8	104.0	208.8
14)	L.A. Rams	1176	274	902	294.0	68.5	225.5
15)	Chicago	1099	709	390	274.8	177.3	97.5
16)	Carolina	1049	385	664	262.3	96.3	166.0

NFC / TOTAL DEFENSE

Rank	Team	Total	Rushing	Passing	Total	Rushing	Passing
1)	San Francisco	938	293	645	234.5	73.3	161.3
2)	Philadelphia	1109	401	708	277.3	100.3	177.0
3)	Green Bay	1179	507	672	294.8	126.8	168.0
4)	Dallas	1234	550	684	308.5	137.5	171.0
5)	Tampa Bay	1284	427	857	321.0	106.8	214.3
6)	New Orleans	1313	499	814	328.3	124.8	203.5
7)	N.Y. Giants	1329	564	765	332.3	141.0	191.3
8)	L.A. Rams	1366	369	997	341.5	92.3	249.3
9)	Arizona	1371	348	1023	342.8	87.0	255.8
10)	Carolina	1384	536	848	346.0	134.0	212.0
11)	Chicago	1407	733	674	351.8	183.3	168.5
12)	Washington	1487	448	1039	371.8	112.0	259.8
13)	Atlanta	1545	505	1040	386.3	126.3	260.0
14)	Minnesota	1578	524	1054	394.5	131.0	263.5
15)	Seattle	1712	616	1096	428.0	154.0	274.0
16)	Detroit	1779	662	1117	444.8	165.5	279.3

NFL / TOTAL OFFENSE

D 1-	W	m - + - 1	December description	D	m - t - 1	December description	D
Rank	Team Detroit	1747	Rushing 656	Passing 1091	436.8	Rushing 164.0	272.8
,			661				
2)	Philadelphia	1742		1081	435.5	165.3	270.3
3)	Buffalo	1650	462	1188	412.5	115.5	297.0
4t)	Cleveland	1539	749	790	384.8	187.3	197.5
4t)	Kansas City	1539	468	1071	384.8	117.0	267.8
6)	Green Bay	1510	580	930	377.5	145.0	232.5
7)	L.A. Chargers	1487	258	1229	371.8	64.5	307.3
8)	N.Y. Jets	1458	350	1108	364.5	87.5	277.0
9)	New Orleans	1457	446	1011	364.3	111.5	252.8
10t)	Miami	1444	277	1167	361.0	69.3	291.8
10t)	Seattle	1444	459	985	361.0	114.8	246.3
12)	Baltimore	1437	568	869	359.3	142.0	217.3
13)	Las Vegas	1425	452	973	356.3	113.0	243.3
14)	Arizona	1398	448	950	349.5	112.0	237.5
15)	Atlanta	1396	672	724	349.0	168.0	181.0
16)	Cincinnati	1387	358	1029	346.8	89.5	257.3
17)	Minnesota	1376	392	984	344.0	98.0	246.0
18)	New England	1365	514	851	341.3	128.5	212.8
19)	Indianapolis	1359	351	1008	339.8	87.8	252.0
20)	Jacksonville	1346	441	905	336.5	110.3	226.3
21)	Denver	1343	438	905	335.8	109.5	226.3
22)	N.Y. Giants	1328	770	558	332.0	192.5	139.5
23)	Washington	1323	402	921	330.8	100.5	230.3
24)	San Francisco	1298	541	757	324.5	135.3	189.3
25)	Tampa Bay	1268	261	1007	317.0	65.3	251.8
26)	Dallas	1251	416	835	312.8	104.0	208.8
27)	Houston	1208	380	828	302.0	95.0	207.0
28)	L.A. Rams	1176	274	902	294.0	68.5	225.5
29)	Tennessee	1150	409	741	287.5	102.3	185.3
30)	Pittsburgh	1115	389	726	278.8	97.3	181.5
31)	Chicago	1099	709	390	274.8	177.3	97.5
32)	Carolina	1049	385	664	262.3	96.3	166.0
341	Calullia	1049	303	004	404.3	20.3	100.0

NFL / TOTAL DEFENSE

Rank	Team	Total	Rushing	Passing	Total	Rushing	Passing
1t)	Buffalo	938	335	603	234.5	83.8	150.8
1t)	San Francisco	938	293	645	234.5	73.3	161.3
3)	Philadelphia	1109	401	708	277.3	100.3	177.0
4)	Denver	1139	456	683	284.8	114.0	170.8
5)	Green Bay	1179	507	672	294.8	126.8	168.0
6)	Indianapolis	1188	358	830	297.0	89.5	207.5
7)	Dallas	1234	550	684	308.5	137.5	171.0
8)	Tampa Bay	1284	427	857	321.0	106.8	214.3
9)	Cleveland	1304	453	851	326.0	113.3	212.8
10)	N.Y. Jets	1306	435	871	326.5	108.8	217.8
11)	Cincinnati	1310	343	967	327.5	85.8	241.8
12)	New Orleans	1313	499	814	328.3	124.8	203.5
13)	Kansas City	1318	263	1055	329.5	65.8	263.8
14)	Jacksonville	1321	375	946	330.3	93.8	236.5
15)	N.Y. Giants	1329	564	765	332.3	141.0	191.3
16)	L.A. Rams	1366	369	997	341.5	92.3	249.3
17)	Arizona	1371	348	1023	342.8	87.0	255.8
18)	Carolina	1384	536	848	346.0	134.0	212.0
19)	New England	1387	543	844	346.8	135.8	211.0
20)	L.A. Chargers	1398	439	959	349.5	109.8	239.8
21)	Chicago	1407	733	674	351.8	183.3	168.5
22)	Las Vegas	1428	413	1015	357.0	103.3	253.8
23)	Washington	1487	448	1039	371.8	112.0	259.8
24)	Pittsburgh	1532	526	1006	383.0	131.5	251.5
25)	Atlanta	1545	505	1040	386.3	126.3	260.0
26)	Tennessee	1569	473	1096	392.3	118.3	274.0
27)	Minnesota	1578	524	1054	394.5	131.0	263.5
28)	Miami	1612	415	1197	403.0	103.8	299.3
29)	Houston	1649	688	961	412.3	172.0	240.3
30)	Baltimore	1700	439	1261	425.0	109.8	315.3
31)	Seattle	1712	616	1096	428.0	154.0	274.0
32)	Detroit	1779	662	1117	444.8	165.5	279.3

	-	TA	AYS	GIVEAWAYS				Net	
Rank	Team	Int	Fum	Total	Int	Fum	Total	D	iff
1)	Baltimore	7	3	10	4	1	5	=	+5
2)	Jacksonville	7	2	9	2	4	6	=	+3
3)	Buffalo	7	2	9	3	4	7	=	+2
4t)	Cincinnati	4	3	7	4	2	6	=	+1
4t)	Cleveland	2	2	4	2	1	3	=	+1
4t)	Houston	4	2	6	4	1	5	=	+1
4t)	L.A. Chargers	5	0	5	2	2	4	=	+1
4t)	Pittsburgh	7	1	8	5	2	7	=	+1
9t)	Denver	1	3	4	1	3	4	=	0
9t)	Kansas City	1	3	4	2	2	4	=	0
9t)	Miami	1	3	4	4	0	4	=	0
9t)	Tennessee	3	3	6	3	3	6	=	0
13t)	Las Vegas	2	1	3	4	1	5	=	-2
13t)	N.Y. Jets	6	1	7	5	4	9	=	-2
15)	New England	3	3	6	5	4	9	=	-3
16)	Indianapolis	1	2	3	5	4	9	=	-6
	Totals	61	34	95	55	38	93	=	+2

NFC / TAKEAWAYS, GIVEAWAYS

	,,	EAWA	YS	VAYS	N	et			
Rank	Team	Int F	um T	otal	Int	Fum	Total	D	iff
1)	Philadelphia	5	5	10	2	0	2	=	+8
2)	Arizona	2	4	6	2	0	2	=	+4
3)	Tampa Bay	6	3	9	1	5	6	=	+3
4)	Dallas	4	0	4	1	1	2	=	+2
5t)	Minnesota	3	3	6	4	1	5	=	+1
5t)	N.Y. Giants	0	6	6	3	2	5	=	+1
5t)	San Francisco	4	2	6	2	3	5	=	+1
8t)	Chicago	4	3	7	4	3	7	=	0
8t)	Seattle	2	4	6	3	3	6	=	0
10t)	Atlanta	4	3	7	4	4	8	=	-1
10t)	Detroit	1	2	3	3	1	4	=	-1
12t)	Carolina	3	1	4	3	3	6	=	-2
12t)	L.A. Rams	4	3	7	6	3	9	=	-2
14)	Green Bay	1	3	4	3	4	7	=	-3
15)	Washington	1	0	1	5	2	7	=	-6
16)	New Orleans	1	3	4	5	6	11	=	-7
	Totals	45	45	90	51	41	92	=	-2

					-				_
NFL ,	TAKEAWAYS, GIVEAWA	AYS							
		TAK	EAW/	YS	G:	IVEAV	VAYS	1	Tet
Rank	Team	Int F	um 🗅	otal	Int	Fum	Total	Ι	oiff
1)	Philadelphia	5	5	10	2	0	2	=	+8
2)	Baltimore	7	3	10	4	1	5	=	+5
3)	Arizona	2	4	6	2	0	2	=	+4
4t)	Jacksonville	7	2	9	2	4	6	=	+3
4t)	Tampa Bay	6	3	9	1	5	6	=	+3
6t)	Buffalo	7	2	9	3	4	7	=	+2
6t)	Dallas	4	0	4	1	1	2	=	+2
8t)	Cincinnati	4	3	7	4	2	6	=	+1
8t)	Cleveland	2	2	4	2	1	3	=	+1
8t)	Houston	4	2	6	4	1	5	=	+1
8t)	L.A. Chargers	5	0	5	2	2	4	=	+1
8t)	Pittsburgh	7	1	8	5	2	7	=	+1
8t)	Minnesota	3	3	6	4	1	5	=	+1
8t)	N.Y. Giants	0	6	6	3	2	5	=	+1
8t)	San Francisco	4	2	6	2	3	5	=	+1
16t)		1	3	4	1	3	4	=	0
16t)	_	1	3	4	2	2	4	=	0
16t)	Miami	1	3	4	4	0	4	=	0
16t)	Tennessee	3	3	6	3	3	6	=	0
	Chicago	4	3	7	4	3	7	=	0
16t)		2	4	6	3	3	6	=	0
	Atlanta	4	3	7	4	4	8	=	-1
	Detroit	1	2	3	3	1	4	=	-1
	Las Vegas	2	1	3	4	1	5	=	-2
24t)	N.Y. Jets	6	1	7	5	4	9	=	-2
	Carolina	3	1	4	3	3	6	=	-2
24t)		4	3	7	6	3	9	=	-2
	New England	3	3	6	5	4	9	=	-3
	Green Bay	1	3	4	3	4	7	=	-3
30t)		1	2	3	5	4	9	=	-6
	Washington	1	0	1	5	2	7	=	-6
32)	New Orleans	1	3	4	5	6	11	=	-7
	Totals	106	79	185	106	79	185	=	0

AFC / TEAM/OFFENSE INSIDE THE 20

Rank	Team	Poss	Pts	TD	TD%	FG	Score	Score%
1)	Tennessee	10	66	9	90.0	1	10	100.0
2)	Kansas City	19	109	14	73.7	4	18	94.7
3)	Baltimore	14	75	10	71.4	2	12	85.7
4t)	Miami	12	64	8	66.7	3	11	91.7
4t)	Pittsburgh	9	52	6	66.7	3	9	100.0
6)	Buffalo	14	72	9	64.3	3	12	85.7
7)	N.Y. Jets	11	48	7	63.6	0	7	63.6
8t)	Cleveland	16	79	9	56.3	6	15	93.8
8t)	Jacksonville	16	75	9	56.3	4	13	81.3
8t)	L.A. Chargers	16	75	9	56.3	4	13	81.3
11)	Houston	9	44	5	55.6	3	8	88.9
12)	New England	11	50	6	54.5	3	9	81.8
13)	Cincinnati	13	59	7	53.8	3	10	76.9
14)	Indianapolis	13	51	6	46.2	3	9	69.2
15)	Las Vegas	18	81	8	44.4	9	17	94.4
16)	Denver	10	35	3	30.0	5	8	80.0

AFC / OPPONENTS/DEFENSE INSIDE THE 20

Rank	Team	Poss	Pts	TD	TD%	FG	Score	Score%
1)	Denver	9	36	3	33.3	5	8	88.9
2)	Cincinnati	9	36	4	44.4	3	7	77.8
3)	Houston	15	67	7	46.7	6	13	86.7
4)	Tennessee	17	77	9	52.9	5	14	82.4
5)	L.A. Chargers	15	77	8	53.3	7	15	100.0
6)	Jacksonville	13	53	7	53.8	2	9	69.2
7)	Pittsburgh	15	71	9	60.0	3	12	80.0
8)	Miami	11	55	7	63.6	2	9	81.8
9)	Cleveland	14	75	9	64.3	4	13	92.9
10t)	N.Y. Jets	13	71	9	69.2	3	12	92.3
10t)	New England	13	72	9	69.2	3	12	92.3
12)	Buffalo	10	52	7	70.0	1	8	80.0
13)	Baltimore	14	74	10	71.4	2	12	85.7
14)	Las Vegas	13	75	10	76.9	1	11	84.6
15t)	Indianapolis	10	59	8	80.0	1	9	90.0
15t)	Kansas City	15	90	12	80.0	2	14	93.3

NFC / TEAM/OFFENSE INSIDE THE 20

Rank	Team	Poss	Pts	TD	TD%	FG	Score	Score%
1)	Detroit	17	108	15	88.2	1	16	94.1
2)	New Orleans	12	67	9	75.0	1	10	83.3
3)	Tampa Bay	9	44	6	66.7	1	7	77.8
4)	Philadelphia	17	84	11	64.7	3	14	82.4
5)	Washington	11	49	7	63.6	1	8	72.7
6)	Green Bay	15	72	9	60.0	3	12	80.0
7)	Arizona	14	70	8	57.1	4	12	85.7
8)	Atlanta	16	78	9	56.3	5	14	87.5
9)	Dallas	9	46	5	55.6	4	9	100.0
10t)	Chicago	10	45	5	50.0	4	9	90.0
10t)	N.Y. Giants	8	34	4	50.0	2	6	75.0
12)	Minnesota	15	63	7	46.7	5	12	80.0
13)	L.A. Rams	13	57	6	46.2	5	11	84.6
14)	Carolina	9	42	4	44.4	5	9	100.0
15)	Seattle	12	50	5	41.7	5	10	83.3
16)	San Francisco	10	40	4	40.0	4	8	80.0

NFC / OPPONENTS/DEFENSE INSIDE THE 20

Rank	Team	Poss	Pts	TD	TD%	FG	Score	Score%
1)	N.Y. Giants	14	62	5	35.7	9	14	100.0
2)	New Orleans	11	42	4	36.4	5	9	81.8
3)	Carolina	16	63	6	37.5	7	13	81.3
4t)	Dallas	7	28	3	42.9	2	5	71.4
4t)	San Francisco	7	27	3	42.9	3	6	85.7
6)	L.A. Rams	9	40	4	44.4	4	8	88.9
7t)	Chicago	14	61	7	50.0	4	11	78.6
7t)	Green Bay	8	36	4	50.0	3	7	87.5
7t)	Washington	18	76	9	50.0	5	14	77.8
10)	Seattle	17	78	9	52.9	5	14	82.4
11)	Philadelphia	14	55	8	57.1	0	8	57.1
12)	Atlanta	16	85	10	62.5	5	15	93.8
13)	Arizona	14	77	10	71.4	3	13	92.9
14t)	Minnesota	11	57	8	72.7	0	8	72.7
14t)	Tampa Bay	11	62	8	72.7	2	10	90.9
16)	Detroit	15	95	13	86.7	2	15	100.0

NFL / TEAM/OFFENSE INSIDE THE 20

Rank	Team	Poss	Pts	TD	TD%	FG	Score	Score%
1)	Tennessee	10	66	9	90.0	1	10	100.0
2)	Detroit	17	108	15	88.2	1	16	94.1
3)	New Orleans	12	67	9	75.0	1	10	83.3
4)	Kansas City	19	109	14	73.7	4	18	94.7
5)	Baltimore	14	75	10	71.4	2	12	85.7
6t)	Miami	12	64	8	66.7	3	11	91.7
6t)	Pittsburgh	9	52	6	66.7	3	9	100.0
6t)	Tampa Bay	9	44	6	66.7	1	7	77.8
9)	Philadelphia	17	84	11	64.7	3	14	82.4
10)	Buffalo	14	72	9	64.3	3	12	85.7
11t)	N.Y. Jets	11	48	7	63.6	0	7	63.6
11t)	Washington	11	49	7	63.6	1	8	72.7
13)	Green Bay	15	72	9	60.0	3	12	80.0
14)	Arizona	14	70	8	57.1	4	12	85.7
15t)	Atlanta	16	78	9	56.3	5	14	87.5
15t)	Cleveland	16	79	9	56.3	6	15	93.8
15t)	Jacksonville	16	75	9	56.3	4	13	81.3
15t)	L.A. Chargers	16	75	9	56.3	4	13	81.3
19t)	Dallas	9	46	5	55.6	4	9	100.0
19t)	Houston	9	44	5	55.6	3	8	88.9
21)	New England	11	50	6	54.5	3	9	81.8
22)	Cincinnati	13	59	7	53.8	3	10	76.9
23t)	Chicago	10	45	5	50.0	4	9	90.0
23t)	N.Y. Giants	8	34	4	50.0	2	6	75.0
25)	Minnesota	15	63	7	46.7	5	12	80.0
26t)	Indianapolis	13	51	6	46.2	3	9	69.2
26t)	L.A. Rams	13	57	6	46.2	5	11	84.6
28t)	Carolina	9	42	4	44.4	5	9	100.0
28t)	Las Vegas	18	81	8	44.4	9	17	94.4
30)	Seattle	12	50	5	41.7	5	10	83.3
31)	San Francisco	10	40	4	40.0	4	8	80.0
32)	Denver	10	35	3	30.0	5	8	80.0

NFL / OPPONENTS/DEFENSE INSIDE THE 20

Rank	Team	Poss	Pts	TD	TD%	FG	Score	Score%
1)	Denver	9	36	3	33.3	5	8	88.9
2)	N.Y. Giants	14	62	5	35.7	9	14	100.0
3)	New Orleans	11	42	4	36.4	5	9	81.8
4)	Carolina	16	63	6	37.5	7	13	81.3
5t)	Dallas	7	28	3	42.9	2	5	71.4
5t)	San Francisco	7	27	3	42.9	3	6	85.7
7t)	Cincinnati	9	36	4	44.4	3	7	77.8
7t)	L.A. Rams	9	40	4	44.4	4	8	88.9
9)	Houston	15	67	7	46.7	6	13	86.7
10t)	Chicago	14	61	7	50.0	4	11	78.6
10t)	Green Bay	8	36	4	50.0	3	7	87.5
	Washington	18	76	9	50.0	5	14	77.8
13t)	Seattle	17	78	9	52.9	5	14	82.4
13t)	Tennessee	17	77	9	52.9	5	14	82.4
15)	L.A. Chargers	15	77	8	53.3	7	15	100.0
16)	Jacksonville	13	53	7	53.8	2	9	69.2
17)	Philadelphia	14	55	8	57.1	0	8	57.1
18)	Pittsburgh	15	71	9	60.0	3	12	80.0
19)	Atlanta	16	85	10	62.5	5	15	93.8
20)	Miami	11	55	7	63.6	2	9	81.8
21)	Cleveland	14	75	9	64.3	4	13	92.9
22t)	N.Y. Jets	13	71	9	69.2	3	12	92.3
22t)	New England	13	72	9	69.2	3	12	92.3
24)	Buffalo	10	52	7	70.0	1	8	80.0
25t)	Arizona	14	77	10	71.4	3	13	92.9
25t)	Baltimore	14	74	10	71.4	2	12	85.7
27t)	Minnesota	11	57	8	72.7	0	8	72.7
27t)		11	62	8	72.7	2	10	90.9
29)	Las Vegas	13	75	10	76.9	1	11	84.6
30t)	Indianapolis	10	59	8	80.0	1	9	90.0
	_	15	90	12	80.0	2	14	93.3
32)	Detroit	15	95	13	86.7	2	15	100.0

AFC / OFFENSE/TEAMS: FIRST DOWNS, THIRD DOWNS, FOURTH DOWNS

		FIRST DOWNS			THI	RD DO	WNS	FOURTH DOWNS			
Rank	Team	Total	Rush	Pass	Pen	Made	Att	Pct	Made	Att	Pct
1)	Buffalo	99	29	63	7	29	52	55.8	5	7	71.4
2)	Cleveland	96	46	43	7	27	60	45.0	6	9	66.7
3)	Kansas City	95	23	62	10	24	47	51.1	2	4	50.0
4t)	Cincinnati	87	18	58	11	29	62	46.8	2	6	33.3
4t)	Las Vegas	87	26	56	5	19	48	39.6	4	5	80.0
6)	Jacksonville	83	23	52	8	19	49	38.8	4	8	50.0
7t)	Indianapolis	82	22	55	5	21	53	39.6	1	6	16.7
7t)	N.Y. Jets	82	15	59	8	23	62	37.1	5	9	55.6
9)	Miami	80	15	56	9	18	43	41.9	3	4	75.0
10t)	Baltimore	77	31	39	7	19	47	40.4	2	5	40.0
10t)	L.A. Chargers	77	17	55	5	24	59	40.7	5	9	55.6
12)	New England	74	33	38	3	18	46	39.1	1	3	33.3
13t)	Pittsburgh	69	25	40	4	19	51	37.3	1	1	100.0
13t)	Tennessee	69	19	41	9	17	45	37.8	1	2	50.0
15)	Houston	68	19	38	11	14	52	26.9	2	6	33.3
16)	Denver	66	20	39	7	20	57	35.1	2	4	50.0
	Totals	1291	381	794	116	340	833	40.8	46	88	52.3

AFC / DEFENSE/OPPONENTS: FIRST DOWNS, THIRD DOWNS, FOURTH DOWNS

		F	FIRST DOWNS			THI	THIRD DOWNS			FOURTH DOWNS		
Rank	Team	Total	Rush	Pass	Pen	Made	Att	Pct	Made	Att	Pct	
1)	Buffalo	68	25	35	8	19	46	41.3	4	6	66.7	
2)	Cincinnati	71	18	45	8	16	53	30.2	1	5	20.0	
3)	Denver	72	27	35	10	16	48	33.3	1	4	25.0	
4t)	Cleveland	74	28	39	7	16	44	36.4	1	1	100.0	
4t)	L.A. Chargers	74	13	55	6	21	50	42.0	3	7	42.9	
6)	Jacksonville	76	26	43	7	18	48	37.5	3	9	33.3	
7t)	Las Vegas	77	27	45	5	17	48	35.4	4	9	44.4	
7t)	New England	77	26	47	4	25	54	46.3	2	2	100.0	
9)	Indianapolis	80	22	47	11	19	52	36.5	3	5	60.0	
10)	N.Y. Jets	82	29	46	7	26	51	51.0	1	2	50.0	
11)	Kansas City	85	18	62	5	20	53	37.7	8	11	72.7	
12t)	Miami	87	24	55	8	26	52	50.0	3	8	37.5	
12t)	Tennessee	87	27	51	9	15	48	31.3	6	7	85.7	
14)	Pittsburgh	91	28	56	7	29	64	45.3	5	8	62.5	
15)	Houston	92	33	51	8	23	57	40.4	2	4	50.0	
16)	Baltimore	95	25	66	4	15	45	33.3	7	9	77.8	
	Totals	1288	396	778	114	321	813	39.5	54	97	55.7	

NFC / OFFENSE/TEAMS: FIRST DOWNS, THIRD DOWNS, FOURTH DOWNS

		F	FIRST DOWNS			THI	RD DO	WNS	FOU	FOURTH DOWNS		
Rank	Team	Total	Rush	Pass	Pen	Made	Att	Pct	Made	Att	Pct	
1)	Philadelphia	98	40	49	9	26	60	43.3	7	11	63.6	
2)	Minnesota	92	22	59	11	15	48	31.3	3	4	75.0	
3)	Detroit	90	26	57	7	20	53	37.7	8	12	66.7	
4)	Arizona	89	33	50	6	18	58	31.0	10	16	62.5	
5)	Atlanta	86	36	38	12	15	39	38.5	1	2	50.0	
6)	Green Bay	85	34	46	5	20	47	42.6	1	3	33.3	
7)	Washington	84	24	52	8	25	57	43.9	1	6	16.7	
8)	Seattle	83	26	48	9	26	47	55.3	2	4	50.0	
9)	N.Y. Giants	80	43	28	9	17	53	32.1	2	3	66.7	
10)	L.A. Rams	79	17	56	6	20	46	43.5	4	6	66.7	
11)	Tampa Bay	77	13	55	9	18	52	34.6	1	2	50.0	
12)	New Orleans	74	23	46	5	17	49	34.7	1	2	50.0	
13)	Dallas	69	22	40	7	16	53	30.2	4	7	57.1	
14)	San Francisco	68	29	31	8	20	54	37.0	2	6	33.3	
15)	Chicago	59	34	17	8	17	50	34.0	0	1	0.0	
16)	Carolina	56	22	27	7	12	47	25.5	2	5	40.0	
	Totals	1269	444	699	126	302	813	37.1	49	90	54.4	

NFC / DEFENSE/OPPONENTS: FIRST DOWNS, THIRD DOWNS, FOURTH DOWNS

		FIRST DOWNS				THI	RD DO	WNS	FOURTH DOWNS		
Rank	Team	Total	Rush	Pass	Pen	Made	Att	Pct	Made	Att	Pct
1)	San Francisco	64	17	38	9	18	55	32.7	2	2	100.0
2)	Green Bay	66	27	35	4	10	42	23.8	2	3	66.7
3)	Tampa Bay	71	21	45	5	25	60	41.7	2	7	28.6
4)	New Orleans	74	24	36	14	19	58	32.8	1	3	33.3
5t)	Dallas	76	28	40	8	19	57	33.3	1	4	25.0
5t)	L.A. Rams	76	23	50	3	23	50	46.0	5	8	62.5
5t)	N.Y. Giants	76	25	38	13	15	51	29.4	2	2	100.0
5t)	Philadelphia	76	20	48	8	21	50	42.0	1	4	25.0
9)	Washington	77	16	50	11	17	55	30.9	2	6	33.3
10)	Arizona	79	19	54	6	16	37	43.2	2	4	50.0
11)	Carolina	80	31	39	10	25	64	39.1	2	5	40.0
12)	Chicago	81	44	29	8	22	52	42.3	1	3	33.3
13)	Atlanta	87	32	52	3	24	54	44.4	4	7	57.1
14)	Minnesota	88	32	51	5	17	48	35.4	5	9	55.6
15)	Seattle	96	30	53	13	22	47	46.8	5	7	71.4
16)	Detroit	105	40	57	8	28	53	52.8	4	7	57.1
	Totals	1272	429	715	128	321	833	38.5	41	81	50.6

NFL / OFFENSE/TEAMS: FIRST DOWNS, THIRD DOWNS, FOURTH DOWNS

		FIRST DOWNS				TH	IRD DO	WNS	FOURTH DOWNS			
Rank	Team	Total	Rush	Pass	Pen	Made	Att	Pct	Made	Att	Pct	
1)	Buffalo	99	29	63	7	29	52	55.8	5	7	71.4	
2)	Philadelphia	98	40	49	9	26	60	43.3	7	11	63.6	
3)	Cleveland	96	46	43	7	27	60	45.0	6	9	66.7	
4)	Kansas City	95	23	62	10	24	47	51.1	2	4	50.0	
5)	Minnesota	92	22	59	11	15	48	31.3	3	4	75.0	
6)	Detroit	90	26	57	7	20	53	37.7	8	12	66.7	
7)	Arizona	89	33	50	6	18	58	31.0	10	16	62.5	
8t)	Cincinnati	87	18	58	11	29	62	46.8	2	6	33.3	
8t)	Las Vegas	87	26	56	5	19	48	39.6	4	5	80.0	
10)	Atlanta	86	36	38	12	15	39	38.5	1	2	50.0	
11)	Green Bay	85	34	46	5	20	47	42.6	1	3	33.3	
12)	Washington	84	24	52	8	25	57	43.9	1	6	16.7	
13t)	Jacksonville	83	23	52	8	19	49	38.8	4	8	50.0	
13t)	Seattle	83	26	48	9	26	47	55.3	2	4	50.0	
15t)	Indianapolis	82	22	55	5	21	53	39.6	1	6	16.7	
15t)	N.Y. Jets	82	15	59	8	23	62	37.1	5	9	55.6	
17t)	Miami	80	15	56	9	18	43	41.9	3	4	75.0	
17t)	N.Y. Giants	80	43	28	9	17	53	32.1	2	3	66.7	
19)	L.A. Rams	79	17	56	6	20	46	43.5	4	6	66.7	
20t)	Baltimore	77	31	39	7	19	47	40.4	2	5	40.0	
20t)	L.A. Chargers	77	17	55	5	24	59	40.7	5	9	55.6	
20t)	Tampa Bay	77	13	55	9	18	52	34.6	1	2	50.0	
23t)	New England	74	33	38	3	18	46	39.1	1	3	33.3	
23t)	New Orleans	74	23	46	5	17	49	34.7	1	2	50.0	
25t)	Pittsburgh	69	25	40	4	19	51	37.3	1	1	100.0	
25t)	Tennessee	69	19	41	9	17	45	37.8	1	2	50.0	
25t)	Dallas	69	22	40	7	16	53	30.2	4	7	57.1	
28t)	Houston	68	19	38	11	14	52	26.9	2	6	33.3	
28t)	San Francisco	68	29	31	8	20	54	37.0	2	6	33.3	
30)	Denver	66	20	39	7	20	57	35.1	2	4	50.0	
31)	Chicago	59	34	17	8	17	50	34.0	0	1	0.0	
32)	Carolina	56	22	27	7	12	47	25.5	2	5	40.0	
	Totals	2560	825	1493	242	642	1646	39.0	95	178	53.4	

NFL / DEFENSE/OPPONENTS: FIRST DOWNS, THIRD DOWNS, FOURTH DOWNS

		F	IRST 1	DOWNS		TH	IRD DO	WNS	FOU	FOURTH DOWNS		
Rank	Team	Total	Rush	Pass	Pen	Made	Att	Pct	Made	Att	Pct	
1)	San Francisco	64	17	38	9	18	55	32.7	2	2	100.0	
2)	Green Bay	66	27	35	4	10	42	23.8	2	3	66.7	
3)	Buffalo	68	25	35	8	19	46	41.3	4	6	66.7	
4t)	Cincinnati	71	18	45	8	16	53	30.2	1	5	20.0	
4t)	Tampa Bay	71	21	45	5	25	60	41.7	2	7	28.6	
6)	Denver	72	27	35	10	16	48	33.3	1	4	25.0	
7t)	Cleveland	74	28	39	7	16	44	36.4	1	1	100.0	
7t)	L.A. Chargers	74	13	55	6	21	50	42.0	3	7	42.9	
7t)	New Orleans	74	24	36	14	19	58	32.8	1	3	33.3	
10t)	Jacksonville	76	26	43	7	18	48	37.5	3	9	33.3	
10t)	Dallas	76	28	40	8	19	57	33.3	1	4	25.0	
,	L.A. Rams	76	23	50	3	23	50	46.0	5	8	62.5	
10t)	N.Y. Giants	76	25	38	13	15	51	29.4	2	2	100.0	
10t)	Philadelphia	76	20	48	8	21	50	42.0	1	4	25.0	
15t)	Las Vegas	77	27	45	5	17	48	35.4	4	9	44.4	
15t)	New England	77	26	47	4	25	54	46.3	2	2	100.0	
15t)	Washington	77	16	50	11	17	55	30.9	2	6	33.3	
18)	Arizona	79	19	54	6	16	37	43.2	2	4	50.0	
19t)	Indianapolis	80	22	47	11	19	52	36.5	3	5	60.0	
19t)	Carolina	80	31	39	10	25	64	39.1	2	5	40.0	
21)	Chicago	81	44	29	8	22	52	42.3	1	3	33.3	
22)	N.Y. Jets	82	29	46	7	26	51	51.0	1	2	50.0	
23)	Kansas City	85	18	62	5	20	53	37.7	8	11	72.7	
24t)	Miami	87	24	55	8	26	52	50.0	3	8	37.5	
24t)	Tennessee	87	27	51	9	15	48	31.3	6	7	85.7	
24t)	Atlanta	87	32	52	3	24	54	44.4	4	7	57.1	
27)	Minnesota	88	32	51	5	17	48	35.4	5	9	55.6	
28)	Pittsburgh	91	28	56	7	29	64	45.3	5	8	62.5	
29)	Houston	92	33	51	8	23	57	40.4	2	4	50.0	
30)	Baltimore	95	25	66	4	15	45	33.3	7	9	77.8	
31)	Seattle	96	30	53	13	22	47	46.8	5	7	71.4	
32)	Detroit	105	40	57	8	28	53	52.8	4	7	57.1	
	Totals	2560	825	1493	242	642	1646	39.0	95	178	53.4	

AFC / FIRST-DOWN PLAYS BY TEAMS

Rank	Team	Yds/Play	Plays	Yards
1)	Miami	6.72	104	699
2)	Houston	6.71	104	698
3)	Baltimore	6.36	102	649
4)	Las Vegas	6.08	118	717
5)	Jacksonville	5.73	112	642
6)	Buffalo	5.72	124	709
7)	Cleveland	5.63	123	692
8)	Tennessee	5.49	102	560
9)	Kansas City	5.47	118	645
10)	Pittsburgh	5.32	107	569
11)	Indianapolis	5.28	119	628
12)	New England	5.19	107	555
13)	L.A. Chargers	4.75	108	513
14)	Denver	4.45	105	467
15)	Cincinnati	3.99	123	491
16)	N.Y. Jets	3.81	120	457
	TOTAL	5.40	1796	9691

AFC / FIRST-DOWN PLAYS BY OPPONENTS

Rank	Team	Yds/Play	Plays	Yards
1)	Buffalo	4.22	98	414
2)	Jacksonville	4.48	110	493
3)	Pittsburgh	4.50	125	562
4)	Kansas City	4.80	114	547
5)	Cincinnati	5.32	111	591
6)	Indianapolis	5.39	111	598
7)	Miami	5.53	112	619
8)	Cleveland	5.57	104	579
9)	New England	5.62	109	613
10)	Las Vegas	5.63	106	597
11)	Houston	5.66	128	725
12)	N.Y. Jets	5.82	113	658
13)	Baltimore	5.86	127	744
14)	Denver	5.93	105	623
15)	Tennessee	6.52	113	737
16)	L.A. Chargers	7.10	105	745
	TOTAL	5.50	1791	9845

NFC / FIRST-DOWN PLAYS BY TEAMS

Rank	Team	Yds/Play	Plays	Yards
1)	Minnesota	6.52	122	796
2)	Philadelphia	6.52	124	808
3)	San Francisco	6.37	103	656
4)	New Orleans	6.34	112	710
5)	Detroit	6.29	117	736
6)	Atlanta	6.17	114	703
7)	Seattle	5.96	102	608
8)	Dallas	5.90	105	619
9)	Carolina	5.73	92	527
10)	Chicago	5.71	95	542
11)	N.Y. Giants	5.55	114	633
12)	Tampa Bay	5.28	111	586
13)	Green Bay	5.24	122	639
14)	L.A. Rams	5.07	111	563
15)	Arizona	4.84	120	581
16)	Washington	4.77	124	592
	TOTAL	5.76	1788	10299

NFC / FIRST-DOWN PLAYS BY OPPONENTS

Rank	Team	Yds/Play	Plays	Yards
1)	San Francisco	3.75	102	383
2)	Philadelphia	4.65	109	507
3)	Tampa Bay	4.65	110	512
4)	Dallas	4.87	115	560
5)	Carolina	4.97	117	581
6)	New Orleans	5.04	115	580
7)	L.A. Rams	5.07	105	532
8)	Arizona	5.22	105	548
9)	Minnesota	5.58	119	664
10)	Chicago	5.82	113	658
11)	Detroit	6.05	128	774
12)	Green Bay	6.06	100	606
13)	Seattle	6.26	117	733
14)	Atlanta	6.69	116	776
15)	N.Y. Giants	7.71	110	848
16)	Washington	7.88	112	883
	TOTAL	5.66	1793	10145

NFL / FIRST-DOWN PLAYS BY TEAMS

Rank	Team	Yds/Play	Plays	Yards
1)	Miami	6.72	104	699
2)	Houston	6.71	104	698
3)	Minnesota	6.52	122	796
4)	Philadelphia	6.52	124	808
5)	San Francisco	6.37	103	656
6)	Baltimore	6.36	102	649
7)	New Orleans	6.34	112	710
8)	Detroit	6.29	117	736
9)	Atlanta	6.17	114	703
10)	Las Vegas	6.08	118	717
11)	Seattle	5.96	102	608
12)	Dallas	5.90	105	619
13)	Jacksonville	5.73	112	642
14)	Carolina	5.73	92	527
15)	Buffalo	5.72	124	709
16)	Chicago	5.71	95	542
17)	Cleveland	5.63	123	692
18)	N.Y. Giants	5.55	114	633
19)	Tennessee	5.49	102	560
20)	Kansas City	5.47	118	645
21)	Pittsburgh	5.32	107	569
22)	Tampa Bay	5.28	111	586
23)	Indianapolis	5.28	119	628
24)	Green Bay	5.24	122	639
25)	New England	5.19	107	555
26)	L.A. Rams	5.07	111	563
27)	Arizona	4.84	120	581
28)	Washington	4.77	124	592
29)	L.A. Chargers	4.75	108	513
30)	Denver	4.45	105	467
31)	Cincinnati	3.99	123	491
32)	N.Y. Jets	3.81	120	457
	TOTAL	5.58	3584	19990

NFL / FIRST-DOWN PLAYS BY OPPONENTS

Rank	Team	Yds/Play	Plays	Yards
1)	San Francisco	3.75	102	383
2)	Buffalo	4.22	98	414
3)	Jacksonville	4.48	110	493
4)	Pittsburgh	4.50	125	562
5)	Philadelphia	4.65	109	507
6)	Tampa Bay	4.65	110	512
7)	Kansas City	4.80	114	547
8)	Dallas	4.87	115	560
9)	Carolina	4.97	117	581
10)	New Orleans	5.04	115	580
11)	L.A. Rams	5.07	105	532
12)	Arizona	5.22	105	548
	Cincinnati	5.32	111	591
	Indianapolis	5.39	111	598
- /	Miami	5.53	112	619
16)	Cleveland	5.57	104	579
17)	Minnesota	5.58	119	664
18)	New England	5.62	109	613
19)	Las Vegas	5.63	106	597
20)	Houston	5.66	128	725
21t)	N.Y. Jets	5.82	113	658
21t)	Chicago	5.82	113	658
23)	Baltimore	5.86	127	744
24)	Denver	5.93	105	623
25)	Detroit	6.05	128	774
26)	Green Bay	6.06	100	606
27)	Seattle	6.26	117	733
28)	Tennessee	6.52	113	737
29)	Atlanta	6.69	116	776
30)	L.A. Chargers	7.10	105	745
31)	N.Y. Giants	7.71	110	848
32)	Washington	7.88	112	883
	TOTAL	5.58	3584	19990

AFC / KICKOFFS (Receiving Team)

Rank	Team	TotKO	AdjKO	TB TB%	EZ EZ%	OB	I20	Avg.Start
1)	Baltimore	20	19	15 78.9	17 85.0	0	1	29.2
2)	Houston	22	22	18 81.8	18 81.8	2	0	26.5
3)	Indianapolis	19	19	14 73.7	15 78.9	0	0	26.4
4)	Buffalo	14	14	11 78.6	11 78.6	0	0	25.9
5)	New England	21	21	11 52.4	16 76.2	0	1	25.4
6)	Kansas City	20	19	8 42.1	14 70.0	1	3	25.4
7)	L.A. Chargers	24	23	14 60.9	17 70.8	1	3	25.3
8)	Las Vegas	17	17	14 82.4	15 88.2	0	0	25.1
9)	Cincinnati	18	18	18100.0	18100.0	0	0	25.0
9t)	Jacksonville	15	15	12 80.0	13 86.7	0	0	25.0
11)	N.Y. Jets	21	21	13 61.9	16 76.2	1	3	24.9
12)	Tennessee	22	21	12 57.1	14 63.6	0	1	24.8
13)	Cleveland	21	19	11 57.9	16 76.2	2	2	24.5
13t)	Pittsburgh	20	19	17 89.5	18 90.0	0	1	24.5
15)	Miami	19	19	11 57.9	13 68.4	0	2	24.3
16)	Denver	19	18	13 72.2	15 78.9	0	3	23.0
	Totals	312	304	212 69.7	246 80.9	7	20	25.3

AFC / KICKOFFS (Kicking Team)

Rank	Team	TotKO	AdjKO	TB	TB%	EZ	EZ%	ОВ	I20	Avg.Start
1)	Houston	19	18	11	61.1	13	68.4	0	4	22.7
2)	Denver	17	17	9	52.9	13	76.5	0	2	23.9
3)	Tennessee	16	16	13	81.3	15	93.8	0	1	24.3
4)	Buffalo	23	23	11	47.8	14	60.9	1	4	24.3
5)	Cincinnati	23	22	19	86.4	21	91.3	0	1	24.4
6)	New England	17	17	11	64.7	12	70.6	0	2	24.7
7)	Pittsburgh	17	16	9	56.3	12	70.6	2	3	24.8
8)	Jacksonville	23	23	13	56.5	16	69.6	0	1	24.8
9)	Baltimore	24	24	17	70.8	20	83.3	0	1	24.8
10)	Las Vegas	24	22	17	77.3	17	70.8	1	1	24.9
11)	Cleveland	23	23	17	73.9	18	78.3	0	2	25.0
12)	L.A. Chargers	19	18	17	94.4	17	89.5	0	0	25.2
13)	N.Y. Jets	18	16	13	81.3	15	83.3	0	0	25.6
14)	Indianapolis	16	16	5	31.3	9	56.3	2	2	26.4
15)	Kansas City	26	25	18	72.0	20	76.9	0	0	28.0
16)	Miami	22	22	19	86.4	21	95.5	0	0	28.4
	Totals	327	318	219	68.9	253	79.6	6	24	25.2

Note: Average team drive start DOES NOT include onside kicks or kickoffs at the end of a half unless either kickoff is returned for a touchdown. All other kickoffs (returned kickoffs, fair catches, touchback and kickoffs out of bounds) are included. Kickoffs resulting in the kicking team retaining possession are not included.

NFC / KICKOFFS (Receiving Team)

Rank	Team	TotKO A	AdjKO	TB	TB%	EZ	EZ%	ОВ	I20	Avg.Start
1)	Atlanta	24	24	22	91.7	22	91.7	1	0	26.2
2)	Detroit	27	26	18	69.2	23	85.2	0	2	26.0
3)	Carolina	22	20	10	50.0	13	59.1	0	1	25.8
4)	Seattle	23	22	13	59.1	16	69.6	1	3	25.3
5)	Arizona	22	21	15	71.4	16	72.7	0	2	25.2
6)	Tampa Bay	16	14	11	78.6	13	81.3	0	0	25.1
7)	Minnesota	16	16	6	37.5	12	75.0	0	2	25.1
8)	Washington	25	25	15	60.0	18	72.0	0	4	24.6
9)	Green Bay	19	18	13	72.2	14	73.7	0	2	24.6
10)	New Orleans	24	24	17	70.8	22	91.7	0	2	24.3
11)	L.A. Rams	21	19	10	52.6	13	61.9	1	2	23.8
12)	Dallas	19	19	14	73.7	17	89.5	0	3	23.7
13)	N.Y. Giants	21	21	17	81.0	211	L00.0	0	3	23.6
14)	Chicago	19	19	7	36.8	13	68.4	0	4	22.8
15)	Philadelphia	14	12	4	33.3	5	35.7	0	4	22.8
16)	San Francisco	13	13	8	61.5	11	84.6	0	3	21.7
	Totals	325	313	200	63.9	249	79.6	3	37	24.6

NFC / KICKOFFS (Kicking Team)

Rank	Team	TotKO	AdjKO	TB	TB%	ΕZ	EZ%	OB	I20	Avg.Start
1)	Minnesota	20	20	12	60.0	16	80.0	0	4	22.5
2)	Chicago	17	17	12	70.6	171	00.0	0	3	22.6
3)	San Francisco	18	18	9	50.0	11	61.1	0	4	23.0
4)	Seattle	21	21	15	71.4	18	85.7	0	2	23.7
5)	Green Bay	16	16	5	31.3	11	68.8	0	2	24.1
6)	Carolina	19	18	11	61.1	15	78.9	1	3	24.2
7)	Detroit	25	23	8	34.8	12	48.0	1	6	24.3
8)	Arizona	18	16	10	62.5	13	72.2	0	1	24.4
9)	Atlanta	23	23	18	78.3	19	82.6	0	1	24.5
10)	Dallas	19	19	18	94.7	191	.00.0	0	1	24.6
11)	Tampa Bay	21	20	10	50.0	18	85.7	1	3	25.3
12)	Philadelphia	22	22	16	72.7	18	81.8	0	0	25.3
13)	N.Y. Giants	20	19	12	63.2	14	70.0	0	2	25.6
14)	New Orleans	17	15	10	66.7	13	76.5	0	1	26.6
15)	L.A. Rams	18	18	15	83.3	15	83.3	1	0	26.7
16)	Washington	16	14	12	85.7	13	81.3	0	0	28.5
	Totals	310	299	193	64.5	242	80.9	4	33	24.7

Note: Average team drive start DOES NOT include onside kicks or kickoffs at the end of a half unless either kickoff is returned for a touchdown. All other kickoffs (returned kickoffs, fair catches, touchback and kickoffs out of bounds) are included. Kickoffs resulting in the kicking team retaining possession are not included.

NFL / KICKOFFS (Receiving Team)

Rank	Team	TotKO	AdjKO	тв	TB%	EZ	EZ%	ОВ	120	Avg.Start
1)	Baltimore	20	19	15	78.9	17	85.0	0	1	29.2
2)	Houston	22	22	18	81.8	18	81.8	2	0	26.5
3)	Indianapolis	19	19	14	73.7	15	78.9	0	0	26.4
4)	Atlanta	24	24	22	91.7	22	91.7	1	0	26.2
5)	Detroit	27	26	18	69.2	23	85.2	0	2	26.0
6)	Buffalo	14	14	11	78.6	11	78.6	0	0	25.9
7)	Carolina	22	20	10	50.0	13	59.1	0	1	25.8
8)	New England	21	21	11	52.4	16	76.2	0	1	25.4
9)	Kansas City	20	19	8	42.1	14	70.0	1	3	25.4
10)	Seattle	23	22	13	59.1	16	69.6	1	3	25.3
11)	L.A. Chargers	24	23	14	60.9	17	70.8	1	3	25.3
12)	Arizona	22	21	15	71.4	16	72.7	0	2	25.2
13)	Tampa Bay	16	14	11	78.6	13	81.3	0	0	25.1
14)	Minnesota	16	16	6	37.5	12	75.0	0	2	25.1
15)	Las Vegas	17	17	14	82.4	15	88.2	0	0	25.1
16)	Cincinnati	18	18	183	100.0	183	100.0	0	0	25.0
16t)	Jacksonville	15	15	12	80.0	13	86.7	0	0	25.0
18)	N.Y. Jets	21	21	13	61.9	16	76.2	1	3	24.9
19)	Tennessee	22	21	12	57.1	14	63.6	0	1	24.8
20)	Washington	25	25	15	60.0	18	72.0	0	4	24.6
21)	Green Bay	19	18	13	72.2	14	73.7	0	2	24.6
22)	Cleveland	21	19	11	57.9	16	76.2	2	2	24.5
22t)	Pittsburgh	20	19	17	89.5	18	90.0	0	1	24.5
24)	Miami	19	19	11	57.9	13	68.4	0	2	24.3
25)	New Orleans	24	24	17	70.8	22	91.7	0	2	24.3
26)	L.A. Rams	21	19	10	52.6	13	61.9	1	2	23.8
27)	Dallas	19	19	14	73.7	17	89.5	0	3	23.7
28)	N.Y. Giants	21	21	17	81.0	21:	100.0	0	3	23.6
29)	Denver	19	18	13	72.2	15	78.9	0	3	23.0
30)	Chicago	19	19	7	36.8	13	68.4	0	4	22.8
31)	Philadelphia	14	12	4	33.3	5	35.7	0	4	22.8
32)	San Francisco	13	13	8	61.5	11	84.6	0	3	21.7
	Totals	637	617	412	66.8	495	80.2	10	57	24.9

Note: Average opponent drive start DOES NOT include onside kicks or kickoffs at the end of a half unless either kickoff is returned for a touchdown. All other kickoffs (returned kickoffs, fair catches, touchback and kickoffs out of bounds) are included. Kickoffs resulting in the kicking team retaining possession are not included.

NFL / KICKOFFS (Kicking Team)

Rank	Team	TotKO	AdjKO	тв	TB%	EZ EZ%	ОВ	120	Avg.Start
1)	Minnesota	20	20	12	60.0	16 80.0	0	4	22.5
2)	Chicago	17	17	12	70.6	17100.0	0	3	22.6
3)	Houston	19	18	11	61.1	13 68.4	0	4	22.7
4)	San Francisco	18	18	9	50.0	11 61.1	0	4	23.0
5)	Seattle	21	21	15	71.4	18 85.7	0	2	23.7
6)	Denver	17	17	9	52.9	13 76.5	0	2	23.9
7)	Green Bay	16	16	5	31.3	11 68.8	0	2	24.1
8)	Carolina	19	18	11	61.1	15 78.9	1	3	24.2
9)	Tennessee	16	16	13	81.3	15 93.8	0	1	24.3
10)	Buffalo	23	23	11	47.8	14 60.9	1	4	24.3
10t)	Detroit	25	23	8	34.8	12 48.0	1	6	24.3
12)	Cincinnati	23	22	19	86.4	21 91.3	0	1	24.4
13)	Arizona	18	16	10	62.5	13 72.2	0	1	24.4
14)	Atlanta	23	23	18	78.3	19 82.6	0	1	24.5
15)	Dallas	19	19	18	94.7	19100.0	0	1	24.6
16)	New England	17	17	11	64.7	12 70.6	0	2	24.7
17)	Pittsburgh	17	16	9	56.3	12 70.6	2	3	24.8
18)	Jacksonville	23	23	13	56.5	16 69.6	0	1	24.8
19)	Baltimore	24	24	17	70.8	20 83.3	0	1	24.8
20)	Las Vegas	24	22	17	77.3	17 70.8	1	1	24.9
21)	Cleveland	23	23	17	73.9	18 78.3	0	2	25.0
22)	L.A. Chargers	19	18	17	94.4	17 89.5	0	0	25.2
23)	Tampa Bay	21	20	10	50.0	18 85.7	1	3	25.3
24)	Philadelphia	22	22	16	72.7	18 81.8	0	0	25.3
25)	N.Y. Jets	18	16	13	81.3	15 83.3	0	0	25.6
26)	N.Y. Giants	20	19	12	63.2	14 70.0	0	2	25.6
27)	Indianapolis	16	16	5	31.3	9 56.3	2	2	26.4
28)	New Orleans	17	15	10	66.7	13 76.5	0	1	26.6
29)	L.A. Rams	18	18	15	83.3	15 83.3	1	0	26.7
30)	Kansas City	26	25	18	72.0	20 76.9	0	0	28.0
31)	Miami	22	22	19	86.4	21 95.5	0	0	28.4
32)	Washington	16	14	12	85.7	13 81.3	0	0	28.5
	Totals	637	617	412	66.8	495 80.2	10	57	24.9

Note: Average team drive start DOES NOT include onside kicks or kickoffs at the end of a half unless either kickoff is returned for a touchdown. All other kickoffs (returned kickoffs, fair catches, touchback and kickoffs out of bounds) are included. Kickoffs resulting in the kicking team retaining possession are not included.

```
AFC / SINGLE-GAME HIGHS / PLAYERS
Most Points-- 18, (3 times in Non-Overtime Games)
Passing Yards -- 469, Tagovailoa, Miami at Balt., 9/18, (36-50, 469, 6 td, 2 int)
Longest Pass-- 75, Jackson, Balt. vs. Miami, 9/18, (to Bateman, Rashod, td)
Passing Touchdowns -- 6, Tagovailoa, Miami at Balt., 9/18, (36-50, 469, 6 td, 2 int)
Rushing Yards-- 161, Taylor, Ind. at Hou., 9/11 (OT), (31-161, 1 td)
Rushing Yards-- 144, Jacobs, L.V. vs. Denv., 10/2, (28-144, 2 td)
Rushing Attempts-- 31, Taylor, Ind. at Hou., 9/11 (OT), (31-161, 1 td)
Rushing Attempts-- 28, Jacobs, L.V. vs. Denv., 10/2, (28-144, 2 td)
Longest Rush -- 79, Jackson, Balt. vs. Miami, 9/18, td
Receptions -- 12, Diggs, Buff. vs. Tenn., 9/19, (12-148, 3 td)
Receiving Yards-- 190, Hill, Miami at Balt., 9/18, (11-190, 2 td)
Kickoff Return Yards-- 111, Mar. Jones, N.E. at G.B., 10/2 (OT), (4-111, 0 td)
Kickoff Return Yards-- 105, Haskins, Tenn. at Ind., 10/2, (4-105, 0 td)
Kickoff Returns-- 5, Pacheco, K.C. at Ind., 9/25, (5-94, 0 td)
Longest Kickoff Return-- 103, Duvernay, Balt. vs. Miami, 9/18, td
Punt Return Yards -- 66, Washington, Denv. at L.V., 10/2, (3-66, 0 fc, 0 td)
Punt Returns-- 5, Taylor, Cin. vs. Pitt., 9/11 (OT), (5-31, 1 fc, 0 td)
Punt Returns-- 5, Hines, Ind. at Hou., 9/11 (OT), (5-34, 2 fc, 0 td)
Punt Returns -- 5, Felton, Clev. at Car., 9/11, (5-29, 0 fc, 0 td)
Longest Punt Return-- 46, Philips, Tenn. vs. NY-G, 9/11
Interceptions-- 2, (5 times in Non-Overtime Games)
Longest Interception Return -- 99, Ja. Watson, K.C. vs. LA-C, 9/15, td
Sacks-- 3.0, Highsmith, Pitt. at Cin., 9/11 (OT)
Sacks-- 3.0, Mack, LA-C vs. L.V., 9/11
Sacks-- 3.0, Wise, N.E. vs. Balt., 9/25
Scrimmage Yards-- 190, Hill, Miami at Balt., 9/18, (Rush 0-0, Rec 11-190)
Longest Punt -- 74, Townsend, K.C. vs. LA-C, 9/15
Punts-- 10, Waitman, Denv. vs. S.F., 9/25, (10-476, 47.6)
Field Goals Made-- 4, (3 times in Non-Overtime Games)
Longest Field Goal -- 59, McPherson, Cin. vs. Pitt., 9/11 (OT)
Longest Field Goal-- 59, Boswell, Pitt. vs. NY-J, 10/2
NFC / SINGLE-GAME HIGHS / PLAYERS
Most Points -- 16, Joseph, Minn. at N.O., 10/2, (0 td, 5 fg, 1 xp, 0 2pt)
Passing Yards-- 385, Brady, T.B. vs. K.C., 10/2, (39-52, 385, 3 td, 0 int)
Longest Pass-- 81, Goff, Det. vs. Sea., 10/2, (to Hockenson, T.J.)
Passing Touchdowns-- 4, (3 times in Non-Overtime Games)
Rushing Yards-- 164, Barkley, NY-G at Tenn., 9/11, (18-164, 1 td)
Rushing Attempts-- 31, Barkley, NY-G vs. Chi., 10/2, (31-146, 0 td)
Longest Rush-- 68, Barkley, NY-G at Tenn., 9/11
Receptions -- 14, M. Brown, Ariz. vs. LA-R, 9/25, (14-140, 0 td)
Receptions -- 14, Kupp, LA-R at S.F., 10/3, (14-122, 0 td)
Receiving Yards -- 184, Jefferson, Minn. vs. G.B., 9/11, (9-184, 2 td)
Kickoff Return Yards-- 128, Milne, Wash. at Det., 9/18, (6-128, 0 td)
Kickoff Returns-- 6, Milne, Wash. at Det., 9/18, (6-128, 0 td)
Longest Kickoff Return -- 52, Raymond, Det. vs. Wash., 9/18
Punt Return Yards-- 62, James, NY-G at Tenn., 9/11, (5-62, 1 fc, 0 td)
Punt Returns-- 5, (3 times in Non-Overtime Games)
Longest Punt Return-- 28, Turpin, Dal. at NY-G, 9/26
Interceptions-- 2, Dean, T.B. at N.O., 9/18, (2-24, 0 td)
Interceptions -- 2, Slay, Phil. vs. Minn., 9/19, (2-19, 0 td)
```

Longest Interception Return -- 68, Edwards, T.B. at N.O., 9/18, td

Field Goals Made-- 5, Joseph, Minn. at N.O., 10/2, (5-5, 47 lg)

Scrimmage Yards-- 194, Barkley, NY-G at Tenn., 9/11, (Rush 18-164, Rec 6-30)

Sacks-- 3.0, Hutchinson, Det. vs. Wash., 9/18 Sacks-- 3.0, Lawrence, Dal. at NY-G, 9/26

Longest Punt -- 74, Wishnowsky, S.F. at Denv., 9/25 Punts-- 8, Way, Wash. vs. Phil., 9/25, (8-420, 52.5)

Longest Field Goal-- 60, Lutz, N.O. vs. Minn., 10/2

NFL / SINGLE-GAME HIGHS / PLAYERS

```
Most Points-- 18, (3 times in Non-Overtime Games)
Passing Yards -- 469, Tagovailoa, Miami at Balt., 9/18, (36-50, 469, 6 td, 2 int)
Longest Pass-- 81, Goff, Det. vs. Sea., 10/2, (to Hockenson, T.J.)
Passing Touchdowns-- 6, Tagovailoa, Miami at Balt., 9/18, (36-50, 469, 6 td, 2 int)
Rushing Yards-- 164, Barkley, NY-G at Tenn., 9/11, (18-164, 1 td)
Rushing Attempts-- 31, Taylor, Ind. at Hou., 9/11 (OT), (31-161, 1 td)
Rushing Attempts -- 31, Barkley, NY-G vs. Chi., 10/2, (31-146, 0 td)
Longest Rush-- 79, Jackson, Balt. vs. Miami, 9/18, td
Receptions -- 14, M. Brown, Ariz. vs. LA-R, 9/25, (14-140, 0 td)
Receptions -- 14, Kupp, LA-R at S.F., 10/3, (14-122, 0 td)
Receiving Yards-- 190, Hill, Miami at Balt., 9/18, (11-190, 2 td)
Kickoff Return Yards-- 128, Milne, Wash. at Det., 9/18, (6-128, 0 td)
Kickoff Returns-- 6, Milne, Wash. at Det., 9/18, (6-128, 0 td)
Longest Kickoff Return-- 103, Duvernay, Balt. vs. Miami, 9/18, td
Punt Return Yards-- 66, Washington, Denv. at L.V., 10/2, (3-66, 0 fc, 0 td)
Punt Returns -- 5, Taylor, Cin. vs. Pitt., 9/11 (OT), (5-31, 1 fc, 0 td)
Punt Returns-- 5, Hines, Ind. at Hou., 9/11 (OT), (5-34, 2 fc, 0 td)
Punt Returns-- 5, (4 times in Non-Overtime Games)
Longest Punt Return -- 46, Philips, Tenn. vs. NY-G, 9/11
Interceptions -- 2, (7 times in Non-Overtime Games)
Longest Interception Return -- 99, Ja. Watson, K.C. vs. LA-C, 9/15, td
Sacks-- 3.0, Highsmith, Pitt. at Cin., 9/11 (OT) Sacks-- 3.0, (4 times in Non-Overtime Games)
Scrimmage Yards -- 194, Barkley, NY-G at Tenn., 9/11, (Rush 18-164, Rec 6-30)
Longest Punt -- 74, Townsend, K.C. vs. LA-C, 9/15
Longest Punt -- 74, Wishnowsky, S.F. at Denv., 9/25
Punts-- 10, Waitman, Denv. vs. S.F., 9/25, (10-476, 47.6)
Field Goals Made-- 5, Joseph, Minn. at N.O., 10/2, (5-5, 47 lg)
Longest Field Goal-- 60, Lutz, N.O. vs. Minn., 10/2
```

300-Yard Passing Games

469, Tagovailoa, MIA at BAL 09/18 (36-50, 6 TD) 400, Allen, BUF at MIA 09/25 (42-63, 2 TD) 385, Brady, TB vs. KC 10/02 (39-52, 3 TD) 378, Goff, DET vs. SEA 10/02 (26-39, 4 TD) 360, Mahomes, KC at ARI 09/11 (30-39, 5 TD) 356, Ryan, IND vs. TEN 10/02 (27-37, 2 TD) 353, J. Winston, NO at CAR 09/25 (25-41, 1 TD) 352, Ryan, IND at HOU 09/11 (ot) (32-50, 1 TD) 340, Hurts, PHI at WAS 09/25 (22-35, 3 TD) 340, Herbert, LAC at HOU 10/02 (27-39, 2 TD) 340, Wilson, DEN at SEA 09/12 (29-42, 1 TD) 338, Burrow, CIN vs. PIT 09/11 (ot) (33-53, 2 TD) 337, Wentz, WAS at DET 09/18 (30-46, 3 TD) 334, Herbert, LAC at KC 09/15 (33-48, 3 TD) 333, Hurts, PHI vs. MIN 09/19 (26-31, 1 TD) 325, G. Smith, SEA vs. ATL 09/25 (32-44, 2 TD) 321, Mac Jones, NE vs. BAL 09/25 (22-32, 0 TD) 320, G. Smith, SEA at DET 10/02 (23-30, 2 TD) 318, Jackson, BAL vs. MIA 09/18 (21-29, 3 TD) 317, Allen, BUF vs. TEN 09/19 (26-38, 4 TD) 314, K. Murray, ARI vs. LAR 09/25 (37-58, 0 TD)

313, Wentz, WAS vs. JAX 09/11 (27-41, 4 TD) 309, Flacco, NYJ vs. BAL 09/11 (37-59, 1 TD) 307, Flacco, NYJ at CLE 09/18 (26-44, 4 TD) 303, Carr, LV at TEN 09/25 (26-44, 2 TD)

100-Yard Receiving Games

```
190, Hill, MIA at BAL 09/18 (11 rec., 2 TD)
184, Jefferson, MIN vs. GB 09/11 (9 rec., 2 TD)
179, Hockenson, DET vs. SEA 10/02 (8 rec., 2 TD)
171, Waddle, MIA at BAL 09/18 (11 rec., 2 TD)
169, D. Smith, PHI at WAS 09/25 (8 rec., 1 TD)
160, Hill, MIA at CIN 09/29 (10 rec., 0 TD)
158, Hollins, LV at TEN 09/25 (8 rec., 1 TD)
156, Parker, NE vs. BAL 09/25 (5 rec., 0 TD)
155, Brown, PHI at DET 09/11 (10 rec., 0 TD)
149, Metcalf, SEA at DET 10/02 (7 rec., 0 TD)
148, Diggs, BUF vs. TEN 09/19 (12 rec., 3 TD)
147, Olave, NO at CAR 09/25 (9 rec., 0 TD)
147, Jefferson, MIN at NO 10/02 (10 rec., 0 TD)
141, Adams, LV at LAC 09/11 (10 rec., 1 TD)
140, M. Brown, ARI vs. LAR 09/25 (14 rec., 0 TD)
129, Chase, CIN vs. PIT 09/11 (ot) (10 rec., 1 TD)
128, Kupp, LAR vs. BUF 09/08 (13 rec., 1 TD)
124, Higgins, CIN vs. MIA 09/29 (7 rec., 1 TD)
122, Kupp, LAR at SF 10/03 (14 rec., 0 TD)
122, Sutton, DEN vs. HOU 09/18 (7 rec., 0 TD)
122, Diggs, BUF at LAR 09/08 (8 rec., 1 TD)
121, Kelce, KC at ARI 09/11 (8 rec., 1 TD)
121, Pittman, IND at HOU 09/11 (ot) (9 rec., 1 TD)
120, Williams, LAC at HOU 10/02 (7 rec., 0 TD)
117, Kirk, JAX at WAS 09/11 (6 rec., 0 TD)
116, Lazard, GB vs. NE 10/02 (ot) (6 rec., 0 TD)
116, St. Brown, DET vs. WAS 09/18 (9 rec., 2 TD)
115, Samuel, SF vs. LAR 10/03 (6 rec., 1 TD)
114, Landry, NO at ATL 09/11 (7 rec., 0 TD)
113, Williams, LAC at KC 09/15 (8 rec., 1 TD)
110, Agholor, NE at PIT 09/18 (6 rec., 1 TD)
108, Kupp, LAR vs. ATL 09/18 (11 rec., 2 TD)
108, Bateman, BAL vs. MIA 09/18 (4 rec., 1 TD)
107, Lockett, SEA at SF 09/18 (9 rec., 0 TD)
105, Boyd, CIN at NYJ 09/25 (4 rec., 1 TD)
105, T. Smith, NO at CAR 09/25 (4 rec., 0 TD)
104, Andrews, BAL vs. MIA 09/18 (9 rec., 1 TD)
103, Evans, TB vs. KC 10/02 (8 rec., 2 TD)
102, McLaurin, WAS vs. PHI 09/25 (6 rec., 0 TD)
102, Pickens, PIT vs. NYJ 10/02 (6 rec., 0 TD)
102, Jeudy, DEN at SEA 09/12 (4 rec., 1 TD)
102, G. Wilson, NYJ at CLE 09/18 (8 rec., 2 TD)
102, Waddle, MIA vs. BUF 09/25 (4 rec., 0 TD)
102, R. Anderson, CAR vs. CLE 09/11 (5 rec., 1 TD)
```

101, Cooper, CLE vs. PIT 09/22 (7 rec., 1 TD) 101, Cooper, CLE vs. NYJ 09/18 (9 rec., 1 TD) 101, Adams, LV vs. DEN 10/02 (9 rec., 0 TD)

100-Yard Rushing Games

- 164, Barkley, NYG at TEN 09/11 (18 att., 1 TD) 161, Taylor, IND at HOU 09/11 (ot) (31 att., 1 TD) 157, Herbert, CHI vs. HOU 09/25 (20 att., 2 TD) 151, Penny, SEA at DET 10/02 (17 att., 2 TD) 146, Barkley, NYG vs. CHI 10/02 (31 att., 0 TD) 144, Swift, DET vs. PHI 09/11 (15 att., 1 TD) 144, Jacobs, LV vs. DEN 10/02 (28 att., 2 TD) 141, Chubb, CLE at CAR 09/11 (22 att., 0 TD) 141, Patterson, ATL at SEA 09/25 (17 att., 1 TD) 134, Sanders, PHI vs. JAX 10/02 (27 att., 2 TD)
- 132, A. Jones, GB vs. CHI 09/18 (15 att., 1 TD)
- 131, Pierce, HOU vs. LAC 10/02 (14 att., 1 TD) 127, Fournette, TB at DAL 09/11 (21 att., 0 TD)
- 122, Montgomery, CHI at GB 09/18 (15 att., 0 TD) 120, Patterson, ATL vs. NO 09/11 (22 att., 1 TD) 119, Jackson, BAL vs. MIA 09/18 (9 att., 1 TD)
- 118, Chubb, CLE at ATL 10/02 (19 att., 1 TD)
- 114, Henry, TEN at IND 10/02 (22 att., 1 TD) 113, Chubb, CLE vs. PIT 09/22 (23 att., 1 TD)
- 110, A. Jones, GB vs. NE 10/02 (ot) (16 att., 0 TD)
- 108, McCaffrey, CAR vs. NO 09/25 (25 att., 0 TD)
- 108, Jama. Williams, DET vs. SEA 10/02 (19 att., 2 TD)
- 107, Jackson, BAL at NE 09/25 (11 att., 1 TD) 105, Pollard, DAL at NYG 09/26 (13 att., 0 TD)
- 102, McCaffrey, CAR at NYG 09/18 (15 att., 0 TD)
- 100, J. Robinson, JAX at LAC 09/25 (17 att., 1 TD)

WEEK 4 / THROUGH MONDAY, OCTOBER 3, 2022

AFC /	/ LEADING	PASSERS
-------	-----------	---------

			Pct		Avg	Pct			Pct	Rating
Player, Team	Att	Comp	Comp	Yds	Gain TD	TD	Long	Int	Int	Points
Tagovailoa, Mia.	115	80	69.6	1035	9.00 8	7.	0 60t	3	2.6	109.9
Mahomes, K.C.	146	97	66.4	1106	7.58 11	7.	5 53	2	1.4	108.4
Jackson, Bal.	117	76	65.0	893	7.63 11	9.	4 75t	4	3.4	105.1
Herbert, LA-C	166	111	66.9	1250	7.53 9	5.	4 54	2	1.2	102.2
Allen, Buf.	168	113	67.3	1227	7.30 10	6.	0 53t	3	1.8	101.0
Lawrence, Jac.	134	88	65.7	946	7.06 8	6.	0 49	2	1.5	99.9
Tannehill, Ten.	101	67	66.3	784	7.76 5	5.	0 41	3	3.0	93.8
Burrow, Cin.	156	100	64.1	1099	7.04 8	5.	1 59t	4	2.6	91.3
Wilson, Den.	131	80	61.1	980	7.48 4	3.	1 67t	1	0.8	91.1
Brissett, Cle.	127	82	64.6	830	6.54 4	3.	1 42	2	1.6	87.1
Ryan, Ind.	154	102	66.2	1125	7.31 5	3.	2 44	5	3.2	85.0
Carr, L.V.	154	94	61.0	1038	6.74 6	3.	9 60	4	2.6	83.2
Mills, Hou.	142	88	62.0	908	6.39 5	3.	5 58	4	2.8	80.4
Flacco, NY-J	155	91	58.7	901	5.81 5	3.	2 66t	3	1.9	77.9
Mac Jones, N.E.	97	64	66.0	786	8.10 2	2.	1 44t	5	5.2	76.2
Trubisky, Pit.	116	69	59.5	653	5.63 2	1.	7 36	2	1.7	73.7

AFC / LEADING PASSERS, RANKS

			Pct		Avg		Pct		Pct	Rating
Player, Team	Att	Comp	Comp	Yds	Gain	TD	TD	Long Int	Int	Points
Tagovailoa, Mia.	14	11t	1	7	1	5t	3	7t	11	1
Mahomes, K.C.	7	5	4	4	5	1t	2	2t	3	2
Jackson, Bal.	12	13	9	12	4	1t	1	11t	15	3
Herbert, LA-C	2	2	3	1	6	4	6	2t	2	4
Allen, Buf.	1	1	2	2	9	3	5	7t	7	5
Lawrence, Jac.	9	8t	8	9	10	5t	4	2t	4	6
Tannehill, Ten.	15	15	5	15	3	9t	8	7t	13	7
Burrow, Cin.	3	4	11	5	11	5t	7	11t	9	8
Wilson, Den.	10	11t	13	8	7	13t	14	1	1	9
Brissett, Cle.	11	10	10	13	13	13t	13	2t	5	10
Ryan, Ind.	5t	3	6	3	8	9t	11	15t	14	11
Carr, L.V.	5t	6	14	6	12	8	9	11t	10	12
Mills, Hou.	8	8t	12	10	14	9t	10	11t	12	13
Flacco, NY-J	4	7	16	11	15	9t	12	7t	8	14
Mac Jones, N.E.	16	16	7	14	2	15t	15	15t	16	15
Trubisky, Pit.	13	14	15	16	16	15t	16	2t	6	16

WEEK 4 / THROUGH MONDAY, OCTOBER 3, 2022

AFC	/ FOURTH-QUARTER	PASSING LEA	DERS								
Rank	Player, Team	Att	Comp	Comp%	Yards	YPA	TD	TD%	Int	Int%	Rating
1)	Tagovailoa, Mia.	29	20	69.0	326	11.24	4	13.8	0	0.0	146.0
2)	Z. Wilson, NY-J	12	10	83.3	128	10.67	1	8.3	0	0.0	138.9
3)	Allen, Buf.	28	18	64.3	269	9.61	1	3.6	0	0.0	107.6
4)	Lawrence, Jac.	26	18	69.2	172	6.62	2	7.7	1	3.8	97.0
5)	Wilson, Den.	44	26	59.1	328	7.45	1	2.3	0	0.0	90.0
6)	Burrow, Cin.	52	31	59.6	331	6.37	3	5.8	1	1.9	89.5
7)	Flacco, NY-J	61	38	62.3	367	6.02	3	4.9	1	1.6	88.6
8)	Tannehill, Ten.	19	13	68.4	119	6.26	0	0.0	0	0.0	85.2
9)	Ryan, Ind.	55	35	63.6	430	7.82	2	3.6	2	3.6	84.7
10)	Herbert, LA-C	54	34	63.0	297	5.50	2	3.7	1	1.9	82.1
11)	Trubisky, Pit.	24	12	50.0	93	3.88	1	4.2	0	0.0	73.8
12)	Carr, L.V.	47	25	53.2	347	7.38	2	4.3	3	6.4	64.8
13)	Brissett, Cle.	29	19	65.5	194	6.69	0	0.0	2	6.9	55.8
14)	Mills, Hou.	33	16	48.5	216	6.55	1	3.0	2	6.1	54.6
15)	Mac Jones, N.E.	28	16	57.1	191	6.82	0	0.0	2	7.1	48.4
16)	Jackson, Bal.	32	19	59.4	232	7.25	0	0.0	3	9.4	42.7
17)	Mahomes, K.C.	23	10	43.5	158	6.87	0	0.0	2	8.7	30.7
18)	Bridgewater, Mia	10	5	50.0	40	4.00	0	0.0	1	10.0	20.8
	/ THIRD-DOWN PASS		-								
	Player, Team		_	Comp%		YPA			Int		Rating
1)	Tagovailoa, Mia.		20	71.4		10.14	4	14.3	0		143.5
2)	Burrow, Cin.	44	31	70.5	383	8.70	6	13.6	0		136.6
3)	Wilson, Den.	40	27	67.5		10.33	2	5.0	0		118.0
4)	Allen, Buf.	36	25	69.4	357	9.92	3	8.3	1		117.5
5)	Herbert, LA-C	40	24	60.0	337	8.43	2	5.0	0		103.9
6)	Mac Jones, N.E.	22	15	68.2		11.91	2	9.1	2		100.9
7)	Mahomes, K.C.	35	22	62.9	342	9.77	1	2.9	1	2.9	92.8
8)	Ryan, Ind.	37	28	75.7	213	5.76	1	2.7	1	2.7	
9)	Flacco, NY-J	41	20	48.8	208	5.07	4	9.8	1	2.4	
10)	Lawrence, Jac.	35	20	57.1	228	6.51	2	5.7	1	2.9	84.0
11)	Brissett, Cle.	39	24	61.5	278	7.13	1	2.6	1	2.6	80.9
12)	Tannehill, Ten.	28	16	57.1	175	6.25	1	3.6	1	3.6	72.8
13)	Carr, L.V.	35	19	54.3	225	6.43	1	2.9	1	2.9	71.7
14)	Trubisky, Pit.	34	17	50.0	121	3.56	1	2.9	0	0.0	68.4
15)	Jackson, Bal.	30	12	40.0	145	4.83	4	13.3	2	6.7	67.4
16)	Mills, Hou.	40	21	52.5	209	5.23	0	0.0	2	5.0	46.8

AFC	/ LEADING RUSHERS					
	Player, Team	Att	Yards	Avg	Long	TD
1)	Chubb, Cle.	81	459	5.7	36	5
2)	Jacobs, L.V.	70	336	4.8	43	2
3)	Taylor, Ind.	81	328	4.0	21	1
4)	Jackson, Bal. (QB)	37	316	8.5	79t	2
5)	*Pierce, Hou.	60	313			2
6)	Henry, Ten.	76		4.0		3
7)	J. Robinson, Jac.	59		4.4		3
8)	D. Harris, N.E.	53	246		16	3
9)	Mixon, Cin.	82	224		31	1
10)		43		4.9		1
11)	•	41	208		52	2
12)		47	204		17	0
13)	Harris, Pit.	58	202		16	1
,	Hunt, Cle.	46		4.3	24t	
15)		30		6.1	20	2
16)	*Bre. Hall, NY-J	38		4.7	23	1
	Mostert, Mia.	39		3.8	25	0
18)		34	144		27	0
	Ekeler, LA-C	45	140		20t	
	*Pacheco, K.C.	28	140		22	1
21)		37		3.8	13	1
22)		37	137		22	0
23)	·	34	129		18	0
24)		19		6.6	34	0
,	Edmonds, Mia.	28	85		28	2
	Moss, Buf.	16	84		43	0
		18	80	4.4	21	1
,	Brissett, Cle. (QB) Burrow, Cin. (QB)	20	79		23	0
29)	*Warren, Pit.	14			23 14	0
30)		10	70 66		20	0
	Carr, L.V. (QB) Dobbins, Bal.	20	64		16	1
		13		4.9		
	Mahomes, K.C. (QB)	13	58		33	0
	*Cook, Buf.	22			33 8	
	Michel, LA-C		58			0
35)	<u> </u>	13		4.2	12	0
	McKinnon, K.C.	17	53		18	0
	Perine, Cin.	12	53			0
38)	, , , ,	13	51			1
	Burkhead, Hou.	17	49		8	0
	Claypool, Pit. (WR)	7	47		15	0
41)		17	39		8	0
	*Haskins, Ten.	9	37		9	0
	Mac Jones, N.E. (QB)	14	37		15	1
44)	, , , , ,	10	29	2.9	8	0
45)	*White, L.V.	3		8.7	22	0
	Bolden, L.V.	6	24		12	0
	Trubisky, Pit. (QB)	7	24		7	1
48)		4	22		10	0
	Berrios, NY-J (WR)	3	20		19	0
	Boone, Den.	3	20		13	0
	Schwartz, Cle. (WR)	2		10.0	15	0
49t)	Tannehill, Ten. (QB)	12	20	1.7	9	1

WEEK 4 / THROUGH MONDAY, OCTOBER 3, 2022

AFC /	/ THIRD-AND-ONE RUSHING	LEADERS	
Rank	Player, Team	Att	FD Pct
1t)	Brissett, Cle.	4	4 100.0
1t)	Edwards-Helaire, K.C.	2	2 100.0
1t)	Ricard, Bal.	2	2 100.0
1t)	Allen, Buf.	1	1 100.0
1t)	*Burks, Ten.	1	1 100.0
1t)	Burrow, Cin.	1	1 100.0
1t)	Burton, K.C.	1	1 100.0
1t)	Carr, L.V.	1	1 100.0
1t)	Driskel, Hou.	1	1 100.0
1t)	Gordon, Den.	1	1 100.0
1t)	N. Gray, K.C.	1	
1t)	*Bre. Hall, NY-J	1	1 100.0
1t)	*Horvath, LA-C	1	1 100.0
1t)	Ingold, Mia.	1	1 100.0
1t)	Jacobs, L.V.	1	1 100.0
1t)	Mac Jones, N.E.	1	1 100.0
1t)		1	1 100.0
1t)	Palmer, LA-C	1	
1t)	*Pickett, Pit.	1	1 100.0
	Ryan, Ind.	1	1 100.0
1t)	Singletary, Buf.	1	1 100.0
1t)	Stevenson, N.E.	1	
1t)	Tannehill, Ten.	1	1 100.0
1t)	D. Watt, Pit.	1	1 100.0
	Mixon, Cin.	4	3 75.0
26)	Harris, Pit.	3	2 66.7
27t)	Taylor, Ind.	4	2 50.0
27t)	Edmonds, Mia.	2	1 50.0
27t)	Hunt, Cle.	2	1 50.0
27t)	Jackson, Bal.	2	1 50.0
	J. Williams, Den.	2	1 50.0
	Ekeler, LA-C	5	2 40.0
33)	J. Robinson, Jac.	4	1 25.0

AFC	/ LEADERS IN RECEPTIONS					
	Player, Team	Rec	Yards	Avg	Long	TD
	Hill, Mia.	31		15.4		2
1t)	Diggs, Buf.	31	406	13.1	53t	4
3)		27		7.0		1
4t)	Kelce, K.C. (TE)	26	322	12.4	35	3
	Adams, L.V.	26		11.2		3
	Chase, Cin.	25	293	11.7	36	2
7t)	Sutton, Den.	24	343	14.3	35	1
	Andrews, Bal. (TE)	24	260	10.8	25	3
9)		23	207	9.0	25	0
10t)	Waddle, Mia.	21	381	18.1	59	3
10t)	Conklin, NY-J (TE)	21	192	9.1	26	1
12t)	Kirk, Jac.	20	327	16.4	49	3
12t)	Higgins, Cin.	20	315	15.8	59t	2
12t)	*G. Wilson, NY-J	20	255	12.8	35	2
12t)	Cooper, Cle.	20	228	11.4	32	2
12t)	Pittman, Ind.	20	224	11.2	28	1
	Cooks, Hou.	20	215	10.8	42	1
18t)	Smith-Schuster, K.C.	19	224	11.8	53	0
	Z. Jones, Jac.	19	173	9.1	18	1
20t)	Williams, LA-C	18	258	14.3	50	2
20t)	Freiermuth, Pit. (TE)	18	223	12.4	31	1
20t)	Njoku, Cle. (TE)	18	201	11.2	25	1
23t)	Hollins, L.V.	17	273	16.1	60	1
23t)	Singletary, Buf. (RB)	17	141	8.3	22	1
23t)	Mixon, Cin. (RB)	17	116	6.8	18	0
23t)	Hines, Ind. (RB)	17	113	6.6	19	0
27t)	Everett, LA-C (TE)	16	211	13.2	26	2
	Waller, L.V. (TE)	16	175	10.9	31	1
27t)	Burkhead, Hou. (RB)	16	99	6.2	13	1
27t)	J. Williams, Den. (RB)	16	76	4.8	13	0
31t)	C. Davis, NY-J	15	261	17.4	66t	2
31t)	Moore, NY-J	15	192	12.8	28	0
31t)	McKenzie, Buf.	15	153	10.2	28	3
31t)	*Bre. Hall, NY-J (RB)	15	113	7.5	18	1
	Michael Carter, NY-J (RB)	15		5.9		0
	Agholor, N.E.	14		16.1	44t	1
	Palmer, LA-C	14		11.4		1
	Hurst, Cin. (TE)	14		7.4	20	1
	Valdes-Scantling, K.C.	13		12.9		0
	Woods, Ten.	13		12.8	41	1
	Meyers, N.E.	13		11.5	27	0
	Edwards-Helaire, K.C. (RB)	13		9.0		3
	Engram, Jac. (TE)	13		7.6		
	Boyd, Cin.	12		16.8		
	Duvernay, Bal.	12		14.3		3
	Peoples-Jones, Cle.	12		11.8		0
	Knox, Buf. (TE)	12	111		20	0
	Jacobs, L.V. (RB)	12	90		16	0
	Bateman, Bal.	11		22.1	75t	2
	N. Collins, Hou.	11	207		58	0
	Jeudy, Den.	11	183		67t	2
	*Pickens, Pit.	11	167		36	0
	Carter, LA-C	11		15.1	35	1
	Dulin, Ind.	11		13.6	39	0
	Granson, Ind. (TE)	11	105	9.5	20	0
	M. Jones, Jac.	11	104	9.5	13	1
	Claypool, Pit.	11	79	7.2	20	0
	Hunt, Cle. (RB)	11	73	6.6	24	1
49t)	Stevenson, N.E. (RB)	11	57	5.2	11	0

AFC	/	RECEIVING	VARDAGE	T.EADERS

AFC .	/ RECEIVING YARDAGE LEADERS					
Rank	Player, Team	Yards	Rec	Avg	Long	TD
1)	Hill, Mia.	477	31	15.4	64	2
2)	Diggs, Buf.	406		13.1		4
3)	Waddle, Mia.	381	21	18.1	59	3
4)	Sutton, Den.	343		14.3		1
5)	Kirk, Jac.	327	20	16.4	49	3
6)	Kelce, K.C. (TE)	322	26	12.4	35	3
7)	Higgins, Cin.	315	20	15.8	59t	2
8)	Chase, Cin.	293	25	11.7	36	2
9)	Adams, L.V.	290	26	11.2	41	3
10)	Hollins, L.V.	273	17	16.1	60	1
11)	C. Davis, NY-J	261	15	17.4	66t	2
12)	Andrews, Bal. (TE)	260	24	10.8	25	3
13)	Williams, LA-C	258	18	14.3	50	2
14)	*G. Wilson, NY-J	255	20	12.8	35	2
15)	Bateman, Bal.	243	11	22.1	75t	2
	Cooper, Cle.	228		11.4	32	2
17)	Agholor, N.E.	225	14	16.1	44t	1
18t)	Pittman, Ind.	224	20	11.2	28	1
18t)	Smith-Schuster, K.C.	224	19	11.8	53	0
20)	Freiermuth, Pit. (TE)	223	18	12.4	31	1
21)	Cooks, Hou.	215	20	10.8	42	1
22)		211	16	13.2	26	2
23t)	N. Collins, Hou.	207	11	18.8	58	0
	D. Johnson, Pit.	207	23	9.0	25	0
25)	Boyd, Cin.	202		16.8	56t	2
26)	Njoku, Cle. (TE)	201	18	11.2	25	1
27t)	Conklin, NY-J (TE)	192	21	9.1	26	1
27t)	Moore, NY-J	192	15	12.8	28	0
29)	Parker, N.E.	189	8	23.6	40	1
30)	Ekeler, LA-C (RB)	188	27	7.0	21	1
31)	Jeudy, Den.	183	11	16.6	67t	2
32)	Waller, L.V. (TE)	175	16	10.9	31	1
	Z. Jones, Jac.	173	19	9.1	18	1
34)	Duvernay, Bal.	172	12	14.3	26	3
35)	Valdes-Scantling, K.C.	168	13	12.9	36	0
36t)	*Pickens, Pit.	167	11	15.2	36	0
36t)	Woods, Ten.	167	13	12.8	41	1
38)	Carter, LA-C	166	11	15.1	35	1
39)	Palmer, LA-C	159	14	11.4	45	1
40)	McKenzie, Buf.	153	15	10.2	28	3
41t)	Dulin, Ind.	150	11	13.6	39	0
41t)	Meyers, N.E.	150	13	11.5	27	0
43t)	Peoples-Jones, Cle.	141	12	11.8	42	0
	*Pierce, Ind.			20.1	44	0
	Singletary, Buf. (RB)	141	17	8.3	22	1
46t)	Bourne, N.E.	138		15.3	41	0
	Davis, Buf.	138		17.3	47	1
	Alie-Cox, Ind. (TE)	129	10	12.9		2
	*Burks, Ten.	129	10	12.9		0
50)	Edwards-Helaire, K.C. (RB)	117	13	9.0	25	3
,	. ,					

WEEK 4 / THROUGH MONDAY, OCTOBER 3, 2022

AFC .	/ THIRD-DOWN RECEIVING LE	ADERS				
Rank	Player, Team	Rec	Yards	Avg L	ong I	'D
	Sutton, Den.	10	172	17.2	35	1
1t)	Kelce, K.C. (TE)	10	147			0
3t)	*G. Wilson, NY-J	8	123	15.4	35	2
3t)	Chase, Cin.	8	80	10.0	23	1
	Hurst, Cin. (TE)	8	67	8.4	20	1
3t)	Burkhead, Hou. (RB)	8	54	6.8	13	0
7)	Burkhead, Hou. (RB) Conklin, NY-J (TE)	7	75	10.7	18	1
	Hill, Mia.	6	123	20.5	60t	2
	Meyers, N.E.	6	102	17.0	27	0
8t)	Everett, LA-C (TE)	6	87	14.5	25	1
	Cooper, Cle.	6	79	13.2	32	1
8t)	*Bre. Hall, NY-J (RB)	6	49	8.2	18	1
8t)	D. Johnson, Pit.	6	41	6.8	17	0
14t)	Jeudy, Den.	5	130	26.0	67t	1
14t)	Higgins, Cin.	5	115	23.0	59t	1
14t)	Agholor, N.E.	5	113	22.6	44t	1
14t)	Diggs, Buf.	5	100	20.0	53t	1
14t)	Smith-Schuster, K.C.	5	98	19.6	53	0
	Boyd, Cin.	5	87	17.4	56t	2
	Hollins, L.V.	5	87			0
	Peoples-Jones, Cle.	5	77	15.4		0
	Duvernay, Bal.	5	76	15.2	25t	3
	Waddle, Mia.	5	76		45	0
	M. Jones, Jac.	5		9.4	12	1
	Engram, Jac. (TE)	5	33		11	0
	Ekeler, LA-C (RB)	5	28		10	0
	Pittman, Ind.	5	21		12	0
	Davis, Buf.	4			47	1
	Freiermuth, Pit. (TE)	4			26	1
	Adams, L.V.	4			22	0
	Carter, LA-C	4		12.3	17	0
	Hunt, Cle. (RB)	4			24	0
	Z. Jones, Jac.	4		10.5	18	0
	Knox, Buf. (TE)	4			20	0
	Edmonds, Mia. (RB)	4			15	0
	Andrews, Bal. (TE)	4			17 18	1
	Campbell, Ind. Dulin, Ind.	4		8.8	10	0
	J. Williams, Den. (RB)	4			10	0
	Granson, Ind. (TE)	4		8.3	14	0
	Njoku, Cle. (TE)	4	33	8.0		0
	McKenzie, Buf.	4		7.8	8t	1
	N. Collins, Hou.	4			8	0
	Taylor, Ind. (RB)	4		5.0		0
	Bolden, L.V. (RB)	4		4.5		1
	Hilliard, Ten. (RB)	3	69			0
	Moore, NY-J	3	38	12.7	20	0
	Westbrook-Ikhine, Ten.	3	38	12.7	15	0
	Brown, Hou. (TE)	3	31	10.3	30	0
	Cooks, Hou.	3	31	10.3	20	0
	Perine, Cin. (RB)	3	30	10.0	12t	1
	Williams, LA-C	3	29	9.7	13	0
	Gesicki, Mia. (TE)	3	28	9.3	14t	1
	Hines, Ind. (RB)	3	26	8.7	9	0
	Waller, L.V. (TE)	3	24	8.0	13	0
	Hooper, Ten. (TE)	3	23	7.7	11	0
	Claypool, Pit.	3	22	7.3	14	0
	Henry, N.E. (TE)	3	22	7.3	9	0
46t)	Gordon, Den. (RB)	3	20	6.7	8	0

WEEK 4 / THROUGH MONDAY, OCTOBER 3, 2022

AFC / LEADING SCORERS, NONKICKERS									
	Player, Team		Rush	Rec	Ret	X2	Pts		
	Chubb, Cle. (RB)	5	5	0	0	0	30		
1t)	Edwards-Helaire, K.C. (RB)	5	2	3	0	0	30		
3t)	Diggs, Buf. (WR)	4	0	4	0	0	24		
3t)	Duvernay, Bal. (WR)	4	0	3	1	0	24		
3t)	J. Robinson, Jac. (RB)	4	3	1	0	0	24		
6)	Kelce, K.C. (TE)	3	0	3	0	1	20		
7t)	Adams, L.V. (WR)	3	0	3	0	0	18		
7t)	Andrews, Bal. (TE)	3	0	3	0	0	18		
7t)	Edmonds, Mia. (RB)	3	2	1	0	0	18		
7t)	Ekeler, LA-C (RB)	3	2	1	0	0	18		
7t)	D. Harris, N.E. (RB)	3	3	0	0	0	18		
7t)	Henry, Ten. (RB)	3	3	0	0	0	18		
7t)	Kirk, Jac. (WR)	3	0	3	0	0	18		
7t)	McKenzie, Buf. (WR)	3	0	3	0	0	18		
7t)	Waddle, Mia. (WR)	3	0	3	0	0	18		
16)	Boyd, Cin. (WR)	2	0	2	0	1	14		
17t)	Agnew, Jac. (WR)	2	0	2	0	0	12		
	Alie-Cox, Ind. (TE)	2	0	2	0	0	12		
	Allen, Buf. (QB)	2	2	0	0	0	12		
17t)	Bateman, Bal. (WR)	2	0	2	0	0	12		
17t)	Chase, Cin. (WR)	2	0	2	0	0	12		
17t)	Cooper, Cle. (WR)	2	0	2	0	0	12		
17t)	Cracraft, Mia. (WR)	2	0	2	0	0	12		
17t)	C. Davis, NY-J (WR)	2	0	2	0	0	12		
	Dobbins, Bal. (RB)	2	1	1	0	0	12		
17t)	Everett, LA-C (TE)	2	0	2	0	0	12		
17t)	Fortson, K.C. (TE)	2	0	2	0	0	12		
17t)	*Bre. Hall, NY-J (RB)	2	1	1	0	0	12		
17t)	Harris, Pit. (RB)	2	1	1	0	0	12		
17t)	Higgins, Cin. (WR)	2	0	2	0	0	12		
17t)	Hill, Mia. (WR)	2	0	2	0	0	12		
17t)	Hilliard, Ten. (RB)	2	0	2	0	0	12		
17t)	*Horvath, LA-C (RB)	2	0	2	0	0	12		
17t)	O. Howard, Hou. (TE)	2	0	2	0	0	12		
17t)	Hunt, Cle. (RB)	2	1	1	0	0	12		
17t)	Jackson, Bal. (QB)	2	2	0	0	0	12		
17t)	Jacobs, L.V. (RB)	2	2	0	0	0	12		
17t)	Jeudy, Den. (WR)	2	0	2	0	0	12		
17t)	*Pickett, Pit. (QB)	2	2	0	0	0	12		
17t)	*Pierce, Hou. (RB)	2	2	0	0	0	12		
17t)	Williams, LA-C (WR)	2	0	2	0	0	12		
17t)	*G. Wilson, NY-J (WR)	2	0	2	0	0	12		
17t)	*Woods, Ind. (TE)	2	0	2	0	0	12		

AFC	/	LEADING	SCORERS.	KICKERS

Rank	Player, Team	PAT	FG	Pct	Long	Pts
1)	Carlson, L.V.	6/ 7	12/12	1.000	55	42
2)	Bass, Buf.	13/13	7/8	.875	49	34
3t)	McPherson, Cin.	6/ 7	9/11	.818	59	33
3t)	*York, Cle.	9/11	8/8	1.000	58	33
5t)	Fairbairn, Hou.	7/ 7	8/9	.889	45	31
5t)	Patterson, Jac.	10/10	7/8	.875	52	31
7)	Boswell, Pit.	6/6	8/10	.800	59	30
8)	Tucker, Bal.	14/15	5/5	1.000	56	29
9t)	McManus, Den.	4/5	8/10	.800	55	28
9t)	Zuerlein, NY-J	7/8	7/8	.875	57	28
11t)	Hopkins, LA-C	11/11	5/6	.833	43	26
11t)	J. Sanders, Mia.	11/12	5/6	.833	49	26
13)	Bullock, Ten.	9/9	4/5	.800	48	21
14)	Folk, N.E.	8/8	4/5	.800	50	20
15)	McLaughlin, Ind.	4/ 4	3/ 4	.750	51	13
16)	Ammendola, K.C.	3/4	3/ 4	.750	31	12
17)	Wright, K.C.	5/5	2/ 2	1.000	44	11
18)	Blankenship, Ind.	2/ 2	2/ 3	.667	45	8
19)	Butker, K.C.	4/ 4	1/ 1	1.000	54	7
20)	Reid, K.C.	1/ 2	0/0			1

AFC / TOUCHBACKS ON KICKOFFS

AFC /	/ IOUCHDACKS ON KICKOFFS	
Rank	Player, Team	TB
1t)	McPherson, Cin.	19
1t)	J. Sanders, Mia.	19
3t)	Carlson, L.V.	17
3t)	Hopkins, LA-C	17
3t)	Tucker, Bal.	17
3t)	*York, Cle.	17
7t)	Bullock, Ten.	13
7t)	Patterson, Jac.	13
7t)	Zuerlein, NY-J	13
10t)	Bailey, N.E.	11
10t)	Bass, Buf.	11
10t)	Fairbairn, Hou.	11
13t)	Boswell, Pit.	9
13t)	McManus, Den.	9
15t)	Ammendola, K.C.	6
15t)	Wright, K.C.	6
17)	Reid, K.C.	5
18)	Blankenship, Ind.	4
19t)	Butker, K.C.	1
19t)	McLaughlin, Ind.	1

WEEK 4 / THROUGH MONDAY, OCTOBER 3, 2022

AFC / MOST YARDS FROM SCRIMMAGE

AFC	/ MOST YARDS FROM SCRIMMAGE									
			Total		Rushing			Receiving		
Rank	Player, Team	Yards	Att+Rec	Avg	Yards	Att	Avg	Yards	Rec	Avg
1)	Chubb, Cle. (RB)	496	87	5.7	459	81	5.7	37	6	6.2
2)	Hill, Mia. (WR)	482	33	14.6	5	2	2.5	477	31	15.4
3)	Jacobs, L.V. (RB)	426	82	5.2	336	70	4.8	90	12	7.5
4)	Diggs, Buf. (WR)	406	31	13.1	0	0		406	31	13.1
5)	Waddle, Mia. (WR)	398	23	17.3	17	2	8.5	381	21	18.1
6)	Henry, Ten. (RB)	397	84	4.7	306	76	4.0	91	8	11.4
7)	Taylor, Ind. (RB)	372	90	4.1	328	81	4.0	44	9	4.9
8)	*Pierce, Hou. (RB)	356	70	5.1	313	60	5.2	43	10	4.3
9)	Sutton, Den. (WR)	348	25	13.9	5	1	5.0	343	24	14.3
10)	Mixon, Cin. (RB)	340	99	3.4	224	82	2.7	116	17	6.8
11)	Kirk, Jac. (WR)	330	21	15.7	3	1	3.0	327	20	16.4
12)	Ekeler, LA-C (RB)	328	72	4.6	140	45	3.1	188	27	7.0
13)	Edwards-Helaire, K.C. (RB)	325	54	6.0	208	41	5.1	117	13	9.0
14)	Kelce, K.C. (TE)	323	27	12.0	1	1	1.0	322	26	12.4
15)	Jackson, Bal. (QB)	316	37	8.5	316	37	8.5	0	0	
16)	Higgins, Cin. (WR)	315	20	15.8	0	0		315	20	15.8
17)	Chase, Cin. (WR)	295	28	10.5	2	3	0.7	293	25	11.7
18)	J. Robinson, Jac. (RB)	292	65	4.5	259	59	4.4	33	6	5.5
19)	*Bre. Hall, NY-J (RB)	291	53	5.5	178	38	4.7	113	15	7.5
20)	Adams, L.V. (WR)	290	28	10.4	0	2	0.0	290	26	11.2
21)	J. Williams, Den. (RB)	280	63	4.4	204	47	4.3	76	16	4.8
22)	D. Harris, N.E. (RB)	275	60	4.6	246	53	4.6	29	7	4.1
	Hollins, L.V. (WR)	273		16.1	0	0		273		16.1
	Hunt, Cle. (RB)	273	57	4.8	200	46	4.3	73	11	6.6
25)	Singletary, Buf. (RB)	270	51	5.3	129	34	3.8	141	17	8.3
26)	Stevenson, N.E. (RB)	268	54	5.0	211	43	4.9	57	11	5.2
27)	Andrews, Bal. (TE)	263		10.5	3	1	3.0	260	24	10.8
28)	C. Davis, NY-J (WR)	261		17.4	0	0		261		17.4
29)	Williams, LA-C (WR)	258		14.3	0	0		258		14.3
30)	*G. Wilson, NY-J (WR)	253		12.0	-2	1	-2.0	255		12.8
31)	Harris, Pit. (RB)	250	68	3.7	202	58	3.5	48	10	4.8
32)	Bateman, Bal. (WR)	243		22.1	0	0		243		22.1
33)	Cooper, Cle. (WR)	228		11.4	0	0		228		11.4
	Agholor, N.E. (WR)	225		16.1	0	0		225		16.1
	Michael Carter, NY-J (RB)	225	52	4.3	137	37	3.7	88	15	5.9
	Etienne, Jac. (RB)	225	42	5.4	144	34	4.2	81		10.1
	Pittman, Ind. (WR)	224		11.2	0	0		224		11.2
	Smith-Schuster, K.C. (WR)	224		11.8	0	0		224		11.8
39)	Freiermuth, Pit. (TE)	223		12.4	0	0		223		12.4
40)	D. Johnson, Pit. (WR)	218	25	8.7	11	2	5.5	207	23	9.0
41)	Cooks, Hou. (WR)	215		10.8	0	0		215		10.8
42)	Everett, LA-C (TE)	211		13.2	0	0		211		13.2
43)	N. Collins, Hou. (WR)	207		18.8	0	0		207		18.8
44)	Mostert, Mia. (RB)	203	45	4.5	147	39	3.8	56	6	9.3
45)	Boyd, Cin. (WR)	202		16.8	0	0		202		16.8
46)	Njoku, Cle. (TE)	195		10.3	-6		-6.0	201		11.2
47)	Conklin, NY-J (TE)	192	21	9.1	0	0		192	21	9.1
48)	Parker, N.E. (WR)	189		23.6	0	0		189		23.6
- /	Gordon, Den. (RB)	188	45	4.2	139	37	3.8	49	8	6.1
	Moore, NY-J (WR)	188		11.1	-4		-2.0	192		12.8
100)	110010, 111 0 (1111)	100	Τ,		-		2.0	1/2	10	

WEEK 4 / THROUGH MONDAY, OCTOBER 3, 2022

	/ LEADERS IN FIRST DOWNS			
Rank	Player, Team	Rush	Rec	Tot
	Chubb, Cle. (RB)	21	2	23
1t)	Jacobs, L.V. (RB)	17	6	23
3)	Kelce, K.C. (TE)	1	21	22
4)	Chase, Cin. (WR)	0	20	20
5t)	Hill, Mia. (WR)	0	19	19
5t)	Taylor, Ind. (RB)	18	1	19
7t)	Chase, Cin. (WR) Hill, Mia. (WR) Taylor, Ind. (RB) Diggs, Buf. (WR) Hunt, Cle. (RB)	0	18	18
7t)	Hunt, Cle. (RB)	13	5	18
7t)	Waddle, Mia. (WR)	0	18	18
10)	Waddle, Mia. (WR) Andrews, Bal. (TE)	1	16	17
	Adams, L.V. (WR)	0	16	16
	Edwards-Helaire, K.C. (RB)	8	8	16
11t)	Ekeler, LA-C (RB)	7	9	16
	*Pierce, Hou. (RB)	15	1	16
	J. Robinson, Jac. (RB)	13	3	16
	Stevenson, N.E. (RB)	14		
	Sutton, Den. (WR)	0		
	Allen, Buf. (QB)	15		15
	*Bre. Hall, NY-J (RB)	9		15
	D. Harris, N.E. (RB)	13		
	Harris, Pit. (RB)		5	15
	Higgins, Cin. (WR)	0		
	Jackson, Bal. (QB)	15		
	Singletary, Buf. (RB)	6		
	Henry, Ten. (RB)	11		
	Kirk, Jac. (WR)	0	14	
	Mixon, Cin. (RB)	10		
	Cooper, Cle. (WR)	0		
	C. Davis, NY-J (WR)	0	13	
	J. Williams, Den. (RB)	9		
	Etienne, Jac. (RB)	7	5	12
	Freiermuth, Pit. (TE)	0	12	
	Hollins, L.V. (WR)	0		
	D. Johnson, Pit. (WR)	0	12	
	Njoku, Cle. (TE)	0	12	
	Pittman, Ind. (WR)	0	12	12
	*G. Wilson, NY-J (WR)	0		12
	Brissett, Cle. (QB)	11		
	Cooks, Hou. (WR)	0		11
	Michael Carter, NY-J (RB)	4		10
	Z. Jones, Jac. (WR)	0		10
	McKenzie, Buf. (WR)	1		10
	Moore, NY-J (WR)	0		
	Mostert, Mia. (RB)	7		10
	Palmer, LA-C (WR)	1		10
	Smith-Schuster, K.C. (WR)			
	Williams, LA-C (WR)	0	10	10
	Woods, Ten. (WR)	0		
	Bourne, N.E. (WR)	1	8	9
	Carter, LA-C (WR)	0	9	9
	Waller, L.V. (TE)		9	9
->0/		3	_	

AFC / LEADING PUNTERS

Opp Ret	
Rank Player, Team No Yards Lg Avg TB Blk Dwn OB Ret Yds	20 Avg
1) *Stonehouse, Ten. 19 1067 70 56.2 2 0 1 0 12 136	7 46.9
2) Townsend, K.C. 12 654 74 54.5 2 0 3 0 4 26	5 49.0
3) A. Cole, L.V. 12 626 66 52.2 0 0 3 1 6 108	4 43.2
4) Cooke, Jac. 12 594 61 49.5 1 0 2 1 7 49	3 43.8
5) Johnston, Hou. 20 984 64 49.2 0 0 1 1 13 118	11 43.3
6) *Stout, Bal. 14 657 64 46.9 2 0 1 2 6 58	4 39.9
7) Huber, Cin. 15 695 63 46.3 1 0 2 0 5 70	6 40.3
8) Waitman, Den. 21 967 57 46.0 3 0 3 0 9 54	10 40.6
9) Bojorquez, Cle. 15 690 63 46.0 2 0 4 5 3 44	8 40.4
10) Harvin, Pit. 21 964 69 45.9 2 0 1 1 10 63	4 41.0
11) Mann, NY-J 18 823 59 45.7 0 0 2 3 9 69	7 41.9
12) Morstead, Mia. 14 633 66 45.2 0 0 4 1 7 72	6 40.1
13) Haack, Ind. 14 627 70 44.8 0 0 3 3 4 19	8 43.4
14) Scott, LA-C 18 799 53 44.4 0 0 2 0 9 36	8 42.4
15) Bailey, N.E. 16 698 62 43.6 4 0 2 1 5 66	6 34.5

AFC / LEADING PUNTERS, NET AVERAGE

										Opp	Ret	In	Net
Rank	Player, Team	No	Yards	Lg	Avg	TB	Blk	Dwn	OB	Ret	Yds	20	Avg
1)	Townsend, K.C.	12	654	74	54.5	2	0	3	0	4	26	5	49.0
2)	*Stonehouse, Ten.	19	1067	70	56.2	2	0	1	0	12	136	7	46.9
3)	Cooke, Jac.	12	594	61	49.5	1	0	2	1	7	49	3	43.8
4)	Haack, Ind.	14	627	70	44.8	0	0	3	3	4	19	8	43.4
5)	Johnston, Hou.	20	984	64	49.2	0	0	1	1	13	118	11	43.3
6)	A. Cole, L.V.	12	626	66	52.2	0	0	3	1	6	108	4	43.2
7)	Scott, LA-C	18	799	53	44.4	0	0	2	0	9	36	8	42.4
8)	Mann, NY-J	18	823	59	45.7	0	0	2	3	9	69	7	41.9
9)	Harvin, Pit.	21	964	69	45.9	2	0	1	1	10	63	4	41.0
10)	Waitman, Den.	21	967	57	46.0	3	0	3	0	9	54	10	40.6
11)	Bojorquez, Cle.	15	690	63	46.0	2	0	4	5	3	44	8	40.4
12)	Huber, Cin.	15	695	63	46.3	1	0	2	0	5	70	6	40.3
13)	Morstead, Mia.	14	633	66	45.2	0	0	4	1	7	72	6	40.1
14)	*Stout, Bal.	14	657	64	46.9	2	0	1	2	6	58	4	39.9
15)	Bailey, N.E.	16	698	62	43.6	4	0	2	1	5	66	6	34.5

AFC / PUNT RETURN LEADERS

Rank	Player, Team	Ret	FC	Yards	Avg	Long	TD
1)	Duvernay, Bal.	5	3	77	15.4	43	0
2)	*Washington, Den.	9	1	137	15.2	30	0
3)	*Philips, Ten.	5	2	62	12.4	46	0
4)	Crowder, Buf.	9	4	100	11.1	20	0
5)	Taylor, Cin.	9	5	97	10.8	23	0
6)	Carter, LA-C	5	4	47	9.4	12	0
7)	Hines, Ind.	8	3	64	8.0	14	0
8)	*Moore, K.C.	9	4	71	7.9	15	0
9)	Olszewski, Pit.	5	2	36	7.2	20	0
10)	Bryant, N.E.	7	1	46	6.6	16	0
11)	Felton, Cle.	7	1	42	6.0	15	0
12)	Agnew, Jac.	8	4	35	4.4	13	0

AFC / KICKOFF RETURN LEADERS

Desele	Dlasses Maam	Da+	37	7	T	mp.
Rank	Player, Team	ket	Yards	Avg	гоид	ענ
1)	*Mar. Jones, N.E.	6	156	26.0	37	0
2)	*Haskins, Ten.	7	174	24.9	37	0
3)	*Ford, Cle.	6	145	24.2	44	0
4)	Berrios, NY-J	6	143	23.8	27	0
5)	*Pacheco, K.C.	9	207	23.0	42	0
6)	Carter, LA-C	8	152	19.0	30	0
7)	Mostert, Mia.	6	112	18.7	24	0
8)	*Washington, Den.	5	82	16.4	21	0

WEEK 4 / THROUGH MONDAY, OCTOBER 3, 2022

AFC / LEADERS IN INTERCEPTIONS

AFC / LEADERS IN INTERCEPTIONS					
Rank Player, Team	Int	Yards		Long	TD
 Poyer, Buf. 	4	6	1.5	6	0
<pre>2t) Fitzpatrick, Pit.</pre>	3	78	26.0	34	1
2t) M. Williams, Bal.	3	33	11.0	33	0
4t) Cisco, Jac.	2	60	30.0	59t	1
4t) Bell, Cin.	2	46	23.0	46	0
4t) Humphrey, Bal.	2	26	13.0	26	0
4t) Sutton, Pit.	2	26	13.0	26	0
4t) *Lloyd, Jac.	2	23	11.5	13	0
4t) *Pitre, Hou.	2	22	11.0	20	0
4t) Callahan, LA-C	2	11	5.5	9	0
4t) Joyner, NY-J	2	4	2.0	4	0
12t) *Ja. Watson, K.C.	1	99	99.0	99t	1
12t) Milano, Buf.	1	43	43.0	43t	1
12t) L. Wilson, Cin.	1	41	41.0	41	0
12t) *Ja. Jones, N.E.	1	40	40.0	40t	1
12t) Holland, Mia.	1	31	31.0	31	0
12t) Adderley, LA-C	1	30	30.0	30	0
12t) Byard, Ten.	1	24	24.0	24	0
12t) Basham Jr., Buf.	1	21	21.0	21	0
12t) Tranquill, LA-C	1	20	20.0	20	0
12t) Jo. Jones, N.E.	1	15	15.0	15	0
12t) A. Davis, NY-J	1	14	14.0	14	0
12t) Hughes, Hou.	1	14	14.0	14	0
12t) Harmon, L.V.	1	13	13.0	13	0
12t) Mills, N.E.	1	13	13.0	13	0
12t) Jenkins, Jac.	1	10	10.0	10	0
12t) *Walker, Jac.	1	9	9.0	9	0
12t) Peters, Bal.	1	8	8.0	8	0
12t) Robertson, L.V.	1	7	7.0	7	0
12t) Campbell, Jac.	1	3	3.0	3	0
12t) Jackson, Buf.	1	2	2.0	2	0
12t) Bates, Cin.	1	1	1.0	1	0
12t) Griffith, Den.	1	1	1.0	1	0
12t) Bynes, Bal.	1	0	0.0	0	0
12t) Carter II, NY-J	1	0	0.0	0	0
12t) Hooker, Ten.	1	0	0.0	0	0
12t) Kirksey, Hou.	1	0	0.0	0	0
12t) McLeod, Ind.	1	0	0.0	0	0
12t) Reed, NY-J	1	0	0.0	0	0
12t) Samuel Jr., LA-C	1	0	0.0	0	0
12t) Tart, Ten.	1	0	0.0	0	0
12t) Ward, Cle.	1	0	0.0	0	0
12t) T. Watt, Pit.	1	0	0.0	0	0
12t) Whitehead, NY-J	1	0	0.0	0	0
12t) Witherspoon, Pit.	1	0	0.0	0	0
12t) Delpit, Cle.	1	-4	-4.0	-4	0

A EC	/ LEADERS IN SACKS	
	Player, Team	Sacks
	Highsmith, Pit. (LB)	5.5
2)	Mack, LA-C (LB)	5.0
	Crosby, L.V. (DE)	4.0
3t.)	Hughes, Hou. (DE)	4.0
3t.)	Hughes, Hou. (DE) Judon, N.E. (LB)	4.0
	Rousseau, Buf. (DE)	4.0
	Weaver, Ten. (LB)	4.0
3t)	Wise, N.E. (DE)	4.0
9t.)	Allen, Jac. (LB)	3.0
	Autry, Ten. (DT)	3.0
9t)	Chubb, Den. (LB)	3.0
9t)	Chubb, Den. (LB) Garrett, Cle. (DE)	3.0
9t)		3.0
,	Paye, Ind. (DE)	3.0
9t)	Sneed, K.C. (DB)	3.0
	R. Green, Hou. (DL)	2.5
	Hendrickson, Cin. (DE)	2.5
	Quinn. Williams, NY-J (DE)	2.5
	Bolton, K.C. (LB)	2.0
19t)	Dunlap, K.C. (DE)	2.0
	Gregory, Den. (LB)	2.0
19t)	Houston, Bal. (LB)	2.0
19t)	Ingram, Mia. (LB)	2.0
	C. Jones, K.C. (DT)	2.0
19t)	Dr. Jones, Den. (DE)	2.0
19t)	Simmons, Ten. (NT)	2.0
27t)	Bosa, LA-C (LB)	1.5
	Clowney, Cle. (DE)	1.5
27t)	Epenesa, Buf. (DE)	1.5
	Fox, LA-C (DE)	1.5
27t)	Gotsis, Jac. (DE)	1.5
27t)	Greenard, Hou. (DE)	1.5
27t)	B. Hill, Cin. (DT)	1.5
27t)	Holland, Mia. (DB)	1.5
	*J. Johnson, NY-J (DE)	1.5
	Lawson, NY-J (LB)	1.5
	Madubuike, Bal. (DE)	1.5
	Phillips, Buf. (DT)	1.5
	Queen, Bal. (LB)	1.5
27t)	Smoot, Jac. (DE)	1.5

WEEK 4 / THROUGH MONDAY, OCTOBER 3, 2022

AFC / FUMBLE RECOVERIES			
Rank Player, Team		OffRec	
1) Cann, Hou.	3 2	3 2	0
2t) Allen, Buf. 2t) Davis, Bal.	2	2	0
2t) Dupree, Ten.	2	0	2
2t) B. Hill, Cin.	2	0	2
2t) Ingram, Mia.	2	0	2
2t) Oluokun, Jac.	2	0	2
2t) *Pacheco, K.C.	2	2	0
2t) Ryan, Ind.	2	2	0
10t) Akins, Hou.	1	1	0
10t) *Avery, Ten. 10t) Basham Jr., Buf.	1 1	1	0 1
10t) Bourne, N.E.	1	1	0
10t) Brown, Buf.	1	1	0
10t) Bryant, N.E.	1	1	0
10t) Buckner, Ind.	1	0	1
10t) Clowney, Cle.	1	0	1
10t) Crowder, Buf.	1	1	0
10t) Dodson, Buf.	1	0	1
10t) Edwards-Helaire, K.C. 10t) Ekeler, LA-C	1 1	1 1	0
10t) Flowers, Cin.	1	1	0
10t) Fulton, Ten.	1	0	1
10t) Gordon, Den.	1	1	0
10t) Granson, Ind.	1	0	1
10t) Henne, K.C.	1	1	0
10t) Henry, Ten.	1	1	0
10t) Ca. Heyward, Pit.	1	0	1
10t) Hines, Ind. 10t) T. Howard, Hou.	1 1	1 1	0
10t) Humphrey, Bal.	1	0	1
10t) Jackson, Den.	1	0	1
10t) Jewell, Den.	1	0	1
10t) D. Johnson, Pit.	1	1	0
10t) C. Jones, K.C.	1	0	1
10t) *Ja. Jones, N.E.	1	0	1
10t) Kirk, Jac.	1	1	0
10t) Kirksey, Hou. 10t) Lee, K.C.	1 1	0	1 1
10t) Miller, Cle.	1	1	0
10t) Miller, L.V.	1	1	0
10t) *Mitchell, NY-J	1	1	0
10t) Mixon, Cin.	1	1	0
10t) Moreau, L.V.	1	1	0
10t) Mosley, NY-J	1	0	1
10t) Peppers, N.E.	1 1	0 1	1
10t) Perine, Cin. 10t) Peters, Bal.	1	0	1
10t) Phillips, Mia.	1	0	1
10t) Pierre, Pit.	1	1	0
10t) *Pitre, Hou.	1	1	0
10t) Pryor, Ind.	1	1	0
10t) Reader, Cin.	1	0	1
10t) Reeves-Maybin, Hou.	1	0	1
10t) Renfrow, L.V.	1 1	1	0
10t) Robertson, L.V. 10t) Rodgers, Ind.	1	1	1
10t) *Schooler, N.E.	1	0	1
10t) Simmons, Den.	1	0	1
10t) Simpson, L.V.	1	1	0
10t) B. Smith, Ind.	1	1	0
10t) Sneed, K.C.	1	0	1
10t) Taylor, Ind.	1	1	0
10t) Vera-Tucker, NY-J	1 1	1	0 1
10t) Ward, Cle. 10t) *Warren, Pit.	1	1	0
10t) Westbrook-Ikhine, Ten.	1	1	0
10t) C. Williams, Mia.	1	1	0
10t) M. Williams, Bal.	1	0	1
10t) *G. Wilson, NY-J	1	1	0
10t) Wilson, Den.	1	1	0

WEEK 4 / THROUGH MONDAY, OCTOBER 3, 2022

APC .	/ OFFENSIVE FUMBLE RECOVER	RIES				
	Player, Team		Yards		Long	
1)	Cann, Hou.	3	0		0	0
2t)	Allen, Buf.	2	0	0.0	0	0
2t)		2	0			0
	*Pacheco, K.C.	2 2	0		0	0
	Ryan, Ind. Akins, Hou.	1	0		0	0
6t)	*Avery, Ten.	1	0		0	0
6t)	Bourne, N.E.	1	0		0	0
6t)	Brown, Buf.	1	0		0	0
	Bryant, N.E.	1	0	0.0	0	0
6t)	Crowder, Buf.	1	0		0	0
6t)	Edwards-Helaire, K.C.	1	0	0.0	0	0
6t)	Ekeler, LA-C	1	0	0.0	0	0
6t)	Flowers, Cin.	1	0	0.0	0	0
6t)	Gordon, Den.	1	0		0	0
	Henne, K.C.	1	0	0.0	0	0
6t)	Henry, Ten.	1	0		0	0
6t)	Hines, Ind.	1	0	0.0	0	0
	T. Howard, Hou.	1	0		0	0
	D. Johnson, Pit.	1	0	0.0	0	0
	Kirk, Jac. Miller, Cle.	1	0	0.0	0	0
	Miller, L.V.	1	0		0	0
6t)	*Mitchell, NY-J	1	0	0.0	0	0
	Mixon, Cin.	1	0		0	0
	Moreau, L.V.	1	0		0	0
	Perine, Cin.	1	0		0	0
	Pierre, Pit.	1	0		0	0
	*Pitre, Hou.	1	0	0.0	0	0
	Pryor, Ind.	1	0	0.0	0	0
6t)	Renfrow, L.V.	1	0	0.0	0	0
6t)	Simpson, L.V.	1	0		0	0
	B. Smith, Ind.	1	0		0	0
6t)	Taylor, Ind.	1	0		0	0
6t)	Vera-Tucker, NY-J	1	0		0	0
6t)	*Warren, Pit.	1 1	0		0	0
	Westbrook-Ikhine, Ten. C. Williams, Mia.	1	0		0	0
	*G. Wilson, NY-J	1	0		0	0
6t)	Wilson, Den.	1		0.0		0
	Rodgers, Ind.	1		-3.0	-3	0
AFC .						
	/ DEFENSIVE FUMBLE RECOVER	RIES				
Rank	/ DEFENSIVE FUMBLE RECOVER Player, Team		Yards	Avg	Long	TD
1t)		Ret 2	3	1.5	2t	1
1t) 1t)	Player, Team Ingram, Mia. Dupree, Ten.	Ret 2 2	3 2	1.5	2t 2	1 0
1t) 1t) 1t)	Player, Team Ingram, Mia. Dupree, Ten. B. Hill, Cin.	Ret 2 2 2	3 2 0	1.5 1.0 0.0	2t 2 0	1 0 0
1t) 1t) 1t) 1t)	Player, Team Ingram, Mia. Dupree, Ten. B. Hill, Cin. Oluokun, Jac.	Ret 2 2 2 2	3 2 0 0	1.5 1.0 0.0 0.0	2t 2 0 0	1 0 0 0
1t) 1t) 1t) 1t) 5t)	Player, Team Ingram, Mia. Dupree, Ten. B. Hill, Cin. Oluokun, Jac. Robertson, L.V.	Ret 2 2 2 2 2	3 2 0 0 68	1.5 1.0 0.0 0.0 68.0	2t 2 0 0 68t	1 0 0 0
1t) 1t) 1t) 1t) 5t)	Player, Team Ingram, Mia. Dupree, Ten. B. Hill, Cin. Oluokun, Jac. Robertson, L.V. Simmons, Den.	Ret 2 2 2 2 2 1	3 2 0 0 68 17	1.5 1.0 0.0 0.0 68.0 17.0	2t 2 0 0 68t 17	1 0 0 0 1
1t) 1t) 1t) 1t) 5t) 5t)	Player, Team Ingram, Mia. Dupree, Ten. B. Hill, Cin. Oluokun, Jac. Robertson, L.V. Simmons, Den. Peppers, N.E.	Ret 2 2 2 2 1 1	3 2 0 0 68 17 12	1.5 1.0 0.0 0.0 68.0 17.0 12.0	2t 2 0 0 68t 17 12	1 0 0 0 1 0
1t) 1t) 1t) 1t) 5t) 5t) 5t)	Player, Team Ingram, Mia. Dupree, Ten. B. Hill, Cin. Oluokun, Jac. Robertson, L.V. Simmons, Den. Peppers, N.E. Sneed, K.C.	Ret 2 2 2 2 2 1 1 1	3 2 0 0 68 17 12 5	1.5 1.0 0.0 0.0 68.0 17.0 12.0 5.0	2t 2 0 0 68t 17 12 5	1 0 0 0 1 0 0
1t) 1t) 1t) 5t) 5t) 5t) 5t) 5t)	Player, Team Ingram, Mia. Dupree, Ten. B. Hill, Cin. Oluokun, Jac. Robertson, L.V. Simmons, Den. Peppers, N.E. Sneed, K.C. C. Jones, K.C.	Ret 2 2 2 2 1 1 1 1	3 2 0 0 68 17 12 5	1.5 1.0 0.0 0.0 68.0 17.0 12.0 5.0 2.0	2t 2 0 0 68t 17 12 5	1 0 0 0 1 0 0 0
1t) 1t) 1t) 1t) 5t) 5t) 5t) 5t) 5t)	Player, Team Ingram, Mia. Dupree, Ten. B. Hill, Cin. Oluokun, Jac. Robertson, L.V. Simmons, Den. Peppers, N.E. Sneed, K.C. C. Jones, K.C. Basham Jr., Buf.	Ret 2 2 2 2 1 1 1 1	3 2 0 0 68 17 12 5 2	1.5 1.0 0.0 0.0 68.0 17.0 12.0 5.0 2.0	2t 2 0 0 68t 17 12 5 2	1 0 0 0 1 0 0 0 0
1t) 1t) 1t) 5t) 5t) 5t) 5t) 5t) 5t) 5t)	Player, Team Ingram, Mia. Dupree, Ten. B. Hill, Cin. Oluokun, Jac. Robertson, L.V. Simmons, Den. Peppers, N.E. Sneed, K.C. C. Jones, K.C. Basham Jr., Buf. Buckner, Ind.	Ret 2 2 2 2 1 1 1 1 1	3 2 0 0 68 17 12 5 2	1.5 1.0 0.0 0.0 68.0 17.0 12.0 5.0 2.0 1.0	2t 2 0 0 68t 17 12 5 2	1 0 0 0 1 0 0 0 0
1t) 1t) 1t) 5t) 5t) 5t) 5t) 5t) 5t) 5t)	Player, Team Ingram, Mia. Dupree, Ten. B. Hill, Cin. Oluokun, Jac. Robertson, L.V. Simmons, Den. Peppers, N.E. Sneed, K.C. C. Jones, K.C. Basham Jr., Buf. Buckner, Ind. Clowney, Cle.	Ret 2 2 2 2 1 1 1 1 1 1 1 1 1 1 1 1 1 1 1	3 2 0 0 68 17 12 5 2 1 0	1.5 1.0 0.0 0.0 68.0 17.0 12.0 5.0 2.0 1.0 0.0	2t 2 0 0 68t 17 12 5 2 1 0	1 0 0 0 1 0 0 0 0 0
1t) 1t) 1t) 1t) 5t) 5t) 5t) 5t) 5t) 5t) 5t)	Player, Team Ingram, Mia. Dupree, Ten. B. Hill, Cin. Oluokun, Jac. Robertson, L.V. Simmons, Den. Peppers, N.E. Sneed, K.C. C. Jones, K.C. Basham Jr., Buf. Buckner, Ind. Clowney, Cle. Dodson, Buf.	Ret 2 2 2 2 1 1 1 1 1	3 2 0 0 68 17 12 5 2	1.5 1.0 0.0 0.0 68.0 17.0 12.0 5.0 2.0 1.0	2t 2 0 0 68t 17 12 5 2 1 0 0	1 0 0 0 1 0 0 0 0 0 0
1t) 1t) 1t) 5t) 5t) 5t) 5t) 5t) 5t) 5t)	Player, Team Ingram, Mia. Dupree, Ten. B. Hill, Cin. Oluokun, Jac. Robertson, L.V. Simmons, Den. Peppers, N.E. Sneed, K.C. C. Jones, K.C. Basham Jr., Buf. Buckner, Ind. Clowney, Cle.	Ret 2 2 2 2 2 1 1 1 1 1 1 1 1 1 1 1 1 1 1	3 2 0 0 68 17 12 5 2 1 0 0	1.5 1.0 0.0 0.0 68.0 17.0 12.0 5.0 2.0 1.0 0.0 0.0	2t 2 0 0 68t 17 12 5 2 1 0	1 0 0 0 1 0 0 0 0 0
1t) 1t) 1t) 1t) 5t) 5t) 5t) 5t) 5t) 5t) 5t) 5t)	Player, Team Ingram, Mia. Dupree, Ten. B. Hill, Cin. Oluokun, Jac. Robertson, L.V. Simmons, Den. Peppers, N.E. Sneed, K.C. C. Jones, K.C. Basham Jr., Buf. Buckner, Ind. Clowney, Cle. Dodson, Buf. Fulton, Ten. Granson, Ind.	Ret 2 2 2 2 1 1 1 1 1 1 1 1 1 1 1 1 1 1 1	3 2 0 0 68 17 12 5 2 1 0 0	1.5 1.0 0.0 0.0 68.0 17.0 12.0 5.0 2.0 1.0 0.0 0.0	2t 2 0 0 68t 17 12 5 2 1 0 0	1 0 0 0 1 0 0 0 0 0 0
1t) 1t) 1t) 5t) 5t) 5t) 5t) 5t) 5t) 5t) 5t) 5t) 5	Player, Team Ingram, Mia. Dupree, Ten. B. Hill, Cin. Oluokun, Jac. Robertson, L.V. Simmons, Den. Peppers, N.E. Sneed, K.C. C. Jones, K.C. Basham Jr., Buf. Buckner, Ind. Clowney, Cle. Dodson, Buf. Fulton, Ten.	Ret 2 2 2 2 2 1 1 1 1 1 1 1 1 1 1 1 1 1 1	3 2 0 0 68 17 12 5 2 1 0 0 0	1.5 1.0 0.0 0.0 68.0 17.0 12.0 5.0 2.0 1.0 0.0 0.0 0.0	2t 2 0 0 68t 17 12 5 2 1 0 0	1 0 0 0 1 0 0 0 0 0 0 0 0
1t) 1t) 1t) 5t) 5t) 5t) 5t) 5t) 5t) 5t) 5t) 5t) 5	Player, Team Ingram, Mia. Dupree, Ten. B. Hill, Cin. Oluokun, Jac. Robertson, L.V. Simmons, Den. Peppers, N.E. Sneed, K.C. C. Jones, K.C. Basham Jr., Buf. Buckner, Ind. Clowney, Cle. Dodson, Buf. Fulton, Ten. Granson, Ind. Ca. Heyward, Pit.	Ret 2 2 2 2 2 1 1 1 1 1 1 1 1 1 1 1 1 1 1	3 2 0 0 68 17 12 5 2 1 0 0 0 0	1.5 1.0 0.0 0.0 68.0 17.0 12.0 5.0 2.0 1.0 0.0 0.0 0.0	2t 2 0 0 68t 17 12 5 2 1 0 0 0	1 0 0 0 0 0 0 0 0 0 0 0 0 0 0
1t) 1t) 1t) 5t) 5t) 5t) 5t) 5t) 5t) 5t) 5t) 5t) 5	Player, Team Ingram, Mia. Dupree, Ten. B. Hill, Cin. Oluokun, Jac. Robertson, L.V. Simmons, Den. Peppers, N.E. Sneed, K.C. C. Jones, K.C. Basham Jr., Buf. Buckner, Ind. Clowney, Cle. Dodson, Buf. Fulton, Ten. Granson, Ind. Ca. Heyward, Pit. Humphrey, Bal.	Ret 2 2 2 2 2 1 1 1 1 1 1 1 1 1 1 1 1 1 1	3 2 0 0 68 17 12 5 2 1 0 0 0 0	1.5 1.0 0.0 0.0 68.0 17.0 12.0 5.0 2.0 1.0 0.0 0.0 0.0 0.0 0.0	2t 2 0 0 68t 17 12 5 2 1 0 0 0 0	1 0 0 0 0 0 0 0 0 0 0 0 0 0 0 0 0
1t) 1t) 1t) 5t) 5t) 5t) 5t) 5t) 5t) 5t) 5t) 5t) 5	Player, Team Ingram, Mia. Dupree, Ten. B. Hill, Cin. Oluokun, Jac. Robertson, L.V. Simmons, Den. Peppers, N.E. Sneed, K.C. C. Jones, K.C. Basham Jr., Buf. Buckner, Ind. Clowney, Cle. Dodson, Buf. Fulton, Ten. Granson, Ind. Ca. Heyward, Pit. Humphrey, Bal. Jackson, Den. Jewell, Den. *Ja. Jones, N.E.	Ret 2 2 2 2 2 1 1 1 1 1 1 1 1 1 1 1 1 1 1	3 2 0 0 68 17 12 5 2 1 0 0 0 0 0 0	1.5 1.0 0.0 0.0 68.0 17.0 12.0 5.0 0.0 0.0 0.0 0.0 0.0 0.0 0.0 0.0	2t 2 0 0 68t 17 125 5 2 1 0 0 0 0 0 0	1 0 0 0 1 0 0 0 0 0 0 0 0 0 0 0 0 0 0 0
1t) 1t) 1t) 5t) 5t) 5t) 5t) 5t) 5t) 5t) 5t) 5t) 5	Player, Team Ingram, Mia. Dupree, Ten. B. Hill, Cin. Oluokun, Jac. Robertson, L.V. Simmons, Den. Peppers, N.E. Sneed, K.C. C. Jones, K.C. Basham Jr., Buf. Buckner, Ind. Clowney, Cle. Dodson, Buf. Fulton, Ten. Granson, Ind. Ca. Heyward, Pit. Humphrey, Bal. Jackson, Den. Jewell, Den. *Ja. Jones, N.E. Kirksey, Hou.	Ret 2 2 2 2 1 1 1 1 1 1 1 1 1 1 1 1 1 1 1	3 2 0 0 68 17 12 5 2 1 0 0 0 0 0 0 0	1.5 1.0 0.0 0.0 68.0 12.0 5.0 1.0 0.0 0.0 0.0 0.0 0.0 0.0 0.0	2t 2 0 0 68t 17 12 5 2 1 0 0 0 0 0 0	1 0 0 0 0 0 0 0 0 0 0 0 0 0 0 0 0 0 0 0
1t) 1t) 1t) 5t) 5t) 5t) 5t) 5t) 5t) 5t) 5t) 5t) 5	Player, Team Ingram, Mia. Dupree, Ten. B. Hill, Cin. Oluokun, Jac. Robertson, L.V. Simmons, Den. Peppers, N.E. Sneed, K.C. C. Jones, K.C. Basham Jr., Buf. Buckner, Ind. Clowney, Cle. Dodson, Buf. Fulton, Ten. Granson, Ind. Ca. Heyward, Pit. Humphrey, Bal. Jackson, Den. Jewell, Den. *Ja. Jones, N.E. Kirksey, Hou. Lee, K.C.	Ret 2 2 2 2 1 1 1 1 1 1 1 1 1 1 1 1 1 1 1	3 2 0 0 68 17 12 5 2 1 0 0 0 0 0 0 0	1.5 1.0 0.0 68.0 17.0 12.0 5.0 0.0 0.0 0.0 0.0 0.0 0.0 0.0 0.0 0	2t 2 0 0 68t 17 12 5 2 1 0 0 0 0 0 0 0	
1t) 1t) 1t) 5t) 5t) 5t) 5t) 5t) 5t) 5t) 5t) 5t) 5	Player, Team Ingram, Mia. Dupree, Ten. B. Hill, Cin. Oluokun, Jac. Robertson, L.V. Simmons, Den. Peppers, N.E. Sneed, K.C. C. Jones, K.C. Basham Jr., Buf. Buckner, Ind. Clowney, Cle. Dodson, Buf. Fulton, Ten. Granson, Ind. Ca. Heyward, Pit. Humphrey, Bal. Jackson, Den. Jewell, Den. *Ja. Jones, N.E. Kirksey, Hou. Lee, K.C. Mosley, NY-J	Ret 2 2 2 2 1 1 1 1 1 1 1 1 1 1 1 1 1 1 1	3 2 0 0 68 17 12 5 2 1 0 0 0 0 0 0 0 0	1.5 1.0 0.0 68.0 17.0 12.0 5.0 2.0 0.0 0.0 0.0 0.0 0.0 0.0 0.0 0.0 0	2t 2 0 0 68t 17 12 5 2 1 0 0 0 0 0 0 0 0	
1t) 1t) 1t) 1t) 5t) 5t) 5t) 5t) 5t) 5t) 5t) 5t) 5t) 5	Player, Team Ingram, Mia. Dupree, Ten. B. Hill, Cin. Oluokun, Jac. Robertson, L.V. Simmons, Den. Peppers, N.E. Sneed, K.C. C. Jones, K.C. Basham Jr., Buf. Buckner, Ind. Clowney, Cle. Dodson, Buf. Fulton, Ten. Granson, Ind. Ca. Heyward, Pit. Humphrey, Bal. Jackson, Den. Jewell, Den. *Ja. Jones, N.E. Kirksey, Hou. Lee, K.C. Mosley, NY-J Peters, Bal.	Ret 2 2 2 2 1 1 1 1 1 1 1 1 1 1 1 1 1 1 1	3 2 0 0 68 17 12 5 2 1 0 0 0 0 0 0 0 0 0	1.5 1.0 0.0 0.0 68.0 17.0 12.0 5.0 2.0 1.0 0.0 0.0 0.0 0.0 0.0 0.0 0.0 0.0 0	2t 2 0 0 68t 17 12 5 2 1 0 0 0 0 0 0 0 0 0	1 0 0 0 0 0 0 0 0 0 0 0 0 0 0 0 0 0 0 0
1t) 1t) 1t) 1t) 5t) 5t) 5t) 5t) 5t) 5t) 5t) 5t) 5t) 5	Player, Team Ingram, Mia. Dupree, Ten. B. Hill, Cin. Oluokun, Jac. Robertson, L.V. Simmons, Den. Peppers, N.E. Sneed, K.C. C. Jones, K.C. Basham Jr., Buf. Buckner, Ind. Clowney, Cle. Dodson, Buf. Fulton, Ten. Granson, Ind. Ca. Heyward, Pit. Humphrey, Bal. Jackson, Den. Jewell, Den. *Ja. Jones, N.E. Kirksey, Hou. Lee, K.C. Mosley, NY-J Peters, Bal. Phillips, Mia.	Ret 2 2 2 2 1 1 1 1 1 1 1 1 1 1 1 1 1 1 1	3 2 0 0 68 177 122 5 2 1 0 0 0 0 0 0 0 0 0	1.5 1.0 0.0 0.0 68.0 17.0 12.0 2.0 1.0 0.0 0.0 0.0 0.0 0.0 0.0 0.0 0.0 0	2t 2 0 0 68t 17 12 5 2 1 0 0 0 0 0 0 0 0 0 0	
1t) 1t) 1t) 5t) 5t) 5t) 5t) 5t) 5t) 5t) 5t) 5t) 5	Player, Team Ingram, Mia. Dupree, Ten. B. Hill, Cin. Oluokun, Jac. Robertson, L.V. Simmons, Den. Peppers, N.E. Sneed, K.C. C. Jones, K.C. Basham Jr., Buf. Buckner, Ind. Clowney, Cle. Dodson, Buf. Fulton, Ten. Granson, Ind. Ca. Heyward, Pit. Humphrey, Bal. Jackson, Den. Jewell, Den. *Ja. Jones, N.E. Kirksey, Hou. Lee, K.C. Mosley, NY-J Peters, Bal. Phillips, Mia. Reader, Cin.	Ret 2 2 2 2 1 1 1 1 1 1 1 1 1 1 1 1 1 1 1	3 2 0 0 68 17 122 5 2 1 0 0 0 0 0 0 0 0 0 0 0 0 0 0 0 0 0 0	1.5 1.0 0.0 0.0 68.0 17.0 12.0 0.0 0.0 0.0 0.0 0.0 0.0 0.0 0.0 0.0	2t 2 0 0 68t 17 12 5 2 1 0 0 0 0 0 0 0 0 0 0 0	
1t) 1t) 1t) 5t) 5t) 5t) 5t) 5t) 5t) 5t) 5t) 5t) 5	Player, Team Ingram, Mia. Dupree, Ten. B. Hill, Cin. Oluokun, Jac. Robertson, L.V. Simmons, Den. Peppers, N.E. Sneed, K.C. C. Jones, K.C. Basham Jr., Buf. Buckner, Ind. Clowney, Cle. Dodson, Buf. Fulton, Ten. Granson, Ind. Ca. Heyward, Pit. Humphrey, Bal. Jackson, Den. Jewell, Den. *Ja. Jones, N.E. Kirksey, Hou. Lee, K.C. Mosley, NY-J Peters, Bal. Phillips, Mia. Reader, Cin. Reeves-Maybin, Hou.	Ret 2 2 2 2 1 1 1 1 1 1 1 1 1 1 1 1 1 1 1	3 2 0 0 68 17 122 5 2 1 0 0 0 0 0 0 0 0 0 0 0 0 0 0 0 0 0 0	1.5 1.0 0.0 0.0 68.0 17.0 12.0 0.0 0.0 0.0 0.0 0.0 0.0 0.0 0.0 0.0	2t 2 0 0 68t 17 12 5 2 1 0 0 0 0 0 0 0 0 0 0 0 0 0 0 0 0 0 0	
1t) 1t) 1t) 5t) 5t) 5t) 5tt) 5tt) 5tt) 5	Player, Team Ingram, Mia. Dupree, Ten. B. Hill, Cin. Oluokun, Jac. Robertson, L.V. Simmons, Den. Peppers, N.E. Sneed, K.C. C. Jones, K.C. Basham Jr., Buf. Buckner, Ind. Clowney, Cle. Dodson, Buf. Fulton, Ten. Granson, Ind. Ca. Heyward, Pit. Humphrey, Bal. Jackson, Den. Jewell, Den. *Ja. Jones, N.E. Kirksey, Hou. Lee, K.C. Mosley, NY-J Peters, Bal. Phillips, Mia. Reader, Cin. Reeves-Maybin, Hou. *Schooler, N.E.	Ret 2 2 2 2 1 1 1 1 1 1 1 1 1 1 1 1 1 1 1	3 2 0 0 68 17 122 5 2 1 0 0 0 0 0 0 0 0 0 0 0 0 0 0 0 0 0 0	1.5 1.0 0.0 0.0 68.0 17.0 12.0 0.0 0.0 0.0 0.0 0.0 0.0 0.0 0.0 0.0	2t 2 0 0 68t 17 12 5 2 1 0 0 0 0 0 0 0 0 0 0 0 0 0 0 0 0 0 0	
1t) 1t) 1t) 5t) 5t) 5t) 5t) 5t) 5t) 5t) 5t) 5t) 5	Player, Team Ingram, Mia. Dupree, Ten. B. Hill, Cin. Oluokun, Jac. Robertson, L.V. Simmons, Den. Peppers, N.E. Sneed, K.C. C. Jones, K.C. Basham Jr., Buf. Buckner, Ind. Clowney, Cle. Dodson, Buf. Fulton, Ten. Granson, Ind. Ca. Heyward, Pit. Humphrey, Bal. Jackson, Den. Jewell, Den. *Ja. Jones, N.E. Kirksey, Hou. Lee, K.C. Mosley, NY-J Peters, Bal. Phillips, Mia. Reader, Cin. Reeves-Maybin, Hou.	Ret 2 2 2 2 1 1 1 1 1 1 1 1 1 1 1 1 1 1 1	3 2 0 0 68 17 122 5 2 1 0 0 0 0 0 0 0 0 0 0 0 0 0 0 0 0 0 0	1.5 1.0 0.0 0.0 68.0 17.0 12.0 0.0 0.0 0.0 0.0 0.0 0.0 0.0 0.0 0.0	2t 2 0 0 68t 17 12 5 2 1 0 0 0 0 0 0 0 0 0 0 0 0 0 0 0 0 0 0	

WEEK 4 / THROUGH MONDAY, OCTOBER 3, 2022

NFC /	LEADING	PASSERS
-------	---------	---------

			Pct		Avg		Pct		Pct	Rating
Player, Team	Att	Comp	Comp	Yds	Gain	TD	TD Long	Int	Int	Points
G. Smith, Sea.	132	102	77.3	1037	7.86	6	4.5 54	2	1.5	108.0
Goff, Det.	151	92	60.9	1126	7.46	11	7.3 81	3	2.0	99.9
Hurts, Phi.	123	82	66.7	1120	9.11	4	3.3 54	2	1.6	99.6
Brady, T.B.	155	106	68.4	1058	6.83	6	3.9 48	1	0.6	97.7
Rush, Dal.	102	62	60.8	737	7.23	4	3.9 46	0	0.0	95.9
Aa. Rodgers, G.B.	129	89	69.0	935	7.25	6	4.7 55	3	2.3	95.6
Garoppolo, S.F.	77	47	61.0	604	7.84	3	3.9 57t	1	1.3	93.2
K. Murray, Ariz	173	113	65.3	991	5.73	5	2.9 30	2	1.2	85.2
Cousins, Min.	157	99	63.1	1031	6.57	6	3.8 64	4	2.5	84.1
Wentz, Was.	172	107	62.2	1031	5.99	8	4.7 49t	5	2.9	82.3
Jones, NY-G	105	67	63.8	631	6.01	3	2.9 65t	2	1.9	81.9
Stafford, LA-R	150	106	70.7	1015	6.77	4	2.7 32	6	4.0	81.4
J. Winston, N.O.	115	73	63.5	858	7.46	4	3.5 51	5	4.3	79.5
Mariota, Atl.	98	57	58.2	779	7.95	3	3.1 42	4	4.1	76.9
Mayfield, Car.	117	64	54.7	747	6.38	4	3.4 75t	3	2.6	75.0
Fields, Chi.	67	34	50.7	471	7.03	2	3.0 56	4	6.0	58.7

NFC / LEADING PASSERS, RANKS

			Pct		Avg		Pct		Pct	Rating
Player, Team	Att	Comp	Comp	Yds	Gain	TD	TD Lor	ng Int	Int	Points
G. Smith, Sea.	7	5	1	4	3	3t	4	4t	5	1
Goff, Det.	5	7	12	1	6	1	1	8t	8	2
Hurts, Phi.	9	9	5	2	1	8t	11	4t	6	3
Brady, T.B.	4	3t	4	3	10	3t	7	2t	2	4
Rush, Dal.	13	13	13	13	8	8t	5	1	1	5
Aa. Rodgers, G.B.	8	8	3	9	7	3t	2t	8t	9	6
Garoppolo, S.F.	15	15	11	15	4 1	13t	6	2t	4	7
K. Murray, Ariz	1	1	6	8	16	7	14	4t	3	8
Cousins, Min.	3	6	9	5t	12	3t	8	11t	10	9
Wentz, Was.	2	2	10	5t	15	2	2t	14t	12	10
Jones, NY-G	12	11	7	14	14 1	13t	15	4t	7	11
Stafford, LA-R	6	3t	2	7	11	8t	16	16	13	12
J. Winston, N.O.	11	10	8	10	5	8t	9	14t	15	13
Mariota, Atl.	14	14	14	11	2 1	13t	12	11t	14	14
Mayfield, Car.	10	12	15	12	13	8t	10	8t	11	15
Fields, Chi.	16	16	16	16	9 1	16	13	11t	16	16

WEEK 4 / THROUGH MONDAY, OCTOBER 3, 2022

NFC	/ FOURTH-QUARTER PA	SSING LEA	ADERS								
Rank	Player, Team	Att	Comp	Comp%	Yards	YPA	TD	TD%	Int	Int%	Rating
1)	Mayfield, Car.	30	18	60.0	330	11.00	3	10.0	1	3.3	117.4
2)	Goff, Det.	43	27	62.8	324	7.53	5	11.6	1	2.3	114.9
3)	Brady, T.B.	45	32	71.1	298	6.62	3	6.7	1	2.2	101.9
4)	Aa. Rodgers, G.B.	34	23	67.6	254	7.47	1	2.9	0	0.0	99.4
5)	K. Murray, Ariz	51	32	62.7	292	5.73	3	5.9	0	0.0	97.8
6)	Rush, Dal.	38	23	60.5	222	5.84	2	5.3	0	0.0	94.4
7)	J. Winston, N.O.	48	33	68.8	534	11.13	4	8.3	5	10.4	93.9
8)	Dalton, N.O.	10	6	60.0	99	9.90	0	0.0	0	0.0	93.3
9)	Mariota, Atl.	23	14	60.9	185	8.04	1	4.3	1	4.3	82.7
10)	Cousins, Min.	47	28	59.6	344	7.32	1	2.1	1	2.1	80.5
11)	Wentz, Was.	70	45	64.3	407	5.81	3	4.3	3	4.3	76.3
12)	G. Smith, Sea.	33	23	69.7	214	6.48	0	0.0	1	3.0	74.6
13)	Fields, Chi.	14	8	57.1	86	6.14	1	7.1	2	14.3	59.5
14)	Stafford, LA-R	50	34	68.0	300	6.00	0	0.0	3	6.0	58.8
15)	Garoppolo, S.F.	19	11	57.9	130	6.84	0	0.0	1	5.3	56.9
16)	Hurts, Phi.	14	9	64.3	74	5.29	0	0.0	1	7.1	47.9
17)	Jones, NY-G	29	16	55.2	114	3.93	1	3.4	2	6.9	47.2
18)	Lance, S.F.	14	5	35.7	43	3.07	0	0.0	1	7.1	14.9
NFC	/ THIRD-DOWN PASSIN	G LEADERS	3								
	Player, Team		_	Comp%		YPA		TD%			Rating
1)	Goff, Det.	39	24	61.5	300	7.69	5	12.8	1		114.3
2)	Wentz, Was.	44	31	70.5	334	7.59	4	9.1	1		113.3
3)	Stafford, LA-R	35	24		270	7.71	2	5.7	0		110.4
4)	G. Smith, Sea.	30	22	73.3	238	7.93	1	3.3	0		107.4
5)	Hurts, Phi.	29	17	58.6	257	8.86	1	3.4	0	0.0	99.4
6)	Fields, Chi.	22	15	68.2	216	9.82	2	9.1	2	9.1	92.2
7)	J. Winston, N.O.	27	16	59.3	183	6.78	1	3.7	0	0.0	92.1
8)	Garoppolo, S.F.	27	15	55.6	194	7.19	1	3.7	0	0.0	90.7
9)	Brady, T.B.	37	23	62.2	238	6.43	2	5.4	1	2.7	87.4
10)	Aa. Rodgers, G.B.	34	22	64.7	228	6.71	2	5.9	2	5.9	79.0
11)	Rush, Dal.	30	13	43.3	173	5.77	1	3.3	0	0.0	73.3
12)	K. Murray, Ariz	39	18	46.2	165	4.23	4	10.3	2	5.1	71.0
13)	Jones, NY-G	34	18	52.9	171	5.03	0	0.0	1	2.9	54.9
14)	Cousins, Min.	37	19	51.4	202	5.46	1	2.7	2	5.4	54.1
15)	Mariota, Atl.	25	13	52.0	164	6.56	1	4.0	2	8.0	52.8
16)	Mayfield, Car.	30	15	50.0	136	4.53	1	3.3	2	6.7	46.0

WEEK 4 / THROUGH MONDAY, OCTOBER 3, 2022

NFC	/ LEADING RUSHERS					
	Player, Team	Att	Yards	Avg	Long	TD
1)	Barkley, NY-G	84	463	5.5	68	2
2)	Sanders, Phi.	72	356	4.9	35	3
3)	Patterson, Atl.	58	340	5.9	40	3
4)	A. Jones, G.B.	48	327	6.8	36	1
5)	Herbert, Chi.	52	317		52	3
6)	Penny, Sea.	49	292	6.0	41t	2
7)	Cook, Min.	63	279	4.4	16	1
8)	Jama. Williams, Det.	62	276	4.5	51t	6
9)	McCaffrey, Car.	58	270	4.7	49	1
10)	Wilson, S.F.	57	255	4.5	37	1
11)	Swift, Det.	27	231	8.6	50	1
12)	Elliott, Dal.	59	227	3.8	27	1
13)	Fournette, T.B.	60	224			0
14)	Dillon, G.B.	57	211	3.7	14	1
15)	Hurts, Phi. (QB)	53	205			4
16)	Jones, NY-G (QB)	31	193	6.2	21t	2
	Gibson, Was.	53	173	3.3	13	2
18)	Pollard, Dal.	36	162	4.5	46	1
19)	Montgomery, Chi.	35	159	4.5	28	0
20)	Fields, Chi. (QB)	34	147	4.3	29	1
21)	Conner, Ariz	45	145	3.2	10	1
22)	*Allgeier, Atl.	26	139	5.3	42	0
23)	Henderson, LA-R	34	138	4.1	18	1
24)	Ingram, N.O.	29	128	4.4	12	1
25)	C. Akers, LA-R	38	118		14t	1
	Hill, N.O. (TE)	12		9.7	57	2
27)	Samuel, S.F. (WR)	19		5.9	51	1
28)	Benjamin, Ariz	22	111	5.0	16	0
	Kamara, N.O.	24	100		27	0
30)	Mariota, Atl. (QB)	30	95			2
31)	K. Murray, Ariz (QB)	24	91		21	2
	D. Williams, Ariz	13	85		30	1
	Mattison, Min.	20	75		10	1
	St. Brown, Det. (WR)	2		34.0	58	0
	Lance, S.F. (QB)	16		4.2		0
	McKissic, Was.	17	65	3.8	33	0
	G. Smith, Sea. (QB)	17	64		17	1
	Wentz, Was. (QB)	12	62		18	0
	Huntley, Atl.	11	59			1
	C. Reynolds, Det.	11	59		21	0
41)	*Walker, Sea.	15	58		21	0
	Murray, N.O.	11	57			1
	Williams, Was.	6	54		23	0
	Gainwell, Phi.	15	52		10t	
	Samuel, Was. (WR)	8	51			0
	*Ebner, Chi.	13	43		11	0
	St. Brown, Chi. (WR)	2		21.5	41	0
	Breida, NY-G	10	41		13	0
	Mitchell, S.F.	6	41			0
50)	Mayfield, Car. (QB)	14	40	2.9	17	1

WEEK 4 / THROUGH MONDAY, OCTOBER 3, 2022

NFC /	/ THIRD-AND-ONE RUSHING	LEADERS	
Rank	Player, Team	Att	FD Pct
1t)	Elliott, Dal.	3	3 100.0
	Herbert, Chi.	2	2 100.0
1t)	Jones, NY-G	2	2 100.0
,	G. Smith, Sea.	2	2 100.0
	*Walker, Sea.	2	2 100.0
1t)	*R. White, T.B.	2	2 100.0
1t)	C. Akers, LA-R	1	1 100.0
1t)	Breida, NY-G	1	1 100.0
1t)	Brightwell, NY-G	1	1 100.0
1t)	Cook, Min.	1	1 100.0
1t)	Dillon, G.B.	1	1 100.0
1t)	Fields, Chi.	1	1 100.0
	Henderson, LA-R	1	1 100.0
1t)	Hill, N.O.	1	1 100.0
1t)	Ingram, N.O.	1	1 100.0
1t)	Jones, T.B.	1	1 100.0
1t)	Lance, S.F.	1	
1t)	Mattison, Min.	1	1 100.0
1t)	McCaffrey, Car.	1	
1t)	McKissic, Was.	1	1 100.0
1t)	K. Murray, Ariz	1	1 100.0
	Murray, N.O.	1	
	Penny, Sea.	1	
	Pollard, Dal.	1	
	Reagor, Min.	1	1 100.0
1t)	Rush, Dal.	1	
1t)	Stafford, LA-R	1	
1t)	Williams, Was.	1	
29)	Hurts, Phi.	4	3 75.0
30)	Conner, Ariz	7	
	Patterson, Atl.	2	
31t)	Sanders, Phi.	2	1 50.0
33)	Fournette, T.B.	4	1 25.0

WEEK 4 / THROUGH MONDAY, OCTOBER 3, 2022

NFC	/ LEADERS IN RECEPTIONS					
Rank	Player, Team	Rec	Yards	Avg	Long	TD
1)	Kupp, LA-R	42	402	9.6	28	3
2)	M. Brown, Ariz	30	339	11.3	26	2
3)	Jefferson, Min.	28	393	14.0	64	2
4)	Lockett, Sea.	27	302	11.2	34	0
5t)	Higbee, LA-R (TE)	26	244	9.4	26	0
	Samuel, Was.	26		8.4		2
7)	Brown, Phi.	25		16.2		1
8t)	Lamb, Dal.	23		12.5		2
	Metcalf, Sea.	23		12.3	54	1
	St. Brown, Det.	23	253	11.0	49	3
	Ertz, Ariz (TE)	22		8.2	23	2
	*Olave, N.O.	21		16.0		1
	Thielen, Min.	21		10.5		
	Dortch, Ariz	21		9.7		1
	Gage, T.B.	21	152			-
,	*Doubs, G.B.	19		9.7	23 34 13	2
	McCaffrey, Car. (RB)	19		7.3	34	1
	McKissic, Was. (RB)	19		6.4	13	0
	N. Brown, Dal.	18		15.2	45	1
	D. Smith, Phi.	18		14.8		1
	Hockenson, Det. (TE)	18		14.5		3
	Samuel, S.F.	18		13.7	57t	
	*London, Atl.	18		12.8		2
24)		17		14.3	28	2
	Goedert, Phi. (TE)	16		15.0	0.7	1
	Evans, T.B.	16		14.7		3
	Thomas, N.O.	16		10.7	21	3
	Fournette, T.B. (RB)	16		6.9		
		15		11.2		0
	Landry, N.O. James, NY-G	15		10.3	16	0
	Barkley, NY-G (RB)	15		7.1	21	0
	McLaurin, Was.	14		17.9		
	Aiyuk, S.F.	14		12.8	31	1
	=	13		11.8		_
	Shepard, NY-G	13			29	1
	Moore, Car.	13		10.6	29 27	1
	Thomas, Was. (TE)	13		8.2	23	1
	Tonyan, G.B. (TE)		100	8.2		
	Gibson, Was. (RB)	13 13		7.8 7.3	20	0
	Conner, Ariz (RB)					0
	R. Anderson, Car.	12 12		14.5 14.5	75t 32	1 2
	Lazard, G.B.	12		12.7		4
	*Dotson, Was.					
	Skowronek, LA-R	12		11.7	32	0
	Dissly, Sea. (TE)	12		9.7	38t	
	A. Jones, G.B. (RB)	12		6.8	22	1
	Osborn, Min.	11		10.7	28t	
	Brate, T.B. (TE)	11		9.1	19	0
	Zaccheaus, Atl.	10		17.4		1
	Cobb, G.B.	10		15.0		0
	K. Pitts, Atl. (TE)	10		15.0		0
	Godwin, T.B.	10		9.4		0
	I. Smith, Min. (TE)	10	91		17	1
48C)	Fant, Sea. (TE)	10	56	5.6	16	1

NFC	/ RECEIVING YARDAGE LEADERS					
_	Player, Team	Yards	Rec	Avg	Long	TD
1)	Brown, Phi.	404		16.2		1
2)	Kupp, LA-R	402	42	9.6	28	3
3)	Jefferson, Min.	393	28	14.0	64	2
4)	M. Brown, Ariz	339		11.3		2
5)	*Olave, N.O.	335		16.0	51	1
6)	Lockett, Sea.	302		11.2	34	0
7)	Lamb, Dal.	288		12.5	30t	2
8)	Metcalf, Sea.	284		12.3	54	1
9)	N. Brown, Dal.	274		15.2		1
10)	D. Smith, Phi.	266		14.8		1
11)	Hockenson, Det. (TE)	261		14.5	81	3
12)	St. Brown, Det.	253		11.0		3
13)	McLaurin, Was.	250		17.9		1
14)	Samuel, S.F.	246		13.7		1
15)	Higbee, LA-R (TE)	244		9.4	26	0
16)	J. Reynolds, Det.	243		14.3	28	2
17)	Goedert, Phi. (TE)	240		15.0		1
18)	Evans, T.B.	235		14.7	41	3
19)	*London, Atl.	231		12.8		2
20)	Thielen, Min.	221		10.5		1
21)	Samuel, Was.	219		8.4		2
22)	Dortch, Ariz	204		9.7	30	1
23)	*Doubs, G.B.	184		9.7	23	2
24)	Ertz, Ariz (TE)	181		8.2	23	2
25)		179		12.8	31	1
,	R. Anderson, Car.	174		14.5		1
	Lazard, G.B.	174		14.5	32	2
	Zaccheaus, Atl.	174		17.4	42	1
29)		171		10.7	21	3
30)	•	168		11.2		0
31)	2 '	155		10.3		0
32)		154		11.8		1
	*Dotson, Was.	152		12.7		4
	Gage, T.B.	152		7.2	15	1
	Cobb, G.B.	150		15.0	40	0
	K. Pitts, Atl. (TE)	150		15.0	28	0
37)	Skowronek, LA-R	140		11.7	32	0
	McCaffrey, Car. (RB)	138		7.3	34	1
	Moore, Car.	138		10.6	29	1
40)		123		24.6	48	0
41)		122		6.4	13	0
42)		121		15.1	56	0
43)	2 '	118		10.7	28t	1
	Dissly, Sea. (TE)	116		9.7	38t	3
	Ju. Johnson, N.O. (TE)	116		12.9	26	0
46)		115		19.2		1
,	Fournette, T.B. (RB)	111	16	6.9		1
	Watkins, G.B.	111		18.5	55	0
49)		107	15	7.1		0
	Thomas, Was. (TE)	106	13		27	1
	Tonyan, G.B. (TE)	106		8.2		1
5557	,,,,			0.2		_

WEEK 4 / THROUGH MONDAY, OCTOBER 3, 2022

NFC	/ THIRD-DOWN RECEIVING LEAD	ERS				
	Player, Team		Yards	Ava L	ona T	'D
1)	_	10	119	_		1
2)	Kupp, LA-R	9	112		28	1
3t)	Brown, Phi.	7	132	18.9	54	1
	St. Brown, Det.	7	95	13.6	49	2
	M. Brown, Ariz	7		12.1		1
3t)		7	80	11.4		3
	Samuel, Was.	7		10.9	15t	1
	McKissic, Was. (RB)	7		5.9		0
	Samuel, S.F.	6	111		57t	1
	Lockett, Sea.	6			17	0
	Higbee, LA-R (TE)	6		7.3	10	0
	N. Brown, Dal.	5	81		28	0
	Jennings, S.F.	5	78		44	0
	Cobb, G.B.	5	67		24	0
	James, NY-G	5	60	12.0	16	0
	Thomas, N.O.	5	59		21	1
	Metcalf, Sea.	5	55	11.0	15	0
	Al. Robinson, LA-R	5				1
	Hockenson, Det. (TE)	5			24	1
	Thielen, Min.	5	45		15	0
	Ertz, Ariz (TE)	5			16	2
	Evans, T.B.	4			41	0
	D. Smith, Phi.	4		15.5	31	0
	Thomas, Was. (TE)	4				0
	Chark, Det.	4				1
	Lazard, G.B.	4			32	0
	Perriman, T.B.	4			28t	1
	Jefferson, Min.	4			21	0
	I. Smith, Min. (TE)	4			17	0
	Kmet, Chi. (TE)	4			24	0
	Montgomery, Chi. (RB)	4	35		16	0
	Sills, NY-G	4			24	0
	Wilson, S.F. (RB)	4	33	8.8	14	0
	Brate, T.B. (TE)	4	29	7.3	11	0
	Pascal, Phi.	4	25	6.3	8	0
	Shepard, NY-G	4			10	0
22t)	A. Jones, G.B. (RB)	4	19	4.8	15	0
38t)	Skowronek, LA-R	3	61	20.3	32	0
38t)	K. Pitts, Atl. (TE)	3	46	15.3	19	0
	Zaccheaus, Atl.	3	44	14.7	26	0
38t)	McLaurin, Was.	3	41	13.7	17	0
38t)	Barkley, NY-G (RB)	3	40		21	0
	*Doubs, G.B.	3	25	8.3	13t	2
38t)	McCaffrey, Car. (RB)	3	25		13t	1
	Osborn, Min.	3	25	8.3	15	0
38t)	Dortch, Ariz	3	21	7.0	13	1
38t)	R. Anderson, Car.	3	20	6.7	12	0
	Landry, N.O.	3	20	6.7	10	0
38t)	Moore, Car.	3	19	6.3	16	0
	Aiyuk, S.F.	3	18	6.0	8	0
38t)	Gage, T.B.	3	14	4.7	10	1

WEEK 4 / THROUGH MONDAY, OCTOBER 3, 2022

NFC .	/ LEADING SCORERS, NONKICKE	RS					
Rank	Player, Team	TD	Rush	Rec	Ret	X2	Pts
1)	Jama. Williams, Det. (RB)	6	6	0	0	0	36
2)	*Dotson, Was. (WR)	4	0	4	0	1	26
3t)	Hurts, Phi. (QB)	4	4	0	0	0	24
3t)	Kupp, LA-R (WR)	4	1	3	0	0	24
5)	Hockenson, Det. (TE)	3	0	3	0	1	20
6t)	Dissly, Sea. (TE)	3	0	3	0	0	18
6t)	Evans, T.B. (WR)	3	0	3	0	0	18
6t)	Herbert, Chi. (RB)	3	3	0	0	0	18
6t)	Jefferson, Min. (WR)	3	1	2	0	0	18
6t)	Patterson, Atl. (RB)	3	3	0	0	0	18
6t)	Sanders, Phi. (RB)	3	3	0	0	0	18
6t)	St. Brown, Det. (WR)	3	0	3	0	0	18
6t)	Thomas, N.O. (WR)	3	0	3	0	0	18
14t)	Barkley, NY-G (RB)	2	2	0	0	1	14
14t)	Ertz, Ariz (TE)	2	0	2	0	1	14
14t)	*London, Atl. (WR)	2	0	2	0	1	14
14t)	K. Murray, Ariz (QB)	2	2	0	0	1	14
18t)	M. Brown, Ariz (WR)	2	0	2	0	0	12
18t)	*Doubs, G.B. (WR)	2	0	2	0	0	12
18t)	Gainwell, Phi. (RB)	2	2	0	0	0	12
18t)	Gibson, Was. (RB)	2	2	0	0	0	12
18t)	Hill, N.O. (TE)	2	2	0	0	0	12
18t)	A. Jones, G.B. (RB)	2	1	1	0	0	12
18t)	Jones, NY-G (QB)	2	2	0	0	0	12
18t)	Lamb, Dal. (WR)	2	0	2	0	0	12
18t)	Lazard, G.B. (WR)	2	0	2	0	0	12
18t)	Mariota, Atl. (QB)	2	2	0	0	0	12
18t)	Mattison, Min. (RB)	2	1	1	0	0	12
18t)	McCaffrey, Car. (RB)	2	1	1	0	0	12
18t)	Penny, Sea. (RB)	2	2	0	0	0	12
	J. Reynolds, Det. (WR)	2	0	2	0	0	12
18t)	Samuel, Was. (WR)	2	0	2	0	0	12
	Samuel, S.F. (WR)	2	1	1	0	0	12
18t)	Swift, Det. (RB)	2	1	1	0	0	12
35)	*Olave, N.O. (WR)	1	0	1	0	1	8

WEEK 4 / THROUGH MONDAY, OCTOBER 3, 2022

NFC .	/ LEADING SCORERS,	KICKERS					
Rank	Player, Team		PAT	FG	Pct	Long	Pts
1)	Koo, Atl.		9/9	10/12	.833	54	39
2)	Maher, Dal.		5/6	10/11	.909	54	35
3)	Succop, T.B.		7/7	9/10	.900	47	34
4t)	Gano, NY-G		5/5	9/11	.818	56	32
4t)	Joseph, Min.		8/9	8/10	.800	56	32
6)	Pineiro, Car.		6/6	8/8	1.000	54	30
7)	Myers, Sea.		11/11	6/ 7	.857	56	29
8)	Gay, LA-R		7/ 7	7/ 7	1.000	57	28
9)	Elliott, Phi.		13/14	4/5	.800	38	25
10)	Gould, S.F.		8/8	5/7	.714	51	23
11)	Prater, Ariz		4/4	6/6	1.000	49	22
12t)	Crosby, G.B.		9/9	4/ 4	1.000	40	21
12t)	Seibert, Det.		12/12	3/5	.600	48	21
14)	Lutz, N.O.		6/6	4/8	.500	60	18
15)	Santos, Chi.		4/6	4/ 4	1.000	50	16
16)	Badgley, Chi.		0/0	4/ 4	1.000	40	12
17)	Slye, Was.		4/5	1/ 1	1.000	45	7
18)	Eberle, Det.		2/ 4	1/ 1	1.000	49	5

NFC / TOUCHBACKS ON KICKOFFS

, recembracing on internet re	
Player, Team	TB
Maher, Dal.	18
Pinion, Atl.	18
Elliott, Phi.	16
Gay, LA-R	15
Myers, Sea.	15
Gano, NY-G	12
Joseph, Min.	12
Slye, Was.	12
Pineiro, Car.	11
*Camarda, T.B.	10
Lutz, N.O.	10
Prater, Ariz	10
Gould, S.F.	9
Santos, Chi.	9
Crosby, G.B.	5
Eberle, Det.	5
*Gill, Chi.	3
Seibert, Det.	3
	Player, Team Maher, Dal. Pinion, Atl. Elliott, Phi. Gay, LA-R Myers, Sea. Gano, NY-G Joseph, Min. Slye, Was. Pineiro, Car. *Camarda, T.B. Lutz, N.O. Prater, Ariz Gould, S.F. Santos, Chi. Crosby, G.B. Eberle, Det. *Gill, Chi.

WEEK 4 / THROUGH MONDAY, OCTOBER 3, 2022

NFC / MOST YARDS FROM SCRIMMAGE

NFC .	/ MOST YARDS FROM SCRIMMAGE		m-+-1		D		_	Dane		
Danle	Diameter Manua	37	Total Att+Rec	7	Yards	shing	-		eivi	_
1)	Player, Team	570	99	5.8	463	84	5.5	Yards 107	15	Avg 7.1
2)	Barkley, NY-G (RB)	422	43	9.8	20		20.0	402	42	9.6
3t)	Kupp, LA-R (WR)	408	60	6.8	327	48	6.8	81	12	6.8
3t)	A. Jones, G.B. (RB)	408	77	5.3	270	58	4.7	138	19	7.3
5)	McCaffrey, Car. (RB)	404		16.2	270	0		404		16.2
6)	Brown, Phi. (WR)	396		13.7	3	1	3.0	393		14.0
7)	Jefferson, Min. (WR)	391	80	4.9	356	72	4.9	353	20 8	4.4
,	Sanders, Phi. (RB)									
8)	Patterson, Atl. (RB)	368	62	5.9 9.7	340	58	5.9	28	4	7.0 13.7
9) 10)	Samuel, S.F. (WR)	359 354	37 57		113	19 52	5.9 6.1	246 37	18 5	7.4
,	Herbert, Chi. (RB)				317	5∠ 0	0.1			11.3
11)	M. Brown, Ariz (WR)	339 335	76	11.3	0 224	60	3.7	339 111	16	6.9
	Fournette, T.B. (RB)	335		16.0	0	0	3. / 	335		16.0
	*Olave, N.O. (WR)									
14)	Cook, Min. (RB)	326	72	4.5	279	63	4.4	47	9	5.2
15)	St. Brown, Det. (WR)	321		12.8	68		34.0	253		11.0
16)	Wilson, S.F. (RB)	313	64		255	57	4.5	58	7	8.3
	Penny, Sea. (RB)	308	53		292	49	6.0	16	4	4.0
	Swift, Det. (RB)	308	35	8.8	231	27	8.6	77	8	9.6
19)	Jama. Williams, Det. (RB)	306	67		276	62 0	4.5	30	5	6.0
20)	Lockett, Sea. (WR)	302 294		11.2	0			302		11.2
21)	Lamb, Dal. (WR)			12.3	6	1	6.0	288		12.5
22)	Metcalf, Sea. (WR)	284		12.3	0	0 57	3.7	284	23 9	12.3
23)	Dillon, G.B. (RB)	280 274	66	4.2 15.2	211	0	3.7	69 274		15.2
	N. Brown, Dal. (WR)	274	66	4.2		53	3.3		13	7.8
24L) 26)	Gibson, Was. (RB) Samuel, Was. (WR)	274	34		173 51	8	6.4	101 219	26	
20)	D. Smith, Phi. (WR)	266		14.8	0	0		266		14.8
28)	Hockenson, Det. (TE)	261		14.5	0	0		261		14.5
29)	McLaurin, Was. (WR)	257		17.1	7	1	7.0	250		17.9
30)	Elliott, Dal. (RB)	254	64	4.0	227	59	3.8	27	5	5.4
31)	Highee, LA-R (TE)	244	26	9.4	0	0		244	26	9.4
32)	J. Reynolds, Det. (WR)	244		14.3	0	0		244		14.3
,	Conner, Ariz (RB)	240	58	4.1	145	45	3.2	95	13	7.3
	Goedert, Phi. (TE)	240		15.0	143	-10		240		15.0
35)	Evans, T.B. (WR)	235		14.7	0	0		235		14.7
36)	Pollard, Dal. (RB)	233	43	5.4	162	36	4.5	71		10.1
37)	*London, Atl. (WR)	231		12.8	0	0		231		12.8
38)	Thielen, Min. (WR)	221		10.5	0	0		221		10.5
39)	Hurts, Phi. (QB)	205	53	3.9	205	53	3.9	0	0	
40)	Dortch, Ariz (WR)	204	21		0	0		204	21	9.7
41)	Montgomery, Chi. (RB)	197	40		159	35	4.5	38	5	
42)	*Doubs, G.B. (WR)	195	20	9.8	11		11.0	184	19	9.7
43)	Jones, NY-G (QB)	193	31	6.2	193	31	6.2	0	0	
44)	McKissic, Was. (RB)	187	36	5.2	65	17	3.8	122	19	6.4
45)	Aiyuk, S.F. (WR)	186		12.4	7	1	7.0	179		12.8
46)	Ertz, Ariz (TE)	181	22		0	0		181	22	8.2
47)	Benjamin, Ariz (RB)	180	31	5.8	111	22	5.0	69	9	7.7
48)	Henderson, LA-R (RB)	176	42	4.2	138	34	4.1	38	8	4.8
,	R. Anderson, Car. (WR)	174		14.5	0	0		174		14.5
	Lazard, G.B. (WR)	174		14.5	0	0		174		14.5
	Zaccheaus, Atl. (WR)	174		17.4	0	0		174		17.4
- /	, , , , , ,									

NFC .	/ LEADERS IN FIRST DOWNS			
	Player, Team	Rush	Rec	Tot
1)	Kupp, LA-R (WR)	1		27
2)	A. Jones, G.B. (RB)	18	4	22
3)	Patterson, Atl. (RB)	19	2	21
		15	4	19
4t)	Cook, Min. (RB) McCaffrey, Car. (RB)	15	4	19
4t)	Sanders, Phi. (RB)	18	1	19
7t)	Sanders, Phi. (RB) Barkley, NY-G (RB)	17	1	18
7t)	Brown, Phi. (WR)	0	18	18
7t)	Conner, Ariz (RB)	14	4	18
	Jones, NY-G (QB)	18	0	
	Jefferson, Min. (WR)	1	16	17
	Lamb, Dal. (WR)	1	16	17
	Jama. Williams, Det. (RB)	16		17
	M. Brown, Ariz (WR)	0	16	
14t)	Dillon, G.B. (RB)	13	3	16
	Samuel, Was. (WR)	3		16
	Thielen, Min. (WR)	0	16	16
	Gibson, Was. (RB)	11		15
	Herbert, Chi. (RB)	14	1	
	Penny, Sea. (RB)	13		
	N. Brown, Dal. (WR)	0		14
	Evans, T.B. (WR)	0		
	Fournette, T.B. (RB)	8		
	Hurts, Phi. (QB)	14		
	Lockett, Sea. (WR)	0		
	Higbee, LA-R (TE)	0		
	J. Reynolds, Det. (WR)	0		
	D. Smith, Phi. (WR)	0		
	St. Brown, Det. (WR)	1		
	Thomas, N.O. (WR)	0		
	Elliott, Dal. (RB)	11		
	Hockenson, Det. (TE)	0		
	*London, Atl. (WR)	0		
	Metcalf, Sea. (WR)	0		
	*Olave, N.O. (WR)	0		
	Samuel, S.F. (WR)	4		12
	Dortch, Ariz (WR)	0		
	Fields, Chi. (QB)	11		11
	Lazard, G.B. (WR)	0		11
	McKissic, Was. (RB)	4		11
	McLaurin, Was. (WR)	1		
	Ertz, Ariz (TE)	0		10
	Goedert, Phi. (TE)	0		
	Pollard, Dal. (RB)	8		10
	Swift, Det. (RB)	6		10
	Wilson, S.F. (RB)	9	1	10
	Aiyuk, S.F. (WR)	0	9	9
47t)	- · · · · · · · · · · · · · · · · · · ·	7	2	9
47t)	Moore, Car. (WR)	1	8	9
50t)		0	8	8
50t)		0	8	8
50t)		1	7	8
50t)		0	8	8
50t)		8	0	8
50t)	K. Pitts, Atl. (TE)	0	8	8
- 30 /	,,	3	Ü	Ü

NFC / LEADING PUNTERS

										Opp	Ret	In	Net
Rank	Player, Team	No	Yards	Lg	Avg	TB	Blk	Dwn	OB	Ret	Yds	20	Avg
1)	Gillan, NY-G	19	970	69	51.1	3	0	0	4	9	126	6	41.3
2)	Fox, Det.	14	693	63	49.5	0	0	1	1	8	73	4	44.3
3)	Dixon, LA-R	11	544	60	49.5	0	1	1	1	6	66	2	39.8
4)	Way, Was.	23	1121	62	48.7	2	0	2	2	9	53	8	44.7
5)	*Gill, Chi.	19	921	58	48.5	1	0	2	1	8	79	6	43.3
6)	Gillikin, N.O.	20	969	63	48.5	1	0	0	1	10	104	6	42.3
7)	Lee, Ariz	15	721	62	48.1	2	0	0	2	11	116	1	37.7
8)	Hekker, Car.	20	952	61	47.6	0	0	4	1	10	58	9	44.7
9)	*Wright, Min.	16	760	58	47.5	0	0	3	0	7	51	9	44.3
10)	O'Donnell, G.B.	18	850	72	47.2	1	0	2	2	6	82	11	41.6
11)	Siposs, Phi.	16	727	53	45.4	3	0	3	0	7	28	7	39.9
12)	Anger, Dal.	20	904	58	45.2	1	0	3	1	8	56	10	41.4
13)	Wishnowsky, S.F.	18	813	74	45.2	3	0	6	3	3	9	9	41.3
14)	*Camarda, T.B.	18	803	63	44.6	1	0	1	3	5	30	7	41.8

NFC / LEADING PUNTERS, NET AVERAGE

										0pp	Ret	In	Net
Rank	Player, Team	No	Yards	Lg	Avg	TB	Blk	Dwn	OB	Ret	Yds	20	Avg
1)	Hekker, Car.	20	952	61	47.6	0	0	4	1	10	58	9	44.7
2)	Way, Was.	23	1121	62	48.7	2	0	2	2	9	53	8	44.7
3)	*Wright, Min.	16	760	58	47.5	0	0	3	0	7	51	9	44.3
4)	Fox, Det.	14	693	63	49.5	0	0	1	1	8	73	4	44.3
5)	*Gill, Chi.	19	921	58	48.5	1	0	2	1	8	79	6	43.3
6)	Gillikin, N.O.	20	969	63	48.5	1	0	0	1	10	104	6	42.3
7)	*Camarda, T.B.	18	803	63	44.6	1	0	1	3	5	30	7	41.8
8)	O'Donnell, G.B.	18	850	72	47.2	1	0	2	2	6	82	11	41.6
9)	Anger, Dal.	20	904	58	45.2	1	0	3	1	8	56	10	41.4
10)	Wishnowsky, S.F.	18	813	74	45.2	3	0	6	3	3	9	9	41.3
11)	Gillan, NY-G	19	970	69	51.1	3	0	0	4	9	126	6	41.3
12)	Siposs, Phi.	16	727	53	45.4	3	0	3	0	7	28	7	39.9
13)	Dixon, LA-R	11	544	60	49.5	0	1	1	1	6	66	2	39.8
14)	Lee, Ariz	15	721	62	48.1	2	0	0	2	11	116	1	37.7

NFC / PUNT RETURN LEADERS

Rank	Player, Team	Ret	FC	Yards	Avg	Long	TD
1)	A. Williams, Atl.	5	2	66	13.2	18	0
2)	Turpin, Dal.	5	7	62	12.4	28	0
3)	McCloud, S.F.	12	6	120	10.0	22	0
4)	S. Smith, Car.	7	2	67	9.6	19	0
5)	Darden, T.B.	8	8	71	8.9	17	0
6)	Milne, Was.	7	7	62	8.9	19	0
7)	Am. Rodgers, G.B.	8	10	64	8.0	20	0
8)	Reagor, Min.	7	4	55	7.9	23	0
9)	Raymond, Det.	6	3	46	7.7	12	0
10)	James, NY-G	9	8	68	7.6	22	0
11)	*Covey, Phi.	11	5	63	5.7	12	0
12)	Dortch, Ariz	9	0	44	4.9	18	0

NFC / KICKOFF RETURN LEADERS

	112 0110 1 112 1 0112 1 1 1 1 1 1 1 1 1					
Rank	Player, Team	Ret	Yards	Avg	Long	TD
1)	Benjamin, Ariz	6	151	25.2	44	0
2)	Nwangwu, Min.	10	235	23.5	33	0
3)	*Ebner, Chi.	9	198	22.0	30	0
4)	Milne, Was.	10	219	21.9	33	0
5)	Dallas, Sea.	8	175	21.9	30	0
6t)	Hubbard, Car.	5	104	20.8	36	0
6t)	Am. Rodgers, G.B.	5	104	20.8	34	0
8)	Turpin, Dal.	5	101	20.2	24	0
9)	Powell, LA-R	9	171	19.0	31	0
10)	McCloud, S.F.	5	86	17.2	21	0
11)	Watkins, Phi.	5	51	10.2	17	0

WEEK 4 / THROUGH MONDAY, OCTOBER 3, 2022

NFC	/	LEADERS	TN	INTERCEPTIONS

NFC	/ LEADERS IN INTERCEPTIONS					
Rank	Player, Team	Int	Yards	Avg	Long	TD
1)	E. Jackson, Chi.	3	23	7.7	26	0
2t)	Hufanga, S.F.	2		26.5		
2t)	*Woolen, Sea.	2	47	23.5	40t	1
2t)	Bradberry, Phi.	2	32	16.0	27t	1
	Dean, T.B.	2		12.0		0
2t)	Slay, Phi.	2		9.5		0
2t)	Diggs, Dal.	2	7	3.5	7	0
8t)	Edwards, T.B.	1	68	68.0	68t	1
8t)	*Durant, LA-R	1		51.0		0
8t)	Luvu, Car.	1	33	33.0	33t	1
8t)	Murphy-Bunting, T.B.	1	33	33.0	33	0
8t)	Ramsey, LA-R	1	25	25.0	25	0
8t)	Gardeck, Ariz	1		24.0	24	0
8t)	Walker, Atl.	1	21	21.0	21	0
8t)	Hicks, Min.	1	19	19.0	19	0
8t)	Smith, Chi.	1	18	18.0	18	0
8t)	Winfield, T.B.	1		15.0		0
8t)	Gipson, S.F.	1		14.0		0
8t)	Grant, Atl.	1	12	12.0	12	0
8t)	C. Ward, S.F.	1	9	9.0	9	0
8t)	Hill, LA-R	1	5	5.0	5	0
8t)	*Bland, Dal.	1	4	4.0	4	0
8t)	Mathieu, N.O.	1	3	3.0	3	0
8t)	Maddox, Phi.	1	2	2.0	2	0
8t)	Forrest, Was.	1	1	1.0	1	0
8t)	Alexander, G.B.	1	0	0.0	0	0
8t)	Alford, Atl.	1	0	0.0	0	0
8t)	Der. Brown, Car.	1	0	0.0	0	0
8t)	W. Harris, Det.	1	0	0.0	0	0
8t)	Hayward, Atl.	1	0	0.0	0	0
8t)	Horn, Car.	1	0	0.0	0	0
8t)	Lewis, LA-R	1	0	0.0	0	0
	Metellus, Min.	1	0	0.0	0	0
8t)	Ryan, T.B.	1	0	0.0	0	0
8t)	H. Smith, Min.	1	0	0.0	0	0
8t)	J. Thompson, Ariz	1	0	0.0	0	0
8t)	Wilson, Dal.	1	0	0.0	0	0

	/ LEADERS IN SACKS	
Rank	Player, Team	Sacks
1)	Bosa, S.F. (DE)	6.0
2)	Gary, G.B. (LB)	5.0
3)	Parsons, Dal. (LB)	4.0
	Jarrett, Atl. (DT)	3.5
4t)	Reddick, Phi. (LB)	3.5
6t)	Armstrong, Dal. (DE)	3.0
	Burns, Car. (DE)	3.0
	Cox, Phi. (DE)	3.0
6t)	Davis, Was. (LB)	3.0
6t)	Ebukam, S.F. (DE)	3.0
6t)	B. Graham, Phi. (DE) *Hutchinson, Det. (DE)	3.0
6t)	*Hutchinson, Det. (DE)	3.0
	Lawrence, Dal. (DE)	3.0
	Z. Smith, Min. (LB)	3.0
6t)	D. White, T.B. (LB)	3.0
16t)	P. Smith, G.B. (LB)	2.5
	Sweat, Phi. (DE)	2.5
	Allen, Was. (DT)	2.0
	Barrett, T.B. (LB)	2.0
	Clark, G.B. (NT)	2.0
	D. Davis, N.O. (LB)	2.0
	Donald, LA-R (DE)	2.0
	Edwards, Phi. (LB)	2.0
	Fowler, Dal. (DE)	2.0
	Gipson, Chi. (DE)	2.0
	Lawrence, NY-G (NT)	2.0
	Nelson, T.B. (LB)	2.0
	Nwosu, Sea. (LB)	2.0
	Payne, Was. (DT)	2.0
	Wagner, LA-R (LB)	2.0
	Watt, Ariz (DE)	2.0
	Wonnum, Min. (LB)	2.0
	Carter, Atl. (LB)	1.5
,	Jordan, N.O. (DE)	1.5
	*Robinson, Chi. (DE)	1.5
	Tomlinson, Min. (DE)	1.5
33t)	Vea, T.B. (DT)	1.5

WEEK 4 / THROUGH MONDAY, OCTOBER 3, 2022

NFC / FUMBLE RECOVERIES			
Rank Player, Team		OffRec	
1) Mayfield, Car.	4	4	0
2t) Fields, Chi. 2t) K. Murray, Ariz	3	3	0 0
4t) *Belton, NY-G	2	0	2
4t) Dwelley, S.F.	2	1	1
4t) *Ebner, Chi.	2	2	0
4t) Evans, Atl.	2	0	2
4t) Hargrave, Phi. 4t) M. Jackson, Sea.	2 2	0	2
4t) Mariota, Atl.	2	2	0
4t) Murphy, Ariz	2	0	2
4t) Reddick, Phi.	2	0	2
4t) Sanders, Phi.	2	2	0
4t) J. Winston, N.O. 15t) *Allgeier, Atl.	2 1	2 1	0
15t) "Aligerer, Atr. 15t) Bates, Was.	1	1	0 0
15t) *Blackwell, Chi.	1	0	1
15t) Blythe, Sea.	1	1	0
15t) Boyd, Min.	1	0	1
15t) Brate, T.B.	1	1	0
15t) Brightwell, NY-G 15t) *Brisker, Chi.	1	0	1 1
15t) Brooks, Sea.	1	0	1
15t) Conner, Ariz	1	1	0
15t) *Covey, Phi.	1	1	0
15t) Cox, Phi.	1	0	1
15t) *Cross, Sea.	1	1	0
15t) Daly, Det. 15t) C. Davis, T.B.	1	0	1 1
15t) D. Davis, N.O.	1	0	1
15t) Dillon, G.B.	1	1	0
15t) Donald, LA-R	1	0	1
15t) *Doubs, G.B.	1	1	0
15t) Elliott, Det. 15t) Floyd, LA-R	1	0	1 1
15t) Gary, G.B.	1	0	1
15t) Goff, Det.	1	1	0
15t) Hall, Atl.	1	0	1
15t) Haynes, Car.	1	0	1
15t) Hollins, LA-R	1	0	1
15t) Hurst, N.O. 15t) Hyder, S.F.	1	1	0 1
15t) *Ingram, Min.	1	1	0
15t) Jackson, NY-G	1	0	1
15t) Jenkins, G.B.	1	1	0
15t) Lance, S.F.	1	1	0
15t) Mack, S.F. 15t) Mathieu, N.O.	1	1	0 1
15t) McCaffrey, Car.	1	1	0
15t) McCloud, S.F.	1	1	0
15t) McGary, Atl.	1	1	0
15t) McSorley, Ariz	1	1	0
15t) Nassib, T.B.	1	0	1 1
15t) Niemann, Ariz 15t) Nwosu, Sea.	1	0	1
15t) Patrick, Chi.	1	1	0
15t) Pennel, Chi.	1	0	1
15t) Phillips, Min.	1	0	1
15t) Pinnock, NY-G	1	0	1
15t) Reagor, Min. 15t) Reed, G.B.	1	1	0 1
15t) Reed, G.B. 15t) Roby, N.O.	1	0	1
15t) Am. Rodgers, G.B.	1	1	0
15t) Ryan, T.B.	1	0	1
15t) Samuel, S.F.	1	1	0
15t) Savage, G.B.	1	0	1
15t) Stafford, LA-R 15t) Taylor, Car.	1	1 1	0
15t) 'Thibodeaux, NY-G	1	0	1
15t) J. Thompson, Ariz	1	0	1
15t) Tomlinson, Min.	1	0	1
15t) Wentz, Was.	1	1	0

NEC	/ OFFENSIVE FUMBLE	RECOVERTES				
	Player, Team		Yards	Avq	Long	TD
1)	Mayfield, Car.	4			0	0
2t)	K. Murray, Ariz	3	0	0.0	0	0
2t)	Fields, Chi.	3		-0.7	1	0
	*Ebner, Chi.	2			10	0
4t)	Mariota, Atl.	2 2			0	0
4t) 4t)	Sanders, Phi. J. Winston, N.O.	2			0	0
8t)	McCaffrey, Car.	1		28.0	28	0
8t)	*Allgeier, Atl.	1			0	0
8t)	Bates, Was.	1			0	0
8t)	Blythe, Sea.	1	0	0.0	0	0
8t)	Conner, Ariz	1			0	0
8t)	*Covey, Phi.	1			0	0
8t)	*Cross, Sea.	1			0	0
8t) 8t)	Dillon, G.B. *Doubs, G.B.	1			0	0
8t)	Dwelley, S.F.	1			0	0
8t)	Goff, Det.	1			0	0
8t)	Hurst, N.O.	1	0		0	0
8t)	*Ingram, Min.	1	0	0.0	0	0
8t)	Jenkins, G.B.	1			0	0
8t)	Lance, S.F.	1			0	0
8t)	Mack, S.F.	1			0	0
8t) 8t)	McCloud, S.F. McGary, Atl.	1			0	0
8t)	McSorley, Ariz	1			0	0
8t)	Reagor, Min.	1			0	0
8t)	Am. Rodgers, G.B.	1			0	0
8t)	Samuel, S.F.	1	0	0.0	0	0
8t)	Stafford, LA-R	1			0	0
8t)	Taylor, Car.	1			0	0
8t)		1			0	0
8t) 8t)	Brate, T.B. Patrick, Chi.	1		-3.0 -6.0	-3 -6	0
01)	Patrick, thi.	1	-0	-0.0	-0	U
	/ DEFENSIVE FUMBLE		77	7	T	EID.
1t)	Player, Team Murphy, Ariz	Ret 2	Yards	29.5	59t	1
1t)	Evans, Atl.	2			10	0
1t)		2			8	
1t)	*Belton, NY-G	2			3	0
1t)	Hargrave, Phi.	2		0.0	0	0
1t)	Reddick, Phi.	2			0	0
	Haynes, Car.	1			44t	
7t) 7t)	Brooks, Sea.	1		3.0	3	0
	Hall, Atl. Roby, N.O.	1				0
7t)	Savage, G.B.	1	2	2.0	2	0
7t)	*Blackwell, Chi.	1		0.0	0	0
7t)	Boyd, Min.	1	0	0.0	0	0
7t)	Brightwell, NY-G	1		0.0	0	0
7t)	*Brisker, Chi.	1		0.0	0	0
7t)	Cox, Phi.	1		0.0	0	0
7t) 7t)	Daly, Det. C. Davis, T.B.	1		0.0	0	0
7t)	D. Davis, N.O.	1		0.0	0	0
7t)	Donald, LA-R	1		0.0	0	0
7t)	Dwelley, S.F.	1		0.0	0	0
7t)	Elliott, Det.	1	0	0.0	0	0
7t)	Floyd, LA-R	1		0.0	0	0
7t)	Gary, G.B.	1		0.0	0	0
7t)	Hollins, LA-R	1		0.0	0	0
7t) 7t)	Hyder, S.F. Jackson, NY-G	1		0.0	0	0
7t)	Mathieu, N.O.	1		0.0	0	0
7t)	Nassib, T.B.	1		0.0	0	0
7t)	Niemann, Ariz	1		0.0	0	0
7t)	Nwosu, Sea.	1	0	0.0	0	0
7t)	Pennel, Chi.	1		0.0	0	0
7t)	Phillips, Min.	1	0	0.0	0	0
7t) 7+\	Pinnock, NY-G	1		0.0	0	0
7t) 7t)	Reed, G.B. Ryan, T.B.	1		0.0	0	0
7t) 7t)	*Thibodeaux, NY-G	1		0.0	0	0
7t)	J. Thompson, Ariz	1		0.0	0	0
7t)	Tomlinson, Min.	1		0.0	0	0

WEEK 4 / THROUGH MONDAY, OCTOBER 3, 2022

NFL / LEADING PASSERS									
Player, Team	7. +. +	Comp	Pct	Yds	Avg Gain TD	Pct TD Long	Tnt		Rating Points
Tagovailoa, Mia.	115	_	69.6		9.00 8	7.0 60t			109.9
Mahomes, K.C.	146		66.4		7.58 11	7.5 53	2		108.4
G. Smith, Sea.	132		77.3		7.86 6	4.5 54	2		108.0
Jackson, Bal.	117	76	65.0	893	7.63 11	9.4 75t	4	3.4	105.1
Herbert, LA-C	166	111	66.9	1250	7.53 9	5.4 54	2	1.2	102.2
Allen, Buf.	168		67.3		7.30 10	6.0 53t			101.0
Goff, Det.	151		60.9		7.46 11	7.3 81	3	2.0	99.9
Lawrence, Jac.	134		65.7	946	7.06 8	6.0 49	2	1.5	99.9
Hurts, Phi.	123		66.7		9.11 4	3.3 54	2	1.6	99.6
Brady, T.B. Rush, Dal.	155 102		68.4	737	6.83 6 7.23 4	3.9 48 3.9 46	1 0	0.6	97.7 95.9
Aa. Rodgers, G.B.	129		69.0	935	7.25 6	4.7 55	3	2.3	95.9
Tannehill, Ten.	101		66.3	784	7.76 5	5.0 41	3	3.0	93.8
Garoppolo, S.F.	77		61.0	604	7.84 3	3.9 57t		1.3	93.2
Burrow, Cin.	156		64.1		7.04 8	5.1 59t		2.6	91.3
Wilson, Den.	131		61.1	980	7.48 4	3.1 67t		0.8	91.1
Brissett, Cle.	127	82	64.6	830	6.54 4	3.1 42	2	1.6	87.1
K. Murray, Ariz	173	113	65.3	991	5.73 5	2.9 30	2	1.2	85.2
Ryan, Ind.	154		66.2		7.31 5	3.2 44	5	3.2	85.0
Cousins, Min.	157		63.1		6.57 6	3.8 64	4	2.5	84.1
Carr, L.V.	154		61.0		6.74 6	3.9 60	4	2.6	83.2
Wentz, Was. Jones, NY-G	172 105		62.2	1031 631	5.99 8 6.01 3	4.7 49t 2.9 65t		2.9 1.9	82.3 81.9
Stafford, LA-R	150		70.7		6.77 4	2.9 651	6	4.0	81.9
Mills, Hou.	142		62.0	908	6.39 5	3.5 58	4	2.8	80.4
J. Winston, N.O.	115		63.5	858	7.46 4	3.5 51	5	4.3	79.5
Flacco, NY-J	155		58.7	901	5.81 5	3.2 66t		1.9	77.9
Mariota, Atl.	98		58.2	779	7.95 3	3.1 42	4	4.1	76.9
Mac Jones, N.E.	97	64	66.0	786	8.10 2	2.1 44t	5	5.2	76.2
Mayfield, Car.	117	64	54.7	747	6.38 4	3.4 75t	3	2.6	75.0
Trubisky, Pit.	116		59.5	653	5.63 2	1.7 36	2	1.7	73.7
Fields, Chi.	67	34	50.7	471	7.03 2	3.0 56	4	6.0	58.7
NFL / LEADING PASSERS, R	ANKS		Dat		Arro	Dat		Dat	Datina
		Comp	Pct	Vds	Avg Gain TD	Pct TD Long	Tnt		Rating
Player, Team	Att	Comp 20t	Comp	Yds 11	Gain TD	TD Long		Int	Points
		Comp 20t 11		Yds 11 6	_		Int 14t 5t		_
Player, Team Tagovailoa, Mia.	Att 24t	20t	Comp 3	11	Gain TD 2 6t	TD Long	14t	Int 22	Points 1
Player, Team Tagovailoa, Mia. Mahomes, K.C.	Att 24t 13	20t 11	Comp 3 9	11 6	Gain TD 2 6t 9 1t	TD Long 4 2	14t 5t	Int 22 7	Points 1 2
Player, Team Tagovailoa, Mia. Mahomes, K.C. G. Smith, Sea. Jackson, Bal. Herbert, LA-C	Att 24t 13 16 21t 4	20t 11 7t 22 3	Comp 3 9 1 15 7	11 6 10 21 1	Gain TD 2 6t 9 1t 5 10t 8 1t 10 5	TD Long 4 2 12 1 7	14t 5t 5t 21t 5t	Int 22 7 9 27 5	Points 1 2 3 4 5
Player, Team Tagovailoa, Mia. Mahomes, K.C. G. Smith, Sea. Jackson, Bal. Herbert, LA-C Allen, Buf.	Att 24t 13 16 21t 4	20t 11 7t 22 3 1t	Comp 3 9 1 15 7 6	11 6 10 21 1 2	Gain TD 2 6t 9 1t 5 10t 8 1t 10 5 15 4	TD Long 4 2 12 1 7 6	14t 5t 5t 21t 5t 14t	Int 22 7 9 27 5	Points 1 2 3 4 5 6
Player, Team Tagovailoa, Mia. Mahomes, K.C. G. Smith, Sea. Jackson, Bal. Herbert, LA-C Allen, Buf. Goff, Det.	Att 24t 13 16 21t 4 3	20t 11 7t 22 3 1t	Comp 3 9 1 15 7 6 26	11 6 10 21 1 2	Gain TD 2 6t 9 1t 5 10t 8 1t 10 5 15 4 13 1t	TD Long 4 2 12 1 7 6 3	14t 5t 5t 21t 5t 14t 14t	Int 22 7 9 27 5 13	Points 1 2 3 4 5 6 7
Player, Team Tagovailoa, Mia. Mahomes, K.C. G. Smith, Sea. Jackson, Bal. Herbert, LA-C Allen, Buf. Goff, Det. Lawrence, Jac.	Att 24t 13 16 21t 4 3 11	20t 11 7t 22 3 1t 13 16t	Comp 3 9 1 15 7 6 26 13	11 6 10 21 1 2 3 17	Gain TD 2 6t 9 1t 5 10t 8 1t 10 5 15 4 13 1t 18 6t	TD Long 4 2 12 1 7 6 3 5	14t 5t 5t 21t 5t 14t 14t 5t	Int 22 7 9 27 5 13 16 8	Points 1 2 3 4 5 6 7 8
Player, Team Tagovailoa, Mia. Mahomes, K.C. G. Smith, Sea. Jackson, Bal. Herbert, LA-C Allen, Buf. Goff, Det. Lawrence, Jac. Hurts, Phi.	Att 24t 13 16 21t 4 3 11 15 20	20t 11 7t 22 3 1t 13 16t 18t	Comp 3 9 1 15 7 6 26 13 8	11 6 10 21 1 2 3 17 5	Gain TD 2 6t 9 1t 5 10t 8 1t 10 5 15 4 13 1t 18 6t 1 20t	TD Long 4 2 12 1 7 6 3 5 21	14t 5t 5t 21t 5t 14t 14t 5t 5t	Int 22 7 9 27 5 13 16 8	Points 1 2 3 4 5 6 7 8 9
Player, Team Tagovailoa, Mia. Mahomes, K.C. G. Smith, Sea. Jackson, Bal. Herbert, LA-C Allen, Buf. Goff, Det. Lawrence, Jac. Hurts, Phi. Brady, T.B.	Att 24t 13 16 21t 4 3 11 15 20 7t	20t 11 7t 22 3 1t 13 16t 18t 5t	Comp 3 9 1 15 7 6 26 13 8 5	11 6 10 21 1 2 3 17 5	Gain TD 2 6t 9 1t 5 10t 8 1t 10 5 15 4 13 1t 18 6t 1 20t 21 10t	TD Long 4 2 12 1 7 6 3 5 21	14t 5t 5t 21t 5t 14t 14t 5t 5t 2t	Int 22 7 9 27 5 13 16 8 11 2	Points 1 2 3 4 5 6 7 8 9 10
Player, Team Tagovailoa, Mia. Mahomes, K.C. G. Smith, Sea. Jackson, Bal. Herbert, LA-C Allen, Buf. Goff, Det. Lawrence, Jac. Hurts, Phi. Brady, T.B. Rush, Dal.	Att 24t 13 16 21t 4 3 11 15 20 7t 27	20t 11 7t 22 3 1t 13 16t 18t 5t 29	Comp 3 9 1 15 7 6 26 13 8	11 6 10 21 1 2 3 17 5 8 28	Gain TD 2 6t 9 1t 5 10t 8 1t 10 5 15 4 13 1t 18 6t 1 20t 21 10t 17 20t	TD Long 4 2 12 1 7 6 3 5 21	14t 5t 5t 21t 5t 14t 14t 5t 5t 2t 1	Int 22 7 9 27 5 13 16 8 11 2 1	Points 1 2 3 4 5 6 7 8 9 10 11
Player, Team Tagovailoa, Mia. Mahomes, K.C. G. Smith, Sea. Jackson, Bal. Herbert, LA-C Allen, Buf. Goff, Det. Lawrence, Jac. Hurts, Phi. Brady, T.B. Rush, Dal. Aa. Rodgers, G.B.	Att 24t 13 16 21t 4 3 11 15 20 7t	20t 11 7t 22 3 1t 13 16t 18t 5t	Comp 3 9 1 15 7 6 26 13 8 5 27	11 6 10 21 1 2 3 17 5	Gain TD 2 6t 9 1t 5 10t 8 1t 10 5 15 4 13 1t 18 6t 1 20t 21 10t	TD Long 4 2 12 1 7 6 3 5 21 16 13	14t 5t 5t 21t 5t 14t 14t 5t 5t 2t	Int 22 7 9 27 5 13 16 8 11 2	Points 1 2 3 4 5 6 7 8 9 10
Player, Team Tagovailoa, Mia. Mahomes, K.C. G. Smith, Sea. Jackson, Bal. Herbert, LA-C Allen, Buf. Goff, Det. Lawrence, Jac. Hurts, Phi. Brady, T.B. Rush, Dal.	Att 24t 13 16 21t 4 3 11 15 20 7t 27 18	20t 11 7t 22 3 1t 13 16t 18t 5t 29	Comp 3 9 1 15 7 6 26 13 8 5 27 4	11 6 10 21 1 2 3 17 5 8 28 18	Gain TD 2 6t 9 1t 5 10t 8 1t 10 5 15 4 13 1t 18 6t 1 20t 21 10t 17 20t 16 10t	TD Long 4 2 12 1 7 6 3 5 21 16 13 10t	14t 5t 5t 21t 5t 14t 14t 5t 2t 1	Int 22 7 9 27 5 13 16 8 11 2 1 17	Points 1 2 3 4 5 6 7 8 9 10 11 12
Player, Team Tagovailoa, Mia. Mahomes, K.C. G. Smith, Sea. Jackson, Bal. Herbert, LA-C Allen, Buf. Goff, Det. Lawrence, Jac. Hurts, Phi. Brady, T.B. Rush, Dal. Aa. Rodgers, G.B. Tannehill, Ten. Garoppolo, S.F. Burrow, Cin.	Att 24t 13 16 21t 4 3 11 15 20 7t 27 18 28	20t 11 7t 22 3 1t 13 16t 18t 5t 29 15 25t	Comp 3 9 1 15 7 6 26 13 8 5 27 4 10	11 6 10 21 1 2 3 17 5 8 28 18 25	Gain TD 2 6t 9 1t 5 10t 8 1t 10 5 15 4 13 1t 18 6t 1 20t 21 10t 17 20t 16 10t 7 15t 6 27t 19 6t	TD Long 4 2 12 1 7 6 3 5 21 16 13 10t 9	14t 5t 5t 21t 5t 14t 14t 5t 2t 1 14t	Int 22 7 9 27 5 13 16 8 11 2 1 17 25	Points 1 2 3 4 5 6 7 8 9 10 11 12 13
Player, Team Tagovailoa, Mia. Mahomes, K.C. G. Smith, Sea. Jackson, Bal. Herbert, LA-C Allen, Buf. Goff, Det. Lawrence, Jac. Hurts, Phi. Brady, T.B. Rush, Dal. Aa. Rodgers, G.B. Tannehill, Ten. Garoppolo, S.F. Burrow, Cin. Wilson, Den.	Att 24t 13 16 21t 4 3 11 15 20 7t 27 18 28 31 6 17	20t 11 7t 22 3 1t 13 16t 18t 5t 29 15 25t 31 9 20t	Comp 3 9 1 15 7 6 26 13 8 5 27 4 10 24t 17 23	11 6 10 21 1 2 3 17 5 8 28 18 25 31 7 16	Gain TD 2 6t 9 1t 5 10t 8 1t 10 5 15 4 13 1t 18 6t 1 20t 21 10t 17 20t 16 10t 7 15t 6 27t 19 6t 11 20t	TD Long 4 2 12 1 7 6 3 5 21 16 13 10t 9 14t 8 26	14t 5t 5t 21t 5t 14t 14t 5t 2t 1 14t 2t 2t 2t	Int 22 7 9 27 5 13 16 8 11 2 1 17 25 6 19t 3	Points 1 2 3 4 5 6 7 8 9 10 11 12 13 14 15 16
Player, Team Tagovailoa, Mia. Mahomes, K.C. G. Smith, Sea. Jackson, Bal. Herbert, LA-C Allen, Buf. Goff, Det. Lawrence, Jac. Hurts, Phi. Brady, T.B. Rush, Dal. Aa. Rodgers, G.B. Tannehill, Ten. Garoppolo, S.F. Burrow, Cin. Wilson, Den. Brissett, Cle.	Att 24t 13 16 21t 4 3 11 15 20 7t 27 18 28 31 6 17 19	20t 11 7t 22 3 1t 13 16t 18t 5t 29 15 25t 31 9 20t 18t	Comp 3 9 1 15 7 6 26 13 8 5 27 4 10 24t 17 23 16	11 6 10 21 1 2 3 17 5 8 28 18 25 31 7 16 23	Gain TD 2 6t 9 1t 5 10t 8 1t 10 5 15 4 13 1t 18 6t 1 20t 21 10t 17 20t 16 10t 7 15t 6 27t 19 6t 11 20t 25 20t	TD Long 4 2 12 1 7 6 3 5 21 16 13 10t 9 14t 8 26 24	14t 5t 5t 21t 5t 14t 14t 5t 2t 1 14t 2t 2t 5t	Int 22 7 9 27 5 13 16 8 11 2 1 7 25 6 19t 3 10	Points 1 2 3 4 5 6 7 8 9 10 11 12 13 14 15 16 17
Player, Team Tagovailoa, Mia. Mahomes, K.C. G. Smith, Sea. Jackson, Bal. Herbert, LA-C Allen, Buf. Goff, Det. Lawrence, Jac. Hurts, Phi. Brady, T.B. Rush, Dal. Aa. Rodgers, G.B. Tannehill, Ten. Garoppolo, S.F. Burrow, Cin. Wilson, Den. Brissett, Cle. K. Murray, Ariz	Att 24t 13 16 21t 4 3 11 15 20 7t 27 18 28 31 6 17 19 1	20t 11 7t 22 3 1t 13 16t 18t 5t 29 15 25t 31 9 20t 18t 1t	Comp 3 9 1 15 7 6 26 13 8 5 27 4 10 24t 17 23 16 14	11 6 10 21 1 2 3 17 5 8 28 18 25 31 7 16 23 15	Gain TD 2 6t 9 1t 5 10t 8 1t 10 5 15 4 13 1t 18 6t 1 20t 21 10t 17 20t 16 10t 7 15t 6 27t 19 6t 11 20t 25 20t 31 15t	TD Long 4 2 12 1 7 6 3 5 21 16 13 10t 9 14t 8 26 24 28	14t 5t 5t 21t 5t 14t 14t 5t 5t 2t 1 14t 2t 2t 5t 5t 5t	Int 22 7 9 27 5 13 16 8 11 2 1 17 25 6 19t 3 10 4	Points 1 2 3 4 5 6 7 8 9 10 11 12 13 14 15 16 17 18
Player, Team Tagovailoa, Mia. Mahomes, K.C. G. Smith, Sea. Jackson, Bal. Herbert, LA-C Allen, Buf. Goff, Det. Lawrence, Jac. Hurts, Phi. Brady, T.B. Rush, Dal. Aa. Rodgers, G.B. Tannehill, Ten. Garoppolo, S.F. Burrow, Cin. Wilson, Den. Brissett, Cle. K. Murray, Ariz Ryan, Ind.	Att 24t 13 16 21t 4 3 11 15 20 7t 27 18 28 31 6 17 19 1 9t	20t 11 7t 22 3 1t 13 16t 18t 5t 29 15 25t 31 9 20t 18t 1t 7t	Comp 3 9 1 15 7 6 26 13 8 5 27 4 10 24t 17 23 16 14 11	11 6 10 21 1 2 3 17 5 8 28 18 25 31 7 16 23 15 4	Gain TD 2 6t 9 1t 5 10t 8 1t 10 5 15 4 13 1t 18 6t 1 20t 21 10t 17 20t 16 10t 7 15t 6 27t 19 6t 11 20t 25 20t 31 15t 14 15t	TD Long 4 2 12 1 7 6 3 5 21 16 13 10t 9 14t 8 26 24 28 22	14t 5t 5t 21t 5t 14t 14t 5t 2t 1 14t 2t 2t 5t 5t 2t 1 2t 2t 14t 2t 2t 14t 2t 2t 14t 2t 2t 14t 2t 2t 14t 2t 2t 14t 2t 2t 2t 2t 2t 2t 2t 2t 2t 2t 2t 2t 2t	Int 22 7 9 27 5 13 16 8 11 2 1 17 25 6 19t 3 10 4 26	Points 1 2 3 4 5 6 7 8 9 10 11 12 13 14 15 16 17 18 19
Player, Team Tagovailoa, Mia. Mahomes, K.C. G. Smith, Sea. Jackson, Bal. Herbert, LA-C Allen, Buf. Goff, Det. Lawrence, Jac. Hurts, Phi. Brady, T.B. Rush, Dal. Aa. Rodgers, G.B. Tannehill, Ten. Garoppolo, S.F. Burrow, Cin. Wilson, Den. Brissett, Cle. K. Murray, Ariz Ryan, Ind. Cousins, Min.	Att 24t 13 16 21t 4 3 11 15 20 7t 27 18 28 31 6 17 19 1 9t 5	20t 11 7t 22 3 1t 13 16t 18t 5t 29 15 25t 31 9 20t 18t 17t	Comp 3 9 1 15 7 6 26 13 8 5 27 4 10 24t 17 23 16 14 11 20	11 6 10 21 1 2 3 17 5 8 28 18 25 31 7 16 23 15 4 12t	Gain TD 2 6t 9 1t 5 10t 8 1t 10 5 15 4 13 1t 18 6t 1 20t 21 10t 17 20t 16 10t 7 15t 6 27t 19 6t 11 20t 25 20t 31 15t 14 15t 24 10t	TD Long 4 2 12 1 7 6 3 5 21 16 13 10t 9 14t 8 26 24 28 22 17	14t 5t 5t 21t 5t 14t 14t 5t 2t 1 14t 2t 2t 2t 5t 2t 14t 2t 2t 2t 2t 14t	Int 22 7 9 27 5 13 16 8 11 2 1 17 25 6 19t 3 10 4 26 18	Points 1 2 3 4 5 6 7 8 9 10 11 12 13 14 15 16 17 18 19 20
Player, Team Tagovailoa, Mia. Mahomes, K.C. G. Smith, Sea. Jackson, Bal. Herbert, LA-C Allen, Buf. Goff, Det. Lawrence, Jac. Hurts, Phi. Brady, T.B. Rush, Dal. Aa. Rodgers, G.B. Tannehill, Ten. Garoppolo, S.F. Burrow, Cin. Wilson, Den. Brissett, Cle. K. Murray, Ariz Ryan, Ind. Cousins, Min. Carr, L.V.	Att 24t 13 16 21t 4 3 11 15 20 7t 27 18 28 31 6 17 19 1 9t 5 9t	20t 11 7t 22 3 1t 13 16t 18t 5t 29 15 25t 31 9 20t 18t 17t 10 12	Comp 3 9 1 15 7 6 26 13 8 5 27 4 10 24t 17 23 16 14 11 20 24t	11 6 10 21 1 2 3 17 5 8 28 18 25 31 7 16 23 15 4 12t 9	Gain TD 2 6t 9 1t 5 10t 8 1t 10 5 15 4 13 1t 18 6t 1 20t 21 10t 17 20t 16 10t 7 15t 6 27t 19 6t 11 20t 25 20t 31 15t 14 15t 24 10t 23 10t	TD Long 4 2 12 1 7 6 3 5 21 16 13 10t 9 14t 8 26 24 28 22 17 14t	14t 5t 5t 21t 5t 14t 14t 5t 2t 14t 2t 21t 5t 2t 14t 2t 21t 2t 2t 5t	Int 22 7 9 27 5 13 16 8 11 2 1 17 25 6 19t 3 10 4 26 18 21	Points 1 2 3 4 5 6 7 8 9 10 11 12 13 14 15 16 17 18 19 20 21
Player, Team Tagovailoa, Mia. Mahomes, K.C. G. Smith, Sea. Jackson, Bal. Herbert, LA-C Allen, Buf. Goff, Det. Lawrence, Jac. Hurts, Phi. Brady, T.B. Rush, Dal. Aa. Rodgers, G.B. Tannehill, Ten. Garoppolo, S.F. Burrow, Cin. Wilson, Den. Brissett, Cle. K. Murray, Ariz Ryan, Ind. Cousins, Min. Carr, L.V. Wentz, Was.	Att 24t 13 16 21t 4 3 11 15 20 7t 27 18 28 31 6 17 19 5 9t 2	20t 11 7t 22 3 1t 13 16t 18t 5t 29 15 25t 31 9 20t 18t 1t 10 12 4	Comp 3 9 1 15 7 6 26 13 8 5 27 4 10 24t 17 23 16 14 11 20 24t 21	11 6 10 21 1 2 3 17 5 8 28 18 25 31 7 16 23 15 4 12t 9 12t	Gain TD 2 6t 9 1t 5 10t 8 1t 10 5 15 4 13 1t 18 6t 1 20t 21 10t 17 20t 16 10t 7 15t 6 27t 19 6t 11 20t 25 20t 31 15t 14 15t 24 10t 23 10t 29 6t	TD Long 4 2 12 1 7 6 3 5 21 16 13 10t 9 14t 8 26 24 28 22 17 14t 10t	14t 5t 5t 21t 5t 14t 15t 5t 2t 1 14t 2t 2t 2t 5t 2t 14t 2t 2t 2t 5t 2t 2t 2t 2t 2t 2t 2t 2t 2t 2t 2t 2t 2t	Int 22 7 9 27 5 13 16 8 11 2 1 17 25 6 19t 3 10 4 26 18 21 24	Points 1 2 3 4 5 6 7 8 9 10 11 12 13 14 15 16 17 18 19 20 21 22
Player, Team Tagovailoa, Mia. Mahomes, K.C. G. Smith, Sea. Jackson, Bal. Herbert, LA-C Allen, Buf. Goff, Det. Lawrence, Jac. Hurts, Phi. Brady, T.B. Rush, Dal. Aa. Rodgers, G.B. Tannehill, Ten. Garoppolo, S.F. Burrow, Cin. Wilson, Den. Brissett, Cle. K. Murray, Ariz Ryan, Ind. Cousins, Min. Carr, L.V.	Att 24t 13 16 21t 4 3 11 15 20 7t 27 18 28 31 6 17 19 1 9t 5 9t	20t 11 7t 22 3 1t 13 16t 18t 5t 29 15 25t 31 9 20t 18t 17t 10 12	Comp 3 9 1 15 7 6 26 13 8 5 27 4 10 24t 17 23 16 14 11 20 24t	11 6 10 21 1 2 3 17 5 8 28 18 25 31 7 16 23 15 4 12t 9	Gain TD 2 6t 9 1t 5 10t 8 1t 10 5 15 4 13 1t 18 6t 1 20t 21 10t 17 20t 16 10t 7 15t 6 27t 19 6t 11 20t 25 20t 31 15t 14 15t 24 10t 23 10t 29 6t 28 27t	TD Long 4 2 12 1 7 6 3 5 21 16 13 10t 9 14t 8 26 24 28 22 17 14t	14t 5t 5t 21t 5t 14t 14t 5t 5t 2t 1 14t 2t 21t 2t 5t 2t 14t 14t 2t 2t 5t 5t 2t 14t 14t 2t 2t 5t 5t 5t 5t 5t 5t 5t 5t 14t 2t 5t 5t 5t 5t 5t 5t 5t 5t 5t 5t 5t 5t 5t	Int 22 7 9 27 5 13 16 8 11 2 1 17 25 6 19t 3 10 4 26 18 21	Points 1 2 3 4 5 6 7 8 9 10 11 12 13 14 15 16 17 18 19 20 21
Player, Team Tagovailoa, Mia. Mahomes, K.C. G. Smith, Sea. Jackson, Bal. Herbert, LA-C Allen, Buf. Goff, Det. Lawrence, Jac. Hurts, Phi. Brady, T.B. Rush, Dal. Aa. Rodgers, G.B. Tannehill, Ten. Garoppolo, S.F. Burrow, Cin. Wilson, Den. Brissett, Cle. K. Murray, Ariz Ryan, Ind. Cousins, Min. Carr, L.V. Wentz, Was. Jones, NY-G	Att 24t 13 16 21t 4 3 11 15 20 7t 27 18 28 31 6 17 19 1 9t 5 9t 2	20t 11 7t 22 3 1t 13 16t 5t 29 15 25t 31 9 20t 18t 1t 10 12 4 25t	Comp 3 9 1 15 7 6 26 13 8 5 27 4 10 24t 17 23 16 14 11 20 24t 21 18	11 6 10 21 1 2 3 17 5 8 28 18 25 31 7 16 23 15 4 12t 9 12t 3	Gain TD 2 6t 9 1t 5 10t 8 1t 10 5 15 4 13 1t 18 6t 1 20t 21 10t 17 20t 16 10t 7 15t 6 27t 19 6t 11 20t 25 20t 31 15t 14 15t 24 10t 23 10t 29 6t	TD Long 4 2 12 1 7 6 3 5 21 16 13 10t 9 14t 8 26 24 28 22 17 14t 10t 29	14t 5t 5t 21t 5t 14t 15t 5t 2t 1 14t 2t 2t 2t 5t 2t 14t 2t 2t 2t 5t 2t 2t 2t 2t 2t 2t 2t 2t 2t 2t 2t 2t 2t	Int 22 7 9 27 5 13 16 8 11 2 1 17 25 6 19t 3 10 4 26 18 21 24 14	Points 1 2 3 4 5 6 7 8 9 10 11 12 13 14 15 16 17 18 19 20 21 22 23
Player, Team Tagovailoa, Mia. Mahomes, K.C. G. Smith, Sea. Jackson, Bal. Herbert, LA-C Allen, Buf. Goff, Det. Lawrence, Jac. Hurts, Phi. Brady, T.B. Rush, Dal. Aa. Rodgers, G.B. Tannehill, Ten. Garoppolo, S.F. Burrow, Cin. Wilson, Den. Brissett, Cle. K. Murray, Ariz Ryan, Ind. Cousins, Min. Carr, L.V. Wentz, Was. Jones, NY-G Stafford, LA-R	Att 24t 13 16 21t 4 3 11 15 20 7t 27 18 31 6 17 19 1 9t 5 9t 2 26 12	20t 11 7t 22 3 1t 13 16t 18t 5t 29 15 25t 31 9 20t 18t 1t 7t 10 12 4 25t 5t	Comp 3 9 1 15 7 6 26 13 8 5 27 4 10 24t 17 23 16 14 11 20 24t 21 18 2	11 6 10 21 1 2 3 17 5 8 28 18 25 31 7 16 23 15 4 12t 9 12t 30 14	Gain TD 2 6t 9 1t 5 10t 8 1t 10 5 15 4 13 1t 18 6t 1 20t 21 10t 17 20t 16 10t 7 15t 6 27t 19 6t 11 20t 25 20t 31 15t 14 15t 24 10t 23 10t 29 6t 28 27t 22 20t	TD Long 4 2 12 1 7 6 3 5 21 16 13 10t 9 14t 8 26 24 28 22 17 14t 10t 29 30	14t 5t 5t 21t 14t 14t 5t 5t 2t 1 14t 2t 2t 5t 2t 2t 5t 2t 32 5t 32 32 32 32 32 32 32 32 32 32 32 32 32	Int 22 7 9 27 5 13 16 8 11 2 1 17 25 6 19t 3 10 4 26 18 21 24 14 28	Points 1 2 3 4 5 6 7 8 9 10 11 12 13 14 15 16 17 18 19 20 21 22 23 24
Player, Team Tagovailoa, Mia. Mahomes, K.C. G. Smith, Sea. Jackson, Bal. Herbert, LA-C Allen, Buf. Goff, Det. Lawrence, Jac. Hurts, Phi. Brady, T.B. Rush, Dal. Aa. Rodgers, G.B. Tannehill, Ten. Garoppolo, S.F. Burrow, Cin. Wilson, Den. Brissett, Cle. K. Murray, Ariz Ryan, Ind. Cousins, Min. Carr, L.V. Wentz, Was. Jones, NY-G Stafford, LA-R Mills, Hou.	Att 24t 13 16 21t 4 3 11 15 20 7t 27 18 28 31 6 17 19 1 5 9t 2 26 12 14 24t 7t	20t 11 7t 22 3 1t 13 16t 18t 5t 29 15 25t 31 9 20t 18t 7t 10 12 4 25t 16t 23 14	Comp 3 9 1 15 7 6 26 13 8 5 27 4 10 24t 17 23 16 14 11 20 24t 21 18 22 21 29 29	11 6 10 21 1 2 3 17 5 8 28 18 25 31 7 16 23 15 4 12t 9 12t 30 14 19 22 20	Gain TD 2 6t 9 1t 5 10t 8 1t 10 5 15 4 13 1t 18 6t 1 20t 21 10t 17 20t 16 10t 7 15t 6 27t 19 6t 11 20t 25 20t 31 15t 14 15t 24 10t 23 10t 29 6t 28 27t 22 20t 26 15t 12 20t 30 15t	TD Long 4 2 12 1 7 6 3 5 21 16 13 10t 9 14t 8 26 24 28 22 17 14t 10t 29 30 18 19 23	14t 5t 5t 21t 14t 14t 5t 5t 2t 1 14t 2t 21t 2st 2st 2st 2st 2st 2st 2st 2st 2st 2s	Int 22 7 9 27 5 13 16 8 11 2 1 17 25 6 19t 3 10 4 26 18 21 14 28 23 30 15	Points 1 2 3 4 5 6 7 8 9 10 11 12 13 14 15 16 17 18 19 20 21 22 23 24 25 26 27
Player, Team Tagovailoa, Mia. Mahomes, K.C. G. Smith, Sea. Jackson, Bal. Herbert, LA-C Allen, Buf. Goff, Det. Lawrence, Jac. Hurts, Phi. Brady, T.B. Rush, Dal. Aa. Rodgers, G.B. Tannehill, Ten. Garoppolo, S.F. Burrow, Cin. Wilson, Den. Brissett, Cle. K. Murray, Ariz Ryan, Ind. Cousins, Min. Carr, L.V. Wentz, Was. Jones, NY-G Stafford, LA-R Mills, Hou. J. Winston, N.O. Flacco, NY-J Mariota, Atl.	Att 24t 13 16 21t 4 3 11 15 20 7t 27 18 28 31 6 17 19 1 5 9t 2 6 12 14 24t 7t 29	20t 11 7t 22 3 1t 13 16t 18t 5t 29 15 25t 31 9 20t 18t 7t 10 12 4 25t 16t 23 14 30	Comp 3 9 1 15 7 6 26 13 8 5 27 4 10 24t 17 23 16 14 11 20 24t 21 18 22 21 28 30 30 30 30 30 30 30 30 30 30	11 6 10 21 1 2 3 17 5 8 28 18 25 31 7 16 23 15 4 12t 9 12t 30 14 19 22 20 26	Gain TD 2 6t 9 1t 5 10t 8 1t 10 5 15 4 13 1t 18 6t 1 20t 21 10t 17 20t 16 10t 7 15t 6 27t 19 6t 11 20t 25 20t 31 15t 14 15t 24 10t 23 10t 29 6t 28 27t 22 20t 26 15t 12 20t 30 15t 4 27t	TD Long 4 2 12 1 7 6 3 5 21 16 13 10t 9 14t 8 26 24 28 22 17 14t 10t 29 30 18 19 23 25	14t 5t 5t 21t 5t 14t 14t 5t 2t 1 14t 2t 2t 2t 2t 2t 2t 2t 2t 2t 2t 2t 2t 2t	Int 22 7 9 27 5 13 16 8 11 2 1 17 25 6 19t 3 10 4 26 18 21 24 14 28 23 30 15 29	Points 1 2 3 4 5 6 7 8 9 10 11 12 13 14 15 16 17 18 19 20 21 22 23 24 25 26 27 28
Player, Team Tagovailoa, Mia. Mahomes, K.C. G. Smith, Sea. Jackson, Bal. Herbert, LA-C Allen, Buf. Goff, Det. Lawrence, Jac. Hurts, Phi. Brady, T.B. Rush, Dal. Aa. Rodgers, G.B. Tannehill, Ten. Garoppolo, S.F. Burrow, Cin. Wilson, Den. Brissett, Cle. K. Murray, Ariz Ryan, Ind. Cousins, Min. Carr, L.V. Wentz, Was. Jones, NY-G Stafford, LA-R Mills, Hou. J. Winston, N.O. Flacco, NY-J Mariota, Atl. Mac Jones, N.E.	Att 24t 13 16 21t 4 3 11 15 20 7t 27 18 28 31 6 17 19 5 9t 2 26 12 424t 7t 29 30	20t 11 7t 22 3 1t 13 16t 18t 5t 29 15 25t 31 9 20t 18t 17t 10 12 4 25t 16t 25t 11 25t 11 25t 11 25t 11 25t 11 25t 11 25t 11 25t 11 25t 11 25t 11 25t 11 25t 11 25t 11 25t 11 25t 11 25t 11 25t 11 25t 11 25t 11 25t 11 25t 11 25t 11 25t 11 25t 11 25t 11 25t 11 25t 11 25t 11 25t 11 25t 11 25t 11 25t 11 25t 11 25t 11 25t 11 25t 11 25t 11 25t 11 25t 11 25t 11 25t 11 25t 11 25t 11 25t 11 25t 11 25t 11 25t 11 25t 11 25t 11 25t 11 25t 11 25t 11 25t 11 25t 11 25t 11 25t 11 25t 11 25t 11 25t 11 25t 11 25t 11 25t 11 25t 11 25t 11 25t 11 25t 11 25t 11 25t 11 25t 11 25t 11 25t 11 25t 11 25t 11 25t 11 25t 11 25t 11 25t 11 25t 11 25t 11 25t 11 25t 11 25t 11 25t 11 25t 11 25t 11 25t 11 25t 11 25t 11 25t 11 25t 11 25t 11 25t 11 25t 11 25t 11 25t 11 25t 11 25t 11 25t 11 25t 11 25t 11 25t 11 25t 11 25t 11 25t 11 25t 11 25t 11 25t 11 25t 11 25t 15 15 15 15 15 15 15 15 15 15 15 15 15	Comp 3 9 1 15 7 6 26 13 8 5 27 4 10 24t 17 23 16 14 11 20 24t 21 18 22 21 18 22 21 21 21 21 21 21 21 21 21	11 6 10 21 1 2 3 17 5 8 28 18 25 31 7 16 23 15 4 12t 9 12t 30 14 19 22 22 24	Gain TD 2 6t 9 1t 5 10t 8 1t 10 5 15 4 13 1t 18 6t 1 20t 21 10t 17 20t 16 10t 7 15t 6 27t 19 6t 11 20t 25 20t 31 15t 14 15t 24 10t 23 10t 29 6t 28 27t 22 20t 26 15t 12 20t 30 15t 4 27t 3 30t	TD Long 4 2 12 1 7 6 3 5 21 16 13 10t 9 14t 8 26 24 28 22 17 14t 10t 29 30 18 19 23 25 31	14t 5t 5t 21t 5t 14t 14t 5t 2t 14t 2t 21t 28t 21t 28t 32 21t 28t 21t 28t 21t 28t 21t 28t 21t 28t 21t 28t 21t 28t 21t 28t 28t 28t 28t 28t 28t 28t 28t 28t 28	Int 22 7 9 27 5 13 16 8 11 2 1 17 25 6 19t 3 10 4 26 18 21 24 14 28 23 30 15 29 31	Points 1 2 3 4 5 6 7 8 9 10 11 12 13 14 15 16 17 18 19 20 21 22 23 24 25 26 27 28 29
Player, Team Tagovailoa, Mia. Mahomes, K.C. G. Smith, Sea. Jackson, Bal. Herbert, LA-C Allen, Buf. Goff, Det. Lawrence, Jac. Hurts, Phi. Brady, T.B. Rush, Dal. Aa. Rodgers, G.B. Tannehill, Ten. Garoppolo, S.F. Burrow, Cin. Wilson, Den. Brissett, Cle. K. Murray, Ariz Ryan, Ind. Cousins, Min. Carr, L.V. Wentz, Was. Jones, NY-G Stafford, LA-R Mills, Hou. J. Winston, N.O. Flacco, NY-J Mariota, Atl. Mac Jones, N.E. Mayfield, Car.	Att 24t 13 16 21t 4 3 11 15 20 7t 27 18 28 31 6 17 19 5 9t 2 26 12 14 24t 7t 29 30 21t	20t 11 7t 22 3 1t 13 16t 18t 5t 29 15 25t 31 9 20t 18t 17t 10 12 4 25t 16t 27 16t 27 17 18 18 18 18 18 18 18 18 18 18 18 18 18	Comp 3 9 1 15 7 6 26 13 8 5 27 4 10 24t 17 23 16 14 11 20 24t 21 18 2 2 2 2 3 1 3 3 4 3 4 3 4 5 4 5 6 7 8 8 8 8 8 8 8 8 8 8 8 8 8	11 6 10 21 1 2 3 17 5 8 28 18 25 31 7 16 23 15 4 12t 30 14 19 22 20 26 24 27	Gain TD 2 6t 9 1t 5 10t 8 1t 10 5 15 4 13 1t 18 6t 1 20t 21 10t 17 20t 16 10t 7 15t 6 27t 19 6t 11 20t 25 20t 31 15t 14 15t 24 10t 23 10t 29 6t 28 27t 22 20t 26 15t 12 20t 30 15t 4 27t 3 30t 27 20t	TD Long 4 2 12 1 7 6 3 5 21 16 13 10t 9 14t 8 26 24 28 22 17 14t 10t 29 30 18 19 23 25 31 20	14t 5t 5t 21t 5t 14t 5t 2t 14t 2t 21t 2st 2st 2st 2st 2st 2st 2st 2st 2st 2s	Int 22 7 9 27 5 13 16 8 11 27 17 25 6 19t 3 10 4 26 18 21 24 14 28 23 30 15 29 31 19t	Points 1 2 3 4 5 6 7 8 9 10 11 12 13 14 15 16 17 18 19 20 21 22 23 24 25 26 27 28 29 30
Player, Team Tagovailoa, Mia. Mahomes, K.C. G. Smith, Sea. Jackson, Bal. Herbert, LA-C Allen, Buf. Goff, Det. Lawrence, Jac. Hurts, Phi. Brady, T.B. Rush, Dal. Aa. Rodgers, G.B. Tannehill, Ten. Garoppolo, S.F. Burrow, Cin. Wilson, Den. Brissett, Cle. K. Murray, Ariz Ryan, Ind. Cousins, Min. Carr, L.V. Wentz, Was. Jones, NY-G Stafford, LA-R Mills, Hou. J. Winston, N.O. Flacco, NY-J Mariota, Atl. Mac Jones, N.E.	Att 24t 13 16 21t 4 3 11 15 20 7t 27 18 28 31 6 17 19 5 9t 2 26 12 424t 7t 29 30	20t 11 7t 22 3 1t 13 16t 18t 5t 29 15 25t 31 9 20t 18t 17t 10 12 4 25t 16t 25t 11 25t 11 25t 11 25t 11 25t 11 25t 11 25t 11 25t 11 25t 11 25t 11 25t 11 25t 11 25t 11 25t 11 25t 11 25t 11 25t 11 25t 11 25t 11 25t 11 25t 11 25t 11 25t 11 25t 11 25t 11 25t 11 25t 11 25t 11 25t 11 25t 11 25t 11 25t 11 25t 11 25t 11 25t 11 25t 11 25t 11 25t 11 25t 11 25t 11 25t 11 25t 11 25t 11 25t 11 25t 11 25t 11 25t 11 25t 11 25t 11 25t 11 25t 11 25t 11 25t 11 25t 11 25t 11 25t 11 25t 11 25t 11 25t 11 25t 11 25t 11 25t 11 25t 11 25t 11 25t 11 25t 11 25t 11 25t 11 25t 11 25t 11 25t 11 25t 11 25t 11 25t 11 25t 11 25t 11 25t 11 25t 11 25t 11 25t 11 25t 11 25t 11 25t 11 25t 11 25t 11 25t 11 25t 11 25t 11 25t 11 25t 11 25t 11 25t 11 25t 11 25t 11 25t 11 25t 11 25t 11 25t 11 25t 11 25t 11 25t 11 25t 11 25t 11 25t 11 25t 11 25t 11 25t 11 25t 11 25t 15 15 15 15 15 15 15 15 15 15 15 15 15	Comp 3 9 1 15 7 6 26 13 8 5 27 4 10 24t 17 23 16 14 11 20 24t 21 18 22 21 18 22 21 21 21 21 21 21 21 21 21	11 6 10 21 1 2 3 17 5 8 28 18 25 31 7 16 23 15 4 12t 9 12t 30 14 19 22 22 24	Gain TD 2 6t 9 1t 5 10t 8 1t 10 5 15 4 13 1t 18 6t 1 20t 21 10t 17 20t 16 10t 7 15t 6 27t 19 6t 11 20t 25 20t 31 15t 14 15t 24 10t 23 10t 29 6t 28 27t 22 20t 26 15t 12 20t 30 15t 4 27t 3 30t	TD Long 4 2 12 1 7 6 3 5 21 16 13 10t 9 14t 8 26 24 28 22 17 14t 10t 29 30 18 19 23 25 31	14t 5t 5t 21t 5t 14t 14t 5t 2t 14t 2t 21t 28t 21t 28t 32 21t 28t 21t 28t 21t 28t 21t 28t 21t 28t 21t 28t 21t 28t 21t 28t 28t 28t 28t 28t 28t 28t 28t 28t 28	Int 22 7 9 27 5 13 16 8 11 2 1 17 25 6 19t 3 10 4 26 18 21 24 14 28 23 30 15 29 31	Points 1 2 3 4 5 6 7 8 9 10 11 12 13 14 15 16 17 18 19 20 21 22 23 24 25 26 27 28 29

NFL	/ FOURTH-QUARTER PASS:	ING LEA	ADERS							
Rank	Player, Team	Att	Comp	Comp%	Yards	YPA	TD	TD%	Int	Int% Rating
1)	Tagovailoa, Mia.	29	20	69.0	326	11.24	4	13.8	0	0.0 146.0
2)	Z. Wilson, NY-J	12	10	83.3	128	10.67	1	8.3	0	0.0 138.9
3)	Mayfield, Car.	30	18	60.0	330	11.00	3	10.0	1	3.3 117.4
4)	Goff, Det.	43	27	62.8	324	7.53	5	11.6	1	2.3 114.9
5)	Allen, Buf.	28	18	64.3	269	9.61	1	3.6	0	0.0 107.6
6)	Brady, T.B.	45	32	71.1	298	6.62	3	6.7	1	2.2 101.9
7)	Aa. Rodgers, G.B.	34	23	67.6	254	7.47	1	2.9	0	0.0 99.4
8)	K. Murray, Ariz	51	32	62.7	292	5.73	3	5.9	0	0.0 97.8
9)	Lawrence, Jac.	26	18	69.2	172	6.62	2	7.7	1	3.8 97.0
10)	Rush, Dal.	38	23	60.5	222	5.84	2	5.3	0	0.0 94.4
11)	J. Winston, N.O.	48	33	68.8	534	11.13	4	8.3	5	10.4 93.9
12)	Dalton, N.O.	10	6	60.0	99	9.90	0	0.0	0	0.0 93.3
13)	Wilson, Den.	44	26	59.1	328	7.45	1	2.3	0	0.0 90.0
14)	Burrow, Cin.	52	31	59.6	331	6.37	3	5.8	1	1.9 89.5
15)	Flacco, NY-J	61	38	62.3	367	6.02	3	4.9	1	1.6 88.6
16)	Tannehill, Ten.	19	13	68.4	119	6.26	0	0.0	0	0.0 85.2
17)	Ryan, Ind.	55	35	63.6	430	7.82	2	3.6	2	3.6 84.7
18)	Mariota, Atl.	23	14	60.9	185	8.04	1	4.3	1	4.3 82.7
19)	Herbert, LA-C	54	34	63.0	297	5.50	2	3.7	1	1.9 82.1
20)	Cousins, Min.	47	28	59.6	344	7.32	1	2.1	1	2.1 80.5
21)	Wentz, Was.	70	45	64.3	407	5.81	3	4.3	3	4.3 76.3
22)	G. Smith, Sea.	33	23	69.7	214	6.48	0	0.0	1	3.0 74.6
23)	Trubisky, Pit.	24	12	50.0	93	3.88	1	4.2	0	0.0 73.8
24)	Carr, L.V.	47	25	53.2	347	7.38	2	4.3	3	6.4 64.8
25)	Fields, Chi.	14	8	57.1	86	6.14	1	7.1	2	14.3 59.5
26)	Stafford, LA-R	50	34	68.0	300	6.00	0	0.0	3	6.0 58.8
27)	Garoppolo, S.F.	19	11	57.9	130	6.84	0	0.0	1	5.3 56.9
28)	Brissett, Cle.	29	19	65.5	194	6.69	0	0.0	2	6.9 55.8
29)	Mills, Hou.	33	16	48.5	216	6.55	1	3.0	2	6.1 54.6
30)	Mac Jones, N.E.	28	16	57.1	191	6.82	0	0.0	2	7.1 48.4
31)	Hurts, Phi.	14	9	64.3	74	5.29	0	0.0	1	7.1 47.9
32)	Jones, NY-G	29	16	55.2	114	3.93	1	3.4	2	6.9 47.2
33)	Jackson, Bal.	32	19	59.4	232	7.25	0	0.0	3	9.4 42.7
34)	Mahomes, K.C.	23	10	43.5	158	6.87	0	0.0	2	8.7 30.7
35)	Bridgewater, Mia.	10 14	5 5	50.0 35.7	40 43	4.00	0	0.0	1 1	10.0 20.8 7.1 14.9
36)	Lance, S.F.	14	5	33.7	43	3.07	U	0.0		7.1 14.9
NFL	/ THIRD-DOWN PASSING I	LEADERS	3							
	Player, Team		_	Comp%		YPA		TD%		Int% Rating
1)	Tagovailoa, Mia.	28	20	71.4	284	10.14	4	14.3	0	0.0 143.5
2)	Burrow, Cin.	44	31	70.5	383	8.70	6	13.6	0	0.0 136.6
3)	Wilson, Den.	40	27			10.33	2	5.0	0	0.0 118.0
4)	Allen, Buf.	36	25	69.4	357	9.92	3	8.3	1	2.8 117.5
5)	Goff, Det.	39	24		300	7.69	5	12.8	1	2.6 114.3
6)	Wentz, Was.	44	31	70.5	334	7.59	4	9.1	1	2.3 113.3
7)	Stafford, LA-R	35	24	68.6	270	7.71	2	5.7	0	0.0 110.4
8)	G. Smith, Sea.	30	22	73.3	238	7.93	1	3.3	0	0.0 107.4
9)	Herbert, LA-C	40	24	60.0	337	8.43	2	5.0	0	0.0 103.9
10)	Mac Jones, N.E.	22	15	68.2		11.91	2	9.1	2	9.1 100.9
11)	Hurts, Phi.	29	17	58.6	257	8.86	1	3.4	0	0.0 99.4
12)	Mahomes, K.C.	35	22	62.9	342	9.77	1	2.9	1	2.9 92.8
13)	Fields, Chi.	22	15	68.2	216	9.82	2	9.1	2	9.1 92.2
14)	J. Winston, N.O.	27	16	59.3	183	6.78	1	3.7	0	0.0 92.1
15)	Garoppolo, S.F.	27	15	55.6	194	7.19	1	3.7	0	0.0 90.7
16)	Brady, T.B.	37	23	62.2	238	6.43	2	5.4	1	2.7 87.4
17)	Ryan, Ind.	37	28	75.7	213	5.76	1	2.7	1	2.7 86.9
18)	Flacco, NY-J	41	20	48.8	208	5.07	4	9.8	1	2.4 86.2
19)	Lawrence, Jac.	35	20	57.1	228	6.51	2	5.7	1	2.9 84.0
20)	Brissett, Cle.	39	24	61.5	278	7.13	1	2.6	1	2.6 80.9
21)	Aa. Rodgers, G.B.	34	22	64.7	228	6.71	2	5.9	2	5.9 79.0
22)	Rush, Dal.	30	13	43.3	173	5.77	1	3.3	0	0.0 73.3
23)	Tannehill, Ten.	28	16	57.1	175	6.25	1	3.6	1	3.6 72.8
24)	Carr, L.V.	35	19	54.3	225	6.43	1	2.9	1	2.9 71.7
25)	K. Murray, Ariz	39	18	46.2	165	4.23	4	10.3	2	5.1 71.0
26)	Trubisky, Pit.	34	17	50.0	121	3.56	1	2.9	0	0.0 68.4
27)	Jackson, Bal.	30	12	40.0	145	4.83	4	13.3	2	6.7 67.4
28)	Jones, NY-G	34	18	52.9	171	5.03	0	0.0	1	2.9 54.9
29)	Cousins, Min.	37	19	51.4	202	5.46	1	2.7	2	5.4 54.1
30)	Mariota, Atl. Mills, Hou.	25	13	52.0	164	6.56	1	4.0	2	8.0 52.8
	MILLIS, HOU.	40	21	52.5	209	5.23	0	0.0	2	5.0 46.8
31) 32)	Mayfield, Car.	30	15	50.0	136	4.53	1	3.3	2	6.7 46.0

WEEK 4 / THROUGH MONDAY, OCTOBER 3, 2022

NFI.	/ LEADING RUSHERS					
	Player, Team	Δtt	Yards	Ava	Long	TD
1)	Barkley, NY-G	84	463	_	68	2
2)	Chubb, Cle.	81	459		36	5
3)	Sanders, Phi.	72		4.9		3
4)	Patterson, Atl.	58	340			3
5)	Jacobs, L.V.	70	336			2
6)	Taylor, Ind.	81	328		21	1
7)	A. Jones, G.B.	48	327		36	1
8)	Herbert, Chi.	52		6.1		
9)	Jackson, Bal. (QB)	37		8.5		
10)		60	313			
11)		76	306		24	3
12)	2 .	49	292			2
13)		63		4.4		1
14)	•	62		4.5		6
,	McCaffrey, Car.	58		4.7		
	J. Robinson, Jac.	59		4.4	50t	3
17)		57	255		37	1
18)		53		4.6	16	3
,	Swift, Det.	27		8.6	50	1
	Elliott, Dal.	59		3.8		1
	Fournette, T.B.	60	224			0
	Mixon, Cin.	82	224		31	1
	Dillon, G.B.	57			14	1
	Stevenson, N.E.	43	211	4.9		1
	Edwards-Helaire, K.C.	41		5.1		
	Hurts, Phi. (QB)	53	205			
	J. Williams, Den.	47	203			0
	Harris, Pit.	58	202		16	1
	Hunt, Cle.	46		4.3		
	Jones, NY-G (QB)	31		6.2		
	Allen, Buf. (QB)	30	183		20	2
	*Bre. Hall, NY-J	38		4.7	23	1
33)	•	53	173		13	2
	Pollard, Dal.	36	162		46	1
35)		35		4.5	28	0
,	Fields, Chi. (QB)	34	147		29	1
	Mostert, Mia.	39	147		25	0
38)		45	145		10	1
39)	•	34	144			0
	Ekeler, LA-C	45	140			2
	*Pacheco, K.C.	28	140		22	1
	*Allgeier, Atl.	26	139		42	0
	Gordon, Den.	37	139		13	1
44)		34	138		18	1
45)	•	37	137		22	0
	Singletary, Buf.	34	129		18	0
47)		29	128			1
48)	3 .	19		6.6		0
49)		38	118			
49) 50)	Hill, N.O. (TE)	12	116			2
50)	11111, IN.O. (1E)	12	110	2.1	51	۷

WEEK 4 / THROUGH MONDAY, OCTOBER 3, 2022

NFL	/ THIRD-AND-ONE RUSHING	LEADERS	
Rank	Player, Team	Att	FD Pct
1t)	Brissett, Cle.	4	4 100.0
1t)	Elliott, Dal.	3	3 100.0
1t)	Edwards-Helaire, K.C.	2	2 100.0
1t)	Herbert, Chi.	2	2 100.0
1t)	Jones, NY-G	2	2 100.0
1t)	Ricard, Bal.	2	2 100.0
1t)	G. Smith, Sea.	2	2 100.0
1t)	*Walker, Sea.	2	2 100.0
1t)	*R. White, T.B.	2	2 100.0
1t)	C. Akers, LA-R	1	1 100.0
1t)	Allen, Buf.	1	1 100.0
1t)	Breida, NY-G	1	1 100.0
1t)	Brightwell, NY-G	1	1 100.0
1t)	*Burks, Ten.	1	1 100.0
1t)	Burrow, Cin.	1	1 100.0
1t)	Burton, K.C.	1	1 100.0
1t)	Carr, L.V.	1	1 100.0
1t)	Cook, Min.	1	1 100.0
1t)	Dillon, G.B.	1	
		1	
1t)	Driskel, Hou.		1 100.0
1t)	Fields, Chi.	1	1 100.0
1t)	Gordon, Den.	1	1 100.0
1t)	N. Gray, K.C.	1	1 100.0
1t)	*Bre. Hall, NY-J	1	1 100.0
1t)	Henderson, LA-R	1	1 100.0
1t)	Hill, N.O.	1	1 100.0
1t)	*Horvath, LA-C	1	1 100.0
1t)	Ingold, Mia.	1	1 100.0
1t)	Ingram, N.O.	1	1 100.0
1t)	Jacobs, L.V.	1	1 100.0
1t)	Mac Jones, N.E.	1	1 100.0
1t)	Jones, T.B.	1	1 100.0
1t)	Lance, S.F.	1	1 100.0
1t)	Mattison, Min.	1	1 100.0
1t)	McCaffrey, Car.	1	1 100.0
1t)	McKissic, Was.	1	1 100.0
1t)	Michel, LA-C	1	1 100.0
1t)	K. Murray, Ariz	1	1 100.0
1t)	Murray, N.O.	1	1 100.0
1t)	Palmer, LA-C	1	1 100.0
1t)	Penny, Sea.	1	1 100.0
1t)	*Pickett, Pit.	1	1 100.0
1t)	Pollard, Dal.	1	1 100.0
1t)	Reagor, Min.	1	1 100.0
1t)	Rush, Dal.	1	1 100.0
1t)	Ryan, Ind.	1	1 100.0
1t)	Singletary, Buf.	1	1 100.0
1t)		1	1 100.0
1t)	Stevenson, N.E.	1	1 100.0
1t)	Tannehill, Ten.	1	1 100.0
1t)	D. Watt, Pit.	1	1 100.0
1t)	Williams, Was.	1	1 100.0
,	, ,,,,,,,,,,,,,,,,,,,,,,,,,,,,,,	4	

WEEK 4 / THROUGH MONDAY, OCTOBER 3, 2022

Rank	Player, Team	Rec	Yards	Ava	Long	TП
1)	Kupp, LA-R	42	402	_	28	3
2t)	Hill, Mia.	31		15.4		2
	Diggs, Buf.	31	406	13.1	53t	4
4)	M. Brown, Ariz	30		11.3		2
5)	Jefferson, Min.	28		14.0		2
	Lockett, Sea.	27		11.2	34	0
	Ekeler, LA-C (RB)	27		7.0		1
	Kelce, K.C. (TE)	26		12.4		3
	Adams, L.V.	26		11.2	41	3
	Higbee, LA-R (TE)	26		9.4	26	0
0 t) Q +)	Samuel, Was.	26		8.4	27	2
	Brown, Phi.	25		16.2	54	1
	Chase, Cin.	25		11.7		2
	Sutton, Den.	24		14.3	35	1
	Andrews, Bal. (TE)	24		10.8		3
	Lamb, Dal.	23		12.5	30t	
	Metcalf, Sea.	23		12.3	54	1
	St. Brown, Det.	23		11.0	49	3
	D. Johnson, Pit.	23		9.0	25	0
	Ertz, Ariz (TE)	22		8.2	23	2
	Waddle, Mia.	21		18.1	23 59	3
	*Olave, N.O.	21		16.0	51	1
	Thielen, Min.	21		10.5	22	1
		21		9.7	30	1
	Dortch, Ariz Conklin, NY-J (TE)	21		9.1	26	1
	Gage, T.B.	21		7.2	15	1
	Kirk, Jac.	20		16.4		3
	Higgins, Cin.	20		15.8		
	*G. Wilson, NY-J	20		12.8		2
	Cooper, Cle.	20		11.4		2
	Pittman, Ind.	20		11.4	28	1
	Cooks, Hou.	20		10.8		1
	Smith-Schuster, K.C.	19		11.8	53	0
					23	
	*Doubs, G.B.	19 19		9.7 9.1	23 18	2 1
	Z. Jones, Jac.	19		7.3	34	1
	McCaffrey, Car. (RB) McKissic, Was. (RB)	19		6.4		0
	N. Brown, Dal.	18		15.2		1
	D. Smith, Phi.	18		14.8	45	1
	Hockenson, Det. (TE)	18		14.5	81	3
	Williams, LA-C	18		14.3	50	2
	Samuel, S.F.	18		13.7	57t	
	*London, Atl.	18		12.8	31	2
	Freiermuth, Pit. (TE)	18		12.4		1
	Njoku, Cle. (TE)	18		11.2		1
	Hollins, L.V.	17		16.1	60	1
	J. Reynolds, Det.	17		14.3		2
	Singletary, Buf. (RB)	17		8.3		1
	Mixon, Cin. (RB)	17		6.8		0
46t)	Hines, Ind. (RB)	17	113	6.6	19	0

WEEK 4 / THROUGH MONDAY, OCTOBER 3, 2022

NFL .	/ RECEIVING YARDAGE LEADERS					
Rank	Player, Team	Yards	Rec	Avg	Long	TD
1)	Hill, Mia.	477	31	15.4	64	2
2)	Diggs, Buf.	406		13.1		4
3)	Brown, Phi.	404		16.2		1
4)	Kupp, LA-R	402				3
5)	Jefferson, Min.	393		14.0		2
6)	Waddle, Mia.	381		18.1		3
7)	Sutton, Den.	343		14.3		1
8)	M. Brown, Ariz	339		11.3		2
9)	*Olave, N.O.	335		16.0		1
10)	Kirk, Jac.	327		16.4		3
11)	Kelce, K.C. (TE)	322		12.4		3
12)	Higgins, Cin.	315			59t	2
	Lockett, Sea.	302		11.2		0
		293		11.7		2
	Chase, Cin.					
	Adams, L.V.	290		11.2		3 2
	Lamb, Dal.	288		12.5	30t	_
17)	Metcalf, Sea.	284		12.3		1
18)	N. Brown, Dal.	274		15.2		1
19)	Hollins, L.V.	273		16.1		1
20)	D. Smith, Phi.	266		14.8		1
	C. Davis, NY-J	261		17.4		
	Hockenson, Det. (TE)	261		14.5		3
23)	Andrews, Bal. (TE)	260		10.8		3
	Williams, LA-C	258		14.3		2
	*G. Wilson, NY-J	255		12.8		2
26)		253		11.0		3
27)	McLaurin, Was.	250	14	17.9	49t	1
	Samuel, S.F.	246	18	13.7	57t	1
29)	Higbee, LA-R (TE)	244	26	9.4	26	0
	Bateman, Bal.	243	11	22.1	75t	2
30t)	J. Reynolds, Det.	243	17	14.3	28	2
32)	Goedert, Phi. (TE)	240	16	15.0	27	1
33)	Evans, T.B.	235	16	14.7	41	3
34)	*London, Atl.	231	18	12.8	31	2
35)	Cooper, Cle.	228	20	11.4	32	2
36)	Agholor, N.E.	225	14	16.1	44t	1
37t)	Pittman, Ind.	224	20	11.2	28	1
37t)	Smith-Schuster, K.C.	224	19	11.8	53	0
39)	Freiermuth, Pit. (TE)	223	18	12.4	31	1
40)	Thielen, Min.	221	21	10.5	22	1
41)	Samuel, Was.	219	26	8.4	27	2
42)	Cooks, Hou.	215		10.8		1
43)	Everett, LA-C (TE)	211	16	13.2	26	2
	N. Collins, Hou.	207		18.8		0
	D. Johnson, Pit.	207	23			0
46)	Dortch, Ariz	204		9.7	30	1
47)	Boyd, Cin.	202		16.8		_
48)	Njoku, Cle. (TE)	201		11.2		1
,	Conklin, NY-J (TE)	192				1
	Moore, NY-J	192		12.8		0
->0)	1.0010, 111 0	1/4	13	_2.0	20	J

WEEK 4 / THROUGH MONDAY, OCTOBER 3, 2022

NFL .	/ THIRD-DOWN RECEIVING	LEADERS				
	Player, Team		Yards	Avg L	ong 7	ΓD
	Sutton, Den.	10	172	17.2	35	1
1t)	Kelce, K.C. (TE)	10	147		29	0
1t)	*Olave, N.O.	10	119		49	1
4)		9	112		28	1
5t)	*G. Wilson, NY-J	8	123		35	2
5t)	•	8	80		23	1
5t)	Hurst, Cin. (TE)	8	67		20	1
5t)		8	54	6.8	13	0
9t)		7	132	18.9	54	1
9t)		7	95	13.6	49	2
,	M. Brown, Ariz	7	85	12.1	23t	1
	*Dotson, Was.	7	80	11.4	31	3
	Samuel, Was.	7	76	10.9		1
	Conklin, NY-J (TE)	7	75			1
	McKissic, Was. (RB)	7	41			0
	Hill, Mia.	6	123		60t	2
	Samuel, S.F.	6	111		57t	1
	Meyers, N.E.	6	102		27	0
	Everett, LA-C (TE)	6	87	14.5	25	1
	Cooper, Cle.	6	79	13.2	32	1
	Lockett, Sea.	6	62	10.3	17	0
	*Bre. Hall, NY-J (RB)	6	49		18	1
	Highee, LA-R (TE)	6	44		10	0
	D. Johnson, Pit.	6	41			
	Jeudy, Den.	5	130			1
	Higgins, Cin.	5		23.0		1
	Agholor, N.E.	5	113			1
	Diggs, Buf.	5	100			1
	Smith-Schuster, K.C.	5	98	19.6	53	0
	Boyd, Cin.	5	87	17.4	56t	2
	Hollins, L.V.	5	87	17.4	23	0
	N. Brown, Dal.	5	81	16.2	28	0
,	Jennings, S.F.	5	78	15.6	44	0
	Peoples-Jones, Cle.	5	77	15.4	42	0
	Duvernay, Bal.	5	76	15.2	25t	3
	Waddle, Mia.	5	76	15.2	45	0
	Cobb, G.B.	5	67		24	0
	James, NY-G	5	60	12.0	16	0
	Thomas, N.O.	5	59	11.8	21	1
	Metcalf, Sea.	5	55	11.0	15	0
	Al. Robinson, LA-R	5	52		29	1
	Hockenson, Det. (TE)	5	51		24	1
	M. Jones, Jac.	5	47			1
	Thielen, Min.	5	45	9.4	15	0
	Engram, Jac. (TE)	5	33	6.6	11	0
	Ertz, Ariz (TE)	5	33	6.6	16	2
	Ekeler, LA-C (RB)	5	28		10	0
	Pittman, Ind.	5	21			0
236)	i i comani, ina.	5	21	1.4		U

NFL /	LEADING SCORERS, NONKICKE	RS					
	Player, Team		Rush	Rec	Ret	X2	Pts
	Jama. Williams, Det. (RB)	6	6	0	0	0	36
	Chubb, Cle. (RB)	5	5 2	0	0	0	30
	Edwards-Helaire, K.C. (RB) *Dotson, Was. (WR)	5 4	0	3 4	0	0 1	30 26
	Diggs, Buf. (WR)	4	0	4	0	0	24
5t)	Duvernay, Bal. (WR)	4	0	3	1	0	24
	Hurts, Phi. (QB)	4	4	0	0	0	24
	Kupp, LA-R (WR)	4	1	3	0	0	24
	J. Robinson, Jac. (RB) Hockenson, Det. (TE)	4	3 0	1 3	0	0 1	24 20
	Kelce, K.C. (TE)	3	0	3	0	1	20
	Adams, L.V. (WR)	3	0	3	0	0	18
12t)	Andrews, Bal. (TE)	3	0	3	0	0	18
	Dissly, Sea. (TE)	3	0	3	0	0	18
	Edmonds, Mia. (RB) Ekeler, LA-C (RB)	3	2 2	1 1	0	0	18 18
	Evans, T.B. (WR)	3	0	3	0	0	18
	D. Harris, N.E. (RB)	3	3	0	0	0	18
12t)	Henry, Ten. (RB)	3	3	0	0	0	18
	Herbert, Chi. (RB)	3	3	0	0	0	18
	Jefferson, Min. (WR)	3	1	2	0	0	18
,	Kirk, Jac. (WR) McKenzie, Buf. (WR)	3	0 0	3 3	0	0	18 18
	Patterson, Atl. (RB)	3	3	0	0	0	18
	Sanders, Phi. (RB)	3	3	0	0	0	18
	St. Brown, Det. (WR)	3	0	3	0	0	18
	Thomas, N.O. (WR)	3	0	3	0	0	18
	Waddle, Mia. (WR) Barkley, NY-G (RB)	3 2	0 2	3 0	0	0 1	18 14
	Boyd, Cin. (WR)	2	0	2	0	1	14
	Ertz, Ariz (TE)	2	0	2	0	1	14
	*London, Atl. (WR)	2	0	2	0	1	14
	K. Murray, Ariz (QB)	2	2	0	0	1	14
	Agnew, Jac. (WR)	2	0	2 2	0	0	12
	Alie-Cox, Ind. (TE) Allen, Buf. (QB)	2	0 2	0	0	0	12 12
	Bateman, Bal. (WR)	2	0	2	0	0	12
34t)	M. Brown, Ariz (WR)	2	0	2	0	0	12
	Chase, Cin. (WR)	2	0	2	0	0	12
	Cooper, Cle. (WR)	2	0	2	0	0	12
	Cracraft, Mia. (WR) C. Davis, NY-J (WR)	2	0	2 2	0	0	12 12
	Dobbins, Bal. (RB)	2	1	1	0	0	12
	*Doubs, G.B. (WR)	2	0	2	0	0	12
34t)	Everett, LA-C (TE)	2	0	2	0	0	12
	Fortson, K.C. (TE)	2	0	2	0	0	12
	Gainwell, Phi. (RB) Gibson, Was. (RB)	2 2	2	0	0	0	12 12
	*Bre. Hall, NY-J (RB)	2	1	1	0	0	12
	Harris, Pit. (RB)	2	1	1	0	0	12
	Higgins, Cin. (WR)	2	0	2	0	0	12
	Hill, N.O. (TE)	2	2	0	0	0	12
	Hill, Mia. (WR) Hilliard, Ten. (RB)	2 2	0 0	2 2	0	0	12 12
	*Horvath, LA-C (RB)	2	0	2	0	0	12
	O. Howard, Hou. (TE)	2	0	2	0	0	12
	Hunt, Cle. (RB)	2	1	1	0	0	12
	Jackson, Bal. (QB)	2	2	0	0	0	12
	Jacobs, L.V. (RB)	2	2	0	0	0	12
	Jeudy, Den. (WR) A. Jones, G.B. (RB)	2 2	0 1	2 1	0	0	12 12
	Jones, NY-G (QB)	2	2	0	0	0	12
	Lamb, Dal. (WR)	2	0	2	0	0	12
	Lazard, G.B. (WR)	2	0	2	0	0	12
	Mariota, Atl. (QB)	2	2	0	0	0	12
	Mattison, Min. (RB)	2	1 1	1 1	0	0	12 12
	McCaffrey, Car. (RB) Penny, Sea. (RB)	2	2	0	0	0	12
	*Pickett, Pit. (QB)	2	2	0	0	0	12
	*Pierce, Hou. (RB)	2	2	0	0	0	12
	J. Reynolds, Det. (WR)	2	0	2	0	0	12
	Samuel, Was. (WR)	2	0	2	0	0	12
	Samuel, S.F. (WR)	2	1	1	0	0	12
	Swift, Det. (RB) Williams, LA-C (WR)	2	1 0	1 2	0	0	12 12
	*G. Wilson, NY-J (WR)	2	0	2	0	0	12
34t)	*Woods, Ind. (TE)	2	0	2	0	0	12
. ,	• • • •						

WEEK 4 / THROUGH MONDAY, OCTOBER	R 3, 2022
NFL / LEADING SCORERS, KICKERS	
Rank Player, Team	PAT FG Pct Long Pts
 Carlson, L.V. 	6/ 7 12/12 1.000 55 42
2) Koo, Atl.	9/ 9 10/12 .833 54 39
3) Maher, Dal.	5/ 6 10/11 .909 54 35
4t) Bass, Buf.	13/13 7/8 .875 49 34
4t) Succop, T.B.	7/ 7 9/10 .900 47 34
6t) McPherson, Cin.	6/ 7 9/11 .818 59 33
6t) *York, Cle.	9/11 8/ 8 1.000 58 33
8t) Gano, NY-G	5/ 5 9/11 .818 56 32 8/ 9 8/10 .800 56 32
8t) Joseph, Min.	8/ 9 8/10 .800 56 32
10t) Fairbairn, Hou. 10t) Patterson, Jac.	7/ 7 8/ 9 .889 45 31
	10/10 7/ 8 .875 52 31
12t) Boswell, Pit.	6/ 6 8/10 .800 59 30 6/ 6 8/ 8 1.000 54 30
12t) Pineiro, Car.	6/6 8/8 1.000 54 30
14t) Myers, Sea.	11/11 6/ 7 .857 56 29 14/15 5/ 5 1.000 56 29
14t) Tucker, Bal.	14/15 5/ 5 1.000 56 29
16t) Gay, LA-R	7/ 7 7/ 7 1.000 57 28 4/ 5 8/10 .800 55 28
16t) McManus, Den.	4/ 5 8/10 .800 55 28
16t) Zuerlein, NY-J	7/ 8 7/ 8 .875 57 28 11/11 5/ 6 .833 43 26
19t) Hopkins, LA-C	11/11 5/ 6 .833 43 26
19t) J. Sanders, Mia.	11/12 5/ 6 .833 49 26 13/14 4/ 5 .800 38 25
21) Elliott, Phi.	13/14 4/ 5 .800 38 25
22) Gould, S.F.	8/8 5/7 .714 51 23 4/4 6/6 1.000 49 22
23) Prater, Ariz	4/ 4 6/ 6 1.000 49 22
24t) Bullock, Ten.	9/ 9 4/ 5 .800 48 21 9/ 9 4/ 4 1.000 40 21
24t) Crosby, G.B.	
24t) Seibert, Det.	12/12 3/ 5 .600 48 21
27) Folk, N.E.	8/8 4/5 .800 50 20 6/6 4/8 500 60 18
28) Lutz, N.O.	6/6 4/8 .500 60 18
29) Santos, Chi.	4/6 4/4 1.000 50 16 4/4 3/4 .750 51 13
30) McLaughlin, Ind. 31t) Ammendola, K.C.	4/ 4 3/ 4 .750 51 13 3/ 4 3/ 4 .750 31 12
31t) Badgley, Chi. 33) Wright, K.C.	0/ 0 4/ 4 1.000 40 12 5/ 5 2/ 2 1.000 44 11
34) Blankenship, Ind.	2/ 2 2/ 3 .667 45 8
35t) Butker, K.C.	4/4 1/1 1.000 54 7
35t) Slye, Was.	
37) Eberle, Det.	4/5 1/1 1.000 45 7 2/4 1/1 1.000 49 5
38) Reid, K.C.	1/ 2 0/ 0 1
NFL / TOUCHBACKS ON KICKOFFS	
Rank Player, Team	TB
1t) McPherson, Cin.	19
1t) J. Sanders, Mia.	19
3t) Maher, Dal.	18
3t) Pinion, Atl.	18
5t) Carlson, L.V.	17
5t) Hopkins, LA-C	17
5t) Tucker, Bal.	17
<pre>5t) *York, Cle. 9) Elliott, Phi.</pre>	17
	16
10t) Gay, LA-R	15 15
10t) Myers, Sea.	13
12t) Bullock, Ten. 12t) Patterson, Jac.	13
12t) Patterson, Jac. 12t) Zuerlein, NY-J	13
15t) Gano, NY-G	12
15t) Joseph, Min.	12
15t) Slye, Was.	12
18t) Bailey, N.E.	11
18t) Bass, Buf.	11
18t) Fairbairn, Hou.	11
18t) Pineiro, Car.	11
22t) *Camarda, T.B.	10
22t) Lutz, N.O.	10
22t) Prater, Ariz	10
25t) Boswell, Pit.	9
25t) Gould, S.F.	9
25t) McManus, Den.	9
25t) Santos, Chi.	9
29t) Ammendola, K.C.	6
29t) Wright, K.C.	6
31t) Crosby, G.B.	5
31t) Eberle, Det.	5
31t) Reid, K.C.	5
34) Blankenship, Ind.	4
35t) *Gill, Chi.	3

 35t) Seibert, Det.
 3

 37t) Butker, K.C.
 1

 37t) McLaughlin, Ind.
 1

WEEK 4 / THROUGH MONDAY, OCTOBER 3, 2022

NFL / MOST YARDS FROM SCRIMMAGE

NFL .	/ MOST YARDS FROM SCRIMMAGE				_			_		
	_ •		Total			shing	-		eivir	_
	Player, Team		Att+Rec	_	Yards		_	Yards		Avg
1)	Barkley, NY-G (RB)	570	99	5.8	463	84	5.5	107	15	7.1
2)	Chubb, Cle. (RB)	496	87	5.7	459	81	5.7		6	6.2
3)	Hill, Mia. (WR)	482		14.6	5		2.5	477		15.4
4)	Jacobs, L.V. (RB)	426	82	5.2	336	70	4.8	90	12	7.5
5)	Kupp, LA-R (WR)	422	43	9.8	20		20.0	402	42	9.6
6t)	A. Jones, G.B. (RB)	408	60	6.8	327	48	6.8	81	12	6.8
6t)	McCaffrey, Car. (RB)	408	77	5.3	270	58	4.7	138	19	7.3
8)	Diggs, Buf. (WR)	406		13.1	0	0		406		13.1
9)	Brown, Phi. (WR)	404		16.2	0	0		404		16.2
10)	Waddle, Mia. (WR)	398		17.3	17	2	8.5	381		18.1
11)	Henry, Ten. (RB)	397	84	4.7	306	76	4.0	91		11.4
12)	Jefferson, Min. (WR)	396		13.7	3	1	3.0	393		14.0
13)	Sanders, Phi. (RB)	391	80	4.9	356	72	4.9	35	8	4.4
14)	Taylor, Ind. (RB)	372	90	4.1	328	81	4.0	44	9	4.9
15)	Patterson, Atl. (RB)	368	62	5.9	340	58	5.9	28	4	7.0
16)	Samuel, S.F. (WR)	359	37	9.7	113	19	5.9	246		13.7
17)	*Pierce, Hou. (RB)	356	70	5.1	313	60	5.2	43	10	4.3
18)	Herbert, Chi. (RB)	354	57	6.2	317	52	6.1	37	5	7.4
19)	Sutton, Den. (WR)	348		13.9	5	1	5.0	343		14.3
20)	Mixon, Cin. (RB)	340	99	3.4	224	82	2.7	116	17	6.8
21)	M. Brown, Ariz (WR)	339		11.3	0	0		339		11.3
	Fournette, T.B. (RB)	335	76	4.4	224	60	3.7	111	16	6.9
	*Olave, N.O. (WR)	335		16.0	0	0		335		16.0
24)	Kirk, Jac. (WR)	330		15.7	3	1	3.0	327		16.4
25)	Ekeler, LA-C (RB)	328	72	4.6	140	45	3.1	188	27	7.0
26)	Cook, Min. (RB)	326	72	4.5	279	63	4.4	47	9	5.2
27)	Edwards-Helaire, K.C. (RB)	325	54	6.0	208	41	5.1	117	13	9.0
28)	Kelce, K.C. (TE)	323		12.0	1	1	1.0	322		12.4
29)	St. Brown, Det. (WR)	321		12.8	68		34.0	253		11.0
30)	Jackson, Bal. (QB)	316	37	8.5	316	37	8.5	0	0	
31)	Higgins, Cin. (WR)	315		15.8	0	0		315		15.8
32)	Wilson, S.F. (RB)	313	64	4.9	255	57	4.5	58	7	8.3
	Penny, Sea. (RB)	308	53	5.8	292	49	6.0	16	4	4.0
	Swift, Det. (RB)	308	35	8.8	231	27	8.6	77	8	9.6
35)	Jama. Williams, Det. (RB)	306	67	4.6	276	62	4.5	30	5	6.0
36)	Lockett, Sea. (WR)	302		11.2	0	0		302		11.2
37)	Chase, Cin. (WR)	295	28	10.5	2	3	0.7	293	25	11.7
38)	Lamb, Dal. (WR)	294		12.3	6	1	6.0	288		12.5
39)	J. Robinson, Jac. (RB)	292	65	4.5	259	59	4.4	33	6	5.5
40)	*Bre. Hall, NY-J (RB)	291	53	5.5	178	38	4.7	113	15	7.5
41)	Adams, L.V. (WR)	290		10.4	0	2	0.0	290		11.2
42)	Metcalf, Sea. (WR)	284	23	12.3	0	0		284		12.3
43t)	Dillon, G.B. (RB)	280	66	4.2	211	57	3.7	69	9	7.7
	J. Williams, Den. (RB)	280	63	4.4	204	47	4.3	76	16	4.8
45)	D. Harris, N.E. (RB)	275	60	4.6	246	53	4.6	29	7	4.1
46t)	N. Brown, Dal. (WR)	274		15.2	0	0		274	18	15.2
46t)	Gibson, Was. (RB)	274	66	4.2	173	53	3.3	101	13	7.8
	Hollins, L.V. (WR)	273	17	16.1	0	0		273	17	16.1
48t)	Hunt, Cle. (RB)	273	57	4.8	200	46	4.3	73	11	6.6
50t)	Samuel, Was. (WR)	270	34	7.9	51	8	6.4	219	26	8.4
50t)	Singletary, Buf. (RB)	270	51	5.3	129	34	3.8	141	17	8.3

WEEK 4 / THROUGH MONDAY, OCTOBER 3, 2022

NFL .	/ LEADERS IN FIRST DOWNS			
Rank	Player, Team	Rush	Rec	Tot
1)	Kupp, LA-R (WR)	1	26	27
2t)	Chubb, Cle. (RB)	21	2	23
2t)	Jacobs, L.V. (RB)	17	6	23
4t)	A. Jones, G.B. (RB)	18	4	22
4t)	Kelce, K.C. (TE)	1	21	22
6)	A. Jones, G.B. (RB) Kelce, K.C. (TE) Patterson, Atl. (RB)	19	2	21
7)	Chase, Cin. (WR)	0	20	20
8t)	Cook, Min. (RB)	15		19
8t)	Chase, Cin. (WR) Cook, Min. (RB) Hill, Mia. (WR)	0	19	
8t)	McCaffrey, Car. (RB)	15	4	19
8t)	McCaffrey, Car. (RB) Sanders, Phi. (RB) Taylor, Ind. (RB) Barkley, NY-G (RB)	18	1	19
8t)	Taylor, Ind. (RB)	18	1	19
13t)	Barkley, NY-G (RB)	17	1	18
13t)	Brown, Phi. (WR)	0	18	18
	Conner, Ariz (RB)	14	4	18
	Diggs, Buf. (WR)	0		
	Hunt, Cle. (RB)	13	5	18
13t)	Jones, NY-G (QB)	18	0	18
	Waddle, Mia. (WR)	0	18	
	Andrews, Bal. (TE)	1	16	17
	Jefferson, Min. (WR)	1	16	17
20t)	Lamb, Dal. (WR)	1	16	17
	Jama. Williams, Det. (RB)	16	1	17
24t)	Adams, L.V. (WR)	0		16
	M. Brown, Ariz (WR)	0	16	16
	Dillon, G.B. (RB)	13	3	16
	Edwards-Helaire, K.C. (RB)	8		
	Ekeler, LA-C (RB)	7	9	
	*Pierce, Hou. (RB)	15	1	
	J. Robinson, Jac. (RB)	13		
	Samuel, Was. (WR)	3	13	
	Stevenson, N.E. (RB)	14		
	Sutton, Den. (WR)	0		16
	Thielen, Min. (WR)	0	16	16
	Allen, Buf. (QB)	15	0	
	Gibson, Was. (RB)	11	4	15
	*Bre. Hall, NY-J (RB)	9	6	15
	D. Harris, N.E. (RB)	13		
	Harris, Pit. (RB)	10	5	15
	Herbert, Chi. (RB)	14		
	Higgins, Cin. (WR)	0		
	Jackson, Bal. (QB)	15		15
	Penny, Sea. (RB)	13	2	
	Singletary, Buf. (RB)	6	9	15
	N. Brown, Dal. (WR)	0	14	
	Evans, T.B. (WR)	0 8		
	Fournette, T.B. (RB)	11	6 3	14 14
	Henry, Ten. (RB)			
	Hurts, Phi. (QB)	14		
	Kirk, Jac. (WR)	0		
	Lockett, Sea. (WR)	1.0	14 4	
43L)	Mixon, Cin. (RB)	10	4	14

NFL / LEADING PUNTERS

										Opp	Ret	In	Net
Rank	Player, Team	No	Yards	Lg	Avg	TB	Blk	Dwn	OB	Ret	Yds	20	Avg
1)	*Stonehouse, Ten.	19	1067	70	56.2	2	0	1	0	12	136	7	46.9
2)	Townsend, K.C.	12	654	74	54.5	2	0	3	0	4	26	5	49.0
3)	A. Cole, L.V.	12	626	66	52.2	0	0	3	1	6	108	4	43.2
4)	Gillan, NY-G	19	970	69	51.1	3	0	0	4	9	126	6	41.3
5t)	Cooke, Jac.	12	594	61	49.5	1	0	2	1	7	49	3	43.8
5t)	Fox, Det.	14	693	63	49.5	0	0	1	1	8	73	4	44.3
7)	Dixon, LA-R	11	544	60	49.5	0	1	1	1	6	66	2	39.8
8)	Johnston, Hou.	20	984	64	49.2	0	0	1	1	13	118	11	43.3
9)	Way, Was.	23	1121	62	48.7	2	0	2	2	9	53	8	44.7
10)	*Gill, Chi.	19	921	58	48.5	1	0	2	1	8	79	6	43.3
11)	Gillikin, N.O.	20	969	63	48.5	1	0	0	1	10	104	6	42.3
12)	Lee, Ariz	15	721	62	48.1	2	0	0	2	11	116	1	37.7
13)	Hekker, Car.	20	952	61	47.6	0	0	4	1	10	58	9	44.7
14)	*Wright, Min.	16	760	58	47.5	0	0	3	0	7	51	9	44.3
15)	O'Donnell, G.B.	18	850	72	47.2	1	0	2	2	6	82	11	41.6
16)	*Stout, Bal.	14	657	64	46.9	2	0	1	2	6	58	4	39.9
17)	Huber, Cin.	15	695	63	46.3	1	0	2	0	5	70	6	40.3
18)	Waitman, Den.	21	967	57	46.0	3	0	3	0	9	54	10	40.6
19)	Bojorquez, Cle.	15	690	63	46.0	2	0	4	5	3	44	8	40.4
20)	Harvin, Pit.	21	964	69	45.9	2	0	1	1	10	63	4	41.0
21)	Mann, NY-J	18	823	59	45.7	0	0	2	3	9	69	7	41.9
22)	Siposs, Phi.	16	727	53	45.4	3	0	3	0	7	28	7	39.9
23)	Morstead, Mia.	14	633	66	45.2	0	0	4	1	7	72	6	40.1
24)	Anger, Dal.	20	904	58	45.2	1	0	3	1	8	56	10	41.4
25)	Wishnowsky, S.F.	18	813	74	45.2	3	0	6	3	3	9	9	41.3
26)	Haack, Ind.	14	627	70	44.8	0	0	3	3	4	19	8	43.4
27)	*Camarda, T.B.	18	803	63	44.6	1	0	1	3	5	30	7	41.8
28)	Scott, LA-C	18	799	53	44.4	0	0	2	0	9	36	8	42.4
29)	Bailey, N.E.	16	698	62	43.6	4	0	2	1	5	66	6	34.5

NFL / LEADING PUNTERS, NET AVERAGE

										Opp	Ret	In	Net
Rank	Player, Team	No	Yards	Lg	Avg					Ret	Yds	20	Avg
1)	Townsend, K.C.	12			54.5	2	0	3	0	4	26	5	49.0
2)	*Stonehouse, Ten.	19	1067	70	56.2	2	0	1	0	12	136	7	46.9
3)	Hekker, Car.	20	952	61	47.6	0	0	4	1	10	58	9	44.7
4)	Way, Was.	23	1121	62	48.7	2	0	2	2	9	53	8	44.7
5)	*Wright, Min.	16	760	58	47.5	0	0	3	0	7	51	9	44.3
6)	Fox, Det.	14	693	63	49.5	0	0	1	1	8	73	4	44.3
7)	Cooke, Jac.	12	594	61	49.5	1	0	2	1	7	49	3	43.8
8)	Haack, Ind.	14	627	70	44.8	0	0	3	3	4	19	8	43.4
9)	Johnston, Hou.	20	984	64	49.2	0	0	1	1	13	118	11	43.3
10)	*Gill, Chi.	19	921	58	48.5	1	0	2	1	8	79	6	43.3
11)	A. Cole, L.V.	12	626	66	52.2	0	0	3	1	6	108	4	43.2
12)	Scott, LA-C	18	799	53	44.4	0	0	2	0	9	36	8	42.4
13)	Gillikin, N.O.	20	969	63	48.5	1	0	0	1	10	104	6	42.3
14)	Mann, NY-J	18	823	59	45.7	0	0	2	3	9	69	7	41.9
15)	*Camarda, T.B.	18	803	63	44.6	1	0	1	3	5	30	7	41.8
16)	O'Donnell, G.B.	18	850	72	47.2	1	0	2	2	6	82	11	41.6
17)	Anger, Dal.	20	904	58	45.2	1	0	3	1	8	56	10	41.4
18)	Wishnowsky, S.F.	18	813	74	45.2	3	0	6	3	3	9	9	41.3
19)	Gillan, NY-G	19	970	69	51.1	3	0	0	4	9	126	6	41.3
20)	Harvin, Pit.	21	964	69	45.9	2	0	1	1	10	63	4	41.0
21)	Waitman, Den.	21	967	57	46.0	3	0	3	0	9	54	10	40.6
22)	Bojorquez, Cle.	15	690	63	46.0	2	0	4	5	3	44	8	40.4
23)	Huber, Cin.	15	695	63	46.3	1	0	2	0	5	70	6	40.3
24)	Morstead, Mia.	14	633	66	45.2	0	0	4	1	7	72	6	40.1
25)	Siposs, Phi.	16	727	53	45.4	3	0	3	0	7	28	7	39.9
26)	*Stout, Bal.	14	657	64	46.9	2	0	1	2	6	58	4	39.9
27)	Dixon, LA-R	11	544	60	49.5	0	1	1	1	6	66	2	39.8
28)	Lee, Ariz	15	721	62	48.1	2	0	0	2	11	116	1	37.7
29)	Bailey, N.E.	16	698	62	43.6	4	0	2	1	5	66	6	34.5

NFL / PUNT RETURN LEADERS													
Rank	Player, Team	Ret	FC	Yards	Avg	Long	TD						
1)	Duvernay, Bal.	5	3	77	15.4	43	0						
2)	*Washington, Den.	9	1	137	15.2	30	0						
3)	A. Williams, Atl.	5	2	66	13.2	18	0						
4t)	*Philips, Ten.	5	2	62	12.4	46	0						
4t)	Turpin, Dal.	5	7	62	12.4	28	0						
6)	Crowder, Buf.	9	4	100	11.1	20	0						
7)	Taylor, Cin.	9	5	97	10.8	23	0						
8)	McCloud, S.F.	12	6	120	10.0	22	0						
9)	S. Smith, Car.	7	2	67	9.6	19	0						
10)	Carter, LA-C	5	4	47	9.4	12	0						
11)	Darden, T.B.	8	8	71	8.9	17	0						
12)	Milne, Was.	7	7	62	8.9	19	0						
13t)	Hines, Ind.	8	3	64	8.0	14	0						
13t)	Am. Rodgers, G.B.	8	10	64	8.0	20	0						
15)	*Moore, K.C.	9	4	71	7.9	15	0						
16)	Reagor, Min.	7	4	55	7.9	23	0						
17)	Raymond, Det.	6	3	46	7.7	12	0						
18)	James, NY-G	9	8	68	7.6	22	0						
19)	Olszewski, Pit.	5	2	36	7.2	20	0						
20)	Bryant, N.E.	7	1	46	6.6	16	0						
21)	Felton, Cle.	7	1	42	6.0	15	0						
22)	*Covey, Phi.	11	5	63	5.7	12	0						
23)	Dortch, Ariz	9	0	44	4.9	18	0						
24)	Agnew, Jac.	8	4	35	4.4	13	0						
NFL .	/ KICKOFF RETURN LEADERS												
Desele	Dlasses Mean	Dat	37	- ٦ سامہ	T	- m							

MLD /	KICKOFF KETOKN DEADERS						
Rank	Player, Team	Ret	Yards	Avg	Long	TD	
1)	*Mar. Jones, N.E.	6	156	26.0	37	0	
2)	Benjamin, Ariz	6	151	25.2	44	0	
3)	*Haskins, Ten.	7	174	24.9	37	0	
4)	*Ford, Cle.	6	145	24.2	44	0	
5)	Berrios, NY-J	6	143	23.8	27	0	
6)	Nwangwu, Min.	10	235	23.5	33	0	
7)	*Pacheco, K.C.	9	207	23.0	42	0	
8)	*Ebner, Chi.	9	198	22.0	30	0	
9)	Milne, Was.	10	219	21.9	33	0	
10)	Dallas, Sea.	8	175	21.9	30	0	
11t)	Hubbard, Car.	5	104	20.8	36	0	
11t)	Am. Rodgers, G.B.	5	104	20.8	34	0	
13)	Turpin, Dal.	5	101	20.2	24	0	
14t)	Carter, LA-C	8	152	19.0	30	0	
14t)	Powell, LA-R	9	171	19.0	31	0	
16)	Mostert, Mia.	6	112	18.7	24	0	
17)	McCloud, S.F.	5	86	17.2	21	0	
	*Washington, Den.	5	82	16.4	21	0	
19)	Watkins, Phi.	5	51	10.2	17	0	

WEEK 4 / THROUGH MONDAY, OCTOBER 3, 2022

NFL / LEADERS IN INTERCEPTIONS

Rank	Player, Team	Int	Yards	Avg	Long	TD
1)	Poyer, Buf.	4	6	1.5	6	0
2t)	Fitzpatrick, Pit.	3	78	26.0	34	1
2t)	M. Williams, Bal.	3	33	11.0	33	0
2t)	E. Jackson, Chi.	3	23	7.7	26	0
5t)	Cisco, Jac.	2	60	30.0	59t	1
5t)	Hufanga, S.F.	2	53	26.5	52t	1
5t)	*Woolen, Sea.	2	47	23.5	40t	1
5t)	Bell, Cin.	2	46	23.0	46	0
5t)	Bradberry, Phi.	2	32	16.0	27t	1
5t)	Humphrey, Bal.	2	26	13.0	26	0
5t)	Sutton, Pit.	2	26	13.0	26	0
5t)	Dean, T.B.	2	24	12.0	24	0
5t)	*Lloyd, Jac.	2	23	11.5	13	0
5t)	*Pitre, Hou.	2	22	11.0	20	0
5t)	Slay, Phi.	2	19	9.5	19	0
5t)	Callahan, LA-C	2	11	5.5	9	0
5t)	Diggs, Dal.	2	7	3.5	7	0
5t)	Joyner, NY-J	2	4	2.0	4	0

NFL	/ LEADERS IN SACKS	
Rank	Player, Team	Sacks
1)	Bosa, S.F. (DE)	6.0
2)	Highsmith, Pit. (LB)	5.5
3t)	Gary, G.B. (LB)	5.0
3t.)	Mack, LA-C (LB)	5.0
5t)	Crosby, L.V. (DE)	4.0
5t)	Hughes, Hou. (DE)	4.0
5t)	Hughes, Hou. (DE) Judon, N.E. (LB)	4.0
5t)	Parsons, Dal. (LB)	4.0
5t)	Parsons, Dal. (LB) Rousseau, Buf. (DE)	4.0
5t)	Weaver, Ten. (LB)	4.0
5t)	Weaver, Ten. (LB) Wise, N.E. (DE)	4.0
	Jarrett, Atl. (DT)	3.5
12t.)	Reddick, Phi. (LB)	3.5
14+)	Allen Jac (I.B)	3.0
14+)	Armstrong, Dal. (DE)	3.0
14+)	Autry, Ten. (DT)	3.0
14+)	Autry, Ten. (DT) Burns, Car. (DE)	3.0
14+)	Chubb, Den. (LB)	3.0
	Cox, Phi. (DE)	3.0
	Davis, Was. (LB)	3.0
14+1	Ebukam, S.F. (DE)	3.0
	Garrett, Cle. (DE)	3.0
	B. Graham, Phi. (DE)	3.0
14+1	*Hutchinson, Det. (DE)	3.0
	Lawrence, Dal. (DE)	3.0
14t)		3.0
	Paye, Ind. (DE)	3.0
	Z. Smith, Min. (LB)	3.0
	Sneed, K.C. (DB)	3.0
	D. White, T.B. (LB)	3.0
	R. Green, Hou. (DL)	2.5
	Hendrickson, Cin. (DE)	2.5
		2.5
	P. Smith, G.B. (LB)	2.5
31 L)	Sweat, Phi. (DE)	
	Quinn. Williams, NY-J (DE) Allen, Was. (DT)	2.0
		2.0
	Barrett, T.B. (LB)	2.0
	Bolton, K.C. (LB)	
	Clark, G.B. (NT)	2.0
	D. Davis, N.O. (LB)	2.0
	Donald, LA-R (DE)	2.0
	Dunlap, K.C. (DE)	2.0
	Edwards, Phi. (LB)	2.0
	Fowler, Dal. (DE)	2.0
	Gipson, Chi. (DE)	2.0
36t)	Gregory, Den. (LB)	2.0
	Houston, Bal. (LB)	2.0
36t)	Ingram, Mia. (LB)	2.0
36t)	C. Jones, K.C. (DT)	2.0
36t)	Dr. Jones, Den. (DE)	2.0
36t)	Lawrence, NY-G (NT)	2.0
36t)	Nelson, T.B. (LB)	2.0
36t)	Nwosu, Sea. (LB)	2.0
36t)	Payne, Was. (DT)	2.0
36t)	Simmons, Ten. (NT)	2.0
	Wagner, LA-R (LB)	2.0
	Watt, Ariz (DE)	2.0
30t)	Wonnum, Min. (LB)	2.0

WEEK 4 / THROUGH MONDAY, OCTOBER 3, 2022

NFL	/ FUMBLE RECOVERIES			
Rank	Player, Team	TotRec	OffRec	DefRec
1)	Mayfield, Car.	4	4	0
2t)	Cann, Hou.	3	3	0
2t)	Fields, Chi.	3	3	0
2t)	K. Murray, Ariz	3	3	0
5t)	Allen, Buf.	2	2	0
5t)	*Belton, NY-G	2	0	2
5t)	Davis, Bal.	2	2	0
5t)	Dupree, Ten.	2	0	2
5t)	Dwelley, S.F.	2	1	1
5t)	*Ebner, Chi.	2	2	0
5t)	Evans, Atl.	2	0	2
5t)	Hargrave, Phi.	2	0	2
5t)	B. Hill, Cin.	2	0	2
5t)	Ingram, Mia.	2	0	2
5t)	M. Jackson, Sea.	2	0	2
5t)	Mariota, Atl.	2	2	0
5t)	Murphy, Ariz	2	0	2
5t)	Oluokun, Jac.	2	0	2
5t)	*Pacheco, K.C.	2	2	0
5t)	Reddick, Phi.	2	0	2
5t)	Ryan, Ind.	2	2	0
5t)	Sanders, Phi.	2	2	0
5t)	J. Winston, N.O.	2	2	0

1)	Player, Team			Yards			
2+ \	Mayfield, Car. Cann, Hou.		4	0		0	0
	K. Murray, Ariz		3	0		0	0
	Fields, Chi.		3		-0.7		0
	*Ebner, Chi.		2		0.5		0
	Allen, Buf.		2	0	0.0		0
	Davis, Bal.		2	0		0	0
	Mariota, Atl.		2	0			0
	*Pacheco, K.C.		2	0		0	0
	Ryan, Ind. Sanders, Phi.		2	0		0	0
	J. Winston, N.O.		2		0.0	0	0
	McCaffrey, Car.		1		28.0	28	0
	Akins, Hou.		1	0	0.0	0	0
	*Allgeier, Atl.		1	0	0.0	0	0
	*Avery, Ten.		1	0		0	0
	Bates, Was.		1	0		0	0
	Blythe, Sea. Bourne, N.E.		1	0		0	0
	Brown, Buf.		1	0		0	0
	Bryant, N.E.		1	0		0	0
	Conner, Ariz		1	0		0	0
	*Covey, Phi.		1	0		0	0
	*Cross, Sea.		1	0		0	0
	Crowder, Buf.		1	0		0	0
	Dillon, G.B.		1	0		0	0
	*Doubs, G.B. Dwelley, S.F.		1	0		0	0
	Edwards-Helaire,	К.С.	1	0		0	0
	Ekeler, LA-C		1	0		0	0
	Flowers, Cin.		1	0		0	0
13t)	Goff, Det.		1	0	0.0	0	0
	Gordon, Den.		1	0		0	0
	Henne, K.C.		1	0		0	0
	Henry, Ten.		1	0		0	0
	Hines, Ind. T. Howard, Hou.		1	0		0	0
	Hurst, N.O.		1	0		0	0
	*Ingram, Min.		1	0		0	0
	Jenkins, G.B.		1	0	0.0	0	0
	D. Johnson, Pit.		1	0		0	0
	Kirk, Jac.		1	0		0	0
	Lance, S.F.		1	0		0	0
	Mack, S.F. McCloud, S.F.		1	0		0	0
	McGary, Atl.		1	0	0.0	0	0
	McSorley, Ariz		1		0.0		0
	Miller, Cle.		1	0	0.0	0	0
13t)	Miller, L.V.		1	0	0.0	0	0
	*Mitchell, NY-J		1	0	0.0	0	0
	Mixon, Cin.		1	0	0.0	0	0
	Moreau, L.V. Perine, Cin.		1	0	0.0	0	0
	Pierre, Pit.		1	0	0.0	0	0
	*Pitre, Hou.		1	0	0.0	0	0
	Pryor, Ind.		1	0	0.0	0	0
	Reagor, Min.		1	0	0.0	0	0
	Renfrow, L.V.		1	0	0.0	0	0
	Am. Rodgers, G.B.		1	0	0.0	0	0
	Samuel, S.F.		1	0	0.0	0	0
	Simpson, L.V.		1	0	0.0	0	0
13L)	B. Smith, Ind. Stafford, LA-R		1	0	0.0	0	0
	Taylor, Ind.		1	0	0.0	0	0
	Taylor, Car.		1	0	0.0	0	0
	Vera-Tucker, NY-J	=	1	0	0.0	0	0
13t)			1	0	0.0	0	0
13t) 13t)	*Warren, Pit.		1	0	0.0	0	0
13t) 13t) 13t) 13t)	Wentz, Was.						
13t) 13t) 13t) 13t) 13t)	Wentz, Was. Westbrook-Ikhine,		1	0	0.0	0	0
13t) 13t) 13t) 13t) 13t) 13t)	Wentz, Was. Westbrook-Ikhine, C. Williams, Mia.		1 1	0	0.0	0	0
13t) 13t) 13t) 13t) 13t) 13t) 13t)	Wentz, Was. Westbrook-Ikhine, C. Williams, Mia. *G. Wilson, NY-J		1 1 1	0	0.0	0	0
13t) 13t) 13t) 13t) 13t) 13t) 13t) 13t)	Wentz, Was. Westbrook-Ikhine, C. Williams, Mia. *G. Wilson, NY-J Wilson, Den.		1 1 1	0 0 0	0.0 0.0 0.0	0 0 0	0 0 0
13t) 13t) 13t) 13t) 13t) 13t) 13t) 13t)	Wentz, Was. Westbrook-Ikhine, C. Williams, Mia. *G. Wilson, NY-J		1 1 1	0 0 0 -3	0.0	0 0 0 -3	0

WEEK 4 / THROUGH MONDAY, OCTOBER 3, 2022

NFL .	/ DEFENSIVE FUMBLE F	RECOVERIES				
Rank	Player, Team	Ret	Yards	Avg	Long	TD
1t)	Murphy, Ariz	2		29.5	59t	1
1t)	Evans, Atl.	2		4.0	10	0
1t)	M. Jackson, Sea.	2	8		8	0
	*Belton, NY-G	2		1.5	3	0
1t)	Ingram, Mia. Dupree, Ten.	2 2	3 2			1 0
	Hargrave, Phi.	2	0		2	0
	B. Hill, Cin.	2	0		0	0
1t)	Oluokun, Jac.	2	0		0	0
	Reddick, Phi.	2	0	0.0	0	0
	Robertson, L.V.	1	68	68.0	68t	1
11t)	Haynes, Car.	1	44	44.0	44t	1
	Simmons, Den.	1		17.0		0
	Peppers, N.E.	1		12.0	12	0
	Sneed, K.C.	1		5.0	5	0
	Brooks, Sea. Hall, Atl.	1	3		3	0
	C. Jones, K.C.	1	2		2	0
	Roby, N.O.	1	2		2	0
	Savage, G.B.	1	2		2	0
	Basham Jr., Buf.	1	1		1	0
	*Blackwell, Chi.	1	0	0.0	0	0
11t)	Boyd, Min.	1	0	0.0	0	0
	Brightwell, NY-G	1	0		0	0
	*Brisker, Chi.	1	0		0	0
	Buckner, Ind.	1	0		0	0
	Clowney, Cle.	1	0		0	0
	Cox, Phi. Daly, Det.	1	0	0.0	0	0
11+)	C. Davis, T.B.	1	0	0.0	0	0
11t)	D. Davis, N.O.	1	0		0	0
	Dodson, Buf.	1	0		0	0
	Donald, LA-R	1	0		0	0
	Dwelley, S.F.	1	0	0.0	0	0
11t)	Elliott, Det.	1	0		0	0
	Floyd, LA-R	1	0	0.0	0	0
	Fulton, Ten.	1	0		0	0
	Gary, G.B.	1 1	0		0	0
	Granson, Ind. Ca. Heyward, Pit.	1	0	0.0	0	0
	Hollins, LA-R	1	0		0	0
	Humphrey, Bal.	1	0		0	0
	Hyder, S.F.	1	0		0	0
11t)	Jackson, NY-G	1	0	0.0	0	0
11t)	Jackson, Den.	1	0	0.0	0	0
	Jewell, Den.	1	0	0.0	0	0
11t)		1	0	0.0	0	0
	Kirksey, Hou.	1	0	0.0	0	0
	Lee, K.C. Mathieu, N.O.	1	0	0.0	0	0
	Mosley, NY-J	1	0	0.0	0	0
	Nassib, T.B.	1	0	0.0	0	0
	Niemann, Ariz	1	0	0.0	0	0
11t)	Nwosu, Sea.	1	0	0.0	0	0
11t)	Pennel, Chi.	1	0	0.0	0	0
	Peters, Bal.	1	0	0.0	0	0
	Phillips, Min.	1	0	0.0	0	0
	Phillips, Mia.	1	0	0.0	0	0
	Pinnock, NY-G Reader, Cin.	1	0	0.0	0	0
	Reed, G.B.	1	0	0.0	0	0
	Reeves-Maybin, Hou.		0	0.0	0	0
	Ryan, T.B.	1	0	0.0	0	0
	*Schooler, N.E.	1	0	0.0	0	0
11t)		1	0	0.0	0	0
	J. Thompson, Ariz	1	0	0.0	0	0
	Tomlinson, Min.	1	0	0.0	0	0
	Ward, Cle.	1 1	0	0.0	0t	1
TTL)	M. Williams, Bal.	1	0	0.0	0	0

Team/Offense Rank (Within League)

BAI	BUF	CIN	CLE	DEN	HOU	IND	JAX	KC	LV	LAC	MIA	NE	NYJ	PIT	TEN		ARI	ATL	CAR	CHI	DAL	DET	GB	LAR	MIN	NO	NYG	PHI	SF	SEA	TB	WAS
12	3	16	4t	21	27	19	20	4t	13	7	10t	18	8	30	29	TYds/G	14	15	32	31	26	1	6	28	17	9	22	2	24	10t	25	23
4	6	29	14	16	23	25	18	7	13	12	2	11	24	30	19	TYds/P	28	9	27	26	20	1	10	31	17	8	21	5	15	3	22	32
8	12	26	2	18	25	27	17	11	14	32	29	10	28	23	20	RYds/G	15	4	24	3	19	6	7	30	22	16	1	5	9	13	31	21
3	11	31	8	19	12	27	24	15	10	32	28	13	22	23	26	RshAvg	20	6	14	4	25	1	9	29	16	7	2	18	17	5	30	21
21	2	8	25	18t	24	10	18t	7	14	1	3	22	4	28	27	PsYd/G	15	29	30	32	23	5	16	20	13	9	31	6	26	12	11	17
6	10	22	19	16	26	20	15	5	23	3	2	9	24	27	11	PasAvg	29	8	28	31	18	7	13	25	21	14	32	1	12	4	17	30
26	10	16	8	2t	21	25	7	6	18	5	22t	31	19	28	22t	%HdInt	4	30	17	32	2t	12	13	29	15	27	20	9	11	14	1	24
19	11	29	4	25	23	27	7	3	15	1	12	22	13	14	17	Sac/PP	5	20	26	32	10	2	18	30	6	24	31	21	16	8	9	28
20t	: 1	8t	3	30	28t	15t	13t	4	8t	20t	17t	23t	15t	25t	25t	1D/Gm	7	10	32	31	25t	6	11	19	5	23t	17t	2	28t	13t	20t	12
12	1	4	5	23	31	13	16	3	14	11	10	15	21	20	18	3D Eff	29	17	32	26	30	19	9	7	28	24	27	8	22	2	25	6
23t	5	25t	6t	15t	25t	30t	15t	15t	2	13t	3t	25t	13t	1	15t	4D Eff	11	15t	23t	32	12	6t	25t	6t	3t	15t	6t	10	25t	15t	15t	30t
1	8	9	26	2	7	21	29	22	30t	13	24	10	3	23	6	PR Avg	28	4	12	30t	5	19	17	16	18	27	20	25	11	32	14	15
1	20	32	14t	29	10t	10t	8	10t	6	25	27	3	14t	31	10t	KR Avg	5	2	22	18	23	4	21	24	7	9	26	30	28	17	19	16
17	30	18	20	19	9	28	7t	2	3	31	25	32	22	21	1	GPntAv	13	6	14	11	26	7t	16	24	15	12	4	23	27	5	29	10
29	7	26	25	24	12	11	10	1	14	15	27	32	17	23	2	NPntAv	31	4	5	13	20	9	19	30	8	16	22	28	21	3	18	6
3	5	13	6t	30	25t	32	6t	2	10	12	9	23t	18t	23t	21t	Pts/Gm	14	8	17	31	27t	1	21t	29	15	18t	18t	4	27t	11	16	25t
1 t	13t	21t	1t	23t	12	29t	13t	16t	1t	18t	18t	23t	13t	23t	23t	FG%	1t	18t	1t	1t	10	31	1t	1t	23t	32	21t	23t	29t	16t	11	1t

Opponent/Defense Rank (Within League)

BAI	BUI	CIN	CLE	DEN	HOU	IND	JAX	KC	LV	LAC	MIA	NE	NYJ	PIT	TEN		ARI	ATL	CAR	CHI	DAL	DET	GB	LAR	MIN	NO	NYG	PHI	SF	SEA	тв	WAS
30	11	: 11	9	4	29	6	14	13	22	20	28	19	10	24	26	TYds/G	17	25	18	21	7	32	5	16	27	12	15	3	1t	31	8	23
29	2	11	20	7	22	6	13	8	21	23	28	18	14	12	30	TYds/P	27	24	9	17	4	31	15	16	26	10	19	3	1	32	5	25
14t	3	4	17	18	31	6	8	1	10	14t	11	26	13	24	19	RYds/G	5	21	25	32	27	30	22	7	23	20	28	9	2	29	12	16
23	4	7	18	20	26	2	5	3	9	31	13	29	6	10	19	RshAvg	15	21	12	30	24	32	22	8	17	11	27	25	1	28	14	16
32	1	19	13	5	18	10	16	27	22	17	31	11	15	21	28t	PsYd/G	23	25	12	4	6	30	3	20	26	9	8	7	2	28t	14	24
23	4	10	20	5	19	18	17	7	30	14	31	12	24	13	29	PasAvg	27	21	9	16	2	28	8	22	26	11	15	1	3	32	6	25
6	1	15	20	26	11	25	3	31	22	8	30	16	2	4	19	%HdInt	23	14	18	5	12t	29	24	12t	17	27	32	9	10	21	7	28
28	2	29	16	7	9	21	19	20	31	11	27	8	14	18	12	Sac/PP	32	23	30	13	4	26	5	25	17	24	10	3	1	22	6	15
30	3	4t	7t	6	29	19t	10t	23	15t	7t	24t	15t	22	28	24t	1D/Gm	18	24t	19t	21	10t	32	2	10t	27	7t	10t	10t	1	31	4t	15t
8 t	19	3	13	8t	18	14	15	16	11t	21t	30	28	31	26	5	3D Eff	24	25	17	23	8t	32	1	27	11t	7	2	21t	6	29	20	4
27	231	: 1	29t	2t	14t	20	6t	26	13	12	10	29t	14t	21t	28	4D Eff	14t	18t	11	6t	2t	18t	23t	21t	17	6t	29t	2t	29t	25	5	6t
20	1	29t	31	9t	18	6	14t	13	32	3t	22	27	17	11	26	PR Avg	24	5	7	21	14t	19	28	25	16	23	29t	3t	2	12	9t	8
22	5	1	16t	19	3	21	15	30	13t	24t	32	10	28	13t	16t	KR Avg	8	12	16t	9	4	11	27	24t	2	26	20	23	6	7	29	31
4	23	16	14	31	5	22	7	8	28	32	1	10	12	6	18	GPntAv	30	13	25	27	11	20	15	2	9	3	26	29	24	21	17	19
3 t	: 11	10	25	20	6	22	7	12	27	32	2	5	16	3t	13	NPntAv	30	9	8	28	15	18	19	1	17	14	29	31	24	26	23	21
23t	2	8	19	5t	17	13t	4	20t	23t	30	16	22	25t	15	25t	Pts/Gm	28	25t	13t	11	3	32	7	18	12	20t	9t	9t	1	31	5t	29
13t	25t	13t	13t	25t	22t	10t	25t	25t	5	20t	7t	25t	13t	4	13t	FG%	25t	20t	10t	19	12	3	25t	6	2	24	13t	1	7t	7t	25t	22t

LAST WEEK'S

Texans vs. Chargers National Football League Game Summary

NFL Copyright © 2022 by The National Football League. All rights reserved. This summary and play-by-play is for the express purpose of assisting media in their coverage of the game; any other use of this material is prohibited without the written permission of the National Football League.

Date: Sunday, 10/2/2022 Los Angeles Chargers at Houston Texans Start Time: 12:03 PM CDT

at NRG Stadium, Houston, TX

— Game Day Weather -

Game Weather: Sunny

Temp: 79° F (26.1° C) Humidity: 31%, Wind: ENE 6 mph

Played Retractable Roof - Closed on Turf: Artifici Outdoor Weather: Sunny,

- Officials

Referee: Kemp, Alex (55) Umpire: Morton, Mike (89) Down Judge: Short, Danny (113) Line Judge: Bergman, Jeff (32) Field Judge: Jenkins, John (117) Side Judge: Shaw, Dale (104)

Back Judge: Helverson, Scott (93) Replay Official: Chase, Mike (0)

Lineups

		Los Ange	eles Chargers	5				Houston To	exans		
	Off	ense			Defense			Offense			Defense
WR	81 M.V	Villiams	EDGE	8	K.Van Noy	WR	12	N.Collins	DE	52	J.Greenard
WR	5 J.Pa	almer	DL	98	A.Johnson	WR	13	B.Cooks	DL	96	M.Collins
LT	68 J.Sa	alyer	DL	69	S.Joseph	WR	15	C.Moore	DL	91	R.Lopez
LG	71 M.F	eiler	EDGE	52	K.Mack	LT	78	L.Tunsil	DE	55	J.Hughes
С	63 C.L	nsley	LB	49	D.Tranquill	LG	59	K.Green	LB	51	K.Grugier-Hill
RG	77 Z.Jo	ohnson	LB	9	K.Murray	С	54	S.Quessenberry	LB	58	C.Kirksey
RT	79 T.P	pkins	CB	23	B.Callahan	RG	60	A.Cann	LB	53	B.Cashman
TE	7 G.E	verett	CB	27	J.Jackson	RT	71	T.Howard	CB	24	D.Stingley
TE	88 T.N	cKitty	СВ	26	A.Samuel	TE	83	O.Howard	СВ	21	S.Nelson
QB	10 J.H	erbert	S	24	N.Adderley	QB	10	D.Mills	S	5	J.Pitre
RB	30 A.E	keler	S	3	D.James	RB	31	D.Pierce	S	36	J.Owens

Substitutions — Substitutions

WR 1 D.Carter, K 6 D.Hopkins, WR 11 J.Moore, P 16 J.Scott, RB 20 S.Michel, RB 25 J.Kelley, LB 31 N.Niemann, S 32 A.Gilman, DB 33 D.Leonard, DB 36 J.Taylor, FB 40 Z.Horvath, LB 42 T.Reeder, CB 43 M.Davis, LS 47 J.Harris, DL 56 M.Fox, LB 57 A.Ogbongbemiga, OLB 59 D.Tuszka, T 74 S.Norton, C/G 76 W.Clapp, TE 82 R.Rodgers, WR 83 M.Bandy, OLB 94 C.Rumph, DL 95 C.Covington, DL 99 J.Tillery

DB 1 T.Smith, WR 4 P.Dorsett, K 7 K.Fairbairn, P 11 C.Johnston, WR 14 T.Johnson, DB 23 E.Murray, DB 25 D.King, RB 28 R.Burkhead, DB 29 M.Stewart, LB 32 G.Wallow, RB 33 D.Ogunbowale, FB 34 T.Hairston, DB 35 G.Arnold, LB 43 N.Hewitt, LB 44 J.Reeves-Maybin, DL 45 O.Okoronkwo, LS 46 J.Weeks, DL 56 T.Booker, OL 64 J.McCray, OL 67 C.Heck, OL 79 J.Morrissey, TE 86 M.Schreck, TE 88 J.Akins, DL 92 R.Green, DL 93 K.Hinish

Did Not Play — Did Not Play -

QB 4 C.Daniel, G/T 64 B.Jaimes QB 3 K.Allen

Not Active — Not Active

QB 2 E.Stick, WR 13 K.Allen, S 22 J.Woods, RB 28 I.Spiller, TE 89 D.Parham, DL 93 O.Ogbonnia

TE 9 B.Jordan, DB 20 I.Yiadom, LB 49 J.Hansen, DL 50 M.Dwumfour, OL 76 A.Deculus, TE 85 P.Brown, DL 94 D.Harris

$_$ Field Goals (made () $$ & misse

D.Hopkins	(23) (37)	K.Fairbairn			46WL (40)		
		1	2	3	4	ОТ	Total
VISITOR:	Los Angeles Chargers	7	20	0	7	0	34
HOME:	Houston Texans	0	7	7	10	0	24

Scoring Plays -

Team	Qtr	Time	Play Description (Extra Point) (Drive Info)	Visitor	Home
Chargers	1	12:00	G.Everett 18 yd. pass from J.Herbert (D.Hopkins kick) (3-25, 1:28)	7	0
Chargers	2	12:57	A.Ekeler 10 yd. run (D.Hopkins kick) (9-64, 4:22)	14	0
Chargers	2	10:00	A.Ekeler 20 yd. run (D.Hopkins kick) (3-73, 1:18)	21	0
Texans	2	9:48	D.Pierce 75 yd. run (K.Fairbairn kick) (1-75, 0:12)	21	7
Chargers	2	4:35	D.Hopkins 23 yd. Field Goal (10-77, 5:13)	24	7
Chargers	2	0:00	D.Hopkins 37 yd. Field Goal (9-49, 0:57)	27	7
Texans	3	1:12	R.Burkhead 8 yd. pass from D.Mills (K.Fairbairn kick) (8-87, 4:30)	27	14
Texans	4	10:02	B.Cooks 18 yd. pass from D.Mills (K.Fairbairn kick) (5-93, 2:53)	27	21
Texans	4	8:30	K.Fairbairn 40 yd. Field Goal (46, 1:28)	27	24

Texans vs. Chargers National Football League Game Summary

NFL Copyright © 2022 by The National Football League. All rights reserved. This summary and play-by-play is for the express purpose of assisting media in their coverage of the game; any other use of this material is prohibited without the written permission of the National Football League.

Chargers 4 2:28 A.Ekeler 14 yd. pass from J.Herbert (D.Hopkins kick) (12-84, 6:02)

34 24

Paid Attendance: 69,071 Time: 3:00

Final Individual Statistics

Mathematic		Los A	ngele	s Cha	rgers							Н	oustor	າ Tex	ans			
Mathematic	RUSHING				_	AVG	LG	i TD	RUSH	HING				ATT	YDS	AVG	L	G TD
Mathematical Mat	A.Ekeler			13	60	4.6	20	2	D.Pier	rce				14	131	9.4	7	5 1
Mathematical ma	J.Kelley			4	15	3.8	6	0										
PASSIGN AT CMP VDS SK-YD TD G N AT CMP VDS SK-YD TD G N AT CMP VDS SK-YD TD LG N AT CMP VDS SK-YD TD LG N AT CMP MCS CUT 2 D 13 AT CMP ATS CMP ATS LG N AT CMP ATS CMP ATS CMP ATS ATS ATS LG N ATS	S.Michel			6	11	1.8	4	0										
PASSING	J.Herbert			4	-5	-1.3	-1	0										
Discription 39 27 340 1/2 2 50 0 113.2	Total			27	81	3.0	20) 2	Total					14	131	9.4	7	5 1
Total	PASSING	ATT	СМР	YDS	SK/YD	TD L	.G IN	RT	PASS	ING		ATT	СМР	YDS	SK/YD	TD	LG IN	I RT
Martinian	J.Herbert	39	27	340	1/2	2 5	50 0	113.2	D.Mill	S		35	26	246	4/31	2	58 2	2 88.5
Milliams	Total	39	27	340	1/2	2 !	50 0	113.2	Total			35	26	246	4/31	2	58 2	2 88.5
AERICATION 7 6 49 822 21 1 Department 6 8 1,3 8 0 6 7 6 6,9 1,3 1,3 1 7 1 1 1 1 1 1 1 1 1 1 1 1 1 1 1 2 1 1 1 2 2 0 ABANCH 1 1 1 2 2 0 ABANCH 1 1 1 2 2 2 2 0 0 0 0 0 0 0 0 0 0 0 0 0 0 0 0 0 0 0 0 0 0 0 0 0 0 0 0 0 0 0 0 0 0 0 0 0 0 0 0 0 0 0 0 0 0 0	PASS RECEIVING		TAR	REC	YDS	AVG	LG	TD	PASS	RECE	IVING		TAR	REC	YDS	AVG	L	G TD
Generate (S)	M.Williams		11	7	120	17.1	50	0	B.Coo	ks			7	7	57	8.1	2	0 1
SMICH 3 3 16 5.3 9 0 N.Collings 15 3 82 27.3 58 0 N.Collings 1 2 23 16 80 14 0 O.Noward 1 1.5 32 0 3.2 0 0 0 0 0 0 0 0 0 0 0 0 0 0 0 0 0 0 0 0 0 0 0 0 0 0 0 0 0 0 0 0 0 0 0 0 0 0 0 0 0 0 0 0 0 0 0 0 0 0 0 0 0 0 0 0 0 0 0 0 0 0 0 0 0 0 0 0 0 0 0 0 0 0 0 0 <th< td=""><td>A.Ekeler</td><td></td><td>7</td><td>6</td><td>49</td><td>8.2</td><td>21</td><td>1</td><td>D.Pier</td><td>rce</td><td></td><td></td><td>6</td><td>6</td><td>8</td><td>1.3</td><td></td><td>8 0</td></th<>	A.Ekeler		7	6	49	8.2	21	1	D.Pier	rce			6	6	8	1.3		8 0
M.Bandy	G.Everett		6	5	61	12.2	18	1	R.Bur	khead			5	5	39	7.8	1	3 1
Description Control of the cont	S.Michel		3	3	16	5.3	Ç	0	N.Coll	lins			5	3	82	27.3	5	8 0
J.Palmer	M.Bandy		2	2	49	24.5	25	5 0	J.Akin	ıs			2	2	33	16.5	3	0 0
T.McKittly 1. 1. 1. 1. 4. 4. 0. 4. 0. 0. 0. 0	D.Carter		3	2	16	8.0	14	0	O.Hov	ward			5	2	27	13.5	2	2 0
Mathematical Mat	J.Palmer		1	1	25	25.0	25	5 0	M.Sch	reck			1	1	0	0.0		0 0
A	T.McKitty		1	1	4	4.0	4	0	P.Dor	sett			2	0	0	0.0		0 0
Total	J.Kelley		2	0	0	0.0	(0	C.Mod	ore			2	0	0	0.0		0 0
NAdderley	Z.Horvath		1	0	0	0.0	(0										
NAdderley 1 30 30 30 30 30 30 30	Total		37	27	340	12.6	50) 2	Total				35	26	246	9.5	5	8 2
B_Callahan 1 9 9,0 9 0 0 0 0 0 0 0 0	INTERCEPTIONS			NO	YDS	AVG	LG	TD.	INTE	RCEP1	TIONS			NO	YDS	AVG	L	G TC
Total NO NO AVG NET TB INO Q PUNTING NO VDS AVG NET TB INO PUNTING NO NO<	N.Adderley			1	30	30.0	30	0										
PUNTING NO VDS NF VB NF VB NA NE NA NA	B.Callahan			1	9	9.0	9	0										
	Total			2	39	19.5	30	0	Total					0	0	0		0 (
Total	PUNTING	NO	YDS	AVG	NET	ТВ	IN20	LG	PUNT	ΓING		NO	YDS	AVG	NET	ТВ	IN2	D LC
PUNT RETURNS	J.Scott	4	185	46.3	44.3	0	3	53	C.Joh	nston		3	156	52.0	44.0	0		1 55
D.Carter	Total	4	185	46.3	44.3	0	3	53	Total			3	156	52.0	44.0	0		1 55
Total 2 24 12.0 1 12 0 Total 2 8 4.0 2 4 0 KICKOFF RETURNS NO YDS AVG FC LG TD KICKOFF RETURNS NO YDS AVG FC LG TD D.Carter 4 68 17.0 0 21 0 TS.mith 1 24 24.0 0 24 0 24 0 0 0 0 10 TS.mith 1 24 24.0 0 24 0 0 0 0 10 TS.mith 1 24 24.0 0 24 0 0 0 0 0 0 0 0 0 0 0 0 0 0 0 0 0 0 0 0 0 0 0 0 0 0 0 0 0 0 0 0 0 0 0 0	PUNT RETURNS		NO	YDS	AVG	FC	LG	TD.	PUN1	retu	JRNS		NO	YDS	AVG	FC	L	G TC
NO YDS AVG FC LG TD	D.Carter		2	24	12.0	1	12	2 0	D.Kin	g			2	8	4.0	2		4 (
D.Carter	Total		2	24	12.0	1	12	9 0	Total				2	8	4.0	2		4 (
TOUCHBACK	KICKOFF RETURNS		NO	YDS	AVG	FC	LG	TD.	KICK	OFF R	ETURNS		NO	YDS	AVG	FC	L	G TC
Total 4 68 17.0 0 21 0 Total 1 24 24.0 0 24 0 Los Angeles Chargers FUMBLES FUM LOST OWN-REC VDS TD FORCED OPP-REC VDS TD OUT-BDS A.Ekeler 1 0 1 0 0 0 0 0 0 0 0 0 D.Carter 1 1 0 0 0 0 0 0 0 0 0 0 J.Tillery 0 0 0 0 0 1 0 0 0 0 J.Tillery 1 0 0 0 0 0 0 0 0 0 Total 2 1 0 0N-REC VDS TD OUT-BDS Houston Texans FUMBLES FUM LOST OWN-REC VDS TD FORCED OPP-REC VDS TD OUT-BDS TO OUT-BDS TO OUT-BDS TO OUT-BDS TO OUT-BDS ON-REC VDS TD OUT-BDS TO OUT-BDS ON-REC VDS TD OUT-BDS TO OUT-BDS													-					
Los Angeles Chargers FUM LOST OWN-REC YDS TD FORCED OPP-REC YDS TD OUT-BDS	•								_	CHBAC	K]					-		
FUMBLES FUM LOST OWN-REC YDS TD FORCED OPP-REC YDS TD OUT-BDS A.Ekeler 1 0 1 0 0 0 0 0 0 0 0 0 0 0 0 0 0 0 0 0 0 0 0 0 0 0 0 0 0 0 0 0 0 0 0 0 0 0 0 0 0 0 0 0 0 0 0 0 0 0 0 0 0 0 0 0 0 0 0 0 0 0 0 0 0 0 0 0 0 0 0 0 0 0 0 0 0 0 0 0 0 0 0 0 0 0 0 0 0 0 0	Total		4	68	17.0	0	21	0	Total				1	24	24.0	0	2	4 (
A.Ekeler		s Charge	ers		FILM	1.00	- ~	WN DEC	VDC	TD	FORCER	ODI	, DEC	VDC	TD	OUT	BDC	
D.Carter 1 1 0 0 0 0 0 0 0 0 0 0 0 0 0 0 0 0 0 0 0 0 0 0 0 0 0 0 0 0 0 0 0 0 0 0 0 0 0 0 0 0 0 0 0 0 0 0 0 0 0 0 0 0 0 0 0 0 0 0 0 0 0 0 0 0 0 0 0 0 0 0 0 0 0 0 0 0 0 0 0 0 0 0 0 0 0 0 0 0 0 0 0 0 0 0 0 0 0 0 0 0 0 0 0 0<												UPI				001		
J.Tillery 0 0 0 0 1 0 0 0 0 Total 2 1 1 0 0 0 0 0 0 0 0 0 0 0 0 0 0 0 0 0 0 0 0 0 0 0 0 0 0 0 0 0 0 0 0 0 0 0 0 0 0 0 0 0 0 0 0 0 0 0 0 0 0 0 0 0 0 0 0 0 0 0 0 0 0 0 0 0 0 0 0 0 0 0 0 0 0 0 0 0 0 0 0 0 0 0 0 0 0 0 0 0 0 0 <																		
Total 2 1 1 0 0 1 0 0 0 0 Houston Texans FUMBLES FUM LOST OWN-REC YDS TD FORCED OPP-REC YDS TD OUT-BDS D.Mills 1 0 0 0 0 0 0 0 0 0 0 0 0 0 0 0 0 0 0 0 0 0 0 0 0 0 0 0 0 0 0 0 0 0 0 0 0 0 0 0 0 0 0 0 0 0 0 0 0 0 0 0 0 0 0 0 0 0 0 0 0 0 0 0 0 0 0 0 0 0 0 0 0 0 0 0 0 0 0											-							
Houston Texans FUMBLES FUM LOST OWN-REC YDS TD FORCED OPP-REC YDS TD OUT-BDS D.Mills 1 0 0 0 0 0 0 0 0 0 0 0 0 0 0 0 0 0 0 0 0 0 0 0 0 0 0 0 0 0 0 0 0 0 0 0 0 0 0 0 0 0 0 0 0 0 0 0 0 0 0 0 0 0 0 0 0 0 0 0 0 0 0 0 0 0 0 0 0 0 0 0 0 0 0 0 0 0 0 0 0 0 0 0 0 0 0 0	•										=							
FUMBLES FUM LOST OWN-REC YDS TD FORCED OPP-REC YDS TD OUT-BDS D.Mills 1 0 0 0 0 0 0 0 0 0 0 0 0 0 0 0 0 0 0 0 0 0 0 0 0 0 0 0 0 0 0 0 0 0 0 0 0 0 0 0 0 0 0 0 0 0 0 0 0 0 0 0 0 0 0 0 0 0 0 0 0 0 0 0 0 0 0 0 0 0 0 0 0 0 0 0 0 0 0 0 0 0 0 0 0 0 0 0 0 0 0 0					2		ı	ı	Ü	U	ı		U	U	U		U	
D.Mills 1 0 0 0 0 0 0 0 0 0 0 0 0 0 0 0 0 0 0 0 0 0 0 0 0 0 0 0 0 0 0 0 0 0 0 0 0 0 0 0 0 0 0 0 0 0 0 0 0 0 0 0 0 0 0 0 0 0 0 0 0 0 0 0 0 0 0 0 0 0 0 0 0 0 0 0 0 0 0 0 0 0 0 0 0 0 0 0 0 0 0 0 0 0 0 0 0 0 0 0 0 0 0 0 0 0 </td <td></td> <td>xans</td> <td></td> <td></td> <td>FUM</td> <td>LOS</td> <td>г о</td> <td>WN-REC</td> <td>YDS</td> <td>TD</td> <td>FORCED</td> <td>OPF</td> <td>P-REC</td> <td>YDS</td> <td>TD</td> <td>OUT</td> <td>-BDS</td> <td></td>		xans			FUM	LOS	г о	WN-REC	YDS	TD	FORCED	OPF	P-REC	YDS	TD	OUT	-BDS	
J.Akins 0 0 1 0 0 0 0 0 0 M.Stewart 0 0 0 0 0 1 0 0 0 0 J.Reeves-Maybin 0 0 0 0 0 0 1 0 0 0																		
M.Stewart 0 0 0 0 0 1 0 0 0 0 J.Reeves-Maybin 0 0 0 0 0 0 1 0 0 0																		
J.Reeves-Maybin 0 0 0 0 0 0 1 0 0																		
,		vbin																
	_	,																

Final Team Statistics

	Visitor Chargers	Home Texans
TOTAL FIRST DOWNS	22	16
By Rushing	5	2
By Passing	15	11
By Penalty	2	3
THIRD DOWN EFFICIENCY	8-16-50.0%	4-12-33.3%
FOURTH DOWN EFFICIENCY	1-2-50.0%	0-2-0.0%
TOTAL NET YARDS	419	346
Total Offensive Plays (inc. times thrown passing)	67	53
Average gain per offensive play	6.3	6.5
NET YARDS RUSHING	81	131
Total Rushing Plays	27	14
Average gain per rushing play	3.0	9.4
Tackles for a loss-number and yards	5-11	1-1
NET YARDS PASSING	338	215
Times thrown - yards lost attempting to pass	1-2	4-31
Gross yards passing	340	246
PASS ATTEMPTS-COMPLETIONS-HAD INTERCEPTED	39-27-0	35-26-2
Avg gain per pass play (inc.# thrown passing)	8.5	5.5
KICKOFFS Number-In End Zone-Touchbacks	6-5-5	5-3-1
PUNTS Number and Average	4-46.3	3-52.0
Had Blocked	0	0
FGs - PATs Had Blocked	0-0	0-0
Net Punting Average	44.3	44.0
TOTAL RETURN YARDAGE (Not Including Kickoffs)	63	8
No. and Yards Punt Returns	2-24	2-8
No. and Yards Kickoff Returns	4-68	1-24
No. and Yards Interception Returns	2-39	0-0
PENALTIES Number and Yards	6-61	9-67
FUMBLES Number and Lost	2-1	1-0
TOUCHDOWNS	4	3
Rushing	2	1
Passing	2	2
EXTRA POINTS Made-Attempts	4-4	3-3
Kicking Made-Attempts	4-4	3-3
FIELD GOALS Made-Attempts	2-2	1-2
RED ZONE EFFICIENCY	3-5-60%	2-3-67%
GOAL TO GO EFFICIENCY	0-1-0%	1-1-100%
SAFETIES	0	0
FINAL SCORE	34	24
TIME OF POSSESSION	31:39	28:21

Ball Possession And Drive Chart

Los Angeles Chargers

#	Time Recd	Time Lost		How Ball Obtained	Drive Began	# Play	Yds Gain	Yds Pen	Net Yds	1st Down	Last Scrm	How Given Up
1	13:28	12:00	1:28	Interception	HST 25	3	20	5	25	1	* HST 18	Touchdown
2	8:03	6:26	1:37	Punt	LAC 27	3	5	0	5	0	LAC 32	Punt
3	2:19	12:57	4:22	Missed FG	LAC 36	9	64	0	64	4	* HST 10	Touchdown
4	11:18	10:00	1:18	Punt	LAC 27	3	73	0	73	2	HST 20	Touchdown
5	9:48	4:35	5:13	Kickoff	LAC 18	10	77	0	77	4	* HST 5	Field Goal
6	0:57	0:00	0:57	Downs	LAC 32	9	54	-5	49	2	* HST 19	Field Goal
7	15:00	13:27	1:33	Kickoff	LAC 21	3	6	0	6	0	LAC 27	Punt
8	9:55	5:42	4:13	Punt	LAC 19	7	36	0	36	2	HST 45	Punt
9	1:12	12:55	3:17	Kickoff	LAC 25	6	10	5	15	2	LAC 40	Punt
10	10:02	9:58	0:04	Kickoff		0	0	0	0	0		Fumble
11	8:30	2:28	6:02	Kickoff	LAC 16	12	79	5	84	5	* HST 14	Touchdown
12	1:51	0:16	1:35	Interception	HST 22	4	-5	-5	-10	0	HST 31	Downs

(374) Average LAC 34

11-		T	_
но	uston	Texans	s

Time Recd	Time Lost			Drive Began	# Play	Yds Gain	Yds Pen	Net Yds	1st Down	Last Scrm	How Given Up
15:00	13:28	1:32	Kickoff	HST 25	3	5	0	5	0	HST 30	Interception
12:00	8:03	3:57	Kickoff	HST 28	5	2	6	8	2	HST 36	Punt
6:26	2:19	4:07	Punt	HST 30	8	32	10	42	2	LAC 28	Missed FG
12:57	11:18	1:39	Kickoff	HST 25	3	5	0	5	0	HST 30	Punt
10:00	9:48	0:12	Kickoff	HST 25	1	75	0	75	1	HST 25	Touchdown
4:35	0:57	3:38	Kickoff	HST 25	7	38	5	43	3	LAC 24	Downs
13:27	9:55	3:32	Punt	HST 27	6	17	-15	2	1	HST 29	Punt
5:42	1:12	4:30	Punt	HST 13	8	87	0	87	4	* LAC 8	Touchdown
12:55	10:02	2:53	Punt	HST 7	5	93	0	93	3	* LAC 18	Touchdown
9:58	8:30	1:28	Fumble	LAC 16	4	-6	0	-6	0	* LAC 22	Field Goal
2:28	1:51	0:37	Kickoff	HST 25	4	-6	0	-6	0	HST 19	Interception
0:16	0:00	0:16	Downs	HST 32	1	2	0	2	0	HST 32	End of Game
	15:00 12:00 6:26 12:57 10:00 4:35 13:27 5:42 12:55 9:58 2:28	Recd Lost 15:00 13:28 12:00 8:03 6:26 2:19 12:57 11:18 10:00 9:48 4:35 0:57 13:27 9:55 5:42 1:12 12:55 10:02 9:58 8:30 2:28 1:51	Recd Lost Poss 15:00 13:28 1:32 12:00 8:03 3:57 6:26 2:19 4:07 12:57 11:18 1:39 10:00 9:48 0:12 4:35 0:57 3:38 13:27 9:55 3:32 5:42 1:12 4:30 12:55 10:02 2:53 9:58 8:30 1:28 2:28 1:51 0:37	Recd Lost Poss Obtained 15:00 13:28 1:32 Kickoff 12:00 8:03 3:57 Kickoff 6:26 2:19 4:07 Punt 12:57 11:18 1:39 Kickoff 10:00 9:48 0:12 Kickoff 4:35 0:57 3:38 Kickoff 13:27 9:55 3:32 Punt 5:42 1:12 4:30 Punt 12:55 10:02 2:53 Punt 9:58 8:30 1:28 Fumble 2:28 1:51 0:37 Kickoff	Recd Lost Poss Obtained Began 15:00 13:28 1:32 Kickoff HST 25 12:00 8:03 3:57 Kickoff HST 28 6:26 2:19 4:07 Punt HST 30 12:57 11:18 1:39 Kickoff HST 25 10:00 9:48 0:12 Kickoff HST 25 4:35 0:57 3:38 Kickoff HST 25 13:27 9:55 3:32 Punt HST 27 5:42 1:12 4:30 Punt HST 13 12:55 10:02 2:53 Punt HST 7 9:58 8:30 1:28 Fumble LAC 16 2:28 1:51 0:37 Kickoff HST 25	Recd Lost Poss Obtained Began Play 15:00 13:28 1:32 Kickoff HST 25 3 12:00 8:03 3:57 Kickoff HST 28 5 6:26 2:19 4:07 Punt HST 30 8 12:57 11:18 1:39 Kickoff HST 25 3 10:00 9:48 0:12 Kickoff HST 25 1 4:35 0:57 3:38 Kickoff HST 25 7 13:27 9:55 3:32 Punt HST 27 6 5:42 1:12 4:30 Punt HST 13 8 12:55 10:02 2:53 Punt HST 7 5 9:58 8:30 1:28 Fumble LAC 16 4 2:28 1:51 0:37 Kickoff HST 25 4	Recd Lost Poss Obtained Began Play Gain 15:00 13:28 1:32 Kickoff HST 25 3 5 12:00 8:03 3:57 Kickoff HST 28 5 2 6:26 2:19 4:07 Punt HST 30 8 32 12:57 11:18 1:39 Kickoff HST 25 3 5 10:00 9:48 0:12 Kickoff HST 25 1 75 4:35 0:57 3:38 Kickoff HST 25 7 38 13:27 9:55 3:32 Punt HST 27 6 17 5:42 1:12 4:30 Punt HST 13 8 87 12:55 10:02 2:53 Punt HST 7 5 93 9:58 8:30 1:28 Fumble LAC 16 4 -6 2:28 1:51 0:37 Kickoff HST 25 4 -6	Recd Lost Poss Obtained Began Play Gain Pen 15:00 13:28 1:32 Kickoff HST 25 3 5 0 12:00 8:03 3:57 Kickoff HST 28 5 2 6 6:26 2:19 4:07 Punt HST 30 8 32 10 12:57 11:18 1:39 Kickoff HST 25 3 5 0 10:00 9:48 0:12 Kickoff HST 25 1 75 0 4:35 0:57 3:38 Kickoff HST 25 7 38 5 13:27 9:55 3:32 Punt HST 27 6 17 -15 5:42 1:12 4:30 Punt HST 13 8 87 0 12:55 10:02 2:53 Punt HST 7 5 93 0 9:58 8:30 1:28 Fumble LAC 16 4 -6 0 2:28 1:51 0:37 Kickoff HST 25 <t< td=""><td>Recd Lost Poss Obtained Began Play Gain Pen Yds 15:00 13:28 1:32 Kickoff HST 25 3 5 0 5 12:00 8:03 3:57 Kickoff HST 28 5 2 6 8 6:26 2:19 4:07 Punt HST 30 8 32 10 42 12:57 11:18 1:39 Kickoff HST 25 3 5 0 5 10:00 9:48 0:12 Kickoff HST 25 1 75 0 75 4:35 0:57 3:38 Kickoff HST 25 7 38 5 43 13:27 9:55 3:32 Punt HST 27 6 17 -15 2 5:42 1:12 4:30 Punt HST 13 8 87 0 87 12:55 10:02 2:53 Punt HST 7 5 93 0 93 9:58 8:30 1:28 Fumble</td><td>Recd Lost Poss Obtained Began Play Gain Pen Yds Down 15:00 13:28 1:32 Kickoff HST 25 3 5 0 5 0 12:00 8:03 3:57 Kickoff HST 28 5 2 6 8 2 6:26 2:19 4:07 Punt HST 30 8 32 10 42 2 12:57 11:18 1:39 Kickoff HST 25 3 5 0 5 0 10:00 9:48 0:12 Kickoff HST 25 1 75 0 75 1 4:35 0:57 3:38 Kickoff HST 25 7 38 5 43 3 13:27 9:55 3:32 Punt HST 27 6 17 -15 2 1 5:42 1:12 4:30 Punt HST 13 8 87 0 87 4 12:55 10:02 2:53 Punt HST 7</td><td>Recd Lost Poss Obtained Began Play Gain Pen Yds Down Scrm 15:00 13:28 1:32 Kickoff HST 25 3 5 0 5 0 HST 30 12:00 8:03 3:57 Kickoff HST 28 5 2 6 8 2 HST 36 6:26 2:19 4:07 Punt HST 30 8 32 10 42 2 LAC 28 12:57 11:18 1:39 Kickoff HST 25 3 5 0 5 0 HST 30 10:00 9:48 0:12 Kickoff HST 25 1 75 0 75 1 HST 25 4:35 0:57 3:38 Kickoff HST 25 7 38 5 43 3 LAC 24 13:27 9:55 3:32 Punt HST 27 6 17 -15 2 1 HST 29 5:42 1:12 4:30 Punt HST 7 5</td></t<>	Recd Lost Poss Obtained Began Play Gain Pen Yds 15:00 13:28 1:32 Kickoff HST 25 3 5 0 5 12:00 8:03 3:57 Kickoff HST 28 5 2 6 8 6:26 2:19 4:07 Punt HST 30 8 32 10 42 12:57 11:18 1:39 Kickoff HST 25 3 5 0 5 10:00 9:48 0:12 Kickoff HST 25 1 75 0 75 4:35 0:57 3:38 Kickoff HST 25 7 38 5 43 13:27 9:55 3:32 Punt HST 27 6 17 -15 2 5:42 1:12 4:30 Punt HST 13 8 87 0 87 12:55 10:02 2:53 Punt HST 7 5 93 0 93 9:58 8:30 1:28 Fumble	Recd Lost Poss Obtained Began Play Gain Pen Yds Down 15:00 13:28 1:32 Kickoff HST 25 3 5 0 5 0 12:00 8:03 3:57 Kickoff HST 28 5 2 6 8 2 6:26 2:19 4:07 Punt HST 30 8 32 10 42 2 12:57 11:18 1:39 Kickoff HST 25 3 5 0 5 0 10:00 9:48 0:12 Kickoff HST 25 1 75 0 75 1 4:35 0:57 3:38 Kickoff HST 25 7 38 5 43 3 13:27 9:55 3:32 Punt HST 27 6 17 -15 2 1 5:42 1:12 4:30 Punt HST 13 8 87 0 87 4 12:55 10:02 2:53 Punt HST 7	Recd Lost Poss Obtained Began Play Gain Pen Yds Down Scrm 15:00 13:28 1:32 Kickoff HST 25 3 5 0 5 0 HST 30 12:00 8:03 3:57 Kickoff HST 28 5 2 6 8 2 HST 36 6:26 2:19 4:07 Punt HST 30 8 32 10 42 2 LAC 28 12:57 11:18 1:39 Kickoff HST 25 3 5 0 5 0 HST 30 10:00 9:48 0:12 Kickoff HST 25 1 75 0 75 1 HST 25 4:35 0:57 3:38 Kickoff HST 25 7 38 5 43 3 LAC 24 13:27 9:55 3:32 Punt HST 27 6 17 -15 2 1 HST 29 5:42 1:12 4:30 Punt HST 7 5

(346) Average HST 29

^{*} inside opponent's 20

Time of	Possession by Quarter	1st	2nd	3rd	4th	ОТ	Total
Visitor	Los Angeles Chargers	5:24	9:31	6:58	9:46		31:39
Home	Houston Texans	9:36	5:29	8:02	5:14		28:21

Chargers: 4 - LAC 20

Texans: 6 - HST 26

Kickoff Drive No.-Start Average

Final Defensive Statistics

Los Angeles Chargers			R	egular	Defens	ive Pl	lays					9	Special '	Team	ıs			Misc		
	TKL	AST	СОМВ	SK	/ YDS	TFL	Q	IN	PD	FF	FR	TKL	AST	FF	FR	BL	TKL	AST	FF	FR
D.Tranquill	6	5	11	0	0	0	1	0	0	0	0	0	0	0	0	0	0	0	0	0
D.James	3	3	6	0	0	0	0	0	2	0	0	0	0	0	0	0	0	0	0	0
A.Samuel	5	0	5	0	0	1	0	0	0	0	0	0	0	0	0	0	0	0	0	0
K.Murray	3	2	5	0	0	1	1	0	0	0	0	0	0	0	0	0	0	0	0	0
N.Adderley	3	1	4	0	0	0	0	1	1	0	0	0	0	0	0	0	0	0	0	0
K.Van Noy	3	1	4	0	0	0	0	0	0	0	0	0	0	0	0	0	0	0	0	0
S.Joseph	2	2	4	1	6	2	2	0	0	0	0	0	0	0	0	0	0	0	0	0
B.Callahan	3	0	3	0	0	0	0	1	2	0	0	0	0	0	0	0	0	0	0	0
A.Johnson	3	0	3	0	0	0	0	0	0	0	0	0	0	0	0	0	0	0	0	0
K.Mack	1	1	2	1	8	1	2	0	0	0	0	0	0	0	0	0	0	0	0	0
C.Covington	0	2	2	0	0	0	0	0	0	0	0	0	0	0	0	0	0	0	0	0
M.Fox	1	0	1	1	10	1	2	0	0	0	0	0	0	0	0	0	0	0	0	0
J.Tillery	1	0	1	1	7	0	1	0	0	1	0	0	0	0	0	0	0	0	0	0
J.Jackson	1	0	1	0	0	0	0	0	0	0	0	0	0	0	0	0	0	0	0	0
A.Gilman	0	1	1	0	0	0	0	0	0	0	0	0	0	0	0	0	0	0	0	0
C.Rumph	0	0	0	0	0	0	1	0	0	0	0	0	1	0	0	0	0	0	0	0
M.Bandy	0	0	0	0	0	0	0	0	0	0	0	1	0	0	0	0	0	0	0	0
N.Niemann	0	0	0	0	0	0	0	0	0	0	0	0	2	0	0	0	0	0	0	0
D.Hopkins	0	0	0	0	0	0	0	0	0	0	0	0	1	0	0	0	0	0	0	0
A.Ekeler	0	0	0	0	0	0	0	0	0	0	0	0	0	0	0	0	0	0	0	1
Total	35	18	53	4	31	6	10	2	5	1	0	1	4	0	0	0	0	0	0	1

TKL = Tackle AST = Assist COMB = Combined QH=QB Hit IN = Interception PD = Pass Defense FF = Forced Fumble FR = Fumble Recovery

Houston Texans			R	egular	Defens	ive Pl	ays				Special Teams							Misc		
	TKL	AST	СОМВ	SK	/ YDS	TFL	QН	IN	PD	FF	FR	TKL	AST	FF	FR	BL	TKL	AST	FF	FR
S.Nelson	6	1	7	0	0	0	0	0	0	0	0	0	0	0	0	0	0	0	0	0
K.Grugier-Hill	6	1	7	0	0	0	0	0	0	0	0	0	0	0	0	0	0	0	0	0
J.Pitre	3	4	7	0	0	1	0	0	0	0	0	0	0	0	0	0	0	0	0	0
J.Owens	5	1	6	0	0	0	0	0	1	0	0	0	0	0	0	0	0	0	0	0
C.Kirksey	4	2	6	0	0	0	0	0	0	0	0	0	0	0	0	0	0	0	0	0
D.Stingley	4	1	5	0	0	0	0	0	0	0	0	0	0	0	0	0	0	0	0	0
G.Wallow	1	3	4	0	0	0	0	0	0	0	0	0	0	0	0	0	0	0	0	0
D.King	3	0	3	0	0	1	0	0	0	0	0	0	0	0	0	0	0	0	0	0
R.Green	2	1	3	0.5	1	1	1	0	0	0	0	0	0	0	0	0	0	0	0	0
R.Lopez	2	1	3	0	0	1	0	0	0	0	0	0	0	0	0	0	0	0	0	0
J.Hughes	1	2	3	0	0	0	0	0	0	0	0	0	0	0	0	0	0	0	0	0
J.Greenard	2	0	2	0	0	1	0	0	0	0	0	0	0	0	0	0	0	0	0	0
T.Booker	0	2	2	0.5	1	0	1	0	0	0	0	0	0	0	0	0	0	0	0	0
M.Collins	0	2	2	0	0	0	0	0	0	0	0	0	0	0	0	0	0	0	0	0
B.Cashman	1	0	1	0	0	1	0	0	1	0	0	2	0	0	0	0	0	0	0	0
O.Okoronkwo	1	0	1	0	0	0	0	0	0	0	0	0	0	0	0	0	0	0	0	0
J.Reeves-Maybin	0	1	1	0	0	0	0	0	0	0	0	1	0	0	1	0	0	0	0	0
K.Hinish	0	1	1	0	0	0	0	0	0	0	0	0	0	0	0	0	0	0	0	0
M.Stewart	0	0	0	0	0	0	0	0	0	0	0	1	1	1	0	0	0	0	0	0
T.Smith	0	0	0	0	0	0	0	0	0	0	0	1	0	0	0	0	0	0	0	0
D.Ogunbowale	0	0	0	0	0	0	0	0	0	0	0	1	0	0	0	0	0	0	0	0
N.Collins	0	0	0	0	0	0	0	0	0	0	0	0	0	0	0	0	1	0	0	0
J.Akins	0	0	0	0	0	0	0	0	0	0	0	0	0	0	0	0	0	0	0	1
Total	41	23	64	1	2	6	2	0	2	0	0	6	1	1	1	0	1	0	0	1

First Half Summary

PERIOD SCORES

22

16

234 14.6

Total

TIME OF POSSESSION

		Scoring Flays	
		———— Scoring Plays —	
Texans	0 7 = 7	Texans	15:05
Chargers	7 20 = 27	Chargers	14:55

			Scoring Flays		
Team	Qtr	Time	Play Description (Extra Point) (Drive Info)	Visitor	Home
Chargers	1	12:00	G.Everett 18 yd. pass from J.Herbert (D.Hopkins kick) (3-25, 1:28)	7	0
Chargers	2	12:57	A.Ekeler 10 yd. run (D.Hopkins kick) (9-64, 4:22)	14	0
Chargers	2	10:00	A.Ekeler 20 yd. run (D.Hopkins kick) (3-73, 1:18)	21	0
Texans	2	9:48	D.Pierce 75 yd. run (K.Fairbairn kick) (1-75, 0:12)	21	7
Chargers	2	4:35	D.Hopkins 23 yd. Field Goal (10-77, 5:13)	24	7
Chargers	2	0:00	D.Hopkins 37 yd. Field Goal (9-49, 0:57)	27	7

	Los Angeles Chargers	Houston Texans
TOTAL FIRST DOWNS	13	8
First Downs Rushing-Passing-by Penalty	4 - 9 - 0	1 - 4 - 3
THIRD DOWN EFFICIENCY	4-7-57.1%	1-6-16.7%
TOTAL NET YARDS	293	157
Total Offensive Plays	35	26
NET YARDS RUSHING	59	99
NET YARDS PASSING	234	58
Gross Yards Passing	234	76
Times thrown-yards lost attempting to pass	0-0	2-18
Pass Attempts-Completions-Had Intercepted	23 - 16 - 0	16 - 13 - 1
Punts-Number and Average	1 - 53.0	2 - 52.0
Penalties-Number and Yards	5 - 56	3 - 20
Fumbles-Number and Lost	1 - 0	0 - 0
Red Zone Efficiency	2-4-50%	0-0-0%
Average Drive Start	LAC 36	HST 26

	Los	Angele	s Char	gers					Houston Texans											
RUSHING			ATT	YDS	AV	G	LG	TD	RUSHING			ATT	YDS	AV	G	LG	TD			
A.Ekeler			8	44	5.	5	20	2	D.Pierce			8	99	12.	4	75	1			
J.Kelley			4	15	3.	8	6	0												
Total			12	59	4.	9	20	2	Total			8	99	12.	4	75	1			
PASSING	ATT	СМР	YDS	SK/YD	TD	LG	IN	RT	PASSING	ATT	СМР	YDS	SK/YD	TD	LG	IN	RT			
J.Herbert	23	16	234	0/0	1	50	0	116.9	D.Mills	16	13	76	2/18	0	22	1	60.4			
Total	23	16	234	0/0	1	50	0	116.9	Total	16	13	76	2/18	0	22	1	60.4			
PASS RECEIVING		TAR	REC	YDS	AV	G	LG	TD	PASS RECEIVING		TAR	REC	YDS	AV	G	LG	TD			
G.Everett		5	5	61	12.	2	18	1	B.Cooks		4	4	22	5.	5	7	0			
M.Williams		7	4	76	19.	0	50	0	D.Pierce		3	3	-3	-1.	0	1	0			
M.Bandy		2	2	49	24.	5	25	0	O.Howard		3	2	27	13.	5	22	0			
A.Ekeler		2	2	5	2.	5	6	0	N.Collins		4	2	24	12.	0	20	0			
J.Palmer		1	1	25	25.	0	25	0	R.Burkhead		1	1	6	6.	0	6	0			
D.Carter		2	1	14	14.	0	14	0	M.Schreck		1	1	0	0.	0	0	0			
T.McKitty		1	1	4	4.	0	4	0												
Z.Horvath		1	0	0	0.	0	0	0												
J.Kelley		1	0	0	0.	0	0	0												

Los Angeles Chargers		Regular Defensive Plays										Spe	ecial Te	Misc						
	TKL	AST	СОМВ	SK	/ YDS	TFL	Q	IN	PD	FF	FR	TKL	AST	FF	FR	BL	TKL	AST	FF	FR
D.Tranquill	3	2	5	0	0	0	0	0	0	0	0	0	0	0	0	0	0	0	0	0
K.Murray	3	1	4	0	0	1	0	0	0	0	0	0	0	0	0	0	0	0	0	0
B.Callahan	3	0	3	0	0	0	0	0	0	0	0	0	0	0	0	0	0	0	0	0
D.James	2	1	3	0	0	0	0	0	1	0	0	0	0	0	0	0	0	0	0	0
Total	11	4	15	0	0	1	0	0	1	0	0	0	0	0	0	0	0	0	0	0

1 Total

16

13

76

5.8

22

0

50

First Half Summary

Houston Texans		Regular Defensive Plays										S	pecial	Misc						
	TKL	AST	СОМВ	SK	/ YDS	TFL	QН	IN	PD	FF	FR	TKL	AST	FF	FR	BL	TKL	AST	FF	FR
J.Pitre	2	3	5	0	0	0	0	0	0	0	0	0	0	0	0	0	0	0	0	0
S.Nelson	4	0	4	0	0	0	0	0	0	0	0	0	0	0	0	0	0	0	0	0
D.Stingley	3	1	4	0	0	0	0	0	0	0	0	0	0	0	0	0	0	0	0	0
J.Owens	3	0	3	0	0	0	0	0	1	0	0	0	0	0	0	0	0	0	0	0
Total	12	4	16	0	0	0	0	0	1	0	0	0	0	0	0	0	0	0	0	0

First Quarter Play By Play 10/2/2022

LAC wins the coin toss and elects to defer. HST elects to Receive, and LAC elects to defend the south goal.

D.Hopkins kicks 65 yards from LAC 35 to end zone, Touchback.

1	os Angeles Charger	rs at 13·28
	3-5-HST 30	(13:40) (Shotgun) D.Mills pass deep right intended for N.Collins INTERCEPTED by N.Adderley [K.Mack] at LAC 45. N.Adderley to HST 25 for 30 yards (N.Collins).
		Timeout #1 by HST at 13:40.
	2-6-HST 29	(14:21) (Shotgun) D.Mills pass short left to D.Pierce to HST 30 for 1 yard (A.Samuel).
	1-10-HST 25	(15:00) (Shotgun) D.Pierce right tackle to HST 29 for 4 yards (A.Johnson, K.Murray).

$\mathbf{L}_{\mathbf{0}}$

1-10-HST 28

3-21-HST 46

 os Angeles Charger	8 at 15:20	
1-10-HST 25	(13:28) A.Ekeler left tackle to HST 26 for -1 yards (R.Lopez).	
2-11-HST 26	(12:58) (Shotgun) J.Herbert pass short left to M.Williams to HST 23 for 3 yards (D.Stingley).	
3-8-HST 23	(12:22) (Shotgun) PENALTY on HST-J.Greenard, Neutral Zone Infraction, 5 yards, enforced at HST 23 - No Play.	
3-3-HST 18	(12:04) (Shotgun) J.Herbert pass deep middle to G.Everett for 18 yards, TOUCHDOWN.	I
	D.Hopkins extra point is GOOD, Center-J.Harris, Holder-J.Scott.	

P1

LAC 7 HST 0, 3 plays, 25 yards, 1 penalty, 1:28 drive, 3:00 elapsed

D.Hopkins kicks 61 yards from LAC 35 to HST 4. T.Smith to HST 28 for 24 yards (N.Niemann; D.Hopkins).

(11:53) D.Pierce right tackle to HST 37 for 9 yards (D.James; D.Tranquill).

Houston Texans at 12:00, (1st play from scrimmage 11:53)

2-1-HST 37	(11:19) D.Mills pass short left to B.Cooks to HST 41 for 4 yards (A.Samuel).	P1
<u>1-10-HST 41</u>	(10:41) D.Mills pass incomplete deep right to B.Cooks.	
	PENALTY on LAC-A.Samuel, Defensive Pass Interference, 16 yards, enforced at HST 41 - No Play.	X2
1-10-LAC 43	(10:35) (Shotgun) D.Pierce right tackle to LAC 44 for -1 yards (S.Joseph).	
2-11-LAC 44	(9:57) (Shotgun) D.Mills pass short right to M.Schreck to LAC 44 for no gain (D.James).	
3-11-LAC 44	(9:15) (Shotgun) D.Mills pass deep left to B.Cooks to LAC 22 for 22 yards (B.Callahan).	

4-31-HST 36	(8:14) C.Johnston punts 49 yards to LAC 15, Center-J.Weeks. D.Carter to LAC 27 for 12 yards (B.Cashman).
Los Angeles Charge	ers at 8:03
1-10-LAC 27	(8:03) (Shotgun) J.Herbert pass incomplete short left to M.Williams (B.Cashman).

PENALTY on HST-K.Green, Offensive Holding, 10 yards, enforced at LAC 44 - No Play.

2-10-LAC 27 (7:58) A.Ekeler left tackle to LAC 25 for -2 yards (B.Cashman, M.Collins).

3-12-LAC 25	(7:20) (Shotgun) J.Herbert pass short middle to G.Everett to LAC 32 for 7 yards (S.Nelson).

(8:53) (Shotgun) D.Mills sacked at HST 36 for -10 yards (M.Fox).

4-5-LAC 32	(6:39) J.Scott punts 53 yards to HST 15, Center-J.Harris, fair catch by D.King.
------------	---------------------------------------------------------------------------------

PENALTY on LAC-M.Davis, Fair Catch Interference, 15 yards, enforced at HST 15.

(6:26) (Shotgun) D.Pierce left tackle to HST 30 for no gain (K.Murray, K.Mack).

Houston Texans at 6:26

1-10-HST 30

2-10-HST 30	(5:49) D.Pierce right tackle to HST 37 for 7 yards (D.James).	
3-3-HST 37	(5:12) (Shotgun) D.Mills pass short left to B.Cooks to HST 44 for 7 yards (B.Callahan).	P3
<u>1-10-HST 44</u>	(4:35) D.Mills pass short left to B.Cooks to LAC 49 for 7 yards (K.Murray).	
	PENALTY on LAC-K.Murray, Face Mask, 15 yards, enforced at LAC 49.	X4
1-10-LAC 34	(4:10) D.Mills pass incomplete short right to O.Howard (D.James).	
2 10 1 1 6 2 1	(4.05) (II) P.M. II - 1 - 1 - 1 - 1 - 1 - 1 - 1 - 1 - 1	

2-10-LAC 34 (4:05) (Shotgun) D.Mills pass short right to O.Howard to LAC 29 for 5 yards (D.Tranquill).

(2:19) J.Herbert pass incomplete short right to Z.Horvath.

3-5-LAC 29	(3:27) (Shotgun) PENALTY on HST-L.Tunsil, False Start, 5 yards, enforced at LAC 29 - No Play.
3-10-LAC 34	(3:01) (Shotgun) D.Mills pass short middle to R.Burkhead to LAC 28 for 6 yards (D.Tranquill, A.Gilman).

4-4-LAC 28 (2:23) K.Fairbairn 46 yard field goal is No Good, Wide Left, Center-J.Weeks, Holder-C.Johnston.

Los Angeles Chargers at 2:19

1-10-LAC 36

2-10-LAC 36	(2:16) (Shotgun) J.Herbert pass short middle to T.McKitty to LAC 40 for 4 yards (K.Grugier-Hill).	
3-6-LAC 40	(1:38) (Shotgun) J.Herbert pass short right to D.Carter to HST 46 for 14 yards (S.Nelson, J.Pitre).	P2
1-10-HST 46	(1:01) (Shotgun) J.Kelley right tackle to HST 40 for 6 yards (D.King, J.Pitre).	

2-4-HST 40 (:29) J.Kelley right guard to HST 35 for 5 yards (D.Stingley). R3

END OF QUARTER		Time	First Downs				Efficiencies		
	Score	Poss	R	P	\mathbf{X}	T	3 Down	4 Down	
Los Angeles Chargers	7	5:24	1	2	0	3	2/3	0/0	
Houston Texans	0	9:36	0	2	2	4	1/4	0/0	

Second Quarter **Play By Play** 10/2/2022 Los Angeles Chargers continued. 1-10-HST 35 (15:00) J.Kelley right end to HST 30 for 5 yards (J.Pitre). 2-5-HST 30 (14:18) J.Herbert pass short right to M.Williams pushed ob at HST 15 for 15 yards (C.Kirksey; D.Stingley). P4 1-10-HST 15 (13:40) A.Ekeler up the middle to HST 10 for 5 yards (C.Kirksey). (13:02) (Shotgun) A.Ekeler right guard for 10 yards, TOUCHDOWN. 2-5-HST 10 R5 D.Hopkins extra point is GOOD, Center-J.Harris, Holder-J.Scott. LAC 14 HST 0, 9 plays, 64 yards, 4:22 drive, 2:03 elapsed D.Hopkins kicks 65 yards from LAC 35 to end zone, Touchback. Houston Texans at 12:57 1-10-HST 25 (12:57) D.Mills pass short middle to D.Pierce to HST 26 for 1 yard (K.Van Noy). 2-9-HST 26 (12:20) (Shotgun) D.Mills pass short left to B.Cooks to HST 30 for 4 yards (B.Callahan). 3-5-HST 30 (11:33) (Shotgun) D.Mills pass incomplete deep right to N.Collins. (11:29) C.Johnston punts 55 yards to LAC 15, Center-J.Weeks. D.Carter pushed ob at LAC 27 for 12 yards (B.Cashman). 4-5-HST 30 Los Angeles Chargers at 11:18 1-10-LAC 27 (11:18) A.Ekeler left tackle to LAC 30 for 3 yards (J.Owens, J.Hughes). 2-7-LAC 30 (10:46) J.Herbert pass short left to M.Williams pushed ob at HST 20 for 50 yards (J.Owens). P6 (10:07) A.Ekeler up the middle for 20 yards, TOUCHDOWN. 1-10-HST 20 **R**7 D.Hopkins extra point is GOOD, Center-J.Harris, Holder-J.Scott. LAC 21 HST 0, 3 plays, 73 yards, 1:18 drive, 5:00 elapsed D.Hopkins kicks 65 yards from LAC 35 to end zone, Touchback. Timeout #1 by LAC at 10:00. Houston Texans at 10:00 1-10-HST 25 (10:00) D.Pierce right end for 75 yards, TOUCHDOWN. R5 K.Fairbairn extra point is GOOD, Center-J.Weeks, Holder-C.Johnston. LAC 21 HST 7, 1 plays, 75 yards, 0:12 drive, 5:12 elapsed K.Fairbairn kicks 62 yards from HST 35 to LAC 3. D.Carter to LAC 18 for 15 yards (T.Smith). Los Angeles Chargers at 9:48, (1st play from scrimmage 9:44) 1-10-LAC 18 (9:44) A.Ekeler right guard to LAC 32 for 14 yards (O.Okoronkwo, J.Pitre). **R8** 1-10-LAC 32 (9:22) (No Huddle) J.Herbert pass deep right to J.Palmer to HST 43 for 25 yards (S.Nelson). **P9** (8:45) (Shotgun) J.Kelley right guard to HST 44 for -1 yards (J.Greenard, T.Booker). 1-10-HST 43 2-11-HST 44 (8:08) (Shotgun) J.Herbert pass short right to M.Williams to HST 36 for 8 yards (D.Stingley). 3-3-HST 36 (7:30) (Shotgun) J.Herbert pass short middle to G.Everett to HST 22 for 14 yards (J.Pitre). P10 (6:50) (Shotgun) J.Herbert pass short left to G.Everett to HST 6 for 16 yards (K.Grugier-Hill, G.Wallow). P11 1-10-HST 22 1-6-HST 6 (6:09) (Shotgun) A.Ekeler to HST 9 for -3 yards. FUMBLES, and recovers at HST 11. A.Ekeler to HST 11 for no gain (R.Green). 2-11-HST 11 (5:29) (Shotgun) J.Herbert pass incomplete short right to M.Williams. 3-11-HST 11 (5:21) (Shotgun) J.Herbert pass short left to A.Ekeler to HST 5 for 6 yards (C.Kirksey, J.Reeves-Maybin). 4-5-HST 5 (4:38) D.Hopkins 23 yard field goal is GOOD, Center-J.Harris, Holder-J.Scott. LAC 24 HST 7, 10 plays, 77 yards, 5:13 drive, 10:25 elapsed D.Hopkins kicks 65 yards from LAC 35 to end zone, Touchback. Houston Texans at 4:35 1-10-HST 25 (4:35) D.Mills pass deep right to N.Collins to HST 45 for 20 yards (J.Jackson). P6 1-10-HST 45 (3:51) (Shotgun) D.Mills pass short right to D.Pierce to HST 40 for -5 yards (K.Murray). 2-15-HST 40 (3:07) (Shotgun) D.Mills pass deep middle to O.Howard to LAC 38 for 22 yards (D.Tranquill). **P**7 1-10-LAC 38 (2:30) D.Mills pass incomplete deep right to C.Moore. PENALTY on LAC-J.Jackson, Defensive Holding, 5 yards, enforced at LAC 38 - No Play. X8 (2:23) D.Pierce right tackle to LAC 29 for 4 yards (N.Adderley, S.Joseph). 1-10-LAC 33 Two-Minute Warning 2-6-LAC 29 (2:00) D.Pierce left tackle to LAC 28 for 1 yard (K.Van Noy, D.Tranquill).

Timeout #2 by LAC at 01:39.

(1:39) (Shotgun) D.Mills pass short middle to N.Collins to LAC 24 for 4 yards (B.Callahan).

3-5-LAC 28

4-1-LAC 24 (1:01) D.Mills sacked at LAC 32 for -8 yards (K.Mack).

Los Angeles Chargers at 0:57

1-10-LAC 32	(:57) (Shotgun) J.Herbert pass incomplete short left to J.Kelley.	
2-10-LAC 32	(:54) (Shotgun) J.Herbert pass deep left to M.Bandy ran ob at HST 44 for 24 yards.	P12
1-10-HST 44	(:48) (Shotgun) J.Herbert pass short right to G.Everett pushed ob at HST 38 for 6 yards (S.Nelson).	
2-4-HST 38	(:41) (Shotgun) J.Herbert pass incomplete deep left [K.Grugier-Hill].	
2-4-HST 38	Penalty on LAC-J.Herbert, Intentional Grounding, offsetting, enforced at HST 38 - No Play. Penalty on HST-M.Collins, Defensive Offside, offsetting. (:36) (Shotgun) J.Herbert pass short right to A.Ekeler pushed ob at HST 39 for -1 yards (D.King).	
3-5-HST 39	(:29) (Shotgun) J.Herbert pass deep left to M.Bandy to HST 14 for 25 yards (J.Owens).	P13
	Timeout #3 by LAC at 00:20.	
1-10-HST 14	(:20) (Shotgun) J.Herbert pass incomplete short middle to D.Carter (J.Owens).	
2-10-HST 14	(:15) (Shotgun) PENALTY on LAC-T.Pipkins, False Start, 5 yards, enforced at HST 14 - No Play.	
2-15-HST 19	(:15) (Shotgun) J.Herbert pass incomplete deep left.	
	Timeout #2 by HST at 00:08.	
3-15-HST 19	(:08) (Shotgun) J.Herbert pass incomplete deep left to M.Williams.	
4-15-HST 19	(:04) D.Hopkins 37 yard field goal is GOOD, Center-J.Harris, Holder-J.Scott.	

		LAC 27 H	IST 7,	9 pla	ys, 49	yards,	0:57 drive, 1	15:00 elapsed
END OF QUARTER		Time	F	irst D	owns		Effici	encies
	Score	Poss	R	P	\mathbf{X}	T	3 Down	4 Down
Los Angeles Chargers	27	9:31	3	7	0	10	2/4	0/0
Houston Texans	7	5:29	1	2	1	4	0/2	0/1

Play By Play Third Quarter 10/2/2022

P9

LAC elects to Receive, and HST elects to defend the North goal.

K.Fairbairn kicks 65 yards from HST 35 to LAC 0. D.Carter to LAC 21 for 21 yards (D.Ogunbowale, M.Stewart).

Los Angeles Chargers at 15:00, (1st play from scrimmage 14:56)

1-10-LAC 21	(14:56) A.Ekeler left guard to LAC 25 for 4 yards (J.Hughes).
2-6-LAC 25	(14:21) J.Herbert pass short left to A.Ekeler to LAC 27 for 2 yards (S.Nelson).
3-4-LAC 27	(13:40) (Shotgun) J.Herbert pass incomplete short left to G.Everett.
4-4-LAC 27	(13:35) J Scott punts 46 yards to HST 27. Center-J Harris, fair catch by D King

Houston Texans at 13:27

1-10-HST 27	(13:27) D.Pierce left end to HST 35 for 8 yards (D.James; D.Tranquill).
2-2-HST 35	(12:52) (Shotgun) D.Mills pass short right to B.Cooks to HST 32 for -3 yards (A.Samuel).
3-5-HST 32	(12:07) (Shotgun) D.Mills pass short right to R.Burkhead to HST 41 for 9 yards (D.Tranquill).
1-10-HST 41	(11:28) D.Mills pass incomplete short middle to D.Pierce [K.Mack].
	PENALTY on HST-L.Tunsil, Offensive Holding, 10 yards, enforced at HST 41 - No Play.
1-20-HST 31	(11:23) (Shotgun) D.Mills pass incomplete short left to P.Dorsett.
2-20-HST 31	(11:18) (Shotgun) PENALTY on HST, Delay of Game, 5 yards, enforced at HST 31 - No Play.
2-25-HST 26	(11:18) (Shotgun) D.Mills pass short right to D.Pierce pushed ob at HST 26 for no gain (D.Tranquill).
3-25-HST 26	(10:34) (Shotgun) D.Mills pass short right to R.Burkhead to HST 29 for 3 yards (D.James).
4-22-HST 29	(10:03) C.Johnston punts 52 yards to LAC 19, Center-J.Weeks, fair catch by D.Carter.

Los Angeles Chargers at 9:55

1-10-LAC 19	(9:55) S.Michel right guard to LAC 19 for no gain (K.Grugier-Hill, C.Kirksey).	
2-10-LAC 19	(9:16) (Shotgun) J.Herbert pass short middle to S.Michel to LAC 28 for 9 yards (K.Grugier-Hill).	
3-1-LAC 28	(8:40) (Shotgun) S.Michel right tackle to LAC 30 for 2 yards (M.Collins; K.Hinish).	R14
<u>1-10-LAC 30</u>	(8:02) J.Herbert pass short middle to M.Williams to 50 for 20 yards (J.Owens, S.Nelson).	P15
<u>1-10-50</u>	(7:23) A.Ekeler right end to HST 46 for 4 yards (D.King).	
2-6-HST 46	(6:42) S.Michel left tackle to HST 45 for 1 yard (J.Pitre; R.Lopez).	
3-5-HST 45	(5:58) (Shotgun) J.Herbert pass incomplete deep right to M.Williams.	
4-5-HST 45	(5:52) J.Scott punts 36 yards to HST 9, Center-J.Harris. D.King to HST 13 for 4 yards (M.Bandy).	

Houston Texans at 5:42

1-10-HST 13	(5:42) D.Mills pass short right to D.Pierce pushed ob at HST 21 for 8 yards (K.Van Noy; D.Tranquill).	
2-2-HST 21	(5:07) (Shotgun) D.Pierce up the middle to HST 31 for 10 yards (N.Adderley; D.James).	R10
<u>1-10-HST 31</u>	(4:21) D.Mills pass short middle to D.Pierce to HST 34 for 3 yards (K.Murray; D.Tranquill).	
2-7-HST 34	(3:36) (Shotgun) D.Mills pass incomplete short middle to C.Moore.	
3-7-HST 34	(3:31) (Shotgun) D.Mills pass deep right to B.Cooks to LAC 46 for 20 yards (N.Adderley).	P11
<u>1-10-LAC 46</u>	(2:48) D.Pierce right end to LAC 38 for 8 yards (D.Tranquill, C.Covington).	
2-2-LAC 38	(2:09) D.Mills pass short middle to J.Akins to LAC 8 for 30 yards (A.Samuel) [K.Murray].	P12
<u>1-8-LAC 8</u>	(1:17) (Shotgun) D.Mills pass short left to R.Burkhead for 8 yards, TOUCHDOWN.	P13
	K.Fairbairn extra point is GOOD, Center-J.Weeks, Holder-C.Johnston.	

LAC 27 HST 14, 8 plays, 87 yards, 4:30 drive, 13:48 elapsed

K.Fairbairn kicks 65 yards from HST 35 to end zone, Touchback.

Los Angeles Chargers at 1:12

1-10-LAC 25 (1:12) J.Herbert pass short right to D.Carter ran ob at LAC 27 for 2 yards.

2-8-LAC 27 (:36) S.Michel left guard to LAC 31 for 4 yards (J.Greenard).

END OF QUARTER		Time	F	irst D	owns		Efficiencies		
	Score	Poss	R	P	X	T	3 Down	4 Down	
Los Angeles Chargers	27	6:58	1	1	0	2	1/3	0/0	
Houston Texans	14	8:02	1	4	0	5	2/3	0/0	

Los Angeles Chargers vs Houston Texans at NRG Stadium **Fourth Quarter** Play By Play 10/2/2022 Los Angeles Chargers continued. 3-4-LAC 31 (15:00) (Shotgun) J.Herbert pass short right to S.Michel to LAC 37 for 6 yards (K.Grugier-Hill). P16 1-10-LAC 37 (14:20) (Shotgun) A.Ekeler left end to LAC 35 for -2 yards (C.Kirksey). PENALTY on HST-K.Hinish, Defensive Holding, 5 yards, enforced at LAC 37 - No Play. X17 1-10-LAC 42 (13:58) (Shotgun) J.Herbert sacked at LAC 40 for -2 yards (sack split by T.Booker and R.Green). 2-12-LAC 40 (13:17) (Shotgun) J.Herbert pass incomplete short right to A.Ekeler. 3-12-LAC 40 (13:12) (Shotgun) J.Herbert pass incomplete short right to J.Kelley. 4-12-LAC 40 (13:07) J.Scott punts 50 yards to HST 10, Center-J.Harris. D.King to HST 15 for 5 yards (N.Niemann; C.Rumph). PENALTY on HST-G.Arnold, Illegal Block Above the Waist, 7 yards, enforced at HST 14. Houston Texans at 12:55 1-10-HST 7 (12:55) D.Pierce left guard to HST 8 for 1 yard (C.Covington; S.Joseph). 2-9-HST 8 (12:20) D.Mills pass short right to J.Akins to HST 11 for 3 yards (A.Samuel). P14 3-6-HST 11 (11:38) (Shotgun) D.Mills pass short middle to R.Burkhead to HST 24 for 13 yards (K.Van Noy) [D.Tranquill]. 1-10-HST 24 (11:00) D.Mills pass deep middle to N.Collins to LAC 18 for 58 yards (N.Adderley) [S.Joseph]. P15 1-10-LAC 18 (10:08) D.Mills pass deep right to B.Cooks for 18 yards, TOUCHDOWN. P16 K.Fairbairn extra point is GOOD, Center-J.Weeks, Holder-C.Johnston. LAC 27 HST 21, 5 plays, 93 yards, 2:53 drive, 4:58 elapsed K.Fairbairn kicks 64 yards from HST 35 to LAC 1. D.Carter to LAC 17 for 16 yards (M.Stewart). FUMBLES (M.Stewart), RECOVERED by HST-J.Reeves-Maybin at LAC 16. **Houston Texans at 9:58** 1-10-LAC 16 (9:58) (Shotgun) D.Pierce up the middle to LAC 13 for 3 yards (A.Johnson). 2-7-LAC 13 (9:22) (Shotgun) D.Mills sacked at LAC 21 for -8 yards (J.Tillery). FUMBLES (J.Tillery) [J.Tillery], touched at LAC 20, recovered by HST-J.Akins at LAC 22. HST-T.Howard was injured during the play. 3-16-LAC 22 (8:39) (Shotgun) D.Mills pass incomplete short middle to O.Howard (D.James). 4-16-LAC 22 (8:34) K.Fairbairn 40 yard field goal is GOOD, Center-J.Weeks, Holder-C.Johnston. LAC 27 HST 24, 4 plays, -6 yards, 1:28 drive, 6:30 elapsed K.Fairbairn kicks 66 yards from HST 35 to LAC -1. D.Carter to LAC 16 for 17 yards (J.Reeves-Maybin). Los Angeles Chargers at 8:30, (1st play from scrimmage 8:26) 1-10-LAC 16 (8:26) (Shotgun) A.Ekeler left end to LAC 14 for -2 yards (J.Pitre, K.Grugier-Hill). Penalty on LAC-R.Rodgers, Offensive Holding, declined. 2-12-LAC 14 (8:01) A.Ekeler up the middle to LAC 24 for 10 yards (R.Green). 3-2-LAC 24 (7:22) (Shotgun) J.Herbert pass short middle to M.Williams to LAC 37 for 13 yards (D.Stingley, J.Owens). HST-D.Stingley was injured during the P18 1-10-LAC 37 (6:53) J.Herbert pass short left to S.Michel to LAC 38 for 1 yard (C.Kirksey, G.Wallow). 2-9-LAC 38 (6:07) J.Herbert pass incomplete short right. 3-9-LAC 38 (6:03) (Shotgun) J.Herbert pass short right to A.Ekeler to LAC 45 for 7 yards (S.Nelson). Timeout #1 by LAC at 05:23. Timeout #1 by HST at 05:23. 4-2-LAC 45 P19 (5:23) J.Herbert pass short right to A.Ekeler to HST 34 for 21 yards (J.Owens). 1-10-HST 34 (4:39) S.Michel left guard to HST 31 for 3 yards (K.Grugier-Hill). 2-7-HST 31 (3:59) S.Michel left tackle to HST 30 for 1 yard (G.Wallow, J.Hughes). 3-6-HST 30 (3:16) (Shotgun) J.Herbert pass short middle to M.Williams to HST 19 for 11 yards (C.Kirksey). HST-D.Stingley was injured during the play. P20 1-10-HST 19 (2:44) (Shotgun) A.Ekeler left guard to HST 22 for -3 yards (J.Pitre, O.Okoronkwo). X21 PENALTY on HST-M.Collins, Defensive Holding, 5 yards, enforced at HST 19 - No Play. 1-10-HST 14 (2:38) A.Ekeler left tackle to HST 14 for no gain (R.Lopez, G.Wallow). Timeout #2 by HST at 02:34.

LAC 34 HST 24, 12 plays, 84 yards, 1 penalty, 6:02 drive, 12:32 elapsed

P22

D.Hopkins kicks 65 yards from LAC 35 to end zone, Touchback.

Houston Texans at 2:28

2-10-HST 14

1-10-HST 25 (2:28) (Shotgun) D.Mills pass incomplete short right to C.Moore (B.Callahan) [M.Fox].

D.Hopkins extra point is GOOD, Center-J.Harris, Holder-J.Scott.

(2:34) J.Herbert pass short right to A.Ekeler for 14 yards, TOUCHDOWN.

2-10-HST 25	(2:22) (Shotgun) D.Mills pass incomplete short left to P.Dorsett [C.Rumph].
3-10-HST 25	(2:17) (Shotgun) D.Mills sacked at HST 19 for -6 yards (S.Joseph).

Two-Minute Warning

4-16-HST 19 (2:00) (Shotgun) D.Mills pass deep middle intended for O.Howard INTERCEPTED by B.Callahan at HST 46. B.Callahan to HST 37 for 9 yards.

PENALTY on HST-K.Green, Unnecessary Roughness, 15 yards, enforced at HST 37.

Penalty on HST-K.Green, Offensive Holding, declined.

Los Angeles Chargers at 1:51

1-10-HST 22	(1:51) J.Herbert kneels to HST 23 for -1 yards.
2-11-HST 23	(1:09) J.Herbert kneels to HST 25 for -2 yards.
	Timeout #3 by HST at 01:01.
3-13-HST 25	(1:01) J.Herbert kneels to HST 26 for -1 yards.
4-14-HST 26	(:18) (Run formation) PENALTY on LAC, Delay of Game, 5 yards, enforced at HST 26 - No Play.
4-19-HST 31	(:18) (Run formation) J.Herbert kneels to HST 32 for -1 yards.

Houston Texans at 0:16

1-10-HST 32 (:16) D.Pierce right guard to HST 34 for 2 yards (A.Johnson).

END OF QUARTER		Time	F	irst D	owns		Efficiencies		
	Score	Poss	R	P	X	T	3 Down	4 Down	
Los Angeles Chargers	34	9:46	0	5	2	7	3/6	1/2	
Houston Texans	24	5:14	0	3	0	3	1/3	0/1	

Miscellaneous Statistics Report

Los Angeles Chargers vs Houston Texans 10/2/2022 at NRG Stadium

Ten Longest Plays for Los Angeles Chargers

Yards	Qtr	Play Start	Play Description
50	2	2-7-LAC 30	(10:46) J.Herbert pass short left to M.Williams pushed ob at HST 20 for 50 yards (J.Owens).
25	2	1-10-LAC 32	(9:22) (No Huddle) J.Herbert pass deep right to J.Palmer to HST 43 for 25 yards (S.Nelson).
25	2	3-5-HST 39	(:29) (Shotgun) J.Herbert pass deep left to M.Bandy to HST 14 for 25 yards (J.Owens).
24	2	2-10-LAC 32	(:54) (Shotgun) J.Herbert pass deep left to M.Bandy ran ob at HST 44 for 24 yards.
21	4	4-2-LAC 45	(5:23) J.Herbert pass short right to A.Ekeler to HST 34 for 21 yards (J.Owens).
20	2	1-10-HST 20	(10:07) A.Ekeler up the middle for 20 yards, TOUCHDOWN.
20	3	1-10-LAC 30	(8:02) J.Herbert pass short middle to M.Williams to 50 for 20 yards (J.Owens, S.Nelson).
18	1	3-3-HST 18	(12:04) (Shotgun) J.Herbert pass deep middle to G.Everett for 18 yards, TOUCHDOWN.
16	2	1-10-HST 22	(6:50) (Shotgun) J.Herbert pass short left to G.Everett to HST 6 for 16 yards (K.Grugier-Hill, G.Wallow).
15	2	2-5-HST 30	(14:18) I Herbert pass short right to M Williams pushed ob at HST 15 for 15 yards (C Kirksey: D Stingley)

Ten Longest Plays for Houston Texans

Yards	Qtr	Play Start	Play Description
75	2	1-10-HST 25	(10:00) D.Pierce right end for 75 yards, TOUCHDOWN.
58	4	1-10-HST 24	(11:00) D.Mills pass deep middle to N.Collins to LAC 18 for 58 yards (N.Adderley) [S.Joseph].
30	3	2-2-LAC 38	(2:09) D.Mills pass short middle to J.Akins to LAC 8 for 30 yards (A.Samuel) [K.Murray].
22	1	1-10-HST 44	(4:35) D.Mills pass short left to B.Cooks to LAC 49 for 7 yards (K.Murray).
22	2	2-15-HST 40	(3:07) (Shotgun) D.Mills pass deep middle to O.Howard to LAC 38 for 22 yards (D.Tranquill).
20	2	1-10-HST 25	(4:35) D.Mills pass deep right to N.Collins to HST 45 for 20 yards (J.Jackson).
20	3	3-7-HST 34	(3:31) (Shotgun) D.Mills pass deep right to B.Cooks to LAC 46 for 20 yards (N.Adderley).
18	4	1-10-LAC 18	(10:08) D.Mills pass deep right to B.Cooks for 18 yards, TOUCHDOWN.
13	4	3-6-HST 11	(11:38) (Shotgun) D.Mills pass short middle to R.Burkhead to HST 24 for 13 yards (K.Van Noy) [D.Tranquill].
10	3	2-2-HST 21	(5:07) (Shotgun) D.Pierce up the middle to HST 31 for 10 yards (N.Adderley; D.James).

Touchdown S	Scoring Information	Offense	Defense	Special Teams
VISITOR	Los Angeles Chargers	4	0	0
HOME	Houston Texans	3	0	0
Dlaver Scorin	a Information			

FIC	iyer scoring information															
Clu	ıb Player	TD	Rush TD	Rec K TD	O TD	Punt Int	t TD	Fum TD	Misc TD	FG	ХP	2Pt Rush	2Pt Rec	Sfty	Points	
LA	C A.Ekeler	0	2	1	0	0	0	0	0	0	0	0	0	0	18	
LA	D.Hopkins	0	0	0	0	0	0	0	0	2	4	0	0	0	10	
LA	C G.Everett	0	0	1	0	0	0	0	0	0	0	0	0	0	6	
HS	T D.Pierce	0	1	0	0	0	0	0	0	0	0	0	0	0	6	
HS	T B.Cooks	0	0	1	0	0	0	0	0	0	0	0	0	0	6	
HS	T R.Burkhead	0	0	1	0	0	0	0	0	0	0	0	0	0	6	
HS	T K.Fairbairn	0	0	0	0	0	0	0	0	1	3	0	0	0	6	

Possession Detail	First H	alf	Second	Half	Game			
	Visitor	Home	Visitor	Home	Visitor	Home		
Largest Lead	21	0	13	0	21	0		
Drives Leading	5	0	6	0	11	0		
Time of Possession Leading	13:27	0:00	16:44	0:00	30:11	0:00		
Largest Deficit	0	-21	0	-13	0	-21		
Drives Trailing	0	5	0	6	0	11		
Time of Possession Trailing	0:00	13:33	0:00	13:16	0:00	26:49		
Times Score Tied Up		0		0		0		
Lead Changes		1		0		1		

Playtime Percentage

Percent of playtime per player on offense, defense and special teams (Unofficial)

geles Chargers

Houston Texans

	Los A	Percent of Angeles Cha		r player or	offens	se, defense and specia	•	<i>Unofficial)</i> ouston Texa	ans		
		Offense	Defense	Special '	Teams			Offense	Defense	Special	Teams
J Salyer	G	70 100%		6	21%	A Cann	G	57 100%		5	17%
M Feiler	G	70 100%		6	21%	K Green	G	57 100%		5	17%
T Pipkins	Т	70 100%		6	21%	L Tunsil	Т	57 100%		5	17%
Z Johnson	G	70 100%		6	21%	D Mills	QB	57 100%			
J Herbert	QB	70 100%				S Quessenberry	С	57 100%			
C Linsley	С	70 100%				T Howard	Т	56 98%		4	14%
M Williams	WR	65 93%				N Collins	WR	45 79%			
D Carter	WR	49 70%		8	28%	B Cooks	WR	45 79%			
G Everett	TE	46 66%				O Howard	TE	43 75%		5	17%
A Ekeler	RB	41 59%				D Pierce	RB	39 68%			
J Palmer	WR	39 56%				C Moore	WR	32 56%			
T McKitty	TE	37 53%		5	17%	J Akins	TE	20 35%		6	21%
M Bandy	WR	20 29%		1	3%	M Schreck	TE	19 33%			
S Michel	RB	17 24%				R Burkhead	RB	18 32%		2	7%
J Kelley	RB	14 20%		18	62%	P Dorsett	WR	11 19%			
R Rodgers	TE	10 14%		6	21%	T Hairston	FB	9 16%		16	55%
Z Horvath	RB	8 11%		18	62%	T Johnson	WR	4 7%			
J Moore	WR	4 6%		5	17%	C Heck	Т	1 2%		5	17%
D Tranquill	LB		57 100%	9	31%	J Owens	FS		70 100%	5	17%
A Samuel	СВ		57 100%	8	28%	J Pitre	DB		70 100%	2	7%
N Adderley	FS		57 100%	8	28%	C Kirksey	LB		70 100%		
J Jackson	СВ		57 100%			S Nelson	СВ		70 100%		
D James	FS		57 100%			K Grugier-Hill	LB		68 97%		
K Mack	LB		45 79%	_		D Stingley	DB		61 87%		
S Joseph	NT		38 67%	5	17%	D King	СВ		52 74%	9	31%
B Callahan	СВ		37 65%	0	400/	M Collins	DT		47 67%	6	21%
K Murray	LB		36 63%	3	10%	J Hughes	DE		41 59%		
K Van Noy	LB		35 61%	F	17%	R Lopez	DT		38 54%	11	38%
M Fox	DE		30 53%	5		J Greenard	DE		38 54%		
A Johnson C Rumph	NT LB		28 49% 27 47%	5 9	17% 31%	R Green	DE		37 53%	6	21%
J Tillery	DT		26 46%	5	17%	O Okoronkwo	DE		28 40%		
C Covington	NT		19 33%	5	17%	K Hinish	DT		27 39%	6	21%
A Gilman	SS		12 21%	19	66%	T Booker	DT		23 33%		
D Tuszka	LB		9 16%	6	21%	G Wallow	LB		20 29%	22	76%
J Taylor	DB		7 1070	18	62%	B Cashman	LB		5 7%	8	28%
A Ogbongbemiga	LB			18	62%	E Murray	FS		3 4%	24	83%
N Niemann	LB			18	62%	J Reeves-Maybin	LB		2 3%	24	83%
T Reeder	LB			18	62%	G Arnold	DB			24	83%
M Davis	СВ			17	59%	M Stewart	SS			24	83%
D Leonard	DB			14	48%	T Smith	СВ			24	83%
D Hopkins	K			12	41%	N Hewitt	LB			21	72%
J Scott	Р			10	34%	D Ogunbowale	RB			18	62%
J Harris	LS			10	34%	K Fairbairn	K			10	34%
W Clapp	С			6	21%	J Weeks	LS			8	28%

S Norton	Т	6	21%	C Johnston	Р	8	28%
				J McCray	С	5	17%
				J Morrissey	C	1	3%



TABLE OF CONTENTS



LOS ANGELES CHARGERS	3
Chargers' Brandon Staley: The math, mindset behind NFL's most aggressive coach	3
Inside the Chargers' defensive infusion: 'They fit the way we want to play'	6
How the 2022 Los Angeles Chargers are trying to keep the Super Bowl trophy local	8
Physicality: A Look Inside the Chargers 2022 Mindset	10
Los Angeles Chargers' new pass-rush duo of Khalil Mack, Joey Bosa bonding quickly	12
Chargers coach Brandon Staley fulfills a dream with trip to Wimbledon	13
Chargers begin groundbreaking moves with Super Bowl in mind	13
Chargers break ground on new facility in El Segundo	14
Chargers hope improvements on defense make them contenders	15
Chargers Participating in 'NFL Diversity in Sports Medicine Pipeline Initiative'	15
FMIA: Chargers Anime	16
Chargers' savage 2022 schedule release video takes shot at dancing Urban Meyer	17
Los Angeles Chargers' draft not flashy, but necessary after splashy offseason start	18
Chargers aim for more draft hits with the help of Snoop Dogg	19
Getting to know the 5 additions to Brandon Staley's Chargers coaching staff	20
Chargers-Chiefs will be first Thursday night game on Amazon	21
BRANDON STALEY	22
FMIA: Brandon Staley Isn't Changing Who He Is Despite '21 Finish	22
Chargers trade for Khalil Mack is a deviation from their norm — and hints at Brandon Staley's influence	24
Staley's journey: Chargers coach's cancer battle defined him	25
Unlikely interview set Brandon Staley on journey from St. Thomas to head coach of the Chargers	26
Column: Well versed on Chargers curse, Brandon Staley might be the coach to end it	27
Brandon Staley gets Chargers to buy in with collaborative culture	28
Chargers' new leader a family man: 'I am from the Bruce and Linda Staley coaching tree'	29
A brother's promise and the D-II season that led Brandon Staley to the Chargers	31
Mom's influence inspires ex-Flyer's meteoric rise to NFL head coach	32
JOE LOMBARDI	35
Chargers offensive coordinator Joe Lombardi believes the wait was worth it	35
New Chargers coordinator Joe Lombardi looks to build offense around Justin Herbert	35
Chargers' Joe Lombardi eager to build an offense around Justin Herbert	36
Chargers' Lombardi hoping to make most of second chance	37
RENALDO HILL	38
Chargers' new defense leader Renaldo Hill is well-coordinated with Brandon Staley	38
New Chargers DC Renaldo Hill excited to reunite with Brandon Staley	38
Chargers' Hill eager for first shot as defensive coordinator	39
KEENAN ALLEN	40
Lumbee star has 'big expectations' for Los Angeles Chargers	40
JOEY BOSA	41
Chargers' revamped defense has huge edge with Khalil Mack, Joey Bosa end to end	41
Joey Bosa enjoying learning and exploring Los Angeles Chargers' new defense	42
Chargers Edge Rusher Joey Bosa Put Mental Health Recovery Over Football in Offseason	42
Deandre Carter	45
Onetime substitute teacher DeAndre Carter looking to school foes on kick returns	45
With Keenan Allen sidelined, journeyman DeAndre Carter deftly fulfilling promise made to late brother	45
AUSTIN EKELER	47
How I Take an L: Austin Ekeler	47

JUSTIN HERBERT	48
Justin Herbert is the franchise quarterback who might finally redefine Chargering	48
Justin Herbert's critical third year: Why the Los Angeles Chargers QB is ready for this moment	49
Justin Herbert Is Known for His Arm. But His Mental Game May Be Even Better.	50
The magic and mystery of Los Angeles Chargers quarterback Justin Herbert	52
Step by step: Herbert focusing on footwork going into Year 3	54
Chargers' Justin Herbert: 'I need to be the best quarterback that I can be'	55
Facing pressure appears to be old hat for young Chargers quarterback Justin Herbert	56
Justin Herbert, Chargers' new offense could thrive thanks to his study skills	57
Justin Herbert went from 'Justin Who?' at Oregon to a Chargers standout in five years	59
Acts of Kindness: Justin Herbert hosts golf tourney to raise money for Kidsports	60
The Real-Life Diet of Chargers Quarterback Justin Herbert, Who Lives on Subway Sandwiches	60
Justin Herbert's misinterpreted personality becomes Chargers' gain	61
Chargers' Justin Herbert learning he can't let the perils of running in the NFL slide	63
J.C. JACKSON	
His family was scared he'd go to prison. How J.C. Jackson kept his NFL dream alive	64
DERWIN JAMES JR.	67
Once called 'Pooh Bear,' Derwin James Jr.'s Florida legacy began with famous father	67
'He's a G': Healthy Derwin James embracing leadership role on Chargers' defense	69
The comeback story of Chargers' Derwin James: 'I'm coming back to be dominant'	69
Why Derwin James Jr. is NFL's most unique defensive player: 'Mr. Versatility' set to do it all for Los Angeles Chargers' defense	
Chargers' bolt is BACK: 'Alpha leader' Derwin James drives culture of accountability in Los Angeles	
ZION JOHNSON	74
How a bus driver nudged Zion Johnson on his unlikely path to the Chargers	74
Zion Johnson reveals inside info on journey to become Chargers' new starting guard	
SEBASTIAN JOSEPH-DAY	
Sebastian Joseph-Day brings a load of experience to middle of Chargers' defense	77
KHALIL MACK	78
How Khalil Mack's family helped him annihilate his 'soft' reputation	
How the Bears and Chargers became perfect trade partners for Khalil Mack	
New Chargers defender Mack happy to be reunited with Staley	
Chargers coach Brandon Staley, linebacker Khalil Mack were a dynamic duo before	
KENNETH MURRAY JR.	84
Los Angeles Chargers' Kenneth Murray Jr. playing with heavy heart in aftermath of brother's death	
JOSHUA PALMER	
With his friend's health on his mind, Joshua Palmer aiming for bigger Chargers role	85
DONALD PARHAM JR.	
Chargers' Donald Parham Jr. on injury: 'A life-flashing-before-your-eyes kind of thing'	86
TREY PIPKINS	88
Chargers tackle Trey Pipkins eyes starting job after productive offseason	88
CHRIS RUMPH II	
Chris Rumph II Explains 'Invaluable' Situation Entering 2022 Season	89
ASANTE SAMUEL JR	
Asante Samuel Jr. has trouble learning from one former NFL player — his dad	
RASHAWN SLATER	
Chargers' young star Rashawn Slater working hard to improve — even on his honeymoon	
Chargers rookie Rashawn Slater's football love affair: 'The sacrifices only made it grow fonder'	
MIKE WILLIAMS	
'He gave everything he had': How Mike Williams earned his extension with the Chargers	
Mike Williams credits Chargers' coaching staff for throwing new contract his way	

LOS ANGELES CHARGERS

Chargers' Brandon Staley: The math, mindset behind NFL's most aggressive coach

By Daniel Popper The Athletic August 15, 2022

COSTA MESA, Calif. — Brandon Staley is sitting on a couch in his corner office at the Chargers' facility, freshly brewed coffee in hand. He is wearing a casual offseason outfit — sneakers, shorts, a thin baby blue dri-fit hoodie and a black BNP Paribas Open hat.

He considers a question about the value of understanding mathematical advantages.

"There's a really powerful part of this book that has stayed with me ..."

Staley stands up and walks over to the bookcase along the back wall of the office, next to his desk. He kneels and scans the shelf with his index finger until he finds what he is looking for — "The Undoing Project" by Michael Lewis. Staley pulls it out and starts flipping through the pages as he walks back to the couch and sits down again. With the book resting on his lap, he turns page after page, searching for a specific passage.

His goal here is to teach — he is the son of educators, after all. His mother, Linda, who died in 2004 after a long battle with breast cancer, taught sixth-grade English. His father, Bruce, taught fourth grade for a few years before starting a second career.

The only noise in the office is the flip, flip, flip of turning pages until Staley finds the passage he is looking for and reads aloud. "The new definition of a nerd," he recites. "A person who knows his own mind well enough to mistrust it."

He looks up.

"Your instincts aren't better than everybody on Earth," Staley says. "Do I think one of the big reasons why I became the head coach of the Chargers is because I've got instincts? Yes.

"But do I think that when it comes to making these premium decisions in the heat of the moment that, man, my instincts are so much better than everybody else, and I would do a perfect job if I didn't have any information? There's just no way."

For most of football history, coaches have made game-management decisions using nothing more than tradition and gut feelings. Staley is as well versed in this history as any person on the planet. He is a walking football encyclopedia. He has read Bill Polian's "Super Bowl Blueprints" cover to cover more times than he can count.

Staley is also determined to find advantages wherever he can, to better his team and give his players the best opportunities to be successful, even if it means admitting what he does not know. Staley sees a potential advantage in the admission — and in acquiring as much information as he can from as many resources as possible, in knowing his own mind well enough to mistrust it.

We are discussing fourth downs, opportunities gained and lost in an eventful 2021 season that fell just short, and the dreaded, polarizing word that has caused arguments and outrage across sports for most of this century.

Analytics — people in and around football spend countless hours dissecting the topic. But when the dissection happens, analytics are rarely defined as what they actually are: more information.

"I think the problem with 'analytics,' when you use that word, immediately somebody is feeling something, and they shouldn't be," Staley says. "If it was another term that people were more comfortable with, then there would be a different response. But analytics has ... it's like, well, it doesn't belong in ball. It belongs in the CIA. It belongs in investment banking. It doesn't belong in sports. And that's not true. Information has been how people have been making judgments in this game since Paul Brown and Vince Lombardi were coaching.

"What we try to do is try to use data to make better decisions."

For Staley, that process started in the winter of 2021, before he went for it on fourth down at a higher rate than any coach in the league, before his in-game decisions helped propel the Chargers to the cusp of the postseason and before the fierce backlash of the NFL world came crashing down on the then-rookie head coach when his team came up one win (or tie) short.

Staley believes in math, but he also acknowledges there is a part of the game numbers cannot and may never be able to quantify. Mindset. Emotions. Effort. The human element. And the driving force in Staley's approach to in-game decision-making was rooted in that understanding.

"There has to be a fearlessness to play in this game, and what I wanted to establish was that," Staley says. "The history of this team when I got here, it was like someone's going to get hurt, they're going to blow a lead, something catastrophic is going to happen. There's this 'Chargering' thing. There's all of these external factors that I know in my life, they're just all excuses. They're just all excuses.

"And so, how do you change that? Well, you have to do things different, you have to have a different approach. ... Our mindset's going to be on us, it's not going to be on the opponent. It's going to be on us. So creating that fearless mindset of, we are going to be aggressive, we're going to put the ball in our hands, we're going to trust our guys to make plays.

"If we lose, we're going to do it on our terms, not someone else's terms."

It was crucial to Staley to instill that mindset in all of his players. But it was most crucial for his rising star quarterback Justin Herbert, who was set to enter his second pro season after an eye-opening rookie campaign. Whether he failed or succeeded, Herbert needed to experience the pressure. He needed to face the do-or-die realities of the NFL head on.

"The first person that I was thinking about was Justin. I wasn't thinking about anything or anybody else," Staley says. "For me, I came into this and I said, I know I have a special quarterback. I also know part of my responsibility is to train him. Part of my responsibility is to get him ready. And I also know that if I take the ball out of his hands, I know what that's going to do,

"For him to grow and be as good as he's going to be, he needs to be in these pressure-packed moments. Whether he throws it or not, it's not the point. It's that the ball is in his hands, it's in our hands as a team, and that is where it all started for me."

For his vision to be executed, Staley felt he needed to institute a clear plan for streamlined communication on game days.

Only six people would be involved in game-management discussions on the headsets. Staley and his three coordinators — offensive coordinator Joe Lombardi, defensive coordinator Renaldo Hill and then-special teams coordinator Derius Swinton — plus two staffers devoted exclusively to game-management strategy, director of football research and analytics Aditya Krishnan and offensive assistant Dan Shamash, who had previous game management experience on Anthony Lynn's staff. (Shamash was hired away in the offseason by Robert Salah to be the Jets' situational football and game management coordinator.)

"Those (six) people are in complete alignment in terms of how we're going about these decisions," Staley says. "You don't have time to have a big powwow. You don't have time to have this intricate back and forth on a headset during a game."

Next, Staley constructed the mechanics of the fourth-down decision-making in a "yes, unless" system.

At the start of each series of downs on offense, win-probability models from the Chargers football research department would indicate the number of yards the offense would have to gain on first, second and third down to make it a gofor-it — or "green," in the team's lexicon — decision.

Say the Chargers have a first-and-10 from their own 40-yard line. And say the model indicates that they would increase their win probability by going for it on fourth down as long as they have 4 or fewer yards to gain. That information is communicated to all relevant parties, including Lombardi. Lombardi can then call plays on first, second and third down knowing that if he gets to fourth-and-4 or less, the Chargers are going for it — unless Staley says otherwise.

"You can be a better decision-maker if you have things modeled ahead of time," Staley says. "You have to go into the game with a plan, and then that way you're saying, 'No,' as opposed to deciding yes or no. I'm going into it saying, we're doing this unless."

With the infrastructure built, the Chargers entered the 2021 season.

"It's not just about that one down on fourth down," Staley says. "It's what happened on the previous three. And that changes the way you play, and it changes the way they have to play you. And that's what I wanted to do, was use mindset and math to our advantage."

Back in his office, Staley is quoting "The Mighty Ducks"

He references a scene from the 1992 classic in which protagonist Gordon Bombay, a defense attorney who takes over coaching a youth hockey team to fulfill a court-mandated community service sentence, is talking to one of his players, Charlie Conway. Bombay was a star player as a kid, and he rehashes a painful childhood memory of a potential winning penalty shot hitting the post in a championship game.

"A quarter of an inch this way and it would have gone in," Bombay says in the scene. "A quarter of an inch, Charlie!"

"Well, yeah," Charlie replies, "but a quarter of an inch the other way and you would have missed completely."

Staley recites the exchange nearly word for word from memory as he discusses the 2021 Chargers season, when Los Angeles missed the playoffs after losing three of its final four games, including two losses in prime time.

They entered their Week 15 Thursday night game against the Chiefs with a chance to take over first place in the AFC West but fell in overtime after going for it on five of their six fourth downs, only converting twice.

Three weeks later, in the final game of the season at Las Vegas on Sunday night, the Chargers had a chance to make the playoffs with a win or tie. They lost to the Raiders in overtime. They went for it on seven of their 12 fourth downs, though five of those came in desperation situations in the fourth quarter and overtime.

One failed attempt — a third-quarter fourth-and-1 from the Chargers' own 18-yard line when Austin Ekeler was dropped for a 2-yard loss on a run — was a sticking point in the Monday morning quarterbacking that followed. And the failed fourth downs in prime-time games became the lasting images for what had been a promising season.

"I take full responsibility for those two games," Staley says. "There's nobody that was more devastated, that was more crushed by us losing. We're going to learn a lot from those two games. But we're going to learn a lot from all the games that we played in."

That includes wins over the Chiefs (Week 3), Raiders (Week 4), Browns (Week 5), Eagles (Week 9) and Bengals (Week 13), in which the offense went a collective 9-for-12 on fourth down

"You have to accept it can go both ways," Staley says. "And you're ready for it."

In total, the Chargers went for it on 34 of 108 fourth downs across 17 games — a 31.5 percent go rate that was the highest in the league. Despite the high rate, the Chargers were tied for fourth in fourth-down conversion rate at 64.7 percent, making them the only team in the league with a go rate over 25 percent and a conversion rate over 60 percent.

The Chargers were highly productive on all fourth downs, despite having one of the worst punt units in the league and a field goal unit that only found its footing over the second half of the season after the team replaced kicker Tristan Vizcaino with Dustin Hopkins.

Expected points added (EPA), widely used to measure and compare efficiency in all three phases, uses historical situational data — like down, distance, score and time of game — to produce a point total a team is expected to produce on a given play. After that play, a new expected points total can be calculated based on the same factors. By subtracting the second total from the first total, you are left with the number of expected points produced on a single play.

The Chargers ranked third in the league in EPA/play on fourth downs — by going for it, punting and attempting field goals — despite ranking 25th in total EPA on punts and 16th in total EPA on field goals, according to TruMedia.

"I don't think I'm smarter than everybody else," Staley says. "I believe in myself. I believe in how we do things."

Imagine you are a contestant on "Who Wants to Be a Millionaire?" You have made it to the final question. One more correct answer and you win \$1 million. The question pops up, along with your four possible multiple choice options. You are stumped. You have no clue. Luckily, you have kept one of your lifelines — phone a friend.

Now answer this: Do you make the call to get someone else's opinion? What is the downside in gathering as much information as possible before making your million-dollar decision?

The same logic should apply to any decision — even the ultra-high-stakes ones NFL head coaches must make every week in the fall: the more information, the better. And that is where the Chargers football research department comes in.

At the time of his hiring, the Chargers only had one full-time analytics staffer in the building, Krishnan, whom they hired from the Browns as director of football research in March 2020. In July 2021, the Chargers hired Alex Stern, a former consultant for the University of Virginia football team who was a finalist at the 2020 NFL Big Data Bowl — the league's annual analytics contest — and an honorable mention in 2021.

"When you say analytics, it's like, well, that's an outsider's view of the game," Staley says. "But there are people that really care about the game that are really smart. They may not be a coach, they may not be a player, they may not be an executive or front office, but they have a real place in the game."

Krishnan and Stern are responsible for producing the weekly game-specific win probability models Staley uses to inform the team's strategic decisions. The models include myriad factors, like score, time of game, down, distance, weather conditions, adjusted point spread, injury reports and histories, opposing quarterback, home vs. road game, kicking and punting efficiency and more.

The models give Staley a mathematical indication of how much value the Chargers are gaining inherently in a fourth-down decision, before the play happens. That failed fourth-and-1 from the season finale in Las Vegas is a worth-down bot — an open source win probability model — as a framework.

Inputting the relevant parameters — score (Chargers down 3), quarter (third), time remaining (8:57), field position (own 18), and yards to go (1) — Baldwin's win probability model gave the Chargers a 41 percent chance of winning the game if they punted. If they successfully gained that yard and converted the fourth down, their chances of winning the game would jump to 49 percent. If they failed to convert, their chances of winning the game would fall to 32 percent.

The next step is calculating the chances the Chargers have of converting the fourth-and-1. In this case, Baldwin's model gave the Chargers a 71 percent chance of converting this fourth down. (For context, the league average conversion rate on fourth-and-1s was 68.1 percent last season.)

Next, take the difference in win probability between a successful conversion and a failed conversion — in this case, 17 percent or .17. Multiple that by the probability of conversion — 71 percent or .71 — and you get 12 percent. Add that to the win probability in the case of a failed conversion — 32 percent + 12 percent — and you get 44 percent, three percentage points higher than the win probability if the Chargers punted.

In other words: According to Baldwin's model, the Chargers had a 3 percent better chance of winning the game by going for it than by punting.

The Chargers' team-specific and game-specific models are more nuanced than Baldwin's more general model that calculates win probability for every fourth-down decision from every game all season. More factors come into play — weather, kicking situations, opposing quarterback metrics, injury reports and history, etc. The Chargers also tailor their models based on how Staley wants to play in a given week, either more conservative or more aggressive.

The win probability figures are relayed to Staley and the rest of the coaches involved in game management at the beginning of a new series of downs — the "yes, unless" system — as opposed to fourth down. Staley then has final say and can do whatever he sees fit. There is no chart or sheet, just more information put into the headset of the head decision-maker. And while he trusts the math, there is always more to the decision than just numbers. That was the case with the fourth-and-1 decision in Las Vegas, too.

"When we make this, we're going to tell that team, 'This is our game to win, not yours,'" Staley remembers thinking in that moment. "'It's our game to win."

Mindset, then math.

Most often, those two things aligned. According to Baldwin's model, Staley faced 17 fourth-down decisions in which he would gain at least 3 percent in win probability by going for it. He went for it on 12 of those decisions. The Chargers failed to convert four of those 12 fourth downs, including Ekeler's run against the Raiders. Staley says he is not so process-oriented that he "can be immune to the result."

"You can't be blind and say, 'Oh man, I'm so proud of that decision. It didn't work out, but I can live with that," he says. "There's a reality to the result. And I think as a leader, you do have to factor that in, because there's this thing called morale and buy-in that really matters. And that's something that you have to take very seriously, and that's something that is incumbent upon me to communicate to our entire team and make sure that you don't ever cross that line."

Buy-in. Morale. Mindset. The unquantifiable human element of the game.

"It's not about me," Staley says. "The mindset, it's not about one person. It's about our team."

The loss in Las Vegas showed both sides of this coin. The fourth-and-1 attempt was the right mathematical decision. But even Staley now admits that he noticed a letdown from his offense after the failed Ekeler run, and the Chargers went three-and-out on their next two possessions.

In the fourth quarter, though, the Chargers, led by Herbert, staged an epic comeback, storming back from 15 points down with 8:23 remaining. Joey Bosa sacked Derek Carr on a third-and-6 to force a punt in the Raiders' final possession of regulation, then Herbert tied the game with a 12-yard touchdown pass to Mike Williams on the final play of regulation. Herbert had a perfect passer rating on fourth down in the game

For Staley, his vision for forging an unflappability among his players had been realized in this comeback.

Even if it ultimately fell short, does it happen if Staley does not prioritize a fearless mindset in his players from his very first day on the job? There is no mathematical model in the world that can answer that question.

"For me, coming here to this team and what I had heard about this team. I knew that mindset was something that I was going to have to establish— and that I wanted to establish," Staley says, "And I think we're in the process of doing it."

Staley is reading another passage from "The Undoing Project."

"Lung cancer proved to be a handy example," he quotes. "Lung cancer doctors in the early '80s faced two unequally unpleasant options: surgery or radiation. Surgery was more likely to extend your life, but unlike radiation, it came with the small risk of instant death.

"When you told people that they had a 90 percent chance of surviving surgery, 82 percent of the patients opted for surgery. But when you told them that they had a 10 percent chance of dying from the surgery, which was of course just a different way of putting the same odds, only 54 percent chose the surgery."

He looks up.

"I think that's a big part of the language of football," he says. "Think about science itself. Sports does an even worse job of framing. People don't always have a good reference point to help them frame some of these decisions."

Staley starts scanning again, flipping pages, reading sentences to himself under his breath. Then he finds another passage he wants to share

"The understanding of numbers is so weak that they don't know how to communicate anything," he reads aloud. "Everyone feels that those probabilities are not real."

He looks up again.

"That's the real issue," he says. "They don't think these probabilities are real."

But they are. And they could be the difference between winning and losing.

"Facts are what bring people together," Staley says. "When I tell J.C. Jackson that a wide receiver catches 90 percent of his passes outside the numbers, that math should matter to him. When I tell Justin Herbert that over 70 percent on third-and-4-to-6, they pressure, that should matter to him. That math should matter to them. It doesn't mean that on those 4-to-6s it's always going to be pressure and vice-versa. But it's part of the calculation."

Staley held exit interviews with his players, the people who brought his mindset to life, in his office after the season. Veterans came in and delivered Staley a message, as he recalls: "Don't you ever change. Don't you even think about it."

Staley had hoped to build belief among his players. And as the Chargers turn to a new season, one with Super Bowl aspirations buoyed by a defensive overhaul, it is that belief that permeates. The returning players have it. The new faces — like Jackson, Khalil Mack, Sebastian Joseph-Day, Kyle Van Noy and Bryce Callahan — want to be a part of this team because of it.

"Where we are now, we are different because of that. It's the mindset that got us here," Staley says. "This is a different group out here than last year, and it's not just because of the additions. It's because of what we accomplished last year and what we didn't accomplish."

Inside the Chargers' defensive infusion: 'They fit the way we want to play'

By Jeff Howe The Athletic March 25, 2022

J.C. Jackson's eyes opened wide with a smile to match.

The seafood tower dominated the middle of the table at Mastro's Ocean Club in Newport Beach, Calif., with steak, lobster, shrimp and wine passed around throughout the night. Jackson, who had just finalized his five-year, \$82.5 million contract with the Chargers, was sitting next to head coach Brandon Staley. Several Chargers assistants and members of Jackson's camp attended the welcome dinner at the high-end chop house on the Pacific coast.

Staley conversed with Jackson as though they had known each other for years rather than days. For Jackson, undrafted in 2018, the night was a celebration of how far he'd come in his career and a glimpse into a promising future in Los Angeles. For the Chargers, the night represented a significant swing in free agency, as they loaded up on defense to balance their offensively gifted roster.

"Our goal this offseason was to build a complete team, a deep team," Staley told The Athletic. "And I think we're off to a good start."

After keeping wide receiver Mike Williams on a three-year, \$60 million contract, the Chargers got to work on a defense that allowed the fourthmost points in the NFL in 2021. They were 9-8 and eliminated from playoff contention during a 35-32 overtime loss to the Raiders on the final night of the regular season. It was a squandered opportunity — losing three of their final four games and surrendering an average of 36.7 points in those defeats — in star quarterback Justin Herbert's second season.

So the defensive-minded Staley and his staff aligned with general manager Tom Telesco and key front office members, including executive vice president of football administration Ed McGuire, to pinpoint a list of players who would make an impact on defense and fit with their culture.

"The list isn't very long," Staley said.

They started with edge rusher Khalil Mack. The Chargers recognized his high cap number for the rebuilding Bears, who overhauled their leadership structure this offseason by hiring general manager Ryan Poles and head coach Matt Eberflus, and the organization might be willing to move him.

Staley, who was the Bears' outside linebackers coach from 2017-18, has long had an affinity for the former Defensive Player of the Year. Mack held out for the entire 2018 offseason and training camp with the Raiders until the Bears jumped into the mix and acquired him in a trade package that included two first-round draft picks.

Mack immediately validated the Bears' faith.

"You trade for him (in 2018) and sign him to the richest contract of any defensive player in the National Football League," Staley said. "Then he had no offseason — no spring, no training camp.

So everyone is waiting to see if this guy is in shape, has he been working? His first rep, I'll never forget it. In a one-on-one against (tackle) Bobby Massie, what that looked like with all the eyes on him, what everyone witnessed at that moment, you're like, 'Oh man, this is going to be different.' Just that explosion — what that looked like, what that felt like. You're looking at one of the elite players in the game. Just a rare player.

"You knew the ability. What expressed itself quickly was just how hard he works. In between drills, when the defense would go out against the scout-team offense, Khalil Mack would sprint to the football off the sideline. He would sprint there. Pretty soon, you've got (defensive tackle) Akiem Hicks sprinting there at 335 pounds. You've got (linebacker) Roquan Smith chasing him. And (cornerback) Kyle Fuller. It became like a game of who is going to get there first. What he did from a practice standpoint, he doesn't talk. What Khalil does is he plays, he performs, he competes. He doesn't need to say anything. He gets it done. There was no better evidence of a prime-time player than what that guy did for us in 2018. Just one of the rare players in the league."

Telesco called Poles and set the parameters for a potential trade. And on March 10, within a day of that initial conversation, the teams agreed to a deal. The Chargers got Mack for a 2022 second-round pick and a 2023 sixth-rounder.

With Mack on board, it'll be a lot more of a challenge for opponents to account for Joey Bosa and his 58 career sacks on the opposite edge. But beyond that, Staley was also excited about the way the Chargers could enhance their culture.

"That's someone who is going to make (safety) Derwin James better," Staley said. "Derwin James gives so much to our team. Well, who is giving Derwin James that in return on defense? Who is filling him up? We need to give him weapons so we can get even more out of him. This is a way to do it. Khalil Mack is a culture-changing player."

The Chargers were also focused on Jackson, who was widely viewed as the top cornerback in free agency. To feel comfortable with the requisite payday, the Chargers studied cornerbacks Jalen Ramsey, Marshon Lattimore, Marlon Humphrey, Tre'Davious White and Xavien Howard — five of the league's best corners — to evaluate how Jackson compared.

They were comfortable with the film work, notably his NFL-best 25 interceptions over the past four years. They were also impressed by his durability, as Jackson hasn't missed a game due to injury in four years (three healthy scratches in 2018). And because the Chargers place an emphasis on signing players with a championship pedigree, they appreciated Jackson's time with the Patriots, who won the Super Bowl during his rookie season.

There was also the James influence. The pair were teammates on a seven-on-seven team in high school in Florida, and James went all in to recruit Jackson to the Chargers when they linked up at the Pro Bowl in February.

James tried to sell Jackson on the team culture, the staff, their young talent, the new facilities, the California lifestyle. Everything, really. James was such an integral piece to the process that Jackson left the Pro Bowl already intrigued about the possibility of moving across the country.

His heart remained in Foxboro, though. Jackson wanted to stay with the Patriots, but the negotiations made very little progress. When the Patriots declined to use the franchise tag on Jackson, his departure from New England was a near certainty. The Patriots told Jackson to return to the negotiating table if his market didn't unfold as expected.

It did. McGuire called Jackson's camp on March 14 as soon as the negotiating window opened and expressed the Chargers' seriousness in signing the cornerback. They were among six teams that showed a decent level of interest, including three that were serious suitors. He had a few competitive offers in the same range as the Chargers' proposal, according to a source.

The Chargers' push was too strong to pass up. Jackson's deal was the fourth-highest among cornerbacks in total dollars, sixth in average annual value and third in fully guaranteed money.

"I felt like he'd be an outstanding fit for us and would provide us the type of impact player at an impact position," Staley said. "What was great about the deal, it was a good deal for both sides in terms of where he was able to exist in the marketplace and for us to be able to attack the rest of free agency. We're just really excited about him and his future and how he fits for us."

The Chargers, who ranked 30th against the run last season, also added defensive tackles Sebastian Joseph-Day (three years, \$24 million) and Austin Johnson (two years, \$14 million). Staley had history with Joseph-Day during their year together with the Rams, and those additions should help the Chargers' personnel transition into Staley's system.

"They fit the way we want to play. There was a pretty big system transition," said Staley, who took over as the Chargers head coach in 2021. "They really allow us to play the way we want to play. To pair Khalil with Joey on the edge of your defense, that's really going to help your run defense in a big way. I can't state this enough. Khalil Mack is one of the complete players in the league. This guy is not just a rusher. Why he's one of the top players in the NFL is because he's a complete player."

The improved front should create more turnover opportunities for James, Jackson and cornerback Asante Samuel Jr. Likewise, the playmakers on the back end should aid the rushers. If Herbert and the highly skilled offense continue to thrive, it'll put more pressure on opponents to play out of their comfort zone, thereby marrying it all together.

And again, Staley kept harping on the chemistry, rooted in advice he once received from longtime defensive coach Ed Donatell.

"You're not just putting together a collection of pieces," Staley said. "These players are people, and they're competitors. You want to make sure when you onboard people into your locker room that they fit with who is already in your locker room. (Donatell) told me one time, and I think it's amazing wisdom, when you go sign a guy or trade for a guy, your locker room better know why they're there, and it shouldn't take them forever to know why and to see why. That's always stayed with me."

There's one more aspect that shouldn't be overlooked. Of course, the Chargers want to maximize their opportunity while Herbert is playing on his rookie contract. And looking into the future, he'll be eligible for an extension during the 2023 offseason, though he is under the Chargers' control through his fifth-year option in 2024.

It's becoming an increasingly attractive place to play, and the Chargers want to ensure it's a place where Herbert will want to stay.

"We're going to be locked in every single year to be as good as we can be for our football team and for our fans," Staley said. "But what we're not going to do is mortgage our future to make that happen. We've been tactical so we can support Justin throughout his entire career, not just the beginning of his career. What we want to make sure we do is we have the assets, the capital to build around him for years to come. That's been our pledge to him and all of our players. We're trying to take advantage of the circumstance that we're in now, and I think we're being tactical in that approach. I think what it says to him is we're going to compete to the best of our abilities."

This month, that approach was highlighted by a defensive overhaul.

"We had a really good game plan going into this offseason," Staley said. "I think we've executed it extremely well."

How the 2022 Los Angeles Chargers are trying to keep the Super Bowl trophy local

By Lindsey Thiry ESPN.com September 15, 2022

COSTA MESA, Calif. -- It was the day after a surreal evening.

As they navigated south on the 101 and then 405 on July 22, Sebastian Joseph-Day and his wife, Rachel, recapped the night before, when the defensive lineman reunited with former teammates at Sony Pictures Studios to celebrate the Los Angeles Rams' Super Bowl victory. It was an elaborate party, complete with a red carpet, flowing champagne and a DJ spinning Drake's anthem, "Big Rings," to set the mood as players opened their custom-designed, world-championship, 20-carat diamond rings.

"Unreal experience," Joseph-Day described of the made-for-Hollywood season. "Unreal ring."

The goal isn't exactly "Keeping up with the Kroenkes" -- in reference to Rams owner Stan Kroenke -- but the 2021 Rams experience, from the big-name player acquisitions to playing in the final game in February, is one the Los Angeles Chargers would like to replicate.

As Joseph-Day and his wife continued on their drive, the conversation turned to a new beginning with the Chargers, a team that shares Southern California and SoFi Stadium but is headquartered more than 75 miles south of the Rams' facility in Thousand Oaks.

"I was like, man, O.C.'s like a whole different side," Joseph-Day said of Orange County, where the Chargers are located. "And she was like, 'You know, this is still like part of L.A., right?' And I was like, 'What? This is?' I was like, 'Holy crap."

When measuring recent success, the distance between the two organizations can feel even farther

The Rams relocated from St. Louis to Los Angeles in 2016 and have since made four playoff appearances over the past five seasons, winning two conference championships and a Super Bowl.

In the past nine seasons, including the past five since moving from San Diego to L.A., the Chargers have earned one playoff bid.

However, "The goal," Joseph-Day said, "is still the same."

Win a title.

And this season, with the threat of falling further behind in the chase for relevancy in the NFL and in L.A. -- a city that boasts the defending Super Bowl champion Rams and multiple Lakers and Dodgers titles -- the Chargers have spared few expenses in the attempt to get there.

"This is a very, very competitive market right here," Chargers owner Dean Spanos told KNBC. "Not only do you have to win, you have to obviously be good, you have to win, but you got to continually win and ... you've got to be exciting. You have to be exciting.

"To do all those things is not easy when you have the Lakers and the Dodgers and, of course, the Rams, and give them their credit -- they're the world champions. They've been to the Super Bowl twice in the last few years ... it's incredible."

Brandon Staley is optimistic about his second season as Chargers coach, but ask the 39-year-old about how the first ended and the anguish quickly surfaces.

What the Chargers needed to advance to the postseason was a win or a tie in the regular-season finale against the Las Vegas Raiders. All they could manage was an overtime loss, with the Raiders rushing for 10 yards on third-and-4 to set up a 47-yard, game-winning field goal.

"That shouldn't happen in that defense," Staley said, a blank stare on his face. "That should have meant tackle for a loss or zero and we're out of there."

Instead, it meant season over.

From the outside, when the Chargers failed to earn a playoff berth, it only meant they were still the Chargers, simply putting a new twist on their old classic meltdown experience. The organization won 11 or more games five times between 2004 and 2018, reaching the AFC Championship Game once over that span.

But for the franchise, the overtime loss to its division rival could become the most significant, if not helpful, loss in recent history.

A win over the Raiders and a second playoff berth in four seasons, coupled with regular-season victories over the eventual AFC Championship Game-bound Cincinnati Bengals and Kansas City Chiefs, could have signaled that the roster was close to pursuing a conference title and Super Bowl.

Instead, it became glaringly clear that, despite sensational second-year quarterback Justin Herbert leading the NFL's fourth-ranked offense, the Chargers weren't close to good enough.

Not on special teams, a unit that ranked 23rd or worse in estimated points added in every season from 2014 to '21, and certainly not on defense, a group that ranked tied for 26th in efficiency in 2021 despite featuring star edge Joey Bosa and All-Pro safety Derwin James Jr.

"[I] felt really strongly that in order to build a complete football team that was ready to face what we're going to have to face," Staley said, "that we needed to make significant changes in those two phases of the game."

Staley told the front office and ownership that if the Chargers wanted to get to the next level, become a perennial playoff team and one with a real chance of advancing to the Super Bowl, they needed to dramatically improve in those areas -and they needed to do it fast.

General manager Tom Telesco, now in his 10th season with the team, had a solid foundation in place through years of successful drafts, selecting key players, including Herbert, left tackle Rashawn Slater, receivers Keenan Allen and Mike Williams, and Bosa and James. But between 2013 and 2020, the Bolts never ranked higher than 14th among NFL teams in free agency spending.

In 2020, Staley served as Rams defensive coordinator, and he gained intimate knowledge of how the organization quickly constructed a championship-caliber roster by competitively paying in free agency and also aggressively pursuing the trade market. The Rams became famous for exchanging high draft picks, including years worth of first-round selections, for proven stars -- such as quarterback Matthew Stafford, cornerback Jalen Ramsey and pass-rusher Von Miller -- all of whom played significant roles in earning a Super Bowl title.

"We know what's at stake. We know that we have a Super Bowl-caliber roster. We know what we have in our team."

Derwin James Jr.

With the Chargers, Staley said he believed the team could no longer settle for building through the draft, waiting two to three years to fill apparent needs, when the offense was ready to win now

It was time to expedite the improvement, which meant leveraging draft picks in trades and spending money in free agency.

"He's right," said Spanos of Staley's critique, adding that Telesco and John Spanos, president of football operations and Dean's son, were also on board. "We needed to be aggressive like that and move on it. That's why we did what we did."

What ensued was among the highest-spending offseasons in Chargers history.

"You get what you pay for," Dean Spanos said. "And sometimes, you have to pay more."

The Chargers have ranked in the top 10 in spending each of the past two years, and peaked this offseason at fifth, spending \$148.3 million.

"It was an expensive year," Spanos said. "But I can't sit there and worry about all of that."

The Chargers traded second- and sixth-round draft picks to the Chicago Bears to acquire All-Pro edge rusher Khalil Mack, who also came with three years remaining on a six-year, \$141 million contract. Mack began his Chargers career with a three-sack performance in Sunday's 24-19 win over the Raiders.

"Being able to trade for Khalil, it's a big move from the outside [perception]," said Staley, Mack's position coach with the Bears in 2018. "But on the inside, I just had so much unique knowledge of this player and I knew what he would do not only for our defense but for our team."

"If you're going to bring in Khalil, especially at his age, with his contract, and giving up a second-round pick," Telesco said of the 31-year-old, "that's pretty significant for us."

Prior to sending a second-round selection to the Bears, Telesco had never traded a first- or second-round pick for a proven player. (He has, however, traded a first- or second-round selection for other picks on four occasions.).

After the Mack trade, the Chargers signed Pro Bowl cornerback J.C. Jackson, the NFL interceptions leader (25) since 2018, to a five-year, \$82.5 million deal. Jackson could make his team debut Thursday after being sidelined following ankle surgery last month.

"If you don't have cover guys and you don't have rushers, you got nothing," Staley said.

Then, they stocked up on defensive linemen who could improve their porous run defense and added Joseph-Day, ranked among the NFL's best run-stoppers, on a three-year, \$24 million deal, along with Austin Johnson (Giants) on a two-year, \$14 million contract and Morgan Fox (Panthers)

"I wanted to get a big team up front," Staley said.
"That's what I believe in."

The Chargers also signed several veteran defensive players, including cornerback Bryce Callahan (Broncos) and linebackers Kyle Van Noy (Patriots) and Troy Reeder (Rams).

On special teams, they collected specialists, signing returner DeAndre Carter (Commanders), long-snapper Josh Harris (Falcons) and punter JK Scott(Jaguars), while also re-signing kicker Dustin Hopkins.

And on offense, they added tight end Gerald Everett (Seahawks) on a two-year, \$12 million deal as a catch-and-run option for Herbert.

Staley has a history with six of the acquisitions - Mack, Joseph-Day, Fox, Reeder, Callahan and Everett, a factor a general manager must keep in mind, whether good or bad, when acquiring players.

"Especially on defense with Brandon's background, it was huge," Telesco said. "If you can, it's nice to have that."

In all, the Chargers' revamped roster features a league-high eight players in ESPN's list of the NFL top 100, including six whom Telesco drafted

And, as a bonus, four of the players they signed -- Joseph-Day, Van Noy, Reeder and Jackson -- have Super Bowl experience.

"It's a benefit and a positive for us to have guys that have gone the distance," said Bosa, the Chargers' first-round pick in 2016. "They know what it takes to make it through and win the big game. The fact that they go from there to here means a lot. They see that there's the same opportunity here to go and win."

As the Chargers stockpiled defensive stalwarts, the rest of the AFC West signed offensive firepower. In Denver, the Broncos completed a blockbuster trade for Super Bowl-winning quarterback Russell Wilson, and in Las Vegas, the Raiders traded for star receiver Davante Adams.

And that doesn't consider the rest of the conference, where quarterback Josh Allen and the Buffalo Bills are early favorites to advance to Super Bowl LVII in Glendale, Arizona, this February.

"It's competitive as hell, in our division especially," Dean Spanos said. "It's never easy, but it's probably going to be more challenging than most years."

The additions, however, haven't just reshaped their respective units. They've strengthened the entire team. "They've changed our team because of the competition out there on the practice field," Staley said. "Our offense is having to play now every day."

Telesco declined to define a successful season. "I don't really put labels on that stuff," he said. "Never have. Never will."

But players are aware of the upgraded roster and the expectation that accompanies it.

"We know what's at stake," said James, who signed a record-breaking \$76.5 million extension before the season. "We know that we have a Super Bowl-caliber roster. We know what we have in our team."

For Telesco, the team's trajectory won't become apparent until a month into the season.

"I hate hearing that things look good on paper," he said. "You don't really know until you get into September, late September, where you really are."

When asked about the need to achieve with the bolstered roster, Herbert said there was no pressure.

"As a team, we have the pieces, we have the athletes and competitors," he said. "As long as we're doing our best and we're asking each other what we want to do ourselves, I don't think there's much more that you can ask."

For Joseph-Day, among the first orders of business when he moved into his new home in Orange County was to find a safe haven for his Super Bowl ring.

"I got it locked up safely," he said.

As for what he plans to do with it eventually?

"What I'm gonna do with it is, God [willing], if we're able to do what we have to do, be able to add another one to it and wear both of them at the same time," Joseph-Day said. "That's the goal."

Physicality: A Look Inside the Chargers 2022 Mindset

By Eric Smith Chargers.com August 11, 2022

On the morning of June 15, Chargers Head Coach Brandon Staley gathered the Bolts together for a team meeting at Hoag Performance Center.

The Chargers were set to begin a two-day minicamp, and Staley had a message to deliver to his squad.

"There's a lot that's being talked about with this group right now," Staley said. "They're going to use words like 'talent' and 'AFC West' and 'Super Bowl'

"It actually should upset you when someone says you're a 'talented' team, or you're a 'talented' player," Staley continued. "We're not a talented team. We're a tough team.

"You're going to hear me talk a lot of about it in training camp — Toughness. Discipline. Physicality," Staley added. "We've got a football team. We're an organization. We're about something. It starts with your practice field, your weight room. If all of us in here have that mindset, then this team will be special."

The Chargers 2022 season kicks off in exactly one month with a home opener against the Raiders.

Over the next few weeks, Chargers.com will look at each of those themes Staley wants to represent his team, beginning with Physicality.

The second-year head coach explained on a macro level how he wants physicality to resonate within his team.

"It establishes a mindset of how you want to play the game. Physicality is the essence of football, especially at the point of attack," Staley said. "This is a contact game and there's a lot of different forms of that. Blocking and tackling are the essence of that.

"But when you're covering people or trying to get open, there's a physicality that needs to express itself for you to be as good as you need to be," Staley continued.

"You do it by bringing in physical players, but then creating a lot of confidence in their assignment and technique so they can truly play as physical as they can," Staley added. "It's a theme for us this year, but we really want to be able to see it. Not just talk about it, but see it."

The Bolts have seen that play out to fruition this summer during training camp practices.

But in order to see that in August, and once the regular season begins, you have to go back to March to discover how parts of this roster were built.

In the span of three days — from March 16 to 18 — the Bolts beefed up their defense.

On the first day of the New League Year, the Chargers acquired edge rusher Khalil Mack from the Bears for a 2022 second-round pick, plus a 2023 sixth-round selection.

The 2016 NFL Defensive Player of the Year, Mack has 76.5 career sacks and is also a member of the Pro Football Hall of Fame's 2010s All-Decade Team that was announced in April 2020

Mack is also one of the league's top run defenders on the edge and will be counted upon to help shore up a run defense that ranked 30th in the league in 2021.

Mack will have some help, too. On March 17, the Bolts added defensive tackle Sebastian Joseph-Day to the roster. A day later, defensive lineman Austin Johnson was added as a free agent.

That trio has nearly 250 games of total NFL experience, nearly all of it in the trenches.

"I believe in size at the point of attack. I believe this is a big man's game. I truly believe that," Staley said. "That can look a lot of different ways, but for us it's size and length on the edges, with an anchor inside. I believe we're a lot closer to being where we want to be [on defense]."

Even in training camp practice, Chargers running back Austin Ekeler noticed the lack of space when trying to squeeze through running lanes.

"I see a lot bigger bodies in the box," Ekeler said.
"So, I like to see that too because as a runner,
I'm like, 'Man, we've got a lot of people in here.
There's a lot of big bodies that we've got to try to
run through.' It's a little bit tougher on the run
game in my opinion."

Linsley has noticed the extra mass up front, too.

"They're super strong with heavy, heavy hands," Linsley said of Joseph-Day and Johnson.

But it wasn't just the run defense that was addressed in free agency. Chargers General Manager Tom Telesco and his staff bolstered the pass defense, too, by adding cornerback J.C. Jackson.

The premier cornerback available in free agency, Jackson had also established himself as one of the league's best at his position. Jackson has 25 career interceptions in four seasons, including 17 over the past two years.

Yet it wasn't just Jackson's ball skills that interested Staley and the Chargers. It was his physical style in press coverage and ability to jam and disrupt opposing wide receivers in man coverage.

Jackson went into detail to Chargers.com about the mentality he brings to the field each play.

"Playing man-to-man and being a physical corner, it's not making it easy for the receiver," Jackson said. "That's what being physical is to me. When you're in a guy's face all game, that's aggravating, you know?

"Imagine somebody lining up in your face, touching you and jamming you up every play," Jackson added. "You won't like that, right? It's being hands-on, being aggressive ... little things like that. That's what great defenses do."

Ty Nowell/Ty Nowell/Los Angeles Chargers Jackson has been in Powder Blue for just a few shorts months. But his aggressive style has already shown up in camp. And he said Staley is constantly harping that physicality to his team.

"He talks about it every day," Jackson said. "He talks about being a physical, dominant team, especially on defense.

"We have the guys to do that this year," Jackson added. "The team did a lot of work this offseason, and that's what Coach wants."

But make no mistake about it, that mindset also applies on offense, too.

While most of the 2022 free-agent priorities might have been on defense, the Chargers have been building up the other side of the ball in recent seasons, too.

In the spring of 2021, the Bolts added Linsley and left guard Matt Feiler to help protect quarterback Justin Herbert up the middle. Left tackle Rashawn Slater was added in the first round of the 2021 NFL Draft, and all he did was earn All-Pro honors as a rookie.

The Chargers went back to the offensive line well in the first round of the 2022 NFL Draft, too, tabbing right guard Zion Johnson out of Boston College with the 17th overall pick.

Linsley, regarded by many as the best center in the league, had high praise for his for his linemate earlier in camp.

"He's a really good player. He has a ton of raw talent. You can see he's already put a lot together," Linsley said of Johnson. "Honestly, the sky is the limit. He's very talented. I'm excited to play next to him.

"There's really not a whole lot that I've seen where I'm like, 'Eh.' He's just a calm, confident individual who loves playing ball," Linsley added.

The fifth spot on the offensive line — a battle between Storm Norton and Trey Pipkins III — will be determined as the preseason plays out, but both players have flashed and fared well in camp.

As the 2022 season approaches, Chargers Offensive Coordinator Joe Lombardi likes the mindset up front.

"We're really strong inside on the O-line, between Corey and 'Anchor,' which is what they call Matt Feiler," Lombardi said. "All of those guys are strong. You feel the line of scrimmage moving in the run game. You feel a real sturdy pocket inside in the pass game. I've been really pleased with the physicality."

Sure, Staley knows the Bolts will need to run the ball effectively this season. And a strong offensive line will help ensure that success.

But with Herbert leading the offense, being physical also applies in the pass game, too.

"I don't think it's just exclusive to the run game. It's the people who are running the routes and catching the football," Staley said. "It's the people in pass protection. Physicality isn't just about the run game. It's all parts of the game.

"On offense, we have a lot of size in our skill position players," Staley added. "Those guys are going to be tough to match up against."

That means keeping No. 10 upright at all costs and letting him spread the ball around.

While Keenan Allen is known for his shiftiness, fellow wide receiver Mike Williams is the bruiser of the bunch at 6-foot-4 and 218 pounds.

"I'm a big, physical receiver. I just try to use my size to an advantage," Williams said.

Tight end Gerald Everett, who measures up at 6-foot-3 and 240 pounds, also brings that element to the field.

Add it all up, and Staley wants his team to bring the fight to opposing teams this season.

And in what appears to be a loaded AFC West, that means all three phases will have to be physical when division games roll around.

"You have to factor [opposing] quarterbacks into the equation, because that's where the game starts," Staley said. "Our division has four quarterbacks of [high] caliber, so you're trying to build your team to be able to defend those guys.

"It's not just defense defending that quarterback. It's your offense, too. It's your special teams," Staley added. "It takes a team to take down quarterbacks that are as good as that."

The Chargers went 9-7 and just missed the playoffs in Staley's first season in charge.

As he enters Year 2 as the head coach, it's clear that Joey Bosa has gotten the message that the entire teams needs to be more physical.

"You have to be smart, obviously, but it's a violent game," Bosa said. "If we want to play for a championship, we've got to get rugged and kick some ass. You can't be afraid to get after each other sometimes."

The Bolts have been physical against each other in recent practices, but they know that's not the end goal.

Instead, the real tests will begin in Week 1 and beyond.

"Every time you have to play the Chargers, you have to go through them," Staley said. "It's not going to be an easy game. You want to make teams go through you."

Los Angeles Chargers' new pass-rush duo of Khalil Mack, Joey Bosa bonding quickly

By Lindsey Thiry ESPN.com August 11, 2022

COSTA MESA, Calif. -- On the opening day of the Los Angeles Chargers' training camp, edge rushers Joey Bosa and Khalil Mack kneeled next to each other on the sideline.

When defensive lineman Joe Gaziano rumbled into the end zone with an intercepted pass, Bosa and Mack sprang to their feet to join in celebration then returned to the sideline, stood hip to hip and resumed conversation.

"I just love to have a guy like that to lean on, ask questions, whether it's about football or just life," Bosa said about Mack, whom the Chargers acquired via trade with the Chicago Bears in March

Through two weeks of training camp, Bosa and Mack have appeared inseparable -- whether meeting in the backfield, on the sideline or at the film room.

"He's a fun dude," Mack said about Bosa. "But when it comes down to work, we work."

In Brandon Staley's first season as coach in 2021, the Chargers finished 9-8, third in the AFC West, and missed the playoffs for a third consecutive season.

Despite being under the direction of a defensiveminded coach -- as the Los Angeles Rams' defensive coordinator in 2020, Staley's unit ranked atop the NFL -- the defense turned in a subpar performance, ranking No. 26 in efficiency and No. 29 in points allowed, with opponents scoring an average of 27 points per game.

But after an offseason headlined by a personnel overhaul to better fit Staley's scheme -- including the additions of Mack, cornerback J.C. Jackson, linebacker Kyle Van Noy and defensive linemen Sebastian Joseph-Day and Austin Johnson -- the unit is expected to excel, especially with the return of Bosa and All-Pro safety Derwin James Jr., who remains a training camp hold-in while awaiting a contract extension.

"You have to be a complete defense, a team at all three levels that plays together. You have to play with toughness ... discipline ... physicality," Staley said. "We have to come together in training camp and really create and crystallize that identity."

It's Bosa and Mack who are expected to lead the way

Over the past five seasons, they each have ranked in the top four in total defensive pressures. They both have 12 strip sacks in the past five seasons, tied for sixth in the league, and have a combined 134.5 career sacks.

Now on the same team, Bosa and Mack form arguably one of the top pass-rushing duos in the NFL.

"There are a lot of things that are going on between them that not many people would understand," Staley said. "To see the game through two superstars' lenses like that, two of the top players at their position in the last several years, to be teaming up and sharing their stories and what they see, it's really special."

Both veterans have somewhat eased into training camp, with each being -- by design -- limited in their 11-on-11 participation and taking some rest days. But that hasn't slowed them from learning each other's game.

Along with spending time together on the field -"Half the time, it's just throwing ideas at each
other, and the other half of the time, it's just
shooting the stuff with each other and just talking
about life," Bosa described -- they've also taken
to the film room, studying tape of pass-rushers
such as Nick Bosa, Chandler Jones and Myles
Garrett

"When we turn on the film, it's just -- I don't know, automatically, we kind of see the same things, but also we see different things," Mack said. "It's kind of like a yin and yang in the sense of understanding the game."

Perhaps also a yin and yang in their approach.

Mack described Joey Bosa as a technical and methodical rusher, while labeling himself as the opposite.

"I kind of take what you give me," Mack said. "I'm not paying attention too much to the tackle; I pay more attention to the guarterback when I rush."

It's not just the defensive front, or even the defense, that is feeling the Bosa-Mack effect.

"I've never played with a pass rush like that," said Jackson, who signed a five-year, \$82.5 million contract in free agency after playing four seasons with the New England Patriots. "I believe I can make more turnovers having those two guys going at the quarterback."

Jackson leads the NFL in interceptions since 2018 with 25.

"For us to be able to face those guys every day makes us better," quarterback Justin Herbert said.

He produced the NFL's third-highest total QBR last season, behind Aaron Rodgers and Tom Brady.

"It's good that we're going against them out here," veteran center Corey Linsley said. "They can do it all. They're technicians."

Bosa, the No. 3 overall draft pick in 2016, recently admitted he wasn't sure that he would have previously embraced a partnership with Mack, the fifth overall pick in 2014.

"As a rookie or a few years into my career, it would have been a negative almost in a way where I'm too in my head, too hypercompetitive," said Bosa, a four-time Pro-Bowl selection.

But now, at 27 years old and with six seasons of experience, the partnership could be what Bosa and the Chargers need to propel them into the playoffs.

"The competition, having an elite guy like that to look at and be like -- just keep you on your toes," Bosa said.

"It's just great to have that guy to compete with and lean on."

A fresh start in L.A., coupled by a reunion with Staley -- his former position coach in Chicago -- also could benefit the 31-year-old Mack, who was limited to seven games in 2021 because of season-ending foot surgery.

"My expectations for myself are always high," said Mack, who produced six sacks in seven games last season. "I'm not going to display or tell what they are, but I expect you guys to be able to see it when I touch the field."

Chargers coach Brandon Staley fulfills a dream with trip to Wimbledon

By Sam Farmer Los Angeles Times July 2, 2022

WIMBLEDON, England — Brandon Staley was simultaneously in his element and half a world removed from it.

The Chargers coach, a passionate tennis fan since childhood, spent the past two days watching Wimbledon matches in person with his wife, Amy. It's an anniversary trip for them and their first time in Europe.

Yet football is never too far away for Staley, who used the experience as an opportunity to hone his coaching techniques. He got a special invitation to watch his favorite player, Rafael Nadal, grind through a session on the practice courts. The Staleys also sat in the players' box for a Steve Johnson match, those prime seats courtesy of Marc Lucero, who coaches the former USC star.

"You're just trying to see how the top players in the world practice and perform," Staley said. "As a coach, you're trying to take in stuff in Rafa's practices that you kind of feel can help Justin Herbert. You're just observing. There were just a lot of moments in that hour pocket that I know I can bring back with me for Justin and Derwin James, because Rafa's the best of all time."

In March, the coach brought quarterback Herbert and safety James to the BNP Paribas Open at Indian Wells in hopes of exposing them to the focus and dedication required to play tennis at an elite level for, in Nadal's case, a generation.

"There's always something you can observe if you're willing to look and listen," Staley said. "There's going to be something that I can see with my own two eyes that can help me with coaching."

Josh Rupprecht, who runs media relations for the Chargers, arranged for the Staleys to sit in friend Pete Sampras' seats at Centre Court. Sampras was another childhood favorite of the coach.

Staley, 39, grew up playing tennis in Ohio, was a competitive youth player and briefly considered focusing on that instead of football. The lure of playing quarterback was too strong, though, and he wound up playing the position at the University of Dayton.

"I would use my athleticism to beat you when I was a kid," he said. "I'm out there wearing basketball shoes and baggy shorts. I could use my basketball, football background to beat these rich kids in tennis.

"Beat them a different way. Beat them like Rafa does, with my mindset. Playing the game a different way. If you hit a good shot, I can go get it and I'll get it back. Then I'll go get another one. I'm just going to wear you down."

Even as football took front and center in his life, his love for tennis never disappeared. It did fade, however, after he lost his mother, Linda, to cancer when he was in college. She had picked up the sport at 35 and became a relentless player in their community.

"My mom was amazing," he said. "She was a human backstop. She'd get everything back. She was so consistent."

Linda Staley's dream was to see the U.S. Open in person one day, and perhaps Wimbledon.

That never came to be. But now her son has spent time on these hallowed grounds, and while visiting the Tennis Channel set Saturday he had a conversation with Martina Navratilova, one of her sports idols.

"If my mom were here now, she wouldn't believe this," he said.

Like his mother, Staley's wife began playing at 35, this year, and she's showing a natural aptitude for the sport. Amy is a former Division I college volleyball player, and has to resist the urge to dive for every shot. When the youngest of their three sons starts school this fall, Amy will have even more time to work on her game.

"Brandon just doesn't have the time for hobbies that most people do," she said. "It's always been a childhood love of his, reminiscing and talking about tennis. He had said for years, 'When we stop moving, I swear, we're going to start playing together. It's going to be something that we can do together, we can do with our kids..."

The Staleys have moved 11 times since 2007, including NFL stops with the Chicago Bears, Denver Broncos and Rams before Brandon was hired as head coach of the Chargers in 2021.

Now, he has rediscovered tennis. This spring, he started taking an hour-long lesson every Friday at 6 a.m. before driving to work.

"My first lesson, it all came back for me," he said. "I was like, 'I've got to do this the rest of the year, even during the regular season. I've got to do this at least once a week.' It's been like a renaissance. I remember how much I loved it and why."

He feels it also brings him closer to his mom, who was a teacher.

"I tell people I come from the Bruce and Linda Staley coaching tree," he said. "I learned everything I know about coaching from my parents."

As for that other dream his mom had?

Staley is sending his wife and her friends to the U.S. Open this year.

Half a world away. And never closer.

Chargers begin groundbreaking moves with Super Bowl in mind

By Jeff Miller Los Angeles Times May 18, 2022

The Chargers conducted a groundbreaking ceremony Wednesday afternoon for their new training facility in El Segundo but before Chairman Dean Spanos said anything to mark the occasion, he asked one of his future neighbors for some help.

Sitting in the crowd was Lakers President Jeanie Buss, whose team won two championships immediately after moving its training center to El Segundo in March 2000.

"Jeanie, give me a little of that luck, will you?" Spanos said. "Our first two years, I'll take one. But I know Coach would like two, OK. I'd appreciate that."

The Chargers' facility will stand near the intersection of El Segundo Boulevard and Nash Street on a 14-acre site that was part of a sprawling campus operated by defense contractor Raytheon Technologies Corp.

The project is expected to be completed in spring 2024. Until then, the Chargers will remain in Costa Mesa, where they have been headquartered since relocating from San Diego in 2017.

"Finally, we have our home for the future," Spanos said. "I'm really happy about it. I know our staff is, our coaches, our family. Everybody's really excited about it. This is our home now."

Among those in attendance Wednesday were head coach Brandon Staley, safety Derwin James Jr. and quarterback Justin Herbert.

By the time the Chargers move to El Segundo, James and Herbert could be playing on significant second contracts. James can be extended as early as this summer. Herbert is eligible for an extension starting next offseason.

"I think you always want to extend players like that," Spanos said when asked specifically about James. "I'm not going to make any predictions, but I don't have to say enough great things about him. We love him."

Along with their day-to-day operations, the Chargers also intend to conduct training camp at the new facility. The three-story headquarters will be flanked by three practice fields.

There will be an outdoor lap pool and a lounge. Video games will be at the ready as part of a studio that eventually could host an e-sports team. The complex will have broadcasting facilities and a 180-seat auditorium for player meetings. On the top floor will be an indooroutdoor hospitality club for VIP events.

The renderings on display during the ceremony Wednesday included one that featured a giant picture of Herbert near the main entrance of the building.

"I never imagined myself being on the side of a facility like that," Herbert said, smiling. "I thought that was pretty cool."

The ceremonial groundbreaking continued an aggressive offseason during which the Chargers have made numerous touted roster additions, particularly on defense.

A team that finished last season 9-8 and missed out on a playoff berth in the regular-season finale is now being talked about as a potential Super Bowl contender.

"I feel like expectations are a privilege," James said. "For people to think highly of you ... that's a privilege. So we need to go out there and do what we need to do."

Chargers break ground on new facility in El Segundo

By Gilberto Manzano Orange County Register May 18, 2022

EL SEGUNDO — As the star quarterback of the Chargers, Justin Herbert has seen his picture used for a lot of team events, but he was still surprised when he noticed his image on the side of the team's new facility rendering.

"I never imagined myself to be on a side of a facility," Herbert said Wednesday at the Chargers' groundbreaking ceremony for the future team headquarters and training facility. "I thought that was pretty cool. It's great to be able to share it with (Chargers safety) Derwin (James), Coach (Brandon Staley) and all these guys."

Herbert, James, Staley and General Manager Tom Telesco sat in the first row to watch team owner Dean Spanos officially announce the construction at the 14-acre site in El Segundo, which is slated for completion in the summer of 2024.

"As players, for them to believe in us, and come up with something like this, I feel like it's only going to help us get that competitive winning edge," James said.

With a lavish facility on the south of El Segundo Boulevard and east of Pacific Coast Highway on Nash Street, the Chargers are positioned to do plenty of winning in the coming seasons with Herbert and James, two of the best players in the NFL at their respective positions.

To possibly add more good fortune, the Chargers had a Greek orthodox priest conduct a 10-minute sermon before blessing the dirt and the participants who were tasked with shoveling during the groundbreaking ceremony.

"I'm just glad some water hit my head," Staley jokingly said. "It's like being at church, you're hoping it hits you."

The Chargers' new home is projected to have a main building that spans nearly 145,000 square feet adjacent to three full-sized football fields where the team will hold practices. The new headquarters is expected to have a roof-top hospitality club, full eSports gaming and content studios, and a 3,100-square foot media center.

An additional 3,400-square foot elevated outdoor turf area and two-lane lap pool for player rehabilitation are among the assorted outdoor amenities set for construction. Sonnenblick-Eichner Co. in Beverly Hills announced in March it has arranged \$276 million of construction and permanent financing for the facility.

"I really believe within the next two years, what you're going to see is going to be magnificent," Spanos said.

The Chargers will join the NBA's Lakers and the NHL's Kings as L.A. pro teams with facilities in El Segundo. It puts them less than 3 miles from LAX and 7 miles from SoFi Stadium.

Lakers owner Jeanie Buss and King president Luc Robitaille were in attendance for the Chargers' groundbreaking ceremony. Spanos said Buss was one of the first people to congratulate him when the team announced its move to El Segundo.

"Jeanie, give me a little of that luck, will ya," Spanos said on stage. "Our first two years, I'll take one, but I know Coach would like two championships.

"Jeanie Buss took my whole family out to dinner," Spanos later said. "She welcomed us. She's just a delightful person, and to have a friend like that just a mile away, I can't tell you what that means to us."

The future headquarters and facility is the Chargers' last step into settling in Los Angeles after relocating from San Diego in 2017. They played at the Galaxy's soccer-specific stadium in Carson for three seasons before becoming cotenants with the Rams at SoFi Stadium in 2020.

While searching for a location for a permanent facility, the Chargers have had temporary headquarters in Costa Mesa since 2017.

"It's been five years in the making," Spanos said. "Finally, we have our home for the future. I'm really happy about it. I know the staff is, our coaches, our family, everybody is really excited about it. This is our home now."

Herbert, who had an NFL-caliber facility during his time at the University of Oregon, said the headquarters could help attract free agents and retain current players.

"It should be right up there with the best of the best. The Spanos family has invested a lot, and it is up to us as players to go out and deliver," he said.

Chargers hope improvements on defense make them contenders

By Joe Reedy The Associated Press August 23, 2022

COSTA MESA, Calif. (AP) — Justin Herbert has the most passing yards, completions and touchdowns through his first two years than any quarterback in NFL history.

Yet, for all that Herbert has done, it hasn't resulted in the Los Angeles Chargers getting to the postseason.

After an aggressive offseason, the Chargers are not only looked at as a playoff team but as a Super Bowl contender. Los Angeles not only returns most of its offense, but has significantly upgraded its defense as it looks to get back to the postseason for the first time since 2018.

"I'm really excited for this team. I think we are miles ahead of where we were at this point last year," said Herbert, who threw for a franchise-record 5,014 yards and had nine 300-yard passing games last season.

"Having been in the same offense, same defense, we've added a couple of guys on defense that will make a huge impact. It's been fun to go up against those guys because they made us better."

The Chargers were on track for a playoff spot last season before losing three of their last four, including a 35-32 overtime defeat at Las Vegas, to finish 9-8 in Brandon Staley's first season as coach.

While the offense played at a high level, the defense struggled. The Chargers were ranked 23rd in total defense and near the bottom of the league in stopping the run, third down conversion, and fourth-quarter points allowed.

Linebacker Khalil Mack and cornerback J.C. Jackson are the most significant additions on defense. Mack, acquired in a trade from Chicago, will team up with Joey Bosa to form one of the league's premier pass-rushing duos, while Jackson has an NFL-high 25 interceptions over the past four seasons with New England.

However Jackson underwent ankle surgery Tuesday, putting his availability for the first two games of the season in doubt. Jackson will miss two to four weeks, the team said in a statement.

"You have to be a complete defense, a team at all three levels that play together. You have to play with toughness, discipline, and physicality," Staley said. "The best defenses I've been a part of have those elements. I know that we're in a lot better spot."

DEFENSIVE MAKEOVER

Including Mack and Jackson, the defense will have at least six new starters. Sebastian Joseph-Day and Austin Johnson are on the defensive line with Kyle Van Noy at inside linebacker and nickel cornerback Bryce Callahan.

"The types of players out there, and the types of fundamentals, most importantly, are more what we're used to seeing and expect to see. It's not just the interior players that you guys know about. It's everybody that's improving," he said.

FAMILIARITY FACTOR

Herbert is in the same offense for the first time in his three-year NFL career, which has allowed him to hone in on improvements to his footwork and his snap cadence in trying to draw defenses offside.

Teammates have also noticed Herbert become more comfortable as a team leader.

"He's just a lot looser than usual. He's just a lot more comfortable. When you come in year one, kind of shy, don't want to talk a lot," wide receiver Mike Williams said. "But now, he's taken control and been himself."

HIGHLY SKILLED

Williams had a breakthrough season last year with 76 receptions for 1,146 yards and nine touchdowns, which he parlayed into a three-year, \$60 million contract extension.

Keenan Allen has five straight seasons with at least 95 receptions, the second-longest streak in NFL history. Austin Ekeler scored 20 touchdowns last year (12 rushing, eight receiving) and was third among running backs with 1,558 scrimmage yards.

FOURTH AND STALEY

Last season, the Chargers were the 18th team since 1991 to go for it on fourth down at least 30 times. They were 22 of 34, and their 64.7% success rate was the highest in that group.

Staley took plenty of criticism for fourth down calls that went awry late in the season against the Chiefs and Raiders, but he isn't about to change his mindset this year.

"All of those decisions are about feel. There's the math that's also a part of it, but it's more mindset than math, I can assure you that," he said. "It's the way that we want to play as a team."

THE SCHEDULE

The Chargers start with two major division tests.

They open at home against the Raiders on Sept. 11 before traveling to Kansas City four nights later to take on the Chiefs. Los Angeles' next six games are against teams with losing records last season before a Nov. 13 contest at San Francisco starts a brutal stretch that includes hosting Kansas City (Nov. 20) and road games at Las Vegas and Arizona.

The Chargers will be the home team on Jan. 1 against the defending Super Bowl champion Rams in the Battle of Los Angeles.

Chargers Participating in 'NFL Diversity in Sports Medicine Pipeline Initiative'

By Hayley Elwood Chargers.com May 24, 2022

On Tuesday, the NFL, NFL Physicians Society (NFLPS), and Professional Football Athletic Trainers Society (PFATS) announced the NFL Diversity in Sports Medicine Pipeline Initiative, a program slated to give med students from four HBCU medical schools an opportunity to experience working in sports medicine with medical staffs of NFL teams.

The Los Angeles Chargers are one of eight NFL teams that will host 16 students for one-month rotations in September and October of this year. The NFL will expand the program to all 32 teams in 2023.

"It's monumental," Chargers head athletic trainer Damon Mitchell said. "This is something that will allow Black and Brown medical students the opportunity to see what it's like to be a sports medicine doctor within this setting. I just can't wait to get started to show these students what we do, hopefully they like what we do, and hopefully it's something they'd want to do."

2022 marks Mitchell's 24th season with the Chargers and sixth as the team's head athletic trainer. The significance of being part of this initiative is personal to Mitchell himself as he attended two HBCUs, Bethune-Cookman University and Morgan State, and cites his experiences there as the key to where he is today. He holds a degree from Morgan State in health education with an emphasis in athletic training.

"For Black and Brown students, [Bethune-Cookman University] said they're gonna give you a shot and make sure you have everything available to you to be a successful college student," he said. "I'm very thankful for that and very appreciative of that because that's what allowed me to get to where I am today. I transferred from Bethune and went to Morgan State and the rest is history. I met James Collins [Chargers director of football/medical services] there. I met Darryl Conway [Senior Associate Athletic Director, Chief Health & Welfare Officer, & Chief Infection Officer for University of Michigan Athletics], another mentor of mine who allowed me to get into this setting."

Per the NFL, this initiative will provide students with specific hands-on experience at the club level. At the Chargers, Mitchell and Hoag are putting the curriculum together to have the students work with the athletic training staff and team doctors, watch practice, and see how the doctors and athletic trainers work and communicate with the players and coaches. All of this will culminate with the students attending games and seeing how the work during the week comes together on gameday.

As someone whose brother decided to become an orthopedic surgeon after an opportunity to work in a sports medicine setting like these students altered his career path, and got his own foot in the door to the NFL with an internship with the Philadelphia Eagles, Mitchell believes this program will help "open doors" for these students in an otherwise very "competitive" environment such as sports medicine.

"Students may think, 'I don't have the resources to get in, I don't know folks to help me get in, so I'm gonna look elsewhere," he said. "When I did an internship with the Eagles, I thought of it as something to do. But when I met Darryl Conway, he said he knew folks in the NFL, and that's how I met James and James brought me along [to the Chargers] and showed me there's other avenues of athletic training you can do, one being the professional side.

"When these students come in, I want to show them that there are other things available to you, but maybe these doors have to open up. And these other seven clubs besides us will open up some doors to these students. We need more diversity within this small population because it helps us become better medical professionals."

FMIA: Chargers Anime

By Peter King NBC Sports May 16, 2022

So the Chargers' 14-member video/social/wiseass team put together a work of art in what has become a highly competitive business for reasons totally beyond me—social videos trumpeting the release of a team's schedule.

Of all the weird things NFL teams could trumpet, how the 17 games of a team's slate are ordered might be the most preposterous one. But, such is life in the NFL, where non-events two weeks after the draft and 11 weeks before the start of training camps become primetime television shows, and teams spend tens of thousands on in-house videos (and video teams) to create fun memes and social content. I guess it's a cool thing to have some fun in the No Fun League, and these videos, mostly, are a lot of fun.

This year, lots of teams used imaginative plotlines to promote their schedules—Russell Wilson as team intern in Denver; Eli Manning being his self-deprecating self with the Giants; Stephen A. Smith trolling and getting trolled by the Cowboys. But the best was the 2-minute, 7-second anime (the Japanese style of animation meant to appeal to adults probably more than children) done by the Chargers that was so full of subtle digs that it's stunning they crammed all the action into 127 seconds:

The goal: to reach a sub-culture outside of football, to drive conversation and connect with an audience the Chargers wouldn't normally relate, in hopes that the franchise would entertain Chargers fans and new fans.

Anime fans are very internet-savvy people between maybe 10 and 35, and one of the biggest is a Chargers feature producer and editor, Andrew Cordova.

He drew all the images, and he and the staff came up with all the fun subtleties in five weeks of meetings prior to the schedule release. In the video, there are 11 seven-second one-act plays (basically) and three very short two-act plays—with single bits on the teams the Chargers play once, and two references apiece to the three other AFC West teams.

The little digs are endless.

- Think of the images that got Urban Meyer in big trouble on the first day of a long weekend in Columbus last year, when Meyer was in a Columbus bar and had a couple of compromising photos taken. In the Chargers' anime, there's a snappily dressed figure at the bar in the approximate position Meyer was ... and instead of Meyer's face, there's a Jaguar head atop Meyer's body—with the Jaguar looking exceedingly forlorn. Perfect.
- Chargers versus Colts—there's a "Quarterback Carousel" at the circus, and the man running it is cartoonish Pat McAfee with his "For The Brand" tank top. (That's a slogan of his.)

- Chargers versus Seahawks—there's a graveyard poking fun at the decline of the Seahawks, with catchy inscribed gravestones of Seattle-based things: "LEGION OF BOOM, 2011-2018," "2001 SEATTLE MARINERS," "MINA KIMES FOOTBALL HOPES AND DREAMS" (Kimes likes the 'Hawks), "SUPER BOWL 49 GOAL LINE RUN PLAYS."
- Chargers versus Raiders—There's a treasure chest with old Raider junk, with a Chucky doll and a label of "AB's discarded helmets."
- Chargers versus Atlanta—A falcon flies into one of those omnipresent-in-the-south yellow-and-black Waffle House signs, advertising 28 percent off 3 waffles or more. (I have no hope for you if that image flies over your head.) The Falcon flies into the "W" on the sign, and it goes dark, and so of course you're left with AFFLE HOUSE. Arthur Blank has to be getting tired of all the jokes made at his team's expense, but this is a great one.
- Weirdly, apropos of nothing, is a drop-in of a dueling scene of cartoony Ian Rapoport and Adam Schefter furiously texting or tweeting on their phones.

Okay, I've got the McAfee, Kimes, Rapoport and Schefter meaning. The Chargers have worked with all four of those media people and know them. In a nod to pop culture and social-media mania, it wouldn't be a bad thing if those four people, some or all, would re-tweet the anime to their combined 16.1 million followers on Twitter, or talk about the video on TV. McAfee did, on his popular show, Friday, and Kimes spent a minute blasting it on "NFL Live" Friday.

Of all the images, the forlorn, slump-shouldered Jaguar was the most perfect. But the overall imagination—beginning with Cordova, the big anime fan on the Chargers' staff, was simply superb.

The best single moment of all the other videos? Easy. Josh Allen riding what appears to be a toy sheepdog, entering a room with various Bills players doing normal tasks, holding hands with a Buffalo wings-chomping tight end Dawson Knox and saying: "What does this all mean? Let me break it down for you. Absolutely nothing. Here's our schedule. Go Bills."

Thank you.

But hey ... it's a rare time in the NFL when fun can be poked. So have at it.

Chargers' savage 2022 schedule release video takes shot at dancing Urban Meyer

By Jeremy Layton New York Post May 13, 2022

The Los Angeles Chargers have officially raised the bar for schedule release videos – and took some impeccable shots at other teams in the process.

The team revealed their entire 2022 schedule in a hilarious anime send-up, going through all 17 matchups and animating each of their opponents – with varying levels of savagery.

After a pirate ship animation for the Week 1 Raiders matchup and dueling mechas of Patrick Mahomes and Justin Herbert for Week 2 against the Chiefs, the video tackled the Jaguars – the Week 3 opponent – and mocked Urban Meyer in an incredible four seconds. The video showed a jaguar wearing the outfit the former Jaguars head coach wore in the infamous video of a young woman grinding on his lap from 2021, looking sad and alone at a bar.

The incident was the most embarrassing one from Meyer's tenure in Jacksonville, though it was not the one that got him fired less than a full season in (a report that he physically kicked exJaguars kicker Josh Lambo was). The Chargers' social media team, however, had no problem wading into the controversy.

Nor did they have a problem mocking the Browns and Deshaun Watson. Los Angeles plays Cleveland in Week 5, and in the video, the music stops and a graphic appears that says: "Redacted on advice of our lawyers."

It refers to the Browns trading for Watson and signing him to a \$230 million extension, despite 22 women accusing him of sexual misconduct. The trade was executed after Watson was cleared of criminal charges, though he still faces numerous civil suits over the allegations.

While the Chargers weren't too mean to the Chiefs, they jabbed fellow division rival Broncos by animating Mile High Stadium burning down after Russell Wilson wears a "Let Russ Cook" headband. They also took a shot at Antonio Brown's brief tenure with the Raiders, showing a dumpster that said "AB's discarded helmets."

For the Cardinals matchup, they mocked Kyler Murray deleting all of his social media posts. For the Seahawks, a gravestone for the "Legion of Boom" defense. For the Colts, a literal "quarterback carousel" that showed the QBs the team has gone through in recent years: Matt Ryan, Carson Wentz, Jacoby Brissett and former Chargers QB Philip Rivers.

All in all, it was a brilliant two minutes that put every other team's schedule release video to shame.

Los Angeles Chargers' draft not flashy, but necessary after splashy offseason start

By Lindsay Thiry ESPN.com May 2, 2022

COSTA MESA, Calif. -- The Los Angeles Chargers commanded attention at the outset of the offseason.

They acquired All-Pro outside linebacker Khalil Mack from the Chicago Bears in exchange for a second-round pick this year and a 2023 sixth-round pick. Then the Bolts signed Pro Bowl cornerback J.C. Jackson to a whopping five-year, \$82.5 million contract in free agency.

But a star-studded streak of activity came to a halt on the opening night of the NFL draft when the Chargers used their first-round pick, No. 17 overall, to select a guard.

"Guards are people too, right?" Tom Telesco asked, grinning, in a rhetorical question following the opening round of his 10th NFL draft as Chargers general manager.

After making the high-profile initial offseason moves to improve a defense that ranked No. 29 in the NFL last season and allowed an average of 27 points per game, the Chargers selected Boston College guard Zion Johnson with their first pick in the draft, prioritizing protection for third-year quarterback Justin Herbert and a need to keep their offense moving.

"I know it's not the sexiest pick in the world, but he's tough, he's durable, he's smart," Telesco said about Johnson, who is anticipated to step in immediately at right guard. "We have some excellent skill players, both at receiver, tight end, also at running back and with Justin Herbert.

"Obviously, these guys cannot do their jobs without a rock-solid offensive line. As much as this pick is to protect our quarterback, which is a big part of it, this is also to facilitate everybody else. It's pass protection, it's run game."

It's not just that the Chargers' first pick wasn't that exciting, their entire draft didn't warrant headlines. And it also didn't yield the exact results for which the general manager hoped.

"It never goes perfect, because you can't control everything," Telesco said. "But it was a good weekend of work."

However, in a season with playoff expectations after a near-miss in 2021 extended a three-year postseason drought, the Bolts were able to quietly address several areas of need, including the offensive and defensive lines, running back and the secondary.

"From the last game that we played 'til now, we're certainly a much different-looking football team," said Brandon Staley, whose first season as coach resulted in a 9-8 record and third-place AFC West finish. "There's a lot of time between now and when we play, so we're always going to be trying to find that winning edge, but I really like the team we have in front of us now."

The Bolts selected eight players after entering the three-day event with 10 total picks. Two of their picks, both seventh-round selections, ended up with the Bears, as the Chargers traded them to re-acquire the 2023 sixth-round pick they sent to Chicago as part of the Mack trade.

The Chargers selected guard Jamaree Salyer in the sixth round to join Johnson on the offensive line. The Georgia product has experience playing all five positions on the line, and although he said some teams projected him as a right tackle, the Chargers have penciled him in as an interior player.

"He has a great makeup, great attitude to come in and try and win a job," Telesco said about the NCAA national champion.

The Bolts used a fourth-round pick on Texas A&M running back Isaiah Spiller, whose rushing and pass-catching abilities are expected to complement Austin Ekeler. Staley said safety Derwin James Jr. vouched for Spiller "in a big way" as another former player of coach Jimbo Fisher, who coached James at Florida State and Spiller at A&M.

"[James] was saying, 'You know that if you can play all three downs for Jimbo that you're a legit guy," Staley explained. "He has really good instincts."

Spiller led the SEC in rushing yards since 2019, which includes a conference-best 1,844 rushing yards after contact in that span.

The Chargers also added Purdue fullback Zander Horvath in the seventh round.

Defensively, the Bolts built depth in their secondary by selecting Baylor safety JT Woods in the third round.

"He's a safety with a lot of cover ability, with his length and his speed," Telesco said. "He shows a little bit of corner movement, so we kind of see him as a defensive back."

They also picked Wake Forest cornerback Ja'Sir Taylor and Mississippi cornerback Deane Leonard in the sixth and seventh rounds, respectively.

The Chargers also drafted UCLA defensive tackle Otito Ogbonnia in the fifth round to join a defensive front that already has undergone a significant makeover with the addition of defensive tackles Sebastian Joseph-Day and Austin Johnson in free agency. Like Ogbonnia, Joseph-Day doesn't have to travel far, as he was with the Super Bowl champion Los Angeles Rams last season.

"We look at lot closer to what I expect to look like," Staley said about the interior of the defensive line. "We're not there yet, but we're a lot closer."

Some questions remain as the Chargers continue the offseason program and look ahead to training camp.

Despite adding two offensive linemen, there remains no clear starter at right tackle. Storm Norton and Trey Pipkins III will again be among candidates to fill the spot.

And depth continues to be a concern on the edge behind Mack, Joey Bosa and second-year man Chris Rumph II.

"To kind of fill out the depth of that position, we're going to have to look elsewhere," Staley said. "Whether it's the undrafted free agency right now or veteran free agency or before the first game - sometime during training camp -- that'll probably happen at one of those three junctures."

As Staley prepared to exit his post-draft news conference, he provided a reminder the work is ongoing.

"Today is an ending, tomorrow is a beginning," he said.

Sometimes it's flashy. Sometimes, as seen during a three-day draft stretch, it's less than glamorous.

But if all goes as planned, each phase will play its part in making the Chargers relevant again come late January.

Chargers aim for more draft hits with the help of Snoop Dogg

By Gilberto Manzano Orange County Register April 27, 2022

Chargers general manager Tom Telesco had a slight hesitation before embracing the benefits of having a Snoop Dogg concert near the team's draft war room.

"Snoop is a coach, so we may have to lean on him a little bit and see who he likes in the first round," Telesco jokingly said.

It will be a unique setting for Telesco's 10th draft as general manager of the Chargers. For Thursday's opening round, the Chargers will operate from their locker room at SoFi Stadium while Snoop Dogg and Colombian artist Esther Anaya entertain fans on the field for DraftFest.

Chargers star players Justin Herbert, Keenan Allen and Derwin James are scheduled to greet fans on the performance stage before learning who Telesco drafted from the nearby war room.

Telesco didn't mind moving his draft operations for a day – the Chargers found their franchise quarterback in Herbert in the 2020 draft when COVID-19 forced every team to pick from home. Also, the Chargers are slated to pick 17th on Thursday, the same pick they had in 2018 when they landed James.

Throw in the lucky surfboard from the "pandemic draft" and the Chargers might turn the odds in their favor for the three-day draft in Las Vegas.

"If we hadn't had the pandemic draft, it would be really, really strange," Telesco said. "I would have been, probably, fighting back a little bit on it. ... If I can draft from my dining room table, I can draft from anywhere."

The Chargers didn't have to fight with the Rams to use SoFi Stadium on opening night of the draft as the Rams don't pick until the third round Friday. The Rams haven't made a first-round pick since selecting Jared Goff first overall in 2016. They have shipped their top picks in trades for Goff, Brandin Cooks, Jalen Ramsey and Matthew Stafford.

The Rams' aggressive approach took time but paid off with a Super Bowl victory more than two months ago and now a handful of teams have followed Rams general manager Les Snead's "Eff them picks" mantra.

The Chargers' AFC West rivals Raiders and Broncos don't have first-round picks after acquiring wide receiver Davante Adams and quarterback Russell Wilson, respectively. The Chiefs, the six-time AFC West champions, have two first-round picks after trading speedy wide receiver Tyreek Hill to Miami. Eight teams will enter Thursday's draft without a first-round pick, including the Chicago Bears, Indianapolis Colts, Cleveland Browns and San Francisco 49ers.

"I haven't changed, no," Telesco said after being asked if the notable trades have made him change his draft approach. "I think what people forget about the Rams – I mean, everyone is focused on those first-round picks – but they've drafted and developed players really well, middle and late (rounds). It kind of gets glossed over. I guess it's not as sexy, but they've done a great job with that, both Les and (Rams coach) Sean (McVay)."

Telesco has selected at least one first-round draft pick in his prior nine drafts with the Chargers and most of those picks have been successful. Left tackle Rashawn Slater (2021), Herbert (2020), James (2018), wide receiver Mike Williams (2017) and edge rusher Joey Bosa (2016) are cornerstone pieces for the organization, and even running back Melvin Gordon (2015) and cornerback Jason Verrett (2014) had success before moving on to different teams.

Kenneth Murray (2020) and Jerry Tillery (2019) so far haven't lived up to expectations. Ironically, Telesco's first draft in 2013 had arguably his worst first-round selection with offensive tackle D.J. Fluker, who went 11th overall, and his best middle-round pick in Allen, who was taken in the third round and is now a five-time Pro Bowler.

But, unlike the Rams, Telesco hasn't found enough gems in the middle to late rounds, which could be one reason why the Chargers have only two playoff wins in his tenure. Only one player remains from Telesco's drafts in 2018 (James), 2017 (Williams), 2016 (Bosa) and 2013 (Allen) and none from 2014 and 2015.

Telesco is also on his third head coach — Brandon Staley was preceded by Anthony Lynn (2017-2020) and Mike McCoy (2013-2016).

Most GMs wouldn't see a 10th season with the same team without at least winning one division title, something Telesco hasn't done, but not many GMs can say they have drafted six Pro Bowlers from their first-round selections, including a franchise quarterback.

With the 17th pick, the Chargers could start their draft by selecting defensive tackle Jordan Davis to repair their run defense, or cornerback Trent McDuffie to defend the star quarterbacks of the AFC West, or wide receiver Chris Olave to stretch the field for Herbert, or offensive tackle Trevor Penning to block for Herbert.

But the Chargers also need a running back to complement Austin Ekeler, another pass rusher to assist Bosa and Mack, depth at linebacker and players who can contribute on special teams, an area that has hampered the organization for the past decade. The Chargers have 10 total picks, with two in the sixth round and four in the seventh round, to address these needs.

"In my career, I can't remember ever having this many picks in the sixth and seventh rounds," Telesco said. "I have no idea how it's going to roll. When you get down toward that seventh round, the way we do our board, there's not a lot of players left down there. We'll kind of see how it shakes out. It's going to be kind of fun, I guess, to have that many picks in the seventh, but we'll see. It wouldn't be a straight focus on just special teams. We'll kind of see where it goes."

Telesco said it's possible that the team could look to trade down in the first round to regain the second-round pick they sent to the Chicago Bears for Khalil Mack, but that might put them in the back of the line for the opening round. Telesco has never traded down in the first round, but he's also never traded a second-round pick for a veteran player before acquiring Mack.

A few more quality pieces in this year's draft could be what the Chargers need to finally win their first division title since 2009.

"Yeah, I don't really grade drafts," Telesco said. "I'll leave that up to you."

Getting to know the 5 additions to Brandon Staley's Chargers coaching staff

By Daniel Popper The Athletic February 24, 2022

Brandon Staley has added five new coaches to his Chargers staff this offseason.

Let's meet them.

Special-teams coordinator Ryan Ficken

The Chargers hired Ficken on Feb. 3 to replace former special-teams coordinator Derius Swinton, who the team fired five days after the end of the regular season.

Swinton achieved commendable on-field results despite working with a very young and inexperienced group of special-teams players. The Chargers found some stability in that phase after they added kicker Dustin Hopkins and returner Andre Roberts during the bye in Week 7. Swinton deserves credit for successfully integrating those two veterans into his unit and also for getting improvement out of his young coverage players and return blockers over the course of the season. The Chargers ranked 21st in special-teams EPA from Week 10 on, according to TruMedia. And they finished 18th in weighted special-teams DVOA, Football Outsiders' efficiency metric that puts more emphasis on recent games. Swinton was given a pretty barren cupboard when he arrived in the winter of 2021, and he helped turn the Chargers special teams into a functional unit by the end of the season.

But as general manager Tom Telesco said at his end-of-season news conference, Swinton was not a "perfect fit." My read on the situation is that Swinton's coaching style and personality did not marry with Staley's vision. And so Staley went and found that "perfect fit" in Ficken.

Ficken, 42, had spent his entire NFL coaching career with the Vikings, serving various roles with the organization over 15 seasons under three different head coaches. Ficken, who was a walk-on receiver in college at Arizona State, was hired by Brad Childress in 2007 as the Vikings' assistant running backs coach. In 2009, he shifted to assistant wide receivers coach for the final two seasons of Childress' tenure as head coach

Ficken stayed in that same role when Leslie Frazier was promoted to head coach in 2011 to replace Childress. In 2013, Frazier's final season with the Vikings, Ficken made the transition to assistant special-teams coach. He stayed on in the same role when Mike Zimmer replaced Frazier in 2014. Ficken served as assistant special-teams coach for Zimmer from 2014 to 2020 before being promoted to special-teams coordinator last season. When Zimmer was fired in January, Ficken became available.

It is impressive that Ficken remained with one organization for that long. The NFL is a difficult business, and coaches tend to bounce around quite a bit. That longevity would seem to point to both his capability as a coach and an ability to fit in and mesh with different personalities.

"The coaches there, when there was turnover, they believed in me and thought I could add value to the organization," Ficken said Thursday.

In 2013, the Vikings and then-special-teams coordinator Mike Priefer were looking for an assistant special-teams coach after former assistant Chris White left to take a college job at lowa. Ficken said Priefer had seen him working with special teams during his time as the assistant receivers coach and decided to offer him the role. Priefer is now the Browns' special-teams coordinator.

"He brought me over to the dark side," Ficken said, "and I haven't looked back since."

Ficken and Staley are close friends with Eagles defensive coordinator Jonathan Gannon. Staley and Gannon grew up together in Ohio. Ficken and Gannon coached together with the Vikings from 2014 to 2017. Gannon was Minnesota's assistant defensive backs coach. That was the primary connection. Ficken also coached Cordarrelle Patterson for four seasons in Minnesota. Staley coached Patterson for two seasons at Hutchinson Community College in Kansas. Staley was the assistant head coach and defensive coordinator at Hutchinson from 2010 to 2011. Patterson is slated to become a free agent in March.

Ficken led a notable turnaround in his only season as Vikings special-teams coordinator. The Vikings ranked 31st in special-teams DVOA in 2020 and 13th last season.

On his philosophy, Ficken said, "Keep it simple. That's my biggest thing. I want to make sure I keep it simple so I can go ahead and allow those guys' God-given abilities to take over."

Ficken's first coaching job was at UCLA, where he served as a graduate assistant from 2004 to 2006. He said he first moved to Newport Beach after college when he was still looking for a job, a short drive from the Chargers' current facility in Costa Mesa. He then moved to Hermosa Beach before eventually settling in Culver City. So this is very much a full-circle opportunity for Ficken, who is in the process of moving his wife and three children to Southern California.

"It's exciting," Ficken said. "Looking forward to the challenge."

Special-teams assistant Chris Gould

The Chargers announced the hiring of Gould as Ficken's special-teams assistant this week. He is replacing former special-teams assistant Mayur Chaudhari, who was fired along with Swinton in January.

Gould, 36, is the younger brother of 49ers kicker Robbie Gould. He spent the past seven seasons with the Broncos — the first two as a coaching assistant and then the past five as an assistant special-teams coach. Gould and Staley coached together for one season with the Broncos in 2019 on Vic Fangio's staff.

Gould was a punter and kicker in college at the University of Virginia. He went on to kick for three seasons in the Arena Football League — two years with the Chicago Rush and one with the Arizona Rattlers. He was then hired as a special-teams quality control coach for Syracuse in 2012. He spent three seasons there before joining the Broncos.

Gould brings specialist expertise to the staff at a time of transition for the Chargers' specialist group. Hopkins and long snapper Matt Overton are both set to become unrestricted free agents. So is Roberts. And punter Ty Long is a pending restricted free agent.

"He's a phenomenal coach," Ficken said of Gould. "He's got a great background with some of these specialists."

Ficken said he was involved in Gould's hiring process. He also said Gould's responsibilities will stretch beyond just specialists.

"He might have a niche in that because he was a kicker," Ficken said. "But he's a well-rounded coach."

Offensive line coach Brendan Nugent

The Chargers offense had an outstanding season in 2021. They finished fourth in both offensive EPA/play and Football Outsiders' offensive DVOA. That efficiency and productivity, rather predictably, led to some brain drain from the offensive staff. Coordinator Joe Lombardi interviewed for the Texans' head-coaching vacancy. Wide receivers coach Chris Beatty reportedly interviewed for the Vikings' offensive coordinator job. Tight ends coach Kevin Koger reportedly interviewed for the Packers' OC job.

Only one coach was poached, though, and that was offensive line coach and run game coordinator Frank Smith, who was hired as the offensive coordinator on Mike McDaniel's Dolphins staff. Smith did a tremendous job with the Chargers' offensive line this past season. He got an influx of talent between Corey Linsley, Matt Feiler and Rashawn Slater. But he navigated some significant injuries to Oday Aboushi and Bryan Bulaga and had that group, on aggregate, playing well, particularly in pass protection. Slater had an All-Pro season as a rookie. The Chargers allowed the fourth-lowest pressure rate in the league in 2021, according to TruMedia.

Nugent, 39, will replace Smith. Nugent spent the past seven seasons with the Saints. He was the assistant offensive line coach from 2017 to 2019, then was promoted to run game coordinator and assistant offensive line coach in 2020. He served as the Saints' offensive line coach last season.

Lombardi worked with Nugent on Sean Payton's Saints staff for five seasons. Lombardi was the Saints' quarterbacks coach from 2016 to 2020. Nugent should be very familiar with Lombardi's scheme, so this hire makes a lot of sense. Payton, of course, retired this offseason.

Pass game specialist Tom Arth

Arth and Staley go way back. They first crossed paths in 2013 when Arth was the head coach at Division III John Carroll and Staley was the defensive coordinator and secondary coach. Staley left for a season in 2014 to coach at James Madison before returning to Arth's John Carroll staff for two more seasons as DC from 2015 to 2016.

In 2017, Arth, 40, left John Carroll to become the head coach at Chattanooga, which plays in the FCS. He spent two seasons in that role before rising to the FBS and taking the head coaching job at Akron, where he coached for the last three seasons. Meanwhile, Staley left for the NFL in 2017 to join up with Fangio in Chicago.

Arth was fired from Akron in early November after compiling a 3-24 record — though it's worth mentioning that the university was dealing with COVID-19-related financial issues during his tenure.

Amid these issues, Staley had reportedly targeted Arth for his initial staff last offseason. Now that Arth was a free agent, he made the move to Southern California.

Offensive assistant Mike Hiestand

Hiestand spent the last three seasons working on Fangio's defensive staff with the Broncos. He was a defensive quality control coach and assistant to the head coach in 2019 and 2020 and was the assistant defensive line coach and assistant to the head coach in 2021. Hiestand and Staley were on the same Fangio staff in 2019.

The Chargers announced Hiestand as an offensive assistant, which is interesting considering his playing and coaching history is all on the defensive side. Hiestand was a linebacker in college at Illinois State. He was a defensive grad assistant at Florida International in 2013 and at Notre Dame from 2014 to 2015. He then served as defensive coordinator at Ave Maria University — an NAIA school — from 2016 to 2018 before joining the Broncos.

Hiestand specialized in defensive line last season, and that position group was obviously a weakness for the Chargers in 2021. Giff Smith remains the defensive line coach, but he was a holdover from Anthony Lynn's staff under defensive coordinator Gus Bradley. Staley had issues translating his run defense scheme to the players early last season and he and defensive coordinator Renaldo Hill basically overhauled that entire phase of the defense during the bye. That led to some improvement over the second half of the season. Perhaps Hiestand will bring added fluency in the scheme after coaching with Fangio for the past three seasons.

We will find out more about Hiestand's specific role when we talk to Staley next week at the combine in Indianapolis.

Chargers-Chiefs will be first Thursday night game on Amazon

By Joe Reedy Associated Press April 28, 2022

Los Angeles Chargers quarterback Justin Herbert will visit Patrick Mahomes and the Kansas City Chiefs on Sept. 15 in the first game on Amazon Prime Video's "Thursday Night Football" package.

The Week 2 matchup between AFC West rivals was announced on Thursday during the first round of the NFL draft.

Amazon will pay \$1 billion a season to carry the games for 11 years. Prime Video will carry 15 regular-season and one preseason game. They will be available on stations in the participating teams' markets, which is the same practice when they are on ESPN and NFL Network.

NBC has the opening game of the season and also Thanksgiving night. The final week of the regular season has two games on Saturday and the remaining 14 on Sunday.

Al Michaels and Kirk Herbstreit will be the announcing team for the "Thursday Night Football" games. Michaels moves to Prime from NBC while Herbstreit will pull double duty. He will do NFL games for Prime and remain ESPN's lead college football analyst.

The league announced last week that the complete schedule will be released on May 12. However, international games will be revealed on May 4 with other notable matchups being announced the week of May 9.

This will be the fourth time in five seasons that the AFC West rivals have had one of their games in prime time. They met last year on Thursday night in Week 15 when Kansas City won 34-28 in overtime. They also had a Thursday night game in 2018 and a Monday night matchup in 2019 in Mexico City.

The Chiefs and Chargers have split their regularseason matchups the past two seasons. Last season, Kansas City (13-6) made its fourth straight trip to the AFC Championship game before losing to Cincinnati in overtime. Los Angeles was 9-8, but missed the postseason for the third straight year after dropping three of its final four games, including the regular-season finale to the Las Vegas Raiders in overtime.

There could be other AFC West matchups in prime time when the complete schedule is announced. The division is loaded with star power at quarterback with Mahomes, Herbert, Las Vegas' Derek Carr and Russell Wilson's arrival in Denver.

BRANDON STALEY

FMIA: Brandon Staley Isn't Changing Who He Is Despite '21 Finish

By Peter King NBC Sports August 29, 2022

SAN JUAN CAPISTRANO, Calif.—It's 5:39 a.m. in Orange County, and Chargers coach Brandon Staley is in a rush to get to work 25 minutes away. But he can't rush his drive too much through the thick fog enveloping the area around his home, not far from the Pacific Ocean.

"In the morning, you can get this fog, which is kind of cool," said Staley, an Ohio kid exposed to California life for the first time in 2020. He speaks of it not in annoyance for adding five minutes to his commute — but rather in a Hey, look at this awesome rolling fog tone.

"My wife is from Chicago. I'm from Cleveland. I don't know what our picture of California was, but coming to southern California we couldn't believe how much it feels like home."

Staley, 39, has a natural eagerness to him, which the football world should see a lot of this year. The Chargers were doomed by a leaky defense last year — the dramatic postseason-elimination loss to the Raiders has left a scar — and the offseason has brought in credible reinforcements: cornerback J.C. Jackson, pass rusher Khalil Mack, run-stoppers Sebastian Joseph-Day and Austin Johnson, guard Zion With mature-beyond-his-years Johnson. quarterback Justin Herbert piloting a top-five NFL offense, the pieces are in place for a young team to make a 2022 run, even in the stacked AFC West.

Staley's not just a coach, though. He's become a lightning rod for progressive football. The Chargers led the NFL in fourth-down conversions last year with 22, and they were fourth in efficiency, making a first down on 65 percent of their fourth-down tries. But it's the one they didn't convert — fourth-and-one from their own 18- in the third quarter of that final game in Las Vegas, leading to a Raider field goal in a three-point loss — that prompted a torrent of criticism.

The young coach is wounded but unbowed. The analytics community, quietly, loves Staley. "He's our Trojan horse," said one team research analyst in the growing community of numberscrunchers throughout the league. Meaning: Staley's taking the heat from many who think it's insane to go for it on fourth-and-one deep in your own territory in a tight game, but four models say (narrowly) it was the right thing to do. Another analyst told me, "Everyone screamed about fourth-and-one from the 18-, but no one mentions the Chargers were six of seven on fourth down in their biggest game of the year, and they lost because they were awful against the run."

The Lead: Staley

Raiders 35, Chargers 32, Week 18, game 272, Sunday night. America watching.

"That was the ... that's the toughest loss that I've ever been a part of as a competitor for sure," Staley said, merging onto I-5, fog dissipating. "Then to watch the playoffs unfold how they did, you know, to see the AFC Championship Game and then the Super Bowl, that was a tough month for me. As tough a month as I've had.

"But I think it was a good month for me because I got a lot of work done in that month. I really took a hard look at myself number one, our team, our organization, how we did things, make those after-action reports in all phases. I got a lot of work done. As hard as it was, I think it set the stage for the type of offseason that we've had but it was as tough as it gets."

"Ryan Tannehill told me he got professional help," I said. "Not suggesting you did or you needed it, but can football send you into, even temporarily, a really depressed state?"

"When things matter to you so much, like I'm sure they do for Ryan...I think the finality of the NFL and sometimes how you lose, you can't help but be affected, because of how much it means, how much you care. But that's part of competition. I think when you compete, especially in the NFL, you're gonna sign up for losses like Ryan had, like we had. There's gonna be these really tough moments. That's what gets you back going again, though, knowing that you get an opportunity to prove yourself again. You have to show that resilience and I think that's what it's about for me. You learn a lot from everything and then you gotta bounce back and you gotta come back better. That's what I spent my time learning this offseason."

One thing that sticks with me about that game — and that spurred GM Tom Telesco to over-scout run defenders last winter — was the very end, the last two plays of the 2022 NFL regular season. The Raiders had second-and-11 from the LA 46 with 80 seconds left. Tie game. If it ended in a tie, both teams would have made the playoffs. Next two snaps: Josh Jacobs for seven, Jacobs for 10. Daniel Carlson's 47-yard field goal won it.

"My regret," Staley said, "is that in what should've been able to get us out of there with a tie. They ended up splitting us on a 10-yard run and that's what I've been thinking about — our execution on that last play. That's the tough side of things, having to live with that. I didn't do a good enough job. That's the tough side of things. That's what gotten me moving this whole offseason."

Staley was hired after coaching the league's toprated defense with the Rams in 2020. The Chargers were 23rd in team defense last year, allowing more points than Jacksonville and Houston. That led to the offseason urgency to fix the defense. In Staley's first year as an NFL assistant, 2017, he coached the Bears' outside linebackers and got to know Mack well. Now he's gambling that Mack, at 31 and coming off foot surgery, can be the Mack of five years ago. It's a big gamble.

"I felt like we were missing...that presence up front," Staley said. "I think Derwin James is as good of a leader as there is in pro football. I think Joey Bosa is one of the top defensive players in pro football. But I think to establish a culture and the type of mindset, you gotta bring in players who can live that. I think there's no better example of that than Khalil. I saw it happen in Chicago. He's a fierce competitor."

Fourth-and-one. Regrets?

Of course you regret something when it doesn't work. That's human nature. But in the six or seven minutes we discussed it, these were the five words that meant the most: "The mindset, I don't regret."

I don't see Staley changing. And he shouldn't.

"I think as a coach any time something doesn't go down, you're gonna challenge yourself and say, 'Was that the best thing? Did I give myself, our team the best chance to win?' That was a moment in the game that I felt like we could take advantage of to really give our team a lift. And looking back on it, when we didn't make that fourth down, it had an impact on our offense for a couple of possessions. Defensively, we stopped them right away. I like the way we were playing but it had an impact on our offense for a few possessions and so I think I underestimated that, what that could do if we didn't make it. But the mindset, I don't regret. That's obviously something that in one of the many decisions in that game that if you had to do over again and you knew it was gonna happen, you obviously wouldn't do it. But the mindset of why we did it, I think in games like that, you have to go meet moments like that head-on."

There's a Twitter account run by a football analyst for The Athletic, Ben Baldwin, called the 4th down decision bot (@ben_bot_baldwin). Baldwin uses historical data for each team and each situation and analyzes each fourth-down decision to go for it during the NFL season. He provides, by the numbers, a percentage for the team to win if it goes for it and if it doesn't. He first-guesses, essentially. On this play -Raiders up 17-14, Chargers with fourth-and-one at their 18-, 8:57 left in the third quarter, Chargers with 15 running-back rushes for 77 yards to this point — the 4th down decision bot said the Chargers had a 44 percent chance to win the game if they went for it, a 41 percent to win if they punted. The recommendation ("STRONG") was to go for it. NFL partner Next Gen Stats and two other public analytics sites also said the right call was to go for it.

Austin Ekeler got swarmed trying to pierce the left side of the line. Loss of two. Maybe the Chargers will put the ball in Herbert's hands even on a short one the next time. Herbert was six for six throwing it for conversions on the other six times Staley went for it on fourth down.

There's a bit of an old-school/new-school divide on fourth-down tendencies. The four coaches who went for it on fourth down the fewest times in the league last year, in order: Pete Carroll (11 fourth-down attempts), Andy Reid (15), Bruce Arians (16), Bill Belichick (17). But Sean McVay (19 tries) and Kyle Shanahan (20) were close, so it's not definitive that the youngsters are all changing the landscape.

"We had two primetime games at the end of the season that were really, really, really the big games. We didn't win. There were some [fourth] downs in there that people are gonna scrutinize. That's part of it.

"But then there were five or six, seven games for sure — five games for sure, six seven depending how you look at it — where I know that we don't win without that mindset. What you have to be able to do is look at the entire season and then in those games that everyone is rightfully talking about, just be really critical of yourself and that's what I've tried to do. I know that what I'm not gonna apologize for is how our team played in those games because our team played exactly how I would want them to play."

Fourth-down attitude is the bright shiny object; it's easy to take shots when the team doesn't convert a controversial one, and it's understandable because it's such an untraditional decision. But this was the big picture for the '21 Chargers: They lost three of their last four. They gave up 34, 41 and 35 points in those losses. They weren't enough of a complete team and didn't deserve to make the playoffs. Now they've done something about it — but that something isn't a change in philosophy by the head coach. It's a change in personnel.

Now Staley was in the parking lot in Costa Mesa. Time to go to work.

"I know the mindset I tried to create within our team," he said. "I know that's not gonna change. Not one bit."

Chargers trade for Khalil Mack is a deviation from their norm — and hints at Brandon Staley's influence

By Daniel Popper The Athletic March 10, 2022

The Chargers have made their move, and Brandon Staley's fingerprints are all over it.

Khalil Mack, a four-time All-Pro edge rusher and former NFL Defensive Player of the Year, is headed to Los Angeles. The Chargers on Tuesday agreed to trade a second-round pick in next month's draft and a sixth-rounder in 2023 to the Bears in exchange for Mack, The Athletic confirmed. ESPN was first to report the trade, which will not become official until the new league year begins Wednesday.

This deal is monumental for two reasons:

- 1. The Chargers are adding an elite defensive player in Mack, and he will single-handedly change the makeup of a defense that ranked 26th in Football Outsiders' DVOA and 28th in TruMedia's EPA/play last season.
- 2. Staley is showing how much influence he has in personnel decisions, and it signifies a shift in how the Chargers are doing business.

The first point is obvious. The second point is less so.

Mack just turned 31 years old. Trading draft picks for an older player is not something general manager Tom Telesco has previously done. It goes against every fiber of his team-building philosophy. In fact, before Tuesday, Telesco had traded a draft pick for a player just two times in his nine years as GM. He traded a conditional seventh-round pick to the Cowboys for defensive tackle Sean Lissemore in 2013. And he traded a conditional seventh-round pick to the Bills for quarterback Cardale Jones in 2017.

That's it. That's the list.

In his time with the Chargers, Telesco has always stuck to a firm roster-construction strategy. Draft players, develop them and re-sign the ones who have earned second contracts. Then use free agency and trades only as a means to supplement the roster with talent.

The Mack deal is a deviation from that strategy. And it is no coincidence that this deviation is occurring as Staley is entering his first full offseason as the Chargers' head coach.

Staley has a close personal relationship with Mack. The two spent a season together in Chicago in 2018. Staley was Mack's position coach as the outside linebackers coach under defensive coordinator Vic Fangio. Mack had 12 1/2 sacks and six forced fumbles that season and earned first-team All-Pro honors. That connection was certainly a factor in this trade.

There were other important factors, too, primarily where the Chargers are currently positioned in terms of talent and finances.

The defense was not good enough last season in any facet. They could not stop the run. They could not cover consistently enough on the back

end. They did not produce enough pressure on the quarterback. That all led to the worst thirddown defense in the league and a downright bad unit overall, despite star players Derwin James and Joey Bosa playing the whole season.

When Staley took the head-coaching job last winter, he made it a priority to improve and stabilize the Chargers' offensive line. They signed three new starters in free agency and drafted a franchise left tackle, Rashawn Slater, in the first round. By focusing resources on that position group, the defense was mostly neglected. The only defensive starter they added in the offseason was rookie cornerback Asante Samuel Jr. The organization felt like Staley — a respected defensive coach — could take the existing pieces, led by James and Bosa, and turn it into a functional defense. That did not happen, in large part because of depth issues.

Now we are seeing Staley's vision for his second season. He solidified the offensive line in 2021 to help ensure Justin Herbert's continued development. In 2022, he is infusing his defense with talent, and he is doing so in a manner that runs contrary to how the Chargers normally operate.

Adding to the defense was the stated goal entering this offseason, and we are seeing it come to fruition with this trade for Mack, who will impact the defense in several ways. The Chargers now have two elite edge rushers on opposite sides of their defensive line, and opposing offenses will not able to double-team Bosa and Mack every play. The pass rush — which ranked 19th in pressure rate last season — will improve. So will the run defense.

Financially, the Chargers' ample cap space allowed them to make this deal. They entered this offseason with close to \$60 million in space, according to OverTheCap. That number decreased after they agreed to an extension with Mike Williams earlier this week. But they still had space, and they are using it on Mack. All of this, of course, is made possible by Herbert's cheap contract. You have more money to spread around to other position groups when you have an elite quarterback on a rookie deal.

"This year, we can attack it a little bit differently because we do have a lot of cap space and we do have a quarterback on a rookie deal," Telesco said at the combine earlier this month, foreshadowing what was to come. "But the goal every year is the same. The goal is to challenge and to compete for a championship."

Mack will have a cap hit of \$17.75 million in 2022, according to numbers from OverTheCap. That's going to take up a healthy portion of the Chargers' remaining spending space for this offseason. But they will still have enough room to be players in the free-agent market, particularly at cornerback and on the defensive line. Resigning Uchenna Nwosu is now less likely.

Mack's cap hits will jump to \$22.9 million in 2023 and \$23.25 million in 2024. The Bears are reportedly eating the \$24 million in remaining prorated signing bonus on Mack's deal, which lowers the cap hits he will have with the Chargers.

"We certainly have the space, whether it's for our players or for players from the outside," Telesco said at the combine. "It's a nice resource to have right now."

Staley needed defensive talent, and the Chargers went and got a familiar player who could elevate his unit to new heights.

Herbert has two years left on his rookie deal and is eligible for a market-setting extension next offseason.

Telesco has said he does not believe in championship windows. But the time to win is now. It will only get more challenging once Herbert signs his second deal. That is undeniable. And the team making this aggressive move is proof of that window existing.

The trade was an emphatic statement.

Brandon Staley's Chargers are not your Same Old Chargers.

Staley's journey: Chargers coach's cancer battle defined him

By Joe Reedy Associated Press October 3, 2021

LOS ANGELES (AP) — Chargers coach Brandon Staley will be on the national stage Monday night for the first time when Los Angeles hosts the Las Vegas Raiders.

The narrative will be predictable. How Staley went from Division III defensive coordinator to NFL head coach in five years.

But the 38-year old Staley also wants the attention shifted another direction. Something that is more personal and real to him.

As the NFL begins its "Crucial Catch" initiative, Staley would like everyone to know about his most significant victory — being a cancer survivor after he was diagnosed with Hodgkin lymphoma 14 years ago.

"I wouldn't be the head coach of the Los Angeles Chargers if it weren't for my cancer journey. Cancer has been, if not the biggest, one of the biggest reasons why I'm here today," Staley said on Saturday. "I think what cancer does is that it can bring out the best in you. I know that it's brought the best out in me."

Staley was in his first season as a graduate assistant at Northern Illinois in 2007 when doctors discovered a grapefruit-sized tumor on his right lung. The Perry, Ohio, native underwent six months of chemotherapy treatments in Cleveland during offseason breaks. That was followed by six weeks of morning radiation sessions in Chicago during the season so that he could continue coaching.

Cancer has also affected more than just Brandon. His mother, Linda, died from breast cancer in 2004. Bruce, his father, had thyroid cancer when Brandon was younger and completed treatment for prostate cancer last year.

"You can't do it by yourself. I learned that by watching my mom and my dad," Staley said. "I think that so much of beating cancer is believing in yourself. A lot of times, it's knowing that there are other examples out there that show you that you should believe. I got to see it with my mom and dad. I was lucky that it was personal."

Jason Staley — Brandon's twin brother and younger sibling by 2 1/2 minutes — said that his brother's approach to beating cancer bears many resemblances to his coaching philosophy and getting those around him to buy in.

"He's always had this special way to get you to believe. Every time I talked to him, he explained, this is what's going on, this is what I'm doing, and this is how we're going to beat this," Jason Staley said.

"The way he approached it was very methodical. There were no peaks and valleys. It was one treatment at a time; find what progress you can, and continue to get stronger and better.

"His ability to stay in the present and not let it get too big was the catalyst for him. Not letting the past affect him is the same way he coaches his players. He said, 'I'm just going to compete, and I'm going to grind this thing into the ground,' and I'll be damned if he didn't do it."

Northern Illinois was the first step on a coaching road that to Staley being hired by the Chargers in January. After a second stint as John Carroll University's defensive coordinator in 2016, he was a linebackers coach in Chicago and Denver under Vic Fangio for three years before becoming the Los Angeles Rams defensive coordinator in 2020. In one season, the Rams defense went from 13th to leading the league.

Staley's communication skills have drawn rave reviews from players. Defensive lineman Linval Joseph, who is in his 12th season, said the way Staley has explained his system and philosophy has been the best he has experienced in the league.

Joseph isn't the only player to share that sentiment.

"Coach Staley is very open. He brings it to us, his plan. He listens to us, and he sees how we see it, too. He asks how we see it," safety Derwin James said. "We are constantly communicating, and that's what makes him so great as a coach. It's not just, 'Hey, you do it this way.' It's both ends of the stick."

Staley's first win as an NFL coach came on Sept. 12, when the Chargers rallied in the fourth quarter to defeat the Washington Football Team 20-16. It also was on what would have been Linda Staley's 64th birthday.

"That meant everything. That would have been the 18th birthday we celebrated without her, and this is the first one where I haven't been sad," Jason Staley said. "As a brother, that's the best gift he could have given. She loved watching us play sports."

Jason Staley said seeing his brother have the platform to reach and inform others about cancer awareness is more important than the wins and losses on the field, especially during the league's many cancer awareness programs in October.

It goes back to when they were 12 years old, sitting at a kitchen table and hearing that their mom had breast cancer.

"His goal is for the 12-year old kid that gets this news in 2021, that they don't have the same outcome we did," Jason Staley said. "From a platform standpoint, the most important thing is just his ability to make a difference and keep my mom's memory and legacy alive."

The Chargers come into Monday night's game 2-1 after a thrilling 30-24 victory at Kansas City gave them their first 2-1 start in nine years. While Justin Herbert has directed a pair of fourth-quarter comebacks this season, the defense, where Staley still calls the plays, has set up the drives with takeaways.

The Raiders, who are expected to have a large contingent of fans at the Hollywood Park stadium, are 3-0 for the first time since 2002. Derek Carr leads the league with 1,203 passing yards entering Week 4 and has led Las Vegas to two overtime wins.

While Staley is still emerging and adjusting to being an NFL head coach, he has already helped others going through their cancer journey. He met a Chargers season-ticket holder who was

recently diagnosed with non-Hodgkin lymphoma during an event in April.

"You need to see other examples of why you should believe that you can do it," Staley said. "I think hopefully, from me, they can see somebody that — I'm just a kid from Perry, Ohio. I was in Division III five years ago. You can live your dreams; you can do anything that you dream of if you believe in yourself."

Unlikely interview set Brandon Staley on journey from St. Thomas to head coach of the Chargers

By Mark Craig Minneapolis Star Tribune November 12, 2021

Brandon Staley, the 38-year-old cancer survivor who raised the Rams' defense to No. 1 a year ago and now has the Chargers atop the AFC West as a rookie head coach, essentially began his coaching career 12 years ago while sitting in his car at a truck stop in Beloit, Wis.

He couldn't bring himself to cross back into Illinois because of something University of St. Thomas head coach Glenn Caruso had told him hours earlier during an interview for an opening to coach the Tommies' defensive line and special teams

"Brandon was a longtime quarterback, an offensive guy who was working in administration as a graduate assistant on Jerry Kill's staff at Northern Illinois," Caruso said. "I think he was wondering, 'Why does this guy have me up in St. Paul interviewing for a defensive job?'

"But I liked him right away. I said to him, 'I'm going to offer you the job, and I think you're going to call me before you get to the Illinois state line, and I think you're going to accept it.' "

It was early 2009. Staley, born Dec. 10, 1982, in Perry, Ohio, was 26. He was two years removed from beating Hodgkin's lymphoma with chemo treatments at the Cleveland Clinic. And he was closing in on asking his girlfriend, Amy, to marry him

"I pulled over because I had to make sure it was OK with my future wife," Staley said last week when asked about his fateful pit stop along I-90 West. "I knew Amy was probably going to have to stay back in Chicago while I took that job in St. Paul. I wanted to make sure we were a team that could make it happen.

"Also," he added, "I didn't want to waste time and have Glenn take the offer away from me. Meeting him, I knew he operates fast."

Staley got the job and spent the 2009 season in St. Paul helping Caruso continue turning the Tommies from the 2-8 team he inherited in 2008 to 11-2 and Division III regional finalists two seasons later.

From there, Staley's whirlwind race to the top of his profession included stints as associate head coach and defensive coordinator at Hutchinson (Kan.) Community College (2010-11); graduate assistant at Tennessee (2012); defensive coordinator and secondary coach at John Carroll University in Ohio (2013, '15-16); defensive coordinator and secondary coach at James Madison (2014); outside linebackers coach with the Bears (2017-18); outside linebackers coach with the Broncos (2019); defensive coordinator with the Rams (2020); and head coach of a Chargers team that's 5-3 and plays host to the Vikings (3-5) at SoFi Stadium on Sunday.

Sleeping in a car in Mobile

Staley played quarterback at Perry High School, the University of Dayton and Mercyhurst (Pa.) University. His graduate assistant stint at Northern Illinois started in 2006, two years before Kill's staff arrived from Southern Illinois.

"I think he was video coordinator when we got there," said Tom Matukewicz, who was Kill's linebackers coach and is now the Southeast Missouri State head coach. "In the transition, I basically fell in love with the guy and took him under my wing. There wasn't a lot of on-field coaching for him, but he was kind of my right-hand man."

So how in fact did the young administrative assistant and former quarterback end up interviewing for D-Line and special teams coach?

Well, it all started when Matukewicz and Caruso's defensive coordinator, Wallie Kuchinski, met and hit it off at a coaching clinic.

"Tom Matukewicz became a guy I really trust," Caruso said. "He called me out of the blue."

Staley says that call eventually changed the trajectory of his career, challenging him to grow and become a more well-rounded coach who learned to see the game not just from a former quarterback's perspective.

But first Caruso had to be convinced to grant the interview request in the first place.

"I came at it pretty strong in that call to Glenn," Matukewicz said. "I said, 'Hey, just do me this favor. Interview him. And if you don't hire him, I'll pay for the interview."

Matukewicz laughs when he hears people call Staley "an overnight sensation" after the Rams led the NFL in yards allowed (281.9) and points allowed (18.5) last year.

"I was there when he went to the Senior Bowl and slept in his car because he didn't have any money for a hotel," Matukewicz said. "My wife and I gave him gas money, but we didn't have money for a hotel.

"Brandon and Amy made a lot of sacrifices. Brandon isn't a silver spoon. He's made it because he's worked his butt off and he's great at leading and teaching football."

Cancer survivors bond

Staley and twin brother, Jason, grew up in a home where teaching and football were intertwined. Bruce, the dad, coached football. Linda, the mom, was a teacher.

Cancer first struck the home when Bruce was diagnosed while the twins were in grade school. A few years later, Linda was diagnosed with breast cancer.

Bruce survived. Linda lost her nine-year battle when Brandon was at the University of Dayton. Three years later, Brandon, then 24, received his diagnosis.

"When Tom called me about Brandon, he said, 'This young man has gone through a ton of struggles in his life, and he's overcome them all," Caruso said. "He's tough. The year Brandon was here, we're getting ready for our first playoff game. We're sitting around talking about this very good opponent and their very fancy schemes and plays and all that.

"At the end of the meeting, I ask if anyone has anything to add. Brandon stands up with his clipboard in his hand and says, 'I heard a lot about schemes tonight, but no one said this team is tougher than we are. Let's go win.' And we did "

Staley looked back on that season last week and credited Caruso and St. Thomas with giving him a solid foundation he still leans on.

"Glenn is the total package," Staley said. "All you have to do is look at what's happened there since he arrived. That year allowed me to see up close what a real head coach should look like. I have so much respect for those guys. St. Thomas has a blueprint that I really believe in."

Staley stays in touch with Caruso and others at St. Thomas. Last year, Caruso and his wife, Rachael, went to Tampa to watch Staley's defense beat Tom Brady and the Buccaneers.

There's another side to Staley's relationship with the Carusos, one that had Glenn choking up.

"In 2017, we're getting ready for the playoffs and Rachael goes in for a routine checkup and we find out that she has Stage 3 colorectal cancer," Caruso said. "Brandon would pray for Rachael daily. Brandon would text Rachael, and it's not like he didn't have other things going on because he's coaching in the NFL.

"If he knew she was going in for chemo, he would just send a note and say, 'Hey, I'm thinking about you. I love you. I'm with you.' If there was a surgery, I swear he would be the first one to be calling after the surgery as I'm sitting there in the waiting room."

Staley heard those words and said, "From my experience, I just know that you can't do it alone. ... Those guys are amazing people. They just mean a lot to me."

To this day, that interview with Staley back in 2009 has stuck with Caruso.

"Nowadays, when I want to strongly recommend someone for a job, I think back to Tom Matukewicz calling me about Brandon," Caruso said. "I pick up the phone and say, 'Just bring him in and if you don't hire him, I'll pay for the interview.' That sure worked with Brandon."

Column: Well versed on Chargers curse, Brandon Staley might be the coach to end it

By Dylan Hernandez LA Times September 8, 2021

A well-regarded sports executive once told me that only an idiot would judge a coach based on what he says at his introductory news conference.

Almost eight months after Brandon Staley was hired by the Chargers, every time the rookie head coach speaks publicly is basically an extension of that news conference. His team has yet to play a real game; most of what the former Rams defensive coordinator says is theoretical. Until he wins a game, his words are just words.

Nonetheless, as Staley spoke recently under a giant tent next to the Chargers' practice field, he made a convincing case for why he'll be the man who removes the longstanding curse afflicting the team.

The first step in solving a problem is acknowledging there is one — and Staley is acknowledging their wretched history.

"I think what people don't do a good enough job of is admitting what's out there," Staley said. "What I've tried to do is confront the truth head on with these guys. Like, hey, people do think that you're cursed."

Wait, he has addressed this with his team?

"Oh yeah," Staley said.

Curses don't exist. Staley knows that. But he also knows how a franchise's past can affect the mood of a fan base in times of crisis, how a sense of fatalism in the stands can gradually seep onto the field until the negativity becomes inescapable.

"I'm a former cancer patient," Staley said. "So are both of my parents. There is no such thing as a person with bad luck. It's just life. It's what you make of it. We'll write our story, based off the people that are here and how we do things."

Makes sense. Much of what Staley says does.

The 38-year-old Staley, who was the defensive coordinator at John Carroll University just five years ago, is an engaging communicator. He speaks in grammatically-correct sentences, which doesn't seem like a big deal until you consider how few people do.

His players rave about how smart he is. So do the reporters who cover him every day.

"I love the way he talks," receiver Keenan Allen said. "He talks with passion, energy and confidence."

Staley also has a potential generational quarterback in Justin Herbert.

"Quarterback helps a lot," Staley said. "Your odds of playing in the Super Bowl aren't very good if you don't have a premium quarterback. If you don't, you have to be loaded everywhere else. It's just hard to do."

Herbert passed for 4,336 yards and a rookierecord 31 touchdowns last year after being a first-round pick.

"Normally, when you see someone that is as talented as Justin, they will tell you size, arm strength," Staley said. "But that's not what people talk about. What they talk about first is intangibles, how sharp he is, what a hard worker he is, how humble he is. And that's how I know he'll be a special guy because he has the tangibles on top of premium talent."

Staley especially likes how hard Herbert is on himself

"That's what great competitors have, that perfectionist [mentality]," Staley said. "An artist can spot his own flaw before anyone else can. But not only can he identify it, then what he does is he goes out and takes care of it every day. He's the last one on this practice field every day. He's the last one every day. He's the first one in our building every day and he has that competitive stamina to bring his game to life."

Herbert was upbeat about how he prepared for his second season by facing a Staley-designed defense in training camp.

"He'll talk about their defense and explain, 'This is why we play it, this is how the safeties will play it,' and how to beat it," Herbert said. "Those are great conversations because I'm new to this league. To learn whatever I can and be around that, he's a guy that knows so much, so that's super helpful."

The Chargers are hoping Staley will be a defensive version of his previous boss, Rams coach Sean McVay. In his lone season with the Rams, Staley coached a defense that gave up the fewest points and yards in the league.

Staley will have players to work with on the Chargers' defense, so long as the group remains healthy.

All-Pro safety Derwin James was sidelined last season recovering from a knee operation. Defensive end Joey Bosa sat out four games because of two separate concussions.

"They hold their disguise so well and they're always showing [coverage] shell," Herbert said. "It puts the offense in a tough position because everything looks the same and you're not really able to pick up where the pressure is coming from, where to slide to and who to point. Just seeing all of that, it doesn't get much more complicated than that, so I have really appreciated that."

How Staley deploys Bosa could be critical, as Melvin Ingram's departure to the Pittsburgh Steelers will allow blockers to focus more on him. Bosa said he liked the culture Staley was creating, something that will be critical when hardships strike.

"He's a genuine guy and he really wants that out of his players," Bosa said. "I don't think that there's any surprises — when we hit some adversity, we'll see what we're all made of together — but, right now, I like his energy. I don't see it as a fake or forced thing. I think he's learned from some of the best coaches in the league, so he likes to emulate that kind of stuff. I think he's really genuine. Personally, I really appreciate that."

Staley has said all the right things so far. The question is how that will translate on to the field.

Brandon Staley gets Chargers to buy in with collaborative culture

By Gilbert Manzano Orange County Register July 27, 2021

Brandon Staley was introduced as the Chargers' head coach, but he looked the part of a motivational speaker by comfortably engaging with about 100 high school athletes during a football camp at Long Beach Poly High earlier this month.

Staley noticed three-time Super Bowl champion Willie McGinest standing to his left while he spoke about building relationships and seizing opportunities.

"I told the group, when you're around guys like Willie McGinest, you need to take advantage of that opportunity and introduce yourself," Staley said about the Long Beach area legend who attended Poly and USC before winning championships with the New England Patriots. "You need to be around a guy who comes from where you come from and has achieved all that he has.

"I know I'm going to introduce myself after this because I know that there's things I'm going to learn from him."

Staley learned plenty from McGinest after a lengthy introductory chat about what it takes to win a Super Bowl and how to make a lasting impact in Southern California.

Staley plans on sharing that knowledge from McGinest – and everything he's learned in the past seven months since being hired as the Chargers' head coach – to his 86 players who were expected to report Tuesday for the start of training camp. Staley's first camp practice as a head coach is Wednesday at Jack Hammett Sports Complex in Costa Mesa.

A RELATIONSHIP-DRIVEN COACH

Staley, 38, has quickly made a name for himself as an innovative coach constantly looking to learn from others by forging genuine relationships. His giving-and-receiving approach has led to a meteoric rise since earning his first NFL coaching job with the Chicago Bears in 2017.

He's no longer the assistant coach pushing for a head coaching gig, but he continues to have the same approach and isn't leaning on his impressive credentials, which includes turning the Rams into the top-ranked defense in the NFL last season during his one-year stint as defensive coordinator.

Staley spent the offseason listening and encouraging feedback from his new Chargers players and coaching staff to gain trust and create a collaborative environment.

"It's a position that he has been working really hard for," Chargers edge rusher Joey Bosa said about his first impressions of Staley. "Now, he gets to be the head guy and run things exactly how he wants to. He wanted us to know how confident he is in us as players and how much he trusts us. He's really open to talking and suggestions. It's a great relationship that he's building so far."

Staley's defensive scheme produced winning results with the Rams, but he spent months tweaking it to fit the strengths of the Chargers' defensive roster that features Pro Bowlers Bosa, safety Derwin James and cornerback Chris Harris Jr. and emerging linebackers Kenneth Murray and Drue Tranquill. Staley took the foundation of his defensive system from Broncos coach Vic Fangio when he was his outside linebackers coach in Denver and Chicago from 2017 to 2019. But Staley didn't attempt to replicate Fangio's scheme and added his own wrinkles.

"He is his own man," said Harris when asked to compare Staley to Fangio. Staley coached Harris with the Broncos in 2019. "He is doing it the way that he wants to do it. He's more relational than Vic (Fangio). Vic is kind of closeddoor. You have to work your way in with Vic. Coach Staley, he is just a very sociable guy."

Although Staley was assigned to the outside linebackers, he often asked Harris for advice during their lone season together in Denver.

"We talked all of the time, all through the year and during the season," said Harris, a four-time Pro Bowl cornerback. "He would pick my brain, 'Chris, what would you do in this coverage? What did you think on this?' We would just talk football all of the time. From there, I knew that he was a very intelligent coach. He was a very relationship-driven coach. Guys liked him.

"Then Coach Fangio always had opportunities for his assistants to have presentations. Coach Staley always had amazing presentations and always kept everybody upbeat on what he was presenting. From there, I knew that he would definitely have a great chance to be a head coach."

BLENDING IDEAS

Staley, who overcame cancer after being diagnosed with Hodgkin lymphoma at 24, presented himself as a friendly and talkative coach during a 90-minute introductory news conference with Chargers reporters in January.

Chargers assistant coaches and players have yet to see Staley shout in anger and many don't expect that to change when the games arrive – win or lose.

Defensive backs coach Derrick Ansley first worked with Staley in 2012 at the University of Tennessee when Staley was a graduate assistant. Ansley said Staley's friendly personality hasn't changed in the past decade.

"He always came off very humble, very eager to learn and asked a lot of good questions," Ansley said. "You could tell at that age that he was going to go on to bigger and better things. He was always impressive from Day 1. He hasn't changed one bit."

Staley is the latest 30-something NFL head coach with a calm demeanor. He quickly meshed with Rams coach Sean McVay last season because of their similar personalities. Staley will use what he learned from competing against McVay during Rams practices to form the best offensive system for quarterback Justin Herbert, the reigning Offensive Rookie of the Year. But Staley, a former college quarterback at Dayton and Mercyhurst University, will also collect past experiences from his coaching staff.

Quarterbacks coach Shane Day has recent success from working with Kyle Shanahan and the San Francisco 49ers the past two seasons. Offensive line coach Frank Smith made a lasting impact as a tight ends coach with the Las Vegas Raiders and was instrumental in Darren Waller's development. Offensive coordinator Joe Lombardi spent 12 of the past 14 seasons working in New Orleans with Saints coach Sean Payton, who has operated one of the most productive offenses in the NFL since 2006.

"It's been really fun to work with him because he's one of the few guys that's a defensive head coach but also played quarterback," Day said about Staley. "That's a very unique experience. I've really enjoyed having our conversations because he's bringing a lot to the room. He's shared a lot of defensive perspectives with the quarterbacks. When he's able to frame it from a quarterback's perspective, that really helps us integrate it into our thought process. I've really enjoyed a lot of our conversations."

Staley has been busy blending ideas from different perspectives to create a successful operation on the field, but it always goes back to relationships for the coach from Perry, Ohio. Taking the time to get to know his players away from football is how he got the Chargers to quickly buy in, despite his lack of head coaching experience.

BUYING IN

James immediately realized his good friend and Rams cornerback Jalen Ramsey was right about Staley when the two had their first conversation during Staley's tour of the Chargers' facility.

"Everything that I've heard, and everybody I've met through this game, had nothing but great things to say about (Staley)," James said. "Our first talk on his first day here, the day he signed with the Chargers, I remember him just bringing me up here and wanting me to be a part of his moment. For me, it's just relationships. Everything that's been said has been spot on."

Staley has embraced backgrounds and personalities by letting players be themselves. He refers to cornerback Michael Davis by his nickname "Vato," which is Spanish slang for man

"That's what he likes to be called," Staley said about Davis, who's half Mexican. "If you know Vato, that's such a big part of his story. What you try to do is you try to tap into that, and I think what's so cool about learning L.A., Southern California is that Mexican American, that Latino population is such a huge part of the fabric of this place and what makes it so cool.

"So the fact that we have a player that's half Mexican and what that means to people, because he's so proud of his heritage, yeah, I'm going to tap into that." Staley has made all the right moves when it comes to building relationships and installing his systems this offseason, but the next phase of his challenge as a first-time head coach is getting his team prepared during training camp as games quickly approach.

RELYING ON TRUST

Staley will have plenty on his plate as the team's defensive play caller, but he plans on leaning on the trust he has with his coaching staff, specifically defensive coordinator Renaldo Hill, who will be in the booth while Staley calls plays on the field.

"I've learned so much from him and we have such a strong professional relationship and personal relationship," Staley said about Hill. "I think having that upstairs perspective as a coordinator, there's going to be things that I think he can help me with between series. ... He can talk to the defensive staff from an adjustment standpoint when my big-picture focus then transitions to (special) teams or offense and I think we've done a lot of trial runs in the spring camp.

"I can't emphasize how special of a coach he is and how much he's meant to our staff and our players."

Staley has quickly risen through the coaching ranks because he listens and wants others to succeed with him. That formula helped him as a small-program college coach at John Carroll University and James Madison and he hasn't gone away from that in the NFL.

The relationships and trust Staley has created since being hired as head coach will dictate how the Chargers go in 2021.

Chargers' new leader a family man: 'I am from the Bruce and Linda Staley coaching tree'

By Jeff Miller Los Angeles Times February 5, 2021

It was a single line — just 10 words — from a news conference that stretched beyond an hour and a half:

"I am from the Bruce and Linda Staley coaching tree."

When Detroit unveiled its new head coach on Jan. 21, the guy talked about biting kneecaps and kicking teeth, Dan Campbell's bizarre fit of passion stirring national attention.

On the same day, just a short time later, almost no one noticed when Brandon Staley was introduced by the Chargers and talked about his mom and dad, calling them "my heroes."

This is a coach whose first NFL job came with the 2017 Chicago Bears and noted defensive mind Vic Fangio.

When he was coaching collegiately at John Carroll, Staley was so enamored with Fangio's concepts that he would finish his meetings and game-planning, and rush off to study whatever Fangio was up to next.

Back then, Fangio was San Francisco's defensive coordinator and catching the 49ers on television in Ohio sometimes meant having to go to a nearby sports bar, where Staley would sit alone in wonderment.

After the 2018 season, Fangio left Chicago to become the head coach in Denver and took two assistants with him. One of them was Staley.

Barely a year later, Staley was hired by the Rams to be their defensive coordinator and brought along everything he had learned from his handpicked mentor.

Still, when asked to declare his roots, Staley put family over football, which is understandable given how much this family, bonded by hard reality, has persevered together and kept alive a tradition of teaching.

"I am from the Bruce and Linda Staley coaching tree."

That is Brandon Staley's line and this is the story behind that line.

Everyone else saw him coaching Jalen Ramsey that day, in a moment especially poignant and peeved.

Television cameras showed Staley reasoning with the Rams' all-everything cornerback shortly after Green Bay had taken a one-touchdown lead on an Aaron Rodgers pass.

Ramsey, his team en route to a crushing 32-18 NFC divisional-round playoff loss last month, was visibly upset on the field and now well short of pleased on the sideline.

Sitting at home just outside Pittsburgh, nearly 700 miles from Lambeau Field, Jason Staley watched his twin brother coaching, too, but saw something else entirely.

He saw the woman whose impact was so profound on the Chargers' new coach that it resonates still today, nearly 17 years after her death

"Watching Brandon teach those guys, I get a little bit of my mom back," Jason said. "I get to see that, and it's just so cool. It's the reason I pay whatever DIRECTV charges me to get his games."

Linda Staley taught sixth-grade English in northeast Ohio before the breast cancer won, ending her 9½-year battle against a disease doctors estimated would take her life in less than one year.

Bruce Staley also was a teacher — fourth-grade math — before he and Linda learned their first child instead would be children, twin boys. A combined annual income of \$22,000 wasn't going to work for a household about to double in size.

So Bruce took a second job that eventually became a second career in adhesive materials. He was a coach, too, mostly AAU basketball, working with the twins from fifth grade through their junior years at Perry High, about a 45-minute drive from Cleveland.

He always had an even, measured demeanor on the bench and an equally steady point guard on the floor, Brandon possessing sublime ballhandling skills and the sort of passing ability that led to him setting assist records in high school.

Two decades later, while watching the Rams play the Packers, Jason said he laughed more than once at the images of his brother at work.

"He looks like my dad, kind of stalking the basketball sideline," Jason, 38, said. "It's like a flashback: 'That's my dad. That's what he would do'."

Brandon knew only two positions growing up: point guard and quarterback. He was the sort of player who almost never was taken out of a game. He was athletic but — at 6 feet, 160 pounds — there just wasn't enough of him.

So he ended up at Dayton, which plays nonscholarship football, arriving as a fifth- or sixthstringer. During that first year, buried on the depth chart, Brandon attempted to walk on to the school's Division I basketball team. He made the final two before being cut.

He'd end up starting for two seasons in football, operating the Flyers' option offense, being voted a captain and winning 16 of 21 games.

"He was as good as any player we had on the chalkboard," said Mike Kelly, Dayton's coach at the time. "He would always ask why. Most athletes don't ask why. It's, 'OK, Coach, got it,' and they just go to it. Brandon wanted to know why all the time."

The call to return home came during Brandon's junior year. It was his father. Mom was dying. Originally diagnosed with 21 cancerous lymph nodes, Linda's fight had been an extended and courageous one.

The disease showed up when the twins were 11 and not quite two months after they'd lost an aunt, Ann Maltarich, also to breast cancer. The first two years weren't as bad as the seven that followed as Linda's condition intensified, even as she long outlived the forecasts.

"An incredible will," said Bruce, a two-time cancer survivor himself. "Nothing ever negative, either. Not a 'why me' kind of thing. Incredible resolve. Just graceful. That's what I saw."

Linda would spend weeks at a time in the hospital, typically isolated and communicating with her three children — the Staleys have a younger son, Michael — mostly through journals the boys would write.

So they didn't always see the pain, but seeing the struggle was as unavoidable as the sound of their mother in the bathroom getting sick again. Jason said he never saw his father cry, those tears also coming only in private.

"That kind of fight leaves a mark," Jason said. "As kids, you see that and there's no way that doesn't affect you. When you think back to how they handled it and how she fought, those are the things that empower us."

At his introductory news conference, Brandon called his mother "the most graceful, loving, strongest person I know." He also said she remains his inspiration today "as a coach, as a father, as a husband."

He didn't include "as a teacher" but only because there's little difference between teaching and coaching to Brandon, who became more than a son to Linda after she was diagnosed. He and his brothers also became her students.

No longer able to work, Linda taught her sons instead, showing them the importance of building relationships with students and recognizing how each one learns and then using that foundation to build something special.

"She's the best teacher I've ever seen, certainly," Brandon said. "She was always able to reach people that were more difficult to reach. Seeing that up close when I was a little kid, I saw the power in that. I've tried to embody a lot of that as a coach."

The lesson remains powerful today and so, too, does the memory of Linda's goodbye. Jason said the turnout at her funeral was eye-opening in the number of lives his mother touched, all that love expressed after she died on Valentine's Day 2004.

Two busloads of players arrived from Dayton and two more from Mercyhurst College, where Jason played linebacker and was student body vice president. Jason that day even had to help a few of his teammates tie their ties.

"You would have thought the funeral was for a superstar," Bruce, 63, said. "The line to get in this place was unbelievable. It was more than you could have hoped for. I'm sure she would have been thrilled."

Mercyhurst is a small liberal arts school in Erie, Pa., hardly known for its athletes but famous for its underdog. Former heavyweight champion Buster Douglas was recruited to play basketball for the Lakers in the early 1980s before giving up hoops for boxing.

In 2005, the school was home to another long shot — a reunion of the Staley twins, Brandon transferring to play football with his brother one final time, both now graduate students.

They lived together and worked out together, even took a class together. Jason had considered not using his final season of eligibility, but Brandon talked him out of it.

Marty Schaetzle wrote all about the twins that season for one of the school's game-day programs. He knew their story well since Schaetzle also is the Lakers' football coach.

"I think once they lost their mom, they really realized the value of family and time," he said. "I think they believed it would be a very good thing to play one more time together. We were fortunate to be able to make that happen."

Brandon practically dragged Jason to watch film with him and catch his passes. As one of the team's new captains, Jason had no choice but go along, refusing to be outworked by someone who had just arrived on campus.

He also had no interest in looking bad in front of his big brother. See, Brandon is the older twin, by two minutes. Still, there were times when big brother was almost too driven.

"He was a classroom rat, a film rat," Schaetzle recalled of Brandon. "It was natural for him to try to put everything together, from the protections to the routes to what was going on in the backfield. It came to him very naturally."

By that point, Brandon was on his coaching path and, the next year, was a graduate assistant at Northern Illinois. Those 2006 Huskies made the Poinsettia Bowl.

It was on that trip to San Diego that the night sweats and the flu-like symptoms turned worse. Brandon, who also had a growth in his chest, called his dad, and Bruce remembers telling him, "You need to get home and get home now."

The doctors determined it was lymphoma.

"As a twin brother, it's the worst day of your life, scariest moment of your life," Jason said. "I'm feeling guilty because I don't have it. I would have given anything, anything to take that cancer out of him and put it into me."

These twins would eventually serve as each other's best man. They got engaged only two weeks apart and married just six weeks from one another.

They competed plenty as kids but, more often, teamed up. Brandon was always the better athlete. Yet, to this day, the only thing that really bothers Jason is the fact that Brandon, despite being an inch shorter, was the one who could dunk a basketball.

Brandon now calls the six months of chemotherapy and six weeks of radiation that followed his "cancer journey." He phoned his twin brother after every treatment, reassuring Jason that things would work out, the patient also the healer.

As a former college quarterback evolved into an NFL defensive coordinator, Brandon has been touted for his ability to see football from both sides. His vision goes even deeper than that.

"I looked at it as a chance to compete," Brandon said of his diagnosis. "It was a chance that could really bring out all the best in me. When you get to the other side of it, there's an energy, there's a strength, there's a feeling that you can do anything that you dream of. That's what I've been trying to do every day since."

And now, he's the Chargers' head coach, a young, sharp leader ready to pair with Justin Herbert, the team's young, sharp quarterback.

Brandon's first call after accepting the job was to his wife, Amy. His second was to Herbert.

On the day he was introduced by the Chargers, Brandon called Herbert again, this time for a video chat, explaining later that he wanted to loop in his quarterback as a way of gaining Herbert's trust.

The call included not only Brandon but also Amy and couple's three young sons — Colin, Will and Grant.

"That meant a lot to me," Herbert said. "He had so many other things to do that day. To set aside some time like that was special. I thought that was a pretty cool moment."

They talked family and relationships before they talked football, this disciple of Vic Fangio leaning instead on the lessons from home, the lessons taught by his most favorite of teachers.

At the Perry Cemetery, a family friend recently hung a Chargers lanyard over Linda's gravestone and sent the twins a photo.

Thinking back to his mother, Brandon said, "She's not here, but she's with me."

And that won't change anytime soon, not for someone who comes from a coaching tree carved from his family tree.

A brother's promise and the D-II season that led Brandon Staley to the Chargers

By Daniel Popper The Athletic March 23, 2021

Mitch Phillis was still learning, and like any 19-year-old college sophomore, he had questions. But he was afraid of asking a dumb one to his superior — in this case, his football coach.

Phillis had taken over as Division II Mercyhurst College's starting quarterback four games into the 2005 season. He was developing, there was no doubt about that. But his coach was demanding, and Phillis did not want to mar his progress with public embarrassment. So in the film room, as his coach toggled through cut-ups of an exotic defensive coverage, Phillis bit his tonque.

Luckily, he had a human answer key sitting next to him: Brandon Staley, a fifth-year grad transfer backup quarterback who, despite being only 22, already was an encyclopedia of football schematics. The film session would wrap up, and later, Phillis would find Staley in the locker room to ask the questions that had been eating at him. Staley would happily oblige: It was a split coverage, of course. Man on one side, zone on the other.

Problem solved. Embarrassment avoided.

Fifteen years before he was hired to lead the Los Angeles Chargers, Staley's remarkable capacity for teaching, distilling and communicating information already was there — it just had to be uncovered. He had started two games earlier in the fall while Phillis dealt with a training camp injury, but once Phillis was healthy, he returned under center, and Staley was faced with the finality of his playing career.

Instead of wallowing, though, Staley did what was natural, what he always was destined to do.

"He just started coaching," says his twin brother Jason.

Jason Staley was ready to break up with football. His mother, Linda, died on Valentine's Day in 2004 after a long battle with breast cancer. "She approached just a truly awful disease with an amount of grace that is really hard to put into words," Jason said.

Jason, a linebacker, spent the 2004 season at Mercyhurst that fall, but he had lost his desire to keep playing.

"I hit the point where I loved football but I wasn't in love with football anymore," he said. "That's a tough realization because you've been playing the game since you were 6. It's even tougher to make the decision to walk away."

Jason was done, and he told his brother, his "best friend" who had just finished his second winning season as Dayton's starting quarterback and who, like Jason, had one more year of eligibility

But his brother was having none of it. Brandon knew Jason would regret giving up that final season for the rest of his life. So he offered a solution.

"I'll come play with you," Brandon said.

"Excuse me?" Jason replied in shock.

Brandon could have stayed at Dayton. But the brothers, inseparable from birth, had spent the last four years apart. They were still grieving for their mother, a sixth-grade English teacher who had instilled in them the value of work ethic and empathy. Brandon wanted to be there for his twin. And so they decided to spend this final season at Mercyhurst, together.

Brandon graduated from Dayton in May. He was in Erie, Pa., days later, moving in with his brother for the first time since they were 18. Brandon picked up a summer job moving furniture around campus. And he picked up Mercyhurst's hefty playbook, literally and figuratively.

The first time Phillis sat down to watch film with Staley, he was surprised to realize the newcomer already had learned the Lakers' intricate pro-style offense.

"We did not have anybody like him," Jason said.

That was evident within days — in the weight room, on the field, in the film room.

"I probably learned more in that summer about studying opponents than I had in the prior four years combined," said John Egbert, a receiver on that 2005 team. "And it just really was evident that he was a different level of cat."

Brandon was instrumental in organizing regular 7-on-7 games between the Mercyhurst offense and defense, what Egbert described as "epic, epic duels" every Sunday. Those days were transformative for the whole team.

"A lot of competition," said Jeff Nowling, who entered 2005 as the starting quarterback. "A lot of jawing at one another."

Because most of the players grew up locally, those not staying on campus drove to Erie for those scrimmages, including Phillis, who came to a sudden realization about Brandon.

"This guy's been getting after it," Phillis said. "He knows the offense already. He's been working on that. He's not coming into camp, like, oh, I'll learn it in camp. He was someone that was like, I'm going to know this before camp, and he was on it."

Brandon galvanized the team to train harder and more frequently. He threw every day with teammates.

The day Brandon got to the Mercyhurst football office, Egbert walked into the weight room and saw his new teammate doing Olympic lifts with a barbell while balancing on one leg. Egbert looked on in bewilderment. What are you doing over there?

The previous summer, before Brandon's arrival, Egbert thought he had made dramatic strides through his workouts.

"We probably did half the amount of work that we did the summer that Brandon came in," Egbert said.

Trying to find any way to get on the field, Brandon took reps at safety during those 7-on-7 games to sharpen his defensive versatility. He had only ever played quarterback.

"He could play any position," Nowling said. "He was very athletic."

Brandon still spent enough time in the playbook to grasp the complex offense at warp speed.

"I remember within a week or two," Egbert said, "not only was he teaching concepts to the other QBs who had been in the room for one, two or in some cases three years, some of the offensive assistants, like our wide receivers coach, he was teaching things to."

Brandon Zangaro, a two-way player on that 2005 team, was not in Erie for the summer. When he arrived for the start of training camp, Brandon Staley had already mastered far more than just the quarterback's duties. He knew the responsibilities of every player on the field.

"You know his intelligence and his Xs and Os are next level within the first 30 seconds of speaking with him," Zangaro said. "You have a guy transferring in, there's going to be some skepticism. Who's this guy? He hasn't been here the past four years doing what we've all been doing. But that didn't happen, because everybody knew."

Including Joe Lombardi.

Lombardi joined the Mercyhurst staff in 2002 when Marty Schaetzle took over as head coach. And though he was coaching at a small Division II liberal arts school, Lombardi, the grandson of legend Vince Lombardi, still had Super Bowl expectations.

"Every day, every week, it seemed like he thought he was in the NFL," Egbert said. "I think in his mind he was walking out to Heinz Field instead of Tullio Field in Erie, Pennsylvania."

Lombardi demanded perfect recall. He ran Bill Walsh-inspired perfect-play drills to end practice, where one minor misstep — like running a route at 14 yards of depth instead of 15 yards — required another repetition. He scripted his first 20 plays every game when no one in Division II was implementing that level of preparation.

One day at practice, Lombardi watched a play unfold that reminded him of a film clip he showed his team two months prior. He asked Phillis if he remembered it — well, more like demanded if he remembered it.

(This might explain why Phillis would go to Staley with his questions.)

"I was kind of like, 'Ummm, I don't remember that specific play,'" Phillis remembers. "He was the type that was like, 'How could you not remember that? If you see it once, you should know it forever."

Thinking back, Egbert still marvels at Lombardi's attention to detail.

"Football is in his blood," Egbert added. "But honestly, there's more football in his brain than in his blood."

Staley, meanwhile, was enthralled. The two football junkies connected almost immediately.

"I really fell in love with studying the game," Staley said of his time with Lombardi at Mercyhurst. "I felt like Joe was an outstanding teacher. I felt like he was really progressive at that time. I had never been around an offense like that, that really challenged the quarterback from a mental standpoint, from a preparation standpoint.

"I love that. I couldn't get enough of it."

Specifically, Lombardi offered a diverse and layered NFL-inspired playbook that differed from the option-heavy offense Staley ran at Dayton. The quarterback had much more control at the line of scrimmage, sometimes having as many as 20 possible audibles or checks at his disposal.

"He was always trying to learn," Nowling said of Staley. "He wanted to eat it up. So he asked a million questions. ... Brandon's questions sparked a different thought in Coach Lombardi."

"The way that Joe talked to Brandon, he knew he could put more on him than other guys," Egbert said. "He would feed him more, he would pick his brain more. He talked to him more as a peer than a player because he really respected his knowledge."

The connection grew over that season, and Lombardi trusted Staley's understanding of the offense. That formed an avenue to the field for Staley. With Phillis injured, Staley replaced Nowling, the starter, in the second half of the season opener with the Lakers trailing, 28-10, to Gannon. He led an early second-half touchdown drive, but four fourth-quarter turnovers prevented a comeback.

The following week, Staley entered for Nowling in the second quarter against Northern Michigan. He helped erase a five-point deficit, and Mercyhurst took its first lead of the season. But turnovers, again, were the culprit in a loss. Staley started the next week and nearly led the Lakers to a win over 18th-ranked Michigan Tech. He gained over 100 yards on the ground and threw for 192 yards, a touchdown and two interceptions.

Phillis then replaced Staley in the fourth quarter the following week with Mercyhurst trailing Northwood, 35-0. Staley's final snaps at quarterback came two weeks later in relief of Phillis against Ashland. Staley took snaps at quarterback in five of the first six games of the season. The Lakers went 0-7 to start the year. They had a young defense that gave up at least 40 points in seven of 10 games the season.

But the Staley-Lombardi relationship was a bright spot in the disappointment. Staley had earned that trust over the course of that season, in the film room and on the practice field, even after he lost the starting job for the second time.

"Brandon was just there," Jason said. "He showed up to every practice and soaked up everything from Coach Lombardi. It was like hell trying to stop him. ... He really knew he wanted to go into coaching after interacting with Coach Lombardi."

In 2009, when Staley was an assistant at Division III St. Thomas, he traveled to New Orleans to visit with Lombardi, then the Saints quarterbacks coach. Staley embedded in the Saints QB room for a week with Lombardi and Drew Brees. Lombardi long had been an advocate for Staley in NFL coaching circles, including with Ed Donatell, with whom Lombardi coached on the Falcons staff in 2006. Staley ended up getting his first NFL gig as the outside linebackers coach for the Bears in 2017 with Vic Fangio, and Donatell, a longtime Fangio assistant, was on that staff.

"He really taught me the game at a high level," Staley said of Lombardi. "Protections, the run game, how do these concepts fit together, how can we get in and out of plays. At that time, that's kind of where my love for coaching offensive football really came, was from him, because I loved playing for him and I learned so much and he made me better. And I think that we saw the game the same way, and that relationship has really stood the test of time."

"They were really good memories," Lombardi said. "He was awfully smart and fun to be around."

Staley's decision to play with his brother in turn helped facilitate the relationship that led to perhaps the most important hire of his life.

Justin Herbert's development is a priority as the Chargers enter a pivotal offseason. That responsibility will fall largely on the shoulders of his offensive coordinator: Joe Lombardi.

"There are so many coaching trees built up and circles crossing, and you hear about people hiring people they know all the time," Egbert said. "But this does seem unique, doesn't it?"

Zangaro broke his leg midway through the 2005 season and had a front row seat to Staley's transformation.

He watched practice as the backup quarterback, completely comfortable in his teaching role, groomed Phillis and connected with his teammates.

Staley was finding his coaching voice.

"He's got it. He's just got it," Zangaro remembered thinking at that moment. "The way that he communicates and his ability to communicate with different people at different levels, it was unparalleled."

Phillis' growth was most evident. And Zangaro, from his sideline seat, knew Staley played a crucial part.

Phillis, a self-proclaimed pocket passer, even scored a rushing touchdown that season when he pump-faked a linebacker and dove over the goal line. He said he picked up the move from watching Staley in training camp.

As Zangaro thinks back now, he witnessed a man born to coach football embarking on a journey that would carry him to the very pinnacle of the professional.

"You knew what he was going to do," Zangaro said, "and where he was going to go."

Mom's influence inspires ex-Flyer's meteoric rise to NFL head coach

By Tom Archdeacon Dayton Daily News January 24, 2021

The Dayton Flyers – who'd been on a 14-game winning streak – had suffered a heartbreaking, 33-28 loss to Valparaiso at Welcome Stadium.

Brandon Staley, UD's option quarterback, had thrown for 280 yards and two touchdowns, ran for 86 yards and another score and nearly orchestrated the comeback when he drove the Flyers the length of the field in the final minutes, only to have four straight passes fall incomplete in the end zone.

After the game, he had gone around the dressing room consoling several of his teammates, but before he would talk to me he said he had to step outside to make a phone call.

As he did after every game in that 2003 football season, Staley called his mom, Linda, who was back home in their small Lake County town of Perry.

She was too ill to be at the game, but as she'd tell me that evening when we spoke, listening to the radio broadcast of the Flyers' game and especially hearing her son's voice afterward was "some of the best medicine I can get now."

A longtime English teacher, she'd been diagnosed nine years earlier with breast cancer and by that late October game things had gotten "pretty tough" for her Brandon said.

Linda didn't hold back when we spoke.

"I had three chemo treatments a week ago and I feel OK, but I don't have much energy now," she said quietly. "My cancer has metastasized to my liver and I know it's kind of scary for my boys now. They know it can be brutal.

"But Brandon knows how much I look forward to Saturdays: Listening to what he's doing out there on the field, hearing them say his name, knowing he's on the Dean's List at school, it makes me so proud.

"Saturdays I have a smile on my face."

Less than four months later – on Valentine's Day 2004 – Linda Staley passed away. She was just 46 and left three sons and Bruce, her husband of 23 years. After that emotional call back home following the Valpo game, Brandon had talked about his mom:

"You could never tell what she's fighting through because... she never gives in, never gives up."

"I draw on her strength every day. She's my inspiration."

Now, fast forward 17 years and 3 months to this past Thursday afternoon, and you heard Staley say almost the exact same thing about his mom when the Los Angeles Chargers formerly introduced him at press conference as their next head coach.

"She was an inspiration to me as a player and she is an inspiration to me as a coach and as a father and as a husband," he said on the Zoom call. "There's no possible way I would be here if it weren't for her."

Many football observers were surprised by what some called the "meteoric rise" of the 38-year-old coach. He has been in the NFL just four years. Five years ago he was an assistant coach at John Carroll University, the Division III school on Cleveland's east side.

Before he was hired last Sunday to replace Anthony Lynn, he'd never been a head coach at any level.

The Chargers interviewed five other candidates, but Staley – who had spent the past season as the defensive coordinator on Sean McVay's Los Angeles Rams staff and made the defense No. 1 in the NFL – was impressive in their interviews, said John Spanos, the president of football operations:

"He's the son of a teacher and he's the son of a coach. One of my favorite parts of the first time we sat down with Coach Staley was when he said, 'People ask me what coaching tree I consider myself a part of.'

"This is a guy who coached with some great minds in football. He worked with Vic Fangio. He coached with Sean McVay. But he says, 'I'm part of the Bruce and Linda Staley coaching tree. That's my coaching tree.'

"And I think that says a lot about Brandon. It says a lot about his character, his values and who he is "

Back in 2003, Linda talked to me about football and her family: "Football is important to our whole family. Actually, we're pretty nuts about it."

That October day had been proof. While Linda was at home, Bruce was at Mercyhurst College where Brandon's twin brother Jason was a linebacker. It was Parents Weekend so he belonged there, but he wanted to know everything that was happening with Brandon, too.

"My husband and I had a phone call going and when Dayton was on offense, I'd hold my phone up to the Internet broadcast so Bruce could listen on his cell phone," she laughed. "I got pretty animated, so I don't know what he actually heard."

That spunk his mom showed that day was something Brandon would draw on four years later – in 2007 – when he was a grad assistant at Northern Illinois and a grapefruit-sized tumor was found on his right lung. By then he'd lost his mom and aunt to breast cancer and his high school coach to the disease as well, but his dad had overcome thyroid cancer and would do the same (recently) with prostate cancer.

Brandon was diagnosed with lymphoma and when the season ended he returned to Cleveland to undergo chemotherapy. He returned to NIU for spring football, then went back home to finish his six months of chemo.

When the next season began, he drove regularly to Chicago for six weeks of radiation.

His scheduled his treatments at 7 a.m. so he could get back to campus in time for afternoon practice.

"When I went through my cancer journey...I thought of it as a chance to really bring out the best in me," he said Thursday. "I think when you get to the other side of it, there is an energy, a strength. There is a feeling you can do anything you dream of.

"And that's just what I've been trying to do every day since."

'I never would have been able to do it alone'

"He's what I'd call a typical Dayton Flyers football player," said Mike Kelly, who was UD's celebrated head coach back then and today is an assistant athletics director at the school. "He came from a smaller school, was multi-talented and an outstanding student."

After a stellar career at Perry High School, he was redshirted his first year at UD and the following season he was a backup. Finally, in his third year – that 2003 season – Staley won the starting job and guided the Flyers through a 9-2 campaign.

In 2004, the Flyers had added Kevin Hoyng from Coldwater. He'd go on to become the program's all-time leader in career passing yards completions and touchdowns, but that season he and Staley split the starting duties. Although he graduated after that season, Staley still has a year of eligibility left.

"He knew he was going to be in a serious battle with Kevin, but we probably would have played both of them again," Kelly said. "Like any young man, he wanted the spot himself, but we couldn't guarantee that."

He decided to transfer to Mercyhurst, whose quarterbacks' coach was former Flyers assistant Joe Lombardi, now the QB coach of the New Orleans Saints.

It hadn't been easy for Staley to leave Dayton, especially because of the way people reached out to him when his mom died.

"We brought two busloads of players – maybe 50 or 60 guys – up to the funeral," Kelly said. "It was a very emotional time for Brandon and his family."

Staley reflected on that Thursday: "I never would have been able to do it alone."

But in going to Mercyhurst, he became the starting quarterback, got to play with his brother and was a lot closer to his dad since Perry was just 70 minutes away from the Erie, Pa. campus.

His dad had been a longtime high school coach and that's something that always intrigued Brandon.

"I started drinking coffee in the first grade and reading the sports page," he laughed. "I wanted to be just like my dad."

'The best teacher I've ever seen'

During spring football drills in 2003, Staley registered the highest vertical jump on the UD team. And in landing now with the Chargers, it's evident he hasn't lost his hops as a coach.

"I've been around for three decades coaching and every once in a while a young, bright guy who sees the game globally comes around," Ed Donatell, the Denver Broncos defensive coordinator and a two-time Super Bowl winner, told the Denver Post. "(Staley) sees offense, defense, special teams and he knows how they work ... It's an extraordinary job of teaching (to get the Rams defense atop the NFL.) He's a young, bright mind that sees it all and can communicate with people."

After starting out as a defensive assistant at Northern Illinois, Staley became a defensive line and special teams coach at D-III St. Thomas University in Minnesota, then spent two seasons at Hutchinson Community College in Kansas and year as a grad assistant at Tennessee.

In 2013 he was hired as the defensive coordinator at John Carroll. He made a one-season detour to James Madison, then returned to John Carroll. In 2016, he planned to join JCU coach Tom Arth at Tennessee-Chattanooga when Vic Fangio of the Chicago Bears called.

Two seasons later he followed Fangio to Denver and last season he was hired by McVay, whose granddad, John McVay, had been the Flyers coach for eight season in the 1960s and '70s and later, as San Francisco's VP and director of football operations, helped lead the 49ers to five Super Bowl titles.

"I hardly know anything about professional football, but what amazes me is it's such a tight knit group of people," Kelly said. "There's a lot of networking."

And the Dayton Flyers are now a part of that network. When he was 30, Sean McVay – who went to Ascension School in Kettering – became the youngest head coach ever in the NFL. At 33, he was the youngest Super Bowl coach.

Part of his grandpa's staff at UD was Jim Gruden, whose son Jon would be a back-up quarterback for Kelly's UD teams in the 1980s and later won the Super Bowl as the Tampa Bay Buccaneers coach. He now coaches of the Las Vegas Raiders.Before him, Chuck Noll, the former Flyers lineman of the 1950s, won four Super Bowls as the Pittsburgh Steelers head coach and is enshrined in the Pro Football Hall of Fame.

Jon Gruden now has Austin King, a former Flyers assistant, on his staff. And this evening former Flyers' center Terry Heffernan will help coach the Buffalo Bills line in the AFC title game against Kansas City.

Thursday somebody noted to Staley that he'd now be facing fellow Flyer Gruden twice a year in the AFC West. While he praised Gruden – "he's as good of a football coach as there is " – he also got in a puckish tweak: "We were both quarterbacks at Dayton, but I'll tell you that I was a little better quarterback than he was."

The Chargers hired him because of the way they believe he'll relate to his players and Staley was quick to give props to his mom for that:

"She was the best teacher I've ever seen. She had an amazing ability to listen. People just felt they could be themselves with her. She could really bring out the best in them ... I think seeing that up close when I was a kid, I saw the power in that. And certainly I've tried to embody a lot of that now as a coach.

"So even though my mom's not here, she's with me."

Once he lifted her. Now she lifts him.

JOE LOMBARDI

Chargers offensive coordinator Joe Lombardi believes the wait was worth it

By Gilbert Manzano Orange County Register August 7, 2021

COSTA MESA — Chargers offensive coordinator Joe Lombardi has noticed the close friendship between quarterbacks Justin Herbert and Chase Daniel and compared them to the 1988 comedy film "Twins."

Herbert and Daniel are an odd pairing visually because Herbert is six inches taller, but they complement each other as quarterbacks, according to Lombardi.

It's a perfect pairing between an emerging starting quarterback and a vastly experienced backup.

"You know, it's really like having another coach in the room," Lombardi said about Daniel, a 13-year veteran. "It kind of looks like Arnold Schwarzenegger and Danny DeVito in 'Twins' when they're standing next to each other, but it's great having them."

The quarterbacks are one of many reasons why Lombardi decided to join the Chargers this year as the offensive coordinator.

Lombardi waited five years before returning as a play caller because he wanted the perfect situation to redeem himself after a short stint as the Detroit Lions' offensive coordinator in 2014 and 2015.

With a star quarterback in Herbert, a revamped offensive line with an All-Pro center in Corey Linsley and an abundance of playmakers with wide receiver Keenan Allen and running back Austin Ekeler, the Chargers qualified as a perfect situation for Lombardi from a personnel standpoint, but it was his close relationship with Chargers coach Brandon Staley that got him to leave New Orleans after five years as their quarterbacks coach.

Lombardi coached Staley in college when Staley was the quarterback for Mercyhurst University in 2005.

"I really enjoyed my time in New Orleans and was happy there, but you know, my history with Brandon and this organization, I was real excited for the opportunity," Lombardi said. "I've got a lot of experience with (Chargers offensive line coach) Frank Smith from our time in New Orleans. So it's been very seamless, and it's a good group."

Lombardi was familiar with the Chargers' roster after the Saints' scrimmages against the Chargers in Costa Mesa between 2017 to 2019. He got a close look at Allen, who's regarded as one of the best route runners in the NFL.

"As advertised," Lombardi said about working with Allen. "There's not better. He's just always open, just one of those guys. Even when you look at the script and you look at the defense versus the route, and you think, 'Oh, they'll probably have him covered,' but they don't necessarily. He's just a fun guy to be around. He's always positive and has good energy. It's been great."

Allen compared Lombardi's offense to what former Chargers offensive coordinator Ken Whisenhunt ran with quarterback Philip Rivers. He said it's an elevated version of the West Coast offense, one that will allow him to play more freely.

"Just a step up where I'm allowed to play free and play my game," Allen said. "The fact that I was in that offense and with Phil for so long, I'm able to translate it into this offense."

Lombardi said his new offensive system will be a blend from what he ran with the Saints for many years, but with heavy input from Staley, Smith and quarterbacks coach Shane Day.

Lombardi said it didn't work in Detroit with quarterback Matthew Stafford and wide receiver Calvin Johnson because he was focused on replicating Sean Payton's system with the Saints.

With another opportunity to call plays, Lombardi is allowing his perfect situation to have plenty of say in building the Chargers' offense.

New Chargers coordinator Joe Lombardi looks to build offense around Justin Herbert

By Jeff Miller Los Angeles Times January 26, 2021

His first shot as an NFL offensive coordinator lasted 23 games.

Joe Lombardi now has a second chance and plans to apply a lesson learned in 2014-15.

"Just having the flexibility to adjust a little bit better maybe than we did back then," he said Tuesday in a videoconference. "That's the biggest thing, just the flexibility to adjust as things aren't like you're used to them being."

Lombardi, 49, was hired this week by new coach Brandon Staley to oversee a Chargers offense that features one of the NFL's bright young quarterbacks in Justin Herbert.

Seven years ago, he joined Jim Caldwell's staff in Detroit for a tenure that turned out to be rocky and failed to meet expectations. Lombardi was fired seven games into the 2015 season.

He had spent the previous seven years with New Orleans, first as an offensive assistant and then as quarterbacks coach. Lombardi suggested Tuesday that he had become too rutted in the Saints' way of operating.

His two Lions teams had a difficult time running the ball and in pass protection, which led to Matthew Stafford struggling despite the presence of receivers Calvin Johnson and Golden Tate.

After being dismissed by Caldwell, Lombardi returned to New Orleans, where he spent five more seasons as quarterbacks coach before the Chargers called.

Now, he's in a position where, like Staley last week, he's touting the idea of building a scheme around Herbert rather than forcing the quarterback into a predetermined system.

"I'm comfortable with whatever our guys are good at," Lombardi said. "Man, if it's something the quarterback thrives in, then that's what we're going to want to do."

For Herbert, Lombardi explained that could mean more up-tempo and no-huddle next season. The Chargers tried both this season but with no sustained commitment.

In college, Herbert flourished in an offense that never huddled and operated almost exclusively from the shotgun. Lombardi said he will go back to Herbert's days at Oregon to tap into what the 22-year-old does best.

"He's got a skill set that is elite," Lombardi said. "It appears there's nothing he can't do. He's got an incredibly strong arm, good accuracy. He's very athletic. Sounds like he's a real smart guy that's a good leader." Along with directing the Chargers' offense, Lombardi is expected to continue developing Herbert after a season that made him the favorite for the NFL's offensive rookie of the year award.

Having spent 12 of the previous 14 years working with Drew Brees, Lombardi said the future Hall of Famer's commitment to detail and exhaustive preparation are two qualities be can pass along to Herbert.

He said that in New Orleans, Brees' influence could be seen in the Saints' other quarterbacks, specifically how they followed his example. He called Brees' traits "coachable."

Lombardi's familiarity with Herbert dates to preparation for last year's draft. He said he began paying closer attention during the season as Herbert gained league-wide exposure by the week.

The Chargers lost to Saints in mid-October, 30-27, in overtime. Herbert finished 20 for 34 for 264 yards and four touchdowns, an effort Lombardi noticed even as he was more focused on Brees.

"I've seen enough to know I've got no questions about his abilities," Lombardi said. "If you lined up all the quarterback skill sets in the NFL, he'd be at the very top with a couple guys."

After a season in which the Chargers offense on occasion lacked aggressiveness, Lombardi said that although game situations sometimes dictate otherwise, he leans toward leaving the offense on the field if there's an opportunity.

"I always say, 'What would I want if I'm on the other sidelines?' "Lombardi said. "I always feel like when a team's going for it on fourth down [it's] like, 'I wish they were just punting it.' So, yeah, I'm a big fan of going for it on fourth down."

Lombardi said he was drawn to the Chargers' job mostly because of his relationship with Staley. In 2005, both were at Mercyhurst University, Lombardi as offensive coordinator and Staley as quarterback.

He also said he is not surprised Staley received a head coaching job after only four seasons in the NFL. Lombardi recalled a conversation the two had a few years ago about Staley making it to the league as a coach.

"I said, 'Look, you'll get your chance, and I bet you you'll be a head coach in five years,' "Lombardi said, smiling. "Pretty sure I called that one a long time ago."

Chargers' Joe Lombardi eager to build an offense around Justin Herbert

By Gilbert Manzano Orange County Register January 26, 2021

Brandon Staley observed from the back of the room while Joe Lombardi instructed the New Orleans Saints' quarterbacks, including Drew Brees.

Nearly 12 years before Staley asked Lombardi to be his offensive coordinator with the Chargers, Lombardi invited his former quarterback turned coach to a training camp visit as the Saints embarked on their Super Bowl season of 2009.

"I'd bet you that he's watched every single game we've played on offense here in New Orleans since then," Lombardi said Tuesday about Staley, who at the time coached defensive linemen and special teams at St. Thomas, a Division III program in Minnesota. "Just (Staley's) familiarity with me and what we've done here (in New Orleans), it makes it such an easier transition."

If Lombardi's guess about the recently-hired Chargers head coach is true, then Staley has watched more than 160 Saints games from the past decade.

On Monday, Staley hired Lombardi as the Chargers' new offensive coordinator. Lombardi spent 12 seasons on Sean Payton's coaching staff during two stints in New Orleans — 10 overall as the quarterbacks coach, including the past five seasons.

Lombardi, 49, said he had interest in other coaching jobs since the Detroit Lions fired him as the offensive coordinator in 2015, but he wasn't going to jump at any opportunity. It needed to make sense and familiarity was important to him.

Staley, 38, was Lombardi's quarterback for one season at Mercyhurst University in 2005, when Lombardi was the offensive coordinator.

"Brandon, No. 1," Lombardi said when asked why the Chargers' opening was the right fit. "How well I know him and I think how well he knows me. ... Not to mean that we're going to copy (the Saints' offense), but just coming from a common background of football, to be able to get things started. As he is in the beginning of putting a staff together, what he is looking for, it all lines up with the way that I think.

"Sean Payton often says that he is more interested in compatibility first before he thinks about capability. I just think that the compatibility of what Brandon is building here is going to be second-to-none."

Lombardi will likely incorporate some parts of the Saints' offense to form the right scheme for quarterback Justin Herbert and the rest of the Chargers' offense, but he knows the importance of flexibility.

Lombardi said a reason why his stint with the Lions didn't work out was because he forced the Saints' offensive system instead of using it as a starting point to build off players' strengths. The Lions finished 11-5 during Lombardi's first season in 2014, but the offense based on short passes, timing and precision produced mixed results for quarterback Matthew Stafford and a Lions team that ranked 19th in total offense. It got worse the following season and the Lions fired Lombardi after a 1-6 start.

"The biggest thing is just being able to be more flexible," Lombardi said about what he learned the most as a first-time play caller in Detroit. "Spending so much time in New Orleans and doing things one way, you kind of get used to that. When you're put into a new situation where the schedule is different, and maybe you're around coaches that weren't used to doing things the way that you were used to, just having flexibility to adjust a little bit better maybe than we did back then.

"That's the biggest thing, just the flexibility to adjust when things aren't the way that you're used to them being."

Staley has only coached in the NFL for four seasons, but he's had plenty of success by prioritizing players' strengths over schemes. Lombardi said he is eager to form an offensive coaching staff with Staley.

Lombardi wants coaches from other offensive schemes to provide different perspectives, which will be vital for Herbert's development after a dynamic rookie season.

"He's got a skill set that's elite," Lombardi said about Herbert. "It appears there's nothing that he can't do. He's got an incredibly strong arm, good accuracy and he's very athletic. Sounds like he's a real smart guy that's a good leader. He just checks all the boxes."

Lombardi said it's too soon to reveal what the Chargers' offense will look like in 2021, but he said Staley wants tempo.

With Herbert's downfield accuracy, and Staley looking to play off his quarterbacks' strengths, Lombardi will likely call many deep shots, but he understands what type of weapons Herbert has.

Wide receiver Keenan Allen, running back Austin Ekeler and tight end Hunter Henry thrive with uptempo passes, a staple of the Saints' offense since Payton took over in 2006. The Chargers' trio had a similar style with quarterback Philip Rivers before Herbert took over in 2020.

Allen had an instant connection with Herbert, but Henry and Ekeler, one of the best pass-catching running backs in the NFL, often got lost when the rookie quarterback was looking upfield for wide receivers Mike Williams, Jalen Guyton and Tyron Johnson.

It will be up to Lombardi and Staley to find the right balance to utilize all of the Chargers' skill players.

Lombardi has shown he's able to evolve around his Saints quarterbacks in recent years. He's worked with quick passers Brees and Teddy Bridgewater, aggressive quarterback Jameis Winston and athletic quarterback Taysom Hill. Watching how Payton changed the Saints' offense from Brees as the focal point to wide receiver Michael Thomas and running back Alvin Kamara as the centerpieces, will likely help Lombardi in his second opportunity as an offensive coordinator.

Lombardi said it's important to have a balanced offense, which scared some Chargers fans on social media, but he reiterated the importance of using Herbert's strengths as a passer.

"I think it's important to have some balance," Lombardi said. "But when you have a quarterback as talented as Justin, you want to let him throw the ball when it's appropriate. That's for sure."

Herbert had a historic rookie season under prior head coach Anthony Lynn, but the coaching staff was often criticized for conservative play calling and not taking enough chances on fourth down. Lombardi wasn't as cautious in his response when asked about possibly going for it more on fourth downs.

"I'm a big fan of going for it on fourth down," Lombardi said. "I know all the data analysis says that we are probably not aggressive enough as NFL coaches. I'm in favor of moving in that direction."

Chargers' Lombardi hoping to make most of second chance

By Joe Reedy Associated Press January 26, 2021

COSTA MESA, Calif. (AP) — Joe Lombardi is hoping that his second stint as an offensive coordinator goes better than the first.

Lombardi, who accepted the Los Angeles Chargers coordinator opening over the weekend, said on Tuesday the biggest thing he learned from his first opportunity in Detroit was that he needs to be more flexible when assessing his personnel and their abilities. Lombardi went to the Lions in 2015, but was fired seven games into the following season.

"Spending so much time in New Orleans and doing things one way, you kind of get used to that," he said. "When you're put into a new situation where the schedule is different, and maybe you're around coaches that weren't used to doing things the way that you were used to, just having to flexibility to adjust a little bit better, maybe, than we did back then."

Lombardi comes to Los Angeles after a second stint in New Orleans, where he was the quarterbacks coach for five seasons. Twelve of his 14 seasons as an NFL assistant have been with the Saints.

Chargers head coach Brandon Staley and Lombardi have worked together before, but in a player-coach capacity. Lombardi was the offensive coordinator and quarterbacks coach at Mercyhurst College in 2005, when Staley transferred from Dayton to play with his twin brother, Jason.

Staley, who was hired as coach on Jan. 17, said Lombardi's experience with the Saints should prove invaluable.

"You think about the relationship he has with Drew Brees and having a front-row seat to that relationship. It's huge," Staley said. "And then obviously partnering up with Sean Payton — one of the best offensive coaches in the NFL, really one of the best coaches period — that experience is invaluable."

Lombardi said the biggest thing he gained from Brees is being exact on details and that other things, such as how to communicate with the receivers, is coachable.

The first task for Lombardi will be trying to create a system that further showcases quarterback Justin Herbert, who passed for 4,336 yards and a rookie-record 31 touchdowns this past season.

Lombardi said he hasn't spoken to Herbert yet, but that he has reached out to him after finally getting his number. Lombardi scouted Herbert leading up to last year's draft and had a chance to see him in person when the Chargers faced the Saints.

"I've seen enough to know that I have no questions about his abilities," said Lombardi about Herbert. "I mean, if you lined up all the quarterback skillsets in the NFL, he'd be at the very top, with couple of guys. Like I said, the sky's the limit with what he's able to do."

In discussions with Staley, Lombardi said they are looking to have an up-tempo offense. The Chargers were ranked ninth in the league in total offense, including sixth in passing. While they have a solid array of skill position players — including running back Austin Ekeler along with wide receivers Keenan Allen and Mike Williams — the Chargers have struggled to build an offensive line and have lacked depth because of key injuries.

"Look, I'm comfortable with whatever our guys are good at. If it's something that the quarterback thrives in, that's what we're going to want to do," Lombardi said.

RENALDO HILL

Chargers' new defense leader Renaldo Hill is wellcoordinated with Brandon Staley

By Jeff Miller Los Angeles Times January 27, 2021

They spent the 2019 season together in Denver, as in really together.

Renaldo Hill explained that his office was next to Brandon Staley's, and the two frequently swapped ideas.

"I think we probably spent more time in the other person's office just talking and game-planning than our own," Hill said Wednesday. "It was important to us."

They now are teaming up again, Staley as the Chargers' new head coach and Hill as his defensive coordinator.

Barely a year ago, they were position coaches for the Broncos. Staley worked with the outside linebackers and Hill the defensive backs. Neither has been in the NFL long, Staley only four seasons and Hill three.

But in 2021, they will combine efforts to oversee a defense led by Joey Bosa up front and Derwin James everywhere else.

Staley, who was hired away from the Rams after one year as their defensive coordinator, will call defensive plays during games while Hill manages the operation.

"We'll collaborate," Hill said. "[Staley has] always been open to listening and receiving. I'm looking forward to the opportunity. But, in the meantime, I definitely will lean on Staley and be able to sit back and learn."

The setup is similar to what they experienced in Denver, where head coach Vic Fangio has called the defense the last two years with Ed Donatell serving as coordinator.

The Chargers will be switching to a hybrid 3-4 scheme that is expected to present various fronts, often employs more defensive backs and emphasizes versatility.

"We want to uniquely shape it around our guys," Staley explained last week. "I think that's probably the hallmark of the way we play, that agility that we have to feature our premium players."

Under former coordinator Gus Bradley, the Chargers blitzed as little as any team. Though they are expected to bring extra pressure more in 2021, the Chargers don't figure to be blitz heavy.

Staley and the Rams ranked 19th in blitz percentage this season. Using a similar 3-4 system under Fangio, Denver finished in the bottom half of the NFL in blitzing in 2019-20.

Hill, 42, was drafted in the seventh round by Arizona in 2001 and had a decade-long career. His playing days ended when the Broncos cut him in late July 2011. During that summer, he met Chris Harris, an undrafted rookie cornerback the Broncos had signed out of Kansas. Harris was with Denver for nine years and now is entering his second season with the Chargers.

"I heard about some of the noise, that this young guy was flashing, making plays all over the field," Hill recalled, smiling. "And, you know, 10 years down the road he's still doing the same thing."

Hill's coaching tenure began in 2012 as a graduate assistant at Wyoming. Two years later, he was out of coaching and spent time visiting various college programs. He said he went to his alma mater, Michigan State, as well as Alabama, Utah and North Dakota State.

"I just wanted to continue to build while I was out of the game," Hill said. "I was always trying to find out how I could advance and move forward."

He got a job coaching defensive backs at the University of Pittsburgh in 2015 and spent three years there before reaching the NFL as an assistant with Miami. Hill was with the Broncos the last two seasons.

Now, he's a coordinator entering just his fourth year in the league and with a team that is transitioning to a new staff but has enough promise to be considered beyond rebuilding.

"It may have been a fast move up, but I felt like I was preparing myself," Hill said. "You have to say there was some luck there. But I'm thankful for every opportunity I've been in."

Though the Chargers have announced nothing officially, Hill indicated that Giff Smith, who has coached the team's defensive line the last five years, will remain on staff.

He also said Derrick Ansley and Tom Donatell will be joining the Chargers. Ansley had been the defensive coordinator at the University of Tennessee and Donatell, an ex-UCLA assistant, a quality control coach for Seattle.

The Chargers also have hired defensive line coach Jay Rodgers and Joe Barry, who is expected to be the defensive run game coordinator.

New Chargers DC Renaldo Hill excited to reunite with Brandon Staley

By Gilbert Manzano Orange County Register January 27, 2021

Brandon Staley and Renaldo Hill spent countless hours in each other's offices as defensive coaches on the Denver Broncos' staff to not only prepare for their 2019 opponents but for future offensive schemes they might face.

Planning ahead is why Staley, the recently hired Chargers head coach, decided to hire Hill as his defensive coordinator.

"Let's figure out some puzzles," Hill recalled Wednesday about his game-planning hours with Staley. "Let's find the new things that people are doing and let's attack them ... We're always looking for the next thing. How can we improve our defense?"

The two became close during their lone season together in Denver, with Staley as the outside linebackers coach and Hill as the defensive backs coach.

Hill remained in the same role with the Broncos this past season and Staley went on to be the Rams' defensive coordinator.

Now they'll reunite to use their past notes and brainstorm for the Chargers.

Staley will call the plays for the defense, but Hill said the new job intrigued him because he knows Staley will allow his heavy input on game days.

"I'm going to lean on (Staley) earlier in this process," said Hill, a first-time defensive coordinator.

"But I know he's always open to listen to ideas. And he has his own ideas, I have mine. But as a defensive staff, we'll definitely collaborate on all those and come up with the best for the guys, but he's always been open to listening and receiving. A lot of times you may be in rooms and it might not be received as well."

Hill, 42, played 10 NFL seasons as safety for the Arizona Cardinals, then-Oakland Raiders, Miami Dolphins and Broncos. He coached for college programs Wyoming and Pittsburgh before landing his first NFL coaching job with the Dolphins in 2018 as an assistant defensive backs coach.

Hill said Tampa Bay Buccaneers defensive coordinator Todd Bowles inspired him to become a coach when Bowles coached him with the Dolphins in 2008.

"The way his brain operated, that's something that I think we have a shared common," Hill said about Bowles.

"Always thinking from a different lens. He always talked to me about, 'You know this game. There will be a lot of people with a lot of experience.' It's good to pick up that experience from him and understand that they have something to offer, but don't sell yourself short on the things you know about this game as well."

Staley also noticed that potential in Hill, and referred to him as a "young superstar," according to Hill during the recruiting pitch.

Hill said this opportunity will help him learn how to coach defensive linemen and linebackers while still sharing his extensive knowledge to the Chargers' defensive backs.

Eventually, Hill wants to use this experience for bigger coaching roles and he believes Staley will allow him to grow as a coach with the Chargers.

"That's one of the first things that Staley mentioned is about putting guys in better positions in order to move up and advance," said Hill, a Black coach, when discussing the NFL's lack of diversity among coaches. "It just wasn't lip service.

"(Staley is) always talking with his staff about putting guys in position to move up, and I know that's something, once I step in that building, that'd be the game plan for not only myself but the rest of the staff."

Hill didn't get into specifics about how the Chargers will look defensively in 2021, but he stressed the importance of bringing pressure and disguising coverages, possibly from a Cover-2 scheme with two safeties downfield.

The Chargers rarely blitzed in the past four seasons with Gus Bradley as defensive coordinator. Bradley often utilized a four-man rush and used Cover-3 with a single-high safety.

"You have to bring those simulated pressures," Hill said. "You have to bring those five-man pressures as well as six. Obviously, you want to be able to mix those things in, but you also want to see how your personnel fits to all those things.

"But I think it's important to understand the personnel and how we want to operate, but I believe you have to bring pressure in this league. I believe you have to change it up and give these quarterbacks multiple looks. You also have to know who you're going against, because of the quarterbacks we have in our conference, they invite pressure."

Hill was likely referring to Chiefs quarterback Patrick Mahomes.

He's looking forward to game planning against him twice a year, along with the many other talented quarterbacks in the NFL.

Chargers' Hill eager for first shot as defensive coordinator

By Joe Reedy Associated Press January 27, 2021

COSTA MESA, Calif. (AP) — Renaldo Hill is getting his first opportunity to be a defensive coordinator, although he won't be thrown into the deep end of the pool just yet.

Los Angeles Chargers coach Brandon Staley will call the plays during games, allowing Hill to be able to progress at his own pace. It is a hierarchy Hill is used to. During his two seasons coaching defensive backs with the Denver Broncos, coach Vic Fangio called the plays while coordinator Ed Donatell handled things during the week.

"I definitely will lean on Staley, and be able to sit back and learn. It still gives you that that growth opportunity," Hill said Wednesday. "I can move around and assert myself into the front seven, but also still have a footprint on the back end." The 42-year-old Hill has eight years of coaching experience after a 10-year playing career with the Cardinals, Raiders, Dolphins and Broncos.

He joined the Dolphins staff as assistant defensive backs coach in 2018 after five years at Wyoming and Pittsburgh, before being hired by the Broncos.

Hill and Staley worked together in Denver in 2019, when Staley was coaching outside linebackers.

"We'll definitely collaborate on those and come up with what's best for the guys, but he's always been open to listening and receiving ideas," Hill said. "Staley emphasizes all the time it is a collaboration of voices in the room, and everybody having their opinion in what this defense will look like. When you can listen to those other ideas, it makes everybody feel a part of what we're doing, we're having success."

Hill inherits a unit that has defensive end Joey Bosa and safety Derwin James as its cornerstones, but plenty of questions. Bosa missed four games last season due to concussions and James has played in only five games the past two seasons due to foot and knee injuries.

After four years of running a 4-3 scheme under Gus Bradley, the Chargers will go back to a 3-4 defense. Los Angeles was ranked 10th in total defense this past season, but had six games in which it squandered double-digit leads. The Chargers were also 25th in sacks and tied for 22nd in takeaways.

Hill said he is looking for the defense to have a more consistent pass rush and to better pressure the quarterback. The Chargers were last in blitzing, averaging 6.1 per game while the league average is 11.7.

Hill also revealed that defensive line coach Giff Smith is being retained, while Derrick Ansley, Joe Barry and Tom Donatell are joining the staff.

KEENAN ALLEN

Lumbee star has 'big expectations' for Los Angeles Chargers

By Ben Pryor Indian Country Today September 9, 2022

The 103rd NFL season officially kicks off this month, and Los Angeles Chargers star wide receiver Keenan Allen, Lumbee, will play a fundamental role in the team's high-powered offense.

For the third year in a row, the Chargers held Allen, 30, back from appearing in preseason games, keeping him healthy and ready to go for the start of the regular season.

The five-time Pro Bowler is entering his 10th season and has high hopes for the Chargers this year, looking to reach Super Bowl LVII in Glendale, Arizona.

"We have big expectations. Hopefully, we can come out and show what we can do and make a run for it." Allen told ICT.

After a disappointing 9-8 season last season and a third-place finish in the AFC West, the Chargers invested heavily on both sides of the ball, especially on the defensive line.

Allen was voted the No. 35 player in the Top 100 Players of 2022 ranking. Fresh off a career-high 106 receptions last season, Allen makes his fifth straight appearance in the top 100. Last year he had over 100 receptions, six touchdown passes, and over 1,100 total yards. He is well-known for route running, creating separation and getting open against tight coverage against any defense. In other words, he'd be a worthy high pick in fantasy football.

Allen is just one of a small number of Native players in the league.

Other Native players include Kansas City long snapper James Winchester, Choctaw, center Creed Humphrey, Potawatomi, Carolina Panthers guard Austin Corbett, Northern Paiute, and Detroit Lions linebacker Malcomb Rodriguez, Cherokee, are amongst the few.

Corbett won the Super Bowl in 2021 as a member of the Los Angeles Rams.

Allen is a citizen of the Lumbee Tribe of North Carolina

Allen's Native ancestry is meaningful to him. In 2017, he dedicated a big game to his late Lumbee grandfather, Billy Ransom, nicknamed "Chief," who loved to watch him play.

Allen spent many hours watching sports with his grandfather on television as a child. In honor of his family, his tribe's name is tattooed on his arm. "I am grateful to be Indian – Native American. At the end of the day, they started this, and that's why we are in America right now," Allen said.

Through his consistent play on the field, Allen hopes to inspire Native youth to follow their dreams.

"I'll just keep doing my job. Keep being successful and keep doing the things I have to do and lead by example," Allen said of inspiring Native youths. Allen's efforts on the younger tribal citizens can't be overstated, with many hoping to follow in his footsteps.

Each summer, Allen gives back to the community, in part by hosting a football camp and sponsoring an elite basketball team in southern California.

Allen's impressive career began as a multi-sport athlete in high school, coming out of Greensboro, North Carolina. Allen played college football at the University of California before entering the draft after his junior year. The Chargers drafted him in the third round. Allen was immediately impressive and had an exceptional rookie year, winning multiple honors, setting team records in receptions, and receiving yards for a rookie.

An ACL injury in the first game of 2016 sidelined Allen for the rest of the season. He came back even stronger. In 2017, he was named NFL Comeback Player of the Year. Since then, he has only missed two games due to injury.

Looking forward to this season, Lumbee Tribal Chairman John L. Lowery is particularly proud of Allen and anticipates Allen will continue to serve as a role model on and off the field.

"Our Lumbee people are very talented, and we are very proud of Keenan Allen and his career in the NFL," Lowery said. "I look forward to watching him play this season and know that he is also inspiring our young people to pursue their drams."

This year is expected to be exciting for Allen and the Chargers, with one of the league's best young quarterbacks in Justin Herbert and a high-powered, pass-heavy offense. Last season, Herbert had the second-most passing yards, and the third-most touchdown passes.

The Chargers return most of the offensive starters from last year's team, which finished as one of the highest-scoring offenses in the NFL. They are likely to be even more explosive this year. Per reports from training camp, Allen and Herbert have been in sync and continue to build chemistry.

In order for the Chargers to make a deep playoff run, the team must be consistent and improve week by week. "(The team has to) stay together, keep learning, keep getting better, practice, watch the film and see if we can get better at small things. You know, just find ways to get better," Allen said.

JOEY BOSA

Chargers' revamped defense has huge edge with Khalil Mack, Joey Bosa end to end

By Jeff Miller Los Angeles Times September 5, 2022

He opened his latest session with reporters by answering one of the first questions thusly: "I don't like to talk a lot."

He concluded the gathering a few minutes later by declaring, "I don't like talking too much."

Luckily for the Chargers, they didn't trade for Khalil Mack to talk but rather to do — do the things that have made him a three-time All-Pro and six-time Pro Bowl selection, a star to align opposite their other star on the edge, Joey Bosa.

Together, they are expected to form the pillars of a rebuilt defense that will be just as vital in determining this team's fate as any magic twirled by the right arm of Justin Herbert.

The Chargers missing the playoffs in 2021 had nothing to do with their young and immensely talented quarterback. Despite the shrieking protests that still echo, their failure had nothing to do with Brandon Staley's fourth-down decisions, either.

The Chargers missed the playoffs last season because their defense wasn't good enough at stopping the other team from running the ball or turning third down into first down.

The decision-makers responded by trading for Mack and fully guaranteeing \$59 million to seven defensive free agents: linemen Sebastian Joseph-Day, Austin Johnson and Morgan Fox; cornerbacks J.C. Jackson and Bryce Callahan; and linebackers Kyle Van Noy and Troy Reeder.

The fact that the Mack deal started everything was both significant and symbolic — Staley reuniting with a player he coached with success, who arrived already grasping so much of a complex and teammate-dependent system.

That theme wove throughout the offseason as the Chargers enter Week 1 with a 53-man roster that includes only eight of their top 15 tacklers from a season ago.

With Mack and Bosa, Staley is convinced he has a pair that, when combined, will add up to more than just two.

"I see a lot of really special things happening that can only happen between two players of that caliber," Staley said during training camp. "There are a lot of things that are going on between them that not many people would understand.

"To see the game through two superstars' lenses like that, two of the top players at their position in the last several years, to be teaming up and sharing their stories and what they see, it's really special."

Mack and Bosa spent much of August side by side, swapping ideas and secrets. They watched video together of other edge rushers and opposing offensive linemen. They pushed each other in meetings and in sprints.

Now entering his seventh season and with three consecutive Pro Bowl selections, Bosa suggested Mack's impact has been so real that he has found himself appreciating his own maturity. "Just having a guy like that to motivate me, always being first running to every drill, I'm like, 'OK, I have to keep up with him, I guess,' "Bosa said. "But, he's the man.

"I think as a rookie — or a few years into my career — it would have been a negative almost in a way where I'm too in my head, too hypercompetitive in that sense. Now, I just love to have a guy like that to lean on, ask questions."

They are different players with opposing styles. Mack is power where Bosa is precision. Mack uses his shoulders where Bosa uses his hands. Mack will run over where Bosa will spin around.

What they share is production when it comes to pursuing quarterbacks and setting the edge on running backs, Staley linking the duo as "difference-makers."

Mack has four seasons with double-digit sacks. Bosa has four too. Mack has 136 career quarterback hits. Bosa has 129. Mack was the 2016 NFL defensive player of the year. Bosa was the 2016 NFL defensive rookie of the year.

"They have really complementary styles," Staley said. "They have really complementary personalities. I think that opposites attract a little bit, and you're seeing a little bit of that between them. As a coach, you love to see that."

Staley praised both Mack and Bosa for the totality of their influence, calling each "complete," a player equally capable of disrupting the run and the pass. He indicated that he expects both to play 80-90% of the snaps, if healthy. What this all means once the games begin remains uncertain. But it can be noted that, over the last 15 years, the Chargers have had two players with at least 10 sacks apiece in the same season only once — in 2017, when Bosa and Melvin Ingram did it.

"They're extremely detailed with their technique," Chargers center Corey Linsley said. "When you get guys like that who have all the talent in the world and work on their craft day in and day out, that's what makes them who they are."

Another thing these two share: a lack of postseason success. Mack hasn't won a playoff game since his only year of high school football, back in Florida. Bosa's lone NFL playoff victory came in January 2019.

Could that be changing in a few months?

Just one of the expectations now attached to the Chargers involves them making a playoff run, Mack and Bosa forecast to have a lot of the say, even if one of them prefers to not talk much at all

Joey Bosa enjoying learning and exploring Los Angeles Chargers' new defense

By Shelley Smith ESPN.com August 5, 2021

COSTA MESA, Calif. -- To see Joey Bosa move -- like, say, between the field and the (healthy) snack cart after practice -- you'd think he was more like a sloth. Slow, deliberate, slower. You'd never guess he was one of the best and fastest edge rushers in the NFL.

But put Bosa on the football field, specifically in this new defense the Los Angeles Chargers are running, and the 6-foot-5, 280-pound Bosa has cat-like reflexes, brutal off the ball and even more brutal when he makes contact, which is often -- even without pads.

That's not to say that Bosa is completely comfortable standing on the edge, rather than down with a hand in the dirt. He does both, depending on whether new coach Brandon Staley has the Chargers in a 3-4 defense or a 4-3. It's all designed to keep the opposing offense guessing and is completely unpredictable, which is how Staley likes it.

And the thought of Bosa being utilized in many different ways is a scary thought to opposing defenses.

"There's a lot going on," Bosa said. "A lot of moving pieces. Usually I'm coming in here and I'm solely focused on how I'm rushing each day, which is another dynamic. I get to judge myself on another level, and it's fun. But yeah, it's going to take some time."

But football smarts are not an issue for Bosa.

"I'm going to make a few mistakes here and there, but by the time camp is over, I'm sure it will be second nature," he said.

On one sequence, Bosa took on rookie offensive tackle Rashawn Slater, who has been praised by just about everyone in camp. Slater was a first-round draft pick for a reason, a player who got the best of defending rookie defensive player of the year Chase Young (then at Ohio State) during his junior year at Northwestern -- setting up a great Week 1 matchup between Slater and Young when the Chargers head to Washington.

But back to Bosa and his gait ... the quick, gametime one. He faced Slater, who slowed him initially and held up until the whistle blew to end the rep. But if the whistle had blown just a little bit later, who knows if the rook would have held up.

"I turn into a different guy when I get mad," Bosa has said many times.

Bosa isn't the only player who loves the new scheme

"It's refreshing," said defensive lineman Justin Jones. "It allows a team the inability to adjust to what we're going. It keeps them on their toes, which means offensive linemen are on their toes. They're not going to know who's blitzing -- who's coming and who's not coming.

"It's going to be hard to figure us out (for the opponents). What we're doing, what we're bringing. We're never a standstill defense and that's going to make us really hard to beat."

That suits Bosa just fine, even if it means learning a new scheme and a new stance. But Bosa admits they're not easy to learn, which he's fine with.

"A good defense shouldn't be easy to learn in two days," Bosa said. "So it's a fun challenge. Obviously seeing it live is a lot different than sitting at home reviewing on my book. ... It's not as much the athletic part of it. It's just seeing the field, understanding the formation, seeing shifts. There's a lot of moving pieces. I think it's a dynamic defense."

It's a defense who involves fast and relentless hitting, which is how Bosa has played his entire career. Even last season, when he was battling a bunch of injuries, Bosa still recorded 7.5 sacks and 39 tackles.

"Joey Bosa, he'd be good doing anything," Staley said. "We're trying to get him into a new comfort zone -- there are some things we're asking him to do that he hasn't done before. I think that more than anything, what he does best he'll be able to do at a high level. Some of the other things that are brand new for him will help not only himself but his teammates and we've tried to map that out for him. He's been great."

"You need premium players to play the type of defense we hope to play."

Perhaps the safest way to slow Bosa down is to bring a dog around, which perhaps is why Bosa doesn't have one ("I can barely take care of myself," he has said).

But he loves them. He slowly crawled up on the field to hug the Chargers' rescue mascot "Bolty" saying, "Come play with me," and hugged him tight.

So the best way to stop Bosa? Dog hugs and a sports drink from the snack cart.

Chargers Edge Rusher Joey Bosa Put Mental Health Recovery Over Football in Offseason

By Fernando Ramirez, Sports Illustrated (Maven) September 9, 2021

When players line up for stretching and activation for the Los Angeles Chargers, it's done in unison at Jack Hammett Sports Complex or Hoag Performance Center.

But when all players are on the ground going through a stretch, a silent figure is in the back doing his own thing.

Joey Bosa is backpedaling, doing lunges, and working out at his own speed. He is always working on his craft and always tries to improve. He works with his trainer Todd Rice in Florida, and his workout partner is his brother -- San Francisco 49ers defensive end Nick Bosa.

He is out there in Florida from the moment the season ends until mandatory minicamp. Usually, they go through numerous pass-rushing techniques or work on getting stronger and faster.

However, this year was different.

Last season was challenging all around, with the pandemic and the offseason program being shortened. It was rough, but for Bosa, the whole season was strange.

"The impact of what I went through last year was real," said Bosa with a straight face.

He sustained numerous injures to begin the season. By the New Orleans game in Week 5, Bosa dealt with a triceps, ankle, and knee injuries that prevented him from playing any other down but third. He got a sack in the 4th quarter against Drew Brees using a spin move that would make Dwight Freeney proud.

Fast forward to Week 9 in Denver when the Chargers had a 21-point lead over the Broncos late in the third. Bosa took a hit to the head and would miss the rest of the game with a concussion. Things would change from here.

Bosa only remembered showing up at the facility on the bus. Everything else was foggy. The next few days would get even worse with him locking himself up in his room and only coming out to get his COVID test at the facility.

He would miss two games. He returned feeling a little more upbeat. He had a dominating performance against the Buffalo Bills in week 11, sacking the opposing quarterback three times, collected nine tackles and six tackles for loss.

Three weeks later, it would happen again. He sustained a second concussion in Las Vegas against the Raiders. He wouldn't return for the last two games of the season.

"I undersold how much it affected me mentally with a concussion or what I had to deal with," explained Bosa. "It was really intense, and I kind of fell into a bit of a hole at the end of last year mentally."

One of the factors that helped him get out of his hole was that the fact that he had Nick living with him in L.A. The younger Bosa brother was rehabbing from a torn ACL he sustained in week two against the Jets.

Bosa decided to room with his brother again, like when they were kids. Growing up, they competed in anything and everything. They still kind of compete to this day.

"I think we have this intense competition against each other all the time," admitted Bosa. "That's kind of unspoken like, when somebody else does something, we're happy for him, but at the same time, we're like s***, and I want to do better."

During the back end of training camp this year, the 49ers were in town to have a joint practice with the Chargers. The younger Bosa is still coming back from his torn ACL, but he was able to practice on the side.

He also watched as his brother hand swiped, outpowered, and even used his agility to get past the 49ers offensive line. He was on a mission.

"I'm happy I was able to perform well against this team, and for him to see a few reps, it meant a lot," explained Bosa. "I was going to be really, really upset if I went out there and had a bad week because I can't have him show me up."

Bosa was Mic'd up for the Chargers, and the first thing he says when he bumps into his little brother is, "what's up, small guy?" to which Nick asked his older brother what moves he used to get past the offensive line.

It is the typical big brother, little brother love relationship. You always want your little brother to do great things, but not better than you.

"Sometimes the competition gets a little too intense, but luckily we don't play ping pong anymore or paddles are flying all over the place," said Bosa.

Bosa was happy to see his brother. He was thankful that Rice and his brother helped him climb out of that dark hole. He spoke out about mental health after what he had suffered through last season and has become more and more of an advocate.

"It's your health long term, and you see so many people losing their minds," Bosa said last November. "There's people around me that have been losing their fathers from, from brain diseases, and it's just it's a scary thing to think of."

Sometimes athletes are seen as Supermen, nothing can get to them, and nothing can hurt them, but people forget that they are more like Clark Kent. A couple of years ago, Bosa started to see a therapist, who helped significantly with what was going on during the end of last season.

"Ever since then, I've been super open about all of it, my meditation, therapy sessions, and all that," said Bosa. "So, it was just a tough time, and I had him to help me every week."

Bosa is a workout warrior. So, after the season ends, he takes some time to himself then jumps back on it with Rice and his brother in Florida. This offseason, though, Bosa felt like it was more about getting back mentally.

"The last few months, I've been steadily climbing and climbing and climbing and I'm just back to my old self, you know, feeling great," said Bosa. "Feeling great physically feeling great mentally."

He took his time. While he did that, some changes were going on back in Los Angeles. The team had fired head coach Anthony Lynn and hired 38-year-old Brandon Staley.

The new head coach called every single one of his players on the phone to explain to them who he was, and he wanted to get to know them. He wanted to show the players that he cared for them as people, not only as players.

"It's pretty obvious that this is who he is, and he's really passionate and knowledgeable about every single position," said Bosa. "He's a younger guy who listens and knows how to take care of us."

The head coach would talk to Bosa here and there but knew that his star pass rusher wouldn't be coming until mandatory minicamp. When Bosa showed up in Costa Mesa, he sat down with his head coach, and they just talked for a little over two hours. Bosa opened up to his coach about what he had gone through last season.

"I think that for him to be so outspoken," said Staley. "It's very courageous to me; there's a lot of bravery. Then there's also a selflessness too because he's not thinking about himself. He's thinking about other people. Anytime you have a star player like him that thinks that way, it's amazing."

He also talked football with Staley, realizing quick that Bosa is a unique person with a high football capacity.

"He's kind of an artist," said Staley about his initial thought after meeting with Bosa. "You don't get that way without being fully invested in your game, and I think he's so insightful about the details of his craft."

Bosa was quickly impressed by his new head coach.

"He could walk in any room really and talk about technique, and it's not just like, 'Oh, yeah, what are you guys running?' It's like he breaks it down exactly what's going on technique because he loves football," explained Bosa. "He has this kind of freaky memory where he just remembers things."

Staley was also impressed with Bosa. Staley has worked with some of the best pass rushers in Chicago's Khalil Mack, Denver's Von Miller and Bradley Chubb, and L.A. Rams' Leonard Floyd and Aaron Donald.

"I learned a lot from those guys like what he sees and what his approach is, and, and tapping into that, so you can coach him better," said Staley. "I felt like he's just has a lot of insights because he's such an accomplished player."

There will be some changes to this defense, though. Since being drafted by the Chargers in 2016, Bosa has been a big reason why the defense has generated a consistent pass rush. He has played 63 games in a Bolt uniform, sacked the opposing quarterback 47.5 times, and has 109 quarterback hits.

He also had his partner in crime in Melvin Ingram. When one of them got a sack, Bosa would do his signature shrug, and Ingram would cross his arms. They were a solid duo, but that has come to an end. Ingram wasn't re-signed and is a member of the Pittsburgh Steelers.

"He was great," said Bosa about Ingram. "He was the polar opposite of me, which I mean, opposites attract. I think we had a great relationship. Great player. I learned a lot from him. But I'm just happy he found a good spot, and he's probably going to have another great year over in Pittsburgh."

The Chargers brought Kyler Fackrell from the New York Giants to compete with Uchenna Nwosu for that spot opposite the Pro Bowl pass rusher.

"I love having Kyler," explained Bosa. "I think he was a great pickup. He had a great game the other day, was really impactful. I think Chenna's definitely coming into his own. He's been a great rusher for the past few years already, and he's finally going to have a real opportunity to get a lot of reps, but I think all three of us are going to do a really good job rotating in, and we're going to all have a lot of reps every game and keep each other fresh."

The significant change in Bosa's game will be that the team will ask him to take his hand out of the dirt and drop back into coverage. "I obviously want to rush the passer," said Bosa. "It's what I love to do. It's what I love about football and what I love to work on. But this is a new skill I have to learn. So, it's been a fun challenge. It's been frustrating at times, definitely. But at the same time, anything worth doing isn't going to be easy all the time -- corny, corny saying, but it's true."

That change also came with him not being with defensive line coach Giff Smith, who has been his defensive line coach since he entered the league. Bosa has always thought highly of him.

The Chargers hired Jay Rodgers from the Chicago Bears, who coached with Staley, to be the outside linebacker's coach.

"He's definitely a very positive guy, levelheaded -- which sometimes I need that," said Bosa. "So, I'm excited to keep on getting to know him. It has been a challenge for him, too, because he was with the big guys the last few years. So, he's been open about that. It's a new situation for him. He hasn't coached edge in a while, so it's been a fun learning process for both of us."

Rodgers had spent the last five years as the defensive line coach in the Windy City before moving out west. "This guy loves football," Rodgers said about Bosa. "He's very knowledgeable about his skill set what he's trying to do. His specific blockers run and pass. So, I've really enjoyed getting to know him and see how he reacts to some of the things that we're installing."

When camp started, Bosa was excited to work with Rodgers, but there was some hesitancy about last season.

"I was a little nervous coming into camp with how I feel at some certain things that have kind of built up over the years, but I have been feeling great," said the pass rusher. "I feel like I've got my rhythm back."

When on the defensive field at Jack Hammett, Bosa did one of two things during every practice, either going through a drill or talking to Rodgers.

"He's constantly working on his body, his timing, his footwork," explained Rodgers. "And then, as far as our conversations go on the sideline, different scenarios that could come up to help him play faster because I think the more you know, the faster you can play. Faster guys like him can play the more production they wind up having."

When it was 7-on-7, or there was a special team drill, and he wasn't needed, Bosa would be at a machine or workout dummy working on his craft, as Staley put it, like an artist.

Something else that Bosa noticed without Ingram being present is that he is now the leader of the pass rushers. Make no mistake about it, Bosa isn't a ra-ra guy; he is the furthest from that. He leads by example but doesn't mind giving tips.

"I feel like it's most effective when I'm coaching guys up one on one and telling them how I see things," said Bosa. "I understand everybody rushes differently. So, I don't want to like tell him this was the only way but tell him what I see what's been successful for me."

He has been a silent leader in the pass-rushing room. He has helped guys from Nwosu to third-year player Davin Bellamy to rookie fourth-rounder Chris Rumph.

"I mean, at the end of the day, Joey has been doing this at a high level for a long time, since his rookie year, and so any advice I go to him and talk to him about anything pass-rushing wise anytime I go to him after advice," said Rumph.

Things have certainly changed a lot since last season. The team has a new head coach with a new direction. Bosa will have some new duties to go along with getting after the quarterback.

So, the fans should expect a 10-sack season and a five-interception season from Bosa?

"Hopefully, more than ten sacks, but I'll take one interception. It's all I need," joked Bosa.

Bosa said he is excited about the season to start, but there will be a lot of factors that will go into how the Chargers will do this season. He knows that one factor he can count on is his quarterback Justin Herbert, whom Bosa has been a massive advocate for a la Paul Heyman since last training

"I'm excited to see what he can do this year," said Bosa about his quarterback. "Another thing that I love about him is I don't think he... I mean, he must know is that good, but I feel like he's such a humble and normal dude. So, it's like it never comes off as arrogant or full of himself for like this super talent that he is, which was he's a 6'5 fast like he's the ideal quarterback, and I think he's got a Hall of Fame future, for sure."

From everything Bosa has gone through from last season to this one, he feels re-juiced and is looking ahead and not back.

"I don't come into practice where you don't want to bump my head or anything like that," said Bosa. "I think I've done everything right to heal my brain and heal my body, so it's part of the game."

Deandre Carter

Onetime substitute teacher DeAndre Carter looking to school foes on kick returns

By Jeff Miller Los Angeles Times September 6, 2022

Chargers fans saw no Justin Herbert, Derwin James or Khalil Mack in the preseason.

No Keenan Allen, Austin Ekeler or Joey Bosa either.

They did see DeAndre Carter. But did they really see DeAndre Carter?

Signed to be the team's kick returner, Carter played 45 preseason snaps, all on offense.

The Chargers had 10 returns — six kickoffs and four punts — in their three preseason games. None of the players who did the returning made the initial 53-man roster.

So, Sunday against Las Vegas will be the first time Chargers fans see the real, complete DeAndre Carter.

"Definitely excited," Carter said last week. "I'm just excited to see how our unit — our special teams unit — comes together. I think we're going to be exciting back there this year."

Special teams have been an issue of late for the Chargers, a fact underscored by the turnover from last season.

Coach Brandon Staley hired a new coordinator in Ryan Ficken and assistant in Chris Gould. The Chargers signed a new punter in JK Scott and long snapper in Josh Harris.

They re-signed kicker Dustin Hopkins after he made 18 of 20 field-goal tries and 30 of 32 extrapoint attempts in 11 games for them last season.

And the Chargers added Carter, who is entering his fifth season yet still has a survivor's hunger. Coming out of Sacramento State in 2015, Carter spent time with four teams over three years before making his NFL debut in 2018 with Philadelphia.

During one stretch, he was out of the league for so long that he took a job as a substitute teacher at a middle school in Northern California.

"A great experience, wouldn't trade that for the world," Carter, 29, said after signing. "It teaches you to cherish the opportunity that you have and make sure that you take advantage of all the opportunities that you have and just be grateful."

A year ago, the Chargers had the worst puntreturn average — 5.9 yards — in the NFL. Chicago's Jakeem Grant had a 97-yard punt return. The Chargers had 107 yards total in 18 returns. Carter has career return averages of 9.2 yards on punts and 23.3 yards on kickoffs. His only return for a touchdown came on a kickoff last season for Washington.

He is expected to stand tall in 2022, this player who, at 5 feet 8, is the shortest of all the Chargers, a full foot shorter than tight end Donald Parham Jr.

Given his size and assignment, Carter acknowledged after joining the Chargers that kick returning requires a certain — perhaps slightly crazy — mentality.

"You're looking straight up into the sky and people are running at you full speed and you can't necessarily see everything," he said. "It definitely takes a different mindset to be back there. Everybody can't do it.

"... I think that it's going out there to make a play, not to not mess up. Try to bring something exciting to a unit, knowing that you have a different skill set. It's being explosive, being fun."

A reminder of the Chargers' kicking-game woes and instability — since November 2020, six coaches have overseen special teams — came in the second week of the preseason.

Dallas' KaVontae Turpin returned a kickoff 98 yards and a punt 86 yards for touchdowns. In 2021, the Chargers tied for third worst in the NFL at defending punt returns.

With Carter, the expectation is they will have a chance to produce their own special teams electricity. His kickoff return for a touchdown last season covered 101 yards.

"If you make a big play, even if it's not a touchdown ... there's a lot of momentum in the game that flips," Carter said. "The offense can thrive on it, and the defense can thrive on it. If you have a good special teams unit, it's definitely going to go a long way into your team's success."

Given their recent performances in the kicking game, the Chargers would welcome some success in 2022. Just avoiding failure would be a step forward too.

With Keenan Allen sidelined, journeyman DeAndre Carter deftly fulfilling promise made to late brother

By Bridget Condon NFL.com September 14, 2022

COSTA MESA, Calif. -- When Keenan Allen left the Los Angeles Chargers' season opener with a hamstring injury in the second quarter, quarterback Justin Herbert lost the most productive passing-game partner of his career, with the pair having collaborated on 206 completions since 2020.

In Allen's absence, a player stepped up who was decidedly less established -- but driven to fulfill a promise.

A 29-year-old journeyman, DeAndre Carter was averaging just over 11 receiving yards per game entering 2022. In Sunday's 24-19 win over the Las Vegas Raiders, Carter logged three catches for 64 yards, including a 23-yard scoring grab that gave Los Angeles a 17-3 lead at the half. He paced the team in yards per catch (21.3) and was second only to Allen in total receiving yards.

"It definitely feels good being able to contribute to the team, contribute to a win," Carter said on Tuesday. "Being able to produce and make plays and stuff like that is good. I feel like I'm coming through on my promise to him and making my family proud."

The him Carter is referring to is his younger brother, Kaylan, who died in 2013 after going into cardiac arrest during a weight training session with his football team in high school.

Kaylan had hypertrophic cardiomyopathy (a disease associated with an enlarged heart), and he spent two months in a coma at the hospital before he died.

"It's difficult," Carter said. "Hardest thing I've ever been through in my life. It's difficult. We were real close. I felt like I lost my best friend, and I didn't know where to go next. I threw myself into football and school, trying to keep my mind off of it"

During the time Kaylan was in a coma, DeAndre Carter was in fall camp as a junior at Sacramento State. He went to visit his younger brother in the hospital, knowing it might be the last time he ever saw him.

"I made him a promise that I was going to make it in this league for the both of us," Carter said, "It was both of our dreams. I told him I was going to do everything that he wanted to that he never got the opportunity to do. That's what got me up every day after being cut so many times. Being out of the league for a whole year (in 2016), that's what got me up in the morning and kept me going."

The Chargers are Carter's ninth NFL team. After going undrafted in 2015, he spent time on various practice squads before making it on to a 53-man roster with the Philadelphia Eagles in 2018.

Less than two months later, he was cut.

"You kind of just have to stay with it, trust the process," Carter said. "Trust God, trust the process. Your opportunity is going to come, and when it comes, make the most of it, take advantage of it. It's tough, mentally, not getting the opportunity, but everything happens when it's supposed to."

That opportunity is presenting itself once again for Carter this season with the Chargers. The team signed him to a one-year deal back in April, mainly so that he could serve as a returner, head coach Brandon Staley said Tuesday. However, Staley said, the team quickly saw he could bring a lot more to the table than that.

"He's a coach's dream," Staley said. "That is kind of how DeAndre is. He is such a hard worker. He's so unselfish. He does so many different things from a role standpoint. I think he works extremely hard no matter what he's doing throughout the day, whether it's in a meeting, in a lift, out at the walk-through, out at practice."

Allen has missed just three games in the past five seasons, but he's already been ruled out of Thursday night's highly anticipated AFC West bout between the Chargers and Chiefs on Prime Video. Which means Carter will be asked to step up once more.

And he'll be carrying the memory of his brother with him. Carter writes "KC5" somewhere on his cleats every week, to honor his brother, who wore jersey No. 5. Any time he scores, he hits his chest twice and points up to the sky as a signal to his brother.

No matter how many times he gets cut, Carter said, he can't give up, because this dream isn't just his anymore.

"I told him on his death bed that I would make it for us," Carter said. "I made him that promise, and that's why I'm still here."

AUSTIN EKELER

How I Take an L: Austin Ekeler

By Brady Langmann Esquire Magazine September 12, 2022

Ever wonder what your favorite athlete does when they just aren't playing very well? Do they watch a Will Ferrell comedy? Play Mario Kart with their kids? Suffer a fit of deep, existential angst? We wanted to know, too. Welcome to How I Take an L.

For our inaugural edition, we talked to Los Angeles Chargers running back Austin Ekeler, who is known—probably even more than he is for being a perennial all-pro—as being the most-aware-that-fantasy-football-is-a-thing-football-player around, bantering with fans who hedge their bets on every yard. Ekeler, 27, lets us in on what actually pisses him off about fantasy diehards, using League of Legends as post-loss therapy, and what it feels like to get beat by the Patriots

ESQUIRE: I feel pretty dumb interviewing you about losing, after what you've been doing to my team. I'm a Steelers fan.

Austin Ekeler: Maybe I should interview you on how it feels to lose?

All right. Interview's over. In all seriousness—if every game you ever played was the best game you ever played, would it feel just as good every time?

If you came out and played like that every single game? Wow. Well, you'd be an absolute legend, scoring four touchdowns every game—oh my goodness. I feel like you would definitely raise your standard and it would become your standard. So it doesn't necessarily mean you get used to it. But that would be your expectation every single day, regardless of where your standard sits comparatively to other people.

So your measure of success is this standard you set for yourself?

Exactly. Then it's personal to every single person, right?

You would have topped out in high school if your standard for yourself was four touchdowns in a game.

Right. If I'm trying to score four a game? Yeah, that's not happening at these kinds of levels. For me, anyway. Maybe Derrick Henry or Jonathan Taylor have been doing that, I guess.

After an average, regular-season loss, what's going through your head? What do you do that night?

Let's say my team won, but I took an individual loss. Maybe I played bad. After a game, I'm usually happy because we won. But in my mind, I'm going through those plays in my head on the plane ride—all the way 'til we get home. Even into the next day, it's like, "Man, I got to get better at this!" But after a game I'll come home, usually play video games with the boys. We'll talk about the game just a little bit. I'm usually venting, like, "Man, I got to do this!" My guys are just there to listen, so I really appreciate them. Then we'll just get lost in some other reality. That's what kind of video games do for me—allow me to get away.

Which game is it?

Right now, we're playing League of Legends or New World. It's like my little therapy session, but playing a video game instead of sitting on a couch.

For the most part, people are behind a keyboard typing because they don't actually understand us as a person. A lot of times, it's because we don't open ourselves up and be like, 'Hey, this is who I am and I appreciate you guys.'

Do you ever feel like you actually owe anything to fans, from a winning or losing perspective?

I wouldn't say anything's owed to fans from a winning or losing perspective. But I would say something's owed to fans on the fact that the platform exists, because they're interested in and can watch your performance. So if we didn't have fans, there would not be the platforms that we have today. So something's definitely owed. I think that's been more apparent today because of all the social media outlets that allow people to tell you how they feel. For the most part, people are behind a keyboard typing because they don't actually understand us as people. A lot of times, it's because we don't open ourselves up and be like, "Hey, this is who I am and I appreciate you guys." I think there is some disconnect. So in my opinion, as an individual, I think we owe some type of thank you to the fans, ves.

You were on that Chargers squad that lost to the Patriots in the divisional round in 2019. What's the locker room like after a loss like that?

Super emotional. For me it was, anyway. I was tearing up, man, because it's such a long journey. I think I was just crying because I was just so exhausted. I remember I was wearing a neck brace because I had some neck issue. And it was so cold. We just got destroyed, and it was like, Man, our season just came to an end and we played like that. It wasn't even a good game, or anything like that. It was just freezing and we got our asses kicked. So I just remember being super emotional because that was my second year and we made such a long run, so the season just drags on forever and your body's just physically exhausted.

And I remember the vibe. It was just low. We care so much about all this work we put in, the journey, and it's like we let each other down in a way. But you deal with loss all the time. Like I said, I feel like playoff losses have the most weight loss because now you're actually done. That was probably the heaviest loss I've ever had going into my NFL career.

At what point does that emotion turn into a Rocky training montage?

I mean, immediately. You don't ever lose that vibe again. Once you do lose that, I feel like you should retire. When I go into the offseason, I'm looking forward to working out, getting better, building my muscle back up, and definitely the time off for the mental part. But also looking forward to the game where we come back and have a new team and a new opportunity to go out there and play.

How often do you come 10 yards away from helping yourself win in fantasy football?

All the time! Shoot, I mean, there were a couple of weeks when we had scored seven points. One week, I scored 14 points and saw people get mad. Here's the thing: I don't mind if people are upset because I didn't perform well. That's fine—"Austin, I need a better performance out of you in fantasy." I'm like, "I agree, man, I need a better performance out of myself!" When people get toxic though, is when they're like, "Oh, you suck!" It's a lot worse than that, I'm definitely PG-in' it. So I don't stand for that, but if you have a legitimate reason, I kind of like that because it shows that people care.

Because of the relationship I'm in, my job affects other people who are playing in this random league based on my results. It basically gives me two communities with one job. That's why I think we owe a little bit more to our communities. The value is there—you just have to spend a little bit of time to actually put yourself in that space and give them some attention. I wish I would have played better, and then it affects my fantasy team, too. That's how it goes, man. That's what football is. These other guys get paid too.

JUSTIN HERBERT

Justin Herbert is the franchise quarterback who might finally redefine Chargering

By Jeff Miller Los Angeles Times September 4, 2022

The pivotal moment arrived five picks into the NFL's 2020 remote, pandemic-scrambled draft, the fate of the franchise resting in hands nearly 2,800 miles away.

When Miami selected Tua Tagovailoa, the Chargers were left with a choice that was most obvious at the time and soon would bring outrageous fortune.

With the sixth pick, they took Justin Herbert.

"To hit on a quarterback like Justin, it changes everything," said Shane Day, now Herbert's position coach. "It would change everything for every team in the league."

With one appearance and zero Super Bowl titles, the Chargers are supposedly cursed, right? Chargering is a word invented to describe the myriad ways that games, seasons and entire decades have inexplicably crumbled for this forlorn franchise.

Yet, when Herbert was the one standing right there in front of them, the Chargers received a gift that would extend a run so ridiculous that this organization can be correctly characterized with only one word: blessed.

Blessed at the most important position in all of sports

Since Week 1 of the 2006 season, the Chargers have had only three players start at quarterback, and one of them — Tyrod Taylor — was in there for just a single game.

During that same time:

Atlanta has had six players start at quarterback — despite Matt Ryan holding the job for 14 years.

New England has had seven — despite Tom Brady spending 20 seasons there.

Green Bay has had eight — despite Aaron Rodgers taking over in 2008.

"We've seen how desperate some teams can get trying to find a quarterback," running back Austin Ekeler said. "To get Herbert here and do what he's done so far, that has to give you a lot of rest at night if you're a general manager.

"It's a relief for us too. We know we've got a guy. Our reality is there's genuine mystery about how far we can go. Justin has such an amazing talent cap. I'm real curious to see where our cap as a team is too."

That's just three starting quarterbacks over a span of 273 regular-season games, the first 240 of which were manned by Philip Rivers. Then came Taylor's one start, followed by Herbert for 32 games.

Blessed? Since 2006, the Chargers have had as many home stadiums as they've had starting quarterbacks. They've had five head coaches during that time.

Since Rivers began this stretch, each of Chargers' three AFC West rivals — Denver, Kansas City and Las Vegas — has had at least one season during which three different players started at quarterback.

Now retired, Ryan Fitzpatrick started for nine different teams while the Chargers enjoyed absurd consistency. Wanna talk Chargering? Cleveland has had 24 players start at quarterback since 2006.

"They made a great pick," wide receiver Mike Williams said. "That's about all you can say, right? Sometimes, it doesn't go the way you wanted. This one is going the way everybody wanted."

The longest-tenured of the Chargers had no idea what the team had in Herbert when he made that first career start as a desperately late replacement for Taylor in Week 2 of the 2020 season.

Keenan Allen said Herbert trotted onto the field that afternoon at SoFi Stadium and into a huddle clueless as to what would happen next.

"You couldn't really tell because he was going with the twos all training camp," the veteran wide receiver said. "We were with Tyrod. We knew he obviously had a big arm. But we had Tyrod. So, you know, we just didn't even think about it."

Herbert is entering his third year standing atop a foundation unmatched in league history. No one has had more completions (839), passing yards (9,350) or touchdown passes (69) through the first two seasons of a career.

The Chargers invested their 2021 and 2022 firstround picks to bolster the front tasked with protecting Herbert. Considered a weakness in Rivers' final season, the offensive line is now a strength.

Joshua Palmer has emerged as a legitimate third target at wide receiver, tight end Gerald Everett was signed in free agency and veteran running back Sony Michel was added last week.

Around their young quarterback, the Chargers have built even more potential after they were a top-five offense in yards and points last season.

Yet there's even more going on here with Herbert, more than can be expressed in numbers or records. His presence alone puts the Chargers among the league leaders in belief.

"Philip was unbelievable," edge rusher Joey Bosa said. "He's a Hall of Fame quarterback. But to have that young talent that can just sling it from any part of the field, it's just a different feel, especially when you're down in the fourth quarter and you have the ball last."

As a rookie, Herbert produced winning drives late in three consecutive games, matching another NFL mark. He led the Chargers from 15 points down in the final five minutes to force overtime in his most recent game.

In 2020, before facing Tampa Bay, Herbert was asked about playing as long as Brady has. He said he liked the idea of quarterbacking into his 40s

At the end of the Chargers' offseason program in June — concluding weeks and weeks of work — he was asked about his vacation plans. "I feel like," Herbert answered, "I'm kind of on vacation right now."

Given the desire for longevity and the love of football, who knows how long he might be leading this team? He's only 24. Could the 2032 Chargers have the same quarterback as the 2022 version? How about the 2042 Chargers?

If that sounds crazy, so does the stability this franchise already is enjoying at Herbert's position.

"Coming into this year, you're just seeing Justin grow and grow and grow in every aspect," Day said. "I don't think there are any limits on him. He's so young. He's working hard every day. He's humble. There's no ceiling on this guy.

"That's why I love coming out here every day. It's so exciting to continue to see him spiral upward. He has all the physical skills, which everyone sees, and then all the mental things to go with it, as well. It's amazing. He's amazing."

Justin Herbert's critical third year: Why the Los Angeles Chargers QB is ready for this moment

By Lindsey Thiry ESPN.com August 24, 2022

COSTA MESA, Calif. -- The first of two joint practices with the Dallas Cowboys did not bode well for the Los Angeles Chargers.

Protection issues against the Cowboys' defensive front stymied progress. Quarterback Justin Herbert took several sacks. Passes that should have been completed were not, and interceptions were thrown.

Following the most grueling workout of camp, most of Herbert's teammates had already departed the practice facility on buses, while a few others lingered to visit with family and friends.

But there, in the far corner of the fields, long after the final whistle, remained Herbert, throwing pass after pass.

"He stays like an hour-and-a-half after practice just throwing balls," receiver Keenan Allen said, amid a growing smile and chuckling. "It's crazy."

A quarterback throwing passes, what's so wild about that?

"I don't know," Allen said, before making a comparison to Philip Rivers, the Chargers' former quarterback of 16 seasons, including six with Allen. "Philip never stayed after practice to throw the ball. Philip put in the work, but this guy is out here like an hour-and-a-half after, just throwing the same route over and over and over. If there is not a spiral, he'll just keep throwing the same one."

For Herbert, there's no throw count, no time limit, no real measurable that indicates that his post-practice work for the day is complete.

"It's based on whatever happened that day," he explained. "If there are a couple of throws during practice that maybe I missed or maybe I felt like I could have done better, after practice is the time to address those."

The Chargers finished last season 9-8, third place in the AFC West, and missed the playoffs after losing three of their final four games, including a 35-32 overtime loss to the Las Vegas Raiders in Week 18, when a tie would have sent them to the postseason.

A failure of a season, despite Herbert's individual success.

So the attention returns to the franchise quarterback, Herbert -- the No. 6 overall pick in 2020, who is tasked with powering a star-packed roster not only to a second playoff appearance in nine seasons, but -- dare they whisper -- a Super Bowl run.

The post-practice work offers evidence of the burden Herbert carries into 2022, even if the quarterback himself downplays it.

"There is no pressure on us," Herbert said. "The only pressure that you make is what you put on yourself."

As a second-year pro, Herbert posted the thirdbest QBR in the NFL behind future Hall of Fame quarterbacks Aaron Rodgers and Tom Brady.

It's your league. Run it how you want.

Choose your league size, customize the scoring and set the rules you want to follow in order to create the fantasy football league you want to play in.

Create your custom league for free!

On his way to his first Pro Bowl appearance, he became the first player in NFL history to pass for 30 touchdowns in each of his first two seasons. And that's only where his record-setting numbers began.

Through the first two seasons of a career, Herbert has the most passing touchdowns (69), passing yards (9,350), completions (839) and total touchdowns (77) in NFL history. He reached 800 career completions by his 31st game, faster than any player in NFL history.

But personal milestones don't mean much if you don't advance to, and win in, the postseason -- a destination the Chargers haven't visited since 2018, when Herbert was still an Oregon Duck.

That's why the organization went all-in this offseason to bolster its defense, a unit that turned in an abysmal performance in 2021, and is expected to exponentially improve with the addition of All Pro outside linebacker Khalil Mack, Pro Bowl cornerback J.C. Jackson and run-stopper Sebastian Joseph-Day – all of whom join star edge Joey Bosa and safety Derwin James Jr.

Staley, now in his second season as coach, expressed confidence that Herbert can handle heightened expectations.

"He's just so steady," Staley said. "He's a fierce competitor. His intangibles are by far his best quality, the head that he has on his shoulders. There is nobody's standards that will ever, ever meet his own..."

"He has rare competitive stamina... It tells the organization that we better keep up with him."

Entering his third season, and a second in offensive coordinator Joe Lombardi's offense, teammates and coaches have noticed an ease about Herbert that he didn't previously display.

Herbert's numbers have been good and he has looked the part of a franchise QB. Will serious winning soon follow? Gary A. Vasquez-USA TODAY Sports

"He's just a lot looser than usual," said receiver Mike Williams, who caught nine of Herbert's 38 touchdown passes last season. "He's kind of taken control and being himself."

Herbert, who also had 15 passes intercepted last season, knows where the spots are on the field for his different receivers, according to Williams, and for their part, the receivers have a better understanding where they must be for him to get them the football.

"Everything is just running smoothly now," Williams said.

Herbert is more present with each group on the team, including the offense, defense, and even an occasional stop by special teams. And with the coaching staff, he's providing more input on time and score situations.

"He's a lot more comfortable this year," Lombardi said. "Probably experimenting a little bit out here with some throws, being a little more aggressive and testing the limits of things."

Through training camp practices, Herbert has been more vocal. He directs traffic, asserts his knowledge, and corrects teammates when needed.

"He's making calls now," veteran center Corey Linsley said. "And he's making adjustments and stuff. Last year, he was maybe a little hesitant."

Herbert often deflects when asked to evaluate his own personal performance, and instead defers to the team's progress. This training camp, he said, there's an advantage continuing in the same offensive system.

"Going into this camp and having a year of film to look back on and study and go through, is so helpful," said Herbert, who spent his rookie season of 2020 under former head coach Anthony Lynn, who was fired in January 2021, and former offensive coordinator Shane Steichen, who called plays and is now the Eagles offensive coordinator.

"We're miles ahead of where we were at this point last year."

Justin Herbert Is Known for His Arm. But His Mental Game May Be Even Better.

By Steven Ruiz The Ringer August 31, 2022

In hindsight, it was probably a bad question. That became clear as Los Angeles Chargers quarterbacks coach Shane Day looked off into the spotless Costa Mesa sky searching for an answer. I had asked him to pick out the best play he'd seen Justin Herbert make during their first year working together, and he was struggling—not because he had trouble coming up with an answer. There were just too many options to choose from.

We'd set forth some parameters: For example, he couldn't pick Herbert's big throw against the Giants, the one when the QB fled the pocket after his left tackle got beat, planted at his own 33-yard line, and then launched a pass that dropped right into Jalen Guyton's hands for a touchdown.

It was probably the throw of the 2021 NFL season, so I thought it was too easy. "I wouldn't pick that one anyway," Day reassured me.

"There were several plays in the red zone," Day continued. "A lot of times as coaches, when we watch the red zone [film], we'll talk about how most of the touchdowns are scored off schedule. But [Herbert] doesn't. He goes through the progressions. He goes, bang, bang, bang and throws touchdowns."

Suddenly Day started doing an impression of a quarterback going through a progression, bouncing on his feet as he reads an imaginary defense. That seemed to jog his memory, and he finally had an answer: It's a 4-yard touchdown pass on the opening drive of L.A.'s 41-22 win over the Bengals in Week 13. Not a gargantuan throw, a buzzer-beating strike to force overtime in the season finale against Vegas, or the 40-yard hole shot Herbert threw against the Cowboys that looked like CGI. No, this randomass 4-yarder from a game you probably barely remember.

Day cited that play because of what happened between the moment Herbert took the snap and when he let go of the ball. Most quarterbacks aren't able to get through a full-field progression in the open field—and doing it in the red zone, where everything is condensed, basically never happens, said Day. But on this play, Herbert considered and dismissed three different options before finally making a throw to Keenan Allen, who was considered a "checkdown" option.

To fully appreciate the work Herbert did to make that touchdown, we need to break down his progression step-by-step, starting before the ball is even snapped. The Chargers motion Guyton across the formation, and the cornerback across from him follows, leaving Mike Williams one-one on the outside. Herbert, thinking he's getting some sort of man coverage, wants to attack that matchup. But right before the ball is snapped, Bengals safety Jessie Bates audibles into a zone coverage that takes away Williams's post route.

So option one is off the table. Herbert's next read is running back Austin Ekeler in the flat, but the cornerback had passed Williams off to Bates and was in position to rally and make the tackle short of the end zone. On fourth-and-goal, that's a no-go.

So Herbert's eyes move on to tight end Jared Cook, who's running a shallow crossing route from the opposite side of the formation. Cincinnati had that covered, too: Sam Hubbard, who typically rushes the passer, had dropped back from the line of scrimmage.

At this point, the defense had clearly "won" the play call. Time and space is limited in the red zone, so if the defense can take away even just the first option for an offense, they consider it a minor victory. Cincinnati had smothered Herbert's first three options. Most quarterbacks in this situation would panic: scramble, throw the ball away, or just take a sack. But Herbert found another answer. His eyes went straight to linebacker Logan Wilson, who was manning his zone over the middle of the field. Allen was running an in-breaking route from the backside of the formation, and there was just enough of a throwing window to fit in a pass.

"If you freeze that, where that ball location was, and you see the type of traffic that he fit that in," said Chargers coach Brandon Staley, who also brought up the same play unprompted. "That's the only place it could have been on fourth-and-4"

It was a perfectly placed pass thrown with enough velocity to beat the multiple zone defenders. But as impressive as the throw itself may have been, the process Herbert used to get to it is what made it so special. That can be hard to appreciate when watching from home without knowledge of the play call or what's expected of the QB. It's certainly harder to appreciate than a 60-yard bomb thrown under pressure. But watch that play back at normal speed. There's just about 2.5 seconds between the time the ball is snapped and when Herbert starts his throwing motion—that's all he needed to make four-plus calculations before nailing a highly difficult throw.

Highlight reel throws have accelerated Herbert's climb up the quarterback hierarchy. Everybody loves a good deep ball. And his coaches concede that his generational arm—which helped him finish second in both completion percentage and yards per attempt on deep passes (20-plus air yards) in 2021, per Pro Football Focus—allows him to pierce windows that other quarterbacks can't. But the real magic is having the imagination and foresight to make those throws in the first place. Staley brings up one of the many season-saving throws Herbert made late in the Week 18 game against the Raiders:

The velocity is unreal, but Staley was in awe that Herbert knew exactly where to place it to navigate the gauntlet of Raiders defenders standing in the way—and to do it while allowing Williams to catch it in stride and pick up a big chunk of yards. In that way, there's an underappreciated depth to Herbert's game that can be obscured by his overwhelming physical talent. The throws are awesome, but if you ask his coaches, it's the young quarterback's advanced mastery of the position that makes him so special.

"So we kind of get numb to the splash plays—the deep throws, the runs down the sideline, all that," Day said. "But I think what's most impressive about Justin [is] when you watch him play quarterback ... he goes one-two-three through progressions, and I think that's what he does better than anything.

"It's not the splash plays; it's playing quarterback."

Before Staley started on the defensive coaching track, he played quarterback at Mercyhurst University and Dayton. That gives him a unique point of view when analyzing the job his young passer is doing. The Chargers coach knows how difficult it is to play the position at a high level ... and just how difficult it is to stop a quarterback when they're operating like that.

"Hitting five in the progression" is a phrase Staley used several times during our conversation after the Chargers' annual intra-squad scrimmage. On any given passing play, there are five eligible receivers for the quarterback to throw to. It's rare that a quarterback will even get a chance to look at three of them before getting rid of the ball or taking off. Tom Brady does it every now and then, but even for the GOAT, it can be tough to process all of that information in a matter of seconds.

Brady has been running these plays for more than 20 years, so it's not a surprise that he's able to do this. But Herbert just finished his first year in offensive coordinator Joe Lombardi's scheme and is already doing it with regularity.

"He's getting through five in the progression, and you just know that many young quarterbacks in their first year in an offense aren't getting there," said Staley. "I know that because I have to defend them. So I know who's making it through and who isn't. Most guys, they get one-two-three and then they're out of there. They're moving, they're running, and they're escaping. They're getting out of trouble. Where what this guy [is doing] is playing quarterback at the highest level already."

Staley says knowing that a quarterback is willing and able to exhaust all the options available to him puts tremendous stress on a defensive play caller. There are no perfect calls, and every coverage has a weak point. But the top quarterbacks sniff out those vulnerabilities quickly and exploit them with ruthless efficiency.

"I know that our margin of error is so small on defense," Staley said of playing against quarterbacks who can hit five in the progression. "If we're not connected, if we're not on it, and if the rush isn't coming, like, he's gonna make it."

While studying the playbook certainly helps Herbert get through his progression quickly, he also possesses the innate spatial awareness that's required to do it in the heat of a game. The 2020 first-round pick says when he's reading a defense from the pocket, he's reacting to stimuli rather than actually going through the thought process the coaches design for him. Those instincts are honed by putting in the work and taking coaching well, Herbert says, but there's obviously a limit to that.

"He sees a lot more than I can coach," Day said. "He has just a great feel for, Hey, this guy's open. I'm going to put the ball there and I'm going to progress through the read like this. He just has a very good sense of the whole position at a very young age."

Day brought up Herbert's game-winning touchdown pass to Williams in a pivotal mid-season win against the Steelers as an example. Williams was so open it looked like Pittsburgh had blown a coverage.

It hadn't.

Early in the game, Los Angeles had called an identical pass pattern with the outside receiver running straight down the field and the slot receiver running a quick out. Herbert had noticed the corner "getting nosy," as Day puts it, trying to jump the out route for an interception-what coaches might call a "trap" coverage. So when the Chargers, trailing by three, dialed up the concept late in the fourth quarter, Herbert was ready to take advantage. As soon as he saw the corner flip his hips toward the out route, Herbert fired off a far-hash hole shot that arrived early enough for Williams to erase the safety's tackling angle with ease. After the score, the NBC broadcast cut to a tight shot of Herbert nodding at the Chargers sideline, as if to say, "Did you see how easy that was for me?"

"I think what he does better than a lot of players, when they see that, they'll come out and predetermine it," said Day, who's worked with cerebral quarterbacks like Kirk Cousins and Alex Smith while coaching in the NFL.

"And then it won't be there and they'll get stuck. He really plays it straight, and if he reacts to the defense and the defense makes a mistake, he makes them pay."

You would think a young quarterback making rapid-fire decisions like that would make more mistakes, but Herbert rarely does. He threw 15 interceptions last season, but that was the product of throwing a ton of passes while trying to keep a porous defense in games. The Chargers' typical rotten luck also played a part. Herbert had the lowest turnover-worthy play rate of any quarterback in 2021 and was the only one who finished with more interceptions than turnover-worthy plays, per Pro Football Focus.

If you just look at Herbert's pressured dropbacks, his 1.9 percent TWP rate would have still been tied with Tom Brady's overall figure for second lowest in the NFL.

No quarterback is immune to pressure, but Herbert is the closest I've ever seen. The numbers in the last paragraph show he doesn't throw dangerous passes into coverage. He finished top 10 in pressure-to-sack rate last year, so he doesn't take hits either. He doesn't really even scramble as much as he probably could, finishing around the middle of the league in scramble rate on pressured dropbacks.

Herbert is consistently able to find answers built into the design of the play—the "break glass in case of emergency" options that quarterbacks rarely have the poise to consider.

"He 'plays the play' better than anyone I've ever seen," says Day. "If you want to take something away in man coverage, he's gonna make you pay with his legs. But it's not forcing it. And he never does that, which is very rare for a young quarterback. Usually [they] lean on those physical gifts."

So where does Herbert go from here? How does he get better after throwing for 5,014 yards and 38 touchdowns last season? There aren't any glaring issues that need to be addressed before his third year. Herbert said on The Ringer NFL Show this spring that sharpening his footwork, and how it syncs up with his receivers' routes, was his big focus of his offseason training regimen. Both Staley and Day pointed to presnap operation—getting in and out of the huddle faster, fixing pass protections, checking out of growth for the third-year pro. But these are just small improvements here and there. There is no need for wide-scale corrections.

"I think the second year in the offense, you got the terminology down, you know what the coaches expect, and now you can really concentrate on the fundamentals," Day said. "You can concentrate on fixing protections, making checks in the run game, but we put a lot of that on him last year, too. ... I think he'll continue to grow in those areas."

By all accounts, Herbert is a diligent worker who is constantly tinkering with his game, finding ways to get better. Last season, it often seemed like he was just running the offense as it was designed on paper, and in 2022, he should have more creative freedom to put his own twist on the scheme. Staley says that more than anything, though, it's the quarterback's desire to learn and improve that has driven his early success.

"It's not just natural passing—like, this guy is pouring into his game," Staley said. "It's not Godgiven talent. It's God-given work ethic. He's got an incredible will to be a great player. And I think that's what people don't realize because of his physical gifts. They don't realize the will that he has inside."

Herbert's lore will soon spread to the masses.

Playing in the AFC West, the league's toughest division, he'll have quite the platform to prove himself in 2022. The Chargers are scheduled to play five prime-time games, including a Thursday-night showdown with Mahomes's Chiefs in Week 2 and a Sundaynighter against Russell Wilson's Broncos in Week 6. Herbert has already beaten Mahomes in his own stadium, but that game was played at p.m. in September. Outplaying top quarterbacks (especially ones with rings) on the national stage will give the QB's reputation a boost. And getting this cursed franchise to the postseason would likely push Herbert into the MVP discussion and get more people comfortable with the idea that he is elite. But Day is already there.

"I have this huge folder [on my computer] called 'Why Justin's the greatest quarterback of all time," Day says.

"It's like 67 plays. If I've had a bad day, I just watch that."

If Day is right about Herbert's ceiling, the Chargers won't have too many of those in the foreseeable future.

The magic and mystery of Los Angeles Chargers quarterback Justin Herbert

By Mina Kimes ESPN.com September 2, 2021

EUGENE, ORE. - Let's talk about the haircut.

Justin Herbert looks away, visibly distraught. Not because he's embarrassed by the haircut in question -- in December, he showed up at a Chargers news conference looking less like a golden-haired surfer god and more like a military school cadet, a visually awkward transformation that launched a thousand memes -- but because talking about the haircut means he has to talk about his least favorite subject, the one that he's been trying to avoid ever since we sat down for breakfast: himself.

Herbert stabs his pancakes with a fork. "So John Lott, our strength and conditioning coach ... he said, 'I cut my son's hair all the time.' I was like 'Sweet, you can cut mine." He shoves a bite into his mouth. "He cut it in the weight room, and ... that's kind of it."

But why would you let your strength and conditioning coach ...

He shrugs. "I just didn't really want to pay for a haircut, to be honest."

Offensive Rookie of the Year, \$27 million contract, face of a newly relevant franchise. And yet.

Herbert's hair has grown back, but he still looks younger than his 23 years, hunching over his plate like the biggest kid at school. He's dressed in a T-shirt and shorts that were probably sent to him by Nike; he drives an Audi sedan that was definitely a gift from an auto dealership here in Eugene (he drove it more than 13 hours from Los Angeles). Later, when I point out a Whole Foods from the car, he says he doesn't shop at the grocery store because it's too expensive. "It's just calories," he explains.

Herbert barely looks at social media. He doesn't tweet, and only joined Instagram at the end of college, when his marketing representatives made him sign up. "I don't really run it," he tells me, a little sheepishly. When I mention his public persona is somewhat inscrutable, he seems pleased. "I think the less people know about me, the better," he says. "I don't want to read an article about myself."

Herbert glances at the tape recorder. We both laugh.

When the quarterback's representative told me we were meeting here, in a crowded breakfast spot on the fringe of Oregon's campus, I was curious to see how he'd handle interactions with fans. But in the hour or so since we've arrived, no one has approached him, save the waitress who keeps wordlessly refilling his coffee (Herbert, polite to a fault, stops midsentence to thank her every time). I ask him if he's surprised he hasn't been bothered, and he shakes his head. "I don't think people care a whole lot," he says.

That is, of course, preposterous. We're in Eugene freaking Oregon; Herbert's origin story is as woven into this college town's fabric (hemp, no doubt) as beer and bicycles and Phil Knight. And unlike Knight, he actually grew up here, in the shadow of Autzen Stadium, attending football games with his grandfather as a boy. Eventually, he'd star there as the school's quarterback, solidifying his local legend by returning for a senior season with the Ducks instead of entering the draft. His picture hangs on the wall of the restaurant where we're sitting, along with Oregon sports heroes like Sabrina lonescu, Payton Pritchard and Marcus Mariota, all clad in green and yellow.

Herbert is friendly with Mariota; the former No. 2 overall pick, now a backup in Las Vegas, owns a house in Eugene not far from where Herbert's parents live. The two quarterbacks share a marketing agency, as well as a network of Oregon alumni and friends. And while their careers seem to be headed in different directions at the moment, their NFL journeys started in the same place, with the football world questioning their ability to lead.

If the draft is a marketplace of competing ideas, the league's disdain for quieter personalities under center is one of its staler tropes -- an investing principle that persists despite numerous counterexamples, as though introversion is tantamount to sloppy footwork or a wonky release. Herbert, with his generational gifts, could be the star whose success both catalyzes a scarred fan base and shatters the myth of the outspoken Alpha. But he's reluctant to clap back, demurring when nudged for comment on how he has been perceived. So I try a different tack, pointing out that Eli Manning, two-time Super Bowl MVP, was criticized early in his career for his reserved demeanor.

Herbert furrows his brow. "I wish I knew people on the Giants roster that could explain what Eli Manning was all about -- how he acted in the huddle," he says. "I bet when he stepped onto the field, he had control of the offense. Because he had to. And maybe he is soft-spoken off the football field, and maybe he doesn't love all the attention, but I don't think loving the attention and needing it is a requirement to be a good football player."

So, yeah: Justin Herbert doesn't want to talk about Justin Herbert. But that doesn't mean he has nothing to say.

When the Chargers' offense jogged onto the field in Week 2 last season, CBS play-by-play announcer Jim Nantz was stupefied. "Well how about this," he said to his booth partner, Tony Romo. "Justin Herbert's the quarterback on the first snap!" Nantz wasn't the only one surprised to see Herbert instead of Tyrod Taylor, the team's veteran starter. When tight end Hunter Henry saw the rookie in the huddle, he asked him what he was doing on the field. "I was like, just let me call the play," says Herbert, laughing.

The quarterback, like the rest of the world, didn't know at the time that Taylor had suffered a chest injury during warm-ups when the team doctor accidentally punctured his lung ("I felt horrible for him," Herbert says. "I wouldn't wish that on anyone.") Coach Anthony Lynn told the rookie less than 30 seconds before kickoff that he was starting in Taylor's place; as the news trickled through the sideline, star edge rusher Joey Bosa walked over and slapped him on the back.

The first drive was a blur. Because the pandemic had abbreviated the NFL's offseason program and eliminated the preseason altogether, Herbert, who operated exclusively out of the gun at Oregon, was unusually green. He spent part of the summer in Eugene calling plays in an imaginary huddle, his brothers Patrick and Mitchell radioing in messages using a walkietalkie. Now he was lining up in SoFi Stadium, with the Chiefs' defense bearing down on him like homesteaders descending on untouched land. His teammates were awestruck. Easton Stick, the Chargers' third-string quarterback, recalls watching Herbert flip his protection early in the series and go through his progressions before checking down to running back Joshua Kelley for a 35-yard gain. "He had probably never done that a single time in training camp, Stick says.

Herbert blew everyone away in his debut, but L.A. lost in overtime to the reigning Super Bowl champs. Then, the next week, the Chargers lost again, and again ... going 2-8 over the next 10 games. Some of the losses were chaotic, and others a little freaky -- standard stuff in recent years for the Chargers, a team seemingly subject to the whims of a vindictive specialteams god. Still, optimism abounded. The results mattered less to fans than the performance of their young quarterback, and the early returns were strong. Despite playing behind a leaky offensive line, Herbert dazzled with his arm and his legs, Fred Astaire-ing his way through pockets and launching bombs crowded downfield. He broke Baker Mayfield's rookie passing record with 31 touchdowns, and the team ended the season with a four-game win streak.

While Herbert was taken sixth overall, behind Joe Burrow and Tua Tagovailoa, he did encounter a fair amount of skepticism during the pre-draft process. Many analysts admired his physical tools but questioned his decisionmaking; in his final season at Oregon, where he lacked elite weapons, the quarterback occasionally locked onto his first read before taking off with the ball. Over breakfast, I confess to Herbert that I underestimated him coming out of college, in part because I didn't properly account for the context around him compared to what Burrow and Tagovailoa were working with at LSU and Alabama. "I appreciate you saying that," he says, with a gentle smile. "It can't be easy."

Herbert says he generally tries to avoid consuming analysis or coverage of his career. Last year, the Chargers, along with the Rams, were featured on HBO's "Hard Knocks." Even though the rookie quarterback was featured in a few scenes, he says he skipped the series (Stick tells me Herbert tried to hide from the cameras). His teammates describe him as a homebody, more keen on watching movies -- he loves Christopher Nolan films, especially "Inception" and "Interstellar" -- and playing board games than going out. During camp last year, when the rookies were quarantined together in a hotel, he insisted on buying a copy of Settlers of Catan, the Risk-like strategy game where players gather resources to accrue territory, for the group. Gabe Nabers, the team's fullback, says they played nearly every night. "He loves that game," says Nabers. "He'll do anything to win."

"The first time he lost, he looked at whoever won -- maybe Gabe or me or some other guy -- and said: 'That won't ever happen again,'" recalls Nate Gilliam, a guard on the practice squad. He giggles. "I was like, 'Uh, OK ... I just met you."

Before the season started, the three rookies moved into a house near the Chargers facility in Costa Mesa. Herbert's teammates say they quickly learned that their new roommate was a something of a neat freak, with meticulous handwriting, a color-coordinated closet and a thinly veiled distaste for any sort of mess. Nabers says he has seen Herbert's temper flare up only once, when Nabers tried to abandon his grocery store cart in the parking lot. "The first time we went shopping, I was like, 'Eh, I'll leave it right here,'" he says, pantomiming a gentle push. "And he said: 'No. Take it all the way back."

Herbert, who lives alone now (he recently adopted a cat, which he named Nova, after a weapon in the video game Call of Duty), doesn't dispute this characterization. "I like things neat," he says. "Things have a place, and they should be put back where they come from." His preference for order extends to the football field, where he loves feeling confident in his ability to sort through the mess on defense and Marie Kondo his way to a first down -- pre-snap recognition, in quarterback terms. One of his favorite moments as a rookie took place on a seemingly unremarkable play, when he recognized a defensive look from the Raiders. killed the call, then reloaded it after Las Vegas adjusted to his adjustment.

"It was like a game of chess," he says. "If you could do that on every play, every drive ..." he sighs a little. "I think that's where success comes from."

Perhaps. But it also came when Herbert was immersed in chaos -- dodging free rushers and hurling passes across his body, breaking the rules that apply to less gifted athletes. His private quarterback coach, John Beck, says Herbert's natural arm talent is what enables him to thrive outside of structure. "I feel fortunate to have been around some really good throwers," says Beck, who has worked with Matt Ryan and Drew Brees. "There aren't that many people on the planet like that."

If Herbert wasn't a professional football player, he'd probably be a doctor or a science teacher. His dad, Mark, taught high school biology; so did his grandfather, who lived near the family in Eugene. Growing up, he and his brothers used to spend hours at the pond by their grandparents' house, chasing snakes and trying to trap nutria, a rat-like species of rodent endemic to the Pacific Northwest. Holly, his mother, says Herbert used to bring home various animals as pets, including one fish that jumped out of its aquarium while the family was out and died. "He was devastated," she says.

After Justin and I finish breakfast, he takes me to his parents' house, a rambler where he and his brothers grew up. One of them, Mitchell, is visiting from New York (he's a student at Columbia medical school), so the two of us sit outside, on a dusty patio set in the backyard. Mitchell points to the stretch of lawn where he used to catch passes from his younger brother when they were kids. "He was just always so athletically gifted," says Mitchell. "Justin would never say this, but people knew he was different. That's just kind of how he's always been."

Earlier in the day, I had asked Herbert how he ended up playing quarterback growing up. In his usual self-deprecating manner, he told me it was probably because his dad was the team's coach; everyone else says he was an obvious athletic prodigy, the sort of kid who could sling perfect spirals when he was barely out of diapers. At 4, he was out-throwing older boys at track and field events. At 5, he was pulling off unassisted triple plays. His high school football coach, Lane Johnson, says he first witnessed Herbert's "Rookie of the Year"-like throwing power at a little league game, when a young Justin whipped off his catcher's mask to field a bunt, barehanded the ball and threw a kid out. At the time, he was in the second grade.

Holly says she has only one memory of ever getting a call about Herbert's behavior, when a teacher phoned her to ask if she could get him to go easier on the other kids at recess. Watching him play youth soccer was a little embarrassing, she says, because her son scored all of the goals. As a boy, she says, Herbert was equally reluctant to tout his own accomplishments. "When the spotlight was on him, it was uncomfortable -- he was not attention-seeking." Holly describes Justin as a classic middle child. "Sort of the odd man out," she explains.

Herbert's aversion to self-promotion explains, in part, why he wasn't more heavily recruited in high school. After breaking his femur at the beginning of his junior year, he shot up several inches, approaching his current height of 6-foot-6. One would think a kid the size of a power forward with a Howitzer attached to his right shoulder would've enticed football programs far and wide, but Herbert wasn't heavily recruited, in part because, well, he rarely left Eugene. He visited only one quarterback camp, at his dad's request, and told his parents afterward he didn't plan on attending any more. "I don't think he fully understood how unique of a talent he was," says Beck, who notes that Herbert also didn't compete in The Elite 11, the throwing event widely attended by the nation's top prospects. "He never knew how he stacked up next to everyone else."

In the end, Herbert ended up at his dream school, Oregon, cracking the starting lineup as a true freshman under head coach Mark Helfrich. Though the team was very mediocre, Herbert was clearly very good. But when Helfrich was fired, the new head coach, Willie Taggart, declined to name the young quarterback as the starter from the jump, kindling a faux controversy when he told the media he was looking for a real leader. From that point on, Herbert was relentlessly critiqued for his understated attitude, figuratively poked and prodded all the way until the Chargers picked him in the draft. The quarterback studied biology and scored numerous academic honors, with near-perfect grades. Was he too smart? An unnamed lineman told a reporter that Herbert was extremely shy. Could he steer a team? Someone wrote a cute story about how he started a fishing club in high school. Did he like fish more than people?! (No one actually said the last thing, but you get the idea.)

It had to be exhausting. Herbert never complained in public, but others did --- teammates, coaches, friends. Joey Harrington, the former Oregon QB who was also panned for his cerebral vibe, tells me he gets frustrated watching history repeat itself year after year. "I think people have an idea of what a quarterback or leader should be," he says. "But a lot of times in the NFL, people just want you to shut the f--- up and do your job. I don't care if you're trying to motivate me -- if you don't play well, you're costing me money."

I ask him if he has advised Herbert to ignore the noise, and he chuckles. "He doesn't really care. He doesn't listen to this s---; he just does him."

It's true that Herbert mostly ignored the discourse ahead of the draft. ESPN's Desmond Howard questioned his ability to win over a locker room compared to Burrow; the quote spread like an oil spill, but Herbert says he didn't hear it until the comments resurfaced this spring, after he won Offensive Rookie of the Year. He insists he didn't care -- but concedes he did have to answer pointed queries from NFL teams, some of whom shared similar concerns. "I'd go to a meeting and they'd say, "Well, we've heard some issues about your leadership ability," he says. "I said, 'Listen, I'm myself. Ask my teammates.' I'd give them examples."

One of the stories he brought up, he says, was a moment from his performance against Washington State in 2019, when there was less than a minute left in the game and the team was down by one. "I remember being on the sideline and saying, 'We practiced this every Wednesday, the 2-minute drill. We're absolutely fine. We'll go out there, we know what we're doing." Herbert went 4-for-4 on passing attempts on the final drive, and Oregon won 37-35.

"If you can look people in the eye in the huddle and say we're fine when bullets are flying and things seem bad ... that's my idea of leadership," he says. "Being yourself. Not being a rah-rah guy. Being the same person always."

He doesn't deny that he's an introvert but contends that the label is widely misunderstood. Back in college, Oregon's offensive coordinator, Marcus Arroyo, gave Herbert a book called "Quiet: The Power of Introverts in a World That Can't Stop Talking." Herbert remembers a section about a developmental psychologist who studied hundreds of children, exposing them to stimulating noises and visuals as infants. One might expect the babies who eventually became quiet kids to turtle inward in response to hectic environments, he says, but the future introverts were actually the infants who wiggled and danced the most.

The book's author, Susan Cain, wrote: "It's as if they process more deeply -- sometimes consciously, sometimes not -- the information they take in about the world."

The day after I meet Herbert and his family, his current and former teammates descend on Eugene for a charity golf tournament he's hosting at a local country club, to benefit a nonprofit that funds youth sports programs. As the morning fog rolls off of the pines, Chargers wideout Keenan Allen, conspicuously dressed in a bright violet polo with matching sneakers, is sitting next to a buffet, plowing through a plate of biscuits and grits. I pull up a chair and ask him what it was like playing with a rookie quarterback after seven seasons of catching passes from Philip Rivers. "Phil has the knowledge, the experience," he says. "But as far as athletic ability?" He snorts. "It's not even close. The guy is throwing 70-yard bombs as he gets hit."

The wide receiver points to a play against the Raiders in Week 9 called X Tower. Herbert was supposed to throw the ball to Mike Williams on a post route, with Allen clearing space -- "running for the love of the game," he says. But when the safety abandoned his responsibility and left Allen in space, Herbert, who was looking to his left at a double-covered Williams, abruptly flicked the ball nearly 30 yards downfield to Allen, who was caught by surprise when it spiraled into his outstretched hands.

"Experienced quarterbacks wouldn't even look at that route," says Allen. Herbert's extraterrestrial arm talent has made all of the receivers work harder, he continues, because no one can take any plays off. "Now, when you're the third guy on the team, you can't think ... OK the ball is going to Keenan, so you don't have to run your route. You can always get the ball at any point in time."

Herbert is Rivers' polar opposite in more ways than one. Allen can't remember a single instance of the rookie screaming in his presence; Rivers was, of course, well known for his antics on the field. "Phil's gonna yell every play," Allen says, cackling. "His team, the other team, he don't care. Phil yellin'." But the wide receiver is quick to point out that, for all of their ostensible differences, Rivers and Herbert share the same competitive fervor, it just manifests itself in different ways. During the Chargers' losing streak last year, he says, Herbert used to sit by himself at his locker for hours after games in full pads, eyes straight ahead. "I had to tell him, 'Bro: Let it go," says Allen. "It ain't got nothing to do with you. Leave it out on the field."

Allen pauses, then adds: "It's good to have a guy like that. You know he wants to win."

While the Chargers advanced to the playoffs seven times during the Rivers era, the team made it past the divisional round only once and never reached the Super Bowl. Even when the roster was stocked with talent, the organization seemed to be mired in perpetual misfortune, or playing out a Sisyphean drama where Rivers was doomed to lead endless comeback attempts, seemingly always culminating in a shanked field goal. Between the bizarre losses, the pervasive injuries and ownership's decision to skip town, Chargers fans could be forgiven for jumping ship. But then, Herbert entered the picture, and the franchise's prospects flipped overnight. While Kansas City still looms as the favorite in the conference, there's a sense among fans -- and analysts -- that Los Angeles could be a dark horse in the playoffs.

In a league where quarterback play matters more than ever, drafting a game-changing passer is a little like finding a working compass; no matter where you are, or where your team is going, you can always find your way north. Today, the Chargers' compass is posted up on the 10th hole, hitting the same shot over and over, exchanging pleasantries with every group that stops by his tee. Allen does a double take when Herbert smacks a perfect drive over the treetops, shaking his head. "Relax, my guy!"

Herbert grins. "Sometimes you get a good one, sometimes you get a bad one."

A few minutes later, Pep Hamilton, the former quarterbacks coach in Los Angeles, pulls up in his golf cart. Herbert hits an identical shot (I watch him take the same swing about a dozen times, and almost all of them follow a similar arc), and Hamilton, now with the Texans, whistles. "Jesus, Herbert," he says. "You been doing that all day?"

The quarterback shrugs. "I've had some good ones, some not-so-good ones," he says, tossing his driver in his bag.

As Herbert's Chargers teammates pass through, I pull them to the side, looking for insights. "He's like a sponge in the building -- eats everything up, absorbs so much info, wants to know the playbook more than anything. I mean, he's a biology major," says Scott Quessenberry, a backup guard. Herbert sidles up to us, and Quessenberry gestures in his direction. "He's like: 'Do you know the lifespan of organisms in the ocean?"

"I've never said that," says Herbert.

Groups of golfers cycle in and out; the sun goes down and the tournament ends, giving way to a party next to the green. Hundreds more people show up for the festivities, lining up for barbecue and drinks and a glimpse of Dan Fouts. I spot Hamilton standing alone with a beer and ask him what it was like teaching Herbert last year. "I think he has a lot more in common with Andrew Luck than any other quarterback I've had a chance to be around in the NFL," says Hamilton, who spent just over two seasons as the offensive coordinator of the Colts. "He's a quiet leader -- he leads by example. He has an innate toughness about him, and he garners field credibility and respect as a result."

Hamilton smiles. "You can be tough without announcing you're tough."

We find a table and watch as a small crowd gathers around a makeshift stage, where a hired performer is playing covers of wedding songs. The singer strums the opening bars of "Sweet Caroline," then stops and calls for Herbert to join him. The quarterback shakes his head, but the guy won't take no for an answer, so Herbert trudges up the steps, where he's flanked by a couple of his offensive linemen. Before long, all of the Chargers still at the event have joined them; one of the linemen is belting out the chorus, the kicker is swaying with his eyes closed, and Allen is dancing with somebody's mom. A minute or so into the song, I spot Herbert fading into the background, then trying to slip into the crowd. So do his teammates, who pull him back on stage.

Step by step: Herbert focusing on footwork going into Year 3

By Joe Reedy The Associated Press August 2, 2022

COSTA MESA, Calif. (AP) — Despite being the Offensive Rookie of the Year in 2020 and then reaching the Pro Bowl last season, Los Angeles Chargers quarterback Justin Herbert still has room to improve going into his third season.

Herbert is focused his footwork. He made it a major focus of his offseason program and has continued to hone in on it during the first week of training camp.

"I think all of the drops that tie into the routes — three-step, five-step, seven-step — and being smooth in progressions and going through all of the reads," said Herbert about what he wanted to improve.

"I'm still experiencing the young aspects of playing in the NFL. I have a lot to learn, but hopefully a lot of room for improvement, as well."

Footwork has been at the top of Herbert's improvement list going back to when he was preparing for the draft. He did not take any snaps under center during his four years at the University of Oregon.

Honing in on footwork took a little bit of a backseat last season as Herbert was getting up to speed with coach Brandon Staley, offensive coordinator Joe Lombardi and quarterback coach Shane Day.

Now that he's more comfortable in the offense, Herbert's work on his footwork has become a bigger focus.

Day — also the Chargers passing game coordinator — has noticed improvement from last year's training camp to offseason workouts and the first week of preseason practices.

"The evolution of that footwork is pretty cool," Day said. "The second year, kind of once you have the offense down, then you can focus on the fundamentals. It's been working through that progression of what's best and me learning what his body does best too, because he's a top quarterback. And then figuring out how to implement all that stuff as we go."

Herbert's learning curve of learning how to operate under center is part of a process that most quarterbacks have to go through when they come into the NFL. With most high school and college programs running their offense out of the shotgun, the learning curve can be steep and often begins during the pre-draft process and the scouting combine.

Even with getting up to speed with a new offense, Herbert was one of the league's top quarterbacks last season. He tied Tampa Bay's Tom Brady for most 300-yard games (nine), was second in completions (443) and passing yards (5,104), and third in passing touchdowns with 38.

Herbert also has the most completions, passing yards, passing touchdowns and total TDs through the first two seasons of a career.

Center Corey Linsley and wide receiver Mike Williams said they have noticed Herbert being more vocal during the first week of camp.

"In the walkthroughs and out here in practice and everything, he is definitely in tune a little bit more with some of the suggestions that we've made," Linsley added. "From an adjustment standpoint, that's something that he's shown in the early few days of camp and even in the offseason in OTAs and stuff. We're like, 'Hey, man, if you see it, call it. We're good. As long as we're on the same page, we're good. Make the call."

Herbert's biggest goal this season is to get the Chargers into the playoffs for the first time since 2018. Los Angeles looked as if it was going to get there last year before dropping three of the final four.

Being in the same offense for the second straight season is an advantage, but the Chargers have a tough start to the season. They host Las Vegas on Sept. 11 before a short week and trip to Kansas City for a Thursday night game on Sept. 15.

"You just have to compete and you have to execute when it matters most. Unfortunately, we fell short of that, but I think we have the team, and definitely the pieces," Herbert said.

"We're miles ahead of where we were at this point last year, so now we're focusing on things that are maybe a little more tough or challenging to tackle, but I think we're where we need to be right now."

Chargers' Justin Herbert: 'I need to be the best quarterback that I can be'

By Elliott Teaford Orange County Register September 3, 2022

COSTA MESA — Practice was done, but quarterback Justin Herbert was not.

Chargers players, coaches and staff members began drifting away from the fields at Jack Hammett Sports Complex after the second of two joint practices with the Dallas Cowboys last month. Cold drinks and a snack or two or three awaited them all after a long session under the midday sun.

Herbert stayed put.

One throw followed another, tight spirals to a number of receivers.

Five minutes passed.

Ten minutes passed.

Fifteen minutes passed.

"You see him, he stays, like, an hour and a half after practice just throwing the same route over and over and over," Chargers wide receiver Keenan Allen said, watching Herbert from afar while others ran pass patterns. "If there's not a spiral, he'll just keep throwing the same one."

Twenty minutes passed.

"He's not only a tremendous talent, but I think it's just the way he plays," Cowboys coach Mike McCarthy had said one day earlier when asked for his assessment of Herbert. "He has a lot of juice, a lot of energy. Both in the pocket and out of the pocket, obviously, he can make any throw on the field."

Thirty minutes passed.

Finally, Herbert called it quits.

"I need to be the best quarterback that I can be," Herbert said when asked about his post-practice routine. "I go after practice and if I miss my throws that day, it's important to me to figure them out and take care of my body, as well. I'm going to go ice and make sure I'm ready to go tomorrow."

Many minutes earlier, Allen had marveled at Herbert's commitment.

Sort of.

"It's crazy," Allen said

What's crazy?

"I don't know," said Allen, entering his 10th season in the NFL, all with the Chargers and the first eight with longtime quarterback Philip Rivers

"Philip never stayed after practice to throw the ball. Philip put in the work, but this guy (Herbert) is out here, like, an hour and a half, just throwing the same route over and over and over."

Rivers, Herbert's predecessor, completed 65% of his passes for 63,440 yards and 421 touchdowns in 244 career games over 17 years in the NFL, all but one with the Chargers. Rivers never threw for 5,000 yards in a season.

Herbert did last year.

In fact, no one in Chargers history had thrown for 5,000 yards in a season until Herbert threw for 5,014 yards in 17 games last year – not Rivers, not Dan Fouts, not Stan Humphries, not John Hadl and not Drew Brees. Fouts set the team record of 4,802 yards in 16 games in 1981, one fewer than Herbert.

"So impressed with Justin, frankly, last year when we played them," the Cowboys' McCarthy said, referring to Dallas' 20-17 victory on Sept. 19, when Herbert completed 31 of 41 passes for 338 yards with one touchdown and two interceptions. "I think it's like any player in this league. You watch them on tape and there's no emotion. You don't really feel that energy that's out there."

It was a different story while watching Herbert live.

"I was just so impressed with him in our game last year," McCarthy said.

WHAT MAKES HIM GO?

Herbert, 24, was selected to the Pro Bowl in 2021 in his second season with the Chargers, who drafted him sixth overall in the 2020 draft following his stellar career at the University of Oregon. There's been preseason chatter that he could be an MVP candidate when this season is done.

"My personal goal is just to be the best quarterback and teammate that I can be," he said on the opening day of training camp July 27. "I try not to look too much into statistics. I think that can kind of skew or throw you off from what you are trying to accomplish. As long as I work hard and do the right things on and off the field, I think we'll be in good shape."

Last season, Herbert's record-setting yardage coupled with a 65.9% completion percentage and 38 touchdowns. They were counterbalanced by 15 interceptions, a 9-8 record, a third-place finish in the AFC West and falling one win short of the playoffs.

Perfection, as a goal unto itself, can be elusive.

Or it can prove to be maddening at best or counterproductive at worst.

So, how does Herbert balance a desire to be the best with inevitable mistakes?

"It's an interesting thought because I always tell myself that I made it further than I ever thought I was going to," he said. "At this point, if I just do my best, I can't complain. I go out there and if I work as hard as I can on every single rep and I go out after practice, I can fail and still be proud of myself."

Improvement when you've reached the peak of your profession can be difficult, too. As a rookie, with a Rose Bowl victory, a golden arm, fleet feet and a sparkling résumé, Herbert still had to prove himself in the NFL. As a second-year player, he had to raise his game to another level, and he did.

Spectacularly, in fact.

What comes next? How many more steps can Herbert take in Year 3?

"He's pretty good, he's pretty good," Chargers wide receiver Mike Williams said, laughing while repeating himself for emphasis. "But, yeah, we can unlock some more stuff this upcoming season. We haven't gotten to the playoffs or the Super Bowl with him, so, yeah, we're looking forward to that."

Herbert has become more vocal, more assertive and more of a leader in his third training camp, according to center Corey Linsley, who is in his second season with the Chargers after seven years snapping the ball to quarterback Aaron Rodgers with the Green Bay Packers.

'It's more of an attitude," Linsley said of Herbert. "Yeah, he says stuff. It's not like he doesn't rally the team up. It's his calm, that sort of confidence where it doesn't need to be said a whole lot. You just see it in his eyes. This guy is in the zone. That's what you see day in and day out where we all rally around him."

Then there's that arm of Herbert's. Have we mentioned his strength and accuracy?

"Justin hits you in the chest every time," Chargers wide receiver DeAndre Carter said. "There's not too much to get used to – just catch the ball when it comes. It definitely makes it easier. He can throw that thing in there. Probably about 102 miles per hour. If he played baseball."

THE BACKSTORY

As a matter of fact, Herbert did play baseball while at Sheldon High School in Eugene, Oregon. He pitched Sheldon to the state 6A championship as a senior and earned second-team all-state recognition, which makes one wonder who was picked as the state's first-team pitcher.

Football runs through the Herbert family like the blood coursing through their veins, so that was the direction Justin headed after high school. He landed at Oregon after initially hoping to join his older brother, Mitchell, at Montana State. His father, Mark, had played at Montana and his grandfather, Rich, played at Oregon.

After Herbert's record-setting career with the Ducks, the Chargers selected him as the heir apparent to Rivers, who signed with the Indianapolis Colts for his 17th and final NFL season on March 21, 2020, less than a month before the draft. Herbert then started 15 games as a rookie.

Brandon Staley replaced Anthony Lynn as the Chargers' coach after the 2020 season, and Staley's union with Herbert has been strengthened with each passing day. Not that Herbert has changed in any great way, mind you, but Staley can't help but notice his growth and maturity over the past weeks and months.

If there's increased pressure on Herbert's 6-foot-6, 236-pound frame to win this season, to march the Chargers into the playoffs for the first time since they went 12-4 in 2018, it wasn't apparent to Staley as training camp unfolded. Herbert is the same, no different in meaningful ways. "He's just so steady," Staley said. "He's handling it like he did the first time I met him. He's a fierce competitor. His intangibles are by far his best quality – the head that he has on his shoulders. There's nobody's standards that will ever, ever meet his own. That's what makes him such a good player and such a good teammate.

"He knows how important it is to be one of the guys. I think that's why his teammates and his coaches appreciate him so much. Because it's never about him. He wants it to be about our team, our unit on offense, our fans. When you have a humble superstar like him, it sure helps."

No question, expectations of Herbert have increased for his third NFL season.

Blame him. He's the one who set them.

Facing pressure appears to be old hat for young Chargers quarterback Justin Herbert

By Jeff Miller Los Angeles Times October 7, 2021

The breakdowns were unfortunate, glaring and — in the words of offensive coordinator Joe Lombardi — "really silly."

Twice Monday, Justin Herbert faced almost instant pressure because of failures in the Chargers' pass protection.

The plays resulted in a short completion and a sack, the sum total being a loss of one yard.

But despite his offense going backward, Lombardi explained that what Herbert avoided on those plays was much more significant: calamity.

"That's not easy to do, what he did in those situations," Lombardi said. "So his ball security and clock in his head, those things were just outstanding."

Herbert has gone back-to-back games — victories over AFC West rivals Kansas City and Las Vegas — without a turnover.

With 38 attempts by Herbert in each game, the Chiefs and Raiders sacked him only three times, that number aided by the quarterback's ability to make quick decisions and even quicker passes.

"He's just got that instinct, that feel, that awareness that I'm not sure you can really teach," Lombardi said. "It's a nice security blanket as a play caller to know that he's gonna not let a lot of bad things happen if something breaks down in front of him."

At Oregon, Herbert was known as a quarterback who could make plays in structure. NFL scouts were less convinced of his ability to salvage situations gone wrong.

Since debuting with the Chargers in Week 2 last season, Herbert repeatedly has mocked any such concerns. He has been among the league's best when under pressure or off script.

"The most impressive thing about him is how quickly he processes the information," Lombardi said, "how quickly he gets rid of the ball."

After the Chargers' Week 3 win at Kansas City, Lombardi said a late-game situation involving the clock reminded him that Herbert is in only his second season.

On Thursday, Lombardi says the opposite is true when it comes to Herbert recognizing and solving issues that arise in a sudden moment.

"He seems like a 10-year veteran when you get to that aspect of the game," Lombardi said, "just his ability to figure out where the ball should go."

Last year, before the Chargers played at New Orleans, Lombardi said he met on the field with Shane Steichen. At the time, Steichen was the Chargers' offensive coordinator and Lombardi was a Saints assistant.

During their conversation, Lombardi said he asked Steichen when he realized the Chargers had something special in Herbert. The answer: right away.

"You could just tell he had an instinct for who was open and where to go with the ball," Lombardi said. "I don't know how to explain it. It's pretty rare for someone as young as he is."

Herbert will make just his 20th NFL start Sunday when the Chargers play the Cleveland Browns at SoFi Stadium. He won't turn 24 until March.

Head coach Brandon Staley this week praised his decisiveness and strength in securing the football when he does get hit, calling Herbert's calm amid chaos "the beauty of Justin."

After some early issues in the red zone, the Chargers have scored touchdowns on eight of their last 10 trips inside the opposing 20-yard line. One of those failures came when Herbert took a knee to end the game Monday.

Herbert has seven touchdown passes — to five different receivers — over the last two weeks.

For the season, the Chargers' offense is four for four on fourth down. Herbert has passed for three of those conversions and run for the other.

Since he took over as their starting quarterback, the Chargers are 7-2 — with six wins in a row — when Herbert doesn't turn over the ball.

"You can't minimize the importance of him taking care of the football," Staley said. "It's an 11-man operation, but he's at the heart of it all."

Justin Herbert, Chargers' new offense could thrive thanks to his study skills

By Gilbert Manzano Orange County Register September 11, 2021

Nate Gilliam and Gabe Nabers had an awkward situation when Justin Herbert asked what they planned to do for housing during their rookie season with the Chargers.

Gilliam and Nabers already had plans to live together. They didn't expect the prized first-round rookie quarterback to be interested in being anyone's roommate.

"I think we found a place," Gilliam recalled telling Herbert when he revealed his plans with Nabers.

Herbert's response, according to Gilliam: "Oh, so you don't want to live with me?"

Gilliam and Nabers didn't mind making room for one more because they had become close with Herbert during training camp. They played video games, board games and ate together while staying at the team hotel.

"We didn't know that was an option," Gilliam, an offensive lineman on the Chargers' practice squad, said about living with Herbert. "We just didn't know that was actually going to come together. I think we went to dinner and we talked it over then."

The three rookies moved into a place near the team's facility in Costa Mesa and added to their teammate bonding activities by hosting a feast on the days following wins last season. The roommates cooked a "victory brisket" for the main course.

"He won't take credit for it, but he's like the head of the operation when it comes to cooking the meat," Nabers, a fullback, said of Herbert. "I'm like the sous chef and sides guy. I'm the ultimate sides guy."

The college-like atmosphere helped Herbert stay centered while dealing with the rigorous demands of being a starting quarterback in the NFL. But Gilliam and Nabers quickly learned that any roommate activities needed to be planned for early in the week.

The closer it got to game days, the more time Herbert spent in his downstairs office analyzing film and preparing for that week's opponent.

"We'd get home and he'd be in his own zone," Nabers said. "Me and Nate would have our own things that we do and I'd be in my room watching film. ... But Justin would always be downstairs in his office watching film."

Occasionally, Gilliam knocked on Herbert's door and asked if he could pick his brain on what he's seeing on film.

"With that guy, you have to give him space," Gilliam said. "Let him focus. Let him do his own thing. You can chime in. He's not going to be standoffish. ... But with those kinds of people, I feel like they just see it quicker than others in the sense that they see the big picture.

"For him, he sees the coverages. He sees certain things a different way. ... He just picked it up a little bit quicker than the normal person."

That meticulous preparation is why Herbert had instant success when he was thrust into the starter's role in Week 2 last season without getting any first-team snaps in training camp. His ability to quickly process how defenses are attacking him helped him sustain that success and deliver a record-setting rookie season.

But Herbert, 23, is starting from scratch for his second season with a new coaching staff and another scheme to learn.

He won't catch the Washington Football Team by surprise in the season opener on Sunday at FedExField. All of the Chargers' 2021 opponents have a year's worth of film on the strong-armed quarterback, but Herbert doesn't rely solely on his physical gifts to beat opponents.

He welcomes the challenge of adjusting to the adjustments defenses are sure to make against him this season.

RISK FOR LONG-TERM REWARDS

Herbert broke several NFL rookie records and earned Offensive Rookie of the Year honors under the guidance of former head coach Anthony Lynn and his staff.

The Chargers fired Lynn after Herbert's memorable rookie year because the team had back-to-back losing seasons and the front office didn't view Lynn and his staff as innovative enough to take Herbert to the next level.

By hiring a new coaching staff, the Chargers risked disrupting Herbert's comfort zone. Too many times young quarterbacks regress because they were forced to learn a new offensive system.

But that was likely never a significant concern for Chargers ownership and General Manager Tom Telesco after they witnessed what Herbert was able to do without an offseason program during the pandemic and without any starter's reps before being notified just before kickoff that he would make his debut against the defending Super Bowl champion Kansas City Chiefs in Week 2.

A revolving door at offensive coordinator has derailed the careers of many promising quarterbacks, but learning a new system hasn't been an issue for Herbert. Consuming new knowledge has become one of his strengths.

"That's a skill," Nabers said, "being able to drop some information and just fully let the new information flood your brain. That's a skill. I think that's something (Herbert's) been pretty good at "

Herbert is in the process of learning his fifth offensive system in the past six seasons. He had three head coaches in four seasons at the University of Oregon and is now with his second NFL head coach.

Herbert, a three-time Academic All-American at Oregon, credited his study habits for being able to transition to different offensive systems.

"I think it goes back to school and having good study habits," said Herbert, a biology major who had a 4.01 cumulative grade-point average in college. "Being able to try and pick things up quickly, you have to work hard. You have to put the work in to get it figured out."

Disrupting Herbert's comfort zone after his historic rookie season was likely worth the risk for the Chargers because of his proven study habits and his new teachers.

The well-prepared Herbert is now working with Chargers coach Brandon Staley, a defensive mastermind with a knack for being ahead of trends, and offensive coordinator Joe Lombardi, who has extensive knowledge of the New Orleans Saints' offensive system, one of the most successful schemes in the league over the past 15 years.

Lombardi, Staley, quarterbacks coach Shane Day and offensive line coach Frank Smith spent the offseason program and training camp building off the Saints' scheme as a foundation and tweaking it to fit Herbert's strengths.

Lombardi spent 12 of the past 14 seasons as a Saints assistant coach. He was the quarterbacks coach for 10 of those years and got to coach Drew Brees, Teddy Bridgewater, Taysom Hill, Jameis Winston and Chase Daniel, who is now a backup quarterback with the Chargers.

"It's a very sophisticated offense, but the foundation is the same," Daniel said about comparing the Chargers' and Saints' schemes. "We're going to do stuff that Justin might do better than Drew Brees and vice versa. What Joe does is fit the offense to the quarterback. He got spoiled for so long being with Drew for 12 years. But this No. 10 of ours is special. He can throw just about every ball on the football field.

"I know Justin's excited about (the new offense). It's a lot of studying, a lot of work for a quarterback in this system. You literally have to know every single bit in the run game, the pass game, play-action game, screen game. Justin's been studying his butt off for that. It's going to be fun when the live bullets start flying."

The complex scheme and rotating personnel groupings at a rapid pace might be the toughest system Herbert has ever been asked to grasp, but he's embraced the challenge.

"It's never easy and I wouldn't really want it any other way," Herbert said. "It's obviously a tough scheme that we have to learn, but all of the guys here, they put in a lot of effort. I think it's been going pretty well so far."

'EVERYBODY GETS LOVE'

Chargers wide receiver Keenan Allen was in the process of explaining what makes this offensive system different from others when he realized Nabers was being featured in this offense.

"We got different personnel groupings," Allen explained. "Gabe's getting catches out there. ... Obviously, that's Herb's guy. He's getting catches on hitch routes. That's a fullback, by the way."

Allen doesn't want to lose targets to a fullback, but he understands the more other players contribute, the better it's going to be for him and Herbert in the long run.

"Everybody gets love in the offense and that's good because, obviously, I get doubled a lot," said Allen, a four-time Pro Bowl receiver. "Mike (Williams) gets doubled sometimes in the red zone. Jared (Cook) will get doubled in the red zone. (Austin Ekeler) gets doubled sometimes, so if everybody is getting the ball, it's hard to pick who to double, so it'll open up some matchups."

Nabers is Herbert's guy, as Allen mentioned, but they're no longer roommates. All three moved into their own homes for their second NFL season. Nabers and Gilliam won't have to worry about disrupting Herbert's "locked in" film sessions. Herbert has a new home office, but the results on the field have been the same.

Herbert has gotten his teammates in the right places and has executed the fast-paced offense smoothly in practices, according to his teammates.

"We're going to utilize his big arm," Lombardi said about taking downfield shots. "We're keeping the defense on their heels, especially when a new personnel group comes in while you're in the huddle. By the time they figure out who's in the huddle, they're trying to get their call in. We'll already be breaking and then the ball snaps. It gives (opposing defenses) less time to think, the faster you can change personnel groups.

"They're always looking for tendencies. Like when we're in this personnel grouping, this is the call we like to make. The less time you give them to think about it, the better."

Nabers expects the Chargers to have a variety of personnel groupings, including multiple tight ends on the field and an empty backfield.

"Any offensive coordinator is going to want to utilize Keenan, but a lot of our schemes last year were to try to get him and some of our main dominant playmakers the ball, which you always want to do, but I think the difference in this offense is this offense is trying to highlight where you're weak," Nabers said. "So week-to-week we're going to try to find where is the weak point in a defense?

"And we have weapons at every spot. ... There's definitely different ways to get everybody the ball. It's not an offense where you're asleep on some plays. 'I know I'm not getting the ball.' If you have that mindset then you're going to get hit in the back of the head with a ball because you never know when it's coming."

ROOM FOR IMPROVEMENT

Herbert had a prolific rookie season, but he had some struggles when facing defenses with complex disguises.

But Herbert should improve in that area after spending an offseason with a defensive coach who thrived with disguises. Staley turned the Rams into the top-ranked defense in the NFL last season when he was their defensive coordinator.

Staley has made sure to throw as much as possible at Herbert and the offense during practice.

"They've done such a great job disguising their looks," Herbert said about Staley's Chargers defense. "That's what they do such a great job of. They're really well-coached and they have some really talented guys on that side of the ball.

It's a special opportunity for us to go against them because they're going to make us better and, hopefully, we'll be able to do the same thing for them. Just to be able to see it, see their fronts, all of the different personnel and what they're able to do, it'll make us better."

Staley attempted to confuse Herbert, but he quickly realized how much he has improved from his rookie season.

"What I'm aware of is that on defense, your margin for error is so much smaller against the caliber of a quarterback like Justin Herbert," Staley said. "The margins are so small and you have to be so much more precise. That's really bringing out the best in our defense, especially from a coverage systems standpoint because he can hit any throw that's tightly contested. If you're not tightly contested, those are layups for him. I think it's really bringing out the best in our defense."

The Chargers' new offensive scheme has evolved since the start of training camp and the test trials in practices have concluded. The updated scheme launches Sunday and mistakes will likely occur against a stacked Washington defense led by Chase Young and Montez Sweat, but adjusting on the fly is what Herbert does best.

"It's obviously a tough situation when you lose a coaching staff that you've become close with," Herbert said. "It's never easy. But you have to look at it as a good opportunity to learn more about football. All of these schemes and all of the things that they bring are going to be different. You get to see more football, you get to learn more. I think that aspect of my background has helped me."

Daniel said Herbert didn't speak much when Brees met with the Chargers' quarterbacks on multiple occasions in the summer. Herbert, as he often does, was listening and letting Brees' knowledge flood into his brain.

"He's probably one of the smartest young guys I've been around in terms of knowledge," Daniel said.

Herbert's football IQ and study habits helped launch his NFL career. Now, those tools should help him sustain success with a new offensive scheme in 2021.

Justin Herbert went from 'Justin Who?' at Oregon to a Chargers standout in five years

By Jeff Miller Los Angeles Times July 27, 2021

He went from No. 2 on his team to No. 1 in his league, collecting numerous franchise and NFL records during a wholly unexpected offensive rookie of the year season.

Stunning as it was, fast-tracking is nothing new to Justin Herbert, who arrived as the sixth-string quarterback at Oregon and bolted into the starting lineup only six games into his freshman year.

To appreciate how meteoric the rise of the Chargers quarterback has been, consider that it was in August of 2016 that then-Ducks wide receiver Darren Carrington called him this:

"Justin, the freshman from Eugene. I forget his last name."

Just five years ago — Five! — even one of his teammates didn't know it was Justin "Herbert." This week — as the Chargers gather in Costa Mesa for the opening of training camp — all of football knows him ... and well.

Last season, Herbert produced more passing touchdowns (31), total touchdowns (36) and 300-yard games (eight) than any NFL rookie in history.

He finished with more yards than Aaron Rodgers, better accuracy than Patrick Mahomes and a higher rating than Philip Rivers.

He was at his best under pressure, on third down and in prime time.

So, entering Year 2, Herbert is expected to be, ah, better?

"There are no guarantees in this league," said John Beck, Herbert's personal coach. "There are a lot of guys on the other side of the ball getting paid a lot of money to stop you. And, as a quarterback, you need your teammates too. But, in terms of what Justin can control, he has a great chance to be an amazing quarterback in this league for a long time."

The Chargers have a new coach in Brandon Staley and a new offense that is more nuanced and places additional responsibility on the quarterback. Herbert has admitted he has a lot to learn, even as a former straight-A student.

Beck, who works with Herbert at 3DQB in Huntington Beach, predicted any stalling in 2021 will be the result of the transition to a new scheme rather than the development of the orchestrator of that scheme.

"Justin's going to be an improved football player, no doubt," Beck said. "He's certainly going to be a better quarterback. If there are circumstances where the road becomes bumpy, I would believe it would be him getting accustomed to the new offense and he and his teammates building chemistry in a new system."

Herbert, 23, faced few expectations last July. Yes, he was the No. 6 overall pick, but the Chargers already had veteran Tyrod Taylor and the full intention of starting Taylor for the foreseeable future.

Things changed in Week 2 when Taylor was sidelined by a pregame medical accident minutes before kickoff. Herbert started and performed convincingly enough that he missed just four offensive snaps the rest of the season.

Today, everyone is forecasting greater things as he prepares to operate behind a rebuilt offensive line projected to make Herbert's life easier.

He suggested that muting the outside chatter won't be a problem. Herbert insisted he'll listen only to those whose opinions matter — family, teammates, coaches — just as he always has.

This is a player who grew up grounded in leafy, tree-lined Eugene, who has experienced broken bones and busted seasons, who had only one personal coach before joining up with Beck last year.

When he was in school, Herbert worked with one guy for one hour and, \$100 later, told his father Mark that the money could be better spent elsewhere.

"The way you manage expectations is the outside expectations will never, ever, ever approach your own," Staley said. "We just focus on him being as good as he can be, on him being himself, not trying to be somebody [else]."

Herbert, according to those who know him well, never has been anything but himself, even in the aftermath of his glorious 15-game NFL debut.

He returned to Oregon this summer and hosted a charity golf tournament that benefited KidSports, a local nonprofit that provides athletic opportunities for children and is the place where Herbert first experienced organized football.

His tournament sold out so fast that the field had to be expanded. More than \$150,000 was raised by Herbert and his fellow "celebrities," a group that included star wide receiver Keenan Allen along with several other Chargers.

"I was as proud watching him give back through the golf tournament as I was watching him play last season," Mark said. "There are just some bigger things in life. I think he's on the right path to seeing that."

Herbert's father never expected his middle son to be an NFL star. The family lives practically within the shadow of Autzen Stadium, home of the Ducks and Herbert's stated ultimate destination growing up.

The NFL? That's a five-hour drive away in Seattle.

Until traveling to Denver to watch the Chargers in Week 8 last year, Mark hadn't been to an NFL game since the late 1980s. He often has pondered how and why so much good has happened to his son so quickly.

He said he considered the professional fate of other notable Pac-12 quarterbacks — think Josh Rosen and Sam Darnold — and wondered, "Why him? Just dumb luck?"

"This is all new to us," Mark said. "We're just grateful and gracious that the path he's on seems like the right one. We're just parents happy that he's succeeding. Whatever it is, we're grateful for it and I think Justin is too."

It is an adjustment, your unassuming son suddenly sought for television commercials and gaining fame for things such as his latest haircut or ability to barbecue brisket.

A couple of days before the show this month, Herbert turned to Mark and said, "Dad, did I tell you I'm going to the ESPYs?" Mark went online to find out his son had been nominated for an award.

"That's the way he is about a lot of things," Mark said. "It's like, you don't need to tell anyone how good you are. If you're really any good, people are going to know."

For a player who seems to have everything and more, Herbert has experienced empty moments.

He broke his leg in high school and missed most of his junior season. He fractured his collarbone as a sophomore at Oregon. His first Ducks team finished 4-8.

There were times in college when Herbert questioned whether he belonged on a Power Five football field. At the 2020 draft combine, he said he didn't know if was ready to be a starter in the pros because he'd never played in the NFL.

That admission generated outside doubt, former linebacker and current television analyst Emmanuel Acho saying Herbert "could potentially be one of the biggest mistakes of the draft."

Beck was instrumental in cultivating Herbert's belief in himself, along with his talent. The two bonded quickly, Beck explaining that they are "both thinkers" and learned in humbled environments rather than at elite camps.

"You just simply played ball," said Beck, 39, a former NFL quarterback.

"That's how you came up. We both came from a place where nobody's telling you how great you are. You're just self-motivated."

In June, about 16 months after Herbert admitted he didn't know if he could play in this league, Staley said the most impressive thing about the young quarterback was his presence.

He called Herbert "a commander in the offense" and pointed out how comfortable he looks going into and coming out of the huddle and making calls at the line of scrimmage.

All of this adds to the growing notion that this should be a second NFL season more special than the record-setting first.

"Justin has all the tools that you would want," Beck said.

"He's a smart kid. He's very determined. It means a lot to him to play well. He's fully invested. ... He's exactly what you want when you pick a franchise quarterback."

At football's highest level, Herbert is on his way to establishing his game, just five years after someone in his huddle didn't know his name.

Acts of Kindness: Justin Herbert hosts golf tourney to raise money for Kidsports

By Kendall Bartley NBC16 KMTR (Eugene, Ore.) April 9, 2021

EUGENE, Ore. - It's where Eugene native Justin Herbert started his football journey - Kidsports, a local nonprofit providing youth sports programs for kids in our area.

Now the former Sheldon Irish and Oregon Duck quarterback is entering his second year in the NFL with the Los Angeles Chargers.

The hometown hero is now giving back to the nonprofit by hosting The Justin Herbert Golf Invitational.

"Eugene's always been my home and I've loved that community and they've given me so much," said Herbert. "If I have even the slightest chance at giving back and helping them, I'd love to do it."

The Justin Herbert Invitational is on July 8th. It has a huge goal of raising \$100,000 benefitting Kidsports.

Bev Smith, the executive director of Kidsports was ecstatic: "First of all, it's incredibly heartwarming, and secondly, it just falls in line with the type of person Justin Herbert is and the family from which he leaned most of his values and principles."

Justin partnered with Kendall Auto Group, which is the presenting sponsor.

"When we partnered with Justin and talked about putting on an event that would help support the community, it didn't take any conversation at all for us to decide if Kidsports would be the right fit," said Amy Newport, the community relations specialist with Kendall Auto Group.

Kidsports was the program Justin grew up with.

"As Justin talked about an interview this year when he was going through some losing with the Chargers," said Smith, "he mentioned that he had learned the importance of winning and losing and how to manage that through Kidsports. So, really what we would like our kids to learn is that sometimes you win, sometimes you learn, and the rest of the time you should be having fun - and I think that's why Kidsports has managed to maintain its presence in the community for so long."

Kidsports is a fun program that builds friendships and stability.

As Justin explains, "I think it's huge because I take a look at my life and without football, baseball and basketball, I don't know what I'd do. I'd be in school and definitely learning, but football has been such a big part of my life and there are people all across the city that, given that same opportunity, they can shine. If we're able to provide that for them, I think it's a great opportunity."

Now, Justin is hoping this golf tournament will provide just that.

"All of the money, all of the proceeds will go to making sure that every kid will have a chance to play."

Smith explained what the money would mean to Kidsports.

"It would benefit us in all kinds of ways," she said.
"Certainly we want and would love to fund free; we would love activities for children to be free, particularly for low income families, particularly families who have been affected by COVID-19 and the fires in our community. We try to find ways to get kids out here to play."

The goal of \$100,000 can go a long way, and Newport believes they are well on their way with fundraising already.

"I believe I'm being conservative in saying that we are going to blow that out of the water."

The Real-Life Diet of Chargers Quarterback Justin Herbert, Who Lives on Subway Sandwiches

By Emily Abbate GQ Magazine November 19, 2020

The 2-7 Los Angeles Chargers are not having an amazing season. That having been said, their rookie quarterback Justin Herbert is doing an impressive job under center. He's being touted as the front-runner for offensive rookie of the year, and if you've got him on your fantasy team, you're probably doing a little dance every Sunday. The issue seems to be on the other side of the ball—the Chargers are excelling at blowing leads. Still, the former Oregon Duck says he's just grateful to be doing what he loves every single day.

"I'm honored to be playing for a great organization," he says. "Every week is another opportunity to play the game and I'm ready to get after it." GQ caught up with him recently to chat about his diet, which involves lots of teamcatered meals and a steady rotation of fast-food sub sandwiches.

GQ: When are you up in the morning?

Justin Herbert: The day starts out pretty early. I wake up at about 5 a.m., immediately brush my teeth and head out the door. I live about 15 to 20 minutes away from the facility, and I really look forward to the drive because it gives me a chance to just listen to music and unwind.

I can't eat very much in the morning. I kind of have a weak stomach, so maybe I'll reach for a Gatorade protein bar or two. I usually stick with the chocolate peanut butter flavor. We lift at 6 a.m. for about an hour, and then we'll have a couple of meetings. I usually have just the right amount of energy to get through all of this, and then at 9:00 or 10:00, I'll have two slices of wheat toast.

Are you big on hydrating?

Definitely. I drink a lot of water throughout the day. Normally it's about five or six bottles. I try to drink at least one right when I wake up. I think hydration is really important, and we've done a good job of integrating that.

When you say "we've done a good job," who is the "we" that you mention?

Well, we have a team nutritionist, but I really just mean the team. We make it a point to drink plenty of water.

Have you ever worked one-on-one with anyone to chat about your nutrition?

When I was training prior to the draft, I used a couple of food services that catered meals and had prepackaged meals ready to go for the day. When I did that, I was focused on low-dairy, low carb diets. It was a lot of protein. Now, since we're in season, I try to maintain my weight, and in that process I need to kick up the carbs a little bit

What's for lunch?

We'll have whatever the team normally caters. So maybe it's a sandwich or it's rice and chicken—something along those lines. In the afternoon, I'll usually stop by the smoothie station that we have at the facility. In my smoothie, I put in strawberries, banana, mango, pineapple, Greek yogurt, and vanilla whey isolate protein powder.

So you're a fruit smoothie but a peanut butter chocolate protein bar guy?

I like to mix it up, you know?

And dinner?

At night after we get off, I normally just honestly stop at Subway. That's kind of what I've been living off for the past couple of weeks. Normally I'll get two sandwiches. One is a steak and cheese and then the other is the chicken bacon ranch, both on their Italian herbs and cheese bread. It's been working for me. It's a good thing to pick up on the way home.

When you're not grabbing Subway, what are some other things you may do for dinner?

If I have enough time, I'm definitely barbecuing. I've got a Traeger grill in my backyard and a bunch of Snake River Farms meats. Any time I get a chance to throw some of those on the grill, it's pretty great.

Do you have a sweet tooth?

I'm a big fan of mint chocolate chip ice cream and peanut butter cookies. But I've done a pretty good job over the past couple of months of staying away from that. Probably because I call it a night pretty soon after dinner, like at 8:10 or so. I get home at about 7:45. So I'll have dinner for like 15 or 20 minutes, and then it's always right around 8:10 that I turn the lights off.

That's pretty impressive.

I'm normally a night person and waking up early in the morning is not easy for me by any means. But it kind of comes with the job. It's something I have to do. So it's something that I've had to practice and it got easier over time. But it's still not easy at all.

Justin Herbert's misinterpreted personality becomes Chargers' gain

By Gilbert Manzano Orange County Register October 31, 2020

Jana Prikryl, the director of general science at the University of Oregon, didn't realize she had helped Justin Herbert change his major until a peer advisor identified him with a scream.

"Oh, my God, that was Justin Herbert," Prikryl recalled hearing when the 6-foot-6 Oregon quarterback left the office.

Herbert, now a star quarterback for the Chargers, submitted his change-of-major form to switch from biology to general science. Herbert was the second future NFL quarterback that Prikryl had assisted. Marcus Mariota was a general science major at Oregon a few years before Herbert.

"Embarrassingly, I did not know that he was Justin Herbert," Prikryl said in a phone interview last week. "I knew we had Justin Herbert and I knew he was fantastic, but I didn't put the face to the name."

Prikryl shouldn't be embarrassed. Not many knew of Herbert before he became a star at Oregon and the latest NFL rookie sensation.

Even now, as more become familiar with the name, not many truly know Herbert. Although, there were many guesses about his personality in the lead up to the 2020 NFL Draft.

Herbert was described as an introvert, also known as a shy person, and few NFL teams want a shy quarterback. But that didn't stop the Chargers from selecting Herbert with the No. 6 overall pick in April's draft.

They were well aware of Herbert's physical gifts, just like the other 31 teams, but perhaps the Chargers dug deeper in getting to know Herbert as a person.

"I think a lot of introverts get labeled with that word shy, lack of leadership," Chargers coach Anthony Lynn said. "My son is an introvert, so I raised one. I know what the tags are, but you just look at how people respond to them. That's all you need to know."

The Chargers did their personality research on Herbert and are now getting rewarded for it with weekly touchdown passes from his rocket right arm.

"Ultimately, this guy is just very talented," said Denver Broncos coach Vic Fangio, whose team hosts Herbert and the Chargers on Sunday. "Looks to me like he's made up of the right stuff to be a quarterback in the NFL, and fortunate for (the Chargers) and unfortunate for us, I think they found their quarterback for the next 10 to 15 years."

Herbert has only started five games, but he's played so well that questions are now being asked. How did a quarterback who is enjoying a historic NFL start that rivals Patrick Mahomes and Dan Marino become available at No. 6 for the Chargers?

Why didn't the Washington Football Team take Herbert second overall and why didn't other quarterback-needy teams leapfrog the Chargers in the draft order to take him?

Many draft experts described Herbert as having all the physical tools, but somehow that wasn't enough to shake the introvert label that hung like a dark cloud.

Of course, it wasn't all because of Herbert's quiet demeanor, but it likely played a part in why teams were skeptical, and it goes to show that swagger isn't everything. Sometimes saying less means there's more of other leadership qualities.

Herbert won't say teams got it wrong by passing on him and making him the third quarterback selected – that's not his personality – but he did say the introvert tag was incorrect.

"I wouldn't say that's fairly accurate," Herbert said. "I think on the surface it might appear that way, but when I really get to know people and the team, I think a lot of the guys on the team would tell you differently."

Many draft experts and talking heads have said they got it wrong with Herbert, but the Chargers should thank them because all the personality speculation they provided before the draft became their gain.

Herbert celebrated his first NFL victory against the Jacksonville Jaguars last week by giving star wide receiver Keenan Allen an enthusiastic slap on the behind.

"Yes, sir!" Herbert shouted at Allen.

That doesn't sound like a shy quarterback.

Here's how family members, teammates and former professors described Herbert as a person and leader:

THE REAL HERBERT

College recruiters also got it wrong with Herbert.

Herbert was a three-star high school recruit with no Division I FBS scholarship offers heading into his senior year at Sheldon High in Eugene, Ore. Herbert was set on attending Montana State to play with his older brother, Mitchell, before Oregon made an offer.

"He did not go to (football) camps because he practiced with his high school team," said Mark Herbert, Justin's father. "When other guys were looking for exposure to go to colleges, Justin was practicing with the little kid down the street that he'd grown up with or another kid he played middle school football with or somebody else because that was going to be their team in the fall."

Justin Herbert has a reputation for not looking ahead. He prioritizes the present and enjoyed it by playing baseball, basketball and forming a fishing club in high school.

In college, it wasn't all about making it to the NFL. It was also about improving as a biology student. Herbert agreed to be a biology professor's assistant even though it took time away from football.

But helping the little kid down the street and having extracurricular activities didn't help Herbert in the college recruiting process and it was probably ignored by some NFL teams.

Multi-sport prep athletes have become a thing of the past. It's now about specializing in one sport and getting as much exposure as possible by participating in 7-on-7 tournaments, creating Youtube highlight videos and announcing every college offer received on Twitter.

You can't find Herbert on Twitter, although he does have an Instagram account.

"He didn't enroll early (at Oregon) because he wanted to play his senior year of baseball with his buddies," Mark Herbert said.

Justin Herbert stayed in one place before the NFL called, never leaving Oregon while the university's coaching staff changed twice in four years.

Mark Herbert recalled being asked by a local reporter if Herbert would consider transferring if he lost the quarterback job when Willie Taggart replaced Mark Helfrich as head coach in 2017.

"What are you talking about?" the older Herbert remembered asking. "I don't understand the line of question. What's Justin going to do? Get his degree in biology, he's gonna play football and he's gonna go to medical school or he's going to go to the NFL.

"I don't know what he's going to do, but he's not leaving. That's not what Justin does."

Justin Herbert also didn't leave when Mario Cristobal took over in 2018 and then stayed for his senior season, despite being projected as a first-round selection.

Sticking around for an extra year to play with friends gave pundits more time to analyze Herbert as armchair psychologists.

He wasn't viewed as the committed teammate who wanted to help win a Pac-12 championship. Instead, he was the quarterback who struggled against Arizona State and lacked the alpha-male personality to lead an NFL locker room.

But Herbert proved in high school and college that he doesn't run from adversity and makes it work with what he has. Those are the leadership traits that went unnoticed, and he's showing it again in the NFL by elevating undrafted players such as Jalen Guyton, Tyron Johnson and Donald Parham and doing it without his top offensive linemen, Bryan Bulaga and Trai Turner

Herbert gets everyone involved and is not afraid to ask for advice. But all of that was lost during the lead up to the draft and it became the Herbert family's gain.

Mark and his wife, Holly, were rooting for their son to play for the Chargers. They have family ties to Southern California.

Justin Herbert's paternal grandfather, Roger, played football and ran track for Fullerton College before transferring to Oregon State. Herbert's maternal grandfather, Rich Schwab, grew up in San Diego before playing football at Oregon.

"We looked at (the draft order), 'Hey, Los Angeles all the way." Mark Herbert said. "Oh my goodness, travel-wise, and family-wise, teamwise... a lot of things pointing to the Chargers."

Mark Herbert credited the grandfathers for Justin's professionalism and said his son got plenty of good qualities from his mother Holly.

"I'd say Justin is fiercely loyal and fiercely focused and dedicated and definitely gets that from her," Mark said.

Justin Herbert's love for science likely came from his father, who was a science and biology teacher for middle school and high school

HERBERT, THE COMEDIAN

Chargers defensive tackle Linval Joseph played four seasons with recently retired Giants quarterback Eli Manning. The two-time Super Bowl champion was also described as an introvert.

Joseph sees similarities between Manning and Herbert.

"I felt like there was two different types of Elis," Joseph said. "You have funny Eli and then you have 'get the job done' Eli. Two minutes in the quarter, fourth quarter, need this drive and he woke up, and when he woke up, he made those big throws, made those big plays, and I see that in Herbert. I really do.

"I feel like he's going to have a great career and once we put everything in order, he's going to be elite. He's going to be great."

Chargers rookie wide receiver K.J. Hill can attest to Herbert's comedic side. Hill explained why Herbert was shown in a scene of "Hard Knocks" doing a lengthy "whassup" from the popular Budweiser commercials.

"I told him you gotta say the 'whassup' in the huddle," Hill said. "I told him to say it in the huddle before he called a play or something like that. It was something silly like that. He was practicing basically before he did it to get my OK if it was good or not."

Herbert and Hill texted each other after being drafted by the Chargers and have become close friends.

"Inside the locker room, (he's) making jokes, talking," Hill said about Herbert. "He has not been a quiet guy since I've been around him. We're always talking about anything and everything, so I feel like he got a great personality and great competitor side that I love about him, too."

Hill said he's a better "Call of Duty" player than Herbert, but he gave his quarterback the edge in golf.

"Justin likes to golf," Hill said. "I told him the only close thing I get to golf is Top Golf."

HERBERT, THE TUTOR

Mark Carrier, a professor at Oregon, was in need of a teacher's assistant for his Biology 212 course. Herbert was one of his best students, but Carrier assumed he didn't have time to teach the material to other students for the upcoming quarter.

"I figured no way a football player is going to have the time to do that, but in passing one day, I told him, 'Hey, you know if you weren't so busy being the quarterback of the football team I would definitely offer you this role," Carrier recalled.

Without hesitation, Herbert took the offer and assisted the class of about 200 students.

"It's a pretty interactive class time," Carrier said. "You can tell if people are going to hide what they know or help others along. Justin was the kind of guy who helped the people around him.

"It was clear to the people around him he understood the material more quickly than most. He didn't struggle as much as people tend to do. It's a very challenging course. He was very helpful to the people around him."

At the time, it wasn't certain that Herbert would be a top NFL draft pick. Carrier said Herbert expressed interest in a career in medicine or becoming a researcher.

"I was just really interested with how everything worked out (in biology) and science and kinda how your body processes things and kinda explaining the natural phenomena that happened around us." Herbert said.

Biology sounds as complex as breaking down NFL defenses. Herbert being able to grasp intricate material at a fast pace while also teaching it is perhaps another leadership sign (and an indicator of future success) that went unnoticed.

"That might be a reach, but it's a good analogy," Herbert said about comparing football to biology. "Having a good understanding of defenses, coverages and things like that. It definitely helps."

Herbert said his top passion has always been football. He'd said he would likely be a coach right now if he wasn't an NFL quarterback.

"Hopefully I'd be coaching the game or somewhere involved in the game," Herbert said. "I just love football too much to not be around it."

That's the real Justin Herbert. Passionate about football, but with other interests. Not the loudest, but a quiet genius with an occasional comedic side.

"I think he's more outgoing than what people give him credit for, but that's OK," Lynn said.

The Chargers said that's OK to Herbert's personality and now, as Fangio mused, they stand to reap the rewards for years to come.

Chargers' Justin Herbert learning he can't let the perils of running in the NFL slide

By Sam Farmer Los Angeles Times October 15, 2020

Justin Herbert, with his smooth throwing motion and surgical precision, has proven he's already a top-notch NFL passer.

Now, the 6-foot-6 Chargers rookie needs to work on his going-to-the-ground game.

He took off running in his first career game and clobbered Kansas City linebacker Damien Wilson when they collided near the sideline. Whereas Herbert nonchalantly popped to his feet, Wilson appeared knocked out cold.

Two weeks later, Herbert tore off a five-yard run against Tampa Bay and lowered his shoulder on Buccaneers safety Jordan Whitehead. This time, the defensive player got the better of the crash, as Herbert needed a few moments with his hands on his knees to compose himself. Whitehead was flagged for unnecessary roughness.

"Feet-first sliding is probably the best option I should go with," Herbert conceded later. "I grew up playing baseball so I feel like I'm pretty comfortable with sliding. It's a little tough on the grass, your cleats get stuck a little bit, but it's definitely something I've been practicing. Moving forward, I'll be better about it."

Chargers coach Anthony Lynn hopes so. He could be forgiven for watching replays of those collisions through his fingers while covering his eyes.

"Bad coaching by me right there, bad coaching," Lynn said. "I don't want him taking hits like that, like he did from the Chiefs. ... I want him to get down. I don't want him to take those hits in the National Football League."

Theoretically, Herbert could look across town for pointers from another young quarterback. The Rams' Jared Goff, the son of a former Major League Baseball player, has had sliding issues of his own.

In the two years since the NFL made a rule change — stipulating a quarterback doesn't have to slide feet first to be considered giving himself up, and instead is afforded the same defenseless-player protections when he dives forward — Goff has found himself getting "caught in between sometimes."

"I'm used to going feet first, and I have my whole career," Goff said. "And then in the last year or two, I want to go head first. I don't want to lose those three yards. But at the same time, you're kind of trying to figure out where your momentum is."

His father, Jerry Goff, who played catcher in the majors for six years, wishes his son would hit the deck more often, yet understands why he doesn't always do so.

"Do I encourage him to slide? Yeah, 100%," the elder Goff said. "But there are times, like he did in the playoffs against Dallas, and a few times in college, where you've just got to deal with it and go get that first down. You're not going to slide short in that situation. But I would say 90% or more, you're just going to slide and play the next down."

The dilemma is older than Red Grange. Should a quarterback risk injury by fighting for that extra yard, either by dropping a shoulder and delivering a blow, or by diving forward as a human missile?

Or should he sacrifice that extra yard or two and safely slide feet first?

"We've got to coach these quarterbacks out of the macho-man approach," said Hall of Fame personnel executive Bill Polian, who thinks all NFL teams should build sliding pits at their facilities to teach quarterbacks. "Playoffs are one thing; that's a different cat altogether. But in terms of the regular season, never lower your shoulder. Don't take those kinds of blows. The rule is there to protect you: Go slide."

Sometimes, even sliding feet first is unsafe. Last Saturday, Clemson quarterback Trevor Lawrence, the overwhelming favorite to go No. 1 in next spring's NFL draft, took a shot to the helmet from University of Miami safety Amari Carter while sliding. Officials ejected Carter for targeting.

In 2006, Kansas City quarterback Trent Green absorbed a brutal hit to the head from Cincinnati defensive end Robert Geathers while sliding feet first. Green suffered a serious concussion and the replay reverberated throughout the league.

"I remember being like, 'Yeah, see? I don't want that to happen. I would rather dive head first, I'm in control of my head," recalled former Seattle Seahawks quarterback Matt Hasselbeck, who took a ribbing from his coaches about his aversion to sliding. "I sort of remember being made fun of by Mike Holmgren and Jim Zorn about how I didn't slide, like I couldn't slide."

So Zorn, the former Seahawks quarterback who later coached the position for the team, unfurled a Slip 'n Slide at practice in hopes of teaching his passers how to avoid big hits by gracefully going to the ground. He even brought in Seattle Mariners first baseman John Olerud as a sliding tutor.

"The thing was, we knew how to slide," Hasselbeck said. "It wasn't like we didn't know. We just preferred to dive."

According to NFL rules, a defender must pull up when a runner gives himself up with a feet-first slide. If a defender already has committed himself and makes unavoidable contact with the sliding runner, it is not a foul unless the defender makes forcible contact to the head or neck area of the runner with the helmet, shoulder or forearm, or commits some other act that is unnecessarily rough.

But the runner bears the responsibility of starting his slide with ample time for the defender to pull up and avoid the hit. "Pursuing a guy, I would give him the benefit of the doubt that he was going to slide," former Rams defensive tackle D'Marco Farr said. "But you'd better start that slide within two or three steps of me. Make it obvious. If not, I'm going to treat you as a runner that's attacking my goal line, which means I'm going to try to knock your teeth out."

The notion of sliding never appealed to Hall of Fame quarterback Steve Young, but not because he sought those extra yards at all costs. He just didn't feel that sliding provided him enough protection.

"My own philosophy was sliding was a nightmare," Young said. "Sliding is saying, 'Just hit me in the face.' I always thought it was much safer to go forward, find a soft spot forward."

What's more, Young said, officials routinely get the placement of the ball wrong when a player slides feet first.

"Inevitably, the referee gives you a spot farther back than you thought it would be, or than it should be," he said. "It's a weird thing. I don't know what sliding does that creates this image that the ball's downed earlier than it was.

"I always thought I got a better spot when I was going forward. It's like an optical illusion for them. When I slid, nine times out of 10 I'd turn around and say, 'Where are you marking that? That's not right."

Not surprisingly, some of the quarterbacks who had the option of playing pro baseball — notably Seattle's Russell Wilson and Arizona's Kyler Murray — are the most graceful sliders.

"I think playing multiple sports is a very big thing in terms of getting those extra yards, also being smart, getting down," Wilson, selected in two different MLB drafts, told reporters in 2017. "The ability to quickly slide, too. When you hit a ball in the gap, you've got to get to second base and get there fast. You've got to know where to slide, how to get around the tag, and everything else.

"I don't really like sliding head first, never did when I was playing baseball. But sometimes it's necessary. ... You've got to be smart in how you do it "

Not everyone is a pretty slider. Peyton Manning got an earful from his Denver teammates in 2012 when he clomped downfield against Carolina, then executed a hideous slide — think Evel Knievel at Caesars Palace — that excavated a sizeable divot when his left knee brace burrowed into the turf.

"It's not even worth explaining what happened," Manning told reporters at the time. "It looked bad, and the fact that my knee brace got caught, nobody wants to hear that. It is what it is, as they say, and it's right there on film. I'm very aware that it's fair game for criticism and ridicule."

In those hold-your-breath bashes of bodies, it's frequently the quarterback who comes away staggering. There's a reason for that.

"Justin Herbert does no tackling. None," Young said. "And then he's running into people where that's all they do is tackle.

"I used to see smaller guys in the defensive backfield, and I was like, 'OK, I can take that guy on.' But you've got to remember, even those guys, that's all they do is tackle."

When and whether a quarterback should slide often depends on where you're standing, as in, which sideline.

"When it's your own guy, you want him to get down," Farr said. "When Kurt Warner scrambled, I'd be the first one yelling, 'Get down!' And I would tell him, 'Your body doesn't belong to you, it belongs to us.' If he gets tagged, it affects us all."

Young's philosophy: Your most important play is your next one.

"Risks just to show your manhood don't help you get to the next play," he said. "The truth is, if you've still got the ball in your hand, there's been a general failure anyway. Don't compound it by trying to run over somebody to impress someone."

After Herbert's debut, while the Chargers and Chiefs were mingling on the field, Kansas City's Patrick Mahomes offered him some words of advice: "Protect yourself on some of those runs."

Sometimes, staying up requires getting down.

J.C. JACKSON

His family was scared he'd go to prison. How J.C. Jackson kept his NFL dream alive

By Jeff Miller Los Angeles Times July 25, 2022

LAKELAND, Fla. — They sold their house, their furniture, Dad's truck and his motorcycle.

Lisa Dasher and Chris Jackson surrendered their jobs and their friends and trekked 140 miles north, joining Lisa's oldest daughter in her apartment — her one-and-a-half bedroom apartment.

"We was living in the half," Lisa recalled, smiling.

Dasher, Jackson and their son, J.C., were three of the seven people wedged into the space, their lives squeezed for the most basic of reasons: They needed money.

Yes, the bills were significant. And so were the circumstances. They had to pay the attorneys trying to keep J.C. out of prison.

"Every success he's having now is very emotional to me because I know the path," Lisa said. "I tell people, 'You don't understand everything that we had to sacrifice to be here.' It just wasn't easy. But I'm glad we made it, man."

In March, J.C. Jackson signed with the Chargers, accepting a five-year contract worth up to \$82.5 million, \$40 million of which is guaranteed.

A team rebuilding its defense added one of the NFL's top cornerbacks, a tough, resilient, playmaking star coming off his first Pro Bowl appearance and four seasons removed from being a Super Bowl champion.

But the Chargers added more than that because Jackson hardly arrived on his own, his path cluttered by obstacles discouraging to staggering, including a trial that threatened not just his football but also his freedom.

Navigating such a twisting, tortured journey required the strength of more than just one man.

"J.C.," his dad said, "hasn't walked alone in his shoes."

Before he was a Hall of Famer, Edgerrin James was a blocking back, burying opposing tacklers for Chris Jackson during their time together at Immokalee High. James was two grades behind Jackson and, playing in a stacked program, had to wait his turn.

"That's how it was back in the day," said John Thomas, a longtime Immokalee coach. "The talent's usually lined up pretty good around here."

They called Chris "Action Jackson" because of his athletic prowess. He and his crew labeled themselves "The Raw Dogs" and set out to properly represent their home.

Immokalee is an everyone-knows-everyone town deep in southwest Florida and the heart of industrial agriculture in the United States. They grow an abundance of tomatoes and watermelons down here, a dusty place where there's genuine value in the dirt.

In the Mikasuki language, Immokalee means "My Home," and the pride of the people who choose to stay can be as thick as the July humidity.

"If you gonna make it out of Immokalee, you gotta get it from the mud," said Jackson, 47. "Nothing comes easy in Immokalee. It taught me to grind, to be a strong man."

Jackson had plans to leave, at least for a while, to pursue a playing opportunity at a small school in Mississippi. Lisa, who was a state-qualifying sprinter at Immokalee, remembers dropping him off at the bus station in Fort Myers and waving goodbye through streaming tears.

But after only a week or so, Jackson was on his way home, where he and Lisa soon enough were welcoming their son.

"I wanted to be in J.C.'s life," said Jackson, who was raised by his grandparents. "Everything I knew about football, I wanted to put into him."

They spent hours together in the backyard, Chris firing passes to J.C. and urging him to catch with his fingertips. At age 4, J.C. was spinning around on his father's command and snagging footballs spiraling toward his face.

Dad was training the boy's hands, hands that two decades later would carry the reminder of an Immokalee upbringing yet still ignite an NFL career rooted in the ability to catch passes thrown by the opposition.

When he was 5, J.C. scored the first touchdown of his life. It was flag football and he slipped to the outside and sprinted away from everyone. Well, almost everyone.

"I was running right with him down the sidelines, jumping and screaming," Lisa said. As she did so, she yelled, "He's gonna play for the Florida Gators! He's gonna play for the Florida Gators!"

That was the plan too, after J.C. was a four-year varsity starter at Immokalee, his two all-state plaques as a wide receiver now hanging near the school's main entrance, not far from the plaque commemorating his All-America selection as a defensive back.

Thomas has spent a quarter-century coaching at Immokalee and was in charge of the receivers when he convinced Chris that his son was too talented to play on the freshman team and instead belonged on varsity.

J.C. needed roughly one-half of one game to prove his position coach correct.

"He lit up the stadium right from the start," said Thomas, who recalls sitting in film sessions on Saturday mornings and wondering what the opposing coaches were thinking trying to cover J.C. one-on-one.

The talent was obvious, and so were the other gifts, most notably the long and athletic body that suggested J.C. could be special, as Chris remembers it, as early as elementary school.

Fort Myers-based trainer LeDondrick Rowe first worked with J.C. during the kid's sophomore season in high school. All the Immokalee players were lined up in the end zone as Rowe walked along and introduced himself one by one.

"I got to J.C. and asked him what position he played," Rowe said. "He told me wide receiver. I said, 'Dude, you're a defensive back.' Those were our first words: 'You look like an NFL defensive back.'"

All that work J.C. and his father logged in the backyard — sometimes out there past midnight — was boosted by another level of training, a tough-love regimen Chris employed throughout his son's development.

He explained that he "used to cuss J.C. out, just talk harsh to him, 'cause I knew what it takes to make it." Lisa said she often defended her son as Chris assured her his methods would paid dividends.

During an NFL game two seasons ago, while playing with New England, Jackson was beaten twice by receiver Breshad Perriman for touchdowns — 50 yards in the second quarter and 15 in the third — the latter putting the New York Jets up 27-17.

Following the second score, a television camera caught Jackson slumped on the bench, his head hanging.

"I said, 'Lisa, I'm in his ear again right now,' " Chris said, edging forward in his seat. "J.C. was hearin' his daddy. I said, 'Watch, he's gonna make a play.' "

In the final six minutes of the fourth quarter, Jackson picked off Joe Flacco. Four minutes later, New England tied the score en route to a 30-27 victory secured on the game's last snap.

"All that talking," Lisa said, "I think that's what kept J.C. strong through everything."

During his four years of two-way high school stardom, J.C. emerged as a recruit so sought after that Lisa remembers hiding when someone would show up unannounced and knock on the door.

She also recalled how the Miami coaches arrived one day for dinner in a series of black SUVs with dark-tinted windows. "They rolled up," Lisa said, "like the President."

But J.C. chose Florida — fulfilling his mother's Pop Warner projection — because he was drawn to then-coach Will Muschamp and his defensive coordinator, D.J. Durkin.

It was a shoulder injury that resulted in Jackson redshirting his first season. It was an off-field incident that cost him the rest of his Gators career.

In April 2015, Jackson was arrested and charged with four felonies in connection with an armed robbery in Gainesville. He and two companions were involved, though Jackson no longer was present when the robbery occurred, according to the police report.

Still, he faced those four counts, each carrying a minimum sentence of 10 years and a maximum of life in prison.

"I was scared. Forty years in jail? I might be dead and gone when he gets out."

 Chris Jackson, on the charges his son faced in connection to a 2015 armed robbery

When officials at Florida informed Jackson he no longer was welcome there, his desire to continue playing led him to Riverside City College, three time zones from Gainesville and an immeasurable distance from SEC country.

That November, Jackson's lone season at Riverside was interrupted when he had to return to Florida for his trial, which included five days of excruciating uncertainty for parents convinced their son had done nothing wrong but knowing a jury would make the ultimate decision.

Each morning, Chris and J.C. would drive from the cramped apartment in Lakeland to Gainesville, leaving before the sun came up, traveling the 120 miles one way in Chris' orange Dodge Charger.

Chris said they had to "scrape up gas money" to make it through the week. One of the attorneys the family hired bought J.C. a suit to wear in court.

On those otherwise quiet drives, Chris played what he called "my church music" — "Be Encouraged" by gospel singer William Becton was in heavy rotation.

J.C. would sit back in the passenger seat and, in the darkness, Chris would stroke his son's head. "Just lovin' on him," Chris said.

"I was scared," the father acknowledged. "Forty years in jail? I might be dead and gone when he gets out."

On the morning of the final day, Lisa said she wept while wrapping her arms around J.C.

"I hugged him hard 'cause I didn't know what the verdict was going to be," she said. "I told him, 'Remember this: I love you so much.' He said, 'Ma, I'll be back.' I'm looking at him like, Do you not know what you're up against?"

Chris said he sat in the back of the courtroom each day with tears in his eyes as he listened to the prosecutor characterize his son as a criminal. At some point during the week, Chris said he stopped eating.

Lisa couldn't bring herself to attend the proceedings. She remained in Lakeland where she had just started a new job, working in early child care.

She wasn't allowed to have her cell phone on during business hours, meaning she spent that entire final afternoon unaware of her son's fate. Asked to explain the experience, Lisa said, "H-e-I-I."

Up in Gainesville, the jury deliberated for approximately two hours before — in the late morning four days before J.C.'s 20th birthday — acquitting him on all four counts.

At the end of her work day, Lisa retrieved her phone from a desk drawer and turned it on.

"There was so many calls, so many messages," she said. "'Not guilty! Not guilty! Not guilty! All of a sudden, I'm crying and crying and trying to call everybody back at once."

The jury sided with J.C. after hearing testimony that he arranged the visit in which the robbery occurred but was not otherwise involved. His attorneys argued that the evidence against him was circumstantial.

After being cleared, Jackson returned to Riverside, a step that helped put his football career back on track, leading him to Maryland, where he reunited with Durkin, then the Terrapins coach.

In his first Maryland practice, an oft-repeated story goes, Jackson intercepted three passes. He made 23 starts over two seasons and became a draft prospect some observers forecast to go as high as the second round.

"I can't let it go unknown how much we appreciate what the people at Maryland did for J.C.," said Lisa, now 48. "We thank them so much."

It was after the combine that Jackson — back home and sitting at a Tropical Smoothie Cafe having lunch with his mother — revealed how depressed he was at times in Riverside.

"He just started crying," Lisa recalled. "I said, 'J.C., what's wrong?' He said, 'You just don't know. It was so hard out in California. I was sleeping on floors, not having food. That was the time I wanted to just forget it all.' It hurt me to my heart hearing that because I had no idea that he was struggling that bad. None of us knew."

Now, though, all the pain, all the sacrifice would be swept away by the 2018 draft. Having since moved into their own apartment in Lakeland, Chris and Lisa hosted a viewing party.

J.C. was surrounded by the love and support of more than a dozen family members and friends. There was food, including cupcakes made to look like little footballs.

Over three days and 256 selections, the name J.C. Jackson was never announced. Teams took 28 cornerbacks and passed on him every chance they had.

If he was going to make it in the NFL, this cornerback with all the ball skills was going to have to reach out and steal someone else's roster spot as an undrafted free agent.

And that's exactly what Jackson did with New England, first starring during scout-team repetitions, flustering at times even alleverything quarterback Tom Brady.

As training camp unfolded, Jackson began getting time with the first-stringers. He ended his rookie season appearing in 13 games, with five starts, and launched a four-year stretch in which he intercepted an NFL-best 25 passes.

Those hands, first trained by Dad, soon secured the second-largest signing bonus in Chargers history while offering another example of Jackson's perseverance.

When his boy was just 7 or 8, Chris got J.C. a job at a watermelon processing plant to expose him to the exact sort of existence he wanted his son to avoid in life.

While he was positioned along a conveyor belt, J.C.'s hand became entangled in the machinery. Seeing blood oozing everywhere, Chris grabbed his son and carried him to a nearby fire station.

The boy spent almost a week in the hospital and required surgery to restore the mangled mess hanging from his arm. In his right hand today, Jackson literally holds the scars of his hometown.

"J.C. is Immokalee," said Rowe, the Fort Myersbased trainer. "I saw a kid struggle. I saw a kid grow. I saw a kid overcome. If you're not tough, Immokalee can overwhelm you."

Over his first three NFL seasons, Jackson played on an entry-level deal before receiving a one-year, \$3.4-million contract for 2021.

When he signed with the Chargers, he earned a \$25-million bonus on the spot. During the next two seasons, he is guaranteed another \$15 million in base salary. The kid from Immokalee had made it, had indeed gotten it from the mud.

His big payday came after Jackson watched his father work in everything from corrections to sanitation — "throwin' trash," Chris described it — before becoming a delivery driver.

Lisa has worked extensively with teenage mothers and is employed at Pace Center for Girls.

There are plans for Jackson to buy his parents a new home, something closer to Tampa ... maybe near the water.

In May, he bought each an Audi. Lisa drives hers regularly, while Chris has his in storage. For now, he prefers the 2011 orange Charger, which has eclipsed 200,000 miles.

Chris' Audi was delivered while he was at work, with no advance warning, a surprise that came with a sticker price of \$181,790.

He simply was called outside to the parking lot, where the car was hidden under a cover, with a big red bow on the hood.

There also was a note from J.C., who signed it "#27."

"Without U," the note read, "There Is No Me."

DERWIN JAMES JR.

Once called 'Pooh Bear,' Derwin James Jr.'s Florida legacy began with famous father

By Jeff Miller Los Angeles Times July 27, 2022

HAINES CITY, Fla. — They can still feel the reverberations around here, the beautiful aftershocks from the ferocity produced when he flexed his uncommon level of athleticism.

Derwin James' exploits echo at his alma mater to this day, even breaking the midsummer stillness of the grassy countryside that surrounds a football field flanked by a cemetery.

Yes, the locals proudly suggest, James rocked the opposition with enough force to stir the dead.

"He came at you like a flash, just a black streak comin' and then, 'Boom!' " said Olin Gee, who spent more than three decades coaching at Haines City High. "When he got to you, he was lightin' you up good."

Fans of the Chargers can nod knowingly at Gee's recollections, their eyes confirming as genuine any tale of James' ability to separate a man from his senses.

An All-Pro as a rookie, James now enters his fifth year in the NFL coming off a season in which he made 118 tackles and his second Pro Bowl.

But here's what Chargers fans don't know: Gee wasn't talking about that Derwin James — but their Derwin James.

He was recalling the original Derwin James, the father of the Chargers' safety, the Haines City Hornet they nicknamed "Blue" because, when he dropped his shoulder into someone, the poor mark turned that most unnatural of colors.

"The son was a hell of a hitter," said Gee, who coached both versions of Derwin James. "But the father, he came with bad intentions every time. People ran away from him in high school."

So the story of Derwin James Jr. can rightly start only here, with Derwin James Sr., who gifted his son everything from athletic prowess to mannerisms to an easy smile, helping shape the boy many in these parts still call by a childhood nickname: "Pooh Bear."

It was Derwin Jr.'s sister, Shaderrika, who recently had to be reminded of the order of business in this family.

"She told me, 'You act just like 'Pooh Bear,' " Derwin Sr. recalled with that identifiable grin. "I told her, 'No, 'Pooh Bear' acts just like me.' "

He was a high school running back, as well, Derwin Sr. blessed with the kind of speed that made him an annual participant in Florida's state track championships.

But he really excelled at middle linebacker, where he could smear chaos sideline to sideline and orchestrate the defense like another coach, making sure everyone was lined up properly.

If that again sounds familiar to Chargers fans, well, Derwin Sr. passed those qualities to his son, too, Derwin Jr. one of the few NFL defensive backs who calls signals in the huddle.

"His father was faster than Derwin," said longtime Florida State assistant Odell Haggins, who recruited both Derwin Jameses. "His father would knock your face off. His daddy was unreal."

Yes, Derwin Sr. had the game. He just didn't have the grades, his academic issues preventing him from fully seizing his athletic talents.

During his final year of high school, Derwin Sr. discovered he was going to be a father. Derwin Jr.'s mom, Shanita Williams, gave birth the summer before her senior year.

She had to give up going to college and running track at Haines City, where she also stood out as a sprinter.

Shanita took one job at the nearby Publix and another at a day-care center and got her own place, a \$315-a-month one-bedroom apartment. She said she still graduated on time and with honors.

Derwin Sr. was at college then, his football career expiring after two seasons at a small school in Michigan because of a knee injury.

He returned to Florida and remained with Shanita until 2001, the couple splitting when their son was 4, by which point they were convinced they had produced something special.

Although he was "Pooh Bear" — Shanita: "He always looked like a little bear to me, so plump and round and hairy." — Derwin Jr. was tough as a toddler, a burly ball whose first word actually was "ball."

By middle school, he was running past, around or through kids his size and larger.

"You could see where Derwin was going with it," Shanita said. "Even that early on I felt it. I believed it."

There remain conflicting accounts about how many times a young Derwin Jr. was hit by a car while riding his bike. Some say it happened twice; others contend it was three times.

Either way, the point is "Pooh Bear" grew up as a rumbling sort of child.

Derwin Sr. said he was coaching a team of 6and 7-year-old kids when he finally relented to the tugging on his pants leg and allowed Derwin Jr. to join them. He recalled his boy being 4 at the time.

"He was just begging to play," Derwin Sr. said. "We put that kid in some pads and the rest is history."

Having worked two places at once when Derwin Jr. was an infant, Shanita said she assumed another significant responsibility later. She emphasized the importance of succeeding in school, too, understanding the possibilities awaiting her firstborn.

"That was my other job," she said. "I made sure I did that."

Derwin Jr. began high school next door in Auburndale, where he arrived with a familiar name and too much talent and want-to to go unnoticed. He was long and lanky, an eyegrabbing sort of sleek.

The kid's body was different. Derwin Jr. was stronger than he appeared to be, ran faster than he looked to be moving and could dunk a basketball with an almost bizarre ease.

"It was crazy how freakish of an athlete he was at 15," said Auburndale basketball coach Eric Robinson. "He had that crazy athletic build. His body looked all — I don't know how else to say it — crazy."

Still, the rules were simple as presented by the man who was then the school's head football coach. No freshmen on varsity. Period.

Rick Smith was a defensive assistant at the time and still can recall the reaction when the edict was presented.

"Every one of the varsity coaches was like, 'There's no way you're keeping Derwin down,' "Smith said. "He was probably our best player already. I mean, we almost said it in unison."

By then, they had identified the enormous potential and everything else that suggested Derwin Jr. was a rarity.

The kid would lift weights to the point where coaches had to tell him to stop. He was smart and continually asking questions because he wanted to be smarter. He didn't just watch film; Derwin Jr. decoded it.

In something that felt like an instant, he was escaping his father's shadow as an ascending college football recruit but also reflecting light back on everything Derwin Sr. had been by reminding locals of the stories of "Blue" James.

Derwin Jr. has said he knew he wanted to play for Florida State as early as first grade. Then-Seminoles head coach Jimbo Fisher wasn't that far behind in that thinking.

Haggins visited Auburndale during Derwin Jr.'s first season, noticed him lining up all over the place — on both sides of the ball — and then looked at a roster. Speaking to no one in particular, Haggins recalled saying aloud, "You're telling me that's a freshman?"

When he returned to Tallahassee, Haggins said he walked into the football offices and, so excited about what he had just witnessed, couldn't resist presenting his findings in a way what would be memorable.

He opened by apologizing to Fisher for missing on Derwin Jr., admitting a kid that noticeable somehow had ducked his radar. Then Haggins played the video from Auburndale, pointed to Derwin Jr. streaking across the screen and told Fisher he was a senior.

With Fisher about to explode, Haggins said he laughed and informed his boss that Derwin Jr., in truth, was just a freshman. Fisher's response: "We need to offer him now!"

The offer did come, after just another day or two, Haggins remembering tears pooling in the eyes of both Derwin Sr. and Jr., who committed immediately. They called Shanita with the news and she cried, as well.

During his two years at Auburndale, Derwin Jr. became a star in football and track and a teamfirst grinder in basketball, one who applied his abundant athletic talents to the grunt work. Setting screens. Rebounding. Blocking shots.

He also emerged quickly as a leader despite being an underclassman at a new school and playing a sport that was no better than his thirdbest.

"Everyone heard his voice when he talked," Robinson said. "There were things I didn't have to worry about. I knew he'd take care of it. I mean, who's gonna bow up to Derwin James?"

For his final two high school years, Derwin Jr. attended Haines City High, rejoining many of the kids with whom he grew up.

He continued roaming the entire field — too dynamic for one position, Derwin Jr. played them all — often accurately calling out the opposition's plans pre-snap because he recognized what was coming from his Monday film study.

He kept pushing iron until finally, as a senior, he passed even Gee, his old Haines City coach, in the bench press. To fully grasp the significance of that accomplishment, realize that today all the Hornets' athletes work out in the Coach Olin Gee Weight Room, named this spring after the thick, broad-shouldered career educator.

Having started at 135 pounds, Derwin Jr. maxed out in high school with a bench press of 415.

But here's the thing about Derwin Jr. and his strength: He always has displayed a capacity to lift more than just weight.

"What you see in L.A., that's what we saw in Polk County," Robinson said. "Fun-loving, always smiling, always positive. People loved Derwin. And I mean not just on Friday nights."

Said Haggins: "He puts others before him. ... Guys like that, they come around once in a lifetime."

The display is entirely fitting, if not completely accurate. A small gold plate near the bottom identifies Derwin Jr. as the 17th overall pick of the 2018 draft — all true — but selected by the "San Diego" Chargers.

Though he changed high schools, Derwin Jr.'s commitment to Florida State remained permanent, just like the Seminoles tattoo he wore on his upper left arm long before he played for Florida State.

During his senior year, Derwin Jr. even told Haggins that the coach didn't have to continue calling him every week, that his promise to be a Seminole couldn't be shaken.

"He never deviated," Haggins said. "He told me once, 'Look on my arm, Coach. You've seen it. I'm coming to Florida State.' That kind of commitment tells you something about a young man."

If a single play could define Derwin Jr.'s time in Tallahassee, it came during his freshman season, against rival Florida.

Lined up at defensive end in a pass-rush situation, he bullied to the ground a fifth-year senior named Mason Halter, who was listed at 6 feet 6, 295 pounds, four inches taller and 80 pounds heavier than Derwin Jr. weighs to this day.

"As coaches, we all looked at each other like, 'What?' " Haggins recalled. "One of the greatest plays I've ever seen."

After beginning his time at Florida State with only "James" on his back, Derwin Jr. later added the nod to his father after he approached Derwin Sr. and shared his intentions.

The decision meant a jersey alternation that was minor — just the inclusion of "Jr." — yet carried significance that was anything but.

"It was a proud moment," Derwin Sr. said. "I told him, 'OK, do your thing, baby.' That was cool."

With the Chargers, the "Jr." appeared at the start of his second season. By then, Derwin Jr. had made an impact that was just as impressive and equally as immediate as the moment he demolished that Florida offensive lineman.

In his NFL debut, against AFC West rival Kansas City, Derwin Jr. broke up a pass some 40 yards downfield to open the second quarter.

Two snaps later he was in the backfield, sacking Patrick Mahomes.

Turns out, Derwin Jr. had time-stamped his arrival in the league even before facing the Chiefs. That August, he sent his father a training-camp video of him intercepting Philip Rivers in practice.

"He picked off Phil at the goal line," said Derwin Sr., who still has the video on his phone. "Oh yeah, baby. That was big. I came off my seat on that one. 'My boy! Ain't nobody gonna stop him from bein' great!'"

After signing his rookie deal, Derwin Jr. bought his mother a five-bedroom, four-bath home in a gated community in Auburndale. For his father, he purchased a truck.

Both parents still work and said they will continue to do so even if, as expected, Derwin Jr. soon signs an extension that could make him the highest-paid safety in the league.

Shanita, who has been employed at McKesson Pharmaceutical for 17 years, said she prefers to earn her own money, and that she can make no claim to the millions her son has collected.

Having spent 26 years working with at-risk youth, Derwin Sr. looks at the situation through eyes so familiar with sometimes-stark, often-unforgiving central Florida.

"I like to sit back and reflect on where we come from," he said. "I grew up picking oranges. And not just me, but his momma's side of the family, too. I mean, picking oranges! We all did harvest work. That's just the way it was."

After missing the first 11 games of the 2019 season because of injury, Derwin Jr.'s second game back came in his home state, in Jacksonville. He finished with six tackles, including one for loss, and a pass breakup as the Chargers won by five touchdowns.

Sitting in the stands that overcast December afternoon, Derwin Sr. said he stared down and marveled at what he was witnessing, the reality hitting him deeper than ever before.

"I'm looking at my son and saying, 'Man, he's dominating out here. He's the best of the best,' "Derwin Sr. remembered.

"Just a little country boy from ol' Polk County. That was like, 'My boy is here to stay.' "

Having been to Southern California several times for games, Derwin Sr. said he still isn't accustomed to seeing his son's face all over town, whether on a billboard for Oakley or a mural in Venice Beach.

He said a friend recently sent him a picture of Derwin Jr. featured on an advertisement in a Las Vegas mall.

The image caused chills, similar to the ones Derwin Sr. said he feels when seeing "Pooh Bear" on the giant SoFi Stadium video board.

"He's everywhere," Derwin Sr. said. "You can't get rid of him. 'Damn, you everywhere, son.' You just have to think about it, think about where we come from and say, 'Wow!"

Derwin Jr. is everywhere — on the field and off it. Sometimes, it's like there are two Derwin Jameses. Yeah, sometimes. Like now.

'He's a G': Healthy Derwin James embracing leadership role on Chargers' defense

By Shelley Smith ESPN.com November 24, 2021

INGLEWOOD, Calif. -- It's two hours before kickoff for an all-important game against the Pittsburgh Steelers. And Mr. Do Everything, Play Everywhere, Derwin James Jr. is in shorts and a t-shirt (blue, of course, for his team, the Los Angeles Chargers) and no shoes. None. He's barefoot, walking along the sidelines of the field, saying hello to the Steelers he knows.

Later, I find out it's what he does before every game.

"So I can feel the surface, really feel it before I put on the cleats," the Chargers' safety explains.

Okay, every player has his routine, his superstitions, his quirks. And if this is James', with everything he does during the game, it doesn't draws stares or prompt questions from his teammates or even his opponents. He commands that much respect.

Asked where he likes to play, James answers, "Wherever the ball is."

The Chargers won the game 41-37 in what the players and coach Brandon Staley called a mustwin. Not only did it move the Chargers to 6-4 and put them in the playoffs if the season ended today, but it breathed confidence into the team - which had lost three of its previous four games -- on both sides of the ball.

But no one enjoyed the win more than James, who bounded into the interview room, a huge smile on his face -- cleats still on -- and with energy that belied the effort he put into the game, with six tackles and one pass defended.

"The interception gotta be coming," James said, kicking himself after the game after a near-miss against the Steelers. He had one this season for a 15-yard return in a 28-14 win over Las Vegas on Monday Night Football in Week 4.

James sat out all of 2020 and most of 2019 with injuries (a Jones fracture in his foot cost him 11 games in 2019, a torn meniscus last season), meaning he's especially motivated now --whether he's asked to cover, help with run support or rush the passer. He's even capable of playing receiver in a pinch.

James is as affable and chatty as anyone on the team. And he moves like nobody else in the NFL. He's 6-foot-2, 215 pounds and when he's healthy and playing to his full potential, as he has been all season due in part to the Chargers' careful conditioning and agility drills, they are often considered among the best teams in the AFC.

And here's one more thing, maybe the toughest that James does: He runs the defense and wears the green dot on his helmet, symbolizing his possession of an in-helmet transmitter. He is responsible for relaying the coaches' calls from the press box to his teammates. And when the technology failed in Week 10 against the Minnesota Vikings, James had to run to the sidelines to get the playcall, then head back to the huddle.

James is smart enough (and quick enough) to do the job well, Staley said, even though the Chargers ended up losing the game 27-20. He is a comfort to the entire defense, he added, because he doesn't make mistakes.

"The great thing about it is it's both of our times; it's his first time as a head coach and it's my first time being a signal-caller, being a captain of the team," James said. "We're both learning new challenges, new things every week. I feel like we're leaning on each other and getting better and helping our team. He's leading and I'm leading. We're going to do whatever we can every week."

The win over Pittsburgh keeps the Chargers in the thick of the playoff hunt heading into a divisional game at the Denver Broncos on Sunday (4:05 p.m. ET, CBS) and could set up a whopper on Dec. 16 at SoFi Stadium against the Kansas City Chiefs, who are currently a halfgame up on the Chargers in the AFC West.

"For Derwin to keep everybody connected like he did," Staley said, "he's a G. He kept everyone connected. We had everybody banged up out there. We had a bunch of new D-linemen. Everybody kept their poise. We didn't flinch. We kept playing hard."

As did James, of course, especially with his cleats on.

The comeback story of Chargers' Derwin James: 'I'm coming back to be dominant'

By Gilbert Manzano Orange County Register September 6, 2021

Derwin James, the freakish athlete for Auburndale High School, was at the free throw line with an opportunity to win a road playoff game against Rockledge.

With the score tied and two seconds left in regulation, the opposing coach called two timeouts to ice the then-freshman forward. James was alone with his thoughts as the crowd rooted against him.

"The spotlight was just on him," recalled Eric Robinson, Auburndale's varsity basketball coach. "I remember shaking my head and feeling bad for the kid because he was put in that position of having to come through as a ninth grader."

James missed both free throws and was forced to prepare for overtime in the first round of the 2012 Florida boys state basketball playoffs.

"I just gave him a hug after he missed and told him we're going to make up for it in overtime and get this win," Robinson said before the Bloodhounds lost 67-63 in overtime.

Nearly 10 years later, Robinson and James haven't spoken about the missed free throws. Initially, it was because there was no need to remind a 15-year-old about his disappointment when the outcome wasn't going to change. But then it quickly became an afterthought.

James had other priorities as the school's star football player with an offer from Florida State. He was also a sprinter and long jumper for the school's track and field team in the spring.

But the cheerful freshman still used his disappointment with his free throw performance as motivation to improve in basketball, a sport he didn't play before high school.

As a freshman, James was already better than most football players in Polk County, but that wasn't good enough for the ultra competitive James, who needs to be great at everything he does

James returned to the hardwood his sophomore season as a defensive menace who could guard any position. He did the dirty work and was on the receiving end of many alley-oop dunks during Auburndale's memorable 25-4 season.

DEVASTATING SUMMERS

The disappointment of missing two free throws in high school doesn't compare to what the Chargers' star safety has endured the past two seasons.

James, the most beloved and respected player on every team he's been on, had the worst luck on the Chargers for back-to-back summers.

"I was devastated because I had just got hurt on that same field," James said about the knee injury he sustained in last year's training camp, nearly a year after his foot injury in August of 2019

When James, 25, injured his fifth metatarsal on his right foot while celebrating a play during a joint scrimmage against the New Orleans Saints, there was a sense on the Chargers that they could stay afloat until James returned. He missed the first 11 games of the 2019 season and the Chargers finished 5-11.

When it happened again the following training camp, there was no hope of a James comeback, at least not for that season. The torn meniscus in his right knee sidelined James for the entire 2020 season. The Chargers missed the postseason for a second consecutive year and finished 7-9.

James asked, "Why me?" And the Chargers asked, "Why him?"

Many went to James' house soon after his knee injury to lift his spirits, including former teammates Casey Hayward and Melvin Ingram, former Chargers head coach Anthony Lynn, and David Mulugheta, James' agent.

"Having those guys cheered me up at the moment, but that (expletive) was devastating," James said.

Perhaps James didn't want to discuss the missed free throws as a freshman, but he has no issues revisiting his injuries. It's a part of his comeback story, one he wants to tell with a dominant ending — even better than his memorable rookie season in 2018 when he was named an All-Pro at two positions.

"A lot of times guys get injured and they just want to try to come back and just to be healthy," James said. "No, I'm coming back to be dominant. To be the same person that I was before, and that's the kind of mindset I look at it as "

It's all starting to come together for James in his fourth NFL season. He got through August healthy, just one of many accomplishments on his lengthy checklist for 2021. Next on the list will be playing in Sunday's season opener against the Washington Football Team.

"This year I told myself, 'Everything, I will speak it to existence,'" James said. "I was positive. I'm like, 'We're gonna get healthy, we're gonna make it to the season, we're gonna speak it to existence.' Because everything you say with a tongue is powerful. That's why I believe it."

Leadership and positivity are two of many traits that make James "one of a kind," according to Chargers nose tackle Linval Joseph.

He's the heart and soul of the Chargers, and he's probably their most talented player — even on a roster that features quarterback Justin Herbert, wide receiver Keenan Allen and edge rusher Joev Bosa.

James has been compared to legendary safeties Ed Reed, Brian Dawkins and the late Sean Taylor. Current and former NFL players are clamoring for James' return, and many people in central Florida are itching to watch James on Sundays.

The traits that make Derwin James Jr. special — leadership, competitiveness, versatility, freakish athleticism — were on display in his youth while growing up in Auburndale and Haines City, two cities an hour east of Tampa, Florida.

THE MAKING OF DERWIN JAMES Jr.

"Freakish athlete" were the first two words that Robinson uttered when asked about the kid who wore No. 23 on the Auburndale basketball team for the 2011-12 and 2012-13 seasons.

"I couldn't forget him," said Rick Smith, who coached James in football and in track and field at Auburndale.

Without much prior experience, James jumped 20 feet, 11 inches in his first long jump competition as a freshman. He finished the event with a high of 21 feet, 10.75 inches.

"We only had drills at this point, but he could not stand to not actually compete," Smith recalled about James. "So I said, 'OK, I'll let you do one jump and if you look like you know what you're doing, I'll let you do the rest.' ... He nailed everything. I'm like, 'Yeah, you can keep jumping."

Before James was a three-sport high school athlete, he played left tackle for his pop warner team at age 6. James was needed on the offensive line because there was a lack of size on the roster.

"I had me a couple pancakes," James said about playing left tackle. "My coach used to always get hyped and get crunked. Like that used to make the coaches get excited, especially in pop warner. Especially if we're skinny guys getting pancake blocks on the line. I got me a couple just being more athletic and physical than guys."

The following football season, James moved to running back and primarily played the position until his freshman season at Auburndale High School. James grew up in Haines City, but his mother, Shanita Russell, moved the family to Auburndale when James was in fifth grade to keep him out of trouble.

James was required to play junior varsity on the Auburndale football team because the coaches wanted the freshmen together to build camaraderie before jumping to varsity. But James didn't want to play on Thursday nights. He knew he belonged on Friday nights, and so did most of the coaches.

James noticed a safety opening on varsity and pushed the head coach to play him there. He eventually listened and offered James a tryout in the form of an old school Oklahoma drill.

The ball was put on the 5-yard line with two defensive tackles and two offensive linemen. James, the brash freshman, lined up at safety and needed to prevent the senior running back with "hella offers" from crossing the goal line.

"I had to meet him at the hole two times," James recalled. "I won those drills and then my coach said, 'That's enough, he's playing varsity.""

For James' first varsity game, he had two interceptions. He played on defense, offense and special teams.

"Poor guy it seemed like he was playing every down," said Smith, who's now the behavior interventionist at Auburndale.

By James' sophomore year, there was no feeling sorry for him. He was able to handle the workload after putting in countless hours in the weight room.

James went from bench pressing about 135 pounds as a freshman to more than 300 pounds by his sophomore year.

"He was a dog, as we would say," Smith said. "We would get in there and he'd lift those weights. Those weights were clanking around."

James' father, Derwin Sr., is a football legend at Haines City, but Robinson is convinced the younger James got his weight-room competitiveness from his mother.

"I'll tell you, man, I seen her at the gym and my mouth has just dropped, like, the hard work that she puts in at the gym," Robinson said. "I've told her before, 'OK, I see where your son gets it from.' Knowing how good dad was at school and then just seeing her in the gym putting in work at the gym, like there was no way (James) could lose ... he got it from both sides."

James didn't miss a weightlifting session his freshman year, and that included both sessions, one with the upperclassmen and the other with the younger students.

James wanted to push himself by lifting with the older students, but he didn't want to leave behind his fellow freshmen.

"What (James) ended up doing was he would lift with the older guys and any of the younger guys who would come in, he would go and help them and coach them up on how to lift," Smith recalled. "That was my first inclination. 'Hey, man, this guy is a little bit different."

Smith quickly noticed James' leadership qualities, but his determination to be better in many areas were just as noticeable. James was getting A grades in all his classes and asked Smith to help get him in the tougher classes.

"I tell my athletes all the time about this," Smith said. "Derwin was the kind of guy that challenged himself. He came to me one time and he asked me about getting into harder classes. ... He's always challenging himself."

Robinson went to every Auburndale football game in the fall of 2011 looking to recruit James to the basketball team.

"Every time (James) turned his shoulder on Friday night, I was right there," said Robinson, who's entering his 20th season at Auburndale. "So I built that relationship with him."

James had Nick Saban at Alabama and coaches at Miami and Clemson trying to get him to decommit from Florida State. But Robinson was also in a recruiting battle for James because the wrestling coach wanted James for the winter season.

"He probably would have been a state champion if he would have wrestled," Robinson said. "I just got lucky enough to get the chance to coach him."

James was torn when he had the opportunity to return to his hometown and transfer to Haines City High School for his junior and senior years. He was loyal to his teammates at Auburndale, but he couldn't pass on the chance to sport the green and white at his family's alma mater.

COMEBACK STORY

James' athletic ability is a reason why he's universally respected in the NFL, but it's also because of his leadership, loyalty and passion.

"I feel like I can relate to him so well because we just have that same love, just love playing football," Chargers linebacker Kenneth Murray said about James. "You could put me on the other side of the world, in like Antarctica, and give me a football and I'll be fine. He has that same attitude.

"He loves the game. He wants to be the best. He's competing to be the best. When you have guys like that on the team, it makes it easier for everyone else around you. I enjoy competing with him and I enjoy being out there with him. Looking forward to dominating this season with him."

No one is doubting James' comeback, especially not after the dominant training camp he had last month. He's still the same Derwin James, the doit-all defensive stud who always seeks the best.

James challenged Allen, a four-time Pro Bowl wideout, throughout training camp, and called out 49ers All-Pro tight end George Kittle when his team came to Costa Mesa for joint practices.

"He's just kind of a freak of nature," Kittle said after James got in front of him at the goal line to intercept a Jimmy Garoppolo pass and return it for a touchdown to end the joint practice. "He can do whatever you like. He can follow. He can chase you, he can be in your hip, he can play on top, he can try to jam you at the line."

James is back to playing safety, linebacker, cornerback and edge rusher for the Chargers. But the positionless player picked up two more roles for the 2021 season. He'll be calling the plays for the defense and was named a team captain to start the season.

It's strange that the Chargers' top leader has never started a season with a "C" on his jersey. But he quickly won over his teammates during his rookie season and was providing leadership from afar while rehabbing his injuries to start the past two seasons.

Chargers coach Brandon Staley has coached the NFL's best defensive players in the past four years, from the Rams' Aaron Donald and Jalen Ramsey to the Chicago Bears' Khalil Mack to the Denver Broncos' Von Miller and Justin Simmons.

But Staley made a case for why the 6-foot-2, 215-pound James is the most complete player in the NFL.

"There aren't many players like him in the league on any side of the ball," Staley said. "There aren't many players like Derwin James because you have rare talent. Rare talent. Rare size and speed, which are critical factors for the position. He has rare skills for the position. He can do anything on the field and play anywhere. He's your signal-caller. I'm not aware of any other (defensive backs) in the league that are the signal caller.

"You can make the case that he's the leader of our entire football team and the face of your football team — certainly one of them. I haven't been around too many guys like that regardless of the position. Normally, it's quarterbacks. Derwin is one of the few defensive players that I'm aware of in the league that can carry that mantle."

Bosa wants to see James put it all together in 2021 and he's not going to let anyone get in the way. That's why Bosa shoved 49ers wide receiver River Cracraft when he tried to get in James' face during the joint practices.

"Joey don't even act like that," James said about Bosa participating in the camp scuffle. "That's my brother. I treat all them boys as my brothers. Every day is bigger than football for me. You can ask anybody in the locker room. I'm always, 'Man, how's your family?' I want to have a relationship bigger than football. That way when we are in the heat of the battle, I know you got my back.

"See, I know Joey Bosa has my back. Same thing vice versa, man. I have his back."

It makes Bosa happy when he sees pictures of him and James on the field together because it's a glimpse of what they plan to do for the 2021 season.

"I love looking at pictures of us both lining up on the edge together," Bosa said. "It's a scary sight. I always say he's one of the best in the league and I truly believe that at any position, honestly. He's one of the most gifted athletes I've ever seen. And his energy is unbelievable. So just to see him out there happy and healthy, it's great."

It's hard not to be happy for James, just like it was hard not to be disappointed for him when the devastating injuries occurred.

"The kid always had a smile on his face," Robinson said. "He just continues to bounce back. I continue to see that practice clip of him and Keenan Allen going at it. I've seen that clip probably 20 times. And man, I just get chills every time I see it because it just shows the hard work."

James' latest comeback story is almost complete. Auburndale and Haines City will be watching James and Chargers start the season Sunday in Washington.

They want to see James dominate the 2021 season

"I'm healthy," James said. "Why not?"

Why Derwin James Jr. is NFL's most unique defensive player: 'Mr. Versatility' set to do it all for Los Angeles Chargers' defense

By Jeremy Fowler ESPN.com August 26, 2021

COSTA MESA, Calif. -- Derwin James Jr. is a walking espresso, team-chemistry blend.

The Los Angeles Chargers had just finished a two-hour training camp session, and James, freshly stretched, was conducting an animated FaceTime call -- or at least he was trying. He couldn't help himself, engaging every teammate who walked past while he swayed, swung his hair or smirked.

For the Chargers' standout, everyone is a "bro," from offensive linemen to cornerbacks, and they all got shoulder pats from James' yellow-gloved hand or shoutouts as they crossed his vision during the call. Safeties who blitz, play in the post and cover tight ends in the slot were subject to multitasking.

After ending the call, the gifted defensive back greeted a credentialed bro under a tent, made clear his two-year absence is over, those injury labels buried somewhere in L.A. and his league takeover back on.

"I'm not out here half-stepping; I'm not worried about getting injured, bro," James told ESPN. "I'm out here, full speed. That's the only way I know how to play the game.

"It just feels good to be back playing football."

The Chargers don't seem to care that James has missed 27 games over the past two years due to foot surgery in 2019 and a torn meniscus in 2020. The NFL is a cold, calculated business known to discard injury-plagued players, yet the Chargers are building their entire defense around James, adding more cornerback duties to his already loaded plate. His otherworldly talent is the primary reason, with a 6-foot-2, 215-pound frame emblematic of today's positionless football that coaches covet. In a given practice, James will line up as a safety, corner, linebacker or on the edge, all while handling the green dot and calling the defense.

The possibilities seemed endless in 2018, when a healthy James burst onto the scene as a first-round rookie with 105 tackles, 3.5 sacks, 3 interceptions and 13 pass breakups. And anyone watching James move with no limitations this camp has no doubt he can again make a massive impact.

His recent interception and 99-yard return when guarding San Francisco 49ers tight end George Kittle in a joint practice even hyped up LeBron James on social media.

But the Chargers might be even more excited about his leadership. The way the team sees it, he has basically been a team captain since the Chargers drafted him 17th overall three-plus years ago.

"He just has a glow," first-year head coach Brandon Staley said. "People are really drawn to him, a spirit and energy that brings people to him, brings people with him."

Some teams might be inclined to place a protective bubble around James, but the Chargers have let James be himself. There are no limitations here, largely because his injuries didn't linger.

As James described, his 2019 injury was "getting a new screw in my foot after the old one bent on me" in his fifth metatarsal. The original screw was from a surgery prior to joining the NFL. The procedure cost him 11 games that season. And then the 2020 meniscus tear was a routine four-to five-month injury, but it just happened at the worst time: late in an Aug. 30 scrimmage.

"All of it was simple fixes," James said. "They fixed it, and I feel stronger."

This helps explain why the Chargers picked up James' fifth-year option of \$9.052 million for 2022 despite all the time missed. That says a lot about how they value him. And with other first-round picks from his class -- including quarterback Josh Allen, offensive tackle Kolton Miller and center Frank Ragnow -- already getting extensions, James is poised for a major payout if he has a big season and stays on the field.

And James spent all offseason confirming his good health, leaning heavily on a player who has been there.

Before Keenan Allen became a perennial Pro Bowl receiver for the Chargers, he fought the injury-prone label as he recovered from an early-career torn ACL. So, Allen adopted a rigorous offseason routine -- a blend of band work, mobility and balance training and running on a track that he calls "prehab" -- to engender longevity

James asked Allen to teach him the workouts. Throughout the offseason, Allen would text James at around 10 most nights to plan a meetup at a local track near the Chargers' facility early the next morning.

"Bet," James always responded.

"We're both the same dogs -- same animal, different beasts," Allen said. "We both have that dog, get it by any means."

Allen called their training together "special" and "personal." And his advice to James was clear-cut: Know what you bring to the table, control what you can and stay in the lab.

In fact, Allen has urged James to guard him in one-on-ones all camp long because, according to Allen, "He's the best cover guy we have right now" and has the best technique, which James showed off with a deep-ball interception against Allen in the second week of camp.

James was not lacking for confidence, but he emerged from those sessions with Allen ready to address any questions about his durability.

"When I'm back to making plays on the field, those [critics] will be the same people rooting for me again," James said about those who question his long-term viability due to injury.

"I don't really get too caught up in, 'Hey, he's too injury-prone.' I'm ready to go back out there and show the world what I can do, showing he's a guy that bounced back from adversity and took it and ran with it. That was the hand I was dealt, but it's not who I am."

The time away from the game also has challenged James to refine his leadership and mental capacity for football.

He said he can walk into any position room in the Chargers' facility to fire off friendly banter, asking offensive linemen if they are ready for his blitzing or notifying receivers it's "no slants day" on the practice field. He gets away with this because he invests in teammates first.

"A lot of players are going through a lot, and guys don't often take the time to get to know players," James said. "I can go in any room -- quarterback room, O-line room, whatever -- and start off with a smile, bringing that energy every day, speaking to them. How is your family doing? How are your kids doing? All the little stuff that some people tend to forget in this game."

James also has expanded his knowledge of formations and offensive tendencies, consistently giving quarterback Justin Herbert different post-snap looks in practice. James takes copious notes on every position in defensive meetings to understand all the moving parts. And in practice, his directives to teammates at the line of scrimmage are urgent but unstartling: "Line up ... we good, we good ... I'm here."

Staley coached cornerback Jalen Ramsey, James' good friend from their Florida State days, as the Los Angeles Rams' defensive coordinator last year. And here's the ultimate compliment: James is one of the few NFL players Ramsey views as his peer, Staley said. That's how immense the talent is. So why wouldn't Staley use James as an all-over-the-field weapon?

"He can play anywhere in the deep part of the field, he can play in the half, he can play in the post, he can play in the quarter, he can play in the slot man-to-man, whether inside in the slot, he can play star -- which is our nickel -- he can play money, and he can rush the passer," Staley said. "And he's our signal caller. When you talk versatility to me, he's Mr. Versatility."

And that's what James wants, he said. Yes, he is a box safety. He's just nine other things too.

Teams have prioritized positional flexibility for years, with the Kansas City Chiefs' Tyrann Mathieu and Washington's Landon Collins being other examples at safety. Safeties who can make linebacker-type splash plays at the line of scrimmage add value to their teams.

And at linebacker, the Cleveland Browns and Pittsburgh Steelers recently drafted Jeremiah Owusu-Koramoah and Devin Bush, respectively, because of the advantage their open-field speed provides. But James might be the most valuable of all because he can cover like a true cornerback at 6-foot-2.

The Chargers are expecting James to put an already decent defense over the top. They were middle of the pack on that side of the ball in 2020 despite another slew of injuries, finishing 16th both in the Football Power Index's defensive rating and yards allowed per play (5.5).

"We know we can be special, but we say that every year, so let's just not say it" has become sort of a running joke with Allen and other Chargers.

It's hard not to say it this year, though. Herbert is considered a top-10 quarterback leaguewide after just one season, and the talent at the offensive skill positions is top-shelf. With \$135 million man Joey Bosa off the edge and a good mix of complementary veterans and young talent, Staley should be able to maximize the play of the defense with his scheme.

James wholly believes the Chargers will make a deep playoff push.

"We've got the guys," he said.

And he has no plans to be sidelined for it.

"It feels amazing to be myself again," James said. "I feel like guys gravitate toward me, and being that leader that they need me to be, knowing they drafted me in the first round for a reason, is a blessing."

Chargers' bolt is BACK: 'Alpha leader' Derwin James drives culture of accountability in Los Angeles

By Jim Trotter NFL.com August 26, 2021

COSTA MESA, Calif. -- Chris Harris Jr. has been around long enough to understand the importance of conserving energy as training camp nears its close. So at the end of a practice last week, with one day remaining before the end of camp, the Los Angeles Chargers' 11th-year cornerback took the longer route to greet a visitor, walking along the waist-high chain-link fence until he found an opening that allowed him to reach the other side.

He took a seat on a white folding chair, removed his mouthpiece and exhaled. The light at the end of camp's long dark tunnel was bright and welcomed. But the smile on his face moments later had nothing to do with that. It had everything to do with teammate Derwin James, who walked to the fence, placed both hands on top of it and easily hopped to the other side.

The moment was a testament to not only James' youth and athleticism -- now 25, he is seven years younger than Harris -- but also a metaphor for the standout safety's approach to the season. He isn't interested in circuitous routes. He's all about direct lines, whether seeking out a ball-carrier or attacking questions about his health. He understands why people keep bringing up his physical well-being after missing 27 of 32 games the past two seasons because of foot and knee injuries, respectively, but the questions have grown stale.

Rather than attempt to sidestep them, he runs through them, just as he would an opponent. He drives home his point with an unmistakable intensity, his normally infectious smile vanishing and his eyes wide and unblinking.

"I hate when people say, 'If y'all stay healthy ...,'
" he pronounced, speaking of both himself and
the team in general. "I'm tired of that. I'm going
to stay healthy and we're going to stay healthy.
We're speaking that into the air."

If so, the Chargers could be the sleeper team of 2021. They have the 2020 Offensive Rookie of the Year in quarterback Justin Herbert, an offensive line that was upgraded with the signing of the top available center (Corey Linsley) in free agency and one of the top tackles (Rashawn Slater) in the draft, plus a deep stable of pass catchers and a defense that features impactful edge rusher Joey Bosa and athletic inside linebacker Kenneth Murray. And then there is James. His return after missing all of last season because of knee surgery is the tide that can lift almost any team.

The 6-foot-2, 215-pounder transcends labels. In some situations, he's a defensive back. In others, he's a linebacker. Then he's a pass rusher. Then a returner. There really isn't anything he can't do, which is why he was voted first-team All-Pro as a rookie. Veterans like Harris normally temper expectations or comparisons with players still seeking to establish roots in the league, but not when it comes to James.

"I've played with a lot of great people in the secondary -- Hall of Famers like Champ (Bailey) and Dawk (Brian Dawkins) -- but it's hard to say anybody is like this kid, the way he loves the game, the way he competes every day," Harris said. "He's very smart and has a great enthusiasm about him, a great spirit about him. And he has freakish talent. He can run, has great quickness, very physical and strong. The season could definitely change with him out there. He's that special of a player."

James was among the first in line when the football gods were handing out athletic intellect and ability. But what takes his stature with teammates to a higher level is his unbridled passion for the game. Some people love the game for what it can do for them; others cherish it for the competition and camaraderie. James is the latter, which has earned him the respect and the right among teammates to push and pull them

During a recent 11-on-11 drill, the defense was short a corner. Rather than let it pass, James immediately called out the culprit, whose name has been withheld by protective team members. It might have been a simple lapse to some, but to James, it was much more than that. He's trying to establish a culture of accountability on a team where there were issues getting the right people on the field during multiple games last season.

"Do you want to be out here?!" James demanded.

Two days later, when asked about his reaction, James didn't back down.

"I challenged him because there's no reason we should ever have 10 guys on defense," he said. "If anything, we should have 12 guys out there. The coach should have to pull you off the field, not hold things up to get you on the field. That's telling me that you don't want to be there. It's all about mindset when you take the field, and having the right approach. Having 10 guys, I don't like that."

His commitment and dedication is a reason he wears the captain's "C" on his jersey, and why he has the respect of those around him. The next malicious bone you find in his body will be the first. He is unfailingly positive and enthusiastic, with an intuitive sense of how to get through to people.

"He holds guys accountable, but he does it in the right way," general manager Tom Telesco said. "He knows when to push on guys, and he knows when to pat them on the back. He has a great feel and we missed that last season. He's that alpha leader that everyone follows."

James was regarded as one of the more gifted players in the 2018 draft, but inexplicably fell to the Chargers at No. 17 because of concerns about a knee injury sustained during his Florida State career. It didn't take long for James to make clubs regret passing on him, as he started every game for the Chargers as a rookie.

He opened the season at free safety, but the coaches soon realized his athleticism and intellect could make him a force on every level. So defensive coordinator Gus Bradley switched him to strong safety to allow James to play closer to the line of scrimmage, where he could rush the passer, neutralize tight ends and, sometimes, defend receivers in the slot.

He finished the year with 105 tackles, three interceptions, 13 passes defensed, six quarterback hits and 3.5 sacks, a stat-stuffing effort that immediately proved his standing as one of the most dynamic defensive chess pieces in the league. More importantly, his presence helped the Chargers reach the playoffs for the first time in five years.

"He elevates everyone around him: defense, offense, special teams. Shoot, he even elevates coaches," Bradley, now defensive coordinator of the rival Las Vegas Raiders, said recently. "You see the way he competes and the way he goes out and plays the game, and his love for the game, and it forces you to match it. If you don't, you have to ask yourself: Who's the leader here? Who's the one who's taking charge and setting the tone? It's just unique, the impact he has."

He's particularly impactful when using disrespect as a motivational tool, such as last week on the final day of joint workouts with the San Francisco 49ers. Niners wideout River Cracraft was looking to catch the eyes of the coaches and ultimately land a spot on the team's receiver-rich roster, and one way to draw attention was by showing he would not back down from anyone. Enter James.

Cracraft stuck on his block of James a little too long during an 11-on-11 drill near the goal line, nearly setting off a scrap between the sides. Two snaps later, the two had words again. Word to the wise: You might get away with poking the bear once, but not twice. On the next snap, James undercut tight end George Kittle and picked off a pass that he returned 99 yards for a touchdown, raising his right index finger as he crossed midfield.

A point needed to be made, and James made it. It didn't matter that Kittle had gotten him for a TD earlier in a similar situation. All that mattered is that he felt tested by Cracraft, by Kittle and by quarterback Jimmy Garoppolo.

"I love it. I love odds against me. I love it all. It's just how I was raised," James said in general, not specifically about the interception return. "You're going to see what type of person you are when there's pressure. Me, I'm going to come with it."

He doesn't care what's before him -- an All-Pro tight end, a former Super Bowl-starting QB, a young receiver trying to make the team, or a chain-link fence. He knows what he wants and is committed to take a direct line to get there.

"There ain't no ceiling for me," James said. "I'm going to continue to get better. I don't put a cap on me because I'm always trying to find a way to get better. I feel like I can do so many things better, so I don't try to put it like: OK, you need five interceptions, you need 100 tackles, you need to go to the Pro Bowl. I just want to be available for my teammates and come out and get better every day. Everything else will take care of itself."

ZION JOHNSON

How a bus driver nudged Zion Johnson on his unlikely path to the Chargers

By Gilberto Manzano Orange County Register May 4, 2022

Hank Lloyd had lost track of Zion Johnson until the plumber from his church mentioned the name while fixing the hose in Lloyd's backyard.

"That name sounds familiar," Lloyd said. "That sounds like this kid that I asked, could he play football? Why didn't he play?"

Lloyd was the mystery school bus driver that Johnson credited during pre-draft interviews for getting him to play football as a junior at Riverdale Baptist High School in Upper Marlboro, Maryland.

"Well, you must be the guy," said the plumber, who heard the bus driver story from other church members.

A few weeks before last week's NFL draft, Lloyd was made aware that the lanky golfer he encouraged to play football had transferred to Boston College and developed into a first-round prospect. In a span of seven years, Johnson went from being the "nerdy kid" who was clueless about football to the most NFL-ready offensive guard in the draft.

The Chargers selected the 6-foot-2, 312-pound Johnson with the 17th overall pick last week, viewing him as an immediate starter at right guard and a cornerstone piece to their offensive line for years to come.

"What you don't want to do is reach for a tackle and then you have an issue somewhere else," Chargers coach Brandon Staley said. "We just really felt like (Johnson) is a really complete player and this guy is a first-round-level guard."

It was a stretch to assume Johnson would become a reliable offensive lineman after what he displayed in his first spring workouts at Riverdale Baptist. Johnson spent most of his first year in football in the weight room and standing on the sideline before seeing game action as a senior, including a tussle against Chase Young, the star edge rusher for the Washington Commanders.

"Undersized is an understatement," Johnson said. "I was 225 pounds and I played right tackle and our team played Chase Young, so it wasn't like we were playing scrubs or anything."

NO REGRETS

Initially, Johnson wasn't interested in football, but Lloyd kept asking and mentioned the idea to his mother, Tammie Edwards, and recommended him to the high school's football head coach, Caesar Nettles.

"He would come home and say, 'Mommy, the bus driver keeps saying why do I keep getting on the bus with these golf clubs," Edwards recalled. "He had to haul those to school every day."

Johnson eventually agreed to try football and Edwards gave Nettles permission to meet Johnson at his bus stop.

"I was talking to his bus driver and said, 'Well, can you point out Zion for me"" Nettles said. "He came on out (with the football team) and he was really, really raw."

Lloyd pushed football and Nettles showed interest because of Johnson's long arms and large hands and feet. He was a few inches shorter than most offensive linemen, but once he filled out his arms, he made up for it with strength.

At the NFL Scouting Combine in March, Johnson had 32 reps on the bench press, the most among offensive linemen who participated. He was measured with 34-inch arms, an 82-inch wingspan and 10 %-inch hands.

"With that size he had, he needs to be playing football," Lloyd said. "When you get blessed with a body like that and you're smart ... I thought he would have no problems picking up the offense."

But there were problems early on, and Johnson's size wasn't enough for Keith McIver, Riverdale Baptist's then-offensive line coach. After what would become the first of many rides home, Johnson explained to McIver in detail why the garage was structured near the front of the house.

"He was saying this and that," McIver recalled. "I was like, 'Son, just get out my car.' The first thing I thought was, 'This kid ain't going to make it."

McIver didn't realize it then, but Johnson's technical side and affinity for learning the ins and outs were reasons why he quickly developed into a polished offensive guard.

Staley called Johnson pro-ready and Chargers general manager Tom Telesco raved about Johnson's strength and determination. Johnson continued football at Davidson, where he struggled financially for two years due to the private college's non-scholarship program. He then went on to earn a scholarship at Boston College and left with a master's degree in cybersecurity policy and governance.

Johnson had the right coaches and mentors during his meteoric rise in football, but it was Edwards, who raised Johnson as a single mother, who made this improbable football story possible. James Stacy Edwards, Johnson's uncle, also played a role in why Johnson went from no-star recruit to the Chargers' prize first-round selection.

"It was really my mom who pushed me to play," Johnson said. "She always taught me that you should try things so that you don't have regrets later on in life. I'm glad that I tried football because that would've definitely been a regret that I would have had."

DRAFT EXPERIENCE

McIver has been one of Johnson's strongest supporters since he started football, but he was still surprised about being in the draft green room with Johnson in Las Vegas.

"If we look back and look at when you first started and look at where we are at now, we would never have believed it," McIver told Johnson before the draft began. Johnson said he was glued to the prospect's chair, a location for TV cameras to easily spot the draftees, for the first hour until he learned he was allowed to walk around. The draft experience moved rapidly after Johnson left his seat.

Johnson was expecting to get drafted after the 19th pick, with the Dallas Cowboys at No. 24 being the most likely destination. Johnson grew up in Bowie, Maryland, an area outside of Washington D.C. Most of his friends and relatives are fans of the Commanders and dislike the Cowboys.

"Then the Cowboys were calling, that would have been very difficult," McIver recalled. "I had mentioned to (Johnson), it might be nice to go to the Chargers. He was just chilling and then the phone rang. I knew something was up because the cameras came over."

Nettles wasn't surprised about Johnson being the 17th pick and thought he would go sooner after speaking with about 20 teams who showed interest in Johnson, including the Chargers.

"Zion was one of those prospects that teams didn't really try to find dirt on because they know they couldn't," Nettles said. "He's that good of a kid. He's his authentic self. They were just trying to see what made him tick and all of that, because the film doesn't lie. And once you meet him, he's infectious."

Johnson had a whirlwind first 24 hours with the Chargers and briefly met some of his new teammates. Johnson will have plenty of time to get to know them, especially on the Chargers' starting offensive line with left tackle Rashawn Slater, left guard Matt Feiler and center Corey Linslev.

"From everybody that I've talked to, people that know him, they have all raved about him," Linsley said. "The kind of person that he is and, obviously, the kind of football player."

NEW KID ON THE O-LINE

Johnson played golf and basketball before the bus driver suggested football.

Tammie Edwards was a basketball standout at Virginia Tech, where she set rebounding records, but she knew basketball wasn't for her son

"He didn't have the passion for basketball like I did," Edwards said. "But football, I saw it differently in his eyes. He has the passion, he loves the game. I think he loves the mechanics of it. He loves figuring things out. He likes breaking it down."

But before Johnson gave up basketball, he won back-to-back championships with his mom as the head coach of his youth team. Edwards was the only female coach in the U13 basketball league

"Some of the fathers who would come with their kids and they would say, 'Dad, here's my coach,' and they would walk past me and look for somebody else," Edwards recalled. "No, it's me."

Johnson credited his mom for his athletic gifts and some of his coaches credited her for Johnson's competitive side.

"He is the most articulate, genuine, young man I've probably come in contact with," Nettles said. "But on the field, he's going through the whistle on every play, and he's gonna give you 110 percent on every play. And it doesn't matter if somebody gets him on one play. ... He's coming right back and he's going 1,000 percent at his throat. I think (the Chargers) have a silent assassin."

For a period, Johnson's passion was golf. He was the only middle-school student on the high school's golf team. Johnson learned to golf during summers spent with his grandmother, Rosa Edwards, who was a principal at a school in Norfolk, Virginia.

Johnson participated in the school's golf camps and received coaching from a golf instructor. But Johnson stopped carrying his golf clubs after Lloyd physically nudged him to play football.

"I gave him a little elbow to the chest," Lloyd said. "I asked him, 'Did you feel it?' He said, 'I didn't even feel it.' I was just telling him you ain't going to get hurt because you'll be doing the hitting."

Johnson gained the respect of McIver and Nettles with his work ethic and how quickly he learned the playbook, but the coaches didn't rush his development. Johnson weighed only 225 pounds when he joined the football team.

"This is a very bright kid," McIver said. "I'm thinking, like, 'OK, this is a little nerdy kid. Not sure how much he's gonna play or anything like that.' But his work ethic changed everything."

Johnson bench-pressed 135 pounds the spring before his junior season and increased that to 225 by the fall.

Johnson didn't see the field until the final game of his junior season when he filled in at left tackle for Christian Darrisaw, who later starred at Virginia Tech and was a first-round pick of the Minnesota Vikings last season.

"You need to give (Johnson) a test," McIver remembered telling the coaches. "He did a heck of a job (at left tackle) and he proved that he belonged on the team."

Johnson had a productive senior year at right tackle with Darrisaw patrolling the left side, but Johnson joined the recruiting process too late and went unnoticed until Davidson called.

"Me and Christian were pretty close in high school because our O-line coach (McIver) would have us over to the house," Johnson said. "With him going to Virginia Tech, we weren't able to stay as close because it's like, 'I want to beat you.' He's definitely someone who has pushed me, especially in high school and throughout my career, because with his level of play, I've always wanted to outdo him as a rival sort of thing."

Johnson improved at Davidson under the guidance of Matt Applebaum and Phil Trautwein and later reunited with the offensive line coaches at Boston College. With Johnson in the ACC, he got to measure his skills against Darrisaw and Virginia Tech.

McIver wore a Boston College shirt with a Virginia Tech hat when the game was at Boston College and vice versa for the game at Virginia Tech.

"I would sit on the Virginia Tech side for one half and the Boston College side for the other half," McIver said.

CREDIT TO THE BUS DRIVER

On Sunday, Johnson called Lloyd to reconnect and told his former bus driver that his advice got him drafted to the NFL.

"I told him, 'That's gonna be my second team now (the Chargers) that I'm gonna be rooting for," said Lloyd, a fan of the Commanders.

Lloyd, 68, coached high school basketball, volleyball and softball for 40 years before being a school bus driver. He coached former NBA players Michael Beasley, Nolan Smith and Thomas Robinson, and WNBA players Shakira Austin and Tianna Hawkins.

Lloyd's only request for Johnson was to get one of his Chargers jerseys to hang next to his Wanisha Smith jersey – another former basketball standout he coached.

"He's a great kid," Lloyd said. "He's going to be a great asset to the Chargers."

Zion Johnson reveals inside info on journey to become Chargers' new starting guard

By Jeff Miller Los Angeles Times April 29, 2022

Zion Johnson spent most of his first full day as an NFL player in a place he'd never been before: Southern California.

The Chargers' 2022 first-round pick grew up in Maryland and went to school at Davidson and Boston College before being selecting 17th overall in the NFL draft Thursday.

On Friday, Johnson traveled to meet his new team in person and take questions from the local media.

"When I was driving from LAX, I was like, 'It kind of does look like L.A. on TV with the palm trees,' he said.

"There's this certain lighting ... it's like this vibe ... I don't know how to explain it, but it looks like L.A. on TV, like one of the cop shows."

Highlights of Johnson's first face-to-face session with reporters covering the Chargers:

Humble first steps

Johnson never played football until his junior year at Riverdale Baptist School in Upper Marlboro. Instead, he was a member of the school's golf team, having picked up that sport after trying it during a summer camp.

The first person who suggested he might be good at football was the driver of a bus Johnson rode home after golf practices. But he wasn't the one most instrumental in launching Johnson's career.

"It was really my mom who pushed me to play," Johnson said.

"She always taught me that you should try things so you don't have regrets later on in life. I'm glad I tried football because that would definitely be a regret I had."

Tammie Edwards played basketball at Virginia Tech, where she was a record-setting rebounder as a center and power forward. Johnson said his mother has been the most influential person in his life, noting her work ethic.

"A lot of the qualities she taught me," he said, "have made me the person I am today."

Asked if he also inherited his athletic ability from his mom, Johnson smiled and said: "I think most of it comes from her. She was definitely a force in the post."

From undersized to big-time

When he began playing football, Johnson said he was a 225-pound right tackle. Today, he's a 6-foot-3, 314-pound right guard.

"Undersized is an understatement," he said. "Our team played Chase Young. It wasn't like we were playing scrubs or anything."

Young, who went to DeMatha Catholic, was the No. 2 overall pick of the 2020 draft, selected by Washington. He made the Pro Bowl as a rookie defensive end.

"Really for me at that point, I wanted to play football, wanted to prove that I could be a good player," Johnson recalled of his debut in the sport. "Being undersized, I just had to strain on every play and try not to give up a sack."

Said Chargers coach Brandon Staley: "It's one of those great stories of a guy that really worked at it, really developed his game. He worked at it, and here he is today."

One of Johnson's high school teammates was offensive tackle Christian Darrisaw, who was the No. 23 overall pick by Minnesota last year.

"He's definitely someone who has pushed me throughout my career with his level of play," Johnson said of Darrisaw. "I've always wanted to outdo him, kind of like a rival."

The road to BC

Because he was a strong student, Johnson made it into Davidson, where he played for two seasons on a partial scholarship before money became an issue

"There was a financial strain to my family that I didn't want to happen anymore," Johnson said.

So he entered the transfer portal and ended up at Boston College, he explained, because he liked the school's academics and the football program's history of developing offensive linemen.

In three seasons with the Eagles, Johnson grew from being a nice story of perseverance to the fifth offensive lineman selected Thursday.

Man of many languages

Johnson graduated from Boston College in 2020 with a degree in computer science and earned his master's degree in cyber security last fall.

He said he does computer programming "in my spare time" and has coded in at least six languages.

"When you learn one language, it's not that hard to learn a new one," he said, "because there's a lot of similarities and things you can pick up on after you learn your first one."

SEBASTIAN JOSEPH-DAY

Sebastian Joseph-Day brings a load of experience to middle of Chargers' defense

By Jeff Miller Los Angeles Times March 17, 2022

Having had one of the worst run defenses in the NFL last season, the Chargers added what they believe will be 624 pounds of improvement this week

Tackles Sebastian Joseph-Day and Austin Johnson agreed to free-agent contracts, both deals announced Wednesday when the new league year opened.

On Thursday, Joseph-Day met with the Chargers media for the first time.

Highlights from the day at the team's Costa Mesa headquarters:

A Rams redux? With the Chargers, Joseph-Day will reunite with Brandon Staley, who is now his head coach after serving as his defensive coordinator with the 2020 Rams.

Joseph-Day smiled widely — something he does often, by the way — when he recalled his first meeting with Staley. At the time, Joseph-Day was a relative unknown having not played during his first season in the NFL before starting 15 games in 2019.

The Rams' defensive front that season also had included, among others, Aaron Donald, Michael Brockers and Dante Fowler. Still, when he introduced himself to Staley, Joseph-Day said Staley told him, "I know who you are."

Staley then proceeded to praise Joseph-Day and tout him as someone on the verge of breaking through.

"Hearing that as a young player," Joseph-Day said, "that gave me a different kind of confidence."

Under Staley, Joseph-Day started all 16 games in 2020 and totaled career highs in tackles (55) and snaps (481). He was on his way to an even better season last year before suffering a pectoral injury in late October.

The defense rushes in: During the 2020 season, Joseph-Day had his best grades against the run and overall, according to Pro Football Focus. Last season, he was showing an improved pass rush — with a single-season best three sacks in only seven games — before getting hurt.

But he and Johnson were acquired to — first and foremost — upgrade the Chargers' run defense. Both players arrive with reputations as stout stuffers up front who have performed with some consistency.

Joseph-Day said that, along with being "strong" and "powerful at the point" and "heavy handed," in order to play the position well in Staley's scheme "you have to be intelligent, be able to read what you see, read formations ... stuff like that."

He said the lasting lesson from his previous experience under Staley was the importance of film study.

A year ago, in their first season running Staley's system, the Chargers struggled early on grasping and executing concepts. Joseph-Day will have no such issues when he joins his new teammates on the field.

Where does Tillery stand? Barring anything unforeseen, the defensive line in 2022 will include Jerry Tillery in some role. But Staley has indicated the Chargers aren't done adding help up front, so the circumstances remain unsettled.

On Thursday afternoon, they re-signed veteran defensive tackle Christian Covington, who had a career-high 52 tackles in 16 games as a rotational player last season.

The Chargers appear to be at least one defensive lineman short, with both Justin Jones and Linval Joseph free agents.

Tillery, a first-round pick in 2019, started 15 games last season and has 26 starts over the last two years. He has had his moments but overall has not distinguished himself. Tillery especially has lacked the sort of consistency NEL teams crave.

The intangibles: On Wednesday, Staley noted that Joseph-Day will bring a "spirit" that he said the Chargers lacked on defense in 2021. In his session with reporters, Joseph-Day practically oozed personality.

Asked specifically about the spirit to which Staley referred, Joseph-Day said: "I can't really explain it. It's just me being myself. I'm just a happy guy. I appreciate each day. ... You'll have to see, honestly. I can't really describe it."

About more than football: Joseph-Day called switching from one L.A. team to the other "a perfect mesh" since the transition will allow him to continue his off-field interests.

He is extensively involved in several charities and started a program called "Dine N Bash" that highlights and assists local restaurants. Joseph-Day also co-hosts a podcast with Mike Tyson.

"I obviously take pride in playing football and what-not," he said. "But I don't try to box myself in as that."

One more to go: Cornerback J.C. Jackson, the Chargers' biggest-ticket free agent, is scheduled to meet with reportrs Friday morning. He was undergoing his physical Thursday.

Jackson has agreed to terms on a five-year deal that guarantees him \$40 million and is worth up to \$82.5 million. That average annual value of \$16.5 million is tied for the fourth-highest among all free agents this year.

KHALIL MACK

How Khalil Mack's family helped him annihilate his 'soft' reputation

By Jeff Miller Los Angeles Times July 26, 2022

FORT PIERCE, Fla. — He could see the potential in all that mass and all those muscles, the physical promises so pronounced that the kid's high school coach begged his father to let him play.

Robert Wimberly knew Khalil Mack could fit in at Liberty University right away and maybe, if things went well, with two more years of development be ready for a larger football program.

Then a Liberty assistant, Wimberly was the only college coach who showed interest in Mack, a prospect left on the periphery because of a high school career that covered a single season.

The staff at Florida said Mack couldn't play in the Southeastern Conference. Miami's coaches expressed similar doubts about his Atlantic Coast Conference chances. Others questioned whether Mack was explosive enough or flexible enough.

A sport that values so highly what it can see on tape lacked sufficient evidence — just 12 games? — on Mack.

But Wimberly had seen enough of his 140 stops during that one fall at Westwood High to appreciate that, as a linebacker, he played with something all defensive coaches believe they can build upon: a solid base.

What Wimberly didn't realize until he sat down with Mack one night for dinner — along with Mack's parents and two brothers — was how impressive the kid's foundation was, as well.

"It was almost like the Huxtables, you know, on the 'The Cosby Show,' " Wimberly recalled. "There was sincere love among them. Everyone was genuinely excited for Khalil. Just a lot of love and respect in that household."

When the Chargers aimed to rebuild their defense this offseason, the first move was to trade for Mack, who came from Chicago in mid-March at the cost of two draft picks — a second-round selection in 2022 and a sixth-round selection in 2023.

With Mack now 31 and trying to rebound from a season in which he missed 10 games because of a foot injury, it is fair to wonder where the sixtime Pro Bowl pick is heading.

But there can be no questioning where Mack came from, a former two-star recruit reared in a five-star home that as recently as last year gained even more glow.

"It's just all the grace of God," Mack's father, Sandy, said. "This couldn't be orchestrated. You couldn't write this. We don't take any credit for what God has done. That would be robbery."

The name "Khalil" came from one of Sandy's muscle magazines and proved prophetic when the baby boy debuted at nearly 11 pounds and with definition in his arms, legs and everywhere else.

This was a toddler with traps. Doctors were so concerned about Mack's size that they had him tested for diabetes.

"He came out with quads," Sandy said. "Big shoulders. Big legs. Right away I thought, 'This boy's different.'"

Sandy and his wife, Yolanda, were high school sweethearts at Fort Pierce's Central High. They were married in the cafeteria of another school nearby, Lincoln Park Academy, where Yolanda's mother worked.

Having lost his father at an early age, Sandy never had the chance to play high school sports despite his own muscular, athletic frame. He and twin brother Sammie Jr. had to work instead.

"Mom told us," Sandy explained, "'You can either play sports or you can eat.'"

As an adult, he became a corrections officer at the St. Lucie County Jail, and, concerned with protecting himself, Sandy began working out at a local gym. He and Sammie Jr. soon were battling to see who could get bigger.

That's the way it was with these twins, who competed against each other with the intensity of worst enemies or best friends.

And that's also how it was for Sandy's three sons — Sandy Jr., Khalil and Ledarius. As the oldest brother, Sandy Jr. loved challenging Khalil, the quietest of the Mack boys. So did Dad.

Years later and still today, observers marvel at Mack's ability to go from talking soft to hitting hard in the time it takes to stride across the white lines that define a football field.

"Between Sandy Jr. and I, we used to put it on him pretty good," Sandy, 57, said. "Khalil got it from both of us. You better throw a switch in that situation because crying's not going to work."

He took it, but Mack also gave it back. Sandy recalled more than once having to halt a backyard basketball game to remind Mack that Dad had to go to work in the morning and he'd prefer to do so without multiple bruises.

Yolanda's half of the family is where the quiet comes from. Mack loved spending time with his maternal grandfather, Alfred Booker, the two bonding after Booker would pick him up from school

"He has a personality like my dad — real laid back, no worries," Yolanda said. "Khalil is just Khalil, you know. He was kind of a homebody."

"Boring and focused" is how Mack has described himself when he was growing up, those qualities leading some people around the family to question his toughness. The doubters included a cousin who used to call Mack "soft."

The fact he wasn't especially drawn to football added to the notion that a kid who would become a three-time NFL All-Pro and quarterback terrorizer somehow lacked sufficient aggression.

"He just never really wanted to play the sport," Sandy said. "But I'd tell people all the time, 'If I get him off this leash, you'll see.'"

When he was 12, Mack decided to give organized football a shot. First, though, he and his father had a discussion.

"I sat him down and told him, 'OK, these guys are saying you're soft,' " Sandy remembered. " 'The first guy you hit out there, I don't want him to get up.' That was my little pep talk."

To understand how things went from there, it's not inaccurate to report that Mack put the pop in Pop Warner. Early in his first game, Sandy recalled, Mack caused a violent collision near the sidelines after appearing only as a blur.

"I didn't even know it was Khalil," Sandy said. "People were saying, 'Mack, that's your son!' I was like, 'Yeah!' While I was celebrating, I didn't see the paramedics coming to get the other guy. I didn't know Khalil was going to do it for real. The kid had to go to the hospital. I felt kind of guilty about that."

Still, Mack, more interested in basketball, wouldn't play football again until late in high school, during the spring before his senior year. By then, a torn patella tendon had sidetracked his hoops plans and, while rehabbing from the injury, Mack had thrown himself into weight lifting, first asking to join his father at the gym and later insisting on it.

At the time, Sandy had concerns about his son's academic standing, particularly Mack's struggles with math. Admitting he hadn't been a great student, Sandy said he understood the difficulties in falling behind in school.

Sandy also had worked at a juvenile detention center and was aware of the dangers that lurked for teenagers, especially outside a structured life. He figured the military might be Khalil's best chance to get out of Fort Pierce.

But one day at work, Sandy's phone rang and it was Westwood High's new coach, a man named Waides Ashmon, who had just pulled Mack out of class to talk to him about playing football again. Mack's response: "You need to talk to my dad."

"I called and said, 'Mr. Mack, I've been doing this a long time,' " Ashmon said. " 'I've never guaranteed a parent that their kid's gonna go to school. But if you allow Khalil to play for me, I promise you he'll go to school free.' "

Ashmon was so certain of Mack's potential that he made the assurance even after glimpsing Mack only in a collared shirt and shorts. He figured that physique alone would be too enticing to college coaches.

The conversation — and enclosed guarantee of a continued, free education — convinced Sandy, who agreed by the end of the call to allow his son to return to football.

With that decision, Mack went into full pursuit, this player who later would become famous for his ability to chase down quarterbacks.

In one of his first practices that spring, Mack proved he could do more than just look as if he belonged. With Yolanda waiting in the parking lot to take her son to a class at a nearby community college, Westwood's coaches told Mack to go first during a tackling drill.

"Khalil beat the block and smacked the running back and it was like, 'Oh, you're done. Go to class, kid,' " said Jabari Williams, then a Westwood assistant. "It took just one hit. After that, we knew we had ourselves something."

Yet, Mack was regarded as only the third-best prospect on a team that would finish 10-2. Defensive lineman Luther Robinson, who went to Miami and eventually to the Green Bay Packers, and quarterback Isaac Virgin, who played at South Florida as a tight end, were ranked ahead of him.

As much as the Westwood staff promoted Mack — Williams: "We were begging schools to take him." — the pleas went unheard.

"I was like, 'What are y'all ... we can't be watching the same film,' " Ashmon said. "But I also knew Khalil's work ethic and how with college coaching he would get a lot better."

Mack's lone offer came from Liberty, which is where he was headed until Wimberly left to take a job at Buffalo. Mack followed him, receiving the full-ride Ashmon had promised Sandy.

That summer and into training camp, Wimberly remembers the Bulls' coaches debating about whether to play Mack or redshirt him. Asked his opinion, Wimberly sided with redshirting, noting that Mack, with more experience, could be "super special."

Buffalo did redshirt him, slowing the start of Mack's college career but hardly the beginning of his rapid growth. Actually playing wasn't a requirement to show he could make plays.

One day, a reporter from upstate New York called Sandy with a question:

"Mr. Mack, do you know what your son is up here doing?"

"No. No I don't."

"Your son's doing some things we've never seen before."

"Really?"

"Mr. Mack, I think your son is going to be something real special here at Buffalo."

Wrecking practices, that's what Mack was doing, to the point where Wimberly said he was asked more than once by a fellow Buffalo assistant, "Wimbo, can you talk to him, please?"

Mack was leaving impressions — the black-andblue kind, and others much more permanent.

Sandy took another call from Buffalo one afternoon. This time, it was an assistant coach telling him his son was doing something the coach had never seen before: Mack was cleaning the locker room.

When his boys were young, Sandy would bring them along anytime he would do volunteer work in and around Fort Pierce. "Because it's just the right thing to do," he said he'd tell them if they asked why they had to go.

Today, Mack is widely recognized for giving back. His foundation made a \$500,000 donation to a Fort Pierce park that now includes a football field bearing Mack's name.

Westwood needed football uniforms a few years back and, the school's athletic director said, Sandy wrote a \$20,000 check. Just a couple weeks ago, a box full of several pairs of cleats showed up unannounced at Westwood, compliments of Mack, who also has done things such as pay off all the layaway bills at the local Walmart around Christmastime.

"It's a family thing," Ashmon said. "Khalil's mimicking his dad. His dad was giving back way before Khalil became Khalil."

After he signed his first NFL contract, Mack bought his parents a home in nearby Vero Beach. He also paid off his dad's truck.

The BMW and Mercedes in the driveway of that Vero Beach house came from Mack, who has rewarded some of the younger members of the extended household with cars in exchange for maintaining their grades.

This is a family anchored in its faith and its church, Sandy and Yolanda both deacons at the Miracle Prayer Temple Worship Center. They all love music and have been part of the church band. Sandy has written and recorded gospel songs.

Mack can sing, too, and also taught himself to play the guitar while in college. Sandy thought he was the best piano player in the family until Ledarius came along.

As the church's music director, Sandy would arrange songs so that the Macks could sing four-part harmony. They still can do it, on cue, which happened recently when the boys were back together.

So, when that Buffalo assistant called with the news that Mack was picking up his teammates' trash, Sandy said the words came wrapped in reassurance.

"That made me feel like, 'Wow, he got it,' " Sandy said. "For me to get a call from somebody way up in Buffalo to tell me that made me think Khalil's going to be OK."

OK, plus plenty more. With the Bulls, Mack would develop into a freakish force — one capable of lifting offensive linemen off the ground one-handed — and easily the greatest player in program history.

As a senior, he had 2½ sacks, nine tackles and an interception for touchdown against Ohio State in the game that cemented Mack's status as an NFL prospect and a Bulls legend.

"Buffalo plays in the MAC," Sandy said. "It can't be coincidence that that happened. I told him, 'Khalil, they're spelling Mack wrong. Make sure they know how to spell Mack before you leave.' And that's what he did."

(Five years after Khalil left Buffalo, Ledarius joined the Bulls' football program for two seasons. He debuted in the NFL last year, appearing in three games for the Bears. How rich is the athletic DNA in this family? Ledarius attended a high school — Lincoln Park Academy — that didn't have a football team and then went to a small college in Miami to play basketball before giving football a try.)

The story goes that in the lead-up to that 2013 season opener in Columbus, then-Buckeyes coach Urban Meyer was talking about Mack when, suddenly forgetting his name, referred to him as "No. 46."

After Ohio State's 40-20 victory, Mack approached Meyer, extended his right hand and introduced himself.

Longtime coach Lou Tepper was Buffalo's defensive coordinator during that time. He spent nearly a half-century in football and literally wrote the book on linebacker play, putting Mack on the cover of the second edition of "Complete Linebacking."

To grasp the totality of Mack's impact, though, consider that Tepper, to this day, texts Mack a Bible verse every Saturday morning and speaks of him with a reverence rooted in nothing having to do with football.

"I love him," Tepper said, "and if he had never played a down in the NFL, if he had never been drafted, I wouldn't love him any differently."

So what's left? Just this: Remember that line about the five-star home gaining more glow? In June of 2021, Sandy and Yolanda heard from a man named Jalen Parmele, who, using one of those ancestry programs, discovered he was a Mack boy, as well. The original Mack boy.

Sandy and Yolanda had a son before Sandy Jr. arrived. At the time, they both thought they were too young to properly handle the responsibility, so they put the baby up for adoption.

Parmele grew up in Michigan to be a football player and made the NFL, a running back who spent parts of five seasons with Baltimore, Jacksonville and Arizona.

A month after Parmele reached out to the Macks, everyone reunited in Florida for a genuine Sonshine State celebration. They filled in the gaps of their life stories and shot selfies, embracing a previously unknown family chapter.

Sandy smiled when he pointed out that Parmele played in college at Toledo, which is in the same conference as Buffalo. That's right, another Mack in the MAC.

"I'm telling you, you couldn't orchestrate this," Sandy said. "No way. This was orchestrated at a higher level."

How the Bears and Chargers became perfect trade partners for Khalil Mack

By Daniel Popper & Kevin Fishbain The Athletic March 31, 2022

The Chargers introduced Brandon Staley as their new head coach on Jan. 21, 2021. Speaking to reporters on a video call from the team's facility in Orange County, Staley knew a long process awaited.

Roster turnover is a painstaking, meticulous process. Staley was inheriting a talented collection of players, led by emerging superstar quarterback Justin Herbert. He had a clear vision of where he wanted to go and what he needed to get there. But it was going to take time and patience.

"You know that you got to do things in a sequence," Staley said earlier this month. "It's not college, where you can recruit and turn things over and just have everything at once."

That sequence had to begin with creating the best possible structure for Herbert, from the coaching staff down to the supporting cast of players. So in that first offseason, Staley and general manager Tom Telesco invested in that structure — step one in what Staley has referred to as a "two-year vision." The offensive line was a mess. They bolstered that group through free agency and the draft. They added weapons and a veteran backup quarterback in Chase Daniel, who was familiar with new offensive coordinator Joe Lombardi's scheme from their time together in New Orleans.

The structure they built worked. Herbert excelled. The Chargers had a top-five offense. But they missed the playoffs, primarily because Staley's defense did not coalesce or perform as expected.

And that brings us to the second step in Staley's roster-turnover plan. This offseason was always going to be the time to overhaul the defense and rebuild that side of the ball with players that truly fit Staley's vision.

They needed playmakers. They needed more elite talent that could help take Staley's system — a system that, with the right players, proved to be one of the best and most innovative in football with the Rams in 2020 — and make it come alive on the field.

There was a player who could be available via trade, the type of edge rusher who the Chargers felt could improve all of the defense's weaknesses and provide the pedigree, standard of performance and mentality that could reshape the unit's identity: Khalil Mack.

Meanwhile in Chicago, Ryan Poles took over a franchise that had gone from 12-4 with the best defense in football — led by Mack — in 2018 to 6-11 last season, firing both general manager Ryan Pace and head coach Matt Nagy.

The Bears' roster is nowhere near Super Bowlcaliber, and as Poles hopes the Bears have a quarterback in Justin Fields to build around like the Chargers do in Herbert, the process of doing so required tough decisions, such as potentially moving the highest-paid player in franchise history.

Teams had begun to inquire, and the more calls Poles received, the more the 37-year-old, first-time GM realized that trading Mack was a possibility. It would signal the start of a roster makeover and could get the Bears some badly needed draft capital.

Mack had arguably the best season of his career with the Bears in 2018 when Staley was his position coach under then-defensive coordinator Vic Fangio. Staley was determined to push for Mack. Telesco, who has always listened to his head coaches and tried to provide them with the tools they need, was on board. With Herbert on a rookie deal and a championship window clearly open, owner Dean Spanos and president of football operations John Spanos were in lockstep with their coach and general manager.

"It showed the alignment of our organization, starting with Dean and John Spanos, starting with the Spanos family," Staley said. "Because that's where it begins: with leadership."

A similar sense of agreement was taking place in Chicago.

"There was buy-in from (head coach) Matt (Eberflus), from ownership, from everyone," Poles said. "They understood that it was the right move at the right time."

The Chargers possessed the cap space to take on Mack's initial \$17.75 million cap hit. But they were not going to overpay in draft capital. It is doubtful the Chargers would have made the deal if the Bears and Poles had demanded a first-round pick in return. But a 2022 second-round pick? That was a sweet spot.

"Any time that you're going to get involved in a move like that, there are very few players that you're going to do that for," Staley said. "That list is not very long, and so when you assess, OK, this player — doesn't matter what position — hey, this is what we think that he's worth. The Khalil trade, that's representative of that. We feel like that was really good value for a player of his caliber."

The final price: A 2022 second-round pick and a 2023 sixth-round pick.

"We made a trade that we felt like really added a premium player to our team, but without it mortgaging our future," Staley said.

Poles' familiarity with the star pass rusher came predominantly when the two were both in the AFC West — Poles in the personnel department with the Chiefs and Mack as an NFL Defensive Player of the Year with the Raiders.

He'd have to have a tough conversation with a player he never acquired in the first place — part of the gig for a new GM.

Poles didn't necessarily owe Mack anything, but he understood the magnitude of the trade and what Mack meant to the Bears. When it became time to make a trade, Poles called Mack to tell him that he wanted to put the player in a good situation. Poles considered everything about the situation he'd send Mack to, including how a warm-weather team would benefit the 31-year old at this time in his career.

"The big thing was just letting him know how much the organization appreciated him, how much I appreciated his career," Poles said. "I think the world of him. But also to let him know that it's best for the club that we go in different directions. But I took the time to let him know that I was going to make sure that he was going to be put in a situation that was going to be good for him, where he could compete."

Poles probably wasn't going to get pushback from Mack, who moves from a team in transition with a new coaching staff to a team with Super Bowl aspirations in Los Angeles for his former position coach. Trading for Mack was a seminal moment for the Bears in the past decade, but moving him signaled a change, and that might have been a tough decision for George McCaskey to give the OK.

In the new power structure at Halas Hall, Poles reports directly to the team's chairman, and McCaskey is nothing if not a die-hard Bears fan.

"Well, Khalil is a great player," McCaskey said. "And showed on many occasions for us how he can take over a game, so when you have a player like that, you want to have a good discussion. (Poles) explained to me the reasons why he thought the Bears should do it and it made sense to me."

Trading the highest-paid player in Bears history wasn't an easy decision for new head coach Matt Eberflus, left, and general manager Ryan Poles. (Nam Y. Huh / Associated Press)

Another important person in the organization who might have had to be sold? Eberflus. Imagine being a new head coach, one with a defensive background, and getting the opportunity to work with a player like Mack, only to see him traded less than two months into the job. But Eberflus understands the business, and what Poles is trying to build.

"Yeah I mean, Khalil has had a great career," Eberflus said. "He's going to continue to do well and do a lot of good things in the future. But we just thought what was best for the organization going forward, looking at the whole piece of it, you know, the contract, looking at everything. Going forward for us, the club, it was the best move for us. We all signed off on it. It will be good for us in the long run."

Poles had everyone on the same page, but he still called the move one of the hardest moments of his first two months on the job.

This wasn't just any trade, and Poles didn't treat it that way, starting with his call to Mack.

"I wasn't going to send him somewhere that he wasn't happy," Poles said. "I wanted to make sure he knew that I cared and I wanted to put him in a good situation. I think he really appreciated that. I know the agent appreciated that. It's really ... I think a win-win for Khalil, the Chargers and the Bears in terms of the direction that we're all going. (But) that was a hard thing to do to move on from a guy like that."

Mack was at home watching the new Peacock drama "Bel-Air" — a re-imagining of Will Smith's classic '90s sitcom "The Fresh Prince of Bel-Air" — with his fiancee, rapper and actress Brianna Perry, and his infant son, Deuce, when his phone rang.

It was his agent, Joel Segal, and there was some news to share.

Like the main character in the show, Mack would be making an unexpected move to Los Angeles.

"Kind of a strange coincidence," Mack said.

The Chargers had traded for him, and Mack would be reuniting with Staley.

Mack said he went through a range of emotions after hearing the news. But he settled on a positive note because of that familiarity with Staley.

"It was weird to hear," Mack said of his initial thoughts. "But understanding the team and the coach, having a relationship with Coach Staley and knowing his mindset and knowing his passion for the game, it went from bittersweet to kind of excited; knowing who I'm dealing with — the type of man he is, first and foremost — and how much he truly loves the game of football. You can feel it whenever you speak to him."

Staley did not have to ride the same emotional roller coaster.

The negotiations had progressed quickly. Staley said Telesco and Poles first connected around the NFL combine in early March. After the two sides agreed to terms on March 10, Telesco walked to Staley's office and told his head coach that the trade was happening.

The only feeling for Staley: Elation.

"Tom came down to my office and (was) pretty casual," Staley said. "He acted like he'd been there before."

Telesco, though, had not been here before. In his previous nine years as general manager, Telesco had traded picks for a player only twice — a conditional seventh-round pick for defensive tackle Sean Lissemore in 2013 and a conditional seventh-round pick for quarterback Cardale Jones in 2017.

This was new territory for the organization. And it is evidence, more than anything else, of where the Chargers stand entering 2022.

They traded for Mack. They signed the top cornerback on the market in J.C. Jackson.

The time to win is now.

"You partner up with a GM who believes in what you do, and you have a vision for how you're going to build a team and what you need," Staley said. "And so it was just exciting to see it all come together."

Based on Poles' moves and focus on the longterm view, it's evident how he evaluated this roster. But he said he didn't take the job thinking, "I'm going to trade Khalil Mack." The volume of calls made it a reality. The move, however, tracks with his plan. That's not to say it will ultimately prove to be the right plan or the correct approach — a lot of that will depend on Fields and how the Bears use their draft picks, then what they do with their extra resources in 2023 — but moving a player like Mack to get a second-round pick signaled the start of the strategy.

"To me, it kind of just kicked it off in terms of executing our plan to be successful and to get this roster to where it needs to be," Poles said. "But it was definitely mixed emotions because it's a guy who's a good football player. I know what he's meant to this organization. I remember that night game when he first got to Chicago, it was incredible

"That's a tough player to move on from, but again, when you know what you need to do for the betterment of the club, it was like, let's go, the clock has started. We've got to move and do what we can to improve the roster."

Poles said they took a look at analytics, Mack's age, his playing time, and then the timing element — when could they get the best compensation for Mack?

"If you wait, what does that look like? If you do it now, what does it look like?" Poles said. "And we just thought, right now it would allow the Bears to have more ammunition to add more players."

From his first day at Halas Hall, Poles noted the low number of draft picks the Bears had in 2022 — only five, in part because of the Fields trade. That's a difficult foundation for a GM who wants to infuse the roster with young talent and ultimately try to build through the draft.

The Mack trade might have added only one more pick to the 2022 Bears haul, but it's a significant one, as it's in the top 50.

"It was just looking at our future," Poles said. "It was looking at where we needed to go. Again, the (number of) picks were low. And like I mentioned, using the different tools, analytics, everything, it just seemed like the right time to do it in terms of value where we can help this team out now and in the future."

Mack has still been a dominant player ... when healthy. That durability question mark, his age and his cap hit are all going to be viewed through the prism of the team's direction. While the Chargers believe they acquired someone who gets them closer to a Super Bowl, the Bears believe this move gets them closer to where they want to be as well with the extra draft picks and cap flexibility for a franchise that was not going to contend in 2022.

Staley is a defensive coach. Yet the priority in his first head-coaching gig was elevating Herbert and ensuring his continued growth and development.

"We had to get that right," Staley, who played quarterback in college, said in January.

That started with protection. The Chargers signed three starters in free agency — All-Pro center Corey Linsley and guards Matt Feiler and Oday Aboushi — and drafted a franchise left tackle in the first round in Rashawn Slater. They added two more offensive players in the top 100 of the draft in wide receiver Joshua Palmer and tight end Tre' McKitty. They signed tight end Jared Cook, who also played under Lombardi with the Saints, and Daniel. The Chargers hired Lombardi from the Saints, where he was Sean Payton's longtime quarterbacks coach, and he brought a version of that New Orleans passing offense to Los Angeles.

The vision for the structure around Herbert turned into production. The Chargers finished fourth in both TruMedia's offensive EPA/play and Football Outsiders' offensive DVOA. Herbert passed for more than 5,000 yards and finished third in the league in QBR.

The defense, though, struggled.

The Chargers had one of the worst defenses in football in 2021. They finished 28th in EPA/play and 26th in DVOA. They could not stop the run consistently. They could not get off the field on third down. They did not generate enough pressure on the quarterback. They did not force enough turnovers.

Their Week 18 loss to the Raiders provided the final evidence that the Chargers needed to shore up their defense in 2022. (Stephen R. Sylvanie / USA Today)

The Chargers had built an offense for Herbert. Now they needed a defense that could take some of the pressure off his shoulders. Herbert can keep the Chargers in games almost single-handedly. He put together one of the most remarkable comebacks in recent NFL history in Week 18 against the Raiders in Las Vegas with a heroic three-drive stretch in the fourth quarter and overtime of that season-ending loss. Herbert is capable of doing those things, but that does not mean the Chargers want to live in that world.

"It's not just enough to outscore people in this league, because there's going to be a game where you don't shoot it well, and you've got to win in a lot of different ways in this league," Staley said. "When you have a quarterback, it's not just surrounding him with offensive weapons. It's surrounding him with a complete team where the pressure isn't on him every single game to score 35, to throw for 350, to bring you back. And I think that's what we're trying to do."

The Chargers had several key defensive players hitting free agency: edge rusher Uchenna Nwosu, linebacker Kyzir White, defensive lineman Justin Jones, nickel corner Chris Harris Jr. and defensive lineman Linval Joseph. That meant a boatload of cap space and open starting positions at all three levels of the defense.

Mack was the first piece in reassembling that defensive puzzle. The team was initially interested in re-signing Nwsou as its second edge rusher opposite Joey Bosa, but then the Mack trade materialized. It was no longer financially feasible to bring back the 2018 second-round pick. Nwosu ended up signing a two-year, \$19.055 million deal with the Seahawks.

In Mack, the Chargers believe they have added a player who can affect all facets of their defense, tangible and intangible. His edgerushing prowess is well documented. But he is also an outstanding run defender, and, along with the interior additions of Sebastian Joseph-Day and Austin Johnson, the Chargers are expecting significant improvements in that area.

"He brings a lot of the elements that our team needs right now," Staley said. "He brings the play style that we really value, that toughness. He's a complete player. I think that from a culture standpoint, we really wanted to have somebody join up with Derwin James up front. Derwin plays in the secondary, he's our signal caller, but someone up front that can really maximize him."

Mack is coming off a foot injury that limited him to seven games last season. But the Chargers are confident that he has good football left in him. Part of that confidence is embedded in Staley's existing relationship with Mack.

When Mack was traded to the Bears in 2018, he arrived in Chicago less than a week before the season opener against the Packers. Staley, then the Bears outside linebackers coach, spent hours and hours with Mack, late into the night sometimes, teaching his new star player the complex Fangio playbook.

Staley got Mack ready to play, and Mack had a strip-sack, a fumble recovery and a pick-six — in the first half.

"I don't think y'all understand how fast I really had to learn a whole defensive playbook," Mack said, "and he made it easy."

Staley now has a full offseason to integrate Mack into his Chargers defense.

"You're not envisioning the fit or projecting the fit. You know the fit," Staley said. "You know exactly how to use that player, so the ramp-up time is going to be very short with that guy."

The Chargers still have 10 picks in April's draft after trading for Mack. That additional capital made parting with the second-rounder more palatable.

"You're trading for one of the best players in the game, and you know exactly what you're getting," Staley said. "The cost was very minimal for a player of his caliber. I think it was an excellent trade."

In a month that saw Russell Wilson, Deshaun Watson, Carson Wentz, Matt Ryan, Davante Adams and Tyreek Hill change teams, the Mack trade took a back seat. It is an offense-first league, after all.

But Mack himself has become the symbol of the direction of a team in two separate offseasons.

Nearly four years ago, the Raiders moved Mack to a Bears team that saw an opportunity to win in 2018, and he led them to a 12-4 record while his former team hoped to take advantage of its extra draft picks.

Then near the start of the 2022 league year, a Chargers team that sees its Super Bowl window as right now made the move for Mack, while the Bears hope to make the best of their additional draft picks, as they are now the team in transition.

Before the 2019 draft, Pace quipped that when the Raiders were on the clock for the first-round pick they received from the Bears, the personnel department would turn on a highlight reel of Mack's first season in Chicago. At that time, the Bears still had high expectations, and Mack was a major part of it. He had 12 1/2 sacks and six forced fumbles. He was the centerpiece of the league's best defense.

When the Bears are on the clock at No. 48, maybe Telesco and Staley will flip on clips of Mack, and let their minds wander as to what he can mean to the 2022 Chargers. And maybe in Lake Forest, Ill., Poles will let his mind wander with that pick, and whatever he does with it, hoping it will help get the Bears to be where the Chargers are.

It's the right move at the right time for both teams, using different roster-building strategies. But the Chargers get to reap the rewards of their side of the deal much more quickly. The Bears understand that. This is part of their plan.

Mack hears the doubters. He is aware of what he calls "the narrative" — that he has lost a step, that he is not the same player.

"Turn on the TV. You'll hear what they're saying," Mack said. "And it's like, OK, bet. You know what I mean? I'll bet on myself any day."

The Chargers bet on him, too. This is their big swing. And if the Chargers want to win a Lombardi Trophy in the 2022 season, then all parties involved — from Mack, to Staley, to Telesco, to the Spanos family — need those bets to cash

"If people are saying that, then they certainly don't know him. At all," Staley said. "And if they are saying that, then good luck to them. Because you'll see. You'll see."

New Chargers defender Mack happy to be reunited with Staley

By Joe Reedy Associated Press March 16, 2022

COSTA MESA, Calif. (AP) — Khalil Mack was watching the television show "Bel-Air" with his fiancéé and son last Thursday when he got a call from his agent that the Chicago Bears were trading him. In a strange coincidence, Mack's new team is close to the real Bel Air.

Mack met with reporters on Wednesday after his trade to the Los Angeles Chargers became official with the start of the new league year. The Chargers sent a second-round pick this year and a 2023 sixth-round selection to the Bears for one of the league's top pass rushers and a three-time All-Pro defender.

"It was weird to hear, but having a relationship with coach (Brandon) Staley, it went from bittersweet to excited, knowing who I'm dealing with and how much he truly loves football," Mack said.

Staley was Mack's linebacker coach when the Bears acquired Mack from the Raiders during the 2018 preseason. Staley was in Chicago for only one season before going to Denver when Vic Fangio was hired as Broncos coach.

Staley is hoping this reunion with Mack lasts longer.

"I'm excited for him to be around our team and build a team with him (on the roster)," Staley said. "It was an amazing year in Chicago, but that didn't last long enough. To be able to do it again is very special, and I'm excited about it for sure."

Mack, who turned 31 on Feb. 22, will be going into his ninth NFL season. He was the fifth overall pick by the Raiders in the 2014 draft and was The Associated Press Defensive Player of the Year in 2016. He was traded to the Bears after a contract dispute.

Chicago opted to clean house after going 6-11 last season. It fired general manager Ryan Pace and coach Matt Nagy — who were both instrumental in acquiring Mack — replacing them with Ryan Poles and Matt Eberflus.

Mack got off to a good start last season with six sacks in seven games before being placed on season-ending injured reserve in November and undergoing foot surgery.

Mack said he didn't hear from Poles until after his agent, Joel Segal, informed him about the trade. Mack did acknowledge the possibility of being traded entered his mind.

Staley said conversations might have started during the NFL scouting combine two weeks ago and that the deal came together quickly after that.

"The cost was very minimum for a player of his caliber. I think it was excellent," Staley said. "We know everything about this guy. and what he's bringing to your team. And, you know, vice versa."

The Chargers get an established playmaker who can not only rush the passer but effectively stops the run. Last season, Los Angeles was 9-8 but missed the playoffs with losses in three of the final four games.

Staley brought in an attacking 3-4 scheme that made the Rams the top-ranked unit in 2020, but he didn't get the same results with the Chargers, who were 23rd in total defense and third worst against the run.

The 138.9 yards per game allowed on the ground were the worst by a Chargers defense since 2003.

Mack is the first move in an overhaul of the defense. Los Angeles has also added cornerback J.C. Jackson and defensive linemen Sebastian Jones-Day and Austin Johnson.

"He brings the playmaking ability and style of play that we believe in," said Staley about Mack. "I don't think we had enough of that last year, not even close. He's a dominant, complete defender."

Mack will be paired with Joey Bosa to form one of the AFC's top pass-rushing duos, which is critical in a division with Kansas City's Patrick Mahomes, Denver's Russell Wilson, and Las Vegas' Derek Carr facing LA twice a year.

"I've been watching Joey from afar since his rookie year. And that guy has been flying off the ball," Mack said. "It's special to see him. I could keep going on and on about this guy. It's understanding what we're going to do. It's a big picture. I just can't wait."

Los Angeles also announced Wednesday it agreed to a contract with long snapper Josh Harris.

Chargers coach Brandon Staley, linebacker Khalil Mack were a dynamic duo before

By Jeff Miller Los Angeles Times March 17, 2022

The remaking of the Chargers defense took its most tangible step forward yet Wednesday when Khalil Mack was introduced at a news conference.

The Chargers traded last week for the three-time All-Pro edge rusher, bringing him in to help upgrade a unit that was the team's shortcoming last season. They also signed three young veteran defenders in free agency: cornerback J.C. Jackson and interior linemen Sebastian Joseph-Day and Austin Johnson. That trio will speak over the next two days.

Mack was first to go. Here are the highlights of the day from the Chargers' Costa Mesa training facility:

Hard-hitter in more ways than one: The Chargers are looking for Mack to make an impact that can be accurately described as profound. Head coach Brandon Staley has seen it before.

Staley was coaching the outside linebackers in Chicago when the Bears acquired Mack from Oakland just before the start of the 2018 season.

"When he got to Chicago, our entire team changed," Staley said. "We were a top-10 defense. ... When he got there, we became the No. 1 defense. We had a good defense. When he came, we became the best defense."

Staley explained that Mack will affect the Chargers both on and off the field, saying he can change cultures as much as he can games "because of who he is on a day-to-day basis."

"He's not one of these guys that's going to tell you something," Staley said. "He's going to show you. And you feel that right away."

Indeed, Mack called himself "an action guy" and "not a talker." Staley suggested the Chargers' lacked enough of that type of presence on defense last season. It was notable that Staley also referenced his desire to pair Mack with safety Derwin James Jr., the widely acknowledged heart of the defense. This is a partnership upon which the Chargers will lean in 2022

Sacks and a whole lot more: On the field, Staley said Mack's impact should be easy to spot. He talked about his consistency, durability and toughness.

"He also brings a style of play that we really believe in," Staley said. "I don't think we had enough of it [in 2021]. Not even close."

The Chargers struggled last season particularly against the run and on third down. They gave up an average of 138.9 yards on the ground, one the worst single-season performances in franchise history. Their season — and playoff chances — ended in the most fitting of ways when they failed to prevent Las Vegas from converting on a third-down run in overtime in Week 18 and lost on the field goal that followed.

Staley said Mack's 76.5 career sacks tell only part of story of how Mack impacts offenses, which is especially important for the Chargers. "Complete defender because he can do everything," Staley said. "He can dominate the edge in the run game, which is where it starts. He's athletic on his feet to be able to run and catch anybody."

Staley explained that the ability of edge rushers to move is vital in today's NFL with "the ball on the perimeter as much as it is." This was another area where the 2021 Chargers no doubt lacked.

A player-coach reunion: Mack almost certainly wouldn't be a Charger without Staley also being here. Their relationship is rooted in the long hours they spent together after Mack joined the Bears in early September 2018. Following the trade, Mack had barely a week to prepare for Chicago's opener against Green Bay.

"He made it easy," Mack said. "You could see his passion through it, understanding he knew how much I wanted to get out there for that first game, and we were able to do it."

Against the Packers, Mack had a sack, a forced fumble, a fumble recovery and an interception, one he returned 27 yards for a touchdown. How's that for instant impact? The time together for Mack and Staley was brief, Staley leaving after the '18 season to join Vic Fangio's staff in Denver. "It was bittersweet in Chicago," Staley said. "It was an amazing year. All these great things are happening. But then it was like, 'Man, that didn't last long enough.' To be able to go do it again, is very special."

Healthy and motivated: Mack said his surgically repaired foot is "100%, good to go, whatever you want to hear." He missed the final 10 games last season after being injured in late October. Before going down, Mack had six sacks, which represented a single-season career-best pace. He hasn't reached double figures in sacks since that '18 season when he finished with 12½.

Mack, 31, suggested he has heard rumblings about his fading production. He dismissed the notion by saying, "I'll bet on myself any day."

"If people are saying that, then they certainly don't know him at all," Staley said. "And if they are saying that, then good luck to them. Because you'll see. You'll see."

Added Mack: "It's going to be fun. I know ya'll going to enjoy watching it for sure."

More defensive help on the way: The roster rebuild will continue, Staley saying the work is far from complete.

Even with the addition of Jackson, he said the search for defensive backs won't stop. As for the defensive front, Staley said there would be more to come. "We're much closer to where we need to be," he said. "We're not there yet. But we're much closer. ... It's about depth in this league."

Specialist added: The Chargers signed long snapper Josh Harris to a contract that guarantees him \$1.92 million. He spent the last 10 seasons with Atlanta and made the Pro Bowl in 2021.

KENNETH MURRAY JR.

Los Angeles Chargers' Kenneth Murray Jr. playing with heavy heart in aftermath of brother's death

By Shelley Smith ESPN.com October 4, 2021

COSTA MESA, Calif. -- You can hear the sadness in his voice. It's not outwardly noticeable if you didn't know to look for it, but it's there -- the kind of sadness you would never wish on anyone.

Los Angeles Chargers linebacker Kenneth Murray Jr. is a 6-foot-2, 241-pound chiseled athlete who cares passionately about the game of football. He also cares passionately about his family, especially his adopted siblings, all of whom have a chromosomal abnormality known as deletion.

His father, a Baptist minister, and his mother, a retired police officer, learned of the children from his church congregation and took them in when Murray was 11. And when their middle son, the one he was closest to, Lenny, died unexpectedly in April on what would have been his 14th birthday, Murray was devastated.

Murray had pledged to take care of the kids if something happened to his parents. But nobody expected something like this to happen to one of the children.

"One day I was doing something with football and I got a phone call and I kind of had to drop everything and jump on a flight and go through that," he said. "Since then I've just kind of stayed to myself."

He took to Twitter to process his grief:

Not wanting to divulge more details, all Murray would say about Lenny's death is that it was "like a bad nightmare," and something he tries not to think about.

"It's too hurtful to do in the media," he explained simply.

The children, Niya, Lenny and James, were born with deletion, a condition in which part of a chromosome is missing crucial genetic material. Lenny was the most severely affected and used a wheelchair. He was also Murray's biggest fan.

"He was super enthusiastic about coming to the games," Murray said. "That's what makes it such a sore spot for me."

The family would often make the seven-hour drive from their home in Missouri City, Texas, up to Norman, Oklahoma, where Murray played for the Sooners. He started at linebacker for three years and racked up 334 tackles and 9.5 sacks. His biggest year came as a sophomore in 2018, when he had 155 tackles, including a school record 28 in an overtime win over Army.

Murray was co-Big 12 defensive freshman of the year in 2017 and second-team all-conference in 2018 before being a first-team All-Big 12 and third-team All-America pick in 2019. His work ethic was legendary. He'd often watch five to six hours of film a day early in the morning before class. And when he was selected in the first round of the 2020 draft by the Chargers with the No. 23 pick, his entire family was with him as GM Tom Telesco made the call that would change his football life.

He's carried his work ethic with him to the NFL, where he had 107 tackles as a rookie a year ago and 20 through three games this season with the Chargers (2-1), who host the Las Vegas Raiders (3-0) on Monday Night Football (8:15 p.m. ET, ESPN). Murray will miss Monday's game with an ankle injury suffered in practice Saturday.

"We have just a great group on defense including Kenneth, we have him and [S] Derwin [James Jr.]," Chargers defensive end Joey Bosa said. "All the guys during practice every week, every day, they always bring energy so they have been great."

"He has worked extremely hard," Chargers defensive coordinator Renaldo Hill said. "We have talked about playing him downhill, being back and being able to run sideline to sideline. He has all of those traits."

When the children arrived at the Murray home 11 years ago, Murray and his biological sister, Kimberly, had to grow up fast. With their parents, they helped shuttle the kids to various doctors' appointments and therapy.

Niya is now 19 and reads at an elementary school level. James, the youngest, is 12 and uses a wheelchair. Lenny was the sports fan in the group and used to spend hours in front of the TV watching whatever sport was being played. And they all loved traveling to Oklahoma to watch Murray perform.

Lenny and Murray would go out in the backyard and do whatever they could to emulate playing catch and other sports and activities.

It's been a painful five months since Lenny died, but Murray says his family and his faith have gotten him through the hardest times. Of his compassion, he points directly to his parents.

"I'm from them," Murray said. "It's where I get all of this."

In his pre-draft interview, Dallas Cowboys owner Jerry Jones asked Murray what challenge has made him who he is on and off the field. He pointed to his experience growing up with his siblings.

"I look at it not as a setback, but as a blessing," he answered. "When I was growing up, my mom and my dad did things that were true acts of selflessness." It's what inspired him to work as a church counselor during summers growing up. He also volunteered at El Modena High School in Orange, California, last month to help honor the Chargers' high school coach of the month, Matt Mitchell, and be part of El Modena's pregame coin toss. Murray is an active member of the Fellowship of Christian Athletes and regularly visited the Children's Hospital at the Oklahoma Medical Center. His first task after the draft was to set up funds for his siblings for long-term care.

Murray cherishes every interaction that he has with his siblings, which is why Lenny's death hit so hard.

"He had special needs and you learn to appreciate the small things because you know the small goals that a lot of times, we as human beings we take for granted," Murray said. "And you learn to appreciate them when you see somebody who can't do those things and still finds a way to be happy.

"That was Lenny."

JOSHUA PALMER

With his friend's health on his mind, Joshua Palmer aiming for bigger Chargers role

By Jeff Miller Los Angeles Times July 31, 2022

His position coach called him "so, so serious," adding that Joshua Palmer is "straight-laced" to the point where it becomes "almost too much."

To be more businesslike on the field, Palmer would have to line up in a three-piece suit. Yet before opening his second training camp with the Chargers last week, the 23-year-old wide receiver was heavily into his emotions.

Palmer's childhood friend, John Metchie III, had just revealed that he'll likely miss his rookie season with Houston after being diagnosed with leukemia.

"You hear about these things, but it never hit so close to home," Palmer said. "I was just speechless. You don't know what to say or how to say it."

Palmer and Metchie grew up together in Canada, in a town called Brampton, a suburb of some 600,000 northwest of Toronto. Their friendship goes back so far that Palmer said, "I don't remember not knowing him."

Both eventually moved to the United States to pursue football and ended up in the SEC. Palmer played at Tennessee before being drafted by the Chargers in the third round last year while Metchie at Alabama before the Texans took him in the second round in April.

They were scheduled to share the field again this season in Week 4, when the Chargers play at Houston. But their next reunion is on hold indefinitely.

"John's a solider," Palmer said. "Right now, he's just in a different camp, a different camp that he has to get through. He'll come out with a full head of steam next season."

With his friend on his mind, Palmer arrived in Costa Mesa for what the Chargers hope is a season of significant development. After Keenan Allen and Mike Williams, there's a need for more consistency at the team's third wide receiver spot.

Palmer finished his rookie season trending upward. Starting in Week 14 against the New York Giants — a game Allen missed because of COVID-19 — he had 18 of his 33 receptions and three of his four touchdowns. He caught a 23-yard scoring pass from Justin Herbert to convert a fourth-and-21 play late in the fourth quarter of the Chargers' dramatic season finale in Las Vegas.

"That Giants game was a huge boost for him," Chargers wide receivers coach Chris Beatty said. "He was able to do multiple things in Keenan's role and see, 'Hey, I can do this.' Now, he has the confidence and it's more about mastering what he wants to do."

Beatty almost worked with Palmer long before the two came together with the Chargers. He was an assistant at Maryland and recruited Palmer out of Fort Lauderdale's St. Thomas Aquinas High.

Palmer also nearly played in Southern California long before he was a Charger. Before committing to Tennessee, his college visits included a stop at UCLA, where a higher source evidently intervened.

"Someone told me it doesn't rain in California," Palmer said. "The one time I was there, it rained the whole weekend. So I took that as a sign."

Palmer's serious nature showed itself when he left Canada for South Florida to finish high school, St. Thomas Aquinas a traditional football powerhouse. At the time, he described it as "a business decision." He was 15.

At a position that famously can produce divas and distractions, Palmer retains something closer to tunnel vision. His personality, Beatty explained, is the quietest among the Chargers' receivers.

"He's different like that," Beatty said. "He balances the room. You can't have all comedians in there. With Josh, everybody else is joking and he's over there looking at his iPad."

That's not to suggest Palmer lacks a lighter side. Asked if he played hockey growing up, he said only the street version before adding, "I could skate. I just couldn't stop."

Palmer is an athlete who prefers to remain locked in. At Tennessee, Palmer prepped for the NFL on and off the field. He said during his final year of college he pretended he already was in the league. He became a harsher self-critic. He studied more film. He started taking better care of his body and tried to develop the routine of a professional athlete.

Beatty praised Palmer's approach and commitment but admitted there are times when he can dig in too deeply. The coach offered the example of Palmer trying to improve on an otherwise perfect route because the ball didn't come his way.

"He's just really so straight ahead, which is good in a lot of ways, but sometimes you overthink things," Beatty said. "That's kind of where he is, trying to learn how to get out of his own way a little bit."

The one thing Palmer has mastered entering this season is perspective, the situation involving Metchie and how his friend is handling it are both reminders of what's most important.

Palmer said the two have been in touch, adding that Metchie already is bouncing back. "The whole thing is hard to describe in words," Palmer said. "But John's going to be fine. He's going to get through this."

DONALD PARHAM JR.

Chargers' Donald Parham Jr. on injury: 'A life-flashing-before-your-eyes kind of thing'

By Jeff Miller Los Angeles Times April 18, 2022

DELAND, Fla. — He re-emerged here, on a small set of metal bleachers, next to an empty practice field, 2,500 miles from SoFi Stadium.

On a windy and warm spring afternoon, Donald Parham Jr. sat alone with a visitor sent to chronicle his comeback.

Nearly four months had passed since Parham disappeared from view under much brighter lights. A national television audience and sellout crowd watched as he was strapped to a stretcher and rolled out of the most frightening scene of the 2021 NFL season.

The Chargers tight end remembers all of it: the touchdown pass slipping from his grip, his head snapping back onto the turf, his body stiffening and ignoring the pleas to move even as the tremors shook his otherwise rigid arms.

"I was just thinking about if I'll ever play again," Parham said. "Really thinking about everything else I still wanted to do. It was a life-flashing-before-your-eyes kind of thing. Was it all going to be taken away from me in that instant?"

Watching the game from the family home in Lakeland, Fla., Felicia Parham said she and her husband, Donald Sr., were pulled from their seats and found themselves pacing. And praying. Mostly praying.

On their TV came a close-up of their son's face. His eyes were shut, and he wore no discernible expression.

Just moments earlier, Felicia said, she had been bouncing on the couch, shouting at the TV and rooting on her firstborn — just as always — much to the concern of the family's anxious, barking Pomeranian, Cash.

"All of a sudden," Felicia said, "everything went on pause."

Before long, she was on the phone, first with her son's girlfriend. Then with his agent. Then his girlfriend again. Then his agent's secretary. Travel plans had to be made — and right now.

A few sleepless hours later, Felicia was headed to the airport in Tampa for a 6 a.m. nonstop to LAX, an uneasy 5½ hours for a mother to do little more than think.

Brittany McGee, Parham's girlfriend, picked her up and they drove to Harbor-UCLA Medical Center.

At that blurry-eyed moment, Parham's future was very uncertain. He had talked to his mother on a video call hours earlier from the hospital, had told her he would be OK and assured he would play again. But Felicia needed to see for herself.

By the end of the weekend, everyone knew that, yes, Parham was going to be fine. But not many know the details of a situation so sobering that today Parham has no memory of that video call.

What follows is a collection of those details, an account that began with a quiet conversation on a small college campus.

Stetson University is a private school of roughly 4,300 students located among mossy oaks and waltzing palms about 40 miles north of Orlando.

Parham played here from 2015-18, two plaques displayed in the athletics building commemorating a final season in which he was the NCAA per-game leader in receptions and yards.

This is where he first truly stood his tallest, where he grew those final two inches to reach 6-foot-8, fulfilling forecasts of the pediatricians who had repeatedly told the Parhams their son was, sizewise, "off all the charts."

Parham is a student here again, working toward a communications degree he hopes to complete in the spring of 2023.

His picture hangs along the fence that encircles the practice field. A wall inside the football offices will soon feature another giant likeness, one of Parham in action as a Charger.

"He has lived up to all the expectations and become an overwhelming figure for this program and our league," said head coach Brian Young, who was the defensive coordinator during Parham's time as a Hatter. "Donald is Stetson."

State Road 44 passes next to campus and is dotted by nearby businesses with names such as Dolly's Olde Time Tavern, Lucky Ducky Arcade and DeLand Feed & Pet Supply.

To be sure, this is not a road that traditionally leads to the NFL. Parham and former teammate Donald Payne are the only Stetson players to make it to the league since the school reinstated football in 2013 after a half-century hiatus.

In that sense, the horrific scene in Inglewood on the night of Dec. 16 was another twist on a path that has seen Parham overcome going undrafted, failing to make it with a handful of NFL teams and ending up in the now-suspended XFL before the Chargers signed him.

"He's already had a detour coming out of the XFL," Payne said. "He worked his way up from that detour to make it to the biggest stage ever, catching touchdown passes on 'Monday Night Football.' Those of us who know Donald know he's got this, 1,000%."

That night, Kansas City won the coin toss and deferred, giving the Chargers the ball to start a matchup the NFL couldn't have scripted better. Young superstar quarterbacks Justin Herbert and Patrick Mahomes would battle with the AFC West lead going to the winner.

Set up by a 75-yard kickoff return by Andre Roberts, Herbert and his offense quickly moved to the Chiefs' five-yard line, where it was first-and-goal. Three incompletions brought fourth down and coach Brandon Staley's decision to go for it

"A routine play," Parham said. "We ran it a few times in practice. We were comfortable with it."

Lined up in a standing position on the right side, Parham cut inside between two linebackers, working his way toward the back of the end zone, where he ran away from safety Tyrann Mathieu as fellow safety Daniel Sorensen closed in.

He went airborne lunging for Herbert's spiral and landed on his back before coming to rest on his right side, Parham's body frozen with his arms extended in front of him and bent upward at the elbows in what experts call the fencing response, a condition that can follow trauma to the brain.

Running back Austin Ekeler arrived to help Parham to his feet before realizing something was wrong. Medical personnel were summoned and rushed from the Chargers' sideline.

Many of Parham's teammates began to gather around him. Tight end Stephen Anderson knelt nearby, dropping his head. A TV camera caught linebacker Drue Tranquill staring solemnly from one knee.

With this being a Thursday night, there were no other NFL games being played. The next day, it would be determined that 18 million people — the second-most to watch the Chargers all season — were tuned in.

"It was all very traumatic," Felicia said. "Then to be so far away and not be able to ... I was sick to my stomach. My husband was sick to his stomach. I immediately packed my bags. I had to see him."

Amid the scrambling, she sent a text message to a group of friends she called "prayer warriors," seeking support.

Payne, who also was watching the game, said his ongoing group chat "started blowing up, you know, praying for him. It was definitely something intense."

It was something familiar, as well. In August 2017, a sophomore linebacker named Nick Blakely collapsed at a Stetson practice and later died. An autopsy revealed that he had an enlarged heart.

"The Stetson community already had something along these lines happen," Payne said. "So to be in another situation where it was one of our own who was down made it even scarier."

Only 93 seconds into the most-anticipated of games, the mood inside SoFi Stadium struggled to recover, the image of Parham being wheeled out through an end-zone tunnel powerful and lasting.

And then his arms — restrained but still trembling in a way that was visible to all — caused wild speculation from people who couldn't possibly know the specifics.

"It was extremely scary," Felicia said. "To see him shaking, I didn't know what that was. So I'm checking social media and I'm seeing things about people counting him out, talking about him being paralyzed.

"I was so disheartened to see people say these things. They're not thinking about how he has a family. How are they saying such things when he's got a mom and a dad and a brother and others who love him?"

Parham said he was intubated in the ambulance en route to the hospital and remembers nothing more until awakening early Friday. He started by trying to wiggle his fingers and called his body's immediate response "a blessing."

He underwent a variety of scans and other tests, all the signs encouraging. Doctors repeatedly checked Parham's motor skills, those results similarly positive.

By mid-morning, the Chargers were able to provide an official update, announcing on Twitter that Parham had been diagnosed with a concussion and would be leaving the hospital soon.

Later that day, he posted a photo of his right hand flashing the thumbs-up and a proclamation that he'd return better than ever. The tweet was liked more than 80,000 times.

"The doctors assured me nothing was wrong in terms of paralysis or anything like that," Parham said. "My first thought was, 'OK, well I need to get out of here.' That was the biggest thing, getting out of there and getting back to reality."

He ended up spending three nights at Harbor-UCLA, his mom and girlfriend sleeping in his room on chairs, Brittany's pulled up next to his bed so the two could hold hands.

Around noon Sunday, they all left the hospital together.

A few days later, Parham walked into the Chargers' Costa Mesa facility, headed toward the locker room and was greeted by a series of friendly but disbelieving faces.

"They were freaking out, almost like they were seeing a ghost," he said. "It was kind of funny. A lot of the guys were like, 'Just go home, bro. You don't have to be here.' I was like, 'Oh, OK, my bad.' And I left."

He wanted to return as quickly as possible, Parham said, because playing in the NFL has been his truest passion for years. He also wanted to prove he was tougher than even the scariest of career-threatening incidents.

Parham has a very practical, measured approach looking back on something that has so much emotion attached.

"I didn't have to dive," he said. "I could have possibly stayed on my feet or slid almost like a baseball player. But it happened. I have to learn from it and grow from it.

"Really, it's just a learning experience. Nothing more now. I gotta protect myself. That's just my character. I'm pretty even-keeled, level-headed. I'm always able to re-evaluate and reassess and go from there."

After missing the final three games of the season, Parham was medically cleared in early February. He said he expects to rejoin his teammates for offseason workouts in May, after the semester ends at Stetson. The first day of offseason workouts for players is Monday. His want to play has not been diminished, he promised, adding that he anticipates no issues the next time he's hit or takes a hard or awkward tumble. He said he never thinks about the play, unless someone asks about it. He called the whole scene "an afterthought."

Football is "just what we do," Parham explained, his father having played running back at Albany State and his little brother, Donovan, now a linebacker at Robert Morris.

As for those tremors, Parham said no one has been able to provide a specific reason.

"One doctor explained it as having seizure-like symptoms," he said. "But they weren't sure. I saw a specialist and he said they weren't exactly seizures. No one could really pinpoint it. It was just a reaction to what happened."

The Chargers' expectations for Parham will only grow in 2022. At 24, he's entering his third NFL season and will be part of a tight-end rotation that includes veteran Gerald Everett and 2021 third-round pick Tre' McKitty.

Parham will be counted upon to stand tall again, this time after taking the most frightening of falls. Following a pause that could have been so much longer, so much worse, a twisting NFL journey will continue.

Recalling the moment she first entered her son's hospital room, Felicia said she can still feel the relief.

"I was finally able to put my eyes on him and see that he was alert and OK," she said. "It was, 'Thank you, Jesus.' It was great to see him and see that he was Donald. He had stuff wired up to him and all that, but he was Donald."

They talked about family and about faith, Felicia studying her son's answers by the word to make sure he was all right.

The subject of the game didn't really come up, Parham, in fact, admitted he was unaware the Chargers had lost — 34-28 in overtime — until days later.

But there was one thing from the night before he did mention.

"Mom," Felicia remembered Donald Jr. saying, "I should've caught that ball."

TREY PIPKINS

Chargers tackle Trey Pipkins eyes starting job after productive offseason

By Daniel Popper The Athletic June 23, 2022

As the 2021 season was winding down, discussions in the Chargers' offensive line room centered on offseason plans. And Trey Pipkins was looking for somewhere to work.

Rashawn Slater was coming off an All-Pro rookie season at left tackle, and he was planning to head back to Texas to train with offensive line coach Duke Manyweather, who had also trained Slater in the lead-up to the 2021 draft. Guard Oday Aboushi was still rehabbing the torn ACL he suffered in Week 5, but he, too, was planning to return to Manyweather once his knee was healthy enough.

Slater and Aboushi raved about the offseason offensive line training sessions Manyweather holds in Dallas. Pipkins asked questions and listened, and he liked what he heard.

"I just knew I wanted to go somewhere where I could get a lot of good O-line work in the offseason, along with lifting and running and stuff," Pipkins said after practice earlier this month. "I kind of talked their ear off about it and just decided to go down there and see what it was about."

After the season ended, Pipkins packed up and went to Dallas with his wife and young son, renting an Airbnb in the area. And alongside Slater and a number of other NFL offensive linemen, Pipkins honed his craft in what unavoidably amounts to the most pivotal offseason of his professional football career.

It is no secret that the Chargers have an opening at right tackle. They did not address the position in the offseason. And that means they will be looking for an internal answer. Storm Norton was the starter there last season. Norton and Pipkins will compete for the starting job in training camp.

Pipkins says he is a changed player — physically, mentally, technically. That improvement has been ongoing since he was drafted in the third round in 2019 out of Division II Sioux Falls. But he said he took another big step in Dallas this offseason. And Pipkins, who is entering the final year of his rookie contract, is eager to show Brandon Staley and the rest of the Chargers coaching staff that he is the solution at right tackle — for 2022 and beyond.

"I'm excited to get into training camp, really," Pipkins said, grinning.

Pipkins headed into his offseason with considerable momentum, but it was a battle to get there. He was fourth on the tackle depth chart coming out of training camp last season, behind starters Slater and right tackle Bryan Bulaga and swing tackle Norton. When Bulaga went down with what ended up being a season-ending injury in Week 1, it was Norton who took over at right tackle for the remainder of the season.

Pipkins' only snaps through the first six games came as the extra offensive lineman in jumbo packages. He did not play well in that role. And after a particularly poor performance against the Ravens in Week 6, Pipkins was benched. He was inactive for four straight games from Week 8 to 11.

"I was irritated with myself," Pipkins said.

Pipkins waited for another chance, and it eventually came in Week 15, in a prime-time Thursday showdown with the Chiefs. First place in the AFC West was on the line. Slater was unavailable after being placed on the COVID-19 list, and Pipkins was the next man up.

He got the start at left tackle and played the best game of his career. He was stout in pass protection. He was a force as a run blocker.

This was a turning point.

"Getting out there and showing that I could still play tackle, that was big for me — because I knew I could still do it," Pipkins said. "I wanted to prove to people that I deserve to be here and playing."

Two weeks later, Norton was inactive as he was still recovering from a stint on the COVID-19 list. Pipkins was once again called into action. He started at right tackle and played another stellar game in a must-win game for the Chargers. He did not allow a single pressure in 67 offensive snaps, according to Pro Football Focus.

Those two games from Pipkins turned heads inside the Chargers building. It certainly looked as though Pipkins had made a jump in his development. He was no longer the baby-faced neophyte who had been forced into action earlier than expected as a rookie. Pipkins rocks a full beard now, and he has also fully filled out his 6-foot-6 frame. When asked how different of a player he is now compared with his rookie season, Pipkins said, "It's astronomical."

Players develop at different speeds. For every Slater, who emerged as one of the best left tackles in football from his very first NFL game. there is a Pipkins. When the Chargers drafted Pipkins in 2019, they knew he was going to be a project. He had tantalizing athletic traits, but he had a long way to go from a technical standpoint to compete consistently in the NFL.

Were these performances Pipkins realizing his full potential? That remains to be seen. But, along with Norton's positive moments last season, it was enough for the Chargers to feel comfortable passing on a right tackle in the offseason.

Pipkins, meanwhile, got to work with Manyweather in Dallas. He pointed to several key takeaways from his training.

He spent time around established NFL veterans, like Terron Armstead and Charles Leno.

"The best part about it is just all the guys that are there," Pipkins said. "You get to hear so many different ways guys think about the game. ... The work, the lifting and the conditioning and stuff is all really good, but the best part was just being around the guys, hearing how they think about their pass sets in certain situations and run blocking these techniques and stuff like that, I think that's what helped the most, for sure."

Pipkins also found tremendous value in Manyweather's approach to teaching and coaching the offensive line.

"He's so good with just the biomechanics behind stuff, stuff that you never think about," Pipkins said. "O-line coaches ... are super good with all the football stuff and stuff like that, but they don't necessarily know all of the biomechanics stuff that strength coaches know. So (Manyweather) kind of knows both aspects of it, and the way he implements that biomechanics stuff into the O-line drills is really cool."

One example, Pipkins said, was activating the glute muscle on his hind leg in his stance before the snap. On tape, Pipkins showed that he was keeping that muscle relaxed in his stance so that he could put his weight on the instep of his foot. At the snap, Pipkins would have to activate his glute muscle to explode into his set. And that was a millisecond he lost in his initial movement.

"As soon as I would start to move, my knee would lock to activate my glute to push off," Pipkins said. "And so if you stay activated, you can push off without that extra movement."

This might seem like a minor adjustment. But winning pass protection reps is all about the margins. A millisecond here or a millisecond there is the difference between standing up a pass rusher or giving up a sack. And the same goes for things like hand placement, elbow angle or the direction you push when you make initial contact with a pass rusher — "raising up and not pushing out," as Pipkins said.

"It's just little stuff that makes a huge difference," Pipkins added. "I've changed a lot about my set that I like a lot and I feel really good about."

Pipkins returned to Dallas on Saturday, three days after the Chargers wrapped up mandatory minicamp. He will train with Manyweather over the summer break before coming back to Southern California for the start of training camp in late July.

There, Pipkins will use what he has learned — both this offseason and over the past three years — to earn a starting job for the first time in his career.

"It's definitely an opportunity," Pipkins said, "and I can't wait to take advantage of it."

CHRIS RUMPH II

Chris Rumph II Explains 'Invaluable' Situation Entering 2022 Season

By Cory Kennedy Chargers.com July 14, 2022

It's a sunny Tuesday afternoon in early June and the Chargers have just wrapped up their seventh practice of organized team activities (OTAs). Although Tuesday's practice is voluntary it feels like more than that, especially for a team that has had a busy offseason like the Bolts.

You can feel the energy and hear the communication as veteran players like Joey Bosa, Derwin James and Khalil Mack sub on and off the field. Amongst the proven NFL players are promising young stars like OLB Chris Rumph II who is as eager as anyone to take the field with the Bolts' new-look defense.

Heading into his second year as a pro, Rumph has set big goals for himself and is using every tool available to accomplish them.

Focus and mindset during the offseason

As rookies get drafted to their respective teams, there is a lot of information to process at once. Many players are balancing getting used to a new city and meeting a plethora of new faces all while focusing on performing well on the practice field, weight room, and in the meeting rooms.

This was the reality Rumph faced last season.

"Last year, you have so much stuff to deal with and as soon as you get drafted, I mean you're thrown into the fire," Rumph said.

In 2021, Rumph appeared in 16 games, registered 19 tackles, and got his first career sack in a win over the Cincinnati Bengals.

Now as he heads into year two and his first full offseason as a Charger, Rumph explained what his sophomore offseason has allowed him to do and how resources like his father, Minnesota Vikings defensive line coach Chris Rumph, are invaluable.

"I'm just focusing on what my job is, football," he said. "So, that was very important to me. Also being able to talk to my pops, try and pick his mind [and] everybody's mind. This is the time where you figure out what you're going to do heading into next year, what things you did good last year and what things you can carry into the next year."

Inspiration for giving back to the community

As the pressure and time commitment of an 18week NFL season fades and the Bolts transition into the offseason, players like Rumph are given more opportunities to give back to the Los Angeles community and the Chargers fan base. Since getting drafted by the Bolts in 2021, Rumph has made an effort to give back to those in need and has put thousands of smiles on football fans and Chargers fans alike. He's taken full advantage of that time as he's participated in numerous events like a beach cleanup, helped co-host the Chargers first-ever Draft Fest at SoFi Stadium, and played in the Chargers' third annual golf tournament that benefitted the Chargers Impact Fund. For him, a chance to make someone's day is part of his inspiration for giving back.

"Just knowing the position I'm in [and] my parents raised me well." Rumph said. "We are a God-fearing house. I'm a believer in Jesus. Any chance I get to give back and knowing I'm blessed, if I can show up and make a kid smile for five minutes, I mean that makes my day, I know it will make theirs. Just having a heart, being a great human being and following Christ."

What stands out when you get a chance to meet Rumph in person or see him at SoFi is his outgoing personality, his passion for the game of football and his penchant for giving back. Going back to his childhood, Rumph credits his dad's profession for helping build his personality and get used to life in the NFL.

"Being a coach's kid, you have to have that type of personality just to be able to move around a lot and make friends in different places and different environments.

"I look back on it now and I'm very gracious for it and appreciative because that attributes why I'm always happy, why I'm always smiling. I always talk to everybody making sure they're having a great day. I try to be that guy in the locker room, you know any time you feel like you've got to talk about something serious you can come to me you know I listen and really feel involved."

Being live at SoFi while the Bolts selected guard Zion Johnson out of Boston College was a full circle moment for Rumph, who played at fellow ACC school Duke. Rumph and Johnson played against each other in 2020, and two years later the two ACC rivals now join up on the other side of the country.

Rumph, who was just in Johnson's shoes a year ago, talked about the importance of being a mentor to the rookie class.

"[The rookies] already know they can come to me with any questions, and I'll answer them, I don't care how many." Rumph said. "I was talking to Khalil [Mack] and he told me, 'As an older guy, you've got to give what you learned from the older guys back to the younger guys and give back.' That's the thing about the community of the NFL, everybody's just giving back from stuff they were told from the older guys so I'm just trying to do my part."

"We're going to do some big things here."

The Chargers created quite the buzz across the NFL when they traded for All-Pro outside linebacker Mack back in mid-March.

Rumph used one of those tools and wasted no time reaching out to his dad, who was the Bears' defensive line coach last season, to find a way to welcome his new teammate.

"I was excited! Once I saw that news, I texted my dad and I was like, 'Let me get his number and tell him congratulations.' I texted him, 'Can't wait to work with you and we're going to do some big things here.' I mean I was really excited when I saw that and I'm looking forward to see what we can do with these sack numbers this year."

A few months later, the Chargers added another OLB in two-time Super Bowl champion Kyle Van Noy. Rumph talked about how 'invaluable' it is to have veteran outside linebackers like Mack, Van Noy and Joey Bosa in just his second year and what it's like to practice alongside the veteran trio.

"It's a lot of listening for me," Rumph said. "I mean you've got guys who have played shoot, 20-plus years combined in the NFL and I'm going into my second season. Just being able to be around them, hear them talk football, see what they see, see what moves they like, and try and take bits and pieces from their game and see if I can apply them to my game. I mean it's invaluable, especially as a young player, so I just soak in everything I can take in and at the same time, try to compete with them and be on their level or even better."

Chargers defensive coordinator Renaldo Hill talked about how good Rumph has looked with the added weight he's put on during the offseason and how beneficial it is for him to have Bosa, Mack and Van Noy as mentors.

"There are a lot of tidbits that he can gain from being in that room," Hill said. "Just how to be a pro. He'll continue to watch those guys and see how they do things on and off of the field. It's going to be a benefit for the young guy ... He's been doing everything that we've asked him to do. I know that he is going to have a huge jump, just by having those guys in the room ahead of him giving him some nuggets there."

When looking at the Bolts' OLB room, it's easy to get excited about the potential for the 2022 season. Ask Rumph, and he'll tell you why he feels they can be the top OLB group in the league this season.

"[We can be] the best. I mean if you don't think you're the best, why are we out here? I think we are going to be one of the best groups in the NFL, but at the end of the day, a lot of talk is cheap, so you've got to do it."

Goals for 2022

Despite all the new additions through free agency and the draft, Rumph has his eyes on the prize for 2022. He showed flashes of his potential during the 2021 season, but with a year under his belt, the 23-year-old is looking to do much more than that this year.

"[I'm looking to be an] impact player, I'm looking to make plays next year. I'm looking to be somebody they can count on to make big plays in big, crunch time situations. So, it starts in training camp and just keeping my head down working, keep learning the playbook and just trusting my coaching."

When it comes to working with head coach Brandon Staley and Hill, Rumph will directly learn from outside linebackers coach Giff Smith. Smith makes the switch to the OLB room after serving as the defensive line coach last year. Rumph detailed how he personally sets goals to be a better athlete and teammate each season.

"Me personally, I want to be the best, that's the goal heading into every year. I want to be top in every category, tackles, TFLs, sacks. In the NFL, I know it's harder, but I'm very confident in my abilities. I know what I can do. I have a year under my belt, I kind of know what the feel of the NFL is like and I know for sure that I'm capable of doing that."

"I've worked very hard to get here and I'm going to work even harder to stay here."

With OTAs and minicamp in the books, the Chargers now shift their focus to training camp and the preseason. Training camp gives the chance for the Chargers' best players on defense to face the best players on offense.

As the old saying goes, iron sharpens iron, and the Chargers have a lot of iron in their arsenal.

"I'm really excited, I mean I love football, this is what I want to do for the rest of my life, so any time you head into training camp you know that's another opportunity. At the end of the day, you can't take any of this for granted. Being in the NFL is an honor and a privilege. I've worked very hard to get here and I'm going to work even harder to stay here."

ASANTE SAMUEL JR.

Asante Samuel Jr. has trouble learning from one former NFL player — his dad

By Jeff Miller Los Angeles Times September 10, 2021

They share so much. Both defensive backs, both 5 foot 10, both known as playmakers.

These two even share their name, Asante Samuel — Sr. and Jr.

But there is one thing neither is particularly comfortable sharing with the other:

Himself.

When the Chargers drafted Samuel Jr. in the second round in April, the convenient assumption was that father helped make son, that two players so similar in style, so alike in technique just had to be close.

Turns out, that assumption was too convenient.

"People say, 'Oh, he's the son of Asante Samuel, so of course," Samuel Jr. said. "That's kind of giving to his legacy and taking away from mine.... For some people, it's like I'm trying to live off his name."

Said Samuel Sr.: "It's unfortunate that he still thinks that way. He's making it difficult. He's going to drive himself crazy. He should embrace it"

These two do have a relationship, one Samuel Jr. characterized as "far-distance." In separate interviews, they expressed love for each other.

But they haven't spoken in months, each saying the other struggles to communicate.

Samuel Jr. is about to begin his NFL career, Sunday when the Chargers visit Washington. Samuel Sr. played 11 years in the league, intercepting 51 passes and making four Pro Bowls.

He said he has no plans right now to attend any Chargers games.

"I don't know if he wants me there or not," Samuel Sr. said. "It seems like he doesn't want me there because of the energy he puts out."

The Chargers have 11 players who use a name suffix. There's one II and two IIIs. Samuel is one of eight who use Jr.

Not one of the others, however, is named after a man some observers argue belongs in the Pro Football Hall of Fame, a father who made cornerback the family business and passed the trade down to his only son.

Now 40, Samuel Sr. was 18 when he and his girlfriend at the time, Candice Doe, had their lone child together. They nicknamed the boy A.J.

The couple didn't stay together and both have since established families with other partners.

When A.J. was a child, Samuel Sr.'s mother, Christine, helped raise him. In fact, she was the one who started him playing football, a decision made possible only after a bold audible.

"Granny Chris" changed A.J.'s birth certificate when he was 4, instead making him two years older and eligible to enroll in a Pee-Wee league at a park near their Florida home. This is something else the Samuels share, since Granny Chris did the same thing years earlier for Samuel Sr

"That time's over, so I guess we can't get in trouble no more," Samuel Sr. said, laughing. "She would white it out, retype it and then make a copy. I watched her do it. That thing was amazing. It looked so real."

Samuel Jr. laughed at the memory too, recalling how convincingly overmatched he was on his very first football field.

"I used to cry every time I'd go out there," he said. "But then when we started hitting, I'd get happy. That's what they've told me."

Samuel Jr. said his grandma was "like my second mom." He said she taught him to be kind to everyone and thankful for each day. Remembering her contributions, he said she "put spiritual things in me."

While Samuel Jr. was attending St. Thomas Aquinas High in Fort Lauderdale, Granny Chris died. She meant so much to Samuel Jr. that, a few years later, he delayed submitting his letter of intent with Florida State to honor her by signing on the anniversary of her death.

"She was the holding piece to the family," Samuel Jr. said. "It was hard for everybody who was close to her."

This is about the time, Samuel Sr. explained, that he and his son seemed to start drifting even further apart. He said he can recall Samuel Jr. telling him to not attend St. Thomas Aquinas' football games.

They already had a strained relationship going back to when, as a child, Samuel Jr. refused to agree with everything his father said.

"He has a lot of 'yes' men around him," Samuel Jr. said. "I was the only one who would say like, 'Oh, you could have done better.' He'd get mad at me for that. I think he pushed me away a little bit because of that."

A telling incident came in 2010, when Samuel Sr. and the Philadelphia Eagles played Minnesota. On a pass down the sideline, Samuel Sr. was defending Sidney Rice and the two went up for the ball. Rice made the catch but landed out of bounds. Afterward, Samuel Sr. recalled, that was the play his son mentioned before any others.

"It was like, 'What are you talking about? That didn't even count," he said. "The point is, I'm still waiting for some positivity from my child."

Samuel Jr. said he doesn't remember being a critic of his father, only someone who wouldn't always agree with him.

"You can ask anybody on this team," he said. "When they ask me about my dad, I tell them good things. I don't have no problems with him. I'm not sure why he makes it seem like I have a problem with him."

There is confusion between father and son, to be certain. Both contend the real issue is with the other. During training camp, Samuel Jr. noted that his father hadn't visited. Samuel Sr. said he can recall showing up for his son's events in the past and receiving strange looks. Their differences have seeped into social media, the blocking and unfollowing happening among members of the extended family.

There is consensus that the disconnection doesn't seem to be improving, Samuel Jr. admitting, "We both could have done better."

On Sunday, he will trot onto an NFL field for the first time in the regular season. The Chargers have expectations for the player they selected 47th overall.

There also will be expectations based on the name on the back of No. 26's jersey — "Samuel Jr.," those final two letters the heaviest of all.

"It's kind of disrespect to my hard work that I've put in," Samuel Jr. said. "People try to take that away from me just because my dad was in the NFL. But my dad's not out here with me every day practicing and making plays. My dad's not out here lifting weights, running. I did a lot on my own and with other people."

Samuel Jr. said he has heard the narrative for years, from "my peers, reporters, everybody." He wouldn't have become a high school star, wouldn't have made it to Florida State without his name.

But during the height of quarantine last year, when so much was about isolation, they came together. They worked out at a field in Florida, sometimes climbing over a locked gate to do so.

Samuel Sr. said the sessions happened every day for at least a month; Samuel Jr. said they were much less frequent than that.

But they did agree on what happened one morning when they were focusing on Samuel Jr.'s speed, running extended sprints. At one point, Samuel Jr. fell to his knees and became sick

"He's looking at me in disbelief," Samuel Sr. said. "He can't believe this is happening to him. He's like, 'Dad, if you did this with any of my teammates at Florida State, they would be throwing up just like me right now."

Samuel Jr. initially balked at the story until admitting it was true, saying, "OK, I'll give him that one." He also was reluctant to talk about his father at first. Unlike Samuel Sr., he prefers to remain quiet, reserved.

Samuel Sr. will talk about pretty much anything, and he'll talk plenty about A.J.

"Will I go to a game this year?" he said. "I don't know. What am I supposed to do, just pop up? If he invites me, I'll be there. My son knows I'll be there anywhere, anyhow if any problem occurs or he needs me."

A "far-distance" relationship, indeed. And yet, Samuel Jr. is willing to offer words that suggest little distance at all.

"That's my dad," he said. "You only get one dad. I love him to death."

RASHAWN SLATER

Chargers' young star Rashawn Slater working hard to improve — even on his honeymoon

By Jeff Miller Los Angeles Times May 16, 2022

He produced a highlight reel of a rookie season that ended with his selection to the Pro Bowl. Even more encouraging for the Chargers, though, is how Rashawn Slater feels now when he re-watches his 2021 performance.

"I look at the tape and a lot of it kinda makes me cringe because I know there's detail and technique and sometimes I'll be like this close," the young offensive tackle said. "There's always that little room for improvement that can make a big difference."

Who knows what, exactly, a better Rashawn Slater might look like, but the Chargers would love to find out.

He was impressive as a rookie, grading out as the sixth-best left tackle in the NFL, according to Pro Football Focus.

Slater allowed only four sacks and six quarterback hits in 752 pass-blocking snaps. His run blocking ranked fourth among left tackles who played at least 800 snaps, according to PFF

This effort came after Slater sat out his final season at Northwestern amid the COVID-19 pandemic.

Unlike a year ago, he is no longer trying to find his way around the Chargers' Costa Mesa training facility as a first-round pick determined to prove his worth. He's now a pro attempting to build on a solid first step.

Slater called the shift in his reality "a huge game changer."

"I just get the opportunity to take care of business and go about my day," he said Monday following another session of organized team activities. "It's a lot different."

Slater's rookie year was capped with the Pro Bowl, but his experience there wasn't all positive. He said he contracted food poisoning during the week, something made even more unfortunate because of the game's locale.

"We're in Vegas," Slater said, laughing, "so like no one would believe me."

Slater, who turned 23 in March, is growing up in more ways than one. He got married two months ago, and he and his wife, Stassney, spent their honeymoon in Bora Bora.

During the Slaters' time there, the Chargers traded for Khalil Mack, giving Slater another notable edge rusher to work against in practice. Slater said coach Brandon Staley texted him after the deal, saying "Get your mind right."

"I better start doing some pass sets on the beach or something," a smiling Slater recalled thinking at the time.

By Monday afternoon, as the story began circulating on social media, Stassney shared on Twitter a video of Slater doing exactly that — pass sets in ankle-deep ocean water with a forest of tropical trees nearby.

Chargers rookie Rashawn Slater's football love affair: 'The sacrifices only made it grow fonder'

By Daniel Popper The Athletic August 2, 2021

Reggie Slater wanted his two oldest sons to love basketball the way he did.

He had devoted his life to the game, going from undersized and undrafted to an eight-year NBA veteran. He played all over the world: Spain, Turkey, Italy. He had even spent two seasons playing in the now-defunct Continental Basketball League. He loved the game, and it loved him back. This was his calling, his passion. And he was determined to pass it on to his oldest sons R.J. and Rashawn.

The boys, though, gravitated to the gridiron. There was mystery in football. Reggie had never played. Kids needed their parents to sign a permission slip to start football when Reggie was growing up in the '80s, and his mom refused. "She thought I was going to get broke up too easy," Reggie recalls. So she directed him to the gym.

R.J. and Rashawn's conscious minds were made up. They loved football. Still, Reggie was undeterred. He decided to try and coax their subconscious minds instead.

Late at night, after R.J. and Rashawn had gone to bed, Reggie would check on his sons. He quietly opened the door to the bedroom and made sure they were still sleeping. Then he tiptoed his 6-foot-7 basketball frame across the floor, leaned his head down and whispered "basketball" in their ears.

"It never worked," Reggie said, laughing.

R.J., two years older than Rashawn, led the way, as big brothers do. Football was different. It was his own path. And he loved the physicality football offered. Rashawn felt the same pull. "Sibling admiration," Reggie says.

In the Slaters' hometown of Sugar Land, Texas, a new sports love affair was blossoming — foreign for Reggie, but undeniably magnetic for R.J. and Rashawn.

On paper, Rashawn Slater was destined for the basketball court. He had all the resources a kid could ask for — namely, the right athletic genes and an experienced father who was a willing and avid teacher.

But the heart is a fickle beast. Quick feet, natural strength and a 6-foot-5 build can be passed down from father to son. But desires? Those are generated and cultivated by the individual.

Rashawn desired, craved to be on the football field, to achieve greatness there.

And thus started his journey to the Los Angeles Chargers.

Rashawn entered into that unknown, onto that blank page, and willed himself to this point — to the highest levels of the sport he loves — through determination, through 6 a.m. wakeup calls at 15 years old, through three-hour workouts in the Houston summer sun, through late-night film sessions.

"He just had a drive at a very young age," R.J. said. "He knew what he wanted, and he was going to work for it despite what anybody says."

Rashawn Slater's athletic career started with a wide array of activities. Soccer. Baseball. Yes, basketball. Even taekwondo.

Reggie owned a gym in the Houston area. One section of the gym was a martial arts studio, and Rashawn took lessons there starting in middle school. He also competed. More like dominated.

"He was in matches and people were trying to bow out because he was a big kid and he was knocking the shit out of everybody," Reggie said. "People didn't even want to fight against him, man."

No weight classes in sixth grade.

"He kicked the guy and it was something out of a Marvel movie," Reggie said. "He'd get up, whoop somebody's ass, and then sit down for two or three hours. The matches weren't long. I can tell you that."

On Saturdays, Reggie would beckon R.J. and Rashawn to the family's outdoor basketball hoop. In the driveway, Reggie would run his sons through drills — dribbling with both hands, layups, footwork, mid-range jumpers.

When they were done, R.J. and Rashawn would scamper inside to the couch and turn on college football.

Reggie might not have been able to foster a love of basketball. But there was still plenty to impart. So Reggie would sit down beside his sons and tell stories from his career and life — not necessarily to draw them back to basketball, but to instill his pillars and values: work ethic, professionalism, drive, determination, focus, loyalty.

These stories and discussions were filled with pet idioms. Writers are taught to avoid cliches. Reggie basked in them, lived by them, parented by them. Sometimes, cliches are cliches for a reason.

"He's just always been in our ear," Rashawn said. "We didn't know it at the time, but all that stuff he was telling us, it was kind of shaping us under our skin."

The people that do well are the people that do what others aren't willing to do.

Talk is cheap. Actions are way louder.

You can sit and point fingers, or you can just get better.

Control the situation; don't let the situation control you.

Enjoy what you can enjoy while you can, but once the job's at hand, it's time to go to work.

These are the lessons Reggie learned in his playing days, from veterans such as Buck Williams, Kevin Willis and Charles Oakley.

Reggie would field calls from former teammates while in the car. They would reminisce and cycle through what-ifs from their careers. Rashawn would be in the passenger seat, listening intently, internalizing these valuable nuggets.

"Here's the recipe," Reggie said. "It's up to you to put it all together."

That recipe applies to football, just as it applies to basketball.

That is because it applies to life.

"As we worked, we saw it happen," R.J. said. "It just became real and it became what we did."

These idioms were the street lamps illuminating Rashawn's path.

The boys both attended Clements High School in Sugar Land, their local public school. Clements played in the fierce and competitive Fort Bend district, part of the top flight of Texas high school football reserved for the largest schools. Clements was the district punching bag. They went 3-27 in Rashawn's four seasons.

Rashawn had opportunities to play for private schools.

But he refused. Don't point fingers. Get better.

Still, garnering recruiting recognition was like hiking through mud. R.J. was a quality high school football player and had interest from Ivy League schools. He ultimately decided to enroll and play at the Air Force Academy.

Rashawn watched his brother's recruiting process and had an epiphany. He needed to get better — much better — if he wanted to reach his goal of playing at a high-profile Division I program.

"It definitely helped Rashawn," R.J. said, "because he kind of realized some of my shortfalls."

"In Rashawn's eye, if his brother was that good, and he wasn't highly recruited, what is it that I need to do?" Reggie said.

Reggie owned that gym, Slater's Sports Zone in Fort Bend, Texas. And there, local trainer Alonzo Ford was renting out space to work with Houston high school athletes. Ford worked in tandem with Antoine Murphy, a former Baylor offensive lineman and NFL camp body who specializes in offensive and defensive line development.

One day, Ford saw Rashawn playing basketball with his dad. He was big — very big — and light on his feet

Ford approached Reggie in the parking lot.

"Man, you got to bring your son to me," he remembered saying.

"He saw a prime specimen ready to be molded," Reggie said.

Then the work began.

Ford headed the strength and conditioning. Murphy oversaw the football-specific training.

Together, they helped Rashawn groom into a Division I prospect.

Murphy, in particular, was essential in teaching Rashawn the details of the position that laid the groundwork for the pinpoint and polished technique that made him a first-round pick.

"At an early point, I realized that you put yourself ahead by the way you work, but you also put yourself ahead by the way you execute technique," Rashawn said. "Everyone is strong, everyone is fast. But do you have great technique? That's when it started to build."

Ford pushed Rashawn physically, concocting exercises and workouts to test his pupil's genetic gifts. He put 500 pounds on the workout sled. He had Rashawn put one leg in a suspended loop and then jump with the other leg onto a 24-inch hox

"It's fun training those type of athletes where you don't really have a limit," Ford said.

Murphy remembers meeting Rashawn for the first time.

"Big glasses," he said. "So he looked kind of like a Poindexter kind of guy."

But then Murphy saw him move.

"He could run like the wind and he could run all day," Murphy said.

The glasses were misleading. Rashawn can come across as quiet and unassuming. He even says that during the pre-draft process, teams accused him of being "too nice."

Rashawn's response? "You've never watched the film."

"I kind of have the ability to flip a switch like that," he said.

Murphy saw it firsthand during those years of training. If Rashawn was getting ready to "lock in," he would take off his glasses and hand them to Murphy.

"That's how he gets if you beat him or if you do something that he feels like got a little dirty on him," Murphy said. "When he hands you those glasses and he's sweating profusely, that's when you know, uh oh, it's on now."

"He'd go Clark Kent on them boys," R.J. said.

Rashawn lived in the trenches as a high school player. He played every snap of the game as an offensive and defensive lineman. He had 10 sacks as a senior defensive end, earning All-District honors for offensive and defensive line.

Rashawn trained at both spots with Murphy.

"He would just beat guys," Murphy said. "I had guys that were getting recruited by every school in America, and he would just beat them consistently and beat them easily and kind of put their mindset in the dumps. He would just do it easily, run back to me just laughing. 'Ha, ha, ha.' Just giggling.

"He's approachable. He's well-spoken. He's sweet," Murphy said. "But I'm telling you, if you make him mad, or when it's time to turn the lights on and he's focused, he turns into the Hulk."

Ford and Murphy trained a group of local high school players, including Will Farrar and Dakota Crawford, two offensive linemen at Travis High School, and Dennis Osagiede, a defensive lineman at Ridge Point. All three went on to play college football.

The group saw Rashawn flipping that switch every day.

"If you look at him, yeah, he's a big guy," Osagiede said. "But his demeanor isn't like, oh, he's a fucking crusher. Nah. You just got to get in that ring with him. Ya feel me? You got to get on that field with him, and then you'll see."

"That dude is a whole different animal when you piss him off," Crawford said.

The weeks during the football season were long and arduous. On top of his high school responsibilities, Rashawn was spending four days a week either training or studying with Ford and Murphy.

"That's all I've known him as — a hard-working silent assassin," Ford said.

Murphy developed Rashawn's hand placement and usage by working him out on a boxing heavy bag. He regularly would go over to the family's house to watch film with Rashawn upstairs. There, his football IQ took center stage.

"He's a scholar," Murphy said. "He doesn't want to be surprised during the game."

This eventually led Rashawn to create an idiom of his own.

"He says he feels most confident when he's most prepared," Reggie said. "I've heard him say that. I'm like, 'Damn, that's a great quote! I wish I had told you guys that."

The sessions with Ford and Murphy went yearround, including three times a week in the spring. Miles and miles of running, followed by footwork in the sand volleyball courts at the local park.

Inside, timed sprints on the basketball courts. Speed, conditioning, agility and technique work.

Osagiede, Farrar and Crawford became numb to Rashawn's superhuman workout feats.

"He is so explosive, it's ridiculous," Crawford said.

The summer Houston heat was stifling. And Rashawn, well ...

"That dude is the sweatiest person I've ever seen," Crawford said.

"I'd come home, and he had his laundry hamper that was filled with soaking wet, sweaty clothes, because sometimes he'd work out twice a day," Reggie said. "I knew that they were doing something positive there."

Murphy would bring film cutups of NFL offensive linemen — Tyron Smith, Jason Peters, Andrew Whitworth — and watch with his players before and after their training sessions.

"I can remember waking up early on Saturdays at 6 a.m. and it would be me, Rashawn, Coach Ford and Coach Murphy just working," Farrar said

The workouts were ultra-competitive.

"When we went through one-on-ones, I knew I had to come with my shit if I wanted to win the rep or even like faze him," Osagiede said.

Osagiede trained with Rashawn for three years.

"I can count on my hand how many times I beat him in reps," he said.

Fueling all this was Rashawn's inquisitive mind and unquenchable thirst for greatness.

"He took care of business at a young age," Ford said.

Reggie remembers when a Northwestern recruiter came to the house to visit with Rashawn.

Typically those visits are simply sales pitches. Not with Rashawn.

"They were going over techniques," Reggie said.
"They went into the living room and moved some furniture and started talking about how do I become a better, more skilled NCAA player. It was very unusual. I'm sitting there eating brisket and biscuits. And these guys are in stances, talking about pad level."

Once Rashawn committed to Northwestern, he "never wavered," according to Murphy. After his standout senior season on both sides of the ball, bigger programs came calling. But they stood no chance.

"He made his mind up and gave his word," Murphy said. "It's over."

There, the foundation that Murphy and Ford laid allowed Rashawn to blossom. He started for three years, first at right tackle and then at left tackle, before opting out of the 2020 season. He spent the fall working in Dallas with offensive line coach Duke Manyweather to prepare for the draft.

Rashawn never forgot the programs that passed on him.

"I've been an underdog my whole life," Rashawn said. "It's not leaving, because that's just part of who I am now."

His commitment only strengthened in college. The Slaters — including Reggie's wife, Katie, the couple's daughter Aliyh and youngest son Rylan — went on a cruise after Rashawn had finished his freshman season and started 12 games at right tackle.

The family lounged in pool chairs, sipped on piña coladas and ate at the buffet. Relaxed. But there was often one seat left empty.

Off on the cruise deck, not far away, Rashawn was doing pass protection sets.

Cruise-goers, including his own family members, looked on, befuddled and bewildered.

"Obviously, he got made fun of," R.J. said. "The pass pro set looks kind of goofy sometimes. But that man did not shy away from busting it out anywhere, because he was going to hone his craft regardless of where he was. If it was a vacation or not, he was going to get better."

This was deeper than early wake-up calls or exhausting workouts. This was a lifestyle, a love affair.

A calling.

"That extra level that a lot of people don't get to," R.J. said.

Moments after the Chargers selected Rashawn with the 13th pick in April's draft, the baby-faced offensive tackle was asked on the ESPN broadcast for his message to his new quarterback Justin Herbert.

"I got your back," replied Rashawn, the franchise's new cornerstone left tackle.

For most, this was merely a generic stock answer. Player-speak. A cliche.

But, to the Slaters, cliches are cliches for a reason. They are not throwaway sayings. They are defining, essential principles.

They are how you create your own destiny.

Ford was watching the draft from a barbershop while his son got a haircut.

"That put chills through my body," Ford said, "because he's been a man of his word for so long. ... I hope this quarterback understands he means that. No one is going to touch that guy. I'm putting my life on the line for this one."

Basketball is in Rashawn's blood. Football is in his heart.

A different game. A familiar devotion.

"He still has a love for the game that I feel like a lot of people lose once you get to the level of sacrifice he's taken," R.J. said. "But I feel like the sacrifices only made it grow fonder for him."

MIKE WILLIAMS

'He gave everything he had': How Mike Williams earned his extension with the Chargers

By Daniel Popper The Athletic March 8, 2022

If you want to know what Mike Williams means to the Chargers — and what the Chargers mean to Mike Williams — you can start in the fourth quarter and overtime of the team's season-ending loss to the Raiders in Las Vegas.

Justin Herbert was leading and willing the Chargers on one of the most improbable comebacks in recent NFL history. And he was doing so by peppering his most trustworthy weapon with targets. Throw after throw headed Williams' direction, and catch after catch was made. Williams was in pain, though. He had banged up his leg diving for a pass in the end zone on a third-and-21 with less than five minutes remaining. After the play, Williams limped to the sideline and crouched, looking on as Herbert hit Joshua Palmer for a fourth-down touchdown.

Williams returned for the next series, diving and selling out as Herbert kept firing his way. He saved the limping for in between plays. When the ball was snapped, Williams went into playmaking mode. The Chargers fell short, of course. But over the final 8:23 of the fourth quarter and in overtime, Williams was targeted 13 times. He caught seven of those targets for 111 yards and the game-tying touchdown. Five went for first-down conversions, including two on fourth down.

"I was hurting," Williams said after the game. "But I needed to get back out there and try to help the team get the dub."

Chargers general manager Tom Telesco had walked down to the field from his box to watch overtime

"He gave everything he had," Telesco said of Williams' effort that night. "He had nothing left by the time he got to the end of that game."

That effort — and a career season of production — was rewarded Tuesday when the Chargers reached an agreement with Williams on a three-year, \$60 million contract, The Athletic confirmed. The deal includes \$40 million fully guaranteed at signing, according to a source, a massive number considering the total value of the contract. And it came hours before the franchise-tag deadline. The Chargers could have tagged Williams and given themselves until July to negotiate a long-term extension. That they got this deal done before the deadline shows, better than anything, how the organization feels about Williams.

At \$20 million in average annual value, Williams is now tied with Amari Cooper as the fourth-highest paid wide receiver in the NFL, just behind teammate Keenan Allen, who signed a four-year extension in 2020 worth \$20.25 million in average annual value. Williams' \$40 million in fully guaranteed money is tied with Cooper for the third-most among wide receivers. Only DeAndre Hopkins and Julio Jones signed for more fully guaranteed money.

A year ago, this level of contract for Williams would have been shocking. But the former No. 7 overall pick realized his full potential under head coach Brandon Staley and offensive coordinator Joe Lombardi in 2021.

Staley, specifically, had a defined vision for what Williams could be: Not just a deep-field 50-50ball threat, but a fully-rounded receiver who could attack in the short and intermediate areas of the field. Williams ran more slants, shallow crossers, digs and out. He was incorporated as the feature receiver in the Chargers' advantagelook game, a branch of their run-pass-option scheme. Oftentimes, Lombardi would call a run play into Herbert with what the Chargers staff termed an "advantage" tag. If Williams was covered one-on-one, Herbert could kill the run play and throw to Williams on a number of routes, often times a slant, a smoke route (a quick horizontal throw to the outside) or, if the Chargers were in the red zone, a fade route.

This vision unlocked Williams, and his production soared. Williams set a career high in targets with 129. His previous high was 90. He set a career high in catches with 76. His previous high was 49. He set a career high in yards with 1,146. His previous high was 1,001. And he caught nine touchdowns, one shy of his career high of 10.

Underlying this breakout season was a profound and burgeoning connection with Herbert — one that will only continue to grow with Williams locked up for multiple seasons.

"Mike's a special player," Herbert said in January. "I knew, as soon as I got here, how gifted he was, and what he's able to do with the 50-50 balls. I don't think he gets enough credit for the routes that he runs and the separation. He does such a great job in practice, in games, in the meeting room and in the weight room. He's a really good teammate."

With Allen and Williams both on lucrative extensions, the Chargers are devoting a solid chunk of their salary cap to one position group. But that is possible thanks to their elite quarterback playing on a cheap rookie contract.

Based on the contract numbers, I would expect Williams' 2022 cap hit to be around \$10 million, give or take. That is well below the franchise-tag cap hit of \$18.419 million, and those added savings this season were certainly a factor in the Chargers getting this extension done.

Williams earned this contract. No question about it. And do not overlook how much his willingness to play through pain — something he has done throughout his Chargers career, including in 2019, when he had a bone bruise in his knee for the final 14 games of the season — contributed to this payday.

Toughness is just as much a part of Williams' skill set as his contested-catch prowess.

He proved that in Vegas.

"If we would have won that game, it would have been a performance we would have been talking about well after the fact," Telesco said in January.

We are talking about it now.

"I'm thankful we drafted him," Telesco said. "I'm thankful he's here."

Mike Williams credits Chargers' coaching staff for throwing new contract his way

By Jeff Miller Los Angeles Times March 9, 2022

Brandon Staley's impact was obvious during his first season as an NFL head coach, from his fourth-down decisions to his viral news conference clips and decidedly untraditional candor

His influence also was profound when it comes to Mike Williams and the contract extension the Chargers wide receiver signed this week.

Under Staley and offensive coordinator Joe Lombardi, Williams' role expanded exponentially in 2021, leading to a deal that guarantees him \$40 million and is worth up to \$60 million over the next three seasons.

"I'm very grateful for that," Williams said Wednesday during a media conference. "I tell them that all the time. I always tell them, 'Thank you. I appreciate you' because, I mean, without them, I probably wouldn't be in this situation."

Williams finished last season with 76 receptions for 1,146 yards — both career highs — and nine touchdowns. He was targeted 129 times, 39 more than his previous single-season best.

After being more of a red-zone and deep-ball specialist in his first three seasons in the league, Williams was dispatched all over the field and in a variety of routes by Lombardi.

His emergence included setting an NFL season record with five go-ahead touchdowns in the fourth quarter or overtime.

"When the big light's on, I'm ready to make plays," Williams said. "When everybody's watching, when the team needs a play, I feel like I'm capable of making that play. I just trust in my ability."

Williams, 27, is now one of six NFL receivers with a contract worth as much as \$20 million per season. The group includes one of his teammates, Keenan Allen, who signed a four-year deal worth up to \$80.1 million in September 2020. A pending free agent, Williams said his motivation from the start of this offseason was to remain with the Chargers, citing, among other things, the presence of quarterback Justin Herbert, who made his first Pro Bowl in his second season.

"That was a big part of it, too, just to be with a quarterback who's a franchise quarterback and able to do the things he's able to do to get me the ball," Williams said. "That was huge."