

Chris Melvin - Sr. Director, Media Relations Imani Suber - Media Relations Coordinator



ARIZONA CARDINALS (4-9) VS. **DENVER BRONCOS (3-10)** Empower Field at Mile High | December 18, 2022 | 2:05 PM



THIS WEEK'S PREVIEW

Week 15 has the Cardinals making their first regular season visit to Denver since 2014 as Arizona looks for its first-ever road win against the Broncos.

Despite the series between the Cardinals and Broncos dating back to 1973, this week's meeting represents just the 12th all-time regular season matchup between the two teams and the first since 2018.

One of the NFL's top road teams over the last three seasons (2020-22), the Cardinals will be shooting for a milestone victory in Denver on Sunday. Should Arizona come out on top this weekend, it would mark the team's 16th road win dating back to 2020. That would mark the most in franchise history in



any three-year span (current record is 15 between 2013-15 and 2020-22).

What was supposed to be a matchup between Cardinals QB **Kyler Murray** and long-time Arizona foe QB Russell Wilson, Sunday's matchup will look significantly different after both signal-callers suffered injuries in Week 14. Murray left the Cardinals Monday night matchup after three plays following a knee injury, and on Tuesday (12/13) it was announced that Murray will miss the remainder of the season. Wilson exited the Broncos contest against the Chiefs in the fourth quarter with a concussion. Sunday's game will now feature Arizona backup **Colt McCoy** against either Wilson or Broncos backup Brett Rypien (who would be making just his third career start).

Murray wasn't the only significant loss for the Cards last week in what had already been an injury-plagued season. Starters DL Zach Allen (hand) and CB Marco Wilson (stinger) also left the contest due to injuries. Arizona has already seen 32 different players miss 180 games due to injury. Allen and Wilson are among the dwindling number of Cardinals players who had appeared in every game this season.

No matter who sees the field for the Cardinals on Sunday, points will be at premium again this week. After facing the Patriots #7 ranked scoring defense last week, Arizona now goes up against the Broncos #4 ranked scoring defense that has allowed an NFL-low 21 TDs this season.

After taking on the Broncos in Denver this week, the Cardinals return to State Farm Stadium for their final home game of the season as they host Tampa Bay in a nationally televised Christmas Day game. The Broncos will travel to Los Angeles in Week 16 to take on the Rams at SoFi Stadium.

GAME RELEASE INDEX

Page Contents

- Cardinals-Broncos Matchup Notes 2
- 3 By The Numbers / What To Look For / Kingsbury Honors Mike Leach
- 4-8 Season Highlights / Injuries Hamper Cardinals
- Michael Bidwill / Violet Bidwill / Steve Keim 9
- 10-11 Kyler Murray Highlights
- 12-13 DeAndre Hopkins Highlights
- A.J. Green Highlights 14
- Marquise Brown / Robbie Anderson 15
- 16-17 J.J. Watt Highlights
- Special Teams Highlights / Matt Prater / Andy Lee 18
- 19-66 2022 Statistics / Rosters / Depth Chart / 2022 NFL Standings



ARIZONA CARDINALS - 2022 SCHEDULE

WEEK 15

GAME RELEASE

#AZvsDEN

	Regular Season					
Date	Opponent	Location	<u>AZ Time</u>			
Sep. 11	KANSAS CITY	State Farm Stadium	L, 21-44			
Sep. 18	@ Las Vegas	Allegiant Stadium	W, 29-23 (OT)			
Sep. 25	L.A. RAMŠ	State Farm Stadium	L, 12-20			
Oct. 2	@ Carolina	Bank of America Stadium	W, 26-16			
Oct. 9	PHILADELPHIA	State Farm Stadium	L, 17-20			
Oct. 16	@ Seattle	Lumen Field	L, 9-19			
Oct. 20	NEW ORLEANS#	State Farm Stadium	W, 42-34			
Oct. 30	@ Minnesota	U.S. Bank Stadium	L, 26-34			
Nov. 6	SEATTLE	State Farm Stadium	L, 21-31			
Nov. 13	@ L.A. Rams	SoFi Stadium	W, 27-17			
Nov. 21	SAN FRANCISCO [^]	Estadio Azteca (Mexico City)	L, 10-38			
Nov. 27	L.A. CHARGERS -BYE-	State Farm Stadium	L, 24-25			
Dec. 12	NEW ENGLAND [^]	State Farm Stadium	L, 13-27			
Dec. 18	@ Denver	Empower Field at Mile High	2:05 PM			
Dec. 25	Tampa Bay>	State Farm Stadium	6:20 PM			
Jan. 1	@ Atlanta	Mercedes-Benz Stadium	11:00 AM			
TBD	@ San Francisco*	Levi's Stadium	TBD			

Prime Video Thursday Night Football ^ ESPN Monday Night Football

- > NBC Sunday Night Football
- Subject to flexible scheduling decisions

THIS WEEK'S HIGHLIGHTS

 Dating back to 2021, only the Eagles (.800) have a better winning percentage on the road than the Cardinals (.786). On Sunday in Denver, Arizona will go for its fourth road win of the season.

• On Monday Night Football in Week 14, the Cardinals started their ninth dif-ferent O-Line combination this season and their sixth different lineup combination in the last seven games.

• Two of the Cardinals players injured last week - DT Zach Allen and CB Marco Wilson - are among the nine regular starters who have appeared in every game this season.

• In the last seven games, LB Isaiah Simmons has 42 tackles, two INTs (one returned for a TD), 3.0 sacks, a forced fumble, a fumble recovery and six passes defensed.

 Dating back to his first appearance of the season in Week 7, WR DeAndre Hopkins leads the NFL in receptions (56) and ranks fourth in receiving yards (653)

• Through 13 games, DT Zach Allen has established career highs for sacks (5.5), QB hits (20), passes defensed (8) and tackles for loss (10).

 After posting 80+ rushing yards just once in his first 23 games with the Cardinals, RB James Conner has 85+ rushing yards in each of the last two contests.

• Following his playing career at the University of Colorado and a stint in the NFL, Cardinals Defensive Coordinator Vance Joseph began his coaching career at his alma mater. He served as the Broncos head coach from 2017-18.

BROADCAST INFORMATION



National Broadcast: FOX / Play-By-Play: Chris Myers Analyst: Robert Smith Sideline: Jen Hale

Cardinals Radio: Arizona Sports 98.7 FM / Play-Blay: Dave Pasch Analyst: Ron Wolfley Sideline: Paul Calvisi

Cardinals Spanish Radio: KHOV 105.1 FM / Play-Blay: Luis Hernandez Analyst: Jose Romero



CARDINALS-BRONCOS CONNECTIONS

BRONCOS CONNECTIONS

Cardinals Defensive Coordinator Vance Joseph spent two seasons (2017-18) as the Broncos head coach, and Cardinals Defensive Quality Control coach **Rob Grosso** was the assistant to the head coach in Denver in 2018. Cardinals DBs coach Marcus Robertson (2017-18) and CBs coach Greg Williams (2018) also served on Joseph's staff before joining the Cardinals.

Cardinals Vice President of Player Personnel Quentin Harris played in six games for the Broncos in 2006.

Cardinals OL Max Garcia was drafted by the Broncos in the fourth round (133rd overall) of the 2015 NFL Draft and played four seasons (2015-18) in Derver. He appeared in 57 games (41 starts) with the Broncos, with 39 starts at LG and two starts at RG. Garcia was a member of the Broncos team that won Super Bowl 50 following the 2015 season.

Cardinals LS Aaron Brewer entered the league as a rookie free agent with the Broncos and played 64 games in four years (2012-15) with Denver. He served as the long snapper on **Matt Prater**'s then NFL-record 64-yard FG vs. Tennessee on 12/8/13. Brewer was also a member of Broncos team that won Super Bowl 50 following the 2015 season.

Cardinals Assistant Head Coach/Special Teams Coordinator Jeff Rodgers served as the Broncos special teams coordinator from 2011-14.

CARDINALS CONNECTIONS

Broncos Assistant General Manager **Darren Mougey** is a graduate of Chaparral (Scottsdale, AZ) High School and played for the Cardinals during training camp and the preseason in 2010.

Broncos Assistant Strength and Conditioning coach Korey Jones signed with the Cardinals as a rookie free agent in 2010 and also participated in training camp with the team in 2013.

COLORADO CONNECTIONS

Cardinals Assistant O-Line coach Brian Natkin was the O-Line coach at Northern Colorado in 2006.

ARIZONA CONNECTIONS Broncos Assistant Strength and Conditioning coach Anthony Lomando worked at Athletes Performance in Tempe from 2006-08.

Broncos Midwest National Scout Bryan Chesin is a Chaparral (Scottsdale, AZ) High School and University of Arizona graduate.

Broncos Assistant Strength and Conditioning coach Pierre Ngo served as a strength and conditioning intern at Arizona State in 2007 and then returned for a season in 2011 as an assistant.

PRO/COLLEGE CONNECTIONS Broncos Passing Game Coordinator/QBs coach Klint Kubiak coached with Cardinals Head Coach Kliff Kingsbury and Chief of Staff/Offensive Assistant Kenny Bell for a season in 2012 at Texas A&M.

Klint Kubiak (2016-18) also coached with Cardinals Defensive Coordinator Vance Joseph (2017-18), Defensive Quality Control coach Rob Grosso (2017-18), DBs coach Marcus Robertson (2017-18), and CBs coach Greg Williams (2018) in Denver when Joseph served as head coach.

Broncos LB Dakota Allen (2014-18) played for Cardinals Head Coach Kliff Kingsbury (2013-18) at Texas Tech when Kingsbury served as head coach.

Cardinals Asst. Head Coach/Special Teams Coordinator Jeff Rodgers (2011-14) and Broncos Special Teams Coordinator Dwayne Stukes coached (2013-14) together for two seasons with the Bears.

Cardinals OL Kelvin Beachum was coached in Jacksonville for a season in 2016 by Broncos Head Coach Nathaniel Hackett, who held the title QBs/Offensive Coordinator

Cardinals WR DeAndre Hopkins (2010-12) and Broncos DL DeShawn Williams (2011-14) were teammates at Clemson

Broncos S Kareem Jackson (2010-18) played for the Texans while Cardinals Defensive Coordinator Vance Joseph (2011-13) served on the Houston coaching staff as the DBs coach.

Cardinals WR **Greg Dortch** (2016-18) played with Broncos WR **Kendall Hinton** (2015-19), CB **Essang Bassey** (2017-19), and S **Justin Strnad** (2016-19) at Wake Forest.

Cardinals OL Wyatt Davis (2017-20) and OL Billy Price (2013-17) played with Broncos LB Baron Browning (2017-20), LB Jonathon Cooper (2016-20), and DL Dre'Mont Jones (2016-18) at Ohio State.

Cardinals DL Zach Allen (2015-2018) played with Broncos S Justin Simmons (2012-15) at Boston College.

Cardinals LB Ben Niemann (2014-17) played with Broncos CB Michael Oje-mudia (2016-19) and LB Josey Jewell (2013-17) at Iowa. .

Broncos OL Luke Wattenberg (2017-21) played with Cardinals CB Byron Mur-phy Jr. (2016-18) and LB Ezekiel Turner (2015-17) at Washington.

Cardinals QB **Colt McCoy** (2014-19) and Broncos OL **Tom Compton** (2013-15) played together in Washington. McCoy was also a teammate of Denver OL Cam Fleming with the Giants in 2020.

Cardinals LBs coach Bill Davis served on Broncos Senior Defensive Assistant Dom Capers' staff for four seasons (1995-98) with the Panthers when Capers served as head coach and Davis was the OLBs coach.

2022 SEASON STATISTICS AND RANKINGS

<u>Statistic</u>	<u>AZ</u> 21.3	Rank	DEN	Rank
Points Scored/Game		17	14.9	32
Points Allowed/Game	26.8	32	18.3	4
TDs Scored	32	14	18	32
TDs Allowed	41	t-30	21	1
Rushing TDs	12	t-13	6	t-30
Passing TDs	15	t-19	12	t-29
Return TDs	5	t-1	0	t-25
Rushing TDs Allowed	15	t-23	7	t-3
Passing TDs Allowed	24	t-29	12	t-2
Return TDs Allowed	2	t-15	2	t-15
Sacked/Yards Lost	37/293		44/285	t-29
Fumbles/Lost	22/5	t-6	19/6	t-10
Field Goals Made		t-27	23/30	t-13
Total Yards/Game	333.8		315.5	27
Opp. Total Yards/Game	354.0	21	314.3	7
Rushing Yards/Game	114.8	17	103.2	25
Opp. Rushing Yards/Game	110.2	8	117.7	17
Passing Yards/Game	219.1	18	212.4	22
Opp. Passing Yards/Game	243.8	25	196.6	7
Turnover Ratio	Even	t-15	+2	t-10
Average Time of Possession	30:51	7	29:17	22

JOSEPH'S DEEP COLORADO TIES

Cardinals Defensive Coordinator Vance Joseph has deep ties to the state of Colorado dating back to his time as a player at the University of Colorado.

He appeared in 30 games in five seasons (1990-94) at Colorado, playing QB, RB and on special teams. Joseph served as a backup to All-American QBs Darian Hagan and Kordell Stewart, and was a member of the Buffaloes 1990 National Championship team.

Following a stint playing in the NFL, Joseph began his coaching career in 2000 at his alma mater as a graduate assistant for two seasons. He helped the Buffaloes to a Big 12 Championship and Fiesta Bowl appearance in 2001. He was then named the DBs



coach at Wyoming in the spring of 2002 before returning to Colorado to serve in the same role with the Buffaloes for two seasons (2002-03)

Joseph's NFL coaching career began with San Francisco in 2005, and after working his way up through the ranks with the 49ers, Texans, Bengals and Dolphins - Joseph was hired as the head coach of the Denver Broncos in 2017. He went on to coach two seasons (2017-18) at the helm in Denver.

MCBRIDE GOES HOME

Cardinals TE Trey McBride also has strong ties to Colorado. A native of Fort Morgan - located 80 miles northeast of Denver - McBride was a multi-sport star at Fort Morgan High School.

<u>A four-time all-conference selection, two-time All-</u> State pick and two-time team MVP in football at Fort Morgan, McBride also set the school record for points in basketball and school records for home runs and RBIs in baseball.



McBride then went on to a record-setting career at Colorado State, where he was a two-time All-American who appeared in 40 games and totaled 164 receptions for 2,100 yards and 10 TDs in four seasons (2018-21).

In 2021, McBride led all FBS TEs in receptions (90), receiving yards (1,121) and receiving yards per game (93.4). The recipient of the 2021 John Mackey Award as that nation's top TE, he was also a unanimous 1st-team All-American selection, the first Colorado State player ever to earn that honor. He was also named the 2021-22 Mountain West Male Athlete of the Year.

PRATER'S OLD KICKING GROUNDS

Cardinals K Matt Prater spent seven seasons (2007-14) in Denver, where he connected on 141-of-170 FG attempts and 259-of-261 PATs while scoring 682 points. Prater was responsible for three of the five longest FGs in Broncos history, including a then-NFL record 64 yarder in 2013.

Bron	Broncos Franchise Record - Longest Field Goals					
Rnk	Player	Dist	Opponent			
1	Matt Prater	64	12/8/13 vs. Ten			
2	Jason Elam	63	10/25/98 vs. Jax			
3	Brandon McManus	61	1/2/22 @ LAC			
4	Matt Prater	59	12/11/11 vs. Chi			
5	Matt Prater	59	10/17/10 vs. NYJ			



BY THE NUMBERS

11-3

Cardinals record on the road dating back to last season. Arizona's .786 winning percentage on the road the last two seasons (2022) is the second-best in the NFL behind only Philadelphia (.800).

15-7

Cardinals record on the road over the last three seasons (2020-22). In that span, only Kansas City (.783) and Buffalo (.696) have a higher road winning percentage than Arizona (.682).

4-0

Cardinals record on the road vs. opponents from the AFC, dating back to last season.

12

Road wins that have come by 10+ points for the Cardinals over the last three seasons (2020-22). No other team in the NFL has more than 10 such wins during that span.

+19

Cardinals turnover differential on the road over the last two seasons (2021-22). That total leads the NFL. The next-best total is +12.

180

Total games missed due to injury for 32 different Cardinals players so far this season.

77

Different players who have appeared in at least one game for Arizona in 2022. Only Tennessee (80) has had more players appear in a game this season.

Different starting O-Line combinations for the Cardinals this season. Arizona has started six different combinations along the O-Line in the last seven games.

6.5

Sacks for DE J.J. Watt this season. He has more sacks in 12 games played this season (6.5) than he had in the previous two seasons (2020-21) combined (6.0 in 23 games).

143

Consecutive games in which WR DeAndre Hopkins has at least one reception, the longest active streak in the NFL. In the Super Bowl era, only three players had a longer streak than Hopkins to open their career.

56

Receptions for Hopkins in seven games played this season. Dating back to Week 7, Hopkins leads the NFL in receptions and ranks fourth in receiving yards (653).

458

Tackles for S Budda Baker in the last four seasons (2019-22). That is over 90 more than any other DB in the NFL during that span.

Tackles for Baker in 2021. He needs just five more to reach 100+ tackles in a season for the fourth time in his career: 100 in 2018, 147 in 2019, 118 in 2020.

Sacks for DL Zach Allen in 2022, extending his career high. Through 13 games, Allen has already established career highs for sacks (5.5), QB hits (20), passes defensed (8) and tackles for loss (10) while adding 48 tackles.

Passes defensed for Allen this season. That total leads all NFL defensive linemen in 2022.

5

Return TDs for the Cardinals this season (3 INT Return, 2 FR). Arizona's five return TDs are tied with New England for the most in the NFL in 2022.

7,795

Rushing yards for the Cardinals in 62 games under head coach Kliff Kingsbury. Arizona is one of just seven teams in the NFL with 7,500+ rushing yards and 70+ rushing TDs in the last four seasons (2019-22).

24

Total TDs for RB James Conner in 25 games with the Cardinals. That is the most in franchise history in a player's first 25 games with the team.

20

Rushing TDs for Conner in 25 games with the Cardinals. That also represents a franchise record in a player's first 25 games with the team.

205 Rushing yards for Conner on 40 carries (5.1 avg.) in the last two games. Conner has averaged at least 4.5 yards per rush attempt in four of the last six games.

145

Combined tackles for LBs Zaven Collins and Isaiah Simmons in 2022. The duo have also combined for 5.0 sacks, 3 INTs (2 returned for TDs), 12 tackles for loss, 10 passes defensed, 7 QB hits, 3 forced fumbles and 1 fumble recovery this season.

KINGSBURY REMEMBERS COACH AND MENTOR

Mississippi State football coach Mike Leach - a legendary figure in the world of college football - passed away suddenly on Monday (12/12) at the age of 61.

The loss was a profound one for Cardinals head coach **Kliff Kingsbury**, who played under Leach at Texas Tech. Leach was the Red Raiders head coach during Kingsbury's record-setting career as a QB.

"There is no way I would be where I am today if not for Mike Leach and everything he taught me about the game," Kingsbury said of his for-mer coach. "Truly one of the most innovative offensive minds in football, he was more than

a coach. He was a mentor, a friend and one of the most special people I've ever met. My heart goes out to Sharon, the Leach family and everyone who who had the privilege of knowing and loving him. Our sport was better because of Mike Leach and is far less interesting without him.

<u>Kingsbury played his final three seasons (2000-02) at Texas Tech under Leach</u> and together they led the school to three bowl appearances.

<u>At the conclusion of his college career, Kingsbury held 39 school records, 13 Big</u> 12 Conference records, and 7 NCAA FBS records.

WHAT TO LOOK FOR IN WEEK 15

 Arizona would have their first-ever road win against the Broncos (currently winless in five trips to Denver).

• The Cardinals would have more road wins in the last three seasons (16) than in any other three-year stretch in franchise history.

• The Cardinals would improve to 4-2 on the road in 2022. Arizona would also improve to 12-3 on the road dating back to last season and 16-7 on the road dating back to 2020.

MILESTONES WITHIN REACH

WR DeAndre Hopkins • With 1 reception, Hopkins would have at least one catch in 144 consecutive games. That would extend the longest active streak in the NFL.

• With 10 receptions, Hopkins would have 10+ catches in four of eight games played this season. He would join Larry Fitzgerald (4 in 2017) as the only play-ers in franchise history with at least four games of 10+ receptions in a season.

S Budda Baker

• With 5 tackles, Baker would reach 100+ tackles in a season for the fourth time in his career: 100 in 2018, 147 in 2019, 118 in 2020.

RB James Conner

 With 1 TD (of any kind), Conner would have 25 TDs in 26 games with the Cardinals. That would tie David Johnson for the most in franchise history in a player's first 26 games with the team.

DEJ.J. Watt

• With 1.0 sack, Watt would have 7.5 sacks in 2022. It would also give him more sacks in his last seven games (5.0) than he had in his first 13 games (4.5) with Arizona.

WR A.J. Green

• With a TD catch, Green would have 70 TD receptions in his career. He would join Davante Adams (85), Mike Evans (78) and teammate DeAndre Hopkins (71) as the only active players with 70+ career TD receptions.

WEEK 15 AROUND THE NFL

Thursday, December 15

San Francisco 49ers at Seattle Seahawks - 6:15 PM (Prime Video)

Saturday, December 17 Indianapolis Colts at Minnesota Vikings - 11:00 AM (NFLN) Baltimore Ravens at Cleveland Browns - 2:30 PM (NFLN) Miami Dolphins at Buffalo Bills - 6:15 PM (NFLN)

Sunday, December 18 Atlanta Falcons at New Orleans Saints - 11:00 AM (FOX) Pittsburgh Steelers at Carolina Panthers - 11:00 AM (CBS) Philadelphia Eagles at Chicago Bears - 11:00 AM (FOX) Kansas City Chiefs at Houston Texans - 11:00 AM (CBS) Dallas Cowboys at Jacksonville Jaguars - 11:00 AM (FOX) Detroit Lions at New York Jets - 11:00 AM (CBS)

Arizona Cardinals at Denver Broncos - 2:05 PM (FOX)

New England Patriots at Las Vegas Raiders - 2:05 PM (FOX) Tennessee Titans at Los Angeles Chargers - 2:25 PM (CBS) Cincinnati Bengals at Tampa Bay Buccaneers - 2:25 PM (CBS) New York Giants at Washington Commanders - 6:20 PM (NBC)

Monday, December 19 Los Angeles Rams at Green Bay Packers - 6:15 PM (ESPN)



CARDS AMONG THE NFL'S BEST ON THE ROAD

One of the NFL's best road teams over the last few seasons, Week 15 will see the Cardinals trying to win where they have never won.

The Cardinals - who own an 11-3 record on the road over the last two seasons (2021-22) - have never won at Denver during the regular season.

However, over the last few seasons the Cardinals have won nearly everywhere else. <u>Dating</u> back to 2021, only the Eagles (.800) have a better winning percentage on the road than the Cardinals (.786).

NFL Leaders Road Winning Percentage (2021-22) Rnk Team Win% W L

I VIIIV	Icam	<u>vvii1/0</u>	V V	<u> </u>	
1	Philadelphia	.800	12	3	
2	Arizona	.786	11	3	
3	Dallas	.714	10	4	
4t	Buffalo	.667	10	5	
4t	Kansas City	.667	10	5	
4t	New England	.667	10	5	

<u>The Cardinals also hold a 15-7 road record over the last three seasons (2020-22). In that span, only Kansas City (.783) and Buffalo (.696) have a higher road winning percentage than Arizona (.682).</u>

NFL Leaders – Road Winning Percentage (2020-22)						
<u>Rnk</u>	<u>Team</u>	Win%	W	L		
1	Kansas City	.783	18	5		
2	Buffalo	.696	16	7		
3	Arizona	.682	15	7		
4	Tennessee	.652	15	8		
5t	Baltimore	.609	14	9		
5t	San Francisco	.609	14	9		
5t	Tampa Bay	.609	14	9		

Of the Cardinals 15 road wins over the last three seasons (2020-22), an NFL-high 12 have come by 10+ points. The next closest team has 10.

NFL Leaders – Road Wins of 10+ Points (2020-22) Rnk Team Wins

Rnk	Team	W
1	Arizona	1
2	Buffalo	1
3t	Tampa Bay	8
3t	Kansas City	8
3t	Baltimore '	8

4t San Francisco 8

WHERE AZ RANKS ON THE ROAD (2021-22)

The Cardinals 11-3 road record dating back to last season is one of the best in the NFL. Below is a look at where the Cardinals rank on the road in a number of statistical categories during that span.

statistical categories during that span.			
Statistic	<u>Total</u> +19	NFL Rnk	
Turnover Margin	+19	1 st	
Forced Fumbles	19	1 st	
Fumble Recoveries	16	1 st	- Andrew Carlos
Fewest Turnovers	10	1 st	Contraction of the second
Time of Possession	33:17	1 st	
Wins	11	2 nd	
Points Off Turnovers	119	2 nd	CARDINALS
Point Differential	+105	3 rd	
Takeaways	29	3 rd	
Rushing TDs	17	t-3 rd 4 th	
Net Yards/Game	377.4	4 th	
Passer Rating	101.2	4 th	
Points Scored	384	5 th	
Sacks by Defense	43	5 th	
Total TDs	45	5 th	
Interceptions	10	5 th	

BEHIND THE SCENES WITH HARD KNOCKS

"Hard Knocks In Season: The Arizona Cardinals" made its debut on Wednesday, Nov. 9 on HBO and HBO Max.

The first four episodes gave fans a behind the scenes look at what has transpired so far this season, both on and off the field.

The Emmy-winning weekly series delivers its signature

all-access coverage to document - in real time - the Cardinals as they navigate the challenges of an NFL season.

HOW TO WATCH: Episodes will air each Wednesday at 8:00 PM (MST) on HBO and HBO Max through the end of the Cardinals' season.



The Cardinals have spent the entire 2022 season missing key pieces on both offense and defense. <u>The situation took a significant turn for the worse last</u> week on Monday Night Football when starters QB Kyler Murray (knee), DT Zach Allen (hand) and CB Marco Wilson (stinger) were all lost due to injury.

Arizona has already had 77 different players see action so far this season. Only Tennessee (80) has had more. 2022 NFL Leaders Most Players to Appear in a Game <u>Rnk Team Players</u> 1 Tennessee 80

<u>Arizo</u>	na currently	has 13	players	on
4t	Detroit	74		
4t	N.Y. Giants	74		
3	L.A. Rams	76		
2	Arizona	77		
±	ICHICSSEE	00		



injured reserve - including starters TE Zach Ertz, RG Will Hernandez, C Rodney Hudson, LG Justin Pugh, DL Rashard Lawrence and LB Nick Vigil.

The Cardinals have had 32 different players miss a combined 180 games due to injury so far this season. Those totals don't include the six games missed by WR DeAndre Hopkins to start the season.

Players Missing Games Due to Injury in 2022 Player Gms

13 13 13

12

11

6

65555555

4

4443332

22

1

1

Player OL Marquis Hayes (IR) OL Josh Miles (IR) WR Antoine Wesley (IR) S Tae Daley* S Charles Washington OL Rodney Hudson (IR) EB Nick Vigil (IR) DL Rashard Lawrence (IR) OL Justin Pugh (IR) RB Darrel Williams (IR) OL Cody Ford RB Jonathan Ward* WR Marquise Brown OL Max Garcia OL D.J. Humphries (IR) OB Colt McCoy WR Rondale Moore CB Trayvon Mullen, Jr. CB Antonio Hamilton OL Will Hernandez (IR) OL WIL Hernandez (IR) CB Byron Murphy, Jr. K Matt Prater RB James Conner TE Zach Ertz (IR) LB Dennis Gardeck OB Kyler Murray CB Christian Matthew LB Zeekiel Turner OL Rashaad Coward WR Greg Dortch WR A.J. Green DL J.J. Watt *Relaged from IR

MURRAY NOW DONE FOR THE YEAR

On Tuesday (12/13), Cardinals head coach Kliff Kingsbury announced that QB Kyler Murray will miss the remainder of the season with a torn ACL suffered on Monday Night Football vs. the Patriots.

NOTES ON THE INJURIES

• The Cardinals have had 13 different starting lineups on offense. That is tied for the most in the NFL.

• The Cardinals have had 11 different starting lineups on defense.

• <u>On offense, 11 different starters</u> have missed a combined 42 games due to injury.

• OL Kelvin Beachum is the only offensive player to start every game for the Cardinals this season.

• Four of the Cardinals five starting O-Linemen to the begin the season are on IR.

OFFENSE TAKING BRUNT OF THE INJURY HIT

Arizona has been hit particularly hard with injuries on the offensive side of the ball. <u>Of the 13 players currently on injured reserve for the Cardinals, 10 are offensive players.</u>

So far this season, Arizona' offense has seen:

- --<mark>34 different players see action</mark> 4th-most behind LAR (45), NO (38), NYG (35)
- --<u>13 different starting lineups</u> tied for the most in the NFL
- --<u>5 WRs (Hopkins, Brown, Wesley, Moore, Green) miss a combined 28 games</u> --11 different starters miss a combined 42 games

WITH COWARD OUT, CARDS SEE YET ANOTHER O-LINE COMBO

With OL Rashaad Coward missing Monday night's contest vs. the Patriots due to a chest injury, **Cody Ford** started at LG for the Cardinals. With a starting line of LT Josh Jones, LG Ford, C Billy Price, RG Max Garcia and RT Kelvin Beachum, the Cardinals had their 9th different starting O-Line combination this season.

Along the O-Line this season, Arizona has had:

- --<u>7 different starting O-Line combinations in the last 9 games</u>
- -- 6 different starting O-Line combinations in the last 7 games

--<u>12 different players start at least one game on the O-Line (2nd most in NFL behind Rams-14)</u>

- --<u>9 different O-Linemen combine to miss 64 total games</u>
- --6 O-Linemen currently on IR (tied with Rams for most in the NFL)

The Cardinals have lost four of their five Week 1 starters on the O-line to injured reserve: LT D.J. Humphries, LG Justin Pugh, C Rodney Hudson and RG Will Hernandez.

C



After posting 80+ rushing yards just once in his first 23 games with the Cardinals, Conner has 85+ rushing yards in each of the last two contests.



Frankie Luvu (Car)

Christian Wilkins (Mia)

78

75

5.0

2.5

12

14

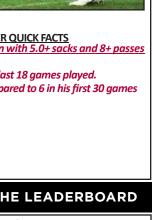
WATT CLIMBING ALL-TIME SACKS LIST	ALLEN CONTINUES HIS RAPID ASCENT
DE J.J. Watt has 22 tackles, a team-high 6.5 sacks, 16 QB hits, 9 tackles for loss, 5 passes defensed and a fumble recovery in 12 games played in 2022.	Following a promising 2021 campaign, fourth-year DL Zach Allen is having a breakout season for the Cardinals in 2022.
Watt has more sacks in 12 games played this season (6.5) than he had in the previ- ous two seasons (2020-21) combined (6.0 in 23 games).108.5 SACKS AND COUNTING After taking down Chargers QB Justin Her- bert for an 8-yard loss in the first quarter in Week 12, Watt now has 108.5 sacks in his career.Only four active players have more career sacks than Watt.Active NFL Leaders - Career Sacks Rnk Player (1st Year)Active NFL Leaders - Career Sacks 1Sacks 11Von Miller (2011)123.5 12.52Cameron Jordan (2011)112.5 112.03Chandler Jones (2012)112.0 110.04Justin Houston (2011)1108.5Watt sits in 28th place on the NFL's all-time sacks list.	Through 13 games Allen has established career highs for sacks (5.5), QB hits [20], passes defensed (8) and tackles for loss (10) while adding 47 tackles. Allen's eight passes defensed lead all NFL D-Linemen this season. 2022 NFL Leaders Passes Defensed (D-Linemen) Rnk Player (Team) PD 1 Zach Allen (AZ) 2 Jeffery Simmons (Ten) 7 5 3t George Karlaftis (KC) 6 t 7 5 6t J.J. Watt (AZ) 5 5 6t D.J. Jones (Den) 5 5 6t Broderick Washington (Bal) 5 5 6t Broderick Washington (Bal)
NFL History – Career Sacks (All-Time)	6t Alex Wright (Cle) 5 ALLEN ALL ALONE - AND OTHER QUICK FACTS
RnkPlayerSacksYears1Bruce Smith+200.01985-20032Reggie White+198.01985-20003Kevin Greene+160.01985-19994Julius Peppers159.52002-20185Chris Doleman+150.51985-19996Michael Strahan+141.51993-20077Jason Taylor+139.51997-20118Terrell Suggs139.02003-20199DeMarcus Ware138.52005-201610tJohn Randle+137.51990-200310tRichard Dent+137.51983-199712Jared Allen136.02004-201513John Abraham133.52000-2014	 Allen is the only player in the NFL this season with 5.0+ sacks and 8+ passes defensed. Of his 42 career QB hits, 28 have come in his last 18 games played. Has 9 passes defensed in last 15 games, compared to 6 in his first 30 games Allen Comparison First 21 Career Games vs. Last 24 Games Statistic 1st 21 Last 24 Sacks 2.0 9.5 QB Hits 10 31 Passes Defensed 3 12 Tackles for Loss 14
14t Leslie O'Neal 132.5 1986-1999 14t Lawrence Taylor+ 132.5 1981-1993 16 Rickey Jackson+ 128.0 1981-1995	BAKER NEAR THE TOP OF THE LEADERBOARD
16 Rickey Jackson+ 128.0 1981-1995 17 Derrick Thomas+ 126.5 1989-1999 18 Dwight Freeney 125.5 2002-2017 19 Von Miller# 123.5 2011- 20 Robert Mathis 123.0 2003-2016 21 Simeon Rice 122.0 1996-2007 22 Clyde Simmons 121.5 1986-2000 23 Sean Jones 113.0 1984-1996 24 Cameron Jordan# 112.5 2011- 25 Chandler Jones# 112.0 2012- 26 Justin Houston# 111.0 2011- 27 Greg Townsend 109.5 1983-1997 28 J.J. Watt# 108.5 2011- +Hall of Fame Inductee #Active Player Hall of Fame Inductee	 "The guy is a human eraser. He makes a ton of tackles, he brings energy, he brings juice, he's physical. He's our leader and our heart and soul on defense." – GM Steve Keim <u>S Budda Baker has 95 tackles so far this season, which ranks fifth among all NFL DBs in 2022.</u> 2022 NFL Leaders - Total Tackles (DBs) <u>Rnk Player (Team)</u> Tkl Derwin James, Jr. (LAC) 106 Jalen Pitre (Hou) 104 Jonathan Owens (Hou) 102 Julian Love (NYG) 99 5 Budda Baker (AZ) 95
A MENACE TO SIGNAL-CALLERS IN 2022 Throughout his career Watt has made life difficult for QBs, not only through sacks but by batting down pass- es. He has done both at an elite level in 2022. Watt is one of just five players in the NFL this sea-	Setting THE STANDARD AT SAFETY A four-time Pro Bowl selection and three- time All-Pro, Baker has been been piling up tackles at a remarkable clip in recent years. Over the last four seasons (2019-22), Baker leads all NFL DBs in total (458) and solo (321) tackles - and leads by a wide margin.
son - at any position - with 6.0+ sacks and 5+ passes defensed.Players w/ 6.0+ Sacks & 5+ Passes Defensed (2022)RnkPlayer (Team)SackPD1Za'Darius Smith (Min)9.552Daron Payne (Was)8.553tJ.J. Watt (AZ)6.553tJeffery Simmons (Ten)6.553tDemario Davis (NO)6.55	NFL Leaders – Total Tackles by a DB (2019-22) Rnk Player (Team) Tackles Solo GP 1 Budda Baker (AZ) 458 321 61 2t Harrison Smith (Min) 361 245 62 2t Kevin Byard (Ten) 361 245 62 2t Jordan Poyer (Buf) 361 250 57
	BUDDA HITS DOUBLE DIGITS FOR 22ND TIME
WATT HITS THE QUARTERBACK - OFTENIn Week 10 at Los Angeles, Watt recorded five OB hits, his highest single-game total since 10/20/19 at Indianapolis (6). It was Watt's 17th career game with at least five OB hits. No other active player in the NFL has more than five such performances.Active NFL Leaders - Games w/ 5+ QB Hits (Game)RnkPlayer (1* Year)1J.J. Watt (2011)2tAaron Donald (2014)52t2tCarl Lawson (2017)52t2tLeonard Williams (2015)	In Week 11 vs. San Francisco, Baker posted 10 tackles. It marked the 22 nd time in his career Baker has recorded double-digit tackles in a game. That total leads all NFL DBs dating back to Baker's rookie season in 2017. NFL Leaders Games w/ 10+ Tackles by DB (2017-22) Rnk Player (Team) Gms 1 S Budda Baker (AZ) 22 2 S Jordan Poyer (Buf) 18 3 S Jamal Adams (Sea) 11 4t S Johnathan Abram (LV) 10 4t S Tracy Walker (Det) 10 4t S Landon Collins (NYG) 10 4t S John Johnson (Cle) 10

6

ALLEN CONTINUES HIS RAPID ASCENT

Games w/ 10+ Tackles by DB (2017-22)					
	Player (Team)	<u> </u>			
1	S Budda Baker (AZ)	22			
2	S Jordan Poyer (Buf)	18			
3	S Jamal Adams (Sea)	11			
4t	S Jessie Bates III (Cin)	10			
4t	S Johnathan Abram (LV)	10			
4t	S Tracy Walker (Det)	10			
4t	S Landon Collins (NÝG)	10			
4t	S John Johnson (Čle)	10			

- S Tracy Walker (Det) S Landon Collins (NYG) S John Johnson (Cle)

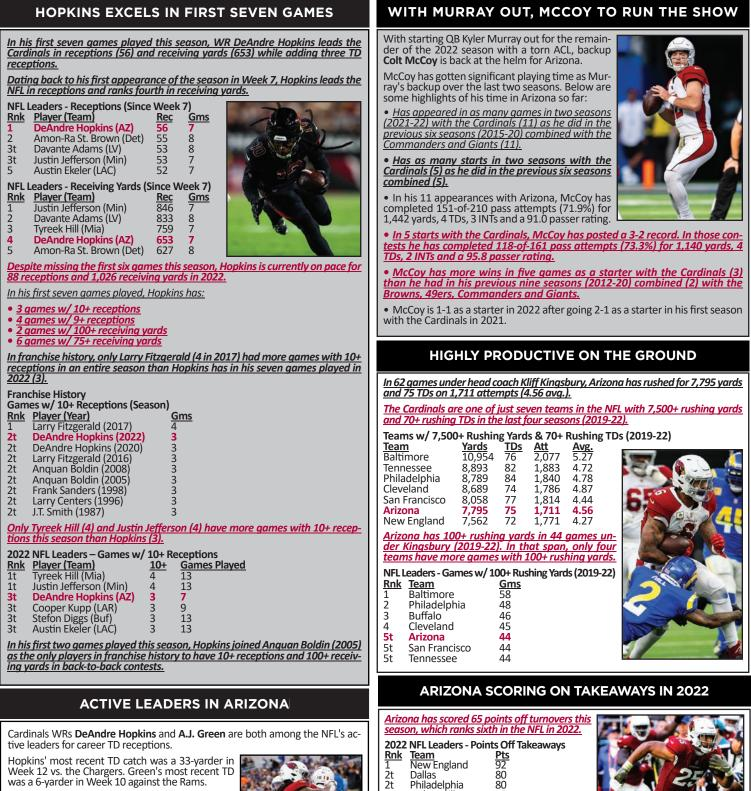




- 2t 2t 2t 2t







Philadelphia

Jacksonville

Baltimore

Arizona

Team

Arizona

Atlanta

Miami

Cleveland

New England

4

5 6

Rnk

1t

1t

2t

2t

2t

7

80

78

66

65 In the Week 10 win over the Rams, the Cardinals scored 10 points off two L.A. turnovers. It marked the third time this season Arizona scored at least 10 points off of takeaways. The

TDs

5 4

4

4

TDs have come in the last seven games. 2022 NFL Leaders - Return TDs

Cardinals have at least three points off takeaways in nine of 13 games in 2022.

Arizona is tied for the NFL lead with five return TDs in 2022. Four of those return

was a 6-yarder in Week 10 against the Rams.

Activ	ve NFI	. Lead	lers –	Receiving	Touchdowns	

Rnk	<u>Player (Team)</u>	TD
1	Davante Adams (LV)	85
2	Mike Evans (TB)	78
3	DeAndre Hopkins (AZ)	71
4t	A.J. Green (AZ)	69
4t	Travis Kelce (KC)	69

The duo also both rank in the top-five in career 100yard receiving performances among active players.

Active NFL Leaders Games w/ 100+ Receiving Yards				
Rnk	Player (Team)	Gms		
1	Julio Jones (TB) DeSean Jackson (Bal)	59		
2	DeSean Jackson (Bal)	40		
3	DeAndre Honkins (A7)	39		
4	Davante Adams (LV)	38		
5	A.J. Green (AZ)	35		



ERTZ NAMED CARDS MAN OF THE YEAR

Last week, the Cardinals announced that TE Zach Ertz was named the 2022 "Arizona Cardinals/Walter Payton NFL Man of the Year.

The award is in recognition of outstanding community service activities off the field as well as excellence on the field. As a nominee, Ertz will receive a donation of up to \$40,000 in his name to a charity of his choice.

"As outstanding as he's been on the field throughout his career, Zach's commitment to giving back is even more exceptional and makes him such a fitting se-lection for this award," said Car-dinals owner **Michael Bidwill**. "Whether in Philadelphia or now in Arizona, Zach and Julie



Ertz are making a meaningful difference in so many areas. Among the most notable is their passionate commitment to fighting hunger and food insecurity, a cause they championed almost immediately upon arriving in Arizona last year. We appreciate them and all of our players who go above and beyond to get involved in our communities to make them better

Ertz is one of 32 NFL "Man of the Year" recipients to qualify for the league's na-tional 2022 "Walter Payton NFL Man of the Year" award. For the fifth consecu-tive year, all 32 team winners will be highlighted as finalists and recognized for their important work during the week leading up to Super Bowl LVII. The 2022 "Walter Payton NFL Man of the Year" will be announced during NFL Honors, an awards special to air on NBC the Thursday before Super Bowl LVII. The winner will receive a \$250,000 donation to the charity of his choice.

All "Man of the Year" nominees will wear a helmet decal beginning this weekend through the end of the season to recognize their accomplishments on and off the field. Cardinals defensive lineman J.J. Watt and the two other current NFL players (**Calais Campbell** and **Russell Wilson**) who have previously been named the national "Man of the Year" will continue wear a jersey patch to recognize their outstanding contributions to the game and community.

BAKER IS SPORTSMANSHIP AWARD NOMINEE

The 32 player nominees for the 9th annual Art Rooney Sportsmanship Award were last month, and S Budda Baker was named the Cardinals nominee. Created in 2014 in honor of late Steelers Hall of Fame owner Art Rooney Sr., the award recognizes players who exem-plify outstanding sportsmanship on the field.

As aggressive on the field as any player in the league, Baker has always balanced his relentless and physical playing style with a respect for the game and his opponents. The best illustration is how rare it is for Baker to be penalized for his on-field play.



• Over the last four seasons (2019-22), Baker leads all

NFL DBs with 458 total tackles. <u>Despite that production</u> and playing 3,981 total defensive snaps in that span, he has been penalized just

four times in the last four seasons.

 In the last two seasons (2021-22), Baker has played 1,856 snaps and has been called for just one penalty for 5 yards (defensive offsides).

•In 819 defensive snaps in 2022, Baker ranks 5th among NFL DBs with 95 total tackles and has not been called for a single penalty.

A panel of former players from the NFL Legends Community will select eight final-ists from the 32 nominees and players will vote for a winner in December.

BEACHUM NAMED NFLPA COMMUNITY MVP

Cardinals RT Kelvin Beachum was selected as the Week 10 NFLPA Community MVP after donating \$5,000 to the United Food Bank so he and his fellow offensive linemen could host a drive-thru food distribution event that fed 200 families in need at Fisenhower Center for Innovation in Mesa, AZ earlier last month.

It was the fifth time that Beachum has been named a NFLPA Community MVP since the NFLPA launched the program in 2014, the most for any player since the award's inception.

In recognition of the work they do in communities across the country, each week during the regular season, the NFLPA #CommunityMVP program honors one player who has made a positive impact in his hometown or team city.



SUPER BOWL RETURNS TO AZ

Valley Will Host 4th Super Bowl in February

The final game of the 2022 NFL season will take place in Ari-zona when State Farm Stadium plays host to Super Bowl LVII on Sunday, February 12, 2023

It will be the fourth Super Bowl played in the state of Arizona and the third time the nation's most popular sporting event will be played at State Farm Stadium. The Cardinals home venue last staged the mega event when it hosted Super Bowl XLIX following the 2014 season.



Arizona joins South Florida, New Orleans, Los Angeles and Tampa Bay as the only sites selected to host the Super Bowl at least four times.

Past Super B	owls in A
Super Bowl	Site
(LÍX (49)	State Fa
(LII (42)	State Fa
(XX (30)	Sun Dev

rizona Date Feb. 1, 2015 Feb. 3, 2008 rm Stadium rm Stadium il Stadium Jan. 28, 1996

Result Patriots 28. Seahawks 24 Giants 17, Patriots 14 Cowboys 27, Steelers 17

ECONOMIC IMPACT: The last time the game was staged in Arizona, it produced a record economic impact for the state. A 2015 study by the Seidman Research Institute, W.P. Carey School of Business at Arizona State University determined that Super Bowl XLIX, the 2015 Pro Bowl and related events produced a gross economic impact of \$719.4 million for the region. That was the largest economic impact of any special event ever held in Arizona. In addition to the games played in Glendale, more than 1 million people visited Verizon Super Bowl Central in downtown Phoenix and more than 500,000 people enjoyed events in downtown Scottsdale.

In a span of just over 26 months in 2015-17, State Farm Stadium hosted a Pro Bowl, Super Bowl, College Football National Championship Game and the NCAA Men's Final Four. It was an unprecedented stretch for a stadium that generated \$1.3 billion in economic impact for the state during that 26-month span.

"MR. B" ENTERS RING OF HONOR

In a halftime ceremony during the season-opener vs. the Chiefs, the Cardinals inducted former owner **Bill Bidwill** into the team's Ring of Honor.

Bidwill, who passed away in October of 2019 at the age of 88, had a life-long association with the Cardinals which spanned eight decades. After his father, Hall of Fame owner Charles W. Bidwill, Sr. purchased the team, Bill worked as a ball boy when he was a child. Upon graduating from Georgetown University and serving proudly in the United States Navy, Bidwill took on a full-time role with the Cardinals in 1960.

While well-known for his understated nature and a preference for staying out of

the spotlight, "Mr. B" was recognized of-ten for his contributions and accomplishments as Cardinals owner. In 2017, he was enshrined in the Arizona Sports Hall of Fame which honors those who have made significant contributions to the state's athletics community. In 2010, Bidwill was inducted into the Sports Faith Hall of Fame in Lake Forest, IL. At its December 2010 commencement exercises, Northern Arizona University awarded Bidwill an honorary doctor of humane letters degree for "his contributions to the university, his community and his profession.

During his time as owner, Bidwill was also at the forefront of diversity in em-ployment practices, which was evidenced by the hiring of the NFL's first African American female executive (Adele Harris), first African American contract negotiator (Bob Wallace) and first African American head coach/GM tandem (Dennis Green and Rod Graves). In 2015, the team established the Bill Bidwill Coaching Fellowship to increase diversity and provide opportunities to gain NFL coaching experience. At the 2010 annual NFL Combine in Indianapolis, Bidwill was honored with the Paul "Tank" Younger Award from the Fritz Pollard Alliance, whose purpose is to promote diversity and equality of job opportunity in the NFL.

Bidwill became the 19th individual inducted into the Cardinals Ring of Honor. Bidwill became the 19st Individual inducted into the Cardinals King of Fronto. Created in 2006 to coincide with the opening of State Farm Stadium, the Ring of Honor also includes **Charles W. Bidwill, Sr.** (Owner), Jimmy Conzelman (Coach), **T Dan Dierdorf**, HB John "Paddy" Driscoll, HB/DB Marshall Gold-berg, WR Roy Green, QB Jim Hart, CB Dick "Night Train" Lane, HB Ollie Matson, HB Ernie Nevers, QB Carson Palmer, S Pat Tillman, HB Charley Trippi, QB Kurt Warner, CB Roger Wehrli, CB Aeneas Williams, S Adrian Wilson and S Larry Wilson.



ELEVATING A FRANCHISE

The 2022 season is the 16th with owner **Michael Bidwill** steering the organization. His leadership during that time has been instrumental in transforming the franchise both on and off the field.

Highlights of Bidwill's tenure: • Michael continues a tradition of Bidwill ownership of the Cardinals that dates back to his grandfather, Hall of Famer Charles Bidwill, who purchased the team in 1933.

• Of the franchise's seven all-time postseason wins, five have come during Michael's tenure leading the organization. Arizona has played in 10 postseason contests over the last 15 seasons, after having appeared in just seven total playoff games prior.

• Arizona has appeared in the NFC Championship Game twice since 2008 including a victory in the 2008 conference title game that led to the franchise's first-ever Super Bowl appearance (Super Bowl XLIII).

 With an 11-6 record in 2021, the Cardinals reached 11+ wins in a season for the sixth time in franchise history. Three of those six 11-win campaigns came with Michael leading the team: 13 in 2015, 11 in 2014, 11 in 2021.

• Among Bidwill's most substantial accomplishments with the Cardinals is the creation of State Farm Stadium. The world-class venue has proved a critical turning point for the franchise, an economic engine for the state of Arizona, and a crucial resource in the battle against the COVID-19 pandemic.

• At the conclusion of the 2022 season, State Farm Stadium will host Super Bowl LVII – the third Super Bowl held at the venue since it opened in 2006. State Farm Stadium also hosted Super Bowls XLII (following 2007 season) and XLIX (following 2014 season).

• In addition to his role in helping Arizona land three Super Bowls, Michael was also instrumental in getting the 2015 Pro Bowl moved to State Farm Stadium; played a week before Super Bowl XLIX, the two events combined to deliver a record economic impact of \$720 million to the region.

• Since State Farm Stadium opened in 2006, the Cardinals have sold out 161 games at the venue (which is every non-pandemic game played there).

• The Cardinals are making their first-ever appearance on Hard Knocks, television's most acclaimed sports reality franchise. Arizona is the second team to be featured on *Hard Knocks In Season*, which is documenting the second half of the Cardinals 2022 campaign in real time.

• In January of 2016, the National Football Foundation (NFF) and College Hall of Fame inducted Bidwill and Governor Doug Ducey into the NFF Leadership Hall of Fame.

Cardinals Under Michael Bidwill (2007-Present)

Overall Record (RS + Post)130-132-2Overall Win Pct496Postseason Record5-5Regular Season Home Record69-56-2Postseason Home Record4-0Overall Home Record (RS + Post)73-56-2Seasons with .500 Record or Better10Seasons with 10+ Wins5Postseason Berths5Best Regular Season Record13-3Division Titles3Conference Championship Games2Super Bowl Appearances1
--


AN INFLUENTIAL OWNER

Within the National Football League, Bidwill's considerable influence is illustrated by his appointment to a number of notable league committees, including his inclusion on the prestigious Management Council Executive Committee.

In 2021, the league announced that Bidwill would replace Bengals owner Mike Brown on the Management Council Executive Committee that deals with the NFLPA on labor

issues. The full list of league committees that Bidwill serves or has served on while running the Cardinals:

- Management Council Executive Committee
- Compensation Committee
- Legislative Committee
- Stadium Security & Fan Behavior (Chairman)
- Business Ventures Committee
- Conduct Committee (Chairman)
- NFL Foundation
- Diversity, Equity & Inclusion Committee
- Social Justice Working Group Health & Safety Advisory Committee



REMEMBERING VIOLET BIDWILL

The 2022 season marks the 75th anniversary of the Cardinals historic 1947 season. It was a year in which Violet Bidwill made league history and one that ultimately ended in the team winning an NFL Championship over the Philadelphia Eagles.

The Cardinals suffered a big loss when team owner **Charles W. Bidwill** - having just recently assembled his "Dream Backfield" with the unprecedented signing of All-American running back Charley Trippi - passed away in April. He had run the franchise since purchasing it in 1933 and was credited with pulling the team - and on a larger scale the NFL - through the Great Depression.

THE NFL'S FIRST FEMALE OWNER

With the passing of Charles, his wife, Violet Bidwill - while raising the couple's two teen-age sons Stormy (18) and William (16) - took



over as team owner. It was a historic moment, as she became the first female owner in NFL history and one of the first females to serve as a primary owner in professional sports.

"She was a wonderful person and was in a tough situation with losing her hus-band at a young age," Violet's grandson, current Cardinals owner **Michael Bid-will**, said. "She decided she would take over the family businesses."

"Things worked out well," then-team president Ray Benningsen said of the front office under Violet. "I ran the business end of it, (head coach) Jimmy (Conzelman) ran the team on the field and we both appreciated Vi's (Violet) counsel. I'll tell you one thing. She knew her football and she was a shrewd businesswoman.

"She didn't suffer fools, and she was right there in the meetings with the rest of the owners and held her own," said Michael Bidwill.

Violet Bidwill's first year of ownership saw the franchise win the NFL Champion-ship after defeating the Philadelphia Eagles 28-21 in the Championship Game.

KEIM HAS BUILT SOME OF THE BEST

After 14 seasons working within the Cardinals personnel department, Steve Keim was elevated to GM on January 8, 2013.

AMONG THE NFL'S BEST IN 2021

In 2021, the Cardinals posted an 11-6 record and secured their first playoff berth since 2015.

In addition to winning 11 games during the regular season, the Cardinals also ranked in the top 10 in both offensive points scored and defensive points allowed per game.

KEIM TRADES FOR THE NFL'S BEST

Among the trades negotiated by Keim during his tenure as GM:

- --QB Carson Palmer from Oakland in 2013
- --LB Chandler Jones from New England in 2016
- --WR DeAndre Hopkins from Houston in 2020
- --OL Rodney Hudson from Las Vegas in 2021
- --TE Zach Ertz from Philadelphia in 2021
- --WR Marguise Brown from Baltimore in 2022
- CARDINALS HIGHLIGHTS IN KEIM'S TENURE

• The 2021 season marked the fourth time in his tenure the Cardinals have won 10+ games. That includes the 2015 season when Arizona won a franchise record 13 games and earned its first-ever postseason bye.

During Keim's tenure, Arizona has established franchise records for wins in a season (13 in 2015), points in a season (489 in 2015), led the NFL in total offense for the first time in team history (#1 in 2015) and led the NFL in sacks for the second time ever (48.0 in 2016).

• Arizona has featured a top-10 defense four times and a top-10 offense four times dating back to Keim's first season as GM. The Cardinals had a top-10 defense in three consecutive seasons (2015-17) for the first time since the 1970 merger. In 2021, Arizona ranked 10th in the NFL in offensive points scored (435) and eighth in defensive points allowed (349).

• Selected QB Kyler Murray with the #1 overall pick in the 2019 NFL Draft. Murray was named the 2019 NFL Offensive Rookie of the Year and followed up with Pro Bowl selections in each of the last two years (2020-21), becoming the first QB in team history to earn multiple Pro Bowls in his first three seasons.

 The 2021 free agency period was one of Keim's busiest as GM. The players the Cardinals acquired have a combined 20 Pro Bowl selections and 11 All-Pro nods. Arizona brought in five different Pro Bowlers in the offseason: DL J.J. Watt, WR A.J. Green, OL Rodney Hudson, K Matt Prater and RB James Conner. Conner was selected to the Pro Bowl in 2021.

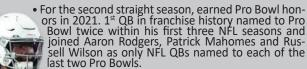
• Named Sporting News 2014 NFL Executive of the Year and earned backto-back NFL Executive of the Year honors from Pro Football Talk (2013-14).





KYLER MURRAY - AT A GLANCE

•Selected #1 overall by the Cardinals in the 2019 NFL Draft. Signed the largest contract in franchise history when he agreed to an extension in July of 2022 that will keep him under contract through the end of the 2028 season.



2019 AP NFL Offensive Rookie of the Year.

• In his career (57 games), has completed 1,316-of-1,971 pass attempts (66.8%) for 13,848 yards and 84 TDs while rushing for 2,204 yards and 23 TDs on 381 carries (5.8 avg.).

NFL HISTORY

Only player in NFL history with 70+ passing TDs and 20+ rushing TDs in his first three seasons.

•One of just four players in NFL history (Josh Allen, Russell Wilson and Cam Newton) with 13,000+ passing yards and 2,000+ rushing yards in his first four seasons.

•One of five QBs in NFL history (Josh Allen, Lamar Jackson, Russell Wilson and Cam Newton) with 400+ rushing yards in each of his first four seasons.

• First player in NFL history with 3,500+ passing yards and 400+ rushing in each of his first three seasons.

 One of just 13 players in NFL history with 100 total TDs in their first 54 career games.

• His 66.86 completion percentage was the best in NFL history in a player's first three seasons (min. 1,000 attempts).

• Fourth-youngest player in NFL history (24 years, 120 days) to reach 10,000 career passing yards.

• Only Cam Newton (12) had more games with 2+ passing TDs and 1+ rushing TDs in his first four seasons than Murray (11).

• Joins Peyton Manning (2) and Aaron Rodgers (2) as the only players in NFL history with multiple games of 400+ passing yards, 3+ passing TDs and 1+ rushing TD.

• Only player in NFL history with 7,500+ passing yards, 45+ TD passes and 15+ TD runs in his first two NFL seasons.

• In 2020, set an NFL record for the most games (9) with a passing and rushing TD in a single season. Has 16 such performances in 57 career games, surpassing Jim Hart for the team record (11 in 199 games).

• Only player in NFL history with both a passing and rushing TD in five consecutive games (Games 5-9) in 2020.

 \bullet In Week 7 of the 2020 season vs. Seattle, became the first player in NFL history to throw for 350+ yards and 3+ TDs while also rushing for 50+ yards and a TD in a single game.

Just the 6th different QB in NFL history with 3,500+ passing yards and 500+ rushing yards in a season (2019) - and just the second rookie (Cam Newton, 2011).

• Between Weeks 4-10 of the 2019 season, set an NFL rookie record with 211 consecutive pass attempts without an INT.

CARDINALS HISTORY

• Only player in franchise history to have 3,500+ passing yards in three consecutive seasons.

• Only player in franchise history with 13,000+ passing yards and 2,000+ rushing yards in their career.

• Already owns the franchise record for rushing TDs by a QB (23) and career games with both a passing and rushing TD (16).

• Tied Kurt Warner (5 in 2009) for the most games with a passer rating of 120.0+ in a single season in 2021.

• Established a single-season franchise record with a 67.2 completion percentage (375-of-558) in 2020 which he topped in 2021 with a 69.2 completion percentage (333-of-481).

 Set a single-season franchise record for rushing TDs (11) and rushing yards (819) by a QB in 2020.

• Has been named NFC "Offensive Player of the Week" five times, tying Kurt Warner for the most in franchise history. In 2020 became the first player in team history to earn the honor three times in a single season.

MURRAY SURPASSES 13,000 & 2,000

After rushing for 100 yards on 10 carries in Week 6 at Seattle, QB Kyler Murray surpassed 2,000 career rushing yards. In the Super Bowl era, only five OBs reached 2,000 career rushing yards in fewer games than Murray (52).

Super Bowl Era

Fewest Games to 2,000 Rushing Yards (QB) Rnk Player (Years) Gms

1	Lamar Jackson (2018-21)
2	Michael Vick (2001-04)
3	Bobby Douglass (1969-72)
4	Cam Newton (2011-14)
5	Russell Wilson (2012-15)
6	Kyler Murray (2019-22)



Murray has 13,848 passing yards and 2,204 rushing yards in his career. He is one of just four players in NFL history with 13,000+ passing yards and 2,000+ rushing yards in their first four seasons.

NFL History - 13,000+ Passing Yards & 2,000+ Rushing Yards (1 st 4 Seasons)					
Player (Years)	Team	Passing	Rushing	Gms	
Kyler Murray (2019-22)	Arizona	13,848	2,204	57	
Josh Allen (2018-21)	Buffalo	14,114	2,325	61	
Russell Wilson (2012-15)	Seattle	13,974	2,430	64	
Cam Newton (2011-14)	Carolina	14,426	2,571	62	

39

46

48 51

52

AMONG THE FASTEST TO 100 TDS

43

45

46

47

49

50

51

51

53

53 54

54

54

<u>QB Kyler Murray threw three TD passes against</u> the Vikings in Week 8, giving him 102 total TDs (passing and rushing) in 54 career games. He became just the 13th player in NFL history with 100 total TDs in their first 54 career games.

NFL History

Fewest Games to 100 TDs (Passing & Rushing) Player (Years) Patrick Mahomes (2017-20) <u>Gms</u> 39 Rnk

- 23 Dan Marino (1983-85) Deshaun Watson (2017-20) Kurt Warner (1998-02) 45 Josh Allen (2018-21) 67
 - Andrew Luck (2012-15)
- Daunte Culpepper (1999-03) Johnny Unitas (1956-60) Matthew Stafford (2009-13) 8t 8t
- 10t
- Peyton Manning (1998-01) Cam Newton (2011-14) Kyler Murray (2019-22) 10t
- 12t 12t
- Aaron Rodgers (2005-10) Lamar Jackson (2018-21) 12t



TDS AT A RECORD RATE

Murray has 84 career TD passes. That is 19 more than any other player in franchise history in their first four NFL seasons.

65

61 54

40 40

Franchise Record – TD Passes in 1st 4 NFL Seasons <u>TDs</u> 84

- nise Record TD Passes in 1 Player (Years) Kyler Murray (2019-22) Charley Johnson (1961-64) Neil Lomax (1981-84) Jake Plummer (1997-00) Paul Christman (1945-48) Jim Hart (1966-69) Rnk
- - 3 4
 - 5t 5t

Murray's 23 rushing TDs are tied for the fifth-most in franchise history in a player's first four NFL seasons - regardless of position.

Franchise Record – Rushing TDs in 1st 4 Seasons hise Record – Rusning TDs in 1 <u>Player (Years)</u> RB David Johnson (2015-18) RB Ottis Anderson (1979-82) HB Pat Harder (1946-49) RB Beanie Wells (2009-12) OB Kyler Murray (2019-21) RB Tim Hightower (2008-10) HB Elmer Angsman (1946-49) <u>Gms</u> 49 <u>Rnk</u> TD 31 29 24 24 23 23 23

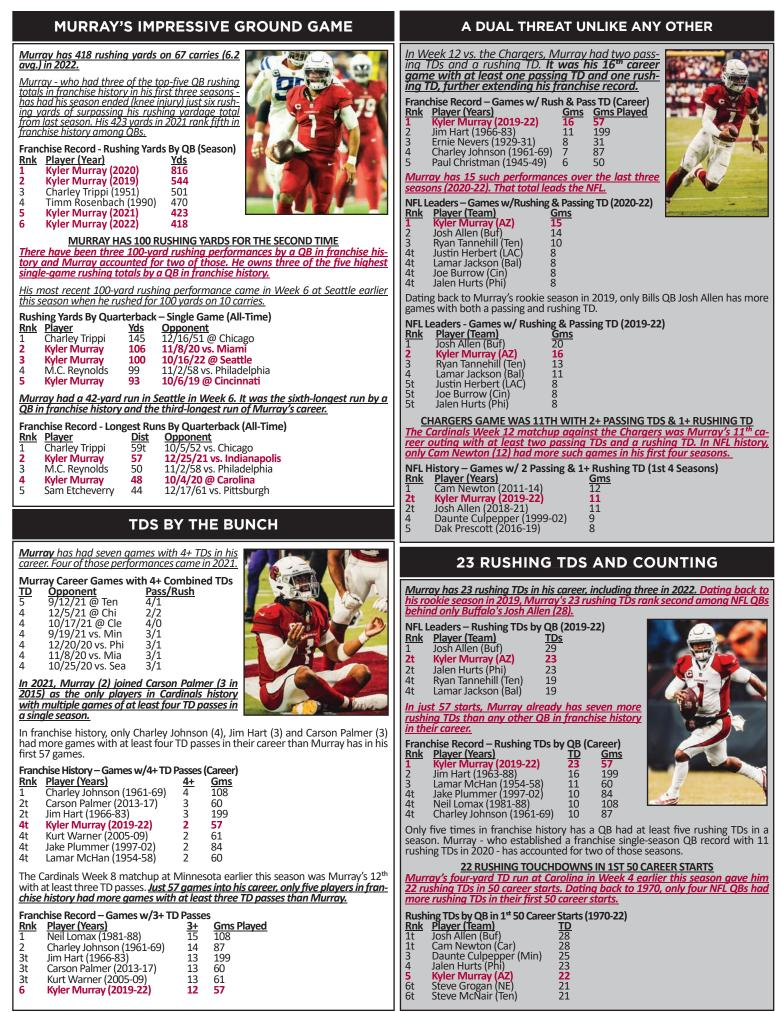
- 2 3t
- 3t
- 5t 5t 5t

Only two QBs in NFL history had more rushing TDs in their first four seasons.

47

NEL History - Rushing TDs by OB in 1st 4 Sea sons

NFLF	NFL History - Rushing TDs by QB in 1st 4 Seas				
Rnk	Player (Years)	TDs			
1	Cam Newton (2011-14)	33			
2	Josh Allen (2018-21)	31			
3t	Kyler Murray (2019-22)	23			
3t	Jalen Hurts (2020-22)	23			
5	Daunte Culpepper (1999-02)	22			
6t	Lamar Jackson (2018-21)	21			
6t	Dak Prescott (2016-19)	21			



DEANDRE HOPKINS - AT A GLANCE

 Five-time Pro Bowl (2015; 2017-20) and four-time All-Pro selection. Named 1st-team All-Pro in three straight seasons (2017-19) and 2nd-team All-Pro in 2020 in his first season with Arizona.

• Has surpassed 100 receptions four times in his career, has six seasons of 1,000+ receiving yards, three seasons with 10+ TDs and has posted 100+ receiving yards in a game 39 times in the regular season.

• In 2019, had 104 receptions for 1,165 yards and seven TDs while being named to the Pro Bowl for the third consecutive year and being named 1st-team All-Pro for the third straight season.

NFL LEADER

 Since entering the NFL in 2013, ranks first in receptions (845), second in receiving yards (11,234) and fourth in TD receptions (71).

Dating back to 2017, his 6,747 receiving

yards rank fifth in the NFL, his 356 receiving 1st downs rank third, his 786 total targets rank fourth, his 528 receptions rank fifth and his 48 TD recep-tions rank sixth in the NFL.

 Has at least one reception in all 143 career games played during the regular season. That represents the longest active streak in the NFL and is the 4th-longest in the Super Bowl era to begin a career.

 Has finished a season ranked in the NFL's top-3 in receptions four times and receiving yards three times.

 Was the only NFL player to have 100+ receptions every season between 2018-20

 Is the only active NFL player with at least 100 receptions, 1,500 receiving yards and 11 TD receptions in multiple seasons (2015; 2018).

NFL HISTORY

 Has 845 career receptions. In Week 8 at Minnesota earlier this season, Hopkins - at 30 years, 146 days old - became the third-youngest player in NFL history to reach 800 career receptions.

 Against the 49ers in Week 11 of 2022, surpassed 11,000 receiving yards for his career. At 30 years, 168 days old, he became the fourth-youngest player in NFL history to reach the milestone.

• In the 2020 finale against the Rams, surpassed 10,000 career receiving yards. At 28 years, 211 days old, he became the youngest player in NFL history to reach 10,000 career receiving yards.

• One of four players in history with 750+ receptions, 10,500+ receiving yards and 65+ TDs in his first nine seasons.

FRANCHISE HISTORY

 Established a single-season franchise record with a career-high-tying 115 receptions during his first season with the Cardinals in 2020.

• Has hauled in three game-winning TD receptions in two seasons with Arizona (2020-21), including a 43-yard "Hail Murray" game-winner vs. Buffalo in Week 10 of 2020 that won the 2021 ESPY for "Best Play."

WHERE HE RANKS SINCE 2013

A look at where Hopkins ranks since entering the league in 2013.

69

		0.	
RnkPlay1DeA2Travi3Anto4Julio	ers – Receptions (2 er (Current Team) ndre Hopkins (AZ) is Kelce (KC) nio Brown (FA) Jones (TB) nan Allen (LAC)	Rec	
NEL Lood	ers – Receiving Yar er (Current Team) Jones (TB) ndre Hopkins (AZ) nnio Brown (FA) E Evans (TB) s Kelce (KC)	rds (2013-) <u>Yds</u> 11,457 11,234 10,229 10,106 10,045	ALL A
NEL Lood	ers – Receiving Tou er (Current Team) ante Adams (LV) e Evans (TB) onio Brown (FA) ndre Hopkins (AZ)	uchdowns (2013-) TD 85 78 76 71	

5

Travis Kelce (KC)



143 AND COUNTING FOR HOPKINS

WR DeAndre Hopkins caught seven passes against the Patriots last week, giving him <u>at</u> least one reception in all 143 games played in his career. That is the longest active streak in the NFL.

NFL Leaders

Consecutive Games w/ Reception (Active) Gms Rnk Player (Team)

	i layer (learn)	01110
1	DeAndre Hopkins (AZ)	143
2	Travis Kelce (KC)	139
3	Jarvis Landry (NO)	131
4t	Zach Ertz (AZ)	116

-ru	Lach	LI (2				
4t	Stefo	n Dig	ggs (B	uf)		
	-					

In the Super Bowl era, only three players had a longer streak than Hopkins to open their career.

Consecutive Games w/ Reception to Start Career (Super Bowl Era)

116

CONS	consecutive durines w/ neception to start cureer (super bown Eru)						
<u>Rnk</u>	Player	<u>Team(s)</u>	Gms	<u>Start</u>	End		
1	WR Marvin Harrison	Ind	190	9/1/96	12/28/08		
2	WR Keyshawn Johnson	NYJ, TB, Dal, Car	167	9/1/96	12/31/06		
3	RB Marshall Faulk	Ind, StL	158	9/4/94	12/19/04		
4	WR DeAndre Hopkins	Hou, AZ	143	9/9/13	Active		
5	TE Jeremy Shockey	NYG, NO, Car	136	9/5/02	1/1/12		

HOPKINS - INSIDE THE NUMBERS

CAREER RECEPTION/RECEIVING YARDAGE SPLITS Rec By Opponent (32) Rec Yds By Opponent (32) Rec Yds By Opponent (32) <u>Ópponent</u> Tennessee

	y Opponent (52)	Rec tas
Rec	<u>Opponent</u>	Yds
89	Tennessee	1,396
82	Jacksonville	1,053
89 82 77	Indianapolis	1,053 951
50	San Francisco	549
41	LA Rams	537
	New England	464
22	Kansas City	441
20	Seattle	419
25		419
20	Baltimore	394
41 32 29 25 24 23 23 22 21	Philadelphia	388
23	Denver	342
23	New Orleans	338
22	Buffalo	303
21	Minnesota	290
21 21 20 20	NY Giants	290 287
21	NY Jets	269 259
20	Cincinnati	259
20	LA Chargers	250
20	Las Vegas	2/15
17	Carolina	245
17	Dallas	245 245 213 212
17	Washington	213
16	Atlanta	196
16		
10	Cleveland	181
15	Miami	173
14	Detroit	162
13	Tampa Bay	145
10	Arizona	135
10 7	Pittsburgh	124
7	Houston	124
7	Chicago	86
5	Green Bay	53

NY Jets Kansas City Philadelphia Buffalo NY Giants Baltimore LA Chargers Dallas Denver Minnesota New Orleans Atlanta

Indianapolis

Jacksonville

San Francisco

New England

LA Rams Seattle



Cleveland Washington Cincinnati Las Vegas Detroit Pittsburgh Miami Arizona Carolina Green Bay Tampa Bay Chicago

CAREER TOUCHDOWN SPLITS By

Houston

<u>TĎ</u> 25

1 1

9

By Op TDs 9766543333322 2 2221111111111111111111111111111111	Deponent (25) <u>Opponent</u> Tennessee Kansas City Indianapolis Jacksonville NY Jets Buffalo Cleveland Minnesota San Francisco Seattle Washington Chicago Denver Miami New Orleans Philadelphia Arizona Cincinnati Green Bay Houston LA Chargers LA Rams Las Vegas Pittsburgh Tampa Bay	<u>C</u>
1 1 1	Kansas City Indianapolis Jacksonville NY Jets Buffalo Cleveland Minnesota San Francisco Seattle Washington Chicago Denver Miami New Orleans Philadelphia Arizona Cincinnati Green Bay Houston LA Chargers LA Rams Las Vegas Pittsburgh	

ĸ	IOUCHDOWN SPLI
Qu	arterback (11)
5	Quarterback
-	Deshaun Watson
	Kyler Murray
	T.J. Yates
	Ryan Fitzpatrick
	Brian Hoyer
	Brock Osweiler
	Ryan Mallett
	Tom Savage
	Case Keenum
	Matt Schaub
	Brandon Weeden
Di	stance
s	Distance
_	Distance 4-9 yards
	30 or more vards
	30 or more yards 20-29 yards
	10-19 yards
	3 or fewer yards



A LOT ACCOMPLISHED AT SUCH A YOUNG AGE	HOPKINS WITH 39 CAREER 100-YARD GAMES
11,000 RECEIVING YARDS After hauling in nine passes for 91 yards against the 49ers in Week 11, Hopkins surpassed 11,000 receiving yards for his career. At 30 years, 168 days old, he became the fourth-youngest player in NFL history to reach the milestone. NFL History Youngest Players to 11,000 Receiving Yards Rnk Player 1 Calvin Johnson 30 years, 33 days 2 Larry Fitzgerald 30 years, 159 days 3 Antonio Brown 30 years, 168 days 5 Randy Moss 30 years, 222 days	Hopkins had a season-high 159 receiving yards against the Vikings in Week 8. It was Hopkins' 39th career 100-yard outing.That is the third-highest total in the NFL among active players.Active NFL Leaders Games w/ 100+ Receiving Yards Rnk Player (Team) 1 Julio Jones (TB) 2 DeSean Jackson (Bal) 40 3 DeAndre Hopkins (AZ) 39 4 Davante Adams (LV) 38 5 A.J. Green (AZ)Greesing Yards S
Hopkins joins Julio Jones and DeSean Jackson as the only active players with 11,000+ receiving yards in their career.	THREE GAME-WINNERS SO FAR IN ARIZONA
Active NFL Leaders – Receiving Yards (Career) Rnk Player (Team) Yards 1 Julio Jones (TB) 13,614 2 DeSean Jackson (Bal) 11,244 3 DeAndre Hopkins (AZ) 11,234 4 A.J. Green (AZ) 10,406 5 Mike Evans (TB) 10,106 BOD CAREER RECEPTIONS Hopkins' first catch vs. the Vikings in Week 8 was the 800 th of his career. Only two players in NFL history reached 800 receptions at a younger age than Hopkins (30 years, 146 days). NFL History Youngest Players to 800 Career Receptions Rnk Player Age 1 Larry Fitzgerald 30 years, 57 days 2 Antonio Brown 30 years, 138 days 3 DeAndre Hopkins 30 years, 238 days 4 Jason Witten 30 years, 238 days	Hopkins has six career game-winning TD receptions in the 4 th quarter/OT, including three with Arizona. He has as many game-winners in his last 25 games played with the Cardinals (3) as he had in 110 games with the Texans. His "Hail Murray" grab against the Bills in 2020 - which won the 2021 ESPY for "Best Play" - was the only one to come with under a minute remaining on the clock. Career Game-Winning TD Catches (4th Qtr/OT) <u>Opponent</u> Otr Dist Time Remaining 10/10/21 vs. SF 4 9 5:13 12/20/20 vs. Phi 4 20 7:24 11/15/20 vs. Buf 4 43 0:02 11/21/19 vs. Ind 4 4 12:34 11/15/15 @ Cin 4 22 14:20 9/15/13 vs. Ten OT 3 10:32
5 Andre Johnson 31 years, 165 days <u>The game against the Vikings was the 138th of Hopkins' career. Only four</u> players in NFL history reached 800 career receptions in fewer games.	AN EXPLOSIVE TALENT
NFL History – Fewest Games to 800 Career Receptions Rnk Player Games 1 Antonio Brown 126 2 Julio Jones 127 3 Marvin Harrison 131 4 Andre Johnson 137 5 DeAndre Hopkins 138 NFL RECORD FOR RECEPTIONS BEFORE TURNING 30 In the Week 5 win vs. San Francisco last season, Hopkins reached 770 receptions in his career, the most in NFL history prior to a player's 30 th birthday. The previous NFL mark was held by former Cardinals WR Larry Fitzgerald (764). Hopkins - who turned 30 on June 6, 2022 - continued to add to his record. He finished the 2021 season with 789 career receptions. NFL History – Receptions Prior to Turning 30 Rnk Player (Years) Rec 1 DeAndre Hopkins (2012-21) 789 2 Larry Fitzgerald (2004-12) 764 3 Antonio Brown (2010-17) 733 4 Keenan Allen (2013-21) 730 5 Brandon Marshall (2006-13) 712 YOUNGEST EVER TO 10,000 RECEIVING YARDS In the Cardinals 2020 regular season finale against the Rams, Hopkins surpassed 10,000 receiving yards for his career. At 28 years, 211 days	Hopkins has 10 career games with 150+ receiving yards, 15 games with 10+ receptions and 12 games with multiple TD catches.Hopkins Career Games w/10+ Receptions OpponentRec Yds9/13/20 @ San Francisco1415110/30/22 @ Minnesota1215912/30/18 vs. Jacksonville1214710/27/19 vs. Oakland1110912/10/17 vs. San Francisco1114910/8/15 vs. Indianapolis1116911/13/22 @ L.A. Rams109810/20/22 vs. New Orleans1010310/25/20 vs. Seattle1010310/25/20 vs. Seattle1010711/4/18 @ Denver101059/30/18 @ Indianapolis1016910/1/17 vs. Tennessee1010710/18/15 @ Jacksonville10148Hopkins Career Games w/150+ Receiving Yards011/30/14 vs. Tennessee238926.410/29/17 @ Seattle22420/20 vs. Philadelphia169918.810/8/15 vs. Indianapolis16910/31/20 @ San Francisco1511410.810/4/15 @ Atlanta157917.3/20 @ San Francisco1511410.810/7/18 vs. Dallas151916.8
Hopkins became just the seventh player in NFL history with 10,000+ receiv- ing yards in his first eight seasons.	INJURIES STALL A HIGH-SCORING SEASON
Players w/ 10,000+ Receiving Yards in 1st 8 Seasons Rnk Player (Years) Yds 1 Julio Jones (2011-18) 10,731 2 Torry Holt (1999-06) 10,675 3 Calvin Johnson (2007-14) 10,405 4 Jerry Rice (1985-92)+ 10,273 5 Randy Moss (1998-05)+ 10,147 6 Marvin Harrison (1996-03)+ 10,072 7 DeAndre Hopkins (2013-20) 10,009 +Hall of Fame Inductee 10,009	Injuries were the only thing stopping Hopkins from scoring in 2021. <u>He recorded eight TD re- ceptions in just 10 games played, marking the</u> fourth-best single-season total of his career. Hopkins Career Highs – TD Receptions <u>Rnk Year TDs Team Gms</u> 1 2017 13 Houston 15 2t 2018 11 Houston 16 2t 2015 11 Houston 16 4 2021 8 Arizona 10 5 2019 7 Houston 15

A.J. GREEN - AT A GLANCE

 Seven-time Pro Bowl selection (2011-17) and two-time 2nd-team All-Pro honoree (2012-13). First WR in NFL history to be named to the Pro Bowl in each of his first seven seasons.

Has appeared in 154 games (141 starts) with 722 receptions for 10,406 yards and 69 TDs during the regular season. One of three active NFL players – DeAndre Hopkins and Julio Jones – with 700+ receptions and 10,000+ receiving yards.

 Has 35 career games with 100+ receiving yards and six 1,000-yard receiving seasons.

• Since entering the league in 2011, ranks 4th in the NFL in receiving yards, 8th in receptions, t-7th in TD receptions, 5th in 100-yard receiving games and 7th in receiving yards per game.

• Joins teammate DeAndre Hopkins (6), Brandin Cooks (6), Travis Kelce (7), Julio Jones (7), Antonio Brown (7) and Mike Evans (8) as the only players in the NFL with at least six seasons of 1,000+ receiving yards dating back to 2011.

 In 2021, playing in his 11th NFL season at the age of 33 years old, Green's 15.7-yard receiving average was the second-highest of his career (16.3 as a rookie in 2011 at 23 years old).

• Had 10 games of 150+ receiving yards in his first 10 seasons in the league. Only nine other players in NFL history, including six Hall of Famers, had at least 10 games of 150+ receiving yards in their first 10 career seasons.

• Has five career games of 180+ receiving yards. Only Antonio Brown (8) has more such performances over the past 11 seasons (2011-21).

 Has ranked in the top-10 in the NFL in receptions twice (2012-13), receiving yards three times (2012-13, 2015), receiving TDs four times (2012-13, 2015, 2017) and receiving yards per game four times (2012-13, 2015-16).

• Of Green's 69 career TD receptions, 18 covered at least 40 yards and 13 went for 50+ yards. His 13 TD catches of 50+ yards trail only DeSean Jackson (21) and Tyreek Hill (15) dating back to 2011.

WHERE GREEN RANKS SINCE 2011

Since entering the league as a first-round selection (4th overall) in the 2011 NFL Draft, Green ranks 4th in the NFL in receiving yards, 7^{th} in TD catches, 8^{th} in receptions

and 5 th in 100-yard receiving ga	mes.
NFL Leaders – Receiving Yards (Rnk Player (Current Team) 1 Julio Jones (TB) 2 Antonio Brown (FA) 3 DeAndre Hopkins (AZ) 4 A.J. Green (AZ) 5 Mike Evans (TB)	(2011-) Yds 13,614 12,124 11,234 10,406 10,106
NFL Leaders – Receptions (201: Rnk Player (Current Team) 1 Antonio Brown (FA) 2 Julio Jones (TB) 3 DeAndre Hopkins (AZ) 4 Larry Fitzgerald 5 Travis Kelce (KC) 6 Keenan Allen (LAC) 7 Davante Adams (LV) 8 A.J. Green (AZ)	1-) Rec 912 901 845 819 785 764 751 722
NFL Leaders – TD Receptions (2Rnk Player (Current Team)1Davante Adams (LV)2Antonio Brown (FA)3Rob Gronkowski4Jimmy Graham (FA)5Mike Evans (TB)6DeAndre Hopkins (AZ)7tA.J. Green (AZ)7tTravis Kelce (KC)	2011-) TDs 85 83 82 80 78 71 69 69
NFL Leaders – 100-Yard Receivi Rnk Player (Current Team) 1 Julio Jones (TB) 2 Antonio Brown (FA) 3 DeAndre Hopkins (AZ) 4 Davante Adams (LV) 5 A.J. Green (AZ)	ng Games (2011-) Gms 59 46 39 38 38 35

GREEN MUCH BETTER THAN AVERAGE IN 2021

In his first season with the Cardinals in 2021, WR A.J. Green had 54 receptions for 848 yards (15.7 avg.) and three TDs.

He easily exceeded his totals from his final season with the Bengals in 2020 when he had 47 catches for 523 yards (11.1 avg.) and two TDs.

Among players with at least 50 receptions in 2021, Green's 15.7 receiving average ranked fifth in the NFL.

 Part NFL Leaders - Receiving Avg. (Min. 50 Receptions)

 Rnk
 Player (Team)
 Avg
 Yds
 Rec

 1
 Deebo Samuel (SF)
 18.2
 77
 1,405
 Player (Team) Deebo Samuel (SF <u>Yds</u> 77 <u>Rec</u> 1,405 Ja'Marr Chase (Cin) 1 455

	ving in his 11 th NFL seas				
5	A.J. Green (AZ)	15.7	54	848	
ŀ.	Van Jefferson (LAR)	16.0	50	802	
3	Tyler Lockett (Sea)	16.1	73	1,175	


<u>high of 16.3 yards per reception in his rookie season when he was 23 years old.</u> Green had 11 receptions of 25+ yards during the regular season. Only three times in his career - in his first three NFL seasons: 14 in 2011; 12 in 2012; 12 in 2013 - did Green have more receptions of 25+ yards.

INSIDE THE NUMBERS

CAREER RECEPTION/RECEIVING YARDAGE SPLITS y Opponent (31)

	CAREER R		/ RECEIVING
Rec B Rec	y Opponent (31) Opponent	Rec Yds Yds	By Opponer Opponent
90	Pittsburgh	1,218	Pittsburgh
77	Cleveland	1,143	Cleveland
53	Baltimore	886	Baltimore
36	Miami	478	Miami
35	Denver	446	Buffalo
34	Houston	444	Houston
29	Indianapolis	414	Denver
26	LA Rams	372	Jacksonville
22	Kansas City	371	Indianapoli
23	LA Chargers	355	LA Rams
22	Tennessee	345	Washingto
22	Washington	344	Tennessee
21	Buffalo	303	Kansas City
21	Jacksonville	300	Detroit
20	Seattle	295	NY Jets
19	Green Bay	269	LA Charger
17	New England	249	Seattle
16	Dallas	240	Chicago
16	Detroit	237	New Engla
15	Chicago	230	Dallas
15	NY Jets	207	Green Bay
14	NY Giants	190	Las Vegas
14	Philadelphia	171	Minnesota
12	Minnesota	153	NY Giants
11	Las Vegas	133	Tampa Bay
11	San Francisco	129	San Francis
9 6	Tampa Bay	127	New Orlean
6	Arizona	113	Philadelphi
6 6	New Orleans Carolina	104 78	Arizona
4	Atlanta	78 62	Atlanta Carolina
4	Aliallia	02	CalOIIId

Cleveland Baltimore Miami Buffalo Houston Denver lacksonville Indianapolis A Rams Washington Tennessee Kansas Citv Detroit **NY** Jets A Chargers Seattle Chicago New England Dallas Green Bay as Vegas Minnesota NY Giants Tampa Bay San Francisco New Orleans Philadelphia Arizona



-yard re-

nis caree

CAREER TOUCHDOWN SPLITS

	<u>c</u>	ANEER	100CHDOWN JPLITS		
TDs 9 8 4 4 4 4 3 3 2	Donent (26) Deponent Saltimore Cleveland Vittsburgh Denver ndianapolis A Rams acksonville Vinnesota Suffalo Dicago	By Qu <u>TDs</u> 58 3 1 1 1 1 1 1	Jarterback (8) Quarterback Andy Dalton Kyler Murray A.J. McCarron Colt McCoy Joe Burrow Mohamed Sanu Brandon Allen Bruce Gradkowski	By Se TDs 11 11 10 8 7 6 6 4 3 2 1	Season 2013 2012 2015 2017 2017 2011 2018 2014 2016
222222222111	chicago Green Bay A Chargers Viami YY Giants ampa Bay Washington Vtlanta Dallas Detroit	By Di <u>TDs</u> 22 20 19 5 3	stance <u>Distance</u> 30 or more yards 4-9 yards 10-19 yards 20-29 yards 3 or fewer yards	3 2 1 By Da <u>TDs</u> 60 5 4	<u>Day</u> Sunday Thursday
11 K 11 N 11 N 11 S 11 T	Vention City Vew England Vew Orleans VY Jets Philadelphia Geattle Tennessee	By Qu <u>TDs</u> 22 18 18 11	u <mark>arter Quarter</mark> 1 st 4 th 2 nd 3 rd	4	Monday

ARIZONA TRADES FOR ANDERSON

HOLLYWOOD BROWN RETURNS

On October 17, the Cardinals acquired WR Robbie Anderson in a trade with the Carolina Panthers.

ANDERSON FACT SHEET:

 Is in his seventh NFL season in 2022 and has played in 108 games (85 starts) with Panthers (2020-22), Jets (2016-19) and Cardinals (2022).

• Has 374 receptions for 4,943 yards and 29 TDs since entering the league in 2016 with the Jets as an undrafted rookie free agent.

Among players who entered the NFL as undrafted free agents, became just the third to begin his career with six consecutive seasons of 40+ receptions and 500+ receiving yards. He joined Wayne Chrebet (1995-2000) and Charley Hennigan (1960-65) as the only players to accomplish the feat.

One of 10 NFL WRs - and the only one on the list who entered the league undrafted - who had at least 50 receptions and 750 receiving yards in each of <u>the last four seasons (2018-21)</u>

ADDING (ANOTHER) ONE OF NFL'S TOP DEEP THREATS With WR Marquise Brown out due to a foot injury, Arizona temporarily lost one of the NFL's top deep threats - while replacing him with another. Dating back to his rookie season in 2016, Anderson has 11 TD catches of 40+ yards. Only two players have more such TDs during that span.

NFL Leaders - TD Receptions of 40+ Yds (2016-22) <u>TDs</u> 25

Rnk Player (Team)

- Tyreek Hill (Mia)
- 2 Tyler Lockett (Sea)
- 3t **Robbie Anderson (AZ)**
- 3t DeSean Jackson (Bal)
- 3t Brandin Cooks (Hou)

CONNER IN PRO BOWL FORM IN 2021

13

11

11

11

Signed to a one-year contract as a free agent, RB James Conner had perhaps the best season of his NFL career en route to his second career Pro Bowl selection in 2021.

In his first season with the Cardinals, Con-ner totaled 1,127 scrimmage yards (752 rushing, 375 receiving) and 18 TDs (15 rushing; 3 receiving).

Conner in 2021

1,127 scrimmage yards was a team-high
752 rushing yards was a team-high

- 18 total TDs were a team & career-high • 15 rushing TDs were a team & career-high

Conner's 18 total TDs during the regular season marked the second-highest singleseason total in franchise history.

	chise Record - Touchdow	ns (Sea	ison)
Rnk	Player (Year)		Rush/Rec
1	David Johnson (2016)	20	16/4

±		20	10/ -
2	James Conner (2021)	18	15/3
3	John David Crow (1962)	17	14/3
4t	Sonny Randle (1960)	15	0/15
4t	Mal Kutner (1948)	15	1/14

His 18 TDs also ranked third in the NFL in 2021.

	. NFL Leaders – Scrimmage Player (Team)	TDs TDs
1t	RB Jonathan Taylor (Ind)	20
1t	RB Austin Ekeler (LAC)	20
3	RB James Conner (AZ)	18

- **RB** loe Mixon (Cin) 4t
- 4t WR Cooper Kupp (LAR)

Conner's 15 rushing TDs in 2021 marked the second-highest single-season total in franchise history.

16

16

Franchise Record – Rushing TDs (Season)

Rnk	Player (Year)	TD
1	David Johnson (2016)	16
2	James Conner (2021)	15
3	John David Crow (1962)	14
4	Ernie Nevers (1929)	12
5t	Kyler Murray (2020)	11
5t	MacArthur Lane (1970)	11

His 15 rushing TDs also tied for second in the NFL in 2021.

2021 NFL Leaders – Rushing TDs Rnk Player (Team) <u>TD</u> 18 Jonathan Taylor (Ind) James Conner (AZ) Damien Harris (NE) **15 2t** 2t 45 Joe Mixon (Cin) Austin Ekeler (LAC) 13 12



WR Marguise Brown was off to the best start of his career in 2022 before suffering a foot injury at Seattle in Week 6 that forced him to IR. He missed five games before returning in Week 12 vs. the Chargers.

In his first six games played this season prior to the injury, Brown led the team in receptions (43), receiving yards (485) and TD receptions (3).

Only two players in franchise history had more receptions through the first six games of a sea-son than Brown had in 2022 (43).

Franchise Record

- Receptions Thru 1st 6 Games (Season) <u>Rnk Player (Year)</u> <u>Rec</u> <u>1t</u> DeAndre Hopkins (2020) <u>47</u>
- J.T. Smith (1989) 1t
- 3t
- Marquise Brown (2022) Larry Fitzgerald (2015) Larry Centers (1996) 3t
- 3† 43

At the time of his injury, Brown's 43 receptions ranked fifth in the NFL and his 485 receiving yards ranked seventh.

47

43

43

In Week 3 vs. the Rams, Brown had a career-high 14 receptions for 140 yards. In addition to setting a career high for the fourth year pro, it also tied for the second-highest single-game total in franchise history.

Franchise Record – Receptions (Single-Game) Rec Opponent

<u>Rnk</u> Player

2t

2t

2t

5t

- Sonny Randle Marquise Brown
- DeAndre Hopkins
- 14 14 14

16

- Anguan Boldin
- 11/4/62 at NYG 9/25/22 vs. LAR 9/13/20 at SF 9/23/07 at Bal Last - Larry Fitzgerald, 9/25/17 vs. Dal

AZ ACQUIRED DEEP THREAT IN HOLLYWOOD

On the first day of the 2022 NFL Draft, the Cardinals sent their first-round pick (#23 overall) to the Baltimore Ravens in exchange for WR Marquise "Hollywood" Brown and the Ravens '22 third-round pick (#100 overall).

Baltimore's first round pick (25th overall) in the 2019 NFL Draft, <u>Brown has 248</u> receptions for 2,926 yards and 24 TDs in 54 games (49 starts) in his career. The 25year old set career highs with 91 recep-tions for 1,008 yards last season while starting all 16 games in which he played.

Has also played in three postseason games and totaled 18 receptions for 322 yards.

Since he entered the league in 2019, only four players in the NFL have more TD receptions of 20+ yards than Brown (13). Only four have more TD catches and 40+ yards than Brown (7).

5

NFL Leaders TD Catches of 20+ Yds (2019-22)					
Rnk	Plaver (Team)	<u>TDs</u> 19			
1	Tyreek Hill (Mia)	19			
2t	Davante Adams (LV)	16			
2t	A.J. Brown (Phi)	16			
3	Tyler Lockett (Séa)	14			
5t	Marquise Brown (AZ)	13			
5t	Mike Evans (TB)	13			
7t	D.K. Metcalf (Sea)	12			
7t	Darius Slayton (NYG)	12			
	THE REL	ATION	Sł		

WR Marguise Brown received his nickname "Hollywood" during his time at the University of Oklahoma. It was with the Sooners that Brown met - and became best friends with - Cardinals QB Kyler Murray.

Brown and Murray played together with the Sooners for two seasons (2017-18), including in 2018 when Brown had 75 receptions for 1,318 yards and 10 TDs. That season, Brown led the nation in receptions of 40+ yards (11), 50+ yards (7) and 60+ yards (4) and Murray won the Heisman Trophy.

They were both selected in the first round of the 2019 NFL Draft - Murray #1 overall to Arizona and Brown #25 overall to Baltimore. Even though they were not playing together, the two continued to work out together in the offseason.

"In college you go through more with your quarterback than in the NFL," Brown said of the tight bond. "Me and Kyler, we got in together, we were on the 'B' squad against the starting defense (at Oklahoma) to all the way to both of us playing."







Stefon Diggs (Buf) HIP RUNS DEEP





J.J. WATT - AT A GLANCE

• After spending his first 10 seasons with the Texans - who selected Watt in the first round (11th overall) in the 2011 NFL Draft - signed a two-year contract with the Cardinals on 3/2/21 as a free agent.

• A five-time 1st-team All-Pro and five-time Pro Bowl selection, was also named the 2017 Walter Payton NFL Man of the Year.

• Has been named NFL Defensive Player of the Year three times (2012, '14-15), tied with Rams DT Aaron Donald and Giants LB Lawrence Taylor for the most in NFL history.

• In 147 career games, has totaled 108.5 sacks, 26 forced fumbles, 17 fumble recoveries, 308 QB hits, 186 tackles for loss, 569 tackles (436 solo), two INTs. Also has 6.0 sacks, 10 tackles for loss, 6 passes defensed and an INT in eight playoff contests.

• Has scored seven career TDs (6 regular season, 1 postseason): 3 career re-ceiving TDs, 3 INT return TDs and a fumble return TD.

NFL LEADER

• His 186 tackles for loss, 308 QB hits, 51 games with multiple tackles for loss and 27 games with 2.0+ sacks lead the NFL since he entered the league in 2011.

• Has 108.5 career sacks. Among active players, only Von Miller (123.5), Cameron Jordan (112.5), Chandler Jones (112.0) and Justin Houston (111.0) have more.

• Led the NFL in sacks with 20.5 in 2012 and 17.5 in 2015 and finished second in the league with 20.5 in 2014 and 16.0 in 2018.

• Has 68 passes defensed in his career. Among active NFL defensive linemen, only Kansas City's Carlos Dunlap (73) has more.

• Played 1,016 total snaps in 2020, which led all NFL defensive linemen. Has played 1,000+ snaps in a season six times.

NFL HISTORY

• Only player in NFL history to have multiple seasons of 20.0 or more sacks (2012, '14) and joins Hall of Famer Reggie White as the only players in NFL history to post three or more seasons with at least 17.5 sacks (2012, '14-15).

• Ranks sixth in NFL history (min. 75 games played) in sacks per game (.738), trailing only brother T.J. Watt (.897), Reggie White (.853), De-Marcus Ware (.778), Von Miller (.767) and Aaron Donald (.746).

• Became just the fourth player in NFL history to record at least 100.0 career sacks in his first 120 games (Reggie White, Bruce Smith, De-Marcus Ware).

In the 17 years (2006-22) Pro Football Reference has tracked QB hits, owns the NFL's four highest single-season totals: 51 in 2014, 50 in 2015, 46 in 2013 and 43 in 2012.

• His six AFC Defensive Player of the Month awards are tied for the most by any defensive player in NFL history (Bruce Smith) while his seven AFC Defensive Player of the Week awards rank second (Aaron Donald-8) for the most among any active players in the league.

OFF THE FIELD

• Wife, Kealia, plays for the Chicago Red Stars of the NWSL and his brothers, Derek (FB) and T.J. (LB), play for the Pittsburgh Steelers.

• In response to the devastation in Houston as the result of Hurricane Harvey in 2017, organized what would become the largest crowdsourced fundraiser in history. Originally set a goal of \$200,000 but within 19 days, more than 200,000 individuals collectively donated \$37 million to the cause. Contributions continued, and the final tally reached \$41.6 million.

INSIDE WATT'S SACK TOTALS

In Week 2 at Las Vegas, Watt took down Raiders QB Derek Carr in the first quarter. Carr became the 42nd different QB Watt <u>has sacked in his career.</u>

In Week 3, Watt took down QB Matthew Stafford for his first career sack against the Rams.

<u>In Week 5 vs. Philadelphia, Eagles QB</u> Jalen Hurts became the 43rd different QB Watt has sacked in his career.

In Week 8 at Minnesota, Vikings QB Kirk Cousins became the 44th different QB Watt has sacked in his career.

In Week 10 at Los Angeles, Rams QB John Wolford became the 45th different QB Watt has sacked in his career.

In Week 12, Chargers QB Justin Herbert became the 46th different QB Watt has sacked in his career.

Sacks By Quarterback (46)SacksQuarterback11.0Andrew Luck10.5Blake Bortles6.5Zach Mettenberger5.0Jake Locker4.5Alex Smith4.0Ryan Fitzpatrick4.0Eli Manning4.0Matthew Stafford3.5Blaine Gabbert3.5Ryan Tannehill3.0Drew Brees3.0Matt Hasselbeck3.0Philip Rivers2.5Peyton Manning2.5Mark Sanchez2.0Kirk Cousins2.0Sam Darnold2.0Joe Flacco2.0Matt McGloin2.0Aaron Rodgers2.0Mart Ryan1.5Marcus Mariota1.0Josh Allen1.0Kyle Allen1.0Brain Hoyer1.0Case Keenum1.0Jake Luton1.0Baker Mayfield1.0Carson Palmer1.0Carson Palmer1.0Carson Palmer1.0Carson Palmer1.0Carson Palmer1.0Dah Prescott1.0Ben Roethlisberger1.0John Wolford0.5Jalen Hurts0.5Jakell Wilson	Callia Du	Owenterhealt (AC)
11.0Andrew Luck10.5Blake Bortles6.5Zach Mettenberger5.0Jake Locker4.5Alex Smith4.0Ryan Fitzpatrick4.0Eli Manning4.0Matthew Stafford3.5Blaine Gabbert3.5Ryan Tannehill3.0Drew Brees3.0Matt Hasselbeck3.0Philip Rivers2.5Peyton Manning2.0Kirk Cousins2.0Sam Darnold2.0Joe Flacco2.0Chad Henne2.0Lamar Jackson2.0Matt Ryan1.5Marcus Mariota1.0Josh Allen1.0Josh Allen1.0Josh Allen1.0Brian Hoyer1.0Gase Keenum1.0Baker Mayfield1.0Colt McCoy1.0Baker Mayfield1.0Carson Palmer1.0Carson Palmer1.0Carson Palmer1.0Carson Palmer1.0Chark Srescott1.0Ben Roethlisberger1.0Dak Prescott1.0Ben Roethlisberger1.0Josh Kreeman		
10.5Blake Bortles6.5Zach Mettenberger5.0Jake Locker4.5Alex Smith4.0Ryan Fitzpatrick4.0Eli Manning4.0Matthew Stafford3.5Blaine Gabbert3.5Ryan Tannehill3.0Drew Brees3.0Matt Hasselbeck3.0Philip Rivers2.5Peyton Manning2.5Mark Sanchez2.0Kirk Cousins2.0Sam Darnold2.0Joe Flacco2.0Chad Henne2.0Lamar Jackson2.0Matt Ryan1.5Marcus Mariota1.0Josh Allen1.0Bobert Griffin III1.0Josh Allen1.0Brian Hoyer1.0Case Keenum1.0Bake Iuton1.0Colt McCoy1.0Carson Palmer1.0Carson Palmer1.0Carson Palmer1.0Carson Palmer1.0Carson Palmer1.0Carson Palmer1.0Carson Palmer1.0Carson Palmer1.0Carson Palmer1.0Carson Palmer1.0Ben Roethlisberger1.0John Wolford0.5Jalen Hurts0.5Josh Freeman		
 6.5 Zach Mettenberger 5.0 Jake Locker 4.5 Alex Smith 4.0 Ryan Fitzpatrick 4.0 Eli Manning 4.0 Matthew Stafford 3.5 Blaine Gabbert 3.5 Ryan Tannehill 3.0 Drew Brees 3.0 Drew Brees 3.0 Matt Hasselbeck 3.0 Philip Rivers 2.5 Peyton Manning 2.5 Mark Sanchez 2.0 Kirk Cousins 2.0 Sam Darnold 2.0 Joe Flacco 2.0 Chad Henne 2.0 Matt Ryan 1.5 Marcus Mariota 1.0 Josh Allen 1.0 Josh Allen 1.0 Kyle Allen 1.0 Brian Hoyer 1.0 Brian Hoyer 1.0 Case Keenum 1.0 Jake Luton 1.0 Baker Mayfield 1.0 Colt McCoy 1.0 Carson Palmer 1.0 Charson Palmer 1.0 Charson Palmer 1.0 Charson Palmer 1.0 Colt McCoy 1.0 Brock Osweiler 1.0 Carson Palmer 1.0 Christian Ponder 1.0 Ben Roethlisberger 1.0 John Wolford 0.5 Jalen Hurts 0.5 Josh Freeman 		
 5.0 Jake Locker 4.5 Alex Smith 4.0 Ryan Fitzpatrick 4.0 Bit Manning 4.0 Matthew Stafford 3.5 Blaine Gabbert 3.5 Blaine Gabbert 3.5 Ryan Tannehill 3.0 Drew Brees 3.0 Matt Hasselbeck 3.0 Philip Rivers 2.5 Peyton Manning 2.5 Mark Sanchez 2.0 Kirk Cousins 2.0 Sam Darnold 2.0 Joe Flacco 2.0 Chad Henne 2.0 Lamar Jackson 2.0 Matt Ryan 1.5 Marcus Mariota 1.0 Josh Allen 1.0 Josh Allen 1.0 Ardy Dalton 1.0 Brian Hoyer 1.0 Brian Hoyer 1.0 Carse Keenum 1.0 Baker Mayfield 1.0 Coth McCoy 1.0 Carson Palmer 1.0 Brock Osweiler 1.0 Carson Palmer 1.0 Carson Palmer 1.0 Christian Ponder 1.0 Ben Roethlisberger 1.0 John Wolford 0.5 Josh Freeman 		
 4.5 Alex Smith 4.0 Ryan Fitzpatrick 4.0 Eli Maning 4.0 Matthew Stafford 3.5 Blaine Gabbert 3.5 Ryan Tannehill 3.0 Drew Brees 3.0 Matt Hasselbeck 3.0 Philip Rivers 2.5 Peyton Manning 2.5 Mark Sanchez 2.0 Kirk Cousins 2.0 Sam Darnold 2.0 Joe Flacco 2.0 Lamar Jackson 2.0 Matt Ryan 1.5 Marcus Mariota 1.0 Josh Allen 1.0 Josh Allen 1.0 Josh Allen 1.0 Ardy Dalton 1.0 Robert Griffin III 1.0 Justin Herbert 1.0 Brian Hoyer 1.0 Case Keenum 1.0 Jake Luton 1.0 Baker Mayfield 1.0 Cort McCoy 1.0 Carson Palmer 1.0 Ben Roethlisberger 1.0 John Wolford 0.5 Jalen Hurts 0.5 Josh Freeman 		
 4.0 Ryan Fitzpatrick 4.0 Eli Manning 4.0 Matthew Stafford 3.5 Blaine Gabbert 3.5 Ryan Tannehill 3.0 Drew Brees 3.0 Drew Brees 3.0 Philip Rivers 2.5 Peyton Manning 2.5 Peyton Manning 2.5 Mark Sanchez 2.0 Kirk Cousins 2.0 Sam Darnold 2.0 Joe Flacco 2.0 Chad Henne 2.0 Matt Ryan 2.1 Marcus Mariota 1.0 Josh Allen 1.0 Andy Dalton 1.0 Brian Hoyer 1.0 Gase Keenum 1.0 Josh Allen 1.0 Josh Allen 1.0 Brian Hoyer 1.0 Case Keenum 1.0 Jake Luton 1.0 Colt McCoy 1.0 Carson Palmer 1.0 Carson Palmer<td>5.0</td><td></td>	5.0	
 4.0 Eli Manning 4.0 Matthew Stafford 3.5 Blaine Gabbert 3.5 Ryan Tannehill 3.0 Drew Brees 3.0 Matt Hasselbeck 3.0 Philip Rivers 2.5 Peyton Manning 2.5 Mark Sanchez 2.0 Kirk Cousins 2.0 Joe Flacco 2.0 Chad Henne 2.0 Lamar Jackson 2.0 Matt Ryan 1.5 Marcus Mariota 1.0 Josh Allen 1.0 Kyle Allen 1.0 Kyle Allen 1.0 Josh Allen 1.0 Brian Hoyer 1.0 Gobert Griffin III 1.0 Josh Allen 1.0 Josh Allen 1.0 Kyle Allen 1.0 Brian Hoyer 1.0 Colt McCoy 1.0 Colt McCoy 1.0 Baker Mayfield 1.0 Corson Palmer 1.0 Christian Ponder 1.0 Ben Roethlisberger 1.0 John Wolford 0.5 Jalen Hurts 0.5 Josh Freeman 	4.5	Alex Smith
 4.0 Eli Manning 4.0 Matthew Stafford 3.5 Blaine Gabbert 3.5 Ryan Tannehill 3.0 Drew Brees 3.0 Matt Hasselbeck 3.0 Philip Rivers 2.5 Peyton Manning 2.5 Mark Sanchez 2.0 Kirk Cousins 2.0 Joe Flacco 2.0 Chad Henne 2.0 Lamar Jackson 2.0 Matt Ryan 1.5 Marcus Mariota 1.0 Josh Allen 1.0 Kyle Allen 1.0 Kyle Allen 1.0 Josh Allen 1.0 Brian Hoyer 1.0 Gobert Griffin III 1.0 Josh Allen 1.0 Josh Allen 1.0 Kyle Allen 1.0 Brian Hoyer 1.0 Colt McCoy 1.0 Colt McCoy 1.0 Baker Mayfield 1.0 Corson Palmer 1.0 Christian Ponder 1.0 Ben Roethlisberger 1.0 John Wolford 0.5 Jalen Hurts 0.5 Josh Freeman 	4.0	Ryan Fitzpatrick
 4.0 Matthew Stafford 3.5 Blaine Gabbert 3.5 Byan Tannehill 3.0 Drew Brees 3.0 Matt Hasselbeck 3.0 Philip Rivers 2.5 Peyton Manning 2.5 Mark Sanchez 2.0 Kirk Cousins 2.0 Sam Darnold 2.0 Joe Flacco 2.0 Chad Henne 2.0 Lamar Jackson 2.0 Matt McGloin 2.0 Aaron Rodgers 2.0 Matt Ryan 1.5 Marcus Mariota 1.0 Josh Allen 1.0 Jorek Carr 1.0 Andy Dalton 1.0 Brian Hoyer 1.0 Gase Keenum 1.0 Baker Mayfield 1.0 Cars Newton 1.0 Baker Mayfield 1.0 Carson Palmer 1.0 Carson Palmer 1.0 Carson Palmer 1.0 Christian Ponder 1.0 Ben Roethlisberger 1.0 John Wolford 0.5 Jalen Hurts 0.5 Josh Freeman 		
 3.5 Blaine Gabbert 3.5 Ryan Tannehill 3.0 Drew Brees 3.0 Philip Rivers 3.5 Peyton Manning 2.5 Peyton Manning 2.5 Mark Sanchez 2.0 Kirk Cousins 2.0 Sam Darnold 2.0 Joe Flacco 2.0 Lamar Jackson 2.0 Matt Myan 2.0 Matt Ryan 2.0 Matt Ryan 2.1 Mark Sanchez 2.0 Matt Ryan 3.5 Marcus Mariota 3.0 Josh Allen 3.0 Josh Allen 3.0 Derek Carr 3.0 Andy Dalton 3.0 Robert Griffin III 3.0 Justin Herbert 3.0 Brian Hoyer 3.0 Colt McCoy 3.0 Carson Palmer 3.0 Carson Palmer 3.0 Carson Palmer 3.0 Carson Palmer 3.0 Can Newton 3.0 Ben Roethlisberger 3.0 Josh Freeman 	4.0	Matthew Stafford
 3.5 Ryan Tannehill 3.0 Drew Brees 3.0 Matt Hasselbeck 3.0 Philip Rivers 2.5 Peyton Manning 2.5 Mark Sanchez 2.0 Kirk Cousins 2.0 Sam Darnold 2.0 Joe Flacco 2.0 Chad Henne 2.0 Lamar Jackson 2.0 Matt McGloin 2.0 Aaron Rodgers 2.0 Matt Ryan 1.5 Marcus Mariota 1.0 Josh Allen 1.0 Josh Allen 1.0 Andy Dalton 1.0 Brian Hoyer 1.0 Brian Hoyer 1.0 Case Keenum 1.0 Jake Luton 1.0 Colt McCoy 1.0 Carson Palmer 1.0 Carson Palmer 1.0 Christian Ponder 1.0 Ben Roethlisberger 1.0 John Wolford 0.5 Josh Freeman 		Blaine Gabbert
 3.0 Drew Brees 3.0 Matt Hasselbeck 3.0 Philip Rivers 2.5 Peyton Manning 2.5 Mark Sanchez 2.0 Kirk Cousins 2.0 Joe Flacco 2.0 Joe Flacco 2.0 Lamar Jackson 2.0 Matt McGloin 2.0 Aaron Rodgers 2.0 Matt Ryan 1.5 Marcus Mariota 1.0 Josh Allen 1.0 Josh Allen 1.0 Andy Dalton 1.0 Brian Hoyer 1.0 Gase Keenum 1.0 Jake Luton 1.0 Baker Mayfield 1.0 Colt McCoy 1.0 Carson Palmer 1.0 Christian Ponder 1.0 Ben Roethlisberger 1.0 John Wolford 0.5 Jalen Hurts 0.5 Jalen Hurts 		
 3.0 Matt Hasselbeck 3.0 Philip Rivers 2.5 Peyton Manning 2.5 Mark Sanchez 2.0 Kirk Cousins 2.0 Sam Darnold 2.0 Joe Flacco 2.0 Chad Henne 2.0 Lamar Jackson 2.0 Matt McGloin 2.0 Aaron Rodgers 2.0 Matt Ryan 1.5 Marcus Mariota 1.0 Josh Allen 1.0 Ardy Dalton 1.0 Robert Griffin III 1.0 Justin Herbert 1.0 Brian Hoyer 1.0 Carse Keunum 1.0 Baker Mayfield 1.0 Colt McCoy 1.0 Carson Palmer 1.0 Carson Palmer 1.0 Christian Ponder 1.0 Ben Roethlisberger 1.0 John Wolford 0.5 Jalen Hurts 0.5 Josh Freeman 	3.0	
 3.0 Philip Rivers 2.5 Peyton Manning 2.5 Mark Sanchez 2.0 Kirk Cousins 2.0 Joe Flacco 2.0 Lamar Jackson 2.0 Matt McGloin 2.0 Matt Ryan 2.5 Marcus Mariota 2.0 Josh Allen 3.0 Josh Allen 3.0 Josh Allen 3.0 Lorek Carr 3.0 Andy Dalton 3.0 Robert Griffin III 3.0 Justin Herbert 3.0 Brian Hoyer 3.0 Colt McCoy 3.0 Colt McCoy 3.0 Cork Osweiler 3.0 Carson Palmer 3.0 Christian Ponder 3.0 Dak Prescott 3.0 Ben Roethlisberger 3.0 Josh Freeman 	3.0	
 2.5 Mark Sanchez 2.0 Kirk Cousins 2.0 Sam Darnold 2.0 Joe Flacco 2.0 Chad Henne 2.0 Lamar Jackson 2.0 Matt McGloin 2.0 Aaron Rodgers 2.0 Matt Ryan 1.5 Marcus Mariota 1.0 Josh Allen 1.0 Derek Carr 1.0 Brian Hoyer 1.0 Brian Hoyer 1.0 Baker Mayfield 1.0 Carse Keenum 1.0 Baker Mayfield 1.0 Carse Keenum 1.0 Brock Osweiler 1.0 Brock Osweiler 1.0 Carson Palmer 1.0 Carson Palmer 1.0 Christian Ponder 1.0 Ben Roethlisberger 1.0 John Wolford 0.5 Josh Freeman 	3.0	
 2.5 Mark Sanchez 2.0 Kirk Cousins 2.0 Sam Darnold 2.0 Joe Flacco 2.0 Chad Henne 2.0 Lamar Jackson 2.0 Matt McGloin 2.0 Aaron Rodgers 2.0 Matt Ryan 1.5 Marcus Mariota 1.0 Josh Allen 1.0 Derek Carr 1.0 Brian Hoyer 1.0 Brian Hoyer 1.0 Baker Mayfield 1.0 Carse Keenum 1.0 Baker Mayfield 1.0 Carse Keenum 1.0 Brock Osweiler 1.0 Brock Osweiler 1.0 Carson Palmer 1.0 Carson Palmer 1.0 Christian Ponder 1.0 Ben Roethlisberger 1.0 John Wolford 0.5 Josh Freeman 	5.0	
 2.0 Kirk Cousins 2.0 Sam Darnold 2.0 Joe Flacco 2.0 Lamar Jackson 2.0 Matt McGloin 2.0 Aaron Rodgers 2.0 Matt Ryan 1.5 Marcus Mariota 1.0 Josh Allen 1.0 Derek Carr 1.0 Andy Dalton 1.0 Brian Hoyer 1.0 Case Keenum 1.0 Baker Mayfield 1.0 Carson Palmer 1.0 Carson Palmer 1.0 Carson Palmer 1.0 Christian Ponder 1.0 Ben Roethlisberger 1.0 John Wolford 0.5 Jalen Hurts 0.5 Josh Freeman 	2.5	
 2.0 Sam Darnold 2.0 Joe Flacco 2.0 Chad Henne 2.0 Lamar Jackson 2.0 Matt McGloin 2.0 Aaron Rodgers 2.0 Matt Ryan 1.5 Marcus Mariota 1.0 Josh Allen 1.0 Josh Allen 1.0 Derek Carr 1.0 Andy Dalton 1.0 Robert Griffin III 1.0 Justin Herbert 1.0 Brian Hoyer 1.0 Case Keenum 1.0 Jake Luton 1.0 Baker Mayfield 1.0 Colt McCoy 1.0 Brock Osweiler 1.0 Carson Palmer 1.0 Christian Ponder 1.0 Ben Roethlisberger 1.0 John Wolford 0.5 Josh Freeman 	2.5	Mark Sanchez
 2.0 Joe Flacco 2.0 Chad Henne 2.0 Lamar Jackson 2.0 Matt McGloin 2.0 Matt McGloin 2.0 Aaron Rodgers 2.0 Matt Ryan 1.5 Marcus Mariota 1.0 Josh Allen 1.0 Derek Carr 1.0 Derek Carr 1.0 Andy Dalton 1.0 Robert Griffin III 1.0 Justin Herbert 1.0 Brian Hoyer 1.0 Case Keenum 1.0 Colt McCoy 1.0 Brock Osweiler 1.0 Brock Osweiler 1.0 Carson Palmer 1.0 Christian Ponder 1.0 Ben Roethlisberger 1.0 John Wolford 0.5 Josh Freeman 		
 2.0 Chad Henne 2.0 Lamar Jackson 2.0 Matt McGloin 2.0 Aaron Rodgers 2.0 Matt Ryan 1.5 Marcus Mariota 1.0 Josh Allen 1.0 Derek Carr 1.0 Andy Dalton 1.0 Robert Griffin III 1.0 Justin Herbert 1.0 Brian Hoyer 1.0 Case Keenum 1.0 Case Keenum 1.0 Colt McCoy 1.0 Brock Osweiler 1.0 Carson Palmer 1.0 Carson Palmer 1.0 Christian Ponder 1.0 Ben Roethlisberger 1.0 John Wolford 0.5 Josh Freeman 		
 2.0 Lamar Jackson 2.0 Matt McGloin 2.0 Matt McGloin 2.0 Matt Ryan 1.5 Marcus Mariota 1.0 Josh Allen 1.0 Derek Carr 1.0 Andy Dalton 1.0 Robert Griffin III 1.0 Justin Herbert 1.0 Brian Hoyer 1.0 Case Keenum 1.0 Baker Mayfield 1.0 Colt McCoy 1.0 Brock Osweiler 1.0 Brock Osweiler 1.0 Carson Palmer 1.0 Christian Ponder 1.0 Ben Roethlisberger 1.0 John Wolford 0.5 Josh Freeman 		
 2.0 Matt McGloin 2.0 Aaron Rodgers 2.0 Matt Ryan 1.5 Marcus Mariota 1.0 Josh Allen 1.0 Kyle Allen 1.0 Derek Carr 1.0 Andy Dalton 1.0 Robert Griffin III 1.0 Justin Herbert 1.0 Brian Hoyer 1.0 Case Keenum 1.0 Jake Luton 1.0 Baker Mayfield 1.0 Colt McCoy 1.0 Brock Osweiler 1.0 Carson Palmer 1.0 Christian Ponder 1.0 Ben Roethlisberger 1.0 John Wolford 0.5 Josh Freeman 		Chad Henne
 2.0 Aaron Rodgers 2.0 Matt Ryan 1.5 Marcus Mariota 1.0 Josh Allen 1.0 Derek Carr 1.0 Derek Carr 1.0 Andy Dalton 1.0 Robert Griffin III 1.0 Justin Herbert 1.0 Brian Hoyer 1.0 Case Keenum 1.0 Jake Luton 1.0 Baker Mayfield 1.0 Colt McCoy 1.0 Brock Osweiler 1.0 Brock Osweiler 1.0 Carson Palmer 1.0 Dak Prescott 1.0 Ben Roethlisberger 1.0 John Wolford 0.5 Josh Freeman 	2.0	Lamar Jackson
 2.0 Aaron Rodgers 2.0 Matt Ryan 1.5 Marcus Mariota 1.0 Josh Allen 1.0 Derek Carr 1.0 Derek Carr 1.0 Andy Dalton 1.0 Robert Griffin III 1.0 Justin Herbert 1.0 Brian Hoyer 1.0 Case Keenum 1.0 Jake Luton 1.0 Baker Mayfield 1.0 Colt McCoy 1.0 Brock Osweiler 1.0 Brock Osweiler 1.0 Carson Palmer 1.0 Dak Prescott 1.0 Ben Roethlisberger 1.0 John Wolford 0.5 Josh Freeman 	2.0	Matt McGloin
 2.0 Matt Ryan 1.5 Marcus Mariota 1.0 Josh Allen 1.0 Carek Carr 1.0 Andy Dalton 1.0 Robert Griffin III 1.0 Justin Herbert 1.0 Brian Hoyer 1.0 Case Keenum 1.0 Jake Luton 1.0 Baker Mayfield 1.0 Colt McCoy 1.0 Brock Osweiler 1.0 Carson Palmer 1.0 Christian Ponder 1.0 Ben Roethlisberger 1.0 John Wolford 0.5 Josh Freeman 	2.0	
1.5Marcus Mariota1.0Josh Allen1.0Kyle Allen1.0Derek Carr1.0Andy Dalton1.0Robert Griffin III1.0Justin Herbert1.0Brian Hoyer1.0Case Keenum1.0Jake Luton1.0Colt McCoy1.0Colt McCoy1.0Dan Newton1.0Darock Osweiler1.0Carson Palmer1.0Christian Ponder1.0Ben Roethlisberger1.0John Wolford0.5Jalen Hurts0.5Josh Freeman		
1.0Josh Allen1.0Kyle Allen1.0Derek Carr1.0Andy Dalton1.0Robert Griffin III1.0Justin Herbert1.0Brian Hoyer1.0Case Keenum1.0Jake Luton1.0Baker Mayfield1.0Colt McCoy1.0Dan Orlovsky1.0Brock Osweiler1.0Carson Palmer1.0Dak Prescott1.0Ben Roethlisberger1.0John Wolford0.5Jalen Hurts0.5Josh Freeman	15	Marcus Mariota
1.0Kyle Allen1.0Derek Carr1.0Andy Dalton1.0Robert Griffin III1.0Justin Herbert1.0Brian Hoyer1.0Case Keenum1.0Jake Luton1.0Baker Mayfield1.0Colt McCoy1.0Dan Orlovsky1.0Brock Osweiler1.0Carson Palmer1.0Dak Prescott1.0Ben Roethlisberger1.0John Wolford0.5Josh Freeman		
1.0Derek Carr1.0Andy Dalton1.0Robert Griffin III1.0Justin Herbert1.0Brian Hoyer1.0Case Keenum1.0Jake Luton1.0Baker Mayfield1.0Colt McCoy1.0Carn Newton1.0Dan Orlovsky1.0Brock Osweiler1.0Christian Ponder1.0Dak Prescott1.0Ben Roethlisberger1.0John Wolford0.5Jalen Hurts0.5Josh Freeman		
 1.0 Andy Dalton 1.0 Robert Griffin III 1.0 Justin Herbert 1.0 Brian Hoyer 1.0 Case Keenum 1.0 Jake Luton 1.0 Colt McCoy 1.0 Colt McCoy 1.0 Carson Palmer 1.0 Carson Palmer 1.0 Christian Ponder 1.0 Ben Roethlisberger 1.0 John Wolford 0.5 John Freeman 		
1.0Robért Griffin III1.0Justin Herbert1.0Brian Hoyer1.0Case Keenum1.0Jake Luton1.0Baker Mayfield1.0Colt McCoy1.0Cam Newton1.0Dan Orlovsky1.0Brock Osweiler1.0Carson Palmer1.0Christian Ponder1.0Dak Prescott1.0Ben Roethlisberger1.0John Wolford0.5Jalen Hurts0.5Josh Freeman		
 Justin Herbert Brian Hoyer Case Keenum Jake Luton Baker Mayfield Colt McCoy Cam Newton Dan Orlovsky Brock Osweiler Carson Palmer Christian Ponder Ben Roethlisberger John Wolford Josh Freeman 		
 Brian Hoyer Case Keenum Jake Luton Baker Mayfield Colt McCoy Cam Newton Dan Orlovsky Brock Osweiler Carson Palmer Christian Ponder Ben Roethlisberger John Wolford Josh Freeman 		
 Case Keenum Jake Luton Baker Mayfield Colt McCoy Cam Newton Dan Orlovsky Brock Osweiler Carson Palmer Christian Ponder Dah Verscott Ben Roethlisberger John Wolford Josh Freeman 		
 Jake Luton Baker Mayfield Colt McCoy Cam Newton Dan Orlovsky Brock Osweiler Carson Palmer Carson Palmer Christian Ponder Ben Roethlisberger John Wolford John Hurts Josh Freeman 		Brian Hoyer
 Baker Mayfield Colt McCoy Cam Newton Dan Orlovsky Brock Osweiler Carson Palmer Christian Ponder Dak Prescott Ben Roethlisberger John Wolford Josh Freeman 		
1.0Colt McCoy1.0Cam Newton1.0Dan Orlovsky1.0Brock Osweiler1.0Carson Palmer1.0Christian Ponder1.0Dak Prescott1.0Ben Roethlisberger1.0John Wolford0.5Jalen Hurts0.5Josh Freeman	1.0	
1.0Colt McCoy1.0Cam Newton1.0Dan Orlovsky1.0Brock Osweiler1.0Carson Palmer1.0Christian Ponder1.0Dak Prescott1.0Ben Roethlisberger1.0John Wolford0.5Jalen Hurts0.5Josh Freeman	1.0	Baker Mayfield
 Cam Newton Dan Orlovsky Brock Osweiler Carson Palmer Christian Ponder Dak Prescott Ben Roethlisberger John Wolford Jalen Hurts Josh Freeman 	1.0	Colt McCoy
 Dan Orlovsky Brock Osweiler Carson Palmer Christian Ponder Dak Prescott Ben Roethlisberger John Wolford Jalen Hurts Josh Freeman 	1.0	
 Brock Osweiler Carson Palmer Christian Ponder Dak Prescott Ben Roethlisberger John Wolford Jalen Hurts Josh Freeman 		Dan Orlovsky
 Carson Palmer Christian Ponder Dak Prescott Ben Roethlisberger John Wolford Jalen Hurts Josh Freeman 		
 Christian Ponder Dak Prescott Ben Roethlisberger John Wolford Jalen Hurts Josh Freeman 		
 Dak Prescott Ben Roethlisberger John Wolford Jalen Hurts Josh Freeman 		
1.0Ben Roethlisberger1.0John Wolford0.5Jalen Hurts0.5Josh Freeman		
1.0John Wolford0.5Jalen Hurts0.5Josh Freeman		
0.5 Jalen Hurts 0.5 Josh Freeman		
0.5 Josh Freeman		
0.5 Russell Wilson		
	0.5	Russell Wilson




Sacks By Opponent Watt has at least a partial sack

against 2	8 different teams.
Sacks By Sacks	/ Opponent (28) <u>Opponent</u>
18.0	Tennessee
17.0	Jacksonville
13.0	Indianapolis
5.0	NY Jets
4.5	Kansas City
4.0	Baltimore '
	NY Giants
3.5	Denver
	Miami
3.0	Detroit
	LA Chargers
	Las Vegas
	Minnesota
	New Orleans
2.0	Atlanta
	Buffalo
	Carolina
	Cleveland
	Green Bay
	L.A. Rams
	Philadelphia
1.0	Washington
1.0	Arizona Cincinnati
	Dallas
	Pittsburgh
0.5	Seattle
0.5	Tampa Bay
Teams w	/ no sacks against:
Chicago	
Houston	
New Eng	gland
San Fran	ICISCO

147 GAMES AND 108.5 SACKS

Watt's sack of Chargers QB Justin Hertbert in Week 12 gave him 108.5 sacks for his career. Only eight players in NFL history had more <u>sacks in their first 147 career games.</u>

NFLI	History - Sacks Thru 1	. st 147 Ca	reer Games
Rnk	Player	Sacks	Seasons
1	Reggie White+	143.0	1985-94
2	DeMarcus Ware	124.0	2005-14
3	Jared Allen	121.5	2004-13
4	Bruce Smith+	119.0	1985-95
5	Derrick Thomas+	116.5	1989-98
6	Lawrence Taylor+	115.5	1982-91
7	Von Miller	111.5	2011-21
8	Leslie O'Neal	111.0	1986-96
9t	J.J. Watt	108.5	2011-22
9t	Richard Dent+	108.5	1983-92
+Hal	l of Fame Inductee		



A SCORING THREAT ON DEFENSE	PRESSURE GOES FAR BEYOND SACKS
One of the NFL's top pass rushers, Watt has also proved to be a scoring threat, both on offense and defense. Includ- ing postseason, Watt has scored seven TDs in his career (6 regular season, 1 postseason).He has three career receiving TDs, three INT return TDs and a fumble return TD.Image: Colspan="2">Image: Colspan="2">Colspan="2">Image: Colspan="2">Image: Colspan="2" Image:	In addition to his 108.5 career sacks, Watt also has 308 QB hits since entering the league in 2011. That is far and away the highest total among active players accord- ing to ProFootballReference.com. Active NFL Leaders - QB Hits Rnk Player (Team) QBH 1 J.J. Watt (AZ) 308 2 Carlos Dunlap (KC) 261 3 Von Miller (Buf) 245 4t Calais Campbell (Bal) 237 4t Calais Campbell (Bal) 237 In the 17 years (2006-22) the site has tracked Descent to the NFL's four highest single-season totals. NFL Single-Season Leaders - QB Hits (2006-20) Rnk Player Rnk Player OBH Season 1 J.J. Watt 50 2015 3 J.J. Watt 43 2012 5t Aaron Donald 41 2018
MAKING PLAYS ON THE BALL	5t T.J. Watt 41 2020 Watt has 186 tackles for loss in his career, leading all active NFL defenders.
Throughout his career, Watt has shown a remarkable ability to both force and re- cover fumbles. Since his rookie season in 2011, he has 26 forced fumbles and 17 fumble recoveries in the regular season. Watt's 17 fumble recoveries rank second among active players while only three ac- tive defenders have more forced fumbles. Active NFL Leaders – Fumble Recoveries Rnk Player (Team) FR	Active NFL Leaders - Tackles for LossRnkPlayer (Team)TFL1J.J. Watt (AZ)1862Calais Campbell (Bal)1653Von Miller (Buf)1644Aaron Donald (LAR)1605Cameron Jordan (NO)145
1 Lavonte David (TB) 18 2 J.J. Watt (AZ) 17 3 Justin Houston (Bal) 14 4 Fletcher Cox (Phi) 13 5t 4 players tied 12 Active NFL Leaders – Forced Fumbles Rnk. Player (Team) FF	In the last 12 seasons (2011-22), a player has recorded at least 28 tackles for loss in a season five times. Watt accounts for three of those five seasons. NFL Players w/ 28+ Tackles For Loss in a Season (2011-22) Rnk Player (Year) TFL 1 J.J. Watt (2012) 39 2t J.J. Watt (2014) 29 2t J.J. Watt (2015) 29 4t Chandler Jones (2017) 28 4t Von Miller (2012) 28
1 Chandler Jones (LV) 34 2 Robert Quinn (Phi) 31 3 Von Miller (Buf) 27 4t JJ. Watt (AZ) 26 4t Lavonte David (TB) 26 KNOCKING IT DOWN AT THE LINE 26	A CONSTANT SOURCE OF PRESSURE Both by the season, and by the game, Watt's sacks have come in bunches. He is the only active player in the NFL with at least three seasons of 17.0+ sacks.
Watt also has 68 passes defensed in his career. Among active NFL defensive linemen, only Kansas City's Carlos Dunlap (72) has more. Active NFL Leaders - Passes Defensed (D-Linemen) Rnk Player (Team) PD 1 Carlos Dunlap (KC) 73 2 J.J. Watt (AZ) 68 3 Cameron Jordan (NO) 58 4 Calais Campbell (Bal) 57 5 Cameron Heyward (Pit) 44	Active NFL Leaders - Seasons w/ 17+ Sacks Rnk Player (Current Team) 17+ Years (Sacks) 1 J.J. Watt (AZ) 3 2012 (20.5), 2014 (20.5), 2015 (17.5) 2t Chandler Jones (LV) 2 2017 (17.0), 2019 (19.0) 2t Robert Quinn (Chi) 2 2013 (19.0), 2021 (18.5) 4t T.J. Watt (Pit) 1 2019 (19.5) 4t Shaquil Barrett (TB) 1 2019 (19.5) 4t Justin Houston (Bal) 1 2014 (22.0)
A WATT OF ACCOMPLISHMENTS In his first 11 NFL seasons, Watt accumulated 547 tackles, 102.0 sacks, 26 forced fumbles, 16 fumble recoveries, 292 QB hits, 177 tackles for loss, 63 passes defensed	4t Von Miller (Buf) 1 2012 (18.5) 4t Aldon Smith (FA) 1 2012 (19.5) Watt has 32 career multi-sack (1.5+) performanc- es, the most among all active NFL defenders. Active NFL Leaders – Games w/ Multiple Sacks (1.5+)
and two INTs during the regular season. His list of accomplishments is long. Those accolades include being one of just three players in league history to be named AP NFL Defensive Player of the Year at least three times. There have been eight players in league history that have earned multiple DPOY Awards. Six are en- shrined in the Pro Football Hall of Fame. The other two are Watt and Rams DT Aaron Donald.	RnkPlayer (Current Team)Games1J.J. Watt (AZ)322tVon Miller (Buf)282tJustin Houston (Bal)284Chandler Jones (LV)275Cameron Jordan (NO)26Watt has had at least 2.0 sacks in a game 27times in his career. That total also leads all active
Players w/ Multiple AP NFL DPOY Awards Player DPOY Years J.J. Watt 3 2012, 2014-15 Aaron Donald 3 2017-18, 2020 Lawrence Taylor+ 3 1981-82, 1986 Reggie White+ 2 1987, 1998 Ray Lewis+ 2 2000, 2003 Joe Greene+ 2 1972, 1974 Mike Singletary+ 2 1985, 1988 Bruce Smith+ 2 1990, 1996 +Hall of Fame Inductee	NFL defenders. Active NFL Leaders – Games w/2.0+ Sacks Rnk Player (Current Team) Games 1 J.J. Watt (AZ) 27 2t Cameron Jordan (NO) 23 2t Justin Houston (Bal) 23 2t Chandler Jones (LV) 23 5 Von Miller (Buf) 22 Watt has six career games with 3.0+ sacks. Among active players, only Justin Houston (8) has more games with 3.0+ sacks than Watt (6).
WATT'S CAREER SNAPSHOT NFL Defensive Player of the Year (3x): 2012, 2014, 2015 Walter Payton NFL Man of the Year: 2017 Pro Bowl (5x): 2012, 2013, 2014, 2015, 2018 1*-Team All-Pro (5x): 2012, 2013, 2014, 2015, 2018 NFL Sack Leader (2x): 2012 (20.5), 2015 (17.5) AFC Defensive Player of the Month: 6 times AFC Defensive Player of the Week: 7 times	Active NFL Leaders – Games w/3.0+ Sacks Rnk Player (Current Team) Games 1 Justin Houston (Bal) 8 2t J.J. Watt (AZ) 6 2t Robert Quinn (Phi) 6 2t Aaron Donald (LAR) 6 2t T.J. Watt (Pit) 6

PRATER KICKS PAST 1,600 POINTS	LEE STILL KICKING (WELL) IN SEASON #19
After connecting on all four of his FG attempts in Week 3 vs. the Rams, K Matt Prater became just the 24 th player in NFL history - and one of just three active players - with at least 1,600 career points. Active NFL Leaders – Career Points	<u>K Andy Lee is in his sixth season with the Cardinals - and his 19th season in the NFL - in 2022. Among all active players, only Tampa Bay QB Tom Brady (23rd NFL season in 2022) has played more seasons than Lee. Active Players with Most Seasons Played (2022 Included)</u>
Rnk Player (Team) Points 1 Robbie Gould (SF) 1,924 2 Mason Crosby (GB) 1,877 3 Matt Prater (AZ) 1,641 4 Nick Folk (NE) 1,497 5 Justin Tucker (Bal) 1,473	RnkPlayer (Team)Seasons1** Year1QB Tom Brady (TB)2320002tP Andy Lee (AZ)1920042tOL Jason Peters (Dal)1920044tQB Aaron Rodgers (GB)1820054tK Robbie Gould (SF)182005
During his first season with the Cardinals, Prater ac- cumulated 137 points (30 FG, 47 PAT) in 2021. That tied for the second-highest single-season total in franchise history.	On 8/11, Lee turned 40 years old. He joins Brady (45), Jason Peters (40) and Robbie Gould (40) as the only active players currently playing in their 40s. Lee finished in the top-10 in punting average in 15 of his first 18 NFL seasons. That includes ranking 7 th (2017), 1 st (2018), 2 nd (2019) and 3 rd (2021) during
Franchise Record – Points (Season) Rnk Player (Year) Points (Type) 1 Neil Rackers (2005) 140 (40 FG, 20 PAT) 2t Matt Prater (2021) 137 (30 FG, 47 PAT) 2t Chandler Catanzaro (2015) 137 (28 FG, 53 PAT) 2t Chandler Catanzaro (2015) 127 (31 FG, 34 PAT) 4t Jay Feely (2013) 127 (30 FG, 37 PAT) The 2021 season marked Prater's 11 th with 100+ points in his career. It was	his five seasons with the Cardinals. Lee's 46.7-yard career punting average is tie for the seventh-best total in NFL history. NFL History – Career Punting Average (Career) Rnk Player (Seasons) Avg. 1t Shane Lechler (2000-17) 47.6 1t Michael Dickson (2018-)* 47.3
also his seventh consecutive season (2015-21) scoring 100+ points. ONE OF THE BEST EVER FROM LONG DISTANCE Prater tied his career high and established a Car-	1t Shahe Lether (2000-17)* 47.6 1t Michael Dickson (2018-)* 47.6 3 Cameron Johnston (2018-)* 47.3 4t Logan Cooke (2018-)* 47.0 4t Tress Way (2014-)* 47.0 6 Johnny Hekker (2012-)* 46.9 7t Andy Lee (2004-)* 46.7 7t Marquette King (2013-18) 46.7 7t Brandon Fields (2007-15) 46.7 10 Thomas Morstead (2009-)* 46.6
dinals single-season record with seven made FGs of 50+ yards in 2021. Franchise Record – FGs of 50+ Yards (Season) Rnk Player (Year) 50+ 1 Matt Prater (2021) 7 2 Neil Rackers (2005) 3 Neil Rackers (2004) 5 4t 4t Greg Davis (1993) 4 Mow in his 17 th season, Prater is the NFL's all- time leader with 66 career FGs of 50+ yards.	*Active Player His 468 career punts inside the 20-yard line are tied for third in NFL history. NFL History – Punts Inside the 20 (Career) Rnk Player (Seasons) In20 1 Jeff Feagles (1988-2009) 554 2 Dustin Colquitt (2005-21) 483 3t Andy Lee (2004-)* 469 3t Shane Lechler (2000-17) 469 5 Sam Koch (2006-21) 453 *Active Player
Innereducer with to curreer vois of sor yurds.NFL History - Field Goals Made of 50+ Yards.RnkPlayerMadeAtt.Pct.1Matt Prater669073.32Sebastian Janikowski5810555.23Justin Tucker547572.03Jason Hanson529355.95Adam Vinatieri457262.5	LEE STILL AMONG THE NFL'S BEST Lee's success has not diminished with age. <u>He has been one of the NFL's top</u> punters since joining the Cardinals in 2017. During that time (2017-22) Lee's 47.5-yard punting average ranks third in the NFL.
Prater has made 66-of-90 FG attempts from 50+ yards in his career. His 73.3%success rate is the third-best in NFL history.NFL History - Field Goal Percentage From 50+ YardsRnkPlayerPct.MadeAtt.1Chris Boswell81.522272Stephen Gostkowski74.432433Matt Prater73.366904Jeff Wilkins72.226365Justin Tucker72.05475	NFL Leaders – Punting Average (2017-22) Rnk Player (Team) Punts Avg. 1t Michael Dickson (Sea) 341 47.6 1t A.J. Cole (LV) 218 47.6 2t Andy Lee (AZ) 402 47.5 4t Tress Way (Was) 440 47.3 4t Cameron Johnston (Hou) 359 47.3 Lee's five full seasons in Arizona have resulted in the four highest single-season punting aver-
PRATER (REALLY) GOOD FROM 60+ In Week 2 vs. Minnesota in 2021 - in just his second game with the Cardinals - Prater set a franchise record with a 62-yard FG. Franchise Record - Longest Field Goal Rnk Player Dist Opponent 1 Matt Prater 62 9/19/21 vs. Minnesota 2 Jay Feely 61 10/14/12 vs. Buffalo 3 Chandler Catanzaro 60 9/25/16 at Buffalo 4t Zane Gonzalez 57 9/13/20 at San Francisco 4t Phil Dawson 57 11/26/17 vs. Jacksonville	ages in franchise history. His 49.0-yard punt- ing average in 2021 broke his own franchise record set in 2018 - when he led the NFL with a 48.6-yard average. Franchise Record – Punting Average (Season) Rnk Player (Season) Nnk Player (Season) 1 Andy Lee (2021) 2 Andy Lee (2018) 3 Andy Lee (2019) 47.8
There have been just 14 made FGs of at least 62 yards. Prater - who owns the second-longest FG in NFL history (64 yards) - has two of those. He joins Brett Ma- her (3) as the only kickers in league history with multiple FGs of 62 yards or longer.	4 Andy Lee (2017) 47.3 5 Ben Graham (2009) 47.0 It also marked the third-best average in the NFL last season.
NFL History - Longest Made Field GoalRnkPlayer (Team)DistOpponent1Justin Tucker (Bal)669/26/21 at Detroit2Matt Prater (Den)6412/8/13 vs. Tennessee3tBrett Maher (Dal)6310/20/19 vs. Philadelphia3tGraham Gano (Car)6310/7/18 vs. NY Giants3tDavid Akers (SF)639/9/12 at Green Bay3tSebastian Janikowski (Oak)639/12/11 at Denver3tJason Elam (Den)6310/25/98 vs. Jacksonville3tTom Dempsey (NO)6311/8/70 vs. Detroit9tMatt Prater (AZ)629/19/21 vs. Minnesota9tHarrison Butker (KC)6210/16/22 vs. Buffalo9tBrett Maher (Dal)6212/9/18 vs. Philadelphia9tStephen Gostkowski (NE)6211/19/17 at Oakland9tMatt Bryant (TB)6210/22/06 vs. Philadelphia9tMatt Bryant (TB)6210/22/06 vs. PhiladelphiaPrater owns franchise records for the longest FG with Denver (64 yards), Arizona (62 yards) and Detroit (59 yards, twice).	NFL Leaders - Punting Avg. (2021) Rnk Player (Team) Gross 1 A.J. Cole (LV) 50.0 2 Jack Fox (Det) 49.2 3 Andy Lee (AZ) 49.0 4t Bryan Anger (Dal) 48.4 4t Tress Way (Was) 48.4 A look at where Lee's punting averages have ranked in the NFL during his five full seasons with Arizona: Lee NFL Rank for Punting Average (2017-21) Year Avg. NFL Rank 2020 44.8 22 nd 2019 47.8 2 nd 2019 47.8 2 nd 2019 47.3 7 th

CARDINALS PLAYER NOTES (OFFENSE/SPECIAL TEAMS)

QUARTERBACKS

Colt McCoy – Has thrown for 7,897 yards and 34 TDs while completing 751-of-1,199 passes (62.6%) in 55 games (35 starts) for Cleveland (2010-12), San Francisco (2013), Washington (2014-19), Giants (2020) and Arizona (2021-22). Posted his 3rd win for the Cardinals in Week 11 at Los Angeles, completing 26-of-37 passes (70.3%) for 238 yards and a TD.

Trace McSorley – Baltimore's 2019 sixth-round pick (197th overall) out of Penn State. Has appeared in six career NFL games, including a career-high three games with the Cardinals this season. Had career highs in pass attempts (10) and completions (6) in Week 11 vs. SF on MNF.

Kyler Murray – Won the 2018 Heisman Trophy, was selected 9th overall in the 2018 MLB Draft and 1st overall in the 2019 NFL Draft. Against the Chargers in Week 12, posted his first game of the season (11th of his career) with 2+ passing TDs and 1+ rushing TD.

RUNNING BACKS

Corey Clement – Undrafted, the six-year veteran has appeared in 64 games for the Eagles (2017-2020), Cowboys (2021) and Cardinals (2022).

James Conner – Two-time Pro Bowler who signed with Arizona in 2021 after four seasons (2017-20) with Pittsburgh, where he played 50 games (33 starts). Has scored 24 TDs in 25 games with the Cards which is the most TDs through a player's first 25 games with the team.

Keaontay Ingram – Cardinals sixth-round pick (201st overall) in the 2022 NFL Draft out of USC. Scored his first career TD (3-yard run) in Arizona's Week 7 win vs. New Orleans.

TIGHT ENDS

Stephen Anderson – Entered the NFL as an undrafted free agent with the Texans and was signed by Arizona this summer after spending the last three seasons with the Chargers.

Trey McBride – Cardinals 2nd round pick (55th overall) in the 2022 NFL draft out of Colorado State. Winner of the 2021 John Mackey Award as nation's top tight end. Has appeared in 12 games with 9 starts as a rookie.

WIDE RECEIVERS

Robbie Anderson – Originally an undrafted rookie free agent, has played in 104 games (85 starts) with the Cardinals (2022), Panthers (2020-22), Jets (2016-19). Had best game as a Cardinals last week vs. NE with 4 catches for 50 yards.

Marquise Brown – Reunites with college teammate Kyler Murray. In their lone season starting together at Oklahoma in 2018, Brown hauled in 75 receptions for 1,318 yards and 10 TDs, leading the nation in 40+ (22) plays. Has 53 receptions for 565 yards and three TDs in eight games played in 2022.

Greg Dortch – Originally signed with the Jets as an undrafted rookie free agent in 2019, recorded a career-high 103 yards receiving on nine receptions vs. SF in Week 11.

A.J. Green – Seven-time Pro Bowl selection (2011-17) and two-time 2nd-team All-Pro (2012-13). First WR in history to be named to the Pro Bowl in each of his first seven seasons. Hauled in his first TD catch of the season in Week 11 at LAR.

DeAndre Hopkins – Five-time Pro Bowler (2015; 2017-20) and four-time All-Pro (2017-20) became the third-youngest player in history to reach 800 career receptions at Minnesota in Week 8. Since his '22 debut in Week 7, leads the NFL with 56 receptions and ranks 4th with 653 receiving yards.

Rondale Moore – Selected by the Cardinals in the secondround (49th overall) of the 2021 NFL Draft out of Purdue. Had one of his best games of the 2022 season at Los Angeles in Week 10, totaling 94 yards on nine receptions.

OFFENSIVE LINE

Kelvin Beachum – Selected by Pittsburgh in the seventh round (248th overall) of the 2012 NFL Draft and has started 142 of 147 games played with the Steelers (2012-15), Jaguars (2016), Jets (2017-19) and Cardinals (2020-22). Only player to start every game on offense for Arizona in '22.

Rashaad Coward – Entered the NFL as an undrafted rookie defensive lineman with Chicago in 2017 and played in one game. Switched to O-Line in 2018 and has appeared in 37 games (18 starts). Started three consecutive games at LG before an injury kept him out of last week's game vs. NE.

Wyatt Davis – A 3rd round (86th overall) draft pick by the Vikings in 2021 out of Ohio State, has appeared in eight games in his career. Made his Cardinals debut vs. the Rams in Week 10 after being claimed off waivers earlier in the week.

Cody Ford – Made his Cardinals debut in the win over New Orleans in Week 7, seeing action at LG. A college teammate of QB Kyler Murray at Oklahoma, Ford played his first three seasons (2019-21) with Buffalo, playing in 38 games (29 starts).

Max Garcia – Has played 100 games (54 starts) with Denver (2015-18) and Arizona (2019-2022). Was claimed off New York Giants practice squad on Sept. 10.

Sean Harlow – Atlanta's fourth round (136th overall) selection of the 2017 NFL Draft and has appeared in 27 games (eight starts) for the Falcons (2019) and Cardinals (2021-2022).

Josh Jones – Arizona's 2020 third-round pick (72nd overall) out of Houston where he started all 45 games he played at LT in four seasons (2016-19) for the Cougars. Has played 41 games (17 starts) for the Cardinals during his first three NFL seasons.

Billy Price – Cincinnati's first-round pick (21st overall) in the 2018 NFL Draft out of Ohio State, started 41 of 66 games played in his career with the Cardinals, Giants and Bengals.

Lecitus Smith – Arizona's second pick in the sixth-round (215th overall) of the 2022 NFL Draft out of Virginia Tech, where he appeared in 45 games at guard and left tackle. Made his first NFL start at RG in Week 11 at Los Angeles.

SPECIALISTS

Aaron Brewer – Entered the league with the Broncos as a rookie free agent and has played 160 regular season and eight playoff games with Denver (2012-15) and Arizona (2016-22).

Andy Lee – The four-time All-Pro joined Arizona in 2017 after playing for the 49ers (2004-14), Browns (2015) and Panthers (2016). Ranks third in NFL history in career punting yards (67,596).

Matt Prater – Two-time Pro Bowler (2013, '16) and NFL record-holder for FGs of 50+ yards (66). Joined Arizona in 2021 after 14 seasons with the Lions, Broncos and Falcons.



DEFENSIVE LINE

Zach Allen – Cardinals third-round pick (65th overall) in the 2019 NFL Draft out of Boston College. Has already established career highs for sacks (5.5), QB hits (20), passes defensed (8) and tackles for loss (10) in 2022.

Leki Fotu – Cardinals first pick in the fourth round (114th overall) of the 2020 NFL Draft. Has appeared in 48 games (8 starts) for AZ. Family hails from the island of Tonga.

Trysten Hill – Cowboys second round pick (58th overall) of the 2019 NFL Draft. Has appeared in 29 games (5 starts) in his NFL career.

Jonathan Ledbetter – Originally sigend with Miami as an undrafted free agent in 2019, has played in 13 NFL games with the Dolphins and Cardinals. Has played in 11 games (1 start) with Arizona in 2022.

J.J. Watt – Five-time first-team All-Pro, five-time Pro Bowl selection, three-time NFL Defensive Player of the Year and 2017 Walter Payton NFL Man of the Year. Has more sacks in 12 games played this season (6.5) than he had in the previous two seasons (2020-21) combined (6.0 in 23 games).

LINEBACKERS

Zaven Collins – Selected by the Cardinals in the first round (16th overall) of the 2021 NFL Draft out of Tulsa. Ranks second on the team with 79 tackles, adding 2.0 sacks, eight tackles for loss, a forced fumble, an INT and four passes defensed. Posted his first career INT and first career TD in Week 9 when he returned a Geno Smith INT for a TD.

Victor Dimukeje – Selected by Arizona with their first pick of the sixth round (210th overall) of the 2021 NFL Draft out of Duke. Earned All-ACC honors as a junior and senior and named a semifinalist for the 2020 Lott IMPACT Trophy.

Dennis Gardeck – Named a Pro Bowl alternate on special teams in 2019 and selected as a team captain each of the last three seasons (2020-22). Signed by Arizona as a rookie free agent out of Sioux Falls in 2018 and has played 68 games in five seasons.

Markus Golden – Arizona's 2015 second-round pick (58th overall) out of Missouri has appeared in 107 games for the Cardinals (2015-18; 2020-22) and Giants (2019-20). Led the Arizona defense with 11.0 total sacks during the 2021 season.

Kamu Grugier-Hill – Seven-year NFL veteran who posted a career-best 106 tackles season with the Houston Texans in 2021.

Jesse Luketa – Selected by the Cardinals in the seventh round (256th overall) of the 2022 NFL Draft out of Penn State. A native of Ottawa, Ontario, played four seasons (2018-21) at Penn State and appeared in 46 games.

Ben Niemann – Undrafted free agent out of Iowa, signed with Kansas City in 2018 and appeared in 75 games with the Chiefs (2018-21) and Cardinals (2022). Has started six of 13 games with Arizona this season.

Myjai Sanders – Selected by Arizona with its second pick in the third round (100th overall) of the 2022 NFL Draft out of Cincinnati. Had a career-high five tackles, his second career sack, his first career forced fumble, a tackle for loss and his first career pass defensed in Week 11 at Los Angeles. **Isaiah Simmons** – Named to the 2020 PFWAAII-Rookie team after being selected eighth by the Cardinals out of Clemson. One of two NFL players with 100+ tackles, 4+ forced fumbles and 7+ passes defensed last season. In the last six games has 42 tackles, two INTs (one returned for a TD), 3.0 sacks, a forced fumble, a fumble recovery and six passes defensed.

Cameron Thomas – Arizona's first pick in the third-round (87th overall) of the 2022 NFL Draft out of San Diego State. Like fellow third-round pick Myjai Sanders, recorded his second career sack when he took down Chargers QB Justin Herbert in Week 12.

Ezekiel Turner – Signed with Arizona as an undrafted rookie free agent out of Washington in 2018. Has blocked two punts and has 47 special teams tackles in 59 career games.

Tanner Vallejo – Buffalo's 2017 sixth-round (195th overall) pick out of Boise State has played 78 games with Buffalo (2017), Cleveland (2018), Washington (2019) and Arizona (2019-22).

DEFENSIVE BACKS

Budda Baker – Arizona's 2017 second-round pick (36th overall) out of Washington is a four-time Pro Bowler (2017, '19-21), three-time team captain (2020-22) and a 2020 first-team All-Pro honors. Leads the team and ranks fifth among NFL DBs with 95 tackles this season.

Chris Banjo – A former undrafted rookie out of SMU, is in his 10th NFL season in 2022. Has played 128 career games with the Packers (2013-16), Saints (2016-18) and Cardinals (2019-22).

Antonio Hamilton – Seven-year NFL veteran has appeared in 80 games (8 starts) with the Raiders (2016-17), Giants (2018-19), Chiefs (2020) and Cardinals (2021-22). Hauled in his first career NFL INT in Week 7. Has made a career-high four starts so far this season.

Christian Matthew – Arizona's first pick in the seventh-round (244th overall) of the 2022 NFL Draft out of Valdosta State becoming the sixth player to be drafted in school history. Had played in 10 games as a rookie this season.

Byron Murphy Jr. –Scottsdale native and Arizona's 2019 second-round pick (33rd overall) out of Washington. Has recorded 227 tackles, five INTs and 34 passes defensed in 55 games (47 starts) during his first four NFL seasons. Has missed the last four games due to a back injury.

Jalen Thompson – Selected by Arizona in the fifth-round of the 2019 NFL Supplemental Draft out of Washington State. Signed a three-year contract extension in September 2022.

Charles Washington – Since entered the league as an undrafted rookie in 2016 with Detroit, has appeared in 65 career games with the Lions (2018-19) and Cardinals 2019-22). Injuries have limited him to two games played in '22.

Marco Wilson – Selected by Arizona in the fourth-round (136th overall) of the 2021 NFL Draft out of Florida. Has started 26 of 27 games played so far in his NFL career. Posted his first career INT and first career TD in Week 6 vs. New Orleans when he picked off a tipped pass at the Saints 38-yard line and returned it for the score.







 Kansas City Chiefs
 14
 9
 14
 7
 44

 Arizona Cardinals
 0
 7
 0
 14
 21

The Cardinals opened the 2022 regular season against the Kansas City Chiefs at State Farm Stadium. The contest reunited AZ head coach Kliff Kingsbury with KC quarterback Patrick Mahomes, whom he recruited to Texas Tech and coached for three seasons there. On this particular afternoon, it was the pupil who led his team to victory with an impressive passing effort. The 2018 league MVP threw for 360 yards and 5 touchdowns with no INTs in steering the Chiefs to a 44-21 win. Kansas City jumped out early with TDs on their first three drives and never looked back. Playing without several regular starters – including DE JJ Watt, WR DeAndre Hopkins, G Justin Pugh – the Cards battled and late in the first half had opportunities to make it a one score game but could not take advantage of them. The victory gave the Chiefs their eight consecutive season with a week 1 win while the Cardinals fell in the regular season opener for the first time in four seasons under Kingsbury and QB Kyler Murray.

Kansas City received the opening kickoff and proceeded to move 75 yards in 11 plays as Mahomes capped the drive with a 9-yard TD pass to TE Travis Kelce. The next Chiefs drive was equally effective, covering 86 yards in 7 plays. It ended on a Mahomes shovel pass to RB Clyde Edwards-Helaire for a 3-yard score that made it 14-0 late in the opening quarter. The Cards desperately needed a scoring drive and Murray delivered. He completed 4 of 5 pass attempts on the ensuing series, the biggest of which was a 24-yarder to WR Greg Dortch that moved it to the KC35. Shortly thereafter, Kyler scampered 21 yards up the middle to the 2, setting up James Conner's TD run that cut the lead in half at 14-7 two minutes into the second quarter. The next drive saw the Chiefs move 71 yards in 10 plays before facing a 4th-n-2 at the 4; KC went for it and Edwards-Helaire's 4-yard completion from Mahomes made it 20-7 after the PAT failed. With 1:05 to go in the half, the Chiefs continued to lead by 13 and took over at their own 20. On the first play from scrimmage, Mahomes connected with WR Juju Smith-Schuster before LB Dennis Gardeck forced a fumble that CB Byron Murphy recovered at the KC43 with :58 left. AZ soon faced a 4th-n-2 at the 43 with turned it over on downs when Murray's pass attempt was incomplete. The Chiefs quickly moved into position for a 54-yard FG try from Harrison Butker, who returned to action after exiting the game via cart in the first quarter. The kick was good and Kansas City took a 23-7 lead into the halftime locker room.

Kansas City's opening possession of the second half also resulted in a TD, this one a 1-yard pass from Mahomes to TE Jody Fortson. The Chiefs increased their lead to 37-7 late in the third on Mahomes' fifth TD pass of the day, this one a 2-yarder to WR Mecole Hardman. Early in the fourth, Murray's 2-yard TD pass to new Cardinals WR – and Murray's former Oklahoma teammate – Marquise Brown was followed by a successful two-point toss to TE Zach Ertz that made it 37-15. After a TD run by Chiefs RB Isiah Pacheco capped the next KC possession, Ertz's 6-yard TD catch from Murray provided the game's final score with 5:11 remaining.

SCORING DRIVES

TEAM	QTR	TIME	SCORING PLAY	KC	ARI	First
Chiefs	1	09:37	T.Kelce 9 yd. pass from P.Mahomes (H.Butker kick) (11-75, 5:23)	7	0	3rd-
Chiefs	1	03:20	C.Edwards-Helaire 3 yd. pass from P.Mahomes (J.Reid kick) (7-86, 4:23)	14	0	4th-
Cardinals	2	13:05	J.Conner 2 yd. run (M.Prater kick) (11-75, 5:15)	14	7	Tota
Chiefs	2	07:32	C.Edwards-Helaire 4 yd. pass from P.Mahomes (kick failed, wr) (11-75, 5:33)	20	7	
Chiefs	2	00:02	H.Butker 54 yd. Field Goal (6-30, 0:33)	23	7	Tota
Chiefs	3	09:55	J.Fortson 1 yd. pass from P.Mahomes (H.Butker kick) (4-75, 2:12)	30	7	Yard
Chiefs	3	03:56	M.Hardman 2 yd. pass from P.Mahomes (H.Butker kick) (8-66, 4:53)	37	7	Rusi
Cardinals	4	12:52	M.Brown 6 yd. pass from K.Murray (K.Murray-Z.Ertz pass) (14-75, 6:04)	37	15	Net
Chiefs	4	07:39	I.Pacheco 3 yd. run (H.Butker kick) (9-66, 5:13)	44	15	Pass
Cardinals	4	05:11	Z.Ertz 6 yd. pass from K.Murray (pass failed) (6-48, 2:28)	44	21	Had

Team Statistics	Chiefs	Cardinals
First Downs	33	18
3rd-Down Eff. (Made/Att/Pct)	5/8/63%	3/12/25%
4th-Down Eff. (Made/Att/Pct)	1/1/100%	3/4/75%
Total Net Yards	488	282
Total Plays	66	63
Yards Per Play	7.4	4.5
Rushes/Net Yards	27/128	22/103
Net Passing	360	179
Pass Attempts/Completions	39/30	38/24
Had Intercepted	0	0
Sacked/Yards Lost	0/0	3/26
Punts/Average	2/54.0	5/51.0
Penalties/Yards	3/25	5/49
Fumbles/Lost	5/1	3/0
Possession Time	34:42	25:18

	KANS	S C	тү сн	IEF	5					ARIZO	NA C	ARDI	NALS	5			
PASSING	AT	T CP	YDS	SK/YD	TD	LG	INT	RTG	PASSING	AT	т ср	YDS	SK/YD	TD	LG	INT	RTG
Patrick Mahomes	3	9 30	360	0/0	5	35	0	144.2	Kyler Murray	3	4 22	193	2/18	2	26	0	99.3
TOTAL	39	9 30	360	0/0	5	35	0	144.2	Trace McSorley		· =	12	1/8	0	10	0	56.2
									TOTAL	3	8 24	205	3/26	2	26	0	94.7
RUSHING		ATT	YDS		AVG		LG	TD	RUSHING		ATT	YD	s	AVG		LG	TD
Isiah Pacheco		12	62		5.2		22	1	Kyler Murray		5	2	9	5.8		21	0
Clyde Edwards-Helaire		7	42		6.0		18	0	Eno Benjamin		4	2	8	7.0		16	0
Jerick McKinnon		4	22		5.5		18	0	James Conner		10	2	6	2.6		8	1
Patrick Mahomes		3	5		1.7		4	0	Trace McSorley		3	2	0	6.7		14	0
Marquez Valdes-Scantling		1	-3		-3.0		-3	0	TOTAL		22	10	3	4.7		21	1
TOTAL		27	128		4.7		22	1									
RECEIVING		NO	YDS		AVG		LG	TD	RECEIVING		NO	YD	5	AVG		LG	TD
Travis Kelce		8	121		15.1		35	1	Greg Dortch		7	63	3	9.0		24	0
JuJu Smith-Schuster		6	79		13.2		20	0	James Conner		5	2	9	5.8		11	0
Marquez Valdes-Scantling		4	44		11.0		17	0	Marquise Brown		4	43	3	10.8		26	1
Clyde Edwards-Helaire		3	32		10.7		25	2	Eno Benjamin		3	33	3	11.0		22	0
Jerick McKinnon		3	27		9.0		18	0	Zach Ertz		2	14	4	7.0		8	1
Mecole Hardman		3	16		5.3		8	1	A.J. Green		2	13	3	6.5		8	0
Skyy Moore		1	30		30.0		30	0	Andy Isabella		1	10)	10.0		10	0
Noah Gray		1	10		10.0		10	0	TOTAL		24	20	5	8.5		26	2
Jody Fortson		1	1		1.0		1t	1									
TOTAL		30	360		12.0		35	5									
TOP DEFENSE		тот	SOLO	AST	SC	к	YDS	INT	TOP DEFENSE		тот	SOLO	AST	SCI	к	YDS	INT
Nick Bolton		10	8	2	0.	.0	0.0	0	Budda Baker		13	7	6	0.	0	0.0	0
L'Jarius Sneed		8	8	0	1.	.0	7.0	0	Jalen Thompson		9	9	0	0.	0	0.0	0
Rashad Fenton		5	4	1	0.	.0	0.0	0	Zaven Collins		7	4	3	0.	0	0.0	0
FIELD GOALS		F	GM/FGA		PERCEN	т		RESULTS	FIELD GOALS		FG	M/FGA		PERCEN	г	F	RESULTS
Harrison Butker			1-1		100.	0		54G			No Field	Goals					
TOTAL			1-1		100.	0											



WEEK 2 Arizona Cardinals 29, Las Vegas Raiders 23 (OT) 61,707 📕 Allegiant Stadium 📕 Sep 18, 2022



12/120

0/0

10/68

2/1

 Arizona Cardinals
 0
 0
 7
 16
 6
 29

 Las Vegas Raiders
 7
 13
 3
 0
 0
 23

The Cardinals made their first-ever appearance at Allegiant Field for a week 2 showdown with the Raiders and it was one for the ages. Vegas jumped out to a 20-0 halftime lead and led 23-7 after 3 quarters. But the gritty Cardinals battled back. And QB Kyler Murray engineered one of the greatest and most improbable comebacks in franchise history. Arizona would score the game's final 22 points, send the contest to overtime with a TD and 2-point conversion as regulation expired, and win it in the extra period with the longest OT return of a fumble in NFL history. It was the franchise's biggest comeback since 1999 and 5th largest ever; it was also the greatest comeback ever against the Raiders.

While the game ended in thrilling fashion for Arizona, its beginning was inauspicious. The Raiders took the opening kickoff, moved 75 yards in 15 plays and Derek Carr's 1-yard TD pass to WR Davante Adams made it 7-0. The next Vegas drive reached the AZ12 in 8 plays before Daniel Carlson's 32-yard FG made it 10-0. The Raiders increased it to 17-0 on their next possession when Carr capped a 7-play, 59-yard drive with his 3-yard scoring pass to TE Darren Waller. With just over 2 minutes to go in the first half, the Cards faced a 3rd-n-2 at the LV42 when Murray's pass attempt to Hollywood Brown was intercepted by CB Amik Robertson. The return set Vegas up it its own 27 with 1:51 to go. That was enough time to move into position for a 55-yard Carlson FG as the half expired that made it 20-0 at intermission. In their history, the Cardinals were 0-88-1 in games they trailed by 20+ points at halftime.

The AZ comeback began on its 2nd offensive series of the 3rd quarter. Murray completed 5 of 7 passes for 66 yards and ended the 79-yard drive with a scoring pass to WR Greg Dortch, a 5-yarder that was his first NFL TD catch. A 47-yard pass interference penalty on the ensuing Vegas possession led to a 25-yard Carlson FG that made it 23-7 late in the 3rd quarter. Two minutes into the 4th, the Cards trailed by 16 but were at the LV11 when they went for it on 4th-n-1. It ended there, though, as Murray's pass was just beyond the reach of TE Zach Ertz. However, 3 straight incompletions led to a punt and more 4th and down 16. They went for it and converted when Brown made a spectacular 1-handed grab at the 1. A play later. RB Darrel Williams punched it in and the Cards went for 2. What happened on that try was unforgettable and vintage Murray; the 08 kept the pass play alive for 20 seconds, snaking around in the backfield for almost 85 total yards before finally outracing the defense to the pylon for a successful conversion. After another Vegas punt, the Cards tothe vegas the 4th-n-1 at the 6 when a defensive holding foul kept the drive going. It set up a 11s-n-goal at the 3 but after 3 incompletions it was 4th-n-4 at the 6 when a defensive holding foul kept the drive going. It set up a 15-n-goal at the 3 but after 3 incompletions it was 4th-n-4 at the Game to 0T and a delay penalty pushed the try back to the 7. It didn't matter. Murray fired a dart to WR AJ Green in the back of the end zone and the game was tied.

AZ won the OT coin toss and advanced to the LV37. They went for it on 4th-n-1 from there but Brown could not hold onto a Murray pass down the left side and the Raiders took over. On the edge of FG range, they faced 2nd-n-10 at the AZ39 when Carr hit WR Hunter Renfrow with a short pass but LB Isaiah Simmons dislodged the ball with a devastating hit. CB Byron Murphy scooped the loose ball and returned it 59 yards down the sideline to clinch the amazing comeback victory.

			SCORING DRIVES			Team Statistics	Cardinals	Raiders
TEAM	QTR	TIME	SCORING PLAY	ARI	LV	First Downs	28	20
Raiders	1	05:22	D.Adams 1 yd. pass from D.Carr (D.Carlson kick) (15-75, 9:38)	0	7	3rd-Down Eff. (Made/Att/Pct)	3/13/23%	6/11/55%
Raiders	2	11:40	D.Carlson 32 yd. Field Goal (9-66, 4:41)	0	10	4th-Down Eff. (Made/Att/Pct)	3/5/60%	0/0/0%
Raiders	2	07:00	D.Waller 3 yd. pass from D.Carr (D.Carlson kick) (7-59, 2:02)	0	17		, ,	, ,
Raiders	2	00:00	D.Carlson 55 vd. Field Goal (9-36, 1:51)	0	20	Total Net Yards	413	324
Cardinals	3	06:03	G.Dortch 5 yd. pass from K.Murray (M.Prater kick) (11-79, 5:27)	7	20	Total Plays	78	61
Raiders	3	01:38	D.Carlson 25 vd. Field Goal (8-68, 4:25)	7	23	Yards Per Play	5.3	5.3
Cardinals	4	08:13	D.Williams 1 vd. run (K.Murray run) (9-54, 3:54)	15	23	Rushes/Net Yards	28/143	21/80
Cardinals	4	00:00	K.Murray 3 vd. run (K.Murray-A.Green pass) (18-73, 4:43)	21	23	Net Passing	270	244
Cardinals	OT	03:51	B.Murphy 59 yd. fumble return	29	23	Pass Attempts/Completions	49/31	39/25
						Had Intercepted	1	0
						Sacked/Yards Lost	1/7	1/8
						Punts/Average	3/45.3	3/53.7

								Fulliples/1					0/0		2/1
								Possessio	n Time			3	36:22		29:47
	ARIZONA	CARDI	NAL	s				LAS VE	GAS	S RAI	DERS	5			
PASSING		P YDS	SK/YD	TD	LG IN	T RTG	PASSING	ATT		YDS	SK/YD	TD	LG	INT	RTG
Kyler Murray	49	31 277	1/7	1	29	1 76.7	Derek Carr	39	25	252	1/8	2	23	0	99.5
TOTAL	49 3	1 277	1/7	1	29	1 76.7	TOTAL	39	25	252	1/8	2	23	0	99.5
RUSHING	ATT	YDS	;	AVG	LG	TD	RUSHING		ATT	YDS		AVG	I	LG	TD
Darrel Williams	8	59	1	7.4	30	1	Josh Jacobs		19	69		3.6		13	0
Eno Benjamin	8	31		3.9	7	0	Derek Carr		1	ç		9.0		9	0
Kyler Murray	5	28		5.6	10	1	Zamir White		1	2		2.0		2	0
James Conner	7	25	i	3.6	6	0	TOTAL		21	80		3.8	:	13	0
TOTAL	28	143		5.1	30	2									
RECEIVING	NO	YDS		AVG	LG	TD	RECEIVING		NO	YDS		AVG		LG	TD
Zach Ertz	8	75		9.4	16	0	Hunter Renfrow		7	59		8.4		20	0
Marquise Brown	6	68		11.3	24	0	Darren Waller		6	50		8.3		19	1
Greg Dortch	4	55		13.8	29	1	Mack Hollins		5	66		13.2		23	0
Eno Benjamin	3	20		6.7	9	0	Foster Moreau		3	30		10.0		19	0
A.J. Green	3	16		5.3	10	0	Davante Adams		2	12		6.0		11	1
James Conner	2	26		13.0	21	0	Ameer Abdullah		1	23		23.0		23	0
Andre Baccellia	2	12		6.0	11	0	Josh Jacobs		1	12		12.0		12	0
Darrel Williams	2	3		1.5	2	0	TOTAL		25	252		10.1	:	23	2
Stephen Anderson	1	2		2.0	2	0									
TOTAL	31	277		8.9	29	1									
TOP DEFENSE	тот	SOLO	AST	SCK	YDS	INT	TOP DEFENSE	1	тот	SOLO	AST	SCK		YDS	INT
Jalen Thompson	10	7	3	0.0	0.0	0	Divine Deablo		16	6	10	0.0)	0.0	0
Zaven Collins	8	5	3	0.0	0.0	0	Jayon Brown		12	8	4	0.0)	0.0	0
Budda Baker	6	5	1	0.0	0.0	0	Nate Hobbs		11	9	2	0.0)	0.0	0
FIELD GOALS		FGM/FGA		PERCENT		RESULTS	FIELD GOALS		FGM	/FGA	PEF	RCENT		F	RESULTS
	No Fi	eld Goals					Daniel Carlson TOTAL			3-3 3-3		100.0 1 00.0		32G, 5	55G, 25G

Penalties/Yards

Fumbles/Lost







Los Angeles Rams 10 20 3 7 0 Arizona Cardinals 0 6 3 3 12

In a match-up of 1-1 teams, the defending Super Bowl champion Rams came to State Farm Stadium and jumped out to an early 13-0 lead, thanks to a pair of field goals and a TD. The Cardinals would respond with the game's next three scores. They were lengthy drives of 19, 17 and 16 plays that produced FGs rather than TDs but it still got AZ to within 4 points late in the third guarter. However, LA's second TD of the day made it 20-9 and the Cards would only be able to close to within 8 before running out of time. QB Kyler Murray set career highs in completions (37) and attempts (58) and his favorite target was Marquise Brown. The WR racked up 140 yards on a career-best 14 receptions, a total that tied the 2nd most in franchise history.

The Rams forced a punt on the Cardinals' game opening drive and LA's Michael Hoecht got a hand on it to set the visitors up at the AZ35. Arizona's defense rose to the challenge and limited the Rams to a 22-yard Matt Gay FG that made it 3-0. Following a 3-n-out from the AZ offense, the Rams took over their own 42. Six plays later they had it at the AZ20 when WR Cooper Kupp went in motion, took a handoff from QB Matthew Stafford and raced around the left end for 20 yards and a TD that made it 10-0. Gay's 40-yard FG capped LA's next drive and put the Rams up 13-0 early in the 2And quarter. With 11:21 left in the Alf, AZ took over at its own 30 and down 13-0. The Cards would move 65 yards in 19 plays, converting a pair of 4th downs on a much-needed drive. It would reach the 5 but no further and Matt Prater's 23-yard FG made it 13-3 with 1:51 before halftime. After forcing another 3-n-out by the LA offense, the Cards took over at their own 28 with :48 left in the first half. Murray moved them 47 yards, the biggest chunk of which came on a 30-yard completion to WR Greg Dortch on the last play before Prater's 45-yard FG made it 13-65 at intermission.

Arizona opened the 2nd half by forcing a 3-n-out that included a JJ Watt sack of Stafford. The Cards offense then took over at its own 11 and soon faced a 4th-n-1 at the 20; they went for it and RB James Antoin opened the 2nd had by forcing a 3-n-but that included a 33 wat sack of scalable. The Cards of bether took over at its own 11 and soon faced a 41-n-1 at the 20 by they were for it and the Sames Conner converted. The drive would reach the LA31 and Prater's 31 straight FG – this one from 49 – made it a 4-point game with 5:10 to go in the 3rd quarter. On the ensuing LA possession, the Rams soon faced a 3rd-n-11 from their own 24 when Stafford escaped a sack from LB Zaven Collins and hit Cupp for 11 and the first down. A screen to TE Tyler Higbee picked up 26 yards and Cam Akers' 14-yard TD run ended the drive to put LA up 20-9 with 16 minutes to play. With 11:30 remaining, the Cards had reached the LA26 where they went for it on 4th-n-4 but Murray's pass attempt to Brown was batted away. Up 11 with 7 minutes to go, the Rams advanced to AZ1 and poised to put the game away; however, S Budda Baker forced an Akers fumble that Jalen Thompson recovered to keep it a 2-possesion game. Murray would move AZ to the LA13 in 16 plays – the longest of which was 14 yards – and Prater's 31-yard FG with 1:07 pulled the Cards to within 8. They would need an onside kick recovery to keep their hopes alive but the Rams dashed them by successfully corralling the kick.

LAR

3 10

13

13

13

13

20

20

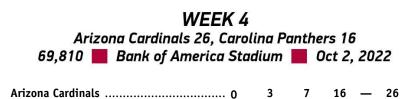
			SCORING DRIVES
TEAM	QTR	TIME	SCORING PLAY
Rams	1	09:45	M.Gay 22 yd. Field Goal (8-31, 3:49)
Rams	1	04:00	C.Kupp 20 yd. run (M.Gay kick) (7-58, 4:50)
Rams	2	13:23	M.Gay 40 yd. Field Goal (6-58, 3:08)
Cardinals	2	01:51	M.Prater 23 yd. Field Goal (19-65, 9:30)
Cardinals	2	00:02	M.Prater 43 yd. Field Goal (8-47, 0:46)
Cardinals	3	05:10	M.Prater 49 yd. Field Goal (16-58, 7:47)
Rams	3	01:00	C.Akers 14 yd. run (M.Gay kick) (8-75, 4:10)
Cardinals	4	01:07	M.Prater 31 yd. Field Goal (17-84, 5:32)

	Team Statistics	Rams	Cardinals
ARI	First Downs	15	23
0	3rd-Down Eff. (Made/Att/Pct)	3/8/38%	6/18/33%
0	4th-Down Eff. (Made/Att/Pct)	0/0/0%	4/5/80%
0 3	Total Net Yards	339	365
5	Total Plays	46	81
9	Yards Per Play	7.4	4.5
9	Rushes/Net Yards	20/100	21/70
12	Net Passing	239	295
	Pass Attempts/Completions	25/18	58/37
	Had Intercepted	, 0	0
	Sacked/Yards Lost	1/10	2/19
	Punts/Average	3/45.0	4/40.0
	Penalties/Yards	6/35	6/50
	Fumbles/Lost	1/1	1/0
	Possession Time	26:04	33:56

PASSING	ATT	CP	YDS	SK/YD	TD	LG	INT	RTG
Matthew Stafford	25	18	249	1/10	0	32	0	103.6
TOTAL	25	18	249	1/10	0	32	0	103.6
RUSHING		ATT	YDS		AVG		LG	TC
Cam Akers		12	61		5.1		14t	1
Cooper Kupp		1	20		20.0		20t	1
Darrell Henderson Jr.		4	17		4.3		7	(
Matthew Stafford		3	2		0.7		4	0
TOTAL		20	100		5.0		20T	2
RECEIVING		NO	YDS		AVG		LG	т
Ben Skowronek		4	66		16.5		32	(
Tyler Higbee		4	61		15.3		26	(
Cooper Kupp		4	44		11.0		14	(
Brandon Powell		3	27		9.0		16	(
Allen Robinson II		2	23		11.5		15	(
Kendall Blanton		1	28		28.0		28	(
TOTAL		18	249		13.8		32	0
TOP DEFENSE	TO	т	SOLO	AST	SCI	(YDS	IN
Derion Kendrick		9	9	0	0.0)	0.0	
Bobby Wagner		9	6	3	0.0)	0.0	,
Jalen Ramsey	:	В	8	0	0.0)	0.0	(
FIELD GOALS		FGI	M/FGA		PERCENT			RESULTS
Matt Gay			2-2		100.0			22G, 400
TOTAL			2-2		100.0			

PASSING	ARIZON	СР	YDS	SK/YD	TD	LG	INT	RTG
Kyler Murray	58	37	314	2/19	0	30	0	77.8
TOTAL	58	37	314	2/19	0	30	0	77.8
RUSHING		ATT	YDS		AVG	I	LG	TD
James Conner		13	39		3.0		10	0
Eno Benjamin		5	16		3.2		9	0
Kyler Murray		2	8		4.0		6	0
Darrel Williams		1	7		7.0		7	0
TOTAL		21	70		3.3	1	10	0
RECEIVING		NO	YDS		AVG	I	LG	TD
Marquise Brown		14	140		10.0	1	20	0
Greg Dortch		9	80		8.9	3	30	0
Zach Ertz		6	45		7.5		12	0
James Conner		3	18		6.0		7	0
Andre Baccellia		2	13		6.5		10	0
Eno Benjamin		2	7		3.5		6	0
Andy Isabella		1	11		11.0		11	0
TOTAL		37	314		8.5	3	30	0
TOP DEFENSE	тот		SOLO	AST	SCK		YDS	INT
Budda Baker	8	;	5	3	0.0		0.0	0
Jalen Thompson	7		5	2	0.0		0.0	0
Zaven Collins	4		4	0	0.0		0.0	0
FIELD GOALS		FGM/FGA			PERCENT			ESULTS
Matt Prater		4	-4	100.	D	23G	, 43G, 4	9G, 31G
TOTAL		4-4			100.0			







3/56.7

7/61

2/0

38:35

4/52.3

6/76

2/1

21:25

Carolina Panthers 0 The Cardinals traveled to Carolina for a week 4 match-up of teams desperately trying to even their record at 2-2. Arizona had not won a regular season game there since 2002 and the Panthers had won 6 straight in the series. Through two quarters, it looked like they were on their way to making it 7 and took a 10-3 lead into halftime. But the Cards ran off 23 points in the second half as Kyler Murray threw two Tos and ran for another. The AZ defense, meanwhile, was exceptional throughout; it created three takeaways and generally harassed Panthers QB Baker Mayfield all afternoon while limiting RB Christian McCaffrey to 27 rushing yards on 8 attempts. Leading that effort was DE Zach Allen who had a career-day; he finished with 6 tackles, a sack, three knockdowns, two QB hits and a tackle for loss. All of it added up to a 26-16 win that continued Arizona's success on the road with 10 wins in its last 11 opportunities.

10

6

0

16

On their first possession of the game, the Panthers were stopped on a 3rd-n-1 Mayfield QB sneak and went for it on 4th-n-inches from their own 39; led by LB Zaven Collins, the Cards D stopped McCaffrey and the offense took over. The Cards reached the Carolina 10 where they faced a 4th-n-1 themselves but WR Rondale Moore was tackled behind the line of scrimmage and the threat was extinguished. The game remained scoreless into the 2nd quarter before the Panthers defense created its first points. On 3rd-n-6 from the AZ31, LB Frankie Luvi intercepted a Murray pass intended for Hollywood Brown and returned it 33 yards for a 10. The next series saw the Cards of for it again on 4th-n-1 - this time from their own 42 – but turned it over on downs when the snap went over Murray's head. That gave it back to the Panthers at the AZ42 with 9:02 to go before halftime but they would soon return it. A fumbled exchange between Mayfield and WR Rashard Higgins was recovered by Arizona LB Ben Niemann at the AZ35. The Cards offense then went 50 yards in 8 plays and pull to within 7-3 on Matt Prater's 33-yard FG with 3:34 left in the 2nd quarter. S Jalen Thompson's INT gave the offense the AZ18 with 1:05 to go in the half. After a 3-n-out, Carolina took over at its own 35 with :21 left and advanced to the AZ36 on 4 completions before Eddy Pineiro's 54-yard FG as the half expired made it 10-3.

Carolina got the ball to start the 2nd half but on its 3rd play from scrimmage, Allen's 9-yard sack of Mayfield forced a punt. The Cards would then tie the game with a 9-play, 89-yard TD drive. Key plays were a 22-yard reception by TE Zach Ertz and a 37-yard defensive pass interference penalty drawn by WR Marquise Brown. Ertz ended it with a TD pass from Murray on 3rd-n-goal from the 2. After again forcing a Panther punt, the Cards embarked on another long drive, this one consuming 9:26 and extending into the 4th quarter. Matt Prater capped it with his 39-yard FG that gave AZ its first lead at 13-10. On the next play from scrimmage, DE J.J. Watt deflected a Mayfield pass into the air where LB Dennis Gardeck caught it and returned his first career INT 24 yards to the Carolina 5. A play later, Murray ran it in around the right side for a 4-yard TD that made it 20-10 with 10:26 left in the game. Carolina's ensuing series ended when Allen knocked down another Mayfield pass, this time on 4th-n-1 at the CAR 31. Two plays later on 3rd-n-3 from the 23, Murray hit Brown with an over-the-shoulder throw and the WR artfully tapped his toes just inside the end zone. The connection put AZ up 26-10 with 7:37 to play and the game's only other score came on a Mayfield-to-McCaffrey TD pass of 13 yards.

			SCORING DRIVES			Team Statistics	Cardinals	Panthers
TEAM	QTR	TIME	SCORING PLAY	ARI	CAR	First Downs	20	11
Panthers	2	12:13	F.Luvu 33 yd. interception return (E.Pineiro kick)	0	7	3rd-Down Eff. (Made/Att/Pct)	6/15/40%	
Cardinals	2	03:34	M.Prater 33 yd. Field Goal (8-50, 3:19)	3	7	4th-Down Eff. (Made/Att/Pct)	0/2/0%	, ,
Panthers	2	00:00	E.Pineiro 54 yd. Field Goal (5-29, 0:21)	3	10	Total Net Yards	, ,	, ,
Cardinals	3	07:42	Z.Ertz 2 yd. pass from K.Murray (M.Prater kick) (9-89, 5:08)	10	10		338	
Cardinals	4	11:22	M.Prater 39 vd. Field Goal (15-57, 9:26)	13	10	Total Plays	70	
Cardinals	4	10:26	K.Murray 4 yd. run (M.Prater kick) (2-5, 0:42)	20	10	Yards Per Play	4.8	4.3
Cardinals	4	07:37	M.Brown 23 yd. pass from K.Murray (pass failed) (3-31, 1:36)	26	10	Rushes/Net Yards	37/132	13/40
Panthers	4	04:47	C.McCaffrey 13 vd. pass from B.Mayfield (pass failed) (9-74, 2:50)	26	16	Net Passing	206	180
						Pass Attempts/Completions	32/23	36/22
						Had Intercepted	1	2
						Sacked/Yards Lost	1/1	2/17

PASSING	ATT	CP	YDS	SK/YD	TD	LG I	NT RTG
Kyler Murray	32	23	207	1/1	2	23t	1 96.7
TOTAL	32	23	207	1/1	2	23T	1 96.7
RUSHING		ATT	YD	s	AVG	LG	TC
James Conner		15	5	5	3.7	8	(
Eno Benjamin		5	3	6	7.2	15	(
Kyler Murray		12	2	6	2.2	10	1
Darrel Williams		4	1	9	4.8	13	(
Rondale Moore		1	-	4	-4.0	-4	(
TOTAL		37	13	2	3.6	15	1
RECEIVING		NO	YDS	5	AVG	LG	TC
Marquise Brown		6	88	3	14.7	23t	1
Zach Ertz		6	47	,	7.8	23	1
Trey McBride		3		i i	8.0	11	0
James Conner		3		2	7.3	14	(
Rondale Moore		3	11	L	3.7	7	(
Eno Benjamin		1	9)	9.0		0
Greg Dortch		1	6	5	6.0	6	(
TOTAL		23	207	'	9.0	23T	2
TOP DEFENSE	TO.	г	SOLO	AST	SCK	YDS	5 IN1
Zaven Collins	1	8	6	2	0.0	0.0) (
Zach Allen		5	3	3	1.0	9.0) (
Budda Baker	1	5	2	3	0.0	0.0) (
FIELD GOALS		FG	M/FGA		PERCENT		RESULTS
Matt Prater			2-2		100.0		33G, 390
TOTAL					100.0		

	CAROLIN	A P	ΑΝΤΙ	HER	S			
PASSING	ATT	СР	YDS	SK/YD	TD	LG	INT	RTG
Baker Mayfield	36	22	197	2/17	1	34	2	61.9
TOTAL	36	22	197	2/17	1	34	2	61.9
RUSHING	A	π	YDS		AVG		LG	TD
Christian McCaffrey		8	27		3.4		10	0
DJ Moore		1	11		11.0		11	0
D'Onta Foreman		1	2		2.0		2	0
Baker Mayfield		2	0		0.0		0	0
Laviska Shenault Jr.		1	0		0.0		0	0
TOTAL	:	13	40		3.1		11	0
RECEIVING	N	0	YDS		AVG		LG	TD
Christian McCaffrey		9	81		9.0		34	1
DJ Moore		6	50		8.3		16	0
Tommy Tremble		3	34		11.3		16	0
Robbie Anderson		3	26		8.7		13	0
Ian Thomas		1	6		6.0		6	0
TOTAL	2	2	197		9.0		34	1
TOP DEFENSE	тот		0L0	AST	SCK		YDS	INT
Frankie Luvu	11	~	6	5	0.0		0.0	1
Shaq Thompson	8		3	5	0.0		0.0	0
Brian Burns	7		4	3	1.0		1.0	0
FIELD GOALS		FGM/FGA		PERCENT				RESULTS
Eddy Pi⊠eiro		1-1		100.0) 54		54G
TOTAL			100.0					

Punts/Average

Fumbles/Lost

Penalties/Yards

Possession Time

Sacked/Yards Lost

Punts/Average

Penalties/Yards

Possession Time

Fumbles/Lost







2/21

3/30

1/0

34:39

4/46.0

1/11

4/49.0

2/15

0/0

25:21

 Philadelphia Eagles
 7
 7
 3
 3
 20

 Arizona Cardinals
 0
 10
 0
 7
 17

In week 5, the NFL's only remaining undefeated team came to State Farm Stadium when the 2-2 Cardinals hosted the 4-0 Philadelphia Eagles. The visitors took an early 14-0 but the Cards battled back to tie it at 17 in the 4th. After Philly went up 3 on a go-ahead FG with 1:45 to play, Arizona had a chance to send the game into 0T but a 43-yard FG try in the closing seconds was wide right. The Cardinals defense was exceptional holding Philadelphia to a season-low 20 points and just 6 in the second half. Marquise Brown led the Cards with 78 receiving yards on 8 catches with a TD.

The Eagles drew first blood with a TD on their opening offensive possession. Completions of 14 & 10 yards to TE Dallas Goedert were followed by two to WR AJ Brown (15 & 11) that kept the 11-play, 64-yard drive going. QB Jalen Hurts capped it with his 1-yard QB keeper and Philly led 7-0. On the next play from scrimmage, Kyler Murray's pass down the deep middle intended for Brown was intercepted by SC J Gardner-Johnson, setting the Eagles up at their own 35. However, they would not capitalize as Arizona's defense sent them 3-n-out. Late in the opening quarter, Philly faced a 3rd-n-12 at its own 11 but Hurts found DeVonta Smith for 22 to the 33. A 20-yard connection between those 2 followed and the 16-play, 87-yard drive ultimately concluded with another 1-yard TD sneak. AZ seemed to seize some momentum on the opening play of the next Philly drive when S Jalen Thompson picked a Hurts pass across the middle but replay overturned it. The Cards still sent the Eagles 3-n-out and following the punt took over at their own 43 for their best field position of the day. A 13-yard James Conner run moved it to the 44 and was followed by a 14-yard Brown catch to the PHI32. On 3rd-n-2 from the 25, Murray found Brown in the middle of the field and the speedy WR slipped a tackle before racing into the end zone. AZ forced another Eagles punt and took over at its own 1 but ran a fake instead; the snap went to the up-back, RB Darrell Williams, who ran for 7 and picked up the first down. The very lengthy drive (16 plays, 91 yards) took 9:38 off the clock and Matt Amendola's 20-yard FG as the half expired trimmed Philly's lead to 14-10. Amendola was signed during the week as a replacement for the team's regular kicker, Matt Prater (hip).

Philly increased its lead to 17-10 on the opening drive of the 3rd quarter when Cameron Dicker's 42-yard FG capped a 10-play, 51-yard drive. After the teams traded punts, AZ took over at its own 10 in the final minute of the 3rd quarter. Injuries to starting RB James Conner as well as back-ups Darrell Williams and Jonathan Ward, left Eno Benjamin as the Cardinals only available RB. Thanks largely to Murray completing all 6 of his pass attempts on the drive (for 58 yards), AZ reached the PHI11 in 11 plays; from there Benjamin ran it in to tie the game with 9:43 to go in the game. Hurts then led the Eagles into AZ territory and with 4:28 left, they faced 3rd-n-12 at the Cards 36; they picked it up thanks to a 16-yard Hurts-to-Goedert completion. The drive would reach the AZ5 and Dicker's 23-yard FG put Philly up 20-17. After the kickoff, the Cards took over at their own 25 with 1:45 to go and no timeouts. A 15-yard Murray run and 4 completions covered 31 yards, taking the Cards to the PHI24 with :36 left. A Murray burst up the middle appeared to gain 10+ yards on 2nd-n-10 and the Cards stopped the clock with a spike with :22 left. However, officials spotted it as just a 9-yard gain and after the spike it was 4th-n-1 at the 25. AZ sent out the FG unit to tie it but Amendola's 43-yard attempt sailed right.

			SCORING DRIVES			Team Statistics	Eagles	Cardinals
TEAM	QTR	TIME	SCORING PLAY	PHI	ARI	First Downs	24	23
Eagles	1	08:02	J.Hurts 1 yd. run (C.Dicker kick) (11-64, 4:13)	7	0	3rd-Down Eff. (Made/Att/Pct)	6/13/46%	8/14/57%
Eagles	2	10:11	J.Hurts 1 yd. run (C.Dicker kick) (16-87, 7:20)	14	0	4th-Down Eff. (Made/Att/Pct)	1/1/100%	1/1/100%
Cardinals	2	05:24	M.Brown 25 yd. pass from K.Murray (M.Ammendola kick) (6-57, 2:16)	14	7	Total Net Yards	357	363
Cardinals	2	00:00	M.Ammendola 20 yd. Field Goal (16-91, 3:22)	14	10			
Eagles	3	09:57	C.Dicker 42 vd. Field Goal (10-51, 5:03)	17	10	Total Plays	71	69
Cardinals	4	09:43	E.Benjamin 11 yd. run (M.Ammendola kick) (12-90, 5:37)	17	17	Yards Per Play	5.0	5.3
Eagles	4	01:45	C.Dicker 23 yd. Field Goal (17-70, 7:58)	20	17	Rushes/Net Yards	33/139	26/124
91						Net Passing	218	239
						Pass Attempts/Completions	36/26	42/28
						Had Intercepted	0	1

Р	HILADE	LPF	IIA EA	GLE	S					ARIZON		ARDI	NALS	5			
PASSING	ATT	СР		SK/YD	TD	LG	INT	RTG	PASSING	ATT	CP	YDS	SK/YD	TD	LG	INT	RTG
Jalen Hurts	36	26	239	2/21	0	31	0	89.9	Kyler Murray	42	28	250	1/11	1	28	1	80.5
TOTAL	36	26	239	2/21	0	31	0	89.9	TOTAL	42	28	250	1/11	1	28	1	80.5
RUSHING		ATT	YDS		AVG		LG	TD	RUSHING		ATT	YDS		AVG		LG	TD
Jalen Hurts		15	61		4.1		17	2	James Conner		9	55		6.1		17	0
Miles Sanders		15	58		3.9		12	0	Kyler Murray		4	42		10.5		15	0
Kenneth Gainwell		3	20		6.7		11	0	Eno Benjamin		8	25		3.1		11t	1
TOTAL		33	139		4.2		17	2	Darrel Williams		3	9		3.0		7	0
									Rondale Moore		2	-7		-3.5		-2	0
									TOTAL		26	124		4.8		17	1
RECEIVING		NO	YDS		AVG		LG	TD	RECEIVING		NO	YDS		AVG		LG	TD
DeVonta Smith		10	87		8.7		22	0	Marquise Brown		8	78		9.8		25t	1
Dallas Goedert		8	95		11.9		31	0	Rondale Moore		7	68		9.7		28	0
A.J. Brown		3	32		10.7		15	0	Zach Ertz		6	48		8.0		11	0
Quez Watkins		3	19		6.3		7	0	Eno Benjamin		3	28		9.3		16	0
Miles Sanders		2	6		3.0		8	0	A.J. Green		3	20		6.7		9	0
TOTAL		26	239		9.2		31	0	James Conner		1	8		8.0		8	0
									TOTAL		28	250		8.9		28	1
TOP DEFENSE	TO.	т	SOL0	AST	SC	к	YDS	INT	TOP DEFENSE	т	от	SOL0	AST	SCI	<	YDS	INT
C.J. Gardner-Johnson	10	D	10	0	0.	0	0.0	1	Isaiah Simmons		13	8	5	0.0	C	0.0	0
Darius Slay	9	9	7	2	0.	0	0.0	0	Byron Murphy Jr.		9	7	2	0.5	5	5.0	0
T.J. Edwards	8	В	5	3	0.	0	0.0	0	Marco Wilson		8	7	1	0.0	D	0.0	0
FIELD GOALS		FGI	M/FGA		PERCENT	г	F	RESULTS	FIELD GOALS		FGM	/FGA	F	PERCENT		1	RESULTS
Cameron Dicker			2-2		100.0)	4	2G, 23G	Matt Ammendola			1-2		50.0		20	G, 43WR
TOTAL			2-2		100.0)			TOTAL			1-2		50.0			

ARIZONA CARDINALS

YDS

222

YDS

100

37

144

YDS

70

49

68

28

222

AST

4

4

SOLO

FGM/FGA

1-1

1-1

4

ATT CF

37 23

37 23 222

ATT

10

15

28

NO

6

5

3

2

23

тот

8

8

SK/YD

. 6/51

6/51

TD LG

0

AVG

10.0

2.5

2.3

5.1

AVG

10.0

8.2

13.6

9.3

3.5

9.7

SCK

2.0

1.0

0.0

PERCENT

100.0

100.0

32

32 0

INT

1

1

I G

42

6

42

LG

32

26

26

12

32

5

YDS

18.0

6.0

0.0

RTG

67.6

67.6

TD

0

0

0

0

TD

0

0

0

0

0

0

INT

0

0

0

RESULTS

23G







0

5/37

6/44

2/1

6/48.8

6/51

4/40.5

6/53

3/1

Arizona Cardinals 3 0 6 0 9 Seattle Seahawks 3 3 7 19 6

On a warm, sunny week 6 afternoon in Seattle, the Cardinals faced the Seahawks in a match-up of 2-3 teams that were playing for a share of the division lead. Each team would produce just one touchdown but Seattle complemented theirs with 4 Jason Meyers FGs while the Cardinals turned it over on downs 3 times when going for it on 4th-n-short situations inside the SEA 30. After losing 3 RBs to injury the week before, the Cardinals offense started the game without C Rodney Hudson and soon lost G Justin Pugh to injury. Arizona's defense was again exceptional, limiting Seattle to 19 points and just one touchdown. But that one TD and the 4 FGs were enough for Seattle to secure a 19-9 win on this day to secure the win.

Arizona opened the game by taking the opening kickoff and marching deep into Seattle territory thanks to a pair of big gains on 3rd down. The first came when Kyler Murray converted a 3rd-n-4 from the AZ25 with his 42-yard run to the SEA33. Then on 3rd-6 from the SEA26, a 23-yard catch-and-run by WR Rondale Moore took it to the 3. That set-up Matt Amendola's 23-yard FG that gave Arizona a 3-0 lead and its first opening quarter points of the season. Seattle responded with a FG drive of its own and Jason Myers' 39-yard kick tied the game with 6:41 left in the first quarter; 47 of the drive's 54 yards came on consecutive Kenneth Walker runs of 17 and 34 yards. On the first play of the 2nd quarter, the Cards went for it on 4th-n-4 from the SEA20 but turned it over on downs when Murray's pass was incomplete. Midway thru the 2nd quarter, Seattle marched to the AZ7 and faced a 3rd-n-2. DT Rashard Lawrence tackled Walker in the backfield for a 2-yard loss and Myers' 27-yard FG put the Seahawks up 6-3. With 0:55 left in the first half, Seattle took over at its own 32 with one timeout. A 22-yard Marquise Goodwin reception on the drive's first play was followed by Smith's 24-yard scramble to the AZ22 . The Seahawks would reach the 15 but no further and Myers' 3rd FG of the game – this one a 34-yarder – made it 9-3 at intermission.

After forcing a Seattle 3-n-out to open the 3rd quarter, Arizona again advanced deep into Seahawks territory. The biggest plays were a 14-yard Moore reception and a 15-yard Murray run. The Cards faced 4th-n-2 at the 27 and again went for it but under pressure, Murray was forced into an incompletion. Seattle took over from there and received the benefit of a roughing the passer call as well as a defensive holding flag that wiped out a 3rd down stop. Myers' 4th FG of the day (32 yards) would end the drive and put the Seahawks up 12-3 with 4:11 left in the 3rd quarter. On the first play of the next drive, Murray hit Zach Ertz for a 21-yard gain to the SEA43. On 3rd-n-6 from the SEA39, Murray scrambled for the first down but fumbled at the end of the run and Seattle recovered at its own 19. AZ's defense sent the Seahawks 3-n-out, including a sack by rookie LB Myjai Sanders that backed it up to the 10 and forced a Seattle punt from its own end zone. On a frenetic play, LB Ezekiel Turner hit punter Michael Dickson forcing a fumble that S Chris Banjo recovered for a TD. After the PAT kick failed, the Cards trailed 12-9 in the final minute of the 3rd quarter. The Seahawks responded by moving 75 yards in 7 plays and capped it with their first and only TD of the day, an 11-yard Walker run around the left end. Trailing by 10 early in the 4th, the Cards would again advance deep into Seattle territory and again went for it on a 4th-n-short; this time it was 4th-n-2 at the 23 and SEA ended the threat with a sack. The AZ defense would force 3-n-outs on the next two Seattle possessions but the offense could not take advantage and the game ended in a 19-9 Seahawks win.

			SCORING DRIVES			Team Statistics	Cardinals S	Seahawks
TEAM	QTR	TIME	SCORING PLAY	ARI	SEA	First Downs	15	19
Cardinals	1	10:20	M.Ammendola 23 yd. Field Goal (10-76, 4:40)	3	0	3rd-Down Eff. (Made/Att/Pct)	4/16/25%	4/14/29%
Seahawks	1	06:41	J.Myers 39 yd. Field Goal (8-54, 3:39)	3	3	4th-Down Eff. (Made/Att/Pct)	1/5/20%	0/1/0%
Seahawks	2	06:05	J.Myers 27 yd. Field Goal (10-51, 4:44)	3	б	Total Net Yards	, ,	, ,
Seahawks	2	00:00	J.Myers 34 yd. Field Goal (7-53, 0:55)	3	9		315	296
Seahawks	3	04:11	J.Myers 32 yd. Field Goal (9-58, 5:00)	3	12	Total Plays	71	66
Cardinals	3	00:54	C.Banjo fumble recovery in end zone (kick failed, wl)	9	12	Yards Per Play	4.4	4.5
Seahawks	4	13:24	K.Walker 11 vd. run (J.Myers kick) (7-75, 2:30)	9	19	Rushes/Net Yards	28/144	30/136
			, , , , , , , , , , , , , , , , , , ,			Net Passing	171	160
						Pass Attempts/Completions	37/23	31/20

	SEATTL	.E SE	AHA'	WKS			
PASSING	ATT	СР	YDS	SK/YD	TD	LG INT	R
Geno Smith	31	20	197	5/37	0	22 0	82
TOTAL	31	20	197	5/37	0	22 0	82
RUSHING		ATT	YDS		AVG	LG	I
Kenneth Walker III		21	97		4.6	34	
Geno Smith		б	48		8.0	24	
DeeJay Dallas		2	1		0.5	2	
Michael Dickson		1	-10		-10.0	-10	
TOTAL		30	136		4.5	34	
RECEIVING		NO	YDS		AVG	LG	
Noah Fant		6	45		7.5	15	
Dee Eskridge		3	39		13.0	16	
DK Metcalf		2	34		17.0	17	
Marquise Goodwin		2	26		13.0	22	
Tyler Lockett		2	17		8.5	10	
Kenneth Walker III		2	13		6.5	7	
Colby Parkinson		2	11		5.5	7	
Will Dissly		1	12		12.0	12	
TOTAL		20	197		9.9	22	
TOP DEFENSE	тс	от	SOLO	AST	SCK	YDS	I
Jordyn Brooks	1	1	6	5	0.0	0.0	
Coby Bryant		8	5	3	0.0	0.0	
Ryan Neal		7	6	1	1.0	6.0	
FIELD GOALS		FGM/FO	δA	PERCEN	т		RESUL
Jason Myers		4	-4	100.	.0	39G, 27G,	34G, 3
TOTAL		4	-4	100.	0		

Had Intercepted

Punts/Average

Fumbles/Lost

Penalties/Yards

Sacked/Yards Lost

PASSING

TOTAL

TOTAL

RECEIVING

Rondale Moore

Marguise Brown

Eno Beniamin

TOP DEFENSE

Zaven Collins

Markus Golden

FIELD GOALS

TOTAL

Matt Ammendola

Jalen Thompson

A.J. Green

TOTAL

Zach Ertz

RUSHING

Kyler Murray

Eno Benjamin

Keaontay Ingram

Kyler Murray







 New Orleans Saints
 7
 7
 3
 17
 34

 Arizona Cardinals
 3
 25
 7
 7
 42

In a Thursday night match-up vs. New Orleans, the Cardinals improved to 3-4 on the season with a 42-34 victory. They trailed 14-6 with 2:30 to play in the 2nd quarter but exploded for 22 points before halftime in a frenetic, game-changing sequence. Two of the three scores came 62 seconds apart on INT return TDs off Andy Dalton, first by CB Marco Wilson and then by LB Isaiah Simmons. Overall the Cards enjoyed a 3-0 advantage in turnovers. The team was also bolstered tremendously by the return of WR DeAndre Hopkins who had 10 receptions for 103 yards in his first action after missing the first 6 games due to suspension. RB Eno Benjamin had the best game of his career, rushing 12 times for 92 yards with a TD as well as a 2-point conversion. QB Kyler Murray was 20-10 passing for 204 yards and ran for 30 yards on 7 carries while playing turnover-free football.

The high-scoring game's point production began early. On the 4th play from scrimmage, Dalton connected down the deep middle with WR Rashid Shaheed for a 53-yard TD. On the ensuing AZ drive, a 31-yard completion to WR Rondale Moore moved it to the N037. That set-up a 50-yard FG by Rodrigo Blankenship in his first attempt while filling in for the injured Matt Prater. Leading 7-3, the Saints advanced to the AZ10 on their next drive but on 3rd-n-8 from there, Dalton's pass was picked off in the end zone by CB Antonio Hamilton. A 17-yard Murray run was followed by a 45-yarder from Benjamin, setting up Blankenship's 28-yard FG that made it 7-6 early in the 2nd quarter. The Saints responded with a drive that ended on a 3-yard Dalton TD pass to Taysom Hill; it was set-up by a 64-yard catch-n-run from WR Kevin White. Thanks to 6-for-6 passing by Murray, the Cards would move deep into Saints territory on their next drive and went for it on 4th-n-1 at the 4. Murray ran for 2 to the 2 and a play later, rookie RB Keontay Ingram punched it in; that score and Benjamin's run on the 2-point try tied the game at 14 with 2:28 left in the half. On the 2nd play of the ensuing series, Dalton's pass across the middle deflected off the hands WR Marquez Callaway and into the arms of Wilson who raced 38 yards before a leaping dive into the end zone. Now trailing 20-14, the Saints faced a 3rd-n-10 at their own 47. Dalton was pressured by rookie LB Cameron Thomas and his pass down the middle of the field was snared with one hand by Simmons. He returned it 56 yards down the right sideline to complete the pick 6 and the Cards lead 28-14 at intermission.

The Saints cut the lead to 28-17 with Will Lutz's FG (25) on their opening possession of the 2nd half. Later in the quarter, the Cards moved 85 yards in 12 plays and took 6:31 off the clock; Murray was 7-8 for 85 yards on the drive and ended it with his 5-yard TD pass to WR Greg Dortch. After Juwan Johnson's 17-yard TD catch from Dalton made it 35-24 with 11:14 to go, the Cards produced another TD drive. The key play was a 15-yard run from Benjamin on 3rd-n-8 from the NO2O and set-up his own 5-yard TD run that made it 42-24 with 6:22 remaining. The Saints would add a late TD and FG but AZ recovered two on-side attempts to seal the win.

			SCORING DRIVES	Team Statistics		
TEAM	QTR	TIME	SCORING PLAY	NO	ARI	First Downs
Saints	1	12:53	R.Shaheed 53 yd. pass from A.Dalton (W.Lutz kick) (4-75, 2:07)	7	0	3rd-Down Eff. (Made/Att/Pct)
Cardinals	1	10:54	R.Blankenship 50 yd. Field Goal (6-43, 1:59)	7	3	4th-Down Eff. (Made/Att/Pct)
Cardinals	2	13:15	R.Blankenship 28 yd. Field Goal (9-70, 3:51)	7	6	Total Net Yards
Saints	2	10:29	T.Hill 3 yd. pass from A.Dalton (W.Lutz kick) (5-75, 2:46)	14	6	
Cardinals	2	02:28	K.Ingram 2 yd. run (E.Benjamin run) (13-75, 8:01)	14	12	Total Plays
Cardinals	2	01:50	M.Wilson 38 yd. interception return (kick failed, wl)	14	20	Yards Per Play
Cardinals	2	00:46	I.Simmons 56 yd. interception return (K.Murray-Z.Ertz pass)	14	28	Rushes/Net Yards
Saints	3	09:44	W.Lutz 25 yd. Field Goal (9-54, 4:16)	17	28	Net Passing
Cardinals	3	00:29	G.Dortch 5 yd. pass from K.Murray (R.Blankenship kick) (12-85, 6:31)	17	35	Pass Attempts/Completions
Saints	4	11:14	J.Johnson 17 yd. pass from A.Dalton (W.Lutz kick) (5-46, 1:40)	24	35	Had Intercepted
Cardinals	4	06:22	E.Benjamin 5 yd. run (R.Blankenship kick) (8-64, 4:52)	24	42	Sacked/Yards Lost
Saints	4	03:07	J.Johnson 1 yd. pass from A.Dalton (W.Lutz kick) (11-75, 3:15)	31	42	Punts/Average
Saints	4	00:43	W.Lutz 45 yd. Field Goal (10-53, 1:57)	34	42	Penalties/Yards

		Team Statistics	Saints	Cardinals
NO	ARI	First Downs	25	21
7	0	3rd-Down Eff. (Made/Att/Pct)	6/13/46%	3/10/30%
7	3	4th-Down Eff. (Made/Att/Pct)	1/1/100%	1/1/100%
7	6	Total Net Yards	494	326
14	6			
14	12	Total Plays	71	60
14	20	Yards Per Play	7.0	5.4
14	28	Rushes/Net Yards	22/85	29/137
17	28	Net Passing	409	189
17	35	Pass Attempts/Completions	49/32	29/20
24	35	Had Intercepted	3	0
24	42	Sacked/Yards Lost	0/0	2/15
31	42	Punts/Average	2/47.0	4/44.3
34	42	Penalties/Yards	8/49	4/20
		Fumbles/Lost	0/0	2/0
		Possession Time	29:02	30:58

		/	113 3/	-	3			
PASSING	ATT	СР	YDS	SK/YD	TD	LG	INT	RTG
Andy Dalton	47	30	361	0/0	4	64	3	89.1
Taysom Hill	2	2	48	0/0	0	41	0	118.8
TOTAL	49	32	409	0/0	4	64	3	93.0
RUSHING		ATT	YDS		AVG		LG	TD
Alvin Kamara		11	49		4.5		17	C
Andy Dalton		4	21		5.3		14	0
Taysom Hill		3	9		3.0		3	C
Mark Ingram II		4	6		1.5		5	C
TOTAL		22	85		3.9		17	C
RECEIVING	1	0/	YDS		AVG		LG	TD
Chris Olave		7	106		15.1		41	C
Alvin Kamara		7	56		8.0		12	C
Tre'Quan Smith		5	59		11.8		20	C
Juwan Johnson		5	32		6.4		17t	2
Mark Ingram II		3	16		5.3		11	C
Marquez Callaway		2	20		10.0		12	C
Kevin White		1	64		64.0		64	C
Rashid Shaheed		1	53		53.0		53t	1
Taysom Hill		1	3		3.0		3t	1
TOTAL		32	409		12.8		64	4
TOP DEFENSE	тот		SOL0	AST	SCI	(YDS	INT
Pete Werner	7		3	4	0.0)	0.0	C
Chris Harris	6		5	1	0.0)	0.0	C
Cameron Jordan	6		4	2	1.0)	9.0	C
FIELD GOALS		FG	M/FGA		PERCENT			RESULTS
Wil Lutz			2-2		100.0			25G, 450
TOTAL			2-2		100.0			

NEW ORLEANS SAINTS

	ARIZON	A C	ARDI	NAL	s				
PASSING	ATT	СР	YDS	SK/YD	TD	LG	INT	RTG	
Kyler Murray	29	20	204	2/15	1	31	0	100.4	
TOTAL	29	20	204	2/15	1	31	0	100.4	
RUSHING		ΑΤΤ	YD	s	AVG		LG	TD	
Eno Benjamin		12	9	2	7.7		45	1	
Kyler Murray		7	3	0	4.3		17	0	
Keaontay Ingram		9	1	4	1.6		11	1	
Greg Dortch		1		1	1.0		1	0	
TOTAL		29	13	7	4.7		45	2	
RECEIVING		NO	YDS	5	AVG		LG	TD	
DeAndre Hopkins		10	103	3	10.3		18	0	
Eno Benjamin		4		1	5.3		16	0	
Keaontay Ingram		2		3	11.5		24	0	
Zach Ertz		2		1	10.5		15	0	
Rondale Moore		1	33	1	31.0		31	0	
Greg Dortch		1	į	-	5.0		5t	1	
TOTAL		20	204	4	10.2		31	1	
TOP DEFENSE	тс	т	SOLO	AST	SCI	ĸ	YDS	INT	
Zaven Collins		9	6	3	0.	-	0.0	0	
Antonio Hamilton		6	6	0	0.	0	0.0	1	
Byron Murphy Jr.		5	5	0	0.	0	0.0	0	
FIELD GOALS		FG	M/FGA		PERCENT	г		RESULTS	
Rodrigo Blankenship			2-2		100.0)		50G, 28G	
TOTAL			2-2 10			100.0			

Arizona Cardinals 3



WEEK 8 Arizona Cardinals 26, Minnesota Vikings 34 66,742 U.S. Bank Stadium Oct 30, 2022



Cardinals Vikings

10/67

30:33

2/1

10/86

1/1

29:27

Minnesota Vikings 7 The 3-4 Cardinals traveled to the Twin Cities to face a 5-1 Vikings team that had won 4 straight and sat comfortably atop the NFC North. Despite at least five key players missing the game with injuries and spotting the hosts an early lead, Arizona came back to take the lead in the second half. However, three turnovers proved costly and the Vikings would emerge with a 34-26 win. WR DeAndre Hopkins was again outstanding, with 12 catches for 159 yards and a remarkable 1-handed TD catch. QB Kyler Murray threw for 326 yards and 3 TDs while WR Rondale Moore gained 92 yards on his 7 receptions that included a 38-yard TD catch. Minnesota was led by RB Dalvin Cook's 111 rushing yards and QB Kirk Cousins threw for a pair of TDs and ran for one.

7

7

13

14

3

6

26

34

Team Statistics

Penalties/Yards

Possession Time

Fumbles/Lost

The Vikings opened the scoring on the game's first drive, marching to the AZ17. On 3rd-n-4 from here, Cousins eluded the rush and scrambled 17 yards for a TD that put the Vikings up 7-0. The Cards quickly made it 7-3 on the next series when Matt Prater's 44-yard FG capped an 8-play, 49-yard drive. The ensuing possession saw Minnesota advance to the AZ38 where they faced a 4rd-n-2; the Vikes went for it but turned it over on downs with an incompletion. They did, however, go up 14-3 the next time they got the ball on a 83-yard drive that Cousins ended with his 1-yards took over at their own 28 and in 9 plays moved to the MIN6. On 3rd-n-2 from there, Murray fired to Hopkins in the end zone and the all-pro WR snared it with just his left hand to make it 14-10 with :47 left in the half. Minnesota would advance to the AZ38 where Greg Joseph attempted a 56-yard FG as time expired but it was blocked by Cards DT Leki Fotu.

On its second series of the 3rd quarter, AZ's offense took over at its own 48 following a Vikings 3-n-out. A 33-yard Hopkins completion from Murray moved it to the 8 and from there a Zach Ertz TD catch-n-run would put the Cards up 17-14 with 9:01 left in the third quarter. The Vikings responded with an 8-play, 75-yard TD drive and went ahead 21-17 following Alexander Mattison's 7-yard scoring run. On the next Would put the Cards up 1/-14 with 9:01 left in the third quarter. The Vikings responded with an 8-play, /5-yard 10 drive and went ahead 21-17 following Alexander Mattisons /-yard scoring run. Un the next play from scrimmage, Murray's pass down the deep middle was INT'd by S Harrison Smith, setting MIN up at the AZ31. Four plays later, Cook's 4-yard TD run made it 28-17 with 4:07 to go in the third. Murray then completed 4 of 4 passes on the next drive for 70 yards; the biggest play was the final one, a 38-yard catch-n-run by Moore pulled the Cards to within 5 at 28-23 after the 2-point try failed. Three plays later, the Vikings faced a 3rd-n-5 from their own 30 when LB Isaiah Simmons stripped Cousins and recovered the fumble himself. That led to a 34-yard Prater FG early in the 4th that pulled AZ to within 2. The Cards D again forced a Vikings punt on the ensuing possession but returner Greg Dortch muffed it and MIN recovered at the AZ35. On 3rd-n-2 from the AZ5, Cousins hit WR KJ Osborn with a TD pass that made it 34-26 with 8:36 left after the PAT kick failed. Down 8, the Cards would possess the ball three more times. On the first, they reached the MIN44 but Murray's pass attempt to Ertz was INT'd by S Camryn Bynum. The next also reached the MIN44 before turning it over on downs. And the final one reached the MIN37 in the final minute but a pair of sacks ended the comeback hopes.

SCORING DRIVES

								· · J·
TEAM	QTR	TIME	SCORING PLAY	ARI	MIN	First Downs	25	25
Vikings	1	10:12	K.Cousins 17 yd. run (G.Joseph kick) (10-75, 4:48)	0	7	3rd-Down Eff. (Made/Att/Pct)	4/11/36%	6/13/46%
Cardinals	1	06:04	M.Prater 44 yd. Field Goal (8-49, 4:08)	3	7	4th-Down Eff. (Made/Att/Pct)	0/1/0%	0/1/0%
Vikings	2	09:54	J.Mundt 1 yd. pass from K.Cousins (G.Joseph kick) (9-83, 5:00)	3	14		, ,	, ,
Cardinals	2	00:47	D.Hopkins 6 yd. pass from K.Murray (M.Prater kick) (10-72, 2:52)	10	14	Total Net Yards	375	381
Cardinals	3	09:01	Z.Ertz 8 yd. pass from K.Murray (M.Prater kick) (5-52, 2:14)	17	14	Total Plays	70	68
Vikings	3	05:47	A.Mattison 7 yd. run (G.Joseph kick) (8-75, 3:14)	17	21	Yards Per Play	5.4	5.6
Vikings	3	04:07	D.Cook 4 yd. run (G.Joseph kick) (4-31, 1:20)	17	28	Rushes/Net Yards	22/78	29/173
Cardinals	3	02:27	R.Moore 38 vd. pass from K.Murray (pass failed) (4-70, 1:40)	23	28	Net Passing	297	208
Cardinals	4	12:32	M.Prater 34 yd. Field Goal (7-8, 3:27)	26	28	Pass Attempts/Completions	44/31	36/24
Vikings	4	08:36	K.Osborn 5 yd. pass from K.Cousins (kick failed, hlu) (4-25, 1:58)	26	34	Had Intercepted	2	0
						Sacked/Yards Lost	4/29	3/24
						Punts/Average	3/46.3	5/46.6

	ARIZONA		ARDII	NAL	S			
PASSING	ATT	СР	YDS	SK/YD	TD	LG	INT	RTG
Kyler Murray	44	31	326	4/29	3	38t	2	95.5
TOTAL	44	31	326	4/29	3	38T	2	95.5
RUSHING	A	π	YDS		AVG	L	G	TD
Kyler Murray		6	36		6.0		8	0
Eno Benjamin		9	22		2.4		7	0
Rondale Moore		2	12		6.0		9	0
Darrel Williams		5	8		1.6		5	0
TOTAL		22	78		3.5		9	0
RECEIVING	N	0	YDS		AVG	L	G	TD
DeAndre Hopkins	1	2	159		13.3	3	3	1
Rondale Moore		7	92		13.1	38	st	1
Zach Ertz		4	34		8.5	1	3	1
Eno Benjamin		4	23		5.8	1	5	0
Greg Dortch		2	12		6.0		8	0
Darrel Williams		2	6		3.0		6	0
TOTAL	3	1	326		10.5	38	т	3
TOP DEFENSE	тот		SOLO	AST	SCK		DS	INT
Budda Baker	10		8	2	0.0		0.0	0
Jalen Thompson	б		5	1	0.0		0.0	0
Isaiah Simmons	5		5	0	1.0		6.0	0
FIELD GOALS		FGM	/FGA		PERCENT		I	RESULTS
Matt Prater			2-2		100.0		4	44G, 34G
TOTAL			2-2		100.0			

MINI	NES	от	A VIK	ING	S			
PASSING	ATT	СР	YDS	SK/YD	TD	LG	INT	RTG
Kirk Cousins	36	24	232	3/24	2	29	0	103.0
TOTAL	36	24	232	3/24	2	29	0	103.0
RUSHING		ATT	YDS		AVG		LG	TD
Dalvin Cook		20	111		5.6		30	1
Alexander Mattison		5	40		8.0		15	1
Kirk Cousins		4	22		5.5		17t	1
TOTAL		29	173		6.0		30	3
RECEIVING		NO	YDS		AVG		LG	TD
Justin Jefferson		6	98		16.3		29	
Adam Thielen		6	90 67		10.3		18	0
Dalvin Cook		5	30		6.0		10	0
Irv Smith Jr.			28		7.0		11	0
K.J. Osborn		4 2	28		7.0 4.0		5t	0
								1
Johnny Mundt TOTAL		1	1		1.0		1t	1
IOIAL		24	232		9.7		29	2
TOP DEFENSE	TO 1	г	SOLO	AST	SCI	<	YDS	INT
Cameron Dantzler Sr.	ç)	9	0	0.0)	0.0	0
Za'Darius Smith	7	7	7	0	3.0)	22.0	0
Eric Kendricks	7	7	6	1	0.0)	0.0	0
FIELD GOALS		FG	M/FGA		PERCEN	г		RESULTS
Greg Joseph			0-1		0.0	C		56B
TOTAL			0-1		0.0)		







 Seattle Seahawks
 3
 7
 7
 14
 —
 31

 Arizona Cardinals
 7
 0
 7
 7
 21

The NFC West-leading Seahawks (5-3) came to Arizona for a showdown with the Cardinals (3-5), who were playing the first of 3 straight division games. It was a back-and-forth contest but after surrendering a pick-6 that put AZ up by 4 in the 3rd quarter, the Seahawks scored TDs on each of their final 3 possessions. That finish allowed them to leave town with a 31-21 victory, their 4th straight victory on the season.

Seattle got on the board on the game's first series when Jason Myers' 49-yard FG capped an 8-play, 34-yard drive. The Cardinals answered with their first 1st quarter TD of the season; Kyler Murray ran for 21 on 3rd-n-5 and completed 4 of 4 passes, the last of which was a 22-yard TD completion to WR DeAndre Hopkins down the right sideline. The teams exchanged 3-n-outs before Seattle re-claimed the lead at 10-7 when DK Metcall's 4-yard TD catch from Geno Smith ended a 12-play, 79-yard possession. The next time the Seahawks got the ball, they advanced to the AZ36 where they went for it on 4th-n-2; there DT Zach Allen sniffed out a Seattle shovel pass and snuffed out the play for a 4-yard loss. Down 3 late in the half, the Cards were threatening at the SEA40 and they went for it on 4th-n-4. Murray scambled up the middle for 9 but the Seahawks forced the ball out at the end of the run and they recovered at the SEA23. The takeaway allowed Seattle to head to the halftime locker room with a 10-7 lead.

On their 2nd drive of the 3rd quarter, Seattle took over at its own 40. On the first play of that drive, Smith tried to loop a pass into the flat over AZ's Zaven Collins. However, the 2nd year LB stabbed it from the air and returned his first NFL interception 30 yards for a score that put the Cards up 14-10 with 9:18 left in the 3rd. Seattle responded with a 13-play, 75-yard drive and went back ahead when Smith's 3rdn-6 pass from the 9 found WR Tyler Lockett in the end zone. After forcing an AZ punt, the Seahawks produced another 13-play drive, this one covering 81 yards and ending on Kenneth Walker's 1-yard TD run that made it 24-14 midway through the 4th. The Cards needed a scoring drive and they got it, moving 75 yards in 14 plays. Murray's 6-yard TD pass to TE Zach Ertz made it a 3-point game with 3:32 left. After the kickoff, Seattle took over at its own 15 up 3 with 3:30 to play and AZ holding 3 timeouts. On the first play, though, Smith rolled to his right and found TE Noah Fant with a short pass that he took 51 yards to the AZ31. Four plays later, Walker's 5-yard touchdown run made it 31-21 and effectively put the game out of reach.

> SEA 3

SCORING DRIVES

IEAM	UIK	LTME	SCORING FLAT
Seahawks	1	10:50	J.Myers 49 yd. Field Goal (8-34, 4:10)
Cardinals	1	06:17	D.Hopkins 22 yd. pass from K.Murray (M.Prater kick) (9-83, 4:33)
Seahawks	2	11:59	D.Metcalf 4 yd. pass from G.Smith (J.Myers kick) (12-79, 6:08)
Cardinals	3	09:18	Z.Collins 30 yd. interception return (M.Prater kick)
Seahawks	3	02:43	T.Lockett 9 yd. pass from G.Smith (J.Myers kick) (13-75, 6:35)
Seahawks	4	07:32	K.Walker 1 yd. run (J.Myers kick) (13-81, 6:46)
Cardinals	4	03:32	Z.Ertz 6 yd. pass from K.Murray (M.Prater kick) (14-75, 4:00)
Seahawks	4	02:14	K.Walker 5 yd. run (J.Myers kick) (5-85, 1:18)

TEAM

OTD

	Team Statistics	Seahawks	Cardinals
ARI	First Downs	27	15
0	3rd-Down Eff. (Made/Att/Pct)	10/15/67%	6/14/43%
7 7	4th-Down Eff. (Made/Att/Pct)	0/1/0%	0/2/0%
7 14	Total Net Yards	421	262
14	Total Plays	70	61
14	Yards Per Play	6.0	4.3
21	Rushes/Net Yards	34/158	21/122
21	Net Passing	263	140
	Pass Attempts/Completions	34/26	35/25
	Had Intercepted	1	0
	Sacked/Yards Lost	2/12	5/35
	Punts/Average	3/53.3	6/48.0
	Penalties/Yards	6/34	12/77
	Fumbles/Lost	1/0	3/1
	Possession Time	34:31	25:29

	SEATTL	E SI	EAHA	WKS	5			
PASSING	ATT	СР	YDS	SK/YD	TD	LG	INT	RTG
Geno Smith	34	26	275	2/12	2	51	1	106.9
TOTAL	34	26	275	2/12	2	51	1	106.9
RUSHING		ATT	YD	s	AVG		LG	TD
Kenneth Walker III		26	10	9	4.2		15	2
Geno Smith		б	3	8	6.3		18	0
Travis Homer		1		7	7.0		7	0
DeeJay Dallas		1		4	4.0		4	0
TOTAL		34	15	8	4.6		18	2
RECEIVING		NO	YD	5	AVG		LG	TD
Noah Fant		5	96	5	19.2		51	0
Tyler Lockett		5	67	7	13.4		30	1
DK Metcalf		5	37	7	7.4		9	1
Travis Homer		3	25	5	8.3		22	0
Will Dissly		3	24	í.	8.0		13	0
Kenneth Walker III		3	20)	6.7		13	0
Colby Parkinson		2	(5	3.0		10	0
TOTAL		26	275	5	10.6		51	2
TOP DEFENSE	тот	г	SOL0	AST	SCH		YDS	INT
Jordyn Brooks	12	2	11	1	0.0		0.0	0
Coby Bryant	6		6	0	0.0		0.0	0
Michael Jackson	6	i i	5	1	0.0)	0.0	0
FIELD GOALS		FG	M/FGA		PERCENT			RESULTS
Jason Myers			1-1		100.0			49G
TOTAL			1-1		100.0			

	ARIZON		ARD	INAL	5			
PASSING	ATT	CP	YDS	SK/YD	TD	LG	INT	RTG
Kyler Murray	35	25	175	5/35	2	22t	0	101.5
TOTAL	35	25	175	5/35	2	22T	0	101.5
RUSHING		ΑΤΤ	Y	'DS	AVG		LG	TD
Kyler Murray		8		60	7.5		21	0
James Conner		7		45	6.4		14	0
Eno Benjamin		4		12	3.0		5	0
Greg Dortch		1		3	3.0		3	0
Keaontay Ingram		1		2	2.0		2	0
TOTAL		21	1	22	5.8		21	0
RECEIVING		NO	YE	os	AVG		LG	TD
Rondale Moore		8	6	59	8.6		18	0
Zach Ertz		5	4	40	8.0		14	1
James Conner		5	1	19	3.8		8	0
DeAndre Hopkins		4	3	36	9.0		22t	1
Eno Benjamin		1	1	15	15.0		15	0
Greg Dortch		1		0	0.0		0	0
Robbie Anderson		1		-4	-4.0		-4	0
TOTAL		25	17	75	7.0		22T	2
TOP DEFENSE	т	от	SOLO	AST	S	ск	YDS	INT
Budda Baker	:	11	7	4	0	.0	0.0	0
Isaiah Simmons		8	6	2	1	.0	7.0	0
Zaven Collins		7	4	3	0	.0	0.0	1
FIELD GOALS		FG No Field	M/FGA I Goals		PERCEN	т		RESULTS

ADIZONA CADDINALS



WEEK 10 Arizona Cardinals 27, Los Angeles Rams 17 71,752 SoFi Stadium Nov 13, 2022



2/18

5/47.4

10/67

32:01

2/0

3/19 5/50.4

5/29

2/1

27:59

Arizona Cardinals 3 10 14 0 27 Los Angeles Rams 3 7

In a week 10 divisional match-up of banged-up squads in LA, the 3-6 Cardinals took on the 3-5 Rams. Both teams were without their starting QBs – Kyler Murray (hamstring) and Matthew Stafford (concussion) – and Arizona was also without several key other contributors like CB Byron Murphy and K Matt Prater. The absence of LT DJ Humphries meant the Cards also fielded an offensive line with just one starter remaining from its original unit. Back-up Colt McCoy filled in more than capably at QB, completing 26 of 37 passes for 238 yards with a TD and no INTs. His top two receivers were DeAndre Hopkins (10-98) and Rondale Moore (9-94) while RB James Conner ran for 2 TDs, amassing for 86 total yards (21-69 rushing). S Budda Baker was expected to miss the game with an ankle injury suffered the week before but played and contributed to a stellar overall defensive effort, clinching the game with a key 4th quarter INT. Arizona also neutralized two Rams who rank among the NFL's best players: DT Aaron Donald recorded to just one QB hit and no sacks while WR Cooper Kupp was limited to minus-1 yard on 3 catches before exiting in the 4th quarter (ankle).

Each offense produced 36-yard FGs on their opening possessions after identical 14-play, 57-yard drives. First it was LA's Matt Gay on the Rams' initial series that gave them a 3-0 lead. But Arizona responded when it got the ball, passing on the drive's first 11 plays. The Cards converted a 4th-n-2 at the LA37 on an AJ Green completion from McCoy. They also converted on a pair of key 3rd downs, the second of which was a 12-yard completion to TE Zach Ertz on 3rd-n-4 at the LA 37; unfortunately Ertz exited the game with a knee injury suffered on the play. The pick-up did extend the drive that culminated with a game-tying FG from kicker Tristan Vizcaino, who was signed the day before to fill in for the ill Prater.

After that game-opening FG, the AZ defense forced three consecutive 3-n-outs and the offense took over at its own 36 with 8:27 left in the 2nd quarter. McCoy completed 4 straight passes to Hopkins covering 38 yards and the Cards reached the LA6 where they faced a 4th-n1. They went for it and McCoy picked it up with a 2-yard run to the 4. One play later, RB James Commer ran straight up the middle and AZ led 10-3 with 1:56 left before halftime. About 20 seconds later on 2nd-n-10 at the LA44, LB Myjai Sanders got to QB John Wolford, forcing a loose ball that DE JJ Watt scooped and was taking to the end zone but referee Clete Blakeman blew it dead as an incompletion rather than a sack/fumble. Replay review was able to correct the mistake by giving AZ possession at the 30 but the officiating error denied Watt's TD. However, a 5-yard Conner run sandwiched between Moore catches of 13 and 6 yards soon made it 1st-n-goal at the 6 with :39 left. Two plays later, WR AJ Green made a toe-tapping catch of a McCoy pass in the back corner of the end zone to put AZ up 17-3 going into intermission.

With 4:24 left in the 3rd quarter, Rams RB Darrell Henderson's 4-yard TD run cut Arizona's lead 17-10 and it remained that was into the 4th. With 8:45 left, AZ went for it on 4th-n-3 at the LA41 in one of the game's pivotal plays. McCoy lofted it deep down the left sideline where Moore made an amazing grab that covered 26 yards to the LA15. Two plays later, Conner ran it from 9 yards around the left end and the Cards led 2-410 with 7:41 remaining. A couple minutes late, Wolford's pass down the deep midle was deflected by LB Isaiah Simmons and INT'd by Baker who returned it 53 yards to the LA25. That set-up a 46-yard Vizcaino FG that made it 27-10 and the only remaining score was a Rams TD with :07 left.

			SCORING DRIVES			Team Statistics	Cardinals	Rams
TEAM	QTR	TIME	SCORING PLAY	ARI	LAR	First Downs	18	18
Rams	1	06:16	M.Gay 36 yd. Field Goal (14-57, 8:44)	0	3	3rd-Down Eff. (Made/Att/Pct)	5/15/33%	3/11/27%
Cardinals	1	00:13	T.Vizcaino 36 yd. Field Goal (14-57, 6:03)	3	3	4th-Down Eff. (Made/Att/Pct)	3/3/100%	2/2/100%
Cardinals	2	01:56	J.Conner 4 yd. run (T.Vizcaino kick) (13-66, 6:31)	9	3	Total Net Yards	298	256
Cardinals	2	00:24	A.Green 6 yd. pass from C.McCoy (T.Vizcaino kick) (5-30, 1:10)	17	3			
Rams	3	04:24	D.Henderson 4 yd. run (M.Gay kick) (7-59, 3:07)	17	10	Total Plays	65	60
Cardinals	4	07:41	J.Conner 9 vd. run (T.Vizcaino kick) (9-60, 5:03)	24	10	Yards Per Play	4.6	4.3
Cardinals	4	03:44	T.Vizcaino 46 yd. Field Goal (43, 1:49)	27	10	Rushes/Net Yards	26/78	20/66
Rams	4	00:07	V.Jefferson 3 vd. pass from J.Wolford (M.Gav kick) (11-75, 3:37)	27	17	Net Passing	220	190
						Pass Attempts/Completions	37/26	37/25
						Had Intercepted	0	1

ARIZ	ZONA	CARDI	NALS					LOS AN	IGEL	.ES R	AMS				
PASSING	-	-	SK/YD		LG INT	RTG	PASSING	ATT	СР	YDS	SK/YD	TD	LG	INT	RTG
Colt McCoy	37 2	26 238	2/18	1	26 0	96.5	John Wolford	36	24	212	3/19	1	25	1	79.9
TOTAL	37 2	6 238	2/18	1	26 0	96.5	Bryce Perkins	1	1	-3	0/0	0	-3	0	79.2
							TOTAL	37	25	209	3/19	1	25	1	79.7
RUSHING	ATT	YDS		AVG	LG	TD	RUSHING		ATT	YDS		AVG		LG	TD
James Conner	21	69		3.3	9t	2	Cam Akers		6	22		3.7		10	0
Keaontay Ingram	1	5		5.0	5	0	Darrell Henderson Jr.		6	21		3.5		6	1
Colt McCoy	4	4		1.0	3	0	Kyren Williams		1	g		9.0		9	0
TOTAL	26	78		3.0	9T	2	Brandon Powell		1	7		7.0		7	0
							Bryce Perkins		3	4		1.3		8	0
							John Wolford		3	3		1.0		4	0
							TOTAL		20	66		3.3		10	1
RECEIVING	NO	YDS	1	AVG	LG	TD	RECEIVING		NO	YDS		AVG		LG	TD
DeAndre Hopkins	10	98		9.8	25	0	Tyler Higbee		8	73		9.1		25	0
Rondale Moore	9	94	1	0.4	26	0	Allen Robinson II		4	44		11.0		14	0
James Conner	3	17		5.7	8	0	Kyren Williams		3	30		10.0		14	0
A.J. Green	2	10		5.0	6t	1	Van Jefferson		3	27		9.0		19	1
Zach Ertz	1	12	1	2.0	12	0	Cooper Kupp		3	-1		-0.3		2	0
Trey McBride	1	7		7.0	7	0	Ben Skowronek		2	14		7.0		8	0
TOTAL	26	238		9.2	26	1	Darrell Henderson Jr.		1	11		11.0		11	0
							Brycen Hopkins		1	11		11.0		11	0
							TOTAL		25	209		8.4		25	1
TOP DEFENSE	тот	SOLO	AST	SCK	YDS	INT	TOP DEFENSE	то	т	SOLO	AST	SCK	(YDS	INT
Antonio Hamilton	12	10	2	0.0	0.0	0	Ernest Jones	1	0	6	4	0.0)	0.0	0
Isaiah Simmons	7	6	1	0.0	0.0	0	Nick Scott		9	8	1	0.0)	0.0	0
Ben Niemann	б	3	3	0.0	0.0	0	Bobby Wagner		9	3	б	1.0)	9.0	0
FIELD GOALS	I	FGM/FGA	PE	RCENT		RESULTS	FIELD GOALS		FGM	I/FGA	1	PERCENT			RESULTS
Tristan Vizcaino		2-2		100.0		36G, 46G	Matt Gay			1-1		100.0)		36G
TOTAL		2-2		100.0			TOTAL			1-1		100.0)		

Sacked/Yards Lost

Punts/Average Penalties/Yards

Fumbles/Lost

Possession Time



WEEK 11 San Francisco 49ers 38, Arizona Cardinals 10 78,427 📕 Azteca Stadium 📕 Nov 21, 2022



San Francisco 49ers 0 14 7 38 17 Arizona Cardinals 3 0 10 7 0

In week 11, the Cardinals (4-6) took on the 49ers (5-4) on Monday Night Football at Estadio Azteca in Mexico City. It was the NFL's fifth all-time regular season game in Mexico and a reprise of the first one played between the same two teams in 2005. A close game throughout the first half, the Niners led by 7 after two quarters. However, they pulled away after halftime by scoring 21 unanswered and earning the 38-10 victory. QB Colt McCoy started his second straight game for the Cardinals in place of the injured Kyler Murray (hamstring) and completed nine passes each to WRs DeAndre Hopkins (91 yards) and Greg Dortch (103). The latter was pressed into extensive action when starter Rondale Moore was lost for the game on its first series with a groin injury.

After the teams traded 3-n-outs to start the game, Arizona produced the first points with a 40-yard Matt Prater FG. Instrumental on that 11-play, 58-yard drive were a pair of 17-yard completions to Hopkins. Early in the 2nd quarter, San Francisco went ahead thanks to a 9-play, 82-yard drive that ended on a 7-yard completion on 3rd-n-5 from Jimmy Garoppolo to WR Brandon Aiyuk. On the ensuing drive, the Cardinals reached SF territory but were backed up. On 2nd-n-11 at the AZ 44, McCoy's pass glanced off the hands of RB James Conner and was intercepted by DB Jimmie Ward. Two snaps after taking over at the AZ44, the 49ers faced a 3rd-n-3 and Garoppolo tossed it over the middle to TE George Kittle who took it 39 yards for a TD. Down 14-3, the Cards needed a jolt and got it from Dortch. On 3rd-n-6 at the AZ 40, McCoy found him on a free play and that catch-n-run covered 47 yards to the SF 13. Conner ended the drive with a 2-yard TD run that cut the deficit to 14-10 with 4:19 to go in the half. San Francisco would respond by driving to the AZ21 in 9 plays but had to settle for a 39-yard Robbie Gould FG that made it 17-10 at intermission.

The Niners doubled their lead on the opening drive of the 3rd quarter. They moved to the AZ39 in 7 plays before WR Deebo Samuel took an end around 39 yards for a TD that made it 24-10. Arizona responded by advancing to the SF41 and faced a 4th-n-3 from there. The Cards came away empty, however, when McCoy's pass attempt to Dortch was incomplete. Late in the 3rd quarter, the Niners benefitted from a short field after taking over at the AZ47 following a punt. Six plays later, Aiyuk caught his 2nd TD of the night on a 13-yard pass from Garoppolo that made it 31-10 with :28 remaining in the 3rd. On the next drive the Cards faced 4th-n-4 at midfield and went for it but an incompletion again turned it over on downs. Kittles' second TD of the night – this one a 32-yarder from Garoppolo with 10:08 remaining – provided the game's final points.

			SCORING DRIVES
TEAM	QTR	TIME	SCORING PLAY
Cardinals	1	08:00	M.Prater 40 yd. Field Goal (11-58, 4:38)
49ers	2	13:35	B.Aiyuk 7 yd. pass from J.Garoppolo (R.Gould kick) (9-82, 4:06)
49ers	2	08:42	G.Kittle 39 yd. pass from J.Garoppolo (R.Gould kick) (3-46, 0:55)
Cardinals	2	04:19	J.Conner 2 yd. run (M.Prater kick) (9-75, 4:23)
49ers	2	00:43	R.Gould 39 yd. Field Goal (10-54, 3:36)
49ers	3	10:34	D.Samuel 39 yd. run (R.Gould kick) (8-75, 4:26)
49ers	3	00:28	B.Aiyuk 13 yd. pass from J.Garoppolo (R.Gould kick) (6-47, 3:57)
49ers	4	10:08	G.Kittle 32 yd. pass from J.Garoppolo (R.Gould kick) (5-50, 3:02)

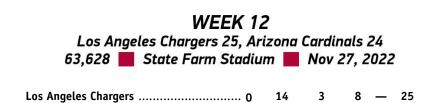
		Team Statistics	49ers	Cardinals
SF	ARI	First Downs	21	19
0	3	3rd-Down Eff. (Made/Att/Pct)	6/11/55%	8/16/50%
7	3	4th-Down Eff. (Made/Att/Pct)	0/0/0%	0/2/0%
14	3	Total Net Yards	387	314
14	10	Total Plays	57	71
17 24	10 10	Yards Per Play	6.8	4.4
24 31	10	Rushes/Net Yards	28/159	24/67
38	10	Net Passing	228	247
50	10	Pass Attempts/Completions	29/20	44/30
		Had Intercepted	, 0	2
		Sacked/Yards Lost	0/0	3/30
		Punts/Average	4/53.8	4/45.3
		Penalties/Yards	3/30	5/50
		Fumbles/Lost	0/0	1/0
		Possession Time	29:09	30:51

PASSING	ATT	CP	YDS	SK/YD	TD	LG	INT	RTG
Jimmy Garoppolo	29	20	228	0/0	4	39t	0	131.9
TOTAL	29	20	228	0/0	4	39T	0	131.9
RUSHING		ATT	YD	s	AVG		LG	TD
Elijah Mitchell		9	5	9	6.6		19	0
Christian McCaffrey		7	3	9	5.6		20	C
Deebo Samuel		3	3	7	12.3		39t	1
Jordan Mason		4	1	4	3.5		8	0
Kyle Juszczyk		1		4	4.0		4	0
Brock Purdy		3		3	1.0		5	0
Jimmy Garoppolo		1		3	3.0		3	0
TOTAL		28	15	9	5.7		39T	1
RECEIVING		NO	YDS	5	AVG		LG	TD
Christian McCaffrey		7	67	7	9.6		14	C
Deebo Samuel		7	57	7	8.1		19	C
George Kittle		4	84	í.	21.0		39t	2
Brandon Aiyuk		2	20		10.0		13t	2
TOTAL		20	228	3	11.4		39T	4
TOP DEFENSE	то	т	SOLO	AST	sc	к	YDS	INT
Charvarius Ward	10	-	9	1	0.		0.0	0
Dre Greenlaw	-	9	8	1	0.		0.0	0
Talanoa Hufanga		6	5	1	0.		0.0	0
-		-	-	-				-
FIELD GOALS		FG	M/FGA		PERCEN	-		RESULTS
Robbie Gould			1-1		100.			39G
TOTAL			1-1		100.	0		

ARIZONA CARDINALS													
PASSING	ATT	СР	YDS	SK/YD	TD	LG	INT	RTG					
Colt McCoy	34	24	218	3/30	0	47	1	75.4					
Trace McSorley	10	6	59	0/0	0	18	1	37.1					
TOTAL	44	30	277	3/30	0	47	2	66.2					
RUSHING		ATT	YDS	;	AVG		LG	TD					
James Conner		14	42		3.0		14	1					
Keaontay Ingram		5	19		3.8		13	C					
Colt McCoy		3	6	i	2.0		4	C					
Trace McSorley		1	6		6.0		6	C					
Rondale Moore		1	-6		-6.0		-6	C					
TOTAL		24	67		2.8		14	1					
RECEIVING		NO	YDS		AVG		LG	т					
Greg Dortch		9	103		11.4		47						
DeAndre Hopkins		9	91		10.1		17	0					
A.J. Green		5	50		10.0		18	(
Trey McBride		4	14		3.5		6	(
James Conner		2	12		6.0		7	(
Maxx Williams		1	7		7.0		7	C					
TOTAL		30	277		9.2		47	C					
TOP DEFENSE	то	т	SOLO	AST	SCK		YDS	IN					
Budda Baker	1	0	8	2	0.0		0.0	0					
Zaven Collins		7	2	5	0.0		0.0	0					
Ben Niemann		7	2	5	0.0		0.0	(
FIELD GOALS		FG	M/FGA		PERCENT			RESULTS					
Matt Prater					100.0			400					
TOTAL			1-1		100.0								

Arizona Cardinals 7







In a back-and-forth week 12 game, the host Cardinals led the Chargers early by 10 points and late by 7. But the visitors from Los Angeles delivered the Hollywood ending with a TD in the closing seconds followed by a successful two-point conversion that handed the Cards a heartbreaking 25-24 defeat. OB Kyler Murray returned from a two-game absence (hamstring) and threw for a pair of TDs while running for another. RB James Conner topped the century mark for the first time as a Cardinal, finishing with 120 rushing yards on 25 carries. But Arizona was snake-bitten by two replay reversals of key takeaways and could not salt the game away after taking the lead in the fourth quarter. The defeat dropped the Cards to 4-8 while La improved to 6-5.

10

7

0

24

DE JJ Watt ended the game's opening drive with his 3rd-n-7 sack of Justin Herbert that forced a Chargers punt. The Cardinals first 2 offensive plays from scrimmage were an 11-yard Marquise Brown catch and 18-yard run by Conner. On the next play, though, a Conner fumble turned it over to LA at the AZ47. But the Cards defense rose to the challenge, sending the Chargers 3-n-out thanks to rookie OLB Cameron Thomas' sack on 3rd-n-4 from the AZ41. After the punt, Arizona took over at its own 18 and was backed up by a holding penalty on the first snap. After that, Murray completed 5 of 5 passes for 60 yards and ran twice for 18 yards in leading the Cards on a 10-play, 82-yard TD drive. It ended when DeAndre Hopkins hauled in a 3rd-n-5 pass at the 20 before spinning out of a tackle there and completing the 33-yard for play. Up 7-0, the Cards defense forced another 3-n-out and after a 15-yard return of the ensuing punt by Pharoh Cooper, the offense took over at the LA44. Seven plays later, Matt Praters 43-yard FG put the Cards up 10-0. AZ's defense appeared to get the ball back for the offense on the 5th play of the next possession. Six plays later, Herbert and Keenan Allen connected on a 2-yard TD pass that cut AZ's lead to 10-7. On the next series, Arizona faced a 4th-n-1 at its own 34 and went for it but Murray's pass down the left sideline was intercepted by S Derwin James. LA took over at its own 44. Five plays later, Herbert found WR DeAndre Carter down the left sideline of a 33-yard TD that would put the Chargers up 14-10 with 4:28 to go in the second quarter. Arizona closed the half and re-claimed the lead with 14-play, 75-yard TD drive on which Murray was again clutch. He completed 4 of 6 passes and ran 3 times for 20 yards. Six of those yards came on 3rd-n-6 from the 28 with :40 left and three plays later he zipped into the end zone on 2nd-n-3 from the 5 to give AZ a 17-10 lead with :12 remaining in the half.

The Cards got the ball first after intermission and advanced to the LA37 but came away empty when Prater's 49-yard FG try was wide left. From there the Chargers moved to the AZ8 in 13 plays and Cameron Dicker's 26-yard FG tied the game at 17 with 4:28 to go in the third quarter. The next play from scrimmage saw Murray hit Hopkins for 29 yards to the LA46 and 10 plays later he hit Conner with a TD pass on 2nd-n-goal from the 6. That score gave Arizona a 24-17 with 13:31 to play. With 7:35 left, on-field officials ruled LB Zaven Collins made a diving interception of Herbert at the LA35 but administrators in New York again reversed the takeaway. The Cards would still get the ball back via punt but could not pick up a first down and booted it back to the Chargers who took over at their own 22 with 6:07 left. A key third down sack by LB Isaiah Simmons forced another LA punt but after another Cards three-n-out, punt and penalty, the Chargers got the ball at the AZ38 with 1:48 left. Herbert would move them to the 1 in 6 plays before hitting Austin Ekeler with a 1-yard touchdown with :15 to play, pulling LA to within 1. They chose to go for 2 and took the lead when Gerald Everett hauled in the conversion.

SCORING DRIVES

TEAM	QTR	TIME	SCORING PLAY
Cardinals	1	02:33	D.Hopkins 33 yd. pass from K.Murray (M.Prater kick) (10-82, 6:32)
Cardinals	2	14:03	M.Prater 43 yd. Field Goal (7-19, 2:48)
Chargers	2	08:51	K.Allen 2 yd. pass from J.Herbert (C.Dicker kick) (11-75, 5:12)
Chargers	2	04:28	D.Carter 33 yd. pass from J.Herbert (C.Dicker kick) (5-56, 2:35)
Cardinals	2	00:12	K.Murray 5 yd. run (M.Prater kick) (14-75, 4:16)
Chargers	3	04:28	C.Dicker 26 yd. Field Goal (14-53, 6:33)
Cardinals	4	13:31	J.Conner 6 yd. pass from K.Murray (M.Prater kick) (11-75, 5:57)
Chargers	4	00:15	A.Ekeler 1 yd. pass from J.Herbert (J.Herbert-G.Everett pass) (7-38, 1:33)

LOS ANCELES CUADCEDS

	Team Statistics	Chargers	Cardinals
ARI	First Downs	22	20
7	3rd-Down Eff. (Made/Att/Pct)	6/13/46%	7/13/54%
10	4th-Down Eff. (Made/Att/Pct)	0/0/0%	0/1/0%
10 10	Total Net Yards	311	366
10	Total Plays	64	64
17	Yards Per Play	4.9	5.7
24	Rushes/Net Yards	13/65	34/181
24	Net Passing	246	185
	Pass Attempts/Completions	47/35	29/18
	Had Intercepted	0	1
	Sacked/Yards Lost	4/28	1/6
	Punts/Average	6/39.0	3/50.0
	Penalties/Yards	4/30	3/19
	Fumbles/Lost	1/0	1/1
	Possession Time	29:25	30:35

LOS ANGELES CHARGERS												
PASSING	ATT	CP	YDS	SK/YD	TD	LG	INT	RTG				
Justin Herbert	47	35	274	4/28	3	33t	0	109.7				
TOTAL	47	35	274	4/28	3	33T	0	109.7				
RUSHING		ATT	Y	'DS	AVG		LG	TD				
Justin Herbert		4		38	9.5		23	0				
Austin Ekeler		5		20	4.0		9	0				
Joshua Kelley		2		4	2.0		4	0				
Isaiah Spiller		2		3	1.5		3	0				
TOTAL		13		65	5.0		23	0				
RECEIVING		NO	Y	DS	AVG		LG	TD				
Austin Ekeler		11		60	5.5		12	1				
DeAndre Carter		7		73	10.4		33t	1				
Joshua Palmer		5		56	11.2		18	0				
Keenan Allen		5		49	9.8		16	1				
Gerald Everett		4		18	4.5		10	0				
Joshua Kelley		2		16	8.0		11	0				
Isaiah Spiller		1		2	2.0		2	0				
TOTAL		35	2	74	7.8		33T	3				
TOP DEFENSE	т	от	SOLO	AST	sc	к	YDS	INT				
Alohi Gilman		10	5	5	0.		0.0	0				
Drue Tranguill		9	7	2	0.	0	0.0	0				
Derwin James Jr.		8	5	3	0.		0.0	1				
FIELD GOALS		FG	M/FGA		PERCEN	т		RESULTS				
Cameron Dicker			1-1		100.	0		26G				
TOTAL			1-1		100.	D						

ARIZONA CARDINALS													
PASSING	ATT	СР	YDS	SK/YD	TD	LG	INT	RTG					
Kyler Murray	29	18	191	1/6	2	33t	1	89.9					
TOTAL	29	18	191	1/6	2	33T	1	89.9					
RUSHING		ΑΤΤ	YD	S	AVG		LG	TD					
James Conner		25	12	0	4.8		20	0					
Kyler Murray		7	5	6	8.0		18	1					
Keaontay Ingram		2		5	2.5		4	0					
TOTAL		34	18	1	5.3		20	1					
RECEIVING		NO	YDS		AVG		LG	TD					
Marguise Brown		6	46		7.7		13	0					
DeAndre Hopkins		4	87		21.8	33t		1					
James Conner		3	20		6.7	9		1					
Robbie Anderson		1	17		17.0		17	0					
Corey Clement		1	8		8.0		8	0					
Andre Baccellia		1	7		7.0		7	0					
A.J. Green		1	5		5.0		5	0					
Trey McBride		1	1		1.0		1	0					
TOTAL		18	191		10.6	3	3T	2					
TOP DEFENSE	TO	r	SOL0	AST	SCK		YDS	INT					
Isaiah Simmons	8	3	8	0	1.0		13.0	0					
Marco Wilson	8	3	7	1	0.0		0.0	0					
Antonio Hamilton	5	5	5	0	0.0		0.0	0					
FIELD GOALS		FGM	4/FGA		PERCENT	I		RESULTS					
Matt Prater			1-2		50.0		43	G, 49WL					
TOTAL			1-2		50.0								

2022 ARIZONA CARDINALS WEEKLY RELEASE



WEEK 13 New England Patriots 27, Arizona Cardinals 13 63,251 State Farm Stadium Dec 12, 2022



 New England Patriots
 0
 10
 10
 7
 27

 Arizona Cardinals
 0
 13
 0
 0
 13

The Cardinals returned from their bye week with a 4-8 record and hosted the New England Patriots (6-6) on Monday Night Football. On the 3rd play from scrimmage, a pall was cast over the evening when Arizona starting QB Kyler Murray left the game with a serious knee injury. Veteran back-up Colt McCoy took over and helped the Cards build a 13-7 lead with just under three minutes to go in the first half. But untimely mistakes, penalties and turnovers would contribute to New England scoring 20 unanswered points and emerging with the victory. RB James Conner had a game-high 85 rushing yards and a TD for Arizona and McCoy completed 27 of 40 passes for 246 yards in the effort.

The game-opening drive on which Murray was injured reached the NE31 but the Cards came away without points when Matt Prater's 50-yard FG try was just wide left. Later in the first quarter, the defense got the ball back with a takeaway. Rookie OLB Cameron Thomas hit the arm of QB Mac Jones, sending the ball into the air and LB Isaiah Simmons snatched it for an INT at the NE36. That led to a 33-yard Prater FG that made it 3-0 eight seconds into the second quarter. The Pats responded by moving 75 yards in 8 plays and went up 7-3 on Kevin Harris' 14-yard touchdown run. The ensuing Cardinals possession was aided by a 39-yard defensive pass interference that moved it to the NE27 and led to a 32-yard Prater FG. That kick pulled AZ to within 7-6 with 9:35 to go in the half and after a NE punt, the Cards took over at their own 37. MCCoy completed 5 of 5 passes for 51 yards and RB James Conner put AZ up 13-7 with his 10-yard 1D run. Zach Allen's 3rd down sack of Jones resulted in a quick 3-n-out by NE after which the Cards took over at the NE41 with 1:42 before halftime. They soon faced a 4th-n-1 at the 32 but turned it over on downs when McCoy's pass to TE Trey McBride was tipped incomplete. The Pats took over at that spot with 0:32 left and moved into position for a 51-yard FG from Nick Folk that pulled NE to within 13-10 at halftime.

The Pats tied the game at 13 on the opening drive of the 3rd quarter on Folk's 23-yard FG that capped an 8-play, 71-yard drive. The big play was a 44-yard Pierre Strong run to the AZ12. Arizona's next possession again reached NE territory where they went for it on 4th-n-5 at the 40; but Marquis Brown could not come up with a diving catch of a McCoy pass and the Patriots took over on downs. The next Cardinals' next possession came after a NE punt and they took over at their own 6. On the 3rd play, DeAndre Hopkins fumbled at the end of a pass play and LB Raekwon McMillan returned it 23 yards for a TD. That defensive score put NE up 20-13 with 5:32 to go in the 3rd quarter. The Cards next drive had them at the NE40 but on 2nd-n-13 from there, McCoy was hit while passing leading to an INT by CB Marcus Jones. The next play from scrimmage saw Cards LB Zave Collins come up with whas initially ruled as an INT returned for a TD but subsequently reversed to an incompletion. A short time later, Jones hit TE Hunter Henry down the seam with a 39-yard completion to the AZ3. A play later, Pierre Strong punched it in for a TD that made it 27-13 with 14:09 to play. The Cards offense would get the ball back three more times but never found its way into New England territory.

			SCORING DRIVES	Team Statistics	Patriots	Cardinals		
TEAM	QTR	TIME	SCORING PLAY	NE	ARI	First Downs	18	19
Cardinals	2	14:52	M.Prater 33 yd. Field Goal (7-21, 2:16)	0	3	3rd-Down Eff. (Made/Att/Pct)	3/11/27%	
Patriots	2	11:25	K.Harris 14 yd. run (N.Folk kick) (8-75, 3:27)	7	3	4th-Down Eff. (Made/Att/Pct)	0/0/0%	, ,
Cardinals	2	09:35	M.Prater 32 yd. Field Goal (6-56, 1:50)	7	6	Total Net Yards	328	, ,
Cardinals	2	02:59	J.Conner 10 yd. run (M.Prater kick) (7-63, 3:54)	7	13			
Patriots	2	00:00	N.Folk 51 yd. Field Goal (6-35, 0:32)	10	13	Total Plays	57	69
Patriots	3	10:15	N.Folk 23 yd. Field Goal (8-71, 4:45)	13	13	Yards Per Play	5.8	
Patriots	3	05:32	R.McMillan 23 yd. fumble return (N.Folk kick)	20	13	Rushes/Net Yards	21/103	22/113
Patriots	4	14:09	P.Strong 3 vd. run (N.Folk kick) (5-63, 1:58)	27	13	Net Passing	225	210
			5 5 7 7 7 7			Pass Attempts/Completions	35/24	41/28
						Had Intercepted	1	1

	13	13	Yards Per Play					5.8 4.				
	20	13	Rushes/Net Yar	ds			2	1/103		22/113		
	27	13	Net Passing					225		210		
			Pass Attempts/	Comple	etions			35/24		41/28		
			Had Intercepted	d .				1		1		
			Sacked/Yards Lo	ost				1/10		6/45		
			Punts/Average			6	6/42.2		2/48.5			
			Penalties/Yards				8/80		8/48			
			Fumbles/Lost					1/0		2/1		
			Possession Time	9				26:29		33:31		
			ARIZON	A C	ARD	INALS						
NG			ATT	СР	YDS	SK/YD	TD	LG	INT	RTG		
сСоу			40	27	246	6/45	0	23	1	73.5		
Murray			1	1	9	0/0	0	9	0	104.2		
			41	28	255	6/45	0	23	1	74.7		

NEW ENGLAND PATRIOTS											
PASSING	ATT	СР	YDS	SK/YD	TD	LG	INT	RTG	PASSING		
Mac Jones	35	24	235	1/10	0	39	1	75.3	Colt McCo		
TOTAL	35	24	235	1/10	0	39	1	75.3	Kyler Mur		
									TOTAL		
RUSHING		ATT	YDS		AVG		LG	TD	RUSHING		
Pierre Strong Jr.		5	70		14.0		44	1	James Cor		
Kevin Harris		8	26		3.3		14t	1	Colt McCo		
Rhamondre Stevenson		3	8		2.7		4	0	Kyler Muri		
Mac Jones		5	-1		-0.2		2	0	Keaontay		
TOTAL		21	103		4.9		44	2	TOTAL		
RECEIVING		NO	YDS		AVG		LG	TD	RECEIVIN		
Kendrick Bourne		5	47		9.4		16	0	DeAndre I		
Nelson Agholor		5	32		6.4		13	0	James Co		
Tyquan Thornton		4	28		7.0		12	0	Robbie Ar		
Hunter Henry		3	70		23.3		39	0	Marquise		
DeVante Parker		2	24		12.0		14	0	Trey McBr		
Pierre Strong Jr.		2	20		10.0		16	0	Stephen A		
Rhamondre Stevenson		2	2		1.0		4	0	Corey Cler		
Marcus Jones		1	12		12.0		12	0	A.J. Green		
TOTAL		24	235		9.8		39	0	TOTAL		
TOP DEFENSE	т	от	SOLO	AST	SCK		YDS	INT	TOP DEFE		
Ja'Whaun Bentley	:	10	3	7	0.0		0.0	0	Trayvon M		
Kyle Dugger		8	7	1	0.0		0.0	0	Jalen Tho		
Marcus Jones		7	6	1	0.0		0.0	1	Isaiah Sin		
FIELD GOALS		FG	M/FGA		PERCENT			RESULTS	FIELD GO		
Nick Folk			2-2		100.0			51G, 23G	Matt Prate		
TOTAL			2-2		100.0				TOTAL		

NEW ENCLAND DATRICTO

ARIZONA CARDINALS												
PASSING	ATT	СР	YDS	SK/YD	TD	LG	INT	RTG				
Colt McCoy	40	27	246	6/45	0	23	1	73.5				
Kyler Murray	1	1	9	0/0	0	9	0	104.2				
TOTAL	41	28	255	6/45	0	23	1	74.7				
RUSHING		ATT	YD	s	AVG		LG	TD				
James Conner		15	8	5	5.7		23	1				
Colt McCoy		5	2	4	4.8		9	0				
Kyler Murray		1		3	3.0		3	0				
Keaontay Ingram		1		1	1.0		1	0				
TOTAL		22	11	3	5.1		23	1				
RECEIVING		NO	YDS	5	AVG		LG	TD				
DeAndre Hopkins		7	79	9	11.3		23	0				
James Conner		6	29	9	4.8		9	0				
Robbie Anderson		4	50)	12.5		21	0				
Marquise Brown		4	34	4	8.5		16	0				
Trey McBride		3	28	3	9.3		15	0				
Stephen Anderson		2	7	7	3.5		6	0				
Corey Clement		1	20	1	21.0		21	0				
A.J. Green		1	7	7	7.0		7	0				
TOTAL		28	255	5	9.1		23	0				
TOP DEFENSE	TO	г	SOL0	AST	SCK	(YDS	INT				
Trayvon Mullen Jr.	6	5	4	2	0.0)	0.0	0				
Jalen Thompson	6	5	3	3	0.0)	0.0	0				
Isaiah Simmons	6	5	2	4	0.0)	0.0	1				
FIELD GOALS		FGM/	FGA	PER	PERCENT			RESULTS				
Matt Prater			2-3		66.7		50WL, 3	33G, 32G				
TOTAL			2-3		66.0							



CARDINALS 2022 TEAM STATS

									RUSHING	NO	VDC	A.V/C		-	TD
WON 4, LOST 9 09/11	L 2	1-44		Kansas City			6	3,697	J. Conner	NO. 136	YDS 561	AVG 4.1	23		5
09/18		9-23 (OT		at Las Vega				1,707	K. Murray	67	418	6.2	42		3
09/25		2-20		L.A. Rams				3,243	E. Benjamin	70	299	4.3	45		2
10/02		6-16		at Carolina				9,810	D. Williams	21	102	4.9	30		1
10/09		.7-20		Philadelphi	а			3,919	K. Ingram	22	53 34	2.4	13 9		1
10/16		-19		at Seattle				8,867	C. McCoy	12 4	34 26	2.8 6.5	9 14		0 0
10/20		2-34		New Orlear				3,290	T. McSorley G. Dortch	2	20	2.0	3		0
10/30		6-34		at Minneso	ta			6,742	R. Moore	6	-5	-0.8			0
11/06	_	1-31		Seattle				3,982	TEAM	340	1,492	4.4	45		12
11/13 11/21	_	.7-17 .0-38		at L.A. Ram San Francis				1,752 8,427	OPPONENTS	311	1,432	4.6	44		15
11/21	_	4-25		L.A. Charge				3,628							TD
12/12	_	.3-27		New Englar				3,251	RECEIVING	TAR 80	NO. 53	YDS 565	AVG L 10.7	ONG 26	
12/12				-	iu ii		0	5,251	M. Brown D. Hopkins	75	56	653	10.7	20 33t	3 3
		202	2 TEAM ST	ATISTICS		ARI		OPP.	Z. Ertz	69	47	406	8.6	32	4
FIRST DOWNS						64		278	R. Moore	56	41	414	10.1	38t	1
Rushing						90		87	J. Conner	42	33	200	6.1	21	1
Passing						.54		174	G. Dortch	39	34	324	9.5	47	2
Penalty						20		17	A. Green	38	19	128	6.7	18	1
Third Dowr	n-Made/A	Att			67/1		66	/151	E. Benjamin	33	24	184	7.7	22	0
Third Dowr					37.			3.7%	T. McBride	17	12	74	6.2	15	0
Fourth Dov	wn-Made	Átt			17/	'37		5/11	R. Anderson	14	6	63	10.5	21	0
Fourth Dov	wn Efficiei	ncy			45.	9%	54	1.5%	D. Williams	8	4	9	2.3	6	0
TOTAL NET YARDS					4,3	40		,602	A. Baccellia	7	5	32	6.4	11	0
Avg. Per Ga					333			54.0	A. Isabella	5	2	21	10.5	11	0
Total Plays						92		808	S. Anderson	5	3	9	3.0	6	0
Avg. Per Pla						4.9		5.7	C. Clement	2 2	2 2	29 23	14.5 11.5	21 24	0
NET YARDS RUSHING					1,4			,432	K. Ingram	2	2	23 7	7.0	24 7	0 0
Avg. Per Ga					114			10.2	M. Williams TEAM	493	344	3,141	9.1	47	15
Total Rush Avg. Per Ru						40 4.4		311 4.6	OPPONENTS	458	327	3,356	10.3	64	24
NET YARDS PASSING					2,8		3	, 170				-			
Avg. Per Ga					219			43.8	INTERCEPTIONS	NO. 2	405 61	AVG 30.5			TD
Sacked/Yar					37/2			/186	I. Simmons Z. Collins	2	40	20.0			1 1
Gross Yard					3,1			,356	J. Thompson	2	-1	-0.5	0		0
Attempts/0		ons			515/3		473,		B. Baker	1	53	53.0			0
Pct. of Con	npletion				66.	8%	69	9.1%	M. Wilson	1	38	38.0			1
Had Interce	epted					10		8	D. Gardeck	1	24	24.0			Ō
PUNTS/AVERAGE					50/4			47.8	A. Hamilton	1	0	0.0	0		0
Net Puntin		5				9.8		42.2	TEAM	10	215	21.5			3
PUNT RETURN/AVG					25/2			/9.3	OPPONENTS	10	85	8.5	33		1
KICKOFF RETURN/A					24/22 8/2			20.1 /8.5	FUMBLES	FUM	LST	FF	REC		TD
INTERCEPTION RETU PENALTIES/YARDS	JKN/AVG	•			90/6			/8.5 /616	K. Murray	8	2	0	6		0
FUMBLES/BALL LOS	т					2/5		19/7	D. Hopkins	2	1	0	1		0
TOUCHDOWNS						32	-	41	G. Dortch	1	1	0	0		0
Rushing						12		15	J. Conner	3	1	0	4		0
Passing						15		24	S. Harlow	1	0	0	0		0
Returns						5		2	T. McSorley	0	0	0	1		0
EXTRA POINTS/ATTE	EMPTS				21/	23	37	7/39	C. McCoy	2	0	0	0		0
TWO POINT CONVEI		гт.				6/8		1/2	B. Price	1	0	0	0		0
FIELD GOALS/ATTEN	ИРTS				18/	21	2:	1/22	M. Brown	1	0	0	0		0
AVG. TIME OF POSS	ESSION				30:	51	2	9:09	R. Hudson	2 0	0 0	0 0	0		0
SCORE BY PERIODS		Q1	Q2	Q3	Q4	1	от	PTS	K. Beachum	0	0	0	1		0
TEAM		29	102	50	90		6	277	T. McBride	22	5	0	14		0 0
OPPONENTS		61	110	88	89		0	348	TEAM OPPONENTS	19	7	0	6		0
SCORING	TD	RU	PA R	т К-РАТ	FG	2PT	s	PTS			-	-			
M. Prater	0	0	0 0	•	12/14	0	0	50	PUNTING	NO.	YDS AVG	NET 20.8	TB IN	LG	<u> </u>
J. Conner	6	5	1 0		0/0	Ō	Ō	36	A. Lee		2,348 47.0 2,348 47.0	39.8 39.8	4 11 4 11	65 65	0
Z. Ertz	4	0	4 C	0/0	0/0	2	0	28			2,348 47.0 2,531 47.8	42.2	4 11 6 18	66	0
K. Murray	3	3	0 0	0/0	0/0	1	0	20	OPPONENTS		-				0
M. Brown	3	0	3 0	0/0	0/0	0	0	18	PUNT RETURNS	RET	FC	YDS		ONG	TD
D. Hopkins	3	0	3 C	0/0	0/0	0	0	18	G. Dortch	24	4	161		18	0
E. Benjamin	2	2	0 0	0,0	0/0	1	0	14	P. Cooper	1	3	15		15	0
G. Dortch	2	0	2 0	0/0	0/0	0	0	12	TEAM	25	7	176	7.0	18	0
T. Vizcaino	0	0	0 0	-/-	2/2	0	0	9	OPPONENTS	30	9	278	9.3	22	0
M. Ammendola	0 0	0 0	0 0		2/3	0 0	0 0	8	KICKOFF RETURNS	NO.	YDS	AVG		3	TD
R. Blankenship	0	0	1 0	-/-	2/2	0 1	0	8	G. Dortch	10	195	19.5	31		0
A. Green C. Banjo	1	0	0 1		0/0 0/0	0	0	8 6	E. Benjamin	8	180	22.5			0
Z. Collins	1	0	0 1		0/0	0	0	6	P. Cooper	6	153	25.5			0
K. Ingram	1	1	0 0		0/0	0	0	6	TEAM	24	528	22.0			0
R. Moore	1	0	1 0		0/0	0	0	6	OPPONENTS	14	281	20.1	31		0
B. Murphy Jr.	1	Ō	0 1	-,-	0/0	Ō	Ō	6	FIELD GOALS	1-19	20-29	30-39			50+
I. Simmons	1	0	0 1	0/0	0/0	0	0	6	M. Prater	0/0	1/1	6/6			0/1
D. Williams	1	1	0 0	0/0	0/0	0	0	6	M. Ammendola	0/0	2/2	0/0			0/0
M. Wilson	1	0	0 1	-/-	0/0	0	0	6	R. Blankenship	0/0	1/1	0/0			1/1
TEAM	32	12	15 5		18/21	5	0	277	T. Vizcaino	0/0	0/0	1/1	1/1		0/0
OPPONENTS	41	15	24 2	37/39	21/22	1	0	348	TEAM	0/0	4/4	7/7			1/2
									OPPONENTS	0/0	7/7	6/6	4/4		4/

2-Pt Conv: Z. Ertz 2, A. Green 1, K. Murray 1, E. Benjamin 1, TM 5-8, OPP 1-2

SACKS: J. Watt 6.5, Z. Allen 5.5, I. Simmons 3.0, Z. Collins 2.0, M. Sanders 2.0, C. Thomas 2.0, M. Golden 1.5, D. Gardeck 1.0, B. Murphy Jr. 0.5, TM 24.0, OPP 36.0 FUM/LOST: K. Murray 8/2, J. Conner 3/1, D. Hopkins 2/1, C. McCoy 2/0, R. Hudson 2/0, G. Dortch 1/1, B. Price 1/0, S. Harlow 1/0, T. McBride 1/0, M. Brown 1/0, TM 22/5, OPP 19/7

PASSING	ATT	CMP	YDS	CMP%	YDS/ATT	TD	TD%	INT	INT%	LONG	SACK	LOST	RATING
K. Murray	390	259	2,368	66.4	6.1	14	3.6	7	1.8	38t	25	192	87.2
C. McCoy	111	77	702	69.4	6.3	1	0.9	2	1.8	47	11	93	81.7
T. McSorley	14	8	71	57.1	5.1	0	0.0	1	7.1	18	1	8	41.1
TEAM	515	344	3,141	66.8	6.1	15	2.9	10	1.9	47	37.0	293	84.8
OPPONENTS	473	327	3,356	69.1	7.1	24	5.1	8	1.7	64	24.0	186	99.1

CARDINALS 2022 DEFENSIVE STATS

POS.	PLAYER	TKL.	AST.	СОМВ	TFL	SACKS/SK. YDS.	QH	FR	FF	INT./YDS.	PD
S	Baker, Budda	64	31	95	1	0.0/0.0	2	0	1	1/53	4
LB	Collins, Zaven	50	29	79	8	2.0/18.0	4	0	1	1/30	4
S	Thompson, Jalen	53	19	72	0	0.0/0.0	1	1	0	1/0	7
LB	Simmons, Isaiah	49	17	66	4	3.0/26.0	3	1	2	2/61	6
CB	Wilson, Marco	41	13	54	2	0.0/0.0	1	0	1	1/38	8
DL	Allen, Zach	23	24	47	10	5.5/40.5	20	0	0	0/0	8
LB	Niemann, Ben	23	20	43	2	0.0/0.0	1	1	0	0/0	1
CB	Hamilton, Antonio	32	4	36	0	0.0/0.0	0	0	0	1/0	5
CB	Murphy Jr., Byron	29	7	36	3	0.5/5.0	1	2	0	0/0	4
LB	Golden, Markus	16	18	34	6	1.5/8.5	17	0	0	0/0	0
DL	Fotu, Leki	10	14	24	0	0.0/0.0	2	0	0	0/0	0
DL	Watt, J.J.	17	5	22	9	6.5/55.0	16	1	0	0/0	5
LB	Vallejo, Tanner	13	6	19	1	0.0/0.0	1	0	0	0/0	1
DL	Dogbe, Michael	8	7	15	0	0.0/0.0	0	0	0	0/0	0
LB	Gardeck, Dennis	11	3	14	1	1.0/8.0	3	0	1	1/24	1
LB	Sanders, Myjai	11	3	14	2	2.0/16.0	4	0	1	0/0	2
LB	Vigil, Nick	7	6	13	1	0.0/0.0	0	0	0	0/0	1
LB	Dimukeje, Victor	10	2	12	0	0.0/0.0	1	0	0	0/0	0
CB	Mullen Jr., Trayvon	9	3	12	0	0.0/0.0	1	0	1	0/0	1
LB	Thomas, Cameron	4	7	11	2	2.0/9.0	3	0	0	0/0	1
DL	Lawrence, Rashard	8	2	10	3	0.0/0.0	0	0	1	0/0	0
DL	Ledbetter, Jonathan	3	6	9	0	0.0/0.0	0	0	0	0/0	0
CB	Whittaker, Jace	5	2	7	0	0.0/0.0	0	0	0	0/0	1
DL	Hill, Trysten	3	1	4	2	0.0/0.0	1	0	0	0/0	0
LB	Turner, Ezekiel	3	1	4	1	0.0/0.0	0	0	1	0/0	0
S	Banjo, Chris	2	1	3	0	0.0/0.0	0	1	0	0/0	0
LB	Kennard, Devon	1	2	3	0	0.0/0.0	1	0	0	0/0	0
CB	Matthew, Christian	1	2	3	0	0.0/0.0	0	0	0	0/0	1
DL	Woods, Antwaun	2	0	2	1	0.0/0.0	0	0	0	0/0	0
LB	Luketa, Jesse	1	0	1	1	0.0/0.0	0	0	0	0/0	0
	TOTALS	509	255	764	60	24.0/186.0	83	7	10	8/206	61

POS.	PLAYER	TKL.	AST.	COMB.	DEFENSIVE SCORES
TE	Anderson, Stephen	6	4	10	INT (3) (2:00) (Shotgun) A.Dalton pass short middle intended for M.Callaway
LB	Gardeck, Dennis	7	0	7	INTERCEPTED by M.Wilson at NO 38. M.Wilson for 38 yards. vs. NO
LB	Turner, Ezekiel	4	3	7	(10/20/22) (:57) (Shotgun) A.Dalton pass short middle intended for C.Olave
LB	Vallejo, Tanner	3	4	7	INTERCEPTED by I.Simmons at ARZ 44. I.Simmons for 56 yards. vs. NO
СВ	Hamilton, Antonio	6	0	6	(10/20/22)
LB	Grugier-Hill, Kamu	4	1	5	(9:26) (Shotgun) G.Smith pass short right intended for K.Walker
S	Banjo, Chris	2	3	5	INTERCEPTED by Z.Collins at SEA 30. Z.Collins for 30 yards. vs. SEA (11/06/22)
СВ	Matthew, Christian	1	3	4	FR (2) (4:05) (Shotgun) D.Carr pass short left to H.Renfrow to ARZ 38 for 1 yard
LS	Brewer, Aaron	2	1	3	(I.Simmons). FUMBLES (I.Simmons), touched at ARZ 39, RECOVERED by
LB	Dimukeje, Victor	2	1	3	ARZ-B.Murphy at ARZ 41. B.Murphy for 59 yards. The Replay Official
LB	Niemann, Ben	2	1	3	reviewed the runner broke the plane ruling, and the play was Upheld. The ruling on the field stands. @ LV (09/18/22)
TE	McBride, Trey	2	0	2	(:59) (Punt formation) M.Dickson up the middle to SEA -2 for -12 yards
RB	Benjamin, Eno	1	0	1	(E.Turner). FUMBLES (E.Turner), RECOVERED by ARZ-C.Banjo at SEA -4.
LB	Luketa, Jesse	1	0	1	@ SEA (10/16/22)
CB	Mullen Jr., Trayvon	1	0	1	Safety (0)
RB	Ward, Jonathan	1	0	1	SPECIAL TEAMS BIG PLAYS
DL	Ledbetter, Jonathan	0	1	1	 FR (1) (:59) (Punt formation) M.Dickson up the middle to SEA -2 for -12 yards (E.Turner). FUMBLES (E.Turner), RECOVERED by ARZ-C.Banjo at SEA -4.
	TOTALS	45	22	67	@ SEA (10/16/22)



CARDINALS GAME-BY-GAME OFFENSE

			2022 0		DCLAC			CANAL										
	09/11	09/18	2022 F	10/02	10/09	10/16	10/20	10/30	11/06	11/13	11/21	11/27	12/12	12/18	12/25	01/01	01/08	
	VS.	@	VS.	@	VS.	@	VS.	@	VS.	@	VS.	VS.	VS.	@	VS.	@	@	
	КС	LV	LAR	CAR	PHI	SEA	NO	MIN	SEA	LAR	SF	LAC	NE	DEN	ΤВ	ATL		Totals
FIRST DOWNS																		
Total	18	28	23	20	23	15	21	25	15	18	19	20	19					264
Rushing	6 12	11 13	8 15	8 10	7 16	5 10	9 9	5 17	5 8	6 11	6 12	9 10	5 11					90 154
Passing	0	4	15	2	10	0	3	3	8 2	1	12	10	3					20
Penalty THIRD DOWNS	U	4	0	2	U	U	J	5	2	1	1	1	J					20
Attempts	12	13	18	15	14	16	10	11	14	15	16	13	14					181
Converted	3	3	6	6	8	4	3	4	6	5	8	7	4					67
Percentage				40.0%		25.0%	30.0%	36.4%			-		28.6%					37.0%
FOURTH DOWNS																		
Attempts	4	5	5	2	1	5	1	1	2	3	2	1	5					37
Converted	3	3	4	0	1	1	1	0	0	3	0	0	1					17
Percentage	75.0%	60.0%	80.0%	0.0%	100.0%	20.0%	100.0%	0.0%	0.0%	100.0%	0.0%	0.0%	20.0%					45.9%
TOT. OFFENSE																		
Net Yards	282	413	365	338	363	315	326	375	262	298	314	366	323					4,340
Plays	63	78	81	70	69	71	60	70	61	65	71	64	69					892
Avg./Play	4.5	5.3	4.5	4.8	5.3	4.4	5.4	5.4	4.3	4.6	4.4	5.7	4.7					4.9
RUSHING Not Varde	103	143	70	132	124	144	137	78	122	78	67	181	113					1,492
Net Yards Rush. Att.	22	28	21	132 37	26	28	29	22	21	26	24	34	22					340
Avg./Att.	4.7	28 5.1	3.3	3.6	4.8	20 5.1	4.7	3.5	5.8	3.0	2.4	5.3	5.1					4.4
PASSING		0.1	0.0	0.0		0.12		0.0	510	0.0		0.0	0.1					
Net Yards	179	270	295	206	239	171	189	297	140	220	247	185	210					2,848
Attempts	38	49	58	32	42	37	29	44	35	37	44	29	41					515
Completions	24	31	37	23	28	23	20	31	25	26	30	18	28					344
Intercepted	0	1	0	1	1	1	0	2	0	0	2	1	1					10
Gross Yards	205	277	314	207	250	222	204	326	175	238	277	191	255					3,141
Sacked	3.0	1.0 7	2.0 19	1.0 1	1.0 11	6.0 51	2.0 15	4.0 29	5.0 35	2.0	3.0 30	1.0	6.0 45					37.0 293
Yards Lost	26	/	19	1	11	51	15	29	35	18	30	6	45					295
ADVANCES Rushes	22	28	21	37	26	28	29	22	21	26	24	34	22					340
Completions	22	28 31	37	23	20	28	29	31	25	20	30	54 18	22					344
Totals	46	59	58	60	54	51	49	53	46	52	54	52	50					684
Total Drives	11	9	9	12	9	11	10	12	10	11	11	11	12					138
PENALTIES																		
Number	5	12	6	7	2	6	4	10	12	10	5	3	8					90
Yards	49	120	50	61	15	53	20	67	77	67	50	19	48					696
FUMBLES																		
Number	3	0	1	2	0	3	2	2	3	2	1	1	2					22
Lost	0	0	0	0	0	1	0	1	1	0	0	1	1					5
PUNTING	255	420	4.00	470	100	462	4 7 7	420	200	227	404	450	07					2 240
Yards	255 5	136 3	160 4	170 3	196 4	162 4	177 4	139 3	288 6	237 5	181 4	150 3	97 2					2,348 50
Punts Net Avg.	42.2	38.7	4 29.0	5 40.7	4 43.5	4 38.5	4 32.3	5 44.3	44.2	37.4	42.0	5 41.7	2 45.0					39.8
Gross Avg.	51.0	45.3	40.0	56.7	49.0	40.5	44.3	46.3	48.0	47.4	45.3	50.0	48.5					47.0
SCORING																		
Points	21	29	12	26	17	9	42	26	21	27	10	24	13					277
Q1	0	0	0	0	0	3	3	3	7	3	3	7	0					29
Q2	7	0	6	3	10	0	25	7	0	14	7	10	13					102
Q3	0	7	3	7	0	6	7	13	7	0	0	0	0					50
Q4	14	16	3	16	7	0	7	3	7	10	0	7	0					90
OT TD Duching	0	6	0 0	0	0	0 0	0 2	0 0	0 0	0 2	0	0	0					6 12
TD Rushing TD Passing	1 2	2 1	0	1 2	1 1	0	2	3	2	2	1 0	1 2	1 0					12
TD Passing TD KO Returns	0	0	0	0	0	0	0	0	0	0	0	0	0					0
TD Punt Returns	0	0	0	0	0	0	0	0	0	0	0	0	0					0
TD Sp. Teams	0	0	0	0	0	1	0	0	0	0	0	0	0					1
TD Def. Returns	0	1	0	0	0	0	2	0	1	0	0	0	0					4
FG Attempts	0	0	4	2	2	1	2	2	0	2	1	2	3					21
FG Made	0	0	4	2	1	1	2	2	0	2	1	1	2					18
Safety	0 2	0 2	0 0	0 1	0 0	0 0	0 2	0 1	0 0	0 0	0 0	0 0	0 0					0 8
2-Pt Attempts 2-Pt Made	2	2	0	0	0	0	2	1	0	0	0	0	0					5
Z-Pt Made Time of Possession			33:56	-		-	2 30:58	-	25:29	-	30:51	-						31:05
11110 011 035035001	_0.10	00122	00.00	20.00		00117	22.50	20100		02.01	20101	20.00	55151					

CARDINALS GAME-BY-GAME DEFENSE

			2022 R	EGULAI	R SEASC	ON CAR	DINALS	GAME	-BY-GA	ME DEF	ENSE							
	09/11	09/18		-	10/09	10/16	10/20		11/06	11/13		11/27		12/18				
	vs. KC	@ LV	vs. LAR	@ CAR	vs. PHI	@ SEA	vs. NO	@ MIN	vs. SEA	@ LAR	vs. SF	vs. LAC	vs. NE	@ DEN	vs. TB	@ ATL	@ SF	Totals
FIRST DOWNS											•••							
Total	33	20	15	11	24	19	25	25	27	18	21	22	18					278
Rushing	7	4	5	3	12	7	7	11	10	6	7	4	4					87
Passing	22 4	14 2	10 0	8 0	12 0	10 2	17 1	11 3	14 3	12 0	13 1	18 0	13 1					174 17
Penalty	4	2	0	0	0	2	1	5	2	0	T	0	T					17
THIRD DOWNS Attempts	8	11	8	10	13	14	13	13	15	11	11	13	11					151
Converted	5	6	3	2	6	4	6	6	10	3	6	6	3					66
Percentage	62.5%	54.5%	37.5%	5 20.0%	46.2%	28.6%	46.2%	46.2%	66.7%	27.3%	54.5%	46.2%	27.3%					43.7%
FOURTH DOWNS																		
Attempts	1	0	0	3	1	1	1	1	1	2	0	0	0					11
Converted	1	0	0	1	1	0	1	0	0	2	0	0	0					6
Percentage	100.0%	6 0	0	33.3%	100.0%	0.0%	100.0%	0.0%	0.0%	100.0%	0	0	0					54.5%
TOT. OFFENSE	400	224	220	220	257	206	404	201	421	256	207	211	220					4,602
Net Yards Plays	488 66	324 61	339 46	220 51	357 71	296 66	494 71	381 68	421 70	256 60	387 57	311 64	328 57					4,602 808
Avg./Play	7.4	5.3	7.4	4.3	5.0	4.5	7.0	5.6	6.0	4.3	6.8	4.9	5.8					5.7
RUSHING																		
Net Yards	128	80	100	40	139	136	85	173	158	66	159	65	103					1,432
Rush. Att.	27	21	20	13	33	30	22	29	34	20	28	13	21					311
Avg./Att.	4.7	3.8	5.0	3.1	4.2	4.5	3.9	6.0	4.6	3.3	5.7	5.0	4.9					4.6
PASSING																		
Net Yards	360	244	239	180	218	160	409	208	263	190	228	246	225 35					3,170
Attempts Completions	39 30	39 25	25 18	36 22	36 26	31 20	49 32	36 24	34 26	37 25	29 20	47 35	35 24					473 327
Intercepted	0	0	0	2	0	0	3	0	1	1	0	0	1					8
Gross Yards	360	252	249	197	239	197	409	232	275	209	228	274	235					3,356
Sacked	0.0	1.0	1.0	2.0	2.0	5.0	0.0	3.0	2.0	3.0	0.0	4.0	1.0					24.0
Yards Lost	0	8	10	17	21	37	0	24	12	19	0	28	10					186
ADVANCES	27	21	20	10	22	20	22	20	24	20	20	10	21					211
Rushes	27 30	21 25	20 18	13 22	33 26	30 20	22 32	29 24	34 26	20 25	28 20	13 35	21 24					311 327
Completions Totals	57	46	38	35	20 59	50	54	24 53	60	25 45	48	48	24 45					638
Total Drives	10	9	10	11	9	12	12	13	12	11	11	11	12					143
PENALTIES																		
Number	3	10	6	6	3	6	8	10	6	5	3	4	8					78
Yards	25	68	35	76	30	44	49	86	34	29	30	30	80					616
FUMBLES	-	2	1	2	1	2	0	1	1	2	0	1	1					19
Number Lost	5 1	2 1	1 1	2 1	1 0	2 1	0 0	1 1	1 0	2 1	0 0	1 0	1 0					7
PUNTING	Ŧ	1	1	Ŧ	U	1	U	1	U	1	U	U	U					'
Yards	108	161	135	209	184	293	94	233	160	252	215	234	253					2,531
Punts	2	3	3	4	4	6	2	5	3	5	4	6	6					53
Net Avg.	44.5	46.7	41.0	49.3	43.5	43.0	47.0	44.0	51.0	38.4	45.0	36.5	32.7					42.2
Gross Avg.	54.0	53.7	45.0	52.3	46.0	48.8	47.0	46.6	53.3	50.4	53.8	39.0	42.2					47.8
SCORING		22	20	10	20	10	24	24	24	47	20	25	27					240
Points	44 14	23 7	20 10	16 0	20 7	19 3	34 7	34 7	31 3	17 3	38 0	25 0	27 0					348 61
Q1 Q2	9	, 13	3	10	7	6	7	7	7	0	17	14	10					110
Q3	14	3	7	0	3	3	3	14	7	7	14	3	10					88
Q4	7	0	0	6	3	7	17	6	14	7	7	8	7					89
OT	0	0	0	0	0	0	0	0	0	0	0	0	0					0
TD Rushing	1 5	0 2	2 0	0 1	2 0	1 0	0 4	3 2	2 2	1 1	1 4	0 3	2 0					15 24
TD Passing TD KO Returns	5 0	2	0	0	0	0	4	2	2	0	4	3 0	0					24
TD Punt Returns	0	0	0	0	0	0	0	0	0	0	0	0	0					Õ
TD Sp. Teams	0	0	0	0	0	0	0	0	0	0	0	0	0					0
TD Def. Returns	0	0	0	1	0	0	0	0	0	0	0	0	1					2
FG Attempts	1	3	2	1	2	4	2	1	1	1	1	1	2					22
FG Made	1 0	3 0	2 0	1 0	2 0	4 0	2 0	0 0	1 0	1 0	1 0	1 0	2 0					21 0
Safety 2-Pt Attempts	0	0	0	1	0	0	0	0	0	0	0	1	0					2
2-Pt Made	0	0	0	0	0	0	0	0	0	0	0	1	0					1
Time of Possession	34:42	29:47	26:04	21:25	34:39	29:16	29:02	29:27	34:31	27:59	29:09	29:25	26:29					29:22

S



THE LAST TIME - REGULAR SEASON

RUSHING

200 Yards Rushing

By Cardinals: 228, Beanie Wells at St. Louis, Nov. 27, 2011 (27 att., 1 TD) By Opponent: 228, Clinton Portis at Denver, Dec. 29, 2002 (24 att., 2 TD)

150 Yards Rushing

By Cardinals: 164, Kenyan Drake at Dallas, Oct. 19, 2020 (20 att., 2 TD) By Opponent: 190, Rashaad Penny vs. Seattle, Jan. 9, 2022 (23 att., 1 TD)

100 Yards Rushing

By Cardinals: 120, James Conner vs. LA Chargers, Nov. 27, 2022 (25 att., 0 TD) By Opponent: 109, Kenneth Walker III vs. Seattle, Nov. 6, 2022 (26 att., 2 TD)

Two 100-Yard Rushers

By Cardinals: 126 yards, Ottis Anderson/102 yards, Wayne Morris at New Orleans, Oct. 5, 1980

By Opponent: 128 yards, Marshawn Lynch/108 yards, Robert Turbin at Seattle, Dec. 9, 2012

Four Rushing Touchdowns

By Cardinals: Kenyan Drake vs. Cleveland, Dec. 15, 2019 (5, 1, 1, 17 yards) By Opponent: Shaun Alexander at Seattle, Sep. 25, 2005 (25, 1, 1, 1 yards)

Three Rushing Touchdowns

By Cardinals: Kenyan Drake (4) vs. Cleveland, Dec. 15, 2019 (5, 1, 1, 17 yards) By Opponent: Todd Gurley at LA Rams, Sep. 16, 2018 (11, 1, 2 yards)

Two Rushing Touchdowns

By Cardinals: James Conner at LA Rams, Nov. 13, 2022 (4, 9 yards) By Opponent: Kenneth Walker III vs. Seattle, Nov. 6, 2022 (1, 5 yards)

PASSING

500 Yards Passing By Cardinals: 522, Boomer Esiason at Washington, Nov. 10, 1996-OT (35 comp., 59 att.)

By Opponent: Never happened

400 Yards Passing

By Cardinals: 400, Kyler Murray vs. Minnesota, Sep. 19, 2021 (29 comp., 36 att.) By Opponent: 424, Jared Goff vs. LA Rams, Dec. 1, 2019 (32 comp., 43 att.)

300 Yards Passing

By Cardinals: 326, Kyler Murray at Minnesota, Oct. 30, 2022 (31 comp., 44 att.) By Opponent: 361, Andy Dalton vs. New Orleans Oct. 20 2022 (30 comp., 47 att.)

Six Touchdown Passes

By Cardinals: Charley Johnson vs. New Orleans, Nov. 2, 1969 (32, 14, 28, 31, 26, 14 yards)

By Opponent: Brett Favre at NY Jets, Sep. 28, 2008 (12, 34, 2, 17, 40, 24 yards)

Five Touchdown Passes

By Cardinals: Kurt Warner at Chicago, Nov. 8, 2009 (11, 6, 17, 15, 4 yards) By Opponent: Patrick Mahomes vs. Kansas City, Sep. 11, 2022 (9, 3, 4, 1, 2 yards)

Four Touchdown Passes

By Cardinals: Kyler Murray at Cleveland, Oct. 17, 2021 (21, 13, 9, 14 yards) By Opponent: Jimmy Garoppolo vs. San Francisco, Nov. 21, 2022 (7, 39, 13, 32 yards)

Three Touchdown Passes

By Cardinals: Kyler Murray at Minnesota, Oct. 30, 2022 (6, 8, 38 yards) By Opponent:Jimmy Garoppolo vs. San Francisco, Nov. 21 2022 (7, 39, 13, 32 yards)

RECEIVING

200 Yards Receiving By Cardinals: 217, Anquan Boldin at Detroit, Sep. 7, 2003 (10 rec., 2 TD) By Opponent: 200, Tyler Lockett vs. Seattle, Oct. 25, 2020 (15 rec., 3 TD)

150 Yards Receiving

By Cardinals: 159, DeAndre Hopkins at Minnesota, Oct. 30, 2022 (12 rec., 1 TD) By Opponent: 200, Tyler Lockett vs. Seattle, Oct. 25, 2020 (15 rec., 3 TD)

100 Yards Receiving

By Cardinals: 103, Greg Dortch vs. San Francisco, Nov. 21, 2022 (12 rec., 1 TD) By Opponent: 106, Chris Olave vs. New Orleans, Oct. 20, 2022 (7 rec.)

Two 100-Yard Receivers

By Cardinals: 112, A.J. Green (5 rec.), 104, Christian Kirk (7 rec.) at Jacksonville, Sep. 26, 2021

By Opponent: 172, Robert Woods (13 rec.), 107, Tyler Higbee (7 rec., 1 TD) vs. LA Rams, Dec. 1, 2019

Four Receiving Touchdowns

By Cardinals: Roy Green vs. Seattle, Nov. 13, 1983 (15, 23, 7, 63 yards) By Opponent: Earnest Gray vs. NY Giants, Sep. 7, 1980 (10, 37, 42, 20 yards)

Three Receiving Touchdowns

By Cardinals: Christian Kirk at Tampa Bay, Nov. 10, 2019 (33, 69, 15 yards) By Opponent: Tyler Lockett vs. Seattle, Oct. 25, 2020 (3, 47, 3 yards)

Two Receiving Touchdowns

By Cardinals: Antoine Wesley at Dallas, Jan. 2, 2022 (1, 19 yards) By Opponent: Brandon Aiyuk/George Kittle vs. San Francisco, Nov. 22, 2022 (7,13 yards / 39, 32 yards)

10 or More Receptions in a Game

By Cardinals: DeAndre Hopkins (10 for 98 yards) at LA Rams, Nov. 13, 2022 By Opponent: Austin Ekeler (11 for 60 yards) vs. LA Chargers, Nov. 27, 2022

COMBOS

100-Yard Rusher/100-Yard Receiver

By Cardinals: Kenyan Drake, 100 rushing yards/DeAndre Hopkins, 127 receiving yards vs. Buffalo, Nov. 15, 2020

By Opponent: Latavius Murray, 102 rushing yards/Michael Thomas, 112 receiving yards at New Orleans, Oct. 27, 2019

100-Yard Rusher/Two 100-Yard Receivers

By Cardinals: Johnny Johnson, 103 rushing yards/Ernie Jones, 117 receiving yards/Roy Green, 120 receiving yards vs. Green Bay, Nov. 18, 1990 By Opponent: Marshawn Lynch, 113 rushing yards/Luke Willson, 139 receiving yards/Doug Baldwin, 113 receiving yards vs. Seattle, Dec. 21, 2014

100-Yard Rusher/100-Yard Receiver/300-Yard Passer

By Cardinals: Chris Johnson, 109 rushing yards/Michael Floyd, 106 receiving yards/Carson Palmer 374 passing yards at Cleveland, Nov. 1, 2015 By Opponent: Latavius Murray, 102 rushing yards/Michael Thomas, 112 receiving yards/Drew Brees, 373 passing yards at New Orleans, Oct. 27, 2019

Two 100-Yard Receivers/300-Yard Passer

By Cardinals: A.J. Green, 112; Christian Kirk, 104; Kyler Murray, 316, at Jacksonville, Sep. 26, 2021

By Opponent: Robert Woods, 172; Tyler Higbee, 107; Jared Goff, 424 vs. LA Rams, Dec. 1, 2019

SCORING

Four Total Touchdowns

By Cardinals: Kenyan Drake vs. Cleveland, Dec. 15, 2019 (4 rush)

By Opponent: Brian Westbrook at Philadelphia, Nov. 27, 2008 (2 rush, 2 rec.)

Three Total Touchdowns

By Cardinals: James Conner at San Francisco, Nov. 7, 2021 (2 rush, 1 rec.) By Opponent: Tyler Lockett vs. Seattle, Oct. 25, 2020 (3 rec.)

Two-Point Conversion

By Cardinals: Zach Ertz reception vs. New Orleans, Oct. 20, 2022 By Opponent: Austin Ekeler reception vs. LA Chargers, Nov. 27, 2022

Multiple Two-Point Conversions

By Cardinals: Eno Benjamin run; Zach Ertz reception vs, New Orleans, Oct. 20, 2022 By Opponent: Todd Gurley run (2x); Malcom Brown reception vs. LA Rams Sep. 16, 2018

Safety

By Cardinals: Intentional grounding by Jalen Hurts in end zone vs. Philadelphia, Dec. 20, 2020

By Opponent: Intentional grounding by Kyler Murray in end zone vs. Indianapolis, Dec. 25, 2021

KICKING Six Field Goals

By Cardinals: Neil Rackers vs. San Francisco, Oct. 2, 2005 (40, 45, 48, 23, 43, 24 yards) By Opponent: Never happened

Five Field Goals

By Cardinals: Phil Dawson at Washington, Dec. 17, 2017 (40, 35, 19, 34, 32 yards) By Opponent: Robbie Gould vs. San Francisco, Oct. 1, 2017 (49, 39, 47, 48, 23 yards)

Four Field Goals

By Cardinals: Matt Prater vs. LA Rams, Sep. 25, 2022 (23, 43, 49, 31 yards) By Opponent: Jason Myers at Seattle, Oct. 16, 2021 (39, 27, 34, 32 yards)

Three Field Goals

By Cardinals: Matt Prater vs. LA Rams, Sep. 25, 2022 (23, 43, 49, 31 yards) By Opponent: Jason Myers at Seattle, Oct. 16, 2022 (39, 27, 34, 32 yards)

THE LAST	TTIME - REGULAR SEASON
Missed Point-After-Touchdown By Cardinals: Rodrigo Blankenship vs. New Orleans, Oct. 20, 2022 (wide left) By Opponent: Greg Joseph at Minnesota, Oct 30, 2022 (hit left upright)	TEAM SCORING 50 Points Scored By Team By Cardinals: St. Louis 56 at Minnesota 14, Oct. 6, 1963 By Opponent: Arizona 0 at Seattle 58, Dec. 9, 2012
Blocked Punt By Cardinals: Ezekiel Turner vs. Philadelphia, Dec. 20, 2020 (Cameron Johnston punt) By Opponent: Michael Thomas at NY Giants, Oct. 20, 2019 (Andy Lee Punt)	40 Points Scored By Team By Cardinals: Arizona 42, vs. New Orleans 34, Oct. 20, 2022 By Opponent: Arizona 21, vs. Kansas City 44, Sep. 11, 2022
Blocked Punt Return For Touchdown By Cardinals: Dennis Gardeck (Cameron Malveaux block) at Seattle, Dec. 30, 2018, 0 yards (Michael Dickson punt) By Opponent: Elijhaa Penny (Michael Thomas block) at NY Giants, Oct. 20, 2019,	20 First-Quarter Points By Cardinals: 21 vs. San Francisco, Sep. 10, 2006 By Opponent: 21 vs. Denver, Oct. 18, 2018
0 yards (Andy Lee punt) Blocked Field Goal Attempt By Cardinals: Leki Fotu at Minnesota, Oct. 30, 2022 (Greg Joseph 45-yard attempt) Dr. Caracterist All Annual Debiases at LA Daras, Japa 2, 2001 (Mila Nusset 27 und	20 Second-Quarter Points By Cardinals: 25 vs. New Orleans, Oct. 20, 2022 By Opponent: 20 vs. Philadelphia, Dec. 20, 2020
By Opponent: A'Shawn Robinson at LA Rams, Jan. 3, 2021 (Mike Nugent 37-yard attempt) Blocked Field Goal Attempt For Touchdown By Cardinals: Justin Bethal (Adrian Wilson block) vs. Chicago, Doc. 23, 2012, 82	 20 Third-Quarter Points By Cardinals: 21 vs. Green Bay, Dec. 27, 2015 By Opponent: 21 at San Francisco, Jan. 2, 2011 20 Fourth-Quarter Points
By Cardinals: Justin Bethel (Adrian Wilson block) vs. Chicago, Dec. 23, 2012, 82 yards (Olindo Mare kick) By Opponent: Mike Bass (Verlon Biggs block) at Washington, Sep. 24, 1972, 32 yards (Jim Bakken kick)	20 Fourth-Quarter Points By Cardinals: 20 at Seattle, Dec. 24, 2016 By Opponent: 21 vs. LA Rams, Dec. 6, 2020 30 One-Half Points
RETURNS Punt Return For Touchdown By Cardinals: Ted Ginn, Jr. at NY Giants, Sep. 14, 2014, 71 yards (Steve Weatherford punt)	By Cardinals: 31 in first half vs. San Francisco, Sep. 27, 2015 By Opponent: 35 in first half vs. Denver, Oct. 18, 2018 Score Touchdown In Each Quarter
By Opponent: Diontae Johnson vs. Pittsburgh, Dec. 8, 2019, 85 yards (Andy Lee punt) Kickoff Return For Touchdown	By Cardinals: at Cleveland, Oct. 17, 2021 (7, 16, 7, 7 points) By Opponent: at Minnesota, Oct. 30 2022 (7, 7, 14, 6 points) OFFENSE
By Cardinals: David Johnson at Chicago, Sep. 20, 2015, 108 yards (Robbie Gould kickoff) By Opponent: Tyler Lockettt at Seattle, Dec. 31, 2017, 99 yards (Phil Dawson kickoff)	500 Yards Total Offense By Cardinals: 503 vs. Minnesota, Sep. 19, 2021 By Opponent: 572 vs. Seattle, Oct. 25, 2020
Interception Return For Touchdown By Cardinals: Zaven Collins vs. Seattle, Nov. 6, 2022 (30 yards, Geno Smith pass) By Opponent: Frankie Luvu at Carolina, Oct. 2, 2022 (33 yards, Kyler Murray pass)	No Sacks/No Interceptions Allowed By Cardinals: vs. Indianapolis, Dec. 25, 2021 By Opponent: vs. San Francisco, Nov. 21, 2022 DEFENSE
Fumble Return For Touchdown By Cardinals: Chris Banjo at Seattle, Oct. 16, 2022 (fumble recovery in end zone on punt attempt, Matt Dickson fumble) By Opponent: Raekwon McMilllan vs. New England, Dec. 12, 2022, 23 yards (De'Andre Hopkins fumble)	Shutout By Cardinals: Arizona 23, vs. NY Giants 0, Dec. 24, 2017 (State Farm Stadium) By Opponent: Arizona 0, at LA Rams 34, Sep. 16, 2018 (Los Angeles Memorial Coliseum)
DEFENSE Four Interceptions	Shutout At Home By Cardinals: Arizona 23, vs. NY Giants 0, Dec. 24, 2017 (State Farm Stadium) By Opponent: Arizona 0, vs. Seattle 38, Sep. 14, 2003 (Sun Devil Stadium)
By Cardinals: Kwamie Lassiter vs. San Diego, Dec. 27, 1998 By Opponent: Never happened Three Interceptions	Shutout On The Road By Cardinals: Arizona 38, at Dallas 0, Nov. 16, 1970 (Cotton Bowl) By Opponent: Arizona 0, at LA Rams 34, Sep. 16, 2018 (Los Angeles Memorial
By Cardinals: Antrel Rolle at Cincinnati, Nov. 18, 2007 By Opponent: Marcus Trufant at Seattle, Dec. 9, 2007	Coliseum) MISCELLANEOUS
Two Interceptions By Cardinals: Byron Murphy Jr. at Jacksonville, Sep. 26, 2021 By Opponent: Joe Haden vs. Pittsburgh, Dec. 8, 2019	Overtime Win At Home By Cardinals: vs. Seattle, Oct. 25, 2020, 37-34 (State Farm Stadium) By Opponent: Oct. 14, 2012 vs. Buffalo, 19-16 (State Farm Stadium)
Two Interceptions By Teammates By Cardinals: At Washington, Oct. 16, 1994 (Aeneas Williams and James Williams) By Opponent: At Seattle, Dec. 9, 2012 (Richard Sherman and Bobby Wagner)	Overtime Win On The Road By Cardinals: Sep. 18, 2022 at Las Vegas, 29-23 (Allegiant Stadium) By Opponent: Nov. 7, 2010 at Minnesota, 27-24 (Metrodome)
Four Quarterback Sacks By Cardinals: Chandler Jones (5.0) at Tennessee, Sep. 12, 2021 By Opponent: Cameron Wake (4.5) vs. Miami, Sep. 30, 2012	10 Or More Penalties By Cardinals: 10, at LA Rams Nov. 13 2022 (67 yards) By Opponent: 10, at Minnesota, Oct. 30, 2022 (86 yards)
Three Quarterback Sacks By Cardinals: Markus Golden at San Francisco, Nov. 7, 2021 By Opponent: Josh Uche vs. New Engalnd, Dec. 12, 2022	Tie Game By Cardinals: Sep. 8, 2019 vs. Detroit, 27–27 Over 40:00 Time of Possession (Non-OT)
Two Quarterback Sacks By Teammates By Cardinals: at Cleveland, Oct. 17, 2021 (Markus Golden 2.0, Jordan Hicks 2.0) By Opponent: vs. Carolina, Sep. 22, 2019 (Mario Addison 3.0, Christian Miller 2.0)	By Cardinals: 40:22 at Seattle, Nov. 21, 2021 By Opponent: 40:12 at San Francisco, Oct. 7, 2018
Two Opponent Fumble Recoveries By Cardinals: Jordan Hicks at San Francisco, Nov. 7, 2021 By Opponent: J.J. Watt vs. Houston, Nov. 10, 2013	

Season Record 4-9	At Home	<u>1-6</u>	When won coin toss	
In NFC West Games 1-4		3-2	When lost coin toss	1-5
In NFC East Games 0-1		2-4	When scored first	0-4
In NFC North Games 0-1	Indoors	2-5	When opp. scores first	4-5
In NFC South Games 2-0	On Natural Gra		In overtime games	<u>1-0</u>
In Contorration 1.0		Milean Canda autor	ushed supersult	4.2
In September <u>1-2</u>			ushed opponent	
In October <u>2-3</u>		when Cards out-p	passed opponent	3-6
In November <u>1-3</u>				
In December 0-1			ite jersey/white pants	
In January <u>0-0</u>		While wearing wh	ite jersey/red pants	0-0
			l jersey/white pants	
With roof open at State Farm Stadi	um <u> 1-2</u>		l jersey/red pants	
With roof closed at State Farm Sta	dium <u>0-4</u>	While wearing bla	ck jersey/white-black pants	1-1
When Yielding 20 Points or Less	2-3	When Tied at Hal	ftime	0-0
When Scoring 20 Points or More		When I ed at the I	End of 3 rd Quarter	2-0
When Led at Halftime			he End of 3 rd Quarter	
When Trailed at Halftime			End of 3 rd Quarter	
When Arizona had a 100-yd rushei	<u>0-2</u>	When Arizona ha	d a 300-yard passer	0-2
When opp. had a 100-yd rusher	0-2	When opponent h	ad a 300-yard passer	1-1
When Arizona had a 100-yd receiv	er <u>1-3</u>		n turnover margin	
When opp. had a 100-yd receiver			von turnover margin	

Booth Initiated Reviews

	Booth initiated Reviews	
Date Opp	Explanation	<u>Result</u>
9-11 vs. KC	Reviewed the pass completion ruling for ARZ WR Greg Dortch-(Incomplete)	Reversed
9-18 @LV	Reviewed the runner broke the plane ruling for ARZ WR Marquise Brown-(Short of goal line)	Reversed
	Reviewed the pass completion ruling for ARZ WR A.J. Green-(Incomplete)	Reversed
	Reviewed the pass completion ruling for ARZ WR A.J. Green	Upheld
	Reviewed the runner broke the plane ruling for ARZ CB Byron Murphy Jr.	Upheld
10-9 vs. PHI	Reviewed the interception ruling for ARZ S Jalen Thompson-(Incomplete)	Reversed
10-16 @ SEA	Reviewed the incomplete pass ruling for SEA TE Noah Fant	Upheld
10-20 vs. NO	Reviewed the runner broke the plane ruling for ARZ RB Eno Benjamin on conversion	Upheld
	Reviewed the runner broke the plane ruling for ARZ RB Keaontay Ingram-(Short of goal line)	Reversed
11-6 vs. SEA	Reviewed the pass completion/fumble ruling for ARZ WR Rondale Moore-(Incomplete)	Reversed
11-13 @ LAR	Reviewed the incomplete pass ruling for LAR QB John Wolford-(Fumble)	Reversed
11-27 vs. LAC	Reviewed the loose ball recovery ruling for LAC WR Joshua Palmer-(Recovered by LAC)	Reversed
	Reviewed the interception ruling for ARZ LB Zaven Collins-(Incomplete pass)	Reversed
12-12 vs. NE	Reviewed the interception ruling for ARZ LB Zaven Collins-(Incomplete pass)	Reversed

Arizona Instant Replay Challenges (0-2)

Date Opp	Explanation	Result
10-20 vs. NO	Challenged the runner was inbounds ruling for NO WR Kevin White	Upheld
12-12 vs. NE	Challenged the pass completion ruling for NE WR DeVante Parker	Upheld
<u>Date Opp</u>	Opponent Instant Replay Challenges (0-0) Explanation	Result
Date Opp	Overtime Scoring Plays (1-0) Play	
9-18 @LV	CB Byron Murphy Jr. 59-yard fumble return for a touchdown	

Arizona Defensive Touchdowns									
Date Opp)	Play							
9-18 @L	V	CB Byron Murphy Jr. 59-yard fumble return for a touchdown							
10-16 @ S	SEA	S Chris Banjo recovers fumble by SEA P Michael Dickson in endzone for a touchdown							
10-20 vs. N	NO	CB Marco Wilson 38-yard interception return for a touchdown							
		LB Isaiah Simmons 56-yard interception return for a touchdown							
11-6 vs. S	SEA	LB Zaven Collins 30-yard interception return for a touchdown							

Arizona Kick/Punt Return Touchdowns

Date	Opp	Play

		Arizona Two-Point Conversion Attempts (5-8)
Date	Орр	Play
9-11	vs. KC	Pass attempt from QB Kyler Murray to TE Zach Ertz is successful
		Pass attempt from QB Kyler Murray to WR A.J. Green is incomplete
9-18	@ LV	Run by QB Kyler Murray is successful
	-	Pass attempt from QB Kyler Murray to WR A.J. Green is successful
10-2	@ CAR	QB Kyler Murray is sacked
10-20	vs. NO	Run by RB Eno Benjamin is successful
		Pass attempt from QB Kyler Murray to TE Zach Ertz is successful
10-30	@ MIN	Pass attempt from QB Kyler Murray to WR DeAndre Hopkins is incomplete
		Arizona Onside Kick Attempts/Recoveries (0-1)
Date	Орр	Play

9-25	vs. LAR	K Matt Prater onside kick is recovered by LAR TE Tyler Higbee



CARDINALS SCORING DRIVES

	CARDINALS 2022 REGULAR SEASON SCORING DRIVES												
DATE	OPPONENT	ACQUIRED	DRIVE START I	PLAYS	YARDS	Q	TIME	FIRST DOWNS	SCORING PLAY	ARI	OPP		
09/11	Kansas City	Kickoff Kickoff Kickoff	ARI 25 ARI 25 KC 48	11 14 6	75 75 48	Q1 Q3 Q4	5:15 6:04 2:28	6 5 3	Q2: J. Conner: 2-yard run Q4: M. Brown: 6-yard pass from K. Murray Z. Ertz: 6-yard pass from K. Murray	7 15 21	14 37 44		
09/18	at Las Vegas	Punt Punt Punt	ARI 21 ARI 46 ARI 27	11 9 18	79 54 73	Q3 Q4 Q4	5:27 3:54 4:43	5 4 8	G. Dortch: 5-yard pass from K. Murray D. Williams: 1-yard run K. Murray: 3-yard run	7 15 23	20 23 23		
09/25	L.A. Rams	Punt Punt Punt Fumble	ARI 30 ARI 28 ARI 11 ARI 3	19 8 16 17	65 47 58 84	Q2 Q2 Q3 Q4	9:30 0:46 7:47 5:32	5 3 4 6	M. Prater: 23-yard FG M. Prater: 43-yard FG M. Prater: 49-yard FG M. Prater: 31-yard FG	3 6 9 12	13 13 13 20		
10/02	at Carolina	Fumble Punt Punt Interception Downs	ARI 35 ARI 11 ARI 22 CAR 5 CAR 31	8 9 15 2 3	50 89 57 5 31	Q2 Q3 Q3 Q4 Q4	3:19 5:08 9:26 0:42 1:36	2 5 6 1 1	M. Prater: 33-yard FG Z. Ertz: 2-yard pass from K. Murray Q4: M. Prater: 39-yard FG K. Murray: 4-yard run M. Brown: 23-yard pass from K. Murray	3 10 13 20 26	7 10 10 10 10		
10/09	Philadelphia	Punt Punt Punt	ARI 43 ARI 7 ARI 10	6 16 12	57 91 90	Q2 Q2 Q3	2:16 3:22 5:37	3 5 6	M. Brown: 25-yard pass from K. Murray M. Ammendola: 20-yard FG Q4: E. Benjamin: 11-yard run	7 10 17	14 14 17		
10/16	at Seattle	Kickoff	ARI 19	10	76	Q1	4:40	2	M. Ammendola: 23-yard FG	3	0		
10/20	New Orleans	Kickoff Interception Kickoff Punt Kickoff	ARI 25 ARI 20 ARI 25 ARI 15 ARI 36	6 9 13 12 8	43 70 75 85 64	Q1 Q1 Q2 Q3 Q4	1:59 3:51 8:01 6:31 4:52	1 3 6 6 4	R. Blankenship: 50-yard FG Q2: R. Blankenship: 28-yard FG K. Ingram: 2-yard run G. Dortch: 5-yard pass from K. Murray E. Benjamin: 5-yard run	3 6 14 35 42	7 7 14 17 24		
10/30	at Minnesota	Kickoff Punt Punt Kickoff Fumble	ARI 25 ARI 28 ARI 48 ARI 30 MIN 24	8 10 5 4 7	49 72 52 70 8	Q1 Q2 Q3 Q3 Q3	4:08 2:52 2:14 1:40 3:27	3 5 3 2 1	M. Prater: 44-yard FG D. Hopkins: 6-yard pass from K. Murray Z. Ertz: 8-yard pass from K. Murray R. Moore: 38-yard pass from K. Murray Q4: M. Prater: 34-yard FG	3 10 17 23 26	7 14 14 28 28		
11/06	Seattle	Kickoff Kickoff	ARI 17 ARI 25	9 14	83 75	Q1 Q4	4:33 4:00	4 6	D. Hopkins: 22-yard pass from K. Murray Z. Ertz: 6-yard pass from K. Murray	7 21	3 24		
11/13	at L.A. Rams	Kickoff Punt Fumble Punt Interception	ARI 25 ARI 34 LAR 30 ARI 40 LAR 25	14 13 5 9 4	57 66 30 60 -3	Q1 Q2 Q2 Q4 Q4	6:03 6:31 1:10 5:03 1:49	3 6 3 3 0	T. Vizcaino: 36-yard FG J. Conner: 4-yard run A. Green: 6-yard pass from C. McCoy J. Conner: 9-yard run T. Vizcaino: 46-yard FG	3 10 17 24 27	3 3 10 10		
11/21	San Francisco	Punt Kickoff	ARI 20 ARI 25	11 9	58 75	Q1 Q2	4:38 4:23	3 4	M. Prater: 40-yard FG J. Conner: 2-yard run	3 10	0 14		
11/27	L.A. Chargers	Punt Punt Kickoff Kickoff	ARI 25 ARI 18 LAC 44 ARI 25 ARI 25	10 7 14 11	82 19 75 75	Q1 Q1 Q2 Q3	6:32 2:48 4:16 5:57	4 1 6 5	D. Hopkins: 33-yard pass from K. Murray Q2: M. Prater: 43-yard FG K. Murray: 5-yard run Q4: J. Conner: 6-yard pass from K. Murray	7 10 17 24	0 0 14 17		
12/12	New England	Interception Kickoff Punt	NE 36 ARI 30 ARI 37	7 6 7	21 56 63	Q1 Q2 Q2	2:16 1:50 3:54	1 2 4	Q2: M. Prater: 33-yard FG M. Prater: 32-yard FG J. Conner: 10-yard run	3 6 13	0 7 7		
12/18	at Denver												
12/25	Tampa Bay												
01/01	at Atlanta												
01/08	at San Francisco												
	AVG			9.8	59.6		4:17	3.8					

B CARDINALS DEFENSIVE SUMMARIES

			CARE	DINALS VS.	BER 11, 20 Kansas (44-21		HIEFS			
TOP TACKLERS		SACKS			INTS		FORCED FUM	BLES	RECOVERED FU	MBLES
PLAYER	NO.	PLAYER	NO.	PLAYER		NO.	PLAYER	NO.	PLAYER	NO.
B. Baker	13						D. Gardeck	1	B. Murphy Jr.	1
J. Thompson	9						R. Lawrence	1		
Z. Collins	7						M. Wilson	1		
M. Dogbe	5									
M. Wilson	5									
			CAR	DINALS @	BER 18, 20 LAS VEGA 9-23 (OT)		DERS			
TOP TACKLERS		SACKS			INTS		FORCED FUM	BLES	RECOVERED FU	MBLES
PLAYER	NO.	PLAYER	NO.	PLAYER		NO.	PLAYER	NO.	PLAYER	NO.
J. Thompson	10	J. Watt	1.0				Z. Collins	1	B. Murphy Jr.	1
Z. Collins	8						I. Simmons	1		
B. Baker	6									
N. Vigil	5									
D. Gardeck	4			CERTENN						
			CAR	DINALS VS.	BER 25, 20 LOS ANG 20-12		AMS			
TOP TACKLERS		SACKS			INTS		FORCED FUM	BLES	RECOVERED FU	MBLES
PLAYER	NO.	PLAYER	NO.	PLAYER		NO.	PLAYER	NO.	PLAYER	NO.
B. Baker	8	J. Watt	1.0				B. Baker	1	J. Thompson	1
J. Thompson	7									
Z. Collins	4									
B. Murphy Jr.	4									
Z. Allen	3									
			CARE	DINALS @	BER 2, 202 CAROLINA 26-16		HERS			
TOP TACKLERS		SACKS			INTS		FORCED FUM	BLES	RECOVERED FU	MBLES
PLAYER	NO.	PLAYER	NO.	PLAYER		NO.	PLAYER	NO.	PLAYER	NO.
Z. Collins	8	Z. Allen	1.0	D. Gardecl		1			B. Niemann	1
Z. Allen	6	D. Gardeck	1.0	J. Thompso	on	1				
B. Baker	5									
M. Golden	4									
B. Niemann	3			0.000		1	l			
			CARDI	INALS VS. F	20-17		-			
TOP TACKLERS		SACKS		DI 41/7-	INTS		FORCED FUM		RECOVERED FU	
PLAYER	NO.	PLAYER	NO.	PLAYER		NO.	PLAYER	NO.	PLAYER	NO.
I. Simmons	13	Z. Allen	1.0							
B. Murphy Jr.	9	B. Murphy Jr.	0.5							
Z. Allen	8	J. Watt	0.5							
M. Wilson	8 7									
B. Baker	/			ΟΓΤΟΡ	ER 16, 20	าา				
			CAR	DINALS @	SEATTLE S					
TOP TACKLERS		SACKS			INTS		FORCED FUM		RECOVERED FU	
PLAYER	NO.	PLAYER	NO.	PLAYER		NO.	PLAYER	NO.	PLAYER	NO.
Z. Collins	8	Z. Collins	2.0				E. Turner	1	C. Banjo	1
M. Golden	8	M. Golden	1.0							
J. Thompson	7	M. Sanders	1.0							
B. Baker	6	C. Thomas	1.0							
M. Wilson	6	l		I			I		l	



CARDINALS DEFENSIVE SUMMARIES

			CARD	INALS VS. NE	20, 2022 W ORLEANS S/ 2-34	AINTS	
TOP TACKLERS		SACKS		IN	TS	FORCED FUMBLES	RECOVERED FUMBLES
PLAYER	NO.	PLAYER	NO.	PLAYER	NO.	PLAYER NO.	PLAYER NO.
Z. Collins	9			A. Hamilton	1		
A. Hamilton	6			I. Simmons	1		
B. Baker	5			M. Wilson	1		
B. Murphy Jr.	5						
I. Simmons	5			Οστορερ	20. 2022		
			CARI	DINALS @ MI	30, 2022 NNESOTA VIK 4-26	INGS	
TOP TACKLERS		SACKS		IN	TS	FORCED FUMBLES	RECOVERED FUMBLES
PLAYER	NO.	PLAYER	NO.	PLAYER	NO.	PLAYER NO.	PLAYER NO.
B. Baker	10	J. Watt	2.0			I. Simmons 1	I. Simmons 1
J. Thompson	6	I. Simmons	1.0				
Z. Collins	5						
L. Fotu	5						
I. Simmons	5			NOVEMBE			
			CARI		R 6, 2022 EATTLE SEAHA L-21	WKS	
TOP TACKLERS		SACKS		IN	TS	FORCED FUMBLES	RECOVERED FUMBLES
PLAYER	NO.	PLAYER	NO.	PLAYER	NO.	PLAYER NO.	PLAYER NO.
B. Baker	11	I. Simmons	1.0	Z. Collins	1		
I. Simmons	8	Z. Allen	0.5				
Z. Collins	7	M. Golden	0.5				
M. Golden	6						
J. Thompson	6		CAR		R 13, 2022 DS ANGELES R/ 7-17	AMS	
TOP TACKLERS		SACKS		IN	TS	FORCED FUMBLES	RECOVERED FUMBLES
PLAYER	NO.	PLAYER	NO.	PLAYER	NO.	PLAYER NO.	PLAYER NO.
A. Hamilton	12	Z. Allen	1.0	B. Baker	1	M. Sanders 1	J. Watt 1
I. Simmons	7	M. Sanders	1.0				
B. Niemann	6	J. Watt	1.0				
M. Sanders	5						
Z. Allen	4						
			CARDI	NALS VS. SAN L 38	21, 2022 N FRANCISCO / 3-10		
TOP TACKLERS	NO	SACKS	NO		TS	FORCED FUMBLES	RECOVERED FUMBLES
PLAYER B. Baker	NO. 10	PLAYER	NO.	PLAYER	NO.	PLAYER NO.	PLAYER NO.
Z. Collins	7						
B. Niemann	7						
Z. Allen	3						
L. Fotu	3						
L. Fotu	3		CARDII	NALS VS. LOS	R 27, 2022 ANGELES CHA 5-24	RGERS	
TOP TACKLERS		SACKS			TS	FORCED FUMBLES	RECOVERED FUMBLES
PLAYER	NO.	PLAYER	NO.	PLAYER	NO.	PLAYER NO.	PLAYER NO.
I. Simmons	8	Z. Allen	1.0			T. Mullen Jr. 1	
M. Wilson	8	I. Simmons	1.0				
B. Baker	5	C. Thomas	1.0				
A. Hamilton	5	J. Watt	1.0				
B. Niemann	4	l					I

CARDINALS DEFENSIVE SUMMARIES



DECEMBER 12, 2022 CARDINALS VS. NEW ENGLAND PATRIOTS L 27-13

				-	27-15				
TOP TACKLERS			SACKS		INTS	FORCED	FUMBLES	RECOVERE	D FUMBLES
PLAYER	NO.	PLAYER	NC	PLAYER	NO.	PLAYER	NO.	PLAYER	NO.
T. Mullen Jr.	6	Z. Allen	1.0	I. Simmons	ş 1				
I. Simmons	6								
J. Thompson	6								
B. Baker	5								
Z. Collins	5								



CARDINALS TURNOVER ANALYSIS

		2022 REGULAR SEASON - DEFENSIVE TAKEAWAYS				
DATE	OPPONENT	TAKEAWAY	QTR.	SCORE	YD-LINE	RESULT
09/11	Kansas City	B. Murphy Jr. FR (D. Gardeck FF)	2	7-20	KC-42	Downs
09/18	at Las Vegas	B. Murphy Jr. FR (I. Simmons FF)	5	29-23	ARZ-41	TD
09/25	L.A. Rams	J. Thompson FR (B. Baker FF)	4	9-20	ARZ-3	FG
10/02	at Carolina	B. Niemann FR (B. Mayfield fumble)	2	0-7	ARZ-35	FG
		J. Thompson INT (B. Mayfield)	2	3-7	ARZ-18	Punt
		D. Gardeck INT (B. Mayfield)	4	13-10	CAR-29	TD
10/09	Philadelphia	None				
10/16	at Seattle	None				
10/20	New Orleans	A. Hamilton INT (A. Dalton: touchback)	1	3-7	ARZ-(-9)	FG
		M. Wilson INT (A. Dalton)	2	20-14	NO-38	TD
		I. Simmons INT (A. Dalton)	2	28-14	ARZ-44	TD
10/30	at Minnesota	I. Simmons FR (I. Simmons FF)	3	23-28	MIN-24	FG
11/06	Seattle	Z. Collins INT (G. Smith)	3	14-10	SEA-30	TD
11/13	at L.A. Rams	J. Watt FR (M. Sanders FF)	2	10-3	LA-30	TD
		B. Baker INT (J. Wolford)	4	24-10	ARZ-22	FG
11/21	San Francisco	None				
11/27	L.A. Chargers	None				
12/12	New England	I. Simmons INT (M. Jones)	1	0-0	NE-41	FG
12/18	at Denver					
12/25	Tampa Bay					
01/01	at Atlanta					
01/08	at San Francisco					

		2022 REGULAR SEASON - OFFENSIVE GIVEAWAYS				
DATE	OPPONENT	TAKEAWAY	QTR.	SCORE	YD-LINE	RESULT
09/11	Kansas City	None				
09/18	at Las Vegas	K. Murray INT (A. Robertson)	2	0-17	LV-20	FG
09/25	L.A. Rams	None				
10/02	at Carolina	K. Murray INT (F. Luvu)	2	0-7	ARZ-33	TD
10/09	Philadelphia	K. Murray INT (C. Gardner-Johnson)	1	0-7	PHI-35	Punt
10/16	at Seattle	K. Murray fumble (C. Bryant FF; T. Woolen FR) K. Murray INT (T. Woolen)	3 4	3-12 9-19	SEA-19 SEA-25	Fumble Punt
10/20	New Orleans	None				
10/30	at Minnesota	K. Murray INT (H. Smith) K. Murray INT (C. Bynum)	3 4	17-21 26-34	ARZ-46 MIN-24	TD Punt
11/06	Seattle	K. Murray fumble (R. Neal FF; J. Jones FR)	2	7-10	SEA-23	End of Half
11/13	at L.A. Rams	None				
11/21	San Francisco	C. McCoy INT (J. Ward) T. McSorley INT (S. Womack III: touchback)	2 4	3-7 10-38	ARZ-46 SF-(-1)	TD EOG
11/27	L.A. Chargers	J. Conner fumble (D. James Jr. FF; S. Joseph-Day FR) K. Murray INT (D. James Jr.)	1 2	0-0 10-7	ARZ-47 LAC-44	Punt TD
12/12	New England	D. Hopkins fumble (K. Dugger FF; R. McMillan FR) C. McCoy INT (M. Jones)	3 3	13-20 13-20	ARZ-23 NE-19	TD TD
12/18	at Denver					
12/25	Tampa Bay					
01/01	at Atlanta					
01/08	at San Francisco					

	2022 REGULAR SEASON - SPECIAL TEAMS/MISC TAKEAWAYS											
DATE	OPPONENT	TAKEAWAY	QTR.	SCORE	YD-LINE	RESULT						
10/16	at Seattle	C. Banjo FR (E. Turner FF)	3	9-12	SEA-(-4)	TD						
		2022 REGULAR SEASON - SPECIAL TEAMS/MISC GIVEAWAYS										
DATE	OPPONENT	TAKEAWAY	QTR.	SCORE	YD-LINE	RESULT						
10/30	at Minnesota	G. Dortch; T. Dye FR	4	26-28	ARZ-25	TD						

	2022 REGULAR SEAS	ON - TURNOVERS
Offense:	14 Giveaways 45 Points (6 TD, 1 FG)	Ratio
Defense:	14 Takeaways 59 Points (6 TD, 6 FG)	0 (15 takeaways, 15 giveaways)
Special Teams:	1 Giveaway 6 Points (1 TD, 0 FG)	Points Off Turnovers Ratio
	1 Takeaway 6 Points (1 TD, 0 FG)	+14 (65 scored, 51 allowed)

CARDINALS BIG PLAYS

3

		RUSHES				RECEPTION	IS			RFT	URNS		
DATE OPPONENT		PLAYER	QTR	RESULT		PLAYER	QTR	RESULT		PLAYER		QTR	RESULT
09/11 Kansas City	10	Kyler Murray	1	Punt	24		1	TD	44	Eno Benjamin	(KR)	4	TD
	21	Kyler Murray	2	TD	26		2	Punt					
	16	Eno Benjamin	3	TD	22	Eno Benjamin	4	TD					
	14	Trace McSorley	4	Game									
09/18 at Las Vegas	10	Kyler Murray	3	TD	21	James Conner	2	INT	59t	Byron Murphy	Jr. (FR)) 5	Fumble
	30	Darrel Williams	4	Downs	29	Greg Dortch	3	TD					
					24	Marquise Brown	4	TD					
09/25 L.A. Rams	10	James Conner	4	FG	20	Marquise Brown	2	FG					
					30	Greg Dortch	2	FG					
10/02 at Carolina	15	Eno Benjamin	1	Downs	21	Marquise Brown	2	FG					
	13	Darrel Williams	3'	FG	23	Zach Ertz	3	TD					
	10	Kyler Murray	3	FG	23t	Marguise Brown	4	TD					
10/09 Philadelphia	13	James Conner	2	TD	25t	Marquise Brown	2	TD					
· · · · ·	17	James Conner	2	FG	28	Rondale Moore	4	TD					
	13	Kyler Murray	4'	TD									
	11t	Eno Benjamin	4'	TD									
	15		4	Miss FG									
10/16 at Seattle	42	Kyler Murray	1	FG	26	Rondale Moore	1	FG					
20, 20 at ocatile	15	Kyler Murray	3	Downs	24	Marguise Brown	2	Punt					
	15	Kyler Murray	4	INT	32	Zach Ertz	3	Fumble					
		Ryler Marray			26	Marquise Brown	4	Downs					
10/20 New Orleans	17	Kyler Murray	1'	FG	31	Rondale Moore	1	FG	38t	Marco Wilson		2	INT
10/20 New Offeans	45	Eno Benjamin	1'	FG	24	Keaontay Ingram	2	TD		Isaiah Simmon		2	INT
	11		2'	FG	24	Kedulitay iligialii	2	10		Greg Dortch (K		4	TD
	11		3	TD					51	Greg Dortch (K	n)	4	10
		Eno Benjamin	4	TD									
10/30 at Minnesota	15	Eno Benjamin	4		33	DeAndre Hopkins	3	TD					
10/30 at Minnesola					27	Rondale Moore	3'	TD					
					27 38t		3'	TD					
							5 4						
11/000 11	21		41	TD	24			Game	201		• • • • •	2	INIT
11/06 Seattle		Kyler Murray	1' 1'	TD TD	22t	DeAndre Hopkins	1	TD	300	Zaven Collins (INT)	3	INT
	11	James Conner											
	17	Kyler Murray	2	Fumble									
	14	James Conner	4	TD				<u> </u>	= 0				
11/13 at L.A. Rams					25	DeAndre Hopkins	3	Punt	53	Budda Baker (I	NT)	4	INT
			-	-	26	Rondale Moore	4	TD					
11/21 San Francisco	14	James Conner	3	Downs	47	Greg Dortch	2	TD					
	13	Keaontay Ingram	4	INT									
11/27 L.A. Chargers	18	James Conner	1	Fumble	33t	DeAndre Hopkins	1	TD					
	11	Kyler Murray	1	TD	21	DeAndre Hopkins	2	TD					
	18	Kyler Murray	3'	Miss FG	29	DeAndre Hopkins	3	TD					
	20	James Conner	3	Miss FG									
12/12 New England	23	James Conner	1	Punt	21	Corey Clement	1	Miss FG	30	Pharoh Cooper	· (KR)	2	FG
	10t	James Conner	2	TD	21	Robbie Anderson	2	TD					
					23	DeAndre Hopkins	3	Downs					
12/18 at Denver													
12/25 Tampa Bay													
01/01 at Atlanta													
01/08 at San Francisco													
' - result within the same drive													

- result within the same drive



OPPONENT BIG PLAYS

		RUSHES					RECEPTIONS					RETURNS		
DATE OPPONENT		PLAYER	QTR	RESULT		PLAYER		QTR	RESULT	GAIN I	PLAYER		QTR	RESULT
09/11 Kansas City	18	enjac Lamaras menanc		TD	25		wards-Helaire		TD					
	18	•••••	3	TD	20		th-Schuster	1' 2'	TD					
	11		4'	TD	35	Travis Ke		3'	TD					
	19	Isiah Pacheco	4'	TD	30	Skyy Mo		3'	TD					
	22	Isiah Pacheco	4	Punt	26	Travis Ke		3	TD					
09/18 at Las Vegas	13	Josh Jacobs	1	TD	20	Mack Ho		1'	TD					
					23	Mack Ho		1'	TD					
					20	Hunter F		2'	TD					
			_	-	23	Ameer A		2	TD				•	
09/25 L.A. Rams	20t		1	TD	28	Kendall		1'	FG	31 [Brando	n Powell (KR) 2	Half
	14		3'	TD	26	Ben Skov		1'	FG					
		Cam Akers	3'	TD	26	Tyler Hig		3	TD					
	12	Cantry atters	4	Fumble	32	Ben Skov		4	Fumble					
10/02 at Carolina	10	Christian McCaffrey	1	Punt	34	Christian	McCaffrey	4	TD	33t	Frankie	Luvu (INT)	2	INT
	10	Christian McCaffrey	2'	INT										
	11		2	INT										
10/09 Philadelphia	17	Jalen Hurts	2'	TD	22	DeVonta	Smith	1'	TD					
	10	Jalen Hurts	2'	TD	20	DeVonta	Smith	1'	TD					
	12	Miles Sanders	3'	FG	31	Dallas Go	oedert	3	Punt					
	13	Jalen Hurts	3'	FG										
	11	Kenneth Gainwell	4	FG										
10/16 at Seattle	17	Kenneth Walker III	1'	FG	22	Marquis	e Goodwin	2	FG					
	34	Kenneth Walker III	1'	FG										
	24	Geno Smith	2	FG										
	21	Kenneth Walker III	3	FG										
	11t	Kenneth Walker III	4	TD										
10/20 New Orleans	17	Alvin Kamara	1	TD	53t	Rashid S	haheed	1	TD					
	10	Alvin Kamara	1	INT	64	Kevin W		2	TD					
	10	Alvin Kamara	2	INT	41	Chris Ola		3	FG					
	14	Andy Dalton	2	INT	20	Tre'Quar		4	FG					
10/30 at Minnesota		Kirk Cousins	1	TD	28	Justin Je		1	TD					
10,50 at Minicola	30	Dalvin Cook	1	Downs	29	Justin Je		3	TD					
	19	Dalvin Cook	2'	TD		Justinije	nerson	0						
	11		2'	TD										
	15	Alexander Mattison	2'	TD										
	11	Alexander Mattison	2	Punt										
	12	Dalvin Cook	4	TD										
11/06 Seattle	15	Kenneth Walker III	2	TD	22	Travis Ho	mor	2'	Half					
11/00 Seattle	18	Geno Smith	4'	TD	30	Tyler Loc		2'	Half					
	12		4'	TD		Noah Fai		4	TD					
	12	eche ennen	4'	TD	51	NOdii Fdi	nt	4	10					
	12		4	TD										
11/12 at L A Dama	12		3	Punt	25	Tulan Ula		3	TD					
11/13 at L.A. Rams	20	Cam Akers	2	TD		Tyler Hig		2	TD					
11/21 San Francisco				TD		George H			TD					
	39t	Beeno bannaen	3		321	George H	little	4	ID					
	19	Elijah Mitchell	3	TD	221		-		TD					
11/27 L.A. Chargers	15		2	TD	33t	DeAndre	Carter	2	TD					
	23	Justin Herbert	4	Punt				-						
12/12 New England	14t		2	TD	30	Hunter H		2	FG					
	44	Pierre Strong Jr.	3	FG	39	Hunter H	lenry	4	TD					
	19	Pierre Strong Jr.	4	Game										
12/18 at Denver														
12/25 Tampa Bay														
01/01 at Atlanta														
01/08 at San Francisco														

CARDINALS SCORING AND TAKEAWAY CHART

					CAR	DINALS						POINT	OVERALL			
DATE	OPPONENT	W/L/T	1ST	2ND	3RD	4TH	ОТ	TOTAL	1ST	2ND	3RD	4TH	ОТ	TOTAL	DIFF	RECORD
9/11	Kansas City	L	0	7	0	14		21	14	9	14	7		44	-23	0-1
9/18	at Las Vegas	w	0	0	7	16	6	29	7	13	3	0	0	23	+6	1-1
9/25	L.A. Rams	L	0	6	3	3		12	10	3	7	0		20	-8	1-2
10/2	at Carolina	W	0	3	7	16		26	0	10	0	6		16	+10	2-2
10/9	Philadelphia	L	0	10	0	7		17	7	7	3	3		20	-3	2-3
10/16	at Seattle	L	3	0	6	0		9	3	6	3	7		19	-10	2-4
10/20	New Orleans	W	3	25	7	7		42	7	7	3	17		34	+8	3-4
10/30	at Minnesota	L	3	7	13	3		26	7	7	14	6		34	-8	3-5
11/6	Seattle	L	7	0	7	7		21	3	7	7	14		31	-10	3-6
11/13	at L.A. Rams	W	3	14	0	10		27	3	0	7	7		17	+10	4-6
11/21	San Francisco	L	3	7	0	0		10	0	17	14	7		38	-28	4-7
11/27	L.A. Chargers	L	7	10	0	7		24	0	14	3	8		25	-1	4-8
12/12	New England	L	0	13	0	0		13	0	10	10	7		27	-14	4-9
12/18	at Denver															
12/25	Tampa Bay															
1/1	at Atlanta															
1/8	at San Francisco															
	2022 TOTALS	4-9	29	102	50	90	6	277	61	110	88	89	0	348	-71	4-9
	AVG/GAME		2.2	7.8	3.8	6.9	6.0	21.3	4.7	8.5	6.8	6.8	0.0	26.8	-5.5	

			2022 REGULAR S	SEASON TAKEAWAY/	GIVEAWAY CHART		
		ARI +/-	ARI	POINTS OFF	ARI	POINTS OFF	POINTS OFF
DATE	OPPONENT	RATIO	TAKEAWAYS	TAKEAWAYS	GIVEAWAYS	GIVEAWAYS	TO RATIO
09/11	Kansas City	+1	1 (1 FUM, 0 INT)	0	0 (0 FUM, 0 INT)	0	0
09/18	at Las Vegas	0	1 (1 FUM, 0 INT)	6	1 (0 FUM, 1 INT)	3	+3
09/25	L.A. Rams	+1	1 (1 FUM, 0 INT)	3	0 (0 FUM, 0 INT)	0	+3
10/02	at Carolina	+2	3 (1 FUM, 2 INT)	10	1 (0 FUM, 1 INT)	7	+3
10/09	Philadelphia	-1	0 (0 FUM, 0 INT)	0	1 (0 FUM, 1 INT)	0	0
10/16	at Seattle	-1	1 (1 FUM, 0 INT)	6	2 (1 FUM, 1 INT)	0	+6
10/20	New Orleans	+3	3 (0 FUM, 3 INT)	17	0 (0 FUM, 0 INT)	0	+17
10/30	at Minnesota	-2	1 (1 FUM, 0 INT)	3	3 (1 FUM, 2 INT)	13	-10
11/06	Seattle	0	1 (0 FUM, 1 INT)	7	1 (1 FUM, 0 INT)	0	+7
11/13	at L.A. Rams	+2	2 (1 FUM, 1 INT)	10	0 (0 FUM, 0 INT)	0	+10
11/21	San Francisco	-2	0 (0 FUM, 0 INT)	0	2 (0 FUM, 2 INT)	7	-7
11/27	L.A. Chargers	-2	0 (0 FUM, 0 INT)	0	2 (1 FUM, 1 INT)	7	-7
12/12	New England	-1	1 (0 FUM, 1 INT)	3	2 (1 FUM, 1 INT)	14	-11
12/18	at Denver						
12/25	Tampa Bay						
01/01	at Atlanta						
01/08	at San Francisco						
	TOTALS	0	15 (7 FUM, 8 INT)	65	15 (5 FUM, 10 INT)	51	+14

S



POSSESSION BREAKDOWN

DATE	OPPONENT	STARTING QB	POSS	TD	PAT	2-PT	M-2PT	FG	FGA	FGM	BK-FG	PUNT	INT	FUM	SAF	DWNS	HF	GM	PTS	TD%	SCORE%	PTS/POSS
9/11	Kansas City	K. Murray	11	3	2	2	1	0	0	0	0	5	0	0	0	1	1	1	21	27.3	27.3	1.91
9/18	at Las Vegas	K. Murray	9	3	3	2	2	0	0	0	0	3	1	0	0	2	0	0	23	33.3	33.3	2.56
9/25	L.A. Rams	K. Murray	9	0	0	0	0	4	4	0	0	4	0	0	0	1	0	0	12	0.0	44.4	1.33
10/2	at Carolina	K. Murray	12	3	2	1	0	2	2	0	0	3	1	0	0	2	0	1	26	25.0	41.7	2.17
10/9	Philadelphia	K. Murray	9	2	2	0	0	1	2	1	0	4	1	0	0	0	0	0	17	22.2	33.3	1.89
10/16	at Seattle	K. Murray	11	0	0	0	0	1	1	0	0	4	1	1	0	3	0	1	3	0.0	9.1	0.27
10/20	New Orleans	K. Murray	10	3	4	2	2	2	2	0	0	4	0	0	0	0	0	1	28	30.0	50.0	2.80
10/30	at Minnesota	K. Murray	12	3	2	1	0	2	2	0	0	3	2	1	0	1	0	1	26	25.0	41.7	2.17
11/6	Seattle	K. Murray	10	2	3	0	0	0	0	0	0	6	0	1	0	1	0	0	14	20.0	20.0	1.40
11/13	at L.A. Rams	C. McCoy	11	3	3	0	0	2	2	0	0	5	0	0	0	0	0	1	27	27.3	45.5	2.45
11/21	San Francisco	C. McCoy	11	1	1	0	0	1	1	0	0	4	2	0	0	2	1	0	10	9.1	18.2	0.91
11/27	L.A. Chargers	K. Murray	11	3	3	0	0	1	2	1	0	3	1	1	0	0	0	1	24	27.3	36.4	2.18
12/12	New England	K. Murray	12	1	1	0	0	2	3	1	0	2	1	1	0	4	0	0	13	8.3	25.0	1.08
12/18	at Denver																					
12/25	Tampa Bay																					
1/1	at Atlanta																					
1/8	at San Francisco																					
	2022 TOTALS		138	27	26	8	5	18	21	3	0	50	10	5	0	17	2	7	244	19.6	32.6	1.77

DATE	OPPONENT	STARTING QB	POSS	TD	PAT	2-PT	M-2PT	FG	FGA	FGM	BK-FG	PUNT	INT	FUM	SAF	DWNS	HF	GΜ	PTS	TD%	SCORE%	PTS/POSS
9/11	Kansas City	P. Mahomes	10	6	5	0	0	1	1	0	0	2	0	1	0	0	0	0	44	60.0	70.0	4.40
9/18	at Las Vegas	D. Carr	9	2	2	0	0	3	3	0	0	3	0	1	0	0	0	0	23	22.2	55.6	2.56
9/25	L.A. Rams	M. Stafford	10	2	2	0	0	2	2	0	0	3	0	1	0	0	1	1	20	20.0	40.0	2.00
10/2	at Carolina	B. Mayfield	11	1	1	1	0	1	1	0	0	4	2	1	0	2	0	0	9	9.1	18.2	0.82
10/9	Philadelphia	J. Hurts	9	2	2	0	0	2	2	0	0	4	0	0	0	0	0	1	20	22.2	44.4	2.22
10/16	at Seattle	G. Smith	12	1	1	0	0	4	4	0	0	6	0	1	0	0	0	0	19	8.3	41.7	1.58
10/20	New Orleans	A. Dalton	12	4	4	0	0	2	2	0	0	2	3	0	0	0	1	0	34	33.3	50.0	2.83
10/30	at Minnesota	K. Cousins	13	5	4	0	0	0	1	1	1	5	0	1	0	1	0	0	34	38.5	38.5	2.62
11/6	Seattle	G. Smith	12	4	4	0	0	1	1	0	0	3	1	0	0	1	1	1	31	33.3	41.7	2.58
11/13	at L.A. Rams	J. Wolford	11	2	2	0	0	1	1	0	0	5	1	1	0	0	1	0	17	18.2	27.3	1.55
11/21	San Francisco	J. Garoppolo	11	5	5	0	0	1	1	0	0	4	0	0	0	0	0	1	38	45.5	54.5	3.45
11/27	L.A. Chargers	J. Herbert	11	3	3	1	1	1	1	0	0	6	0	0	0	0	1	0	25	27.3	36.4	2.27
12/12	New England	M. Jones	12	2	3	0	0	2	2	0	0	6	1	0	0	0	0	1	20	16.7	33.3	1.67
12/18	at Denver																					
12/25	Tampa Bay																					
1/1	at Atlanta																					
1/8	at San Francisco																					
	2022 TOTALS		143	39	38	2	1	21	22	1	1	53	8	7	0	4	5	5	334	27.3	42.0	2.34

THIRD DOWN EFFICIENCY ANALYSIS

	CARDINALS 2022 REGULAR SEASON THIRD DOWN EFFICIENCY CARDINALS CARDINALS													
Date	Opponent	3rd & 1	3rd & 2	3rd & 3	3rd & 4	3rd & 5	3rd & 6	3rd & 7	3rd & 8	3rd & 9	3rd & 10+	Total		
09/11	Kansas City	1/2	0/0	0/1	0/1	1/4	0/1	0/0	0/0	1/1	0/2	3/12		
09/18	at Las Vegas	1/3	0/1	0/1	0/2	1/2	1/1	0/0	0/0	0/1	0/2	3/13		
09/25	L.A. Rams	1/3	2/3	1/1	0/1	0/1	0/0	0/0	0/1	0/1	2 / 7	6/18		
10/02	at Carolina	3/3	2/3	1/1	0/1	0/1	0/3	0/0	0/0	0/1	0/2	6/15		
10/09	Philadelphia	2/3	0/0	2/2	0/1	1/1	1/1	0/1	1/1	0/1	1/3	8/14		
10/16	at Seattle	0/0	0/0	0/2	1/1	0/1	2/5	1/1	0/1	0/0	0/5	4/16		
10/20	New Orleans	0/0	0/0	1/1	0/0	0/2	0/1	0/1	1/1	0/1	1/3	3/10		
10/30	at Minnesota	1/1	1/1	0/0	1/2	0/0	0/0	0/2	0/1	0/0	1/4	4/11		
11/06	Seattle	0/1	2/2	0/0	0/3	2/2	0/0	0/0	1/1	0/0	1/5	6/14		
11/13	at L.A. Rams	2/2	1/1	0/1	2/3	0/0	0/1	0/0	0/0	0/0	0/7	5 / 15		
11/21	San Francisco	1/1	0/0	0/2	3/3	1/1	1/3	2 / 2	0/0	0/0	0/4	8/16		
11/27	L.A. Chargers	1/2	1/1	0/0	1/1	2/3	1/2	1/1	0/0	0/0	0/3	7/13		
12/12	New England	1/2	0/0	0/1	1/1	0/1	1/1	1/2	0/0	0/2	0/4	4/14		
12/18	at Denver													
12/25	Tampa Bay													
01/01	at Atlanta													
01/08	at San Francisco													
	TOTALS	14 / 23	9 / 12	5 / 13	9 / 20	8 / 19	7 / 19	5 / 10	3/6	1/8	6 / 51	67 / 181		
		60.9%	75.0%	38.5%	45.0%	42.1%	36.8%	50.0%	50.0%	12.5%	11.8%	37.0%		
		3RD 8	1-3: 28 / 48 =	58.3%	3RD 8	k 4-6: 24 / 58 =	41.4%		3RD & 7-10+: :	15 / 75 = 20.09	%			

OPPONENT 2022 REGULAR SEASON THIRD DOWN EFFICIENCY OPPONENT														
Date	Opponent	3rd & 1	3rd & 2	3rd & 3	3rd & 4	3rd & 5	3rd & 6	3rd & 7	3rd & 8	3rd & 9	3rd & 10+	Total		
09/11	Kansas City	0/0	2/2	0/1	0/1	0/0	1/1	1/1	0/0	0/0	1/2	5/8		
09/18	at Las Vegas	1/1	0/0	1/1	0/0	0/1	1/1	0/1	0/0	0/1	3/5	6/11		
09/25	L.A. Rams	1/1	0/0	1/1	0/1	0/1	0/0	0/1	0/0	0/0	1/3	3/8		
10/02	at Carolina	1/2	0/1	0/0	0/0	0/2	0/0	1/2	0/0	0/0	0/3	2 / 10		
10/09	Philadelphia	3/4	0/1	1/1	0/0	0/1	0/0	0/1	0/1	0/0	2/4	6/13		
10/16	at Seattle	1/2	0/1	0/0	1/1	1/1	1/2	0/1	0/1	0/0	0/5	4/14		
10/20	New Orleans	2/2	1/1	0/1	0/0	1/1	0/0	0/2	0/1	1/2	1/3	6/13		
10/30	at Minnesota	3/3	1/2	0/1	1/1	1/2	0/1	0/0	0/1	0/0	0/2	6/13		
11/06	Seattle	2/2	1/1	2/2	1/2	0/0	1/2	1/2	0/0	0/1	2/3	10/15		
11/13	at L.A. Rams	0/1	0/0	2/2	1/1	0/0	0/1	0/0	0/2	0/1	0/3	3/11		
11/21	San Francisco	1/2	1/2	1/1	0/0	2/2	1/2	0/0	0/1	0/0	0/1	6/11		
11/27	L.A. Chargers	1/1	1/1	1/1	0/1	0/0	1/1	1/4	0/0	0/0	1/4	6/13		
12/12	New England	0/0	1/1	0/0	0/0	1/1	0/1	0/1	0/0	0/0	1/7	3/11		
12/18	at Denver													
12/25	Tampa Bay													
01/01	at Atlanta													
01/08	at San Francisco													
	TOTALS	16 / 21	8 / 13	9/12	4/8	6 / 12	6 / 12	4 / 16	0/7	1/5	12 / 45	66 / 151		
		76.2%	61.5%	75.0%	50.0%	50.0%	50.0%	25.0%	0.0%	20.0%	26.7%	43.7%		
		3RD 8	a 1-3: 33 / 46 =	71.7%	3RD 8	4-6: 16 / 32 =	50.0%		3RD & 7-10+: :	17 / 73 = 23.39	%			

S

C

RED ZONE BREAKDOWN

								CARD	INALS									
						Miss			Blk/					Drive Ends			Score	
Date	Opponent	Pos	TD	PAT	2-Pt.	PAT	FG	FGA	MFG	INT	Fum	Dwns	Half	Game	Pts	TD%	Pct.	Pts/Poss
09/11	Kansas City	3	3	1	1	0	0	0	0	0	0	0	0	0	21	100.0	100.0	7.0
09/18	at Las Vegas	4	3	1	2	0	0	0	0	0	0	1	0	0	23	75.0	75.0	5.8
09/25	L.A. Rams	2	0	0	0	0	2	2	0	0	0	0	0	0	6	0.0	100.0	3.0
10/02	at Carolina	5	2	2	0	0	2	2	0	0	0	1	0	0	20	40.0	80.0	4.0
10/09	Philadelphia	2	1	1	0	0	1	1	0	0	0	0	0	0	10	50.0	100.0	5.0
10/16	at Seattle	2	0	0	0	0	1	1	0	0	0	1	0	0	3	0.0	50.0	1.5
10/20	New Orleans	4	3	2	1	0	1	1	0	0	0	0	0	0	25	75.0	100.0	6.3
10/30	at Minnesota	3	2	2	0	0	1	1	0	0	0	0	0	0	17	66.7	100.0	5.7
11/06	Seattle	1	1	1	0	0	0	0	0	0	0	0	0	0	7	100.0	100.0	7.0
11/13	at L.A. Rams	4	3	3	0	0	1	1	0	0	0	0	0	0	24	75.0	100.0	6.0
11/21	San Francisco	2	1	1	0	0	0	0	0	1	0	0	0	0	7	50.0	50.0	3.5
11/27	L.A. Chargers	2	2	2	0	0	0	0	0	0	0	0	0	0	14	100.0	100.0	7.0
12/12	New England	3	1	1	0	0	2	2	0	0	0	0	0	0	13	33.3	100.0	4.3
12/18	at Denver																	
12/25	Tampa Bay																	
01/01	at Atlanta																	
01/08	at San Francisco																	
	TOTALS	37	22	17	4	0	11	11	0	1	0	3	0	0	190	59.5	89.2	5.1

OPPONENT

								0110										
	Miss Blk/											Drive Ends	;		Score			
Date	Opponent	Pos	TD	PAT	2-Pt.	PAT	FG	FGA	MFG	INT	Fum	Dwns	Half	Game	Pts	TD%	Pct.	Pts/Poss
09/11	Kansas City	6	6	5	0	1	0	0	0	0	0	0	0	0	41	100.0	100.0	6.8
09/18	at Las Vegas	4	2	2	0	0	2	2	0	0	0	0	0	0	20	50.0	100.0	5.0
09/25	L.A. Rams	3	1	1	0	0	1	1	0	0	1	0	0	0	10	33.3	66.7	3.3
10/02	at Carolina	1	1	0	0	0	0	0	0	0	0	0	0	0	6	100.0	100.0	6.0
10/09	Philadelphia	4	2	2	0	0	2	2	0	0	0	0	0	0	20	50.0	100.0	5.0
10/16	at Seattle	5	1	1	0	0	4	4	0	0	0	0	0	0	19	20.0	100.0	3.8
10/20	New Orleans	5	3	3	0	0	1	1	0	1	0	0	0	0	24	60.0	80.0	4.8
10/30	at Minnesota	5	5	4	0	1	0	0	0	0	0	0	0	0	34	100.0	100.0	6.8
11/06	Seattle	4	4	4	0	0	0	0	0	0	0	0	0	0	28	100.0	100.0	7.0
11/13	at L.A. Rams	3	2	2	0	0	1	1	0	0	0	0	0	0	17	66.7	100.0	5.7
11/21	San Francisco	2	2	2	0	0	0	0	0	0	0	0	0	0	14	100.0	100.0	7.0
11/27	L.A. Chargers	3	2	1	1	0	1	1	0	0	0	0	0	0	18	66.7	100.0	6.0
12/12	New England	4	2	2	0	0	1	1	0	0	0	0	0	1	17	50.0	75.0	4.3
12/18	at Denver																	
12/25	Tampa Bay																	
01/01	at Atlanta																	
01/08	at San Francisco																	
	TOTALS	49	33	29	1	2	13	13	0	1	1	0	0	1	268	67.3	93.9	5.5

CARDINALS HIGHS AND LOWS

HIGH	DATE	OPPONENT	OFFENSIVE CATEGORY	OPPONENT	DATE	LOW
42	DATE 10/20 10/20	vs. New Orleans	Points	at Seattle	10/16	9
25	10/20	vs. New Orleans	Points in a Quarter	vs. Kansas City at Las Vegas	9/11	0
				vs. L.A. Rams	9/25	
				at Carolina vs. Philadelphia	9/18 9/25 10/2 10/9 10/16	
				at Seattle	10/16	
				vs. Seattle at L.A. Rams	11/6 11/13	
				vs. San Francisco vs. L.A. Chargers	11/21 11/27	
20	10/20	un Neus Orleans	Points in a Half	vs. New England	12/12	0
28	10/20	vs. New Orleans	Politis III a Hall	at Las Vegas vs. San Francisco	9/18 11/21	0
5	10/20	vs. New Orleans	Total Touchdowns	vs. New England vs. L.A. Rams	9/25	0
81	10/20 9/25 9/18	vs. L.A. Rams	Total Plays Total Net Yards	vs. New Orleans	9/25 10/20	60
413 28	9/18	at Las Vegas at Las Vegas	Total First Downs	vs. Seattle at Seattle	11/6 10/16 11/6	262 15
11	9/18	at Las Vegas	First Downs Rushing	vs. Seattle at Seattle	11/6 10/16	5
11	5/10			at Minnesota	10/30	
				vs. Seattle vs. New England	11/6 12/12	
17 4	10/30 9/18	at Minnesota	First Downs Passing First Down Penalties	vs. Seattle	11/6	8 0
4	9/10	at Las Vegas	riist Down renaities	vs. Kansas City vs. L.A. Rams	9/25	0
				vs. Philadelphia at Seattle	10/9	
57.1% 5.7	10/9 11/27	vs. Philadelphia	Third Down Efficiency	at Las Vegas	9/11 9/25 10/9 10/16 9/18 11/6	23.1%
5.7	11/2/	vs. L.A. Chargers vs. L.A. Chargers	Average Yards Per Play Total Net Yards Rushing	vs. Seattle vs. San Francisco	11/6	4.3 67 21
37	11/27 10/2	at Carolina	Rushing Attempts	vs. L.A. Rams vs. Seattle	11/21 9/25 11/6	21
5.8 2	11/6	vs. Seattle	Rushing Average Yards	vs. San Francisco	11/21	2.8 0
2	11/6 9/18 10/20	at Las Vegas vs. New Orleans	Rushing Touchdowns	vs. L.A. Rams at Seattle	9/25 10/16	0
	11/13	at L.A. Rams		at Minnesota	10/30	
297	10/30	at Minnesota	Total Net Yards Passing	vs. Seattle vs. Seattle	11/6 11/6	140
58	10/30 9/25	vs. L.A. Rams	Passing Attempts	vs. New Orleans vs. L.A. Chargers	10/20	29
37 3	9/25 10/30	vs. L.A. Rams	Passing Completions	vs. L.A. Chargers	11/27 11/27 11/27	18
3	10/30	at Minnesota	Passing Touchdowns	vs. L.A. Rams at Seattle	9/25 10/16	0
				vs. San Francisco	10/16 11/21	
6.2	10/2 10/30	at Carolina	Passing Yards Average	vs. New England vs. Seattle	12/12 11/6	3.5
	10/30	at Minnesota vs. L.A. Chargers				
2	11/27 10/30	at Minnesota	Passes Thrown for Interception	vs. Kansas City	9/11	0
	11/21	vs. San Francisco		vs. L.A. Rams vs. New Orleans	9/25 10/20	
				vs. Seattle at L.A. Rams	11/6 11/13	
6	10/16 12/12	at Seattle	Times Sacked	at Las Vegas	9/18	1
	12/12	vs. New England		at Carolina vs. Philadelphia	10/2	
C	10/10	at Castila	OB Socks	vs. L.A. Chargers	10/9 11/27 9/18 10/2	1
6	10/16 12/12	at Seattle vs. New England	QB Sacks	at Las Vegās at Carolina	10/2	1
				vs. Philadelphia vs. L.A. Chargers	10/9 11/27	
51	10/16	at Seattle	Sack Yards Lost	at Carolina	10/2	1
6 288	11/6 11/6	vs. Seattle vs. Seattle	Total Punts Total Punt Yards	vs. New England vs. New England	12/12 12/12 9/25 9/25 10/20	2 97
56.7	10/2	at Carolina	Punt Gross Average Yards	vs. L.A. Rams	9/25	40 29 0
45 3	12/12 9/25 10/2	vs. New England vs. L.A. Rams at Carolina	Punt Net Average Yards Punt Returns	vs. L.A. Rams vs. New Orleans	10/20	0
	10/2	at Seattle				
	10/30	at Minnesota				
40	10/26 10/30 11/13 11/13 11/21 11/27 12/12	at Minnesota at L.A. Rams at L.A. Rams	Punt Return Yards	vs. Kansas City	9/11 9/11	-1
15.0	11/21	vs. San Francisco vs. L.A. Chargers	Punt Return Yards Average	vs. Kansas City		-1.0
5	12/12	vs. New England	Kickoff Returns	vs. L.A. Rams	9/25	0
134	12/12	vs. New England	Kickoff Return Yards	vs. San Francisco vs. L.A. Rams	9/25 11/21 9/25 11/21	0
12		Ū	Total Penalties	vs. San Francisco vs. Philadelphia	11/21 10/9	2
	9/18 11/6 9/18	at Las Vegas vs. Seattle		· ·		
120 3	9/18 9/11	at Las Vegas vs. Kansas City	Penalty Yards Total Fumbles	vs. Philadelphia at Las Vegas	10/9 9/18	15 0
5	10/16	at Seattle vs. Seattle		vs. Philadelphia	9/18 10/9	-
1	9/18 9/11 10/16 11/6 10/16 10/30 11/6 11/27 12/12	at Seattle	Fumbles Lost	vs. Kansas City	9/11	0
	10/30	at Minnesota		at Las Vegas vs. L.A. Rams	9/18	
	11/27	vs. L.A. Chargers		at Carolina	10/2	
	12/12	vs. New England		vs. Philadelphia vs. New Orleans	10/9	
				vs. New Orleans at L.A. Rams vs. San Francisco	11/13	
38:35 3	10/2 10/30	at Carolina	Time of Possession	vs. Kansas Citv	9/11	25:18
3	10/30	at Minnesota	Turnovers	vs. Kansas City vs. L.A. Rams	9/11 9/18 9/25 10/2 10/9 10/20 11/13 11/21 9/11 9/11 9/25 10/20 11/13	0
				vs. New Orleans at L.A. Rams	10/20	
				at L.A. Kallis	11/13	

J

CARDINALS HIGHS AND LOWS

			DEFENSIVE			
HIGH	9/11	OPPONENT vs. Kansas City	CATEGORY Points	at Carolina	DATE	LOW
44 17	9/11 10/20	vs. New Orleans	Points in a Quarter	at Las Vegas	10/2 9/18	16 0
	11/21	vs. San Francisco		vs. L.A. Rams	9/25 10/2 11/13	
				at Carolina at L.A. Rams	11/13	
				vs. San Francisco	11/21	
				vs. L.A. Chargers vs. New England		
23	9/11	vs. Kansas City	Points in a Half	vs. New England at Las Vegas	9/18 11/13	3
6	9/11	vs. Kansas City	Total Touchdowns	at L.A. Rams at Seattle	11/13	1
71	9/11 10/9	vs. Philadelphía	Total Plays	vs. L.A. Rams	9/25	46
494	10/20 10/20 9/11 10/9	vs. New Orleans vs. New Orleans	Total Net Yards	at Carolina	10/2	220
33	9/11	vs. Kansas City	Total First Downs	at Carolina	10/2	11
33 12 22	10/9	vs. Philadelphia vs. Kansas City	First Downs Rushing First Downs Passing	at Carolina at Carolina	10/2 10/2 10/2 9/25	3
4	9/11 9/11	vs. Kansas City	First Down Penalties	vs. L.A. Rams	9/25	8
				at Carolina vs. Philadelphia	10/2	
				at L.A. Rams vs. L.A. Chargers	10/9 11/13 11/27	
66.7%	11/6	vs. Seattle	Third Down Efficiency	vs. L.A. Chargers at Carolina	11/27	20.0%
7.4	11/6 9/11	vs. Kansas City	Average Yards Per Play	at Carolina	11/2/ 10/2 11/13 10/2 10/2 10/2 11/27	4.3
172	9/25 10/30 11/6	vs. L.A. Rams at Minnesota	Total Net Yards Rushing	at L.A. Rams	11/13	40
173 34	11/6	vs. Seattle	Rushing Attempts	at Carolina at Carolina	10/2	40 13
C			Buching Average Verde	vs. L.A. Chargers	11/27	
6 3	10/30 10/30	at Minnesota at Minnesota	Rushing Average Yards Rushing Touchdowns	at Carolina at Las Vegas	10/2 9/18 10/2	3.1 0
-	-,		Ŭ	at Carolina	10/2	
				vs. New Orleans vs. L.A. Chargers	10/20 11/27	
409 49	10/20 10/20	vs. New Orleans	Total Net Yards Passing	at Seattle	10/16 9/25	160 25
49	10/20	vs. New Orleans vs. L.A. Chargers	Passing Attempts Passing Completions	vs. L.A. Rams vs. L.A. Rams	9/25	18
35	11/27 9/11	vs. Kansas City	Passing Touchdowns	vs. L.A. Rams	9/25 9/25 10/9 10/16 12/12	18 0
				vs. Philadelphia at Seattle	10/9	
	0/11		Devile Merile Alexand	vs. New England	12/12	
9.2	9/11 9/25 10/20	vs. Kansas City vs. L.A. Rams	Passing Yards Average	at Seattle	10/16	4.4
3	10/20	vs. New Orleans	Passes Thrown for Interception	vs. Kansas City	9/11 9/18	0
				at Las Vegas	9/18	
				vs. L.A. Rams vs. Philadelphia	9/25 10/9 10/16	
				at Seattle at Minnesota	10/16	
				vs. San Francisco	11/21	
5	10/16	at Seattle	Times Sacked	vs. L.A. Chargers vs. Kansas City	11/27 9/11	0
5	10/10	at Seattle	Times Sacked	vs. New Orleans	10/20	
5	10/16	at Seattle	QB Sacks	vs. San Francisco vs. Kansas City	11/21 9/11	0
J	10/10	al Seallie	QD Sacks	vs. New Orleans	10/20	0
37	10/16	at Seattle	Sack Yards Lost	vs. San Francisco	11/21 9/11	0
57	10/10	al Seallie	Sack Tarus Lost	vs. Kansas City vs. New Orleans	10/20	0
6	10/16	at Seattle	Total Punts	vs. San Francisco vs. Kansas City	11/21 9/11 10/20	2
0	10/16 11/27	vs. L.A. Chargers	Total Fullts	vs. New Orleans	10/20	2
202	12/12	vs. New England at Seattle	Total Punt Yards	vs. New Orleans	10/20	04
293 54	10/16 9/11	vs. Kansas City	Punt Gross Average Yards	vs. L.A. Chargers	11/27	94 39
51	11/6	vs. Seattle	Punt Net Average Yards	vs. New England	12/12	32.7 0
5 44	9/11 9/11	vs. Kansas City vs. Kansas City	Punt Returns Punt Return Yards	at Las Vegas at Las Vegas	9/18 9/18	Ö
14.0	9/11 9/25 10/2 10/20 10/2	vs. Kansas City vs. L.A. Rams	Punt Return Yards Average	_	9/18	0.0
14.0	10/20	at Carolina vs. New Orleans		at Las Vegas		
4	10/2	at Carolina	Kickoff Returns	at Las Vegas vs. Philadelphia	9/18	0
				at Seattle	10/16	
				at Minnesota	10/30	
				vs. San Francisco vs. L.A. Chargers at Las Vegas	11/27	
62	10/2	at Carolina	Kickoff Return Yards	at Las Vegas vs. Philadelphia	9/18	0
				at Seattle	10/9	
				at Minnesota	10/30	
				vs. L.A. Chargers		
10	9/18 10/30	at Las Vegas	Total Penalties	vs. Kansas Čity	9/11	3
		at Minnesota		vs. San Francisco vs. L.A. Chargers vs. Kansas City vs. Philadelphia vs. San Francisco	9/18 10/9 10/16 10/30 11/21 11/27 9/18 10/9 10/16 10/30 11/21 11/27 9/11 10/9 11/21 10/9 11/21 10/20	
86 5	10/30 9/11	at Minnesota	Penalty Yards	VS. Kansas City	9/11	25 0
-		vs. Kansas City	Total Fumbles	vs. New Orleans vs. San Francisco	11/21	-
1	9/11 9/18	vs. Kansas City at Las Vegas	Fumbles Lost	vs. Philadelphia vs. New Orleans	11/21 10/9 10/20	0
	9/25	vs. L.A. Rams		vs. Seattle	11/6	
	10/2	at Carolina		vs. San Francisco	11/6 11/21 11/27	
	10/10	at Seattle at Minnesota		vs. L.A. Chargers vs. New England	11/2/ 12/12	
24.42	11/13	at L.A. Rams	Time of Possession			21.25
34:42 3	9/18 9/25 10/2 10/16 10/30 11/13 9/11 10/2 10/20	vs. Kansas City at Carolina	Turnovers	at Carolina vs. Philadelphia	10/2 10/9 11/21 11/27	21:25 0
-	10/20	vs. New Orleans		vs. San Francisco	11/21	
				vs. L.A. Chargers	11/2/	

2022 REGULAR SEASO	N CARDINALS INDIVIDUAL S	SINGLE-GAME HIGHS	OPPONENT DATE				
Touchdowns	2	James Conner	at Rams	11/1			
Passes Attempted	58	Kyler Murray	vs. Rams	09/2			
Passes Completed	37	Kyler Murray	vs. Rams	09/2			
Completion Percentage	71.8	Kyler Murray	at Panthers	10/0			
Passing Yards	326	Kyler Murray	at Vikings	10/3			
Yards Per Attempt	7.4	Kyler Murray	at Vikings	10/3			
Touchdown Passes	3	Kyler Murray	at Vikings	10/3			
Pass Receptions	14						
		Marquise Brown	vs. Rams	09/			
Receiving Yards	159	DeAndre Hopkins	at Vikings	10/3			
Touchdown Receptions	1	James Conner	vs. Chargers	11/			
		DeAndre Hopkins	vs. Chargers	11/2			
		A.J. Green	at Rams	11/:			
		Zach Ertz	vs. Seahawks	11/0			
		DeAndre Hopkins	vs. Seahawks	11/0			
		Zach Ertz	at Vikings	10/3			
		DeAndre Hopkins	at Vikings	10/3			
		Rondale Moore	at Vikings	10/3			
		Greg Dortch	vs. Saints	10/2			
		Marguise Brown	vs. Eagles	10/0			
		Marguise Brown	at Panthers	10/0			
		Zach Ertz	at Panthers	10/0			
		Greg Dortch	at Raiders	09/1			
		Marguise Brown	vs. Chiefs	09/1			
		Zach Ertz	vs. Chiefs	09/1			
Rushing Yards	120	James Conner	vs. Chargers	11/2			
Rushing Attempts	25	James Conner	vs. Chargers	11/2			
Rushing Average	10.0	Kyler Murray	at Seahawks	10/1			
Rushing Touchdowns	2	James Conner	at Rams	11/1			
Yards From Scrimmage	159	DeAndre Hopkins	at Vikings	10/3			
Combined Net Yards	159	DeAndre Hopkins	at Vikings	10/3			
Interceptions Made	1	Isaiah Simmons	vs. Patriots	12/1			
		Zaven Collins	vs. Chargers	11/2			
		Budda Baker	at Rams	11/1			
		Zaven Collins	vs. Seahawks	11/0			
		Antonio Hamilton	vs. Saints	10/2			
		Isaiah Simmons	vs. Saints	10/2			
		Marco Wilson	vs. Saints	10/2			
		Jalen Thompson	vs. Eagles	10/0			
		Dennis Gardeck	at Panthers	10/0			
		Jalen Thompson	at Panthers	10/0			
Interceptions Thrown	2						
INT Return Yards		Kyler Murray	at Vikings	10/3			
	56	Isaiah Simmons	vs. Saints	10/2			
Tackles	13	Isaiah Simmons	vs. Eagles	10/0			
		Budda Baker	vs. Chiefs	09/1			
Sacks	2.0	J.J. Watt	at Vikings	10/3			
		Zaven Collins	at Seahawks	10/1			
Punts	6	Andy Lee	vs. Seahawks	11/0			
Punts Inside the 20	2	Andy Lee	vs. 49ers	11/2			
		Andy Lee	at Vikings	10/3			
		Andy Lee	vs. Eagles	10/0			
Punting Average	56.7	Andy Lee	at Panthers	10/0			
Punt Returns	3	Greg Dortch	at Rams	11/2			
	-	Greg Dortch	at Vikings	10/3			
		Greg Dortch	at Seahawks	10/			
		Greg Dortch	at Panthers	10/0			
			vs. Rams	09/			
Punt Return Yards	10	Greg Dortch					
	40	Greg Dortch	at Rams	11/			
Kickoff Returns	5	Pharoh Cooper	vs. Patriots	12/1			
Kickoff Return Yards	134	Pharoh Cooper	vs. Patriots	12/2			
Field Goals Attempted	4	Matt Prater	vs. Rams	09/2			
Field Goals Made	4	Matt Prater	vs. Rams	09/2			

2022 REGULAR SEASON ARIZONA CARDINALS LONGEST PLAYS

40		vs. Saints	10/20
11	Eno Benjamin	vs. Eagles	10/09
47	Colt McĆoy	vs. 49ers	11/21
38	Kyler Murray	at Vikings	10/30
47	Greg Dortch	vs. 49ers	11/21
38	Rondale Moore	at Vikings	10/30
56	Isaiah Simmons	vs. Saints	10/20
56	Isaiah Simmons	vs. Saints	10/20
59	Byron Murphy Jr.	at Raiders	09/18 09/18
18	Greg Dortch	at Raiders	09/18
44	Eno Benjamin	vs. Chiefs	09/11
65	Andy Lee	vs. Seahawks	11/06
50	Rodrigo Blankenship	vs. Saints	10/20
50	Matt Prater	vs. Patriots	12/12
	Rodrigo Blankenship	vs. Saints	10/20
	11 47 38 47 38 56 56 59 18 44 45 50	47Colt McĆoy38Kyler Murray47Greg Dortch38Rondale Moore56Isaiah Simmons56Byron Murphy Jr.18Greg Dortch44Eno Benjamin65Andy Lee50Rodrigo Blankenship50Matt Prater	11Eno Benjaminvs. Eagles47Colt McCoyvs. 49ers38Kyler Murrayat Vikings47Greg Dortchvs. 49ers38Rondale Mooreat Vikings56Isaiah Simmonsvs. Saints56Isaiah Simmonsvs. Saints59Byron Murphy Jr.at Raiders18Greg Dortchat Raiders44Eno Benjaminvs. Chiefs65Andy Leevs. Saints50Matt Pratervs. Patriots

OPPONENT DATE

C

2022 REGULAR SEASON OPPONENTS IN			OPPONENT DATE				
ouchdowns	2	Brandon Aiyuk	vs. 49ers	11/			
		George Kittle	vs. 49ers	11/			
		Kenneth Walker III	vs. Seahawks	11/			
		Juwan Johnson	vs. Saints	10/			
		Jalen Hurts	vs. Eagles	10/			
A 44 A	47	Clyde Edwards-Helaire	vs. Chiefs	09/			
asses Attempted	47	Justin Herbert	vs. Chargers	11/			
		Andy Dalton	vs. Saints	10,			
asses Completed	35	Justin Herbert	vs. Chargers	11,			
ompletion Percentage	76.9	Patrick Mahomes	vs. Chiefs	09,			
assing Yards	361	Andy Dalton	vs. Saints	10,			
ards Per Attempt	10.0	Matthew Stafford	vs. Rams	09			
ouchdown Passes	5	Patrick Mahomes	vs. Chiefs	09			
ass Receptions	11	Austin Ekeler	vs. Chargers	11			
eceiving Yards	121	Travis Kelce	vs. Chiefs	09			
ouchdown Receptions	2	Brandon Aiyuk	vs. 49ers	11			
		George Kittle	vs. 49ers	11			
		Juwan Johnson	vs. Saints	10			
ushta e Manda		Clyde Edwards-Helaire	vs. Chiefs	09			
ushing Yards	111	Dalvin Cook	at Vikings	10			
ushing Attempts	26	Kenneth Walker III	vs. Seahawks	11			
ushing Average	14.0	Pierre Strong Jr.	vs. Patriots	12			
ushing Touchdowns	2	Kenneth Walker III	vs. Seahawks	11			
		Jalen Hurts	vs. Eagles	10			
ards From Scrimmage	141	Dalvin Cook	at Vikings	10			
ombined Net Yards	141	Dalvin Cook	at Vikings	10			
terceptions Made	1	Marcus Jones	vs. Patriots	12			
		Derwin James Jr.	vs. Chargers	11			
		Jimmie Ward	vs. 49ers	11			
		Samuel Womack III	vs. 49ers	11			
		Camryn Bynum	at Vikings	10			
		Harrison Smith	at Vikings	10			
		Tariq Woolen	at Seahawks	10			
		C.J. Gardner-Johnson	vs. Eagles	10			
		Frankie Luvu	at Panthers	10			
		Amik Robertson	at Raiders	09			
terceptions Thrown	3	Andy Dalton	vs. Saints	10			
IT Return Yards	33	Frankie Luvu	at Panthers	10			
ackles	16	Divine Deablo	at Raiders	09			
acks	3.0	Josh Uche	vs. Patriots	12			
		Za'Darius Smith	at Vikings	10			
unts	6	Michael Palardy	vs. Patriots	12			
		JK Scott	vs. Chargers	11			
		Michael Dickson	at Seahawks	10			
unts Inside the 20	4	JK Scott	vs. Chargers	11			
unting Average	54.0	Tommy Townsend	vs. Chiefs	09			
unt Returns	4	Skyy Moore	vs. Chiefs	09			
unt Return Yards	43	Brandon Powell	vs. Rams	09			
ckoff Returns	2	Marcus Jones	vs. Patriots	12			
		Brandon Powell	at Rams	11			
		Dee Eskridge	vs. Seahawks	11			
		Chuba Hubbard	at Panthers	10			
ckoff Return Yards	47	Marcus Jones	vs. Patriots	12			
eld Goals Attempted	4	Jason Myers	at Seahawks	10			
eld Goals Made	4	Jason Myers	at Seahawks	10			
022 REGULAR SEASON OPPONENTS LO	ONGEST PLAYS		OPPONEN				
un From Scrimmage	44	Pierre Strong Jr.	vs. Patriots	12			
ouchdown Run	39	Deebo Samuel	vs. 49ers	11			
assing Long	64	Andy Dalton	vs. Saints	10			
ouchdown Pass Long	53	Andy Dalton	vs. Saints	10			
ass Reception	64	Kevin White	vs. Saints	10			
ouchdown Reception	53	Rashid Shaheed	vs. Saints	10			
terception Return	33	Frankie Luvu	at Panthers	10			
ongest INT Return for TD	33	Frankie Luvu	at Panthers	10			
ongest Opponent's Fumble Return	23	Raekwon McMillan	vs. Patriots	12			
unt Return	22	Brandon Powell	vs. Rams	09			
unt	66	AJ Cole	at Raiders	09			
eld Goal	55	Daniel Carlson	at Raiders	09			

CARDINALS TRANSACTIONS

		NAME	TRANSACTION
1/16 1/17	CB DL	Breon Borders Zach Kerr	Released Elevated to the active roster from the practice squad as a standard
		Kevin Peterson	elevation Elevated to the active roster from the practice squad as a standard Elevated to the active roster from the practice squad as a standard
1/17	LB	Ezekiel Turner	elevation Activated from the injured reserve/designated for return list
1/17	DL	J.J. Watt	Activated from the injured reserve/designated for return list
1/19	G	Eric Smith	Signed a reserve/future contract
1/19	S	Javon Hagan	Signed a reserve/future contract
	TE	Bernhard Seikovits	Signed a reserve/future contract
1/19 1/19		Joe Walker Andre Baccellia	Signed a reserve/future contract
1/19	CB	Breon Borders	Signed a reserve/future contract Signed a reserve/future contract
1/19	CB	Nate Brooks	Signed a reserve/future contract
1/19	DE	Matt Dickerson	Signed a reserve/future contract
1/19	G	Danny Isidora	Signed a reserve/future contract
1/19	G	Koda Martin	Signed a reserve/future contract
1/19 1/19	RB TE	Jaylen Samuels David Wells	Signed a reserve/future contract Signed a reserve/future contract
1/19	CB	Jace Whittaker	Signed a reserve/future contract
	TE	Deon Yelder	Signed a reserve/future contract
1/25	Р	Nolan Cooney	Signed a reserve/future contract
2/9	DE	Jonathan Ledbetter	Signed a reserve/future contract
3/9		Jonathan Ward	Signed to a one-year contract
3/9		Jordan Hicks	Released
3/10 3/13	WR TE	Antoine Wesley Zach Ertz	Signed to a one-year contract Signed to a three-year contract
3/13 3/14			Signed to a two-year contract
3/14	RB	James Conner	Signed to a three-year contract
3/14	OLB	Dennis Gardeck	Signed to a three-year contract
3/14	DE	Michael Dogbe	Signed to a one-year contract
3/16	CB	Jeff Gladney	Signed to a two-year contract
3/16 3/17	TE LS	Maxx Williams Aaron Brewer	Signed to a one-year contract Signed to a one-year contract
3/17 3/17	P	Andy Lee	Signed to a one-year contract
		Ezekiel Turner	Signed to a one-year contract
3/22		Nick Vigil	Signed to a one-year contract
3/28	G	Will Hernandez	Signed to a one-year contract
4/4	TE	Stephen Anderson	Signed to a one-year contract
		A.J. Green	Signed to a one-year contract
4/19 4/26	OL	Haggai Ndubuisi Ron'Dell Carter	Signed to a three-year contract Awarded waiver claim (Houston)
4/26	CB	Antonio Hamilton	Re-signed to a one-year contract
4/28		Marquise Brown	Acquired from the Ravens along with a third-round selection in the 2022
			NFL Draft for a first-round selection in the 2022 NFL Draft
5/2	S	-	Re-signed to a one-year contract
5/12 5/12	RB LB	Keaontay Ingram Jesse Luketa	Signed to a four-year contract Signed to a four-year contract
5/12	OL	Lecitus Smith	Signed to a four-year contract
5/13	DL	Kingsley Keke	Signed to a one-year contract
5/17	LB	Jessie Lemonier	Awarded waiver claim (Detroit)
5/17	OL	Marquis Hayes	Signed to a four-year contract
5/17	CB	Christian Matthew	Signed to a four-year contract
5/17 5/18	TE DE	Trey McBride Myjai Sanders	Signed to a four-year contract Signed to a four-year contract
	RB	Jaylen Samuels	Released
5/31	RB	Darrel Williams	Signed to a one-year contract
			Signed to a one-year contract
6/16	CB	Josh Jackson	Signed to a one-year contract
6/16	LB	Ben Niemann	Signed to a one-year contract Signed to a one-year contract
6/16 7/21	LB QB	Ben Niemann Kyler Murray	Signed to a one-year contract Signed to a one-year contract Signed to a five-year contract extension
6/16 7/21 7/22	LB QB TE	Ben Niemann Kyler Murray Maxx Williams	Signed to a one-year contract Signed to a one-year contract Signed to a five-year contract extension Placed on PUP
6/16 7/21 7/22 7/22	LB QB TE WR	Ben Niemann Kyler Murray Maxx Williams Victor Bolden Jr.	Signed to a one-year contract Signed to a one-year contract Signed to a five-year contract extension Placed on PUP Signed a one-year contract
6/16 7/21 7/22 7/22 7/26	LB QB TE WR WR	Ben Niemann Kyler Murray Maxx Williams Victor Bolden Jr. Marquise Brown	Signed to a one-year contract Signed to a one-year contract Signed to a five-year contract extension Placed on PUP
6/16 7/21 7/22 7/22 7/26 7/29	LB QB TE WR	Ben Niemann Kyler Murray Maxx Williams Victor Bolden Jr.	Signed to a one-year contract Signed to a one-year contract Signed to a five-year contract extension Placed on PUP Signed a one-year contract Placed on NFI
6/16 7/21 7/22 7/22 7/26 7/29 7/29	LB QB TE WR WR DL	Ben Niemann Kyler Murray Maxx Williams Victor Bolden Jr. Marquise Brown Matt Dickerson David Wells Antwaun Woods	Signed to a one-year contract Signed to a one-year contract Signed to a five-year contract extension Placed on PUP Signed a one-year contract Placed on NFI Released
6/16 7/21 7/22 7/26 7/29 7/29 7/29 7/29	LB QB TE WR WR DL TE DL DL	Ben Niemann Kyler Murray Maxx Williams Victor Bolden Jr. Marquise Brown Matt Dickerson David Wells Antwaun Woods Christian Ringo	Signed to a one-year contract Signed to a one-year contract Signed to a five-year contract extension Placed on PUP Signed a one-year contract Placed on NFI Released Released Signed to a one-year contract Signed to a one-year contract
5/16 7/21 7/22 7/26 7/29 7/29 7/29 7/29 7/29 8/2	LB QB TE WR DL TE DL DL UL WR	Ben Niemann Kyler Murray Maxx Williams Victor Bolden Jr. Marquise Brown Matt Dickerson David Wells Antwaun Woods Christian Ringo Christian Blake	Signed to a one-year contract Signed to a one-year contract Signed to a five-year contract extension Placed on PUP Signed a one-year contract Placed on NFI Released Released Signed to a one-year contract Signed to a one-year contract Released
5/16 7/21 7/22 7/22 7/29 7/29 7/29 7/29 7/29 8/2 8/2	LB QB TE WR DL DL DL DL UL WR OL	Ben Niemann Kyler Murray Maxx Williams Victor Bolden Jr. Marquise Brown Matt Dickerson David Wells Antwaun Woods Christian Ringo Christian Blake Rashaad Coward	Signed to a one-year contract Signed to a one-year contract Signed to a five-year contract extension Placed on PUP Signed a one-year contract Placed on NFI Released Signed to a one-year contract Signed to a one-year contract Signed to a one-year contract
6/16 7/21 7/22 7/26 7/29 7/29 7/29 7/29 7/29 8/2 8/2 8/2	LB QB TE WR DL DL DL DL UL WR OL	Ben Niemann Kyler Murray Maxx Williams Victor Bolden Jr. Marquise Brown Matt Dickerson David Wells Antwaun Woods Christian Ringo Christian Blake Rashaad Coward Marquise Brown	Signed to a one-year contract Signed to a one-year contract Signed to a five-year contract extension Placed on PUP Signed a one-year contract Placed on NFI Released Released Signed to a one-year contract Signed to a one-year contract Released
6/16 7/21 7/22 7/26 7/29 7/29 7/29 7/29 7/29 8/2 8/2 8/2 8/2 8/2	LB QB TE WR DL TE DL DL WR OL WR TE	Ben Niemann Kyler Murray Maxx Williams Victor Bolden Jr. Marquise Brown Matt Dickerson David Wells Antwaun Woods Christian Ringo Christian Blake Rashaad Coward Marquise Brown Maxx Williams	Signed to a one-year contract Signed to a five-year contract extension Placed on PUP Signed a one-year contract extension Placed on NFI Released Released Signed to a one-year contract Signed to a one-year contract Signed to a one-year contract Activated from NFI
5/16 7/21 7/22 7/26 7/29 7/29 7/29 7/29 7/29 8/2 8/2 8/2 8/2 8/4 8/4	LB QB TE WR DL TE DL DL UL WR OL WR TE OL	Ben Niemann Kyler Murray Maxx Williams Victor Bolden Jr. Marquise Brown Matt Dickerson David Wells Antwaun Woods Christian Ringo Christian Blake Rashaad Coward Marquise Brown Maxx Williams	Signed to a one-year contract Signed to a five-year contract extension Placed on PUP Signed a one-year contract extension Placed on NFI Released Released Signed to a one-year contract Signed to a one-year contract Released Signed to a one-year contract Activated from NFI Activated from PUP
6/16 7/21 7/22 7/22 7/29 7/29 7/29 8/2 8/2 8/2 8/2 8/4 8/4 8/4 8/4	LB QB TE WR DL DL DL DL WR OL WR TE OL WR CB	Ben Niemann Kyler Murray Maxx Williams Victor Bolden Jr. Marquise Brown David Wells Antwaun Woods Christian Ringo Christian Ringo Christian Blake Rashaad Coward Marquise Brown Maxx Williams Eric Smith Marcell Ateman Nate Brooks	Signed to a one-year contract Signed to a five-year contract extension Placed on PUP Signed a one-year contract Placed on NFI Released Signed to a one-year contract Signed to a one-year contract Released Signed to a one-year contract Released Signed to a one-year contract Activated from NFI Activated from NFI Activated from PUP Released Signed to a one-year contract Released Signed to a one-year contract Released Signed to a one-year contract Released
5/16 7/21 7/22 7/26 7/29 7/29 7/29 8/2 8/2 8/2 8/2 8/2 8/4 8/4 8/4 8/9 8/9	LB QB TE WR DL TE DL UL WR OL WR TE OL WR CB CB	Ben Niemann Kyler Murray Maxx Williams Victor Bolden Jr. Marquise Brown Matt Dickerson David Wells Antwaun Woods Christian Ringo Christian Blake Rashaad Coward Marquise Brown Maxx Williams Eric Smith Marcell Ateman Nate Brooks Cortez Davis	Signed to a one-year contract Signed to a five-year contract extension Placed on PUP Signed a one-year contract extension Placed on NFI Released Signed to a one-year contract Signed to a one-year contract Released Signed to a one-year contract Activated from NFI Activated from NFI Activated from NFI Released Signed to a one-year contract Released Signed to a one-year contract Released Signed to a one-year contract Released Signed to a one-year contract
5/16 7/21 7/22 7/22 7/29 7/29 7/29 8/2 8/2 8/2 8/2 8/2 8/4 8/4 8/4 8/4 8/9 8/9 8/14	LB QB TE WR DL TE DL DL UL WR OL WR OL WR CB CB CB	Ben Niemann Kyler Murray Maxx Williams Victor Bolden Jr. Marquise Brown Matt Dickerson David Wells Antwaun Woods Christian Ringo Christian Blake Rashaad Coward Marquise Brown Maxx Williams Eric Smith Marcell Ateman Nate Brooks Cortez Davis Breon Borders	Signed to a one-year contract Signed to a five-year contract extension Placed on PUP Signed a one-year contract extension Placed on NFI Released Released Signed to a one-year contract Signed to a one-year contract Activated from NFI Activated from NFI Activated from PUP Released Signed to a one-year contract Released Signed to a one-year contract Activated from PUP Released Signed to a one-year contract Released Signed to a one-year contract Released Signed to a one-year contract Released Signed to a one-year contract Released
5/16 7/21 7/22 7/26 7/29 7/29 8/2 8/2 8/2 8/4 8/4 8/4 8/4 8/4 8/4 8/9 8/9 8/14	LB QB TE WR DL TE DL DL UL WR OL WR CB CB CB CB CB DL	Ben Niemann Kyler Murray Maxx Williams Victor Bolden Jr. Marquise Brown Matt Dickerson David Wells Antwaun Woods Christian Ringo Christian Blake Rashaad Coward Marquise Brown Maxx Williams Eric Smith Marcell Ateman Nate Brooks Cortez Davis Breon Borders Kingsley Keke	Signed to a one-year contract Signed to a five-year contract extension Placed on PUP Signed a one-year contract extension Placed on NFI Released Signed to a one-year contract Signed to a one-year contract Signed to a one-year contract Released Signed to a one-year contract Activated from NFI Activated from NFI Activated from NFI Released Signed to a one-year contract Released Signed to a one-year contract Released Signed to a one-year contract Released Released Released
6/16 7/21 7/22 7/26 7/29 7/29 8/2 8/2 8/2 8/4 8/4 8/4 8/4 8/4 8/4 8/9 8/9 8/14 8/14	LB QB TE WR WR DL DL DL UL WR OL WR CB CB CB CB CB CB CB CB CB CB CDL OL	Ben Niemann Kyler Murray Maxx Williams Victor Bolden Jr. Marquise Brown Matt Dickerson David Wells Antwaun Woods Christian Ringo Christian Ringo Christian Blake Rashaad Coward Marquise Brown Maxx Williams Eric Smith Marcell Ateman Nate Brooks Cortez Davis Breon Borders Kingsley Keke Greg Long	Signed to a one-year contract Signed to a one-year contract Signed to a five-year contract extension Placed on PUP Signed a one-year contract Placed on NFI Released Signed to a one-year contract Signed to a one-year contract Released Signed to a one-year contract Activated from NFI Activated from NFI Activated from NFI Released Signed to a one-year contract Released Signed to a one-year contract Released Signed to a one-year contract Released Released Released Released Released Released Released
7/21 7/22 7/22 7/29 7/29 7/29 8/2 8/2 8/2 8/4 8/4 8/4 8/4 8/4 8/9 8/9 8/14 8/14	LB QB TE WR DL TE DL DL UL WR OL WR CB CB CB CB CB DL	Ben Niemann Kyler Murray Maxx Williams Victor Bolden Jr. Marquise Brown Matt Dickerson David Wells Antwaun Woods Christian Ringo Christian Blake Rashaad Coward Marquise Brown Maxx Williams Eric Smith Marcell Ateman Nate Brooks Cortez Davis Breon Borders Kingsley Keke	Signed to a one-year contract Signed to a five-year contract extension Placed on PUP Signed a one-year contract extension Placed on NFI Released Signed to a one-year contract Signed to a one-year contract Signed to a one-year contract Released Signed to a one-year contract Activated from NFI Activated from NFI Activated from NFI Released Signed to a one-year contract Released Signed to a one-year contract Released Signed to a one-year contract Released Released Released
6/16 7/21 7/22 7/26 7/29 7/29 8/2 8/2 8/2 8/4 8/4 8/4 8/4 8/4 8/4 8/9 8/9 8/14 8/14	LB QB TE WR MR DL DL DL UL WR OL WR CB CB CB CB CB CB CB CB CB CDL OL	Ben Niemann Kyler Murray Maxx Williams Victor Bolden Jr. Marquise Brown David Wells Antwaun Woods Christian Ringo Christian Ringo Christian Blake Rashaad Coward Marquise Brown Maxx Williams Eric Smith Marcell Ateman Nate Brooks Cortez Davis Breon Borders Kingsley Keke Greg Long Haggai Ndubuisi	Signed to a one-year contract Signed to a five-year contract extension Placed on PUP Signed a one-year contract Placed on NFI Released Signed to a one-year contract Released Released Released Released Released Released Released Released
6/16 7/21 7/22 7/22 7/29 7/29 7/29 8/2 8/2 8/2 8/2 8/2 8/4 8/4 8/4 8/4 8/4 8/4 8/4 8/14 8/14 8	LB QB TE WR DL TE DL UL WR OL WR CB CB CB CB CB CB CB CB CB CB CB CB CB	Ben Niemann Kyler Murray Maxx Williams Victor Bolden Jr. Marquise Brown Matt Dickerson David Wells Antwaun Woods Christian Blake Rashaad Coward Marquise Brown Maxx Williams Eric Smith Marcell Ateman Nate Brooks Cortez Davis Breon Borders Kingsley Keke Greg Long Haggai Ndubuisi Ronnie Rivers	Signed to a one-year contract Signed to a five-year contract extension Placed on PUP Signed a one-year contract Placed on NFI Released Signed to a one-year contract Released Signed to a one-year contract Activated from NFI Activated from NFI Activated from PUP Released Signed to a one-year contract Released Signed to a one-year contract Released
6/16 7/21 7/22 7/22 7/29 7/29 8/2 8/2 8/2 8/2 8/2 8/4 8/4 8/4 8/4 8/4 8/4 8/14 8/14 8/14	LB QB TE WR DL TE DL UL WR OL WR CB CB CB CB CB CB CB CB CB CB CB CB CB	Ben Niemann Kyler Murray Maxx Williams Victor Bolden Jr. Marquise Brown David Wells Antwaun Woods Christian Ringo Christian Ringo Christian Blake Rashaad Coward Marquise Brown Maxx Williams Eric Smith Marcell Ateman Nate Brooks Cortez Davis Breon Borders Kingsley Keke Greg Long Haggai Ndubuisi Ronnie Rivers Jessie Lemonier Josh Hokit Deon Yelder	Signed to a one-year contract Signed to a one-year contract Signed to a five-year contract extension Placed on PUP Signed a one-year contract Placed on NFI Released Signed to a one-year contract Released Signed to a one-year contract Activated from NFI Activated from NFI Activated from NFI Released Signed to a one-year contract Released Signed to a one-year contract Released Signed a one-year contract Released Released Released Released Released Signed to a one-year contract Released Released Released Released Released Released Released Signed a one-year contract Released Released Released Released Released Released Released Signed a one-year contract Released
6/16 7/21 7/22 7/26 7/29 7/29 8/2 8/2 8/2 8/2 8/4 8/4 8/4 8/4 8/4 8/4 8/14 8/14 8/14	LB QB TE WR DL TE DL WR OL WR TE OL WR CB CB CB CB CB CB CB CB CB CB CB CB CB	Ben Niemann Kyler Murray Maxx Williams Victor Bolden Jr. Marquise Brown David Wells Antwaun Woods Christian Ringo Christian Ringo Christian Blake Rashaad Coward Marquise Brown Maxx Williams Eric Smith Marcell Ateman Nate Brooks Cortez Davis Breon Borders Kingsley Keke Greg Long Haggai Ndubuisi Ronnie Rivers Jessie Lemonier Josh Hokit Deon Yelder	Signed to a one-year contract Signed to a one-year contract Signed to a five-year contract extension Placed on PUP Signed to a one-year contract Placed on NFI Released Signed to a one-year contract Signed to a one-year contract Released Signed to a one-year contract Activated from NFI Activated from NFI Activated from NFI Released Signed to a one-year contract Released Signed to a one-year contract Released Released Released Released Released Released Signed a one-year contract

8/23 Cortec Davis Released 8/24 Cortec Davis Released 8/25 Cortec Davis Released 8/26 Lo kod Marin Released 8/27 Lo kod Marin Released 8/28 Lo kod Marin Released 8/20 Lo Marin Nores Released 8/20 Lo Marin Nores Released 8/20 Lo Marin Nores Released 8/20 Lo Barin Morin Released 8/20 Lo Barin Marin Released 8/20 Lo Barin Marin Released 8/20 Lo Candit Marin Released <		CB P	Darrell Baker Jr. Nolan Cooney	Waived/Injured Released
I/P) I/P) Released I/P) I/P) Released <td></td> <td></td> <td></td> <td></td>				
B/JP 10. koda Martin Released V/JO 10. Margine Market Name Preven Muller N. Acquired from Rulers in exchange for an undisclosed 2023 draft pick V/JO 10. Margine Margi				
1/2 1/2 1/2				
R4D Cf Trayson Mullen JL Acquired from fladiers in exchange for an undisclosed 2023 draft pick R4D Markinsky Piced on hydred Reserve R4D Witch fladien JL Released R4D Witch fladien JL Released R4D Markinsky Released R4D D Markinsky Released <				
B/20 Marquis Hayes Placed on Injured Reserve B/20 WK Note Raccella Released B/20 WK Anton Faveer Released B/20 WK Anton Faveer Released B/20 IS Anton Faveer Released B/20 D Anton Kennard Released B/20 D Faveer Released B/20 D James Wiggins Released B/20 D Lama				
B/JO WR Andre Faccella B/JO WR Secondamin. B/JO WR Secondamin. B/JO Anan Brewer Released B/JO Manny Indora Released B/JO Manny Indora Released B/JO B. Journe Kralin Released B/JO D. Journe Woods Released B/JO D. Journe Kralin Signed to practice squad B/JO D. Journe Kralin Signed to practice sqquad B/JO			-	
9/10 Variant Bade Court Released 9/10 Lammy Iones Released 9/10 Damny Iones Released 9/10 Damny Iones Released 9/10 Damny Iones Released 9/10 Damny Iones Released 9/10 Warr Ioner Kinkin Released 9/10 Warr Ioner Kinkin Released 9/10 To Eenthal Selovity Released Released 9/10 To Eenthal Selovity Released Released 9/10 To Eenthal Selovity Released Released 9/10 To Enthal Ringe Resched Injury settlement Released 9/10 Lo Christian Ringe Resched Injury settlement Released 9/10 Lo Christian Ringe Resched Ioner Selovity Suppended List Released 9/11 Nardre Baccellia Signed to practice squad 9/11 Released Released 9/11 Released Released 9/11 Released Released 9/11 Released Released 9/11		TE		Released
8/20 Late Aaron Brewer Released 8/20 Late Aaron Coward Released 8/20 Late Aaron Coward Released 8/20 Late Aaron Xennard Released 8/20 Late Murrary ReaseAch Injury settlement S/20 8/20 Late Aaron Xennard Released 8/20 Late Aaron Xennard Release	8/30	WR	Andre Baccellia	Released
8/20 C. Banhad Coward Released 8/20 D. Damy Jones Released 8/21 B. Oecon Kennard Released 8/21 B. Jesse Listeta Released 8/21 B. Jesse Listeta Released 8/21 B. Jesse Listeta Released 8/21 T. Bernhard Selovits Released 8/21 D. L. Antistan Ringo Resched injury settlement 8/21 D. L. Justin Murray Resched injury settlement 8/21 O. L. Josh Miles Waved/njured 8/21 O. L. Josh Miles Waved/njured 8/21 O. L. Josh Miles Waved/njured 8/21 W. Rodref Hopkins Pisced to practice squad 8/21 W. Rodref Hopkins Pisced on practice squad <td></td> <td></td> <td></td> <td></td>				
B/30 D. Damey Isidora Released K/30 D. Many Jones Released K/30 U. Jortte Kirklin Released K/30 U.R. Jortte Kirklin Released K/30 U.A. Christian Ringo Resched Injury settlement K/30 U. Christian Ringo Resched Injury settlement K/30 U. Christian Ringo Resched Injury settlement K/30 U.R. Christian Ringo Resched Injury settlement K/30 U.R. Norset Ander Angele To practice squad K/31 U.R. Andree Bootelin Signed to practice squad K/31 W.R. Andree Bootelin Signed to practice squad K/31 W.R. Andree Bootelin Signed to practice squad K/31 W.R. Andree Bootelin Signed to practice squad </td <td></td> <td></td> <td></td> <td></td>				
R/AD Los Meased R/AD Los Descention R/AD Los Antexention R/AD				
By/so Decons Kennard Released By/so Decons Kennard				
I/20 I/2 I/2 I/2 I/2 I/2				
8/20 B Trace McSoriey Released 8/30 TE Bernhard Seikoviis Released 8/30 C Jace Whittaker Released 8/30 D Antwaun Woods Released 8/30 D Lottind Woots Released 8/30 D Lottina Ringo Reached injury settlement 8/30 D Lottina Ringo Reached injury settlement 8/31 DE Christian Ringo Reached injury settlement 8/32 NR DeAndre Hopkins Naede/Injured 8/31 DE Christian Matthew Released 8/31 WR Andre Baccella Signed to practice squad 8/31 WR Andre Baccella Signed to practice squad 8/31 D Ansha Coward Signed to practice squad 8/31 ID Manny Jones Signed to practice squad 8/31 ID Antwaun Woods Signed to practice squad 8/31 IL Antwaun Woods Signed to practice squad 8/31 IL Christian Matthew Resigned to roster 8/31 IL Christian Matthew Resigned to roster 8/31 IL Christan Matthew <td< td=""><td></td><td></td><td></td><td></td></td<>				
8/30 IVE Bernal Selkovis Released 8/30 IS James Wiggins Released 8/30 IV Antwann Woods Released 8/30 IV Antwann Woods Released 8/30 IV Antwann Woods Released 8/30 IV Chankin Murray Reached injury settlement 8/30 IV Chanker Hopkins Nawed/njured 8/31 IVR Andreh Hopkins Nawed/njured 8/31 IVR Andreh Hopkins Reade on Reserve/Suspended List 8/31 IVR Andreh Hopkins Reide on Reserve/Suspended List 8/31 IVR Andre Baccellia Signed to practice squad 8/31 IVR Rashad Coward Signed to practice squad 8/31 IV Rashad Coward Signed to practice squad 8/31 IV Antwaun Woods Signed to practice squad 8/31 IV Antwaun Woods Signed to practice squad 8/31 IV Antwaun Woods Signed to pra	8/30	LB	Jesse Luketa	Released
By 20 CE Jace Whittaker Released By 20 S James Wiggins Released By 20 Lames Wiggins Reached injury settlement By 20 Lames Wiggins Placed on Reserve/Suspended List By 20 Lames Wiggins Placed on Reserve/Suspended List By 21 UR Andre Baccellia Signed to practice squad By 21 UR Andre Baccellia Signed to practice squad By 11 UR anny Jones Signed to practice squad By 12 Damy Jones Signed to practice squad By 13 UR International Plaver Practice Squad By 14 Date Kirklin Signed to practice squad By 14 Date More Kirklin Signed to practice squad By 14 Date More Kirklin Signed to practice squad By 14 Date More Kirklin Signed to practice squad By 14 Datanet More Kir	8/30	QB	Trace McSorley	Released
8/30 B James Wiggins Released 8/30 DL Antwaun Woods Released 8/30 DL Chandler Wooten Released 8/30 DL Chandler Wooten Released 8/30 DL Christian Ringo Reached injury settlement 8/30 DL Christian Mitery Reached injury settlement 8/31 DE Christian Matthew Released 8/31 DE Christian Matthew Released 8/31 WR Andre Bodcellan Signed to practice squad 8/31 WR Roffer Bodcellan Signed to practice squad 8/31 WR Johner Signed to practice squad Released 8/31 WR Johner Signed to practice squad Released 8/31 DL Danny Jones Signed to practice squad 8/31 IL Manes Motes Signed to practice squad 8/31 IL Antwaun Woods Signed to practice squad 8/31 IL Antwaun Woods Signed to pra			-	
8/20 Janes Wiggins Released 8/30 Lastin Murray Reached Injury settlement 8/30 Lastin Murray Reached Injury settlement 8/30 Lastin Altana Ringo Reached Injury settlement 8/30 Lastin Altana Reached Injury settlement 8/30 V Losh Miles Waked/Injured 8/31 WR Dechner Horkins Placed on Reserve/Suspended List 8/31 WR Andre Baccellia Signed to practice squad 8/31 WR Andre Baccellia Signed to practice squad 8/31 ID Banad Coward Signed to practice squad 8/31 ID Banad Coward Signed to practice squad 8/31 ID Banad Coward Signed to practice squad 8/31 ID Eander Wontens Signed to practice squad 8/31 ID Annu Moodo Signed to practice squad 8/31 ID Charler Wontens Signed to practice squad 8/31 ID Charler Wontens Signed to practice squad 8/31 ID Charler Molerson Re-signed to roster				
8/20 D. Antwain Woods Released 8/30 U. Lustin Murray Reached injury settlement 8/30 D. Christian Ringo Reached injury settlement 8/30 D. Sin Miles Waived/njured 8/30 T. Christian Matthew Released 8/30 W. Reached Injury settlement 8/30 W. Reached Injury settlement 8/31 W. Andre Baccellia Signed to practic squad 8/31 W. Andre Baccellia Signed to practic squad 8/31 W. Ristone tokina Signed to practic squad 8/31 D. Danny Jones Signed to practic squad 8/31 B. Antwain Woods Signed to pract				
8/30 0L Justin Murray Released 8/30 0L Justin Murray Reached injury settlement 8/30 0L Josh Miles Waived/injured 8/30 0L Christian Ringo Reached injury settlement 8/31 0T Christian Matthew Released 8/31 UR Andre Baccellia Signed to practice squad 8/31 UR Andre Baccellia Signed to practice squad 8/31 UR Andre Baccellia Signed to practice squad 8/31 UR Inter Kirklin Signed to practice squad 8/31 UR Inter Kirklin Signed to practice squad 8/31 UR Inter Kirklin Signed to practice squad 8/31 ID Annu Woods Signed to practice squad 8/31 ID Antum Woods Signed to practice squad 8/31 ID Antum Woods Signed to practice squad 8/31 ID Antum Woods Signed to practice squad 8/31 ID Bace Moltares Signed to practice squad 8/31 IE B				
8/30 DL Justin Muray Reached injury settlement 8/30 DL Josh Miles Waived/njured 8/30 TE Christian Kattee Waived/njured 8/30 WR Dechnet Hopkins Bicacd on Reserve/Suspended List 8/31 WR Andre Hopkins Signed to practice squad 8/31 WR Andre Baccellia Signed to practice squad 8/31 WR Andre Baccellia Signed to practice squad 8/31 UL Banny Jones Signed to practice squad 8/31 UL Manny Jones Signed to practice squad 8/31 UL Manny Jones Signed to practice squad 8/31 UL Natowan Woods Signed to practice squad 8/31 DL Antwan Woods Signed to practice squad 8/31 DL				
8/30 DL Christian Kingo Reached injury settlement 8/30 DL Christian Kingo Reached injury 8/31 TE Christian Matthew Naived/Injured 8/31 GR Christian Matthew Released 8/31 WR Andre Baccellia Signed to practice squad 8/31 WR John Fe Singhet to practice squad 8/31 UL Bashaad Coward Signed to practice squad 8/31 DL Damy Jones Signed to practice squad 8/31 ID Banny Jones Signed to practice squad 8/31 RJ Bace Unketa Signed to practice squad 8/31 Bacel Indiver Kinger Practace Squad Signed to practice squad 8/31 Bacel Indiver Kinger Practace Squad Signed to practice squad 8/31 CL Josh Miles Placed on Injured Reserve 9/1 TE Strenhandterson Resigned to roster <td></td> <td></td> <td></td> <td></td>				
8/3010.Valued/injured8/30TEChris Pierce Jr.Waived/injured8/3110.DeAndre HopkinsPiaced on Reserve/Suspended List8/3110.DeAndre HopkinsSigned to practice squad8/3110.Rashad CowardSigned to practice squad8/3110.Rashad CowardSigned to practice squad8/3110.Danny IsidoraSigned to practice squad8/3110.Danny IsidoraSigned to practice squad8/3110.Danny IsidoraSigned to practice squad8/3110.Jace WhittakerSigned to practice squad8/3110.Jace WhittakerSigned to practice squad8/3110.Jace WhittakerSigned to practice squad8/3110.Jace WhittakerSigned to practice squad8/3111.Antonaler WootenSigned to practice squad8/3111.Fachandres KontePiaced on Injured Reserve8/3112.Jannel GuidryClaimed off waivers (NYI)8/3113.Fachandres KonteResigned to roster9/115.Christan MatthewResigned to roster9/115.Christan MatthewResigned to practice squad9/115.Christan MatthewResigned to practice squad9/116.Aroton BrawerSigned to practice squad9/117.SChristan MatthewResigned to roster9/118.Aroton Signed to practice squadSigned to practice				
8/30 WR Pointer Function Waiwed/Injured 8/31 WR Contristan Matthew Released 8/31 WR Andre Baccellia Signed to practice squad 8/31 WR Notre Baccellia Signed to practice squad 8/31 WR Notre Baccellia Signed to practice squad 8/31 U Banny Jones Signed to practice squad 8/31 U Jonny Jones Signed to practice squad 8/31 ID Danny Jones Signed to practice squad 8/31 ID Banny Jones Signed to practice squad 8/31 ID Banny Jones Signed to practice squad 8/31 ID Bandwan Wooten Signed to practice squad 8/31 ID Bander Wooten Signed to practice squad 8/31 ID Bander Wooten Signed to roster 9/1 ID Jone Hander Wooten Signed to roster 9/1 ID Bander Tarce Resigned to roster 9/1 ID Jone Hander Wooten Signed to practice squad 9/1 ID B			-	
8/31 CB Christian Matthew Released 8/31 WR Andre Baccellia Signet to practice squad 8/31 UR River bolden Jr. Signet to practice squad 8/31 DL Banny Jones Signet to practice squad 8/31 DL Manny Jones Signet to practice squad 8/31 DL Banny Jones Signet to practice squad 8/31 DL Barce McSorley Signet to practice squad 8/31 DL Antwaun Woods Signet to practice squad 8/31 DL Antonier Memittom Resigned to roster 9/1 TC Sharel Washington Resigned to roster 9/1 DL		TE	Chris Pierce Jr.	Waived/Injured
Aligned Signed to practice squad Aligned WR Victor Bolden Jr. Signed to practice squad Aligned Decomposition Resigned to roster P/1 ES Anone Rewer Resigned to roster P/1 LS Anone Rewer Signed to practice squad P/1 ES				
8/31 NR Victor Bolden Jr. Signed to practice squad 8/31 DL Danny Isidora Signed to practice squad 8/31 DL Danny Isidora Signed to practice squad 8/31 VR Jonny Fikhan Signed to practice squad 8/31 VR Jonny Fikhan Signed to practice squad 8/31 CB Jacce Whittaker Signed to practice squad 8/31 CB Jacce Whittaker Signed to practice squad 8/31 DL Antwaun Woods Signed to practice squad 8/31 DL Antwaun Woods Signed to practice squad 8/31 DL Bernhard Selkovits International Player Practice Squad 8/31 DL Bernhard Selkovits International Player Practice Squad 8/31 DL Josh Miles Placed on Injured Reserve 9/1 TE Stristin Matthew Resigned to roster 9/1 LS Anon Brewer Resigned to practice squad 9/1 S Stand Brawer Signed to practice squad 9/1 S Standin threw Signed to practice squad				
8/31 DL Banny Isidora Signed to practice squad 8/31 DL Manny Jones Signed to practice squad 8/31 W Mortre Kirklin Signed to practice squad 8/31 W Jontre Kirklin Signed to practice squad 8/31 DL Antwaun Woods Naivers (NYI) 8/31 DL Antwaun Kings Pilaced on Injured Reserve 8/31 DL Som Brewer Resigned to oractice squad 9/1 TE Stephen Anderson Resigned to practice squad 9/1 S Stephen Anderson Signed to practice squad 9/1 VK Antonio Hamilton Placed on Injured Reserve 9/1				
8/31 DL Damy Isidora Signed to practice squad 8/31 UN Jonny Isidora Signed to practice squad 8/31 DL Antwaun Woods Signed to practice squad 8/31 DL Antwaun Woods Signed to practice squad 8/31 DL Bernhard Selkovits International Player Practice Squad Exemption 8/31 DL Bernhard Selkovits International Player Practice Squad 8/31 DL Josh Miles Placed on Injured Reserve 9/1 TE Stephen Anderson Resigned to roster 9/1 LS Aaron Brewer Resigned to practice squad 9/1 LS Aaron Brewer Resigned to practice squad 9/1 LS Aaron Kennard Signed to practice squad 9/1 LS Aaron Kennard Signed to practice squad 9/1 J Beron Kennard Signed to practice squad <td></td> <td></td> <td></td> <td></td>				
B/31 DL Manny Jones Signed to practice squad 8/31 WR Jontre Kirklin Signed to practice squad 8/31 LB Jesse Luketa Signed to practice squad 8/31 LB Jesse Luketa Signed to practice squad 8/31 LL Antwaun Woods Signed to practice squad 8/31 LL Antwaun Woods Signed to practice squad 8/31 LL Antwaun Woods Signed to practice squad 8/31 LE Chandler Wooten Signed to practice squad 8/31 LL Bondier Wooten Signed to roster 9/1 TE Stephen Anderson Re-signed to roster 9/1 LS Antonio Hamilton Placed on Injured Reserve 9/1 LS Antonio Wesley Placed on Injured Reserve 9/1 LS Antonio Hamilton Placed on Injured Reserve 9/1 L Boron Kennard Signed to practice squad 9/1 L Boron Kennard Signed to practice squad 9/1				
8/31 WR Jontre Kirklin Signed to practice squad 8/31 UB Jose Ukitaker Signed to practice squad 8/31 CB Jace Whittaker Signed to practice squad 8/31 DL Antwaun Woods Signed to practice squad 8/31 DL Antwaun Woods Signed to practice squad 8/31 TE Chrandler Wooden Signed to practice squad 8/31 TE Christen Andreson Placed on Injured Reserve 8/31 TE Christen Matthew Re-signed to roster 9/1 TE Stephen Anderson Re-signed to roster 9/1 LS Aaron Brewer Re-signed to roster 9/1 LS Antonio Hamilton Placed on Injured Reserve 9/1 LS Antonio Hamilton Placed on Injured Reserve 9/1 LS Adoran Tracenc Signed to practice squad 9/1 S Steven Parker Signed to practice squad 9/1 S Steven Parker Signed to practice squad 9/1 S Steven Resinged to active roster 9/1 L A				
8/31LBJesse LuketaSigned to practice squad8/31CBJace WhittakerSigned to practice squad8/31DLAntwaun WoodsSigned to practice squad8/31DLAntwaun WoodsSigned to practice squad8/31LBChandler WootenSigned to practice squad8/31TEBernhard SekovicsInternational Player Practice Squad Exemption8/31TECharnhard SekovicsInternational Player Practice Squad Exemption8/31TEStephen AndersonRe-signed to roster9/1TEStephen AndersonRe-signed to roster9/1LSAntonic ManithonPlaced on Injured Reserve9/1SCaron BrewerRe-signed to roster9/1SCaron BrewerPlaced on Injured Reserve9/1SS Carbino WesleyPlaced on Injured Reserve9/1SS Steven ParkerSigned to practice squad9/1SS Steven ParkerSigned to atrice squad9/1SS Steven ParkerSigned to atrice squad9/1SS Steven ParkerSigned to atrice squad9/1SS Steven ParkerSigned to practice squad9/1SS Steven ParkerSigned to atrice squad9/1SS Steven ParkerSigned to atr				
8/31 CB Tace MCSorley Signed to practice squad 8/31 CL Antwaun Woods Signed to practice squad 8/31 LL Antwaun Woods Signed to practice squad 8/31 LL Chandler Wooten Signed to practice squad 8/31 TE Bernhard Seikovits International Player Practice Squad Exemption 8/31 TE Bernhard Seikovits International Player Practice Squad Exemption 8/31 TE Stephen Anderson Re-signed to roster 9/1 TE Stephen Anderson Re-signed to roster 9/1 CB Antonio Hamilton Placed on Injured Reserve 9/1 CB Antonio Hamilton Placed on Injured Reserve 9/1 S Antonio Howelsey Placed on Injured Reserve 9/1 S Steven Parker Signed to practice squad 9/1 S Steven Parker Signed to practice squad 9/1 S Josh Thomas Signed to practice squad 9/1 S Josh Thomas Signed to practice squad 9/1 C Jalen Thompson Signed to prac				
8/31 D. Antwaun Woods Signed to practice squad 8/31 IB Chandler Wooten Signed to practice squad 8/31 TE Bernhard Seikovits International Player Practice Squad Exemption 8/31 TE Bernhard Seikovits International Player Practice Squad Exemption 8/31 CL Josh Miles Placed on Injured Reserve 8/31 TE Stephen Anderson Re-signed to roster 9/1 TE Stephen Anderson Re-signed to roster 9/1 CB Antonio Hamilton Placed on Injured Reserve 9/1 S Charles Washington Placed on practice squad 9/1 S Steven Parker Signed to practice squad 9/1 S Steven Parker Signed to practice squad 9/1 S Josh Thomas Signed to practice squad 9/1 S Josh Thomas Signed to practice squad 9/2 TE Andrew Brown Signed to practice squad 9/1 QB Trace McSorley Signed to practice squad 9/2 TE Andrew Brown Signed to practice sq	8/31	QB	Trace McSorley	
8/31 LB Chandler Wooten Signed to practice squad 8/31 TE Bernhard Seikovits International Player Practice Squad Exemption 8/31 TE Chris Pierce Jr. Placed on Injured Reserve 8/31 OL Josh Miles Placed on Injured Reserve 8/31 OL Josh Miles Placed on Injured Reserve 9/1 TE Stephen Anderson Re-signed to roster 9/1 CB Antoine Vamitton Placed on Injured Reserve 9/1 CB Antoine Vamitton Placed on Injured Reserve 9/1 S Charles Washington Placed on Injured Reserve 9/1 S Steven Parker Signed to practice squad 9/1 S Josh Thomas Signed to practice squad 9/1 S Josh Thomas Signed to a three-year contract extension 9/2 TE Chris Verew Nateed/Injured 9/2 TA Andrew Brown Signed to active roster 9/7 QB Trace McSorley Signed to practice squad 9/10 LB Devon Kennard Elevated from practice squad to	8/31	СВ	Jace Whittaker	Signed to practice squad
8/31 TE Bernhard Seikovits International Player Practice Squad Exemption 8/31 TE Chirs Pierce Ir. Placed on Injured Reserve 8/31 OL Josh Miles Placed on Injured Reserve 8/31 TC Chirs Pierce Ir. Placed on on-football injury 9/1 TE Stephen Anderson Re-signed to roster 9/1 CB Antonio Hamilton Placed on Injured Reserve 9/1 CB Antonio Hamilton Placed on Injured Reserve 9/1 S Charles Washington Placed on Injured Reserve 9/1 LB Devon Kennard Signed to practice squad 9/1 S Steven Parker Signed to practice squad 9/1 QB Trace McSorley Signed to practice squad 9/1 S Stelan Thompson Signed to practice squad <td>8/31</td> <td>DL</td> <td>Antwaun Woods</td> <td>Signed to practice squad</td>	8/31	DL	Antwaun Woods	Signed to practice squad
8/31 CB Javelin Guidry Claimed off waivers (NYJ) 8/31 CL Josh Miles Placed on Injured Reserve 8/31 OL Josh Miles Placed on Injured Reserve 8/31 CL Josh Miles Placed on Injured Reserve 9/1 TE Stephen Anderson Re-signed to roster 9/1 LS Aaron Brewer Re-signed to roster 9/1 LS Aaron Brewer Placed on non-football injury 9/1 S Charles Washington Placed on Injured Reserve 9/1 LB Devon Kennard Signed to practice squad 9/1 S Steven Parker Signed to practice squad 9/1 OL Badara Traore Signed to practice squad 9/1 OL Badara Traore Signed to practice squad 9/1 OL Badara Traore Signed to practice squad 9/1 QL Bater Traore Signed to practice squad 9/1 QL Bater Trace McSorley Signed to practice squad 9/1 QL Bater Trace McSorley Signed to practice squad 9/				
8/31TEChris Pierce Jr.Placed on Injured Reserve8/31OLJosh MilesPlaced on Injured Reserve9/1TEStephen AndersonRe-signed to roster9/1CBChristian MatthewRe-signed to roster9/1LSAaron BrewerRe-signed to roster9/1LSAaron BrewerRe-signed to roster9/1LSAntonio HamiltonPlaced on Injured Reserve9/1WRAntoine WesleyPlaced on Injured Reserve9/1BDevon KennardSigned to practice squad9/1SJosh ThomasSigned to practice squad9/1SJosh ThomasSigned to practice squad9/1SJosh ThomasSigned to practice squad9/1SJosh ThomasSigned to a three-year contract extension9/2TEChris Pierce Jr.Waived/Injured9/2SJalen ThompsonSigned to arctive roster9/7QBColt McCovPlaced from practice squad9/7QBColt McCovPlaced from practice squad to active roster9/7VRJontre KirklinReleased9/7VRJontre KirklinReleased9/7VRJontre KirklinReleased9/7VRAndre BaccelliaSigned from practice squad to active roster9/10UCDevon KennardElevated from practice squad to active roster9/10VRAndre BaccelliaSigned to practice squad to active roster9/10				
8/31 OL Josh Miles Placed on Injured Reserve 9/1 TE Stephen Anderson Re-signed to roster 9/1 LS Aaron Brewer Re-signed to roster 9/1 LS Antonie Wesley Placed on Injured Reserve 9/1 LB Devon Kennard Signed to practice squad 9/1 LS Steven Parker Signed to practice squad 9/1 L Badara Traore Signed to practice squad 9/1 L Badara Traore Signed to practice squad 9/1 L Badara Traore Signed to practice squad 9/2 TE Chris Pierce Jr. Waived/Injured 9/2 DE Andrew Brown Signed to active roster 9/7 QB Colt McCov Placed on Injured Reserve 9/7 QB Corey Ballentine Signed to practice squad 9/7 QB Jace Whitkin Released 9/10 LB Devon Kennard Elevated from practice squad to active roster 9/10 LB				
9/1 TE Stephen Anderson Re-signed to roster 9/1 CB Christian Matthew Re-signed to roster 9/1 LS Aaron Brewer Re-signed to roster 9/1 S Antonio Hamilton Placed on non-football injury 9/1 S Charles Washington Placed on Injured Reserve 9/1 IB Devon Kennard Signed to practice squad 9/1 S Steven Parker Signed to practice squad 9/1 S Josh Thomas Signed to practice squad 9/1 S Josh Thomas Signed to a three-year contract extension 9/2 TE Chris Pierce Jr. Waived/Injured 9/2 DT Andrew Brown Signed to a trive roster 9/7 QB Colt McCoy Placed on injured Reserve 9/7 WB Joner Kirklin Released 9/7 VB Toter Kirklin Released 9/7 VB Joner Kirklin Released 9/10 LB Devon Kennard Elevated from practice squad to active roster 9/10 LB				
9/1CBChristian MatthewRe-signed to roster9/1LSAaron BrewerRe-signed to roster9/1CBAntonio HamiltonPlaced on non-football injury9/1SCharles WashingtonPlaced on Injured Reserve9/1WRAntoine WesleyPlaced on Injured Reserve9/1BDevon KennardSigned to practice squad9/1SSteven ParkerSigned to practice squad9/1SJosh ThomasSigned to practice squad9/1OLBadara TraoreSigned to practice squad9/1OLBadara TraoreSigned to practice squad9/2TEChris Pierce Jr.Waived/Injured9/2SJalen ThompsonSigned to a three-year contract extension9/2DTAndrew BrownSigned to a three-year contract extension9/2DTAndrew BrownSigned to practice squad9/7QBCit McCoyPlaced on Injured Reserve9/7QBCorey BallentineSigned to practice squad to active roster9/17UBDevon KennardElevated from practice squad to active roster9/10LBJavelin GuidryReleased9/10VIMax GarciaSigned to practice squad9/10LDAndre BaccelliaSigned to practice squad to active roster9/10VIMax GarciaSigned from NYG's practice squad to active roster9/10VIMax GarciaSigned to practice squad9/11UL				
9/1LSAaron BrewerRe-signed to roster9/1CBAntonio HamiltonPlaced on non-football injury9/1SCharles WashingtonPlaced on Injured Reserve9/1LBDevon KennardSigned to practice squad9/1SSteven ParkerSigned to practice squad9/1SSteven ParkerSigned to practice squad9/1SSteven ParkerSigned to practice squad9/1SSteven ParkerSigned to practice squad9/2TEChris Pierce Jr.Waived/injured9/2TEChris Pierce Jr.Waived/injured9/2SJalen ThompsonSigned to a three-year contract extension9/2PZAndrew BrownSigned to a three-year contract extension9/2PZAndrew BrownSigned to practice squad9/7QBCott McCoyPlaced on Injured Reserve9/7QBDorte KirklinReleased9/7CBDevon KennardElevated from practice squad to active roster9/10CBJavelin GuidryReleased9/10CBJavelin GuidryReleased9/10OLCody FordPlaced on PS-Injured Reserve9/10OLMax GarciaSigned to practice squad9/14WRVictor Bolden Jr.Placed on PS-Injured Reserve9/14WRJaventa PaytonSigned to practice squad9/14WRJaventa PaytonSigned to practice squad9/14WR<			-	-
9/1CBAntonio HamiltonPlaced on non-football injury9/1KCharles WashingtonPlaced on Injured Reserve9/1WRAntoine WesleyPlaced on Injured Reserve9/1LBDevon KennardSigned to practice squad9/1SSteven ParkerSigned to practice squad9/1SJosh ThomasSigned to practice squad9/1OLBadara TraoreSigned to practice squad9/2TEChris Pierce Jr.Waived/Injured9/2SJalen ThompsonSigned to a three-year contract extension9/2DTAndrew BrownSigned to a three-year contract extension9/7QBColt McCoyPlaced on Injured Reserve9/7QBTrace McSorleySigned to active roster9/7CBDevon KennardElevated from practice squad to active roster9/10LBDevon KennardElevated from practice squad to active roster9/10CBJace WhittakerElevated from Practice squad to active roster9/10OLCody FordPlaced on PS-Injured Reserve9/10OLRastaa'Signed to practice squad to active roster9/14ULR				
9/1WRAntoine WesleyPlaced on Injured Reserve9/1LBDevon KennardSigned to practice squad9/1SSteven ParkerSigned to practice squad9/1SJosh ThomasSigned to practice squad9/1OLBadara TraoreSigned to practice squad9/2TEChris Pierce Jr.Waived/Injured9/2TEChris Pierce Jr.Waived/Injured9/2DTAndrew BrownSigned to artice squad9/2DTAndrew BrownSigned to practice squad9/7QBColt McCovPlaced on Injured Reserve9/7QBTrace McSorleySigned to active roster9/7VRJontre KirklinReleased9/7UBDevon KennardElevated from practice squad to active roster9/10LBDevon KennardElevated from practice squad to active roster9/10ULBace WhittakerElevated from practice squad to active roster9/10OLCody FordPlaced on Injured Reserve9/10OLCody FordPlaced on PS-Injured Reserve9/14OLRashaad CowardPlaced on PS-Injured Reserve9/14VIJohtor Bolden Jr.Signed to practice squad9/14VIJohtor Bolden Jr.Signed to practice squad9/14VIRolden Jr.Signed to practice squad9/14VIRolden Jr.Signed to practice squad9/14VIBovont RenardElevated from practice squad t		СВ	Antonio Hamilton	
9/1LBDevon KennardSigned to practice squad9/1SSteven ParkerSigned to practice squad9/1SJosh ThomasSigned to practice squad9/1OLBadara TraoreSigned to practice squad9/2TEChris Pierce Jr.Waived/Injured9/2SJalen ThompsonSigned to a three-year contract extension9/2DTAndrew BrownSigned to a three-year contract extension9/7QBColt McCoyPlaced on Injured Reserve9/7QBTrace McSorleySigned to active roster9/7VRJontre KirklinReleased9/7VRJontre KirklinReleased9/7VBJoec WhittakerElevated from practice squad to active roster9/10LBJoec WhittakerElevated from practice squad to active roster9/10VIAndre BaccelliaSigned form NrCi's practice squad to active roster9/10OLCody FordPlaced on Injured Reserve9/10OLRashaad CowardPlaced on PS-Injured Reserve9/14OLRashaad CowardPlaced on PS-Injured Reserve9/14VIRaited to practice squad9/14VIJavonta PaytonSigned to practice squad to active roster9/14VIBevon KennardElevated from practice squad to active roster9/14VIRashaad CowardPlaced on PS-Injured Reserve9/14VIRashaad CowardPlaced on PS-Injured Reserve9/14<	9/1	S	Charles Washington	Placed on Injured Reserve
9/1SSteven ParkerSigned to practice squad9/1OLBadara TraoreSigned to practice squad9/1OLBadara TraoreSigned to practice squad9/2TEChris Pierce Jr.Waived/Injured9/2SJalen ThompsonSigned to a three-year contract extension9/2DTAndrew BrownSigned to a three-year contract extension9/2DTAndrew BrownSigned to a three-year contract extension9/7QBColt McCoyPlaced on Injured Reserve9/7QBTrace McSorleySigned to arctive roster9/7VRJontre KirklinReleased9/7CBCorey BallentineSigned to practice squad9/10LBDevon KennardElevated from practice squad to active roster9/10CBJavelin GuidryReleased9/10VRAndre BaccelliaSigned from practice squad to active roster9/10VLCody FordPlaced on Injured Reserve9/10OLMax GarciaSigned to practice squad to active roster9/14VRVictor Bolden Jr.Placed on PS-Injured Reserve9/14VRJaVonta PaytonSigned to practice squad9/14VRJaVonta PaytonSigned to practice squad9/14VRJaVonta PaytonSigned to practice squad9/14VRJaVonta PaytonSigned to practice squad to active roster9/14VRJaVonta PaytonSigned to practice squad to active roster	9/1			
9/1 S Josh Thomas Signed to practice squad 9/1 OL Badara Traore Signed to practice squad 9/2 TE Chris Pierce Jr. Waived/Injured 9/2 S Jalen Thompson Signed to a three-year contract extension 9/2 DT Andrew Brown Signed to a three-year contract extension 9/7 QB Colt McCoy Placed on Injured Reserve 9/7 QB Trace McSorley Signed to active roster 9/7 QB Torace McSorley Signed to practice squad 9/7 CB Corey Ballentine Signed to practice squad 9/7 CB Dorrey Ballentine Signed from practice squad to active roster 9/10 CB Javelin Guidry Released 9/10 CL Max Garcia Signed from NYG's practice squad to active roster 9/10 UL Rashaad Coward Placed on NS-Injured Reserve 9/10 UL Rashaad Coward Placed on PS-Injured Reserve 9/14 VL Rashaad Coward Placed on PS-Injured Reserve 9/14 VL Koda Martin <td< td=""><td></td><td>WR</td><td>Antoine Wesley</td><td></td></td<>		WR	Antoine Wesley	
9/1OLBadara TraoreSigned to practice squad9/2TEChris Pierce Jr.Waived/Injured9/2SJalen ThompsonSigned to a three-year contract extension9/2DTAndrew BrownSigned to a three-year contract extension9/7QBColt McCovPlaced on Injured Reserve9/7QBTrace McSorleySigned to active roster9/7VRJontre KirklinReleased9/7CBCorey BallentineSigned to practice squad to active roster9/7VRJontre KirklinReleased9/10LBDevon KennardElevated from practice squad to active roster9/10CBJavelin GuidryReleased9/10VRAndre BaccelliaSigned from Nrclice squad to active roster9/10UMax GarciaSigned from NYC's practice squad to active roster9/10UMax GarciaSigned from NYC's practice squad to active roster9/14VRVictor Bolden Jr.Placed on PS-Injured Reserve9/14VRVictor Bolden Jr.Signed to practice squad9/14VRJaVonta PaytonSigned to practice squad9/14VRJaVonta PaytonSigned to practice squad9/14VRJaVonta PaytonSigned to practice squad9/14VRJaVonta PaytonSigned to practice squad to active roster9/14VRJavont WimsSigned to practice squad to active roster9/14VRJavonta PaytonSigned to prac		LB	Devon Kennard	Placed on Injured Reserve Signed to practice squad
9/2 TE Chris Pierce Jr. Waived/Injured 9/2 S Jalen Thompson Signed to a three-year contract extension 9/2 S Jalen Thompson Signed to a three-year contract extension 9/2 D Andrew Brown Signed to a three-year contract extension 9/7 QB Tace McSorley Signed to active roster 9/7 QB Tace McSorley Signed to active roster 9/7 VR Jontre Kirklin Released 9/7 CB Corey Ballentine Signed to practice squad 9/10 LB Devon Kennard Elevated from practice squad to active roster 9/10 CB Javelin Guidry Released 9/10 CL Andre Baccellia Signed from practice squad to active roster 9/10 OL Cody Ford Placed on Injured Reserve 9/10 OL Mak Garcia Signed to practice squad 9/14 WR Victor Bolden Jr. Placed on PS-Injured Reserve 9/14 WR Jeff Cotton Jr. Signed to practice squad 9/14 WR Javonta Payton Signed to practice sq	9/1	LB S	Devon Kennard Steven Parker	Placed on Injured Reserve Signed to practice squad Signed to practice squad
9/2SJalen ThompsonSigned to a three-year contract extension9/2DTAndrew BrownSigned to practice squad9/7QBColt McCoyPlaced on Injured Reserve9/7QBTrace McSorleySigned to active roster9/7QBTrace McSorleySigned to practice squad9/7WRJontre KirklinReleased9/10LBDevon KennardElevated from practice squad to active roster9/10CBJace WhittakerElevated from practice squad to active roster9/10CBJavelin GuidryReleased9/10URAndre BaccelliaSigned from practice squad to active roster9/10ULCody FordPlaced on Injured Reserve9/10OLKasGarciaSigned from NYG's practice squad to active roster9/14WRVictor Bolden Jr.Placed on PS-Injured Reserve9/14VRVictor Bolden Jr.Signed to practice squad9/14WRJeff Cotton Jr.Signed to practice squad9/14WRJeff Cotton Jr.Signed to practice squad9/14VRJavonta PaytonSigned to practice squad9/14VRJavonta PaytonReleased9/15WRJavonta PaytonReleased9/17LBDevon KennardElevated from practice squad to active roster9/17LBJavont WimsSigned to practice squad to active roster9/17BJavont RenardElevated from practice squad to active roster <td>9/1 9/1</td> <td>LB S S</td> <td>Devon Kennard Steven Parker Josh Thomas</td> <td>Placed on Injured Reserve Signed to practice squad Signed to practice squad Signed to practice squad</td>	9/1 9/1	LB S S	Devon Kennard Steven Parker Josh Thomas	Placed on Injured Reserve Signed to practice squad Signed to practice squad Signed to practice squad
9/2DTAndrew BrownSigned to practice squad9/7QBColt McCoyPlaced on Injured Reserve9/7QBTrace McSorleySigned to active roster9/7QBTorte KirklinReleased9/7CBCorey BallentineSigned to practice squad9/10LBDevon KennardElevated from practice squad to active roster9/10CBJavelin GuidryReleased9/10CDAndre BaccelliaSigned from practice squad to active roster9/10ULCody FordPlaced on Injured Reserve9/10OLCody FordPlaced on PS-Injured Reserve9/10OLRashad CowardPlaced on PS-Injured Reserve9/14WRVictor Bolden Jr.Placed on PS-Injured Reserve9/14VRJaVonta PaytonSigned to practice squad9/14VRJaVonta PaytonSigned to practice squad9/14VRJaVonta PaytonReleased9/15WRJaVonta PaytonReleased9/17LBDevon KennardElevated from practice squad to active roster9/17LBJavontiaSigned to practice squad to active roster9/17LBJavonta PaytonReleased9/17LBJavonta ReinardElevated from practice squad to active roster9/17LBJavonta ReinardElevated from practice squad to active roster9/17LBJavonta MirakSigned to active roster9/17LBJavonta Reinard	9/1 9/1 9/1	LB S S OL	Devon Kennard Steven Parker Josh Thomas Badara Traore	Placed on Injured Reserve Signed to practice squad Signed to practice squad Signed to practice squad Signed to practice squad
9/7QBColt McCoyPlaced on Injured Reserve9/7QBTrace McSorleySigned to active roster9/7QBJontre KirklinReleased9/7CBCorey BallentineSigned to practice squad9/10LBDevon KennardElevated from practice squad to active roster9/10CBJace WhittakerElevated from practice squad to active roster9/10CBJace WhittakerElevated from practice squad to active roster9/10CBJace WhittakerElevated from practice squad to active roster9/10OLCody FordPlaced on Injured Reserve9/10ULMax GarciaSigned from NYG's practice squad to active roster9/14WRVictor Bolden Jr.Placed on PS-Injured Reserve9/14VLRashaad CowardPlaced on PS-Injured Reserve9/14WRJaYonta PaytonSigned to practice squad9/14VLKoda MartinSigned to practice squad9/15WRJaVonta PaytonReleased9/17LBDevon KennardElevated from practice squad to active roster9/17LBJace WhittakerElevated from practice squad to active roster9/17LBJace WhittakerElevated from practice squad to active roster9/18WRJaVonta PaytonReleased9/17LBDevon KennardElevated from practice squad to active roster9/17LBDevon KennardSigned to active roster9/20VRAnd	9/1 9/1 9/1 9/2	LB S S OL TE	Devon Kennard Steven Parker Josh Thomas Badara Traore Chris Pierce Jr.	Placed on Injured Reserve Signed to practice squad Signed to practice squad Signed to practice squad Signed to practice squad Waived/Injured
9/7QBTrace McSorleySigned to active roster9/7WRJontre KirklinReleased9/7CBCorey BallentineSigned to practice squad9/10LBDevon KennardElevated from practice squad to active roster9/10CBJace WhittakerElevated from practice squad to active roster9/10CBJace WhittakerElevated from practice squad to active roster9/10CBJavelin GuidryReleased9/10OLCody FordPlaced on Injured Reserve9/10OLMax GarciaSigned from NYG's practice squad to active roster9/10OLMax GarciaSigned from NYG's practice squad to active roster9/14VLRashaad CowardPlaced on PS-Injured Reserve9/14OLRashaad CowardPlaced on practice squad9/14VRJeff Cotton Jr.Signed to practice squad9/14WRJaVonta PaytonSigned to practice squad9/14WRJaVonta PaytonReleased9/15WRJavon WimsSigned to practice squad to active roster9/17LBDevon KennardElevated from practice squad to active roster9/17CBJace WhittakerElevated from practice squad to active roster9/17BJace WhittakerElevated from practice squad to active roster9/17LBDevon KennardElevated from practice squad to active roster9/17LBDevon KennardSigned to active roster9/17L	9/1 9/1 9/1 9/2 9/2	LB S OL TE S	Devon Kennard Steven Parker Josh Thomas Badara Traore Chris Pierce Jr. Jalen Thompson	Placed on Injured Reserve Signed to practice squad Signed to practice squad Signed to practice squad Signed to practice squad Waived/Injured Signed to a three-year contract extension
9/7CBCorey BallentineSigned to practice squad9/10LBDevon KennardElevated from practice squad to active roster9/10CBJace WhittakerElevated from practice squad to active roster9/10CBJavelin GuidryReleased9/10CDCody FordPlaced on Injured Reserve9/10OLCody FordPlaced on PS-Injured Reserve9/10OLMax GarciaSigned from practice squad to active roster9/14VRVictor Bolden Jr.Placed on PS-Injured Reserve9/14OLRashaad CowardPlaced on PS-Injured Reserve9/14VRJaVonta PaytonSigned to practice squad9/14VRJaVonta PaytonSigned to practice squad9/14VRJaVonta PaytonSigned to practice squad9/14VRJaVonta PaytonSigned to practice squad9/14VRJaVonta PaytonReleased9/15VRJavonta PaytonReleased9/16URJavonta PaytonReleased9/17LBDevon KennardElevated from practice squad to active roster9/17LBDevon KennardSigned to active roster9/20VRAndre BaccelliaReleased9/20VRAndre BaccelliaReleased9/20VRAndre BaccelliaReleased9/20VLKoda MartinReleased9/20VLKoda MartinReleased9/20VLKoda MartinRelea	9/1 9/1 9/1 9/2 9/2 9/2 9/2	LB S OL TE S DT	Devon Kennard Steven Parker Josh Thomas Badara Traore Chris Pierce Jr. Jalen Thompson Andrew Brown	Placed on Injured Reserve Signed to practice squad Signed to practice squad Signed to practice squad Signed to practice squad Waived/Injured Signed to a three-year contract extension Signed to practice squad
9/10LBDevon KennardElevated from practice squad to active roster9/10CBJace WhittakerElevated from practice squad to active roster9/10CBJavelin GuidryReleased9/10UKAndre BaccelliaSigned from practice squad to active roster9/10UCody FordPlaced on Injured Reserve9/10OLCody FordPlaced on Injured Reserve9/10OLMax GarciaSigned from NYG's practice squad to active roster9/10OLRashaad CowardPlaced on PS-Injured Reserve9/11OLRashaad CowardPlaced on PS-Injured Reserve9/14WRJeff Cotton Jr.Signed to practice squad9/14WRJaVonta PaytonSigned to practice squad9/14VKJaVonta PaytonSigned to practice squad9/15WRJaVonta PaytonReleased9/16UKKoda MartinSigned to practice squad to active roster9/17UBJace WhittakerElevated from practice squad to active roster9/17LBDevon KennardElevated from practice squad to active roster9/17LBDevon KennardSigned to active roster9/12ULLachavious Simmons Signed to practice squad9/12UBDevon KennardSigned to active roster9/12UBDevon KennardSigned to active roster9/20ULKoda MartinReleased9/20OLKoda MartinReleased9/20UB	9/1 9/1 9/2 9/2 9/2 9/2 9/7	LB S OL TE S DT QB	Devon Kennard Steven Parker Josh Thomas Badara Traore Chris Pierce Jr. Jalen Thompson Andrew Brown Colt McCoy	Placed on Injured Reserve Signed to practice squad Signed to practice squad Signed to practice squad Signed to practice squad Waived/Injured Signed to a three-year contract extension Signed to practice squad Placed on Injured Reserve
9/10CBJace WhittakerElevated from practice squad to active roster9/10CBJavelin GuidryReleased9/10CDAndre BaccelliaSigned from practice squad to active roster9/10LCody FordPlaced on Injured Reserve9/10LMax GarciaSigned from NYG's practice squad to active roster9/14WRVictor Bolden Jr.Placed on PS-Injured Reserve9/14ULRashaad CowardPlaced on PS-Injured Reserve9/14VRJeff Cotton Jr.Signed to practice squad9/14VRJaVonta PaytonSigned to practice squad9/14VRJaVonta PaytonReleased9/15WRJavont WimsSigned to practice squad9/16URKoad MartinSigned to practice squad9/17UBJace WhittakerElevated from practice squad to active roster9/17LBDevon KennardElevated from practice squad to active roster9/20VRAndre BaccelliaReleased9/20ULLachavious Simmons Signed to active roster9/20VLKoda MartinReleased9/20VLKoda MartinReleased9/20VLKoda MartinReleased9/20VLKoda MartinReleased9/20VLKoda MartinReleased9/20VLKoda MartinReleased9/20VLKoda MartinReleased9/20VLKoda MartinReleased <tr< td=""><td>9/1 9/1 9/2 9/2 9/2 9/2 9/7 9/7 9/7</td><td>LB S OL TE S DT QB QB WR</td><td>Devon Kennard Steven Parker Josh Thomas Badara Traore Chris Pierce Jr. Jalen Thompson Andrew Brown Colt McCoy Trace McSorley Jontre Kirklin</td><td>Placed on Injured Reserve Signed to practice squad Signed to practice squad Signed to practice squad Signed to practice squad Waived/Injured Signed to a three-year contract extension Signed to a three-year contract extension Signed to a three-year contract extension Signed to active roster Released</td></tr<>	9/1 9/1 9/2 9/2 9/2 9/2 9/7 9/7 9/7	LB S OL TE S DT QB QB WR	Devon Kennard Steven Parker Josh Thomas Badara Traore Chris Pierce Jr. Jalen Thompson Andrew Brown Colt McCoy Trace McSorley Jontre Kirklin	Placed on Injured Reserve Signed to practice squad Signed to practice squad Signed to practice squad Signed to practice squad Waived/Injured Signed to a three-year contract extension Signed to a three-year contract extension Signed to a three-year contract extension Signed to active roster Released
9/10 CB Javelin Guidry Released 9/10 VR Andre Baccellia Signed from practice squad to active roster 9/10 OL Cody Ford Placed on Injured Reserve 9/10 OL Max Garcia Signed from NYG's practice squad to active roster 9/10 OL Max Garcia Signed from NYG's practice squad to active roster 9/14 W Victor Bolden Jr. Placed on PS-Injured Reserve 9/14 U Rashaad Coward Placed on PS-Injured Reserve 9/14 W Jeff Cotton Jr. Signed to practice squad 9/14 W Javonta Payton Signed to practice squad 9/14 W Javonta Payton Released 9/15 WR Javona Kennard Elevated from practice squad to active roster 9/17 EB Devon Kennard Elevated from practice squad to active roster 9/17 CB Jace Whittaker Elevated from practice squad to active roster 9/20 VR Andre Baccellia Released 9/20 U Lachavious S	9/1 9/1 9/2 9/2 9/2 9/2 9/7 9/7 9/7 9/7	LB S OL TE S DT QB QB WR CB	Devon Kennard Steven Parker Josh Thomas Badara Traore Chris Pierce Jr. Jalen Thompson Andrew Brown Colt McCoy Trace McSorley Jontre Kirklin Corey Ballentine	Placed on Injured Reserve Signed to practice squad Signed to practice squad Signed to practice squad Signed to practice squad Waived/Injured Signed to a three-year contract extension Signed to a three-year contract extension Signed to practice squad Placed on Injured Reserve Signed to active roster Released Signed to practice squad
9/10 WR Andre Baccellia Signed from practice squad to active roster 9/10 OL Cody Ford Placed on Injured Reserve 9/10 OL Max Garcia Signed from NYG's practice squad to active roster 9/14 WR Victor Bolden Jr. Placed on PS-Injured Reserve 9/14 VR Jeff Cotton Jr. Signed to practice squad 9/14 WR Jeff Cotton Jr. Signed to practice squad 9/14 WR JaVonta Payton Signed to practice squad 9/14 VL Koda Martin Signed to practice squad 9/15 WR Javont Wims Signed to practice squad 9/15 WR Javon Wims Signed to practice squad 9/17 LB Devon Kennard Elevated from practice squad to active roster 9/17 LB Devon Kennard Signed to active roster 9/20 UB Devon Kennard Signed to active roster 9/20 UL	9/1 9/1 9/2 9/2 9/2 9/7 9/7 9/7 9/7 9/7	LB S OL TE S DT QB QB WR CB LB	Devon Kennard Steven Parker Josh Thomas Badara Traore Chris Pierce Ir. Jalen Thompson Andrew Brown Colt McCoy Trace McSorley Jontre Kirklin Corey Ballentine Devon Kennard	Placed on Injured Reserve Signed to practice squad Signed to practice squad Signed to practice squad Waived/Injured Signed to a three-year contract extension Signed to a three-year contract extension Signed to practice squad Placed on Injured Reserve Signed to active roster Released Signed to practice squad Elevated from practice squad to active roster
9/10 OL Cody Ford Placed on Injured Reserve 9/10 OL Max Garcia Signed from NYG's practice squad to active roster 9/14 WR Victor Bolden Jr. Placed on PS-Injured Reserve 9/14 OL Rashaad Coward Placed on PS-Injured Reserve 9/14 OL Rashaad Coward Placed on PS-Injured Reserve 9/14 WR Jeff Cotton Jr. Signed to practice squad 9/14 WR JaVonta Payton Signed to practice squad 9/14 VR JaVonta Payton Released 9/14 VR JaVonta Payton Released 9/15 WR JaVonta Payton Released 9/15 WR Javon Wims Signed to practice squad 9/17 LB Devon Kennard Elevated from practice squad to active roster 9/17 LB Jace Whittaker Elevated from practice squad to active roster 9/20 L achavious Simmons Signed to practice squad 9/20 LB Devon Kennard Signed to active roster 9/20 LB Devon Kennard Signed to active roster 9/20 CL Koda Martin Released 9/20 CL Koda Martin Released <tr< td=""><td>9/1 9/1 9/2 9/2 9/2 9/7 9/7 9/7 9/7 9/7 9/10 9/10</td><td>LB S OL TE S DT QB QB WR CB LB CB</td><td>Devon Kennard Steven Parker Josh Thomas Badara Traore Chris Pierce Jr. Jalen Thompson Andrew Brown Colt McCoy Trace McSorley Jontre Kirklin Corey Ballentine Devon Kennard Jace Whittaker</td><td>Placed on Injured Reserve Signed to practice squad Signed to practice squad Signed to practice squad Signed to practice squad Waived/Injured Signed to a three-year contract extension Signed to a three-year contract extension Signed to practice squad Placed on Injured Reserve Signed to active roster Released Signed to practice squad Elevated from practice squad to active roster Elevated from practice squad to active roster</td></tr<>	9/1 9/1 9/2 9/2 9/2 9/7 9/7 9/7 9/7 9/7 9/10 9/10	LB S OL TE S DT QB QB WR CB LB CB	Devon Kennard Steven Parker Josh Thomas Badara Traore Chris Pierce Jr. Jalen Thompson Andrew Brown Colt McCoy Trace McSorley Jontre Kirklin Corey Ballentine Devon Kennard Jace Whittaker	Placed on Injured Reserve Signed to practice squad Signed to practice squad Signed to practice squad Signed to practice squad Waived/Injured Signed to a three-year contract extension Signed to a three-year contract extension Signed to practice squad Placed on Injured Reserve Signed to active roster Released Signed to practice squad Elevated from practice squad to active roster Elevated from practice squad to active roster
9/10 OL Max Garcia Signed from NYG's practice squad to active roster 9/14 WR Victor Bolden Jr. Placed on PS-Injured Reserve 9/14 OL Rashaad Coward Placed on PS-Injured Reserve 9/14 UR Jeff Cotton Jr. Signed to practice squad 9/14 WR Jeff Cotton Jr. Signed to practice squad 9/14 WR JaYonta Payton Signed to practice squad 9/15 WR JaYonta Payton Released 9/15 WR JaYonta Wims Signed to practice squad 9/17 UB Jace Whittaker Elevated from practice squad to active roster 9/17 CB Jace Whittaker Elevated from practice squad to active roster 9/17 DB Jace Whittaker Elevated from practice squad to active roster 9/17 DB Jace Whittaker Elevated from practice squad to active roster 9/17 DB Jace Whittaker Elevated from practice squad to active roster 9/17 DB Jace Whittaker Elevated from practice squad to active roster 9/17 DB Jace Whittaker Elevated from practice squad to active roster 9/10 UB Devon Kennard Signed to practice squad 9/20 OL Lachavious Simmons	9/1 9/1 9/2 9/2 9/2 9/7 9/7 9/7 9/7 9/10 9/10 9/10	LB S S OL TE S DT QB QB WR CB LB CB CB	Devon Kennard Steven Parker Josh Thomas Badara Traore Chris Pierce Jr. Jalen Thompson Andrew Brown Colt McCoy Trace McSorley Jontre Kirklin Corey Ballentine Devon Kennard Jace Whittaker Javelin Guidry	Placed on Injured Reserve Signed to practice squad Signed to practice squad Signed to practice squad Signed to practice squad Waived/Injured Signed to arthree-year contract extension Signed to a three-year contract extension Placed on Injured Reserve Signed to active roster Released Signed to practice squad Elevated from practice squad to active roster Elevated from practice squad to active roster Released
9/14 WR Victor Bolden Jr. Placed on PS-Injured Reserve 9/14 OL Rashaad Coward Placed on PS-Injured Reserve 9/14 WR Jeff Cotton Jr. Signed to practice squad 9/14 VL Koda Martin Signed to practice squad 9/15 WR JaVonta Payton Released 9/15 WR JaVonta Payton Released 9/17 UB Devon Kennard Elevated from practice squad to active roster 9/17 CB Jace Whittaker Elevated from practice squad to active roster 9/17 CB Jace Whittaker Elevated from practice squad to active roster 9/10 UL Koda Martin Signed to active roster 9/20 VR Andre Baccellia Released 9/20 UL Lachavious Simmons Signed to practice squad 9/20 OL Koda Martin Released 9/20 VR Jace valitation Released 9/20 VR Jace Val	9/1 9/1 9/2 9/2 9/2 9/7 9/7 9/7 9/7 9/7 9/10 9/10 9/10	LB S OL TE S DT QB QB WR CB LB CB CB WR	Devon Kennard Steven Parker Josh Thomas Badara Traore Chris Pierce Jr. Jalen Thompson Andrew Brown Colt McCoy Trace McSorley Jontre Kirklin Corey Ballentine Devon Kennard Jace Whittaker Javelin Guidry Andre Baccellia	Placed on Injured Reserve Signed to practice squad Signed to practice squad Signed to practice squad Signed to practice squad Waived/Injured Signed to a three-year contract extension Signed to a three-year contract extension Signed to a three-year contract extension Signed to active roster Released Signed to practice squad Elevated from practice squad to active roster Elevated from practice squad to active roster Released Signed fom practice squad to active roster
9/14 WR Jeff Cotton Jr. Signed to practice squad 9/14 WR JaVonta Payton Signed to practice squad 9/14 VR JaVonta Payton Signed to practice squad 9/14 VR JaVonta Payton Signed to practice squad 9/14 VR JaVonta Payton Released 9/15 WR Javon Wims Signed to practice squad 9/17 LB Devon Kennard Elevated from practice squad to active roster 9/17 CB Jace Whittaker Elevated from practice squad to active roster 9/17 CB Jace Whittaker Elevated from practice squad to active roster 9/17 CB Jace Whittaker Elevated from practice squad to active roster 9/17 CB Jace Whittaker Elevated from practice squad to active roster 9/17 CB Jace Whittaker Elevated from practice squad to active roster 9/17 CB Devon Kennard Signed to active roster 9/20 DL Koda Martin Released 9/20 OL Koda Martin Released 9/20 VR Jeff C	9/1 9/1 9/2 9/2 9/2 9/7 9/7 9/7 9/7 9/10 9/10 9/10 9/10	LB S S OL TE S DT QB QB WR CB CB CB CB CB WR OL	Devon Kennard Steven Parker Josh Thomas Badara Traore Chris Pierce Jr. Jalen Thompson Andrew Brown Colt McCoy Trace McSorley Jantre Kirklin Corey Ballentine Devon Kennard Jace Whittaker Javelin Guidry Andre Baccellia Cody Ford	Placed on Injured Reserve Signed to practice squad Signed to practice squad Signed to practice squad Waived/Injured Signed to a three-year contract extension Signed to practice squad Placed on Injured Reserve Signed to practice squad Released Signed to practice squad to active roster Elevated from practice squad to active roster Released Signed from practice squad to active roster Placed on Injured Reserve
9/14 WR JaVonta Payton Signed to practice squad 9/14 OL Koda Martin Signed to practice squad 9/14 OL Koda Martin Signed to practice squad 9/15 WR JaVonta Payton Released 9/15 WR Javon Wims Signed to practice squad 9/17 LB Devon Kennard Elevated from practice squad to active roster 9/17 LB Jace Whittaker Elevated from practice squad to active roster 9/10 UR Andre Baccellia Released 9/20 L Lachavious Simmons Signed to practice squad 9/20 OL Koda Martin Released 9/20 OL Koda Martin Released 9/20 OL Koda Martin Released 9/20 VR Jeff Cotton Jr. Released 9/20 VR Jeff Cotton Jr. Released 9/20 S Steven Parker Released	9/1 9/1 9/2 9/2 9/2 9/7 9/7 9/7 9/7 9/10 9/10 9/10 9/10 9/10	LB S S OL TE S DT QB QB WR CB CB CB CB CB WR OL OL	Devon Kennard Steven Parker Josh Thomas Badara Traore Chris Pierce Ir. Jalen Thompson Andrew Brown Colt McCoy Trace McSorley Jontre Kirklin Corey Ballentine Devon Kennard Jace Whittaker Javelin Guidry Andre Baccellia Cody Ford Max Garcia	Placed on Injured Reserve Signed to practice squad Signed to practice squad Signed to practice squad Signed to practice squad Waived/Injured Signed to a three-year contract extension Signed to active roster Released Signed to practice squad to active roster Released Signed from practice squad to active roster Placed on Injured Reserve Signed from NYG's practice squad to active roster
9/14 OL Koda Martin Signed to practice squad 9/15 WR JaVonta Payton Released 9/15 WR Javon Wims Signed to practice squad 9/17 LB Devon Kennard Elevated from practice squad to active roster 9/17 CB Jace Whittaker Elevated from practice squad to active roster 9/20 VR Andre Baccellia Released 9/20 L Lachavious Simmons Signed to practice squad 9/20 OL Koda Martin Released 9/20 OL Koda Martin Released 9/20 VR Jeff Cotton Jr. Released 9/20 VR Jeff Cotton Jr. Released 9/20 VS Steven Parker Released	9/1 9/1 9/2 9/2 9/2 9/7 9/7 9/7 9/7 9/10 9/10 9/10 9/10 9/10 9/10 9/14	LB S OL TE S DT QB QB WR CB LB CB CB CB CB WR OL OL WR	Devon Kennard Steven Parker Josh Thomas Badara Traore Chris Pierce Jr. Jalen Thompson Andrew Brown Colt McCoy Trace McSorley Jontre Kirklin Corey Ballentine Devon Kennard Jace Whittaker Javelin Guidry Andre Baccellia Cody Ford Max Garcia Victor Bolden Jr.	Placed on Injured Reserve Signed to practice squad Signed to practice squad Signed to practice squad Signed to practice squad Waived/Injured Signed to a three-year contract extension Signed to a three-year contract extension Signed to a three-year contract extension Signed to practice squad Placed on Injured Reserve Signed to practice squad to active roster Released Signed from practice squad to active roster Released Signed from practice squad to active roster Released Signed from practice squad to active roster Placed on Injured Reserve Signed from NYG's practice squad to active roster Placed on PS-Injured Reserve
9/15 WR JaVonta Payton Released 9/15 WR Javon Wims Signed to practice squad 9/17 LB Devon Kennard Elevated from practice squad to active roster 9/17 CB Jace Whittaker Elevated from practice squad to active roster 9/20 VR Andre Baccellia Released 9/20 L Bovon Kennard Signed to active roster 9/20 QL Lachavious Simmons Signed to practice squad 9/20 OL Koda Martin Released 9/20 VR Jaff Cotton Jr. Released 9/20 VR Jeff Cotton Jr. Released 9/20 S Steven Parker Released	9/1 9/1 9/2 9/2 9/2 9/7 9/7 9/7 9/7 9/10 9/10 9/10 9/10 9/10 9/10 9/10 9/10	LB S OL TE S DT QB QB WR CB LB CB CB CB CB CB WR OL WR OL WR	Devon Kennard Steven Parker Josh Thomas Badara Traore Chris Pierce Jr. Jalen Thompson Andrew Brown Colt McCoy Trace McSorley Jontre Kirklin Corey Ballentine Devon Kennard Jace Whittaker Javelin Guidry Andre Baccellia Cody Ford Max Garcia Victor Bolden Jr. Rashaad Coward Jeff Cotton Jr.	Placed on Injured Reserve Signed to practice squad Signed to practice squad Signed to practice squad Waived/Injured Signed to artice squad Waived/Injured Signed to athree-year contract extension Signed to artive roster Released Signed to active roster Released Signed to practice squad to active roster Elevated from practice squad to active roster Released Signed for practice squad to active roster Placed on Injured Reserve Signed from NYG's practice squad to active roster Placed on PS-Injured Reserve Placed on PS-Injured Reserve Signed to practice squad
9/15 WR Javon Wims Signed to practice squad 9/17 LB Devon Kennard Elevated from practice squad to active roster 9/17 CB Jace Whittaker Elevated from practice squad to active roster 9/17 CB Jace Whittaker Elevated from practice squad to active roster 9/17 CB Jace Whittaker Elevated from practice squad to active roster 9/20 WR Andre Baccellia Released 9/20 L Lachavious Simmons Signed to practice squad 9/20 L Koda Martin Released 9/20 K Corey Ballentine Released 9/20 W Jeff Cotton Jr. Released 9/20 S Steven Parker Released	9/1 9/1 9/2 9/2 9/2 9/7 9/7 9/7 9/7 9/7 9/10 9/10 9/10 9/10 9/10 9/10 9/14 9/14	LB S OL TE S DT QB QB WR CB CB CB CB CB CB CB WR OL OL WR OL WR WR WR	Devon Kennard Steven Parker Josh Thomas Badara Traore Chris Pierce Jr. Jalen Thompson Andrew Brown Colt McCoy Trace McSorley Jantre Kirklin Corey Ballentine Devon Kennard Jace Whittaker Devon Kennard Jace Whittaker Andre Baccellia Cody Ford Max Garcia Victor Bolden Jr. Rashaad Coward Jeff Cotton Jr. JaVonta Payton	Placed on Injured Reserve Signed to practice squad Signed to practice squad Signed to practice squad Waived/Injured Signed to a three-year contract extension Signed to practice squad Placed on Injured Reserve Signed to practice squad to active roster Elevated from practice squad to active roster Released Signed from practice squad to active roster Placed on Injured Reserve Signed from NYG's practice squad to active roster Placed on PS-Injured Reserve Placed on PS-Injured Reserve Signed to practice squad Signed to practice squad Signed to practice squad
9/17 LB Devon Kennard Elevated from practice squad to active roster 9/17 CB Jace Whittaker Elevated from practice squad to active roster 9/20 WR Andre Baccellia Released 9/20 LB Devon Kennard Signed to active roster 9/20 OL Lachavious Simmons Signed to practice squad 9/20 OL Koda Martin Released 9/20 VR Orev Ballentine Released 9/20 VR Jeff Cotton Jr. Released 9/20 S Steven Parker Released	9/1 9/1 9/2 9/2 9/2 9/7 9/7 9/7 9/7 9/7 9/10 9/10 9/10 9/10 9/10 9/10 9/14 9/14 9/14	LB S OL TE S DT QB QB WR CB CB CB CB CB CB WR OL OL WR OL WR OL	Devon Kennard Steven Parker Josh Thomas Badara Traore Chris Pierce Jr. Jalen Thompson Andrew Brown Colt McCoy Trace McSorley Jontre Kirklin Corey Ballentine Devon Kennard Jace Whittaker Javelin Guidry Andre Baccellia Cody Ford Max Garcia Victor Bolden Jr. Rashaad Coward Jeff Cotton Jr.	Placed on Injured Reserve Signed to practice squad Signed to practice squad Signed to practice squad Waived/Injured Signed to a three-year contract extension Signed to a three-year contract extension Released Signed to practice squad Elevated from practice squad to active roster Elevated from practice squad to active roster Released Signed from practice squad to active roster Placed on Injured Reserve Signed from NYG's practice squad to active roster Placed on PS-Injured Reserve Placed on PS-Injured Reserve Signed to practice squad Signed to practice squad Signed to practice squad Signed to practice squad
9/17 CB Jace Whittaker Elevated from practice squad to active roster 9/20 WR Andre Baccellia Released 9/20 LB Devon Kennard Signed to active roster 9/20 OL Lachavious Simmons Signed to practice squad 9/20 OL Koda Martin Released 9/20 CB Corey Ballentine Released 9/20 VR Jeff Cotton Jr. Released 9/20 S Steven Parker Released	9/1 9/1 9/2 9/2 9/2 9/7 9/7 9/7 9/7 9/10 9/10 9/10 9/10 9/10 9/10 9/14 9/14 9/14 9/14 9/14	LB S OL TE S DT QB QB WR CB CB CB CB CB CB CB WR OL WR OL WR WR OL WR	Devon Kennard Steven Parker Josh Thomas Badara Traore Chris Pierce Jr. Jalen Thompson Andrew Brown Colt McCoy Trace McSorley Trace McSorley Jontre Kirklin Corey Ballentine Devon Kennard Jace Whittaker Javelin Guidry Andre Baccellia Cody Ford Max Garcia Victor Bolden Jr. Rashaad Coward Jeff Cotton Jr. JaVonta Payton	Placed on Injured Reserve Signed to practice squad Signed to practice squad Signed to practice squad Waived/Injured Signed to active squad Placed on Injured Reserve Signed to active roster Released Signed to practice squad to active roster Elevated from practice squad to active roster Released Signed from practice squad to active roster Placed on Injured Reserve Signed from NYG's practice squad to active roster Placed on PS-Injured Reserve Signed to practice squad Signed to practice squad Signed to practice squad Signed to practice squad Released
9/20 WR Andre Baccellia Released 9/20 LB Devon Kennard Signed to active roster 9/20 OL Lachavious Simmons Signed to practice squad 9/20 OL Koda Martin Released 9/20 OL Koda Martin Released 9/20 VB Corey Ballentine Released 9/20 VR Jeff Cotton Jr. Released 9/20 S Steven Parker Released	9/1 9/1 9/2 9/2 9/2 9/7 9/7 9/7 9/7 9/7 9/10 9/10 9/10 9/10 9/10 9/10 9/14 9/14 9/14 9/14 9/14 9/15 9/15	LB S OL TE S DT QB WR CB CB CB CB CB WR OL WR OL WR OL WR OL WR WR WR WR	Devon Kennard Steven Parker Josh Thomas Badara Traore Chris Pierce Jr. Jalen Thompson Andrew Brown Colt McCoy Trace McSorley Jontre Kirklin Corey Ballentine Devon Kennard Jace Whittaker Javelin Guidry Andre Baccellia Cody Ford Max Garcia Victor Bolden Jr. Rashaad Coward Jeff Cotton Jr. JaVonta Payton JaVonta Payton Javon Wims	Placed on Injured Reserve Signed to practice squad Signed to practice squad Signed to practice squad Waived/Injured Signed to arthree-year contract extension Signed to arthree-year contract extension Placed on Injured Reserve Signed to active roster Released Signed to practice squad to active roster Elevated from practice squad to active roster Released Signed from practice squad to active roster Released Signed from practice squad to active roster Placed on Injured Reserve Signed from practice squad to active roster Placed on PS-Injured Reserve Placed on PS-Injured Reserve Signed to practice squad Signed to practice squad
9/20 LB Devon Kennard Signed to active roster 9/20 OL Lachavious Simmons Signed to practice squad 9/20 OL Koda Martin Released 9/20 VR Jeff Cotton Jr. Released 9/20 VS Steven Parker Released	9/1 9/1 9/2 9/2 9/2 9/7 9/7 9/7 9/7 9/7 9/10 9/10 9/10 9/10 9/10 9/10 9/14 9/14 9/14 9/14 9/15 9/15 9/17	LB S OL TE S DT QB QB WR CB LB CB CB CB CB CB CB CB CB CB CB CB CB CB	Devon Kennard Steven Parker Josh Thomas Badara Traore Chris Pierce Jr. Jalen Thompson Andrew Brown Colt McCoy Trace McSorley Jontre Kirklin Corey Ballentine Devon Kennard Jace Whittaker Javelin Guidry Andre Baccellia Cody Ford Max Garcia Victor Bolden Jr. Rashaad Coward Jeff Cotton Jr. JaVonta Payton Koda Martin JaVonta Payton Javon Kennard	Placed on Injured Reserve Signed to practice squad Signed to practice squad Signed to practice squad Waived/Injured Signed to artice squad Waived/Injured Signed to artice squad Placed on Injured Reserve Signed to active roster Released Signed to practice squad to active roster Elevated from practice squad to active roster Released Signed from practice squad to active roster Placed on Injured Reserve Signed from NYG's practice squad to active roster Placed on PS-Injured Reserve Signed to practice squad Signed to practice squad Elevated from NYG's practice squad Signed to practice squad Signed to practice squad Elevated from practice squad Signed to practice squad Elevated from practice squad to active roster
9/20 OL Lachavious Simmons Signed to practice squad 9/20 OL Koda Martin Released 9/20 CB Corey Ballentine Released 9/20 WR Jeff Cotton Jr. Released 9/20 S Steven Parker Released	9/1 9/1 9/2 9/2 9/2 9/7 9/7 9/7 9/7 9/7 9/10 9/10 9/10 9/10 9/10 9/10 9/10 9/14 9/14 9/14 9/14 9/15 9/15 9/17 9/17	LB S S OL TE S DT QB QB WR CB CB WR OL WR OL WR OL WR UR CL WR OL WR CL CL CL CL CL CL CL CL CL CL	Devon Kennard Steven Parker Josh Thomas Badara Traore Chris Pierce Jr. Jalen Thompson Andrew Brown Colt McCoy Trace McSorley Jantre Kirklin Corey Ballentine Devon Kennard Jace Whittaker Javelin Guidry Andre Baccellia Cody Ford Max Garcia Victor Bolden Jr. Rashaad Coward Jaff Cotton Jr. JaVonta Payton Koda Martin Javon Wims Devon Kennard Jace Whittaker	Placed on Injured Reserve Signed to practice squad Signed to practice squad Signed to practice squad Waived/Injured Signed to a three-year contract extension Signed to practice squad Placed on Injured Reserve Signed to practice squad to active roster Released Signed from practice squad to active roster Released Signed from practice squad to active roster Placed on Injured Reserve Signed from NYG's practice squad to active roster Placed on PS-Injured Reserve Placed on PS-Injured Reserve Signed to practice squad Signed to practice squad Elevated from practice squad to active roster Elevated from practice squad to active roster
9/20 OL Koda Martin Released 9/20 CB Corey Ballentine Released 9/20 WR Jeff Cotton Jr. Released 9/20 S Steven Parker Released	9/1 9/1 9/2 9/2 9/2 9/7 9/7 9/7 9/7 9/10 9/10 9/10 9/10 9/10 9/10 9/14 9/14 9/14 9/14 9/14 9/14 9/14 9/14	LB S OL TE S DT QB WR CB CB CB OL OL WR UB CB WR	Devon Kennard Steven Parker Josh Thomas Badara Traore Chris Pierce Jr. Jalen Thompson Andrew Brown Colt McCoy Trace McSorley Jontre Kirklin Corey Ballentine Devon Kennard Jace Whittaker Javelin Guidry Andre Baccellia Cody Ford Max Garcia Victor Bolden Jr. Rashaad Coward Jeff Cotton Jr. JaVonta Payton Koda Martin JaVonta Payton Devon Kennard Jace Whittaker Andre Baccellia	Placed on Injured Reserve Signed to practice squad Signed to practice squad Signed to practice squad Waived/Injured Signed to a three-year contract extension Signed to a three-year contract extension Released Signed to practice squad Elevated from practice squad to active roster Released Signed from practice squad to active roster Placed on Injured Reserve Signed from NYG's practice squad to active roster Placed on Injured Reserve Signed from NYG's practice squad to active roster Placed on PS-Injured Reserve Placed on PS-Injured Reserve Signed to practice squad Signed to practice squad Signed to practice squad Signed to practice squad Signed to practice squad Elevated from practice squad to active roster Elevated from practice squad to active roster Released
9/20 WR Jeff Cotton Jr. Released 9/20 S Steven Parker Released	9/1 9/1 9/2 9/2 9/2 9/7 9/7 9/70 9/10 9/10 9/10 9/10 9/10 9/10 9/10 9/1	LB S OL TE S DT QB WR CB CB CB CB CB WR OL WR OL WR OL WR OL WR OL WR CB WR LB CB WR LB CB WR LB CB WR LB	Devon Kennard Steven Parker Josh Thomas Badara Traore Chris Pierce Ir. Jalen Thompson Andrew Brown Colt McCoy Trace McSorley Trace McSorley Jontre Kirklin Corey Ballentine Devon Kennard Jace Whittaker Javelin Guidry Andre Baccellia Cody Ford Max Garcia Victor Bolden Jr. Rashaad Coward Jeff Cotton Jr. JaVonta Payton JaVonta Payton JaVonta Payton Javon Kennard Jace Whittaker Andre Baccellia Devon Kennard	Placed on Injured Reserve Signed to practice squad Signed to practice squad Signed to practice squad Waived/Injured Signed to active squad Placed on Injured Reserve Signed to active roster Released Signed to practice squad to active roster Elevated from practice squad to active roster Released Signed from practice squad to active roster Placed on Injured Reserve Signed to practice squad to active roster Released Signed from practice squad to active roster Placed on Injured Reserve Signed from NYG's practice squad to active roster Placed on Injured Reserve Signed from practice squad to active roster Placed on PS-Injured Reserve Signed to practice squad Signed to practice squad Signed to practice squad Signed to practice squad Signed to practice squad Elevated from practice squad Signed to practice squad Elevated from practice squad to active roster Elevated from practice squad to active roster Released Signed to practice squad Signed to practice squad Elevated from practice squad to active roster Released Signed to active roster Released Signed to active roster Released Signed to active roster
9/20 S Steven Parker Released	9/1 9/1 9/2 9/2 9/2 9/7 9/7 9/7 9/10 9/10 9/10 9/10 9/10 9/10 9/10 9/14 9/14 9/14 9/14 9/14 9/14 9/15 9/15 9/17 9/17 9/17 9/17 9/12	LB S OL TE S DT QB WR CB CB CB CB CB WR OL WR OL WR OL WR ULB CB WR ULB CB WR LB CB WR LB CB WR LB CB ULB CB ULB OL	Devon Kennard Steven Parker Josh Thomas Badara Traore Chris Pierce Jr. Jalen Thompson Andrew Brown Colt McCoy Trace McSorley Jontre Kirklin Ocrey Ballentine Devon Kennard Jace Whittaker Javelin Guidry Andre Baccellia Cody Ford Max Garcia Victor Bolden Jr. Rashaad Coward Jeff Cotton Jr. JaVonta Payton JaVonta Payton Javon Kennard Jace Whittaker Andre Baccellia Devon Kennard Lachavious Simmons	Placed on Injured Reserve Signed to practice squad Signed to practice squad Signed to practice squad Waived/Injured Signed to arthree-year contract extension Signed to a three-year contract extension Signed to a three-year contract extension Placed on Injured Reserve Signed to active roster Released Signed to practice squad to active roster Elevated from practice squad to active roster Released Signed from practice squad to active roster Placed on Injured Reserve Signed from practice squad to active roster Placed on PS-Injured Reserve Placed on PS-Injured Reserve Placed on PS-Injured Reserve Signed to practice squad Signed to practice squad Signed to practice squad Elevated from practice squad Signed to practice squad Signed to practice squad Elevated from practice squad Signed to practice squad to active roster Elevated from practice squad to active roster Signed to practice squad
	9/1 9/1 9/2 9/2 9/2 9/7 9/7 9/7 9/10 9/10 9/10 9/10 9/10 9/10 9/14 9/14 9/14 9/14 9/14 9/14 9/15 9/17 9/17 9/17 9/20 9/20 9/20	LB S S OL TE S DT QB QB WR CB CB CB WR OL WR OL WR WR UWR WR UWR WR UB CB CB CB CB CB CB CB CB CB C	Devon Kennard Steven Parker Josh Thomas Badara Traore Chris Pierce Jr. Jalen Thompson Andrew Brown Colt McCoy Trace McSorley Jantre Kirklin Corey Ballentine Devon Kennard Jace Whittaker Javelin Guidry Andre Baccellia Cody Ford Max Garcia Victor Bolden Jr. Rashaad Coward Jaff Cotton Jr. JaVonta Payton Koda Martin Javon Wims Devon Kennard Jace Whittaker Andre Baccellia Devon Kennard Lachavious Simmons Koda Martin Corey Ballentine	Placed on Injured Reserve Signed to practice squad Signed to practice squad Signed to practice squad Waived/Injured Signed to artice squad Waived/Injured Signed to artive coster contract extension Signed to artive roster Released Signed to active roster Released Signed to practice squad to active roster Elevated from practice squad to active roster Released Signed from practice squad to active roster Placed on Injured Reserve Signed from NYG's practice squad to active roster Placed on PS-Injured Reserve Signed to practice squad Signed to practice squad Elevated from practice squad Signed to practice squad Signed to practice squad Elevated from practice squad Signed to practice squad Signed to practice squad Elevated from practice squad to active roster Released Signed to practice squad Elevated from practice squad to active roster Signed to practice squad Elevated from practice squad to active roster Signed to practice squad Elevated from practice squad to active roster Signed to practice squad Elevated from practice squad to active roster Signed to practice squad Signed to practice squad Signed to practice squad Signed to practice squad to active roster Signed to practice squad to active roster Released Signed to practice squad to active roster Signed to practice squad to active roster Signed to practice squad Released
9/21 WK Andre Baccellia Signed to practice squad	9/1 9/1 9/2 9/2 9/2 9/7 9/7 9/7 9/10 9/10 9/10 9/10 9/10 9/10 9/14 9/14 9/14 9/14 9/14 9/14 9/14 9/15 9/17 9/17 9/17 9/20 9/20 9/20 9/20	LB S S OL TE S DT QB QB WR CB CB CB CB CB WR OL WR OL WR WR VWR WR UB CB WR OL WR OL CB WR OL CB WR OL CB WR OL CB WR OL CB CB CB CB CB CB CB CB CB CB	Devon Kennard Steven Parker Josh Thomas Badara Traore Chris Pierce Jr. Jalen Thompson Andrew Brown Colt McCoy Trace McSorley Jontre Kirklin Corey Ballentine Devon Kennard Jace Whittaker Javelin Guidry Andre Baccellia Cody Ford Max Garcia Victor Bolden Jr. Rashaad Coward Jaff Cotton Jr. JaVonta Payton Koda Martin Javonta Payton Devon Kennard Jace Whittaker Andre Baccellia Devon Kennard Jace Whittaker Andre Baccellia Devon Kennard Lachavious Simmons Koda Martin Corey Ballentine Jeff Cotton Jr.	Placed on Injured Reserve Signed to practice squad Signed to practice squad Signed to practice squad Waived/Injured Signed to artice squad Waived/Injured Signed to a three-year contract extension Signed to a three-year contract extension Signed to a three-year contract extension Signed to practice squad Placed on Injured Reserve Signed to active roster Released Signed from practice squad to active roster Placed on Injured Reserve Signed from practice squad to active roster Placed on PS-Injured Reserve Signed to practice squad Signed to practice squad to active roster Placed on PS-Injured Reserve Signed to practice squad Signed to practice squad Signed to practice squad to active roster Placed on PS-Injured Reserve Signed to practice squad Signed to active roster Released Signed to practice squad to active roster Elevated from practice squad Signed to active roster Elevated from practice squad to active roster Released Signed to practice squad to active roster Elevated from practice squad to active roster Released Signed to active roster Signed to active roster Elevated from practice squad to active roster Elevated from practice squad to active roster Elevated from practic
	9/1 9/1 9/2 9/2 9/2 9/7 9/7 9/70 9/10 9/10 9/10 9/10 9/10 9/10 9/10 9/1	LB S OL TE DT QB WR CB WR OL OL WR OL WR OL WR UWR WR UWR WR OL WR OL WR CB WR CB WR CB OL CB WR S	Devon Kennard Steven Parker Josh Thomas Badara Traore Chris Pierce Ir. Jalen Thompson Andrew Brown Colt McCoy Trace McSorley Jontre Kirklin Orey Ballentine Devon Kennard Jace Whittaker Javelin Guidry Andre Baccellia Cody Ford Max Garcia Victor Bolden Jr. Rashaad Coward Jeff Cotton Jr. Savonta Payton JaVonta Payton JaVonta Payton Javonta Payton Javonta Payton Javonta Payton Jace Whittaker Andre Baccellia Devon Kennard Lachavious Simmons Koda Martin Corey Ballentine Jeff Cotton Jr. Steven Parker	Placed on Injured Reserve Signed to practice squad Signed to practice squad Signed to practice squad Waived/Injured Signed to a three-year contract extension Signed to practice squad Placed on Injured Reserve Signed to active roster Released Signed to practice squad to active roster Elevated from practice squad to active roster Placed on Injured Reserve Signed from practice squad to active roster Placed on Injured Reserve Signed from NFG's practice squad to active roster Placed on PS-Injured Reserve Placed on PS-Injured Reserve Signed to practice squad Signed to practice squad Signed to practice squad Signed to practice squad Signed to practice squad Released Signed to practice squad to active roster Elevated from practice squad Signed to practice squad Signed to practice squad to active roster Elevated from practice squad to active roster Elevated from practice squad to active roster Elevated from practice squad to active roster Released Signed to practice squad to active roster Released Signed to practice squad to active roster Released Released Released Released Released Released Released

S

CARDINALS TRANSACTIONS

0/24 W/P	Andre Baccellia	Elevated from practice squad to active roster	11/2	וכ	Eric Banks	Signed to practice squad
9/24 CB	Jace Whittaker	Elevated from practice squad to active roster			Rashaad Coward	Signed to practice squad
9/24 CB 9/27 LB	Jesse Luketa	Signed to the active roster	11/2		Darrel Williams	Placed on Injured Reserve
9/27 LB		Released			Trysten Hill	Claimed off waivers (DAL)
	Chris Banjo		11/7		Nolan Cooney	Signed to practice squad
9/29 S		Signed to practice squad	11/7		Koda Martin	Released
	Andre Baccellia	Elevated from practice squad to active roster	11/9			Designated to return from injured list
10/1 S	Chris Banjo	Elevated from practice squad to active roster			_	
10/4 OL	Billy Price	Signed from LV's practice squad to active roster			Antwaun Woods Koda Martin	Placed on PS-Injured Reserve
	Andy Isabella	Released	11/9			Signed to practice squad
	Jarrett Guarantano	Released			Jean Delance	Signed to practice squad
10/4 K	Matt Ammendola	Signed to practice squad	11/9		Sage Doxtater	Signed to practice squad
10/5 OL	Koda Martin	Signed to practice squad			Wyatt Davis	Claimed off waivers (NO)
10/5 OL		s Placed on practice squad/injured reserve	11/9		Will Hernandez	Placed on Injured Reserve
10/7 TE		Released	11/10		Michael Dogbe	Released
10/8 LEO	Nick Vigil	Placed on Injured Reserve	11/12		Rodney Hudson	Placed on Injured Reserve
10/8 CB	Antonio Hamilton	Activated from the designated to return list	11/12		Tristan Vizcaino	Signed to active roster
10/8 WR	Andre Baccellia	Signed to the active roster	11/12	5	Charles Washington	Activated from the designated to return list
10/8 K	Matt Ammendola	Elevated from practice squad to active roster	11/14	RB	Eno Benjamin	Released
10/8 S	Chris Banjo	Elevated from practice squad to active roster	11/15	<	Tristan Vizcaino	Released
10/10 TE	Maxx Williams	Signed to practice squad	11/15	CL	Sage Doxtater	Released
10/10 WR	C.J. Board	Released	11/15	B	Blake Lynch	Released
10/11 WR	Andre Baccellia	Released	11/15	ЭL	Rashaad Coward	Signed to active roster
10/11 OL	Danny Isidora	Released	11/15	DL	Michael Dogbe	Signed to practice squad
10/12 K	Matt Ammendola	Signed to active roster from practice squad	11/16	WR	Marquise Brown	Designated to return from injured list
10/12 S	Chris Banjo	Signed to active roster from practice squad	11/16	ГΕ	Chris Pierce Jr.	Signed to practice squad
10/12 RB	Jonathan Ward	Placed on Injured Reserve	11/16	ЭL	Julien Davenport	Signed to practice squad
	Corey Clement	Signed to practice squad	11/19	RB	Corey Clement	Signed to active roster
10/12 RB	Ty'Son Williams	Signed to practice squad	11/21	DL	Michael Dogbe	Elevated to active roster from practice squad
	Laquon Treadwell	Signed to practice squad	11/21	ГΕ	Maxx Williams	Elevated to active roster from practice squad
	Andre Baccellia	Signed to practice squad	11/22	RB	Jonathan Ward	Released
	Devon Kennard	Released	11/22	ЭL	Jean Delance	Released
	Colt McCoy	Activated from injured reserve list	11/22	DL	Michael Dogbe	Released
	Robbie Anderson	Acquired from Panthers in exchange for undisclosed draft picks			Pharoh Cooper	Signed to practice squad
10/17 K	Matt Ammendola	Released	11/23		JuJu Hughes	Signed to practice squad
	DeAndre Hopkins	Activated from Reserve/Suspended list			Andre Baccellia	Signed to active roster from practice squad
10/18 OL	•	Designated to return from injured list	, .		Marguise Brown	Activated from the designated to return list
	Stanley Berryhill	Released			Pharoh Cooper	Elevated from practice squad to active roster
10/18 WK 10/18 K					Zach Ertz	Placed on Injured Reserve
		Signed to practice squad	11/26		D.J. Humphries	Placed on Injured Reserve
	Marquise Brown	Placed on Injured Reserve Placed on Injured Reserve			Maxx Williams	Elevated from practice squad to active roster
-	Justin Pugh	,			Andre Baccellia	Released
	Cody Ford	Activated from the designated to return list			Andre Baccellia	Signed to practice squad
	Rashard Lawrence	Placed on Injured Reserve				
10/26 K	0 1	Signed to active roster			Michael Dogbe	Signed to practice squad
	Laquon Treadwell	Released	12/6		Blake Lynch	Signed to practice squad
	Danny Isidora	Signed to practice squad			Pharoh Cooper	Elevated from practice squad to active roster
	Sage Doxtater	Signed to practice squad			Maxx Williams	Elevated from practice squad to active roster
11/2 K	Rodrigo Blankenship		12/13	сB	Trayvon Mullen Jr.	Released
11/2 LB	Kamu Grugier-Hill	Signed to a one-year contract				

CARDINALS PARTICIPATION

					2022	2 REGULA	R SEASON	ARIZONA	CARDINA	LS PLAYER		PATION								
	1 KC	2	3 LAR	4 @ CAR	5 PHI	6	7 NO	8	9	10	11 SF	12 LAC	13 NE	14 @ DEN	15 TB	16	17		2022	2
PLAYERS	9/11	@ LV 9/18	9/25	10/2	10/9	@ SEA 10/16	10/20	@ MIN 10/30	SEA 11/6	@ LAR 11/13	11/21	11/27	12/12	12/18	12/25	@ ATL 1/1	@ SF 1/8	GP	GS D	ONP IN
Zach Allen	DT	DT	DT	DT	DT	DT	DT	DT	DT	DT	DT	DT	DT	-	-	-/-	-	13	13	0 0
Matt Ammendola	-	-	-	-	Р	Р	-	-	-	-	-	-	-	-	-	-		2	0	0 0
Robbie Anderson Stephen Anderson	-	- P	-	- P	- P	- P	P	P	WR P	P	P P	P P	P	-	-	-		7 13	1 0	0 0 0
Andre Baccellia	P	P	P	P	P	PS	PS	PS	PS	PS	PS	P	PS	-	-	-	1	6	0	0 0
Budda Baker	S	S	S	S	S	S	S	S	S	S	S	S	S	-	-	-	-	13	13	0 0
Chris Banjo Eric Banks	-	-	-	Р	DB	Р	Р	Р	P PS	P PS	P PS	P PS	P PS	-	-	-		10 0	1 0	0 0 0
Kelvin Beachum	RT	RT	RT	RT	RT	RT	RT	RT	RT	RT	RT	RT	RT		-	-		13	13	0 0
Eno Benjamin	Р	Р	Р	Р	Р	RB	RB	RB	Р	Р	-	-	-	-	-	-		10	3	0 0
Stanley Berryhill	-	-	PS	PS	PS	PS	- P	- P	-	-	-	-	-	-	-	-		0	0	0 0
Rodrigo Blankenship C.J. Board	-	-	- PS	- PS	- PS	-	P -	P -		-	-	-	-		-	-		2 0	0 0	0 0 0
Victor Bolden Jr.	PS	PS/IR	-	-	-	-	-	-	-	-	-	-	-	-	-	-		õ	õ	0 0
Aaron Brewer	Р	Р	Р	Р	Р	Р	Р	Р	Р	Р	Р	Р	Р	-	-	-		13	0	0 0
Andrew Brown Marguise Brown	WR	PS WR	PS WR	PS WR	PS WR	PS WR	PS IR	PS IR	PS IR	PS IR	PS IRD	PS WR	PS WR	-	-	-		0	0	0 0 0 0
Corey Clement	NOTT	NOTT	NOTT	NOTT	NOTT	P	P	PS	PS	PS	P	P	P		-		- 1	8 5	8 0	0 0
Zaven Collins	ILB	ILB	ILB	ILB	ILB	ILB	ILB	ILB	ILB	ILB	ILB	ILB	ILB	-	-	-		13	13	0 0
James Conner	RB	RB	RB	RB	RB	IAJ	IAJ	IAJ	RB	RB	RB	RB	RB	-	-	-		10	10	0 3
Nolan Cooney Pharoh Cooper	-	-	-	-	-	-	-	-	IA -	-	-	- P	- P		-	-	- 1	0 2	0 0	0 1 0
Jeff Cotton Jr.	-	PS	-	-	-	-	-	-	-	-	-	-	-	-	-	-		0	0	0 0
Rashaad Coward	PS	PS/IR	-	-	-	-	-	-	PS	LG	LG	LG	IAJ	-	-	-		3	3	0 1
Tae Daley Julien Davenport	IR	-	-			-	-			-	- PS	- PS	- PS			-		0	0	0 0
Wyatt Davis	-	-	-	-	-	-	-	-	-	Р	DNP	IA	DNP	-	-	-		1	0	2 1
Jean Delance	-	-	-	-	-	-	-	-	-	PS	PS	-	-	-	-	-	-	0	0	0 0
Victor Dimukeje Michael Dogho	P DE	P	P	P DE	P P	Р	OLB P	OLB P	P	Р	IA P	Р	P PS	-	-	-		12 10	2	0 1 0 0
Michael Dogbe Greg Dortch	WR	WR	<u>Р</u>	P P	<u>Р</u> Р	<u>Р</u> Р	<u>Р</u>	<u>Р</u> Р	Р	- P	<u>Р</u> Р	- IAJ	<u>Р</u> 5 Р	-	-	-		10	2	0 0
Sage Doxtater	-	-	-	-	-	-	-	PS	-	PS	-	-	-	-	-	-		0	0	0 0
Zach Ertz	TE	TE	TE	TE	TE	TE	TE	TE	TE	TE	IA	IR	IR	-	-	-	-	10	10	0 1
Cody Ford Leki Fotu	IR P	IR P	IR P	IR P	IR NT	IR P	P P	LG NT	LG NT	P NT	P NT	P	LG P	-	-	-		7 13	3 5	0 0 0
Max Garcia	Р	P	Р	P	IAJ	P	LG	IAJ	IAJ	IAJ	IAJ	RG	RG	-	-	-	-	8	3	0 0
Dennis Gardeck	P	OLB	Р	Р	Р	OLB	IAJ	IAJ	IAJ	Р	Р	Р	Р	-	-	-	-	10	2	0 3
Markus Golden A.J. Green	OLB WR	OLB WR	OLB WR	OLB IAJ	OLB P	OLB P	P DNP	P WR	OLB P	OLB P	P WR	OLB WR	OLB WR	-	-	-		13	10 7	0 0 1 1
A.J. Green Kamu Grugier-Hill	-	- vv R	-	-	۲ -	۲ -	-	- vvR	P	P	P	P	P	-		-	1	11 5	0	1 1 0 0
Jarrett Guarantano	PS	PS	PS	PS	-	-	-	-	-	-	-	-	-	-	-	-		0	0	0 0
Nate Hairston	-	-	PS	PS	PS	PS	PS	PS	PS	PS	PS	PS	PS	-	-	-	-	0	0	0 0
Antonio Hamilton Sean Harlow	NFIN C	NFIN P	NFIN P	NFIN P	Р С	Р С	P P	P	P P	CB P	CB P	CB P	CB P			-		9 13	4 3	0 0 0
Marquis Hayes	IR	İR	İR	İR	iR	IR	İR	İR	İR	İR	İR	İR	İR	-	-	-		0	0	0 0
Will Hernandez	RG	RG	RG	RG	RG	RG	RG	RG	RG	IR	IR	IR	IR	-	-	-		9	9	0 0
Trysten Hill DeAndre Hopkins	sus	- SUS	- SUS	sus	- SUS	sus	WR	WR	IA WR	P WR	P WR	P WR	P WR	-	-	-		4 7	0 7	0 1 0 0
Rodney Hudson	c	c	с С	c	IAJ	IAJ	IAJ	IAJ	IAJ	IR	IR	IR	IR		-	-	- 1	4	4	0 5
JuJu Hughes	-	-	-	-	-	-	-	-	-	-	PS	PS	PS	-	-	-		0	0	0 0
D.J. Humphries	LT	LT IA	LT IA	LT	LT	LT	LT	IAJ	LT	IAJ	IAJ P	IR P	IR	-	-	-		8	8	0 3
Keaontay Ingram Andy Isabella	IA P	GXGD	P	IA P	IA -	P -	P -	P -	P -	P -	P -	P -	P -		-		- 1	8 3	0 0	0 5 0 1
Danny Isidora	PS	PS	PS	PS	PS	-	-	PS	-	-	-	-	-	-	-	-		õ	Ő	0 0
Josh Jones	Р	Р	P	Р	Р	Р	Р	LT	Р	LT	LT	LT	LT	-	-	-		13	5	0 0
Manny Jones Devon Kennard	PS	PS P	PS	PS P	PS OLB	PS	PS	PS	Р	PS	PS	PS	PS	-	-	-		1 5	0 1	0 0 0
Rashard Lawrence	ŃT	ŃT	ŃT	, IAJ	IAJ	NT	NT	IR	IR	IR	IR	IR	IR	-	-	-		5	5	0 2
Jonathan Ledbetter	Р	IA	IA	Р	Р	Р	Р	Р	Р	Р	DE	Р	Р	-	-	-		11	1	0 2
Andy Lee	P PS	P PS	P PS	P IA	P	P	<u>Р</u> Р	<u>Р</u> Р	P P	P IA	P IA	P IA	P IA	-	-	-		13	0	0 0
Jesse Luketa Blake Lynch	-	-	-	1A -	IA -	P -	PS	PS	PS	PS	- -	-	PS	-	-	-	1	4 0	0	0 6 0
Koda Martin	-	PS	-	-	PS	PS	PS	PS	PS	PS	PS	PS	PS	-	-	-		0	0	0 0
Christian Matthew	P IA	P P	IA TE	P TE	P TE	P TE	P TE	IAJ P	IAJ P	P TE	P TE	P TE	P TE	-	-	-		10	0 9	0 3
Trey McBride Colt McCoy	IR	IR	IR	IR	IR	DNP	DNP	DNP	DNP	QB	QB	DNP	P					12 3	2	0 <u>1</u> 5 0
Trace McSorley	Р	DNP	DNP	DNP	DNP	IA	DNP	IA	IA	P	P	IA	İA	-	-	-		3	0	5 5
Josh Miles	IR	IR	IR	IR	IR	IR	IR	IR	IR	IR	IR	IR	IR	-	-	-		0	0	0 0
Rondale Moore Trayvon Mullen Jr.	IAJ IAJ	IAJ IAJ	IAJ P	WR P	WR IAJ	WR IAJ	WR IAJ	WR P	WR P	WR CB	WR CB	IAJ CB	IAJ CB	-	-	-		8 8	8 4	0 5 0 5
Byron Murphy Jr.	CB	CB	CB	CB	СВ	CB	СВ	CB	CB	IAJ	IAJ	IAJ	IAJ	-	-	-		9	9	0 4
Kyler Murray	QB	QB	QB	QB	QB	QB	QB	QB	QB	IAJ	IAJ	QB	QB	-	-	-	· ·	11	11	0 2
Ben Niemann Steven Parker	P PS	P PS	P -	ILB	P	P	ILB	ILB	P	ILB	P	ILB	ILB		-	-		13 0	6 0	0 0 0
Chris Pierce Jr.	-	-	-		-		-	-		-	- PS	- PS	PS				-	0	0	0 0
Matt Prater	Р	Р	Р	Р	IAJ	IAJ	IAJ	P	Р	IAJ	P	Р	P	-	-	-	-	9	0	0 4
Billy Price Justin Pugh	- IAJ	LG	- LG	LG	DNP LG	DNP LG	C IR	C IR	C IR	C IR	C IR	C IR	C IR	-	-	-		7 5	7 5	2 0 0 1
Christian Ringo	-	-	-	-	-	-	PS	-	-	-	-	-	-	-	-	-		0	0	0 0
Myjai Sanders	IA	IA	IA	IA	Р	P	Р	P	P	Р	P	OLB	OLB	-	-	-		9	2	0 4
Bernhard Seikovits	IPP ILB	IPP P	IPP P	IPP ILB	IPP P	IPP P	IPP ILB	IPP ILB	IPP ILB	IPP ILB	IPP ILB	IPP ILB	IPP ILB	-	-	-		0	0	0 0 0
Isaiah Simmons Lachavious Simmons	ILB -	P -	P PS	PS	P PS/IR	P PS/IR	PS/IR	PS/IR	PS/IR	PS/IR	PS/IR	PS/IR	PS/IR			-	1	13 0	9 0	0 0
Lecitus Smith	Р	IA	IA	IA	Р	İA	İA	DNP	P	LG	LG	Р	Р	-	-	-		7	2	1 5
Cameron Thomas	P	P	P	Р	P	P	P	Р	P	Р	Р	P	P	-	-	-	-	13	0	0 0
Josh Thomas Deionte Thompson	PS P	PS P	PS P	PS -	PS -	PS -	PS -	PS -	PS -	PS -	PS -	PS -	PS -		-	-		0 3	0 0	0 0 0
Jalen Thompson	S S	S	S	s	S	s	s	S	S	S	S	S	s	-	-			3 13	13	0 0
Badara Traore	PS	PS	PS	PS	PS	PS	PS	P	PS	PS	PS	PS	PS	-	-	-	-	1	0	0 0
Laquon Treadwell	-	-	- IAJ	-	-	PS	PS	-	PS	-	- P	-	-	-	-	-	-	0	0	0 0 0 2
Ezekiel Turner Tanner Vallejo	P	P ILB	P	IAJ P	P ILB	P ILB	P P	P P	P ILB	P P	ILB	P P	P	-	-	-	1	11 13	0 5	0 2 0 0
Nick Vigil	ĹB	P	ı́LВ	P	IR	IR	İR	İR	IR	IR	IR	İR	İR	-	-	-		4	2	0 0
Tristan Vizcaino	-	-	2	-	2	-	-	-	-	P	-	-	-	-	-	-		1	0	0 0
Jonathan Ward Charles Washington	P IR	P IR	P IR	P IR	P IR	IR IR	IR IR	IR IR	IR IR	IR P	<u>IR</u> P	- IAJ	- IAJ	-	-	-	-	5	0	0 0 0 2
J.J. Watt	IR IAJ	DE	DE	DE	DE	DE	DE	DE	DE	DE	DE	DE	DE	-	-	-		2 12	12	0 2 1
Antoine Wesley	IR	IR	IR	IR	IR	IR	IR	IR	IR	IR	IR	IR	IR	-	-	-	-	0	0	0 0
Jace Whittaker	P PS	P	DB	PS	PS	PS	PS	PS	PS	PS	-	-	-	-	-	-		3	1	0 0
James Wiggins Darrel Williams	PS P	- P	- P	- P	- P	- IAJ	- IAJ	- P	- IR	IR	- IR	- IR	- IR		-	-		0	0	0 0 0 2
Maxx Williams	P	P	P	P	PS	PS	PS	PS	PS	PS	P	P	Р	-	-	-		7	0	0 0
Ty'Son Williams	-	-	-	-	-	-	-	-	-	-	-	-	PS	-	-	-	-	0	0	0 0
Marco Wilson Javon Wims	CB	CB PS	CB PS	CB PS	P PS	CB P	CB PS	CB PS	CB PS	CB PS	CB PS	CB PS	CB PS			-	1	13 1	12 0	0 0 0
Antwaun Woods	PS	PS	PS	PS	PS	PS	PS	P P	PS	PS/IR	PS/IR	PS/IR	PS/IR		-	-		1	0	0 0
Chandler Wooten	PS	PS	PS	PS	PS	PS	-	-	-	-	-	-	-	-	-	-		ō	0	0 0
LEGEND:																				

LEGEND:

Position=Started, P=Played, IA=On Inactive List, IAJ=Inactive/Injured, GXGD=Game Inactive, DNP=Did Not Play, PS=Practice Squad, IR=Injured Reserve, IPP=International Player Pathway/PS Exemption, SUS=Reserve/Suspension, NFIN=Non-Football Injury, PS/IR=Practice Squad/Injured Reserve, IRD=Injured Reserve - Designated For Return, -=With Other Team/Not on Roster

S



CARDINALS STARTERS AND INACTIVES

				OFFENS	E					
DATE	OPPONENT	WR	LT	LG	С	RG	RT	TE	QB	RB
9/11	Kansas City	A. Green/ G. Dortch/ M. Brown	D. Humphries	S. Harlow	R. Hudson	W. Hernandez	K. Beachum	Z. Ertz	K. Murray	J. Conner
9/18	at Las Vegas	A. Green/G. Dortch/M. Brown	D. Humphries	J. Pugh	R. Hudson	W. Hernandez	K. Beachum	Z. Ertz	K. Murray	J. Conner
9/25	L.A. Rams	A. Green/ M. Brown	D. Humphries	J. Pugh	R. Hudson	W. Hernandez	K. Beachum	T. McBride/Z. Ertz	K. Murray	J. Conner
10/2	at Carolina	R. Moore/ M. Brown	D. Humphries	J. Pugh	R. Hudson	W. Hernandez	K. Beachum	T. McBride/Z. Ertz	K. Murray	J. Conner
10/9	Philadelphia	R. Moore/ M. Brown	D. Humphries	J. Pugh	S. Harlow	W. Hernandez	K. Beachum	T. McBride/Z. Ertz	K. Murray	J. Conner
10/16	at Seattle	R. Moore/ M. Brown	D. Humphries	J. Pugh	S. Harlow	W. Hernandez	K. Beachum	T. McBride/Z. Ertz	K. Murray	E. Benjamin
10/20	New Orleans	R. Moore/ D. Hopkins/ M. Brown	D. Humphries	M. Garcia	B. Price	W. Hernandez	K. Beachum	T. McBride/Z. Ertz	K. Murray	E. Benjamin
10/30	at Minnesota	A. Green/ R. Moore/ D. Hopkins	J. Jones	C. Ford	B. Price	W. Hernandez	K. Beachum	Z. Ertz	K. Murray	E. Benjamin
11/6	Seattle	R. Moore/ D. Hopkins/ R. Anderson	D. Humphries	C. Ford	B. Price	W. Hernandez	K. Beachum	Z. Ertz	K. Murray	J. Conner
11/13	at L.A. Rams	R. Moore/ D. Hopkins	J. Jones	R. Coward	B. Price	L. Smith	K. Beachum	T. McBride/Z. Ertz	C. McCoy	J. Conner
11/21	San Francisco	A. Green/ R. Moore/ D. Hopkins	J. Jones	R. Coward	B. Price	L. Smith	K. Beachum	T. McBride	C. McCoy	J. Conner
11/27	L.A. Chargers	A. Green/ D. Hopkins/ M. Brown	J. Jones	R. Coward	B. Price	M. Garcia	K. Beachum	T. McBride	K. Murray	J. Conner
12/12	New England	A. Green/ D. Hopkins/ M. Brown	J. Jones	C. Ford	B. Price	M. Garcia	K. Beachum	T. McBride	K. Murray	J. Conner
12/18	at Denver									
12/25	Tampa Bay									
1/1	at Atlanta									
1/8	at San Francisco									

					DE	FENSE					
DATE	OPPONENT	DE	NT	DT	ILB	ILB	OLB	СВ	S	LB	DL
9/11	Kansas City	M. Dogbe	R. Lawrence	Z. Allen	N. Vigil	Z. Collins/ I. Simmons	M. Golden	B. Murphy Jr./ M. Wilson	J. Thompson/ B. Baker		
9/18	at Las Vegas	J. Watt	R. Lawrence	Z. Allen	T. Vallejo	Z. Collins	M. Golden/ D. Gardeck	B. Murphy Jr./ M. Wilson	J. Thompson/ B. Baker		
9/25	L.A. Rams	J. Watt	R. Lawrence	Z. Allen	N. Vigil	Z. Collins	M. Golden	B. Murphy Jr./ M. Wilson	J. Thompson/ B. Baker	J. Whittaker	
10/2	at Carolina	J. Watt	M. Dogbe	Z. Allen	B. Niemann	Z. Collins/ I. Simmons	M. Golden	B. Murphy Jr./ M. Wilson	J. Thompson/ B. Baker		
10/9	Philadelphia	J. Watt	L. Fotu	Z. Allen	T. Vallejo	Z. Collins	M. Golden/ D. Kennard	B. Murphy Jr.	J. Thompson/ B. Baker	C. Banjo	
10/16	at Seattle	J. Watt	R. Lawrence	Z. Allen	T. Vallejo	Z. Collins	M. Golden/ D. Gardeck	B. Murphy Jr./ M. Wilson	J. Thompson/ B. Baker		
10/20	New Orleans	J. Watt	R. Lawrence	Z. Allen	I. Simmons	Z. Collins	V. Dimukeje	B. Murphy Jr./ M. Wilson	J. Thompson/ B. Baker	B. Niemann	
10/30	at Minnesota	J. Watt	L. Fotu	Z. Allen	I. Simmons	Z. Collins	V. Dimukeje	B. Murphy Jr./ M. Wilson	J. Thompson/ B. Baker	B. Niemann	
11/6	Seattle	J. Watt	L. Fotu	Z. Allen	I. Simmons	Z. Collins	M. Golden	B. Murphy Jr./ M. Wilson	J. Thompson/ B. Baker	T. Vallejo	
11/13	at L.A. Rams	J. Watt	L. Fotu	Z. Allen	I. Simmons	Z. Collins	M. Golden	A. Hamilton/ M. Wilson/ T. Mullen Jr.	J. Thompson/ B. Baker	B. Niemann	
11/21	San Francisco	J. Watt/ J. Ledbetter	L. Fotu	Z. Allen	I. Simmons	Z. Collins		A. Hamilton/ M. Wilson/ T. Mullen Jr.	J. Thompson/ B. Baker	T. Vallejo	
11/27	L.A. Chargers	J. Watt		Z. Allen	I. Simmons	Z. Collins	M. Golden/ M. Sanders	A. Hamilton/ M. Wilson	J. Thompson/ B. Baker	B. Niemann	
12/12	New England	J. Watt		Z. Allen	I. Simmons	Z. Collins	M. Golden/ M. Sanders	A. Hamilton/ M. Wilson	J. Thompson/ B. Baker	B. Niemann	
12/18	at Denver										
12/25	Tampa Bay										
1/1	at Atlanta										
1/8	at San Francisco										

2022 REGULAR SEASON INACTIVES

				LOLL REGOLAR SEAS				
DATE	OPPONENT	1	2	3	4	5	6	7
09/11	Kansas City	RB Keaontay Ingram	TE Trey McBride	WR Rondale Moore	CB Trayvon Mullen Jr.	OL Justin Pugh	LB Myjai Sanders	DL J.J. Watt
09/18	at Las Vegas	RB Keaontay Ingram	WR Andy Isabella	DL Jonathan Ledbetter	WR Rondale Moore	CB Trayvon Mullen Jr.	LB Myjai Sanders	OL Lecitus Smith
09/25	L.A. Rams	RB Keaontay Ingram	DL Jonathan Ledbetter	CB Christian Matthew	WR Rondale Moore	LB Myjai Sanders	OL Lecitus Smith	LB Ezekiel Turner
10/02	at Carolina	WR A.J. Green	RB Keaontay Ingram	DL Rashard Lawrence	LB Jesse Luketa	LB Myjai Sanders	OL Lecitus Smith	LB Ezekiel Turner
10/09	Philadelphia	OL Max Garcia	OL Rodney Hudson	RB Keaontay Ingram	DL Rashard Lawrence	LB Jesse Luketa	CB Trayvon Mullen Jr.	K Matt Prater
10/16	at Seattle	RB James Conner	OL Rodney Hudson	QB Trace McSorley	CB Trayvon Mullen Jr.	K Matt Prater	OL Lecitus Smith	RB Darrel Williams
10/20	New Orleans	RB James Conner	LB Dennis Gardeck	OL Rodney Hudson	CB Trayvon Mullen Jr.	K Matt Prater	OL Lecitus Smith	RB Darrel Williams
10/30	at Minnesota	RB James Conner	OL Max Garcia	LB Dennis Gardeck	OL Rodney Hudson	OL D.J. Humphries	CB Christian Matthew	QB Trace McSorley
11/06	Seattle	P Nolan Cooney	OL Max Garcia	LB Dennis Gardeck	DT Trysten Hill	OL Rodney Hudson	CB Christian Matthew	QB Trace McSorley
11/13	at L.A. Rams	OL Max Garcia	OL D.J. Humphries	LB Jesse Luketa	CB Byron Murphy Jr.	QB Kyler Murray	K Matt Prater	
11/21	San Francisco	LB Victor Dimukeje	TE Zach Ertz	OL Max Garcia	OL D.J. Humphries	LB Jesse Luketa	CB Byron Murphy Jr.	QB Kyler Murray
11/27	L.A. Chargers	OL Wyatt Davis	WR Greg Dortch	LB Jesse Luketa	QB Trace McSorley	WR Rondale Moore	CB Byron Murphy Jr.	S Charles Washington
12/12	New England	OL Rashaad Coward	LB Jesse Luketa	QB Trace McSorley	WR Rondale Moore	CB Byron Murphy Jr.	S Charles Washington	
12/18	at Denver							
12/25	Tampa Bay							
01/01	at Atlanta							
01/08	at San Francisco							

CARDINALS ROSTER BY POSITION

NO.	NAME	POS.	HT.	WT.	AGE	EXP.	COLLEGE	HOMETOWN	HOW ACQ.
					QUAR	RTERBA	ACKS (3)		
1	Murray, Kyler	QB	5-10	207	25	4	Oklahoma	Allen, TX	D1-19
12	McCoy, Colt	QB	6-1	212	36	13	Texas	Hobbs, NM	UFA-21 (NYG)
19	McSorley, Trace	QB	6-0	202	27	3	Penn State	Ashburn, VA	FA-21
						IING B	АСКЅ (З)		
6	Conner, James	RB	6-1	233	27	6	Pittsburgh	Erie, PA	UFA-21 (Pit)
23	Clement, Corey	RB	5-10	227	28	6	Wisconsin	Glassboro, NJ	FA-22
30	Ingram, Keaontay	RB	6-0	221	23	R	USC	Carthage, TX	D6-22
					WIDE	RECEI	VERS (6)		
2	Brown, Marquise	WR	5-9	180	25	4	Oklahoma	Hollywood, FL	TR-22 (Bal)
4	Moore, Rondale	WR	5-7	181	22	2	Purdue	New Albany, IN	D2-21
10	Hopkins, DeAndre	WR	6-1	212	30	10	Clemson	Central, SC	TR-20 (Hou)
18	Green, A.J.	WR	6-4	210	34	12	Georgia	Summerville, SC	UFA-21 (Cin)
81	Anderson, Robbie	WR	6-3	190	29	7	Temple	Fort Lauderdale, Fla.	TR-22 CAR
83	Dortch, Greg	WR	5-7	175	24	3	Wake Forest	Richmond, VA	FA-21
				• • •		HT EN			
85	McBride, Trey	TE	6-4	246	23	R	Colorado State	Fort Morgan, CO	D2-22
89	Anderson, Stephen	TE	6-3	230	29	5	California	San Jose, CA	UFA-22 (LAC)
		_	_				LINE (9)		
53	Price, Billy	OL	6-4	310	28	5	Ohio State	Austintown, Ohio	FA-22
54	Smith, Lecitus	OL	6-3	314	24	R	Virginia Tech	Fitzgerald, GA	D6-22
64	Harlow, Sean	OL	6-4	303	27	2	Oregon State	San Clemente, CA	FA-21
65	Coward, Rashaad	OL	6-5	319	28	5	Old Dominion	Brooklyn, NY	FA-22
66	Davis, Wyatt	OL	6-4	315	23	2	Ohio State	Bellflower, CA	WV-22 (NO)
68	Beachum, Kelvin	OL	6-3	308	33	11	SMU	Mexia, TX	FA-20
72	Ford, Cody	OL	6-3	329	25	4	Oklahoma	Pineville, LA	TR-22 (Buf)
75	Garcia, Max	OL	6-4	309	31	8	Florida	Norcross, GA	FA-22
79	Jones, Josh	OL	6-7	310	25	3	Houston	Richmond, TX	D3-20
			C A	220			RS (12)		
9	Simmons, Isaiah	LB	6-4	238	24	3	Clemson	Olathe, KS	D1-20
25	Collins, Zaven	LB	6-4	260	23	2	Tulsa	Hominy, OK	D1-21
41	Sanders, Myjai	LB	6-5	248	24	R	Cincinnati	Jacksonville, FL	D3-22
43	Luketa, Jesse	LB	6-3 6-3	253	23 31	R	Penn State	Ottawa, Ontario	D7-22
44	Golden, Markus	LB LB	6-3 6-0	260 232	28	8 5	Missouri	St. Louis, MO	TR-20 (NYG)
45	Gardeck, Dennis	LB	6-2	252 214	26	5	Sioux Falls	Lake in the Hills, IL	FA-18
47	Turner, Ezekiel	LB	6-2 6-1	230	20	6	Washington	Pasadena, MD	FA-18
51 52	Vallejo, Tanner Dimukeje, Victor	LB	6-2	262	23	2	Boise State	Penn Valley, CA Baltimore, MD	FA-19 D6a-21
52	Niemann, Ben	LB	6-2	235	27	5	Duke Iowa	Sycamore, IL	FA-22
57	Grugier-Hill, Kamu	LB	6-2	230	28	7	Eastern Illinois	Papakolea, Hawaii	FA-22 FA-22
97	Thomas, Cameron	LB	6-4	267	22	Ŕ	San Diego State	Carlsbad, CA	D3-22
57	momas, cameron	20	0.1	207			ACKS (8)	Calibbaa, CA	05 22
3	Baker, Budda	S	5-10	195	26	6	Washington	Bellevue, WA	D2-17
7	Murphy Jr., Byron	CB	5-11	190	24	4	Washington	Scottsdale, AZ	D2a-19
20	Wilson, Marco	CB	6-0	191	23	2	Florida	Fort Lauderdale, FL	D20 15 D4-21
28	Washington, Charles	S	5-10	192	29	6	Fresno State	Inglewood, CA	WV-19 (Det)
31	Banjo, Chris	S	5-10	207	32	10	SMU	Sugar Land, TX	FA-22
33	Hamilton, Antonio	CB	6-0	195	29	7	South Carolina State	Johnston, SC	FA-21
34	Thompson, Jalen	S	5-11	190	24	4	Washington State	Downey, CA	SD5-19
35	Matthew, Christian	CB	6-2	195	26	R	Valdosta State	Columbus, GA	D7-22
	···· , · ···				DEFE	NSIVE	LINE (5)	,-	
93	Ledbetter, Jonathan	DL	6-4	282	25	1	Georgia	Tucker, GA	FA-21
94	Allen, Zach	DL	6-5	285	25	4	Boston College	New Canaan, CT	D3-19
95	Fotu, Leki	DL	6-5	335	24	3	Utah	West Valley City, UT	D4a-20
98	Hill, Trysten	DL	6-3	300	24	4	Central Florida	Lee, Fla.	WV-22 DAL
99	Watt, J.J.	DL	6-5	288	33	12	Wisconsin	Pewaukee, WI	FA-21
	,				SPE			/	
5	Prater, Matt	К	5-10	201	38	16	Central Florida	Estero, FL	UFA-21 (Det)
14	Lee, Andy	Р	6-1	185	40	19	Pittsburgh	Westminster, SC	FA-17
46	Brewer, Aaron	LS	6-5	232	32	11	San Diego State	Fullerton, CA	FA-16
							5		-



CARDINALS HOW THEY WERE BUILT

YEAR	DRAFTEES (18)	FREE AGENTS (22)	TRADES (5)	WAIVERS (3)	PRACTICE SQUAD (2)	SUP. DRAFT (1)
2016		LS Aaron Brewer (FA-16)				
2017	S Budda Baker (2)	P Andy Lee (FA-17)				
2018		LB Dennis Gardeck (FA-18)				
		LB Ezekiel Turner (FA-18)				
2019	QB Kyler Murray (1)	LB Tanner Vallejo (FA-19)		S Charles Washington (WV-19 Det)		S Jalen Thompson (SD5-19)
	CB Byron Murphy Jr. (2)					
	DL Zach Allen (3)					
2020	LB Isaiah Simmons (1)	OL Kelvin Beachum (FA-20)	LB Markus Golden (TR-20 NYG)			
	OL Josh Jones (3)		WR DeAndre Hopkins (TR-20 Hou)			
	DL Leki Fotu (4)					
2021	LB Zaven Collins (1)	RB James Conner (UFA-21 Pit)				
	WR Rondale Moore (2)	WR Greg Dortch (FA-21)				
	CB Marco Wilson (4)	WR A.J. Green (UFA-21 Cin)				
	LB Victor Dimukeje (6a)	CB Antonio Hamilton (FA-21)				
		OL Sean Harlow (FA-21)				
		DL Jonathan Ledbetter (FA-21)				
		QB Colt McCoy (UFA-21 NYG)				
		QB Trace McSorley (FA-21)				
		K Matt Prater (UFA-21 Det)				
		DL J.J. Watt (FA-21)				
2022	TE Trey McBride (2)	TE Stephen Anderson (UFA-22 LAC)	WR Robbie Anderson (TR-22 CAR)	OL Wyatt Davis (WV-22 NO)	OL Max Garcia (FA-22)	
	LB Myjai Sanders (3)	S Chris Banjo (FA-22)	WR Marquise Brown (TR-22 Bal)	DL Trysten Hill (WV-22 DAL)	OL Billy Price (FA-22)	
	LB Cameron Thomas (3)	RB Corey Clement (FA-22)	OL Cody Ford (TR-22 Buf)			
	RB Keaontay Ingram (6)	OL Rashaad Coward (FA-22)				
	OL Lecitus Smith (6)	LB Kamu Grugier-Hill (FA-22)				
	CB Christian Matthew (7a) LB Jesse Luketa (7b)	LB Ben Niemann (FA-22)				

LB Jesse Luketa (7b)

	3	

		(As of December 13, 202	22)		
	As	s Prepared by Team's Media Relatio OFFENSE	ons Departme	nt	
WR	10 DeAndre Hopkins	81 Robbie Anderson			
LT	79 Josh Jones				
LG	65 Rashaad Coward	72 Cody Ford			
С	53 Billy Price	64 Sean Harlow			
RG	75 Max Garcia	54 Lecitus Smith		66 Wyatt Davis	
RT	68 Kelvin Beachum				
TE	85 Trey McBride	89 Stephen Anderson			
WR	4 Rondale Moore	83 Greg Dortch			
WR	2 Marquise Brown	18 A.J. Green			
QB	1 Kyler Murray	12 Colt McCoy		19 Trace McSorley	
RB	6 James Conner	<u>30 Keaontay Ingram</u>		23 Corey Clement	
		DEFENSE			
DE	99 J.J. Watt	93 Jonathan Ledbetter			
NT	95 Leki Fotu				
DT	94 Zach Allen	98 Trysten Hill			
OLB	45 Dennis Gardeck	<u>41 Myjai Sanders</u>		52 Victor Dimukeje	
ILB	9 Isaiah Simmons	47 Ezekiel Turner	-or-	51 Tanner Vallejo	
ILB	25 Zaven Collins	56 Ben Niemann		57 Kamu Grugier-Hill	
OLB	44 Markus Golden	97 Cameron Thomas		<u>43 Jesse Luketa</u>	
СВ	7 Byron Murphy Jr.	35 Christian Matthew			
СВ	20 Marco Wilson	33 Antonio Hamilton			
S	34 Jalen Thompson	31 Chris Banjo			
S	3 Budda Baker	28 Charles Washington			
		SPECIALISTS			
К	5 Matt Prater				
Р	14 Andy Lee				
LS	46 Aaron Brewer				
н	14 Andy Lee				
KR	83 Greg Dortch				
PR	83 Greg Dortch	4 Rondale Moore			
		PRONUNCIATION GUIDE			
		CLEM-int			
		ruh-SHAAD dee-moo-KAY-gee		;	
		LECK-ee / FOH-too		······) ·····	
		KAH-moo / GREW-jay HILL			

NOTE: Rookies are underlined



CARDINALS ALPHABETICAL ROSTER

<mark>NO.</mark> 94	NAME Allon Zach	POS	нт 6-5	WT 285	DOB	EXP	COLLEGE Boston College	HOMETOWN	HOW ACQ D3-19
94 81	Allen, Zach Anderson, Robbie	DL WR	6-3	285 190	8/20/1997 5/9/1993	4 7	Boston College Temple	New Canaan, CT Fort Lauderdale, Fla.	TR-22 CAR
89	Anderson, Stephen	TE	6-3	230	1/30/1993	5	California	San Jose, CA	UFA-22 (LAC)
3	Baker, Budda	S	5-10	195	1/10/1996	6	Washington	Bellevue, WA	D2-17
31	Banjo, Chris	S	5-10	207	2/26/1990	10	SMU	Sugar Land, TX	FA-22
68	Beachum, Kelvin	OL	6-3	308	6/8/1989	11	SMU	Mexia, TX	FA-20
46	Brewer, Aaron	LS	6-5	232	7/5/1990	11	San Diego State	Fullerton, CA	FA-16
2	Brown, Marquise	WR	5-9	180	6/4/1997	4	Oklahoma	Hollywood, FL	TR-22 (Bal)
23	Clement, Corey	RB	5-10	227	11/2/1994	6	Wisconsin	Glassboro, NJ	FA-22
25	Collins, Zaven	LB	6-4	260	5/19/1999	2	Tulsa	Hominy, OK	D1-21
6	Conner, James	RB	6-1	233	5/5/1995	6	Pittsburgh	Erie, PA	UFA-21 (Pit)
65	Coward, Rashaad	OL	6-5	319	11/6/1994	5	Old Dominion Ohio State	Brooklyn, NY	FA-22
66 52	Davis, Wyatt Dimukeje, Victor	OL LB	6-4 6-2	315 262	2/17/1999 11/18/1999	2 2	Duke	Bellflower, CA Baltimore, MD	WV-22 (NO) D6a-21
83	Dortch, Greg	WR	5-7	175	5/29/1998	3	Wake Forest	Richmond, VA	FA-21
72	Ford, Cody	OL	6-3	329	12/28/1996	4	Oklahoma	Pineville, LA	TR-22 (Buf)
95	Fotu, Leki	DL	6-5	335	8/23/1998	3	Utah	West Valley City, UT	D4a-20
75	Garcia, Max	OL	6-4	309	11/9/1991	8	Florida	Norcross, GA	FA-22
45	Gardeck, Dennis	LB	6-0	232	8/9/1994	5	Sioux Falls	Lake in the Hills, IL	FA-18
44	Golden, Markus	LB	6-3	260	3/13/1991	8	Missouri	St. Louis, MO	TR-20 (NYG)
18	Green, A.J.	WR	6-4	210	7/31/1988	12	Georgia	Summerville, SC	UFA-21 (Cin)
57	Grugier-Hill, Kamu	LB	6-2	230	5/16/1994	7	Eastern Illinois	Papakolea, Hawaii	FA-22
33	Hamilton, Antonio	CB	6-0	195	1/24/1993	7	South Carolina State	Johnston, SC	FA-21
64 98	Harlow, Sean Hill, Trysten	OL DL	6-4 6-3	303 300	3/28/1995 3/25/1998	2 4	Oregon State Central Florida	San Clemente, CA Lee, Fla.	FA-21 WV-22 DAL
<u>98</u> 10	Hill, Trysten Hopkins, DeAndre	WR	6-3	212	6/6/1992	10	Clemson	Central, SC	
30	Ingram, Keaontay	RB	6-0	212	10/26/1999	R	USC	Carthage, TX	D6-22
79	Jones, Josh	OL	6-7	310	6/21/1997	3	Houston	Richmond, TX	D3-20
93	Ledbetter, Jonathan	DL	6-4	282	9/12/1997	1	Georgia	Tucker, GA	FA-21
14	Lee, Andy	Р	6-1	185	8/11/1982	19	Pittsburgh	Westminster, SC	FA-17
43	Luketa, Jesse	LB	6-3	253	1/15/1999	R	Penn State	Ottawa, Ontario	D7-22
35	Matthew, Christian	CB	6-2	195	10/26/1996	R	Valdosta State	Columbus, GA	D7-22
85	McBride, Trey	TE	6-4	246	11/22/1999	R	Colorado State	Fort Morgan, CO	D2-22
12	McCoy, Colt	QB	6-1	212	9/5/1986	13	Texas	Hobbs, NM	UFA-21 (NYG)
19	McSorley, Trace	QB	6-0	202	8/23/1995	3	Penn State	Ashburn, VA	FA-21
4 7	Moore, Rondale Murphy Jr., Byron	WR CB	5-7 5-11	181 190	6/9/2000 1/18/1998	2 4	Purdue Washington	New Albany, IN Scottsdale, AZ	D2-21 D2a-19
1	Murray, Kyler	QB	5-11	207	8/7/1997	4	Oklahoma	Allen, TX	D1-19
56	Niemann, Ben	LB	6-2	235	7/27/1995	5	lowa	Sycamore, IL	FA-22
5	Prater, Matt	К	5-10	201	8/10/1984	16	Central Florida	Estero, FL	UFA-21 (Det)
53	Price, Billy	OL	6-4	310	10/11/1994	5	Ohio State	Austintown, Ohio	FA-22
41	Sanders, Myjai	LB	6-5	248	7/12/1998	R	Cincinnati	Jacksonville, FL	D3-22
9	Simmons, Isaiah	LB	6-4	238	7/26/1998	3	Clemson	Olathe, KS	D1-20
54	Smith, Lecitus	OL	6-3	314	7/13/1998	R	Virginia Tech	Fitzgerald, GA	D6-22
97	Thomas, Cameron	LB	6-4	267	7/1/2000	R	San Diego State	Carlsbad, CA	D3-22
34	Thompson, Jalen	S	5-11 6-2	190	7/18/1998	4 5	Washington State	Downey, CA	SD5-19
47 51	Turner, Ezekiel Vallejo, Tanner	LB LB	6-2 6-1	214 230	6/9/1996 12/16/1994	5	Washington Boise State	Pasadena, MD Penn Valley, CA	FA-18 FA-19
28	Washington, Charles	S	5-10	192	3/10/1993	6	Fresno State	Inglewood, CA	WV-19 (Det)
99	Watt, J.J.	DL	6-5	288	3/22/1989	12	Wisconsin	Pewaukee, WI	FA-21
20	Wilson, Marco	СВ	6-0	191	3/3/1999	2	Florida	Fort Lauderdale, FL	D4-21
Injurad	Reserve (11)								
86	Ertz, Zach	TE	6-5	250	11/10/1990	10	Stanford	Danville, CA	TR-21 (Phi)
78	Hayes, Marquis	OL	6-5	318	2/14/1999	R	Oklahoma	St. Louis, MO	D7-22
76	Hernandez, Will	OL	6-3	332	9/2/1995	5	UTEP	Las Vegas, NV	UFA-22 (NYG)
61	Hudson, Rodney	OL	6-2	315	7/12/1989	12	Florida State	Mobile, AL	TR-21 (LV)
74	Humphries, D.J.	OL	6-5	307	12/28/1993	7	Florida	Union, SC	D1-15
90	Lawrence, Rashard	DL	6-2	308	8/27/1998	3	LSU	Monroe, LA	D4b-20
66	Miles, Josh	OL	6-5	325	1/4/1996	3	Morgan State	Baltimore, MD	D7a-19
67	Pugh, Justin	OL	6-5	311	8/15/1990	10	Syracuse	Holland, PA	UFA-18 (NYG)
59 12	Vigil, Nick Waslay, Antoina	LB WR	6-2 6-4	235	8/20/1993 10/22/1997	7	Utah State	Plain City, UT	UFA-22 (Min)
<u>13</u> 24	Wesley, Antoine Williams, Darrel	RB	6-4 5-11	206 219	4/15/1995	2	Texas Tech LSU	Cibolo, TX Marrero, La.	FA-21 FA-22
		١٨D	2-11	213	-1 13/1333	Э	200	Marrero, La.	17.44
	Squad (16)		-		4/7/4007				54.24
82 60	Baccellia, Andre	WR	5-10	175	1/7/1997	1	Washington	Thousand Oaks, CA	FA-21
69 15	Banks, Eric Cooper, Pharoh	DL WR	6-5 5-11	289 208	1/30/1998 3/7/1995	3 5	Texas-San Antonio South Carolina	Memphis, Tenn. Havelock, NC	FA-22 FA-19
15 50	Davenport, Julien	T	5-11 6-7	315	1/9/1995	5	Bucknell	Paulsboro, NJ	FA-19 FA-22
91	Dogbe, Michael	DL	6-3	280	5/5/1996	4	Temple	Morris Plains, NJ	D7b-19
27	Hairston, Nate	CB	6-0	185	6/30/1994	5	Temple	Frederick, MD	FA '22
36	Hughes, JuJu	S	5-11	191	7/19/1998	3	Fresno State	Lemoore, Calif.	FA-22
96	Jones, Manny	DL	6-4	290	6/6/1999	R	Colorado State	Cartersville, GA	UDFA-22
55	Lynch, Blake	LB	6-3	233	2/14/1997	3	Baylor	Gilmer, TX	FA-'22
60	Martin, Koda	OL	6-6	304	8/21/1995	1	Syracuse	Manvel, TX	FA-20
49	Pierce Jr., Chris	TE	6-3	230	11/2/1998	R	Vanderbilt	Smithfield, VA	UDFA-22
32 70	Thomas, Josh Traore, Badara	S	6-0 6-7	205	11/19/1996	2	Appalachian State	Montgomery, AL	
70 87	Traore, Badara Williams, Maxx	OL TE	6-7 6-4	327 252	3/12/1997 4/12/1994	3 8	LSU Minnesota	Boston, Mass. Waconia, MN	UDFA-20 UFA-19 (Bal)
87 22	Williams, Ty'Son	RB	6-4 6-0	252	9/20/1996	8	BYU	Sumter, SC	FA-22
84	Wims, Javon	WR	6-4	220	9/11/1994	5	Georgia	Carol City, Fla.	FA-'22
			J T		-, -1, 1004	5	0		
	ional Player Pathway/PS Exemp		6 5	262	7/24/1007	4	No Collogo	Vionno Austria	EA 21
80	Seikovits, Bernhard	TE	6-5	262	7/24/1997	1	No College	Vienna, Austria	FA-21
	Squad/Injured Reserve (2)		_						
73	Simmons, Lachavious	OL	6-5	319	9/12/1996	3	Tennessee State	Selma, Ala.	FA-22
92	Woods, Antwaun	DL	6-1	307	1/3/1993	7	USC	Los Angeles, CA	FA-22

CARDINALS NUMERICAL ROSTER

NO.	NAME	POS	HT	WT	DOB	EXP	COLLEGE	HOW ACQ
1	Kyler Murray	QB	5-10	207	8/7/1997	4	Oklahoma	D1-19
2	Marquise Brown	WR	5-9	180	6/4/1997	4	Oklahoma	TR-22 (Bal)
3	Budda Baker	S	5-10	195	1/10/1996	6	Washington	D2-17
4	Rondale Moore	WR	5-7	181	6/9/2000	2	Purdue	D2-21
5	Matt Prater	К	5-10	201	8/10/1984	16	Central Florida	UFA-21 (Det)
6	James Conner	RB	6-1	233	5/5/1995	6	Pittsburgh	UFA-21 (Pit)
7	Byron Murphy Jr.	CB	5-11	190	1/18/1998	4	Washington	D2a-19
9	Isaiah Simmons	LB	6-4	238	7/26/1998	3	Clemson	D1-20
10	DeAndre Hopkins	WR	6-1	212	6/6/1992	10	Clemson	TR-20 (Hou)
12	Colt McCoy	QB	6-1	212	9/5/1986	13	Texas	UFA-21 (NYG)
14	Andy Lee	P	6-1	185	8/11/1982	19	Pittsburgh	FA-17
18	A.J. Green	WR	6-4	210	7/31/1988	12	Georgia	UFA-21 (Cin)
19	Trace McSorley	QB	6-0	202	8/23/1995	3	Penn State	FA-21
20	Marco Wilson	CB	6-0	191	3/3/1999	2	Florida	D4-21
23	Corey Clement	RB	5-10	227	11/2/1994	6	Wisconsin	FA-22
25	Zaven Collins	LB	6-4	260	5/19/1999	2	Tulsa	D1-21
28	Charles Washington	S	5-10	192	3/10/1993	6	Fresno State	WV-19 (Det)
30	Keaontay Ingram	RB	6-0	221	10/26/1999	R	USC	D6-22
31	Chris Banjo	S	5-10	207	2/26/1990	10	SMU	FA-22
33	Antonio Hamilton	CB	6-0	195	1/24/1993	7	South Carolina State	FA-21
34	Jalen Thompson	S	5-11	190	7/18/1998	4	Washington State	SD5-19
35	Christian Matthew	CB	6-2	195	10/26/1996	R	Valdosta State	D7-22
41	Myjai Sanders	LB	6-5	248	7/12/1998	R	Cincinnati	D3-22
43	Jesse Luketa	LB	6-3	248	1/15/1999	R	Penn State	D3-22 D7-22
44	Markus Golden	LB	6-3	260	3/13/1991	8	Missouri	TR-20 (NYG)
44 45	Dennis Gardeck	LB	6-0	232	8/9/1994	5	Sioux Falls	FA-18
46	Aaron Brewer	LB	6-5	232	7/5/1990	11		FA-18 FA-16
40	Ezekiel Turner	LS	6-2	252 214			San Diego State	
47 51	Tanner Vallejo	LB	6-2 6-1	214	6/9/1996 12/16/1994	5 6	Washington Boise State	FA-18 FA-19
51 52	-	LB	6-1 6-2	230		2	Duke	D6a-21
	Victor Dimukeje		-		11/18/1999			
53	Billy Price Lecitus Smith	OL	6-4	310	10/11/1994	5	Ohio State	FA-22
54		OL	6-3	314	7/13/1998	R	Virginia Tech	D6-22
56	Ben Niemann	LB	6-2	235	7/27/1995	5	lowa	FA-22
57	Kamu Grugier-Hill	LB	6-2	230	5/16/1994	7	Eastern Illinois	FA-22
64	Sean Harlow	OL	6-4	303	3/28/1995	2	Oregon State	FA-21
65 66	Rashaad Coward	OL	6-5	319	11/6/1994	5	Old Dominion	FA-22
66	Wyatt Davis	OL	6-4	315	2/17/1999	2	Ohio State	WV-22 (NO)
68	Kelvin Beachum	OL	6-3	308	6/8/1989	11	SMU	FA-20
72	Cody Ford	OL	6-3	329	12/28/1996	4	Oklahoma	TR-22 (Buf)
75	Max Garcia		6-4	309	11/9/1991	8	Florida	FA-22
79	Josh Jones	OL	6-7	310	6/21/1997	3	Houston	D3-20
81	Robbie Anderson	WR	6-3	190	5/9/1993	7	Temple	TR-22 CAR
83	Greg Dortch	WR	5-7	175	5/29/1998	3	Wake Forest	FA-21
85	Trey McBride	TE	6-4	246	11/22/1999	R	Colorado State	D2-22
89	Stephen Anderson	TE	6-3	230	1/30/1993	5	California	UFA-22 (LAC)
93	Jonathan Ledbetter	DL	6-4	282	9/12/1997	1	Georgia	FA-21
94	Zach Allen	DL	6-5	285	8/20/1997	4	Boston College	D3-19
95	Leki Fotu	DL	6-5	335	8/23/1998	3	Utah	D4a-20
97	Cameron Thomas	LB	6-4	267	7/1/2000	R	San Diego State	D3-22
98	Trysten Hill	DL	6-3	300	3/25/1998	4	Central Florida	WV-22 DAL
99	J.J. Watt	DL	6-5	288	3/22/1989	12	Wisconsin	FA-21

COACHING STAFF

HEAD COACH: Kliff Kingsbury

ASSISTANTS:

Assistants: Jeff Rodgers (Asst. Head Coach/Special Teams Coordinator), Shawn Jefferson (Associate Head Coach/Wide Receivers), Vance Joseph (Defensive Coordinator), Cam Turner (Co-Pass Game Coordinator/Quarterbacks), Spencer Whipple (Co-Pass Game Coordinator), Kenny Bell (Chief of Staff/Offensive Asst.), Mike Bercovici (Offensive Asst.), Ronald Booker (Defensive Asst.), Charlie Bullen (Outside Linebackers), Matt Burke (Defensive Line), Bill Davis (Linebackers), Devin Fitzsimmons (Asst. Special Teams), Rob Grosso (Defensive Quality Control), Steve Heiden (Tight Ends), Rusty McKinney (Defensive Asst.), Buddy Morris (Strength & Conditioning), Brian Natkin (Asst. Offensive Line), Mark Naylor (Asst. Strength and Conditioning), Marcus Robertson (Defensive Backs), Connor Senger (Bill Bidwill Fellowship/QBs), Greg Williams (Cornerbacks)

Witz Witz <th< th=""><th>1 0. 0.4 W.1 W.3 <thw.3< th=""> <thw.3< th=""> <thw.3< th=""></thw.3<></thw.3<></thw.3<></th><th></th><th></th><th></th><th></th><th></th><th></th><th>2022 NFL</th><th></th><th>IDNA</th><th>SDN</th><th>AND</th><th>SCHE</th><th>STANDINGS AND SCHEDULE</th><th></th><th></th><th></th><th></th><th></th><th></th><th></th><th></th></th<>	1 0. 0.4 W.1 W.3 <thw.3< th=""> <thw.3< th=""> <thw.3< th=""></thw.3<></thw.3<></thw.3<>							2022 NFL		IDNA	SDN	AND	SCHE	STANDINGS AND SCHEDULE								
31 71 3124 41 M3 144 314 414 314 414 314 414 314 414 314 414 314 414 314 414 314 414 314 3	31 71 31 71 31 71 31 71 31<		č F					W/k d	1/// F	WIK 6	VVIk 7	1/// 8				Mk 12		W/k 14	11 JE	W/k 16	W/k 17	W/k 18
3:1 3:1 GI GIM <thgim< th=""> <thgim< th=""> <thgim< th=""></thgim<></thgim<></thgim<>	3:3 3:6 0:0 atty<								at ARI	DAL	BYE					GB		at NYG	at CHI	at DAL	NO	ΒλN
12-1 14-11 M2 are refer in an and refer in the model in a model in	12) 14) 110 <td></td> <td>0 3-</td> <td>1 7-3</td> <td>3 TB</td> <td>CIN</td> <td>at NYG</td> <td></td> <td>at LAR</td> <td>at PHI</td> <td>DET</td> <td></td> <td></td> <td></td> <td>t MIN</td> <td>NYG</td> <td>IND</td> <td>HOU</td> <td>at JAX</td> <td>IHd</td> <td>at TEN</td> <td>KC</td>		0 3-	1 7-3	3 TB	CIN	at NYG		at LAR	at PHI	DET				t MIN	NYG	IND	HOU	at JAX	IHd	at TEN	KC
Div Cold Mixt	03:3 33:1 1:1:1:1:1:1:1:1:1:1:1:1:1:1:1:1:1:1:1:		1 1-2						TEN	at CHI	GB	at IND			t HOU	ATL	at NYG	BYE	DγG	at SF	CLE	DAL
00 cont With W	0 0		1 0-3				DAL	<u>CHI</u>	at GB	BAL		at SEA				at DAL	WSH	PHI	at WSH	at MIN	IND	at PHI
31 53 68 31 74 10 121 1210 1210 1210 1210 1210 1210 1	31 53 63 87 74 163 87 74 164 75 164 7		Т Di		.		Wk 3	Wk 4	Wk 5	Wk 6	Wk 7	Wk 8	-			Wk 12	Wk 13	Wk 14	Wk 15	Wk 16	Wk 17	Wk 18
0 3:1 5:4 11:0 W:0 at NIN S:A NIN S:A NIN S:A NIN S:A NIN S:A NIN S:A NIN S:A NIN S:A NIN S:A NIN S:A NIN S:A NIN S:A NIN S:A NIN NIN S:A NIN NIN S:A NIN NIN S:A NIN </td <td>0 3-5 4-10 WB W</td> <td></td> <td></td> <td></td> <td></td> <td></td> <td></td> <td></td> <td></td> <td>at MIA</td> <td>ВҮЕ</td> <td></td> <td></td> <td>t BUF</td> <td>DAL</td> <td>NE</td> <td><u>[YN</u></td> <td>at DET</td> <td>IND</td> <td>ΝΥG</td> <td>at GB</td> <td>at CHI</td>	0 3-5 4-10 WB W									at MIA	ВҮЕ			t BUF	DAL	NE	<u>[YN</u>	at DET	IND	ΝΥG	at GB	at CHI
0 2 3 45 3 40 M 4 M 5 40 M 4 M 5 M 4 M 4 M 5 M 4 M 4 M 7 M 4 M 4 M 4 M 4 M 4 M 4 M 4	0 1 2 3 4 3 10 3 10		0 3-	1 5-4			at MIN		at NE	ВҮЕ	at DAL	MIA			t NYG	BUF	XAL	MIN	at NYJ	at CAR	CHI	at GB
0 0	0 0		0 2-				at TB		ΝΥG							at PHI	at CHI	BYE	LAR	at MIA	MIN	DE
1 Div Orit With Wit	1 0	~							at MIN	WSH			MIA			at NYJ	GB	BYE	IHI	BUF	at DET	MIN
0 3:1 6:3 2:10.1	31 53 51<		TDi		<u> </u>				Wk 5	Wk 6		Wk 8				Wk 12	Wk 13	Wk 14	Wk 15	Wk 16	Wk 17	Wk 18
0 3:1 4:5 CIE artNa Mice ArtNa	0 31 45 CIC at/NG MG MG SF at/NG MG SF at/NG MG SF at/NG MG							KC	ATL		at CAR	BAL				at CLE	NO	at SF	CIN	at ARI	CAR	at ATL
0 13 45 N0 at/R R*E at/R M*E at/R M*E at/R M*E	0 13 45 N0 at/A MC	∞						ARI	SF		TΒ					DEN	BYE	at SEA	PIT	DET	at TB	at NO
0 13 36 at/li 16 at/li strint Mit strint Mit strint Mit strint Mit strint Mit strint Mit strint Mit strint Mit strint Mit strint Mit strint Mit	0 13 6 6 14.1 15.0 6 14.1 15.0 6 14.1 15.0 6 14.1 15.0 16.1 <	∞							at TB		at CIN					at WSH	PIT	BYE	at NO	at BAL	ARI	TB
T 0k 0cf WT WC WC WC WC WC WC WC WC WC WC WC WC WC	T Div Ordit With Wi	б							SEA		at ARI	Z				at SF	at TB	BYE	ATL	at CLE	at PHI	CAR
0 12 atch is atch atch is atch	0 1 5 0 1 5 0 1	_	TDi						Wk 5		Wk 7	Wk 8					Wk 13	Wk 14	Wk 15	Wk 16	Wk 17	Wk 18
0 31 55 DEN at 5 ATL at DEN at AD AD AD	0 3 5 EW 6F TL AT AFC ML AFL AT AFL AT AFL AT AFL AT AFL AT AFL AT AFL AT AFL AT <	4							at CAR	at ATL		at LAR					MIA	B	at SEA	WSH	at LV	ARI
0 1 3-6 K att Att att S L Att att S Att att S Att att S Att att S Att att< S Att att S att S Att Att S S Att S S Att S S Att S S Att S S Att S S Att S S Att S	0 1 3 6 41 3 6 41 3 5 41 3 41 3 41 3 6 41 3 6 41 3 6 41 3 41 41 41 41 41 41 41 41 41	9	0 3-				ATL			ARI					ВҮЕ	Z	at LAR	CAR	SF	at KC	ΓλΝ	LAR
7 24 34 7 BUF ATI aTRI aTRI aTRI aTRI DAL CAR BYE SF aTR ATRI ATRI ATRI ATT ATT ATT ATT ATT ATT ATT ATT ATT AT	02537BUFATIatARatSFDAICARBYFSFat BABYFSFDAICARSFDAICARSFDAICARSFDAICARSFDAISFDAISFDAISFDAISFDAISFDAISFDAISFDAISFDAISFDAISFDAIDAISFDAIDAISFDAIDAIDAIDAISFDAI<	6	0 1				LAR			at SEA					SF	LAC	ВҮЕ	NE	at DEN	TB	at ATL	at SF
TDivConfWit1Wit2Wit3Wit3Wit4Wit5Wit3Wit4Wit3Wit4Wit15Wit16Wit13Wit16Wit	T DV Conf Wt1 Wt2 TEN TEN Wt3 Wt3 Wt3 Wt5 Wt5 Wt5 Wt3 Wt1 Wt12 Wt13 Wt13 Wt14 Wt15 Wt16 Wt16 Wt16 Wt16 Wt16 Wt16 Wt16 Wt16	6					at ARI			CAR			at TB			at KC	SEA		at GB	DEN	at LAC	at SE
02.27.2 at Mat	02272 c1.01 <t< td=""><td>_</td><td>T Di</td><td></td><td></td><td></td><td>Wk 3</td><td></td><td></td><td>Wk 6</td><td>2</td><td>Wk 8</td><td></td><td></td><td></td><td>Wk 12</td><td>Wk 13</td><td>Wk 14</td><td>Wk 15</td><td>Wk 16</td><td>Wk 17</td><td>Wk 18</td></t<>	_	T Di				Wk 3			Wk 6	2	Wk 8				Wk 12	Wk 13	Wk 14	Wk 15	Wk 16	Wk 17	Wk 18
02-16-3MEat BALBUFat CIUat NUMINPTat CUTat CUTat NUat CUTat	02:16:3 ife <td>с</td> <td></td> <td></td> <td></td> <td></td> <td>at MIA</td> <td></td> <td>PIT</td> <td>at KC</td> <td></td> <td></td> <td></td> <td></td> <td></td> <td>at DET</td> <td>at NE</td> <td>ΓλΝ</td> <td>MIA</td> <td>at CHI</td> <td>at CIN</td> <td>NE</td>	с					at MIA		PIT	at KC						at DET	at NE	ΓλΝ	MIA	at CHI	at CIN	NE
02-25-3at MIAat PIIBAIat GSDETat CLCCHat MYAINDBVFat MINBUFat MINat UVCINMMA02-35-5BAIat CLCCINat PIIMMAAt SWK5WK5WK5WK1WK12WK13MK14WK151DivConfWK1WK2WK3WK4WK5WK5WK5WK1WK12WK13WK16MK1703-06-3at NY1PIIat NY1BUFat NY1at NY1at NY1at NY2At NY1MK12WK13WK16MK1702-35-3at NY1PIIat NY1BUFat NY1at NY1at NY2at NY2At NY1at NY2MK16WK1702-35-3at CINWK11WK2WK3WK4WK12WK13WK14WK12WK13WK1402-35-4WY1WY2WK3WK4WK12WK13WK14WK12WK13WK1401-32-7at CINWK13WK14WK13WK13WK14WK13WK14WK1311-1-11-6-1INDat NYWK14WK13WK14WK13WK14WK13WK14WK1311-1-11-6-1INDat NYWK14WK13WK14WK13WK14WK13WK14WK1311-1-11-6-1INDat	02.25.3atMid atPIT BvIatGB DETAtMidatCIE CHI atMidatCIE CHI atMidatCIE CHI atMidatCIEatMidatCIEatMidatCIEatMidatCIEatMidatCIEatMidat	ഹ	0 2-					at CIN	at NYJ	MIN						ПОН	at SF	at LAC	at BUF	GB	at NE	NΥ
02:35:5BALatCLCINatPLMAatCBatCBMAatCBatCBMAatCBMAatCBMAatCBMAatCBMAatCBMAatCBMAatCBMAatCBMAatCBMAatCBMAatCBMAatCBMAatCBMAatCBMAatCBMAMAMAatCBMA<	02:35:40:4<	9						at GB	DET	at CLE						at MIN	BUF	at ARI	at LV	CIN	MIA	at BU
TDivConfWt1Wt2Wt3Wt4Wt5Wt6Wt7Wt8Wt9Wt10Wt11Wt12Wt13Wt14Wt15Wt16Wt16Wt160236-3atNYMiAatNDiratNYDiratNYDiratNYDiratNYMiAMiA<	TDivGorifWt1Wt2Wt3Wt4Wt5Wt6Wt7Wt8Wt3Wt1Wt12Wt13Wt13Wt14Wt15Wt16Wt16Wt1603:36:3atNYMIAatN1BUFCINatN4CICat N4CICat N4DENat PITat CICAT1PIT02:35:3pTat N1pTat N1DTat N1pTat N1at N1pTat CICAT1NN02:37at CINN1pTat N1at N1at N1at N1at N1at N1at N1at N1m1at N101:32:7at CINN1pTat CINN1at N1at N1at N1m1at N1m1at N111:11:4N1N1m1at N1m1at N1m1m1m1m1m111:11:6N1N1m1at N1m1m1m1m1m1m1m111:11:6N1N1N1m1m1m1m1m1m1m1m111:1-11:6N1N1N1N1N1N1N1N1m1m1m111:1-11:6N1N1N1N1N1N1N1N1N1N1N1m111:1-11:6N1N1 <td>9</td> <td></td> <td></td> <td></td> <td></td> <td></td> <td>at PIT</td> <td>MIA</td> <td></td> <td>at DEN</td> <td>NE</td> <td></td> <td></td> <td></td> <td></td> <td></td> <td>at BUF</td> <td>DET</td> <td>JAX</td> <td>at SEA</td> <td>at MIA</td>	9						at PIT	MIA		at DEN	NE						at BUF	DET	JAX	at SEA	at MIA
03-06-3 atN1 MIA atNE BUF CIN atNYG CIEatTBatNO BYF CANatPITatCIEATI PIT02-35-3PITatDAL atN1MIA atBAL ATUATI atCIE ATIatPITatPITatCIEATI atBAL02-33-7 atCAR NY1 PIT atATLLACNEatBAL CINatPITatPITBALATUBALATUBALATUBALATUBALATUBALATUBALATUBALATUBALATUBALATUBALATUBALATUBALATUBALATUBALATUA	03:06:3 invi Mid inviinv	_	T Di				Wk 3	Wk 4	Wk 5		Wk 7	Wk 8				Wk 12	Wk 13	Wk 14	Wk 15	Wk 16	Wk 17	Wk 18
02-36-3PITat DALat NJat BALat AALbt CAbt ABALctrcAAat BALctrat AAat AALbt AAat AAbt AAat AAbt AAat AAbt AAat AAbt AAat AAbt AA <td>02-36-3PITat DALat NUMIAat BALat NUmIAat BALat NUmIAat BALat NUmIAat BALat NUmIAat BALat NUmIAat BALmIAat BALmIAat BALmIAat BALmIAat BALmIAat BALmIAat BALmIAat BALmIAat BALmIAat BALmIAat BALmIAat BALmIAat BALmIAat BALmIAat BALmIAat BALmIAat BALmIAat BALmIA<</td> <td>4</td> <td></td> <td></td> <td></td> <td></td> <td>at NE</td> <td></td> <td></td> <td>at NYG</td> <td>CLE</td> <td></td> <td></td> <td></td> <td></td> <td>at JAX</td> <td>DEN</td> <td>at PIT</td> <td>at CLE</td> <td>ATL</td> <td>PIT</td> <td>at Cl</td>	02-36-3PITat DALat NUMIAat BALat NUmIAat BALat NUmIAat BALat NUmIAat BALat NUmIAat BALat NUmIAat BALmIAat BALmIAat BALmIAat BALmIAat BALmIAat BALmIAat BALmIAat BALmIAat BALmIAat BALmIAat BALmIAat BALmIAat BALmIAat BALmIAat BALmIAat BALmIAat BALmIAat BALmIA<	4					at NE			at NYG	CLE					at JAX	DEN	at PIT	at CLE	ATL	PIT	at Cl
02-23-7 atCAR NY1 PIT atATLLACNEatBAL CIN BYEatMIAatBUF TBatMIOU atCNBALNOatWSH01-32-7 atCN NEatCLENY1atBUF TB atMIAatPHIBYE NOCINatMOU atCNBALNCatBAL1DivConfWK1WK2WK3WK5WK5WK1WK10WK11WK12WK16WK16WK1703-15-4NY6atBUFLV atNDatND atNDatNDatNDatNDatNDatN16WK1703-15-4NY6atBUFLV atND atNDatNDatNDatN10atN16MK1711-1-11-6-1INDatD atND atNDatNDatN10atN16WK17WK1MK1MK12MK16MK1711-1-11-6-1INDatDEN atND atN10atN10atN10atN16MK17MK12MK13MK16MK1711-1-11-6-1INDatDEN atN19batN16batN16batN16 </td <td>02-23-7at CORNY1PITat ATILACNEat BUFCINat BUFTBat MIAat PIIBYEat MIAat BUFTBat MIDat CINat MIAat CINat MIAat CINat MIAat CINat MIAat CINat MIAat CINat MIAat CINat MIAat CINat MIAat CINat MIAat CINat MIAat CINat MIAat CINat MIAat CINat</td> <td>4</td> <td>0 2-</td> <td></td> <td></td> <td></td> <td></td> <td></td> <td>at BAL</td> <td>at NO</td> <td>ATL</td> <td>at CLE</td> <td></td> <td></td> <td></td> <td>at TEN</td> <td>KC</td> <td>CLE</td> <td>at TB</td> <td>at NE</td> <td>BUF</td> <td>BAL</td>	02-23-7 at COR NY1 PIT at ATILACNEat BUF CIN at BUF TB at MIAat PIIBYEat MIAat BUF TB at MIDat CINat MIAat CINat MIAat CINat MIAat CINat MIAat CINat MIAat CINat MIAat CINat MIAat CINat MIAat CINat MIAat CINat MIAat CINat MIAat CINat MIAat CINat	4	0 2-						at BAL	at NO	ATL	at CLE				at TEN	KC	CLE	at TB	at NE	BUF	BAL
01-32-7atCINNEat CLENY1at BUFTBat MIAat PHIBYENOCINat MIABALat CARLVat BALTDivConfWk1Wk2Wk3Wk4Wk5Wk6Wk7Wk8Wk1Wk13Wk13Wk14Wk 15Wk 16Wk1703-15-4NYGat BUFLVat INDat VK1Wk3Wk4Wk3Wk4Wk17Wk 13Wk 16Wk 16Wk 1703-15-4at WSHMDat INDat MOUat NDat HOUat KCDENat KCDENat KCDENat KCHOUat N13at HOUat N13at HOU11-3-14-5-1CLEat JNDat CHHOUat NDat NDat NDat N1at N13at HOU11-3-14-5-1CLEat JNDat NDat NDat NDat NDat NDat NDat NDat NDat ND11-1-11-6-1INDat CHLVat NDat NDat NDat NDat NDat NDat NDat ND11-1-11-6-1INDat CHLVat NDMK1MK1MK1MK1MK1MK111-1-11-6-1INDat CHLVat NDMK1MK1MK1MK1MK1MK111-1-11-6-1INDat NDat NDMK1MK1	01-32-7atCINVatCLNVatBUFTBatMIatPUBYNOCINatINDatATIBALBALNCNVatBAL1DivCoritWt1Wt2Wt3Wt4Wt5Wt6Wt7Wt8Wt9Wt10Wt13Wt13Wt16Wt16Wt16Wt1603-15-4NVGatBUFLVatINDatM1Mt2Wt3Wt6Wt7Wt8Wt6Wt10Wt13Wt16Wt16Wt16Wt1303-15-4atVSHNDatIACatPHHOUatNDatFHOUatNDatHOUatKCBYatATIWt13Wt13Wt16Wt13Wt16Wt1711-3-11-5-1IVDatDENatPENJAYBYEatNDatNCBYEatNDatNCBYEatNDatNCBYEBYEatNCBYEatNCBYEB	∞	0 2-				PIT		LAC	NE	at BAL	CIN			t BUF		at HOU	at CIN	BAL	NO	at WSH	at PIT
IDivConfWtMt </td <td>IDivConfWt<!--</td--><td>∞</td><td></td><td></td><td></td><td></td><td>at CLE</td><td></td><td>at BUF</td><td><u>1</u>8</td><td>at MIA</td><td>at PHI</td><td>ВҮЕ</td><td>NO</td><td></td><td></td><td>at ATL</td><td>BAL</td><td>at CAR</td><td>۲۷</td><td>at BAL</td><td>CLE</td></td>	IDivConfWt </td <td>∞</td> <td></td> <td></td> <td></td> <td></td> <td>at CLE</td> <td></td> <td>at BUF</td> <td><u>1</u>8</td> <td>at MIA</td> <td>at PHI</td> <td>ВҮЕ</td> <td>NO</td> <td></td> <td></td> <td>at ATL</td> <td>BAL</td> <td>at CAR</td> <td>۲۷</td> <td>at BAL</td> <td>CLE</td>	∞					at CLE		at BUF	<u>1</u> 8	at MIA	at PHI	ВҮЕ	NO			at ATL	BAL	at CAR	۲۷	at BAL	CLE
0 3-1 5-4 NYG at BUF <u>LV</u> at ND at WSH BYC DN at CO at CO at CB CIN at PH1 JAX at LAC HOU DAL 0 1-2 4-4 at WSH MD at LAC at PH1 HOU at IND NYG DFN <u>at KC</u> BAL at DFT at LAC HOU DAL 1 1-3-1 1-5-1 <i>LC</i> at JAX LC TEN <u>at DEN</u> JAX at TEN WSH at KC BYE BAL At NI At NY At NY a	03-15-4NYGat BUF <u>LV</u> at NDat NDat NDat NDat NDat NDat NDat NDat NDat NDat NDat NDat NDat NDat NDDAL01-24-4at WSHNDat LACat PHIHOUat NDNYGDEN <u>LV</u> at KCBNat DETat DADALAt NYIat NYIat NYI11-3-11-6-1iNDat DENat DEN <u>At NSH</u> MKBMK1MK1PHIPHIPHIPHIPALat NYIat NYIat NYI11-1-11-6-1iNDat DENat DEN <u>At NSH</u> MK2MK1MK1MK1MK1MK1MK111-1-11-6-1iNDat RNwithMK1MK1MK1MK1MK1MK1MK111-1-11-6-1iNDwithMK2WK3MK1MK1MK1MK1MK1MK111-1-11-6-1iNDwithwithWK1WK1WK1WK1MK1MK1MK111-1-11-6-1iNDwithWK1WK1WK1WK1WK1WK1MK1MK111-1-1i-6-1WK1WK1WK1WK1WK1WK1WK1WK1MK111-1-1i-6-1WK1WK1WK1WK1WK1WK1WK1WK1WK111-1-1i-6-1<	_	TDi						Wk 5	Wk 6	Wk 7	Wk 8					Wk 13	Wk 14	Wk 15	Wk 16	Wk 17	Wk 18
0 1-2 4-4 at WSH <u>mL</u> at HU HOU at IND wit wit at KC BAL at DET at TEN DAL at NYJ at NYJ at HOU 1 1-3-1 4-5-1 <i>CLE</i> at JXX <u>KC</u> TEN <u>at DEN</u> JXX at TEN WSH at NC BHL PHI PHI PHI PHI PHI PHI PHI BTA LX at NYIN LAC LAC	0 1-2 44 at WSH MD at HD at ND	9							at WSH	ВҮЕ		at HOU			at GB	CIN	at PHI	JAX	at LAC	ПОН	DAL	at JA
1 1-3-1 4-5-1 <i>CLE</i> at JAX <i>KC</i> TEN <i>at</i> TEN WSH at N <i>at</i> LV PHI PHI PHI PHI PHI PHI at DAL BYE at MIN LAC at NYG 1 1-1-1 1-6-1 <i>IND</i> at DEN at CHI LAC <i>at JAX</i> BYE at LV TEN PHI at NYG WSH at DAL BYE at LV TEN PHI at NYG WSH at DAL KC at TEN LAX At N MS1 MK13 MK14 MK15 MK16 MK17 JAX 1 Div Conf WK1 WK2 WK3 WK9 WK10 WK11 WK12 WK16 WK16 MK17 JAX	1 1-3-1 4-5-1 CLE at JAX KC TEN at TEN WSH at N at LV PHI PHI PHI PHI PHI BYE at MIN LAC at NVG 1 1-1-1 1-6-1 IVD at DEN at CHI LAC at DEN MXH WKB WK9 WK10 WK11 WK12 WK16 WK16 MK17 MK1 WK11 WK12 WK16 WK16 WK17 MK10 WK11 WK16 WK16 WK16 WK17 MK11 WK11 WK12 WK16 WK16 WK16 WK16 WK16 WK16 MK17 MK16 MK17 MK17 MK11 WK11 WK16 WK16 M	∞	0 1				at LAC		NOH	at IND	NΥG	DEN		at KC	вуе		at DET	at TEN	DAL	at NYJ	at HOU	TEN
1 1-1-1 1-6-1 IVD at DEN at CHI LAC at LJX BYE at LV TEN PHI at N/G WSH at MIA CE at TBAL KC at TEN JAX 1 Div Conf Wk1 Wk2 Wk3 Wk4 Wk5 Wk6 Wk7 Wk8 Wk10 Wk11 Wk12 Wk13 Wk14 Wk16 Wk17 0 4-0 7-6-3 at ARI LAC at TNO at FR LV BVF AF IN At IA Wk15 Wk16 Wk17 Mk17 0 4-0 7-6-3 at ARI LAC at TB LV BUF at SF EV IA at IAC LA Mk16 Wk17 Mk17 Mk17 Mk17 Mk17 Mk17 Mk17 Mk17 Mk17 Mk17 Mk17 Mk17 Mk17 Mk17 Mk17 Mk16 Mk17 Mk17 Mk17 Mk17 Mk17 Mk17 Mk17 Mk17 Mk17 Mk17 Mk17 Mk17 Mk17 Mk18 Mk101 <	1 1-1-1 1-6-1 IVD at DEN at CHI LAC at LAC by at LAC by at DEN by at CHI LAC at LAC by at LAC </td <td>∞</td> <td>1 1-3</td> <td></td> <td></td> <td></td> <td></td> <td></td> <td>at DEN</td> <td>JAX</td> <td>at TEN</td> <td></td> <td></td> <td>at LV</td> <td>РНI</td> <td>PIT</td> <td>at DAL</td> <td>BYE</td> <td>at MIN</td> <td>LAC</td> <td>at NYG</td> <td>NOH</td>	∞	1 1-3						at DEN	JAX	at TEN			at LV	РНI	PIT	at DAL	BYE	at MIN	LAC	at NYG	NOH
T Div Conf Wk1 Wk2 Wk3 Wk4 Wk5 Wk6 Wk7 Wk8 Wk9 Wk10 Wk11 Wk13 Wk14 Wk15 Wk16 Wk17 0 4-0 7-6-3 at ARI LAC at IND at TB LV BUF at SF BYF LAX at LAC LAR at CIN at HOU SFA DFN 0 2-3 5-4 LV at KC JAX at HOU at CIE DEN SFA BYF at ATI at SF KC at ARI at HOU SFA DEN 0 2-3 5-4 LV at KC JAX BYF at ATI at SF KC at ARI at LV MIA TEN TEN DR 0 3-2 4-5 at SFA HOU at LV IND at LAC NY at JAX IND at SEA LAC at PIN at PIN LAR At PIN SF 0 0-4 2-8 at SEA HOU st LAC NY at LAX ND at LAR at LAR at LAR	T Div Conf Wk1 Wk2 Wk3 Wk4 Wk5 Wk6 Wk7 Wk8 Wk9 Wk11 Wk12 Wk13 Wk14 Wk15 Wk16 Wk17 0 4-0 7-6-3 at ARI LAC at ND at TB LV BUF at SF BYE LAC LAR at CIN at HOU SEA DEN SEA BYE at ATI at SF KC at ARI at CIN at HOU SEA DEN SEA BYE at ATI at SF KC at ARI at CIN at HOU SEA DEN SEA BYE at ATI at SF KC at ARI at CIN at HOU SEA DEN SEA DEN at ATI at SF KC at ARI at LV MIA TEN DEN SEA DEN at ATI at SF KC at ARI at LV MIA TEN at NIN LAR at SEA LAC ATI at NIN at SEA LAC AT AT AT AT AT AT AT AT	11	1 1-1						at JAX	ВҮЕ	at LV	TEN				at MIA	CLE	at DAL	KC	at TEN	JAX	at IND
0 4-0 7-6-3 <u>at ARI</u> <u>LAC</u> at IND <u>at TB</u> <u>LV</u> BUF <u>at SF</u> BYE <u>TEN</u> <u>JAX</u> <u>at LAC</u> <u>LAR</u> at CIN <u>at DEN</u> at HOU SEA DEN 0 2-3 5-4 <u>LV</u> at KC JAX <u>at HOU</u> <u>at CLE</u> DEN SEA BYE <u>at ATL</u> at SF KC <u>at ARI</u> at LV <u>MIA</u> TEN at IND LAR 0 3-2 4-5 at LAC ARI at TEN <u>DEN</u> at KC BYE <u>HOU</u> at NO at JAX IND <u>at DEN</u> <u>at SEA</u> <u>LAC</u> at LAR NE at PIT SF 0 0-4 2-8 at SEA HOU SF at LV IND at LAC NYJ <u>at JAX</u> BYE at TEN LV at CAR at BAL KC ARI at LAR at KC	0 4-0 7-6-3 <u>at ARI</u> <u>LAC</u> at IND <u>at TB</u> <u>LV</u> BUF <u>at SF</u> BYE <u>TEN</u> <u>JAX</u> <u>at LAC</u> <u>LAR</u> at CIN <u>at DEN</u> at HOU SEA DEN 0 2-3 5-4 <u>LV</u> at KC JAX <u>at HOU</u> <u>at CLE</u> DEN SEA BYE <u>at AT L</u> at SF KC <u>at ARI</u> at LV <u>MIA</u> TEN at IND LAR 0 3-2 4-5 at LAC ARI at TEN <u>DEN</u> at KC BYE <u>HOU</u> at NO at JAX IND <u>at DEN</u> <u>at SEA</u> <u>LAC</u> at LAR NE at PIT SF 0 0-4 2-8 at SEA <u>HOU</u> <u>SF</u> at LV IND at LAC NYJ <u>at JAX</u> BYE at TEN LV at CAR at BAL KC ARI at LAR AT AT KC		T Di				Wk 3	Wk 4	Wk 5	Wk 6	Wk 7	Wk 8				Wk 12	Wk 13	Wk 14	Wk 15	Wk 16	Wk 17	Wk 18
0 2-3 5-4 LV at KC JAX at HOU at CLE DEN SEA BYE at ATL at SF KC at ARI at LV MIA TEN at IND LAR 0 3-2 4-5 at LAC ARI at TEN DEN at KC BYE HOU at NO at JAX IND at DEN at SEA LAC at LAR NE at PIT SF 0 0-4 2-8 at SEA HOU SF at LV IND at LAC NYJ at JAX BYE at TEN LV at CAR at BAL KC ARI at LAR at KC	0 2-3 5-4 LV at KC JAX at HOU <u>at CLE</u> DEN SEA BYE at ATL at SF KC at ARI at LV <u>MIA</u> TEN at IND LAR 0 3-2 4-5 at LAC ARI at TEN <u>DEN</u> at KC BYE <u>HOU</u> at NO at JAX IND <u>at DEN</u> <u>at SEA</u> LAC at LAR NE at PIT SF 0 0-4 2-8 at SEA <u>HOU</u> <u>SF</u> at LV IND at LAC NYJ <u>at JAX</u> BYE at TEN LV at CAR at BAL KC ARI at LAR at KC	e					at IND	at TB	LV	BUF	at SF	ВҮЕ	TEN		t LAC	LAR	at CIN	at DEN	at HOU	SEA	DEN	at LV
0 3-2 4-5 at LAC ARI at TEN DEN at KC BYE HOU at NO at JAX IND at DEN at SEA LAC at LAR NE at PIT SF 0 0-4 2-8 at SEA HOU SF at LV IND at LAC NYJ at JAX BYE at TEN LV at CAR at BAL KC ARI at LAR at KC	0 3-2 4-5 at LAC ARI at TEN DEN at KC BYE HOU at NO at JAX IND <u>at DEN at SEA</u> LAC at LAR NE at PIT SF 0 0-4 2-8 at SEA <u>HOU</u> <u>SF</u> at LV IND at LAC NYJ <u>at JAX</u> BYE at TEN LV at CAR at BAL KC ARI at LAR at KC	9						at HOU	at CLE	DEN	SEA					at ARI	at LV	MIA	TEN	at IND	LAR	at DEN
0 0-4 2-8 at SEA HOU SF at LV IND at LAC NYJ at JAX BYE at TEN LV at CAR at BAL KC ARI at LAR at KC	0 0-4 2-8 at SEA HOU SF at LV IND at LAC NYJ at JAX BYE at TEN LV at CAR at BAL KC ARI at LAR at KC	∞						DEN	at KC	ВҮЕ	HOU					at SEA	LAC	at LAR	NE	at PIT	SF	KC
		10	ő o				SF	at LV	DNI	at LAC	ΓλΝ			-		at CAR	at BAL	KC	ARI	at LAR	at KC	LAC

Bolded and Underlined Opponent - win *Italics* - *Tie* *Clinched Playoff Berth **Clinched Division Title ***Clinched First-Round Bye