

Mark Dalton - Sr. Vice President, Media Relations Chris Melvin - Sr. Director, Media Relations Mike Helm - Sr. Manager, Media Relations Imani Suber - Media Relations Coordinator Clint Cohen - Coordinator, Corporate & Football Communications Jocelyn Jones - Media Relations Seasonal Assistant







THIS WEEK'S PREVIEW

The first of back-to-back division road games is on tap this week as the Cardinals travel to Los Angeles to take on the Rams at SoFi Stadium.

Arizona is going to Los Angeles looking to improve to 3-1 all-time against the Rams in the regular season at SoFi Stadium, after taking down the Rams on their home field each of the last two years.

In Week 10 last season, Arizona earned a 27-17 victory on the Rams home field in a matchup that featured two injury-depleted rosters. With both Cards QB Kyler Murray and Rams QB Matthew Stafford missing the contest due to injury, AZ's Colt McCoy led the Cardinals over the John Wolford-led Rams.

Arizona enters this contest again struggling with injuries. Already playing without Murray, Pro Bowl S Budda Baker and D-linemen Jonathan Ledbet-

ter, Carlos Watkins and L.J. Collier, the Cardinals saw Pro Bowl RB James Conner and standout S Jalen Thompson suffer first half injuries last week, leaving the team even more shorthanded.

This week's game will have Rams QB Matthew Stafford making his 12th career start vs. the Cardinals. The only active QB Arizona has faced more than Staf-ford is Denver's Russell Wilson (20). Sunday's meeting means Stafford will have faced the Cardinals at least once in 11 of the last 12 seasons dating back to his final nine years (2012-20) with Detroit - the lone exception being 2016. Arizona is 5-5-1 all-time against the veteran signal-caller.

Squaring off against Stafford will be QB Joshua Dobbs, making his sixth consecutive start for Arizona and eighth career start overall.

Among the 20-plus rookies that could see action in Sunday's game are a pair of promising young WRs in Arizona's **Michael Wilson** and L.A.'s Puka Nacua. Both wideouts were selected in the 2023 draft (Wilson in the 3rd round and Nacau in the 5th) and have provided early highlights in their rookie campaigns.

After facing the Rams this week, the Cardinals have a trip to Seattle on deck in Week 7. That will be the last of three road games vs. NFC West opponents for the Cardinals this season. The Rams remain home for the third straight week as they host the Pittsburgh Steelers.

GAME RELEASE INDEX

Page **Contents**

- Cardinals-Rams Connections & Game Info 2
- 3 By The Numbers / What To Look For In Week 6 / NFL Schedule 4-7 **Highlights From Weeks 1-5**
- 8
- GM Monti Ossenfort / Roster Facts & Figures / Team Captains Jonathan Gannon Era Begins / Coordinator Highlights 9
- 10 Assistant Coaching Staff
- 11 Cardinals 2023 NFL Draft Picks
- New Uniforms in 2023 12
- Michael Bidwill / State Farm Stadium 13
- 14 Zach Ertz Highlights
- Marquise Brown / Greg Dortch / Rondale Moore 15
- Special Teams Highlights / Matt Prater 16
- 2023 Statistics / Rosters / Depth Chart / 2023 NFL Standings 17-53



BROADCAST INFORMATION

Television: FOX / Play-By-Play: Kenny Albert Analyst: Jonathan Vilma Sideline: Shannon Spake Cardinals Radio: Arizona Sports 98.7 FM / Play-Bly-Play: Dave Pasch Analyst: Ron Wolfley Sideline: Paul Calvisi Cardinals Spanish Radio: La Indiscreta 106.7 FM / Play-By-Play: Luis Hernandez Analyst: Jose Romero



ARIZONA CARDINALS - 2023 SCHEDULE

Regular Season					
Date	<u>Opponent</u>	Location	<u>AZ Time</u>		
Sep. 10	@ Washington	FedEx Field	L, 16-20		
Sep. 17	N.Y. GIANTS	State Farm Stadium	L, 28-31		
Sep. 24	DALLAS	State Farm Stadium	W, 28-16		
Oct. 1	@ San Francisco	Levi's Stadium	L, 16-35		
Oct. 8	CINCINNATI	State Farm Stadium	L, 20-34		
Oct. 15	@ L.A. Rams	SoFi Stadium	1:25 PM		
Oct. 22	@ Seattle	Lumen Field	1:05 PM		
Oct. 29	BALTIMORE*	State Farm Stadium	1:25 PM		
Nov. 5	@ Cleveland*	Cleveland Browns Stadium	11:00 AM		
Nov. 12	ATLANTA*	State Farm Stadium	2:05 PM		
Nov. 19	@ Houston*	NRG Stadium	11:00 AM		
Nov. 26	L.A. RAMS*	State Farm Stadium	2:05 PM		
Dec. 3	<pre>@ Pittsburgh* -BYE-</pre>	Acrisure Stadium	11:00 AM		
Dec. 17		State Farm Stadium	2:05 PM		
Dec. 24	@ Chicago*	Soldier Field	2:25 PM		
Dec. 31	@ Philadelphia*	Lincoln Financial Field	11:00 AM		
TBD	SEATTLE*	State Farm Stadium	TBD		
* Subject to flexible scheduling decisions					

THE HIGHLIGHTS

 The Cardinals and Rams meet for the 89th time during the regular season in a series that dates back to 1937.

• Arizona has won two straight against the Rams at SoFi Stadium during the regular season, outscoring L.A. 64-37 in those two contests.

• Cardinals QB **Joshua Dobbs** will be facing the Rams for the first time ever while making his 8th career start. Rams QB Matthew Stafford will be facing Arizona for the 12th time while making his 197th career start.

• The Cardinals 716 rushing yards in 2023 are the most through the team's first five games of a season since Arizona rushed for 850 yards through five games in 1988.

• Arizona has had nine different players record at least 1.0 sack in 2023. Only Baltimore and Seattle (each with 10) have more. Last week vs. Cincy, rookie DL Dante Stills recorded his first career sack and DL Kevin Strong posted his second career sack, and first since Week 17 of the 2020 season while with Detroit.

 Filling in for an injured James Conner last week, undrafted rookie RB Emari Demercado rushed for 45 yards and a TD on 10 carries vs. the Bengals. He became the first undrafted rookie with a rushing TD for the Cardinals since Derrick McAdoo in 1987.

• LB Kyzir White has 48 tackles, an INT, a sack, four tackles for loss and a pass defensed in 2023. *He joins Karlos Dansby (2013) as the only Cardinals players* <u>to have 45+ tackles, a sack and an INT through the first five games of a season.</u>

Sunday's game between the Cardinals and Rams will feature the only two kickers in NFL history who have at least three made FGs of 62+ yards in their career: AZ's Matt Prater (3) and LAR's Brett Maher (3). Prater had a 62-yarder vs. Dallas in Week 3 earlier this season.



CARDINALS-RAMS CONNECTIONS

BENGALS CONNECTIONS Cardinals Head Coach Jonathan Gannon spent three seasons (2009-11) working as a scout for the St. Louis Rams.

Cardinals Asst. to the Head Coach Brandon Schwab spent seven seasons (2006-12) with the Rams, serving as an offensive quality control coach for three seasons followed by four years in the team's scouting department.

Cardinals National Scout John Mancini is in his ninth year with the team after spending the previous 18 seasons with the Rams, including from 1997-2012 in the team's personnel department.

Cardinals Media Relations Coordinator Imani Suber interned in the Rams communications department in 2014.

CARDINALS CONNECTIONS Rams WR Cooper Kupp is the son of former QB Craig Kupp, who played for the Cardinals during the 1991 season.

Rams OL Coleman Shelton spent part of the 2018 season on the Cardinals practice squad.

SOUTHERN CALIFORNIA CONNECTIONS

Cardinals LS Aaron Brewer (Fullerton), RB Emari Demarcado (Inglewood), LB Cameron Thomas (Carlsbad), S Jalen Thompson (Downey), and WR Michael Wilson (Simi Valley) all hail from southern California.

Cardinals LB Ezekiel Turner played his freshman season at Pierce Junior College in Los Angeles.

Cardinals RB Keontay Ingram played one season (2021) at USC. That year he appeared in 10 games (seven starts) and rushed for a team-high 911 yards and five TDs on 156 carries (5.8 avg), adding 22 receptions for 156 yards.

Cardinals LB **Krys Barnes** played four seasons (2016-19) at UCLA, appearing in 43 games (31 starts) and recording 212 tackles, 21 tackles, for loss, 5.0 sacks, a forced fumble, two INTs and 15 passes defensed.

Cardinals S Qwuantrezz Knight spent his final two college seasons (2020-21) at UCLA, starting 19 games and totaling 106 tackles, 13.0 tackles for loss, nine passes defensed, 3.5 sacks, a forced fumble and a fumble recovery. He earned second-team All-Pac-12 honors in 2021 after posting 66 tackles, 8.5 tackles for loss, five passes defensed, 2.5 sacks and a forced fumble.

ARIZONA CONNECTIONS Rams RBs coach Ron Gould is an Arizona native (Scottsdale) and played two seasons at Scottsdale Community College.

Rams WRs coach Eric Yarber was Arizona State's WRs coach from 2007-09.

Rams Special Teams Asst. Jeremy Springer served as the Special Teams Coordinator at the University of Arizona from 2018-20.

Rams West Coast Area Scout Vito Gonella attended Arizona State, where he was an undergraduate recruiting asst. in the football office. He remained with the team full time after graduating.

Rams Sr. Personnel Executive **Ted Monago** graduated from Arizona State University and was a walk-on DB from 1990-92. He then spent two years (1994-96) as a GA and quality control coach for the ASU football team, and in 1993, he served as the LBs/special teams coach at Scottsdale Community College.

Cardinals CB Marco Wilson (2017-20) and Rams WR Van Jefferson (2018-19) played together at Florida.

Cardinals WR Rondale Moore (2018-20) played with Rams DB Brycen Hopkins (2016-19) at Purdue.

Cardinal QB Joshua Dobbs and Rams DB John Johnson III played together in 2021 with the Browns.

Cardinals LB Ezekiel Turner and Rams OL Coleman Shelton were teammates at Washington from 2015-17.

Rams QB Matthew Stafford (2009-20) played alongside Cardinals K Matt Prater (2014-20) with the Lions.

Cardinals LB **Josh Woods** and Rams DB **Duke Shelley** were teammates for three seasons from 2019-21 in Chicago.

Cardinals S K'Von Wallace and Rams OL Tremayne Anchrum Jr. were teammates for four seasons (2016-19) at Clemson and won two national championships together in 2016 and 2018.

Cardinals TEs coach **Ben Steele** (2019-20) coached with Rams Defensive Coordinator **Raheem Morris** (2015-20) and Offensive Assistant **Nick Jones** (2020) in Atlanta.

Cardinals Passing Game Coordinator/WRs coach Drew Terrell (2018-19) coached with Rams Special Teams Coordinator Chase Blackburn (2016-21) and Pass Game Specialist Jake Peetz (2019-20) in Carolina.

Cardinals TE Trey McBride was coached by Rams Offensive Asst. Nick Jones for a season in 2019 at Colorado State when Jones served as the Co-Special Teams Coordinator/TEs coach.

Rams Secondary coach **Chris Beake** (2013-21) coached in Denver with Cardinals Special Teams Coordinator **Jeff Rodgers** (2011-14).

Rams WRs coach Eric Yarber worked with Cardinals Asst. Head Coach/Special Teams Coordinator Jeff Rodgers in San Francisco from 2003-04.

2023 SEASON STATISTICS

St	a	tis	tic	

Statistic	AZ	<u>Rank</u>	LAR	<u>Rank</u>
Points Scored/Game	<u>AZ</u> 21.6	19	22.4	15
Points Allowed/Game	27.2	27	21.6	16
TDs Scored	12	t-15	11	t-18
TDs Allowed	16	t-27	10	t-11
Rushing TDs	5	t-9	6	t-7
Passing TDs	5 6 1 7	t-14	6 5 0 6	t-18
Return TDs	1	t-8	0	t-21
Rushing TDs Allowed		t-27	6	t-24
Passing TDs Allowed	8 1	t-22	4	t-3
Return TDs Allowed		t-15	0	t-1
Sacked/Yards Lost	9/51	t-7	13/101	t-17
Fumbles/Lost	5/3	t-16	2/0	t-1
Field Goals Made	9/10	t-10	12/16	5 8
Total Yards/Game	329.0	15	364.0	
Opp. Total Yards/Game	375.6	26	327.4	15
Rushing Yards/Game	143.2	6	94.0	22
Opp. Rushing Yards/Game	124.2	22	120.6	20
Passing Yards/Game	185.8	29	270.0	5
Opp. Passing Yards/Game	251.4		206.8	15
Turnover Ratio	+1	t-14	-2	t-19
Average Time of Possession	27:27	25	31:15	11

A THOMAS BROTHER SHOWDOWN CLOSE TO HOME

There are currently 24 sets of brothers on NFL rosters in 2023. When Arizona takes on the Rams this Sunday, Cardinals LB **Cameron** Thomas could be lining up directly opposite his brother, Zach, who is an offensive lineman for Los Angeles.

It will be the first of two scheduled meetings between the siblings this season (other matchup is in Week 12) - and it will take place approximately 90 miles from their hometown of Carlsbad, CA.



Born just 21 months apart (Zach is the elder brother), they starred together at Carslbad High School and then San Diego State before becoming just the fifth set of brothers ever selected in the same NFL draft class.

Cameron was taken by the Cardinals in the third round (87th overall) of the 2022 draft while Zach was drafted by Chicago in the sixth round (186th overall). He was signed to the Rams active roster from the Bears practice squad last season.

ROOKIES ALL OVER THE FIELD IN L.A.

The Cardinals and Rams are among the 10 teams in the NFL with at least 10 rookies on the active roster. The Rams rank second in games played by rookies this season (47) while Arizona is tied for eighth (34).

loster GP	Rookies on LAR Active R Plaver	
5	OL Steve Avila	<u>GP</u> 5
5		5
5	WR Puka Nacua	5
5	DB Tre Tomlinson	5
5	NT Kobie Turner	5
4	LS Alex Ward	5
4	LB Byron Young	5
1	LB Nick Hampton	4
-	TE Davis Allen	3
-	DE Desjuan Johnson	2
	OL Warren McClendon	2
	RB Zach Evans	1
	Roster <u>GP</u> 5 5 5 5 4 4 1 - -	GPPlayer5OL Steve Avila5P Ethan Evans5P Ruka Nacua5DB Tre Tomlinson5NT Kobie Turner4LS Alex Ward4LB Byron Young1LB Nick Hampton-TE Davis Allen-DE Desjuan JohnsonOL Warren McClendon

TOP PERFORMANCES VS. THE RAMS

The all-time series between the Cardinals and Rams dates back to 1937, and the two teams have faced each other 88 times during the regular season. Below are some of the Cards top performances in series history.

<u>Statistic</u>	<u>Total</u>	<u>Player</u>	Date
Rushing Yards	228	Beanie Wells	11/27/11 @ LAR
Rushing TDs	4	Ronald Moore	12/5/93 vs. LAR
Longest TD Run	66t	LeShon Johnson	9/27/96 vs. LAR
Receiving Yards	171	Larry Fitzgerald	12/30/07 vs. LAR
Receptions	14	Marquise Brown	9/25/22 vs. LAR
Receiving TDs	3	Sonny Randle	9/23/60 @ LAR
Longest TD Reception	98t	Gaynell Tinsley	11/27/38 vs. LAR
Passing Yards	383	Kyler Murray	12/13/21 vs. LAR
Passing TDs	4 (2x) last	Kent Graham	9/29/96 vs. LAR
Passer Rating	146.3	Kurt Warner	11/22/09 @ LAR
Longest TD Pass	98t	Doug Russell	11/27/38 vs. LAR
Sacks	3.0 (2x) last	John Abraham	12/8/13 vs. LAR
Interceptions	3	Jerry Davis	12/4/49 @ LAR
Long INT Return	99t	D. Rodgers-Cromartie	12/7/08 vs. LAR
Field Goals	5	Chandler Catanzaro	10/4/15 vs. LAR

F

E (

BY THE NUMBERS

2-1

Arizona's record at SoFi Stadium during the regular season. The Cardinals earned victories in each of their last two visits to the venue, which opened in 2020

11

Starts for Rams QB Matthew Stafford vs. the Cardinals. The only active QB Ari-zona has faced more than Stafford is Denver's Russell Wilson (20). Sunday's meeting means Stafford will have faced the Cardinals at least once in 11 of the last 12 seasons dating back to his final nine years (2012-20) with Detroit (lone exception being 2016).

143.2

Rushing yards per game for the Cardinals in 2023. Arizona ranks sixth in the NFL in rushing this season. The Cardinals 716 rushing yards in 2023 are the most through the team's first five games of a season since Arizona rushed for 850 yards through five games in 1988.

Rushing average for Arizona in 2023 (716 yards on 131 carries). Only the Dol-phins (6.88) have a better rushing average than the Cardinals this season.

Runs of 20+ yards for the Cardinals in 2023. That is tied with Miami for the most in the NFL this season and already surpassed Arizona's total from all of 2022 (9).

5 Runs of 20+ yards for RB James Conner in 2023. Only Dolphins RB De'Von Achane (6) has more this season.

Runs of 40+ yards for WR Rondale Moore in the last three games (45 and 41 yards). Moore is the first WR in franchise history to have multiple runs of 40+ vards in his career.

13

Sacks for the Cardinals defense in 2023. Only seven teams have more.

Cardinals players who have at least 1.0 sack this season. Only Baltimore and Seattle (each with 10) have more players with 1.0+ sack.

28

Tackles for loss for the Cardinals defense this season. That is tied for the fifthmost in the NFL in 2023.

255

Receiving yards for WR Michael Wilson in 2023. That is tied with Indy WR Josh Downs for fifth among all NFL rookies this season.

17.0 Receiving average for Wilson in 2023. Among all NFL players with 15+ receptions, only eight have a higher receiving average than Wilson.

Career sacks for LB Dennis Gardeck. With his sack of 49ers QB Brock Purdy in Week 4, Gardeck tied the franchise record for sacks by a player who entered the NFL undrafted.

90.8

Passer rating for QB Joshua Dobbs in five starts this season. He has completed 102-of-155 pass attempts (65.8%) for 980 yards and 6 TDs while also rushing for 142 yards and a TD on 27 carries (5.3 avg.).

48

Tackles for LB Kyzir White in 2023, a team-high. In his first five games with the Cardinals, he has 48 tackles, an INT, a sack, four tackles for loss, a pass defensed and a QB hit. White joins Karlos Dansby (2013) as the only Cardinals players to have 45+ tackles, a sack and an INT through the first five games of a season. He joins Buffalo's Terrel Bernard as the only players in the NFL this season to have accomplished the feat.

Distance - in yards - of the rushing TD for rookie RB Emari Demercado last week. It was his first career TD. Demercado joined Elijhaa Penny (2 in 2017) as the only undrafted rookies in last 36 years to have a rushing TD for the Cardinals.

Games this season in which Arizona have gone without a turnover. The Cardi-nals join the 49ers (3), Seahawks (3), Texans (3), Cowboys (3) and Colts (3) as the only teams to have gone without a turnover in at least three games in 2023.

62

Distance - in yards - of K Matt Prater's FG leading into halftime vs. Dallas in Week 3. It tied his own record for longest FG in franchise history. It was Prater's third career FG of 60+ yards.

73 Career FGs of 50+ yards for Prater. That is the most in NFL history and 15 more than the players who rank second on the list. Prater has 14 made FGs of 50+ yards in just 35 games with the Cardinals.

WHAT TO LOOK FOR IN WEEK 6

WITH A WIN THIS WEEK ...

• The Cardinals would earn their third straight win at SoFi Stadium and improve to 3-1 all-time at the venue since it opened in 2020.

MILESTONES WITHIN REACH

TE Zach Ertz

• With a reception, Ertz would have at least one catch in 122 consecutive games. That would extend the fourth-longest active streak in the NFL.

• With a TD catch, Ertz would have a TD reception in back-to-back games for the second time as a member of the Cardinals (Weeks 8-9 in 2022).

WR Marguise Brown

With a TD reception, Brown would have four TD catches in the last five games. He would have more TD catches in his last five games (4) than he had in his first 13 games with Arizona (3).

LB Dennis Gardeck

• With a sack, Gardeck would establish a franchise record for sacks by a player who entered the league as a rookie free agent. He is currently tied with LB Ronald McKinnon (12.0) for the franchise mark.

• With 2.0 sacks, Gardeck would have 6.0 sacks in 2023. In franchise history only Chandler Jones (7.0 in 2017) would have more through the first six games of a season.

WR Michael Wilson

 With two TD receptions, Wilson would join Larry Fitzgerald (2 in 2004) and Anquan Boldin (2 in 2003) as the only rookies in franchise history to have multiple games with 2+ TD catches in a season.

WR Rondale Moore
 With a rushing TD, would become the first Cardinals WR with multiple rushing TDs in a season since Bobby Joe Conrad (2) in 1959.

K Matt Prater

• With 4 points, Prater would pass Nick Lowery (1,711) for 18th place on the NFL's all-time scoring list.

RB Emari Demercado

• With a rushing TD, Demercado would join Derrick McAddo (3 in 1987) as the only undrafted rookies in franchise history with multiple rushing TDs.

NFL WEEK 6 SCHEDULE

Teams on Bye: Packers, Steelers

Thursday, October 12 Denver Broncos at Kansas City Chiefs - 5:15 PM (Prime Video)

Sunday, October 15

Baltimore Ravens at Tennessee Titans - 6:30 AM (NFLN) - London Washington Commanders at Atlanta Falcons - 10:00 AM (CBS) Minnesota Vikings at Chicago Bears - 10:00 AM (FOX) Seattle Seahawks at Cincinnati Bengals - 10:00 AM (CBS) San Francisco 49ers at Cleveland Browns - 10:00 AM (FOX) New Orleans Saints at Houston Texans - 10:00 AM (FOX) Indianapolis Colts at Jacksonville Jaguars - 10:00 AM (CBS) Carolina Panthers at Miami Dolphins - 10:00 AM (CBS) New England Patriots at Las Vegas Raiders - 1:05 PM (CBS)

Arizona Cardinals at Los Angeles Rams - 1:25 PM (FOX)

Detroit Lions at Tampa Bay Buccaneers - 1:25 PM (FOX) Philadelphia Eagles at New York Jets - 1:25 PM (FOX) New York Giants at Buffalo Bills - 5:20 PM (NBC)

Monday, October 16 Dallas Cowboys at Los Angeles Chargers - 5:15 PM (ABC/ESPN)

KEEPING UP WITH THE CARDINALS

圖

2023 MEDIA GUIDE

Media covering the Cardinals are strongly encouraged to utilize the team's media site on NFL Online Media Guide (<u>www.NFLOMG.</u> com).

The all-encompassing media resource is updated continuously and includes the following and more:

- Traditional media guide information
- Both Cardinals and opponent game releases
- Player bios updated in real-time.
- Official league statistics from NFL GSIS
- Tweet-ready charts and stat grids
- Customizable in-game reports
- Final game books and statistics
- Records and milestones tracked live
- Postgame quotes

Media members without an account can contact the Cardinals Media Relations Department to gain access to the site.

HIGHLIGHTS FROM THE 2023 SEASON

ARIZONA RUNNING IT UP IN 2023

Through five games, Arizona has rushed for 716 yards and five TDs on 131 carries (5.47 avg.). The Cardinals rank sixth in the NFL in rushing yards per game and second in rushing vards per carry this season.

Arizona already has three runs of 40+ yards this season, joining the Dolphins (6) and Jets (3) as the only teams to accomplish the feat in 2023. The Cardinals had two runs of 40+ yards in 17 games last season.

Rushing Yards/Game			Rush			
Rnk	Team	Yds	<u>Rnk</u>	Team	Avg.	
1	Miami	185.8	1	Miami	6.88	
2	Philadelphia	164.0	2	Arizona	5.47	
3	San Francisco	156.4	3	N.Y. Jets	5.40	
4	Baltimore	146.0	4	Denver	4.92	
5	Cleveland	143.8	5	Chicago	4.88	
6	Arizona	143.2		U		

The Cardinals 716 rushing yards in 2023 are the most through the team's first five games of a season since Arizona rushed for 850 yards through five games in 1988.

2022 NEL DUSHING LEADERS (TEAM)

RUSHING ATTACK PUTTING UP BIG GAINS The Cardinals are tied for the NFL lead with 10 runs of 20+ yards through five games in 2023, which surpassed their total from all of last season (9).

Arizona is also tied for fifth in the NFL with 18 runs of 10+ yards.

2022 NEL DUCUNIO LEADERC (TEANA)

	2023 NFL RUSHING LEADERS (TEAIVI)					
Run	s of 10+ Yards	Runs of 20+ Yards				
Rnk	Team	10+	Rnk	Team	20+	
1	Miami	<u>10+</u> 26	1t	Arizona	<u>20+</u> 10	
2	Baltimore	25	1t	Miami	10	
3t	Kansas City	21	3t	Chicago	5	
3t	San Francisco	21	3t	Indianapolis	5	
5t	Arizona	18	3t	7 teams tied	4	
5t 5t	Atlanta	18				
5t	Chicago	18				
5t	Cleveland	18				

OFFENSIVE LINE LEADING THE WAY

Despite facing some of the league's most talented defensive fronts through the first five games this season, Arizona's of fensive line - LT D.J. Humphries, LG Elijah Wilkinson, C Hjalte Froholdt, RG Will Hernandez, RT Paris Johnson Jr. - have more than held up in both the running and passing games.

A look at some offensive highlights this season that reflect on how well the O-Line has perform

2		SEL	W IS	ILKINSON
è		176	MA	55: -
2				
5		M -4	1	
- 1				
m	ned.			

		·	
<u>Statistic</u>	Total	NFL Rank	Notes
Sacks Allowed	9	t-7	6 sacks on 125 attempts in last 4 games
Sack Yardage	51	7	33 yards allowed in last 4 games
Rush Yds/Game	143.2	6	620 yards in last 4 games
Rushing Yds/Att	5.47	2	5.85 avg. in last 4 games
Rushing TDs	5	t-9	5 in last 4 games
Runs of 10+ Yds	18	t-5	16 in last 4 games
Runs of 20+ Yds	10	t-1	9 in last 4 games

WEEK 5 VS. CINCINNATI

The Cardinals rushed for 142 yards and a TD on 22 attempts (6.5 avg.) and had runs of 41 (WR Rondale Moore) and 35 yards (RB James Conner).

WEEK 4 AT SAN FRANCISCO

Facing a Niners defense allowing just 53.0 rushing yards per game, AZ rushed for 105 yards on 25 carries (4.2 avg.) while QB Joshua Dobbs was sacked just once on 41 pass attempts.

WEEK 3 VS. DALLAS The O-Line payed the way for Arizona to rush for 222 yards and two TDs on 30 car<u>ries (7.4).</u>

WEEK 2 VS. NY GIANTS

The O-Line did not allow a sack on 31 pass attempts and also paved the way for the Cards to rush for 151 yards and two TDs on 29 carries (5.2 avg.).

DEFENSE CREATING NEGATIVE PLAYS

Despite already missing a number of key starters, the Cardinals defense has been productive through the first five games in 2023. A look the numbers:

15.0 Sacks

6 Takeaways (4 INT, 2 FR)
1 Touchdown (Fumble Return)
3 Forced Fumbles
2 Fumble Recoveries
28 Tackles for Loss
24 Passes Defensed
20 QB Hits



The Cardinals 15 sacks are tied for 8th in the NFL and their 28 tackles for loss are tied for 5th

4

5t

2023 NFL Leaders – Sacks					
<u>Rnk</u>	<u>Team</u>	<u>Sacks</u>			
1	Buffalo	21			
2	Baltimore	18			
3t	Miami	17			
3t	Pittsburgh	17			
5t	L.A. Chargers	16			
5t	Seattle	16			
5t	Washington	16			
8t	Arizona	15			
8t	Cincinnati	15			
8t	Dallas	15			
8t	Indianapolis	15			
8t	Indianapolis Philadelphia	15			

2023 NFL Leaders - Tackles For Loss Rnk Team TFL Buffalo 30 1t 30 1t Dallas 1t Miami 30 29 Washington 5t Arizona 28 28 28 Indianapolis 5t 5t N.Y. lets

28

Pittsburgh

Arizona has had nine different players record at least 1.0 sack in 2023. Only Baltimore and Seattle (each with 10) have more players with 1.0+ sack.

Last week vs. Cincinnati, rookie DL **Dante Stills** recorded his first career sack and DL **Kevin Strong** posted his second career sack - and first since Week 17 of the 2020 season while with Detroit.

01 110 2020 0000011 111110	
Player	Sacks
LB Dennis Gardeck	4.0
LB Zaven Collins	2.5
LB Victor Dimukeje	2.5
LB Kyzir White	1.0
DL Kevin Strong	1.0
DL Jonathan Ledbetter	1.0
DL Dante Stills	1.0
DL Leki Fotu	1.0
DL Carlos Watkins	1.0



LIMITING THE TURNOVERS

In last week's loss to the Cincinnati Bengals, the Cardinals committed three turnovers - an uncharacteristic occurence for Arizona this season. The Cardinals had gone three straight games without a turnover prior to last week.

Through the first five weeks of the 2023 season, Arizona has been one of the better teams in the league at protecting the ball. Only seven teams have fewer total turnovers this season. Only five teams have fewer INTs thrown than the Cards (2): 49ers (0), Texans (0), Seahawks (1), Chargers (1) and Colts (1).

	NFL Leaders - Fe Team Seattle San Francisco Houston L.A. Chargers Tampa Bay Cincinnati Indianapolis Arizona	TO 1 2 2 2 3 4 4 5	INT 1 0 0 1 2 3 1 2	Fum 0 2 1 1 3 3	
6t 8t		4	2	3	
8t	Dallas	5	4	1	
8t	Philadelphia	5 5	4	1	
8t 8t	Tennessee L.A. Rams	5 5	5 5	0	
		ICHTS	VEED		

<u>SEASON HIGHLIGHTS - KEEPING TURNOVERS TO A MINIMUM</u>

NAPPING TAKEAWAY STREAKS

In Week 3, the Cardinals snapped Dallas' streak of eight consecutive games with at least one takeaway, a streak which saw Dallas force 24 total turnovers.

•In Week 4 at San Francisco, Arizona snapped the 49ers streak of 12 con-secutive games with at least one takeway, a streak in which they forced 26 total turnovers. The Niners 12 consecutive games with at least one takeaway was the longest active streak in the NFL

DOBBS STARTS THE YEAR WITH RECORD-SETTING STREAK

•QB Joshua Dobbs started the 2023 campaign with a streak of 144 consecu-tive pass attempts without an INT. It was the longest streak in franchise history to beain a season.

 The 2023 season marked just the second time in team history (2014) Arizona went without an INT thrown through the first four games of a season.

SEASON ON PAUSE AS CONNER HEADS TO IR

<u>A stellar season for RB James Conner is on pause as the two-time Pro Bowler</u> heads to IR following a knee injury suffered in Week 5.

Conner has rushed for 364 yards and two TDs on 68 carries (5.35 avg.). His 364 rushing yards are tied for eighth in the NFL this season.

NFL Leaders – Rushing Yards (2023)

Rnk	Player (Team)	Yards	-
1	RB Christian McCaffrey (SF)	510	
1 2 3	RB De'Von Achane (Mia)	460	
3	RB Zack Moss (Ind)	445	
4	RB D'Andre Swift (Phi)	434	- Lin
5	RB Travis Etienne Jr. (Jax)	396	
6	RB Breece Hall (NYJ)	387	
7	RB David Montgomery (Det)	371	
8t	RB James Conner (AZ)	364	
8t	RB Bijan Robinson (Atl)	364	
10	RB Tony Pollard (Dal)	340	8 B

Among players with at least 50 carries, Conner's 5.35 rushing average ranks fifth in the NFL in 2023

		<u>Avg</u> 7.17 5.71 5.43	314	67			
<u>care</u> 2023		20+ yards	s in an	entire nner 20 23 5 22 3 21 3	<u>season</u> 0+ Yard 0+	ı (9 in 2	018
Conr	<u>ner is one of just seven players</u>	this seas	on wit	h at le	ast 10 ru	ins of 1	0+
	3 NFL Leaders - Runs of 10+ Y Plaver (Team)	ards/10+		A BIG	GAME	VS. DAI	LA

KIIK	Player (leam)	10+	
1	RB Christian McCaffrey (SF)	<u>10+</u> 14	Conner ran for 98 yards and a
2t	RB Zack Moss (Ind)	13	TD on just 14 carries (7.0 avg.)
2t	RB Bijan Robinson (Atl)	13	in the win over the Cowboys in
4	QB Lamar Jackson (Bal)	12	Week 3. It marked the first time
5	RB De'Von Achane (Mia)	11	in his career he averaged 7.0+
6t	RB James Conner (AZ)	10	vards per carry in a game (min.
6t	RB Raheem Mostert (Mia)	10	2 rush attempts).

MOORE RUNS FOR 40+ AGAIN

In the Cardinals Week 3 victory over the Dallas Cowboys, WR Rondale Moore posted his first career rushing TD on a 45-yard run in the second quarter.

Last week against the Bengals, Moore had a 41-yard run on a direct snap. In doing so, he became the first WR in Cardinals history to have multiple runs of 40+ yards in his career.

Moore is the first NFL WR with multiple runs of 40+ yards in a single season since Cordarrelle Patterson (47, 43 yards) in 2017.

Moore now owns two of the seven longest runs by a WR in franchise history.

Franchise History – Longest Run by WR Rnk Player <u>Dist</u> 56t <u>Ópponent</u> 12/11/16 @ Mia

1t	Bobby Joe Conrad	56t	9/27/59 vs. Was
3	John Ġilliam	48t	11/16/70 @ Dal
4	Rondale Moore	45t	9/24/23 vs. Dal
5	Roy Green	44t	12/6/81 vs. NO
6	Dave Williams	43	9/29/68 @ NO
7	Rondale Moore	41	10/8/23 vs. Cin

MOORE BECOMES A THREAT OUT OF THE BACKFIELD In his first two NFL seasons (2021-22) combined, Moore had 71 rushing yards on 24 carries (2.9 avg.) in 22 games played.

In five games this season, he has rushed for 116 yards and a TD on just eight carries (14.5 avg.). His 116 rushing yards lead all NFL WRs in 2023.

2023 NFL Leaders - Rushing Yards by WR						
<u>Rnk</u>	ik Player (Team) Ýds Att Av					
1	Rondale Moore (AZ)	116	8	14.5		
2	Deebo Samuel (SF)	84	16	5.3		
3	KaVontae Turpin (Dal)	66	6	11.0		
4	Derius Davis (LAC)	61	4	15.3		
5	Laviska Shenàult Ír. (Car)	53	11	4.8		

DOBBS COMES TO THE DESERT

A NEW START IN ARIZONA

The Cardinals acquired QB Joshua Dobbs in a trade with the Cleveland Browns on 8/24 and his play so far this season has shown why Cardinals GM Monti Ossenfort and head coach Jonathan Gannon were eager to acquire the seventh-year pro.

Originally drafted by the Steelers in the 4th round (135th overall) of the 2017 draft, Dobbs spent time with five different teams in his first six years in the NFL. He appeared in just eight games (two starts) during that span.

In five starts with Arizona, Dobbs has comple 102-of-155 pass attempts (65.8%) for 980 yards, 6 TDs and a 90.8 passer rating. He has also rushed for 142 yards and a TD on 27 carries (5.3 avg.).

A look at what Dobbs has accomplished in 2023 vs. his first six NFL seasons:

Dobbs in 2023 vs. His 1st 6		
<u>Statistic</u>	<u>2023</u>	<u>2017-22</u>
Games Played Games Started	5	8
	5	
Pass Attempts	155	85
Completions Completion Pct.	102	50 58.8
Completion Pct.	65.8	
Passing Touchdowns	6	2
Passer Rating	90.8 27	66.6
Rusning Attempts		14
Passer Rating Rushing Attempts Rushing Yards Rushing Touchdowns	142	75
Long Run	1 44	0 13
Long Run	44	12



Dobbs earned his first NFL win after completing 17-of-21 pass attempts (81.0%) for 189 yards, a TD and a passer rating of 120.0 in the victory over Dallas in Week 3. He also rushed for 55 yards on six carries.

	Player Kurt Warner Colt McCoy Carson Palmer Kyler Murray Carson Palmer Steve Beuerlein Joshua Dobbs Kyler Murray	Pct 92.3 84.6 84.4 82.4 81.8 81.8 81.0 80.8	e Completion Pct. (m <u>Opponent</u> 9/20/09 @ Jax 11/7/21 @ SF 12/8/13 vs. StL 9/26/21 @ Jax 10/15/17 vs. TB 1/2/94 @ Atl 9/24/23 vs. Dal 11/8/20 vs. Mia 9/19/21 vs. Mia	Comp/Att 24/26 22/26 27/32 28/34 18/22 27/35 17/21 21/26
8	Kyler Murray	80.8	11/8/20 vs. Mia	21/26
9	Kyler Murray	80.6	9/19/21 vs. Min	29/36
10	Neil Lomax	80.4	12/16/84 @ Was	21/27

DOBBS IS A DUAL THREAT

Dobbs ranks sixth among NFL QBs with 142 rushing yards so far this season.2023 NFL Leaders - Rushing Yards by QBRnkPlayer (Team)YdsAttAvg.TD1Lamar Jackson (Bal)265475.6442Jalen Hurts (Phi)206553.7543Daniel Jones (NYG)197385.1814Justin Fields (Chi)191394.9015Patrick Mahomes (KC)154236.7006Joshua Dobbs (AZ)142275.261	
Dobbs owns both the longest run by a QB (44 yards vs. Dallas on 9/24) and longest TD run by a QB (23 yards vs. NYG on 9/17) in the NFL in 2023.	
Longest Runs by NFL QB in 2023RnkPlayer (Team)DistOpponent1Joshua Dobbs (AZ)449/24 vs. Dallas2tLamar Jackson (Bal)2610/8 @ Pittsburgh2tBryce Young (Car)269/18 vs. New Orleans4Patrick Mahomes (KC)2510/1 @ NY Jets5tJalen Hurts (Phi)249/24 vs. New Orleans5tJordan Love (GB)249/24 vs. New Orleans5tJordan Love (GB)249/17 @ Atlanta8tJoshua Dobbs (AZ)23 (TD)9/17 vs. NY Giants8tJosh Allen (Buf)239/24 @ Washington	
Dobbs' 23-yard TD run vs. the Giants in Week 2 was just the third rushir of 23+ yards by an Arizona QB in the last 64 seasons (1960-2023).	ng TD
TD Runs of 20+ Yards by Cardinals QB (1960-2023) Rnk Player Yds Opponent 1 Jake Plummer 34 10/27/02 @ SF 2t Joshua Dobbs 23 9/17/23 vs. NYG 2t Jim Hart 23 9/24/67 @ Pit 4t Kyler Murray 22 9/13/20 @ SF 4t Kyler Murray 22 11/17/19 @ SF	

Neil Lomax 22 12/6/81 vs. NO

4t In Week 3 against the Cowboys, Dobbs had a 69-yard completion and also

had a 44-yard run. Dating back to 1940, the only other player in franchise history to have a completion of 60+ yards and a rush of 40+ yards in a single game was M.C. Reynolds on 11/2/58 vs. Philadelphia.

<u>in his</u>

eason 20+

yards. S

WILSON'S TRIUMPHANT BAY AREA RETURN PRATER HITS THIRD FG OF 60+ TIES OWN TEAM RECORD WITH 62-YARDER After starring collegiately at Stanford, rookie WR Michael Wilson made his return to the Bay Area in Week 4 and had the best game of his young NFL career. <u>He finished the contest vs. the 49ers with seven receptions for 76</u> K Matt Prater ended the first half of the Cardiyards and two TDs. nals Week 3 victory over the Cowboys with a 62-In doing so, Wilson became just the fifth different Cardinals rookie WR in the last 51 years to have multiple TD receptions in a game. yard FG, tying his own record for the longest FG in franchise history. He also had a 62-yarder vs. Minnesota on 9/19/21. Cards Rookie WRs w/ 2+ TDs in a Game (1973-23) // 24 1Ds in a Game <u>Opponent</u> 10/1/23 @ SF 9/21/14 vs. SF 12/26/04 @ Sea 12/19/04 vs. LAR 11/23/03 vs. LAR 9/7/03 @ Det 10/8/95 @ NYG Player Michael Wilson John Brown **TDs** There have now been seven made FGs of 57+ yards in franchise history – and Prater owns three Larry Fitzgerald Larry Fitzgerald Anquan Boldin of those. 2 Franchise Record - Longest Field Goal **Opponent** Rnk Player Dist Anquan Boldin 2 Matt Prater 1t 62 9/24/23 vs. Dal Frank Sanders 1t Matt Prater 62 9/19/21 vs. Min 3 Jay Feely 61 10/14/12 vs. Buf Through five games, Wilson has 15 receptions for 255 yards (17.0 avg.) and two TDs. Among play-ers with 10+ receptions this season, his 17.0 aver-4 Chandler Catanzaro 9/25/16 at Buf 60 5t Matt Prater 57 1/1/23 at Atl 5t Zane Gonzalez 57 9/13/20 at SF age ranks ninth in the NFL. 5t Phil Dawson 57 11/26/17 vs. Jax 2023 NFL Leaders - Yards/Reception (Min. 10 Rec) NFL Leaders - Yards/Red <u>Player (Team)</u> D.J. Moore (Chi) Nico Collins (Hou) Josh Reynolds (Det) Tyreek Hill (Mia) Brandon Aiyuk (SF) George Pickens (Pit) Gabe Davis (Buf) Tank Dell (Hou) Michael Wilson (AZ) There have been just 15 made FGs of at least 62 yards in NFL history. Prater Rnk Avg. 19.7 Rec 27 Yds 531 - who owns the second-longest FG in NFL history (64 yards) - has three. He 467 18.7 25 joins LAR's Brett Maher (3) as the only kickers in league history with multiple 3 18.2 16 291 FGs of 62 yards or longer. 36 21 22 18.1 651 456 NFL History - Longest Made Field Goal <u>Rnk</u> <u>Player (Team)</u> <u>Dist</u> 378 393 320 18.0 17.9 Opponent 9/26/21 at Detroit Dist 18 17.8 Justin Tucker (Bal) 66 1 89 17.1 19 324 2 Matt Prater (Den) 64 12/8/13 vs. Tennessee 17.0 15 255 10/20/19 vs. Philadelphia 3t Brett Maher (Dal) 63 10/7/18 vs. NY Giants 3t Graham Gano (Car) 63 Wilson's 255 receiving yards are tied for fifth among NFL rookies in 2023. 3t 9/9/12 at Green Bay David Akers (SF) 63 2023 NFL Rookie Leaders - Receiving Yards Sebastian Janikowski (Oak) 3t 63 9/12/11 at Denver Player (Team) WR Puka Nacua (LAR) WR Tank Dell (Hou) Targets 63 28 40 <u>Yds</u> 572 324 <u>Rec</u> 46 19 <u>Rnk</u> 3t Jason Elam (Den) 63 10/25/98 vs. Jacksonville 11/8/70 vs. Detroit Tom Dempsey (NO) 3t 63 2 9/24/23 vs. Dallas 9t Matt Prater (AZ) 62 WR Zay Flowers (Bal) TE Sam LaPorta (Det) 29 3 317 **9t** Matt Prater (AZ) 62 9/19/21 vs. Minnesota 25 31 4 289 9t Harrison Butker (KC) 62 10/16/22 vs. Buffalo **5t** 5t **WR Michael Wilson (AZ) 15** 23 9t Brett Maher (Dal) 62 10/13/19 at N.Y. Jets WR Josh Downs (Ind) 255 33 9t Brett Maher (Dal) 62 12/9/18 vs. Philadelphia

Stephen Gostkowski (NE)

Matt Bryant (TB)

62

62

11/19/17 at Oakland

10/22/06 vs. Philadelphia

9t

9t

<u>Rnk</u>

2t

2t

5t

5t

Rnk

2

3

4

5


<u>Rnk</u>

23

4 5

4

ERTZ SURPASSES 700 CAREER CATCHES



WHITE LEADS THE WAY ON DEFENSE

Among the first players signed by the Cardinals in free agency this offseason was LB Kyzir White.

After spending his first four NFL seasons (2018-21) with the Chargers, White played last season in Philadelphia under then-defensive coordinator Jonathan Gannon and LBs coach Nick Rallis.

Named a team captain for the first time in his career in 2023, White has more than lived up to the honor so far this season.

In his first five games with the Cardinals, White has accumulated 48 tackles, an INT, a sack, four tackles for loss, a pass defensed and a QB hit. Since individual sacks became an official stat in 1982, White joins Karlos Dansby (2013) as the only Cardinals players to have 45+ tackles, a sack and an INT through the first five games of a season. He joins Buffalo's Terrel Bernard as

the only players in the NFL this season to have accomplished the feat.

White finished the Cardinals Week 3 win vs. Dallas with a game-high 14 tackles, an INT, a pass defensed and a tackle for loss. With the Cardinals leading 28-16 with 3:00 remaining, White's INT of Cowboys QB Dak Prescott in the AZ end zone sealed the victory.

Dating back to at least 1970, White joined S Budda Baker (14 tackles & INT vs. Seattle on 10/25/20) as the only Cardinals players to record at least 14 tackles and an INT in a single game.

THOMPSON GETS PICK #6

The Cardinals selected S Jalen Thompson in the fifth round of the 2019 NFL Supplemental Draft out of Washington State. He is the only current player in the NFL who entered the league through the Supplemental Draft.

Playing alongside perennial Pro Bowl S Budda Baker, Thompson has made his own claim as one of the top safeties in the NFL.

Over the last three seasons (2021-23), only All-Pro safeties Derwin James and Minkah Fitzpatrick have more tackles among NFL DBs.

257

255

237

231

Most Tackles Among NFL DBs (2021-23) <u>Tkl</u> 261

<u>Rnk</u> Player (Team)

- Minkah Fitzpatrick (Pit) 1 Derwin James (LAC)
- 3 Jalen Thompson (AZ)
- 4 5 Harrison Smith (Min)
- Kevin Byard (Ten)

Thompson is off to a solid start in 2023, totaling 26 tackles, two passes defensed, an INT and two tackles for loss through five games. Against the Giants in Week 2 he tallied seven tackles, a tackle for loss, an INT and a pass defensed. His INT return covered a career-long 35 yards.

His second guarter INT of Giants QB Daniel Jones marked the sixth of Thompson's career. After recording one INT in his first

29 career games, Thompson has five in his last 30 games played.

CARDS LOSE BAKER TO INJURED RESERVE

Last month, the Cardinals placed S Budda Baker on injured reserve due to a hamstring injury. Baker missed Arizona's last four games and is eligibile to return next week.

"We've all got to rally around," head coach **Jonathan Gannon** said of Baker. "You're never going to replace a Budda Baker, but we've got guys that we feel comfortable getting the job done and playing winning football for us.

WHAT THE CARDS ARE MISSING WITHOUT BUDDA

•Voted a team captain for the fourth consecutive year (2020-23) and earned his fifth Pro Bowl as a starter (fourth consecutive at safety) in 2022. Became just the third player in Cardinals history to receive at least five Pro Bowl nods in his first six NFL seasons joining Patrick Peterson (6) and Ollie Matson (6).

• Over the last seven seasons (2017-23), leads all NFL DBs in total tackles (637) and solo tackles (457). His 637 total tackles are 52 more than the player who ranks second on the list (Kevin Byard - 585).

• Led the team with 111 tackles in just 15 games, adding seven passes defensed, two INTs, two QB hits and a fumble recovery in 2022.



GARDECK AMONG NFC SACK LEADERS

LB Dennis Gardeck - who has been with the Cardinals since signing with the team as a rookie free agent out of Sioux Falls in 2018 - has been filling up the stat sheet this season

Sacks 6.0

4.5

4.5

4.5 **4.0**

4.0

4.0

40

In five games, Gardeck has 16 tackles, 4.0 sacks, five tackles for loss, six QB hits and a forced fumble. His 4.0 sacks, five tackles for loss and six QB hits all represent team highs.

Gardeck is one of only eight defenders in the NFC to have at least 4.0 sacks in 2023.

2023 NFC Leaders - Sacks

Player (Team) Danielle Hunter (Min) <u>Rnk</u>

- Aidan Hutchinson (Det) 2†
- Montez Sweat (Was)
- 2t 2t 2t 5t
- Rashan Gary (GB) Dennis Gardeck (AZ)
- 5t Micah Parson (Dal)
- 5t 5t Brian Burns (Car)
- Kayvon Thibodeaux (NYG)

Week 4 gave him 12.0 sacks in his career. That is tied for the most in franchise history among players who entered the NFL undrafted.

12.0

7.0

6.5

5.5

Franchise History - Career Sacks by Undrafted Player Rnk Player (Years)

LB Dennis Gardeck (2018-)

5

- 1t LB Ronald McKinnon (1996-04)
- 3 LB Paris Lenon (2010-12) 4
 - DE Fred Wakefield (2001-06)
 - DE Olsen Pierre (2017-18)

In the season-opener at Washington, Gardeck finished with four tackles, 2.0 sacks, three QB hits, a tackle for loss and a forced fumble. <u>It was Gardeck's</u> fourth career multi-sack outing and first since 12/20/20 vs. Philadelphia (2.0). He has as many career games with multiple sacks (4) as he has games with one sack (4) in his career.

VICTOR'S PRESSURE-FILLED START

Third-year LB Victor Dimukeje - selected by Arizona in the fifth round (210th overall) of the 2021 draft out of Duke - has been one of the biggest standouts on the Cardinals defense so far this season.

After posting 14 tackles, no sacks or tackles for loss - and just two QB hits - in his first two seasons combined (2021-22), Dimukeje has 12 tackles, 2.5 sacks, four QB hits, three tackles for loss and a forced fumble through five games in 2023. He had at least a partial sack in each of the first three games.



COLLINS MAKES A MOVE IN YEAR THREE

Following two years on the inside, LB Zaven Collins has moved outside in year three. Collins served as an ILB in his first two seasons (2021-22) with the Cardinals who selected him in the first round (16th overall) of the 2021 draft. He is now starting at OLB.

Based on the early results, the move has suited Collins just fine. Through five games he has 12 tackles, 2.5 sacks, an INT, three QB hits, two tackles for loss, a pass defensed and <u>a fumble recovery.</u>

Collins first full sack playing OLB an 11-yard loss in the first quarter. He had another sack in last week's game vs. Cincinnati, taking down Bengals QB Joe Burrow.

In his first-ever game at OLB in Week 1 at Washington, Collins totaled two tackles, an INT and a fumble recovery. He became the first Cardinal since 2016 (DB Justin Bethel) to have an INT and a fumble recovery in the same game.

COLLINS HAS SOLID YEAR IN 2022

In 2022, Collins made an enormous leap playing inside. In 16 games played, he finished third on the team with 100 tackles (63 solo) while adding 2.0 sacks, an INT (returned for a TD), 11 tackles for loss, four QB hits, a forced fumble and six passes defensed.



- Gardeck's sack of 49ers QB Brock Purdy in
 - **Sacks** 12.0

A NEW GM IN THE DESERT

On January 16, the Cardinals announced the hiring of **Monti Ossenfort** as the team's general manager.

Ossenfort came to Arizona with 21 years of NFL experience (2002-22). That includes 15 with the New England Patriots and the past three as Director of Player Personnel with the Tennessee Titans.

During his time in New England, Ossenfort helped the Patriots win four Super Bowl titles and earn seven Super Bowl appearances overall. In 21 total NFL seasons, his teams earned postseason berths 16 times.

"It was critically-important for us to find the right person to lead us as General Manager and there is no doubt in my mind that we have that in Monti Ossenfort," said Cardinals owner Michael Bidwill. "He possesses every attribute of a successful GM – passion, leadership, intelligence, work ethic – and his extensive experience has clearly prepared him for this role. We could not be more thrilled to have Monti and his family joining the Cardinals.

Over the course of his 15 seasons with New England, Ossenfort served as the Director of College Scouting (2014-19), Assistant Director of College Scouting (2011-13), National Scout (2008-10), Area Scout (2006-07) and a Personnel Assistant (2003).

The 44-year old Ossenfort started his tenure in the NFL with Minnesota as a training camp intern in 2001 and worked with the Texans as a pro personnel intern in 2002. After spending 2003 with the Patriots, Ossenfort returned to Houston where he spent two seasons (2004-05) with the Texans as a pro and college scouting assistant. He rejoined the Patriots in 2006 where remained through the 2019 season.

Ossenfort was a four-year letterman and two-year starter at quarterback for the University of Minnesóta-Morris and graduated from the school in 2000 with a degree in Economics and Management. He later earned a master's degree in Business Administration and Sports Management from Ohio University.

A native of Luverne, MN, Ossenfort and his wife, Shannon, have three daughters, Emery, Finley and Landry.

TRADES HIGHLIGHT OSSENFORT'S FIRST OFFSEASON

Ossenfort has kept busy in his first offseason as the Cardinals GM, particularly when it comes to trades. Dating back to the 2023 NFL Draft, he has executed seven trades: four draft-day trades and three more during training camp/preseason.

Those transactions netted QB Josh Dobbs and six picks in the 2024 NFL Draft.



A LOOK INSIDE OSSENFORT'S FIRST DRAFT Ossenfort executed four trades in the first three rounds of this year's draft.

Arizona entered the draft with eight selections and the team used only three of those original picks (#168, #180, #213) - including one (#168) - that was traded to Detroit in round one only to be acquired back by Arizona in day two.

Cardinals Trades During 2023 NFL Draft

AZ traded down with the Texans, giving up picks #3 and #105 AZ acquired picks #12, #33 and 2024 1st and 3rd round picks

1st Round (Detroit) AZ traded up with the Lions, giving up picks #12, #34 and #168 AZ acquired picks #6 (Johnson) and #81

<u>2nd Round (Tennessee)</u> AZ traded down with the Titans, giving up picks #33 and #81 AZ acquired picks #41 (Ojulari), #72 (Williams) and a 2024 3rd round pick

3rd Round (Detroit)

AZ traded down with the Lions, giving up pick #96 AZ acquired picks #122 (Gaines), #139 (Tune) and #168 (Pappoe)

Add in the picks acquired in the trades with the Giants, Texans and Browns in August and the Cardinals will enter the 2024 NFL Draft with 11 picks.

Cardinals Scheduled 2024 Draft Picks* 1st Round Pick 1st Round Pick (From Texans) 2nd Round Pick

- 2rd Round Pick 3rd Round Pick 3rd Round Pick (From Texans) 3rd Round Pick (From Titans) 4th Round Pick
- 5th Round Pick

- 7th Round Pick (From Texans) 7th Round Pick (From Giants) 7th Round Pick (From Browns)
- *Does not factor in potential compensatory picks

ROSTER FACTS & FIGURES

Below is a breakdown of the Cardinals active roster:

• The Cards have added 20 veteran free agents, 7 of their own 2023 draft picks, **1** 2023 Miami draft pick and **2** rookie free agents that were not with the team at any point last season. In all, 30 of the 51 players (58.8%) on the current roster were not with the Cardinals during the 2022 season.

• OL D.J. Humphries (2015) and LS Aaron Brewer (2016) are the most tenured players on the Cardinals roster.

• The Cardinals oldest player is K Matt Prater (39 years old) and the team's youngest player is rookie LB BJ Ojulari (21). <u>At 39 years old (born 8/10/84), the</u> only active NFL players older than Prater are Jets QB Aaron Rodgers (39 - born 12/2/83) and Bears TE Marcedes Lewis (39 - born 5/19/84).

• The average age on the Cardinals Week 1 roster was 26.9 years old. Arizona's Week 1 roster featured just five players age 30+, compared to 12 such players on the Week 1 roster in 2022.

• Arizona's roster features the only active player in the NFL who entered the league through the Supplemental Draft (S Jalen Thompson) and 19 players who entered the NFL as undrafted free agents.

Player Count - By Position

The Carumais current	LIUS
Position Linebackers Offensive Line Defensive Line Wide Receivers	
Safeties	5
Cornerbacks	
Tight Ends	2
Rünning Backs	
Specialists	3
Quarterbacks	4000
A 1	-



•Arizona started the 2023 campaign with 11 rookies on the active roster. It marked just the second time (12 in 2019) in the last 20 seasons (2004-23) that the Cardinals had at least 11 rookies on the Week 1 roster.

CARDS NAME CAPTAINS

The Cardinals named six players to serve as team captains in 2023.

OFFENSE: OL D.J. Humphries / QB Kyler Murray / RB James Conner DEFENSE: S Budda Baker / LB Kyzir White SPECIAL TEAMS: LB Dennis Gardeck

Of the Cardinals six captains, five served in the role with Arizona last season: Murray, Humphries, Baker, Conner and Gardeck.

Murray, Baker and Gardeck are all serving as team cap-tains for the fourth consecutive season.

Conner earned the honor for the second time in his career (2022) while White



was named a team captain for the first time in his career.

A WELL-TRAVELED TEAM IN 2023

Arizona will travel a total distance of 25,126 miles for road games during the regular season, making the Cardinals one of seven teams in the NFL that will "travel around the world" at least once. A trip around the globe is 25,000 miles.

Teams With Most	Miles Trave	led in 2023
Rnk Team	Miles	Division

<u>Knk</u>	leam	IVIIIes	Division
1	Seattle	31,600	NFC West
2	San Francisco	29,958	NFC West
3	Miami	27,110	AFC East
4	L.A. Rams	26,332	NFC West
5	L.A. Chargers	26,102	AFC West
6	Baltimore	25,442	AFC North
7	Arizona	25,126	NFC West
8	Kansas City	24,156	AFC West
9	Tampa Bay	23,764	NFC South
10	New England	23,299	AFC East

The Cardinals cross 26 times zone this season. With the season kicking off at Washington in Week 1, Arizona covered over 4,500 miles.

The Cardinals have four games in the Eastern

time zone in 2023: Week 1 @ Washington; Week 9 @ Cleveland; Week 13 @ Pittsburgh; Week 17 @ Philadelphia. It marks the sixth time in the last nine seasons (2015-23) Arizona has at least four games in the Eastern time zone.



ALC: UNK



GANNON TAKES THE REINS

 On Tuesday, February 14, the Cardinals announced Jonathan Gannon as the team's new head coach.

• The 40-year old Gannon came to the Cardinals after spending the past two seasons (2021-22) as the defensive coordinator for the Philadelphia Eagles.

 Under Gannon, the Eagles boasted a top-10 defense in each of the past two seasons, ranking 2nd in total defense in 2022 (301.5 ypg) and 10th in the NFL in 2021 (328.8 ypg). Last season the Eagles also featured the NFL's top-ranked pass defense (179.8 ypg) and the league's 8th ranked scoring defense (20.2 ppg).

• Just two days prior to being hired in Arizona, Philadelphia played in Super Bowl LVII at State Farm Stadium after finishing the regular season as the #1 seed in the NFC with a 14-3 record. The Eagles made the postseason in each year Gannon was the defensive coordinator.

Has coached with three different teams (Eagles, Colts, Vikings) who have combined for six playoff berths in the last eight seasons.

MORE HIGHLIGHTS FROM PHILADELPHIA

• In 2022, the Eagles easily led the NFL with a franchise single-season record 70 sacks in the regular season. No other team in the NFL had more than 55.

• Philadelphia's 70 sacks in 2022 were the most by any team in a single season since the 1989 Minnesota Vikings (71). Combined with their eight sacks in the postseason, the Eagles 78 total sacks in 2022 were the third-most in NFL history behind only the 1984 (82 sacks) and 1985 Chicago Bears (80 sacks).

Since individual sacks became an official stat in 1982

Philadelphia became the first team ever to have four different players with 10.0+ sacks in a single season when they did so in 2022 Haason Reddick (16.0), Brandon Graham (11.0), Javon Hargrave (11.0) and Josh Sweat (11.0).

• Between 2021-22, the Eagles defense led the NFL with 99 sacks, ranked 3rd in total defense (315.1 ypg), 3rd in pass defense (200.4 ypg), 6th in tackles for loss (168), tied for 4th in total return TDs (7) and interception return TDs (4) and tied for 10th in interceptions (29).

• In his first season with the Eagles in 2021, directed the NFL's 10th-ranked defense (328.8 ypg). Philadelphia had the 2nd-most defensive TDs (5) and allowed the 5th-fewest explosive plays (117) in the league, also finished 9th in opponent rushing yards per game (107.9) and opponent three-and-out percentage (33.1%).

GANNON'S BACKGROUND • A Cleveland, OH native, Gannon has 15 years of experience in the NFL. Prior to working with the Eagles, he was the DBs/CBs coach with the Colts (2018-20) and the assistant DBs/quality control coach with the Vikings (2014-17) after working as a defensive assistant with the Titans (2012-13).

• Spent three seasons (2009-11) as a scout with the St. Louis Rams after begin-ning his NFL coaching career as a defensive assistant with the Atlanta Falcons in 2007.

• Played collegiately as a safety at Louisville and appeared in nine games as a red-shirt freshman in 2002 before suffering a career-ending hip injury in his first career start at Cincinnati.

PHILLY "D" AMONG NFL'S BEST UNDER GANNON

One of the main factors in the Eagles reaching the Super Bowl last season was the performance of the team's defense under then-second year coordinator Jonathan Gannon.



A look at some of Philly's defensive rankings in 2022:

Eagles Defensive Rankings in 2022 (Regular Season)					
Statistic	Total	NFL Rnk			
Sacks	70	1 st			
Tackles for Loss	97	1 st			
Yards Allowed/Play	4.78	1 st			
Passing Yards Allowed/Game	179.8	1 st			
Passing Yards Allowed/Play	5.50	1 st			
Yards Allowed/Game	301.5	2 nd			
Opponent Passer Rating	81.6	3 rd			
INT Return Touchdowns	2	t-3 rd			
Games Allowing 20 Points or Fewer	11	t-3 rd			
Takeaways	27	t-4 th			
Interceptions	17	t-4 th			
Forced Fumbles	15	t-4 th			
Passes Defensed	85	t-4 th			
Points Allowed/Game	20.2	t-7 th			

ARIZONA'S COORDINATORS

PETZING LEADS THE OFFENSE

Drew Petzing is in his first season with the Cardinals and 10th in the NFL after being hired as Arizona's of-fensive coordinator in February. Prior to coming to AZ, Petzing spent three seasons (2020-22) with Cleveland, including last year as QBs coach.

• With the Browns in 2022, QB Jacoby Brissett started 11 games and completed 236-of-369 passes for 2,608 yards, 12 TDs and an 88.9 QB rating. Brissett's 63.9 completion percentage and 88.9 passer rating were both career highs.

 Prior to Cleveland, he spent six seasons (2014-19) in 2019, WR Stefon Diggs set a then career-high with 1,130 receiving yards and finished 4th in the league that season with a 17.9-yard

average on 63 receptions.

• Working with Kirk Cousins in 2018, the Vikings QB set a team record for completions (425), threw for the third-most passing yards (4,298), had the secondhighest completion percentage (70.1) and recorded the fourth-highest passer rating (99.7) by a Viking in team history.

RALLIS TAKES THE REINS ON DEFENSE

Nick Rallis (RAW-liss) was hired as Arizona's defensive coordinator in February after spending the past two seasons (2021-22) coaching LBs in Philadelphia. Prior to working with the Eagles, Rallis spent three seasons (2018-20) with the Minnesota Vikings as defensive quality control/assistant linebackers coach.

• Having turned 30 on July 13th, he is the youngest coordinator in the NFL.

• Helped Eagles LB T.J. Edwards to a career season in 2022 as he finished with 159 tackles, 2.0 sacks, seven passes defensed, 10 tackles for loss and a fumble recovery. His 159 tackles ranked 7th in the NFL in 2022 and represented the highest single-season total for an Eagles defender since Byron Evans (175) in 1992.



 With the Vikings, Rallis coached LB Eric Kendricks who was selected to his first Pro Bowl and was named first-team All-Pro in 2019 after having a career-high and team-leading 110 tackles to go along with 12 passes defensed, tied for the most among NFL linebackers.

RODGERS STILL IN CHARGE OF SPECIAL TEAMS

Jeff Rodgers is in his sixth season with the Cardinals and fifth as the team's assistant head coach/special teams coordinator. He came to Arizona in January, 2018 as the team's special teams coordinator and add ed the title of assistant head coach in 2019.

• Rodgers is in his 20th NFL season after previously coaching special teams with Chicago (2015-17), Denver (2011-14), Carolina (2009-10) and San Francisco (2003-07).



• K Matt Prater had 137 points in 2021, the second-highest total in franchise history and tied for the fourth-highest total in the NFL that season. In just 30

games over two seasons (2021-22) under Rodgers, Prater connected on 12 FGs of 50+ yards, the second-most for any player in team history.

• P Andy Lee finished in the top-five in the NFL in punting average three times over the past five seasons (2018-22), including leading the league with a 48.6vard average in 2018.

TERRELL COORINATES PASS GAME

Drew Terrell is in his sixth season in the NFL and first with the Cardinals as passing game coordinator/WRs. He came to AZ after coaching WRs in Washington the past three years (2020-22).

• During his three-year (2020-22) tenure coaching receivers with the Commanders, guided WR Terry McLaurin to three consecutive 1,000+ yard receiving seasons and his first Pro Bowl selection in 2022.

• A Chandler, AZ native, Terrell attended Hamilton High School and received All-State honors as both a WR and punt returner. He helped the Huskies win three regional championships and two 5A Division I state titles.





ASSISTANT COACHING STAFF IN 2023



• 4th season with AZ and 5th NFL season, after joining the team

Prior to the start of NFL coaching career, spent 14 seasons on the college level with stops at Ball State, Michigan and Eastern Kentucky.



WILLIAM PEAGLER - ASST. DEFENSIVE LINE • 1st season with AZ and 1st NFL season, joined the Cardinals following 12 years at the college level.

• Coached TEs last season at the Univ. of Florida following two seasons (2020-21) as RBs coach at Michigan State.



JAY RAZZANO - COACHING ASSISTANT

• 2nd season with AZ and 2nd NFL season, after spending last year as assistant to the head coach. Father, Dave, is the GM of the Memphis Showboats of the USFL and was a longtime NFL scout.



ROB RODRIGUEZ - OUTSIDE LINEBACKERS •1st season with AZ and 6th NFL season. Spent five seasons (2015-19) as an asst. D-Line coach with the Minnesota Vikings.

• Prior to joining the Cardinals spent three seasons (2020-22) as the D-Line coach at Arizona State. KYLE SAMMONS - SCIENCE COORDINATOR



• 1st season with AZ and 1st NFL season, after previously spending 7 seasons (2015-21) at the University of Washington. Began his career at the collegiate level at the University of Nevada and spent four seasons (2011-14) there in various roles.

BRANDON SCHWAB - ASST. TO HEAD COACH

1st season with AZ and came to the Cardinals with 14 years of NFL experience (1999-12) with the Rams, where he worked as both a coach and in the team's scouting department. Spent the last two years (2021) as DC at Milken Community College in L.A.



10

CONNOR SENGER - OFF. QUALITY CONTROL

• 2nd season with AZ and first as an offensive quality control coach after being promoted in 2023.

• Spent first season in AZ in 2022 as part of Bill Bidwill Coaching Fellowship, assisting with QBs.

SAM SEWELL - ASST. SPECIAL TEAMS

• 1st season with AZ and 1st NFL season. Joined the Cardinals following five years (2018-22) as RBs coach at Eastern Michigan.



•1st season with AZ and 3rd NFL season. Spent last two years (2021-22) with the Vikings (off. quality control & asst. LBs). • Prior to his time in Minnesota, served as defensive coordina-tor/ILBs coach at Wofford College (2018-20).

RYAN SMITH - CORNERBACKS

• 1st season with AZ and 1st NFL season. Came to the Cardinals following a year as CBs coach at Northwestern in 2022. • Played CB at William & Mary (2010-13) appearing in 22 games with two CAA Academic All-Conference selections (2012-13).

BEN STEELE - TIGHT ENDS

 1st season with AZ marks his 10th NFL season. Previously coach with Tampa Bay, Atlanta, Minnesota and lastly in Denver (2022). • A former NFL TE, spent two seasons (2004-05) with the Packers appearing in 17 regular season games and one postseason contest.

SHEA THOMPSON - DIR. FOTBALL PERFORMANCE



8th NFL season is his 1st with the Cardinals. Came to AZ following four years (2019-22) with the 49ers.

• Prior to entering the NFL with Cincinnati (2016), spent nine seasons (2007-15) at the college level with Nebraska, N. Illinois and Minnesota.

PATRICK TONEY - DEFENSIVE BACKS

• Following 11 seasons (2012-22) at the college level, begins his 1st season in AZ and 1st in the NFL.

• During his time in the college ranks coached the secondary, safeties, OLBs and also spent time as a defensive coordinator.

SPENCER WHIPPLE - PASS GAME SPECIALIST



• 5th season with AZ and 5th NFL season, after joining the team in 2019 as an offensive quality control coach. • Began career on the college level, spending seven seasons (2012-18) at Pitt and UMass.

ISRAEL WOOLFORK - QUARTERBACKS



 $^{\rm 1\,st}$ season with AZ and 2nd NFL season. Spent last season in Cleveland as asst. QBs coach under Drew Petzing. • Three-year starter at Grand Valley State (2008-12) at WR, earning all-conference honors as a senior and was voted a team captain.



CARDINALS 2023 DRAFT CLASS HIGHLIGHTS				
ARIZONA SELECTS NINE IN 2023	WR MICHAEL WILSON (ROUND 3b)			
The Cardinals selected nine players in the 2023 NFL Draft, including seven who are on Arizona's active roster. Two picks - CB Garrett Williams and OL Jon Gaines II - are not on the active roster due to injuries. Cardinals 2023 NFL Draft Picks Rd Overall Name Pos College 1 6 th Paris Johnson Jr. OL Ohio State 2 41 st BJ Ojulari LB LSU 3a 72 nd Garrett Williams+ CB Syracuse 3b 94 th Michael Wilson WR Stanford 4 122 nd Jon Gaines II* OL UCLA 5a 139 th Clayton Tune QB Houston 5b 168 th Owen Pappoe LB Auburn 6a 180 th Kei'Trel Clark CB Louisville 6b 213 th Dante Stills DL West Virginia <i>+Reserve/NFI *Injured Reserve</i> The 2023 NFL Draft marked just the third time in the last 22 years (11 in 2019; 9 in 2013) the Cardinals had at least nine picks in a single draft.	 Spent five years (2018-22) at Stanford, where he appeared in 39 games (30 starts) and totaled 134 receptions for 1,662 yards (12.4 avg.) and 11 TDs. <u>A two-time honorable-mention All-Pac-12 selection (2020, 2022)</u>, was limited to six games played in 2022, but posted 16 receptions for 418 yards and four TDs, averaging career high for receiving yards per game (69.7) and receiving average (16.1). <u>Four-time member of the Pac-12 All-Academic Honor Roll (2019, 2020, 2021, 2022), qraduated from Stanford with a master's degree in Communication and Media Studies in 2022 and a bachelor's degree in Management Science and Engineering, Finance, and Decision in 2021.</u> In Arizona, is being mentored by passing game coordinator/WRs coach Drew Terrell, who played WR at Stanford from 2009-12. 			
OL PARIS JOHNSON JR. (ROUND 1)	QB CLAYTON TUNE (ROUND 5a)			
 First offensive lineman taken in the draft and the fourth offensive player behind QBs Bryce Young, C.J. Stroud and Anthony Richardson. Taken #6 overall by the Cardinals, became the highest-drafted offensive lineman out of Ohio State since Orlando Pace was picked #1 overall by the Rams in 1997. Graduated from Ohio State in less than three years, earning a degree in Journalism. An All-American on the field, he was also a credentialed member of the media while working for the school newspaper, The Lantern. Johnson has also learned to speak Mandarin Chinese and Portuguese. Played in 31 games in three seasons (2020-22) at Ohio State, starting 26 consecutive games over his final two years. He was a 	 During his five years (2018-22) with the Cougars, was a three-time team captain and played in 47 games (44 starts), completing 956-of-1,497 pass attempts (63.9%) for 11,994 yards and 104 TDs. He also rushed for 1,248 yards and 15 TDs on 412 carries. He left Houston ranked second in school history in carreer TD passes (104) and TDs responsible for (119), third in completions (956) and fourth in victories (25). In his final two years at Houston (2021-22), led the Cougars to a 20-7 record and was named the MVP of the Birmingham Bowl (2021 vs. Auburn) and Offensive MVP of the Independence Bowl (2022 vs. Louisiana). As a junior in 2021, Tune led Houston to an 12-2 record, marking just the third season of 12+ wins in school history. 			
 <u>13-game starter at RG in 2021 and started all 13 games at LT in 2022. He played five games at guard as a true freshman.</u> As a junior in 2022, earned unanimous first-team All-American honors. 	LB OWEN PAPPOE (ROUND 5b)			
 Last name pronounced "oh-joo-LARR-ee". Selected nine picks earlier than his brother - Giants LB Azeez Ojulari - was taken by New York in the second round (50th overall) of the 2021 NFL Draft. The brothers will face off when Arizona hosts the Giants in Week 2 of the regular season. A first-team All-SEC selection as a junior in 2022, Ojulari started 24-of-34 games played in three seasons (2020-22) at LSU and totaled 129 tackles, 25.0 tackles for loss, 16.5 sacks, two forced fumbles and 	 <u>A two-time team captain and 2022 Butkus Award</u> semifinalist, started all 41 games played at Auburn dat- ing back to his true freshman season in 2019. Finished his college career with 256 tackles, 15.0 tack- les for loss, 8.0 sacks, two INTs, nine passes defensed, three forced fumbles and a fumble recovery. <u>Despite his size (6-0, 225) is an exceptional athlete.</u> Ran the fastest 40-yard dash time (4.39 seconds) of all linebackers at the 2023 NFL Combine. In fact, the only LB in Combine history to run the 40-yard dash faster was Shaa Griffin (4.38) in 2018. <u>Graduated from Auburn in December of 2022 with a</u> bachelor's degree in Exercise Science. 			
two passes defensed. • A permanent captain, was awarded the presti-	CB KEI'TREL CLARK (ROUND 6a)			
 gious #18 jersey for LSU as a junior in 2022. Descendant of Nigerian royalty. His maternal grandfather was Olaniyi Osuntoki, who later changed his name to Prince Twins Seven-Seven (he was the sole survivor of his parents' seven sets of twins). In the late 1890s, Prince Twins Seven-Sevens' grandfather was the King of Ibadan, a city in southwestern Nigeria. CB GARRETT WILLIAMS (ROUND 3a) Began the 2023 season on Reserve/NFI list and practice window opened last week. Sport four corector (2010 22) at Surgeuse where here 	 After spending his freshman season (2018) at Liberty University, played his final three seasons (2020-22) at Louisville where he was a two-time All-ACC selection who started 28-of-31 games played and recorded 127 tackles, five INTs (one returned for a TD), 28 passes de- fensed, 9.5 tackles for loss, a sack and two fumble recov- eries (one returned for a TD). Scored TDs on both takeaways in 2022. Clark had his first college TD on a 59-yard fumble return vs. Pittsburgh. The following week vs. Wake Forest, he returned an INT 46 yards for a TD. 			
• Spent four seasons (2019-22) at Syracuse where he appeared in 32 games (28 starts) and had 152 tackles, 9.5 tackles for loss, 2.0 sacks, four INTs (one returned for a TD) and 27 passes defended.	DL DANTE STILLS (ROUND 6b)			
 <u>A three-time All-ACC selection and Freshman All-American (2020), led the ACC in passes defensed in both 2020 and 2021.</u> In 2021, was an All-ACC selection after starting 10 games and totaling 52 tackles, an ACC-leading 10 passes defensed and five tackles for loss. <u>During his redshirt freshman season in 2020, recorded his first college INT when he picked off a Trevor Lawrence pass and returned in 39 yards for a TD. It was the first pick-six surrended by Lawrence.</u> 	 In his five years (2018-22) with the Mountaineers, started 26-of-58 games played and totaled 138 tackles, 52.5 tackles for loss, 23.5 sacks, an INT, five passes defensed, six forced fumbles, two fumble recoveries and two blocked kicks. <u>Stills West Virginia Highlights:</u> Played school-record 58 career games (36 starts) Set school career record in tackles for loss [52.5] 			
	Ranks #4 in school history in career sacks (23.5)			

CARDINALS HAVE NEW UNIFORMS IN 2023



In April, the Cardinals unveiled new uniforms that the team is wearing this season.

The new uniforms were designed in collaboration with Nike in a process that spanned over three years. It began in late 2019 before being interrupted by COVID-19 a short time later and then re-starting. The end result is a product that is world-class in terms of both performance and aesthetics.

The Nike Vapor Field Utility Special Edition (F.U.S.E.) uniforms combine leading edge fabric technology with a precision fit. The stretch woven body fabric of Nike Vapor F.U.S.E. is made with at least 85% recycled nylon. Lightweight with superior breathability and mobility, it is also the first football uniform to meet Nike Dri-FIT standards for thermal regulation and airflow.

In terms of appearance, the sleek, new Cardinals uniforms feature three different styles:

HOME UNIFORM

The team's home uniform consists of red jerseys with matching red pants. The jersey features white, perforated twill numbers accented by silver, kiss cut framis material.

Sewn-in twill lettering spells out the "Arizona" wordmark that spans the front and a white thermoplastic polyurethane (TPU) Cardinals birdhead adorns the upper back. Embroidered in white lettering on the inside back of the red jersey's neckline is the phrase "Protect the Nest."





ALTERNATE BLACK UNIFORM

Also unveiled were the team's alternate uniforms that closely resemble the design of the road ones except that they are black from head to toe rather than white.

Like the white road uniform, the alternate black one also features red perforated numerals - though outlined in silver material – and its sleeves are also adorned with the same red and silver stripes and Cardinals wordmark. Similarly the black pants feature red and silver framis stripes down each side, identical to the white ones.





AWAY UNIFORM

On the road, the Cardinals will sport an allwhite look from head to toe. Red perforated twill numerals outlined in black pop from the white jersey. In an homage to past Cardinals uniforms, its sleeves feature a pair of red framis stripes surrounding a single silver one with the Cardinals wordmark printed on it.

The upper back of the jersey features a three-color TPU Cardinals birdhead while the inner back neckline is embroidered with "Bird Gang" in red. The uniform's all-white pants are interrupted only by red and silver framis stripes down each side that mimic the stripes on the jersey's sleeves.





HELMET RE-DESIGN

Capping off the new look for the Cardinals is a re-designed helmet. Its white shell gets a subtle silver sparkle from Large Texas Flakes. This complements a new silver facemask that replaces the previous gray one. The helmets front and rear "bumpers" feature rubberized, 3-D Cardinals wordmarks in red.

The Cardinals logo on each side of the helmet is now larger and updated with digital shading and a metallic sheen. The white helmet accompanies the home and paired with the alternate black upif



helmet accompanies the home and road uniforms while a black helmet is paired with the alternate black uniform.



ELEVATING A FRANCHISE

Owner Michael Bidwill has been steering the Cardinals organization for nearly two decades. His leadership during that time has been instrumental in transforming the franchise both on and off the field.

Highlights of Bidwill's tenure:

 Michael continues a tradition of Bidwill ownership of the Cardinals that dates back to his grandfather, Hall of Famer Charles Bidwill, who purchased the team in 1933.

• Of the franchise's seven all-time postseason wins, five have come during Michael's tenure leading the organization. Arizona has played in 10 postseason contests over the last 16 seasons, after having appeared in just seven total playoff games prior.

• Arizona has appeared in the NFC Championship Game twice since 2008 including a victory in the 2008 conference title game that led to the franchise's first-ever Super Bowl appearance (Super Bowl XLIII).

• With an 11-6 record in 2021, the Cardinals reached 11+ wins in a season for the sixth time in franchise history. Three of those six 11-win campaigns came with Michael leading the team: 13 in 2015, 11 in 2014, 11 in 2021.

• Among Bidwill's most substantial accomplishments with the Cardinals is the creation of State Farm Stadium. The world-class venue has not only been critical for the franchise but has also resulted in over \$5 billion in economic impact for the state of Arizona.

• On February 12, 2023, State Farm Stadium hosted its third Super Bowl when a record 115 million viewers watched Super Bowl LVII. State Farm Stadium also hosted Super Bowls XLII (following 2007 season) and XLIX (following 2014 season).

• In addition to his role in helping Arizona land three Super Bowls, Michael was also instrumental in getting the 2015 Pro Bowl moved to State Farm Stadium; played a week before Super Bowl XLIX, the two events combined to deliver a record economic impact of \$720 million to the region.

• Since State Farm Stadium opened in 2006, the Cardinals have sold out 167 games at the venue (every non-pandemic game played there).

• In 2022, the Cardinals made their first-ever appearance on Hard Knocks, television's most acclaimed sports reality franchise. Arizona was the second team to be featured on Hard Knocks In Season, which documented the second half of the Cardinals 2022 campaign in real time.

• In January of 2016, the National Football Foundation (NFF) and College Hall of Fame inducted Bidwill and Governor Doug Ducey into the NFF Leadership Hall of Fame.

Cardinals Under Michael Bidwill (2007-Present)

caramais offact michael blammi (2007)	reservey
Statistic	Totals
Postseason Record	5-5
Regular Season Home Record	70-59-2
Postseason Home Record	4-0
Overall Home Record (RS + Postseason)	74-59-2
Seasons with .500 Record or Better	10
Seasons with 10+ Wins	5
Postseason Berths	5
Best Regular Season Record	13-3
Division Titles	3
Conference Championship Games	2
Super Bowl Appearances	1

GAUTIER IS 6TH BIDWILL FELLOWSHIP HIRE

In March, the Cardinals announced the addition of Blaine Gautier (GO-chay) to the coaching staff as the newest participant in the **Bill Bidwill Coaching Fellow**ship program.

ABOUT THE BILL BIDWILL COACHING FELLOWSHIP: The Cardinals established the Bill Bidwill Coaching Fellowship prior to the 2015 season. Gautier is the sixth individual to participate in the program, which is designed to increase diversity and create additional opportunities for coaching experience at the highest lev-el. The three most recent participants advanced from the fellowship to full-time assistant coach positions – two on the Cardinals coaching staff and one - Jordan Hogan - is a member of the 49ers staff.

Long-time Cardinals owner **Bill Bidwill**, who passed away in 2019, was at the forefront of providing opportunities to individuals regardless of race or gender. In 2010, he was honored with the Fritz Pollard Alliance's Paul "Tank" Younger Award for promoting diversity in the NFL. In 1978, Adele Harris became the first African American female executive in the NFL when she was hired as the Cardinals director of community relations. In 1981, Bidwill hired attorney Bob Wallace, making him the first African American to handle contract negotiations for an NFL club. In 2004, the Cardinals became the first NFL team to have an African American general manager/head coach duo in Graves and Dennis Green.

The Cardinals are in their 18th regular season at State Farm Stadium. Arizona earned its first home win of the 2023 season with their 28-16 victory over the Dallas Cowboys in Week 3. Arizona next plays at home in Week 8 when they host the Baltimore Ravens.

LOOK AT CARDINALS OPPONENTS AT STATE FARM STADIUM IN 2023

 Of the Cardinals eight home games at State Farm Stadium, six come vs. teams that made the playoffs last season.

• The eight teams posted a combined 77-57 (.574) record last season.

• Of the seven teams to win 12+ games in 2022, four will visit State Farm Stadium during the 2023 season.



Cardinals Remaining Home Games at State Farm Stadium (2023)			
Week	Opponent	2022 Highlights	
8	Baltimore	10-7 record; earned Wild Card berth	
10	Atlanta	7 10 record	

- Atlanta '-10 record 5-12 record
- 12 L.A. Rams
- 15 San Francisco 13-4 record; NFC West title; NFC Championship berth 9-8 record; earned Wild Card berth 18 Seattle

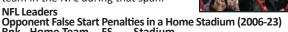
A LOOK AT CARDS SUCCESS IN FIRST 17+ SEASONS AT STATE FARM STADIUM Arizona has had significant success since moving into State Farm Stadium in 2006, including some of the best seasons in franchise history. Below is a look at the Cardinals results in their first 17+ years at State Farm Stadium compared to 18 seasons at Sun Devil Stadium.

Overall Comparison Statistic Sellouts **Regular Season Home Record** Home Win % Postseason Record Postseason Home Record Postseason Berths **Division Titles Conference Championship Games** Super Bowl Appearances

17+ seasons at	18 seasons at
State Farm Stadium	Sun Devil Stadium
167 (excluding 2020)	12
73-65-2	64-80
.529	.444
5-4	1-1
4-0	0-0
5	1
3	0
2	0
1	0

IT GETS LOUD IN THERE

Dating back to the inaugural year at the venue in 2006, Cardinals opponents have accumulated 213 accepted false start penalties in the regular season. That is the most for any home team in the NFL during that span.



Oppc	Opponent raise start Penalties in a nome stadium (2006-23)				
<u>R'nƙ</u>	<u>Home Team</u>	<u>FS</u>	Stadium		
1	Cardinals	213	State Farm Stadium		
2	Seahawks	205	Lumen Field		
3	Titans	198	Nissan Stadium		
4	Eagles	184	Lincoln Financial Field		
5	Broncos	178	Empower Field at Mile High		
			1 0		

BETMGM SPORTSBOOK AT STATE FARM STADIUM

Last year, the Cardinals and BetMGM debuted the first sportsbook at an NFL stadium. The BetMGM Sportsbook at State Farm Stadium is a two-story, 17,000-square-foot entertainment destination featuring state-of-the-art sports wagering amenities, concert-hosting facilities, a gourmet grille and bar and a variety of screens to watch games.

"We are proud and thrilled to be the NFL's first team to offer its fans this type of unprecedented amenity and innovative experience," Cardinals owner Michael Bidwill said at the opening. "The BetMGM Sports-



book at State Farm Stadium gives us a chance to engage current and potential fans on a year-round basis in a fun, entertaining and responsible way."

Located on The Great Lawn, the BetMGM Sportsbook at State Farm Stadium operates on both event and non-event days, offering guests a massive 265-square-foot video wall, 38 TVs and indoor-and-outdoor dining options.

Throughout the year, the BetMGM Sportsbook at State Farm Stadium serves as an outdoor music and comedy concert amphitheater, hosting events for audiences gathered on The Great Lawn.





ZACH ERTZ - AT A GLANCE

• Selected by Philadelphia in the second round (35th over-all) of the 2013 NFL Draft, Ertz was acquired by Arizona in a trade with the Eagles in Week 6 of the 2021 season.



A three-time Pro Bowl selection (2017-19), has appeared in 149 games (111 starts) during the regular season with 704 receptions for 7,393 yards and 46 TDs. Also has 12 games with 100+ receiving yards.

In eight career playoff games (six starts), has 36 receptions for 381 yards and two TDs.

Caught game-winning TD in Super Bowl LII that gave the Eagles a 38-33 lead with just over two minutes left in regulation.

• In just 26 games with the Cardinals, already ranks fourth in franchise history in receptions (125) and sixth in receiving yards (1,126) among TEs.

NFL LEADER

• Dating back to his first season in 2013, ranks second in re-ceptions (704) and receiving yards (7,393) and fourth in TD receptions (46) and 100-yard receiving games (12) among TFs

NFL HISTORY

• His 704 receptions rank eighth in NFL history among TEs. From 2013-22, his 682 receptions were the fourth-highest total in NFL history by a TE through his first 10 seasons trailing only Travis Kelce (814), Jason Witten (806) and Tony Gonzalez (721).

• In NFL history, the only TEs to reach 700 receptions in fewer games than Ertz (148) were Travis Kelce (126) and Jason Witten (145).

• Set the NFL single-season record for receptions by a TE with 116 catches in 2018, surpassing the mark of Jason Witten (110 in 2012).

• Playing his first game with Arizona in Week 7 vs. Houston, caught a 47-yard TD reception. Combined with his five-yard TD catch in Week 6 in his final game with Philly, became the first player in NFL history with a TD reception in back-to-back games in a season for two different teams.

• Ertz (6) joins Tony Gonzalez (14), Jason Witten (9), Travis Kelce (8) and Antonio Gates (6) as the only TEs in NFL history with at least six seasons of 70+ receptions.

• Ertz (7) joins Tony Gonzalez (14), Jason Witten (12), Antonio Gates (10), Shannon Sharpe (9) and Travis Kelce (9) as the only TEs in NFL history with at least seven seasons of 700+ receiving yards.

AMONG NFL'S MOST PROLIFIC TIGHT ENDS

Since entering the NFL as a second round (35th over- all) pick by the Eagles in the 2013 NFL Draft, Ertz has developed into one of the most prolific TEs in NFL history.
Below is a look at some of his achievements from his first 10 NFL seasons.
SIX SEASONS WITH 70+ RECEPTIONS Ertz is one of just five TEs in NFL history to have at least six seasons of 70+ receptions in their career.
NFL History – Seasons w/ 70+ Receptions by TERnkPlayer (Years)70+1Tony Gonzalez (1997-2013)142Jason Witten (2003-20)93Travis Kelce (2013-)84tZach Ertz (2013-)64tAntonio Gates (2003-18)6
Ertz (6) joins Kelce (8), Gonzalez (7) and Witten (7) as the only TEs in NFL history with 70+ catches at least six times in their first 10 seasons.
SEVEN SEASONS WITH 700+ RECEIVING YARDS Ertz is one of just six TEs in NFL history to have at least seven seasons of 700+ receiving yards in their career.
NFL History – Seasons w/ 700+ Receiving Yards by TE (All-Time) Rnk Player (Years) 700+ 1 Tony Gonzalez (1997-2013) 14 2 Jason Witten (2003-20) 12 3 Antonio Gates (2003-18) 10 4t Shannon Sharpe (1990-2003) 9 4t Travis Kelce (2013-) 9 6 Zach Ertz (2013-) 7
Ertz (7) joins Kelce (9), Witten (9), Gates (8), and Gonzalez (8) as the only TEs in NFL history with 700+ receiving yards at least seven times in their first 10 seasons.

A SEASON OF MILESTONES IN 2022

TE Zach Ertz was among the Cardinals top offensive weapons in 11 games with the team in 2021 - after he was acquired in an October trade with the Philadelphia Eagles.

He was even better in 2022 before a knee injury cut his season short after 10 games. At the time of his injury, Ertz ranked second in the NFL among TEs with 47 receptions.

	Tight End Leaders - Recep	tions (Thru Week 10)
<u>Rnk</u>	Player (Team)	Rec
1	Travis Kelce (KC)	63
2	Zach Ertz (AŻ)	47
3	Tyler Higbee (LAR)	44
2 3 4	Dallas Goedert (Phi)	43
5t	Mark Andrews (Bal)	42
5t	T.J. Hockenson (Min)	42

The 2022 season was one of many milestones for Ertz.

Week 3 vs. the Rams: Became the third-youngest TE in NFL history to reach 650 career receptions.

Age 29 years, 170 days

30 years, 195 days 31 years, 319 days

NFL History – Youngest TEs to 650 ReceptionsRnkPlayer (Years)Age1Jason Witten (2003-11)29 years, 170

2 Tony Gonzalez (1997-06) 3

4

5

Zach Ertz (2013-22) Travis Kelce (2013-21)

32 years, 12 days Antonio Gatès (2003-13) 33 years, 89 days

Only two TEs in NFL history reached 650 receptions in fewer games.

NFL History – Fewest Games to 650 Receptions (TE)

Rnk	Player (Years)	Games
1	Travis Kelce (2013-21)	117
2	Jason Witten (2003-11)	133
3	Zach Ertz (2013-22)	137
4	Tony Gonzalez (1997-06)	144
5	Antonio Gates (2003-13)	149

Week 4 at Carolina: Joined Kansas City's Travis Kelce as the only active TEs at the time with 7,000+ career receiving yards.

Active NFL Leaders - Receiving Yards (Tight End)

Rnk	Player (Team)	Yds
1	Travis Kelce (KC)	10,566
2	Jimmy Grahàm (NO)	8,514
3	Zach Ertz (AZ)	7,393
4	George Kittle (SF)	5,469
5	Marcedes Lewis (Chi)	5,092

Week 5 vs. Philadelphia: Playing against his former team, passed Hall of Famer Ozzie Newsome (662) for eighth place on the NFL's all-time list for career receptions by a TE.

NEL History - Recentions by Tight End (Career)

Rnk		Rec	To Pa	SS	
1	Tony Gonzalez (1997-13)	1,325	622		
2	Jason Witten (2003-20)	1,228	525	A CATCH VS. ALL 32 TEAMS	
3	Antonio Gates (2003-18)	955	262	After catching six passes vs.	
4	Travis Kelce (2013-)	841	138	the Eagles in Week 5 last	
5	Shannon Shàrpe (1990-03)	815	112	season. Ertz has at least	
6	Greg Olsen (2007-20)	742	39	one reception vs. all 32 NFL	
7	Jimmy Graham (2010-)	714	11	franchises. He joins LAC's	
8	Zach Ertz (2013-)	704	-	Gerald Everett as the only	
9	Ozzie Newsome (1978-90)	662	-	active TEs to accomplish	
10	Rob Gronkowski (2010-21)	621	-	the feat.	

ERTZ MAKING FAST RISE UP CARDS ALL-TIME LISTS

Despite having played just 26 games with the Cardinals the past three seasons, Ertz already ranks fourth in franchise history in receptions (125) and sixth in receiving yards (1,126) among TEs. Franchise Record – Receptions by TE (Career) Rnk Player (Years) Rec 480 Gms Jackie Smith (1963-77 198 1 2 3 Doug Marsh (1980-86) 167 92 Freddie Jones (2002-04) 144 48 4 Zach Ertz (2021-) 125 26 Rob Awalt (1987-89) 5 114 44 6 Rob Housler (2011-14) 105 55

Franchise Record – Receiving Yards by TE (Career)RnkPlayer (Year)YdsG1Jackie Smith (1963-77)7,91819 <u>**Ćms**</u> 198 Doug Marsh (1980-86) 2,140 92 2345<mark>6</mark>7

3 Rob Awalt (1987-89)	1,340	44
4 Freddie Jones (2002-04)	1,301	48
5 Rob Housler (2011-14)	1,133	55
	1,126	26
	1,054	63
8 Jermaine Gresham (2015-18)	1,030	58
	1,014	55
10 Greg LaFleur (1981-86)	673	77



ANOTHER LONG TD FOR RONDALE

Entering Arizona's Week 3 matchup vs. Dallas, WR Rondale Moore had two career TD's - on receptions that covered 77 and 38 yards. He now has a third long-distance TD on his resume, this one coming on the ground. Early in the second quarter vs. the Cowboys, Moore gave Arizona a 15-3 lead with a 45-yard TD run.

Moore's three career TDs have all gone for 35+ yards and covered 160 total yards (53.3-yard average).

Moore Career TDs	
Opponent	Distance
9/24/23 vs. Dallas	45 yards
10/30/22 @ Minnesota	38 yards
9/19/21 vs. Minnesota	77 yards

Moore finished the day with four receptions for eight yards and three carries for 54 yards and a TD.

His four catches gave him 103 catches in 25 career games, joining Anguan Boldin (16 games), Christian Kirk (22 games) and Larry Fitzgerald (23 games) as just one of four Cardinals since at least 1970 to reach 100 career receptions in 25 career games or fewer.

Type Rushing

Receiving

Receiving

Franchise History - Fewest Games to 100 Receptions (Since 1970)

Rnk Player (Years) 1 Anguan Boldin (2003)

- Games 16 22 23 25 28 28 28 Christian Kirk (2018-19)
- Larry Fitzgerald (2004-05) Rondale Moore (2021-23) David Johnson (2015-16) John Brown (2014-15) Frank Sanders (1995-96) 3
- 4
- 5t 5t
- 5t

MOORE SUCCESS

28

Moore struggled with injuries during the 2022 season, but performed at a high level in the eight games he did appear in.

In eight games played last year, Moore totaled 41 receptions for 414 yards and a TD.

In his final three full games played in 2022, Moore had 24 receptions for 255 yards and a TD.

• Of his 3 career outings with 90+ receiving yards, 2 came in those last 3 games: 92 @ Min & 94 @ LAR

• Of his 6 career outings with 7+ receptions, 3 came in those last 3 games: 7 @ Min; 8 vs. Sea; 9 @ LAR

• In his first 18 career games Moore had 60+ receiving yards 3 times; he had 60+ in each of the last 3 full games he played in 2022

Moore's last full game played in 2022 was the Week 10 win over the Rams in Los Angeles when he finished with nine recep-tions for 94 yards. Of those 94 yards, 26 came on a spectacular one-handed catch along the sideline on a 4th-n-3, extending a drive that resulted in a TD two plays later.

MCBRIDE FLASHES IN ROOKIE CAMPAIGN

Cardinals TE Trey McBride - selected in the second round (55th overall) of the 2022 NFL Draft saw his production increase significantly in the latter part of last season.

The 2021 John Mackey Award winner <u>had just</u> four total receptions for 38 yards in his first nine games played in 2022. Then his production spiked.

In his last seven games in '22, McBride hauled in 25 passes for 227 yards and a TD. He had at least three receptions in five of the last six games.


In 2022, McBride had:

 More receptions in his last four games (17) than he had in his first 12 (12). Nearly three-times as many receiving yards in

the last four games (191) as he had in the first 12 (74).

<u>MCBride had his best game of the season in Week 17 at Atl when he haulea in his first TD and set season highs in receptions (7) and receiving yards (78).</u>

McBride has at least one reception in 13 consecutive games dating back to Week 10 of 2022. He and Zach Ertz (121 straight games) are one of two TE tandems with active streaks of 10+ games with a catch (Chiefs TEs Travis Kelce - 147 games and Noah Gray - 18 games).



HOLLYWOOD LEADS THE WAY

Acquired via trade during the first round of the 2022 NFL Draft, WR Marquise Brown played 12 games (10 starts) in his first season with the Car-dinals and led the team in receptions (67) and ranked second in receiving yards (709) while adding three TD catches. Through Week 5 in 2023, Brown leads the team in receptions (25), receiving yards (300) and TD catches (3).

Brown was off to the best start of his career in 2022 missing five games due to injury. In his first six games played prior to the injury, Brown led the team in recep-tions (43), receiving yards (485) and TD receptions (3).

Only two players in franchise history had more receptions through the first six games of a season than Brown had in 2022 (43).

Franchise Record

- Receptions Thru 1st 6 Games (Season)

 Rnk
 Player (Year)

 1t
 DeAndre Hopkins (2020)
- 1t
- 3t
- 3t 3t
- J.T. Smith (1989) Marquise Brown (2022) Larry Fitzgerald (2015) Larry Centers (1996)

At the time of his injury, Brown's 43 receptions ranked fifth in the NFL and his 485 receiving yards ranked seventh.

47

43

43

43

In Week 3 vs. the Rams in 2022, Brown had a career-high 14 receptions for 140 yards. In addition to setting a career high for the fourth year pro, it also tied for the second-highest single-game total in franchise history.

Franchise Record – Receptions (Single-Game) Rec

16

14

14

- Player Sonny Randle <u>Rnk</u>
- 2t Marguise Brown 2t DeAndre Hopkins
- 2t Anguan Boldin
- 5t 7 times

Opponent 11/4/62 at NYG 9/25/22 vs. LAR 9/13/20 at SF 9/23/07 at Bal

Last - Larry Fitzgerald, 9/25/17 vs. Dal

AZ FEATURES A DEEP THREAT IN BROWN

On the first day of the 2022 NFL Draft, the Cardinals sent their first-round pick (#23 overall) to the Baltimore Ravens in exchange for WR Marguise "Hollywood" Brown and the Ravens '22 third-round pick (#100 overall).

Baltimore's first round pick (25th overall) in the 2019 NFL Draft, <u>Brown has 287 re-</u> ceptions for 3,370 yards and 27 TDs in 63 games (56 starts) in his career. His 27 TDs are the 3rd-most among 2019 draft picks.

Since he entered the league in 2019, only five players in the NFL have more TD re-ceptions of 20+ yards than Brown (14). Only six have more TD catches of 40+ yards than Brown (7).

NEL Loodor

INFL Leaders							
TD Ca	TD Catches of 20+ Yds (2019-)						
Rnk	Player (Team)	TDs					
1	Tyreek Hill (Mia)	23					
2	A.J. Brown (Phi)	19					
3t	Mike Evans (TB)	18					
3t	Davante Adàms (LV)	18					
5	Tyler Lockett (Sea)	15					
6	Marquise Brown (AZ)	14					
7t	3 Players Tied	13					

THE RELATIONSHIP RUNS DEEP WR Marquise Brown received his nick-

name "Hollywood" during his time at the University of Oklahoma. It was with the Sooners that Brown met - and became best friends with - Cardinals QB Kyler Murray.

Brown and Murray played together with the Sooners for two seasons (2017-18), including in 2018 when Brown had 75 re-ceptions for 1,318 yards and 10 TDs. That

season, Brown led the nation in receptions of 40+ yards (11), 50+ yards (7) and 60+ yards (4) and Murray won the Heisman Trophy.

They were both selected in the first round of the 2019 NFL Draft - Murray #1 overall to Arizona and Brown #25 overall to Baltimore. Even though they were not playing together, the two continued to work out together in the offseason.

In college you go through more with your quarterback than in the NFL," Brown said of the tight bond. "Me and Kyler, we got in together, we were on the ⁷B' squad against the starting defense (at Oklahoma) to all the way to both of us playing."





15



<u>TDs</u> 17

11 9

9 8

8

14 13

NFL Leaders

Rnk

2

3t

3t

5t

5t

7t

TD Catches of 40+ Yds (2019-) Player (Team) Tyreek Hill (Mia)

A.J. Brown (Phi)


Stefon Diggs (Buf) Ja'Marr Chase (Cin)

Tyler Lockett (Sea)

t Marquise Brown (AZ) Tied with 3 Other Players

Mike Williams (LAC)

MATT PRATER - AT A GLANCE



• In his first season with Arizona in 2021, established a franchise record and tied his career high with seven made FGs of 50+ yards during the regular season, including a franchise record 62-yarder in Week 2 vs. Minnesota (tied his own record Week 3 of 2023 vs. Dallas). In the Wild Card matchup vs. the Rams, connected on the longest FG (55 yards) in franchise postseason history.

• Ended the 2021 season with 137 total points (30 FG, 47 PAT), the second-highest single-season total in franchise history. It was his 11th career season with 100+ points, the most among active players.

• Holds the franchise record for longest FG with Arizona (62 yards, twice), Denver (64) and Detroit (59, twice).

• Has connected on all 16 game-winning FG attempts with two minutes or less remaining in the fourth quarter and OT (11-of-11 in regulation and 5-of-5 in OT). Most recent game-winner came with Detroit when he connected on a 59-yarder as time expired to give the Lions a 30-27 victorium. victory vs. Washington in Week 10 of the 2020 season.

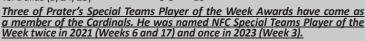
• Named Special Teams Player of the Month four times and Special Teams Player of the Week 15 times, trailing only Adam Vinatieri (19) for the most Special Teams Player of the Week awards in NFL history. Prater is the only player in NFL history to win the award three times with three different teams (Denver - 7, Détroit - 5, Arizona - 3).

SUCCESS WEEK IN AND WEEK OUT

Prater has been named Special Teams Player of the Month four times and Special Teams Player of the Week 15 times, trailing only Adam Vinatieri (19) for the most "Special Teams Player of the Week" awards in NFL history by a kicker.

Prater's career Special Teams Player of the Week Awards:

Date	FG	PTS
vs. Tampa Bay (10/5/08)	3-3	10
vs. New York Giants (11/26/09)	4-4	14
vs. Chicago (12/11/11)	2-3	7
vs. Oakland (9/30/12)	3-3	13
vs. Tennessee (12/8/13)	3-3	15
at Minnesota (11/6/16)	3-3	10
vs. Minnesota (11/24/16)	3-3	10
at New Orleans (12/4/16)	5-5	16
vs. Arizona (9/10/17)	1-1	5
at Green Bay (12/30/18)	1-1	7
at Arizona (9/27/20)	4-4	14
vs. Washington (11/15/20)	3-3	12
at Cleveland (10/17/21)	3-3	13
at Dallas (1/9/22)	4-4	13
vs. Dallas (9/24/23)	3-3	10



PRATER IS NFL'S ACTIVE POINTS LEADER

Matt Prater surpassed 1,700 points for his career. He is currently the NFL's active leader in career

	Record - Career Points (All-Time)		
Rnk	Player (Years)	<u>Points</u>	Field Goals
1 2 3	Adam Vinatieri (1996-2019)	2,673	599
2	Morten Anderson (1982-2007)	2,544	565
3	Gary Anderson (1982-2004)	2,434	538
4 5	Jason Hanson (1992-2012)	2,150	495
5	John Carney (1988-2010)	2,062	478
6	Matt Stover (1991-2009)	2,004	471
7	George Blanda (1949-75)	2,002	335
8	Jason Elam (1993-2009)	1,983	436
9	John Kasay (1991-2011)	1,970	461
10	Robbie Gould (2005-22)	1,961	447
11	Mason Crosby (2007-22)	1,918	395
12	Sebastian Janikowski (2000-18)	1,913	436
13	Stephen Gostkowski (2006-20)	1,875	392
14	Phil Dawson (1999-2018)	1,847	441
15	Matt Bryant (2002-19)	1,758	397
16	Norm Johnson (1982-99)	1,736	366
17	David Akers (1998-2013)	1,721	386
18	Nick Lowery (1978-96)	1,711	383
19	Matt Prater (2007-)	1,708	382
20	Jan Stenerud (1967-85)	1,699	373

During his first season with the Cardinals in 2021, Prater scored 137 points (30 FG, 47 PAT). That tied for the second-highest single-season total in franchise history.

Franchise Record – Points (Season)

- Player (Year) Neil Rackers (2005) Rnk
- 2t Matt Prater (2021)
- 2t Chandler Catanzaro (2015)
- 4t
- Zane Gonzalez (2019) 4t Jay Feely (2013)

Points (Type) 140 (40 FG, 20 PAT) 137 (30 FG, 47 PAT) 137 (28 FG, 53 PAT) 127 (31 FG, 34 PAT) 127 (30 FG, 37 PAT)

The 2021 season marked Prater's 11th with 100+ points in his career. It was also his seventh consecutive season (2015-21) scoring 100+ points.

Prater is one of two active players with at least 11 seasons of 100+ points.

Active NFL Leaders	- Seasons w/ 100+ Points
Rnk Player (Team)	100+

NIIK	Flayer (Tealin)	10
1t	Matt Prater (AZ)	11
1t	Justin Tucker (Bal)	11
3t	Nick Folk (Ten)	10
3t	Graham Gano (NYG)	10

t	Graham Gano (NYG)	1

CLUTCH WHEN IT COUNTS

Prater has connected on all 16 of his game-winning FG attempts (with two minutes or less remaining in the fourth quarter and OT). He is a perfect 11-of-11 in regulation and 5-of-5 in OT. His most recent game-winner came as a member of the Lions when he connected on a 59-yarder as time expired to give Detroit a 30-27 victory vs. Washington in Week 10 of the 2020 season.

Prater's career game-winning FGs (with two minutes or less remaining in the fourth quarter and OT):

Date_	<u>Yds</u> 41	Final Score	
vs. New England (10/11/09)	41	20-17	
at Miami (10/23/11)	52	18-15	
at San Diego (11/27/11)	37	16-13	
at Minnesota (12/4/11)	23	35-32	
vs. Chicago (12/11/11)	51	13-10	
at Dallas (10/6/13)	28	51-48	
at Atlanta (10/26/14)	48	22-21	
vs. Chicago (10/18/15)	27	37-34	
at Indianapolis (9/11/16)	43	39-35	
vs. Philadelphia (10/9/16)	29	24-23	
vs. Los Angeles Rams (10/16/16)	34	31-28	
vs. Minnesota (11/24/16)	40	16-13	
at Chicago (11/19/17)	52	27-24	
at Tampa Bay (12/10/17)	46	24-21	and the second se
at Arizona (9/27/20)	39	26-23	
vs. Washington (11/15/20)	59	30-27	

CARDINALS PLAYER NOTES

QUARTERBACKS

Joshua Dobbs – Has completed 102-of-155 pass attempts (65.8%) for 980 yards and six TDs in five starts this season. His 81% completion percentage in Week 3 marked the 7th-lowest in a single game in franchise history (min. 20 atts.). Also had a 69-yard pass and a 44-yard rush vs. Dal becoming just the second player in franchise history to have a pass of 60+ and a rush of 40+ in a game. Seven-year NFL veteran who Arizona acquired in a trade with Cleveland on 8/24/23.

Clayton Tune – Arizona's fifth-round (139th overall) draft choice out of Houston. Played 47 games (44 starts) and completed 956-of-1,497 pass attempts (63.9%) for 11,994 yards and 104 TDs with the Cougars.

RUNNING BACKS

Emari Demercado – Scored his first career TD (11-yard run) last week vs. Cincinnati. Undrafted rookie out of TCU where he finished his career with 338 carries for 1,615 yards and 10 TDs.

Keaontay Ingram – Selected by Arizona in the sixth round (201st overall) in 2022 out of USC. Scored his first career TD (three-yard run) last season in a win vs. NO.

Tony Jones Jr. – Four-year NFL veteran who joined Arizona off waivers after starting his career with New Orleans (2020-23). Scored the first two TDs of his career in Week 2 with NO.

TIGHT ENDS

Zach Ertz – Eleven-year NFL veteran, three-time Pro Bowler (2017-19) and first-team All-Pro (2018). His 704 career receptions rank eighth in NFL history among TEs. Is just 11 receptions away from passing Jimmy Graham for seventh. Has caught a pass in 121 straight games.

Elijah Higgins – Entered the NFL as a sixth round draft choice by the Dolphins in 2023 out of Stanford. Was claimed off of waivers by Arizona on 8/30/23. Led Stanford in 2022 in receptions (59) and receiving yards (704).

Trey McBride – Has eight catches for 79 yards in 2023. Appeared in 16 games (13 starts) and had 29 catches for 265 yards and a TD as a rookie in 2022 out of Colorado State. Of his 265 receiving yards, 219 came in the final five games.

Geoff Swaim – Signed with AZ on 7/25/23. A nine-year NFL veteran who has played 91 career games (58 starts) with the Cowboys (2015-18), Jaguars (2019), Titans (2020-22) and Cardinals (2023). Has 102 career receptions for 774 yards.

WIDE RECEIVERS

Marquise Brown – Played three seasons (2019-21) in Baltimore before being acquired by Arizona in a draft-day trade in 2022. Had four catches for a team-high 61 yards and 1 TD last week against the Bengals. Has caught 27 TD passes in his career, only two 2019 draft picks have more TD catches (A.J. Brown - 37, DK Metcalf - 37). Had a team-high 67 receptions for 709 yards in 12 games played in 2022.

Greg Dortch – Has returned nine punts for 65 yards and three kicks for 60 yards in 2023. Set career-highs in receptions (52) and receiving yards (467) with the Cardinals in 2022 after appearing in 16 games (four starts).

Rondale Moore – Had a 41-yard rush last week vs. Cin and a 45-yard TD run in Week 3 vs. Dal, giving him two of the seven longest rushes by a WR in franchise history. Also became just the fourth Cardinals WR since at least 1970 to have 100+ catches in his first 25 career games in Week 3.

Zach Pascal – Has 169 receptions for 2,047 yards and 16 TDs over 86 games played (46 starts) with Indianapolis (2018-21), Philadelphia (2022) and Arizona (2023).

Michael Wilson – Had seven catches for 76 yards and two TDs in Week 4 at San Francisco becoming the third Cardinals rookie in the last 20 years to catch multiple TD passes in a game joining John Brown in 2014 and Larry Fitzgerald in 2004. His 255 receiving yards are tied for the fifth-most among rookies in 2023. Selected by Arizona in the thirdround (94th overall) in 2023 out of Stanford.

OFFENSIVE LINE

Kelvin Beachum – Selected by Pittsburgh in the seventh round (248th overall) in 2012 and has started 147 of 152 games played with the Steelers (2012-15), Jaguars (2016), Jets (2017-19) and Cardinals (2020-23). Only player to start every game on offense for Arizona in 2022.

Trystan Colon – Claimed off waivers by Arizona from the Jets on 8/30/23. Made his AZ debut 11 days later at Washington. Has appeared in all five games this season. Spent first three NFL seasons with Baltimore (2020-22) where he appeared in 20 games, including three starts at RG and one at C.

Hjalte Froholdt – Part of an offensive line that did not allow a sack in Week 2 against the Giants. Native of Denmark who entered the NFL as a fourth-round draft choice (118th overall) by New England in 2019. Has appeared in 33 games (eight starts) in five seasons with NE (2019-20), Cleveland (2021-22) and Arizona (2023). Has started every game in 2023.

Will Hernandez – Part of an offensive line that blocked for 222 yards in Week 3 vs. Dal, the most by the team in a single game since 2020. A second-round pick by the Giants in 2018, signed with Arizona as a free agent in the 2022 offseason. Started all 18 games he has appeared in at RG for AZ.

D.J. Humphries – Cardinals first-round pick (24th overall) in 2015 out of Florida, has started all 88 NFL games played, including all 78 at LT since 2016. Longest tenured Cardinal.

Keith Ismael – Joined Arizona via waivers on 8/30/23. Appeared in 18 games (five starts) over his first two seasons in the NFL (2020-21) with Washington before spending the 2022 season on the 49ers practice squad. Made his Arizona debut in Week 2 vs. NYG and saw action the last three weeks.

Paris Johnson Jr. – Cardinals first-round pick (6th overall) in 2023 out of Ohio State. Appeared in 31 games (26 starts) for OSU and earned unanimous first-team All-American honors as a junior in 2022. His father, Paris Sr., was a fifth-round pick by AZ in 1999. Started at RT in the all five games.

Carter O'Donnell – Claimed off of waivers on 9/4/23 after three seasons (2020-22) between the Colts active roster and practice squad. Native of Red Deer, Alberta, Canada.

Elijah Wilkinson – Has appeared in 71 games (41 starts) with Denver (2017-20), Chicago (2021), Atlanta (2022) and Arizona (2023). Started each of his first five games with Arizona. Helped block for a 1,000-yard rusher in four of his six seasons in the NFL, including each of his first three years.

SPECIALISTS

Aaron Brewer – Has played 103 games with AZ, the most of any active Cardinal. Entered the league with the Broncos as a rookie free agent and has played 167 regular season and nine playoff games with Denver (2012-15) and Arizona (2016-23).

Blake Gillikin – Signed with the team on 10/3. Punted four times for 219 yards in his Cardinals debut. Spent the last two seasons (2021-22) with Saints where he totaled 160 punts, 61 of which he played inside the 20-yard line, for 7,527 yards (47.0 avg.). Spent his rookie season on IR after signing with NO as an undrafted free agent out of Penn State in 2020.

Matt Prater – Two-time Pro Bowler (2013, 2016) and active NFL leader in career points (1,708). Holds the NFL record for FGs of 50+ yards (73). Joined Arizona in 2021 after 14 seasons with the Lions, Broncos and Falcons. Ranks 19th all-time in NFL history in career points and 17th in career FGs.



DEFENSIVE LINE

Leki Fotu – Selected by the Cardinals in the fourth round (114th overall) of the 2020 NFL Draft. Has appeared in 49 games (16 starts) for Arizona. Sacked Commanders QB Sam Howell in Week 1, marking the 2nd sack of his career.

Jonathan Ledbetter – Originally signed with Miami as a rookie free agent in 2019, has played in 19 NFL games with the Dolphins and Cardinals, including 14 games (3 starts) with Arizona in 2022. Matched career highs in tackles (6) and sacks (1.0) in Week 1. Started first three games of 2023.

Roy Lopez – Tempe, AZ native who had 67 tackles, 2.0 sacks and 10 TFLs in 33 games (29 starts) with the Texans in his first two NFL seasons (2021-22) after being selected by Houston in the sixth round (195th overall) in 2021. Had three tackles in his Cardinals debut at San Francisco in Week 4.

Dante Stills – Had two TFLs, including an eight-yard sack of Joe Burrow, in his second career start last week vs. Cin. Sixth-round pick (213th overall) in 2023 out of West Virginia. Left campus as WVU's all-time leader in TFLs (52.5) and a four-time All-Big 12 honoree (two-time first-team selection). Is the fourth member of his family to play in the NFL.

Kevin Strong – Five-year NFL veteran who's appeared in 41 games with Detroit (2019-21), Tennessee (2021-22) and Arizona (2023). Has started the last three games for Arizona where he's made 10 tackles. Had five tackles and sacked Joe Burrow for a 15-yard loss last week vs. the Bengals. The sack marked the second of his career.

LINEBACKERS

Krys Barnes – Began his career as an undrafted free agent with Green Bay in 2020. Appeared in 39 games (26 starts) and totaled 202 tackles over four seasons with the Packers (2020-22) and Cardinals (2023). Has appeared in all five games (two starts) for Arizona this season.

Zaven Collins – Selected by the Cardinals in the first round (16th overall) in 2021 out of Tulsa. Set career highs with 100 tackles, 2.0 sacks, 11.0 TFLs and six passes defensed in 2022. Had an INT and fumble recovery in Week 1, becoming the first Cardinal to do so in a single game since 2016. Sacked QB Joe Burrow for a seven-yard loss last week vs. Cin.

Victor Dimukeje – Selected by Arizona in the sixth round (210th overall) in 2021 out of Duke. Has started three-of-five games this season. After not having a sack in his first two seasons, has 2.5 in 2023.

Dennis Gardeck – Named a Pro Bowl alternate (special teams) in 2019 and 2022. Selected as a team captain each of the last four seasons (2020-23). Signed by Arizona as an undrafted free agent out of Sioux Falls in 2018. Had his fourth career multi-sack game and an FF in Week 1.

Jesse Luketa – Made the first start of his NFL career at FB last week vs. Cincinnati. Has four tackles through five games this season. Selected by Arizona in the seventh round (256th overall) in 2022 out of Penn State. A native of Ottawa, Ontario, saw action in seven games as a rookie.

BJ Ojulari – Cardinals second-round pick (41st overall) in 2023 out of LSU. Saw action in 34 games (24 starts) in three years at LSU (2020-22). Totaled 129 tackles and 16.5 sacks in his time as a Tiger. Brother is New York Giants LB Azeez Ojulari. Has appeared in all five games this season.

Owen Pappoe – Cardinals fifth-round pick (168th overall) in 2023 out of Auburn. Started all 41 games he appeared in and racked up 256 tackles with the Tigers. Was just the fourth player in program history to be a two-time captain. Has seen action in four games in 2023.

Cameron Thomas – A third-round pick (87th overall) out of San Diego State, played in all 17 games and had 18 tackles and 3.0 sacks as a rookie in 2022. Scored his first career TD when he recovered a QB Sam Howell fumble in Week 1. Brother, Zach, plays offensive line for the Rams.

Ezekiel Turner – Signed with Arizona as an undrafted rookie free agent out of Washington in 2018. Has blocked two punts and notched 48 special teams tackles in 69 career games. Led the team with nine tackles in Week 4 at San Francisco.

Kyzir White – Selected in the fourth round (119th overall) by the Chargers in 2018. Began his career with L.A. (2018-21), before spending last season in Philadelphia with Head Coach Jonathan Gannon and following him to Arizona in free agency. Named a team captain for the first time in 2023. Only NFL player in 2023 with 46+ tackles, 1.0 sack and an INT.

Josh Woods – Originally entered the NFL as an undrafted free agent with Chicago in 2018. Has appeared in 56 games and produced 35 tackles on defense as well as 33 tackles on special teams in five seasons with Chicago (2019-21), Detroit (2021-22) and Arizona (2023). Had five tackles last week vs. Cincinnati.

DEFENSIVE BACKS

Joey Blount – Signed with the team on 9/18 and was promoted to the active roster on 10/3. Had one tackle in his Cardinals debut last week vs. Cin. Spent his rookie season with Seattle where he recovered a fumble and had eight special teams tackles. Originally signed with the Seahawks as an undrafted rookie free agent out of Virginia in 2022.

Andre Chachere – Had five tackles in his second start with Arizona last week vs. the Bengals. Set a career-high two passes defensed in Week 2 against the Giants. San Jose State product who spent the previous two seasons with the Eagles where he appeared in 23 games (one start) and had 12 tackles on defense and eight on special teams.

Kei'Trel Clark – Selected by Arizona in the sixth round (180th overall) in 2023 out of Louisville. Earned All-ACC honors twice with the Cardinals. Had 10 tackles and two passes defensed in his third NFL start in Week 3 vs. Dallas joining Budda Baker as one of two AZ rookies to have 10+ tackles and two passes defensed in a game since at least 1999.

Antonio Hamilton Sr. – Eight-year NFL veteran. Has appeared in 88 games (10 starts) with the Raiders (2016-17), Giants (2018-19), Chiefs (2020) and Cardinals (2021-23). Had his first career INT in a 2022 win over the Saints.

Qwuantrezz Knight – Joined Arizona's active roster from San Francisco's practice squad where he spent his rookie season (2022). Finished his college career at UCLA where he earned second-team All-Pac-12 honors in 2021. Has appeared in two games since joining Arizona.

Starling Thomas V – Made his NFL debut last week vs. Cincinnati. Entered the NFL as an undrafted rookie free agent with Detroit before being claimed off of waivers by Arizona on 8/30/23. Earned first-team All-Conference USA honors as a senior at UAB in 2022.

Jalen Thompson – Selected by Arizona in the fifth-round of the 2019 NFL Supplemental Draft out of Washington State. Ranked second on the team with 109 tackles in 2022, marking his second consecutive season with 100+ stops. Had a careerlong 35-yard INT return in Week 2 vs. New York.

K'Von Wallace – Claimed off waivers by Arizona on 8/30/23 after three seasons with Philadelphia (2020-22). Appeared in 45 games (seven starts) with the Eagles and recorded 52 tackles as well as 12 tackles on special teams. Had his first career INT last week in his 50th career game as he intercepted Joe Burrow in the third quarter vs. the Bengals.

Marco Wilson – Selected by Arizona in the fourth-round (136th overall) in 2021 out of Florida. Has started 31-of-33 games played. Had two INTs of Buccaneers QB Tom Brady in Week 16 of 2022. Led the team in INTs (3) and passes defensed (10) in 2022.



WEEK 1 Arizona Cardinals 16, Washington Commanders 20 64,693 FedExField Sep 10, 2023



The Cardinals traveled to Washington to not only open the 2023 regular season but also usher in a new era in team history. It marked the first game under first-year head coach Jonathan Gannon and general manager Monti Ossenfort as well as the Cardinals debut for 22 players, most notably starting QB Joshua Dobbs in his first game action with the club. Playing at times in both brilliant sunshine and a driving rain, Arizona took advantage of six sacks and three takeaways to claim a 16-10 lead early in the third quarter. However, the Commanders converted two second half fumbles into points and emerged with a 20-16 week 1 victory.

Washington opened the scoring on the game's third series when Sam Howell's 8-yard TD pass to WR Brian Robinson put the hosts up 7-0; the drive was aided by two personal fouls flagged against AZ along with a 37-yard defensive pass interference penalty. The Cards answered with their own scoring drive as Dobbs completions to WRs Hollywood Brown and Rondale Moore covered 29 and 31 yards, respectively and set-up Matt Prater's 28-yard FG. LB Zaven Collins halted the next Commanders' drive with an INT off Howell that set the AZ offense up at the Washington 37. The pick led to another Prater FG, this one from 54 yards that made it 7-6. The ensuing drive saw the Commanders' drive with an INT off Howell that set the AZ offense up at the Washington in the first half, the Cardinals' third takeaway of the game put points directly on the scoreboard and put AZ up 13-7; LB Dennis Gardeck chased down Howell deep in Washington territory, forcing a fumble that LB Cameron Thomas scooped up at the 2 and took into the end zone with :55 left in the first half. That was enough time for Washington to move into position for a 30-yard Joey Slye FG that cut Arizona's lead to 13-10 on the last play before intermission.

Arizona got the ball first after halftime and Dobbs completed 7 of 9 passes for 50 yards to set up a 37-yard Prater FG that put AZ up 16-10 early in the third. It remained that way until 90 seconds remained in the quarter when the Cards faced a 3rd-n-15 at their own 35. DE Marcus Sweat hit Dobbs as he was throwing, forcing a fumble that the Commanders recovered at the 29. Six plays later, they faced a 3rd-n-goal at the 6 when Howell scrambled for the go-ahead score. With 4:44 to go and down by one, the Cards had the ball at their own 40 but a mishandled center exchange turned it over to the Commanders, who took over at the AZ22 following an unsportsmanlike penalty. Slye's 33-yard FG put Washington up 20-16 with 2:23 to play. The Cards would get no closer as the ensuing drive ended with an incompletion of 4th down.

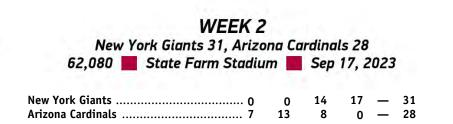
SCORING DRIVES					
TEAM	QTR	TIME	SCORING PLAY	7	
Commanders	1	04:15	B.Robinson 7 yd. pass from S.Howell (J.Slye kick) (6-91, 3:20)		
Cardinals	1	00:53	M.Prater 28 yd. Field Goal (8-64, 3:22)		
Cardinals	2	13:26	M.Prater 54 yd. Field Goal (4-1, 1:20)		
Cardinals	2	00:55	C.Thomas 2 yd. fumble return (M.Prater kick)		
Commanders	2	00:00	J.Slye 30 yd. Field Goal (7-69, 0:55)		
Cardinals	3	10:09	M.Prater 37 yd. Field Goal (11-56, 4:51)		
Commanders	4	11:48	S.Howell 6 yd. run (J.Slye kick) (7-29, 3:14)		
Commanders	4	02:23	J.Slye 33 yd. Field Goal (4-7, 2:15)		

Team Statistics	Cardinals Co	ommanders
First Downs	13	21
3rd-Down Eff. (Made/Att/Pct)	4/14/29%	4/12/33%
th-Down Eff. (Made/Att/Pct)	0/1/0%	0/0/0%
Total Net Yards	210	248
Total Plays	58	65
Yards Per Play	3.6	3.8
Rushes/Net Yards	25/96	28/92
Net Passing	114	156
Pass Attempts/Completions	30/21	31/19
Had Intercepted	0	1
Sacked/Yards Lost	3/18	6/46
Punts/Average	5/47.0	6/44.3
Penalties/Yards	9/122	8/70
Fumbles/Lost	3/2	2/2
Possession Time	28:36	31:24

ARIZONA CARDINALS								
PASSING	ATT	CP	YDS	SK/YD	TD	LG	INT	RTG
Joshua Dobbs	30	21	132	3/18	0	31	0	78.8
TOTAL	30	21	132	3/18	0	31	0	78.8
RUSHING		ATT	YDS		AVG		LG	TD
James Conner		14	62		4.4		12	0
Marquise Brown		1	29		29.0		29	0
Rondale Moore		2	12		6.0		8	0
Joshua Dobbs		3	-3		-1.0		1	0
Keaontay Ingram		5	-4		-0.8		6	0
TOTAL		25	96		3.8		29	0
RECEIVING		NO	YDS		AVG		LG	TD
Zach Ertz		6	21	3.5		6		0
James Conner		5	8	1.6			11	0
Rondale Moore		3	33	11.0			31	0
Marquise Brown		3	28		9.3		11	0
Trey McBride		2	23	11.5			13	0
Michael Wilson		2	19		9.5		15	0
TOTAL		21	132		6.3		31	0
TOP DEFENSE	т	от	501.0	AST	SCK		YDS	INT
Kyzir White		9	5	4	0.0		0.0	0
K'Von Wallace		7	3	4	0.0		0.0	0
Marco Wilson		6	5	1	0.0		0.0	0
FIELD GOALS		FGM	I/FGA	PE	RCENT			RESULTS
Matt Prater			3-3		100.0		28G,	54G, 37G
TOTAL			3-3		100.0			

	WASHINGT	ON (СОММ	AND	ERS			
PASSING	ATT	СР	YDS	SK/YD	TD	LG	INT	RTG
Sam Howell	31	19	202	6/46	1	32	1	77.6
TOTAL	31	19	202	6/46	1	32	1	77.6
RUSHING		ATT	YDS		AVG		LG	TD
Brian Robinson Jr.		19	59		3.1		7	0
Sam Howell		2	11		5.5		6t	1
Antonio Gibson		3	9		3.0		3	0
Chris Rodriguez Jr.		3	7		2.3		3	0
Curtis Samuel		1	6		6.0		6	0
TOTAL		28	92		3.3		7	1
RECEIVING		NO	YDS		AVG		LG	TD
Curtis Samuel		5	54		10.8		32	0
Jahan Dotson		5	40		8.0		14	0
Logan Thomas		4	43		10.8		19	0
Terry McLaurin		2	31		15.5		19	0
Cole Turner		1	17		17.0		17	0
Antonio Gibson		1	10		10.0		10	0
Brian Robinson Jr.		1	7		7.0		7t	1
TOTAL		19	202		10.6		32	1
TOP DEFENSE	т	от	SOLO	AST	SCK		YDS	INT
Kamren Curl		10	6	4	0.0		0.0	0
Jamin Davis		6	4	2	0.0		0.0	0
Kendall Fuller		6	3	3	0.0		0.0	0
FIELD GOALS		FG	GM/FGA		PERCENT			RESULTS
Joey Slye			2-2		100.0			30G, 33G
TOTAL			2-2		100.0			





Making their regular season home debut, the Cardinals faced the Giants in week 2 at State Farm Stadium in week 2. It was truly a tale of two halves. Behind QB Josh Dobbs and a tenacious defense down four starters (including all-pro safety Budda Baker), Arizona scored 20 points in the opening two quarters while pitching a first half shutout. However, in quarters 3 & 4, the Giants outscored the hosts 31-8 enroute to a 31-28 comeback victory that evened their record at 1-1 and dropped the Cards to 0-2. RB James Conner finished with 106 rushing yards on 23 carries and a TD for the Cardinals. Dobbs was 21 of 31 for 228 yards through the air with a passing TD and another rushing while playing turnover-free football.

The first half was all Arizona, who not only led 20-0 at intermission but held decisive statistical edges in first downs (16-5), total yards (241-81) and time of possession (19:09-10:51). The only Cards possession that didn't produce points was their first on which a deep Dobbs pass to TE Zach Ertz was just inches from a huge gain down the left sideline and Matt Prater's 55-yard FG try was just wide to the left. But after forcing a 3-n-out, RB James Conner capped a 9-play, 86-yard drive with his 4-yard TD run; one of the biggest plays on it was a 21-yard completion to rookie WR Michael Wilson on 3rd-n-7 from the NY 39. A Dennis Gardeck 3rd down sack of Daniel Jones ended the next Giants possession and was followed by another lengthy AZ scoring drive. This one covered 80 yards in 7 plays and put AZ up 10-0 on the first play of the 2nd quarter when Dobbs scrambled 23 yards and bowled over a Giants defender to reach the end zone. The run was a career-long for Dobbs as well as his first career runshing TD. The ensuing Giants series reached the AZ36 but on 2nd-n-8 from there, Jones' pass attempt deflected off the hands of RB Saquon Barkley and was picked off by FS Jalen Thompson. His 35-yard return took it to the NY 34 and led to a 44-yard Prater FG that made it 20-0 with 1:09 remaining in the 2nd quarter. The Giants tried for points before intermission but a Zaven Collins sack effectively ended the half.

The New York turnaround began on the 3rd quarter's first play from scrimmage when a deep Jones completion to WR Jalin Hyatt covered 58 yards to the AZ17. Two plays later, Jones kept around the left end and scored from 14 yards out. Arizona counterpunched immediately with a 22-yard Conner run on the drive's first play. In all on the drive, Conner ran for 53 of its 75 yards and Dobbs ended it with his 3-yard TD pass to WR Hollywood Brown; a Dobbs run for a 2-point conversion made it 28-7 with 13:43 left in the third quarter. However, the Giants would storm back with consecutive TD drives of 75 and 80 yards, respectively. The first ended on a 1-yard Barkley TD run and he capped the second with his 9-yard catch of a Jones pass that trimmed Arizona's lead to 28-21 midway through the fourth. Following a 3-n-out by the Card's offense, NY moved 64 yards in 6 plays and tied the game on a Jones TD pass of 11 yards to WR Isaiah Hodgins. Now tied at 28 with 4:25 remaining, the Giants again forced an Arizona punt. The ensuing drive started at their own 28 but moved to the AZ20 in 4 plays, setting up a 34-yard Graham Gano FG with 0:19 left that proved to be the game winner.

SCORING DRIVES

TEAM	QTR	TIME	SCORING PLAY
Cardinals	1	06:11	J.Conner 4 yd. run (M.Prater kick) (9-86, 4:41)
Cardinals	2	14:51	J.Dobbs 23 yd. run (M.Prater kick) (7-80, 3:27)
Cardinals	2	08:43	M.Prater 37 yd. Field Goal (9-54, 5:02)
Cardinals	2	01:09	M.Prater 44 yd. Field Goal (6-8, 3:11)
Giants	3	13:43	D.Jones 14 yd. run (G.Gano kick) (3-75, 1:17)
Cardinals	3	09:34	M.Brown 3 yd. pass from J.Dobbs (J.Dobbs run) (8-75, 4:09)
Giants	3	03:27	S.Barkley 1 yd. run (G.Gano kick) (12-75, 6:07)
Giants	4	08:51	S.Barkley 9 yd. pass from D.Jones (G.Gano kick) (13-80, 5:50)
Giants	4	04:25	I.Hodgins 11 yd. pass from D.Jones (G.Gano kick) (6-64, 3:06)
Giants	4	00:19	G.Gano 34 yd. Field Goal (8-56, 2:12)

	Team Statistics	Giants	Cardinals
ARI	First Downs	26	24
7	3rd-Down Eff. (Made/Att/Pct)	7/12/58%	4/10/40%
14	4th-Down Eff. (Made/Att/Pct)	1/1/100%	0/0/0%
17	Total Net Yards	439	379
20 20	Total Plays	67	60
20	Yards Per Play	6.6	6.3
28	Rushes/Net Yards	27/127	29/151
28	Net Passing	312	228
28	Pass Attempts/Completions	37/26	31/21
28	Had Intercepted	1	0
	Sacked/Yards Lost	3/9	0/0
	Punts/Average	3/37.0	3/48.7
	Penalties/Yards	9/75	8/57
	Fumbles/Lost	0/0	0/0
	Possession Time	29:23	30:37

NEW YORK GIANTS											
PASSING	ATT	СР	YDS	SK/YD	TD	LG	INT	RTG			
Daniel Jones	37	26	321	3/9	2	58	1	103.5			
TOTAL	37	26	321	3/9	2	58	1	103.5			
RUSHING		\TT	YD	S	AVG		LG	TD			
Saquon Barkley		17	6	3	3.7		16	1			
Daniel Jones		9	5	9	6.6		15	1			
Matt Breida		1		5	5.0		5	0			
TOTAL		27	12	7	4.7		16	2			
RECEIVING	,	10	YD	5	AVG		LG	TD			
Darren Waller		6	76	5	12.7		25	C			
Saguon Barkley		6	29	9	4.8		10	1			
Isaiah Hodgins		4	4()	10.0		12	1			
Parris Campbell		4	2	1	5.3		9	(
Darius Slayton		3	62	2	20.7		29	Ċ			
Jalin Hyatt		2	89	9	44.5		58	(
Sterling Shepard		1	4	4	4.0		4	C			
TOTAL		26	32:	1	12.3		58	2			
TOP DEFENSE	тот		SOL0	AST	SCK		YDS	INT			
Jason Pinnock	13		10	3	0.0)	0.0	C			
Bobby Okereke	8		5	3	0.0)	0.0	C			
Kavier McKinney	7		6	1	0.0)	0.0	C			
FIELD GOALS		FGI	M/FGA		PERCENT			RESULTS			
Graham Gano			1-1		100.0			340			
TOTAL			1-1		100.0						

ARIZONA CARDINALS											
PASSING	ATT	CP	YDS	SK/YD	TD	LG	INT	RTG			
Joshua Dobbs	31	21	228	0/0	1	23	0	99.9			
TOTAL	31	21	228	0/0	1	23	0	99.9			
RUSHING		ATT	YDS		AVG		LG	TD			
James Conner		23	106		4.6		22	1			
Joshua Dobbs		3	41		13.7		23t	1			
Keaontay Ingram		2	6		3.0		5	0			
Emari Demercado		1	-2		-2.0		-2	0			
TOTAL		29	151		5.2	:	23T	2			
RECEIVING		NO	YDS		AVG		LG	TD			
Zach Ertz		6	56		9.3		17	0			
Marquise Brown		6	54		9.0		22	1			
Michael Wilson		3	56		18.7		21	0			
Trey McBride		2	32		16.0		23	0			
Emari Demercado		2	7		3.5		4	0			
Rondale Moore		1	14		14.0		14	0			
Zach Pascal		1	9		9.0		9	0			
TOTAL		21	228		10.9		23	1			
TOP DEFENSE	Т	DT	SOLO	AST	SCK		YDS	INT			
K'Von Wallace		8	5	3	0.0		0.0	0			
Krys Barnes		7	6	1	0.0		0.0	0			
Jalen Thompson		7	5	2	0.0		0.0	1			
FIELD GOALS		FGM/	FGA	PERC	ENT		F	RESULTS			
Matt Prater			2-3	6	6.7	55WL, 37G, 44G					
TOTAL			2-3	6	6.0						

Penalties/Yards

Possession Time

Fumbles/Lost







, 13/107

0/0

34:33

8/69

25:27

0/0

The Cardinals entered week 3 looking for their first win of the season. Standing in their way was a 2-0 Dallas team that had won its first two games by 60 combined points (40-0 and 30-10), boasted the league's #1 defense, had not committed a turnover and led the NFL in takeaways. But like they had in the season's first two games, Arizona would find itself with a double-digit lead in the second half. This time the Cardinals would not relinquish it. Led by QB Josh Dobbs, the Cardinals offense scored on all five of its first half possessions and finished the day with 400 yards of offense including 222 on the ground. RB James Conner accounted for 116 yards from scrimmage, including 98 on 14 rushes with a TD run. The defense allowed just one TD and three FGs and came up with a huge late takeaway to seal the 28-16 victory. It marked Arizona's first win under the leadership of new GM Monti Ossenfort and head coach Jonathan Gannon as well as the first career win as a starter for Dobbs.

Arizona got the ball first and on the game's second play, Dobbs kept it around the left end on a designed run, gaining 44 yards to the Dallas 29. That rush set-up a 39-yard Matt Prater FG that gave the Cards an early 3-0 lead and marked the first time the Cowboys trailed all season. After a Dallas 3-n-out, Arizona moved 82 yards in 7 plays and Conner ran it in from 5 yards out; a Cowboys penalty on the PAT try resulted in the Cards going for 2 but the run failed and the AZ lead was 9-0. Brandon Aubrey's 49-yard FG on the ensuing Cowboys drive made it 9-3 early in the opening quarter. Arizona then moved 30 yards to the Dallas 45 before hitting on another explosive play. This time WR Rondale Moore lined up in the backfield and took an inside handoff before rocketing down the middle of the field for a 45-yard TD run. Trailing 15-3, Dallas answered with 5:32 remaining in the 2nd quarter when RB Rico Dowdell scored on a 15-yard form Dax Prescott. But with 1:28 left in the half, Prater's 43-yard FG capped a Diag, 50-yard drive that put AZ up 18-10. After the Cardinals defense forced a Dallas punt, AZ took over at its own 31 with :21 left and two timeouts. Dobbs quickly moved the Cards to the DAL44 in 4 plays and as the half expired, Prater tied his own franchise record with a 62-yard FG. The line-drive boot put Arizona up 21-10 at intermission.

Dallas opened the third quarter by driving to the AZ8 before the Cardinals defense forced them to settle for a 27-yard Aubrey FG. It was the first of four straight second half possessions that saw Dallas advance inside the Arizona 10 but they resulted in just six total points (two field goals, turnover on downs and an INT). The following Dallas drive reached the 4 but on 4th-n-3 from there, the Cards forced an incompletion to halt the threat. The Cowboys then advanced to the Arizona 8 but no further and Aubrey's 26-yard FG cut the Cardinals lead to five (21-16) with 9:33 remaining in the 4th quarter. On the very next play from scrimmage, however, Dobbs found rookie WR Michael Wilson wide open downfield and that 69-yard catch-n-run quickly set the offense up at the Dallas 7. Two plays later, Hollywood Brown hauled in a 2-yard TD pass from Dobbs on 3rd-n-goal and the Cards were up 28-16 with 7:22 left. The Cowboys responded by moving to Arizona 5 but Prescott's 3rd-n-goal pass into the middle of the end zone was intercepted by LB Kyzir White. The turnover was Dallas' first of the season and gave the ball back to the Arizona's offense with 3:00 to go. Three Conner runs and a pair of Dobbs QB keepers allowed Arizona to run out the remaining time and secure the upset win.

		SCORING DRIVES			Team Statistics	Cowboys	Cardinals
TEAM QTR	TIME	SCORING PLAY	DAL	ARI	First Downs	26	20
Cardinals 1	12:31	M.Prater 39 yd. Field Goal (6-54, 2:29)	0	3	3rd-Down Eff. (Made/Att/Pct)	9/16/56%	5/10/50%
Cardinals 1	06:12	J.Conner 5 yd. run (run failed) (7-82, 3:49)	0	9	4th-Down Eff. (Made/Att/Pct)	0/1/0%	0/0/0%
Cowboys 1	01:48	B.Aubrey 49 yd. Field Goal (10-44, 4:24)	3	9	Total Net Yards	416	400
Cardinals 2	12:31	R.Moore 45 yd. run (pass failed) (7-75, 4:17)		15	Total Plays	75	53
Cowboys 2	05:32	R.Dowdle 15 yd. pass from D.Prescott (B.Aubrey kick) (13-75, 6:59)	10		Yards Per Play	5.5	7.5
Cardinals 2	01:28	M.Prater 43 yd. Field Goal (10-50, 4:04)		18	Rushes/Net Yards	33/185	30/222
Cardinals 2	00:00	M.Prater 62 yd. Field Goal (5-27, 0:25)	10		,	,	,
Cowboys 3	09:27	B.Aubrey 27 yd. Field Goal (13-67, 5:33)	13		Net Passing	231	178
Cowboys 4	09:33	B.Aubrey 26 yd. Field Goal (12-56, 5:20)	16		Pass Attempts/Completions	40/25	21/17
Cardinals 4	07:22	M.Brown 2 yd. pass from J.Dobbs (M.Prater kick) (4-76, 2:11)	16	28	Had Intercepted	1	0
					Sacked/Yards Lost	2/18	2/11
					Punts/Average	2/51.0	2/47.0

	DALLAS COWBOYS							ARIZONA CARDINALS									
PASSING	ATT	CP	YDS	SK/YD	TD	LG	INT	RTG	PASSING	ATT	СР	YDS	SK/YD	TD	LG	INT	RTG
Dak Prescott	40	25	249	2/18	1	32	1	78.0	Joshua Dobbs	21	17	189	2/11	1	69	0	120.0
TOTAL	40	25	249	2/18	1	32	1	78.0	TOTAL	21	17	189	2/11	1	69	0	120.0
RUSHING		ATT	YDS		AVG		LG	TD	RUSHING		ATT	YD	5	AVG		LG	TD
Tony Pollard		23	122		5.3		31	0	James Conner		14	9	3	7.0		26	1
Dak Prescott		3	24		8.0		13	0	Joshua Dobbs		6	5	5	9.2		44	0
Rico Dowdle		4	21		5.3		10	0	Rondale Moore		3	5	4	18.0		45t	1
CeeDee Lamb		2	9		4.5		9	0	Keaontay Ingram		5	1	3	2.6		8	0
Hunter Luepke		1	9		9.0		9	0	Emari Demercado		2		2	1.0		2	0
TOTAL		33	185		5.6		31	0	TOTAL		30	22	2	7.4		45T	2
RECEIVING		NO	YDS		AVG		LG	TD	RECEIVING		NO	YD	5	AVG		LG	TD
Michael Gallup		6	92		15.3		27	0	Marguise Brown		5	6	1	12.2		23	1
Jake Ferguson		5	48		9.6		12	0	Rondale Moore		4	1	3	2.0		8	0
CeeDee Lamb		4	53		13.3		32	0	Michael Wilson		2	8	5	43.0		69	0
Rico Dowdle		3	25		8.3		15t	1	James Conner		2	18	3	9.0		10	0
Tony Pollard		3	-1		-0.3		2	0	Zach Ertz		2	(5	3.0		5	0
Brandin Cooks		2	17		8.5		12	0	Keaontay Ingram		1	;	3	8.0		8	0
Hunter Luepke		1	12		12.0		12	0	Trey McBride		1	:	2	2.0		2	0
Peyton Hendershot		1	3		3.0		3	0	TOTAL		17	189)	11.1		69	1
TOTAL		25	249		10.0		32	1									
TOP DEFENSE	T	от	SOL0	AST	SC	к	YDS	INT	TOP DEFENSE	т	от	SOLO	AST	sc	к	YDS	INT
Damone Clark		9	6	3	0.	0	0.0	0	Kyzir White		14	8	6	0.	.0	0.0	1
Jayron Kearse		6	6	0	0.	0	0.0	0	Kei'Trel Clark		10	8	2	0.	.0	0.0	0
DaRon Bland		6	5	1	0.	0	0.0	0	Jalen Thompson		8	5	3	0.	.0	0.0	0
FIELD GOALS		FGM	/FGA	PER	CENT		F	RESULTS	FIELD GOALS		FGM/	/FGA	PE	RCENT			RESULTS
Brandon Aubrey			3-3		100.0		49G, 2	27G, 26G	Matt Prater		,	3-3		100.0		39G,	43G, 62G
TOTAL			3-3	1	100.0				TOTAL			3-3		100.0			



WEEK 4 Arizona Cardinals 16, San Francisco 49ers 35 71,521 📕 Levi's Stadium 📕 Oct 1, 2023



Arizona Cardinals 0 10 6 0 16 San Francisco 49ers 7 14 35 14 0

On a sunny week 4 afternoon in the Bay Area, the Cardinals faced an undefeated Niners team that was averaging 30 points a game on offense and allowing just 14 on defense. The hosts jumped out early and took a 21-3 lead with 5:22 to play in the second quarter. Arizona would battle back to trim the deficit to 5 at 21-16 late in the third quarter but would pull no closer. The 49ers held just a 33-yard advantage in total net yards (395 to 362), 19 yards in net rushing (124 to 105) and 14 yards in net passing (271 to 257). But San Francisco RB Christian McCaffrey scored four DDs (three on the ground) while QB Brock Purdy completed 20 of 21 passes and recorded both a passing and rushing touchdown. It added up to a 35-16 Niners win that was their 14th consecutive in the regular season. Arizona was led by QB Joshua Dobbs who passed for 265 yards with two TDs and no interceptions. Rookie WR Michael Wilson finished with 76 yards on 7 catches and recorded his first two career TD receptions.

San Francisco claimed a 14-0 lead with McCaffrey TDs on its first two possessions. The first was a 1-yard run that capped an 8-play, 62-yard drive; the other drive went 75 yards in 9 plays and McCaffrey ended by hauling in a backwards pass from Purdy and taking it 18 yards to the end zone. Arizona would draw to within 14-3 when its next drive ended with Matt Prater's 38-yard FG; the key play was Dobbs' 8-yard first down run when the Cards went for it on 4th-n-7 at their own 45. The next series saw San Fran WR Brandon Aiyuk haul in a 42-yard pass between two defenders and that series and FG; the key plays and pulled to within 21-10 when Dobbs and Wilson connected on a 16-yard TD pass with 0:23 left in the second quarter. The drive included another key 4th down conversion, this one on a fake punt on 4th-n-2 at the AZ21 when up-man Ezekiel Turner took a direct snap and picked up the first down.

After forcing a 49ers punt on the opening drive of the third quarter, the Cards took over inside their own 1-yard line. But Dobbs completed 4 of 4 passes for 61 yards and ran twice for 10 yards and capped the 99-yard drive with another TD pass to Wilson, this one from 8 yards away. After the two-point try was unsuccessful, San Fran's lead was just 5 with 4:12 to go in the third. The Niners would produce long TD drives on their next two possessions that combined to chew more than 12 minutes off the clock. Arizona's two fourth quarter drives would penetrate 49ers territory but neither produced points and the Cards fell by a final score of 35-16.

			SCORING DRIVES
TEAM	QTR	TIME	SCORING PLAY
49ers	1	09:07	C.McCaffrey 1 yd. run (J.Moody kick) (8-62, 4:16)
49ers	2	14:14	C.McCaffrey 18 yd. run (J.Moody kick) (9-75, 5:09)
Cardinals	2	08:14	M.Prater 38 yd. Field Goal (13-40, 6:00)
49ers	2	05:22	C.McCaffrey 6 yd. pass from B.Purdy (J.Moody kick) (5-75, 2:52)
Cardinals	2	00:23	Mi.Wilson 16 yd. pass from J.Dobbs (M.Prater kick) (13-87, 4:59)
Cardinals	3	04:12	Mi.Wilson 8 yd. pass from J.Dobbs (run failed) (11-99, 6:25)
10	,	11.00	

C.McCaffrey 2 yd. run (J.Moody kick) (8-75, 4:50) 14:22 4 01:59 B.Purdy 1 yd. run (J.Moody kick) (14-77, 7:14)

		Team Statistics	Cardinals	49ers
ARI	SF	First Downs	23	30
0	7	3rd-Down Eff. (Made/Att/Pct)	8/15/53%	3/5/60%
0	14	4th-Down Eff. (Made/Att/Pct)	2/3/67%	1/1/100%
3	14	Total Net Yards	362	395
3	21	Total Plays	67	53
10 16	21 21	Yards Per Play	5.4	7.5
16	21	Rushes/Net Yards	25/105	31/124
16	20 34	Net Passing	257	271
10	54	Pass Attempts/Completions	41/28	21/20
		Had Intercepted	0	0
		Sacked/Yards Lost	1/8	1/12
		Punts/Average	3/39.0	1/45.0
		Penalties/Yards	9/55	4/21
		Fumbles/Lost	1/0	0/0
		Possession Time	30:46	29:14

ARIZONA CARDINALS											
PASSING	ATT		YDS	SK/YD	TD	LG	INT	RTG			
loshua Dobbs	41	28	265	1/8	2	41	0	102.2			
TOTAL	41	28	265	1/8	2	41	0	102.2			
RUSHING		ATT	Y)S	AVG		LG	TD			
James Conner		11	1	52	4.7		11	0			
Joshua Dobbs		12	4	48	4.0		12	0			
Emari Demercado		1		3	3.0		3	0			
Ezekiel Turner		1		2	2.0		2	0			
TOTAL		25	10)5	4.2		12	0			
RECEIVING		NO	YD	S	AVG		LG	TD			
Marquise Brown		7	9	6	13.7		41	0			
Michael Wilson		7	7	6	10.9		33	2			
Zach Ertz		6	5	3	8.8		15	0			
Emari Demercado		3	2	1	7.0		13	0			
Zach Pascal		3	1	0	3.3		9	0			
Trey McBride		1		5	5.0		5	0			
lames Conner		1		4	4.0		4	0			
TOTAL		28	26	5	9.5		41	2			
OP DEFENSE	T	от	S0L0	AST	SC	к	YDS	INT			
Ezekiel Turner		9	4	5	0.	0	0.0	0			
('Von Wallace		8	4	4	0.	0	0.0	0			
Kyzir White		7	3	4	0.	0	0.0	0			
TELD GOALS		FC	GM/FGA		PERCEN	т		RESULTS			
Matt Prater			1-1		100.	0		38G			
TOTAL			1-1		100.	0					

SAN FRANCISCO 49ERS											
PASSING		ATT	СР	YDS	SK/YD	TD	LG	INT	RTG		
Brock Purdy		21	20	283	1/12	1	42	0	134.6		
TOTAL		21	20	283	1/12	1	42	0	134.6		
RUSHING			ATT	YD	s	AVG		LG	TD		
Christian McCaffrey			20	10	6	5.3		18t	3		
Jordan Mason			3	1	0	3.3		4	0		
Deebo Samuel			3		6	2.0		5	0		
Kyle Juszczyk			2		3	1.5		3	0		
Brock Purdy			2		0	0.0		1t	1		
Sam Darnold			1	-	-	-1.0		-1	0		
TOTAL			31	12	4	4.0		18T	4		
RECEIVING			NO	YD	5	AVG		LG	TD		
Christian McCaffrey			7	7	1	10.1		13	1		
Brandon Aiyuk			6	148	3	24.7		42	0		
Ray-Ray McCloud III			2	22	2	11.0		14	0		
Jordan Mason			1	13	3	13.0		13	0		
George Kittle			1	9	9	9.0		9	0		
Willie Snead IV			1	9	Ð	9.0		9	0		
Ronnie Bell			1		7	7.0		7	0		
Kyle Juszczyk			1	4	4	4.0		4	0		
TOTAL			20	283	3	14.2		42	1		
TOP DEFENSE		TO	т	SOLO	AST	SC	к	YDS	INT		
Dre Greenlaw		1	0	8	2	0.	0	0.0	0		
Fred Warner		1	0	8	2	0.	0	0.0	0		
Talanoa Hufanga		1	5	4	1	0.	0	0.0	0		
FIELD GOALS		Ν	FG I Io Field	M /FGA Goals		PERCEN	т		RESULTS		

49ers

49ers



WEEK 5 Cincinnati Bengals 34, Arizona Cardinals 20 62,651 State Farm Stadium Oct 8, 2023



 Cincinnati Bengals
 10
 7
 7
 10
 34

 Arizona Cardinals
 0
 14
 6
 0
 20

In week 6, the Bengals made just their second-ever visit to State Farm Stadium, facing the Cardinals in a match-up of 1-3 teams. The visitors jumped out to an early 10-0 advantage before Arizona stormed back to lead 14-10 midway though the second. But a huge momentum swing took place late in the second quarter and early in the third. Cincy took advantage of 3 takeaways to outscore AZ 24-6 the rest of the way to earn a 34-20 victory. The Bengals were led by their two best offensive players as WR Ja'Marr Chase had 15 catches for 192 yards and three TDs on passes from QB Joe Burrow who completed 36 of 46 attempts for 317 yards. A Cardinals team that had already been hit hard by injuries suffered two more key ones in the second quarter when both RB James Conner (knee) and S Jalen Thompson (hamstring) exited and did not return.

The Bengals opened the scoring and took a 10-0 lead after their first two offensive possessions. On the first, Burrow completed 7 of 7 passes for 56 yards and ended it when he found Chase in the back of the end zone on 3rd-n-goal from the 2. Cincy's next drive started at the AZ48 after a 28-yard Trenton Irwin punt return. It would advance to the AZ7 and the Bengals had it 1st-n-goal from there. But after a pair of stops, DL Kevin Strong sacked Burrow for a 15-yard loss on 3rd-n-goal and Evan McPherson's 40-yard f6 put Cincinnati up 10-0 late in the first. Cards OB Josh Dobbs then led the Cardinals 75 yards in 9 plays on the ensuing drive and pulled AZ to within 10-7 when he dropped a perfect pass right into the arms of WR Marquise Brown for a 25-yard TD down the right sideline. On that series, Dobbs was 4 for 5 for 67 yards and the only incompletion was an athletic throwaway to avoid a sack. Arizona's defense forced a 3-n-out on the next series when DL Dante Stills sacked Burrow on 3rd down. Greg Dortch's 16-yard punt return and an unnecessary roughness penalty allowed the Cards to start the next drive at the CIN49. On its 2nd play, Conner was initially bottled up before spinning out of trouble, reversing field and picking up 35 yards to the Bengals 14; unfortunately he injured his knee on the play and did not return. That Conner run set up a 2-yard Dobbs TD pass to TE Zach Ertz that put AZ up 14-10 with 8:28 to go in the 2nd quarter. With two minutes to play before halftime the teams traded huge momentum shifts. First, Burrow have dnis offense inside the AZ5 before the Cards turned Cincy away on both 3rd and 4th down Joe Mixon runs from the 1 thanks to tackles by CB Antonio Hamilton and S K'VOn Wallace, respectively. But two plays later, Dobbs threw his first INT of the year (after a franchise record 137 attempts without one) when CB Cam Taylor-Britt snagged the ball at the 11 and returned it for a TD that put the Bengals up 17-14 at halftime.

On the second half's third play from scrimmage, Burrow went deep to Chase and hit him with a 63-yard scoring pass that made it 24-15 just 81 seconds into the 3rd quarter. Midway through the stanza, the Cards moved 75 yards in 11 plays on a TD drive; its final 3 plays were runs by undrafted rookie RB Emair Demarcado - subbing for Conner - that covered 8, 9 and 11 yards, the last of which he took into the end zone for his first career TD. That cut the Cincy lead to 24-20 after the PAT kick failed. On the next drive, the Bengals reached the AZ45 and faced a 3rd-n-7 from three when Wallace intercepted Burrow to get the ball back for the Cardinals offense. On the next play from scrimmage, WR Rondale Moore took a direct snap and raced 41 yards around the left end for a 41-yard gain to the CIN25. Three plays later, AZ went for it on 4th-n-1 at the 16 but were turned away when Dobbs was stopped on a designed run. From there, Cincy moved 83 yards in 15 plays and went up 31-20 when Burrow connected with Chase on their 3rd TD of the game, a 3-yarder in the back of the end zone. On the next play from scrimmage, the Bengals sacked Dobbs forcing a fumble that they recovered at the AZ28. That set-up McPherson's 40-yard FG that provided the game's final points.

SCORING DRIVES

TEAM	QTR	TIME	SCORING PLAY
Bengals	1	07:09	J.Chase 2 yd. pass from J.Burrow (E.McPherson kick) (11-64, 6:10)
Bengals	1	01:46	E.McPherson 40 yd. Field Goal (8-26, 4:05)
Cardinals	2	12:25	M.Brown 25 yd. pass from J.Dobbs (M.Prater kick) (9-75, 4:21)
Cardinals	2	08:28	Z.Ertz 4 yd. pass from J.Dobbs (M.Prater kick) (5-49, 2:13)
Bengals	2	01:23	C.Taylor-Britt 11 yd. interception return (E.McPherson kick)
Bengals	3	13:39	J.Chase 63 yd. pass from J.Burrow (E.McPherson kick) (3-75, 1:21)
Cardinals	3	07:33	E.Demercado 11 yd. run (kick failed, wl) (11-75, 6:06)
Bengals	4	07:48	J.Chase 3 yd. pass from J.Burrow (E.McPherson kick) (15-83, 8:55)
Bengals	4	06:33	E.McPherson 40 yd. Field Goal (5-6, 1:08)

Team Statistics	Bengals	Cardinals
First Downs	27	15
3rd-Down Eff. (Made/Att/Pct)	5/14/36%	4/11/36%
4th-Down Eff. (Made/Att/Pct)	0/3/0%	0/3/0%
Total Net Yards	380	294
Total Plays	79	57
Yards Per Play	4.8	5.2
Rushes/Net Yards	30/93	22/142
Net Passing	287	152
Pass Attempts/Completions	46/36	32/15
Had Intercepted	1	2
Sacked/Yards Lost	3/30	3/14
Punts/Average	3/48.3	4/54.8
Penalties/Yards	4/40	2/16
Fumbles/Lost	1/0	1/1
Possession Time	38:10	21:50

	CINCIN	ΤΑΙ	I BEN	IGAL	S					ARIZON	A C	ARDI	NAL	5			
PASSING	ATT	CP	YDS	SK/YD	TD	LG	INT	RTG	PASSING	ATT	СР	YDS	SK/YD	TD	LG	INT	RTG
Joe Burrow	46	36	317	3/30	3	63t	1	108.1	Joshua Dobbs	32	15	166	3/14	2	25t	2	57.6
TOTAL	46	36	317	3/30	3	63T	1	108.1	TOTAL	32	15	166	3/14	2	25T	2	57.6
RUSHING		ATT	YD	IS	AVG		LG	TD	RUSHING		ATT	YD	S	AVG		LG	TD
Joe Mixon		25	8	1	3.2		10	0	Rondale Moore		3	50	D	16.7		41	0
Joe Burrow		4		7	1.8		10	0	James Conner		6	4	5	7.7		35	0
Trayveon Williams		1		5	5.0		5	0	Emari Demercado		10	4	5	4.5		11t	1
TOTAL		30	9	3	3.1		10	0	Joshua Dobbs		3		1	0.3		2	0
									TOTAL		22	142	2	6.5		41	1
RECEIVING		NO	YDS	5	AVG		LG	TD	RECEIVING		NO	YDS		AVG		LG	TD
Ja'Marr Chase		15	192	2	12.8		63t	3	Marguise Brown		4	61		15.3		25t	1
Trenton Irwin		8	60	0	7.5		13	0	Rondale Moore		3	26		8.7		19	0
Tyler Boyd		6	39	9	6.5		14	0	Geoff Swaim		2	22		11.0		11	0
Joe Mixon		4	13	3	3.3		8	0	Trey McBride		2	17		8.5		13	0
Andrei Iosivas		1	9	9	9.0		9	0	Zach Ertz		2	10		5.0		6	1
Chase Brown		1	2	2	2.0		2	0	Michael Wilson		1	18		18.0		18	0
Kwamie Lassiter II		1	2	2	2.0		2	0	Emari Demercado		1	12		12.0		12	0
TOTAL		36	317	7	8.8		63T	3	TOTAL		15	166		11.1	2	25T	2
TOP DEFENSE	т	от	SOLO	AST	S	ск	YDS	INT	TOP DEFENSE	то	т	SOLO	AST	SC	к	YDS	INT
Germaine Pratt	1	10	3	7	0	0.0	0.0	1	Marco Wilson	1	1	8	3	0.	0	0.0	0
Logan Wilson		9	4	5	0	0.0	0.0	0	Kyzir White	1	1	6	5	0.	0	0.0	0
Mike Hilton		4	4	0	0	0.0	0.0	0	K'Von Wallace	1	0	7	3	0.	0	0.0	1
FIELD GOALS		FG	M/FGA		PERCEN	Т		RESULTS	FIELD GOALS		FGI	1/FGA		PERCEN	г		RESULTS
Evan McPherson			2-2		100	.0		40G, 40G		I	No Field	Goals					
TOTAL			2-2		100.	.0											



CARDINALS 2023 TEAM STATS

WON 1, LOST 4											RUSHING	NO.		YDS	AVC		LONG		
09/10	L	16-2				shington				,693	J. Conner	68 27		364 142	5.4 5.3		35 44		
09/17	L	28-3			N.Y. G	ants				,080	J. Dobbs	27		142	5.3		44 45t		
09/24	w	28-1			Dallas					,915	R. Moore	8 14		48	3.4		45t 11t		
10/01	L	16-3				Francisco)			,521	E. Demercado M. Brown	14		29	29.0		29		
10/08	L	20-3	34		Cincin	nati			62	,651		12		15	1.3		8		
			202	3 TEAN	VI STAT	STICS					K. Ingram	12		2	2.0		2		
							A	RI	0	PP.	E. Turner TEAM	131		716	5.5		45t		
FIRST DOWNS							9	5	1	30	OPPONENTS	131		621	4.2		31		
Rushin	-							4		46									
Passin	-							1		72	RECEIVING	TAR		10.	YDS	AVG	LON		
Penalt								.0		12	M. Brown	42		25	300	12.0	41		
	Down-Mad						25/6		28,		Z. Ertz	34		22	146	6.6	17		
	Down Effici						41.7		47.		M. Wilson	18		15	255	17.0	69		
	n Down-Ma						2,			2/6	R. Moore	17		11	81	7.4	31		
	n Down Effi	ciency					28.6		33.		T. McBride	10 10		8 8	79 30	9.9	23 11		
TOTAL NET YAR							1,64			878	J. Conner					3.8			
•	er Game						329			5.6	E. Demercado	9 7		6 4	40 19	6.7 4.8	13 9		
Total F							29			339	Z. Pascal	3		4 2	19 22				
Avg. P							5			5.5	G. Swaim	3 1		2	22 8	11.0 8.0	11 8		
NET YARDS RUS							71			521	K. Ingram	151		1 .02	8 980	8.0 9.6	8 69		
-	er Game						143			4.2	TEAM	151		.02	1,372	10.9	63		
Total F							13			49	OPPONENTS	100	1	20	1,372	10.9	03		
-	er Rush						5			4.2	INTERCEPTIONS	NO.		YDS	AVG		LONG		
NET YARDS PAS							92			257	J. Thompson	1		35	35.0		35		
•	er Game						185			1.4	K. Wallace	1		2	2.0		2		
	d/Yards Los	τ					9/5		15/1		Z. Collins	1		1	1.0		1		
Gross		- 4 !					98			372	K. White	1		0	0.0		0		
	pts/Comple						155/10 65.8		175/1		TEAM	4		38	9.5		35		
	f Completio	011						2	72.	4	OPPONENTS	2		11	5.5		11		
PUNTS/AVERAG	tercepted						17/47		15/4		FUMBLES	FUM		LST	FF		REC		
-	unting Aver	200					39		-	0.3	J. Dobbs	5		3	0		2		
PUNT RETURN/	-	age					9/7		11/1		TEAM	5		3	0		2		
KICKOFF RETUR							3/20		2/1		OPPONENTS	3		2	0		0		
INTERCEPTION	-	VG					4/9			5.5	PUNTING	NO.	YDS	AVG	NET	тв	IN	LG	
PENALTIES/YAR	-						36/31		38/3		N. Cooney	13	592	45.5	40.3	1	2	56	
FUMBLES/BALL							5/			3/2	B. Gillikin	4	219	54.8	37.8	0	0	62	
TOUCHDOWNS								2		16	TEAM	17	811	47.7	39.7	1	2	62	
Rushin								5		7	OPPONENTS	15	669	44.6	40.3	0	6	59	
Passin	-							6		8	PUNT RETURNS	RET		FC	YDS	AVG	LON		
Return	0							1		1	G. Dortch	9		4	65	7.2	19		
EXTRA POINTS/		;					7/		16/		TEAM	9		4	65 65	7.2	19		
TWO POINT CO							1/			0/0	OPPONENTS	11		3	116	10.5	28		
FIELD GOALS/A	TTEMPTS						9/1			3/8									
AVG. TIME OF P	OSSESSIO	N					27:2	7		:33	KICKOFF RETURNS	NO.		YDS	AVC		LONG		
SCORE BY PERIC	ODS		21		22	Q3	Q4		от	PTS	G. Dortch	3		60	20.0		28		
TEAM			1 9		42 59	23	7		0	108	TEAM	3		60	20.0		28		
OPPONENTS			19 27		39 31	23 24	, 54		0	108	OPPONENTS	2		39	19.	5	21		
	_										FIELD GOALS	1-19		20-29	30-3	9	40-49		
SCORING	T		20	PA 0	RT	K-PAT		2PT	S	PTS	M. Prater	0/0		1/1	4/4		2/2		
M. Prater			0		0	7/8	9/10	0	0	34	TEAM	0/0		1/1	4/4		2/2		
M. Brown			0 2	3 0	0 0	0/0	0/0	0 0	0 0	18	OPPONENTS	0/0		2/2	3/3		3/3		
J. Conner			2 0	2	0	0/0	0/0	0	0	12	2-Pt Conv: J. Dobbs 1,	J. Conner 0	, TM 1-	4, OPP 0	-0				
M. Wilson			1	2	0	0/0	0/0		0	12				, -					
J. Dobbs			1	0	0	0/0	0/0	1 0	0	8									
E. Demercado			0	1	0	0/0	0/0 0/0	0	0	6									
Z. Ertz P. Moore			1	0	0	0/0	0/0 0/0	0	0	6									
R. Moore			0	0	1	0/0	0/0 0/0	0	0	6 6									
C. Thomas			5 5	6	1	0/0	0/0	1	0										
TEAM	1	-	-	5	+	7/8	9/10	-		108									

SACKS: D. Gardeck 4.0, V. Dimukeje 2.5, Z. Collins 2.5, K. White 1.0, K. Strong 1.0, L. Fotu 1.0, C. Watkins 1.0, D. Stills 1.0, J. Ledbetter 1.0, TM 15.0, OPP 9.0 FUM/LOST: J. Dobbs 5/3, TM 5/3, OPP 3/2

PASSING	ATT	СМР	YDS	CMP%	YDS/ATT	TD	TD%	INT	INT%	LONG	SACK	LOST	RATING
J. Dobbs	155	102	980	65.8	6.3	6	3.9	2	1.3	69	9	51	90.8
TEAM	155	102	980	65.8	6.3	6	3.9	2	1.3	69	9.0	51	90.8
OPPONENTS	175	126	1,372	72.0	7.8	8	4.6	4	2.3	63t	15.0	115	100.5

CARDINALS 2023 DEFENSIVE STATS

POS.	PLAYER	TKL.	AST.	СОМВ	TFL	SACKS/SK. YDS.	QH	FR	FF	INT./YDS.	PD
LB	White, Kyzir	27	21	48	4	1.0/3.0	1	0	0	1/0	1
S	Wallace, K'Von	23	17	40	1	0.0/0.0	0	0	0	1/2	4
CB	Wilson, Marco	23	6	29	0	0.0/0.0	0	0	0	0/0	3
CB	Clark, Kei'Trel	25	3	28	1	0.0/0.0	0	0	0	0/0	4
S	Thompson, Jalen	19	7	26	2	0.0/0.0	0	0	1	1/35	2
LB	Barnes, Krys	13	3	16	1	0.0/0.0	0	0	0	0/0	3
LB	Gardeck, Dennis	12	4	16	5	4.0/45.0	6	0	1	0/0	0
DL	Strong, Kevin	8	5	13	2	1.0/15.0	1	0	0	0/0	1
LB	Collins, Zaven	9	3	12	2	2.5/20.5	3	1	0	1/1	1
LB	Dimukeje, Victor	8	4	12	3	2.5/16.5	4	0	1	0/0	0
DL	Ledbetter, Jonathan	8	4	12	0	1.0/0.0	1	0	0	0/0	0
DL	Stills, Dante	5	5	10	2	1.0/8.0	1	0	0	0/0	0
LB	Turner, Ezekiel	4	6	10	0	0.0/0.0	0	0	0	0/0	0
S	Chachere, Andre	7	2	9	0	0.0/0.0	0	0	0	0/0	2
DL	Fotu, Leki	5	4	9	1	1.0/1.0	0	0	0	0/0	0
CB	Hamilton Sr., Antonio	6	1	7	0	0.0/0.0	0	0	0	0/0	0
LB	Thomas, Cameron	6	1	7	2	0.0/0.0	1	1	0	0/0	1
DL	Watkins, Carlos	4	3	7	1	1.0/6.0	1	0	0	0/0	1
LB	Woods, Josh	3	3	6	0	0.0/0.0	0	0	0	0/0	1
DL	Stille, Ben	4	1	5	0	0.0/0.0	0	0	0	0/0	0
S	Baker, Budda	3	2	5	0	0.0/0.0	0	0	0	0/0	0
LB	Luketa, Jesse	3	1	4	0	0.0/0.0	1	0	0	0/0	0
DL	Lopez, Roy	2	2	4	1	0.0/0.0	0	0	0	0/0	0
DL	Banks, Eric	2	0	2	0	0.0/0.0	0	0	0	0/0	0
DL	Collier, L.J.	2	0	2	0	0.0/0.0	0	0	0	0/0	0
LB	Ojulari, BJ	1	1	2	0	0.0/0.0	0	0	0	0/0	0
S	Blount, Joey	0	1	1	0	0.0/0.0	0	0	0	0/0	0
	TOTALS	232	110	342	28	15.0/115.0	20	2	3	4/38	24

POS.	PLAYER	TKL.	AST.	COMB.	
WR	Pascal, Zach	4	1	5	INT (0)
LB	Turner, Ezekiel	1	4	5	FR (1)
LB	Dimukeje, Victor	2	0	2	F
CB	Hamilton Sr., Antonio	2	0	2	Safety (0)
S	Blount, Joey	1	0	1	— FR (0)
СВ	Boyd, Kris	1	0	1	_ (0)
CB	Matthew, Christian	1	0	1	
TE	McBride, Trey	1	0	1	
WR	Dortch, Greg	0	1	1	
Р	Gillikin, Blake	0	1	1	
LB	Luketa, Jesse	0	1	1	
	TOTALS	13	8	21	

DEFENSIVE SCORES

(1:02) (Shotgun) S.Howell sacked at WAS 12 for -14 yards (D.Gardeck). FUMBLES (D.Gardeck) [D.Gardeck], RECOVERED by ARZ-C.Thomas at WAS 2. C.Thomas for 2 yards. @ WAS (09/10/23)

SPECIAL TEAMS BIG PLAYS

J



CARDINALS GAME-BY-GAME OFFENSE

		2	023 RE	GULAR	SEASON	CARD	INALS	GAME	-BY-G	AME C	OFFENS	SE						
	09/10	09/17	09/24	10/01	10/08													
	@ WAS	vs. NYG	vs. DAL	@ SF	vs. CIN	@ LAR	@ SEA	vs. BAL	@ CLE	VS. ATI	@ HOU	vs. LAR	@ PIT	vs. SF	@ CHI	@ PHI	VS. SEA	Totals
FIRST DOWNS	VVAS	NIG	DAL	31	CIN	LAN	JLA	DAL	CLL	AIL	1100	LAN	FII	35	CIII	FIII	JLA	Totals
Total	13	24	20	23	15													95
Rushing	4	10	8	7	5													34
Passing	9	11	8	13	10													51
Penalty	0	3	4	3	0													10
THIRD DOWNS		4.0	40	4 -														60
Attempts	14 4	10 4	10 5	15 8	11 4													60 25
Converted Percentage				。 53.3%														41.7%
FOURTH DOWNS	20.070	40.070	50.070	55.570	30.470													121770
Attempts	1	0	0	3	3													7
Converted	0	0	0	2	0													2
Percentage	0.0%	0	0	66.7%	0.0%													28.6%
TOT. OFFENSE																		
Net Yards	210	379	400	362	294													1,645
Plays	58	60	53	67	57													295
Avg./Play	3.6	6.3	7.5	5.4	5.2													5.6
RUSHING	00	454	222	105	140													716
Net Yards	96 25	151 29	222 30	105 25	142 22													131
Rush. Att. Avg./Att.	3.8	5.2	50 7.4	4.2	6.5													5.5
PASSING	5.0	5.2	,		0.5													0.0
Net Yards	114	228	178	257	152													929
Attempts	30	31	21	41	32													155
Completions	21	21	17	28	15													102
Intercepted	0	0	0	0	2													2
Gross Yards	132 3.0	228	189 2.0	265 1.0	166 3.0													980 9.0
Sacked Yards Lost	3.0 18	0.0 0	2.0 11	1.0	3.0 14													9.0 51
ADVANCES	10	Ū		0	14													51
Rushes	25	29	30	25	22													131
Completions	21	21	17	28	15													102
Totals	46	50	47	53	37													233
Total Drives	11	10	9	7	13													50
PENALTIES			-		-													
Number	9	8	8	9	2													36
Yards	122	57	69	55	16													319
FUMBLES	3	0	0	1	1													5
Number Lost	2	0	0	0	1													3
PUNTING	-	Ū	•	•	-													·
Yards	235	146	94	117	219													811
Punts	5	3	2	3	4													17
Net Avg.	45.0	37.3	47.0	31.0	37.8													39.7
Gross Avg.	47.0	48.7	47.0	39.0	54.8													47.7
SCORING	4.6	20	20	4.6	20													400
Points	16 3	28 7	28 9	16 0	20 0													108 19
Q1 Q2	5 10	, 13	9 12	10	14													59
Q2 Q3	3	8	0	6	6													23
Q4	0	0	7	0	0													7
ОТ	0	0	0	0	0													0
TD Rushing	0	2	2	0	1													5
TD Passing	0 0	1 0	1 0	2 0	2 0													6
TD KO Returns TD Punt Returns	0	0	0	0	0													0 0
TD Punt Returns TD Sp. Teams	0	0	0	0	0													0
TD Def. Returns	1	0	0	0	0													1
FG Attempts	3	3	3	1	0													10
FG Made	3	2	3	1	0													9
Safety	0	0	0	0	0													0
2-Pt Attempts	0 0	1 1	2 0	1 0	0 0													4 1
2-Pt Made Time of Possession	-			0 30:46	-													1 27:27
1111E 01 F05585510[]	20.50	50.57	23.21	50.40	21.30													_,/

CARDINALS GAME-BY-GAME DEFENSE

		20)23 REG	ULAR SE	ASON C		NALS G	AME-	BY-GA	ME DI	EFENSI	E						
	09/10	09/17	09/24	10/01	10/08	10/15							12/03	12/17	12/24	12/31	01/07	
	@	VS.	vs.	@	VS.	@	@	VS.	@	VS.	@	VS.	@	VS.	@	@	VS.	
	WAS	NYG	DAL	SF	CIN	LAR	SEA	BAL	CLE	AIL	HOU	LAR	PIT	SF	CHI	PHI	SEA	Totals
<u>FIRST DOWNS</u> Total	21	26	26	30	27													130
Rushing	7	10	12	10	7													46
Passing	10	15	11	17	19													72
Penalty	4	1	3	3	1													12
THIRD DOWNS																		
Attempts	12	12	16	5	14													59
Converted	4	7	9	3	5													28
Percentage	33.3%	58.3%	56.3%	60.0%	35.7%													47.5%
FOURTH DOWNS																		
Attempts	0	1	1	1	3													6
Converted	0	1	0	1	0													2
Percentage	0	100.0%	0.0%	100.0%	0.0%													33.3%
TOT. OFFENSE																		
Net Yards	248	439	416	395	380													1,878
Plays	65	67	75	53	79													339
Avg./Play	3.8	6.6	5.5	7.5	4.8													5.5
RUSHING																		
Net Yards	92	127	185	124	93													621
Rush. Att.	28	27	33	31	30													149
Avg./Att.	3.3	4.7	5.6	4.0	3.1													4.2
PASSING					.													
Net Yards	156	312	231	271	287													1,257
Attempts	31 19	37 26	40 25	21 20	46 36													175 126
Completions	19	20	25 1	20	30 1													4
Intercepted Gross Yards	202	321	249	283	317													1,372
Sacked	6.0	3.0	2.0	1.0	3.0													15.0
Yards Lost	46	9	18	12	30													115
ADVANCES																		
Rushes	28	27	33	31	30													149
Completions	19	26	25	20	36													126
Totals	47	53	58	51	66													275
Total Drives	13	10	8	8	12													51
PENALTIES																		
Number	8	9	13	4	4													38
Yards	70	75	107	21	40													313
FUMBLES																		
Number	2	0	0	0	1													3
Lost	2	0	0	0	0													2
PUNTING																		
Yards	266	111	102	45	145													669
Punts	6	3	2 41.5	1	3													15 40.3
Net Avg. Gross Avg.	40.3 44.3	37.0 37.0	41.5 51.0	45.0 45.0	41.0 48.3													40.5
-	44.5	57.0	51.0	45.0	40.5													44.0
<u>SCORING</u> Points	20	31	16	35	34													136
Q1	20	0	3	7	54 10													27
Q2	3	0 0	7	14	7													31
Q3	0	14	3	0	7													24
Q4	10	17	3	14	10													54
ОТ	0	0	0	0	0													0
TD Rushing	1	2	0	4	0													7
TD Passing	1	2	1	1	3													8
TD KO Returns	0	0	0	0	0													0
TD Punt Returns	0	0	0	0	0													0
TD Sp. Teams	0 0	0 0	0 0	0 0	0													0 1
TD Def. Returns	2	0	3	0	1 2													8
FG Attempts FG Made	2	1	3	0	2													8
Safety	0	0	0	0	0													0
2-Pt Attempts	0	0	0	0	0													Ő
2-Pt Made	0	0	0	0	0													0
Time of Possession	31:24	29:23	34:33	29:14	38:10													32:32



THE LAST TIME - REGULAR SEASON

RUSHING

200 Yards Rushing

By Cardinals: 228, Beanie Wells at St. Louis, Nov. 27, 2011 (27 att., 1 TD) By Opponent: 228, Clinton Portis at Denver, Dec. 29, 2002 (24 att., 2 TD)

150 Yards Rushing

By Cardinals: 164, Kenyan Drake at Dallas, Oct. 19, 2020 (20 att., 2 TD) By Opponent: 190, Rashaad Penny vs. Seattle, Jan. 9, 2022 (23 att., 1 TD)

100 Yards Rushing

By Cardinals: 106, James Conner vs. NY Giants, Sep. 17, 2023 (23 att., 1 TD) By Opponent: 106, Christian McCaffrey at San Francisco, Oct. 1, 2023 (20 att., 3 TD)

Two 100-Yard Rushers

By Cardinals: 126 yards, Ottis Anderson/102 yards, Wayne Morris at New Orleans, Oct. 5, 1980

By Opponent: 128 yards, Marshawn Lynch/108 yards, Robert Turbin at Seattle, Dec. 9, 2012

Four Rushing Touchdowns

By Cardinals: Kenyan Drake vs. Cleveland, Dec. 15, 2019 (5, 1, 1, 17 yards) By Opponent: Shaun Alexander at Seattle, Sep. 25, 2005 (25, 1, 1, 1 yards)

Three Rushing Touchdowns

By Cardinals: Kenyan Drake (4) vs. Cleveland, Dec. 15, 2019 (5, 1, 1, 17 yards) By Opponent: Christian McCaffrey at San Francisco, Oct. 1, 2023 (1, 18, 2 yards)

Two Rushing Touchdowns

By Cardinals: James Conner at LA Rams, Nov. 13, 2022 (4, 9 yards) By Opponent: Christian McCaffrey at San Francisco, Oct. 1, 2023 (1, 18, 2 yards)

PASSING

500 Yards Passing

By Cardinals: 522, Boomer Esiason at Washington, Nov. 10, 1996-OT (35 comp., 59 att.)

By Opponent: Never happened

400 Yards Passing

By Cardinals: 400, Kyler Murray vs. Minnesota, Sep. 19, 2021 (29 comp., 36 att.) By Opponent: 424, Jared Goff vs. LA Rams, Dec. 1, 2019 (32 comp., 43 att.)

300 Yards Passing

By Cardinals: 326, Kyler Murray at Minnesota, Oct. 30, 2022 (31 comp., 44 att.) By Opponent: 317, Joe Burrow vs Cincinnati, Oct. 18, 2023 (36 comp., 46 att.)

Six Touchdown Passes

By Cardinals: Charley Johnson vs. New Orleans, Nov. 2, 1969 (32, 14, 28, 31, 26, 14 yards)

By Opponent: Brett Favre at NY Jets, Sep. 28, 2008 (12, 34, 2, 17, 40, 24 yards)

Five Touchdown Passes

By Cardinals: Kurt Warner at Chicago, Nov. 8, 2009 (11, 6, 17, 15, 4 yards) By Opponent: Patrick Mahomes vs. Kansas City, Sep. 11, 2022 (9, 3, 4, 1, 2 yards)

Four Touchdown Passes

By Cardinals: Kyler Murray at Cleveland, Oct. 17, 2021 (21, 13, 9, 14 yards) By Opponent: Jimmy Garoppolo vs. San Francisco, Nov. 21, 2022 (7, 39, 13, 32 yards)

Three Touchdown Passes

By Cardinals: Kyler Murray at Minnesota, Oct. 30, 2022 (6, 8, 38 yards) By Opponent: Joe Burrow vs. Cincinnati, Oct. 8, 2023 (2, 63, 3 yards)

RECEIVING

200 Yards Receiving By Cardinals: 217, Anquan Boldin at Detroit, Sep. 7, 2003 (10 rec., 2 TD) By Opponent: 200, Tyler Lockett vs. Seattle, Oct. 25, 2020 (15 rec., 3 TD)

150 Yards Receiving

By Cardinals: 159, DeAndre Hopkins at Minnesota, Oct. 30, 2022 (12 rec., 1 TD) By Opponent: 192, Ja'Marr Chase vs. Cincinnati, Oct. 8, 2023 (15 rec., 3 TD)

100 Yards Receiving

By Cardinals: 103, Greg Dortch vs. San Francisco, Nov. 21, 2022 (12 rec., 1 TD) By Opponent: 192, Ja'Marr Chase vs. Cincinnati, Oct. 8, 2023 (15 rec., 3 TD)

Two 100-Yard Receivers

By Cardinals: 112, A.J. Green (5 rec.), 104, Christian Kirk (7 rec.) at Jacksonville, Sep. 26, 2021

By Opponent: 172, Robert Woods (13 rec.), 107, Tyler Higbee (7 rec., 1 TD) vs. LA Rams, Dec. 1, 2019

Four Receiving Touchdowns

By Cardinals: Roy Green vs. Seattle, Nov. 13, 1983 (15, 23, 7, 63 yards) By Opponent: Earnest Gray vs. NY Giants, Sep. 7, 1980 (10, 37, 42, 20 yards)

Three Receiving Touchdowns

By Cardinals: Christian Kirk at Tampa Bay, Nov. 10, 2019 (33, 69, 15 yards) By Opponent: Ja'Marr Chase vs. Cincinnati, Oct. 8, 2023 (2, 63, 3 yards)

Two Receiving Touchdowns

By Cardinals: Michael Wilson at San Francisco Jan. 2, 2022 (16, 8 yards) By Opponent: Ja'Marr Chase vs. Cincinnati, Oct. 8, 2023 (2, 63, 3 yards)

10 or More Receptions in a Game

By Cardinals: Greg Dortch (10 for 98 yards) vs. Tampa Bay, Dec. 25, 2022 By Opponent: Ja'Marr Chase (15 for 192 yards) vs.Cincinnati, Oct. 8, 2023

COMBOS

100-Yard Rusher/100-Yard Receiver

By Cardinals: Kenyan Drake, 100 rushing yards/DeAndre Hopkins, 127 receiving yards vs. Buffalo, Nov. 15, 2020

By Opponent: Christian McCaffrey, 106 rushing yards/Brandon Aiyuk, 148 receiving yards at San Francisco, Oct. 1, 2023

100-Yard Rusher/Two 100-Yard Receivers

By Cardinals: Johnny Johnson, 103 rushing yards/Ernie Jones, 117 receiving yards/Roy Green, 120 receiving yards vs. Green Bay, Nov. 18, 1990 By Opponent: Marshawn Lynch, 113 rushing yards/Luke Willson, 139 receiving yards/Doug Baldwin, 113 receiving yards vs. Seattle, Dec. 21, 2014

100-Yard Rusher/100-Yard Receiver/300-Yard Passer

By Cardinals: Chris Johnson, 109 rushing yards/Michael Floyd, 106 receiving yards/Carson Palmer 374 passing yards at Cleveland, Nov. 1, 2015 By Opponent: Latavius Murray, 102 rushing yards/Michael Thomas, 112 receiving yards/Drew Brees, 373 passing yards at New Orleans, Oct. 27, 2019

Two 100-Yard Receivers/300-Yard Passer

By Cardinals: A.J. Green, 112; Christian Kirk, 104; Kyler Murray, 316, at Jacksonville, Sep. 26, 2021 By Opponent: Robert Woods, 172; Tyler Higbee, 107; Jared Goff, 424 vs. LA Rams, Dec. 1, 2019

SCORING

Four Total Touchdowns By Cardinals: Kenyan Drake vs. Cleveland, Dec. 15, 2019 (4 rush) By Opponent: Christian McCaffrey at San Francisco, Oct. 1, 2023 (3 rush, 1 rec.)

Three Total Touchdowns

By Cardinals: James Conner at San Francisco, Nov. 7, 2021 (2 rush, 1 rec.) By Opponent: Ja'Marr Chase vs. Cincinnati, Oct. 8, 2023 (3 rec.)

Two-Point Conversion

By Cardinals: Joshua Dobbs run vs. NY Giants, Sep. 17, 2023

By Opponent: Austin Ekeler reception vs. LA Chargers, Nov. 27, 2022

Multiple Two-Point Conversions

By Cardinals: Eno Benjamin run; Zach Ertz reception vs. New Orleans, Oct. 20, 2022 By Opponent: Todd Gurley run (2x); Malcom Brown reception vs. LA Rams, Sep. 16, 2018

Safety

By Cardinals: Intentional grounding by Jalen Hurts in end zone vs. Philadelphia, Dec. 20, 2020

By Opponent: Intentional grounding by Kyler Murray in end zone vs. Indianapolis, Dec. 25, 2021

KICKING Six Field Goals

By Cardinals: Neil Rackers vs. San Francisco, Oct. 2, 2005 (40, 45, 48, 23, 43, 24 yards) By Opponent: Never happened

Five Field Goals

By Cardinals: Phil Dawson at Washington, Dec. 17, 2017 (40, 35, 19, 34, 32 yards) By Opponent: Robbie Gould vs. San Francisco, Oct. 1, 2017 (49, 39, 47, 48, 23 yards)

Four Field Goals

By Cardinals: Matt Prater at Atlanta, Jan. 1, 2023 (38, 36, 36, 57 yards) By Opponent: Ryan Succop vs. Tampa Bay, Dec. 25, 2022 (38, 35, 42, 40 yards)

Three Field Goals

By Cardinals: Matt Prater vs, Sept. 24, 2023 (39, 43, 62 yards) By Opponent: Brandon Aubrey vs. Dallas, Sep. 24, 2023 (49, 27, 26 yards)

THE LAST	TTIME - REGULAR SEASON
Missed Point-After-Touchdown By Cardinals: Matt Prater vs. Cincinnati, Oct. 8, 2023 (wide left) By Opponent: Greg Joseph at Minnesota, Oct 30, 2022 (hit left upright)	TEAM SCORING 50 Points Scored By Team By Cardinals: St. Louis 56 at Minnesota 14, Oct. 6, 1963 By Opponent: Arizona 0 at Seattle 58, Dec. 9, 2012
Blocked Punt By Cardinals: Ezekiel Turner vs. Philadelphia, Dec. 20, 2020 (Cameron Johnston punt) By Opponent: Richie Grant at Atlanta, Jan. 1, 2023 (Andy Lee Punt)	40 Points Scored By Team By Cardinals: Arizona 42, vs. New Orleans 34, Oct. 20, 2022 By Opponent: Arizona 21, vs. Kansas City 44, Sep. 11, 2022
 Blocked Punt Return For Touchdown By Cardinals: Dennis Gardeck (Cameron Malveaux block) at Seattle, Dec. 30, 2018, 0 yards (Michael Dickson punt) By Opponent: Elijhaa Penny (Michael Thomas block) at NY Giants, Oct. 20, 2019, 0 yards (Andy Lee punt) Blocked Field Goal Attempt 	 20 First-Quarter Points By Cardinals: 21 vs. San Francisco, Sep. 10, 2006 By Opponent: 21 vs. Denver, Oct. 18, 2018 20 Second-Quarter Points By Cardinals: 21 vs. NY Giants, Sep. 17, 2023 By Opponent: 20 vs. Philadelphia, Dec. 20, 2020
By Cardinals: Leki Fotu at Minnesota, Oct. 30, 2022 (Greg Joseph 45-yard attempt) By Opponent: A'Shawn Robinson at LA Rams, Jan. 3, 2021 (Mike Nugent 37-yard attempt)	20 Third-Quarter Points By Cardinals: 21 vs. Green Bay, Dec. 27, 2015 By Opponent: 21 at San Francisco, Jan. 2, 2011
Blocked Field Goal Attempt For Touchdown By Cardinals: Justin Bethel (Adrian Wilson block) vs. Chicago, Dec. 23, 2012, 82 yards (Olindo Mare kick) By Opponent: Mike Bass (Verlon Biggs block) at Washington, Sep. 24, 1972, 32 yards (Jim Bakken kick)	20 Fourth-Quarter Points By Cardinals: 20 at Seattle, Dec. 24, 2016 By Opponent: 21 vs. LA Rams, Dec. 6, 2020
RETURNS Punt Return For Touchdown By Cardinals: Ted Ginn, Jr. at NY Giants, Sep. 14, 2014, 71 yards (Steve Weatherford punt) By Opponent: Diontae Johnson vs. Pittsburgh, Dec. 8, 2019, 85 yards (Andy Lee	 30 One-Half Points By Cardinals: 31 in first half vs. San Francisco, Sep. 27, 2015 By Opponent: 31 in second half vs. NY Giants, Sep. 17, 2023 Score Touchdown In Each Quarter By Cardinals: at Cleveland, Oct. 17, 2021 (7, 16, 7, 7 points)
punt) Kickoff Return For Touchdown By Cardinals: David Johnson at Chicago, Sep. 20, 2015, 108 yards (Robbie Gould kickoff) By Opponent: Tyler Lockettt at Seattle, Dec. 31, 2017, 99 yards (Phil Dawson	By Opponent: vs. Cincinnati, Oct. 17, 2021 (7, 10, 7, 7 points) OFFENSE 500 Yards Total Offense By Cardinals: 503 vs. Minnesota, Sep. 19, 2021 By Opponent: 572 vs. Seattle, Oct. 25, 2020
kickoff) Interception Return For Touchdown By Cardinals: Zaven Collins vs. Seattle, Nov. 6, 2022 (30 yards, Geno Smith pass) By Opponent: Cam Taylor-Britt vs. Cincinnati, Oct. 8, 2023 (11 yards, Johua Dobbs pass)	No Sacks/No Interceptions Allowed By Cardinals: vs. NY Giants, Sep. 17, 2023 By Opponent: vs. San Francisco, Nov. 21, 2022 DEFENSE Shutout
Fumble Return For Touchdown By Cardinals: Cam Thomas at Washington, Sep. 10, 2023, 2 yards (Sam Howell fumble) By Opponent: Raekwon McMillan vs. New England, Dec. 12, 2022, 23 yards (De'Andre Hopkins fumble)	By Cardinals: Arizona 23, vs. NY Giants 0, Dec. 24, 2017 (State Farm Stadium) By Opponent: Arizona 0, at LA Rams 34, Sep. 16, 2018 (Los Angeles Memorial Coliseum) Shutout At Home
DEFENSE Four Interceptions By Cardinals: Kwamie Lassiter vs. San Diego, Dec. 27, 1998	By Cardinals: Arizona 23, vs. NY Giants 0, Dec. 24, 2017 (State Farm Stadium) By Opponent: Arizona 0, vs. Seattle 38, Sep. 14, 2003 (Sun Devil Stadium) Shutout On The Road
By Opponent: Never happened Three Interceptions By Cardinals: Antrel Rolle at Cincinnati, Nov. 18, 2007 By Opponent: Marcus Trufant at Seattle, Dec. 9, 2007	By Cardinals: Arizona 38, at Dallas 0, Nov. 16, 1970 (Cotton Bowl) By Opponent: Arizona 0, at LA Rams 34, Sep. 16, 2018 (Los Angeles Memorial Coliseum) <u>MISCELLANEOUS</u> Overtime Win At Home
Two Interceptions By Cardinals: Marco Wilson vs. Tampa Bay, Dec. 25, 2022 By Opponent: Tashaun Gipson Sr. at San Francisco, Jan. 8, 2023	By Cardinals: vs. Seattle, Oct. 25, 2020, 37-34 (State Farm Stadium) By Opponent: Dec. 25 2022 vs. Tampa Bay, 19-16 (State Farm Stadium) Overtime Win On The Road
Two Interceptions By Teammates By Cardinals: at Washington, Oct. 16, 1994 (Aeneas Williams and James Williams) By Opponent: vs. Cincinnati, Oct. 8, 2023 (Cam Taylor-Britt and Germaine Pratt)	By Cardinals: Sep. 18, 2022 at Las Vegas, 29-23 (Allegiant Stadium) By Opponent: Nov. 7, 2010 at Minnesota, 27-24 (Metrodome) 10 Or More Penalties
Four Quarterback Sacks By Cardinals: Chandler Jones (5.0) at Tennessee, Sep. 12, 2021 By Opponent: Cameron Wake (4.5) vs. Miami, Sep. 30, 2012	By Cardinals: 10, at LA Rams Nov. 13 2022 (67 yards) By Opponent: 13, vs. Dallas, Sep. 24, 2023 (107 yards) Tie Game
Three Quarterback Sacks By Cardinals: J.J. Watt at Denver, Dec. 18, 2022 By Opponent: Josh Uche vs. New Engalnd, Dec. 12, 2022	By Cardinals: Sep. 8, 2019 vs. Detroit, 27–27 Over 40:00 Time of Possession (Non-OT) By Cardinals: 40:22 at Seattle, Nov. 21, 2021 By Cardinals: 40:22 at Seattle, Nov. 21, 2021
Two Quarterback Sacks By Teammates By Cardinals: at Cleveland, Oct. 17, 2021 (Markus Golden 2.0, Jordan Hicks 2.0) By Opponent: vs. Carolina, Sep. 22, 2019 (Mario Addison 3.0, Christian Miller 2.0)	By Opponent: 40:12 at San Francisco, Oct. 7, 2018

By Cardinals: Jordan Hicks at San Francisco, Nov. 7, 2021 By Opponent: J.J. Watt vs. Houston, Nov. 10, 2013

Two Opponent Fumble Recoveries

Season Record1-4In NFC West Games0-1In NFC East Games1-2In NFC North Games0-0In NFC South Games0-0	At Home On the Road Outdoors Indoors On Natural Gras	0-2 0-2 1-2	When won coin toss When lost coin toss When scored first When opponent scores first In overtime games	<u>1-3</u> <u>1-1</u> 0-3
In September <u>1-2</u>		When Cards out-rus	shed opponent	1-3
In October 0-2		When Cards out-pa	ssed opponent	0-0
In November <u>0-0</u> In December <u>0-</u> 0		While wearing white	e jersey/white pants	0-1
In January0-0		While wearing red j	ersey/red pants	1-2
		While wearing alter	nate black uniform	0-1
With roof open at State Farm Stadium With roof closed at State Farm Stadiu		When playing in the	e Eastern Time Zone	0-1
When Yielding 20 Points or Less	1-0	When Tied at Halfti	me	0-0
When Scoring 20 Points or More		When Led at the Er	nd of 3 rd Quarter	1-2
When Led at Halftime	1-2		End of 3 rd Quarter	
When Trailed at Halftime	0-2	When Tied at the E	nd of 3 rd Quarter	0-0
When Arizona had a 100-yd rusher	0-1	When Arizona had	a 300-yard passer	0-0
When opp. had a 100-yd rusher			d a 300-yard passer	
When Arizona had a 100-yd receiver			turnover margin	
When opp. had a 100-yd receiver	0-2	When opponent wo	n turnover margin	0-1

		Booth Initiated Reviews	
Date	Орр	Explanation	Result
10-1	@ SF	Reviewed the short of the line to gain ruling for ARZ RB Joshua Dobbs-(first down)	Reversed
		Arizona Instant Replay Challenges (0-0)	
Date	Орр	Explanation	Result

		Opponent Instant Replay Challenges (0-2)	
Date	Орр	Explanation	Result
9-10	@ WAS	Challenged the runner was short of the line to gain ruling for WAS RB Antonio Gibson	Upheld
9-17	vs. NYG	Challenged the pass completion ruling for AZ WR Rondale Moore	Upheld
			•
		Overtime Scoring Plays (0-0)	
Date	Орр	Play	
		Arizona Defensive Touchdowns	
Date	Орр	Play	
9-10	@ WAS	LB Cameron Thomas two-yard fumble return for a touchdown	
		Arizona Kick/Punt Return Touchdowns	
Date	Орр	Play	
		Arizona Two-Point Conversion Attempts (1-4)	
Date	Орр	Play	
9-17	vs. NYG	Run by QB Joshua Dobbs is successful	
9-24	vs. DAL	Run by RB James Conner fails	
		Pass attempt from QB Joshua Dobbs to WR Marquise Brown is incomplete	
10-1	@ SF	Run by RB James Conner fails	
		Arizona Onside Kick Attempts/Recoveries (0-0)	
Date	Орр	Play	

CARDINALS SCORING DRIVES

			CARDI	NALS 2	023 REGUL	AR SEA	SON SCOP	RING DRIVES			
DATE	OPPONENT	ACQUIRED	DRIVE START I	PLAYS	YARDS	Q	TIME	FIRST DOWNS	SCORING PLAY	ARI	ОРР
09/10	at Washington	Kickoff	ARI 25	8	64	Q1	3:22	2	M. Prater: 28-yard FG	3	7
		Interception	WAS 37	4	1	Q2	1:20	0	M. Prater: 54-yard FG	6	7
		Kickoff	ARI 25	11	56	Q3	4:51	4	M. Prater: 37-yard FG	16	10
09/17	N.Y. Giants	Punt	ARI 14	9	86	Q1	4:41	6	J. Conner: 4-yard run	7	0
		Punt	ARI 20	7	80	Q1	3:27	4	Q2: J. Dobbs: 23-yard run	14	0
		Punt	ARI 27	9	54	Q2	5:02	3	M. Prater: 37-yard FG	17	0
		Interception	NYG 34	6	8	Q2	3:11	1	M. Prater: 44-yard FG	20	0
		Kickoff	ARI 25	8	75	Q3	4:09	5	M. Brown: 3-yard pass from J. Dobbs	28	7
09/24	Dallas	Kickoff	ARI 25	6	54	Q1	2:29	1	M. Prater: 39-yard FG	3	0
		Punt	ARI 18	7	82	Q1	3:49	5	J. Conner: 5-yard run	9	0
		Kickoff	ARI 25	7	75	Q1	4:17	3	Q2: R. Moore: 45-yard run	15	3
		Kickoff	ARI 25	10	50	Q2	4:04	3	M. Prater: 43-yard FG	18	10
		Punt	ARI 29	5	27	Q2	0:25	2	M. Prater: 62-yard FG	21	10
		Kickoff	ARI 24	4	76	Q4	2:11	2	M. Brown: 2-yard pass from J. Dobbs	28	16
10/01	at San Francisco	Kickoff	ARI 40	13	40	Q2	6:00	3	M. Prater: 38-yard FG	3	14
		Kickoff	ARI 13	13	87	Q2	4:59	5	M. Wilson: 16-yard pass from J. Dobbs	10	21
		Punt	ARI 1	11	99	Q3	6:25	6	M. Wilson: 8-yard pass from J. Dobbs	16	21
10/08	Cincinnati	Kickoff	ARI 25	9	75	Q1	4:21	4	Q2: M. Brown: 25-yard pass from J. Dobbs	7	10
		Punt	CIN 49	5	49	Q2	2:13	3	Z. Ertz: 4-yard pass from J. Dobbs	14	10
		Kickoff	ARI 25	11	75	Q3	6:06	5	E. Demercado: 11-yard run	20	24
10/15											
10/22											
10/29											
11/05											
11/12											
11/19											
11/26											
12/03											
12/17											
12/24											
12/31											
01/07											
	AVG			8.2	60.7		3:52	3.4			



CARDINALS DEFENSIVE SUMMARIES

TOP TACKIERS SACKS INTS PORCEO FUNDESS RECOVERED FUNDELES RECOVERED FUNDELES RECOVERED FUNDELES RECOVERED FUNDELES RECOVERED FUNDELES NO. K. White 9 D. Gardeck 2.0 I. I. V. Umukeje 1 Z. Callins 1 K. Waltace 7 V. Dimukeje 1.0 J. Cardeck 1 D. Gardeck 1 J. Leidbetter 6 I. Leidbetter 1.0 J. Cardeck 1.0 J. Gardeck 1 D. Gardeck 1 D. Gardeck 1.0 J. Gardeck 1 D. Gardeck 1 D. Gardeck 1 D. Gardeck 1 J. Tompson FORCED FUMBLES				CARDIN	ALS @ WASHING L 20-1	TON COMM	ANDERS			
K. White 9 D. Gardeck 2.0 Z. Collins 1 V. Dimukeje 1 Z. Collins 1 J. Ledbetter 6 L. Fotu 1.0 D. Gardeck 1 D. Gardeck 1 C. Thomas 1 M. Wilson 6 J. Ledbetter 1.0 D. Gardeck 1 C. Thomas 1 B. Baker S. CWatking 1.0 SEPTEMBER 17, 2023 CARDINALS VS. NEW VORK GIANTS SertemBER 17, 2023 CARDINALS VS. NEW VORK GIANTS FORCED FUMBLES PLAYER NO. N. Walface 8 D. Gardeck 1.0 J. Thompson 1 J. Thompson 1 SepTEMBER 24, 2023 CARDINALS VS. NEW VORK GIANTS Collins 1.0 NO. PLAYER NO. Intompson 1 Collins 1.0 Collins 1.0 Collins 1.0					-		FORCED FUM	BLES		UMBLES
K. Wallace 7 V. Dimukeje 1.0 J. Ledbetter 6 L. Fotu 1.0 M. Wilson 6 J. Ledbetter 1.0 B. Baker 5 C. Watkins 1.0 SEPTEMBER 17, 2023 CARDINALS VS. NEW YORK GIANTS SEPTEMBER 17, 2023 CARDINALS VS. NEW YORK GIANTS RECOVERD FUMBLES PLAYER NO. PLAYER NO. PLAYER NO. K. Wallace 8 D. Gardeck 1.0 J. Thompson 1 J. Thompson 7 K. White 1.0 J. Thompson 1 J. Thompson 7 K. White 0.0 SEPTEMBER 24, 2023 CARDINALS VS. DALLAS COWBOYS PLAYER NO. V. Dimukeje 0.0 PLAYER NO. PLAYER NO. PLAYER NO. K. White 14 Z. Collins 1.0 K. White 1 NO. PLAYER NO. PLAYER NO. V. Dimukeje 1.0 Y. Dimukeje 1.0 K. White 1 NO. PLAYER NO. PLAYER NO. V. Dimukeje 1.0 SACKS				-						
J. Ledbetter 6 L. Fotu 1.0 M. Wilson 6 J. Ledbetter 1.0 Image: Comparison of the second se	K. White				Z. Collins	1	V. Dimukeje		Z. Collins	
M. Wilson 6 J. Ledbetter 1.0 B. Baker 5 C. Watkins 1.0 SEPTEMBER 17, 2023 CARDINALS VS. NEW YORK GIANTS CARDINALS VS. NEW YORK GIANTS TOP TACKLERS PAYER NO. PLAYER NO. PLAYE	K. Wallace						D. Gardeck	1	C. Thomas	1
B Baker 5 C. Watkins 1.0 SEPTEMBER 17, 2023 CARDINALS VS. NEW YORK GIANTS L 31-28 Recovered FUMBLES TOP TACKLERS SACKS NO. PLAYER NO. PLAYER NO. K. Wallace 8 D. Gardeck 1.0 J. Thompson 1 PLAYER NO. PLAYER NO. J. Thompson 7 Z. Collins 0.5 SEPTEMBER 24, 2023 CARDINALS VS. DALLAS COWBOYS W 28-16 PLAYER NO. PLAYER NO. TOP TACKLERS SACKS INTS FORCED FUMBLES RECOVERED FUMBLES V. Dimukeje 0.5 K. White 1.0 K. White 1.0 SACKS INTS FORCED FUMBLES RECOVERED FUMBLES VLAYER NO. PLAYER NO. PLAYER NO. PLAYER NO. TOP TACKLERS SACKS INTS FORCED FUMBLES RECOVERED FUMBLES V. Dimukeje 1.0 K. White 1.0 K. White 1.0 K. White 1.0 PLAYER NO. V. Dimukeje SACKS INTS FORCED FUMBLES RECOVERED FUMBLES RECOVERED FUMBLES RECO	J. Ledbetter		L. Fotu							
SEPTEMBER 17, 2023 CARDINALS VS. NEW YORK GIANTS L 31-28 TOP TACKLERS RECOVERED FUMBLES PLAYER NO. PLAYER NO. K. Wallace 8 D. Gardeck 1.0 J. Thompson 7 Z. Collins 0.5 K. Wallace 7 V. Dimukeje 0.5 K. Kark 7 V. Dimukeje 0.5 SEPTEMBER 24, 2023 CARDINALS VS. DALLAS COWBOYS W 28-16 PLAYER NO. FUNTER SACKS INTS FUNTER NO. PLAYER NO. NO. SETTEMBER 24, 2023 CARDINALS VS. DALLAS COWBOYS W 28-16 CARDINALS VS. DALLAS COWBOYS W 28-16 PLAYER NO. PLAYER NO. PLAYER NO. VETTEMBER 24, 2023 CARDINALS OF SAN FRANCISCO 49ERS CARDINALS COSAN FRANCISCO 49ERS CARDINALS OF SAN FRANCISCO 49ERS CARDINALS OF SAN FRANCISCO 49ERS CARDINALS OF SAN FRANCISCO 49ERS CARDINALS VS. CINCINNATI BENGALS CARDINALS VS. CINCINNATI BENGALS										
CARDINALS VS. NEW YORK GIANTS J3.28 RECOVERED FUMBLES RECOVERED FUMBLES PLAYER NO. PLAYER NO. J. Thompson 1 K. Wallace 8 D. Gardeck 1.0 J. Thompson 1 K. Barnes 7 K. White 1.0 J. Thompson 1 K. Barnes 7 V. Dimukeje 0.5 Image: Colspan="2">Image: Colspan="2">Colspan="2" Colspan="2">Colspan="2" Colspan="2" Colspan="2" Colspan="2" Colspan="2" Colspan="2" Colspan="2" Colspan="2"	B. Baker	5	C. Watkins	1.0						
PLAYER NO. PLAYER NO. </td <td></td> <td></td> <td></td> <td>CA</td> <td>RDINALS VS. NEV</td> <td>V YORK GIAN</td> <td>ITS</td> <td></td> <td></td> <td></td>				CA	RDINALS VS. NEV	V YORK GIAN	ITS			
K. Wallace 8 D. Gardeck 1.0 J. Thompson 1 No. K. Barnes 7 K. Write 1.0 J. Thompson 1 J. Thompson 1 K. Barnes 7 V. Dimukeje 0.5 Image: CARDINALS VS. DALLAS COWBOYS Image: CARDINALS VS. DALLAS COWBOYS K. Clark 5 Image: CARDINALS VS. DALLAS COWBOYS PLAYER NO. FLAYER NO. PLAYER NO. PLAYER NO. K. Clark 10 V. Dimukeje 1.0 Image: CARDINALS VS. DALLAS COWBOYS PLAYER NO. K. White 14 V. Dimukeje 1.0 K. Write 1 K. Write 1 J. Thompson 8 K. Clark 10 K. Write 1 K. Write 1 J. Thompson 8 K. Sarces INTS FORCED FUMBLES PLAYER NO. J. Thompson 8 K. Write 10 K. Write	TOP TACKLERS		SACKS		INTS		FORCED FUM	BLES	RECOVERED F	UMBLES
K. Barnes 7 K. White 1.0 J. Thompson 7 Z. Collins 0.5 K. White 7 V. Dimukeje 0.5 K. White 7 V. Dimukeje 0.5 K. Clark 5 SEPTEMBER 24, 2023 CARDINALS VS. DALLAS COWBOYS W 28-16 PLAYER NO. PLAYER NO. PLAYER NO. K. Clark 10 K. White 14 Z. Collins 1.0 K. White 1 K. Clark 10 V. Dimukeje 1.0 J. Thompson 8 K. White 1 K. Clark 10 V. Dimukeje 1.0 K. Wallace 7 V. Dimukeje 1.0 K. Wallace 1.0 PLAYER NO. PLAYER NO. PLAYER NO. FORCED FUMBLES RECOVERED FUMBLES PLAYER	PLAYER	NO.	PLAYER	NO.	PLAYER	NO.	PLAYER	NO.	PLAYER	NO.
No. Base V. Dimukeje 0.5 SEPTEMBER 24, 2023 CARDINALS VS. DALLAS COWBOYS TOP TACKLERS SACKS INTS FORCED FUMBLES RECOVERED FUMBLES PLAYER NO. V. Dimukeje 1.0 K. White 14 Z. Collins 1.0 K. White 14 Z. Collins 1.0 K. White 14 Z. Collins NO. PLAYER NO. <t< td=""><td>K. Wallace</td><td>8</td><td>D. Gardeck</td><td>1.0</td><td>J. Thompson</td><td>1</td><td></td><td></td><td></td><td></td></t<>	K. Wallace	8	D. Gardeck	1.0	J. Thompson	1				
K. White 7 V. Dimukeje 0.5 K. Clark 5 SEPTEMBER 24, 2023 CARDINALS VS. DALLAS COWBOYS W 28-16 SACKS FORCED FUMBLES PLAYER NO. PLAYE	K. Barnes	7	K. White							
K. Clark 5 Sector September 24, 2023 SEPTEMBER 24, 2023 CARDINALS COMBOYS VUS-DALLAS COMBOYS VUS-PLAYER NO. PLAYER NO. PLAYER OCTOBER 1, 2023 CARDINALS @ SAN FRANCISCO 49ERS 135 IF PLAYER NO. PLAYER NO. PLAYER NO. PLAYER NO. PLAYER	J. Thompson	7	Z. Collins							
SEPTEMBER 24, 2023 CARDINALS VS. DALLAS COWBOYS W 28-16 TOP TACKLERS SACKS INTS FORCED FUMBLES PLAYER NO. V. Write 14 Z. Collins 1.0 K. White 1 PLAYER NO. PLAYER NO. </td <td></td> <td></td> <td>V. Dimukeje</td> <td>0.5</td> <td></td> <td></td> <td></td> <td></td> <td></td> <td></td>			V. Dimukeje	0.5						
CARDINALS VS. DALLAS COWBOYS W 28-16TOP TACKLERSSACKSINTSFORCED FUMBLESRECOVERED FUMBLESPLAYERNO.PLAYERNO.K. White1PLAYERNO.K. White14Z. Collinis1.0K. White1PLAYERNO.PLAYERNO.J. Thompson8K. Gark11111111J. Thompson8111<	K. Clark	5								
PLAYER NO. PLAYER NO. <t< td=""><td></td><td></td><td></td><td>CA</td><td>RDINALS VS. DAL W 28-1</td><td>LÁS COWBO L6</td><td></td><td></td><td></td><td></td></t<>				CA	RDINALS VS. DAL W 28-1	LÁS COWBO L6				
K. White 14 Z. Collins 1.0 K. White 11 1.0 K. White J. Thompson 8 V. Dimukeje 1.0 K. White 1 Image: State of Sta					-					
K. Clark 10 V. Dimukeje 1.0 I. Minic J. Thompson 8 1.0 I. Thompson 8 K. Barnes 7 I. I. Minic I. I. Minic I. I. Minic K. Wallace 7 I. I. Minic I. I. Minic I. I. Minic OCTOBER 1, 2023 CARDINALS @ SAN FRANCISCO 49ERS L 35-16 OCTOBER 1, 2023 CARDINALS @ SAN FRANCISCO 49ERS L 35-16 PLAYER NO. PLAYER NO. PLAYER NO. <th< td=""><td></td><td></td><td></td><td></td><td></td><td></td><td>PLAYER</td><td>NO.</td><td>PLAYER</td><td>NO.</td></th<>							PLAYER	NO.	PLAYER	NO.
J. Thompson 8 Information 8 Information 8 K. Barnes 7 7 OCTOBER 1, 2023 Information K. Wallace 7 OCTOBER 1, 2023 CARDINALS @ SAN FRANCISCO 49ERS Information TOP TACKLERS SACKS INTS FORCED FUMBLES PLAYER NO. PLAYER NO. PLAYER NO. PLAYER NO. E. Turner 9 D. Gardeck 1.0 PLAYER NO. K. Wallace 8 Introport COTOBER 8, 2023 Introport COTOBER 8, 2023 Introport COTOBER 8, 2023 K. Clark 5 CATODINALS VS. CINCINNATI BENGALS Introport COTOBER 8, 2023 Introport COTOBER 8, 2023 Collins 4 Introport COTOBER 8, 2023 ECOVERED FUMBLES PLAYER PLAYER NO. PLAYER NO. PLAYER NO. VEXPENSIONALS VS. CINCINNATI BENGALS Introport Intro					K. White	1				
K. Barnes 7 K. Barnes 7 K. Wallace 7 K. Wallace 7 CARDINALS @ SAN FRANCISCO 49ERS L 35 - FO CARDINALS @ SAN FRANCISCO 49ERS L 35 - FO L 35 - FORCED FUMBLES PLAYER NO. F. Turner 9 D. Gardeck 1.0 K. Wallace 8 K. White 7 K. Clark 5 Z. Collins 4 COCTOBER 8, 2023 CARDINALS VS. CINCINNATI BENGALS L 34-20 TOP TACKLERS SACKS INTS FORCED FUMBLES PLAYER NO. TOP TACKLERS SACKS INTS FORCED FUMBLES PLAYER NO. FUAYER NO. CCTOBER 8, 2023 CARDINALS VS. CINCINNATI SENGALS L 34-20 TOP TACKLERS SACKS INTS FORCED FUMBLES PLAYER NO. K. White 11 Z. Collins 1.0 K. Wallace 10 K. Strong 1.0 K. Wallace 10 K. Wallace 10 K. Strong 1.0 K. Wallace 10 K. Wallace 10 K. Strong 1.0 K. Wallace 10 K. Strong 1.0 K. Wallace 10 K. Wallace 10 K. Strong 1.0 K. Wallace 10 K. Strong 1.0 K. Wallace 10 K. Wallace 10 K. Wallace 10 K. Strong 1.0 K. Wallace 10 K. Wallace 10 K. Wallace 10 K. Strong 1.0 K. Wallace 10 K. W			V. Dimukeje	1.0						
K. Wallace 7 OCTOBER 1, 2023 CARDINALS @ SAN FRANCISCO 49ERS L35-16 TOP TACKLERS SACKS INTS FORCED FUMBLES PLAYER NO. PLAYER NO. E. Turner 9 D. Gardeck 1.0 K. Wallace 8 K. White 7 K. Clark 5 CTOBER 8, 2023 Z. Collins 4 OCTOBER 8, 2023 CATOP TACKLERS SACKS INTS PLAYER NO. PLAYER NO. PLAYER NO. VEXPENDINALS VS. CINCINNATI BENGALS RECOVERED FUMBLES L 34-20 FORCED FUMBLES RECOVERED FUMBLES PLAYER NO. PLAYER NO. V. Wilson 11 D. Stills 1.0										
CARDINALS OCTOBER 1, 2023 CARDINALS @ SAN FRANCISCO 49ERS L 35-16 FORCED FUMBLES RECOVERED FUMBLES PLAYER NO. PLAYER NO. PLAYER NO. PLAYER NO. E. Turner 9 D. Gardeck 1.0 PLAYER NO. PLAYER NO. K. Wallace 8 K. White 7 K. Clark 5 Image: Control of the state										
CARDINALS @ SAN FRANCISCO 49ERS L 35-16TOP TACKLERSSACKSINTSFORCED FUMBLESRECOVERED FUMBLESPLAYERNO.PLAYERNO.PLAYERNO.PLAYERNO.E. Turner9D. Gardeck1.0PLAYERNO.PLAYERNO.PLAYERNO.K. Wallace8Sacks1.0Image: SacksImage: SacksImage: SacksPLAYERNO.PLAYERNO.K. White77Image: SacksImage: SacksIm	K. Wallace	/								
PLAYERNO.PLAYERNO.PLAYERNO.PLAYERNO.PLAYERNO.E. Turner9D. Gardeck1.0K. Wallace8				CAR	DINALS @ SAN FI L 35-1	RANCISCO 49 6				
E. Turner 9 D. Gardeck 1.0 No. No. No. K. Wallace 8										
K. Wallace 8 Image: Second Se					PLAYER	NO.	PLAYER	NO.	PLAYER	NO.
K. White7711 </td <td></td> <td></td> <td>D. Gardeck</td> <td>1.0</td> <td></td> <td></td> <td></td> <td></td> <td></td> <td></td>			D. Gardeck	1.0						
K. Clark56666Z. Collins466666OCTOBER 8, 2023 CARDINALS VS. CINCINNATI BENGALS L 34-20TOP TACKLERSSACKSFORCED FUMBLES PLAYERRECOVERED FUMBLES PLAYERPLAYERNO.PLAYERNO.PLAYERNO.PLAYERNO.K. White11Z. Collins1.0K. Wallace1J. Thompson1M. Wilson11D. Stills1.0K. Wallace1J. Thompson1K. Wallace10K. Strong1.0Intervention of the strength of the streng										
Z. Collins4OCTOBER 8, 2023 CARDINALS VS. CINCINNATI BENGALS L 34-20RECOVERED FUMBLES PLAYERTOP TACKLERSSACKSINTSFORCED FUMBLES PLAYERRECOVERED FUMBLES PLAYERPLAYERNO.PLAYERNO.PLAYERNO.K. White11Z. Collins1.0K. Wallace1J. Thompson1M. Wilson11D. Stills1.0K. Wallace1J. Thompson1K. Wallace10K. Strong1.0IntervalIntervalIntervalA. Hamilton Sr.7IntervalIntervalIntervalInterval										
OCTOBER 8, 2023 CARDINALS VS. CINCINNATI BENGALS L 34-20 TOP TACKLERS SACKS INTS FORCED FUMBLES PLAYER NO. PLAYER NO. PLAYER NO. PLAYER NO. K. White 11 Z. Collins 1.0 K. Wallace 1 J. Thompson 1 M. Wilson 11 D. Stills 1.0 K. Wallace 1 J. Thompson 1 K. Wallace 10 K. Strong 1.0 Image: Colspan="3">Image: Colspan="3" Top TackLers PLAYER NO. PLAYER NO. PLAYER NO. K. White 11 D. Stills 1.0 Image: Colspan="3" Top										
PLAYERNO.PLAYERNO.PLAYERNO.PLAYERNO.K. White11Z. Collins1.0K. Wallace1J. Thompson1M. Wilson11D. Stills1.0K. Wallace1Hompson1K. Wallace10K. Strong1.0Hompson1Hompson1A. Hamilton Sr.7Hompson1Hompson1Hompson1	z. comns	4		CAR	DINALS VS. CINCI L 34-2	NNATI BENG 0				
K. White11Z. Collins1.0K. Wallace1J. Thompson1M. Wilson11D. Stills1.0										
M. Wilson 11 D. Stills 1.0 K. Wallace 10 K. Strong 1.0 A. Hamilton Sr. 7									PLAYER	NO.
K. Wallace 10 K. Strong 1.0 A. Hamilton Sr. 7					K. Wallace	1	J. Thompson	1		
A. Hamilton Sr. 7										
			K. Strong	1.0						
D. Stills 6										
	D. Stills	6								

SEPTEMBER 10, 2023

CARDINALS TURNOVER ANALYSIS

		2023 REGULAR SEASON - DEFENSIVE TAKEAWAYS				
DATE	OPPONENT	TAKEAWAY	QTR.	SCORE	YD-LINE	RESULT
09/10	at Washington	Z. Collins INT (S. Howell) Z. Collins FR (V. Dimukeje FF) C. Thomas FR (D. Gardeck FF)	2 2 2	3-7 6-7 13-7	WAS-38 ARZ-16 WAS-2	FG Punt TD
09/17	N.Y. Giants	J. Thompson INT (D. Jones)	2	17-0	ARZ-31	FG
09/24	Dallas	K. White INT (D. Prescott: touchback)	4	28-16	ARZ-(-4)	EOG
10/01	at San Francisco	None				
10/08	Cincinnati	K. Wallace INT (J. Burrow)	3	20-24	ARZ-32	Downs
10/15						
10/22						
10/29						
11/05						
11/12						
11/19						
11/26						
12/03						
12/17						
12/24						
12/31						
01/07						

		2023 REGULAR SEASON - OFFENSIVE GIVEAWAYS				
DATE	OPPONENT	TAKEAWAY	QTR.	SCORE	YD-LINE	RESULT
09/10	at Washington	J. Dobbs fumble (M. Sweat FF; D. Payne FR) J. Dobbs fumble (M. Sweat FF; A. Anderson FR)	3 4	16-10 16-17	ARZ-29 ARZ-37	TD FG
09/17	N.Y. Giants	None				
09/24	Dallas	None				
10/01	at San Francisco	None				
10/08	Cincinnati	J. Dobbs INT (C. Taylor-Britt) J. Dobbs fumble (T. Hendrickson FF; S. Hubbard FR) J. Dobbs INT (G. Pratt)	2 4 4	14-17 20-31 20-34	ARZ-11 ARZ-28 ARZ-48	TD FG Punt
10/15						
10/22						
10/29						
11/05						
11/12						
11/19						
11/26						
12/03						
12/17						
12/24						
12/31						
01/07						

	2023 REGULAR SEAS	ON - TURNOVERS
Offense:	5 Giveaways 20 Points (2 TD, 2 FG)	Ratio
Defense:	6 Takeaways 13 Points (1 TD, 2 FG)	+1 (6 takeaways, 5 giveaways)
Special Teams:	0 Giveaways 0 Points (0 TD, 0 FG)	Points Off Turnovers Ratio
	0 Takeaways 0 Points (0 TD, 0 FG)	-7 (13 scored, 20 allowed)

2023 ARIZONA CARDINALS WEEKLY RELEASE



CARDINALS BIG PLAYS

			RUSHES				RECEPTIONS				RETURNS		
DATE	OPPONENT		PLAYER	QTR	RESULT		PLAYER	QTR	RESULT	GAIN	PLAYER	QTR	RESULT
09/10	at Washington	29	Marquise Brown	1	FG	31	Rondale Moore	1	FG				
		12	James Conner	3	Punt								
09/17	N.Y. Giants	17	James Conner	1	Miss FG	21	Michael Wilson	1	TD	35	Jalen Thompson (INT)	2	INT
		13	Joshua Dobbs	1	TD	23	Trey McBride	1	TD				
		23t	Joshua Dobbs	2	TD	22	Marquise Brown	2	FG				
		22	James Conner	3'	TD								
		10	James Conner	3'	TD								
		21	James Conner	3	TD								
09/24	Dallas	44	Joshua Dobbs	1	FG	23	Marguise Brown	3	Punt				
		20	James Conner	1	TD	69	Michael Wilson	4	TD				
		45t	Rondale Moore	2	TD								
		26	James Conner	2'	FG								
		12	James Conner	2	FG								
10/01	at San Francisco	11	James Conner	3	TD	33	Michael Wilson	2	TD				
- 1 -		12	Joshua Dobbs	4	Punt	41	Marguise Brown	3	TD				
10/08	Cincinnati	35	James Conner	2	TD	25t	Marguise Brown	2	TD				
- ,		11t	Emari Demercado	3	TD								
		41	Rondale Moore	3	Downs								
10/15	at L.A. Rams												
10/22	at Seattle												
10/29	Baltimore												
11/05	at Cleveland												
11/12	Atlanta												
11/19	at Houston												
11/26	L.A. Rams												
12/03	at Pittsburgh												
12/17	San Francisco												
12/24	at Chicago												
12/31	at Philadelphia												
TBD	Seattle												

' - result within the same drive

OPPONENT BIG PLAYS

			RUSHES				RECEPT	IONS					RETURNS		
DATE	OPPONENT	GAIN	PLAYER	QTR	RESULT		PLAYER		QTR	RESULT	GAIN	PLAYER		QTR	RESULT
09/10	at Washington					32	Curtis Samuel		2	FG					
09/17	N.Y. Giants	14t	Daniel Jones	3	TD	58	Jalin Hyatt		3	TD					
		13	Daniel Jones	3	TD	29	Darius Slayton		3	TD					
		15	Daniel Jones	4	TD	25	Darren Waller		4	TD					
		10	Saquon Barkley	4'	FG	31	Jalin Hyatt		4	TD					
		16	Saquon Barkley	4	FG										
09/24	Dallas	10	Dak Prescott	2	TD	32	CeeDee Lamb		3	FG					
		13	Dak Prescott	3	FG	27	Michael Gallup		3	Downs					
		31	Tony Pollard	3	Downs	21	Michael Gallup		4	INT					
		10	Rico Dowdle	4	FG										
10/01	at San Francisco	12	Christian McCaffrey	1'	TD	42	Brandon Aiyuk		2	TD					
		18t	Christian McCaffrey	2'	TD	25	Brandon Aiyuk		3	Punt					
		10	Christian McCaffrey	3	Punt	34	Brandon Aiyuk		3	TD					
		10	Christian McCaffrey	3	TD	20	Brandon Aiyuk		4	TD					
		16	Christian McCaffrey	4	TD		,								
10/08	Cincinnati	10	Joe Mixon	2	Downs	63t	Ja'Marr Chase		3	TD					
·		10	Joe Burrow	3	TD										
10/15	at L.A. Rams														
10/22	at Seattle														
10/29	Baltimore														
11/05	at Cleveland														
11/12	Atlanta														
11/19	at Houston														
11/26	L.A. Rams														
12/03	at Pittsburgh														
12/17	San Francisco														
12/24	at Chicago														
12/31	at Philadelphia														
TBD	Seattle														

CARDINALS SCORING AND TAKEAWAY CHART

					CARD	INALS			OPPONENTS					POINT	OVERALL	
DATE	OPPONENT	W/L/T	1ST	2ND	3RD	4TH	ОТ	TOTAL	1ST	2ND	3RD	4TH	ОТ	TOTAL	DIFF	RECORD
09/10	at Washington	L	3	10	3	0		16	7	3	0	10		20	-4	0-1
09/17	N.Y. Giants	L	7	13	8	0		28	0	0	14	17		31	-3	0-2
09/24	Dallas	w	9	12	0	7		28	3	7	3	3		16	+12	1-2
10/01	at San Francisco	L	0	10	6	0		16	7	14	0	14		35	-19	1-3
10/08	Cincinnati	L	0	14	6	0		20	10	7	7	10		34	-14	1-4
	2023 TOTALS	1-4	19	59	23	7		108	27	31	24	54		136	-28	1-4
	AVG/GAME		3.8	11.8	4.6	1.4		21.6	5.4	6.2	4.8	10.8		27.2	-5.6	

2023 REGULAR SEASON TAKEAWAY/GIVEAWAY CHART

DATE	OPPONENT	ARI +/- RATIO	ARI TAKEAWAYS	POINTS OFF TAKEAWAYS	ARI GIVEAWAYS	POINTS OFF GIVEAWAYS	POINTS OFF TO RATIO
09/10	at Washington	+1	3 (2 FUM, 1 INT)	10	2 (2 FUM, 0 INT)	10	0
09/17	N.Y. Giants	+1	1 (0 FUM, 1 INT)	3	0 (0 FUM, 0 INT)	0	+3
09/24	Dallas	+1	1 (0 FUM, 1 INT)	0	0 (0 FUM, 0 INT)	0	0
10/01	at San Francisco	0	0 (0 FUM, 0 INT)	0	0 (0 FUM, 0 INT)	0	0
10/08	Cincinnati	-2	1 (0 FUM, 1 INT)	0	3 (1 FUM, 2 INT)	10	-10
10/15							
10/22							
10/29							
11/05							
11/12							
11/19							
11/26							
12/03							
12/17							
12/24							
12/31							
TBD							
	TOTALS	+1	6 (2 FUM, 4 INT)	13	5 (3 FUM, 2 INT)	20	-7

POSSESSION BREAKDOWN

DATE	OPPONENT	STARTING QB	POSS	TD	PAT	2-PT	M-2PT	FG	FGA	FGM	BK-FG	PUNT	INT	FUM	SAF	DWNS	HF	GM	PTS	TD%	SCORE%	PTS/POSS
9/10	at Washington	J. Dobbs	11	0	1	0	0	3	3	0	0	5	0	2	0	1	0	0	9	0.0	27.3	0.82
9/17	N.Y. Giants	J. Dobbs	10	3	3	1	1	2	3	1	0	3	0	0	0	0	0	1	28	30.0	50.0	2.80
9/24	Dallas	J. Dobbs	9	3	1	2	0	3	3	0	0	2	0	0	0	0	0	1	28	33.3	66.7	3.11
10/1	at San Francisco	J. Dobbs	7	2	1	1	0	1	1	0	0	3	0	0	0	1	0	0	16	28.6	42.9	2.29
10/8	Cincinnati	J. Dobbs	13	3	2	0	0	0	0	0	0	4	2	1	0	2	0	1	20	23.1	23.1	1.54
10/15	at L.A. Rams																					
10/22	at Seattle																					
10/29	Baltimore																					
11/5	at Cleveland																					
11/12	Atlanta																					
11/19	at Houston																					
11/26	L.A. Rams																					
12/3	at Pittsburgh																					
12/17	San Francisco																					
12/24	at Chicago																					
12/31	at Philadelphia																					
1/7	Seattle																					
	2023 TOTALS		50	11	8	4	1	9	10	1	0	17	2	3	0	4	0	3	101	22.0	40.0	2.02

DATE	OPPONENT	STARTING QB	POSS	TD	PAT	2-PT	M-2PT	FG	FGA	FGM	BK-FG	PUNT	INT	FUM	SAF	DWNS	HF	GM	PTS	TD%	SCORE%	PTS/POSS
9/10	at Washington	S. Howell	13	2	2	0	0	2	2	0	0	6	1	2	0	0	0	0	20	15.4	30.8	1.54
9/17	N.Y. Giants	D. Jones	10	4	4	0	0	1	1	0	0	3	1	0	0	0	1	0	31	40.0	50.0	3.10
9/24	Dallas	D. Prescott	8	1	1	0	0	3	3	0	0	2	1	0	0	1	0	0	16	12.5	50.0	2.00
10/1	at San Francisco	B. Purdy	8	5	5	0	0	0	0	0	0	1	0	0	0	0	1	1	35	62.5	62.5	4.38
10/8	Cincinnati	J. Burrow	12	3	4	0	0	2	2	0	0	3	1	0	0	3	0	0	27	25.0	41.7	2.25
10/15	at L.A. Rams																					
10/22	at Seattle																					
10/29	Baltimore																					
11/5	at Cleveland																					
11/12	Atlanta																					
11/19	at Houston																					
11/26	L.A. Rams																					
12/3	at Pittsburgh																					
12/17	San Francisco																					
12/24	at Chicago																					
12/31	at Philadelphia																					
1/7	Seattle																					
	2023 TOTALS		51	15	16	0	0	8	8	0	0	15	4	2	0	4	2	1	129	29.4	45.1	2.53

Date

09/10

09/17

09/24

10/01

10/08

Dallas

THIRD DOWN EFFICIENCY ANALYSIS

				CARDINALS 20	23 REGULAR	SEASON THIRD	DOWN EFFIC	IENCY				
					CA	RDINALS						
Date	Opponent	3rd & 1	3rd & 2	3rd & 3	3rd & 4	3rd & 5	3rd & 6	3rd & 7	3rd & 8	3rd & 9	3rd & 10+	Total
09/10	at Washington	0/0	1/1	0/0	0/0	2/2	0/0	1/2	0/1	0/2	0/6	4/14
09/17	N.Y. Giants	1/1	0/0	0/0	0/0	1/1	0/1	1/1	0/0	0/1	1/5	4/10
09/24	Dallas	1/1	2 / 2	0/1	1/2	0/0	0/0	0/1	1/2	0/0	0/1	5/10
10/01	at San Francisco	1/1	1/3	1/1	0/0	1/2	1/2	1/1	1/2	1/1	0/2	8/15
10/08	Cincinnati	1/1	0/0	0/0	1/2	1/1	0/0	0/1	0/1	1/1	0/4	4/11
10/15	at L.A. Rams											
10/22	at Seattle											
10/29	Baltimore											
11/05	at Cleveland											
11/12	Atlanta											
11/19	at Houston											
11/26	L.A. Rams											
12/03	at Pittsburgh											
12/17	San Francisco											
12/24	at Chicago											
12/31	at Philadelphia											
01/07	Seattle											
	TOTALS	4 / 4	4/6	1/2	2/4	5/6	1/3	3/6	2/6	2 / 5	1 / 18	25 / 60
		100.0%	66.7%	50.0%	50.0%	83.3%	33.3%	50.0%	33.3%	40.0%	5.6%	41.7%
		3RD 8	& 1-3: 9 / 12 =	75.0%	3RD 8	& 4-6: 8 / 13 =	61.5%		3RD & 7-10+:	8 / 35 = 22.9%	6	

OPPONENT 3rd & 1 3rd & 2 3rd & 4 3rd & 7 3rd & 8 3rd & 9 3rd & 3 3rd & 5 3rd & 6 Opponent at Washington 2/2 1/1 0/0 0/0 0/0 1/2 0/0 0/0 0/1 4/4 0/1 0/0 0/1 0/0 0/0 0/1 0/0 1/1 N.Y. Giants 5/5 0/0 0/0 2/3 0/0 0/1 1/2 0/1 0/0 0/0 0/0 1/1 0/0 1/2 0/0 1/1 0/0 0/0 at San Francisco Cincinnati 1/3 2/2 1/1 0/0 0/1 0/1 0/4 1/1 0/0

OPPONENT 2023 REGULAR SEASON THIRD DOWN EFFICIENCY

10/15	at L.A. Rams											
10/22	at Seattle											
10/29	Baltimore											
11/05	at Cleveland											
11/12	Atlanta											
11/19	at Houston											
11/26	L.A. Rams											
12/03	at Pittsburgh											
12/17	San Francisco											
12/24	at Chicago											
12/31	at Philadelphia											
01/07	Seattle											
	TOTALS	13 / 15	3/4	1/1	3/6	0/1	1/4	2/8	1/2	1/2	3 / 16	28 / 59
		86.7%	75.0%	100.0%	50.0%	0.0%	25.0%	25.0%	50.0%	50.0%	18.8%	47.5%
		3RD & 3	1-3: 17 / 20 =	85.0%	3RD 8	& 4-6: 4 / 11 =	36.4%		3RD & 7-10+:	7 / 28 = 25.0%		

3rd & 10+

0/6

2/4

1/4

0/1

0/1

Total

4/12

7/12

9/16

3/5

5/14

RED ZONE BREAKDOWN

5

								CARD	INALS									
						Miss			Blk/					Drive Ends			Score	
Date	Opponent	Pos	TD	PAT	2-Pt.	PAT	FG	FGA	MFG	INT	Fum	Dwns	Half	Game	Pts	TD%	Pct.	Pts/Poss
09/10	at Washington	2	0	0	0	0	2	2	0	0	0	0	0	0	6	0.0	100.0	3.0
09/17	N.Y. Giants	3	2	1	1	0	1	1	0	0	0	0	0	0	18	66.7	100.0	6.0
09/24	Dallas	2	2	1	0	0	0	0	0	0	0	0	0	0	13	100.0	100.0	6.5
10/01	at San Francisco	3	2	1	0	0	0	0	0	0	0	1	0	0	13	66.7	66.7	4.3
10/08	Cincinnati	3	2	1	0	1	0	0	0	0	0	1	0	0	13	66.7	66.7	4.3
10/15	at L.A. Rams																	
10/22	at Seattle																	
10/29	Baltimore																	
11/05	at Cleveland																	
11/12	Atlanta																	
11/19	at Houston																	
11/26	L.A. Rams																	
12/03	at Pittsburgh																	
12/17	San Francisco																	
12/24	at Chicago																	
12/31	at Philadelphia																	
01/07	Seattle																	
	TOTALS	13	8	4	1	1	3	3	0	0	0	2	0	0	63	61.5	84.6	4.8

OPPONENT Miss **Drive Ends** Score Blk/ TD PAT 2-Pt. PAT FG FGA Pts/Poss Date Opponent Pos MFG INT Fum Dwns Half Game Pts TD% Pct. 5 2 2 0 0 2 2 0 0 1 0 0 0 20 40.0 80.0 4.0 09/10 at Washington 0 0 4 4 0 0 0 0 0 0 100.0 5 1 1 31 80.0 62 09/17 N.Y. Giants 09/24 Dallas 5 1 1 0 0 2 2 0 1 0 1 0 0 13 20.0 60.0 2.6 5 5 5 0 0 0 0 0 0 0 0 0 0 35 100.0 100.0 7.0 10/01 at San Francisco 2 2 0 0 2 2 0 0 0 0 0 80.0 4.0 5 20 40.0 10/08 Cincinnati 1 10/15 at L.A. Rams ---10/22 --------------------------------------at Seattle ------10/29 ------------------------------------Baltimore ------------------11/05 at Cleveland ---11/12 Atlanta ---11/19 --at Houston 11/26 L.A. Rams ---12/03 --at Pittsburgh 12/17 ---------------------------------------San Francisco ------------------12/24 at Chicago -----------------------------------12/31 at Philadelphia --01/07 ---Seattle 25 14 14 0 0 7 7 0 1 1 2 0 0 119 56.0 84.0 4.8 TOTALS

CARDINALS HIGHS AND LOWS

			OFFENSIVE			
HIGH	DATE	OPPONENT	CATEGORY	OPPONENT	DATE	LOW
28	9/17	vs. N.Y. Giants	Points	at Washington	9/10	16
	9/24	vs. Dallas		at San Francisco	10/1	
14	10/8	vs. Cincinnati	Points in a Quarter	at Washington	9/10	0
				vs. N.Y. Giants	9/17	
				vs. Dallas	9/24	
				at San Francisco	10/1	
21	0/24	vs. Dallas	Points in a Half	vs. Cincinnati	10/8	2
21 3	9/24 9/17	vs. Dallas vs. N.Y. Giants	Total Touchdowns	at Washington	9/10	3
3	9/17 9/24	vs. N.Y. Glants vs. Dallas		at Washington	9/10	1
	10/8	vs. Cincinnati				
67	10/8	at San Francisco	Total Plays	vs. Dallas	9/24	53
400	9/24	vs. Dallas	Total Net Yards	at Washington	9/10	210
24	9/17	vs. N.Y. Giants	Total First Downs	at Washington	9/10	13
10	9/17	vs. N.Y. Giants	First Downs Rushing	at Washington	9/10	4
13	10/1	at San Francisco	First Downs Passing	vs. Dallas	9/24	8
4	9/24	vs. Dallas	First Down Penalties	at Washington	9/10	0
	- 1			vs. Cincinnati	10/8	
53.3%	10/1	at San Francisco	Third Down Efficiency	at Washington	9/10	28.6%
7.5	9/24	vs. Dallas	Average Yards Per Play	at Washington	9/10	3.6
222	9/24	vs. Dallas	Total Net Yards Rushing	at Washington	9/10	96
30	9/24	vs. Dallas	Rushing Attempts	vs. Cincinnati	10/8	22
7.4	9/24	vs. Dallas	Rushing Average Yards	at Washington	9/10	3.8
2	9/17	vs. N.Y. Giants	Rushing Touchdowns	at Washington	9/10	0
	9/24	vs. Dallas		at San Francisco	10/1	
257	10/1	at San Francisco	Total Net Yards Passing	at Washington	9/10	114
41	10/1	at San Francisco	Passing Attempts	vs. Dallas	9/24	21
28	10/1	at San Francisco	Passing Completions	vs. Cincinnati	10/8	15
2	10/1 10/8	at San Francisco	Passing Touchdowns	at Washington	9/10	0
7.7	9/24	vs. Cincinnati vs. Dallas	Passing Yards Average	at Washington	9/10	3.5
2	10/8	vs. Cincinnati	Passes Thrown for Interception	at Washington	9/10	0
2	10/0	vs. entermati		vs. N.Y. Giants	9/17	
				vs. Dallas	9/24	
				at San Francisco	10/1	
3	9/10	at Washington	Times Sacked	vs. N.Y. Giants	9/17	0
	10/8	vs. Cincinnati				
3	9/10	at Washington	QB Sacks	vs. N.Y. Giants	9/17	0
	10/8	vs. Cincinnati				
18	9/10	at Washington	Sack Yards Lost	vs. N.Y. Giants	9/17	0
5	9/10	at Washington	Total Punts	vs. Dallas	9/24	2
235	9/10	at Washington	Total Punt Yards	vs. Dallas	9/24	94
54.8	10/8	vs. Cincinnati	Punt Gross Average Yards	at San Francisco	10/1	39
47	9/24	vs. Dallas	Punt Net Average Yards	at San Francisco	10/1	31
4	9/10	at Washington	Punt Returns	at San Francisco	10/1	0
24	9/10	at Washington	Punt Return Yards	vs. N.Y. Giants at San Francisco	9/17	0
11.0	10/8	vs. Cincinnati	Punt Return Yards Average	vs. N.Y. Giants	10/1 9/17	0.0
11.0	10/0	vs. ciricinilati	i unt neturn raius Average	at San Francisco	10/1	0.0
1	9/17	vs. N.Y. Giants	Kickoff Returns	at Washington	9/10	0
-	9/24	vs. Dallas		vs. Cincinnati	10/8	
	10/1	at San Francisco			20/0	
28	9/24	vs. Dallas	Kickoff Return Yards	at Washington	9/10	0
				vs. Cincinnati	10/8	
9	9/10	at Washington	Total Penalties	vs. Cincinnati	10/8	2
	10/1	at San Francisco				
122	9/10	at Washington	Penalty Yards	vs. Cincinnati	10/8	16
3	9/10	at Washington	Total Fumbles	vs. N.Y. Giants	9/17	0
				vs. Dallas	9/24	
2	9/10	at Washington	Fumbles Lost	vs. N.Y. Giants	9/17	0
				vs. Dallas	9/24	
00 (1	401:			at San Francisco	10/1	a. ==
30:46	10/1	at San Francisco	Time of Possession	vs. Cincinnati	10/8	21:50
3	10/8	vs. Cincinnati	Turnovers	vs. N.Y. Giants vs. Dallas	9/17	0
				at San Francisco	9/24 10/1	
					10/1	

CARDINALS HIGHS AND LOWS

HIGH	DATE	ODDONENT	DEFENSIVE	ODDONIENT	DATE	LOW
35	10/1	OPPONENT at San Francisco	CATEGORY Points	VS. Dallas	DATE 9/24	16
17	9/17	vs. N.Y. Giants	Points in a Quarter	at Washington	9/10	0
				vs. N.Y. Giants	9/17	
				at San Francisco	10/1	
31	9/17	vs. N.Y. Giants	Points in a Half	vs. N.Y. Giants	9/17	0
5	10/1	at San Francisco	Total Touchdowns	vs. Dallas	9/24	1
79	10/8	vs. Cincinnati	Total Plays	at San Francisco	10/1	53
439	9/17	vs. N.Y. Giants	Total Net Yards	at Washington	9/10	248
30	10/1	at San Francisco	Total First Downs	at Washington	9/10	21
12	9/24	vs. Dallas	First Downs Rushing	at Washington	9/10	7
			C C	vs. Cincinnati	10/8	
19	10/8	vs. Cincinnati	First Downs Passing	at Washington	9/10	10
4	9/10	at Washington	First Down Penalties	vs. N.Y. Giants	9/17	1
-	5,10		This bown renaties	vs. Cincinnati	10/8	- -
60.0%	10/1	at San Francisco	Third Down Efficiency	at Washington	9/10	33.3%
				Ū		
7.5	10/1	at San Francisco	Average Yards Per Play	at Washington	9/10	3.8
185	9/24	vs. Dallas	Total Net Yards Rushing	at Washington	9/10	92
33	9/24	vs. Dallas	Rushing Attempts	vs. N.Y. Giants	9/17	27
5.6	9/24	vs. Dallas	Rushing Average Yards	vs. Cincinnati	10/8	3.1
4	10/1	at San Francisco	Rushing Touchdowns	vs. Dallas	9/24	0
				vs. Cincinnati	10/8	
312	9/17	vs. N.Y. Giants	Total Net Yards Passing	at Washington	9/10	156
46	10/8	vs. Cincinnati	Passing Attempts	at San Francisco	10/1	21
36	10/8	vs. Cincinnati	Passing Completions	at Washington	9/10	19
3	10/8	vs. Cincinnati	Passing Touchdowns	at Washington	9/10	1
0	20,0			vs. Dallas	9/24	-
				at San Francisco	10/1	
12.3	10/1	at San Francisco	Passing Yards Average			4.2
				at Washington	9/10	4.2
1	9/10	at Washington	Passes Thrown for Interception	at San Francisco	10/1	0
	9/17	vs. N.Y. Giants				
	9/24	vs. Dallas				
	10/8	vs. Cincinnati				
6	9/10	at Washington	Times Sacked	at San Francisco	10/1	1
6	9/10	at Washington	QB Sacks	at San Francisco	10/1	1
46	9/10	at Washington	Sack Yards Lost	vs. N.Y. Giants	9/17	9
6	9/10	at Washington	Total Punts	at San Francisco	10/1	1
266	9/10	at Washington	Total Punt Yards	at San Francisco	10/1	45
51	9/24	vs. Dallas	Punt Gross Average Yards	vs. N.Y. Giants	9/17	37
45	10/1	at San Francisco	Punt Net Average Yards	vs. N.Y. Giants	9/17	37
4	10/1	vs. Cincinnati	Punt Returns	vs. N.Y. Giants	9/17	1
4	10/0	vs. emennati	T unt Neturns	vs. Dallas	9/24	<u> </u>
<u> </u>	10/0	un Cincinneti	Durat Datum Vanda			0
68	10/8	vs. Cincinnati	Punt Return Yards	vs. Dallas	9/24	0
	10/8	vs. Cincinnati	Punt Return Yards Average	vs. Dallas	9/24	0.0
	01.5		Kickoff Returns	vs. N.Y. Giants	9/17	0
17.0	9/10	at Washington				
	9/10 10/1	at San Francisco		vs. Dallas	9/24	
1	10/1	at San Francisco			10/8	
		U	Kickoff Return Yards	vs. Dallas		0
1	10/1	at San Francisco	Kickoff Return Yards	vs. Dallas vs. Cincinnati	10/8	0
1	10/1	at San Francisco	Kickoff Return Yards	vs. Dallas vs. Cincinnati vs. N.Y. Giants vs. Dallas	10/8 9/17 9/24	0
1 21	10/1 9/10	at San Francisco at Washington		vs. Dallas vs. Cincinnati vs. N.Y. Giants vs. Dallas vs. Cincinnati	10/8 9/17 9/24 10/8	
1	10/1	at San Francisco	Kickoff Return Yards Total Penalties	vs. Dallas vs. Cincinnati vs. N.Y. Giants vs. Dallas vs. Cincinnati at San Francisco	10/8 9/17 9/24 10/8 10/1	0
1 21 13	10/1 9/10 9/24	at San Francisco at Washington vs. Dallas	Total Penalties	vs. Dallas vs. Cincinnati vs. N.Y. Giants vs. Dallas vs. Cincinnati at San Francisco vs. Cincinnati	10/8 9/17 9/24 10/8 10/1 10/8	4
1 21 13 107	10/1 9/10 9/24 9/24	at San Francisco at Washington vs. Dallas vs. Dallas	Total Penalties Penalty Yards	vs. Dallas vs. Cincinnati vs. N.Y. Giants vs. Dallas vs. Cincinnati at San Francisco vs. Cincinnati at San Francisco	10/8 9/17 9/24 10/8 10/1 10/8 10/1	4
1 21 13	10/1 9/10 9/24	at San Francisco at Washington vs. Dallas	Total Penalties	vs. Dallas vs. Cincinnati vs. N.Y. Giants vs. Dallas vs. Cincinnati at San Francisco vs. Cincinnati at San Francisco vs. N.Y. Giants	10/8 9/17 9/24 10/8 10/1 10/8 10/1 9/17	4
1 21 13 107	10/1 9/10 9/24 9/24	at San Francisco at Washington vs. Dallas vs. Dallas	Total Penalties Penalty Yards	vs. Dallas vs. Cincinnati vs. N.Y. Giants vs. Dallas vs. Cincinnati at San Francisco vs. Cincinnati at San Francisco vs. N.Y. Giants vs. Dallas	10/8 9/17 9/24 10/8 10/1 10/8 10/1 9/17 9/24	4
1 21 13 107 2	10/1 9/10 9/24 9/24 9/10	at San Francisco at Washington vs. Dallas vs. Dallas at Washington	Total Penalties Penalty Yards Total Fumbles	vs. Dallas vs. Cincinnati vs. N.Y. Giants vs. Dallas vs. Cincinnati at San Francisco vs. Cincinnati at San Francisco vs. N.Y. Giants vs. Dallas at San Francisco	10/8 9/17 9/24 10/8 10/1 10/8 10/1 9/17 9/24 10/1	4 21 0
1 21 13 107	10/1 9/10 9/24 9/24	at San Francisco at Washington vs. Dallas vs. Dallas	Total Penalties Penalty Yards	vs. Dallas vs. Cincinnati vs. N.Y. Giants vs. Dallas vs. Cincinnati at San Francisco vs. Cincinnati at San Francisco vs. N.Y. Giants vs. Dallas	10/8 9/17 9/24 10/8 10/1 10/8 10/1 9/17 9/24	4
1 21 13 107 2	10/1 9/10 9/24 9/24 9/10	at San Francisco at Washington vs. Dallas vs. Dallas at Washington	Total Penalties Penalty Yards Total Fumbles	vs. Dallas vs. Cincinnati vs. N.Y. Giants vs. Dallas vs. Cincinnati at San Francisco vs. Cincinnati at San Francisco vs. N.Y. Giants vs. Dallas at San Francisco	10/8 9/17 9/24 10/8 10/1 10/8 10/1 9/17 9/24 10/1	4 21 0
1 21 13 107 2	10/1 9/10 9/24 9/24 9/10	at San Francisco at Washington vs. Dallas vs. Dallas at Washington	Total Penalties Penalty Yards Total Fumbles	vs. Dallas vs. Cincinnati vs. N.Y. Giants vs. Dallas vs. Cincinnati at San Francisco vs. Cincinnati at San Francisco vs. N.Y. Giants vs. Dallas at San Francisco vs. N.Y. Giants vs. Dallas	10/8 9/17 9/24 10/8 10/1 10/8 10/1 9/17 9/24 10/1 9/17 9/24	4 21 0
1 21 13 107 2	10/1 9/10 9/24 9/24 9/10	at San Francisco at Washington vs. Dallas vs. Dallas at Washington	Total Penalties Penalty Yards Total Fumbles	vs. Dallas vs. Cincinnati vs. N.Y. Giants vs. Dallas vs. Cincinnati at San Francisco vs. Cincinnati at San Francisco vs. N.Y. Giants vs. Dallas at San Francisco vs. N.Y. Giants vs. Dallas at San Francisco	10/8 9/17 9/24 10/8 10/1 10/8 10/1 9/17 9/24 10/1 9/17 9/24 10/1	4 21 0
21 13 107 2	10/1 9/10 9/24 9/24 9/10	at San Francisco at Washington vs. Dallas vs. Dallas at Washington	Total Penalties Penalty Yards Total Fumbles	vs. Dallas vs. Cincinnati vs. N.Y. Giants vs. Dallas vs. Cincinnati at San Francisco vs. Cincinnati at San Francisco vs. N.Y. Giants vs. Dallas at San Francisco vs. N.Y. Giants vs. Dallas	10/8 9/17 9/24 10/8 10/1 10/8 10/1 9/17 9/24 10/1 9/17 9/24	4 21 0

2023 REGULAR SEASON CARDIN	ALS INDIVIDUAL SIN	NGLE-GAME HIGHS	OPPONENT	DATE
Touchdowns	2	Michael Wilson	at San Francisco 49ers	10/01
Passes Attempted	41	Joshua Dobbs	at San Francisco 49ers	10/01
Passes Completed	28	Joshua Dobbs	at San Francisco 49ers	10/01
Completion Percentage	80.9	Joshua Dobbs	vs. Dallas Cowboys	09/24
Passing Yards	265	Joshua Dobbs	at San Francisco 49ers	10/01
ards Per Attempt	9.0	Joshua Dobbs	vs. Dallas Cowboys	09/24
Fouchdown Passes	2	Joshua Dobbs	vs. Cincinnati Bengals	10/08
		Joshua Dobbs	at San Francisco 49ers	10/01
Pass Receptions	7	Marquise Brown	at San Francisco 49ers	10/02
		Michael Wilson	at San Francisco 49ers	10/01
Receiving Yards	96	Marquise Brown	at San Francisco 49ers	10/01
Fouchdown Receptions	2	Michael Wilson	at San Francisco 49ers	10/01
Rushing Yards	106	James Conner	vs. New York Giants	09/17
Rushing Attempts	23	James Conner	vs. New York Giants	09/17
Rushing Average	9.2	Joshua Dobbs	vs. Dallas Cowboys	09/24
Rushing Touchdowns	1	Emari Demercado	vs. Cincinnati Bengals	10/08
-		James Conner	vs. Dallas Cowboys	09/24
		Rondale Moore	vs. Dallas Cowboys	09/24
		James Conner	vs. New York Giants	09/17
		Joshua Dobbs	vs. New York Giants	09/17
ards From Scrimmage	116	James Conner	vs. Dallas Cowboys	09/24
Combined Net Yards	116	James Conner	vs. Dallas Cowboys	09/24
nterceptions Made	1	K'Von Wallace	vs. Cincinnati Bengals	10/08
		Kyzir White	vs. Dallas Cowboys	09/24
		Jalen Thompson	vs. New York Giants	09/17
		Zaven Collins	at Washington Commanders	
nterceptions Thrown	2	Joshua Dobbs	vs. Cincinnati Bengals	10/08
NT Return Yards	35	Jalen Thompson	vs. New York Giants	09/17
Fackles	14	Kyzir White	vs. Dallas Cowboys	09/24
Sacks	2.0	Dennis Gardeck	at Washington Commanders	
Punts	5	Nolan Cooney	at Washington Commanders	
Punts Inside the 20	2	Nolan Cooney	at Washington Commanders	
Punting Average	54.8	Blake Gillikin	vs. Cincinnati Bengals	10/08
Punt Returns	4	Greg Dortch	at Washington Commanders	
Punt Return Yards	24	Greg Dortch	at Washington Commanders	
Kickoff Returns	1	Greg Dortch	at San Francisco 49ers	10/01
	1	Greg Dortch	vs. Dallas Cowboys	09/24
		Greg Dortch	vs. New York Giants	09/17
Cickoff Return Yards	28	Greg Dortch	vs. Dallas Cowboys	09/24
Field Goals Attempted	3	Matt Prater	vs. Dallas Cowboys	09/24
	J	Matt Prater	vs. New York Giants	09/17
		Matt Prater	at Washington Commanders	
Field Goals Made	3	Matt Prater	vs. Dallas Cowboys	09/10
	3			
		Matt Prater	at Washington Commanders	09/10

2023 REGULAR SEASON CARDINALS LONGEST PLAYS

2023 REGULAR SEASON CARDINAL	S LONGEST PLAYS	5	OPPONENT	DATE
Run From Scrimmage	45	Rondale Moore	vs. Dallas Cowboys	09/24
Touchdown Run	45	Rondale Moore	vs. Dallas Cowboys	09/24
Passing Long	69	Joshua Dobbs	vs. Dallas Cowboys	09/24
Touchdown Pass Long	25	Joshua Dobbs	vs. Cincinnati Bengals	10/08
Pass Reception	69	Michael Wilson	vs. Dallas Cowboys	09/24
Touchdown Reception	25	Marquise Brown	vs. Cincinnati Bengals	10/08
Interception Return	35	Jalen Thompson	vs. New York Giants	09/17
Longest Opponent's Fumble Return	2	Cameron Thomas	at Washington Commande	rs 09/10
Punt Return	19	Greg Dortch	vs. Dallas Cowboys	09/24
Kickoff Return	28	Greg Dortch	vs. Dallas Cowboys	09/24
Punt	62	Blake Gillikin	vs. Cincinnati Bengals	10/08
Field Goal	62	Matt Prater	vs. Dallas Cowboys	09/24
Field Goal Attempt	62	Matt Prater	vs. Dallas Cowboys	09/24

OPPONENT SUPERLATIVES

	OPPONENTS INDIVIDUAL SINGL			DATE
Touchdowns	4	Christian McCaffrey		10/01
Passes Attempted	46	Joe Burrow	-	10/0
Passes Completed	36	Joe Burrow		10/08
Completion Percentage	95.2	Brock Purdy		10/0
Passing Yards	321	Daniel Jones		09/1
Yards Per Attempt	13.5	Brock Purdy		10/0
Touchdown Passes	3	Joe Burrow		10/08
Pass Receptions	15	Ja'Marr Chase	-	10/08
Receiving Yards	192	Ja'Marr Chase		10/08
Touchdown Receptions	3	Ja'Marr Chase	vs. Bengals	10/0
Rushing Yards	122	Tony Pollard	vs. Cowboys	09/2
Rushing Attempts	25	Joe Mixon	vs. Bengals	10/08
Rushing Average	6.6	Daniel Jones	vs. Giants	09/1
Rushing Touchdowns	3	Christian McCaffrey	at 49ers	10/02
Yards From Scrimmage	192	Ja'Marr Chase	vs. Bengals	10/08
Combined Net Yards	192	Ja'Marr Chase		10/0
nterceptions Made	1	Germaine Pratt	-	10/08
		Cam Taylor-Britt		10/0
Interceptions Thrown	1	Joe Burrow	-	10/08
		Dak Prescott		09/24
		Daniel Jones	-	09/1
		Sam Howell	at Commanders	
NT Return Yards	11	Cam Taylor-Britt		10/08
Fackles	13	Jason Pinnock	9	09/1
Sacks	2.5	Trey Hendrickson		10/08
Punts	6	Tress Way	at Commanders	
Punts Inside the 20	3	Tress Way	at Commanders	
Punting Average	51.0	Bryan Anger		09/24
Punt Returns	4	Trenton Irwin		10/08
Punt Return Yards	68	Trenton Irwin		10/08
Kickoff Returns	1	Ray-Ray McCloud III	-	10/01
Nekon Neturns	1	Antonio Gibson	at Commanders	
Kickoff Return Yards	21	Antonio Gibson	at Commanders	
Field Goals Attempted	3	Brandon Aubrey		09/24
Field Goals Made	3	Brandon Aubrey		09/24
	5	Brandon Addrey	vs. cowboys	0372-
2023 REGULAR SEASON	OPPONENTS LONGEST PLAYS		OPPONENT [DATE
Run From Scrimmage	31	Tony Pollard	vs. Cowboys	09/24
Touchdown Run	18	Christian McCaffrey	at 49ers	10/01
Passing Long	63	Joe Burrow	vs. Bengals	10/08
Touchdown Pass Long	63	Joe Burrow	vs. Bengals	10/08
Pass Reception	63	Ja'Marr Chase		10/08
Touchdown Reception	63	Ja'Marr Chase		10/08
nterception Return	11	Cam Taylor-Britt		10/0
Longest INT Return for TD	11	Cam Taylor-Britt		10/08
Punt Return	28	Trenton Irwin		10/0
Kickoff Return	21	Antonio Gibson	at Commanders	
Punt	59	Brad Robbins		10/0
		Tress Way	at Commanders	
Field Goal	49	Brandon Aubrey		09/24

C

CARDINALS TRANSACTIONS

1/11	POS	Nolan Cooney	TRANSACTION Signed to a reserve/ future contract
1/11	OL	Julien Davenport	Signed a reserve/future contract
1/11	LS	Joe Fortunato	Signed to a reserve/ future contract
1/11	К	Elliott Fry	Signed to a reserve/ future contract
1/11	CB	Nate Hairston	Signed to a reserve/future contract
1/11 1/11	S LB	JuJu Hughes Blake Lynch	Signed to a reserve/ future contract Signed to a reserve/ future contract
1/11	TE	Chris Pierce Jr.	Signed to a reserve/ future contract
1/11	TE	Bernhard Seikovits	Signed to a reserve/ future contract
1/11		Auden Tate	Signed to a reserve/ future contract
1/11	CB	Josh Thomas	Signed to a reserve/ future contract
1/11 1/11	OL W/P	Badara Traore Javon Wims	Signed to a reserve/ future contract Signed to a reserve/ future contract
3/6	OL	Hayden Howerton	Claimed off waivers from the New England Patriots
3/8		Robbie Anderson	Released
3/10		Greg Dortch	Signed one-year contract
3/10	LB	Markus Golden Kelvin Beachum	Released
3/14 3/14	OL RB	Corey Clement	Signed to two-year contract Signed to one-year contract
3/14	K	Matt Prater	Signed to two-year contract
3/15	OL	Will Hernandez	Signed to two-year contract
3/15	LB	Ezekiel Turner	Signed to one-year contract
3/15	OL	Hjalte Froholdt	Signed to two-year contract
3/15 3/20	LB QB	Kyzir White David Blough	Signed to two-year contract Signed to one-year contract
3/20		Zach Pascal	Signed to two-year contract
3/21	DL	L.J. Collier	Signed to one-year contract
3/21	CB	Antonio Hamilton Sr.	Signed one-year contract
3/21	DL	Jonathan Ledbetter	Resigned to one-year contract
<u>3/21</u> 3/23	OL LB	Dennis Daley Josh Woods	Signed to two-year contract Signed to one-year contract
3/25	LB	Krys Barnes	Signed to one-year contract
3/30	CB	Rashad Fenton	Signed to one-year contract
3/30	DL	Carlos Watkins	Signed to one-year contract
4/10	CB	Kris Boyd	Signed to one-year contract
4/14 4/17	OL QB	Jackson Barton Jeff Driskel	Signed to one-year contract Signed to one-year contract
4/17	S	Jovante Moffatt	Claimed off waivers from the Atlanta Falcons
5/9	S	Andre Chachere	Claimed off waivers from the Philadelphia Eagles
5/10	DL	Ben Stille	Claimed off waivers from the Cleveland Browns
5/11	OL OL	Jon Gaines II Paris Johnson Jr.	Signed to a four-year contract
5/11 5/11	LB	Owen Pappoe	Signed to a four-year contract Signed to a four-year contract
5/11	DL	Dante Stills	Signed to a four-year contract
5/11	QB	Clayton Tune	Signed to a four-year contract
5/11		Michael Wilson	Signed to a four-year contract
5/12 5/15	CB K	Kei'Trel Clark Elliott Fry	Signed to a four-year contract Released
5/15	P	Matt Haack	Signed
5/15	DL	Manny Jones	Released
5/15	LB	Blake Lynch	Released
5/18 5/26	CB	Garrett Williams DeAndre Hopkins	Signed to a four-year contract Released
6/5	CB	Dylan Mabin	Signed
6/5	CB	Bobby Price	Signed
6/6	LS	Joe Fortunato	Released
6/8	CB	Kyler McMichael	Claimed off waivers from the Buffalo Bills
6/8 6/12		Marvin Pierre Brandon Smith	Releasesd
6/12		Auden Tate	Signed Released
6/14	OL	Julien Davenport	Released
6/14	CB	Josh Thomas	Released
6/15		Javon Wims	Released
7/24 7/25	LB LS	BJ Ojulari Jack Coco	Signed to a four-year contract Signed to one-year contract
7/25		Davion Davis	Signed to one-year contract
7/25	WR	Kaden Davis	Signed to one-year contract
7/25	OL	Pat Elflein	Signed to one-year contract
7/25		Matt Hembrough	Placed on injured reserve
7/25 7/25	TE TE	Chris Pierce Jr. Geoff Swaim	Released Signed to one-year contract
7/26	TE	Zach Ertz	Placed on Active/Physically Unable to Perform list
7/26	QB	Kyler Murray	Placed on Active/Physically Unable to Perform list
7/26	LB	BJ Ojulari	Placed on Active/Physically Unable to Perform list
7/26 7/29	CB LB	Garrett Williams David Anenih	Placed on Non-Football Injury List Signed
7/29	CB	Dylan Mabin	Released
8/4	LS	Jack Coco	Released
8/4	RB	Marlon Mack	Signed
<u>8/9</u> 8/9	RB RB	Marlon Mack Stevie Scott	Placed on injured reserve Signed
8/9 8/14	СВ	Rashad Fenton	Placed on injured reserve
8/14	RB	Stevie Scott	Released
8/15	S	Sean Chandler	Signed

0/1E	TE	Zach Ertz	Activated from Physically Linable to Perform List
<u>8/15</u> 8/18	OL	Zach Ertz Bravlon Jones	Activated from Physically Unable to Perform List Signed
8/21	P	Matt Haack	Released
8/21	RB	Stevie Scott	Signed
8/21	OL	Lachavious Simmons	Waived
8/22	LB	Zach McCloud	Signed
8/24	S	Isaiah Simmons	Traded to the New York Giants for a seventh round pick in the 2024 NFL Draft
8/24	OL	Josh Jones	Traded to the Texans for a fifth round pick in the 2024 NFL Draft
8/24	QB	Joshua Dobbs	Acquired via trade from the Cleveland Browns for a fifth round pick in the 2024 NFL Draft in exchange for a
8/25	OL	Cohl Cabral	seventh round pick in the 2024 NFL Draft. Signed
8/28	CB	Sean Chandler	Released
8/28	OL	Pat Elflein	Placed on Injured Reserve
8/28	CB	Nate Hairston	Released
8/28	QB	Colt McCoy	Released
8/29	LB	David Anenih	Released
8/29	-	Andre Baccellia	Released
8/29	DL	Eric Banks	Released
8/29	OL	Jackson Barton	Released
8/29	QB	David Blough	Released
8/29	LS	Aaron Brewer	Released
8/29	S	Kendell Brooks	Released
8/29	OL	Cohl Cabral	Released
8/29	S RB	Andre Chachere	Released
8/29		Corey Clement	Released
8/29 8/29		Brian Cobbs Davion Davis	Released Released
8/29		Kaden Davis	Released
8/29	QB	Jeff Driskel	Released
8/29	OL	Jon Gaines II	Placed on Injured Reserve
8/29	TE	Joel Honigford	Released
8/29	OL	Hayden Howerton	Released
8/29	S	JuJu Hughes	Released
8/29	OL	Braylon Jones	Released
8/29	DL	Rashard Lawrence	Released
8/29	LB	Zach McCloud	Released
8/29	CB	Kyler McMichael	Waived/injured
8/29	QB	Kyler Murray	Placed on Reserve/Physically Unable to Perform list
8/29	CB	Bobby Price	Released
8/29	RB	Stevie Scott	Released
8/29	TE	Bernhard Seikovits	Released
8/29 8/29	TE DL	Bernhard Seikovits Jacob Slade	Released Released
	DL		
8/29	DL	Jacob Slade	Released
8/29 8/29 8/29 8/29	DL WR OL LB	Jacob Slade Brandon Smith	Released Released Released Released Released
8/29 8/29 8/29 8/29 8/29	DL WR OL LB TE	Jacob Slade Brandon Smith Lecitus Smith Kyle Soelle Noah Togiai	Released Released Released Released Released
8/29 8/29 8/29 8/29 8/29 8/29 8/29	DL WR OL LB TE OL	Jacob Slade Brandon Smith Lecitus Smith Kyle Soelle Noah Togiai Badara Traore	Released Released Released Released Released Released
8/29 8/29 8/29 8/29 8/29 8/29 8/29	DL WR OL LB TE OL CB	Jacob Slade Brandon Smith Lecitus Smith Kyle Soelle Noah Togiai Badara Traore Quavian White	Released Released Released Released Released Released Released
8/29 8/29 8/29 8/29 8/29 8/29 8/29 8/29	DL WR OL LB TE OL CB CB	Jacob Slade Brandon Smith Lecitus Smith Kyle Soelle Noah Togiai Badara Traore Quavian White Garrett Williams	Released Released Released Released Released Released Placed on Reserve/Non-Football Injury list
8/29 8/29 8/29 8/29 8/29 8/29 8/29 8/29	DL WR OL LB TE OL CB CB RB	Jacob Slade Brandon Smith Lecitus Smith Kyle Soelle Noah Togiai Badara Traore Quavian White Garrett Williams Ty'Son Williams	Released Released Released Released Released Released Placed on Reserve/Non-Football Injury list Released
8/29 8/29 8/29 8/29 8/29 8/29 8/29 8/29	DL WR OL LB TE OL CB CB CB RB WR	Jacob Slade Brandon Smith Lecitus Smith Kyle Soelle Noah Togiai Badara Traore Quavian White Garrett Williams Ty'Son Williams Daniel Arias	Released Released Released Released Released Placed on Reserve/Non-Football Injury list Released Released
8/29 8/29 8/29 8/29 8/29 8/29 8/29 8/29	DL WR OL LB TE OL CB CB CB RB WR OL	Jacob Slade Brandon Smith Lecitus Smith Kyle Soelle Noah Togiai Badara Traore Quavian White Garrett Williams Ty'Son Williams Daniel Arias Trystan Colon	Released Released Released Released Released Placed on Reserve/Non-Football Injury list Released
8/29 8/29 8/29 8/29 8/29 8/29 8/29 8/29	DL WR OL LB TE OL CB CB RB WR OL OL	Jacob Slade Brandon Smith Lecitus Smith Kyle Soelle Noah Togiai Badara Traore Quavian White Garrett Williams Ty'Son Williams Daniel Arias Trystan Colon Marquis Hayes	Released Released Released Released Released Released Released Released Released Acquired via waivers from the New York Jets Released
8/29 8/29 8/29 8/29 8/29 8/29 8/29 8/29	DL WR OL EB OL CB CB RB WR OL OL TE	Jacob Slade Brandon Smith Lecitus Smith Kyle Soelle Noah Togiai Badara Traore Quavian White Garrett Williams Ty'Son Williams Daniel Arias Trystan Colon Marquis Hayes Elijah Higgins	Released Released Released Released Released Placed on Reserve/Non-Football Injury list Released Released Released Released Released Released Released Released Acquired via waivers from the New York Jets Released Acquired via waivers from the Miami Dolphins
8/29 8/29 8/29 8/29 8/29 8/29 8/29 8/29	DL WR OL LB TE OL CB RB WR OL OL TE OL	Jacob Slade Brandon Smith Lecitus Smith Kyle Soelle Noah Togiai Badara Traore Quavian White Garrett Williams Ty'Son Williams Daniel Arias Trystan Colon Marquis Hayes Elijah Higgins Keith Ismael	Released Released Released Released Released Placed on Reserve/Non-Football Injury list Released Released Released Released Acquired via waivers from the New York Jets Released Acquired via waivers from the Miami Dolphins Acquired via waivers from the San Francisco 49ers
8/29 8/29 8/29 8/29 8/29 8/29 8/29 8/29	DL WR OL LB TE OL CB CB RB WR OL OL TE OL OL	Jacob Slade Brandon Smith Lecitus Smith Kyle Soelle Noah Togiai Badara Traore Quavian White Garrett Williams Ty'Son Williams Daniel Arias Trystan Colon Marquis Hayes Elijah Higgins Keith Ismael Ilm Manning	Released Released Released Released Released Released Placed on Reserve/Non-Football Injury list Released Released Released Released Acquired via waivers from the New York Jets Released Acquired via waivers from the Miami Dolphins Acquired via waivers from the San Francisco 49ers Acquired via waivers from the San Francisco 49ers
8/29 8/29 8/29 8/29 8/29 8/29 8/29 8/29	DL WR OL LB TE OL CB CB RB WR OL OL TE OL OL S	Jacob Slade Brandon Smith Lecitus Smith Kyle Soelle Noah Togiai Badara Traore Quavian White Garrett Williams Ty'Son Williams Daniel Arias Trystan Colon Marquis Hayes Elijah Higgins Keith Ismael	Released Released Released Released Released Placed on Reserve/Non-Football Injury list Released Released Released Released Acquired via waivers from the New York Jets Released Acquired via waivers from the Miami Dolphins Acquired via waivers from the San Francisco 49ers
8/29 8/29 8/29 8/29 8/29 8/29 8/29 8/29	DL WR OL LB TE OL CB CB RB WR OL OL TE OL OL	Jacob Slade Brandon Smith Lecitus Smith Kyle Soelle Noah Togiai Badara Traore Quavian White Garrett Williams Ty'Son Williams Daniel Arias Trystan Colon Marquis Hayes Elijah Higgins Keith Ismael Ilm Manning Jovante Moffatt	Released Released Released Released Released Released Released Placed on Reserve/Non-Football Injury list Released Released Released Released Acquired via waivers from the New York Jets Released Acquired via waivers from the Miami Dolphins Acquired via waivers from the San Francisco 49ers Acquired via waivers from the San Francisco 49ers Released
8/29 8/29 8/29 8/29 8/29 8/29 8/29 8/29	DL WR OL LB TE OL CB CB CB RB WR OL OL OL S DL	Jacob Slade Brandon Smith Lecitus Smith Kyle Soelle Noah Togiai Badara Traore Quavian White Garrett Williams Ty'Son Williams Ty'Son Williams Daniel Arias Trystan Colon Marquis Hayes Elijah Higgins Keith Ismael Ilm Manning Jovante Moffatt Ben Stille	Released Acquired via waivers from the New York Jets Released Acquired via waivers from the Miami Dolphins Acquired via waivers from the San Francisco 49ers Released Released Released Released Released Released Released Released Acquired via waivers from the San Francisco 49ers Released
8/29 8/29 8/29 8/29 8/29 8/29 8/29 8/29	DL WR OL LB TE OL CB RB WR OL OL TE OL OL S DL CB	Jacob Slade Brandon Smith Lecitus Smith Kyle Soelle Noah Togiai Badara Traore Quavian White Garrett Williams Ty'Son Williams Daniel Arias Trystan Colon Marquis Hayes Elijah Higgins Keith Ismael Ilm Manning Jovante Moffatt Ben Stille Starling Thomas V	Released Acquired via waivers from the New York Jets Released Acquired via waivers from the Miami Dolphins Acquired via waivers from the San Francisco 49ers Acquired via waivers from the San Francisco 49ers Released Released Released Released
8/29 8/29 8/29 8/29 8/29 8/29 8/29 8/29	DL WR OL LB TE OL CB RB WR OL OL TE OL OL S DL S	Jacob Slade Brandon Smith Lecitus Smith Kyle Soelle Noah Togiai Badara Traore Quavian White Garrett Williams Ty'Son Williams Daniel Arias Trystan Colon Marquis Hayes Elijah Higgins Keith Ismael Ilm Manning Jovante Moffatt Ben Stille Starling Thomas V K'Von Wallace	Released Released Released Released Released Released Placed on Reserve/Non-Football Injury list Released Released Acquired via waivers from the New York Jets Released Acquired via waivers from the San Francisco 49ers Acquired via waivers from the San Francisco 49ers Released Acquired via waivers from the Detroit Lions Acquired via waivers from the Detroit Lions Acquired via waivers from the Philadelphia Eagles.
8/29 8/29 8/29 8/29 8/29 8/29 8/29 8/29	DL WR OL LB TE OL CB RB WR OL OL TE OL OL S DL CB S OL	Jacob Slade Brandon Smith Lecitus Smith Kyle Soelle Noah Togiai Badara Traore Quavian White Garrett Williams Ty'Son Williams Daniel Arias Trystan Colon Marquis Hayes Elijah Higgins Keith Ismael Ilm Manning Jovante Moffatt Ben Stille Starling Thomas V K'Von Wallace Dennis Daley	Released Released Released Released Released Placed on Reserve/Non-Football Injury list Released Placed on Reserve/Non-Football Injury list Released Released Released Acquired via waivers from the New York Jets Released Acquired via waivers from the San Francisco 49ers Acquired via waivers from the San Francisco 49ers Released Acquired via waivers from the Detroit Lions Acquired via waivers from the Philadelphia Eagles. Placed on Injured Reserve
8/29 8/29 8/29 8/29 8/29 8/29 8/29 8/29	DL WR OL LB TE OL CB RB WR OL OL TE OL OL S DL CB S OL OL OL	Jacob Slade Brandon Smith Lecitus Smith Kyle Soelle Noah Togiai Badara Traore Quavian White Garrett Williams Ty'Son Williams Daniel Arias Trystan Colon Marquis Hayes Elijah Higgins Keith Ismael Ilm Manning Jovante Moffatt Ben Stille Starling Thomas V K'Von Wallace Dennis Daley Carter O'Donnell	Released Released Released Released Released Released Placed on Reserve/Non-Football Injury list Released Acquired via waivers from the New York Jets Released Acquired via waivers from the Miami Dolphins Acquired via waivers from the San Francisco 49ers Released Acquired via waivers from the Detroit Lions Acquired via waivers from the Philadelphia Eagles. Placed on Injured Reserve Acquired via waivers from the Indianapolis Colts
8/29 8/29 8/29 8/29 8/29 8/29 8/29 8/29	DL WR OL LB TE OL CB WR OL TE OL S OL S OL LB TE LB TE	Jacob Slade Brandon Smith Lecitus Smith Kyle Soelle Noah Togiai Badara Traore Quavian White Garrett Williams Ty'Son Williams Daniel Arias Trystan Colon Marquis Hayes Elijah Higgins Keith Ismael Ilm Manning Jovante Moffatt Ben Stille Starling Thomas V K'Von Wallace Dennis Daley Carter O'Donnell Myjai Sanders Blake Whiteheart Aaron Brewer	Released Acquired via waivers from the New York Jets Released Acquired via waivers from the San Francisco 49ers Acquired via waivers from the San Francisco 49ers Released Acquired via waivers from the Detroit Lions Acquired via waivers from the Detroit Lions Acquired via waivers from the Indianapolis Colts Placed on Injured Reserve Acquired via waivers from the Indianapolis Colts Placed on Injured Reserve Released Reserve Required via waivers from the Indianapolis Colts Placed on Injured Reserve Released
8/29 8/29 8/29 8/29 8/29 8/29 8/29 8/29	DL WR OL LB TE OL CB CB WR OL OL CL CB S CL CB S CL CL CL CL CL CL CL CL CL CL CL CL CL	Jacob Slade Brandon Smith Lecitus Smith Kyle Soelle Noah Togiai Badara Traore Quavian White Garrett Williams Ty'Son Williams Daniel Arias Trystan Colon Marquis Hayes Elijah Higgins Keith Ismael Ilm Manning Jovante Moffatt Ben Stille Starling Thomas V K'Von Wallace Dennis Daley Carter O'Donnell Myjai Sanders Blake Whiteheart	Released Released Released Released Released Released Placed on Reserve/Non-Football Injury list Released Released Acquired via waivers from the New York Jets Released Acquired via waivers from the Miami Dolphins Acquired via waivers from the San Francisco 49ers Released Acquired via waivers from the Detroit Lions Acquired via waivers from the Detroit Lions Acquired via waivers from the Philadelphia Eagles. Placed on Injured Reserve Acquired via waivers from the Indianapolis Colts Placed on Injured Reserve Released Released Resender to active roster Signed to the practice squad
8/29 8/29 8/29 8/29 8/29 8/29 8/29 8/30 8/30 8/30 8/30 8/30 8/30 8/30 8/30	DL WR OL LB CB CB WR OL OL DL CB S OL CB S OL LB TE LS CB RB	Jacob Slade Brandon Smith Lecitus Smith Kyle Soelle Noah Togiai Badara Traore Quavian White Garrett Williams Ty'Son Williams Daniel Arias Trystan Colon Marquis Hayes Elijah Higgins Keith Ismael Ilm Manning Jovante Moffatt Ben Stille Starling Thomas V K'Von Wallace Dennis Daley Carter O'Donnell Myjai Sanders Blake Whiteheart Aaron Brewer Andre Chachere Corey Clement	Released Released Released Released Released Released Placed on Reserve/Non-Football Injury list Released Released Released Released Released Released Released Acquired via waivers from the New York Jets Released Acquired via waivers from the San Francisco 49ers Acquired via waivers from the San Francisco 49ers Released Acquired via waivers from the Detroit Lions Acquired via waivers from the Detroit Lions Acquired via waivers from the Philadelphia Eagles. Placed on Injured Reserve Acquired via waivers from the Indianapolis Colts Placed on injured Reserve Released Re-signed to active roster Signed to the practice squad Signed to the practice squad
8/29 8/29 8/29 8/29 8/29 8/29 8/29 8/29	DL WR OL LB TE OL CB WR OL DL DL DL DL DL DL DL DL	Jacob Slade Brandon Smith Lecitus Smith Kyle Soelle Noah Togiai Badara Traore Quavian White Garrett Williams Try'Son Williams Daniel Arias Trystan Colon Marquis Hayes Elijah Higgins Keith Ismael Ilm Manning Jovante Moffatt Ben Stille Starling Thomas V K'Von Wallace Dennis Daley Carter O'Donnell Myjai Sanders Blake Whiteheart Aaron Brewer Andre Chachere Corey Clement Kaden Davis	Released Acquired via waivers from the New York Jets Released Acquired via waivers from the San Francisco 49ers Acquired via waivers from the San Francisco 49ers Released Acquired via waivers from the Detroit Lions Acquired via waivers from the Philadelphia Eagles. Placed on Injured Reserve Acquired via waivers from the Indianapolis Colts Placed on Injured Reserve Released Re-eased Signed to active roster Signed to the practice squad Signed to the practice squad
8/29 8/29 8/29 8/29 8/29 8/29 8/29 8/29	DL WR OL LB OL OL CB WR OL OL OL OL OL OL OL OL OL S OL LB TE LS CB WR QB	Jacob Slade Brandon Smith Lecitus Smith Kyle Soelle Noah Togiai Badara Traore Quavian White Garrett Williams Ty'Son Williams Daniel Arias Trystan Colon Marquis Hayes Elijah Higgins Keith Ismael Ilm Manning Jovante Moffatt Ben Stille Starling Thomas V K'Von Wallace Dennis Daley Carter O'Donnell Myjai Sanders Blake Whiteheart Aaron Brewer Andre Chachere Corey Clement Kaden Davis Jeff Driskel	Released Acquired via waivers from the New York Jets Released Acquired via waivers from the San Francisco 49ers Acquired via waivers from the San Francisco 49ers Released Released Acquired via waivers from the San Francisco 49ers Released Released Acquired via waivers from the Detroit Lions Acquired via waivers from the Detroit Lions Acquired via waivers from the Indianapolis Colts Placed on Injured Reserve Acquired via waivers from the Indianapolis Colts Placed on Injured Reserve Released Re-signed to active roster Signed to the practice squad
8/29 8/29 8/29 8/29 8/29 8/29 8/29 8/29	DL WR OL LB TE OL CB WR OL TE OL S DL CB S OL S OL CB S OL CB S OL CB S OL B TE LS CB RB WR QB OL	Jacob Slade Brandon Smith Lecitus Smith Kyle Soelle Noah Togiai Badara Traore Quavian White Garrett Williams Ty'Son Williams Daniel Arias Trystan Colon Marquis Hayes Elijah Higgins Keith Ismael Ilm Manning Jovante Moffatt Ben Stille Starling Thomas V K'Von Wallace Dennis Daley Carter O'Donnell Myjai Sanders Blake Whiteheart Aaron Brewer Andre Chachere Corey Clement Kaden Davis Jeff Driskel Marquis Hayes	Released Acquired via waivers from the New York Jets Released Acquired via waivers from the San Francisco 49ers Acquired via waivers from the San Francisco 49ers Released Acquired via waivers from the Detroit Lions Acquired via waivers from the Detroit Lions Acquired via waivers from the Indianapolis Colts Placed on Injured Reserve Acquired via waivers from the Indianapolis Colts Placed on Injured Reserve Released Reserve Recased Reserve Recased Reserve Signed to the practice squad Signed t
8/29 8/29 8/29 8/29 8/29 8/29 8/29 8/20 8/30 8/30 8/30 8/30 8/30 8/30 8/30 8/3	DL WR OL LB TE OL CB RB WR OL TE OL TE OL TE OL S CB RB WR QB WR QU OL OL	Jacob Slade Brandon Smith Lecitus Smith Kyle Soelle Noah Togiai Badara Traore Quavian White Garrett Williams Ty'Son Williams Daniel Arias Trystan Colon Marquis Hayes Elijah Higgins Keith Ismael Ilm Manning Jovante Moffatt Ben Stille Starling Thomas V K'Von Wallace Dennis Daley Carter O'Donnell Myjai Sanders Blake Whiteheart Aaron Brewer Andre Chachere Corey Clement Kaden Davis Jeff Driskel Marquis Hayes Hayden Howerton	Released Acquired via waivers from the New York Jets Released Acquired via waivers from the San Francisco 49ers Acquired via waivers from the San Francisco 49ers Released Acquired via waivers from the Detroit Lions Acquired via waivers from the Detroit Lions Acquired via waivers from the Indianapolis Colts Placed on Injured Reserve Acquired via waivers from the Indianapolis Colts Placed on Injured Reserve Released Re-signed to active roster Signed to the practice squad
8/29 8/29 8/29 8/29 8/29 8/29 8/29 8/30 8/30 8/30 8/30 8/30 8/30 8/30 8/30	DL WR OL LB TE OL CB WR OL TE OL TE OL TE OL S DL CB S OL S CB RB WR QB OL S	Jacob Slade Brandon Smith Lecitus Smith Kyle Soelle Noah Togiai Badara Traore Quavian White Garrett Williams Ty'Son Williams Daniel Arias Trystan Colon Marquis Hayes Elijah Higgins Keith Ismael Ilm Manning Jovante Moffatt Ben Stille Starling Thomas V K'Von Wallace Dennis Daley Carter O'Donnell Myjai Sanders Blake Whiteheart Aaron Brewer Andre Chachere Corey Clement Kaden Davis Jeff Driskel Marquis Hayes Hayden Howerton Jovante Moffatt	Released Acquired via waivers from the New York Jets Released Acquired via waivers from the San Francisco 49ers Acquired via waivers from the San Francisco 49ers Released Acquired via waivers from the Detroit Lions Acquired via waivers from the Detroit Lions Acquired via waivers from the Indianapolis Colts Placed on Injured Reserve Acquired via waivers from the Indianapolis Colts Placed on Injured Reserve Released Re-signed to active roster Signed to the practice squad
8/29 8/29 8/29 8/29 8/29 8/29 8/29 8/30 8/30 8/30 8/30 8/30 8/30 8/30 8/30	DL WR OL LB TE OL CB WR OL S OL CB RB WR QB OL S CB RB WR QB OL S CB CB CB	Jacob Slade Brandon Smith Lecitus Smith Kyle Soelle Noah Togiai Badara Traore Quavian White Garrett Williams Ty'Son Williams Daniel Arias Trystan Colon Marquis Hayes Elijah Higgins Keith Ismael Ilm Manning Jovante Moffatt Ben Stille Starling Thomas V K'Von Wallace Dennis Daley Carter O'Donnell Myjai Sanders Blake Whiteheart Aaron Brewer Andre Chachere Corey Clement Kaden Davis Jeff Driskel Marquis Hayes Hayden Howerton Jovante Moffatt Bobby Price	Released Acquired via waivers from the New York Jets Released Acquired via waivers from the San Francisco 49ers Acquired via waivers from the San Francisco 49ers Released Acquired via waivers from the Detroit Lions Acquired via waivers from the Indianapolis Colts Placed on Injured Reserve Acquired via waivers from the Indianapolis Colts Placed on Injured Reserve Re-signed to the practice squad Signed to the practice squad
8/29 8/29 8/29 8/29 8/29 8/29 8/29 8/30 8/30 8/30 8/30 8/30 8/30 8/30 8/30	DL WR OL LB CB CB CB OL S OL LB TE LS OL LB TE S OL DL CB RB WR QB OL S CB S CB S CB S CB C	Jacob Slade Brandon Smith Lecitus Smith Kyle Soelle Noah Togiai Badara Traore Quavian White Garrett Williams Ty'Son Williams Daniel Arias Trystan Colon Marquis Hayes Elijah Higgins Keith Ismael Ilm Manning Jovante Moffatt Ben Stille Starling Thomas V K'Von Wallace Dennis Daley Carter O'Donnell Myjai Sanders Blake Whiteheart Aaron Brewer Andre Chachere Corey Clement Kaden Davis Jeff Driskel Marquis Hayes Hayden Howerton Jovante Moffatt Bobby Price Bernhard Seikovits	Released Acquired via waivers from the New York Jets Released Acquired via waivers from the San Francisco 49ers Acquired via waivers from the San Francisco 49ers Released Acquired via waivers from the Detroit Lions Acquired via waivers from the Detroit Lions Acquired via waivers from the Indianapolis Colts Placed on Injured Reserve Acquired via waivers from the Indianapolis Colts Placed on Injured Reserve Released Re-signed to active roster Signed to the practice squad
8/29 8/29 8/29 8/29 8/29 8/29 8/29 8/29	DL WR OL LB TE OL CB RB WR OL TE OL OL DL CB S DL CB S OL B CB RB RB RB QB OL S CB S OL S CB DL	Jacob Slade Brandon Smith Lecitus Smith Kyle Soelle Noah Togiai Badara Traore Quavian White Garrett Williams Ty'Son Williams Daniel Arias Trystan Colon Marquis Hayes Elijah Higgins Keith Ismael Ilm Manning Jovante Moffatt Ben Stille Starling Thomas V K'Von Wallace Dennis Daley Carter O'Donnell Myjai Sanders Blake Whiteheart Aaron Brewer Andre Chachere Corey Clement Kaden Davis Jeff Driskel Marquis Hayes Hayden Howerton Jovante Moffatt Bobby Price Bernhard Seikovits Ben Stille	ReleasedReleasedReleasedReleasedReleasedReleasedReleasedReleasedReleasedReleasedReleasedReleasedReleasedAcquired via waivers from the New York JetsReleasedAcquired via waivers from the San Francisco 49ersAcquired via waivers from the San Francisco 49ersAcquired via waivers from the Detroit LionsAcquired via waivers from the Detroit LionsAcquired via waivers from the Detroit LionsAcquired via waivers from the Indianapolis ColtsPlaced on Injured ReserveAcquired via waivers from the Indianapolis ColtsPlaced on Injured ReserveReleasedReieasedSigned to the practice squadSigned
8/29 8/29 8/29 8/29 8/29 8/29 8/29 8/20 8/30 8/30 8/30 8/30 8/30 8/30 8/30 8/3	DL WR OL LB TE OL CB RB WR OL TE OL TE OL S DL CB S OL LB TE LS CB RB WR QB OL S CB TE LS CB RB QB OL S CB TE S CB TE CB	Jacob Slade Brandon Smith Lecitus Smith Kyle Soelle Noah Togiai Badara Traore Quavian White Garrett Williams Ty'Son Williams Daniel Arias Tyrystan Colon Marquis Hayes Elijah Higgins Keith Ismael Ilm Manning Jovante Moffatt Ben Stille Starling Thomas V K'Von Wallace Dennis Daley Carter O'Donnell Myjai Sanders Blake Whiteheart Aaron Brewer Andre Chachere Corey Clement Kaden Davis Jeff Driskel Marquis Hayes Hayden Howerton Jovante Moffatt Bobby Price Bernhard Seikovits Ben Stille Quavian White	ReleasedReleasedReleasedReleasedReleasedReleasedReleasedPlaced on Reserve/Non-Football Injury listReleasedReleasedReleasedAcquired via waivers from the New York JetsReleasedAcquired via waivers from the San Francisco 49ersAcquired via waivers from the San Francisco 49ersReleasedAcquired via waivers from the Detroit LionsAcquired via waivers from the Detroit LionsAcquired via waivers from the Indianapolis ColtsPlaced on Injured ReserveAcquired via waivers from the Indianapolis ColtsPlaced on Injured ReserveReleasedReserveSigned to the practice squadSigned to the
8/29 8/29 8/29 8/29 8/29 8/29 8/29 8/30 8/30 8/30 8/30 8/30 8/30 8/30 8/30	DL WR OL LB TE OL CB RB WR OL TE OL TE OL TE OL S CB RB WR QB OL S CB TE DL CB TE DL CB TE DL CB TE DL <td>Jacob Slade Brandon Smith Lecitus Smith Kyle Soelle Noah Togiai Badara Traore Quavian White Garrett Williams Ty'Son Williams Daniel Arias Trystan Colon Marquis Hayes Elijah Higgins Keith Ismael Ilm Manning Jovante Moffatt Ben Stille Starling Thomas V K'Von Wallace Dennis Daley Carter O'Donnell Myjai Sanders Blake Whiteheart Aaron Brewer Andre Chachere Corey Clement Kaden Davis Jeff Driskel Marquis Hayes Hayden Howerton Jovante Moffatt Bobby Price Bernhard Seikovits Ben Stille Quavian White Blake Whiteheart</td> <td>ReleasedReleasedReleasedReleasedReleasedReleasedReleasedPlaced on Reserve/Non-Football Injury listReleasedReleasedReleasedAcquired via waivers from the New York JetsReleasedAcquired via waivers from the San Francisco 49ersAcquired via waivers from the San Francisco 49ersReleasedAcquired via waivers from the Detroit LionsAcquired via waivers from the Detroit LionsAcquired via waivers from the Indianapolis ColtsPlaced on Injured ReserveAcquired via waivers from the Indianapolis ColtsPlaced on Injured ReserveReleasedReleasedSigned to the practice squadSigned to the</td>	Jacob Slade Brandon Smith Lecitus Smith Kyle Soelle Noah Togiai Badara Traore Quavian White Garrett Williams Ty'Son Williams Daniel Arias Trystan Colon Marquis Hayes Elijah Higgins Keith Ismael Ilm Manning Jovante Moffatt Ben Stille Starling Thomas V K'Von Wallace Dennis Daley Carter O'Donnell Myjai Sanders Blake Whiteheart Aaron Brewer Andre Chachere Corey Clement Kaden Davis Jeff Driskel Marquis Hayes Hayden Howerton Jovante Moffatt Bobby Price Bernhard Seikovits Ben Stille Quavian White Blake Whiteheart	ReleasedReleasedReleasedReleasedReleasedReleasedReleasedPlaced on Reserve/Non-Football Injury listReleasedReleasedReleasedAcquired via waivers from the New York JetsReleasedAcquired via waivers from the San Francisco 49ersAcquired via waivers from the San Francisco 49ersReleasedAcquired via waivers from the Detroit LionsAcquired via waivers from the Detroit LionsAcquired via waivers from the Indianapolis ColtsPlaced on Injured ReserveAcquired via waivers from the Indianapolis ColtsPlaced on Injured ReserveReleasedReleasedSigned to the practice squadSigned to the
8/29 8/29 8/29 8/29 8/29 8/29 8/29 8/29	DL WR OL LB TE OL CB RB WR OL TE OL TE OL TE OL S OL S OL S OL S OL LB TE QB OL S CB RB WR QB OL S CB TE DL S CB TE DL CB TE DL CB TE OL S CB TE OL S </td <td>Jacob Slade Brandon Smith Lecitus Smith Kyle Soelle Noah Togiai Badara Traore Quavian White Garrett Williams Ty'Son Williams Daniel Arias Trystan Colon Marquis Hayes Elijah Higgins Keith Ismael Ilm Manning Jovante Moffatt Ben Stille Starling Thomas V K'Von Wallace Dennis Daley Carter O'Donnell Myjai Sanders Blake Whiteheart Aaron Brewer Andre Chachere Corey Clement Kaden Davis Jeff Driskel Marquis Hayes Hayden Howerton Jovante Moffatt Bobby Price Bernhard Seikovits Ben Stille Quavian White Blake Whiteheart</td> <td>ReleasedReleasedReleasedReleasedReleasedReleasedReleasedPlaced on Reserve/Non-Football Injury listReleasedReleasedReleasedAcquired via waivers from the New York JetsReleasedAcquired via waivers from the San Francisco 49ersAcquired via waivers from the San Francisco 49ersReleasedAcquired via waivers from the Detroit LionsAcquired via waivers from the Detroit LionsAcquired via waivers from the Indianapolis ColtsPlaced on Injured ReserveAcquired via waivers from the Indianapolis ColtsPlaced on Injured ReserveReleasedRe-signed to active rosterSigned to the practice squadSigned to the practice squad<tr< td=""></tr<></td>	Jacob Slade Brandon Smith Lecitus Smith Kyle Soelle Noah Togiai Badara Traore Quavian White Garrett Williams Ty'Son Williams Daniel Arias Trystan Colon Marquis Hayes Elijah Higgins Keith Ismael Ilm Manning Jovante Moffatt Ben Stille Starling Thomas V K'Von Wallace Dennis Daley Carter O'Donnell Myjai Sanders Blake Whiteheart Aaron Brewer Andre Chachere Corey Clement Kaden Davis Jeff Driskel Marquis Hayes Hayden Howerton Jovante Moffatt Bobby Price Bernhard Seikovits Ben Stille Quavian White Blake Whiteheart	ReleasedReleasedReleasedReleasedReleasedReleasedReleasedPlaced on Reserve/Non-Football Injury listReleasedReleasedReleasedAcquired via waivers from the New York JetsReleasedAcquired via waivers from the San Francisco 49ersAcquired via waivers from the San Francisco 49ersReleasedAcquired via waivers from the Detroit LionsAcquired via waivers from the Detroit LionsAcquired via waivers from the Indianapolis ColtsPlaced on Injured ReserveAcquired via waivers from the Indianapolis ColtsPlaced on Injured ReserveReleasedRe-signed to active rosterSigned to the practice squadSigned to the practice squad <tr< td=""></tr<>
8/29 8/29 8/29 8/29 8/29 8/29 8/29 8/30 8/30 8/30 8/30 8/30 8/30 8/30 8/30	DL WR OL LB TE OL CB CB OL OL OL OL OL OL DL CB S OL CB S OL CB S OL CB RB WR QB OL S CB RB VR QB OL S CB	Jacob Slade Brandon Smith Lecitus Smith Kyle Soelle Noah Togiai Badara Traore Quavian White Garrett Williams Ty'Son Williams Daniel Arias Trystan Colon Marquis Hayes Elijah Higgins Keith Ismael Ilm Manning Jovante Moffatt Ben Stille Starling Thomas V K'Von Wallace Dennis Daley Carter O'Donnell Myjai Sanders Blake Whiteheart Aaron Brewer Andre Chachere Corey Clement Kaden Davis Jeff Driskel Marquis Hayes Hayden Howerton Jovante Moffatt Bobby Price Bernhard Seikovits Ben Stille Quavian White Blake Whiteheart Jackson Barton Andre Chachere	ReleasedReleasedReleasedReleasedReleasedReleasedReleasedReleasedReleasedReleasedReleasedReleasedAcquired via waivers from the New York JetsReleasedAcquired via waivers from the San Francisco 49ersAcquired via waivers from the San Francisco 49ersReleasedAcquired via waivers from the Detroit LionsAcquired via waivers from the Detroit LionsAcquired via waivers from the Indianapolis ColtsPlaced on Injured ReserveAcquired via waivers from the Indianapolis ColtsPlaced on Injured ReserveSigned to the practice squadSigned to the practice squa
8/29 8/29 8/29 8/29 8/29 8/29 8/29 8/29	DL WR OL LB TE OL CB CB OL TE OL TE OL TE OL CB S OL CB S OL CB RB RB QB OL S CB RB QB OL S CB TE DL S LB	Jacob Slade Brandon Smith Lecitus Smith Kyle Soelle Noah Togiai Badara Traore Quavian White Garrett Williams Ty'Son Williams Daniel Arias Trystan Colon Marquis Hayes Elijah Higgins Keith Ismael Ilm Manning Jovante Moffatt Ben Stille Starling Thomas V K'Von Wallace Dennis Daley Carter O'Donnell Myjai Sanders Blake Whiteheart Aaron Brewer Andre Chachere Corey Clement Kaden Davis Jeff Driskel Marquis Hayes Hayden Howerton Jovante Moffatt Bobby Price Bernhard Seikovits Ben Stille Quavian White Blake Whiteheart Jackson Barton Andre Chachere Tyreek Maddox-Williams	ReleasedReleasedReleasedReleasedReleasedReleasedReleasedReleasedReleasedReleasedReleasedReleasedReleasedAcquired via waivers from the New York JetsReleasedAcquired via waivers from the San Francisco 49ersAcquired via waivers from the San Francisco 49ersReleasedAcquired via waivers from the Detroit LionsAcquired via waivers from the Detroit LionsAcquired via waivers from the Indianapolis ColtsPlaced on Injured ReserveAcquired via waivers from the Indianapolis ColtsPlaced on Injured ReserveReleasedReieasedReieasedSigned to the practice squadSigned to the p
8/29 8/29 8/29 8/29 8/29 8/29 8/29 8/30 8/30 8/30 8/30 8/30 8/30 8/30 8/30	DL WR OL LB TE OL CB CB OL OL OL OL OL OL DL CB S OL CB S OL CB S OL CB RB WR QB OL S CB RB VR QB OL S CB	Jacob Slade Brandon Smith Lecitus Smith Kyle Soelle Noah Togiai Badara Traore Quavian White Garrett Williams Ty'Son Williams Daniel Arias Trystan Colon Marquis Hayes Elijah Higgins Keith Ismael Ilm Manning Jovante Moffatt Ben Stille Starling Thomas V K'Von Wallace Dennis Daley Carter O'Donnell Myjai Sanders Blake Whiteheart Aaron Brewer Andre Chachere Corey Clement Kaden Davis Jeff Driskel Marquis Hayes Hayden Howerton Jovante Moffatt Bobby Price Bernhard Seikovits Ben Stille Quavian White Blake Whiteheart Jackson Barton Andre Chachere	ReleasedReleasedReleasedReleasedReleasedReleasedReleasedReleasedReleasedReleasedReleasedReleasedAcquired via waivers from the New York JetsReleasedAcquired via waivers from the San Francisco 49ersAcquired via waivers from the San Francisco 49ersReleasedAcquired via waivers from the Detroit LionsAcquired via waivers from the Detroit LionsAcquired via waivers from the Indianapolis ColtsPlaced on Injured ReserveAcquired via waivers from the Indianapolis ColtsPlaced on Injured ReserveSigned to the practice squadSigned to the practice squa

CARDINALS TRANSACTIONS

9/16	S	Andre Chachere	Signed to active roster from practice squad
9/16	DL	L.J. Collier	Placed on injured reserve
9/16	CB	Quavian White	Elevated to the active roster from the practice squad
9/18	S	Budda Baker	Placed on injured reserve
9/18	S	Joey Blount	Signed to the practice squad
9/18	OL	Hayden Howerton	Placed on practice squad injured reserve list
9/18	S	Qwuantrezz Knight	Signed to the active roster from San Francisco's practice squad
9/19	WR	Daniel Arias	Released from the practice squad
9/19	DL	Jacob Slade	Signed to the practice squad
9/20	WR	Jeff Smith	Signed to the practice squad
9/23	DL	Roy Lopez	Signed to the practice squad
9/23	DL	Jacob Slade	Released from the practice squad
9/23	DL	Carlos Watkins	Placed on injured reserve
9/26	DL	Roy Lopez	Signed to the active roster from the practice squad
9/26	DL	Jacob Slade	Signed to the practice squad
9/26	LB	Davion Taylor	Signed to the practice squad
9/26	CB	Quavian White	Released from the practice squad

0 /0 0			
9/30	DL	Eric Banks	Elevated to the active roster from the practice squad
9/30	RB	Corey Clement	Elevated to the active roster from the practice squad
10/2	CB	Kris Boyd	Released
10/2	OL	Ilm Manning	Released
10/2	CB	Christian Matthew	Released
10/2	DL	Jacob Slade	Released from the practice squad
10/3	S	Joey Blount	Signed to active roster from practice squad
10/3	Р	Nolan Cooney	Released
10/3	Р	Blake Gillikin	Signed to the active roster
10/3	DL	Phil Hoskins	Signed to the practice squad
10/5	RB	Damien Williams	Signed to the practice squad
10/7	RB	Corey Clement	Elevated to the active roster from the practice squad
10/7	DL	Ben Stille	Elevated to the active roster from the practice squad
10/9	RB	Tony Jones Jr.	Claimed off waivers from the New Orleans Saints
10/10	RB	James Conner	Placed on injured reserve
10/10	LB	Davion Taylor	Released from the practice squad
10/10	CB	Quavian White	Signed to the practice squad



CARDINALS PARTICIPATION

					2023			ARIZONA	CARDINA	LS PLAYER		ATION									
	1	2	3	4	5	6	7	8	9	10	11	12	13	14	15	16	17		20)23	
	AT WAS	NYG	DAL	AT SF	CIN	10/15	10/22	10/20	11/-	11/42	11/40	11/20	17/2	10/47	12/24	10/04	1/7	CD		DND	
PLAYERS Daniel Arias	9/10 PS	9/17 PS	9/24	10/1	10/8	10/15	10/22	10/29	11/5	11/12	11/19	11/26	12/3	12/17	12/24	12/31	1/7	GP 0	GS 0	DNP 0	IN 0
Andre Baccellia	PS	PS	- PS	- PS	- PS	-							-		-		-	0	0	0	0
Budda Baker	s	IAJ	IR	IR	IR	-			-			-	-	-	-	-	-	1	1	0	1
Eric Banks	PS	<i>г.</i> 5 Р	PS	P	PS	-	-		-	-	-	-	-	-	-	-	-	2	0	0	0
Krys Barnes	Р	ILB	ILB	P	Р	-	-	-	-	-	-	-	-	-	-	-	-	5	2	0	0
Jackson Barton	Р	PS	PS	PS	PS	-	-	-	-	-	-	-	-	-	-	-	-	1	0	0	0
Kelvin Beachum	IAJ	DNP	DNP	DNP	DNP	-	-	-	-	-	-	-	-	-	-	-	-	0	0	4	1
Joey Blount	-	-	PS	PS	Р	-	-	-	-	-	-	-	-	-	-	-	-	1	0	0	0
Kris Boyd	Р	Р	Р	Р	-	-	-	-	-	-	-	-	-	-	-	-	-	4	0	0	0
Aaron Brewer	Р	Р	Р	Р	Р	-	-	-	-	-	-	-	-	-	-	-	-	5	0	0	0
Marquise Brown	WR	WR	WR	WR	WR	-	-	-	-	-	-	-	-	-	-	-	-	5	5	0	0
Andre Chachere	P	S	P	P	S P	-	-	-	-	-	-	-	-	-	-	-	-	5	2	0	0 0
Kei'Trel Clark Corey Clement	CB PS	CB PS	CB PS	CB P	P	-	-	-	-	-	-	-	-	-	-	-	-	5 2	4 0	0	0
L.J. Collier	DE	rs IR	rs IR	IR I	IR	-							-		-		-	1	1	0	0
Zaven Collins	OLB	OLB	OLB	OLB	OLB	-						-	-		-		-	5	5	0	0
Trystan Colon	P	P	P	P	P	-	-		-	-	-	-	-	-	-	-	-	5	0	0	Ő
James Conner	RB	RB	RB	RB	RB	-	-		-		-	-	-	-	-	-	-	5	5	0	0
Nolan Cooney	Р	Р	Р	Р	-	-	-	-	-	-	-	-	-	-	-	-	-	4	0	0	0
Dennis Daley	IR	IR	IR	IR	IR	-	-	-	-	-	-	-	-	-	-	-	-	0	0	0	0
Kaden Davis	PS	PS	PS	PS	PS	-	-	-	-	-	-	-	-	-	-	-	-	0	0	0	0
Emari Demercado	Р	Р	Р	Р	Р	-	-	-	-	-	-	-	-	-	-	-	-	5	0	0	0
Victor Dimukeje	OLB	Р	OLB	OLB	Р	-	-	-	-	-	-	-	-	-	-	-	-	5	3	0	0
Joshua Dobbs	QB	QB	QB	QB	QB	-	-	-	-	-	-	-	-	-	-	-	-	5	5	0	0
Greg Dortch	P	P	P	P	P	-	-	-	-	-	-	-	-	-	-	-	-	5	0	0	0
Jeff Driskel Pat Elflein	PS IR	PS IR	PS IR	PS IR	PS IR	-	-	-	-	-	-	-	-	-	-	-	-	0 0	0 0	0 0	0 0
Zach Ertz	TE	TE	TE	TE	TE	-	-	-	-	-	-	-	-	-	-	-	-	5	5	0	0
Rashad Fenton	IR	IR	IR	IR	IR	-	-	-	-	-	-	-	-	-	-	-	-	0	0	0	0
Leki Fotu	NT	IAJ	NT	NT	NT	-	-	-	-	-	-	-	-	-	-	-	-	4	4	0	1
Hjalte Froholdt	с	С	с	с	с	-	-	-	-	-	-	-	-	-	-	-	-	5	5	0	0
Jon Gaines II	IR	IR	IR	IR	IR	-	-	-	-	-	-	-	-	-	-	-	-	0	0	0	0
Dennis Gardeck	Р	Р	Р	Р	OLB	-	-	-	-	-	-	-	-	-	-	-	-	5	1	0	0
Blake Gillikin	-	-	-	-	Р	-	-	-	-	-	-	-	-	-	-	-	-	1	0	0	0
Antonio Hamilton Sr.	Р	Р	Р	Р	СВ	-	-	-	-	-	-	-	-	-	-	-	-	5	1	0	0
Marquis Hayes	PS	PS	PS	PS	PS	-	-	-	-	-	-	-	-	-	-	-	-	0	0	0	0
Matt Hembrough	IR	IR	IR	IR	IR	-	-	-	-	-	-	-	-	-	-	-	-	0	0	0	0
Will Hernandez	RG	RG	RG	RG	RG	-	-	-	-	-	-	-	-	-	-	-	-	5	5	0	0
Elijah Higgins Phil Hoskins	IA	IA -	IA -	IA -	IA PS	-	-	-	-	-	-	-		-	-	-	-	0 0	0 0	0 0	5 0
Hayden Howerton	- PS	- PS/IR	- PS/IR	- PS/IR	PS PS/IR	-						-	-		-	-		0	0	0	0
D.J. Humphries	LT	LT	LT	LT	LT	-	-	-	-	-		-	-	-	-	-	-	5	5	0	0
Keaontay Ingram	P	P	P	IAJ	IAJ	-	-	-	-	-	-	-		-	-	-	-	3	0	0	2
Keith Ismael	DNP	P	P	Р	Р	-	-	-	-	-	-	-	-	-	-	-	-	4	0	1	0
Paris Johnson Jr.	RT	RT	RT	RT	RT	-	-	-	-	-	-	-	-	-	-	-	-	5	5	0	0
Qwuantrezz Knight	-	-	Р	Р	IA	-	-	-	-	-	-	-	-	-	-	-	-	2	0	0	1
Jonathan Ledbetter	DE	DE	DE	IAJ	IAJ	-	-	-	-	-	-	-	-	-	-	-	-	3	3	0	2
Roy Lopez	-	-	PS	Р	Р	-	-	-	-	-	-	-	-	-	-	-	-	2	0	0	0
Jesse Luketa	P	P	P	P	OLB	-	-	-	-	-	-	-	-	-	-	-	-	5	1	0	0
Marlon Mack Tyreek Maddox-Williams	IR -	IR	IR	IR PS	IR PS	-	-	-	-	-	-	-	-	-	-	-	-	0	0	0	0
I yreek Maddox-Williams Ilm Manning	- IA	PS IA	PS IA	PS IA	<i>P</i> S	-	-	-	-	-	-	-	-	-	-	-	-	0	0 0	0	4
Christian Matthew	P	P	P	P	-	-	-	-	-	-	-	-		-	-	-	-	4	0	0	4
Trey McBride	P	TE	TE	P	- P	-	-	-	-	-	-	-	-	-	-	-	-	5	2	0	0
Jovante Moffatt	PS	PS/IR	-	-	-	-	-	-	-	-	-	-	-	-	-	-	-	0	0	0	Ő
Rondale Moore	WR	P	Р	WR	Р	-	-	-	-	-	-	-	-	-	-	-	-	5	2	0	0
Kyler Murray	PUP	PUP	PUP	PUP	PUP	-	-	-	-	-	-	-	-	-	-	-	-	0	0	0	0
Carter O'Donnell	IA	IA	IA	IA	IA	-	-	-	-	-	-	-	-	-	-	-	-	0	0	0	5
BJ Ojulari	Р	Р	Р	Р	Р	-	-	-	-	-	-	-	-	-	-	-	-	5	0	0	0
Owen Pappoe	IA	Р	Р	Р	Р	-	-	-	-	-	-	-	-	-	-	-	-	4	0	0	1
Zach Pascal	Р	Р	Р	Р	Р	-	-	-	-	-	-	-	-	-	-	-	-	5	0	0	0
Matt Prater	P	P	P	P	P	-	-	-	-	-	-	-	-	-	-	-	-	5	0	0	0
Bobby Price	PS	PS	PS	PS	PS	-	-	-	-	-	-	-	-	-	-	-	-	0	0	0	0
Myjai Sanders Bernhard Seikovits	IR IPP	IR IPP	IR IPP	IR IPP	IR IPP	-	-	-	-	-	-	-	-	-	-	-	-	0 0	0 0	0 0	0 0
Jacob Slade	-	-	-	PS	-	-						-		-	-		-	0	0	0	0
Ben Stille	- PS	- PS	- P	PS PS	- P	-	-	-	-	-	-	-	-	-	-	-	-	2	0	0	0
Dante Stills	IA	P	P	DE	DE	-	-	-	-	-	-	-		-	-	-	-	4	2	0	1
Kevin Strong	Р	Р	ŇT	DE	DE	-	-	-	-	-	-	-	-	-	-	-	-	5	3	0	0
Geoff Swaim	Р	Р	Р	Р	TE	-	-	-		-	-	-	-	-	-		-	5	1	0	0
Davion Taylor	-	-	-	PS	PS	-	-	-	-	-	-	-	-	-	-	-	-	0	0	0	0
Cameron Thomas	Р	OLB	Р	Р	Р	-	-	-	-	-	-	-	-	-	-	-	-	5	1	0	0
Starling Thomas V	IA	IA	IA	IA	Р	-	-	-	-	-	-	-	-	-	-	-	-	1	0	0	4
Jalen Thompson	S	S	S	S	S	-	-	-	-	-	-	-	-	-	-	-	-	5	5	0	0
Clayton Tune	DNP	DNP	DNP	DNP	DNP	-	-	-	-	-	-	-	-	-	-	-	-	0	0	5	0
Ezekiel Turner	P	P s	P s	ILB	P	-	-	-	-	-	-	-	-	-	-	-	-	5	1	0	0
K'Von Wallace Carlos Watkins	P	S DE	S IR	S IR	S IR	-	-	-	-	-	-	-	-	-	-	-	-	5 2	4	0 0	0 0
Blake Whiteheart	P PS	PS	IK PS	IK PS	PS	-	-	-	-	-	-	-		-	-	-	-	2	1 0	0	0
Kyzir White	ILB	ILB	ILB	ILB	ILB	-	-	-	-	-	-	-	-	-	-	-	-	5	5	0	0
Quavian White	PS	DNP	PS	-	-	-	-	-	-	-	-	-	-	-	-	-	-	0	0	1	0
Elijah Wilkinson	LG	LG	LG	LG	LG	-	-	-	-	-	-	-	-	-	-	-	-	5	5	0	0
Garrett Williams	NFI	NFI	NFI	NFI	NFI	-	-	-	-	-	-	-	-	-	-	-	-	0	0	0	0
Divaad Wilson	PS	PS	PS	PS	PS	-	-	-	-	-	-	-	-	-	-	-	-	0	0	0	0
Marco Wilson	СВ	СВ	СВ	СВ	СВ	-	-	-	-	-	-	-	-	-	-	-	-	5	5	0	0
Michael Wilson	WR	WR	WR	WR	Р	-	-	-	-	-	-	-	-	-	-	-	-	5	4	0	0
Josh Woods	ILB	IAJ	IAJ	IAJ	Р	-	-	-	-	-	-	-	-	-	-	-	-	2	1	0	3
LEGEND:																					

LEGEND:

Position=Started, P=Played, DNP=Did Not Play, IA=On Inactive List, IAJ=Inactive/Injured, PS=Practice Squad, IR=Injured Reserve, PS/IR=Practice Squad/Injured Reserve, NFI=Reserve/Non-Football Injury, PUP=Reserved/Physically Unable to Perform, IPP=International Player Pathway/PS Exemption, -=With Other Team/Not on Roster

CARDINALS STARTERS AND INACTIVES

					o	FFENSE					
DATE	OPPONENT	WR	LT	LG	С	RG	RT	TE	QB	RB	FB
9/10	at Washington	M. Wilson/ M. Brown/ R. Moore	D. Humphries	E. Wilkinson	H. Froholdt	W. Hernandez	P. Johnson Jr.	Z. Ertz	J. Dobbs	J. Conner	
9/17	N.Y. Giants	M. Wilson/ M. Brown	D. Humphries	E. Wilkinson	H. Froholdt	W. Hernandez	P. Johnson Jr.	T. McBride/ Z. Ertz	J. Dobbs	J. Conner	
9/24	Dallas	M. Wilson/ M. Brown	D. Humphries	E. Wilkinson	H. Froholdt	W. Hernandez	P. Johnson Jr.	T. McBride/ Z. Ertz	J. Dobbs	J. Conner	
10/1	at San Francisco	M. Wilson/ M. Brown/ R. Moore	D. Humphries	E. Wilkinson	H. Froholdt	W. Hernandez	P. Johnson Jr.	Z. Ertz	J. Dobbs	J. Conner	
10/8	Cincinnati	M. Brown	D. Humphries	E. Wilkinson	H. Froholdt	W. Hernandez	P. Johnson Jr.	Z. Ertz/ G. Swaim	J. Dobbs	J. Conner	J. Luketa
10/15	at L.A. Rams										
10/22	at Seattle										
10/29	Baltimore										
11/5	at Cleveland										
11/12	Atlanta										
11/19	at Houston										
11/26	L.A. Rams										
12/3	at Pittsburgh										
12/17	San Francisco										
12/24	at Chicago										
12/31	at Philadelphia										
1/7	Seattle										

	DEFENSE												
DATE	OPPONENT	DE	NT	DE	OLB	ILB	ILB	OLB	СВ	S	DB		
9/10	at Washington	L. Collier	L. Fotu	J. Ledbetter	V. Dimukeje	K. White	J. Woods	Z. Collins	M. Wilson/ K. Clark	B. Baker/ J. Thompson			
9/17	N.Y. Giants	C. Watkins		J. Ledbetter	C. Thomas	K. White	K. Barnes	Z. Collins	K. Clark/ M. Wilson	J. Thompson/ K. Wallace	A. Chachere		
9/24	Dallas	K. Strong	L. Fotu	J. Ledbetter	V. Dimukeje	K. White	K. Barnes	Z. Collins	K. Clark/ M. Wilson	J. Thompson/ K. Wallace			
10/1	at San Francisco	K. Strong	L. Fotu	D. Stills	V. Dimukeje	K. White	E. Turner	Z. Collins	K. Clark/ M. Wilson	J. Thompson/ K. Wallace			
10/8	Cincinnati	K. Strong	L. Fotu	D. Stills	D. Gardeck	K. White		Z. Collins	M. Wilson/ A. Hamilton Sr.	J. Thompson/ K. Wallace	A. Chachere		
10/15	at L.A. Rams												
10/22	at Seattle												
10/29	Baltimore												
11/5	at Cleveland												
11/12	Atlanta												
11/19	at Houston												
11/26	L.A. Rams												
12/3	at Pittsburgh												
12/17	San Francisco												
12/24	at Chicago												
12/31	at Philadelphia												
1/7	Seattle												

2023 REGULAR SEASON INACTIVES

DATE	OPPONENT	1	2	3	4	5	6	7
09/10	at Washington	OL Kelvin Beachum	TE Elijah Higgins	OL IIm Manning	OL Carter O'Donnell	LB Owen Pappoe	DL Dante Stills	CB Starling Thomas V
09/17	N.Y. Giants	S Budda Baker	DL Leki Fotu	TE Elijah Higgins	OL IIm Manning	OL Carter O'Donnell	CB Starling Thomas V	LB Josh Woods
09/24	Dallas	TE Elijah Higgins	OL IIm Manning	OL Carter O'Donnell	CB Starling Thomas V	LB Josh Woods		
10/01	at San Francisco	TE Elijah Higgins	RB Keaontay Ingram	DL Jonathan Ledbetter	OL IIm Manning	OL Carter O'Donnell	CB Starling Thomas V	LB Josh Woods
10/08	Cincinnati	TE Elijah Higgins	RB Keaontay Ingram	S Qwuantrezz Knight	DL Jonathan Ledbetter	OL Carter O'Donnell		
10/15	at L.A. Rams							
10/22	at Seattle							
10/29	Baltimore							
11/05	at Cleveland							
11/12	Atlanta							
11/19	at Houston							
11/26	L.A. Rams							
12/03	at Pittsburgh							
12/17	San Francisco							
12/24	at Chicago							
12/31	at Philadelphia							
01/07	Seattle							

CARDINALS ROSTER BY POSITION

NO.	NAME	POS.	HT.	WT.	AGE	EXP.	COLLEGE	HOMETOWN	HOW ACQ.
					QUA	RTERE	BACKS (2)		
9	Dobbs, Joshua	QB	6-3	220	28	4	Tennessee	Alpharetta, GA	TR-23 (Cle)
15	Tune, Clayton	QB	6-3	220	24	R	Houston	Carrollton, TX	D5a-23
					RUN		BACKS (3)		
30	Ingram, Keaontay	RB	6-0	221	23	2	USC	Carthage, TX	D6a-22
31	Demercado, Emari	RB	5-9	215	24	R	Texas Christian	Inglewood, CA	FA-23
37	Jones Jr., Tony	RB	5-11	224	25	3	Notre Dame	St. Petersburg, FL	WV-23 (NO)
					WID		IVERS (5)	0,	
0	Pascal, Zach	WR	6-2	215	28	6	Old Dominion	Upper Marlboro, MD	UFA-23 (Phi)
2	Brown, Marquise	WR	5-9	180	26	5	Oklahoma	Hollywood, FL	TR-22 (Bal)
4	Moore, Rondale	WR	5-7	181	23	3	Purdue	New Albany, IN	D2-21
14	Wilson, Michael	WR	6-2	213	23	R	Stanford	Simi Valley, CA	D3b-23
83	Dortch, Greg	WR	5-7	175	25	3	Wake Forest	Highland Springs, VA	FA-21
00			-	-			NDS (4)		
84	Higging Elijah	TE	6-3	235	22	R	Stanford	Austin, TX	W/V 22 (Min)
85	Higgins, Elijah McBride, Trey	TE	6-4	246	23	2	Colorado State	Fort Morgan, CO	WV-23 (Mia) D2-22
86	Ertz, Zach	TE	6-5	250	32	11	Stanford	Danville, CA	TR-21 (Phi)
87	Swaim, Geoff	TE	6-4	260	30	9	Texas	Chico, CA	FA-23
07	Swaini, Geon		0.	200				chico, cA	TA 25
60		0	6.2	210			E LINE (9)		NUL 22 (CE)
60	Ismael, Keith	OL OL	6-3 6-5	310 313	25 24	3 1	San Diego State	Oakland, CA	WV-23 (SF)
61	O'Donnell, Carter	OL	6-3	320	24 25	4	Alberta	Calgary, Alberta	WV-23 (Ind)
63 65	Colon, Trystan	OL	0-5 6-6	314	23	4	Missouri Massachusette	Webb City, MO	WV-23 (NYJ)
65 68	Wilkinson, Elijah	OL	6-3	308	28 34	, 12	Massachusetts SMU	Downingtown, PA	UFA-23 (Atl) FA-20
70	Beachum, Kelvin	OL	6-6	313	22	R	Ohio State	Mexia, TX Cincinnati, Ohio	D1-23
70	Johnson Jr., Paris Froholdt, Hjalte	OL	6-5	310	27	4	Arkansas	Svendborg, Denmark	UFA-23 (Cle)
74	Humphries, D.J.	OL	6-5	307	29	8	Florida	Union, SC	D1-15
76	Hernandez, Will	OL	6-3	332	28	6	UTEP	Las Vegas, NV	UFA-22 (NYG)
70			00	001			ERS (11)		017(22(1110)
7	White Kuzir	LB	6-2	234	27	EDACK 6			
7 10	White, Kyzir Woods, Josh	LB	6-1	234	27	5	West Virginia Maryland	Emmaus, PA Baltimore, MD	UFA-23 (Phi) UFA-23 (Det)
10	Ojulari, BJ	LB	6-2	248	21	R	LSU	Marietta, GA	D2-23
25	Collins, Zaven	LB	6-4	260	24	3	Tulsa	Hominy, OK	D2-23 D1-21
43	Luketa, Jesse	LB	6-3	253	24	2	Penn State	Ottawa, Ontario	D1-21 D7b-22
44	Pappoe, Owen	LB	6-0	225	23	R	Auburn	Lawrenceville, GA	D5b-23
45	Gardeck, Dennis	LB	6-0	232	29	6	Sioux Falls	Lake in the Hills, IL	FA-18
47	Turner, Ezekiel	LB	6-2	214	27	6	Washington	Pasadena, MD	FA-18
51	Barnes, Krys	LB	6-2	229	25	4	UCLA	Bakersfield, CA	UFA-23 (GB)
52	Dimukeje, Victor	LB	6-2	262	23	3	Duke	Baltimore, MD	D6a-21
97	Thomas, Cameron	LB	6-4	267	23	2	San Diego State	Carlsbad, CA	D3a-22
					DEEE	NSIVE	BACKS (9)	,	
13	Clark, Kei'Trel	CB	5-10	181	22	R	Louisville	Richmond, VA	D6a-23
20	Wilson, Marco	CB	6-0	191	24	3	Florida	Fort Lauderdale, FL	D00 25
22	Wallace, K'Von	S	5-11	205	26	4	Clemson	Highland Springs, VA	WV-23 (Phi)
24	Thomas V, Starling	CB	5-10	194	23	R	Alabama-Birmingham	Birmingham, AL	WV-23 (Det)
28	Knight, Qwuantrezz	S	6-0	199	26	1	UCLA	Gretna, FL	FA-23
32	Blount, Joey	S	6-1	201	24	2	Virginia	Atlanta, GA	FA-23
33	Hamilton Sr., Antonio	CB	6-0	195	30	8	South Carolina State	Johnston, SC	FA-21
34	Thompson, Jalen	S	5-11	190	25	5	Washington State	Downey, CA	SD5-19
36	Chachere, Andre	S	6-0	197	27	3	San Jose State	Fresno, CA	WV-23 (Phi)
					DEF	ENSIVE	ELINE (5)		
55	Stills, Dante	DL	6-4	286	23	R	West Virginia	Fairmont, WV	D6b-23
92	Strong, Kevin	DL	6-4	295	27	5	Texas-San Antonio	Cleveland, TX	UFA-23 (Ten)
93	Ledbetter, Jonathan	DL	6-4	282	26	2	Georgia	Tucker, GA	FA-21
95	Fotu, Leki	DL	6-5	334	25	4	Utah	West Valley City, UT	D4a-20
98	Lopez, Roy	DL	6-2	318	26	3	Arizona	Tempe, AZ	FA-23
					SD		STS (3)	I /	
5	Prater, Matt	К	5-10	201	39	17	Central Florida	Estero, FL	UFA-21 (Det)
5 12	Gillikin, Blake	P	6-2	196	25	3	Penn State	Atlanta, GA	FA-23
46	Brewer, Aaron	LS	6-5	232	33	12	San Diego State	Fullerton, CA	FA-23 FA-16
40	Diewei, Auron						San Diego State		17.10

CARDINALS HOW THEY WERE BUILT

YEAR	DRAFTEES (17)	FREE AGENTS (22)	TRADES (3)	WAIVERS (8)	SUP. DRAFT (1)
2015	OL D.J. Humphries (1)				
2016		LS Aaron Brewer (FA-16)			
2018		LB Dennis Gardeck (FA-18)			
		LB Ezekiel Turner (FA-18)			
2019					S Jalen Thompson (SD5-19)
2020	DL Leki Fotu (4)	OL Kelvin Beachum (FA-20)			
2021	LB Zaven Collins (1)	WR Greg Dortch (FA-21)	TE Zach Ertz (TR-21 Phi)		
	WR Rondale Moore (2)	CB Antonio Hamilton Sr. (FA-21)			
	CB Marco Wilson (4)	DL Jonathan Ledbetter (FA-21)			
	LB Victor Dimukeje (6a)	K Matt Prater (UFA-21 Det)			
2022	TE Trey McBride (2)	OL Will Hernandez (UFA-22 NYG)	WR Marquise Brown (TR-22 Bal)		
	LB Cameron Thomas (3a)				
	RB Keaontay Ingram (6a)				
	LB Jesse Luketa (7b)				
2023	OL Paris Johnson Jr. (1)	LB Krys Barnes (UFA-23 GB)	QB Joshua Dobbs (TR-23 Cle)	S Andre Chachere (WV-23 Phi)	
	LB BJ Ojulari (2)	S Joey Blount (FA-23)		OL Trystan Colon (WV-23 NYJ)	
	WR Michael Wilson (3)	RB Emari Demercado (FA-23)		TE Elijah Higgins (WV-23 Mia)	
	LB Owen Pappoe (5a)	OL Hjalte Froholdt (UFA-23 Cle)		OL Keith Ismael (WV-23 SF)	
	QB Clayton Tune (5b)	P Blake Gillikin (FA-23)		RB Tony Jones Jr. (WV-23 NO)	
	CB Kei'Trel Clark (6a)	S Qwuantrezz Knight (FA-23)		OL Carter O'Donnell (WV-23 Ind)	
	DL Dante Stills (6b)	DL Roy Lopez (FA-23)		CB Starling Thomas V (WV-23 Det)	
		WR Zach Pascal (UFA-23 Phi)		S K'Von Wallace (WV-23 Phi)	
		DL Kevin Strong (UFA-23 Ten)			
		TE Geoff Swaim (FA-23)			
		LB Kyzir White (UFA-23 Phi)			
		OL Elijah Wilkinson (UFA-23 Atl) LB Josh Woods (UFA-23 Det)			
		LD JUSH WUUUS (UFA-25 Del)			

As of	Octo	ber 10,	2023
-------	------	---------	------

			edia Relations Department ENSE	
WR	2 Marquise Brown			
LT	74 D.J. Humphries	61 Carter O'Donnell		
LG	65 Elijah Wilkinson	63 Trystan Colon		
С	72 Hjalte Froholdt	63 Trystan Colon		
RG	76 Will Hernandez	60 Keith Ismael		
RT	70 Paris Johnson Jr.	68 Kelvin Beachum		
TE	86 Zach Ertz	85 Trey McBride	87 Geoff Swaim	84 Elijah Higgins
WR	4 Rondale Moore	83 Greg Dortch		
WR	14 Michael Wilson	0 Zach Pascal		
QB	9 Joshua Dobbs	15 Clayton Tune		
RB	30 Keaontay Ingram	31 Emari Demercado	37 Tony Jones Jr.	
		DEF	ENSE	
DE	92 Kevin Strong	55 Dante Stills		
NT	95 Leki Fotu	98 Roy Lopez		
DE	93 Jonathan Ledbetter			
OLB	45 Dennis Gardeck	52 Victor Dimukeje	43 Jesse Luketa	
ILB	7 Kyzir White	51 Krys Barnes		
ILB	10 Josh Woods	47 Ezekiel Turner	44 Owen Pappoe	
OLB	25 Zaven Collins	97 Cameron Thomas	<u>18</u> BJ Ojulari	
СВ	13 Kei'Trel Clark	33 Antonio Hamilton Sr.		
СВ	20 Marco Wilson	24 Starling Thomas V		
S	34 Jalen Thompson	32 Joey Blount	28 Qwuantrezz Knight	
5	22 K'Von Wallace	36 Andre Chachere		
		SPECI	ALISTS	
К	5 Matt Prater			
Р	12 Blake Gillikin			
LS	46 Aaron Brewer			
н	12 Blake Gillikin			
KR	83 Greg Dortch			
PR	83 Greg Dortch			
		PRONUNCI	ATION GUIDE	

Joey Blount	Blunt	Keith Ismael	ish-MALE
Andre Chachere	SASH-er-ay	Qwuantrezz Knight	KWAN-trez
Kei'Trel Clark	KEY-trell	Jesse Luketa	loo-KETT-uh
Emari Demercado	ee-MAR-ee / dee-mer-CAH-doe	BJ Ojulari	oh-joo-LARR-ee
Victor Dimukeje	dee-moo-KAY-g	Owen Pappoe	PAPP-oh
Leki Fotu	LECK-ee / FOH-too	K'Von Wallace	KAY-von
Hjalte Froholdt	YELL-duh / FRO-holt	Kyzir White	KY-zeer

NOTE: Rookies are underlined

CARDINALS ALPHABETICAL ROSTER

NO.	NAME	POS	нт	wт	DOB	EXP	COLLEGE	HOMETOWN	HOW ACQ
51	Barnes, Krys	LB	6-2	229	4/2/1998	4	UCLA	Bakersfield, CA	UFA-23 (GB)
68	Beachum, Kelvin	OL	6-3	308	6/8/1989	12	SMU	Mexia, TX	FA-20
32	Blount, Joey	S	6-1	201	11/16/1998	2	Virginia	Atlanta, GA	FA-23
46	Brewer, Aaron	LS	6-5	232	7/5/1990	12	San Diego State	Fullerton, CA	FA-16
2	Brown, Marquise	WR	5-9	180	6/4/1997	5	Oklahoma	Hollywood, FL	TR-22 (Bal)
36	Chachere, Andre Clark, Kei'Trel	S CB	6-0 5-10	197 181	2/10/1996 3/19/2001	3 R	San Jose State Louisville	Fresno, CA Richmond. VA	WV-23 (Phi) D6a-23
13 25	Collins, Zaven	LB	5-10 6-4	260	5/19/1999	к 3	Tulsa	Hominy, OK	D0a-23 D1-21
63	Colon, Trystan	OL	6-3	320	3/23/1998	4	Missouri	Webb City, MO	WV-23 (NYJ)
31	Demercado, Emari	RB	5-9	215	1/20/1999	R	Texas Christian	Inglewood, CA	FA-23
52	Dimukeje, Victor	LB	6-2	262	11/18/1999	3	Duke	Baltimore, MD	D6a-21
9	Dobbs, Joshua	QB	6-3	220	1/26/1995	4	Tennessee	Alpharetta, GA	TR-23 (Cle)
83	Dortch, Greg	WR	5-7	175	5/29/1998	3	Wake Forest	Highland Springs, VA	FA-21
86	Ertz, Zach	TE	6-5	250	11/10/1990	11	Stanford	Danville, CA	TR-21 (Phi)
95	Fotu, Leki	DL	6-5	334	8/23/1998	4	Utah	West Valley City, UT	D4a-20
72 45	Froholdt, Hjalte Gardeck, Dennis	OL LB	6-5 6-0	310 232	8/20/1996 8/9/1994	4 6	Arkansas Sioux Falls	Svendborg, Denmark Lake in the Hills, IL	UFA-23 (Cle) FA-18
43 12	Gillikin, Blake	P	6-2	196	1/21/1998	3	Penn State	Atlanta, GA	FA-18 FA-23
33	Hamilton Sr., Antonio	ĊB	6-0	195	1/24/1993	8	South Carolina State	Johnston, SC	FA-21
76	Hernandez, Will	ŌĹ	6-3	332	9/2/1995	6	UTEP	Las Vegas, NV	UFA-22 (NYG)
84	Higgins, Elijah	TE	6-3	235	10/27/2000	R	Stanford	Austin, TX	WV-23 (Mia)
74	Humphries, D.J.	OL	6-5	307	12/28/1993	8	Florida	Union, SC	D1-15
30	Ingram, Keaontay	RB	6-0	221	10/26/1999	2	USC	Carthage, TX	D6a-22
60	Ismael, Keith	OL	6-3	310	7/25/1998	3	San Diego State	Oakland, CA	WV-23 (SF)
70	Johnson Jr., Paris	OL	6-6	313	7/3/2001	<u>R</u>	Ohio State	Cincinnati, Ohio	D1-23
37	Jones Jr., Tony	RB	5-11	224	11/24/1997	3	Notre Dame	St. Petersburg, FL	WV-23 (NO)
28 93	Knight, Qwuantrezz Ledbetter, Jonathan	S DL	6-0 6-4	199 282	10/10/1997 9/12/1997	1 2	UCLA Georgia	Gretna, FL Tucker, GA	FA-23 FA-21
93 98	Leobetter, Jonathan Lopez, Roy	DL	6-4 6-2	282 318	8/7/1997	2	Arizona	Tucker, GA Tempe, AZ	FA-21 FA-23
43	Luketa, Jesse	LB	6-3	253	1/15/1999	2	Penn State	Ottawa, Ontario	D7b-22
85	McBride, Trey	TE	6-4	246	11/22/1999	2	Colorado State	Fort Morgan, CO	D2-22
4	Moore, Rondale	WR	5-7	181	6/9/2000	3	Purdue	New Albany, IN	D2-21
61	O'Donnell, Carter	OL	6-5	313	12/23/1998	1	Alberta	Calgary, Alberta	WV-23 (Ind)
18	Ojulari, BJ	LB	6-2	248	4/5/2002	R	LSU	Marietta, GA	D2-23
44	Pappoe, Owen	LB	6-0	225	9/29/2000	R	Auburn	Lawrenceville, GA	D5b-23
0	Pascal, Zach	WR	6-2	215	12/18/1994	6	Old Dominion	Upper Marlboro, MD	UFA-23 (Phi)
5 55	Prater, Matt	K DL	5-10 6-4	201 286	8/10/1984 12/14/1999	17 R	Central Florida West Virginia	Estero, FL Fairmont, WV	UFA-21 (Det) D6b-23
55 92	Stills, Dante Strong, Kevin	DL	6-4 6-4	280	8/5/1996	к 5	Texas-San Antonio	Cleveland, TX	UFA-23 (Ten)
87	Swaim, Geoff	TE	6-4	260	9/16/1993	9	Texas	Chico, CA	FA-23
97	Thomas, Cameron	LB	6-4	267	7/1/2000	2	San Diego State	Carlsbad, CA	D3a-22
24	Thomas V, Starling	CB	5-10	194	1/25/2000	R	Alabama-Birmingham	Birmingham, AL	WV-23 (Det)
34	Thompson, Jalen	S	5-11	190	7/18/1998	5	Washington State	Downey, CA	SD5-19
15	Tune, Clayton	QB	6-3	220	3/23/1999	R	Houston	Carrollton, TX	D5a-23
47	Turner, Ezekiel	LB	6-2	214	6/9/1996	6	Washington	Pasadena, MD	FA-18
22	Wallace, K'Von	S	5-11	205	7/25/1997	4	Clemson	Highland Springs, VA	WV-23 (Phi)
7	White, Kyzir	LB	6-2	234	3/24/1996	6	West Virginia	Emmaus, PA	UFA-23 (Phi)
65 20	Wilkinson, Elijah Wilson, Marco	OL CB	6-6 6-0	314 191	2/10/1995 3/3/1999	7 3	Massachusetts Florida	Downingtown, PA Fort Lauderdale, FL	UFA-23 (Atl) D4-21
20 14	Wilson, Michael	WR	6-2	213	2/23/2000	R	Stanford	Simi Valley, CA	D3b-23
10	Woods, Josh	LB	6-1	236	7/1/1996	5	Maryland	Baltimore, MD	UFA-23 (Det)
	Reserve (11)				.,_,	-			
3	Baker, Budda	s	5-10	195	1/10/1996	7	Washington	Bellevue, WA	D2-17
91	Collier, L.J.	DL	6-2	291	9/12/1995	5	TCU	Munday, Texas	UFA-23 (Sea)
6	Conner, James	RB	6-1	233	5/5/1995	7	Pittsburgh	Erie, PA	UFA-21 (Pit)
71	Daley, Dennis	OL	6-6	326	8/7/1996	5	South Carolina	Columbia, S.C.	UFA-23 (Ten)
50	Elflein, Pat	OL	6-3	305	7/6/1994	7	Ohio State	Pickerington, OH	FA-23
24	Fenton, Rashad	CB	5-11	193	2/17/1997	5	South Carolina	Miami, FL	UFA-23 (Atl)
59	Gaines II, Jon	OL	6-4	303	5/24/1999	R	UCLA	Wauwatosa, WI	D4-23
39	Hembrough, Matt	LS	6-3	236	5/17/1999	R	Oklahoma State	Lisle, IL Sarasota, Ela	FA-23
32 41	Mack, Marlon Sanders, Myjai	RB LB	5-11 6-5	210 248	3/7/1996 7/12/1998	7 2	South Florida Cincinnati	Sarasota, Fla Jacksonville, FL	FA-23 D3b-22
<u>41</u> 94	Watkins, Carlos	DL	6-3	305	12/5/1993	7	Clemson	Forest City, NC	UFA-23 (Dal)
				200	, _, _, _, _, _, _, _, _, _, _, _, _,				
Practice 82	e Squad (16) Baccellia, Andre	WR	5-10	175	1/7/1997	2	Washington	Thousand Oaks, CA	FA-21
82 96	Baccellia, Andre Banks, Eric	DL	5-10 6-5	274	1/30/1998	2	Texas-San Antonio	Memphis, TN	FA-21 FA-22
90 66	Barton, Jackson	OL	6-7	302	8/8/1995	2	Utah	Park City, UT	UFA-23 (LV)
23	Clement, Corey	RB	5-10	220	11/2/1994	7	Wisconsin	Glassboro, NJ	FA-22
17	Davis, Kaden	WR	6-1	190	9/25/1998	1	Northwest Missouri State	Ellsworth, KS	FA-23
19	Driskel, Jeff	QB	6-4	235	4/23/1993	6	Louisiana Tech	Oviedo, FL	UFA-23 (Hou)
78	Hayes, Marquis	OL	6-5	318	2/14/1999	1	Oklahoma	St. Louis, MO	D7-22
79	Hoskins, Phil	DL	6-5	315	1/2/1997	3	Kentucky	Toledo, Ohio	FA-23
58 26	Maddox-Williams, Tyreek Price, Bobby	LB CB	6-0 6-3	228 208	10/28/1997 4/25/1998	1 3	Rutgers Norfolk State	Philadelphia, PA Virginia Beach, VA	FA-23 FA-23
26 81	Smith, Jeff	WR	6-3	195	4/25/1998 4/21/1997	5	Boston College	St. Petersburg, Fla.	FA-23 FA-'23
81 90	Stille, Ben	DL	6-4	296	11/12/1997	2	Nebraska	Ashland, NE	WV-23 (Cle)
38	White, Quavian	CB	5-8	187	6/12/2000	R	Georgia State	Greer, SC	FA-23
89	Whiteheart, Blake	TE	6-4	247	3/22/2000	R	Wake Forest	Winston-Salem, NC	FA-23
29	Williams, Damien	RB	5-11	229	4/3/1992	7	Oklahoma	San Diego, Calif.	FA-23
27	Wilson, Divaad	CB	6-0	195	1/26/2000	R	Central Florida	Miami, Fla.	FA-'23
Interna	tional Player Pathway/PS Exemption	(1)							
80	Seikovits, Bernhard	TE	6-5	262	7/24/1997	1	No College	Vienna, Austria	FA-21
Practice	e Squad/Injured Reserve (1)								
75	Howerton, Hayden	OL	6-3	300	2/11/1999	1	Southern Methodist	Katy, TX	WV-23 (NE)
	e/Non-Football Injury (1)				. ,				- \ '/
21	Williams, Garrett	DB	5-10	192	6/1/2001	R	Syracuse	Harrisburg, NC	D3a-23
		DB	0-10	192	0/1/2001	ň	Syracuse	Harrisburg, NC	U3d-23
Docomu	ed/Physically Unable to Perform (1)				0/7/4007	_			
1	Murray, Kyler	QB	5-10	207	8/7/1997	5	Oklahoma	Allen, TX	D1-19

CARDINALS NUMERICAL ROSTER

NO.	NAME	POS	нт	wт	DOB	EXP	COLLEGE	HOW ACQ
0	Zach Pascal	WR	6-2	215	12/18/1994	6	Old Dominion	UFA-23 (Phi)
2	Marguise Brown	WR	5-9	180	6/4/1997	5	Oklahoma	TR-22 (Bal)
4	Rondale Moore	WR	5-7	181	6/9/2000	3	Purdue	D2-21
5	Matt Prater	К	5-10	201	8/10/1984	17	Central Florida	UFA-21 (Det)
7	Kyzir White	LB	6-2	234	3/24/1996	6	West Virginia	UFA-23 (Phi)
9	Joshua Dobbs	QB	6-3	220	1/26/1995	4	Tennessee	TR-23 (Cle)
10	Josh Woods	LB	6-1	236	7/1/1996	5	Maryland	UFA-23 (Det)
12	Blake Gillikin	Р	6-2	196	1/21/1998	3	Penn State	FA-23
13	Kei'Trel Clark	CB	5-10	181	3/19/2001	R	Louisville	D6a-23
14	Michael Wilson	WR	6-2	213	2/23/2000	R	Stanford	D3b-23
15	Clayton Tune	QB	6-3	220	3/23/1999	R	Houston	D5a-23
18	BJ Ojulari	LB	6-2	248	4/5/2002	R	LSU	D2-23
20	Marco Wilson	CB	6-0	191	3/3/1999	3	Florida	D4-21
22	K'Von Wallace	S	5-11	205	7/25/1997	4	Clemson	WV-23 (Phi)
24	Starling Thomas V	CB	5-10	194	1/25/2000	R	Alabama-Birmingham	WV-23 (Det)
25	Zaven Collins	LB	6-4	260	5/19/1999	3	Tulsa	D1-21
28	Qwuantrezz Knight	S	6-0	199	10/10/1997	1	UCLA	FA-23
30	Keaontay Ingram	RB	6-0	221	10/26/1999	2	USC	D6a-22
31	Emari Demercado	RB	5-9	215	1/20/1999	R	Texas Christian	FA-23
32	Joey Blount	S	6-1	201	11/16/1998	2	Virginia	FA-23
33	Antonio Hamilton Sr.	CB	6-0	195	1/24/1993	8	South Carolina State	FA-21
34	Jalen Thompson	S	5-11	190	7/18/1998	5	Washington State	SD5-19
36	Andre Chachere	S	6-0	197	2/10/1996	3	San Jose State	WV-23 (Phi)
37	Tony Jones Jr.	RB	5-11	224	11/24/1997	3	Notre Dame	WV-23 (NO)
43	Jesse Luketa	LB	6-3	253	1/15/1999	2	Penn State	D7b-22
44	Owen Pappoe	LB	6-0	225	9/29/2000	 R	Auburn	D5b-23
45	Dennis Gardeck	LB	6-0	232	8/9/1994	6	Sioux Falls	FA-18
46	Aaron Brewer	LS	6-5	232	7/5/1990	12	San Diego State	FA-16
40	Ezekiel Turner	LB	6-2	214	6/9/1996	6	Washington	FA-18
51	Krys Barnes	LB	6-2	229	4/2/1998	4	UCLA	UFA-23 (GB)
52	Victor Dimukeje	LB	6-2	262	11/18/1999	3	Duke	D6a-21
55	Dante Stills	DL	6-4	286	12/14/1999	R	West Virginia	D6b-23
60	Keith Ismael	OL	6-3	310	7/25/1998	3	San Diego State	WV-23 (SF)
61	Carter O'Donnell	OL	6-5	313	12/23/1998	1	Alberta	WV-23 (Ind)
63	Trystan Colon	OL	6-3	320	3/23/1998	4	Missouri	WV-23 (NYJ)
<u>65</u>	Elijah Wilkinson	OL	6-6	314	2/10/1995	7	Massachusetts	UFA-23 (Atl)
68	Kelvin Beachum	OL	6-3	308	6/8/1989	, 12	SMU	FA-20
70	Paris Johnson Jr.	OL	6-6	313	7/3/2001	R	Ohio State	D1-23
70	Hjalte Froholdt	OL	6-5	310	8/20/1996	4	Arkansas	UFA-23 (Cle)
74	D.J. Humphries	OL	6-5	307	12/28/1993	8	Florida	D1-15
76	Will Hernandez		6-3	332	9/2/1995	6	UTEP	UFA-22 (NYG)
83	Greg Dortch	WR	0-5 5-7	552 175	5/29/1995	3	Wake Forest	FA-21
83 84	Elijah Higgins	TE	5-7 6-3	235	10/27/2000	S R	Stanford	WV-23 (Mia)
84 85	Trey McBride	TE	6-3 6-4	235 246	11/22/1999	к 2	Colorado State	D2-22
86	Zach Ertz	TE	6-5	240	11/10/1990	11	Stanford	TR-21 (Phi)
87	Geoff Swaim	TE	6-4	260	9/16/1993	9	Texas	FA-23
92	Kevin Strong	DL	6-4	200	8/5/1996	5	Texas-San Antonio	UFA-23 (Ten)
92 93	Jonathan Ledbetter	DL	6-4 6-4	295	9/12/1997	2	Georgia	FA-21
95 95	Leki Fotu	DL	6-4 6-5	282 334	8/23/1998	2 4	Utah	D4a-20
95 97	Cameron Thomas	LB	6-3 6-4	267	7/1/2000	4 2	San Diego State	D3a-22
<u>97</u> 98	Roy Lopez	DL	6-2	318	8/7/1997	3	Arizona	FA-23
Reserve	ed/Physically Unable to Perform (1)			•			
1	Kyler Murray	, QB	5-10	207	8/7/1997	5	Oklahoma	D1-19
		•	-	-		-		
	e/Non-Football Injury (1)	D D	F 10	102	6/1/2001	P	Surroquico.	
21	Garrett Williams HING STAFF	DB	5-10	192	6/1/2001	R	Syracuse	D3a-23
	1ING STAFF							

HEAD COACH: Jonathan Gannon

ASSISTANTS:

ASSISTANTS: Jeff Rodgers (Asst. Head Coach/Special Teams Coordinator), Drew Petzing (Offensive Coordinator), Nick Rallis (Defensive Coordinator), Drew Terrell (Passing Game Coordinator/Wide Receivers), Klayton Adams (Offensive Line), Kenny Bell (Director, Football Strategy), Jason Benguche (Asst. Strength & Conditioning), Ronald Booker (Defensive Quality Control), Chris Cook (Asst. Offensive Line), Autry Denson (Running Backs), Everrett Gathron (Asst. Strength & Conditioning), Blaine Gautier (Bill Bidwill Fellowship), Derrick LeBlanc (Defensive Line), Evan Marcus (Head Strength & Conditioning), Buddy Morris (Senior Conditioning Coordinator), Mark Naylor (Asst. Strength & Conditioning), William Peagler (Asst. Defensive Line), Jay Razzano (Coaching Asst.), Rob Rodriguez (Outside Linebackers), Kyle Sammons (Sports Science Coordinator/Asst. Strength & Conditioning), Brandon Schwab (Asst. to the Head Coach), Connor Senger (Offensive Quality Control), Sam Sewell (Asst. Special Teams), Sam Siefkes (Linebackers), Ryan Smith (Cornerbacks), Ben Steele (Tight Ends), Shea Thompson (Director, Football Performance), Patrick Toney (Defensive Backs), Spencer Whinple (Pass Game Specialist). Israel Woolfork (Ouarterbacks) Whipple (Pass Game Specialist), Israel Woolfork (Quarterbacks)

				Ì	20	2023 NFI		TAND	SDNI	AND	O SCH	STANDINGS AND SCHEDULE	Ш Ш							
				>									>							
Div Conf	Conf			Wk 2	Wk 3	-		Wk 6	Wk 7	Wk 8	_	0	Wk 11	Wk 12	Wk 13	Wk 14	WK 15	Wk 16	Wk 17	Wk 18
4-0	4-0			MIN	at TB	-1	~	at NYJ	MIA	at WSH	DAL	ВҮЕ	at KC	BUF	SF	at DAL	at SEA	ΝΥG	ARI	at NYG
σ	1-2			<u>LYN</u>	at ARI	NE			ВҮЕ	LAR		ЛУG	at CAR	WSH	SEA	ΡΗΙ	at BUF	at MIA	DET	at WSH
0 0-1 1-2 <u>ARI</u>	1-2			at DEN	BUF	at PHI	EH	at ATL	at NYG	ΡΗΙ	at NE	at SEA	ΝΥG	at DAL	MIA	BYE	at LAR	at NYJ	SF	DAL
0 0-1 1-3 DAL	1-3			at ARI	at SF	SEA	at MIA	at BUF	WSH	ΓΥN	at LV	at DAL	at WSH	NE	BYE	GB	at NO	at PHI	LAR	PHI
F Div Conf Wk1		f Wk 1		Wk 2	Wk 3	Wk 4	Wk 5	Wk 6	Wk 7	Wk 8	Wk 9	Wk 10	Wk 11	Wk 12	Wk 13	Wk 14	Wk 15	Wk 16	Wk 17	Wk 18
0 1-0 3-1 at KC	3-1	at KC		SEA	ATL	at GB	CAR		at BAL	۲۷	BYE	at LAC	CHI	GB	at NO	at CHI	DEN	at MIN	at DAL	MIN
0 1-1 2-2 at CHI	2-2	at CHI		at ATL	NO	DET	at LV	BYE	at DEN	MIN	LAR	at PIT	LAC	at DET	KC	at NYG	TB	at CAR	at MIN	CHI
0 0-1 1-2 GB	1-2			at TB	at KC	DEN	at WSH	MIN	۲۷	at LAC	at NO	CAR	at DET	at MIN	BYE	DET	at CLE	ARI	ATL	at GB
0 0-0 1-2 TB	1-2			at PHI	LAC	at CAR		at CHI	SF	at GB	at ATL	NO	at DEN	CHI	BYE	at LV	at CIN	DET	GB	at DET
F Div Conf Wk1	Conf			Wk 2	Wk 3	Wk 4	Wk 5	Wk 6	Wk 7	Wk 8	Wk 9	Wk 10	Wk 11	Wk 12	Wk 13	Wk 14	Wk 15	Wk 16	Wk 17	Wk 18
0 0-0 2-1 at MIN	2-1			E	ΡΗΙ	at NO	BYE	DET	ATL	at BUF	at HOU	TEN	at SF	at IND	CAR	at ATL	at GB	JAX	NO	at CAR
0 1-0 2-1 CAR	2-1			<u>G</u> B	at DET	at JAX	NOH	WSH	at TB	at TEN	MIN	at ARI	BYE	NO	at NYJ	TΒ	at CAR	IND	at CHI	at NO
0 1-1 1-2 <u>TEN</u>	1-2			at CAR	at GB	TB	at NE a	at HOU	JAX	at IND	CHI	at MIN	BYE	at ATL	DET	CAR	ΒΥN	at LAR	at TB	ATL
0 0-2 0-5 at ATL	0-5			NO	at SEA	MIM	at DET	at MIA	ВҮЕ	ПОН	IND	at CHI	DAL	at TEN	at TB	at NO	ATL	GB	at JAX	ΤB
r Div Conf Wk1	Conf			Wk 2	Wk 3	Wk 4	Wk 5	Wk 6	Wk 7	Wk 8	Wk 9	Wk 10	Wk 11	Wk 12	Wk 13	Wk 14	Wk 15	Wk 16	Wk 17	Wk 18
0 2-0 4-0 at PIT	4-0			at LAR	NYG	ARI	DAL		at MIN			at JAX	TB	at SEA	at PHI	SEA	at ARI	BAL	at WSH	LAR
0 0-1 3-1 LAR	3-1			at DET	CAR	at NYG	BYE	at CIN	ARI	CLE	at BAL	WSH	at LAR	SF	at DAL	at SF	ΗH	at TEN	PIT	at AR
0 1-1 1-2 at SEA	1-2			SF	at CIN	at IND	IHI	ARI	PIT	at DAL	at GB	ВҮЕ	SEA	at ARI	CLE	at BAL	WSH	NO	at NYG	at SF
0 0-1 1-3 at WSH	1-3			NYG	DAL	at SF	CIN	at LAR	at SEA	BAL	at CLE	ATL	at HOU	LAR	at PIT	ВҮЕ	SF	at CHI	at PHI	SEA
r Div Conf Wk1				Wk 2	Wk 3	Wk 4	Wk 5	Wk 6	Wk 7	Wk 8	Wk 9	Wk 10	Wk 11	Wk 12	Wk 13	Wk 14	Wk 15	Wk 16	Wk 17	Wk 18
0 1-1 3-1 at LAC	3-1			at NE	DEN	at BUF	DYG	CAR	at PHI	NE	at KC	ВҮЕ	۲۷	at NYJ	at WSH	TEN	ΓλΝ	DAL	at BAL	BUF
0 1-1 2-2 at NYJ	2-2				at WSH	MIA	JAX	DYG	at NE	TB	at CIN	DEN	ΓλΝ	at PHI	BΥE	at KC	DAL	at LAC	NE	at MIA
0 1-1 2-2 <u>BUF</u>	2-2			at DAL	NE	N N N	at DEN	IHI	ВҮЕ	at NYG	LAC	at LV	at BUF	MIA	ATL	ПОН	at MIA	WSH	at CLE	at NE
0 1-1 1-1 PHI	1-1			MIA	at NYJ	at DAL	NO	at LV	BUF	at MIA	WSH	IND	ВҮЕ	at NYG	LAC	at PIT	KC	at DEN	at BUF	ſλΝ
r Div Conf Wk1	Conf			Wk 2	Wk 3	Wk 4	Wk 5	Wk 6	Wk 7	Wk 8	Wk 9	Wk 10	Wk 11	Wk 12	Wk 13	Wk 14	Wk 15	Wk 16	Wk 17	Wk 18
0 2-0 3-1 SF	3-1	SF		CLE	at LV	at HOU	BAL		at LAR	XAL	TEN	GB	at CLE	at CIN	ARI	NE	at IND	CIN	at SEA	at BAL
0 2-1 3-2 HOU	3-2			at CIN	IND	at CLE	at PIT	at TEN	DET	at ARI		CLE	CIN	at LAC	BΥE	LAR	at JAX	at SF	MIA	PIT
2-2	2-2			at PIT	TEN	BAL	ВҮЕ	SF	at IND	at SEA		at BAL	PIT	at DEN	at LAR	JAX	CHI	at HOU	ſλN	at CIN
0 0-2 0-3 at CLE	0-3			BAL	<u>LAR</u>	at TEN	<u>at ARI</u>	SEA	ВҮЕ	at SF	BUF	ПОН	at BAL	РIТ	at JAX	IND	MIN	at PIT	at KC	CLE
r Div Conf Wk1	Conf			Wk 2	Wk 3		Wk 5	Wk 6	Wk 7	Wk 8		Wk 10	Wk 11	Wk 12	Wk 13	Wk 14	Wk 15	Wk 16	Wk 17	Wk 18
0 1-1 2-2 at IND	2-2			KC	ПОН	ATL	at BUF	IND	at NO	at PIT	BYE	SF	TEN	at HOU	CIN	at CLE	BAL	at TB	CAR	at TEN
0 2-1 3-1 JAX	3-1			at HOU	at BAL	LAR	TEN	at JAX	CLE	NO	at CAR	at NE	ВҮЕ	TB	at TEN	at CIN	PIT	at ATL	۲۷	NOH
0 1-1 2-2 at BAL	2-2			IND	at JAX	PIT	at ATL	NO	ВҮЕ	at CAR	TB	at CIN	ARI	JAX	DEN	at NYJ	at TEN	CLE	TEN	at IND
0 0-1 2-2 at NO	2-2			LAC	at CLE	CIN	at IND	BAL	ВҮЕ	ATL	at PIT	at TB	at JAX	CAR	IND	at MIA	ПОН	SEA	at HOU	JAX
r Div Conf Wk1	Conf		ч	Wk 2	Wk 3	Wk 4	Wk 5	Wk 6	Wk 7	Wk 8	Wk 9	Wk 10	Wk 11	Wk 12	Wk 13	Wk 14	Wk 15	Wk 16	Wk 17	Wk 18
0 0-0 2-0 DET	2-0			at JAX	CH	at NYJ	at MIN	DEN	LAC	at DEN	MIA	ВҮЕ	IHI	at LV	at GB	BUF	at NE	۲۷	CIN	at LAC
0 1-0 1-2 MIA	1-2			at TEN	at MIN		BYE	DAL	at KC	CHI	at NYJ	DET	at GB	BAL	at NE	DEN	at LV	BUF	at DEN	KC
0 1-1 1-3 at DEN	1-3			at BUF	PIT	at LAC	<u>G</u> B	NE	at CHI	at DET		١٧	at MIA	КС	ВҮЕ	MIN	LAC	at KC	at IND	DEN
0 0-1 0-3 LV	1 0-3 LV	L<		WSH	at MIA	at CHI	ſλΝ	at KC	GB	KC	BYE	at BUF	MIN	CLE	at HOU	at LAC	at DET	NE	LAC	at LV

Bolded and Underlined Opponent - win Italics - Tie *Clinched Playoff Berth **Clinched Division Title ***Clinched First-Round Bye