



ARIZONA CARDINALS (6-6) VS. **NEW YORK GIANTS (5-7)** MetLife Stadium | December 13, 2020 | 11:00 AM



THIS WEEK'S PREVIEW

In their fourth and final regular season trip to the East Coast, Arizona travels to New Jersey to face the Giants in the Cardinals second visit to MetLife Stadium this season. Arizona defeated the Jets 30-10 at the venue in Week 5.

A victory this week would give the Cardinals road wins over the Giants and Jets in a single season for just the second time (1975). That feat won't be easy, as Arizona squares off against a Giants team that has won four straight while allowing just six offensive TDs in that stretch. Their most recent win came last week when they knocked off the Seahawks 17-12 in Seattle. The 12 points represented a season-low for Seattle.

Sunday's game between the Cardinals and Giants is the 128th all-time meeting between the teams in a series that dates back to 1926. It is Arizona's third-oldest rivalry (Chicago - 1920; Green Bay - 1921) and the Cardinals have faced the Giants more times than any other NFL franchise.

Arizona has had success on the road against the Giants of late. The Cardinals have won three in a row dating back to 2009 and have won both games against the Giants at MetLife Stadium since the venue opened in 2010. In the 94-year history of the series, the Cardinals have never won four consecutive road games against the Giants.

This weekend's game could represent the second meeting between a pair of second-year signal-callers in Arizona QB **Kyler Murray** and Giants QB Daniel Jones. Murray - the #1 overall pick in the 2019 NFL Draft - was selected by Arizona just an hour before the Giants drafted Jones with the #6 overall pick. They were the first two QBs drafted in 2019 and they squared off as rookies last season when the Cardinals defeated the Giants 27-21 at MetLife Stadium.

Looking to put pressure on Jones this week will be a pair of former Giants: LBs Markus Golden and Devon Kennard. Just 52 days after being traded from New York to Arizona, Golden will face his former team - and teammate - for the first time. Kennard was drafted by New York in the fifth round (174th overall) of the 2014 NFL Draft and spent his first four seasons (2014-17) with the Giants.

A key factor for the Cardinals on Sunday will be the continued success of WR DeAndre Hopkins and RB Chase Edmonds while playing at MetLife Stadium. Hopkins has 417 receiving yards and three TDs in three games at the venue and posted 100+ receiving yards in all three contests. Edmonds - a record-setting RB at Fordham who played his home games at Jack Coffey Field in the Bronx - has four of his seven career rushing TDs at MetLife Stadium. All four of those TDs covered 20+ yards.

Following this week's game against the Giants, the Cardinals return home to face another NFC East opponent in the Philadelphia Eagles. Arizona then plays its final two regular season games against division foes (vs. 49ers in Week 16; at Rams in Week 17). The Giants remain home as they host the Browns.

GAME RELEASE INDEX

<u>Page</u> 2-3 4	<u>Contents</u> Cardinals-Giants Series By The Numbers / What To Look For / Cardinals Media Info	 WR D It marks ceptions
- 5-10 10 11-14	2020 Season Highlights / Murray / Hopkins / Kirk / Baker Season Award Winners - Baker, Hopkins and Murray Larry Fitzgerald Highlights	LB De took dow the conterval of the
15-16 17 18-19	DeAndre Hopkins Highlights Cards Leadership / Michael Bidwill / Steve Keim / Social Justice Initiatives Defensive Highlights / Peterson / Hicks / Special Teams	games (2 • RB Ch four TD r
20-21 23-24 25-67	Cardinals COVID-19 Relief Efforts Individual Player Notes Rosters / Depth Chart / Transactions / 2020 Statistics	 at MetLi After 94 tackle

ARIZONA CARDINALS - 2020 SCHEDULE

Regular Season							
Date	Opponent	Location	AZ Time				
Sep. 13	@ San Francisco	Levi's Stadium	W, 24-20				
Sep. 20	WASHINGTON	State Farm Stadium	W, 30-15				
Sep. 27	DETROIT	State Farm Stadium	L, 23-26				
Oct. 4	@ Carolina	Bank of America Stadium	L 21-31				
Oct. 11	@ N.Y. Jets	MetLife Stadium	W, 30-10				
Oct. 19	@ Dallas+	AT&T Stadium	W, 38-10				
Oct. 25	SEATTLE~	State Farm Stadium	W, 37-34 (OT)				
	- BYE-						
Nov. 8	MIAMI	State Farm Stadium	L, 31-34				
Nov. 15	BUFFALO	State Farm Stadium	W, 32-30				
Nov. 19	@ Seattle#	CenturyLink Field	L, 21-28				
Nov. 29	@ New England	Gillette Stadium	L, 17-20				
Dec. 6	L.A. RAMS	State Farm Stadium	L, 28-38				
Dec. 13	@ N.Y. Giants	MetLife Stadium	11:00 AM				
Dec. 20	PHILADELPHIA	State Farm Stadium	2:05 PM				
Dec. 26	SAN FRANCISCO [^]	State Farm Stadium	2:30 PM				
Jan. 3	@ L.A. Rams*	SoFi Stadium	2:25 PM				
ECON A							

PN Monday Night Football

~ NBC Sunday Night Football # FOX/NFL Network/Amazon Thursday Night Football

Airs nationally on Amazon and Twitch Subject to flexible scheduling decisions

#AZvsNYG - WEEK 14 HIGHLIGHTS

 The Cardinals head to New York to face the Giants in Week 14 in the 128th alltime meeting between the teams dating back to 1926. It is the Cardinals thirdoldest rivalry (Chicago, Green Bay) and Arizona has faced the Giants more times than any other NFL franchise

· Last week Arizona scored three second-half TDs against a Rams team that hadn't allowed more than one second-half TD in their previous 11 games - and just two all season. On Sunday, the Cardinals will face a Giants team that has won four straight while allowing just six total offensive TDs in that stretch.

After throwing three TD passes last week against the Rams, QB Kyler Murray now has 22 passing TDs and 10 rushing TDs in 2020. He is just the third different player in NFL history with 20+ passing TDs and 10+ rushing TDs in a season and first player in league history to have done so in the first 12 games of a season.

 TE Dan Arnold hauled in two TD catches last week, including a 59-yard TD reception in the first quarter. It was the longest TD catch by a Cardinals TE since Hall of Famer Jackie Smith had a 68-yarder from Gary Cuozzo on 11/12/72 at Dallas.

DeAndre Hopkins has 85 receptions for 1,019 yards and five TDs in 2020. his sixth career 1,000-yard campaign and fourth in a row. Hopkins' 85 res rank third in the NFL behind WRs Keenan Allen (90) and Stefon Diggs (90).

ennis Gardeck posted his third sack of the season last week when he wn Rams QB Jared Goff. Gardeck played just three defensive snaps in test. The third-year special teams standout recorded his 3.0 sacks in two (2 @ NYJ; 1 vs. LAR) in which he played a combined 13 defensive snaps.

hase Edmonds has played two career games at MetLife Stadium and had or uns of 20+ yards in those outings. Edmonds has four TDs in two games ife Stadium and seven TDs in his other 39 career games.

posting 12 tackles last week, S Budda Baker leads the Cardinals with es in 2020. That ranks second among NFL DBs (Bills S Jordan Poyer - 96).

BROADCAST INFORMATION



Television: FOX / Play-By-Play: Kenny Albert Analyst: Jonathan Vilma Sideline: Shannon Spake Cardinals Radio: Arizona Sports 98.7 FM / Play-Blay: Dave Pasch Analyst: Ron Wolfley Sideline: Paul Calvisi Cardinals Spanish Radio: KHOV 105.1 FM / Play-By-Play: Luis Hernandez Analyst: Rolando Cantu



CARDINALS-GIANTS CONNECTIONS

GIANTS CONNECTIONS

Cardinals LB **Markus Golden** played seven games for the Giants this season before being traded to the Cardinals in Week 7.

Cardinals LB Devon Kennard was selected by the Giants in the fifth round (174th overall) of the 2014 NFL Draft and played 52 games (35 starts) in four years (2014-17) for New York.

Cardinals OL Justin Pugh was drafted by the Giants in the first round (19th overall) of the 2013 NFL Draft and started all 63 games played in five seasons (2013-17) with the team.

Cardinals LBs coach **Bill Davis** held the same position for the Giants in 2004. Cardinals Offensive Assistant Don Shumpert spent the 2018 season with the Giants in the same role.

Cardinals CBs coach Greg Williams spent training camp with the Giants in 1999.

Cardinals TE Maxx Williams' father, Brian, played on the Giants offensive line from 1989-99.

Cardinals Director of Player Personnel Quentin Harris spent the 2006 training camp with the Giants. Harris was a four-year starter at free safety for Svracuse from 1998-2001.

Cardinals Director of Football Administration Matt Harriss spent 10 seasons (2006-2015) in the Giants football operations department.

CARDINALS CONNECTIONS

Giants RB Alfred Morris appeared in one game for the Cardinals in 2019.

Giants RB Elijhaa Penny played all 16 games for the Cardinals during the 2017 season.

Giants TEs coach Freddie Kitchens served on the Arizona offensive coaching staff from 2007-17. Kitchens spent more seasons with the Cardinals (11) than any other assistant coach in franchise history. Hired as a TEs coach in 2007, he spent six seasons in that position before taking over as QBs coach in 2013. During his final season with Arizona in 2017, Kitchens was the Cardinals RBs coach.

Giants CB Brandon Williams played for Arizona from 2016-18.

Giants Asst. DBs coach Anthony Blevins was a coaching assistant/special teams for the Cardinals from 2013-17

Giants Asst. Coach - Special Projects and Situations Amos Jones was the Cardinals Special Teams Coordinator from 2013-17.

Giants WRs coach Tyke Tolbert served in the same capacity for the Cardinals during the 2003 season.

NEW YORK/NEW JERSEY CONNECTIONS

Cardinals RB Chase Edmonds was a college standout at Fordham (2014-17) A three-time consensus All-American, he closed out his career as the Patriot League all-time leading rusher and ranked fifth in NCAA FCS history with 5,862 career rushing yards.

Cardinals OL Justin Pugh played at Syracuse and hails from Holland, PA, about 80 miles from East Rutherford, NJ.

Cardinals LB **Haason Reddick** is a native of Camden, NJ and was awarded a Key to the City in a ceremony aboard the Battleship New Jersey the week he was drafted (2017).

Cardinals LB Kylie Fitts' father, Matt, pitched in the New York Mets system.

Cardinals Bill Bidwill Fellowship/QBs coach Jordan Hogan is from Lockport, NY and was a WR at the College of Brockport.

Cardinals Offensive Quality Control coach **Jim Dray** is a Paramus, NJ native and starred at Bergen Catholic (Oradell, NJ) High School where he was an All-State selection in his junior and senior seasons.

Cardinals VP of Football Operations and Facilities Matt Caracciolo is from Oceanside, NY and attended Ithaca College. He earned a master's degree from Syracuse University while serving as a administrative graduate assistant.

ARIZONA CONNECTIONS

Giants Asst. Special Teams coach Tom Quinn played college football at the University of Arizona from 1986-90.

Giants LB **Blake Martinez** is a Tucson, AZ native and attended Mountain View (Mesa), Santa Rita (Tucson) and Canyon Del Oro (Oro Valley) High Schools. Martinez was a two-time Southern Arizona Player of the Year and PrepStar All-West Region.

Giants WR Golden Tate was drafted by the Arizona Diamondbacks in the 42nd round of the 2007 MLB Draft.

PRO/COLLEGE CONNECTIONS Giants WR Golden Tate played for the Eagles with Cardinals LB Jordan Hicks in 2018 and played for Seattle with Cardinals OL J.R. Sweezy from 2012-13.

Giants RBs coach **Burton Burns** (2007-17) served as the RBs coach at Alabama while Cardinals RB **Kenyan Drake** (2012-15) played for the Crimson Tide. The program won two BCS National Championship during their time together.

Cardinals LB Isaiah Simmons played at Clemson with Giants RB Wayne Gallman in 2016 and Giants DL Dexter Lawrence from 2016-18.

Cardinals OL Kelvin Beachum (2017-19) and Giants DL Leonard Williams (2015-19) played together for the Jets.

Giants WR Dante Pettis (2014-17) played alongside Cardinals S Budda Baker (2014-16), CB Byron Murphy Jr (2017-18) and LB Ezekiel Turner (2015-17) at Washington.

CARDS VS. GIANTS - SERIES BREAKDOWN

Sunday's game between the Car-dinals and Giants is the 128th alltime meeting between the two teams in a series that dates back to 1926. It is the Cardinals thirdoldest rivalry (Chicago, Green Bay) and the Cardinals have faced the Giants more times than any other NFL franchise.

Between 1950 and 2001, the Cardinals and Giants played twice a year (except in 1968 and 1982) as members of the NFC

East before the Cardinals joined the NFC West in the division realignment in 2002.

This week's meeting marks the 10th time the two teams have faced off since the Cardinals joined the NFC West in 2002, with Arizona holding a 6-3 advantage in the previous nine matchups. The Cardinals have won four of the last five games against the Giants.

Arizona has won its last three road games against the Giants, including a 27-21 victory in Week 7 last season. Arizona is 3-1 all-time at MetLife Stadium, with a 2-0 record against the Giants and a 1-1 record against the Jets.

CARDS-GIANTS REGULAR SEASON SERIES

- Overall Regular Season Series: 45-80-2
- Cardinals on the road at NYG: 22-48-0
- First Meeting: 11/7/26 @ NY Giants, L, 20-0
- Last Meeting: 10/20/19 @ NY Giants, W, 27-21
- Last Cardinals Road Win: 10/20/19 @ NY Giants, W, 27-21 •

ANOTHER VISIT TO METLIFE

This week's matchup vs. the Giants marks the Cardinals second game at MetLife Stadium in a span of 10 weeks: @ NY Jets in Week 5.

Prior to 2020, the last time the Cardinals played two road games at the same venue in a regular season was in 1999 at Giants Stadium, also against the Jets and Giants



Combined with their Week 7 trip to face the Giants last season, it represents the Cardinals third game at MetLife Stadium in the last two seasons.

Having defeated the Jets 30-10 in Week 5 earlier this season, a victory over the Giants this week would give the Cardinals road wins against both the Giants and Jets for just the second time (1975).

Arizona has victories over both New York teams it has faced this season. In addition to the win over the Jets, the Cardinals also defeated the Bills 32-30 in Week 10. With a win over the Giants on Sunday, Arizona would have a win against all three New York teams in a single season for just the second time ever (1971).

SEASON STATISTICS

Statistic Points Scored/Game Points Allowed/Game Yards/Play Yards/Play Allowed 3rd Down Pct. 4th Down Pct. 3rd Down Pct. Allowed 4th Down Pct. Allowed Scoring Drives TDs Scored TDs Allowed **Rushing TDs** Passing TDs Rushing TDs Allowed Passing TDs Allowed Sacked/Yards Lost Fumbles/Lost Field Goals Made Total Yards/Game Opp. Total Yards/Game Rushing Yards/Game Opp. Rushing Yards/Game Passing Yards/Game Opp. Passing Yards/Game Turnover Ratio Average Time of Possession

AZ 27.7 24.7 5.8 5.39 43.0 73.3 42.6 60.0 57 41 33 19 22 20/121 13/5 16/22 389.4 359.9 150.6 123.0 238.8 236.9 Even 28:22	Rank 9 14 9 13 t-13 6 20 21 10 t-5 t-13 t-5 t-13 t-2 t-11 t-15 9 t-8 t-24 6 18 4 22 19 16 t-17 28	NYG 19.3 22.1 5.0 5.37 39.9 75.0 42.1 64.3 46 22 29 11 9 10 17 33/184 12/7 26/27 311.8 339.0 119.8 96.7 192.1 242.3 +3 29:54	Rank 30 9 28 11 20 t-4 19 25 t-26 31 t-15 31 t-10 t-7 t-25 t-21 3 10 11 4 29 18 t-12 20
--	--	---	---

MURRAY VS. JONES - ROUND 2

Sunday's game could serve as the second meeting between between Cardinals QB Kyler Murray and Giants QB Daniel Jones in the last two seasons

Murray - the #1 overall pick in the 2019 NFL Draft - was selected by Arizona just an hour before the Giants drafted Jones with the #6 overall pick. They were the first two QBs drafted in 2019 and they squared off as rookies last season when the Cardinals defeated the Giants 27-21 in Week 7 at MetLife Stadium.



Murray and Jones - NFL Statistics (2019-20)									
Player	Gms	Cmp/Att	Pct.	Yds	TĎ	Rate	Rush	Yds	TD
Murray	28	634/968	65.5	6,709	42	90.5	195	1,209	14
Jones	24	512/820	62.4	5,362	32	83.7	100	682	3

Below is breakdown of Murray and Jones' statistics by game:

Murray & Jones Statistical Game Breakdown (Career) Jones rray

iviuitay & Julies Statistical C	Janie
Statistic	Mu
300 Yards Passing	7
100+ Passer Rating	8
2+ TD Passes	15
3+ TD Passes	6
50+ Rush Yards	11
1+ Rushing TD	12
2+ Total TDs (Pass & Rush)	19

ROOKIE SEASON HIGHLIGHTS

83 42

8

• Murray started all 16 games as a rookie last season, completing 349-of-542 pass attempts (64.4%) for 3,722 yards, 20 TDs, 12 INTs and an 87.4 passer rating. He also rushed for 544 yards and 4 TDs on 93 carries. He established franchise rookie records for passing yards, TD passes, completions and attempts on his way to winning NFL Offensive Rookie of the Year honors.

• Jones played in 13 games in 2019 and set franchise rookie records with 459 pass attempts, 284 completions, 3,027 yards and 24 TDs. The former records had all stood since Charley Conerly set them in 1948.

• Both Murray and Jones posted five games with 300+ passing yards in 2019. They are two of just four rookies in NFL history to have at least five 300-yard outings, joining Justin Herbert (6) and Andrew Luck (6).

PUGH INVESTS IN HIS NY/NJ ROOTS

Cardinals OL Justin Pugh grew up in Holland, PA, located just 80 miles from East Rutherford where the Giants play their home games at MetLife Stadium. After attending Syracuse - where he earned All-American honors - Pugh was drafted by the Giants in the first round (19th overall) of the 2013 NFL Draft.

Upon entering the league, Pugh moved to Hoboken on the New Jersey side of the Hudson River where he discovered Tony Boloney's, a local restaurant chain that features creative pizzas and sandwiches. He became a fan of the unique menu and was approached about investing in the company. Pugh, a finance major at Syracuse, initially declined, but in 2018, he reconsidered and now owns a 5 percent stake in the restaurant's holding company as well as a piece of two of the four brick-and-mortar stores in New Jersey.

"When I was in New Jersey, I used to have this pizza place all the time - Tony Boloney's." He said, "I had a chance to invest when they were expanding and putting one in Jersey City right near where I lived, so I had to jump at the opportunity.

It was the first investment outside of traditional bonds for the self-proclaimed "carboholic," who knows the product and industry well. "I love the product, so I think anytime you can get behind product and you actually love it, it's a no-brainer," Pugh told ESPN in 2019.

AN UNLIKELY FRIENDSHIP

Having spent much of his life in the New York/ New Jersey area, Pugh holds many strong ties in the region. One long-lasting friendship that caught national attention for its unusual origins is with an elderly widower who lived next door in an apartment complex during Pugh's time with the Giants.

The two met when William "Bill" Brown - the neighbor - struggling with health issues and unable to pay the rent on the apartment he had lived in for over 30 years, wrote Pugh a letter asking for help.

"I guess it was kind of crazy, like this guy left a note on my back gate and then literally within an hour I was writing him a check to pay his rent," Pugh said in a video documenting their friendship. "It wasn't

going to hurt me and set me back and I was able to help someone stay in their home who's been there for nearly 30 years; I thought it was just a no brainer. Something you don't even think about twice.

From that time forward, the two became close friends and remain so to this day - despite the 40-year age gap between them. "Right now I would probably be homeless if it wasn't for him," Brown claimed.

LIGHTING IT UP IN THE APPLE

In three career games at MetLife Stadium, WR De-Andre Hopkins has 22 receptions for 417 yards and three TDs. He posted 100+ receiving yards in all three games.

In Week 5 against the Jets earlier this season, Hopkins had six catches for 131 yards, including a 37vard TD reception.

Hopkins Career Games at MetLife Stadium

Date	Rec	Yds	Avg.	TD (Dist)
10/11/20 @ NYJ	6	131	21.8	1 (37)
12/15/18 @ NYJ	10	170	17.0	2 (45, 14)
9/21/14 @ NYG	6	116	19.3	0`´´
Totals	22	417	18.9	3



In two career games against the Giants, he has 12 receptions for 202 yards, including a 116-yard performance at MetLife Stadium in 2014.

With 100+ receiving yards against the Giants on Sunday, Hopkins would become the first Cardinals player since Mel Gray in 1975 to have 100+ receiving yards in a road stadium multiple times in a single season. Gray had 187 receiving yards against the Giants (Week 6) and 116 yards against the Jets (Week 10) at Shea Stadium that season.

EDMONDS' SUCCESS AT METLIFE STADIUM

RB Chase Edmonds had a record-setting career at Fordham, playing his home games at Jack Cof-fey Field in the Bronx, just 18 miles from MetLife Stadium. Since coming to the NFL in 2018, Ed-monds has twice played at MetLife Stadium and he recorded four TD runs of 20+ yards in those two contests.

In his first return to the area as a pro - in Week 7 of the 2019 season against the Giants - he posted career-highs in scrimmage yards (150), rushing yards (126) and TDs (3). <u>His three rushing TDs</u> covered 20, 20 and 22 yards, becoming the just the sixth player in NFL history with three rushing TDs of 20 yards in a game. TDs of 20+ yards in a game.



NFL History - Most Rushing TDs of 20+ Yards (Game) TĎs 3

333

3 3

Player (Team) Chase Edmonds (AZ) Doug Martin (TB) Adrian Peterson (Min) Clinton Portis (Den) Mercury Morris (Mia) Ernie Caddel (Det)

 Opponent

 10/20/19 @ NY Giants

 11/4/12 @ Oakland

 10/14/07 @ Chicago

 12/7/03 vs. Kansas City

 9/30/73 vs. New England

 9/20/35 vs. Philadelphia

Edmonds is one of just four players from a visiting team to score at least three rushing TDs in a game at MetLife Stadium.

3+ Rushing TDs by Opponent at MetLife Stadium

- 3 12/29/19 @ NYG (Phi RB Boston Scott) 3 10/21/19 @ NYJ (NE RB Sony Michel)
- 10/20/19 @ NYG (AZ RB Chase Edmonds) 3 - 9/30/18 @ NYG (NO RB Alvin Kamara)

When Edmonds and the Cardinals returned to MetLife Stadium earlier this season - to face the Jets in Week 5 - Edmonds recorded 92 yards (36 rushing; 56 receiving) and a TD on eight touches. His TD came on a 29-yard run in the fourth quarter.

Edmonds has four TDs in two career games at MetLife Stadium and 7 TDs in 39 career games played away from the venue. Of his five career TD runs of 20+ yards, four have come at MetLife Stadium.

GOLDEN AND KENNARD RETURN TO NEW YORK

On Sunday two former Giants LBs return to face their former team. Just 52 days after being traded from New York to Arizona, Markus Golden will face his former team for the first time in his career - while playing for another of his former teams.

A second round pick (58th overall) by the Cardinals in the 2015 NFL Draft, Golden spent his first four seasons (2015-18) in Arizona before signing with the Giants as a free agent in 2019. He returned to New York in the offseason and played seven games with the Giants in 2020 before be-



ing traded back to Arizona in October. In his first season with New York in 2019, Golden set single-season career highs in tackles (72) and QB hits (27) and led the Giants with 10.0 sacks.

Devon Kennard was selected by New York in the fifth round (174th overall) of the 2014 NFL Draft and played in 52 games (35 starts) in four seasons (2014-17) with the Giants. He registered 203 tackles, 23 tackles for loss, 9.5 sacks, 3 forced fumbles and 2 fumble recoveries during his time in New York.

BY THE NUMBERS

3-1

Cardinals record at MetLife Stadium since the venue opened in 2010. That the Cardinals record against the Giants. Having defeated the Jets 30-10 in Week 5 earlier this season, a victory over the Giants this week would give the Cardinals road wins against both the Giants and Jets in the same season for just the second time (1975).

Rushing TDs - all of which covered 20+ yards - for RB Chase Edmonds in two career games at MetLife Stadium, including three against the Giants in Week 7 last season. Edmonds has four TDs in two career games at MetLife Stadium and 7 TDs in 39 career games played away from the venue.

417

Receiving yards for WR DeAndre Hopkins in three career games at MetLife Stadium. In those three contests, Hopkins totaled 22 receptions for 417 yards and three TDs. He has 100+ receiving yards in all three games he has played at the venue, including 131 yards against the Jets in Week 5.

12,071

Passing yards for Cardinals QB Kyler Murray (6,709) and Giants QB Daniel Jones (5,362) since they were selected #1 and #6 overall, respectively, in the 2019 NFL Draft. Murray (56) and Jones (35) have also combined for 91 total TDs over the last two seasons.

Total TDs - 22 passing and 10 rushing - for Murray in 2020. Only Aaron Rodgers (37), Patrick Mahomes (33) and Russell Wilson (33) have more total TDs.

1,019 Receiving yards for Hopkins in 2020. This marks his sixth career 1,000-yard campaign and fourth in a row. Hopkins is the first Cardinals player with 1,000+ receiving yards since WR Larry Fitzgerald (1,156) in 2017.

85

Receptions for Hopkins this season. That total ranks third in the NFL behind only Keenan Allen and Stefon Diggs (both with 90).

59

Distance (in yards) of the TD catch by TE Dan Arnold last week against the Rams. It was the longest TD reception by a Cardinals TE since Jackie Smith had a 68-yard TD reception from Gary Cuozzo on 11/12/72 at Dallas. Arnold and Smith are the only TEs in franchise history with a TD reception of 59+ yards.

TD receptions for Arnold last week vs. Los Angeles. It was his first career game with multiple TDs and gives him a career-high three TD catches in 2020.

Games in which the Cardinals have put up 400+ total yards of offense this sea-son. Only Kansas City (8) has more. Arizona has had 400+ yards in a game 11 times in 28 outings under head coach Kliff Kingsbury. The Cardinals had just one game with 400+ yards in the two seasons (2017-18) prior to his arrival.

150.6

Average rushing yards per game for the Cardinals in 2020, giving Arizona the NFL's #4 ranked rushing attack. The Cardinals lead the NFL averaging 5.01 yards per rush attempt this season.

Rushing TDs for the Cardinals this season. Only New Orleans (20) has more.

16

Players who have at least one sack for the Cardinals this season. That is the most in the NFL. Arizona is tied for the league lead with nine players with 2.0+ sacks.

INTs for the Cardinals defense in the last seven games. The unit had one INT through the first five games in 2020.

Rushing TDs for RB Kenyan Drake in 19 career games with the Cardinals. He now has more rushing TDs in 19 games with Arizona (16) than he had total TDs in 54 games played with Miami (15 – 9 rushing; 6 receiving).

Total tackles for S Budda Baker in 2020. That total leads the team and ranks second among all NFL defensive backs this season.

241

Total tackles for S Budda Baker over the last two seasons (2019-20). The All-Pro leads all NFL DBs in total tackles and solo tackles (159) during that span.

3

INTs for CB Dre Kirkpatrick this season. That ties his career high for a single season (also had 3 in 2013, 2014, 2016). Prior to 2020, Kirkpatrick had four total INTs in his previous five seasons (2015-19) combined.

28

Career INTs for CB Patrick Peterson, who has three picks in 2020. Only four active players - Richard Sherman, Tramon Williams, Johnathan Joseph and Marcus Peters - have more.

WHAT TO LOOK FOR IN WEEK 14

WITH A WIN THIS WEEK...

• Arizona would improve to 4-1 at MetLife Stadium since the venue opened in 2010, including a 3-0 record against the Giants. It would also give the Cardinals road wins against both the Giants and Jets in the same season for just the second time (1975).

MILESTONES WITHIN REACH

WR Larry Fitzgerald With a reception Fitzgerald would have at least one catch in 254 consecutive games, extending the second-longest streak in NFL history (Jerry Rice - 274).

• With 7 receptions Fitzgerald would reach 50 catches for the 17th consecutive season, the longest streak in NFL history. Tony Gonzalez (16; 1998-2013) and Fitzgerald are currently tied for the longest streak in league history.

OB Kyler Murray

• With a rushing TD Murray would have 11 rushing TDs in 2020. Among all QBs, only Cam Newton (14 in 2011) and Steve Grogan (12 in 1976) would have more rushing TDs in a single season.

• With both a rushing and passing TD Murray would establish an NFL singleseason record for games with a passing and rushing TD (9).

• With three TD passes Murray (25 TD pass; 10 TD run) would join Cam Newton (35 TD pass; 10 TD run in 2015) as the only players in NFL history with 25+ passing TDs and 10+ rushing TDs in a season.

WR DeAndre Hopkins

•With 100+ receiving yards Hopkins would have 100+ yards in all four career games played at MetLife Stadium. Combined with his 131 yards against the Jets in Week 5, he would become the first Cardinals player since Mel Gray in 1975 to have 100+ receiving yards in a road stadium multiple times in a single season. • With a TD reception Hopkins would have four TD catches in four games at MetLife Stadium.

RB Chase Edmonds

• With a TD (of any kind) Edmonds would have five total TDs in three career games at MetLife Stadium. That would include four TDs in two games against the Giants at the venue.

WR Christian Kirk

• With a TD reception Kirk would have six TD catches in his last eight games. In his first 29 career games, Kirk had seven TD receptions.

WEEK 14 AROUND THE NFL

 Thursday, December 10

 New England Patriots at Los Angeles Rams - 6:20 PM (FOX/NFLN/Amazon)

Sunday, December 13 Arizona Cardinals at New York Giants - 11:00 AM (FOX) Minnesota Vikings at Tampa Bay Buccaneers - 11:00 AM (FOX) Kansas City Chiefs at Miami Dolphins - 11:00 AM (CBS) Tennessee Titans at Jacksonville Jaguars - 11:00 AM (CBS) Dallas Cowboys at Cincinnati Bengals - 11:00 AM (CBS) Dallas Cowboys at Cincinnati Bengals - 11:00 AM (CBS) Denver Broncos at Carolina Panthers - 11:00 AM (CBS) New York Jets at Seattle Seahawks - 2:05 PM (CBS) Indianapolis Colts at Las Vegas Raiders - 2:05 PM (CBS) Washington at San Francisco 49ers - 2:25 PM (FOX) Atlanta Falcons at Los Angeles Chargers - 2:25 PM (FOX) Green Bay Packers at Detroit Lions - 2:25 PM (FOX) Pittsburgh Steelers at Buffalo Bills - 6:20 PM (NBC)

Monday, December 14 Baltimore Ravens at Cleveland Browns - 6:15 PM (ESPN)

KEEPING UP WITH THE CARDINALS

Last year the Cardinals launched a new media site on NFL Online Media Guide (www.NFLOMG.com).

The all-encompassing media resource has taken on special importance in following the Cardinals in 2020. Due to safety precautions put in place during the ongoing COVID-19 outbreak, hard copies of the game release, game books, transcripts and other team produced materials are not passed out during the week or on game day at State Farm Stadium.

The Cardinals OMG site is updated continuously and includes the following and more:

- Traditional media guide information
 Player bios that will feature career and seasons stats updated in real-time.
- Official league statistics from NFL GSIS
- Tweet-ready charts and stat grids that update in real time
 Customizable in-game reports
- Final game books and statistics
- Records and milestones tracked live Postgame quotes



A TOP-10 OFFENSE IN 2020

The Cardinals rank #6 in the NFL in total offense (389.4 ypg) and #8 in scoring (27.7 ppa) in 2020

NFL Leaders – Total Offense (2020)			NFL Leaders - Points/Game (2020)			
	<u>Rnk</u>	<u>Team</u>	Yds/G	<u>Rnk</u>	<u>Team</u>	Pts/G
	1	Kansas City	427.6	1	Green Bay	31.6
	1 2 3	Green Bay	396.6	2	Kansas City	30.8
	3	L.A. Rams	395.3	3	Tennessee	29.9
	4	Minnesota	389.8	4	Seattle	29.4
	5	Tennessee	389.5	5	New Orleans	28.9
	6	Arizona	389.4	6	Tampa Bay	28.7
	7	L.A. Chargers	386.2	7t	Pittsburgh	27.8
	8	Seattle	385.7	7t	Buffalo	27.8
	9	Dallas	379.8	9	Arizona	27.7
	10	Buffalo	378.8	10	Indianapolis	27.3

The Cardinals have 4,673 total net yards on offense (2,866 passing; 1,807 rushing). <u>That</u> total has Arizona on pace to post 6,000+ total yards in a season for just the third team in team history.

Franchise Record – Total Yards (Net)

Rnk	Year	Yards			
1	2015	6,533			
2	1984	6,345			
*	2020	6,231			
3	2016	5,868			
4	2008	5,852			
*2020 Pace					



With 332 points scored through 12 games, the Cardinals are on pace to score 443 points

in 2020. That would represent the second-highest season total in franchise history.

Franc	chise R	ecord	- Total	Points
Rnk	Voar	Dtc		

KNK	rear	Pts
1	2015	489
*	2020	443
2	2008	427
3	1984	423
4	2016	418
*2020) Pace	

Should Arizona continue on its current pace, the team will make a run at a host of other franchise single-season records.

Statistic	<u>Thru 12</u>	Pace	Notes
Total TDs	37	54	Franchise record is 58 (2015)
First Downs	298	397	Franchise record is 373 (2015)
Rushing Yards	1,807	2,409	Franchise record is 2,582 (1979)
Rushing TDs	19	25	Franchise record is 25 (1948)
Rushing Avg.	5.01	5.01	Franchise record is 5.03 (2019)
1 st Downs Rushing	109	145	Franchise record is 145 (1979)

A REMARKABLE OFFENSIVE TURNAROUND

Since being hired in 2019, head coach Kliff Kingsbury has transformed the Cardinals offense from the NFL's least productive in 2018 into one of the league's elite units this season. Through 12 games in 2020 Arizona has already surpassed its 2018 offensive totals in nearly every category.

Cards Offensive T				
<u>Statistic</u>	<u>Thru 12</u>		<u>+/-</u>	1-1-1 A.
Total Yards	4,673	3,865 (32)	+808	
Total TDs	41	27 (31)	+14	
First Downs	298	239 (32)	+59	
Rushing Yards	1,807	1,342 (32)	+465	
Rushing TDs	19	9 (t-27)	+10	1 2100
Rushing Avg.	5.01	3.78 (32)	+1.23	
Total Points	332	225 (32)	+107	
Passing TDs	22	15 (t-20)	+7	
Net Pass Yards	2,866	2,523 (32)	+343	
Avg. Yards/Play	5.79	4.28 (32)	+1.51	

PILING UP 400+ YARDS OFTEN UNDER KINGSBURY

The Cardinals have put up 400+ net yards in a game 11 times under head coach Kliff Kingsbury - including in seven games this sea-<u>son</u>. Arizona had 400+ yards once in 32 games over the two seasons combined (2017-18) prior to his arrival.

Only Kansas City (8) has put up 400+ yards in a game more times than Arizona (7) this season.

NFL Leaders - Games w/ 400+ Total Yards (2020) Gims

Rnk	Team	6
1	Kansas City	
2t	Arizona	7
2t	L.A. Rams	
4t	Green Bay	6
4t	Tennesseé	6
4t	Minnesota	6

the NFL's #4 ranked rushing attack, averaging 150.6 rushing yards per game in 2020 NFL Leaders – Rushing Yards/Game (2020) Yds/Gm Rnk Team

CARDS HIGHLY SUCCESSFUL RUN GAME

1	Cleveland	157.8
2	Baltimore	157.6
3	New England	150.9
4	Arizona	150.6
5	Tennessee	150.2

The Cardinals' 5.01 rushing average leads the NFL and their 19 rushing TDs are tied for the secondhighest total in the league.

NFL's #6 ranked offense, the Cardinals also have

NFL Leaders – Rushing TDs (2020)				NFL Leaders – Rushing Average (2020)				
Rnk	Team	TDs	Rnk	Team	Avg.			
1	New Orleans	20	1	Arizona	5.01			
2t	Arizona	19	2	Philadelphia	4.98			
2t	New England	19	3t	Cleveland	4.88			
4	L.A. Rams	18	3t	Baltimore	4.88			
5	Washington	17	5	Minnesota	4.87			

Team Avg. Arizona 5.01 Philadelphia 4 98 4.88 Cleveland Baltimore 4 88 Minnesota 4.87

RUSHING AVERAGE NEAR A RECORD PACE

After finishing #32 in the NFL in both rushing yards and rushing average in 2018 the Cardinals finished the 2019 season having averaged over 5.0 yards per rush attempt as a team for the first time in franchise history. Arizona averaged a franchise-record 5.03 yards per rush attempt last season.

Through 12 games the Cardinals are averaging 5.01 yards per rush attempt, putting them on pace to surpass 5.0 yards per carry for the second straight year.

<u>A RARE NINE IN A ROW WITH 100+ RUSHING YARDS</u> Arizona has rushed for 100+ yards in 10 of 12 games this season and started the year with 100+ rushing yards in each of the first nine games. <u>The 2020 season</u> marked just the second time (1984) in the last 60 years (1961-20) that the Cardi-<u>nals rushed for 100+ yards in each of the first nine games of a season.</u>

RUNNING FOR 150 & 200 UNDER KINGSBURY

The Cardinals have rushed for 150+ yards in 11 of 28 games under Kingsbury. Ari-zona had seven such games in the three seasons (2016-18) prior to his arrival. The Cardinals are 9-2 when rushing for 150+ yards over the last two seasons.

Arizona has rushed for 200+ yards in a game five times under Kingsbury, including twice this season. The Cardinals had 200+ rushing yards in a game just five times in the previous 15 seasons combined (2004-18) prior to Kingsbury's arrival.

LONG DISTANCE RUSHING TOUCHDOWNS

RB **Kenyan Drake** had a 69-yard rushing TD in Week 6 at Dallas giving Arizona four rushing TDs of 20+ yards in 2020 (QB **Kyler Murray** - 2; RB **Chase Edmonds** -1). That is the most in the NFL this season.

FRANCHISE RECORD POINTS STREAK

The Cardinals have scored 21+ points in 21 of 28 games under head coach Kliff Kingsbury. Arizona scored 21+ points in an NFL-low 9 games in the two seasons prior to his arrival (2017-18).

Arizona had a streak of 13 consecutive games with 21+ points that was snapped in Week 12 at New England. That streak is the longest in franchise history. Consecutive Games Scoring 21+ Pts

Rnk Year(s) Gms 2019-20 13 12 1983-84 11 3t 2007-08 10

10

9

1948-49

1975-76



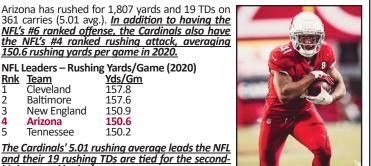
FIVE IN A ROW WITH 400+ YARDS AND 30+ POINTS

Arizona had a streak of five consecutive games in which they put up 30+ points and 400+ net yards of offense that was snapped at Seattle in Week 11. <u>It was the</u> <u>longest such streak in franchise history and the longest for any team in the league</u> <u>since Denver set an NFL record with 30/400 in 10 straight games in 2012-13.</u>

Only four teams in NFL history had more consecutive games with 30/400 than the Cardinals.

NFL Record - Consecutive Games w/ 30+ Points & 400+ Total Yards <u>Rnk</u> Voar(c) Team Gmc

IVIIV	lean	UIIIS	Tear(s)
1	Denver	10	2012
2 3	New England	9	2006-07
3	StL Rams	8	1999-00
4	New England	6	2011
5t	Arizona	5	2020 (Games 5-9)
5t	San Francisco	5	1994
5t	Oakland	5	1968
5t	Philadelphia	5	1953



3t

NEXT MAN UP ON VANCE'S DEFENSE

The Cardinals have suffered some heavy losses on the defensive side of the ball in 2020, including the loss of team captains LB Chandler Jones and DL Corey Peters for the season and a host of other key contributors landing on the injured reserve list.

Of the seven players currently on IR, six are defensive players.

The team has had 18 different defenders miss a combined 67 games due to injury already this season

Arizona's Defense Through 12 Games in 2020

- 24 different players have started at least 1 game; only Jax (28) has had more
- 16 different players have at least 1.0 sack; total ranks #1 in the NFL
- 9 different players with 2.0+ sacks; total tied with Seattle for #1 in the NFL
- 5 different players with an INT
- 3 different players with 2+ INTs; only Ind (4), KC (4), NO (4), Pit (4) & TB (4) w/ more
- With all the turnover on defense, the unit still ranks among the top-15 in:

# 52.17 52.3 66 71 10 5.39 11 29 31 24.7	$\frac{Rnk}{1^{st}} \\ 4^{th} \\ 5^{th} \\ 11^{th} \\ t-12^{th} \\ 13^{th} \\ t-13^{th} \\ 14^{th} \\ 14^{t$
	52.3 66 71 10 5.39 11 29 31

STOUT DEFENSE IN THE RED ZONE

Arizona's defense has allowed opponents to score TDs on just 23-of-44 red zone possessions. The Cardinals 52.3% TD percentage ranks fourth in the NFL.

When opponents get really close is when Arizona's defense is at its best. The Cardinals have allowed a TD on just 12-of-23 goal-togo possessions. Their 52.2 TD percentage in goal-to-go situations is the lowest in the NFL.



5

I	NFL Leaders - Opp RZ TD Pct.					NFL Leaders - Opponent Goal-to-Go Pct.				
	Rnk	Team	Pct.	TD/Poss	Rnk	Team	Pct.	TD/Poss		
	1	Denver	47.7	21/44	1	Arizona	52.2	12/23		
	2	Washington	47.1	16/34	2	Minnesota	55.6	15/27		
	3	Minnesota	51.2	21/41	3	Washington	60.0	9/15		
	4	Arizona	52.3	23/44	4	Cleveland	67.9	19/28		
	5	Chicago	52.4	22/44	5	Atlanta	68.0	17/25		
I		0-								

PRESSURE COMING FROM EVERYWHERE

The Cardinals defense has recorded 29.0 sacks in 2020 - and those sacks have come from players at virtually every position. Through 12 games, 16 different Arizona players have at least one sack this season. That total leads the NFL.

The Cardinals have had nine different players record at least 2.0 sacks. That is tied with Seattle for the highest total in the NFL.

Cardinals Players w/ Sach Player	k in 2020 Sacks
LB Haason Reddick	5.0
LB Dennis Gardeck	3.0
S Budda Baker	2.0
DL Corey Peters	2.0
LB Isajah Simmons	2.0
LB De'Vondre Campbell	2.0
LB Devon Kennard	2.0
DL Jordan Phillips	2.0
DL Angelo Blackson	2.0
DL Josh Mauro	1.0
CB Byron Murphy	1.0
LB Markus Golden	1.0
LB Chandler Jones	1.0
DL Zach Allen	1.0 1.0
DL Michael Dogbe	1.0
DL Trevon Coley	1.0



GARDECK PICKS UP THIRD SACK OF 2020

Third-year LB Dennis Gardeck recorded his third sack of the season when he took down Jared Goff last week. After never playing a snap on defense in his first 34 career games, Gardeck now has 3.0 sacks in the last eight games. He recorded his first 2.0 career sacks vs. the Jets in Week 5 despite playing just 10 snaps on defense.

CAPTAIN BAKER - CARDINALS HEART & SOUL

"The guy is a human eraser. He makes a ton of tackles, he brings energy, he brings juice, he's physical. He's our leader and our heart and soul on defense." - GM Steve Keim

"Nobody means more to this football team than Budda Baker, and you can take that to the bank." - WR Larry Fitzgerald

Signed to a four-year contract extension during training camp, S Budda Baker is delivering quite the encore performance this year after a breakout campaign in 2019.

In Week 7 vs. Seattle, Baker posted a game-high 14 tackles, his second INT of the season, a tackle for loss and a pass defensed in the win over Seattle. It was a fitting end to a remarkable six-day stretch on the national stage in which the All-Pro was named a team captain totaled 21 tackles, 2 INTs (one returned 90 yards), 1.0 sack, 2 passes defensed, 2 tackles for loss, 2 QB hits, a forced fumble and an NFC "Defensive Player of the Week" award



Week 6). The performance earn him NFC "Defensive Player of the Month" honors for October.

Baker has registered 94 tackles, 2.0 sacks, 6 tackles for loss, 2 INTs, 4 passes de-fensed and a forced fumble in 2020. His 94 tackles lead the team. <u>Baker's 94 tack-</u> les also rank second among all NFL DBs behind only Buffalo S Jordan Poyer (96).

NFL Leaders – Total Tackles by a DB (2020)							
<u>Rnk</u>	<u>Player (Team)</u>	Tackles	GP				
1	S Jordan Poyer (Buf)	96	12				
2	S Budda Baker (AZ)	94	11				
3	S Vonn Bell (Cin)	91	12				
Δ	S lessie Bates III (Cin)	88	12				

S Jeremy Chinn (Car) 86 11

Since the start of the 2019 season, Baker leads all NFL DBs in total (241) and solo (159) tackles - and leads by a wide margin.

NFL Leaders – Total Tackles by a DB (2019-20)									
Rnk	Player (Team)	Tackles	Solo	GP					
1	S Budda Baker (AZ)	241	159	27					
2 3	S Jordan Poyer (Buf)	200	117	28					
3	S Jessie Batés IIÌ (Ciń)	188	127	28					
4	S Logan Ryan (NYG)	179	113	28					
5	S Von Bell (Cin)	177	109	25					

FIRST 50 GAMES, 0 INTS - LAST 7 GAMES, 2 INTS After going without an INT in his first 50 career games, Baker had an INT in back-to-back games in Weeks 6-7. He tallied his first career INT off Cowboys QB Andy Dalton on Monday Night Football in Week 6. Prior to that two-game stretch, the last time Baker had an INT in consecutive games was in his sophomore year at the University of Washington in 2015 when he had an INT at Stan-ford (10/24) and vs. Arizona (10/31).

INTERCEPTIONS ON THE RISE

After ranking #29 in the NFL with just one INT through the first five weeks of 2020, Arizona's defense is tied for fourth in the NFL with nine INTs since Week 6. Ν

NFL Leaders - Interceptions (Since Week 6)							
Rnk	Team	INTS					
1t	New England	10					
1t	Pittsburgh	10					
1t	New Orleans	10					
4t	Arizona	9					
4t	Miami	9					

Five different AZ players have at least one INT over the last seven games: CB Patrick Peterson, CB Dre Kirkpatrick, LB Isaiah Simmons, S Budda Baker and LB Markus Golden.

INTs By Player in 2020

- Player CB Patrick Peterson INT
- 3 3 2
- CB Dre Kirkpatrick S Budda Baker
- LB Isaiah Simmons
- LB Markus Golden

KIRKPATRICK TIES HIS CAREER HIGH

CB Dre Kirkpatrick has three INTs in 2020, the most recent coming in the fourth quarter at New England in Week 12. His three INTs tie his career high for a single season (also had 3 in 2013, 2014, 2016). Prior to 2020, Kirkpatrick had four total INTs in his previous five seasons (2015-19) combined.

SIMMONS' FIRST INT WAS A GAME-WINNER

In the Cardinals thrilling victory over Seattle in Week 7, rookie LB Isaiah Simmons came up with the play that led to Arizona's game-winning FG in OT. Seattle had the ball with just over a minute remaining in OT and faced a 3rd-n-14. That is when Simmons intercepted a Russell Wilson pass and returned 12 yards to the SEA 49yard line. Six plays later - with just 0:15 remaining - the Cardinals kicked the gamewinning 48-yard FG.



1

KYLER MURRAY - AT A GLANCE

Voted a team captain in 2020.

Named the 2019 AP NFL Offensive Rookie of the Year.

 In 28 NFL starts, has completed 634-of-968 pass attempts (65.5%) for 6,709 yards and 42 TDs while rushing for 1,209 yards and 14 TDs on 195 carries (6.2 avg.). He became the first

player in NFL history with 6,000+ passing yards and 1,100+ rushing yards in his first 25 career games.

• With 2,987 passing yards and 665 rush-ing yards in 2020, has a chance to become the first player in NFL history

with 4,000+ passing yards and 900+ rushing yards in a season.

 In Games 5-9, became the first player in NFL history with both a passing and rushing TD in five consecutive games.

 One of just three QBs in NFL history with 6,000+ passing yards, 30+ TD passes and 10+ TD runs in his first two NFL seasons (Cam Newton; Dak Prescott).

 In just 12 games in '20, has set a franchise single-season record for rushing TDs (10) and rushing yards (665) by a QB. He surpassed his own record for rushing yards by a QB set during his rookie year in 2019 (544).

• Joins Lamar Jackson (2018-19), Cam Newton (2011-12) and Josh Allen (2018-19) as the only QBs in NFL history with 500+ rushing yards in each of their first two NFL seasons.

• In Week 9 vs. Miami, rushed for 106 yards, joining Charley Trippi (145 @ Chicago on 12/16/51) as the only QBs in franchise history to rush for 100+ yards in a game. He also established single-game career highs for passer rating (150.5) and completion percentage (80.8) vs. the Dolphins.

• Earned "NFC Offensive Player of the Week" honors twice in a three-week span - at NY Jets (Week 5) and vs. Seattle (Week 7). First Car-dinals QB since Kurt Warner (2x in 2009) to earn the honor multiple times in the same season.

• In Week 7 vs. Seattle, became the first player in NFL history to throw for 350+ yards and 3+ TDs while also rushing for 50+ yards and a TD in a single game. Also became the first player in team history with 300+ passing yards and 50+ rushing yards in a game.

• In 2019, became just the 6th different QB in NFL history with 3,500+ passing yards and 500+ rushing yards in a season - and just the second rookie (Ćam Newton, 2011).

• Set franchise rookie records for wins by a QB (5), passing yards (3,722), TD passes (20), completions (349), attempts (542), and games with multiple TD passes (8).

 In franchise history, only Kurt Warner (3x) had a better completion percentage in a season than Murray had in 2019 (64.39).

 Became the first rookie QB in team history to start all 16 games in a season and was only rookie QB to start all 16 games in 2019 (NFL's first since 2016).

• His 544 rushing yards in 2019 were the most by a QB in franchise history, surpassing the previous record of 501 (Hall of Famer Charley Trippi in 1951).

 First QB in team history to throw for 3,000+ yards and run for 500+ vards in a season.

• One of three rookies in NFL history with at least five 300-yard passing performances: Andrew Luck (6 in 2012) and Daniel Jones (5 in 2019).

 Between Weeks 4-10 last season, set an NFL rookie record with 211 consecutive pass attempts without an INT.

 First player in NFL history with 20+ completions in each of his first six games.

 Joined Cam Newton (2011) as the only QBs in NFL history to throw for 300+ yards in each of their first two career games.

 Became the first Cardinals rookie QB to start a season opener since Lamar McHan in 1954.

 Selected #1 overall by the Cardinals in the 2019 NFL Draft. Fifth player ever taken by Arizona #1 overall and first since 1958.

MURRAY PUTTING UP RARE NUMBERS

Murray has completed 285-of-426 pass attempts (66.9%) for 2,987 yards and 22 TDs this season, while also rushing for 665 yards and 10 TDs.

His current pace has him finishing with: 3,982 passing yards and 30 TDs 890 rushing yards and 13 TDs

In 2020, Murray became the first player in NFL history to throw for 2,000+ yards and rush for 500+ yards in the first eight games of a season. He now has a shot to become the first player in league history with 4,000+ passing yards and 900+ rushing <u>yards in a season.</u>

MURRAY BY GAME IN 2020						_			
Opponent	Att/Cmp	Pct.	Yds	TD	INT	Att	Yds	Avg. TD	Total TD
@ 49ers vs. Was vs. Det @ Car @ NYJ @ Dal	40/26 38/26 35/23 31/24 37/27 24/9	65.0 68.4 65.7 77.4 72.9 37.5	230 286 270 133 380 188	1 2 3 1 2	1 1 3 0 1 0	13 8 5 6 9 10	91 67 29 78 31 74	7.0 1 8.4 2 5.8 1 13.0 0 3.4 1 7.4 1	2 3 3 3 2 3
vs. Sea vs. Mia vs. Buf @ Sea @NE vs. LAR	48/34 26/21 32/22 42/29 34/23 21/39	70.8 80.8 68.8 69.1 67.7 53.8	360 283 245 269 170 173	331203	1 0 1 0 1	14 11 5 5 5	67 106 61 15 31 15	$\begin{array}{cccc} 4.8 & 1 \\ 9.6 & 1 \\ 5.6 & 2 \\ 3.0 & 0 \\ 6.2 & 0 \\ 3.0 & 0 \end{array}$	4 3 2 0 3

HITTING 20 AND 10 IN 2020 With 22 passing TDs and 10 rushing TDs in 2020, Murray became the third dif-ferent player in NFL history with 20+ passing TDs and 10+ rushing TDs in a sea-son. He is the first player in NFL history with 20+ TD passes and 10+ TD runs in the first 12 games of a season.

10

14

11

NFL History – Players w/ 20+ TD Passes & 10 TD Runs (Season) Rush 10

Year	Player (Téam)	Pass
2020	Kyler Murray (AZ)	22
2015	Cam Newton (Car)	35
2011	Cam Newton (Car)	21

1997 Kordell Stewart (Pit) 21

AMONG THE LEAGUE LEADERS IN TOUCHDOWNS Murray has accounted for 32 TDs (22 passing, 10 rushing) this season. Only

three NFL QBs have more combined passing/rushing TDs in 2020.	
NFL Leaders - Combined Passing/Rushing TDs (2020)	

	Leauers - Compilieu Pas	sing/ n	usiiiig	
Rnk	Player (Team)	TĎs	Pass	Rush
1	Aaron Rodgers (GB)	37	36	1
2t	Patrick Mañomès (KC)	33	31	2
2t	Russell Wilson (Sea)	33	32	1
4t	Kyler Murray (AZ)	32	22	10
4t	Josh Allen (Buf)	32	26	6

Murray has accounted for multiple TDs in 11 of 12 games this season, including eight games with at least three TDs and two games with four TDs.

THROUGH THE AIR AND ON THE GROUND

In the victory over Buffalo in Week 10, Murray completed 22-of-32 pass attempts (68.8%) for 245 yards and a TD, while also rushing for 61 yards and two TDs on 11 carries. It was a milestone performance for a number of reasons.

It was his eighth outing this season with both a passing and rushing TD in 2020. That is tied for the most in a single season in NFL history.

Murray became the first player in NFL history to accomplish the feat eight times in the first nine games of a season.

NFL Record – Games w/ Pass & Rush TDs (Season) Gms Played Rnk 1t Year 2020 <u>Gms</u>

- Player (Team) Kyler Murray (AZ) Cam Newton (Car)
- 1t 1t 1t Daunte Culpepper (Min) Steve Grogan (NE) Cam Newton (Car) Michael Vick (Phi) Kordell Stewart (Pit) 887 5t 5t 5t

The win over Buffalo was Murray's fifth consecutive game with both a pass-ing and rushing TD. That is the longest streak in NFL history. That streak came to an end in Week 11 at Seattle.

NFL Record - Consecutive Games w/ Pass & Rush TD

<u>Rnk</u>	Player (Team)	<u>Gms</u>	Year
1	Kyler Murray (AZ)	5	2020 (Games
2t	Michael Vick (Phi)	4	2010
2t	Jim Hart (AZ) `´´	4	1968
2t	Jack Kemp (Buf)	4	1964-65
2t	Jack Kemp (LAC)	4	1960
2t	Y.A. Tittle (SF)	4	1957
2t	Otto Graham (Cle)	4	1954

Murray has nine career outings with both a passing and rushing TD. <u>In fran-chise history only Jim Hart (11) had more. Murray has played 28 career games</u> while Hart played in 199 games over 18 seasons with the Cardinals.



2011

2002 1976

2015 2010

1997

16

16 14

16 12

16

s 5-9)



HOPKINS' RECORD-SETTING START

DRAKE LEADS CARDS RUSHING ATTACK

WR DeAndre Hopkins has been as good as advertised in his first season with the Cardinals, who acquired the three-time 1st-team All-Pro in the offseason in a trade with Houston.

Through 12 games, Hopkins has 85 receptions for 1,019 yards and five TDs.

He is currently on pace for 113 receptions and 1,359 receiving yards in 2020. The reception total would establish a new franchise single-season record while the receiving yardage total would rank 10th in team history.

His current career highs for both receptions (115) and receiving yards (1,572) came in 2018.

Through 12 games in Arizona, Hopkins has: --5 games with 100+ receiving yards

- --3 games with 10+ receptions
- --1 game with 14 receptions (career high)
- --9 games averaging 10.0+ yards per catch --1 game-winning Hail Mary TD catch

GAME-WINNING CATCH IN WEEK 10

Hopkins caught seven passes for 127 yards in the victory over the Bills in Week 10, including the 43-yard game-winning TD with just 0:02 remaining in regulation in which he out-jumped three Buffalo defenders to come down with the ball.

It was Hopkins' fourth career game-winning TD catch in the 4th quarter/OT and the first to come with under a minute left on the clock.

Hopkins Career Game-Winning TD Catches (4th Qtr/OT) Time Remaining

Opponent	Qu	DISL	Time Ken
11/15/20 vs. Buf	4	43	0:02
11/21/19 vs. Ind	4	4	12:34
11/16/15 @ Cin	4	22	14:20
9/15/13 vs. Ten	OT	3	10:32

Hopkins' 43-yard game-winner against the Bills was the first go-ahead Hail Mary in the 4th guarter since 12/3/15 when Green Bay QB Aaron Rodgers threw a game-winning 61-yard TD to TE Richard Rodgers as time expired to give the Packers a 27-23 victory over Detroit.

It also marked the first time the Cardinals won a game on a TD pass on the final scrimmage play of regulation since Josh McCown's 28-yard TD pass to WR Nate Poole as time expired on 12/29/03 vs. Minnesota. That TD gave the Cards an 18-17 win and knocked the Vikings out of postseason contention on the final day of the regular season.

HOPKINS AMONG THE LEAGUE LEADERS Hopkins ranks second in the NFL in receptions and sixth in receiving yards in 2020.

	– Receptions (Leaders – Receiving Ya	
Rnk Player (leam)	Rec	<u>Rnk</u>	<u>Player (Team)</u>	Yds
1t Keenan	Allen (LAC)	90	1	DK Metcalf (Sea)	1,119
	Diggs (Buf)	90	2	Travis Kelce (KC)	1,114
3 DeAndi	re Hopkins (AZ)	85	3	Tyreek Hill (KC)	1,079
4 Davante	e Adams (GB)	84	4	Justin Jefferson (Min)	1,039
5 Travis K	elce (KC)	82	5	Stefon Diggs (Buf)	1,037
			6	Davante Adams (GB)	1,029
			7	DeAndre Hopkins	1,019

HOPKINS GOING FOR THE LEAD

Although he has never led the NFL in receptions or receiving yards in a season, Hopkins finished second in the NFL in receiving yards (1,572) in 2018 and has twice finished third in receptions (115 in 2018; 111 in 2015).

--He led the AFC in receptions in 2018 (115) and tied for the AFC lead in 2019 (104). --He led the AFC in receiving yards in 2018 (1,572).

THE YOUNGEST IN HISTORY TO 700 CAREER RECEPTIONS

After catching five passes in Week 11 against Seattle, Hopkins surpassed 700 career receptions. <u>At 28 years, 166 days old, Hopkins became the youngest player</u> in NFL history to reach 700 career receptions. The previous record was held by Larry Fitzgerald, who hit 700 catches in Week 3 of the 2012 season when he was 29 years, 23 days old.

NFL History - Youngest to Reach 700 Career Receptions

+Hall of Fame Inductee

<u>Rnk</u>	Player (Team)	Age	Years
1	DeAndre Hopkins (AZ)	28 years, 166 days	2013-20
2	Larry Fitzgerald (AZ)	29 years, 23 days	2004-12
3	Antonio Brown (Pit)	29 years, 129 days	2010-17
4	Brandon Marshall (Chi)	29 years, 267 days	2006-13
5	Calvin Johnson (Det)	30 years, 54 days	2007-15

Hopkins also became just the fifth player in NFL history with 700+ receptions and 9,000+ receiving yards in his first eight seasons.

NFL History – 700+ Reception	s & 9,0	00+ Receiving Yards in 1st 8 Seasons
Player (Years)	Rec	Yds
Marvin Harrison (1996-03)+	759	10,072
Antonio Brown (2010-17)	733	9,910
DeAndre Hopkins (2013-20)	717	9,621
Torry Holt (1999-06)	712	10,675
Brandon Marshall (2006-13)	712	9,050

since Arizona acquired him in a trade with the Dolphins in Week 9 last season. In that span he ranks fifth in the NFL in rushing yards (1,411) and third in rushing TDs (16). Leaders - Rushing Yards (Since Week 9 of '19) **Rushing Yards** Rnk Player (Team) Derrick Henry (Ten) Dalvin Cook (Min) 1 2 3 Nick Chubb (Cle) 4 Ezekiel Elliott (Dal) 5 Kenyan Drake (AZ) 6 Aaron Jones (GB)

ín 2020.

Leaders - Rushing TDs (Since Week 9 of '19)

Yds

2,276 1,562

1,555

1,462

1,411

1,372

<u>TDs</u>

23 17

16

pace for his first career 1,000-yard season.

Rushing Touchdowns Rnk Player (Team) 1

- Derrick Henry (Ten) Dalvin Cook (Min) 2 3 Kenyan Drake (AZ)
- 4t Todd Gurley (Atl)
- 16 4t Aaron Jones (GB) 15

AN ARIZONA SUCCESS STORY

Drake scored his eighth rushing TD of the season last week against the Rams, crossing the goal line on a four-yard carry in the fourth quarter. He now has 16 rushing TDs in 19 games played with the Cardinals.

Drake now has more rushing TDs in 19 games with Arizona (16) than he had total TDs in 54 games played with Miami (15 – 9 rushing; 6 receiving).

Dating back to the final three weeks of the 2019 season, Drake has 15 rushing TDs in his last 14 games played.

Drake scored two rushing TDs in Week 12 against New England, marking his fourth career outing with multiple rushing TDs, all of which have come as a member of the Cardinals.

Drake Career Games w/ 2+ Rushing TDs D

T
4
2
2
2

HITTING 100 YARDS WITH ARIZONA

In Week 10 vs. Buffalo, Drake posted a game-high 100 rushing yards on 16 carries (6.3 avg.). It was his seventh career 100-yard rushing performance and his fifth with Arizona.

After posting 100+ rushing yards in a game just twice in 54 contests with the Dolphins, Drake has five 100-yard outings in 19 games with the Cardinals.

ANOTHER OT WIN FOR ARIZONA

In defeating the Seahawks in OT on Sunday Night Football in Week 7, the Cardinals earned their 27^{th} alltime OT victory. In NFL history, only Denver (28) has more OT wins than Arizona (27).

NFL History – Total OT Victories

Rnk	Team	Wins
1	Denver	28
2	Arizona	27
3t	Washington	25
3t	Chicago	25
5t	NY Jets	24
5t	Minnesota	24

The win over Seattle gives the Cardinals a .617 win percentage (27-16-4) in their 47 overtime contests. That is the best OT winning percentage in NFL history.

NEL History – Total OT Victories

Rnk	Team	Win%	Record
1	Arizona	.617	27-16-4
2	Denver	.604	28-18-2
3	Washington	.591	25-17-2
4	Buffalo	.583	21-15-0
5	NY Giants	.575	22-16-2

Dating back to 2007, the Cardinals are 11-2-2 in their last 15 OT games. They are 4-0-2 in OT games since 2013.



KIRK HEATING UP IN THE DESERT	AWARDS COME POURING IN
Through 11 games this season, third-year WR Christian Kirk has 35 catches for 498 yards and a career-high six TDs. Kirk's most recent TD catch was a 56-yarder against Miami in Week 9. It was his sixth TD re- ception of 2020, giving him as <u>many TD catchess</u> <i>in 11 games played this season (missed Week</i> <i>3 due to injury) as he had in his first two NFL</i> <i>seasons (2018-19) combined (6).</i> CHRISTIAN'S LONG-DISTANCE TD CATCHES Of Kirk's 12 career TD receptions, five have cov- ered 50+ yards. Most recently, Kirk had an 80- yard TD catch against the Cowboys on Monday Night Football in Week 6 and the 56-yard TD reception vs. Miami. Dating back to Kirk's rookie season in 2018, only the Chiefs Tyreek Hill (7) and Titans A.J. Brown (6) have more TD receptions of 50+ yards.	WR DeAndre Hopkins was named the "NFC Offensive Player of the Week" following his 43-yard Hail Mary TD grab over three Bills defenders in the Cardinals 32-30 win vs. Buffalo in Week 10. It was just the second "Player of the Week" award for Hop- kins, who also earned the honor in 2015 (Week 6) with Houston. In the win over the Bills, Hopkins caught seven passes for 127 yards, including a 43-yard game-winning TD with just 0:02 remaining in regulation. It was Hopkins fourth career game-winning TD catch in the fourth quarter/OT and the first to come with under a minute left on the clock. It was the Cardinals fourth "Player of the Week" selec- tion this season and third "Offensive Player of the Week" award. The three "Offensive Player of the Week" awards are the most the Cardinals have had in a single season since 1996 (four). MURRAY AND BAKER CLEAN UP IN OCTOBER The Cardinals piled up the awards in the month of
NFL Leaders – TD Receptions of 50+ Yards (2018-20) Rnk Player (Team) TDs 1 Tyreek Hill (KC) 7 2 A.J. Brown (Ten) 6 3t Christian Kirk (AZ) 5 3t DeSean Jackson (Phi) 5 3t D.J. Moore (Car) 5 BACK-TO-BACK GAMES WITH MULTIPLE TDs Kirk had two TD catches against the Cowboys in Week 6 and followed that up with a pair of TD catches against Seattle in Week 7. In doing so, he became just the fifth different player in franchise history to have multiple TD receptions in back-to-back games.	October. S Budda Baker was named "NFC Defensive Player of the Month" for October, and QB Kyler Mur- ray was named "NFC Offensive Player of the Week" in Weeks 5 and 7. Between Murray and Baker, the duo combined for three consecutive "Player of the Week" awards (Weeks 5-7) and one "Player of the Month" award- all of which came in October. <u>It is just the fourth time (2015, Weeks 14-16; 2014,</u> <u>Weeks 8-10; 1998, Weeks 15-17) in team history that</u> <u>the Cardinals have had "Player of the Week" winners</u> in three straight weeks.
Cardinals w/ Multiple TD Catches in Consecutive Games Gms Player (Year) TDs Opponents 2 Christian Kirk (2020) 4 2 at Dal (10/19); 2 vs. Sea (10/25) 2 Larry Fitzgerald (2015) 5 3 at Chi (9/20); 2 vs. SF (9/27) 2 Anquan Boldin (2007) 4 2 at Bal (9/23); 2 at Was (10/21) 2 Larry Fitzgerald (2004) 4 2 vs. StL (12/19); 2 at Sea (12/26) 2 Sonny Randle (1960-61) 5 3 vs. Pit (12/18/60); 2 at Cle (9/24/61) 2 Mal Kutner (1948) 4 2 at Det (11/25); 2 vs. GB (12/5)	DEFENSIVE PLAYER OF THE MONTH (OCTOBER) - S BUDDA BAKER Baker was named the "NFC Defensive Player of the Month" for his perfor- mance in October, marking the first time in his career he has earned the honor. He finished the month of October with 31 tackles, 2.0 sacks, 2 INTs (90 return yards), 3 TFL, 3 QB hits, 2 PD and a FF in three games played - all Arizona victo- ries. He played all three games with a cast on his thumb after having surgery which forced him to miss Arizona's Week 4 game at Carolina. Baker became the first NFL player in the last seven seasons (2014-20) to re-
THE MURRAY-TO-KIRK TD CONNECTION IS REVIVEDKirk has caught 11 TD passes from Kyler Murray dating back to their seasontogether at Texas A&M in 2015.S6-yard TD pass in the second quarter vs. Miami on 11/8/208-yard TD pass in the second quarter vs. Seattle on 10/25/207-yard TD pass in the second quarter vs. Seattle on 10/25/2080-yard TD pass in the second quarter @ Dallas on 10/19/206-yard TD pass in the second quarter @ Dallas on 10/19/203-yard TD pass in the third quarter @ Carolina on 10/4/2015-yard TD pass in the fourth quarter @ Tampa Bay on 11/10/1969-yard TD pass in the third quarter @ Tampa Bay on 11/10/1933-yard TD pass in the second quarter ws. Ball State on 9/12/1514-yard TD pass in the second quarter vs. Western Carolina on 11/14/15	cord at least 30 tackles, 2.0 sacks, 2 INTs and a FF in a single calendar month.He was the only player in the NFL with multiple sacks and multiple INTs in October and his 31 tackles ranked second among all NFL DBs.OFFENSIVE PLAYER OF THE WEEK - KYLER MURRAY (WEEKS 5 & 7)Murray was named the "NFC Offensive Player of the Week" for his performance against the Jets in Week 5 and vs. the Seahawks in Week 7. With his two "Of- fensive Player of the Week" selections in 2020, he has now earned the honor three times in his career. He joins Kurt Warner (5x) and Neil Lomax (4x) as the only QBs in team history with at least three "Offen- sive Player of the Week" selections.Murray also became the first Cardinals QB to be
Of the nine TD passes between Kirk and Murray with the Cardinals over the last two seasons, three have covered at least 50 yards. Only Tennessee's Ryan Tannehill and A.J. Brown (5) have connected on more TD passes of 50+ yards over the last two seasons. QB to WR TD Passes of 50+ Yards (2019-20) Rnk QB to WR 1 Ryan Tannehill to A.J. Brown 2t Kyler Murray to Christian Kirk 2t Aaron Rodgers to Marquez Valdes-Scantling 2t Kirk Cousins to Stefon Diggs 3 Minnesota 5t Many duos with 2	named "Player of the Week" twice in the same season since Warner in 2009. WEEK 7 VS. SEATTLE: Murray completed a career- high 34-of-48 pass attempts (70.8%) for 360 yards, 3 TDs and a 104.5 passer rating. He also added 67 rushing yards and a TD on 14 carries. He became the first player in NFL history to throw for 350+ yards and 3+ TDs while also rushing for 50+ yards and a TD in a single game. WEEK 5 AT NY JETS: Murray completed 27-of-37 pass attempts (72.9%) for a career-high 380 yards, a TD and a passer rating of 103.4. He also ran for 31 yards and a TD on nine carries. His 380 passing yards led the NFL in Week 5 and were also the most passing yards by a Cardinals QB in a win since Carson Palmer threw for 419 yards in a 27-14 victory at Jacksonville in 2013.
UNDER THE RADAR SEASON With much of the attention focused on All-Pro wideouts Larry Fitzgerald and DeAndre Hopkins - Kirk is quietly posting a productive season in 2020, in which he leads the team with six TD catches. But for anyone who saw Kirk play in his first two NFL seasons, it was easy to see the talent the local product possessed. In his first two seasons after be- ing draft by Arizona, Kirk piled up 111 receptions for 1,299 yards and six TDs despite missing seven games due to injury.	DEFENSIVE PLAYER OF THE WEEK - S BUDDA BAKER (WEEK 6 AT DALLAS) Baker earned his first career "Defensive Player of the Week" after recording 7 tackles, a sack, his first career INT, a tackle for loss, two QB hits, a pass de- fensed and a forced fumble in the Monday night victory over the Cowboys. He became the first Cardinals player since 2003 (Renaldo Hill on 11/2 vs. Cin- cinnati) to record a sack, an INT and a forced fumble in the same game.
ONLY ANQUAN WAS FASTER TO 100 Playing in his 22 nd career game in Week 14 vs. Pittsburgh last season, Kirk reached 100 receptions for his career. In franchise history, the only player to have 100 catches in fewer games was Anguan Boldin (16).	EDMONDS CHASES 1,000 RB Chase Edmonds has 372 rushing yards on 76 carries (4.9 avg.) and 326 receiving yards on 42 receptions (7.8
Franchise Record - Fewest Games to 100 Receptions Rnk Player (Years) Gms (Receptions) 1 Anguan Boldin (2003) 16 (101) 2 Christian Kirk (2018-19) 22 (100) 3 Larry Fitzgerald (2004-05) 23 (102) 4 Don Stonesifer (1951-53) 27 (101)	 avg.) so far in 2020. He also has four total TDs (1 rushing; 3 receiving). With 698 yards in 2020, Edmonds has already established a career high for scrimmage yards in a season. He needs 302 yards over the final four games (75.0 ypg) to reach 1,000 scrimmage yards for the first time in his career.

LARRY FITZGERALD - AT A GLANCE

 An 11-time Pro Bowl selection, ranks second in NFL history in receptions (1,421) and receiv-ing yards (17,419) and sixth in league annals with 120 TD receptions.

• Named a team captain in 2020, marking the 10th time in his career he has earned the honor.

• Selected by the Cardinals 3rd overall in the 2004 NFL Draft, is in his 17th season in Arizona in 2020. In team history, only QB Jim Hart (18) played more seasons with the team.

 Has played more games with the Cardinals (260) than any other WR in NFL history has played with a single team. The only offensive players in NFL history to appear in more games with a single team are OL Bruce Matthews (296 w/Titans) and QB Tom Brady (285 w/Patriots).

• Had a streak of 94 consecutive starts, the longest active streak among NFL WRs when it ended in Week 12 this season.

 One of 10 WRs named to the NFL 100 All-Time Team in December 2019, joining nine Pro Football Hall of Famers as the only active player in the group.

 In April of 2020, named to the 2010-19 All-Decade Team by the Pro Football Hall of Fame's 48-member selection committee.

 Selected to a franchise-record 11 Pro Bowls, joining Hall of Fame WR Jerry Rice (13) as the only WRs in NFL history selected to the Pro Bowl at least 11 times.

• His streak of 253 consecutive games with a reception is the second-longest in NFL history. Has a catch in 259 of 260 career games played.

 His 1,421 career receptions are the most for any player in NFL history with a single team, surpassing the previous record held by Rice (1,281 with SF).

 Named a co-winner (along with QB Eli Manning) of the 2016 Walter Payton NFL Man of the Year award.

• At #69 on the NFL Networks Top-100 Players of 2020, has now made the All-100 Team in all 10 years of its existence. He is the only non-QB to accomplish that feat.

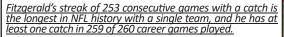
• The 2019 season marked the 13th time in 16 seasons he led the Cards in receiving yards. In NFL history, only Jerry Rice (15 times) led his team in receiving yards more times.

• Has caught at least one pass in all 42 different stadiums he has played in during his NFL career and has at least one TD reception in 27 different stadiums.

 In February of 2018, joined PGA pro Kevin Streelman in winning the Pebble Beach Pro-Am golf tournament. Became the first African-American amateur to win the event - which dates back to 1937 - and the first professional athlete to win the title since Dan Marino in 1988.

253 STRAIGHT WITH A CATCH

With a team-high eight receptions against Seattle in Week 11, Fitzgerald has at least one catch in 253 consecutive games played. That is the second-longest streak in NFL his-tory behind Jerry Rice (274 straight).





11

Fitzgerald missed the Cardinals last two games (Weeks 12-13), but his streak was not affected by the absence.

NFL Record - Consecutive Games with a Reception Rnk Player (Years) 1 lerry Rice (1985-2004) Games Duration 18 years, 8 months, 15 days

	JCH Y NICC (1909 2004)	2/7
2	Larry Fitzgerald (2004-)	253
3	Tony Gonzalez (2000-2013)	211
4	Marvin Harrison (1996-2008)	190

- Marvin Harrison (1996-2008) 5 Hines Ward (1998-2010)
- 13 years, 26 days 12 years, 3 months, 28 days 186 12 years

16 years, 12 days

Among active streaks, Fitzgerald's run of 253 consecutive games with a reception is more than seven full seasons (120 games) longer than the second-place player: Antonio Brown (133 games).

SEASON #17 FOR FITZ

Season

17

17

16

16

20 20 19

17 17

Fitzgerald is in his 17th NFL season in 2020 - all of which have come in a Cardinals uniform.

No active player has spent more seasons with just one team than Arizona's 2004 first round pick.

Seasons with One NFL Team (Active)

Rnk Player (Team)

- WR Larry Fitzgerald (Arizona) QB Ben Roethlisberger (Pittsburgh) 1t
- 1t LS Don Muhlbach (Detroit)
- 4tQB Aaron Rodgers (Green Bay)
- 4t LS L.P. Ladouceur (Dallas)

Only six players in NFL history played more sea-sons exclusively with one team than Fitzgerald in Arizona.

NFL History – Most Seasons Spent w/ Only One Team Rnk Player (Team) Seasons 1 K Jason Hanson (Det) 21

- CB Darrell Green (Was) OL Jackie Slater (LAR) OL Bruce Matthews (Ten)
- 2t 2t 4
- 5t 5t 7t 7t 7t 7t

K Pat Leahy (NYJ) OL Jeff Van Note (Atl)

- WR Larry Fitzgerald (AZ)* K Jim Bakken (AZ) K Lou Groza (Cle)
- OL David Binn (LAC)
- QB John Brodie (SF) OL Mike Kenn (Atl)
- 7t 7t 7t LB Ray Lewis (Bal)
- 7t 7t
- QB Dan Marino (Mia) LS Don Muhlbach (Det)* QB Ben Roethlisberger (Pit)* OL Mick Tingelhoff (Min) Źť

7t OL IVING. *Active player

260 AND COUNTING WITH AZ

The Cardinals TNF game against the Seahawks in Week 11 was **Fitzgerald**'s 260th career game.

In NFL history, only six players (including just two offensive players) have appeared in more games

Fitzgerald is the first WR in NFL history to appear in at least 250 career games with a single team.

NFL L	eaders – Games w/ Single T	eam (All-Time)
Rnk	Player (Team)	Games

- 1
- 2 3
- 4
- 5 6 K Sebastian Janikowski (Oak)
- WR Larry Fitzgerald (AZ)* OL Jackie Slater (LAR)
- LS David Binn (SD)

*Active player

In the 2019 season-opener against the Lions, Fitzgerald appeared in his 235th career game, establishing a new franchise record for career games played. He sur-passed the previous record for games played held by former K Jim Bakken (234).

295

285

270

268

260

259

256

255

255

100 TIMES 49

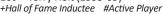
There are only eight players in NFL history that have more career 100-yard receiving performances during the regular season than Fitzgerald (49). The only active player on that list is Atlanta's Julio Jones (58).

NFL History – Games w/ 100+ Receiving Yards

<u>Rnk</u>	<u>Player (Years)</u>	<u>Gms</u>			
1	Jerry Rice (1985-04)+	76			
2	Randy Moss (1998-12)+	64			
3	Marvin Harrison (1996-08)+	59			
4	Julio Jones (2011-)#	58			
5t	Andre Johnson (2003-2016)	51			
5t	Terrell Owens (1996-10)+	51			
5t	Steve Smith (2001-16)	51			
8	Don Maynard (1958-73)+	50			
9	Larry Fitzgerald (2004-)#	49			
10t	Michael Irvin (1998-99)+	47			
10t	Torry Holt (1999-09)	47			
Hall of Fame Inductor #Active Dlaver					








with a single team.

OL Bruce Matthews (H	ou/Te
CB Darrell Green (Was)
QB Tom Brady (NÈ)*	·

- DE Jim Marshall (Min)
- 7t
- 7t
- 10t QB Brett Favre (GB)
- 10t TE Jason Witten (Dal)*







. เ	eaders – Games w/ Single Team	(Al
(Player (Team)	G
	K Jason Hanson (Det)	32
	OL Bruce Matthews (Hou/Ten)	20

FITZGERALD ON THE NFL'S ALL-TIME LISTS - WHERE HE RANKS

GETTING CLOSER TO RICE'S RECEPTIONS RECORD

With all-time receptions leader Jerry Rice on hand at State Farm Stadium in Week 4 last season, **Fitzgerald** passed Hall of Fame TE Tony Gonzalez for second place on the NFL's all-time list for career receptions. With 1,421 career receptions, he is 129 catches from passing Rice for the all-time record.

NFL All-Time Receptions Leaders Rnk Player (Years) <u>Rec</u> 1,549

Jerry Rice (1985-04)+ Larry Fitzgerald (2004-) 2 1,325

- Tony Gonzalez (1997-13)+ Jason Witten (2003-17; 19-)* 3
- 4

44

42

Atlanta

Tampa Bay

21

19

NY Jets

Tennessee

1,226 Marvin Harrison (1996-08)+ 1,102 5 *Active Player +Hall of Fame Inductee

Below is a breakdown of the reception total - by passer - for all players in top-5 in NFL history.

RECEPTIONS BY PASSER - RICE/FITZGERALD/GONZALEZ/WITTEN/HARRISON

1,421

<u>KE</u>	CEPTIONS BY PASSE					TTEN/HARRISON	
	/ Rice (23)		Fitzgerald (2	22)		Gonzalez (13) Passer	Be co
8 1 1 1 1 1 1 1 1 1 1 1 1 1 1 1 1 1 1 1	<u>Passer</u> Steve Young	<u>Rec</u> 363	Passer Carson Pal	mer	<u>Rec</u> 419	Trent Green	Je
354	Joe Montana	345	Kurt Warn		383	Matt Ryan	Re
202	Rich Gannon	117	Kyler Mur		207	Elvis Grbac	Yd Yd
121	Jeff Garcia	84	Josh McCo		120	Damon Huard	8, 6,
62 53	Elvis Grbac Steve Bono	82 70	John Skelte Matt Leina		74 53	Tyler Thigpen Rich Gannon	2,2
32	Jeff Kemp	70	Kevin Kolb		38	Brodie Croyle	1,4
25	Rick Mirer	68	Drew Stan		24	Chris Redman	91
22	Matt Hasselbeck	54	Josh Roser		2	Dominique Davis	72 64
10	Steve Stenstrom Mike Moroski	49 32	Derek And Blaine Gab		2 1	Quinn Gray Todd Collins	35
8	Marques Tuiasoso		Ryan Lindl		1	Larry Johnson (RB)	27
7	Jeff Brohm	13	Max Hall	- /	1	Warren Moon	11
7 6 5 3 2 2	Ty Detmer	12	Sam Bradf				94
5	Matt Cavanaugh	10 8	Shaun King				93
2	Tee Martin Trent Dilfer	7	John Nava Rich Barte				87
2	Kerry Collins	6	Brian Hoye				86
2	Rob Johnson	5	Tim Rattay	1			52
1	Cary Conklin	3	Mike Glen				50
1	Terry Kirby (RB)	1	Brett Hund Brian St. P				41
	Harry Sydney (RB John Taylor (WR)	, 1	bhan St. P	ene			36
	n Witten (14)	Mar	vin Harrison	(7)			26
Rec	Passer	Rec	Passer	(7)			24
649	Tony Romo	953	Peyton M	anning			
194		90	Jim Harba				
87 82	Vinny Testaverde Drew Bledsoe	34 11	Paul Justir Jim Sorgi	1			
64	Jon Kitna	11	Kelly Holo	omb			Fit
35	Quincy Carter	2	Kerwin Be				th
33	Matt Cassel	1	Ken Dilger	(TE)			vi
24 16	Brandon Weeder Kyle Orton)	A EA(TOTALS	lt
12	Stephen McGee	F				ore passers in his	ra T
11	Derek Carr					rvin Harrison com-	l m
11	Kellen Moore	bii	ned (21) and ⁻			d Marvin Harrison	TE
7	Brad Johnson Dez Bryant (WR)			combir	ned (20)		N N
1	, , ,						R
Eiter			RECEPTION				$ _{\frac{1}{2}}$
	<u>gerald has more cat</u> FL history has had v			uis (1,42	<u> </u>	runy other player	2 3 4 5 6 7
							4
	History – Receptio Player	ns with O	ne leam Team				
1	Larry Fitzgerald*	1.421	Arizona				7
23	Jerry Rice+	1,281	San Franci	SCO			8
3	Jason Witten*	1,215 1.102	Dallas	lic			9t
5t	Marvin Harrison+ Reggie Wayne	1,102	Indianapo Indianapo				++
5t	Tim Brown+	1.070	L.A./Oakla				0
+Ha	ll of Fame Inducted	e *Acti	ve Player				$\frac{U}{1}$
	FITZGERALD'S 1,4				-		Fit
Rec			ponent			onent	N
195 195	L.A. Rams Seattle		Illas	18 18		as City	<u>R</u>
195	San Francisco		ew Orleans Incinnati	18	Denv	onville	$ _{2}^{\perp}$
67	Carolina		icago	17		England	13
59	Washington	26 M	iami	16	Gree	n Bay	4
58	Detroit		tsburgh	16	Baltir		5
55	Minnesota		uston	15	Cleve		123456 7 89
49 47	NY Giants Philadelphia		ffalo dianapolis	14 8	L.A. C Oakla	Chargers	8
	Atlanta			0	Udkla	inu	9



SITTING AT #2 IN RECEIVING YARDS

Fitzgerald – who ranks second on the NFL's all-time receiving yardage list behind Jerry Rice (22,895) – has 17,419 receiving yards for his career, which converts to 9.9 miles.

No other player in NFL history is within 1,000 yards of Fitzgerald or Rice on the all-time receiving yard-age list. Fitzgerald has over 4,000 more receiving yards than any other active player. Raiders TE Jason Witten – who ranks second among active players – has 13,034 career receiving yards.

NFL Leaders - Career Receiving Yards (All-Time) <u>Yds</u> 22,895 **17,419**

- NFL Leaders Career December

 Rnk
 Player (Years)

 1
 Jerry Rice (1985-2004)

 2
 Larry Fitzgerald (2004-)

 3
 Terrell Owens (1996-2010)

 4
 Randy Moss (1998-2012)

 5
 Price Price (1994-2009)
 15,934 15.292 Isaac Bruce (1994-2009) 15,208

HOW THEY GOT WHERE THEY ARE

ow is a breakdown of Fitzgerald's career receiving yards by quarterback, npared to the career total of Rice. Larry Fitzgerald Receiving Yds By Passer (22) Yds Quarterback 4.583 Kurt Warner v Rice Ceiving Yds By Passer (23) Ouarterback

ALONE AT #6 WITH 120 TD CATCHES

zgerald hauled in a 21-yard TD reception in second quarter of the Cardinals Week 16 ory at Seattle last year.

was the 120th TD catch of his career, which ks sixth on the NFL's all-time list for career catches. His 120 career TD catches are 38 re than any other active player (Buccaneers Rob Gronkowski ranks 2nd with 83).

NFL (NFL Career Leaders—Touchdown Receptions					
Rnk	Player (Years)	TDs				
1	WR Jerry Rice (1985-04)+	197				
2	WR Randy Moss (1998-12)+	156				
2 3	WR Terrell Owens (1996-10)+	153				
	WR Cris Carter (1987-02)+	130				
5	WR Marvin Harrison (1996-08)+	128				
4 5 6 7	WR Larry Fitzgerald (2004-)*	120				
7	TE Antonio Gates (2003-18)	116				
8	TE Tony Gonzalez (1997-14)+	111				
9t	WR Stéve Largent (1976-89)+	100				
9t	WR Tim Brown (1988-04)+ '	100				
+Hall	WR Tim Brown (1988-04)+ ' of Fame Inductee *Active Player					

ly Hall of Fame WRs Jerry Rice (176 with San Francisco) and Marvin Harrison 8 with Indianapolis) had more career receiving TDs with a single team than 2 gerald has with Arizona (120).

11129		<u>/·</u>			
NFL Leaders – TDs with Single Team (All-Time)					
Rnk	Player	Team	ťDs	Type	
1	WR Jerry Rice+	49ers	187	176 Rec; 10 Rush, 1 FR	
2 3	RB Emmitt Smith+	Cowboys	164	153 Rush; 11 Rec	
	RB LaDainian Tomlinson+	Chargers	153	138 Rush; 15 Rec	
4 5 6	WR Marvin Harrison+	Colts	128	128 Rec	
5	RB Jim Brown+	Browns	126	106 Rush; 20 Rec	
6	RB Walter Payton+	Bears	125	110 Rush, 15 Rec	
7	WR Larry Fitzgerald*	Cardinals	120	120 Rec	
8 9	TE Antonio Gates	Chargers	116	116 Rec	
9	HB Lenny Moore+	Colts	113	63 Rush; 48 Rec; 2 Ret	
10	RB Shaun Alexander	Seahawks	112	100 Rush; 12 Rec	
+Hal	l of Fame Inductee *Activ	e Player		,	



BREAKDOWN OF FITZGERALD'S 120 CAREER TOUCHDOWNS

CAREER TOUCHDOWN SPLITS

By Or TDs 19 18 6 5 5 4 3 3 3 3 3 3 3 2 2 2 2 2 1 1 1 1 1 1 1 1	Deponent (28) Opponent San Francisco L.A./StL Rams Seattle Philadelphia Detroit Chicago Tampa Bay Houston Green Bay Indianapolis Jacksonville New England Buffalo Oak/LV Raiders Washington Carolina Cincinnati Dallas Kansas City L.A./SD Chargers Miami NY Giants Atlanta Cleveland Denver Minnesota New Orleans Tennessee	TDs 39 28 12 7 6 5 5 4 4 3 2 1 1 1 1 1 1	uarterback (16) Quarterback Kurt Warner Carson Palmer Josh McCown John Skelton Josh Rosen Kevin Kolb Matt Leinart Kyler Murray Derek Anderson Drew Stanton Blaine Gabbert Max Hall Richard Bartel John Navarre Shaun King Brian St. Pierre uarter Quarter 2 nd 4 th 3 rd 1 st OT	Tb s 7776553322221111111111111111111111111111111	tadii Staa Star Star Car Solu For Pau Arr Bar Solu For Pau Arr Bar Gill Han LaA Mec RCy Dou Dou Dou Dou Dou Dou Dou Dou Dou Dou
ī	Tennessee			*Sta	dium

	adium (27) <u>Stadium</u> State Farm Stadium* Edward Jones Dome* CenturyLink Field Candlestick Park* Soldier Field Lincoln Financial Field Ford Field Levi's Stadium Paul Brown Stadium TIAA Bank Field Arrowhead Stadium Bank of America Stadium Bank of America Stadium Giants Stadium* Gillette Stadium Hard Rock Stadium Hard Rock Stadium Hard Rock Stadium Mercedes-Benz Superdome RCA Dome* Raymond James Stadium Dignity Health Sports Park* Qualcomm Stadium*
uui	ium no longer an NFL venue

19 GAMES WITH MORE THAN ONE

Fitzgerald finished the Cardinals Week 11 matchup vs. Oakland in 2018 with two receptions, both of which went for TDs.

It marked Fitzgerald's 19th outing with multiple TD catches. That represents the highest total among all active players in the NFL.

NFL Leaders - Games with 2+ TD Catches (Active) Games

- Rnk Player (Team) Larry Fitzgerald (AZ) 1
 - 19 17
- 2 Antonio Brown (TB)
- 3t Jimmy Graham (Chi)
- 3t Rob Gronkowski (TB)
- 5 Dez Bryant (Bal)

GIVING DIVISION OPPONENTS FITZ

16

16

15

Fitzgerald's career TD reception totals against the 49ers (19) and Rams (18) are two of the five highest in NFL history for a player against a single opponent.

NFL History – TD Receptions vs. Single Opponent					
Rnk	Player	TDs	Opponent	Gms	
1	Jerry Rice	25	Falcons	30	
2	Jerry Rice	20	Rams	32	
3t	Larry Fitzgerald	19	49ers	33	
3t	Bob Hayes	19	Giants	16	
5t	Larry Fitzgerald	18	Rams	33	
5t	Don Hutson	18	Rams	18	

10 MORE IN THE POSTSEASON

In addition to his 120 career TD catches in the regular season, Fitzgerald has 10 TD catches in nine career postseason games.

Fitzgerald is one of just eight players in NFL history with 10+ TD receptions in the postsea-son. Of those eight, only Fitzgerald (9) has played in fewer than 15 career playoff games. Only Hall of Fame WRs Jerry Rice (22 in 29 games) and John Stallworth (12 in 17 games) pluś Bucs TE Rob Gronkowski (12 in 16 games) have more TD receptions in the postseason.

Career TD Receptions In The Postseason – NFL History					
Rnk	Player	TDs	Gms		
1	Jerry Rice	22	29		
2t	John Stallworth	12	17		
2t	Rob Gronkowski	12	16		
4t	Larry Fitzgerald	10	9		
4t	Fred Biletnikoff	10	18		
4t	Antonio Freeman	10	16		
4t	Randy Moss	10	15		
4t	Hines Ward	10	18		

2	

			e of F	itzgerald's 120 TD recep
#1234567891112345678901234	Date 10/10/2004 11/24/2004 11/21/2004 12/19/2004 12/19/2004 12/19/2004 12/26/2004 12/26/2004 12/26/2004 12/26/2005 10/23/2005 10/23/2005 11/20/2005 11/20/2005 11/20/2005 12/18/2005 12/18/2006 12/32/2006 12/32/2006 12/31/2006	Opp @ SF	<u>Yds</u> 24 25	Quarterback Josh McCown Josh McCown Kurt Warner Kurt Warner Kurt Warner Matt Leinart Matt Leinart Matt Leinart Matt Leinart Matt Leinart Matt Leinart Kurt Warner Kurt Warner
2	10/24/2004	SED	25	Josh McCown
3	11/21/2004	@ STL @ CAR STL @ SEA @ SEA @ NYG SF	2 21 8 4 29 29	Josh McCown Shaun King
5	12/19/2004	SŢĻ	8	Josh McCown
5	12/19/2004	@ SFA	4 29	Josh McCown
8	12/26/2004	@ ŠĖĀ @ SEA	29	Josh McCown
9 10	9/11/2005	@ NYG SF	1 17	Kurt Warner Josh McCown
11	10/9/2005	ČAR TEN	26	Josh McCown
12	10/23/2005		34 8	Josh McCown Kurt Warner
14	11/20/2005	@ DET @ STL	Ž	Kurt Warner
15	12/18/2005	@ DET JAX @ HOU PHI @ IND	5 12	Kurt Warner John Navarre
17	12/24/2005	PHI	25	Josh McCown
$\frac{18}{19}$	9/24/2006	@ IND	17234875125521255151569	Josh McCown Kurt Warner
20	107,8/,2006	KAN	5	Matt Leinart
21	12/3/2006	@ STL SFA	5	Matt Leinart Matt Leinart
23	12/24/2006	@ IND STL KAN @ STL @ SEA @ SF @ SD	ğ	Matt Leinart
$\frac{24}{25}$	10/7/2005	@ <u>SD</u> @ <u>STL</u>	7	Kurt Warner
26	11/,117,2007	@ SIL DET @ CIN SF @ SEA @ NO	7 1 20 5 28 48 11 18 21 6 1	Kurt Warner
27	11/18/2007	@ CIN	20 5	Kurt Warner
29	11/25/2007	ŞĘ	28	Kurt Warner
31	12/9/2007	@ SEA	48 11	Kurt Warner
32	12/16/2007	@ ŠEA @ NO STL	18	Kurt Warner
33 34	12/30/2007	STL	6	Kurt Warner
35	9/7/2008	(¢) SF	1	Kurt Warner
37	10/5/2008	@ WAS BUF	2	Kurt Warner Kurt Warner Kurt Warner Kurt Warner Kurt Warner Kurt Warner Kurt Warner Kurt Warner
38	10/5/2008	ĒŰF	2	Kurt Warner
40	11/10/2008	SF	ź	Kurt Warner Kurt Warner
41	11/27/2008	@ PHI @ PHI	1	Kurt Warner
2222223333334532783901233444444444445555555555555555555555555	12/7/2008	STL	62 22 51 7 128 5 8	Kurt Warner Kurt Warner Kurt Warner Kurt Warner Matt Leinart Kurt Warner <u>Kurt Warner</u> Kurt Warner Kurt Warner Kurt Warner Kurt Warner Kurt Warner Kurt Warner Kurt Warner
44	12/21/2008	@ NE	78	Matt Leinart
45	12/28/2008	SEA SEA SFO @ IAX	38	Kurt Warner
47	9/13/2009	SEO		Kurt Warner
40	10/11/2009	@ JAX HOU HOU	<u>5</u> 2	Kurt Warner
50	10/11/2009	HOU	26	Kurt Warner
52	11/8/2009	@ SEA @ CHI @ CHI	11	Kurt Warner Kurt Warner
53	11/8/2009	@ CHI	17	Kurt Warner
55	11/22/2009	@ SEA @ STL	22 9 26 21 17 18 11 34	Kurt Warner Kurt Warner
56	12/6/2009	@ DET	34 1	Kurt Warner
58	12/27/2009	STL	10	Kurt Warner
59	1/3/2010	GNB @ STL	10 31 21 8 3 5 3	Kurt Warner Kurt Warner Kurt Warner Brian St. Pierre Derek Anderson Derek Anderson Max Hall Derek Anderson Derek Anderson John Skelton Kevin Kolb
61	9/26/2010	- OAK	8	Derek Anderson
62	10/31/2010	TB	3	Max Hall Derek Anderson
<u>64</u>	11/21/2010	ŤB @ KC	3	Derek Anderson
65	1/2/2011 9/18/2011	@ SF @ WAS @ SEA	10 73 12 13 10 7 23 46 30	John Skelton Kevin Kolb
67	9/25/2011	@ SEA	12	Kevin Kolb
68 69	11/6/2011		13	John Skelton
ŽŎ	11/13/2011	@ PHI @ PHI @ SF	7	John Skelton
71	12/11/2011	@ SF	23 46	lohn Skelton
<u>73</u>	12/24/2011	WAS WAS SEA STL @ PHI @ SF SFN @ SFN @ SFN	<u>30</u>	John Skelton Kevin Kolb John Skelton John Skelton John Skelton Richard Bartel John Skelton John Skelton Kevin Kolb
<u> </u>	9/23/2012		37	Kevin Kolb
76	1071472012	MIA BUF @ GB	3 9 31	Kevin Kolb Kevin Kolb John Skelton
$\frac{77}{78}$	9/8/2013	@ <u>GB</u> @ STL	4	Carson Palmer
79	9/8/2013	@ STL @ STL @ TB @ SF @ ATL @ ATL	4 24 13 75 10	Carson Palmer Carson Palmer Carson Palmer
81	10/13/2013	@ SF	75	Carson Palmer
82	10/27/2013	 ATL JAX 	10 14	Carson Palmer
84	11/24/2013	- IND	4 26 43 7	Carson Palmer Carson Palmer Carson Palmer
85	11/24/2013	IND @ PHI	26 43	Carson Palmer
<u>87</u>	12/8/2013	- STL	7	Carson Palmer Carson Palmer
756 777 789 780 1233 4556 789 993 4567 889 993 4567 899 999 999 999 999 999 999 999 999 99	10/12/2014	WAS PHI	24 80 28 9 4 8 26 3 17	Carson Palmer Carson Palmer Carson Palmer Carson Palmer Carson Palmer Carson Palmer Carson Palmer
90	9/20/2015	@ CHI @ CHI @ CHI SF SF	8	Carson Palmer
92	9/20/2015	@ CHI @ CHI @ CHI	28 9	Carson Palmer
93	9/27/2015	~ ŞĘ	4	Carson Palmer
94 95	3/2//2015 10/11/2015	@ DET	2°	Carson Palmer Carson Palmer Carson Palmer
96	11/1/2015	@ CLE	6	Carson Palmer
<u>98</u>	1/3/2016	GB SEA	3 17	Carson Palmer Carson Palmer Carson Palmer
99 100	9/11/2016	NE NE TB @ SF @ SF	3 1 4 21 29 5	Carson Palmer
101	9/18/2016	TB	4	Carson Palmer Carson Palmer
102	10/6/2016	@ SF @ SF @ LA	21	Carson Palmer Drew Stanton Drew Stanton
104	1/1/2017	ω LA	5	Carson Palmer
105 106	9/25/2017 10/1/2017	DAL	15	Carson Palmer
107	<u>10/,15/,17</u>	SF TB	19 11 20 15 13	Carson Palmer Carson Palmer Blaine Gabbert
108	11/19/17 12/3/17	@ Hou LAR NYG	20	Blaine Gabbert Blaine Gabbert
<u>110</u>	<u>12/24/17</u>	ŇŶĠ	13	Blaine Gabbert Drew Stanton Josh Rosen
1111	10/18/18	DEN	4 13	Josh Kosen Josh Rosen
113	<u>11/18/,18</u>	Ŏaķ	18	Josh Rosen
114	11/18/18 11/25/18	DEN SF Oak Oak @ LAC	4 13 18 5 25 15	Josh Kosen Josh Rosen
<u>116</u>	<u>17/30/18</u>	@ Sea	<u>15</u>	Josh Rosen
118	9/22/19 9/22/19	Det Car	4 3	Kyler Murray
$\begin{array}{c} 101\\ 102\\ 103\\ 105\\ 106\\ 107\\ 108\\ 100\\ 111\\ 112\\ 113\\ 115\\ 116\\ 117\\ 118\\ 115\\ 118\\ 119\\ 120\\ \end{array}$	10/7/2007 11/11/2007 11/11/2007 11/12/2007 11/25/2007 11/25/2007 11/25/2007 12/30/2007 12/30/2007 12/30/2007 12/30/2007 12/30/2007 12/30/2007 12/30/2007 12/30/2007 12/30/2007 12/30/2007 12/30/2007 12/30/2008 10/5/2008 10/5/2008 10/5/2008 10/12/2008 11/27/2008 12/22/008 12/22/2008 12/22/2008 12/22/2008 12/22/2008 12/22/2008 12/22/2008 12/22/2008 12/22/2008 12/22/2008 12/22/2009 10/11/2009 10/11/2009 10/11/2009 10/11/2009 10/11/2009 11/27/2009 12/22/2009	Car @ SF @ Sea	4 3 5 21	Josh Kosen Josh Rosen Josh Rosen Josh Rosen Josh Rosen Kyler Murray Kyler Murray Kyler Murray Kyler Murray
	12/22/13	w Sea	Z T	Kýler Murraý

A chronological look at every one of Fitzgerald's 120 TD receptions.

#11 HAS HALL OF FAME CREDENTIALS

Below is a look at the career of Larry Fitzgerald through his first 260 career games compared to the 29 modern era WRs currently in the HOF and where they stood at that point in their career.

At this point in his career, Fitzgerald has more receptions (1,421) than all of the receivers enshrined in Canton had through 260 games. Fitzgerald also has more receiving yards (17,419) than all HOF receivers except Jerry Rice (20,945) through 260 games.

Fitzgerald Vs. Modern Era WRs in the Hall of Fame (260 Games) 1							100-	
Player, HOF Year	Years	G	Rec	<u>Yds</u>	Avg.	<u>Y/G</u>	TD	Yd G
Larry Fitzgerald	2004-	260	1,421	17,419	12.3	67.0	120	49
Jerry Rice, '10	1985-04	260	1,404	20,945	14.9	80.6	188	69
Marvin Harrison, '16	1996-08	190	1,102	14,580	13.2	76.7	128	59
Cris Carter, '13	1987-02	234	1,101	13,899	12.6	59.4	130	41
Tim Brown, '15	1988-04	255	1,094	14,934	13.7	58.6	100	43
Terrell Owens, '18	1996-2010	219	1,078	15,934	14.8	72.8	153	51
Isaac Bruce, '20	1994-2009	223	1,024	15,208	14.9	68.2	91	45
Randy Moss, '18	1998-2012	218	982	15,292	15.6	70.1	156	64
Andre Reed, '14	1985-00	234	951	13,198	13.9	56.4	87	36
Art Monk, '08	1980-95	224	940	12,721	13.5	56.8	68	33
Steve Largent, '95	1976-89	200	819	13,089	16.0	65.4	100	40
James Lofton, '03	1978-93	233	764	14,004	18.3	60.1	75	43
Michael Irvin, '07	1988-99	159	750	11,904	15.9	74.9	65	47
Charlie Joiner, '96	1969-86	239	750	12,146	16.2	50.8	65	28
Charley Taylor, 84	1964-77	165	649	9,110	14.0	55.2	79	21
Don Maynard, '87	1958 <i>,</i> 60-73	186	633	11,834	18.7	63.6	88	50
Raymond Berry, '73	1955-67	154	631	9,275	14.7	60.2	68	23
Harold Carmichael, '20	1971-84	182	590	8 <i>,</i> 985	15.2	49.4	79	20
Fred Biletnikoff, '88	1965-78	190	589	8,974	15.2	47.2	76	21
Lance Alworth, '78	1962-72	136	542	10,266	18.9	75.5	85	41
John Stallworth, '02	1974-87	165	537	8,723	16.2	52.9	63	25
Bobby Mitchell, '83	1958-68	148	521	7,954	15.3	53.7	65	25
Tommy McDonald, '98	1957-68	152	495	8,410	17.0	55.3	84	24
Paul Warfield, '83	1964-77	157	427	8 <i>,</i> 565	20.1	54.6	85	22
Tom Fears, '70	1948-56	87	400	5 <i>,</i> 397	13.5	62.0	38	15
Elroy "Crazy Legs" Hirsch, '68	1946-57	127	387	7,029	18.2	55.3	60	-
Dante Lavelli, '75	1946-56	123	386	6,488	16.8	52.7	62	-
Pete Pihos, '70	1947-55	107	373	5,619	15.1	52.5	61	14
Bob Hayes, '09	1965-75	132	371	7,414	20.0	56.2	71	23
Lynn Swann, '01	1974-82	116	336	5,462	16.3	47.1	51	11
1								



In fact, Fitzgerald's career numbers already surpass all but one receiver currently in the HOF (Rice). He has more career receptions than 28 of the 29 receivers in the HOF: Swann (336), Hayes (371), Pihos (373), Lavelli (386), Hirsch (387), Fears (400), Warfield (427), McDonald (495), Mitchell (521), Stallworth (537), Alworth (542), Biletnikoff (589), Carmichael (590), Berry (631), Maynard (633), Taylor (649), Irvin (750), Joiner (750), Lofton (764), Largent (819), Monk (940), Reed (951), Moss (982), Owens (1,078), Bruce (1,024), Brown (1,094), Carter (1,101) and Harrison (1,102).

He has more career receiving yards than 28 of the 29 receivers in the HOF: Fears (5,397), Swann (5,462), Pihos (5,619), Lavelli (6,488), Hirsch (7,029), Hayes (7,414), Mitchell (7,954), McDonald (8,410), Warfield (8,565), Stallworth (8,723), Biletnikoff (8,974), Carmichael (8,985), Taylor (9,110), Berry (9,275), Alworth (10,266), Maynard (11,834), Irvin (11,904), Joiner (12,146), Monk (12,721), Largent (13,089), Reed (13,198), Carter (13,899), Lofton (14,004), Brown (14,934), Harrison (14,580), Bruce (15,208), Moss (15,292) and Owens (15,934).

A Career Full of Accomplishments:

• Franchise career leader in receptions (1,421), receiving yards (17,419), receiving TDs (120), total TDs (120) and 100-yard receiving games (49). His nine 1,000-yard seasons are also a franchise record. His reception and receiving yardage totals both rank second in NFL history behind Jerry Rice while his 120 receiving TDs rank sixth in league annals.

•Led the NFL with 107 receptions in 2016, marking the second time in his career (103 in 2005; tied with Steve Smith) he had done so. He became the first player in NFL history to lead the NFL in receptions at least 11 years apart. Prior to Fitzgerald, the longest span between leading the league in receptions was six by Jerry Rice (1990, 1996).

•Led the NFL in receiving TDs in both the 2008 (12) and 2009 (13) seasons. In addition to his 10 receiving TDs in 2007, he became the first player in franchise history to record at least 10 TDs in three consecutive seasons.

• Fitzgerald (11) joins Hall of Famer Jerry Rice (13) as the only wide receivers in NFL history to be named to the Pro Bowl at least 11 times.

• Fitzgerald had more receptions in his first 200 career games (1,116) than any player in NFL history.

•One of just seven players in NFL history to record at least 1,400 receiving yards in a season four times in their career: Jerry Rice (6), Julio Jones (5), Randy Moss (4), Marvin Harrison (4), Antonio Brown (4) and Andre Johnson (4).

•At 28 years, 74 days old, he became the third-youngest player in NFL history to reach 70 career receiving TDs behind only Hall of Famers Randy Moss (26 years, 269 days old) and Jerry Rice (28 years, one day old).

•At 32 years, 97 days old, he became the youngest player in NFL history to reach 1,000 career receptions.

•At 31 years, 102 days old, he became the youngest player in NFL history to reach 900 career receptions.

•At 30 years, 57 days old, he became the youngest player in NFL history to reach 800 career receptions.

•At 30 years, 85 days old, he became the youngest player in NFL history to reach 11,000 receiving yards.

•In 2010, he became the first player in NFL history to record 90+ receptions five times in their first seven seasons.

• During the 2008 postseason, he broke virtually every major playoff receiving record, establishing new single-season marks for receptions (30), receiving yards (546) and TDs (7). His four 100-yard receiving games in the postseason established a new NFL record for consecutive games with 100 yards receiving.

His 10 TD receptions in nine career postseason games are an NFL record for a player in their first nine career playoff contests.

•With a then franchise-record 103 receptions during the 2005 season, he became the youngest player in NFL history to record a 100-catch campaign when he reached the mark at 22 years, 123 days old.

At 29 years, 44 days old, joined Randy Moss (28 years, 314 days) as the only players in NFL history to reach 10,000 career receiving yards before the age of 30.
One of just five players in NFL history to record 15,000+ receiving yards and 100+ TD receptions in their career.

DEANDRE HOPKINS - AT A GLANCE

• Four-time Pro Bowl (2015; 2017-19) and three-time 1st-team All-Pro (2017-19) selection. Joins Eagles C Jason Kelce as the only offensive players in the NFL named 1st-team All-Pro each of the last three seasons (2017-19).

Through Week 13, Hopkins ranks second in the NFL in receptions (85), sixth in receiving yards (1,019) and second in first down catches (57) during his first season with the Cardinals. His 85 catches are the third most in franchise history through the first 12 games of a season.

• One of three players in NFL history with at least 600 receptions, 8,500 yards and 50 TDs in his first seven seasons (Marvin Harrison; Torry Holt).

• In NFL history, only Marvin Harrison (665) had more receptions in his first seven NFL seasons than Hopkins (632).

• Has been top-20 on list of the NFL Net-work Top 100 Players in four of the last five seasons and earned his highest-ever rating (#8) in 2020.

 Since entering the league in 2013, ranks first in receptions, second in receiving yards and tied for second in TD receptions.

 Dating back to 2017, his 603 total targets and 275 receiving 1st downs lead the NFL. In the same span, ranks second in the NFL in receptions (400), second in receiving yards (5,134) and third in TD receptions (36).

 Has appeared in 122 of a possible 124 games in his NFL career and has missed just one game (in 2017) due to injury.

 Has at least one reception in all 122 career games played during the regular season, the fifth-longest active streak in the NFL.

• In 2019, had 104 receptions for 1,165 yards and seven TDs while being named to the Pro Bowl for the third consecutive year and being named 1st-team All-Pro for the third straight season.

 Has surpassed 100 receptions three times in his career, has six seasons of 1,000+ receiving yards, three seasons with 10+ TDs and has posted 100+ receiving yards in a game 35 times in the regular season. Only active NFL player with at least 100 receptions, 1,500 receiving yards and 11 TD receptions in multiple seasons (2015; 2018).

HISTORIC START TO HOP'S CAREER

Hopkins put up some historic numbers during his first seven seasons, totals that placed him among some of the best receivers to ever play in the NFL.

In league history, only Hall of Famer Marvin Harrison (665) had more receptions in his first seven NFL seasons than Hopkins (632).

NFL History – Receptions in 1st 7 Seasons

- Rnk Player (Years) Marvin Harrison (1996-02)
- 2t
- 2t
- 4 5
- Jarvis Landry (2014-)

Hopkins is one of just three players in history with at least 600 receptions, 8,500 yards and 50 TDs in his first seven NFL seasons.

600+ Receptions; 8,500+ Receiving	g Yards	; 50+ TC	Catches (1st 7 Seasons)
Rnk Player (Years)	Rec	Yds	TDs
1 Maryin Harrison (1006-02)	CCE	0 000	72

1	Marvin Harrison (1996-02)	665	8,800	73
2	DeAndre Hopkins (2013-19)	632	8,602	54
3	Torry Holt (1999-05)	619	9,487	54

The 2020 season marks Hopkins' eighth-consecutive season with 800+ receiving yards. In NFL history, only Jerry Rice (12) and Gary Clark (9) started their careers with more consecutive seasons with 800+ receiving yards. Hopkins' streak is the longest active streak in the NFL.

	History - Consecutive Seasons w Player (Years)	<pre>// 800+ Receiving Yds to Start Career Seasons</pre>
1	Jerry Rice (1985-96)	12
2	Garý Clark (1985-93)	9
2 3	DeAndre Hopkins (2013-20)	8
4t	T.Y. Hilton (2012-18)	7
4t	A.J. Green (2011-17)	7
4t	Keyshawn Johnson (1996-02)	7

ALL-PRO THREE YEARS RUNNING

Hopkins is one of just two offensive players – and one of just four players total – to be named first-team All-Pro each of the last three seasons (2017-19).

Three of the four are now playing in the NFC West in 2020.

1st-Team All-Pro Last 3 Seasons (2017-19) Plaver (Team) **Position** DeAndre Hopkins (Hou) Wide Receiver Jason Kelce (Phi) Center Aaron Donald (LAR) Bobby Wagner (Sea)

Defensive Tackle Linebacker

Dating back to 2017, Hopkins is the only player in the NFL that ranks in the top-3 in targets (603), receptions (400), receiving yards (5,134), receiving TDs (36), first down catches (275), receptions of 25+ yards (50) and TD receptions of 25+ yards (15).

NFL Receiving Rankings	s (2017-20)	
<u>Statistic</u>	Hopkins	<u>NFL Rank</u>
Targets	603	1 st
Receptions	400	2 nd
Receiving Yards	5,134	2 nd
Receiving TDs	36	3 rd
Rec. First Downs	275	1 st
Receptions of 25+ Yds	50	3 rd
TD Rec. of 25+ Yds	15	2 nd

WHERE HOPKINS RANKS (2013-20)

717

715

710

657

618

10,739

9,621

9,369

8,255

7,873

59

59

57

54

49

39

35

29

27

26

26

Since entering the league as a first-round selection (27th overall) in the 2013 NFL Draft, Hopkins ranks first in the NFL in receptions (717), second in receiving yards (9,621) and tied for second in TD receptions (59).

NFL Leaders – Receptions (2013-20) Rnk Player (Current Team), Re <u>Rec</u>

- DeAndre Hopkins (AZ)
- 2 Julio Jones (Atl)
- 3 Antonio Brown (TB)
- 4 Larry Fitzgerald (AZ)
- Jarvis Landry (Cle) 5

NFL Leaders – Receiving Yards (2013-20) Yds

- Rnk Player (Current Team) Julio Jones (Atl)
- **DeAndre Hopkins (AZ)**
- 3 Antonio Brown (TB)
- 4 T.Y. Hilton (Ind)
- Mike Evans (TB) 5

NFL Leaders – Receiving Touchdowns (2013-20) <u>TD</u> 68

- Player (Current Team) <u>Rnk</u>
- Antonio Brown (TB) 2t
- **DeAndre Hopkins (AZ)** Mike Evans (TB) 2†
- Davante Adams (GB)
- 4 5 Jimmy Graham (Chi)

Dating back to Hopkins' debut season in 2013, his 35 100-yard outings rank third in the NFL.

NFL Leaders – 100-Yard Receiving Games (2013-20) Gms

- Rnk Player (Current Team) Julio Jones (Atl)
- Antonio Brown (TB) 2
- 3 **DeAndre Hopkins (AZ)**
- 4 T.Y. Hilton (Ind)
- Keenan Allen (LAC) 5 Odell Beckham (Cle) 6t
- Mike Evans (TB) 6t

AMONG ALL-TIME LEADERS IN YARDS PER GAME

In his 122 games played, Hopkins has averaged 78.9 receiving yards per outing. Only three players in NFL history averaged more (min. 100 games played).

0	, , ,	, 0	•	
NFL	History – Receiving Yards/G	ame (Mir	n. 100 Gam	es)
Rnk	Player (Years)	Yds/G	Yds	Gms
1	Julio Jones (2011-)	95.5	12,896	135
2	Calvin Johnson (2007-15)	86.1	11,619	135
3	Antonio Brown (2010-)	84.7	11,431	135
4	DeAndre Hopkins (2013-)	78.9	9,621	122
5	Torry Holt (1999-2009)	77.4	13,382	173
	, , , ,			

Dating back to his rookie season in 2013, Hopkins, Atlanta's Julio Jones (101.3) and Tampa Bay's Mike Evans (77.2) are the only active players to average at least 75.0 receiving yards per contest (min. 100 games).



<u>Rec</u> 665 632 632 619 618

DeAndre Hopkins (2013-19) Antonio Brown (2010-16) Torry Holt (1999-05)

GO-TO THREATS WHEN IT MATTERS MOST

167

150

148

144

135

129

128

Leading the Cardinals receiving corps this season are two of the NFL's best in crucial-down situations: Hopkins and Larry Fitzgerald.

Since entering the league in 2013, Hopkins leads the NFL with 167 first down receptions on third and fourth down. In that same span, Fitzgerald ranks seventh with 128 first down catches.

1st Down Receptions on 3rd & 4th Down (2013-20) Rec

- Rnk Player (Team) DeAndre Hopkins (AZ)
- 2 Julio Jones (Átl) 3 Keenan Allen (LAC) 4 Antonio Brown (TB) Golden Tate (NYG)
- 5 6

1

Tampa Bay

Mike Evans (TB) Larry Fitzgerald (AZ)

Overall, Hopkins has caught 196 passes for 2,564 yards (13.1 avg.) and 16 TDs on third and fourth down in his NFL career (2013-20). Fitzgerald has caught 358 passes for 4,359 yards (12.2 avg.) and 31 TDs on third and fourth down in his career (2004-20).

HOPKINS - INSIDE THE NUMBERS

CAREER RECEPTION/RECEIVING YARDAGE SPLITS

Dee Dy Opportune (24)	Dee Vide Die Community (2)	1)
Rec By Opponent (31)RecOpponent83Tennessee79Jacksonville77Indianapolis34New England32Kansas City27San Francisco25Baltimore25Seattle23Denver22Buffalo21NY Jets20Las Vegas18LA Rams17Dallas17Washington16Atlanta16LA Chargers15Miami15Philadelphia14Detroit13Cleveland13Tampa Bay10Pittsburgh5Chicago5Minnesota3Green Bay	Rec Yds By Opponent (3:YdsOpponent1,313Tennessee1,053Jacksonville930Indianapolis419NY Jets405Seattle458New England394Kansas City342Buffalo323San Francisco303Baltimore287Dallas269Denver245Atlanta219Philadelphia213Washington212Cincinnati210LA Rams203LA Chargers204NY Giants196Las Vegas191Detroit192Miami147New Orleans145Arizona124Tampa Bay56Minnesota54Chicago	1)
	CAREER TOUCHDOWN SPL	
By Opponent (23)TDsOpponent7Kansas City7Tennessee6Indianapolis6Jacksonville5NY Jets4Buffalo3Washington2Denver2Miami2New Orleans2San Francisco2Seattle1Arizona1Clincinnati1Cleveland1Green Bay1La Rams1Las Vegas1Philadelphia1Philadelphia	By Quarterback (11) TDs Quarterback 25 Deshaun Watson 7 T.J. Yates 6 Ryan Fitzpatrick 5 Kyler Murray 5 Brian Hoyer 4 Brock Osweiler 2 Ryan Mallett 2 Tom Savage 1 Case Keenum 1 Matt Schaub 1 Brandon Weeden By Distance TDs Distance TDs Distance TJ 30 or more yards 14 4-9 yards 11 20-29 yards 9 10-19 yards 8 3 or fewer yards	By Season 10s Season 11 2017 11 2018 11 2015 7 2019 6 2014 5 2020 4 2016 2 2013 By Day TDs 49 Sunday 4 Monday 4 Thursday 2 Saturday By Quarter TDs 22 4 th 15 2 nd 13 3 rd 8 1 st

23 STRAIGHT WITH 5+ CATCHES

With six receptions for 131 yards in Week 5 against the Jets, Hopkins pushed his streak of consecutive games with five-or-more receptions to 23. The streak ended in the Week 6 win over the Cowboys when he had two catches for 73 yards, <u>but in NFL history, Hopkins and</u> <u>Antonio Brown (36 straight) are the only players with</u> 5+ receptions in at least 23 consecutive games.



NFL History – Consecutive Games with 5+ Rec. (All-Time) <u>Gms</u> 36 Rnk Player (Team) Yèars

- Antonio Brown (Pit)
- DeAndre Hopkins (Hou/AZ)

5

1

2

3 4

5

- 3t Michael Thomas (NO)
- 3t Jarvis Landry (Mia/Cle) Laveranues Coles (NYJ/Was)
- 2018-20 23 2018-19 20 2017-18 20 19 2002-03

2013-15

Hopkins has at least one reception in all 122 games played in his career. His streak of 122 consecutive games with a catch is the fifth-longest active streak in the NFL.

NFL Leaders - Consecutive Games with a Reception (Active Streaks)

Rnk Player (Team) Larry Fitzgerald (AZ) Antonio Brown (TB) Julio Jones (Atl)

Golden Tate (NYG)

Gms **Date Streak Started** Nov. 7, 2004

253 Oct. 3, 2010 Dec. 4, 2011 Oct. 28, 2012 133 127 125 DeAndre Hopkins (AZ) 122 Sept. 9, 2013

AN EXPLOSIVE TALENT

Hopkins has posted some explosive performances in his NFL career. In the season-opener at San Francisco, he finished with a career-high 14 recep-tions for 151 yards. In Week 3 vs. Detroit, he had 10 receptions for 137 yards. Hopkins now has eight career games with 150+ receiving yards, 12 game with 10+ receptions and 10 games with multiple TD catches. Hanking Concer Comes w/10, December

Hopkins Career Games w/	10+ Re		ns
Opponent	Rec	Yds	
9/13/20 @ San Francisco	14	151	
12/30/18 vs. Jacksonville	12	147	
10/27/19 vs. Oakland	11	109	
12/10/17 vs. San Francisco	11	149	
10/8/15 vs. Indianapolis	11	169	
10/25/20 vs. Seattle	10	103	
10/25/20 vs. Seattle 9/27/20 vs. Detroit	10	137	
12/15/18 @ NY lets	10	170	
11/4/18 @ Denver 9/30/18 @ Indianapolis 10/1/17 vs. Tennessee	10	105	
9/30/18 @ Indiananolis	ĪŎ	169	
10/1/17 vs. Tennessee	10	107	
10/18/15 @ Jacksonville	10	148	
Hopkins Career Games w/	150+ R		
<u>Opponent</u>	<u>Yds</u>	<u>Rec</u>	Avg
11/30/14 vs. Tennessee	238	9	26.4
10/29/17 @ Seattle 12/15/18 @ NY Jets	224	8	28.0
12/15/18 @ NY Jets	170	10	17.0
10/8/15 vs. Indianapolis	169	11	15.4
9/30/18 @ Indianapolis	169	10	16.9
10/4/15 @ Atlanta	157	9	17.4
9/13/20 @ San Francisco	151	14	10.8
10/7/18 vs. Dallas	151	9	16.8
Hopkins Career Games wit	Ь 2 ⊥ Т	D Poco	ntions
Opponent	TD	s Nece	ptions
10/8/17 vs. Kansas City	3	3	
11/21/19 vs. Indianapolis	2		
9/9/19 @ New Orleans	2		
12/15/18 @ NY Jets	2		
10/25/18 vs. Miami	2		
12/10/17 vs. San Francisco	2		
11/22/15 vs. NY Jets	2		
10/18/15 @ Jacksonville	2		
9/13/15 vs. Kansas City	322222222222222222222222222222222222222		
	2		
11/30/14 vs. Tennessee	2		



ANOTHER 1,000-YARD CAMPAIGN

With 52 yards on eight receptions in Week 13 against the Rams, WR DeAndre Hopkins surpassed 1,000 receiving yards on the season, marking his sixth career 1,000-yard campaign and fourth in a row.

Hopkins has the NFL's second-longest active streak of 1,000-yard seasons, trailing only Chiefs TE Travis Kelce who has reached the milestone in each of the last five seasons (2016-20).



Hopkins is the 14th different player in franchise history to reach 1,000 receiving yards in a season and the first since WR Larry Fitzgerald had 1,156 yards on a franchise-record 109 receptions in 2017. He became the second player in franchise history to reach 1,000 receiving yards in his debut season with the team (Anguan Boldin as a rookie in 2003)

1

OT

ELEVATING A FRANCHISE

The 2020 season is the 14th since owner **Michael Bidwill** began leading the organization. His leadership during that time has been instrumental in transforming the franchise both on and off the field.

Highlights of Bidwill's tenure: • Leading the list of Bidwill's accomplishments with the Cardinals is the creation of State Farm Stadium. In the first 14 seasons after opened in 2006, the team sold out all 144 games (preseason and postseason included) played at the world-class venue that has been awarded three Super Bowls.

• In addition to his role in helping Arizona land Super Bowls XLII and XLIX, he led the effort to land Super Bowl LVII (2023) in the spring of 2018. Michael was instrumental in getting the 2015 Pro Bowl moved to Arizona, which was played a week before Super Bowl XLIX, and the two events combined to deliver a record economic impact of \$720 million to the region.

• By the time it hosts Super Bowl LVII, State Farm Stadium will have undergone \$100 million in improvements including parking infrastructure, state-of-the-art wifi, video boards, sound system upgrades and club-area enhancements since it staged Super Bowl XLIX.

• Of the Cardinals seven all-time postseason wins, five have come with Bidwill leading the team. Arizona has played in nine postseason contests over the last 13 seasons, after playing just seven prior to his tenure as team president.

• AZ has appeared in the NFC Championship Game twice since 2008, including a victory in the 2008 conference title game that led to the team's first-ever Super Bowl appearance (Super Bowl XLIII).

• In January of 2018, Michael was one of five owners named to the NFL's Player-Owner Committee focused on social and racial justice initiatives. In December of 2014, Commissioner Roger Goodell tapped Bidwill to chair the league's Conduct Committee

 In January of 2019, Michael received the Paul Tagliabue Award from the Fritz Pollard Alliance for demonstrating integrity and leadership in the area of career development for minorities and advocating for diversity.

Cardinals Under Michael Bidwill (2007-Present)

Statistic	Totals
Regular Season Record	108-110-2
Poštseason Record	5-4
Overall Record	113-114-2
Overall Win Pct.	.498
Regular Season Home Record	64-44-2
Postseason Home Record	4-0
Overall Home Record (RS+post)	68-44-2
Seasons with .500 Record or Better	8
Seasons with 10+ Wins	4
Best Regular Season Record	13-3
Postseason Berths	4
Division Titles	3
Conference Championship Games	2
Super Bowl Appearances	1

KEIM HAS BUILT SOME OF THE BEST

Steve Keim was promoted to GM on January 8, 2013 after 14 seasons in the Cardinals organization. The team has experienced unprecedented success during his tenure as GM. The teams put together by Keim have been some of the most successful in franchise history.



• In 2014, the Cardinals tied the franchise record for wins in a season (11) before setting a new mark in 2015 when Arizona won 13 games and earned its first-ever postseason bye.

• During Keim's tenure, Arizona has established franchise records for wins in a season (13 in 2015), points in a season (489 in 2015), led the NFL in total of-fense for the first time in team history (#1 in 2015) and led the NFL in sacks for the second time ever (48.0 in 2016).

• Selected QB **Kyler Murray** with the #1 overall pick in the 2019 NFL Draft. Murray was named the NFL Offensive Rookie of the Year following a recordsetting season.

• Among the trades negotiated by Keim during his tenure as GM are the acquisition of QB Carson Palmer from Oakland in 2013, acquiring LB Chandler Jones from New England in 2016 and the trade that landed WR DeAndre Hopkins from Houston in 2020. During the 2019 season, Keim also orchestrated a trade with Miami for RB Kenyan Drake.

• Arizona has featured a top-10 defense four times and a top-10 offense twice dating back to Keim's first season as GM. The Cardinals had a top-10 defense in three consecutive seasons (2015-17) for the first time since the 1970 merger.

• Named Sporting News 2014 NFL Executive of the Year and earned back-toback NFL Executive of the Year honors from Pro Football Talk (2013-14).

CARDINALS TAKE PART IN PUSH FOR JUSTICE

Throughout the 2020 season, Cardinals players and coaches are joining the rest of the NFL in honoring and memorializing victims of systemic racism and showing their support for Social Justice efforts by displaying names or phrases as decals on the back of their helmets and patches on their caps.



The season-long effort highlights the actions being taken to reach solutions, engages fans to act and gives players and coaches a platform on gameday to share their voice and efforts to inspire change. Together, the NFL is joining its players and coaches in building awareness, educating fans and paying homage to those who deserve to have their legacies live on.

The NFL is partnering with players to tell the stories of the victims or phrase that they have chosen to honor on their helmets. Fans are able to learn more about these stories and how to get involved at nfl.com/inspirechange.

Helmet Decal Cause

Among the Cardinals players taking part in the campaign in 2020:

<u>Player</u> RB Kenyan Drake WR DeAndre Hopkins QB Kyler Murray DL Corey Peters QB Brett Hundley OL Kelvin Beachúm K Zane Gonzalez WR Andy Isabella LB Devon Kennard **DL Rashard Lawrence** DL Zach Allen

Stop Hate Denmark Vesey End Racism End Racism George Floyd Breonna Taylor Vanessa Guillen It Takes All of Us It Takes All of Us Stop Hate Stop Hate

CARDINALS SPEAKING UP

Numerous Cardinals players spoke up about their own experiences and the importance of making meaningful change a reality in the United States.

OL Kelvin Beachum - 11/20/20

OL Kelvin Beachum participated in an NFL-produced video "Say Their Stories" and discussed Breonna Taylor specifically:

"Saying her name is not just a slogan that we're putting on the back of our helmets. It's more than that. It's a rallying cry for Black women all across America, to realize how special she is and how special she was.

DL Corey Peters - 8/28/20

DL Corey Peters spoke about how important it is that everyone engage in the conversations and understand other viewpoints:

"One thing we want to do is be sensitive to one another, have compassion for one another, and we can disagree with certain things peacefully and all work towards the same goal of not only winning but make this a better country for everybody.

OL D.J. Humpries - 8/28/20

OL **D.J. Humphries** spoke about his children being a major motivator in trying to help bring about change:

"I know how to accept what the world has for you. I know how to maneuver in this world. But for my children, that's not what I want. I want my children to grow up in a fair world and grow up in a world where what the Constitution says is how it really is.

<u>Head Coach Kliff Kingsbury - 8/27/2020</u> Kingsbury talked about what the Cardinals players and coaches have been dis-cussing and learning from each other during recent events across the country:

"I had a great conversation with my dad over the summer, and his perspec-tive on things that was really valuable as we get closer to the season – the anthem, discussions and things of that nature.

"My dad was a longtime football coach but also a Marine. He served in Vietnam, received a Purple Heart. Talking to him, there were two words that really stood out. One was respect, and the second thing was understanding. Respect viewpoints people have on this topic. They're very per-sonal and very passionate. And respect their right to express themselves.

"You've got to understand, at its core, what this is really about. It's always been about drawing attention to the social injustice that continues to take place. We saw it again this week with Jacob Blake. It's about increasing awareness that racism exists, police brutality against people of color continues to happen, and let's not confuse it with something else and make the narrative different.

"My biggest takeaway from talking to my dad is that kneeling doesn't reflect a lack of patriotism or respect for the military in any way, just like standing during the anthem doesn't mean you're OK with racism or social injustice. It's important to respect and understand that. These are important issues that need to be addressed, and important conversations that need to be had. I'm grateful that I've been able to be around a great group of guys that have enlightened me – hearing their stories and their struggles. Those conversations will continue throughout the year. I just hope we can all continue to push in the right direction."

OB Kyler Murray - 6/17/20 Following the death of George Floyd and the resulting protests around the country, Murray spoke the change he saw happening in real time:

There is a lot of hate in this world, but at the same time, what's happening and what we're seeing right now, it's huge. I don't condone rioting and stuff like that, but the peaceful protests, I think they're great, they're amazing. Whether it takes years, I feel like we're getting there. At least we're making a step towards it."

P2 IN YEAR #10

 Six-time team captain (2013, 2015-18, 2020) has totaled 471 tackles, 28 INTs (one returned for a TD) and 113 passes defensed in 150 games (all starts) during his first 10 NFL seasons. Only five players in Cardinals history – including four Pro Football Hall of Fame inductees have had more INTs than Peterson (28)

 Started all 128 games during his first eight NFL seasons, becoming the first Cardinal since at least the 1970 NFL-AFL merger to start 100+ straight games to begin a career.

 In April of 2020, named to the 2010-19 All-Decade Team by the Pro Football Hall of Fame's 48-member selection committee.

• Voted to the Pro Bowl in each of his first eight NFL seasons – seven times at CB (2012-18) and once as a kick returner (2011). Joined Hall of Famers Jim Brown and Barry Sanders as the only players in NFL history to be chosen to eight Pro Bowls before their 29th birthday.

• Peterson is the only player in team history se-lected to the Pro Bowl in each of his first eight NFL seasons, and his eight consecutive Pro Bowl selections are a franchise record.

 Earned first-team All-Pro honors three times with two selections at CB (2013, 2015) and one as a kick returner (2011).

• Named NFC Defensive Player of the Week three times (Week 15, 2019; Week 10, 2014; Week 4, 2013), NFC Special Teams Player of the Week twice (Week 9, 2011; Week 12, 2011) and Special Teams Player of the Month once (November 2011).

Became the first NFL defender since at least the 1970 NFL-AFL merger to have a reception and a completion in the same game vs. Det (9/15/13). Peterson's gloves and the football used on the pass completion were sent to the Pro Football Hall of Fame in Canton, OH.

21 NOW WITH 28 INTERCEPTIONS

The Cardinals selected CB Patrick Peterson with the fifth pick in the 2011 NFL Draft, and in his first nine seasons, he earned eight Pro Bowl selections and was named first-team All-Pro three times. Considered one of the game's best cover corners, he has proven to be one of the most unique talents in NFL history. Since his rookie season in 2011, only three NFL players have more INTs than Peterson.

NFL Leaders - Interceptions (2011-20)

- <u>Player (Team)</u> Richard Sherman (SF) <u>INTs</u> 36 <u>Rnk</u> Marcus Peters (Bal) Reggie Nelson (FA) 2 30 3 29 4 Patrick Peterson (AZ) 28
- 5 Harrison Smith (Min)

Only five players in franchise history, including four Pro Football Hall of Fame inductees, have more INTs than Peterson.

27

Rnk 1 2 3 4 5 6 7 8 9 10t 10t	chise Leaders – Interceptions (Al Player (Years) Larry Wilson (1960-72)+ Aeneas Williams (1991-2000)+ Roger Wehrli (1969-82)+ Night Train Lane (1954-59)+ Pat Fischer (1961-67) Patrick Peterson (2011-) Adrian Wilson (2001-12) Kwamie Lassiter (1995-2002) Norm Thompson (1971-76) Jerry Davis (1948-51) Ray Ramsey (1950-53) of Fame Inductee	I-Time) INTs 52 46 40 29 28 27 24 22 21 21			
With	RSON NOW 10/10 WITH PICK IN 20 three INTs in 2020, Peterson nov seasons, which is the league's sec	v has at l			f his 10
NFL <u>Rnk</u> 1 2 3t 3t 3t 3t	Leaders – Consecutive Seasons w <u>Player (Team)</u> Devin McCourty (NE) Patrick Peterson (AZ) Stephon Gilmore (Buf/NE) Tashaun Gipson (Cle/Jax/Hou/Cl Janoris Jenkins (StL/NYG/NO)		NT (Act <u>Yrs</u> 11 9 9 9	ive) <u>INTs</u> 28 25 25 25 26	

CARDS HAVE A TACKLING MACHINE IN HICKS

LB Jordan Hicks - signed as a free agent in 2019 after four years with the Eagles put together a breakout campaign in his first season with the Cardinals.

Hicks had a career-high 150 tackles (third in the NFL) to go along with 1.5 sacks, 11 tackles for loss, three INTs, two forced fumbles and a fumble recovery in 2019.

Since the start of last season, Hicks ranks fourth in the NFL with 243 total tackles.

NFL Leaders – Tackles (2019-20)

- Rnk Player (Team) LB Blake Martinez (GB/NYG)

 - LB Bobby Wagner (Sea) LB Zach Cunningham (Hou)
 - LB Jordan Hicks (AZ)

23

4

5 LB Jaylon Smith (Dal) 6 S Budda Baker (AZ)

In the Cardinals Week 6 win over the Cowboys, the first-year defensive team captain had a game-high 10 tackles, including two tackles for loss. It marked his 12th game with at least 10 tackles since joining Arizona in 2019, which ties for third in the NFL during that span.

14

13

12

12

11

11

10

10

10

10

8

8

7

6

6

Tkls

266

265 255

243

242

241

NFL Leaders – Games w/ 10+ Tackles (2019-20) Gms

- Rnk Player (Team)
- Bobby Wagner (Sea) 1
- 2 Blake Martinez (GB/NYG) 3t
 - Jordan Hicks (AZ)
- 3t Zach Cunningham (Hou)
- 5t Eric Kendricks (Min)
- 5t Darius Leonard (Ind) 7t
- Jordan Hicks (AZ) 7t Jaylon Smith (Dal)
 - Roquan Smith (Chi)
- 7† 7t Joe Schobert (Cle/Jax)

Last year, his nine 10+ tackle performances broke a franchise record previously shared by LB Ronald McKinnon and S Pat Tillman, who each had eight such games during the 2000 season.

Franchise History – Games w/ 10+ Tackles (Single Season) Gms

- Player (Year) Jordan Hicks (2019) <u>Rnk</u> 1
- Pat Tillman (2000) 2t
- Ronald McKinnon (2000) Ronald McKinnon (1999) 2t
- 4
- 5t Budda Baker (2019
- Rob Fredrickson (1999) 5t

HICKS LEADS LINEBACKERS IN INTs

Hicks secured three INTs in 2019, giving him 10 for his career, which ranks second among all active NFL LBs dating back to his rookie year in 2015.

NFL Leaders – INTs By Active LBs (2015-20)

	Leduers – INTS Dy Activ	e LDS (20
Rnk	Player (Team)	INTS
1	Deion Jones (Atl)	11
2	Jordan Hicks (AZ)	10
3t	Jamie Collins (Det)	9
3t	Alec Ogletree (FA)	9
5t	C.J. Mosley (NYJ)	8
1 3t 3t 5t 5t	Telvin Smiťh (FA)	8
	. ,	

KIRKPATRICK HAS THREE PICKS FOR THE CARDS

Through 11 games with the Cardinals, CB Dre Kirkpatrick has a team-high three INTs, matching a single-season career best that he posted in 2013, '14 and '16. In Week 12 against New England, he intercepted a Cam Newton pass near midfield with 4:37 remaining in the game.

Prior to 2020, Kirkpatrick had four total INTs in his previous five seasons (2015-19) combined. His INT of Cam Newton last week was Kirkpatrick's third in his last five games.

His first pick as a Cardinal came against his former Bengals teammate, QB Andy Dalton, in the Monday Night Football win over Dallas in Week 6. It was his fourth INT in eight career MNF appearances. Among active players, only New England CB Devin McCourty (5 in 12 games) has more INTs while playing on MNF.

Active NFL Leaders	-INTs on Mon			
Rnk Player (Tea	<u>m) II</u>	<u>NTs</u> <u>G</u>	ms	
I Devin Nicco	JUILV (INE) J	- 1	3	
2t Dre Kirkpat	rick (AZ) 4	8		1.812.0
2t Marcus Pet	ers (Bal) 4	7		
4t Quandre Di	ggs`(Seá) 3	8		RETEDEON ATRIES
4t Quandre Di 4t Richard She	erma'n (SF) 3	1	1	
4t Jason McCo	urtv(NF) 3	7		21760
4t Tyrann Mat	hieú (KC) 3	8		
4t Xavien How	ard (Mia) 3	3		
2t Dre Kirkpat 2t Marcus Pet 4t Quandre Di 4t Richard She 4t Jason McCc 4t Tyrann Mat 4t Xavien How 4t Tramon Wil		1	5	and the second s
4t Patrick Rob		1	3	



ACCOMPLISHED VET JOINS THE SECONDARY

In Week 10, the Cardinals signed CB Johnathan Joseph, a two-time Pro Bowl selection who is in his 15th NFL season in 2020.

In his career, Joseph has played 211 games (192 starts) and has 781 tackles (664 solo), 32 INTs, 8 forced fumbles, 5 fumble recover ies and 200 passes defensed. He has scored 8 TDs in his career (7 INT return; 1 fumble return).

The 36-year old Joseph entered the league with Cincinnati as a first-round selection (24th overall) in the 2006 NFL Draft out of South Carolina and spent his first five seasons in the league with the Bengals before signing as a free agent with Houston in 2011 where he played the next nine seasons.

Now with the Cardinals, Joseph reunites with defensive coordinator Vance Joseph who was his position coach in Houston between 2011-13.

Below are a few facts about Joseph's career:

• His 32 career INTs rank 3rd among active players behind only Richard Sherman (36) and Tramon Williams (34)

NFL Leaders - Career INTs (Active)

Rnk	<u>Player (Team)</u>	IN
1	Richard Sherman (SF)	36
2	Tramon Williams (Bal)	34
3	Johnathan Joseph (AZ)	32
4	Marcus Peters (Bal)	30

- 5 Joe Haden (Pit)
- Patrick Peterson (AZ) 6t
- 6t Devin McCourty (NE) 28
- His 200 passes defensed since 2006 lead the NFL.

29

28

• His 8 defensive TDs and 7 INT return TDs both rank 2nd among active players behind only Janoris Jenkins (9 TD; 7 INT).

TRADING THE DEEP FRYER FOR A GAME BALL

The only game ball given out following the Cardinals Week 5 victory over the Jets went to third-year LB Dennis Gardeck - adding a new chapter in the inspiring story the former un-drafted rookie authored on his way to the NFL.

Playing the first defensive snaps of his career, Gardeck – a special teams captain who signed with the Cardinals as a rookie free agent out of the University of Sioux Falls in 2018 – finished the game against the Jets with 2.0 sacks in just 10 defensive snaps.

His second guarter sack of Jets QB Joe Flacco was his first sack since his senior year at Sioux Falls in 2017. He added his third-career NFL sack in Week 13 against the Rams, a game in which he played just three defensive snaps.

It was a big performance for the Lake of the Hills, IL native but it wasn't the first success he has experienced in the NFL.

A special teams standout in his first two seasons, Gardeck was named a Pro Bowl alternate in 2019 after posting a team-high 10 tackles and a fumble recovery. In 42 career games, he has 25 special teams tackles, three punt deflections, a fumble recovery on a fake punt and a TD on a blocked punt. In 2018, he led all NFL rookies with 388 total snaps on special teams.

A SMALL SCHOOL STANDOUT AND FAST FOOD STAR

Gardeck's path to the NFL didn't run through a blue-chip college. Following high school, he attended Division II West Virginia State University for three seasons before spending his final college season at Sioux Falls as a graduate transfer. He was a standout in college though.

He recorded 345 tackles, 32.0 sacks, 57.5 tackles for loss, nine forced fumbles, two fumble recoveries in four seasons and was named to five Division II All-America teams as a senior in 2017.

He kept himself busy off the field during his college days as well. He earned a degree from West Virginia State (Gardeck is currently studying for a Masters of Business Administration degree) while also working at McDonald's. He started out on the grill crew but "worked his way up" to the assembly table and fryars. "It feels weird saying it was a good fit, but I had a blast there," he said. "I loved it. I loved my coworkers

ALL-PRO HOPKINS HAPPY FOR HIS TRAINING PARTNER

Following the win over the Jets, WR DeAndre Hopkins spoke of how happy he was to see Gardeck's hard work paying off. "I rehabbed and trained with Dennis this offseason before I came here and I saw the work that he put in. I got to see the work he put in behind the scenes and for him to go in do what he did today, I knew he was going to give his all and it resulted in two sacks. That is what you look for in a guy like that. It gives the team motivation.

LEE STILL ON TOP OF HIS GAME

Now in his 17th NFL season – and fourth with the Cardinals - P Andy Lee is still one of the league's most productive punters. Since joining the Cardinals in 2017, Lee is tied for fourth in the NFL with a 47.4-yard gross punting average.



NFL Leaders – Gross Punting Average (2017-20)

<u>Rnk</u>	Player (leam)	Punts	Avg.
1	Brett Kern (Ten)	254	47.8
2	Cameron Johnston (Phi)	187	47.5
3t	Andy Lee (AZ)	284	47.4
3t	Michael Dickson (Sea)	197	47.4
5	Johnny Hekker (LÀR)	223	47.1

#4 RANKED #2 IN 2019

Last season, Lee's 47.8-yard gross punting average ranked second in the league among qualified punters.

NFL Leaders – Gross Punting Average (2019)					
<u>Rnk</u>	Player (Team)	Punts	Avg.		
1	Tress Way (Was)	79	49.6		
2	Andy Lee (AZ)	61	47.8		
3	Johnny Hekker (LAR)	66	47.4		
4	Brett Kern (Ten)	78	47.1		
5	Ty Long (LAC)	48	47.0		

Lee has finished in the top-10 in punting average in 13 of his first 16 NFL seasons. That includes ranking seventh (2017), first (2018) and second 2019) in punting average while with the Cardinals.

REWRITING THE RECORDS BOOKS

His first three seasons in Arizona resulted in the three highest single-season punting averages in franchise history. In 2018, he led the NFL with a single-season franchise-record 48.6-yard gross punting average.

Franchise Record – Gross Punting Average (Season)

<u>Rnk</u>	Player (Se			Avg.
1	Andy Lee	(2018)		48.6
2	Andy Lee	(2019)		47.8
3	Andy Lee	(2017)		47.3
4	Ben Graha			47.0
5	Dave Zastu	udil (2	01Ź)	46.5

KICKING HIS WAY TO THE TOP

Since joining the Cardinals in 2018, K Zane Gonzalez has connected on 54-of-66 FG attempts, including 20 consecutive FGs between Weeks 5-16 of the 2019 season.

The ASU product matched a career high with four made FGs in the Week 10 win over Buffalo and made three-of-four FG attempts in the Week 7 win over the Seahawks on SNF.

He connected on a 44-yarder as time expired in regulation to send the Seahawks game into OT and a 48-yarder to win it in OT, marking the third game-winning kick of his career and the first to come in OT. He also had game-winners at Green Bay in 2018 and in Cincinnati in 2019.



ZANE FROM LONG RANGE

He has converted two-of-three from beyond 50 yards this season, including a 54-yard FG in Week 3 against the Lions and a career-long 56-yarder in Week 1 against the 49ers.

In franchise history, just three made FGs have covered more ground than his 56-yard FG against San Francisco.

Franchise Record – Longest FG (All-Time)					
Rnk	Player	Dist	Opponent .		
1	Jay Feely	61	10/14/12 vs. Buffalo		
2	Chandler Catanzaro	60	9/25/16 at Buffalo		
3	Phil Dawson	57	11/26/17 vs. Jacksonville		
4t	Zane Gonzalez	56	9/13/20 @ San Francisco		
4t	Chandler Catanzaro	56	12/11/16 @ Miami		
A CAREER VEAR FOR GONZALEZ					

In 2019, Gonzalez had the best year of his career – and one of the best seasons by a kicker in team history – earning Pro Bowl alternate status. The NFC "Special Teams Player of the Month" for October, <u>Gonzalez made</u> <u>31 FGs, which ranked fourth in the NFL last season and marked the third-</u> highest total in team history.

NFL Leaders – FGs Made (2019)			Franc	Franchise Record – FGs Made (Season)		
Rnk	Player (Team)	FGs	Rnk	Player (Year)	FGs	
1	Harrison Butker (KC)	34	1	Neil Rackers (2005)	40	
2	Josh Lambo (Jax)	33	2	Phil Dawson (2017)	32	
3	Wil Lutz (NO)	32	3	Zane Gonzalez (2019)	31	
4	Zane Gonzalez (AZ)	31	4t	Jay Feely (2013)	30	
5	Chris Boswell (Pit)	29	4t	Greg Davis (1995)	30	

CARDINALS COVID-19 RELIEF EFFORTS (TEAM INITIATIVES)

Since the COVID-19 pandemic hit the country earlier this year the effects of the outbreak have reached every corner of the U.S. and has had a devastating impact on citizens and businesses across the nation. The Cardinals organization – along with the players and staff – immediately mobilized to donate time, money and other resources throughout Arizona to assist the individuals, businesses, schools, frontline health care personnel and other organizations that have been so greatly affected by the crisis.

LION FOUNDING CONTRIBUTION TO THE AZ CORONAVIRUS RELIEF FUND

On March 24, the Cardinals made a \$1 million founding contribution to the AZ Coronavirus Relief Fund. As part of the Arizona Together initiative launched earlier that day by Governor Doug Ducey, the fund was set upestablished to provide financial support to organizations working to mitigate the impacts of COVID-19 in Arizona. Initially, it focused on the following immediate needs:

• Funding of Personal Protective Equipment (PPE) for frontline medical personnel.

• Non-profit organizations that support the most vulnerable Arizonans through food banks, homeless shelters, domestic violence facilities, and other services

Providing disadvantaged students with the technology necessary to transition to online learning.

"Like so many in our community, this unprecedented crisis has us asking what we can do to help and what might have the greatest impact," said Cardinals Owner Michael Bidwill said of the donation. "We are grateful for the creation of this relief fund, are proud to support its critically important mission and hope that others throughout the community can join this effort in whatever way that they are able. As a team, we will continue to work on additional ways to make a difference and know that as a community we will get through this challenging time together.'

To assist local businesses during the crisis, the Cardinals made a \$100,000 donation to Local First Arizona, Arizona's Coronavirus Micro Grant Fund

MILLION MEALS DONATION TO LOCAL FOOD BANKS



In early April, the Cardinals and State Farm partnered on an historic initiative to address a pressing local need arising from the COVID-19 pandemic. The number of people seeking assistance from local food banks more than doubled as a result of the unparalleled crisis. Unfortunately, the number of donations to them decreased just as dramatically.

As part of their on-going commitment to improve the local community, State Farm and the Cardinals helped tackle the issue by donating over a million 1,000,000 meals that were distributed to five non-profit organizations throughout the Valley. The five groups involved in the "Million Meal" donation were:

- St. Mary's Food Bank
- St. Vincent DePaul
- United Food Bank
- Phoenix Rescue Mission
- Midwest Food Bank

ORGANIZATION LAUNCHES "CARDINALS CARRY-OUT" INITIATIVE TO ASSIST INDEPENDENT, LOCALLY OWNED RESTAURANTS



On April 13 the team launched "Cardinals Carry-out" - an unprecedented initiative with a dual purpose: assist independent, locally-owned restaurants hit hard by the coronavirus crisis and recognize those working on the front lines of the pandemic in the medical community, law enforcement and emergency services.

Cardinals players and fans nominated their favorite establishments for inclusion on the team's interactive statewide map and supported them with take-out business.

In the spirit of the NFL Draft, the team selected establishments from the map each day and purchased meals which were delivered to nurses, doctors, first responders and others who work daily to combat the impact of COVID-19.

When it was launched, the first 47 establishments on the map reflected the favorites of Cardinals players and staff as well as those near area hospitals suggested by Local First Arizona. Within the first week, over 800 restaurants throughout the state have been added based on recommendations from fans.

"It's great that a major sports team would put together such a thing that is community driven and helps restaurants navigate these tough times...we're kind of in survival mode but we're going to make it out," said Chris Hove, owner of Perfect Pear Bistro in Chandler which was recommended by defensive lineman Zach Allen.

HOSTING CRITICAL BLOOD DRIVES, DRIVE-THROUGH TESTING AND PPE DRIVES AT STATE FARM STADIUM One area hit particularly hard by the COVID-19 crisis was the local blood donation community,

where the supply reached critically low levels during a crucial time in March. In a seven-day span between March 19 and March 26, nearly 200 blood drives in Arizona were cancelled, resulting in the loss of more than 5,000 blood donations for hospital patients.

To assist in meeting this direly pressing need, the Cardinals partnered with Dignity Health and Cigna to host a major one-day blood drive at State Farm Stadium. In conjunction with Scottsdale-based Vitalant (pronounced "vye-TAL-ent" and formerly known as United Blood Services) the event took place at State Farm Stadium on March 31. All donation slots for the drive were filled within hours of the event being announced.

The outpouring of support from the community resulted in two additional blood drives being scheduled at State Farm Stadium. On back-to-backs on April 7-8, in conjunction with the American Red Cross, the Cardinals partnered with Anheuser-Busch to host blood drives at State Farm Stadium and all donation slots were again filled.

On April 15, the Cardinals and Project C.U.R.E hosted a Personal Protective Equipment (PPE) drive at State Farm Stadium. The event was to help collect equipment for use by those in the local healthcare community, including eye protection, face shields, surgical masks, N95 masks, gloves, shoe covers and hand sanitizer.



In May, the Cardinals and Dignity Health partnered to participate in the state's drive-through COVID-19 testing blitz by hosting events open to the public at State Farm Stadium.



CARDINALS COVID-19 RELIEF EFFORTS (PLAYER INITIATIVES)

KLIFF KINGSBURY – \$50,000 DONATION TO THE NAVAJO RELIEF FUND (NRF) The Native American population in Arizona was hit particularly hard by the COVID-19 outbreak and the Cardinals head coach was among the many who stepped up to help. In April, Kingsbury donated \$50,000 to the Navajo Relief Fund to assist one of the communities that was most affected – the Navajo Nation. The NRF was established to help with the shortage of healthy food, safe drinking water, healthcare and supply stores in remote reservation communities. During the pandemic, the fund served as urgent need in making available food, water and other basic supplies.

DEANDRE HOPKINS – \$150,000 DONATION TO THE ARIZONA CORONAVIRUS RELIEF FUND; #THEREALHEROES PROJECT It didn't take long for the All-Pro wideout to make a significant impact in Arizona. On

March 27, 2020 - just a week after being acquired by the Cardinals --- Hopkins announced a \$150,000 donation to the AZ Coronavirus Relief Fund, which was established to provide financial support to multiple organizations trying to deal with the impact of COVID-19. Money raised by Arizona Relief Fund goes to purchasing Personal Protective Equipment for medical personnel working with the coronavirus patients; supporting non-profits that aid the most vulnerable such as food banks, homeless shelters and domestic violence facilities; and providing technology for disadvantaged students needed for online learning.

Hopkins was among the sports stars who participated in a national project to recognize and celebrate health care workers for their efforts on the front lines of the coronavirus pandemic. "The Real Heroes Project" was a collaboration involving Hopkins and athletes from a combined 14 leagues. Others include New Orleans Saints QB Drew Brees, New York Yankees All-Star outfielder Aaron Judge, U.S. women's soccer stars Carli Lloyd and Alex Morgan, and Hockey Hall of Famer Wayne Gretzky. In the PSA – which was released on National Nurses Day - Hopkins recognized local nurse Tracy Thomas, an RN at Dignity Health St. Joseph's Hospital and Medical Center. She was selected in recognition of the incredible work she has done leading the COVID-19 Response



CHANDLER JONES – DONATED 150,000 MEALS TO FOOD BANKS IN ARIZONA AND NEW YORK In late March, the Cardinals All-Pro LB donated over 150,000 meals to food banks in both Arizona and his hometown of Endicott, NY to assist with families affected by the Coronavirus outbreak. Jones provided meals to St. Mary's Food Bank and Midwest Food Bank of Arizona while also donating to Mother Teresa's Cupboard through the Catholic Charities of Broome County in New York.

JORDAN HICKS --- \$100,000 TO IMPACT CHURCH COVID-19 RELIEF EFFORTS; ANIMAL ADOPTION INITIATIVE Following a career year on the field in his first season with Arizona, Hicks joined his wife, Ivana, to announce in April that they would match and donate up to \$100,000 to their church in Scottsdale -- Impact Church -- to assist single mothers during the pandemic. Those efforts included providing meals and helping cover rent and mortgage payments. Hicks' donation also helped facilitate a COVID-19 drive-through testing initiative at the church that saw over 500 people receive free tests.

Hicks and his wife also organized an animal adoption campaign in Austin that saw 260 animals adopted in under a week. The couple partnered with Austin (TX) Pets Alive to provide new pet owners with a care package that included a crate, pet food, treats, a leash and a toy.

KYLER MURRAY — \$25,000 DONATION TO GENYOUTH FOR ITS COVID-19 EMERGENCY SCHOOL NUTRITION FUND With schools across the country closed because of the coronavirus, the reigning NFL Offensive Rookie of the Year stepped up in April to help children who counted on school meals to be fed on a daily basis. He donated \$25,000 to GENYOUth for its COVID-19 Emergency School Nutrition Fund, which was established to provide resources that allowed school meal programs to continue despite school closures.

ISAIAH SIMMONS – DONATED 60,000 MEALS TO HARVEST COMPASSION CENTERS IN ARIZONA Within a week of becoming the #8 overall pick in the 2020 NFL Draft, the former Clemson star was already reaching out to help people in Arizona struggling as a result of the pandemic. Simmon's teamed up with the Cardinals and Bose to donate 60,000 meals to the Harvest Compassion Center for its facilities in Phoenix, Maryvale and Chandler. Harvest Compassion Center is a food and clothing bank dedicated to providing a hope-filled environment to the underserved in the greater Phoenix area. HCC locations offer free food, hygiene, baby, home and clothing items to the many Arizonans living below the poverty line.

Dre of the most prolific WRs in NFL history, Fitzgerald long ago set the standard for making an impact in the community – and those efforts continued duringto the COVID-19 outbreak. In late April, he teamed with Steak 44, Ocean 44 and Dominick's to deliver meals to healthcare workers all over the Valley. In addition to helping those who have gone above-and-beyond to serve the community during the pandemic, it also served as a very personal cause for Fitzgerald, who's late mother, Carol, was a nurse.

COREY PETERS – STARTED VIRTUAL BOOK CLUB FOR ARIZONA HIGH SCHOOL STUDENTS

A passionate advocate for reading, the Cardinals starting DT set up an in-person book club a few years ago. When the pandemic hit, forcing the closure of "The Corey Peterson Playbook" to help provide an educational outlet for all Arizona high school students during the COVID-19 crisis.

PATRICK PETERSON – DONATED TO ARIZONA FIRST RESPONDERS ON MEMORIAL DAY WEEKEND With Memorial Day occurring in the middle of the pandemic, the Cardinals All-Pro helped keep the spirit of the holiday when he teamed with Pit Boss Grills to donate grill products and gift cards to Arizona first responders. Peterson had his followers on social media nominate a first responder of their choice and he selected three winners on Memorial Day who each received a new top-of-the-line grill, grilling products and a gift card from Bashas supermarket.

DEVON KENNARD – DELIVERED MEALS TO FOUR VALLEY FIRE DEPARTMENTS; VIRTUAL HOSPITAL VISITS

In May, Arizona native – and Cardinals 2020 free agent signing – Kennard gave back to his hometown when he teamed with Salad and Go to provide dinner for firefighters at dour different fire stations in the Ahwatukee area.

Every year Cardinals players and staff make numerous visits to Phoenix Children's Hospital to lift the spirits of the children and their families in pediatric units. Due to COVID-19 and the resulting safety restrictions, those visits have taken a new form. In late August, Kennard became the first Cardinals player to take the controls of a telepresence robot in order to spend time with children at PCH. While Kennard was at training camp at State Farm Stadium, he was able to drive the robot through the halls of PCH and interact with children through a video monitor.

