# SEASON IN REVIEW



# **2021 FINAL STATISTICS**

WOLDN 11 100	ST 6								
WON 11, LOS 09/12	W	38-13		at Te	nnessee			6	7,216
09/19	W	34-33		Minn					1,264
09/26	W	31-19		at Jac	ksonville				8,012
10/03	W	37-20		at L.A	. Rams			7	0,003
10/10	W	17-10		San F	rancisco			6	2,716
10/17	W	37-14		at Cle	veland				7,431
10/24	W	31-5		Hous	ton			6	0,297
10/28	L	21-24		Gree	n Bay			6	3,696
11/07	W	31-17		at Sa	n Francisco			5	9,012
11/14	L	10-34		Carol	ina			6	2,400
11/21	W	23-13		at Sea	attle			6	8,833
12/05	W	33-22		at Ch	icago			6	0,803
12/13	L	23-30		L.A. R	ams			6	3,999
12/19	L	12-30		at De	troit			4	5,211
12/25	L	16-22		India	napolis			6	3,900
01/02	W	25-22		at Da				9	3,459
01/09	L	30-38		Seatt				6	3,858
			2021 TE/	AM STATI	STICS		ARI		)PP.
FIRST DOWN	IS						367		336
Ru	ushing						127		109
	assing						214		192
Pe	enalty						26		35
Tł	nird Down-Made/At	t				100/	221	79/	207
	nird Down Efficiency						.2%	,	.2%
	ourth Down-Made/A					17	/29	14	/30
Fc	ourth Down Efficient	cy				58	.6%	46	.7%
TOTAL NET Y	ARDS					6,	352	5,	597
	vg. Per Game						73.6		29.2
	otal Plays					1,	126	1,	028
	vg. Per Play						5.6		5.4
NET YARDS F	RUSHING					2,	076	1,	952
	vg. Per Game					12	22.1	1	L4.8
	otal Rushes						496		426
	vg. Per Rush						4.2		4.6
NET YARDS P							276		645
	vg. Per Game						51.5		L4.4
	acked/Yards Lost						343		227
	ross Yards						619		872
	ttempts/Completior	IS				591/		561/	
	ct. of Completion					70	.2%	65	.4%
	ad Intercepted						11		13
PUNTS/AVEF						52/4		58/4	
	et Punting Average						1.8		12.0
PUNT RETUR							/9.2		/8.8
KICKOFF RET	•					29/2		20/2	
PENALTIES/Y	ON RETURN/AVG.					13/1		11/2	
FUMBLES/BA						114/	990 0/4	100/	890 8/14
TOUCHDOW						3	52	20	42
	ushing						23		42 10
	assing						23		30
	0						2		2
	aturne								2
	eturns					47	149	35	/39
EXTRA POIN	TS/ATTEMPTS						/49 0/3	35	/39 3/3
EXTRA POIN TWO POINT	TS/ATTEMPTS CONVERSION/ATT.						0/3		3/3
EXTRA POINT TWO POINT FIELD GOALS	TS/ATTEMPTS CONVERSION/ATT.					30		23	
EXTRA POINT TWO POINT FIELD GOALS AVG. TIME O	TS/ATTEMPTS CONVERSION/ATT. G/ATTEMPTS OF POSSESSION	Q1		Q2	Q3	30	0/3 /37 1:16	23	3/3 /28
EXTRA POINT TWO POINT FIELD GOALS AVG. TIME O SCORE BY PE	TS/ATTEMPTS CONVERSION/ATT. G/ATTEMPTS OF POSSESSION	<b>Q1</b> 106		<b>Q2</b> 123	<b>Q3</b> 128	30 31	0/3 /37 1:16	23 21	3/3 /28 3:44
EXTRA POINT TWO POINT FIELD GOALS AVG. TIME O SCORE BY PE TEAM	TS/ATTEMPTS CONVERSION/ATT. J/ATTEMPTS OF POSSESSION RIODS					30 31 Q4	0/3 /37 1:16	23 28 OT	3/3 /28 3:44 PTS
EXTRA POINT TWO POINT FIELD GOALS AVG. TIME O SCORE BY PE TEAM OPPONENTS	TS/ATTEMPTS CONVERSION/ATT. /ATTEMPTS /F POSSESSION /RIODS	106 60 RU	РА	123 133 RT	128 87 <b>K-PAT</b>	30 31 Q4 92 86 <b>FG</b>	0/3 /37 1:16 1 2 5 2PT	23 28 OT 0 0 5	3/3 /28 3:44 PTS 449
EXTRA POINT TWO POINT FIELD GOALS AVG. TIME O SCORE BY PE TEAM OPPONENTS	TS/ATTEMPTS CONVERSION/ATT. //ATTEMPTS // ATTEMPTS // POSSESSION RIODS TD 0	106 60 <b>RU</b> 0	<b>PA</b> 0	123 133 <b>RT</b> 0	128 87	30 31 Q4 92 80	0/3 /37 1:16 1 2 5 2 2 7 0	23 28 OT 0 0 5 0	<b>3/3</b> /28 3:44 PTS 449 366
EXTRA POINT TWO POINT FIELD GOALS AVG. TIME O SCORE BY PE TEAM OPPONENTS SCORING M. Prater	TS/ATTEMPTS CONVERSION/ATT. /ATTEMPTS /F POSSESSION RIODS 0 0 18	106 60 <b>RU</b> 0 15	<b>РА</b> 0 3	123 133 <b>RT</b> 0 0	128 87 <b>K-PAT</b>	30 31 Q4 92 86 <b>FG</b>	0/3 /37 1:16 1 2 5 2 2 7 0 0 0	23 28 OT 0 0 5 0 0 0	3/3 /28 3:44 PTS 449 366 PTS
EXTRA POINT TWO POINT FIELD GOALS AVG. TIME O SCORE BY PE TEAM OPPONENTS SCORING M. Prater	TS/ATTEMPTS CONVERSION/ATT. /ATTEMPTS F POSSESSION RIODS TD 0 18 8	106 60 <b>RU</b> 0 15 0	<b>PA</b> 0 3 8	123 133 <b>RT</b> 0 0 0	128 87 <b>K-PAT</b> 47/49	30 31 Q4 92 86 <b>FG</b> 30/37	0/3 /37 1:16 1 2 5 5 2 2 7 0 0 0 0 0	23 28 OT 0 0 5 0 0 0 0 0	3/3 /28 3:44 PTS 449 366 PTS 137 108
EXTRA POINT TWO POINT FIELD GOALS AVG. TIME O SCORE BY PE TEAM OPPONENTS SCORING M. Prater J. Conner D. Hopkins C. Kirk	TS/ATTEMPTS CONVERSION/ATT. /ATTEMPTS IF POSSESSION RIODS 0 18 8 5	106 60 <b>RU</b> 0 15 0 0	PA 0 3 8 5	123 133 <b>RT</b> 0 0 0 0 0	128 87 <b>K-PAT</b> 47/49 0/0 0/0 0/0	30 31 Q2 92 86 FG 30/37 0/0 0/0 0/0 0/0	0/3 /37 1:16 2 5 2PT 0 0 0 0 0 0	23 22 OT 0 0 5 0 0 0 0 0 0	3/3 /28 3:44 PTS 449 366 PTS 137 108 48 30
EXTRA POINT TWO POINT FIELD GOALS AVG. TIME O SCORE BY PE TEAM OPPONENTS SCORING M. Prater J. Conner D. Hopkins C. Kirk K. Murray	TS/ATTEMPTS CONVERSION/ATT. /ATTEMPTS /ATTEMPTS RIODS TD 0 18 8 5 5	106 60 <b>RU</b> 0 15 0 0 0 5	PA 0 3 8 5 0	123 133 <b>RT</b> 0 0 0 0 0 0	128 87 <b>K-PAT</b> 47/49 0/0 0/0 0/0 0/0 0/0	30 31 Q4 92 86 FG 30/37 0/0 0/0 0/0 0/0 0/0	0/3 /37 1:16 2 5 2PT 0 0 0 0 0 0 0 0	23 22 OT 0 0 0 0 0 0 0 0 0 0 0	3/3 /28 3:44 PTS 449 366 PTS 137 108 48 30 30
EXTRA POINT TWO POINT I FIELD GOALS AVG. TIME O SCORE BY PE TEAM OPPONENTS SCORING M. Prater J. Conner D. Hopkins C. Kirk K. Murray Z. Ertz	TS/ATTEMPTS CONVERSION/ATT. /ATTEMPTS /F POSSESSION RIODS TD 0 18 8 8 5 5 3	106 60 <b>RU</b> 0 15 0 0 5 0	PA 0 3 8 5 0 3	123 133 <b>RT</b> 0 0 0 0 0 0 0 0	128 87 <b>K-PAT</b> 47/49 0/0 0/0 0/0 0/0 0/0 0/0	30 31 Q4 92 86 <b>FG</b> 30/37 0/0 0/0 0/0 0/0 0/0 0/0	0/3 /37 1:16 1 2 5 2 2 7 0 0 0 0 0 0 0 0 0 0 0 0	23 23 0 0 0 0 0 0 0 0 0 0 0 0 0 0 0	3/3 /28 3:44 PTS 449 366 PTS 137 108 48 30 30 18
EXTRA POINT TWO POINT I FIELD GOALS AVG. TIME O SCORE BY PE TEAM OPPONENTS SCORING M. Prater J. Conner D. Hopkins C. Kirk K. Murray Z. Ertz A. Green	TS/ATTEMPTS CONVERSION/ATT. /ATTEMPTS /F POSSESSION RIODS 0 188 8 8 5 5 3 3 3 3	106 60 <b>RU</b> 0 15 0 0 5 0 0 5 0	PA 0 3 8 5 0 3 3 3	123 133 <b>RT</b> 0 0 0 0 0 0 0 0 0	128 87 47/49 0/0 0/0 0/0 0/0 0/0 0/0 0/0	30 31 92 86 <b>FG</b> 30/37 0/0 0/0 0/0 0/0 0/0 0/0 0/0 0/0	0/3 /37 1:16 1 2 5 2 2 7 0 0 0 0 0 0 0 0 0 0 0 0 0 0 0 0 0	23 21 0 0 0 0 0 0 0 0 0 0 0 0 0 0 0 0 0 0	3/3 /28 3:44 PTS 449 366 PTS 137 108 48 30 30 18 18
EXTRA POINT TWO POINT I FIELD GOALS AVG. TIME O SCORE BY PE TEAM OPPONENTS SCORING M. Prater J. Conner D. Hopkins C. Kirk K. Murray Z. Ertz A. Green A. Wesley	TS/ATTEMPTS CONVERSION/ATT. /ATTEMPTS /F POSSESSION RIODS TD 0 18 8 8 5 5 5 3 3 3 3 3	106 60 <b>RU</b> 0 15 0 0 5 0 0 0 0 0	PA 0 3 8 5 0 3 3 3 3	123 133 <b>RT</b> 0 0 0 0 0 0 0 0 0 0 0 0 0	128 87 <b>K-PAT</b> 47/49 0/0 0/0 0/0 0/0 0/0 0/0 0/0 0/0	30 31 92 86 <b>FG</b> 30/37 0/0 0/0 0/0 0/0 0/0 0/0 0/0 0/0	0/3 /37 1:16 2 5 2 2 7 0 0 0 0 0 0 0 0 0 0 0 0 0 0 0 0 0	23 24 0T 0 0 0 0 0 0 0 0 0 0 0 0 0 0 0 0 0 0	3/3 /28 3:44 PTS 449 366 PTS 137 108 48 300 30 18 18 18
EXTRA POINT TWO POINT I FIELD GOALS AVG. TIME O SCORE BY PE TEAM OPPONENTS SCORING M. Prater J. Conner D. Hopkins C. Kirk K. Murray Z. Ertz A. Green A. Wesley C. Edmonds	TS/ATTEMPTS CONVERSION/ATT. /ATTEMPTS /F POSSESSION RIODS D 0 18 8 5 5 3 3 3 3 2 2	106 60 <b>RU</b> 0 15 0 0 5 0 0 0 0 0 2	PA 0 3 8 5 0 3 3 3 0	123 133 <b>RT</b> 0 0 0 0 0 0 0 0 0 0 0 0 0 0	128 87 <b>K-PAT</b> 47/49 0/0 0/0 0/0 0/0 0/0 0/0 0/0 0/0 0/0	30 31 Q4 92 86 FG 30/37 0/0 0/0 0/0 0/0 0/0 0/0 0/0 0/0 0/0	0/3 /37 1:16 2 5 2PT 0 0 0 0 0 0 0 0 0 0 0 0 0 0 0 0 0 0 0	23 23 0 0 0 0 0 0 0 0 0 0 0 0 0 0 0 0 0	3/3 /28 3:44 PTS 449 366 PTS 137 108 48 300 30 188 18 18 18 12
EXTRA POINT TWO POINT FIELD GOALS AVG. TIME O SCORE BY PE TEAM OPPONENTS SCORING M. Prater J. Conner D. Hopkins C. Kirk K. Murray Z. Ertz A. Green A. Wesley C. Edmonds Z. Allen	TS/ATTEMPTS CONVERSION/ATT. /ATTEMPTS /F POSSESSION RIODS D 0 18 8 8 5 5 5 3 3 3 3 3 3 2 2 1	106 60 <b>RU</b> 15 0 0 5 0 0 0 0 0 2 0	PA 0 3 8 5 0 3 3 3 3 0 0 0	123 133 <b>RT</b> 0 0 0 0 0 0 0 0 0 0 0 0 1	128 87 <b>K-PAT</b> 47/49 0/0 0/0 0/0 0/0 0/0 0/0 0/0 0/0 0/0 0/	30 31 Q4 92 86 FG 30/37 0/0 0/0 0/0 0/0 0/0 0/0 0/0 0/0 0/0 0/	0/3 /37 1:16 1 2 5 5 2PT 0 0 0 0 0 0 0 0 0 0 0 0 0 0 0 0 0 0 0	23 21 0 0 0 0 0 0 0 0 0 0 0 0 0 0 0 0 0 0	3/3 //28 3:44 PTS 449 366 PTS 137 108 48 30 30 18 18 18 12 6
EXTRA POINT TWO POINT FIELD GOALS AVG. TIME O SCORE BY PE TEAM OPPONENTS SCORING M. Prater J. Conner D. Hopkins C. Kirk K. Murray Z. Ertz A. Green A. Wesley C. Edmonds Z. Allen E. Benjamin	TS/ATTEMPTS CONVERSION/ATT. /ATTEMPTS IF POSSESSION RIODS 0 18 8 5 5 5 3 3 3 3 3 2 1 1	106 60 <b>RU</b> 0 15 0 0 5 0 0 0 0 0 0 2 0 1	PA 0 3 8 5 0 3 3 3 0 0 0 0	123 133 <b>RT</b> 0 0 0 0 0 0 0 0 0 0 0 0 0 0 0 0 0 0 0	128 87 <b>K-PAT</b> 47/49 0/0 0/0 0/0 0/0 0/0 0/0 0/0 0/0 0/0 0/	30 31 Q2 86 FG 30/37 0/0 0/0 0/0 0/0 0/0 0/0 0/0 0/0 0/0 0/	0/3 /37 1:16 2 5 2 2 7 0 0 0 0 0 0 0 0 0 0 0 0 0 0 0 0 0	22 21 0 0 0 0 0 0 0 0 0 0 0 0 0 0 0 0 0	3/3 /28 3:44 PTS 449 366 PTS 137 108 48 300 300 18 18 18 18 12 6 6 6
EXTRA POINT TWO POINT I FIELD GOALS AVG. TIME O SCORE BY PE TEAM OPPONENTS SCORING M. Prater J. Conner J. Conner D. Hopkins C. Kirk K. Murray Z. Ertz A. Green A. Wesley C. Edmonds Z. Allen E. Benjamin R. Moore	TS/ATTEMPTS CONVERSION/ATT. /ATTEMPTS /ATTEMPTS RIODS TD 0 18 8 5 5 3 3 3 3 3 2 1 1 1 1	106 60 <b>RU</b> 0 15 0 0 0 5 0 0 0 0 2 0 0 1 0	PA 0 3 8 5 0 3 3 3 0 0 0 0 1	123 133 <b>RT</b> 0 0 0 0 0 0 0 0 0 0 0 0 0 0 0 0 0 0 0	128 87 47/49 0/0 0/0 0/0 0/0 0/0 0/0 0/0 0/0 0/0 0/	30 31 92 86 <b>FG</b> 30/37 0/0 0/0 0/0 0/0 0/0 0/0 0/0 0/0 0/0 0/	0/3 /37 1:16 2 5 5 2PT 0 0 0 0 0 0 0 0 0 0 0 0 0 0 0 0 0 0 0	23 24 0 0 0 0 0 0 0 0 0 0 0 0 0 0 0 0 0 0	3/3 /28 3:44 PTS 449 366 PTS 137 108 48 300 300 188 18 18 18 18 6 6 6 6 6
EXTRA POINT TWO POINT FIELD GOALS AVG. TIME O SCORE BY PE TEAM OPPONENTS SCORING M. Prater J. Conner D. Hopkins C. Kirk K. Murray Z. Ertz A. Green A. Wesley C. Edmonds Z. Allen E. Benjamin R. Moore B. Murphy Jr.	TS/ATTEMPTS CONVERSION/ATT. /ATTEMPTS /F POSSESSION RIODS TD 0 18 8 8 8 5 5 5 3 3 3 3 3 3 3 3 4 1 1 1 1	106 60 <b>RU</b> 0 15 0 0 5 0 0 0 0 2 0 0 1 1 0 0	PA 0 3 8 5 0 3 3 3 3 0 0 0 0 1 0	123 133 <b>RT</b> 0 0 0 0 0 0 0 0 0 0 0 0 0 0 0 0 0 0 0	128 87 <b>K-PAT</b> 47/49 0/0 0/0 0/0 0/0 0/0 0/0 0/0 0/0 0/0 0/	30 31 92 92 80/37 0/0 0/0 0/0 0/0 0/0 0/0 0/0 0/0 0/0 0/	0/3 /37 ::16 2 5 5 2PT 0 0 0 0 0 0 0 0 0 0 0 0 0 0 0 0 0 0 0	23 24 0 0 0 0 0 0 0 0 0 0 0 0 0 0 0 0 0 0	3/3 /28 3:44 PTS 449 366 PTS 137 108 48 300 18 18 18 12 6 6 6 6 6 6 6 6
EXTRA POINT TWO POINT FIELD GOALS AVG. TIME O SCORE BY PE TEAM OPPONENTS SCORING M. Prater J. Conner D. Hopkins C. Kirk K. Murray Z. Ertz A. Green A. Wesley C. Edmonds Z. Allen E. Benjamin R. Moore B. Murphy Jr. M. Williams	TS/ATTEMPTS CONVERSION/ATT. /ATTEMPTS IF POSSESSION RIODS 0 18 8 5 5 3 3 3 3 2 1 1 1 1 1 1 1	106 60 <b>RU</b> 0 15 0 0 0 0 0 0 2 0 0 1 0 0 0 0 0 0 0 0 0 0	PA 0 3 8 5 0 3 3 3 3 0 0 0 0 1 1 0	123 133 <b>RT</b> 0 0 0 0 0 0 0 0 0 0 0 1 0 0 1 0 0 1 0 0 0 0 0 0 0 0 0 0 0 0 0	128 87 <b>K-PAT</b> 47/49 0/0 0/0 0/0 0/0 0/0 0/0 0/0 0/0 0/0 0/	30 31 92 86 <b>FG</b> 30/37 0/0 0/0 0/0 0/0 0/0 0/0 0/0 0/0 0/0 0/	0/3 /37 ::16 2 5 5 2PT 0 0 0 0 0 0 0 0 0 0 0 0 0 0 0 0 0 0 0	23 24 0 0 0 0 0 0 0 0 0 0 0 0 0 0 0 0 0 0	3/3 /28 8:44 PTS 449 366 PTS 137 108 48 30 30 18 18 18 18 18 18 18 6 6 6 6 6 6 6
EXTRA POINT TWO POINT FIELD GOAT AVG. TIME O SCORE BY PE TEAM OPPONENTS SCORING M. Prater J. Conner D. Hopkins C. Kirk K. Murray Z. Ertz A. Green A. Wesley C. Edmonds Z. Allen E. Benjamin R. Moore B. Murphy Jr.	TS/ATTEMPTS CONVERSION/ATT. /ATTEMPTS /ATTEMPTS /F POSSESSION RIODS TD 0 18 8 8 5 5 3 3 3 3 3 3 3 2 1 1 1 1 1 1 2 2 2 1 1 1 2 2 2 1 1 2 2 2 2 1 1 2 2 2 2 1 2	106 60 <b>RU</b> 0 15 0 0 0 0 0 0 0 0 0 0 0 0 0 0 0 0 0	PA 0 3 8 5 0 3 3 3 3 0 0 0 0 1 0	123 133 <b>RT</b> 0 0 0 0 0 0 0 0 0 0 0 0 0 0 0 0 0 0 0	128 87 <b>K-PAT</b> 47/49 0/0 0/0 0/0 0/0 0/0 0/0 0/0 0/0 0/0 0/	30 31 92 92 80/37 0/0 0/0 0/0 0/0 0/0 0/0 0/0 0/0 0/0 0/	0/3 /37 ::16 2 5 5 2PT 0 0 0 0 0 0 0 0 0 0 0 0 0 0 0 0 0 0 0	23 24 0 0 0 0 0 0 0 0 0 0 0 0 0 0 0 0 0 0	3/3 /28 3:44 PTS 449 366 PTS 137 108 48 300 18 18 18 18 12 6 6 6 6 6 6 6

RUSHING	NO.		YDS	AVG		LONG		TD
J. Conner	202		752	3.7		35		15
C. Edmonds	116		592	5.1		54		2
K. Murray	88		423	4.8		57		5
E. Benjamin	34		118	3.5		21t		1
R. Moore	18		76	4.2		26		0
C. McCoy	22		37	1.7		11		0
J. Ward	9		33	3.7		7		0
G. Dortch	1		24	24.0		24		0
C. Kirk	1		11	11.0		11		0
C. Streveler	3		6	2.0		4		0
Z. Ertz	1		4	4.0		4		0
A. Lee	1		0	0.0		0		0
TEAM	496		2,076	4.2		57		23
OPPONENTS	426		1,952	4.6		62t		10
RECEIVING		NO.	YDS	A	/G	LONG	6	TD
C. Kirk		77	982		2.0	50		5
A. Green		54	848	15	5.0	42		3
Z. Ertz		56	574		0.0	47t		3
D. Hopkins		42	572		3.0	55		8
R. Moore		54	435		.0	77t		1
C. Edmonds		43	311		.0	36		0
J. Conner		37	375		.0 ).0	45t		3
		19	208		).0	33		
A. Wesley		19	208 193		2.0	34		3
M. Williams								1
E. Benjamin		6	42		.0	12		0
D. Harris		3	10		.0	7		0
J. Ward		3	34		L.O	23		0
D. Daniels		1	0		.0	0		0
G. Dortch		3	15		.0	10		0
A. Isabella		1	13		3.0	13		0
TEAM		415	4,612	11	l. <b>1</b>	77		27
OPPONENTS		367	3,872	10	).6	64		30
INTERCEPTIONS	NO.		YDS	AVG		LONG		TD
	4		49	12.3		29t		1
B. Murphy Jr.	3		101	33.7		77		
B. Baker	3		49	33.7 16.3		33		0
J. Thompson								0
Z. Allen	1		25	25.0		25		0
R. Alford	1		23	23.0		23		0
I. Simmons	1		0	0.0		0		0
TEAM	13		247	19.0		77		1
OPPONENTS	12		260	21.7		50		1
FUMBLES	FUM		LST	FF		REC		TD
R. Moore	3		1	0		0		0
C. McCoy	4		1	0		3		0
,	1		1	0		1		0
C. Edmonds	3		1	0		2		
A. Lee	13		0	0		13		0
K. Murray								0
C. Streveler	1		0	0		0		0
A. Hamilton	0		0	0		1		0
R. Hudson	2		0	0		0		0
C. Kirk	0		0	0		1		0
E. Benjamin	0		0	0		1		0
M. Garcia	1		0	0		0		0
J. Conner	2		0	0		1		0
TEAM	30		4	0		23		0
OPPONENTS	28		14	0		7		0
PUNTING								В
	NO. 51	2,501	49.0	41.9	<b>TB</b> 5	IN 12	LG 62	0
A. Lee		,		41.9 39.0				
R. Winslow	1	39	39.0		0	0	39	0
TEAM	52	2,540	48.8	41.8	5	12	62	0
OPPONENTS	58	2,714	46.8	42.0	2	25	69	0
PUNT RETURNS	RET		FC	YDS	AVG	LO	NG	TD
	21		10	171	8.1	27		0
R Moore			0	48	48.0	48		0
R. Moore B. Murphy Ir	1					17		0
B. Murphy Jr.	1		0	24				
B. Murphy Jr. G. Dortch	3		0	24 -5	8.0 -5.0			
B. Murphy Jr. G. Dortch C. Kirk	3 1		6	-5	-5.0	0		0
B. Murphy Jr. G. Dortch C. Kirk TEAM	3 1 <b>26</b>		6 16	-5 <b>238</b>	-5.0 <b>9.2</b>	0 48	8	0
B. Murphy Jr. G. Dortch C. Kirk TEAM OPPONENTS	3 1		6	-5	-5.0	0 48 27	8	0 0 0
B. Murphy Jr. G. Dortch C. Kirk TEAM	3 1 26 30 NO.		6 16 8 YDS	-5 238 265 AVG	-5.0 <b>9.2</b>	0 48 27 LONG	8	0
B. Murphy Jr. G. Dortch C. Kirk TEAM OPPONENTS	3 1 26 30 NO. 13		6 16 8	-5 238 265 AVG 22.4	-5.0 <b>9.2</b>	0 48 27 LONG 32	8	0 0 0
B. Murphy Jr. G. Dortch C. Kirk TEAM OPPONENTS KICKOFF RETURNS	3 1 26 30 NO. 13 7		6 16 8 YDS	-5 238 265 22.4 23.1	-5.0 <b>9.2</b>	0 48 27 LONG	8	0 0 0 TD
B. Murphy Jr. G. Dortch C. Kirk TEAM OPPONENTS KICKOFF RETURNS R. Moore	3 1 26 30 NO. 13		6 16 8 YDS 291	-5 238 265 AVG 22.4	-5.0 <b>9.2</b>	0 48 27 LONG 32	8	0 0 0 TD 0
B. Murphy Jr. G. Dortch C. Kirk TEAM OPPONENTS KICKOFF RETURNS R. Moore E. Benjamin G. Dortch	3 1 26 30 NO. 13 7		6 16 8 YDS 291 162	-5 238 265 22.4 23.1	-5.0 <b>9.2</b>	0 48 27 LONG 32 29	8	0 0 0 TD 0 0 0
B. Murphy Jr. G. Dortch C. Kirk TEAM OPPONENTS KICKOFF RETURNS R. Moore E. Benjamin G. Dortch A. Isabella	3 1 <b>26</b> <b>30</b> NO. 13 7 4 1		6 <b>16</b> <b>8</b> <b>YDS</b> 291 162 79 31	-5 238 265 22.4 23.1 19.8 31.0	-5.0 <b>9.2</b>	0 48 27 10NG 32 29 31 31	8	0 0 0 TD 0 0 0 0
B. Murphy Jr. G. Dortch C. Kirk TEAM OPPONENTS KICKOFF RETURNS R. Moore E. Benjamin G. Dortch A. Isabella D. Harris	3 1 <b>26</b> <b>30</b> NO. 13 7 4 1 2		6 <b>16</b> <b>8</b> <b>YDS</b> 291 162 79 31 26	-5 238 265 224 23.1 19.8 31.0 13.0	-5.0 <b>9.2</b>	0 48 27 10NG 32 29 31 31 14	8	0 0 0 0 0 0 0 0 0 0
B. Murphy Jr. G. Dortch C. Kirk TEAM OPPONENTS KICKOFF RETURNS R. Moore E. Benjamin G. Dortch A. Isabella D. Harris J. Ward	3 1 26 30 NO. 13 7 4 1 2 1		6 <b>16</b> <b>8</b> <b>YDS</b> 291 162 79 31 26 16	-5 238 265 22.4 23.1 19.8 31.0 13.0 16.0	-5.0 <b>9.2</b>	0 48 27 29 31 31 14 16	8	0 0 0 0 0 0 0 0 0 0 0 0
B. Murphy Jr. G. Dortch C. Kirk TEAM OPPONENTS KICKOFF RETURNS R. Moore E. Benjamin G. Dortch A. Isabella D. Harris J. Ward D. Daniels	3 1 26 30 NO. 13 7 4 1 2 1 1		6 16 8 291 162 79 31 26 16 6	-5 238 265 224 23.1 19.8 31.0 13.0 16.0 6.0	-5.0 <b>9.2</b>	0 48 27 29 31 31 14 16 6	8	0 0 0 0 0 0 0 0 0 0 0 0 0 0
B. Murphy Jr. G. Dortch C. Kirk TEAM OPPONENTS KICKOFF RETURNS R. Moore E. Benjamin G. Dortch A. Isabella D. Harris J. Ward D. Daniels TEAM	3 1 26 30 NO. 13 7 4 1 2 1 1 2 9		6 16 8 291 162 79 31 26 16 6 611	-5 238 265 22.4 23.1 19.8 31.0 13.0 16.0 6.0 21.1	-5.0 <b>9.2</b>	0 48 27 29 31 31 14 16 6 32	8	0 0 TD 0 0 0 0 0 0 0 0 0 0 0
B. Murphy Jr. G. Dortch C. Kirk TEAM OPPONENTS KICKOFF RETURNS R. Moore E. Benjamin G. Dortch A. Isabella D. Harris J. Ward D. Daniels	3 1 26 30 NO. 13 7 4 1 2 1 1		6 16 8 291 162 79 31 26 16 6	-5 238 265 224 23.1 19.8 31.0 13.0 16.0 6.0	-5.0 <b>9.2</b>	0 48 27 29 31 31 14 16 6	8	0 0 0 0 0 0 0 0 0 0 0 0 0 0 0
B. Murphy Jr. G. Dortch C. Kirk TEAM OPPONENTS KICKOFF RETURNS R. Moore E. Benjamin G. Dortch A. Isabella D. Harris J. Ward D. Daniels TEAM	3 1 26 30 NO. 13 7 4 1 2 1 1 2 9		6 16 8 291 162 79 31 26 16 6 611	-5 238 265 22.4 23.1 19.8 31.0 13.0 16.0 6.0 21.1	-5.0 <b>9.2</b>	0 48 27 29 31 31 14 16 6 32	8	0 0 TD 0 0 0 0 0 0 0 0 0 0 0
B. Murphy Jr. G. Dortch C. Kirk TEAM OPPONENTS KICKOFF RETURNS R. Moore E. Benjamin G. Dortch A. Isabella D. Harris J. Ward D. Daniels TEAM OPPONENTS	3 1 26 30 NO. 13 7 4 1 2 1 1 29 20		6 16 8 291 162 79 31 26 16 6 6 611 421	-5 238 265 22.4 23.1 19.8 31.0 13.0 16.0 6.0 21.1 21.1	-5.0 <b>9.2</b>	0 48 27 29 31 31 14 16 6 32 35	8	0 0 0 0 0 0 0 0 0 0 0 0 0 0 0
B. Murphy Jr. G. Dortch C. Kirk TEAM OPPONENTS KICKOFF RETURNS R. Moore E. Benjamin G. Dortch A. Isabella D. Harris J. Ward D. Daniels TEAM OPPONENTS FIELD GOALS	3 1 26 30 NO. 13 7 4 1 2 2 1 1 29 20 20 1-19		6 16 8 YDS 291 162 79 31 26 16 6 6 611 421 20-29	-5 238 265 AVG 22.4 23.1 19.8 31.0 13.0 13.0 6.0 6.0 21.1 21.1 30-39	-5.0 <b>9.2</b>	0 48 27 32 29 31 31 14 16 6 32 35 40-49	8	0 0 7D 0 0 0 0 0 0 0 0 0 0 0 0 0 0 0 0 0

2-Pt Conv: TM 0-3, OPP 3-3

SACKS: M. Golden 11.0, C. Jones 10.5, Z. Allen 4.0, J. Hicks 4.0, J. Phillips 3.0, B. Baker 2.0, I. Simmons 1.5, M. Dogbe 1.0, J. Mauro 1.0, J. Watt 1.0, B. Murphy Jr. 0.5, T. Vallejo 0.5, TM 40.0, OPP 39.0 FUM/LOST: K. Murray 13/0, C. McCoy 4/1, A. Lee 3/1, R. Moore 3/1, R. Hudson 2/0, J. Conner 2/0, C. Edmonds 1/1, C. Streveler 1/0, M. Garcia 1/0, TM 30/4, OPP 28/14

PASSING	ATT	CMP	YDS	CMP%	YDS/ATT	TD	TD%	INT	INT%	LONG	SACK	LOST	RATING
K. Murray	481	333	3,787	69.2	7.9	24	5.0	10	2.1	77t	31	286	100.6
C. McCoy	99	74	740	74.7	7.5	3	3.0	1	1.0	50	6	40	101.4
C. Streveler	9	6	36	66.7	4.0	0	0.0	0	0.0	17	2	17	74.3
C. Banjo	1	1	23	100.0	23.0	0	0.0	0	0.0	23	0	0	118.8
C. Kirk	1	1	33	100.0	33.0	0	0.0	0	0.0	33	0	0	118.8
A. Lee	1	0	0	0.0	0.0	0	0.0	0	0.0	00	0	0	39.6
TEAM	592	415	4,619	70.1	7.8	27	4.6	11	1.9	77t	39.0	343	100.5
OPPONENTS	561	367	3,872	65.4	6.9	30	5.3	13	2.3	64t	41.0	227	93.5

# 2021 FINAL STATISTICS (POSTSEASON)

WON 0, LOST 1									
01/17	L	NFC 11-34	Wild	Card Playe	off Game				70.625
01/17	L								70,625
		2	021 TE	AM STAT	ISTICS		ARI		OPP.
FIRST DOWNS							14		16
Rushing							6		4
Passing							7		11
Penalty							1		1
	n-Made/Att						0/9	F	5/13
	n Efficiency						0.0%		.2%
	wn-Made/Att						1/2		0/0
	wn Efficiency					5	0.0%	0	.0%
OTAL NET YARDS	,					-	183		375
Avg. Per G	ame						183.0		75.0
Total Plays							54	5.	57
Avg. Per P							3.4		6.6
NET YARDS RUSHING							61		140
Avg. Per G							61.0		40.0
Total Rush							18		38
Avg. Per R							3.4		3.7
NET YARDS PASSING							122		235
Avg. Per G	ame						122.0	23	35.0
Sacked/Ya							2/15		1/7
Gross Yard							137		, 242
Attempts/	Completions					3	4/19		3/14
Pct. of Cor							5.9%		.8%
Had Interc	epted						2		0
PUNTS/AVERAGE	-					5,	/48.2	5/3	39.6
Net Puntir	ng Average						44.4		39.6
PUNT RETURN/AVG.	0 0					:	1/0.0	2,	/9.5
KICKOFF RETURN/AV	'G.					1,	/15.0	2/1	L4.0
NTERCEPTION RETU	RN/AVG.						0/0.0	2	/1.5
PENALTIES/YARDS							7/50	6	/48
UMBLES/BALL LOST							1/0		0/0
FOUCHDOWNS							1		4
Rushing							1		1
Passing							0		2
Returns							0		1
EXTRA POINTS/ATTE	MPTS						0/0		4/4
TWO POINT CONVER	SION/ATT.						1/1		0/0
FIELD GOALS/ATTEM	PTS						1/1		2/2
AVG. TIME OF POSSE	SSION					2	24:14	35	5:46
SCORE BY PERIODS		Q1		Q2	Q3	Q		ОТ	PTS
TEAM		0		0	8		3	0	11
OPPONENTS		7		14	7		6	0	34
SCORING	TD	RU	PA	RT	K-PAT	FG	2PT	S	PTS
. Conner	1	1	0	0	0/0	0/0	0	0	6
M. Prater	0	0	0	0	0/0	1/1	0	0	3
A. Wesley	0	0	0	0	0/0	0/0	1	0	2
FEAM	1	1	0	0	0/0	1/1	1	0	11
OPPONENTS	4	1	2	1	4/4	2/2	0	0	34
SACKS: M. Golden 1.0	), TM 1.0, OPP	2.0 FUN	1/LOST	C. Kirk 1	/0, <b>TM</b> 1/0,	<b>OPP</b> 0/0			
PASSING		Δ	TT	СМР	YDS		CMP	%	YDS/A
K. Murray			34	19	137		55.9		4.0

RUSHING	NO.	YE		AVG	10		T
C. Edmonds	8	2		3.5			(
J. Conner	4	1		4.8	11		:
E. Benjamin	4	8		2.0	5		(
K. Murray	2	6		3.0	7		(
TEAM	18	6		3.4	11		1
OPPONENTS	38	14	0	3.7	35		1
RECEIVING	TAR	NO.	YDS	AVG	LOI		т
C. Kirk	11	6	51	8.0	23		(
R. Moore	6	5	32	6.0	11		(
Z. Ertz	4	3	21	7.0	12	2	(
D. Daniels	3	2	2	1.0	2		(
A. Green	3	0	0	0.0	0		(
E. Benjamin	2	2	26	13.0	13		(
J. Conner	2	1	5	5.0	5		(
A. Wesley	2	0	0	0.0	0		(
C. Edmonds	1	0	0	0.0	0		(
TEAM	34	19	137	7.2	23	3	(
OPPONENTS	18	14	242	17.3	41	L	:
INTERCEPTIONS	NO.	YE	S	AVG	LONG		т
OPPONENTS	2	3	1	1.5	3		1
FUMBLES	FUM	LS	π	FF	REC		т
C. Kirk	1	C	)	0	1		(
TEAM	1	C	)	0	1		(
PUNTING	NO.	YDS A	AVG NET	тв	IN	LG	E
A. Lee	5	241 4	18.2 44.4	0	0	54	(
TEAM	5	241 4	18.2 44.4	0	0	54	(
OPPONENTS	5	198 3	39.6 39.6	0	5	45	(
PUNT RETURNS	RET	FC	YDS	AVG	LOI	NG	т
C. Kirk	1	1	0	0.0	0		(
TEAM	1	1	0	0.0	0		(
OPPONENTS	2	3	19	9.5	11	L	(
KICKOFF RETURNS	NO.	YE	S	AVG	LONG		т
R. Moore	1	1	5	15.0	15		(
TEAM	1	1	5	15.0	15		(
OPPONENTS	2	2	8	14.0	21		(
FIELD GOALS	1-19	20-	29 3	80-39	40-49		50-
M. Prater	0/0	0/		0/0	0/0		1/:
TEAM	0/0	0/	0	0/0	0/0		1/1
OPPONENTS	0/0	0/	0	1/1	1/1		0/0

2-Pt Conv: A. Wesley 1, TM 1-1, OPP 0-0

	,,	,,		., =									
PASSING	ATT	CMP	YDS	CMP%	YDS/ATT	TD	TD%	INT	INT%	LONG	SACK	LOST	RATING
K. Murray	34	19	137	55.9	4.0	0	0.0	2	5.9	23	2	15	40.9
TEAM	34	19	137	55.9	4.0	0	0.0	2	5.9	23	2.0	15	40.9
OPPONENTS	18	14	242	77.8	13.4	2	11.1	0	0.0	41	1.0	7	155.8

3



# 2021 DEFENSIVE STATISTICS

POS.	PLAYER	TKL.	AST.	СОМВ	TFL	SACKS/SK. YDS.	QH	FR	FF	INT./YDS.	PD
S	J. Thompson	78	42	120	3	0.0/0.0	2	0	0	3/49	7
LB	J. Hicks	75	41	116	7	4.0/38.0	5	2	1	0/0	5
LB	I. Simmons	68	34	102	4	1.5/6.0	4	0	4	1/0	7
S	B. Baker	63	35	98	6	2.0/5.0	3	1	0	3/101	7
CB	B. Murphy Jr.	49	15	64	0	0.5/0.5	1	1	1	4/49	12
CB	M. Wilson	40	8	48	1	0.0/0.0	0	0	2	0/0	4
LB	M. Golden	33	15	48	10	11.0/50.0	19	2	4	0/0	1
DL	Z. Allen	30	18	48	5	4.0/16.0	14	3	0	1/25	4
LB	C. Jones	31	10	41	12	10.5/79.5	26	1	6	0/0	4
CB	R. Alford	30	7	37	1	0.0/0.0	0	0	0	1/23	4
CB	A. Hamilton	25	4	29	1	0.0/0.0	0	0	0	0/0	4
DL	M. Dogbe	14	13	27	1	1.0/10.0	2	1	0	0/0	0
LB	Z. Collins	13	12	25	1	0.0/0.0	0	0	0	0/0	3
LB	D. Kennard	15	9	24	7	0.0/0.0	2	1	0	0/0	2
DL	C. Peters	10	14	24	3	0.0/0.0	0	1	0	0/0	1
DL	J. Phillips	14	8	22	3	3.0/20.0	4	0	0	0/0	2
DL	L. Fotu	8	11	19	2	0.0/0.0	0	0	1	0/0	3
DL	J. Watt	10	6	16	5	1.0/1.0	10	0	1	0/0	2
LB	D. Gardeck	11	3	14	1	0.0/0.0	4	1	0	0/0	0
LB	T. Vallejo	7	4	11	1	0.5/0.0	1	0	0	0/0	1
DL	R. Lawrence	6	5	11	0	0.0/0.0	0	0	0	0/0	0
	K. Peterson	6	2	8	0	0.0/0.0	0	0	0	0/0	0
LB	J. Walker	3	4	7	1	0.0/0.0	0	0	0	0/0	0
S	D. Thompson	3	2	5	0	0.0/0.0	0	0	0	0/0	0
CB	B. Borders	3	0	3	0	0.0/0.0	0	0	0	0/0	0
	J. Whittaker	2	1	3	0	0.0/0.0	1	0	0	0/0	0
DL	Z. Kerr	1	2	3	0	0.0/0.0	0	0	0	0/0	0
	J. Mauro	1	2	3	1	1.0/1.0	1	0	0	0/0	0
LB	E. Turner	2	0	2	0	0.0/0.0	0	0	0	0/0	0
LB	K. Fitts	1	0	1	0	0.0/0.0	1	0	0	0/0	0
S	C. Banjo	0	1	1	0	0.0/0.0	0	0	0	0/0	0
LB	V. Dimukeje	0	1	1	0	0.0/0.0	1	0	0	0/0	0
	TOTALS	652	329	981	76	40.0/227.0	101	14	20	13/247	73

POS.	PLAYER	TKL.	AST.	COMB.	
LB	D. Gardeck	7	6	13	INT (1)
CB	A. Hamilton	6	3	9	b
TE	D. Harris	5	4	9	2
S	C. Banjo	5	1	6	FR (1)
RB	J. Ward	4	2	6	
TE	D. Daniels	3	3	6	Z
LB	J. Walker	5	0	5	Safety (0)
LB	I. Simmons	3	1	4	
S	C. Washington	3	1	4	FR (0)
LB	V. Dimukeje	3	0	3	
S	D. Thompson	2	1	3	
LS	A. Brewer	2	0	2	
WR	A. Isabella	1	1	2	
S	J. Thompson	1	1	2	
LB	E. Turner	1	1	2	
	T. Whitehead	0	2	2	
LB	Z. Collins	1	0	1	
WR	G. Dortch	1	0	1	
RB	E. Benjamin	0	1	1	
LB	K. Fitts	0	1	1	
LB	T. Vallejo	0	1	1	
	TOTALS	53	30	83	

**DEFENSIVE SCORES** 

(:35) T.Lawrence pass short right intended for J.Hollister INTERCEPTED by B.Murphy at JAX 29. B.Murphy for 29 yards. Play was a handoff to JAX 24-C.Hyde who then tossed back to JAX 16-T.Lawrence for the pass which was intercepted. @ JAX (09/26/21)

(14:55) (Shotgun) R.Wilson sacked at SEA 16 for -9 yards (C.Jones). FUMBLES (C.Jones) [C.Jones], RECOVERED by ARZ-Z.Allen at SEA 16. Z.Allen for 16 yards. vs. SEA (01/09/22)

#### SPECIAL TEAMS BIG PLAYS

# 2021 DEFENSIVE STATS (POSTSEASON)

POS.	PLAYER	TKL.	AST.	СОМВ	TFL	SACKS/SK. YDS.	QH	FR	FF	INT./YDS.	PD
S	Thompson, Jalen	6	6	12	0	0.0/0.0	0	0	0	0/0	0
LB	Jones, Chandler	6	3	9	2	0.0/0.0	0	0	0	0/0	0
LB	Hicks, Jordan	2	6	8	0	0.0/0.0	0	0	0	0/0	0
LB	Vallejo, Tanner	3	4	7	2	0.0/0.0	0	0	0	0/0	0
CB	Murphy Jr., Byron	4	1	5	0	0.0/0.0	0	0	0	0/0	0
S	Baker, Budda	2	2	4	0	0.0/0.0	0	0	0	0/0	0
DL	Allen, Zach	1	3	4	0	0.0/0.0	0	0	0	0/0	0
LB	Golden, Markus	2	1	3	1	1.0/7.0	1	0	0	0/0	0
	Peterson, Kevin	2	1	3	0	0.0/0.0	0	0	0	0/0	0
S	Thompson, Deionte	2	1	3	0	0.0/0.0	0	0	0	0/0	0
	Watt, J.J.	1	2	3	1	0.0/0.0	0	0	0	0/0	0
DL	Peters, Corey	2	0	2	1	0.0/0.0	1	0	0	0/0	0
LB	Simmons, Isaiah	1	1	2	0	0.0/0.0	0	0	0	0/0	0
LB	Kennard, Devon	1	0	1	0	0.0/0.0	0	0	0	0/0	0
DL	Lawrence, Rashard	1	0	1	0	0.0/0.0	0	0	0	0/0	0
LB	Collins, Zaven	0	1	1	0	0.0/0.0	0	0	0	0/0	0
DL	Fotu, Leki	0	1	1	0	0.0/0.0	1	0	0	0/0	0
CB	Wilson, Marco	0	1	1	0	0.0/0.0	0	0	0	0/0	0
	TOTALS	36	34	70	7	1.0/7.0	3	0	0	0/0	0

POS.	PLAYER	TKL.	AST.	COMB.	
LB	Collins, Zaven	1	0	1	INT (0)
LB	Gardeck, Dennis	1	0	1	FR (0)
СВ	Hamilton, Antonio	1	0	1	Safety (0)
LB	Vallejo, Tanner	1	0	1	
LS	Brewer, Aaron	0	1	1	FR (0)
	TOTALS	4	1	5	

**DEFENSIVE SCORES** 

SPECIAL TEAMS BIG PLAYS

S



# 2021 DEFENSIVE SUMMARIES

			CAF	RDINALS @			ANS			
		CA CKC			38-13	1		DI 50		
TOP TACKLERS PLAYER		SACKS PLAYER	NO	PLAYER	NTS		FORCED FUM PLAYER		RECOVERED F	
I. Simmons	<b>NO.</b> 9	C. Jones	<b>NO.</b> 5.0	I. Simmons	r	NO. 1	C. Jones	<b>NO.</b> 2	M. Golden	<b>NO.</b>
B. Baker	8	M. Dogbe	1.0	1. 5111110115		1	C. Jones	2	C. Peters	1
C. Jones	6	WI. DOgbe	1.0						C. Feters	-
J. Hicks	4									
B. Murphy Jr.	4									
b. warphy st.	·	1	CARD	INALS VS. M	ER 19, 202 MINNESOTA 34-33		INGS			
<b>TOP TACKLERS</b>		SACKS			NTS		FORCED FUM	BLES	<b>RECOVERED F</b>	UMBLES
PLAYER	NO.	PLAYER	NO.	PLAYER	1	NO.	PLAYER	NO.	PLAYER	NO.
B. Baker	8	M. Golden	1.0				M. Golden	1		
I. Simmons	8						I. Simmons	1		
J. Thompson	8									
J. Hicks	6									
R. Alford	5									
			CARDI	NALS @ JAO	ER 26, 202 CKSONVILL 31-19		GUARS			
TOP TACKLERS	1	SACKS			NTS		FORCED FUM	BLES	<b>RECOVERED F</b>	UMBLES
PLAYER	NO.	PLAYER	NO.	PLAYER	ſ	NO.	PLAYER	NO.	PLAYER	NO.
J. Hicks	12	M. Golden	1.0	B. Murphy J	lr.	2	J. Hicks	1	Z. Allen	1
J. Thompson	7	J. Hicks	1.0				I. Simmons	1	C. Jones	1
B. Baker	6						M. Wilson	1		
I. Simmons	6									
M. Wilson	6									
			CAR	DINALS @	ER 3, 2021 LOS ANGEL 37-20	ES R	AMS			
TOP TACKLERS		SACKS			NTS		FORCED FUM	BLES	<b>RECOVERED F</b>	UMBLES
PLAYER	NO.	PLAYER	NO.	PLAYER	1	NO.	PLAYER	NO.	PLAYER	NO.
J. Thompson	10			B. Murphy J	lr.	1	M. Golden	1	B. Baker	1
B. Baker	8									
J. Hicks	8									
M. Wilson	8									
I. Simmons	7									
			CARDI	NALS VS. S	R 10, 2021 An Francis 17-10		49ERS			
<b>TOP TACKLERS</b>		SACKS			NTS		FORCED FUM	BLES	RECOVERED F	UMBLES
PLAYER	NO.	PLAYER	NO.	PLAYER	1	NO.	PLAYER	NO.	PLAYER	NO.
B. Baker	6	Z. Allen	1.0	B. Baker		1				
A. Hamilton	6	I. Simmons	0.5							
J. Hicks	6	T. Vallejo	0.5							
J. Thompson	6									
Z. Allen	5									
			CARI	DINALS @ C	R 17, 2021 Leveland 37-14		WNS			
TOP TACKLERS		SACKS			NTS		FORCED FUM	BLES	RECOVERED F	UMBLES
PLAYER		PLAYER	NO.	PLAYER		NO.	PLAYER	NO.	PLAYER	NO.
	NO.	FLATER								
J. Hicks	<b>NO.</b> 6	M. Golden	2.0	R. Alford		1	M. Golden	1	M. Dogbe	1
			2.0 2.0	R. Alford		T	M. Golden J. Watt	1	M. Dogbe D. Kennard	1
J. Hicks	6	M. Golden		R. Alford		1			-	
J. Hicks B. Murphy Jr.	6 6	M. Golden J. Hicks	2.0	R. Alford		l			-	

**SEPTEMBER 12, 2021** 

3

			CAF	RDINALS VS. HOUS W 31-5		ANS			
TOP TACKLERS		SACKS		INTS		FORCED FUN	ABLES	RECOVERED	FUMBLES
PLAYER	NO.	PLAYER	NO.	PLAYER	NO.	PLAYER	NO.	PLAYER	NO.
I. Simmons	7	M. Golden	2.0			M. Golden	1	M. Golden	1
J. Thompson	5								
M. Wilson	5								
Z. Collins	4								
B. Murphy Jr.	4								
			CARE	OCTOBER 28, DINALS VS. GREEN L 24-21		KERS			
TOP TACKLERS		SACKS		INTS		FORCED FUN	ABLES	RECOVERED	FUMBLES
PLAYER	NO.	PLAYER	NO.	PLAYER	NO.	PLAYER	NO.	PLAYER	NO.
J. Hicks	12	Z. Allen	1.0			M. Wilson	1		
J. Thompson	10								
B. Baker	7								
Z. Allen	6								
M. Dogbe	6								
			CARD	NOVEMBER 7, INALS @ SAN FRA W 31-17	NCISCO 4	49ERS			
TOP TACKLERS		SACKS	1	INTS		FORCED FUN	ABLES	RECOVERED	FUMBLES
PLAYER	NO.	PLAYER	NO.	PLAYER	NO.	PLAYER	NO.	PLAYER	NO.
J. Hicks	8	M. Golden	3.0	B. Baker	1	B. Murphy Jr.	1	J. Hicks	2
B. Baker	7	C. Jones	1.0			I. Simmons	1		
I. Simmons	6	J. Phillips	1.0						
J. Thompson	6								
M. Golden	5								
			CARD	NOVEMBER 14, INALS VS. CAROLI L 34-10		HERS			
TOP TACKLERS		SACKS		INTS		FORCED FUN	<b>IBLES</b>	RECOVERED	FUMBLES
PLAYER	NO.	PLAYER	NO.	PLAYER	NO.	PLAYER	NO.	PLAYER	NO.
J. Hicks	10			J. Thompson	1			Z. Allen	1
J. Thompson	9								
I. Simmons	8								
Z. Allen	5								
B. Baker	5								
			CAR	NOVEMBER 21, DINALS @ SEATTL W 23-13	E SEAHA	WKS			
TOP TACKLERS		SACKS		INTS		FORCED FUN	IBLES	RECOVERED	FUMBLES
PLAYER	NO.	PLAYER	NO.	PLAYER	NO.	PLAYER	NO.	PLAYER	NO.
J. Hicks	8	C. Jones	2.0			C. Jones	1		
I. Simmons	6	M. Golden	1.0						
J. Thompson	6	I. Simmons	1.0						
Z. Allen	5								
B. Baker	4								
			CA	DECEMBER 5, ARDINALS @ CHIC W 33-22	AGO BEA	RS			
TOP TACKLERS		SACKS		INTS		FORCED FUM	ABLES	RECOVERED	FUMBLES
PLAYER	NO.	PLAYER	NO.	PLAYER	NO.	PLAYER	NO.	PLAYER	NO.
			1.0	7 411	1				
J. Hicks	12	Z. Allen	1.0	Z. Allen	Т				
		Z. Allen J. Hicks	1.0 1.0	Z. Allen B. Baker	1				
J. Hicks	12								
J. Hicks J. Thompson	12 10	J. Hicks	1.0	B. Baker	1				

**OCTOBER 24, 2021** 



# 2021 DEFENSIVE SUMMARIES

			CAR	DECEMBER : DINALS VS. LOS L 30-	S ANGELES R	AMS			
TOP TACKLERS		SACKS		INT	S	FORCED FUME	BLES	RECOVERED FUI	MBLES
PLAYER	NO.	PLAYER	NO.	PLAYER	NO.	PLAYER	NO.	PLAYER	NO.
J. Thompson	9	Z. Allen	1.0			C. Jones	1		
R. Alford	7	C. Jones	1.0						
J. Hicks	7	J. Phillips	1.0						
B. Baker	5								
J. Phillips	5			DECEMBER					
		_	C	DECEMBER ARDINALS @ D L 30-	ETROIT LION	15		_	
TOP TACKLERS		SACKS		INT	5	FORCED FUME	BLES	RECOVERED FUI	MBLES
PLAYER	NO.	PLAYER	NO.	PLAYER	NO.	PLAYER	NO.	PLAYER	NO.
J. Thompson	10	M. Golden	1.0			L. Fotu	1	B. Murphy Jr.	1
M. Golden	8	J. Phillips	1.0						
C. Jones	6								
I. Simmons	6								
B. Baker	5			DECEMBER					
			CARD	DECEMBER : INALS VS. IND L 22-	IANAPOLIS	COLTS			
TOP TACKLERS		SACKS		INT	5	FORCED FUME	BLES	RECOVERED FUI	MBLES
PLAYER	NO.	PLAYER	NO.	PLAYER	NO.	PLAYER	NO.	PLAYER	NO.
B. Baker	13	B. Baker	1.0						
A. Hamilton	7	J. Mauro	1.0						
L. Fotu	5								
J. Walker	5								
Z. Allen	4								
			CAI	JANUARY RDINALS @ DA W 25-	LLAS COWB	OYS			
TOP TACKLERS		SACKS		INT	5	FORCED FUME	BLES	RECOVERED FUI	MBLES
PLAYER	NO.	PLAYER	NO.	PLAYER	NO.	PLAYER	NO.	PLAYER	NO.
I. Simmons	9	B. Baker	1.0			C. Jones	1	D. Gardeck	1
B. Murphy Jr.	7					I. Simmons	1		
K. Peterson	7								
J. Thompson	6								
B. Baker	3		CAR	JANUARY DINALS VS. SEA L 38-	TTLE SEAHA	WKS			
TOP TACKLERS		SACKS		INT	5	FORCED FUME	BLES	RECOVERED FUI	MBLES
PLAYER	NO.	PLAYER	NO.	PLAYER	NO.	PLAYER	NO.	PLAYER	NO.
J. Thompson	6	C. Jones	1.0	J. Thompson	1	C. Jones	1	Z. Allen	1
A. Hamilton	5								
J. Hicks	5								
I. Simmons	5								
C. Peters	4								
			CAR	JANUARY 1 DINALS @ LOS L 34-	ANGELES R	AMS			
TOP TACKLERS		SACKS		INT	S	FORCED FUME	BLES	RECOVERED FUI	MBLES
PLAYER	NO.	PLAYER	NO.	PLAYER	NO.	PLAYER	NO.	PLAYER	NO.
J. Thompson	12	M. Golden	1.0						
C. Jones	9								
J. Hicks	8								
T. Vallejo	7								
B. Murphy Jr.	5	l							

# 2021 STARTING LINEUPS

J

						OFF	ENSE			
DATE	OPPONENT	WR	LT	LG	с	RG	RT	TE	QB	RB
9/12	at Tennessee	D. Hopkins/ R. Moore	D. Humphries	J. Pugh	R. Hudson	J. Jones	K. Beachum	M. Williams/ D. Harris	K. Murray C	. Edmonds
9/19	Minnesota	D. Hopkins/ C. Kirk/ R. Moor	e D. Humphries	J. Pugh	R. Hudson	J. Jones	K. Beachum	M. Williams	K. Murray C	. Edmonds
9/26	at Jacksonville	D. Hopkins/ A. Green	D. Humphries	J. Pugh	R. Hudson	I. Murray	J. Jones	M. Williams/ D. Daniels	K. Murray C	. Edmonds
10/3	at L.A. Rams	D. Hopkins/ C. Kirk/ A. Gree	n D. Humphries	J. Pugh	R. Hudson	M. Garcia	J. Jones	M. Williams	K. Murray C	. Edmonds
10/10	San Francisco	D. Hopkins/ C. Kirk/ A. Gree	n D. Humphries	J. Pugh	R. Hudson	J. Jones	K. Beachum	M. Williams	K. Murray C	Edmonds
10/17	at Cleveland	D. Hopkins/ C. Kirk/ A. Gree	n D. Humphries	J. Pugh	M. Garcia	J. Jones	K. Beachum	D. Daniels	K. Murray C	. Edmonds
10/24	Houston	D. Hopkins/ A. Green	D. Humphries	J. Pugh	M. Garcia	J. Jones	K. Beachum	Z. Ertz/ D. Harris	K. Murray C	Edmonds
10/28	Green Bay	D. Hopkins/ C. Kirk/ A. Gree	n D. Humphries	J. Pugh	S. Harlow	J. Jones	K. Beachum	Z. Ertz	K. Murray C	. Edmonds
11/7	at San Francisco	A. Wesley/ R. Moore/ C. Kir	k D. Humphries	J. Pugh	R. Hudson	M. Garcia	K. Beachum	Z. Ertz	C. McCoy C	Edmonds
11/14	Carolina	C. Kirk/ R. Moore/ A. Wesle	y D. Humphries	S. Harlov	w R. Hudson	J. Jones	K. Beachum	Z. Ertz	C. McCoy	J. Conner
11/21	at Seattle	C. Kirk/ R. Moore	D. Humphries	S. Harlov	w R. Hudson	M. Garcia	K. Beachum	Z. Ertz/ D. Daniels	C. McCoy	J. Conner
12/5	at Chicago	D. Hopkins/ R. Moore	D. Humphries	S. Harlov	w R. Hudson	M. Garcia	K. Beachum	Z. Ertz/ D. Harris	K. Murray	J. Conner
12/13	L.A. Rams	D. Hopkins/ C. Kirk/ R. Moor	e D. Humphries	S. Harlov	w R. Hudson	M. Garcia	K. Beachum	Z. Ertz	K. Murray	J. Conner
12/19	at Detroit	C. Kirk/ A. Green/ A. Wesley	y D. Humphries	J. Pugh	M. Garcia	J. Jones	K. Beachum	Z. Ertz	K. Murray	J. Conner
12/25	Indianapolis	A. Green/ A. Wesley	D. Humphries	J. Pugh	M. Garcia	J. Jones	K. Beachum	Z. Ertz/ D. Harris	K. Murray C	Edmonds
1/2	at Dallas	G. Dortch	K. Beachum	J. Pugh	R. Hudson	M. Garcia	J. Jones	Z. Ertz/ D. Daniels/ D. Wells	K. Murray C	. Edmonds
1/9	Seattle	A. Green/ C. Kirk/ G. Dortch	D. Humphries	J. Pugh	R. Hudson	M. Garcia	K. Beachum	Z. Ertz	K. Murray	J. Conner

#### DEFENSE

DATE	OPPONENT	DE	NT	DT	DL	OLB	ILB	LB	СВ	S
9/12	at Tennessee	J. Watt	R. Lawrence	Z. Allen		C. Jones	I. Simmons/ Z. Colli	ins J. Hicks	B. Murphy Jr./ M. Wilson	B. Baker/ J. Thompson
9/19	Minnesota	J. Watt/ Z. Allen		C. Peters		C. Jones	I. Simmons	J. Hicks	R. Alford/ B. Murphy Jr./ M. Wilson	B. Baker/ J. Thompson
9/26	at Jacksonville	J. Watt/ Z. Allen	R. Lawrence			C. Jones	I. Simmons/ Z. Colli	ins J. Hicks	B. Murphy Jr./ M. Wilson	B. Baker/ J. Thompson
10/3	at L.A. Rams	J. Watt	R. Lawrence			C. Jones/ M. Golden	I. Simmons	J. Hicks	B. Murphy Jr./ M. Wilson/ R. Alford	B. Baker/ J. Thompson
10/10	San Francisco	J. Watt/ Z. Allen		C. Peters/ R. Lawrence		C. Jones	I. Simmons/ Z. Colli	ins J. Hicks	R. Alford/ A. Hamilton	B. Baker
10/17	at Cleveland	J. Watt/ M. Dogbe		L. Fotu/ R. Lawrence		M. Golden	I. Simmons/ Z. Colli	ins J. Hicks	B. Murphy Jr./ M. Wilson	B. Baker
10/24	Houston	J. Watt		L. Fotu/ J. Phillips		M. Golden	I. Simmons/ Z. Colli	ins J. Hicks	B. Murphy Jr./ M. Wilson	B. Baker/ J. Thompson
10/28	Green Bay	Z. Allen		J. Phillips		C. Jones/ M. Golden	I. Simmons	J. Hicks	B. Murphy Jr./ M. Wilson/ R. Alford	B. Baker/ J. Thompson
11/7	at San Francisco	J. Phillips	C. Peters	Z. Allen	J. Mauro	C. Jones	I. Simmons/ T. Valle	ejo J. Hicks	B. Murphy Jr./ M. Wilson	B. Baker
11/14	Carolina	J. Phillips	C. Peters	Z. Allen		C. Jones	I. Simmons/ T. Valle	ejo J. Hicks	B. Murphy Jr./ M. Wilson	B. Baker/ J. Thompson
11/21	at Seattle	J. Phillips	C. Peters	Z. Allen		C. Jones/ M. Golden	I. Simmons	J. Hicks	B. Murphy Jr./ M. Wilson	B. Baker/ J. Thompson
12/5	at Chicago	J. Phillips	C. Peters	Z. Allen		C. Jones/ D. Gardeck/	I. Simmons	J. Hicks	B. Murphy Jr.	B. Baker/ J. Thompson
						D. Kennard				
12/13	L.A. Rams	J. Phillips	C. Peters	Z. Allen		C. Jones	I. Simmons	J. Hicks	B. Murphy Jr./ M. Wilson/ R. Alford	B. Baker/ J. Thompson
12/19	at Detroit	J. Phillips	C. Peters	Z. Allen		C. Jones/ D. Gardeck/	I. Simmons	J. Hicks	B. Murphy Jr./ M. Wilson	B. Baker
						D. Kennard				
12/25	Indianapolis		C. Peters	Z. Allen/ L. Fotu		C. Jones	I. Simmons	J. Hicks	B. Murphy Jr./ M. Wilson/ A. Hamilton	B. Baker/ J. Thompson
1/2	at Dallas		C. Peters	Z. Allen/ R. Lawrence		C. Jones	I. Simmons/ Z. Colli	ins J. Hicks	B. Murphy Jr./ K. Peterson	B. Baker/ J. Thompson
1/9	Seattle		C. Peters	Z. Allen/ R. Lawrence		C. Jones/ D. Gardeck/	I. Simmons	J. Hicks	B. Murphy Jr./ K. Peterson	B. Baker
						D. Kennard				

#### OFFENSE DATE OPPONENT WR LT LG С TE QB RG RT RB 1/17 at L.A. Rams A. Green/ A. Wesley D. Humphries J. Pugh R. Hudson M. Garcia K. Beachum Z. Ertz/ D. Daniels K. Murray C. Edmonds

						DEFENSE				
DATE	OPPONENT	DE	NT	DT	DL	OLB	ILB	LB	СВ	S
1/17	at L.A. Rams		C. Peters	R. Lawrence/Z. Allen		C. Jones	Z. Collins	J. Hicks	M. Wilson/ B. Murphy Jr./ K. Peterson	J. Thompson/ B. Baker



# 2021 GAME-BY-GAME OFFENSE

			2021 P	GULA			RDINAL	S CANA	E-BY C			F						
	09/12	09/19	09/26	10/03		10/17	10/24	10/28			11/21		12/13	12/19	12/25	01/02	01/09	
	@	vs.	@	@	vs.	@	VS.	VS.	@	vs.	@	@	vs.	@	VS.	@	vs.	
	TEN	MIN	JAX	LAR	SF	CLE	HOU	GB	SF	CAR	SEA	CHI	LAR	DET	IND	DAL	SEA	Totals
FIRST DOWNS Total	22	21	23	27	20	24	24	22	22	11	29	14	22	23	20	23	20	367
Rushing	7	5	8	15	8	8	7	7	9	3	6	7	5	6	8	9	9	127
Passing	13	16	14	11	11	11	15	12	11	6	21	6	17	16	12	12	10	214
Penalty	2	0	1	1	1	5	2	3	2	2	2	1	0	1	0	2	1	26
THIRD DOWNS		_																
Attempts	13 7	9 3	9 1	13 8	10 3	15 8	12 6	10 4	15 7	13 4	14 7	11 5	15 8	15 7	13 6	16 7	18 9	221 100
Converted Percentage		33.3%	_								, 50.0%							
FOURTH DOWNS	33.070		11.1/0	01.070	50.070	55.570	50.070	101070	10.770	00.070	50.070	10.070	55.570	10.770	10.270	10.070	50.070	
Attempts	0	1	2	0	0	1	1	2	2	3	1	2	4	3	3	2	2	29
Converted	0	1	2	0	0	1	1	2	1	0	1	1	2	1	1	2	1	17
Percentage	0	100.0%	100.0%	0	0	100.0%	100.0%	100.0%	50.0%	0.0%	100.0%	50.0%	50.0%	33.3%	33.3%	100.0%	50.0%	58.6%
TOT. OFFENSE	44.0	474	407	465	204	252	207	224	427	1.00	440	257		200	270	200	205	6 252
Net Yards Plays	416 67	474 60	407 64	465 75	304 60	352 69	397 69	334 55	437 68	169 53	413 79	257 51	447 75	398 73	378 64	399 72	305 72	6,352 1,126
Avg./Play	6.2	7.9	6.4	6.2	5.1	5.1	5.8	6.1	6.4	3.2	5.2	5.0	6.0	5.5	5.9	5.5	4.2	5.6
RUSHING																		
Net Yards	136	103	91	216	94	144	172	74	163	65	95	137	103	105	133	127	118	2,076
Rush. Att.	33	21	30	40	27	37	37	20	39	20	33	35	22	21	21	32	28	496
Avg./Att.	4.1	4.9	3.0	5.4	3.5	3.9	4.6	3.7	4.2	3.3	2.9	3.9	4.7	5.0	6.3	4.0	4.2	4.2
PASSING Net Yards	280	371	316	249	210	208	225	260	274	104	318	120	344	293	245	272	187	4,276
Attempts	32	36	34	32	31	30	223	33	274	29	44	120	49	50	43	39	39	591
Completions	21	29	28	24	22	20	20	22	23	17	35	11	32	29	27	27	28	415
Intercepted	1	2	1	0	0	0	1	2	0	1	0	0	2	1	0	0	0	11
Gross Yards	289	400	316	268	239	229	261	274	282	143	328	123	383	313	245	286	240	4,619
Sacked Yards Lost	2.0 9	3.0 29	0.0 0	3.0 19	2.0 29	2.0 21	4.0 36	2.0 14	2.0 8	4.0 39	2.0 10	1.0 3	4.0 39	2.0 20	0.0 0	1.0 14	5.0 53	39.0 343
ADVANCES	9	29	0	19	29	21	30	14	0	39	10	J	33	20	0	14	55	545
Rushes	33	21	30	40	27	37	37	20	39	20	33	35	22	21	21	32	28	496
Completions	21	29	28	24	22	20	20	22	23	17	35	11	32	29	27	27	28	415
Totals	54	50	58	64	49	57	57	42	62	37	68	46	54	50	48	59	56	911
Total Drives	12	12	11	10	10	10	12	8	11	12	10	10	11	11	10	10	10	180
PENALTIES Number	8	5	7	7	6	5	7	7	9	4	3	8	7	7	11	7	6	114
Yards	59	40	58	63	62	45	, 54	, 59	84	58	32	63	, 54	83	85	, 45	46	990
FUMBLES							• ·		• ·				• •					
Number	1	1	1	1	4	4	1	2	1	2	4	2	1	1	2	0	2	30
Lost	0	0	0	0	1	0	0	1	0	1	0	0	0	0	0	0	1	4
PUNTING																		
Yards	144 3	221 4	253 5	88 2	205 4	101 2	199 4	166 3	207 4	194 4	165 4	99 2	52 1	132 3	39 1	121 3	154 3	2,540 52
Punts Net Avg.	3 41.3	4 50.0	э 44.6	2 42.0	4 44.8	2 36.0	4 37.0	5 51.3	4 38.3	4 43.0	4 34.0	∠ 45.5	1 52.0	3 36.0	1 39.0	3 35.3	3 44.7	41.8
Gross Avg.	48.0	55.3	50.6	44.0	51.3	50.5	49.8	55.3	51.8	48.5	41.3	49.5	52.0	44.0	39.0	40.3	51.3	48.8
SCORING																		
Points	38	34	31	37	17	37	31	21	31	10	23	33	23	12	16	25	30	449
Q1	10	7	7	7	7	7	0	7	14	0	7	14	3	0	6	3	7	106
Q2 Q3	14 14	17 7	0 17	17 10	3 0	16 7	17 7	0 7	3 14	0 3	6 3	7 3	10 0	0 6	0 7	10 9	3 14	123 128
Q3 Q4	0	3	7	3	7	7	7	7	0	5 7	5 7	5 9	10	6	3	3	6	92
OT	0	0	0	0	0	0	0	0	0	0	0	0	0	0	0	0	0	0
TD Rushing	1	1	3	2	1	0	1	3	3	1	1	2	2	0	1	0	1	23
TD Passing	4 0	3 0	0 0	2 0	1 0	4 0	3 0	0 0	1 0	0 0	2 0	2 0	0 0	1 0	1 0	2 0	1 0	27
TD KO Returns TD Punt Returns	0	0	0	0	0	0	0	0	0	0	0	0	0	0	0	0	0	0 0
TD Sp. Teams	0	0	0	0	0	0	0	0	0	0	0	0	0	0	0	0	0	0
TD Def. Returns	0	0	1	0	0	0	0	0	0	0	0	0	0	0	0	0	1	2
FG Attempts	2	2	2	3	2	3	1	0	1	1	3	2	3	2	3	4	3	37
FG Made	1 0	2 0	1 0	3 0	1 0	3 0	1 0	0 0	1 0	1 0	1 0	2 0	3 0	2 0	1 0	4 0	3 0	30 0
Safety 2-Pt Attempts	0	0	0	0	0	0	0	0	0	0	0	0 1	0	0 1	0	0 1	0	3
2-Pt Attempts 2-Pt Made	0	0	0	0	0	0	0	0	0	0	0	0	0	0	0	0	0	0
Time of Possession	33:21	31:52	32:54				34:03				40:22							

# 3

#### 2021 POSTSEASON CARDINALS GAME-BY-GAME OFFENSE

	2021 POSTSEASON CARDINALS GAIVIE-DT-G	AIVIE OFFEINSE
	01/17	
	@ LAR	Totals
FIRST DOWNS	2	
Total	14	14
Rushing	6	6
Passing	7	7
Penalty	1	1
THIRD DOWNS		
Attempts	9	9
Converted	0	0
Percentage	0.0%	0.0%
FOURTH DOWNS	-	
Attempts	2	2
Converted	1	1 50.0%
Percentage	50.0%	50.0%
TOT. OFFENSE	402	100
Net Yards	183 54	183 54
Plays Avg./Play	3.4	34
	5.4	5.4
RUSHING Net Yards	61	61
Rush. Att.	18	18
Avg./Att.	3.4	3.4
PASSING		5.1
Net Yards	122	122
Attempts	34	34
Completions	19	19
Intercepted	2	2
Gross Yards	137	137
Sacked	2.0	2.0
Yards Lost	15	15
ADVANCES		
Rushes	18	18
Completions	19	19
Totals	37	37 12
Total Drives	12	12
PENALTIES	7	7
Number	50	50
Yards	50	50
FUMBLES	1	1
Number Lost	0	0
PUNTING	0	Ũ
Yards	241	241
Punts	5	5
Net Avg.	44.4	44.4
Gross Avg.	48.2	48.2
SCORING		
Points	11	11
Q1	0	0
Q2	0	0
Q3	8	8
Q4	3	3
OT TD Ducking	0 1	0 1
TD Rushing	0	0
TD Passing TD KO Returns	0	0
TD Punt Returns	0	0
TD Sp. Teams	0	0
TD Def. Returns	0	0
FG Attempts	1	1
FG Made	1	1
Safety	0	0
2-Pt Attempts	1	1
2-Pt Made	1	1 24:14
Time of Possession	24:14	24:14



# 2021 GAME-BY-GAME DEFENSE

			2021 R	EGUL					MF-B	V-GAN		ENSE						
		09/19	09/26	10/03				10/28			11/21	12/05	12/13	12/19	12/25	01/02	01/09	
	@ TEN	vs. MIN	@ JAX	@ LAR	vs. SF	@ CLE	vs. HOU	vs. GB	@ SF	vs. CAR	@ SEA	@ CHI	vs. LAR	@ DET	vs. IND	@ DAL	VS. SFA	Totals
FIRST DOWNS		IVIIIN	JUV	LAN	51	CLL	1100	00	51	CAN	JLA	CIII	LAN	DLI	IND	DAL	JLA	Totals
Total	17	22	20	24	19 7	16	8	24	22	24	16	26	18	22 5	20	19	19	336
Rushing Passing	5 12	11 10	9 10	8 13	9	4 11	0 6	11 10	2 17	13 10	6 9	8 14	4 12	5 13	5 11	2 15	9 10	109 192
Penalty	0	1	1	3	3	1	2	3	3	1	1	4	2	4	4	2	0	35
THIRD DOWNS																		
Attempts	14	10 2	11	11	11 3	10	13 2	14	10	15	10 2	15 6	12 6	13	15	11	12	207 79
Converted Percentage	5 35.7%	ے 20.0%	2 18.2%	6 54.5%		3 30.0%		6 42.9%	4 40.0%	7 46.7%		ь 40.0%		6 46.2%	8 53.3%	3 27.3%	8 66.7%	
FOURTH DOWNS	001770	2010/0	1012/0	0 110 / 0	271070	001070	2011/0				2010/0	101070	00.070		001070	27.070	001770	
Attempts	3	0	1	1	5	4	2	4	0	0	1	4	0	1	1	3	0	30
Converted	1	0	1	0	1	1	0	2	0 0	0 0	0	4	0 0	1	0	3	0	14 46.7%
Percentage TOT. OFFENSE	33.3%	0	100.0%	0.0%	20.0%	25.0%	0.0%	50.0%	0	0	0.0%	100.0%	0	100.0%	0.0%	100.0%	0	40.1%
Net Yards	248	419	361	401	338	290	160	335	337	341	266	329	356	338	346	301	431	5,597
Plays	64	60	66	64	59	55	49	72	56	70	49	71	54	62	63	57	57	1,028
Avg./Play	3.9	7.0	5.5	6.3	5.7	5.3	3.3	4.7	6.0	4.9	5.4	4.6	6.6	5.5	5.5	5.3	7.6	5.4
RUSHING Net Yards	86	177	159	121	152	73	42	151	39	166	86	112	89	126	126	45	202	1,952
Rush. Att.	22	27	29	23	28	19	42 15	34	11	37	19	27	21	34	33	43 17	30	426
Avg./Att.	3.9	6.6	5.5	5.3	5.4	3.8	2.8	4.4	3.5	4.5	4.5	4.1	4.2	3.7	3.8	2.6	6.7	4.6
PASSING																		
Net Yards	162 36	242 32	202 34	280 41	186 29	217 31	118 32	184 37	298 40	175 33	180 26	217 41	267 30	212 26	220 28	256 39	229 26	3,645 561
Attempts Completions	22	22	22	26	15	20	23	22	28	25	14	26	23	20	18	25	15	367
Intercepted	1	0	2	1	1	1	0	0	1	1	0	4	0	0	0	0	1	13
Gross Yards	218	244	219	280	192	240	135	184	326	175	207	229	287	216	225	257	238	3,872
Sacked Yards Lost	6.0 56	1.0 2	3.0 17	0.0 0	2.0 6	5.0 23	2.0 17	1.0 0	5.0 28	0.0 0	4.0 27	3.0 12	3.0 20	2.0 4	2.0 5	1.0 1	1.0 9	41.0 227
ADVANCES		_			Ū						_,			•	0	-	5	
Rushes	22	27	29	23	28	19	15	34	11	37	19	27	21	34	33	17	30	426
Completions	22 44	22 49	22 51	26 49	15 43	20 39	23 38	22 56	28 39	25 62	14 33	26 53	23 44	21 55	18 51	25 42	15 45	367 793
Totals Total Drives	44 12	49 11	12	49 10	45 9	59 10	50 12	10	59 11	12	55 10	55 10	44 9	55 10	10	42 9	45 11	178
PENALTIES																		
Number	7	3	4	5	7	9	8	7	3	9	2	6	5	6	5	10	4	100
Yards	57	16	40	36	60	88	80	60	35	115	17	45	40	49	40	88	30	896
FUMBLES Number	2	2	4	1	0	2	1	2	2	2	2	2	1	1	0	3	1	28
Number Lost	2	0	2	1	0	2	1	0	2	1	0	0	0	1	0	1	1	14
PUNTING																		
Yards	151	231	289	37	97	106	344	154	163	153	257	91	120	133	115	195	78	2,714
Punts Net Avg.	3 42.3	5 42.4	6 43.7	1 37.0	2 42.5	2 49.0	7 42.4	3 46.7	4 40.3	3 43.0	5 43.4	2 45.5	3 40.0	3 38.3	3 22.3	4 50.0	2 39.0	58 42.0
Gross Avg.	50.3	46.2	48.2	37.0	48.5	53.0	49.1	51.3	40.8	51.0	51.4	45.5	40.0	44.3	38.3	48.8	39.0	46.8
SCORING																		
Points	13 0	33 14	19 0	20 10	10 0	14 0	5 2	24 0	17 0	34 17	13 0	22 0	30 0	30 3	22 7	22 0	38 7	366 60
Q1 Q2	6	9	13	3	0	14	2	10	7	6	6	7	13	14	5	7	, 10	133
Q3	7	7	6	0	7	0	0	7	7	8	0	7	14	7	3	0	7	87
Q4	0 0	3 0	0 0	7 0	3 0	0 0	0 0	7 0	3 0	3 0	7 0	8 0	3 0	6 0	7	15 0	14 0	86
OT TD Rushing	0 1	0	0	0	0	0	0	0 1	0	2	0 1	0	0	0	0 0	0	2	0 10
TD Passing	1	3	1	2	0	2	0	2	2	1	0	2	3	3	2	3	3	30
TD KO Returns	0	0	0	0	0	0	0	0	0	0	0	0	0	0	0	0	0	0
TD Punt Returns TD Sp. Teams	0 0	0 0	0 1	0 0	0 0	0 0	0 0	0 0	0 0	0 0	0 0	0 0	0 0	0 0	0 0	0 0	0 0	0 1
TD Sp. Teams TD Def. Returns	0	1	0	0	0	0	0	0	0	0	0	0	0	0	0	0	0	1
FG Attempts	1	3	0	3	1	0	1	1	1	4	2	0	3	3	3	1	1	28
FG Made	0 0	2 0	0 0	2 0	1 0	0 0	1 1	1 0	1 0	4 0	2 0	0 0	3 0	3 0	2 1	0 0	1 0	23 2
Safety 2-Pt Attempts	0	0	0	0	0	0	1	0	0	0 1	0	0 1	0	0	1	1	0	2
2-Pt Made	0	0	0	0	0	0	0	0	0	1	0	1	0	0	0	1	0	3
Time of Possession	26:39	28:08	27:06	24:50	31:54	25:21	25:57	37:35	23:13	37:42	19:38	34:45	29:04	31:52	35:29	25:18	24:12	28:44

# 3

#### 2021 POSTSEASON CARDINALS GAME-BY-GAME DEFENSE

2021 POSTSEASON CARDINALS GAME-DT-C	<u> </u>
LAR	Totals
16 4 11	16 4 11 1
13	13
6	6
46.2%	46.2%
0	0
0	0
0	0
375	375
57	57
6.6	6.6
140	140
38	38
3.7	3.7
235	235
18	18
14	14
0	0
242	242
1.0	1.0
7	7
38	38
14	14
52	52
10	10
6	6
48	48
0	0
0	0
198	198
5	5
39.6	39.6
39.6	39.6
34 7 14 7 6 0 1 2 0 0 0 0 1 2 2 0 0 0 0 0 0 0 0 0 0	34 7 14 7 6 0 1 2 0 0 0 0 1 2 2 0 0 0 0 1 2 2 0 0 0 35:46
	01/17 @ LAR 16 4 11 1 13 6 46.2% 0 0 0 0 0 0 0 0 0 0 0 0 0



## WEEK 1 Arizona Cardinals 38, Tennessee Titans 13 67,216 📕 Nissan Stadium 📕 Sep 12, 2021



Arizona Cardinals ..... 10 14 38 14 0 Tennessee Titans ..... 0 6 7 13 0

Recap The Cardinals opened the 2021 regular season on the road against the defending AFC South champion Titans, a formidable foe whose offense featured the league's reigning Offensive Player of the Year in RB Derrick Henry and receiving weapons like future Hall of Famer Julio Jones and Pro Bowler A.J. Brown. Arizona responded by delivering its most complete and decisive victory in recent memory. The Cards led 17-0 early and 24-6 at intermission en route to a 38-13 win. There were many stars but the two brightest were LB Chandler Jones and QB Kyler Murray. The monster effort by Jones saw huit be the two brightest were LB Chandler Jones and QB Kyler Murray. The monster effort by Jones Saw huit be two brightest were LB Chandler Jones and QB Kyler Murray. The monster effort by Jones Saw huit be two brightest were LB Chandler Jones and QB Kyler Murray. The monster effort by Jones Saw huit be two brightest were LB Chandler Jones and QB Kyler Murray. The monster effort by Jones Saw huit be two brightest were LB Chandler Jones and QB Kyler Murray. The monster effort by Jones Saw huit be two brightest were LB Chandler Jones and QB Kyler Murray. The monster effort by Jones Saw huit be two brightest were LB Chandler Jones and QB Kyler Murray. The monster effort by Jones Saw huit be two brightest were LB Chandler Jones and QB Kyler Murray. The monster effort by Jones Saw huit be League's <u>F2</u> overall of therese of 2020 was stellar, particular in containing Henry who was held to just 58 yards on 17 carries. He was limited to two yards or fewer on 10 of his 17 rush attempts and was stopped for zero or negative yards on six carries.

The game began in a manner that would set the tone for the afternoon. After AZ forced a 3-n-out by the Titans on the game-opening drive, Murray and Hopkins connected on a 38-yard pass on the game's first play. That was followed by a 21-yard A.J. Green catch and a 34-yard Matt Prater FG. Two plays later, Jones bulldozed QB Ryan Tannehill forcing a fumble that DL Corey Peters recovered and took into the end zone but replay ruled him down at the 1. Three plays later on 3rd-n-goal at the 6, Murray extended the play by retreating in the pocket before lofting it to the back of the end zone; there a leaping Hopkins snagged the ball from the air before expertly tapping where a store and not the end zone. The Titans got on the scoreboard for the first time on the next drive. With a 1st-n-goal at the 1, they tried two unsuccessful Henry runs before Tannehill scrambled up the middle for a TD but the ensuing PAT try failed. With the lead trimmed to 17-6, the Cards took over at their own 25 with 6:50 left in the first half. Two plays later, 3rd-n-10 and the specter of turning it back to TEN. But the next play was classic Kyler; after scrambling some 40+ yards in the backfield to elude defenders, he found row WR Rondale Moore on a 18-yard completion to extend the drive. Two plays later nos 3rd-n-6 he hit Kirk for 22 to the 19. The exclamation point came when the Cards lined up in a MegaWatt package signaling a power run from the 2 but Murray kept it around the right end and ran untouched into the end zone.

The second half began with the Cards up 24-6 but on its 3rd play, Murray was INT'd by S Kevin Byard who returned it to the AZ 32. Two plays later Tannehill hit A.J. Brown on a 13-yard TD pass and it was 24-13 just 2:05 into the 3rd quarter. But AZ failed to surrender momentum; on the next play Murray hit Moore on a short screen that the rookie took 29 yards to the TEN 46. On 3rd-n-3 from the 26, Murray drifted back in the pocket before lofting a pass that fell like a teardrop into the waiting hands of a racing Kirk; that over-the-shoulder TD catch made it 31-13. The next two TEN drives ended in AZ takeways - an INT of a tipped Tannehill pass by LB Isaiah Simmons and Jones' 5th sack that caused a fumble LB Markus Golden recovered at the TEN 33. Four plays later, Kirk wrestled in a Murray pass just inside the pylon for a TD that provided the game's final score.

									SCORIN	G DRIVES								
TEAM Cardinals Cardinals Cardinals Titans Cardinals Titans Cardinals Cardinals	QTR 1 2 2 3 3 3 3	TIME 09:22 08:11 10:59 06:50 01:44 12:55 10:40 03:06	M.I D.H D.H R.T K.N A.E C.K	Hopkins 1 annehill Aurray 2 y Brown 13 Kirk 26 yd.	yd. Field yd. pas 7 yd. pa 1 yd. ru d. run ( yd. pass pass fr	s from ss from n (kick M.Prato from I om K.M	K.Mur K.Mu failed er kick R.Tanr Iurray	ray (M.I Irray (M I, wl) (1 (12-7 Iehill (N (M.Prat	1-75, 4:09) 5, 5:06)	(9-70, 4:32) ck) (2-32, 0:47) 75, 2:15)							ARI 3 10 17 17 24 24 31 38	<b>TEN</b> 0 0 6 13 13 13
		ARIZON			ALS						TENNE	SSE		NS				
PASSING Kyler Murray TOTAL		ATT 32 32	CP 21 21	YDS 289 289 289	SK/YD 2/9 <b>2/9</b>	TD 4 4	LG 38 38	1 1 1	RTG 121.0 121.0	PASSING Ryan Tannehill Matthias Farley TOTAL	ATT 35 1 36	CP 21 1 22	YDS 212 6 218	5K/YD 6/56 0/0 6/56	<b>TD</b> 1 0 <b>1</b>	LG 39 6 39 39	1 0 1	<b>RTG</b> 74.9 91.7 <b>75.9</b>
RUSHING Chase Edmonds James Conner Kyler Murray TOTAL			ATT 12 16 5 33	905 63 53 20 136		AVG 5.3 3.3 4.0 4.1		LG 16 8 8 16	<b>TD</b> 0 1 <b>1</b>	<b>RUSHING</b> Derrick Henry Ryan Tannehill Jeremy McNichols Mekhi Sargent <b>TOTAL</b>		ATT 17 2 1 2 2		8 7 9 2	AVG 3.4 8.5 4.5 2.0 <b>3.9</b>		9 6 8 2	<b>TD</b> 0 1 0 0 <b>1</b>
RECEIVING DeAndre Hopkins Christian Kirk Rondale Moore Chase Edmonds A.J. Green TOTAL			NO 6 5 4 2 2 21	YDS 83 70 68 43 25 289		AVG 13.8 14.0 17.0 10.8 12.5 13.8		LG 38 26t 29 36 21 38	TD 2 2 0 0 0 4	RECEIVING Chester Rogers A.J. Brown Julio Jones Jeremy McNichols Anthony Firkser Derrick Henry Nick Westbrook-Ikhine Amani Hooker TOTAL		NO 4 3 3 3 1 1 22	<b>YD</b> 62 29 24 10 10 10 <b>21</b> <b>2</b>	2 9 9 9 9 9 9 9 9 9 9 9 9 9 9	AVG 15.5 12.3 9.7 8.0 6.3 6.3 10.0 6.0 9.9	10	9 9 0 9 1 8 0 5	TD 0 1 0 0 0 0 0 0 1
<b>TOP DEFENSE</b> Isaiah Simmons Budda Baker Chandler Jones		8	<b>T</b> 9 8 6	<b>SOLO</b> 7 5 6	<b>AST</b> 2 3 0	<b>SC</b> 0. 0. 5.	0	<b>YDS</b> 0.0 0.0 46.0	INT 1 0 0	<b>TOP DEFENSE</b> Jackrabbit Jenkins Jayon Brown Rashaan Evans		<b>T</b> 8 7 6	<b>SOLO</b> 8 5 6	<b>AST</b> 0 2 0	SCK 0.0 0.0 0.0	C	<b>DS</b> ).0 ).0 ).0	<b>INT</b> 0 0 0
FIELD GOALS Matt Prater TOTAL			FGM,	/FGA 1-2 1-2	PI	50.0 <b>50.0</b>			<b>RESULTS</b> G, 43WL	FIELD GOALS Michael Badgley TOTAL		FGM	<b>1/FGA</b> 0-1 <b>0-1</b>	F	PERCENT 0.0 0.0		RE	E <b>SULTS</b> 46WL
				<b>Team</b> First Dow 3rd-Dow 4th-Dow Total Ne Total Pla Yards Pe Rushes/1 Net Pass Pass Atth Had Inte Sacked/1 Punts/A Penaltie: Fumbles, Possession	vns n Eff. (I n Eff. (I Yards iys r Play Net Yarc ing empts/C ercepted Yards Lo verage s/Yards /Lost	Made/A Made/A Is Complet	tt/Pct .tt/Pct			Cardinals 22 7/13/54% 0/0/0% 416 67 6.2 33/136 280 32/21 1 2/9 3/48.0 8/59 1/0 33:21	5/14/30 1/3/3: 22/ 1 36/ 6/ 3/50 7/	17 5% 3% 648 64 3.9 (86 62 (22 1 (56 0.3 (57 2/2						



#### WEEK 2 Minnesota Vikings 33, Arizona Cardinals 34 📕 State Farm Stadium 📕 Sep 19, 2021 61.264



Minnesota Vikings ..... 14 9 7 33 3 Arizona Cardinals ..... 7 17 7 3 34

Recap In their 2021 regular season home opener, the Cards improved to 2-0 with a thrilling, roller-coaster ride of a win over Minnesota. The game featured 67 total points, 893 combined net yards of offense and 8 lead changes. In the end, it was decided on a potential lead change that wasn't. With Arizona clinging to a 34-33, Vikings K Greg Joseph lined up for a 37-yard game-winning FG try with :02 left but pushed it wide right as time expired. QB Kyler Murray passed for 400 yards and 3 TDs and added another on the ground. Rookie WR Rondale Moore had 7 catches for 114 yards with a 77-yard TD while TE Maxx Williams had 7 catches for 94 yards, both career bests.

The offensive fireworks began on the game's 2nd offensive play when QB Kirk Cousins found open WR KJ Osborn for a 64-yard TD connection. Later in the first, the Cards tied it when DeAndre Hopkins' 13-yard TD from Murray capped a 9-play, 73-yard drive. The Vikings went back up on the ensuing series – a 9-play, 75-yarder – when Cousins hit WR Adam Thielen in the middle of the end zone with a 7-yard strike. Midway thru the 2nd, Cousins and WR Justin Jefferson hooked up on a 14-yard scoring pass that made it 20-7 after the PAT kick failed. Arizona then went 75 yards in 10 plays on a drive that was jump-started by a Williams catch off a double-ricochet; it ended on Murray's 12-yard ID run that made it 20-14 with 3:15 to go in the half. Another huge play on that drive was a 19-yard completion to Christian Kirk on 3rd-n-16 from the MIN 32. On the first play after the 2:00 warning, DL Corey Peters stuffed RB Dalvin Cook on 3rd-n-1 at the MIN 34 forcing a punt, after which the Cards took over at their own 23. On the very next snap, Murray scrambled to his left before spotting a wide open Moore near the sideline and hit him with a 77-yard ID pass that put AZ up 21-20 with 1:33 to play. With 2:1 left, Josephi's 52-yard FG put Minnesota back up. Then with: 16 to go before halftime, AZ took over at first Moore catch picked up 4 yards, another gained 18 to the MIN 44 with one tick on the clock. That set-up Matt Prater's 62-yard FG that set a franchise record and put AZ up 24-23 at intermission.

On the 2nd snap of the 3rd quarter, Vikings LB Nick Vigil stepped in front of a Murray pass and returned it 38 yards for a TD that put MIN up 30-24. Murray then went 4-for-4 on the ensuing 75-yard drive and ended it with a 9-yard TD pass to WR AJ Green to reclaim the lead for AZ at 31-30. Early in the 4th, Joseph gave MIN the lead back with his second 52-yard FG of the game. With 6:12 to play in the game and down 2, AZ faced a 4th-n-5 at the MIN 41 and went for it. In the face of a heavy rush, Murray hung in and lofted a pass down the middle that Kirk correlled for a 35-yard gard to the 6. That led to a 27-yard FG form Prater that made it 34-33 with 4:25 left. After the teams traded punts, MIN took over at its own 23 with 2:09 remaining. Cousins moved them to the 19 in 8 plays to set-up the 37-yard try by Joseph that drifted right on the game's final play.

#### **SCORING DRIVES**

TEAM	QTR	TIME	SCORING F	LAY											MIN 7	ARI
Vikings	1	14:16						) (2-75, 0:44)								0
Cardinals	1	05:49						(9-73, 4:36)							7	7
Vikings	1	00:24						(9-75, 5:25)							14	7
Vikings	2	08:56						wr) (9-84, 5:18)							20	7
Cardinals	2	03:15				er kick) (10		4 77 0 42)							20	14
Cardinals	2 2	01:33 00:21					Prater kick) (	1-77, 0:13)							20 23	21 21
Vikings Cardinals	2	00:21				(8-41, 1:12) 3-22, 0:21)									23	24
Vikings	3	14:00				s-22, 0:21) return (G.Jo	conh kick)								30	24
Cardinals	3	09:11					ater kick) (8	75 (							30	31
Vikings	4	14:12				(10-35, 4:17		, , , , , , , , , , , , , , , , , , , ,							33	31
Cardinals	4	04:25				10-55, 4:26									33	34
curumus	·			-	ta obat (	10 55, 4.20	/									
DACCINC					TD		DTC	DACCINC	ARIZON				TD	10	TAIT	DTC
PASSING		ATT	CP YDS	SK/YD	TD	LG INT	RTG	PASSING Kulor Murray	ATT	CP		SK/YD	TD	LG	INT	RTG
Kirk Cousins <b>TOTAL</b>		32 <b>32</b>	22 244 22 244	1/2 1/2		64t 0 64T 0	122.4 <b>122.4</b>	Kyler Murray <b>TOTAL</b>	36 <b>36</b>	29 <b>29</b>	400 <b>400</b>	3/29 <b>3/29</b>	3 <b>3</b>	77t 77T	2 2	117.6 <b>117.6</b>
TUTAL		52	22 244	1/2	5	64T 0	122.4	TUTAL	50	29	400	5/29	5	//1	2	117.0
RUSHING		A	<b>Π ΥΙ</b>	S	AVG	LG	TD	RUSHING		ATT	YD	S	AVG		LG	TD
Dalvin Cook			22 13		6.0	16	0	Chase Edmonds		8	4		5.8		14	0
Kirk Cousins				5	17.5	29	0	Kyler Murray		5	3		6.2		12t	1
Alexander Mattisor	n			.1	3.7	6	0	James Conner		8	2		3.3		9	0
TOTAL			27 17	7	6.6	29	0	TOTAL		21	10	3	4.9		14	1
RECEIVING		Ν	10 YD	5	AVG	LG	TD	RECEIVING	1	NO	YDS		AVG		LG	TD
Justin Jefferson			6 6	5	10.8	14t	1	Rondale Moore		7	114		16.3		77t	1
Adam Thielen			6 3	9	6.5	15	1	Maxx Williams		7	94		13.4		34	0
K.J. Osborn			5 9		18.2	64t	1	Chase Edmonds		5	29		5.8		13	0
Dalvin Cook			2 1		8.5	14	0	DeAndre Hopkins		4	54		13.5		16	1
Tyler Conklin			2 1		7.5	9	0	Christian Kirk		3	65		21.7		35	0
Alexander Mattisor	n		1 1		17.0	17	0	A.J. Green		3	44		14.7		29	1
TOTAL		2	22 24	•	11.1	64T	3	TOTAL	1	29	400		13.8		77T	3
TOP DEFENSE		тот	SOLO	AST	SCI	K YDS	INT	TOP DEFENSE	т0	т	SOLO	AST	S	СК	YDS	INT
Eric Kendricks		11		2	0.		0	Budda Baker		8	7	1		0.0	0.0	0
Harrison Smith		9	-	1	0.		0	Jalen Thompson		8	7	1		0.0	0.0	0
Nick Vigil		8	4	4	0.	0.0	1	Isaiah Simmons	٤	8	6	2	(	0.0	0.0	0
FIELD GOALS		F	GM/FGA	PERC	ENT		RESULTS	FIELD GOALS		FG	M/FGA		PERCE	NT	F	ESULTS
Greg Joseph			2-3		66.7	52G, 52	2G, 37WR	Matt Prater			2-2		100	.0	6	2G, 27G
TOTAL			2-3	(	56.0			TOTAL			2-2		100	.0		
			_													
					istics			Vikings	Cardina							
			First D			. (5)		22		21						
					Made/At			2/10/20%	3/9/33							
					(Made/At	t/Pct)		0/0/0%	1/1/100							
				et Yards				419		74 60						
			Total P Yards I					60 7.0		60 7.9						
				/Net Yar	de			27/177	21/1							
			Net Pa		45			242		71						
					Completi	ions		32/22	36/							
				tercepte						2						

1/2

5/46.2

3/16

28:08

2/0

3/29

5/40

1/0

31:52

4/55.3

Sacked/Yards Lost

Punts/Average

Fumbles/Lost

Penalties/Yards

Possession Time



## WEEK 3 Arizona Cardinals 31, Jacksonville Jaguars 19 58,012 📕 TIAA Bank Field 📕 Sep 26, 2021



Arizona Cardinals ..... 7 17 7 31 0 Jacksonville Jaguars ..... 0 13 6 19 0

#### Recap

The Cardinals improved to 3-0 for the first time since 2015 with a 31-19 victory at Jacksonville. The win not only required a gritty 2nd half comeback but also great resilience to shake off a disastrous sequence at the end of the first half. After the Jags led 19-10 late in the 3rd quarter, Arizona scored 21 unanswered thanks to the efficiency of QB Kyler Murray and the opportunism of a defense that forced 3 of its 4 takeaways in the game's final 15.5 minutes. CB Byron Murphy accounted for half of them with a pair of pivotal interceptions, the 2nd of which he returned for a T0 late in the 3rd that gave AZ a lead it would never relinquish. Murray finished with 316 passing yards and completed a career-best 82.4% of his passes (28-34) to become the first player in franchise history to eclipse 80% in consecutive games. A pair of Cardinal wide receivers – AJ Green (5-112) and Christian Kirk (7-104) – eclipsed 100 receiving yards while RB James Conner scored on two TD runs that capped lengthy drives.

Midway thru the opening quarter, WR Rondale Moore's 27-yard punt return set AZ up at its own 44 and Murray's passing (4-4, 49 yards) moved the Cards to the 1; from there the QB kept it around the left end and ran it in for a TD that made it 7-0. Later in the first, Jacksonville advanced to the AZ 17, but QB Trevor Lawrence's pass attempt was deflected and intercepted by Murphy to end the threat. Late in the 2nd quarter, Lawrence moved the Jags 74 yards in 9 plays and capped the drive with a 12-yard ID pass to WR D.J. Chark in the back corner of the end zone. The TD tied the game at 7 with 0:21 left, but that was enough time for AZ to move to midfield with 2 seconds remaining. K Matt Prater - who previously set the NFL record with a 64-yard FG and the week before made a 62-yarder in a similar situation – was brought on for a 68-yard try. It came up short and WR Jamal Agnew caught it 9 yards deep in the end zone before weaving 109 yards for a TD that put the Jags up 13-7 after the PAT failed.

The opening drive of the 3rd quarter saw the Cards enter Jax territory, but Murray's pass down the deep middle was INT'd by SS Andrew Wingard. A 34-yard Prater FG midway through the quarter pulled AZ to within 3 at 13-10 but the Jags would not go quietly. They answered with an 8-play, 75-yard drive that consisted entirely of runs and RB James Robinson's 4-yard TD made it 19-10 after K Josh Lambo again missed the PAT. The next drive saw Murray completions to Kirk gain 18 and 33 yards and set-up Conner's 4-yard TD run that trimmed the Jags lead to 2 with 1:21 left in the third. Two plays later the Jags ran a flea-flicker on 2nd-n-6 from their own 25. DL JJ. Watt was not fooled and pressured Lawrence who threw off his back foot toward the sideline. Murphy broke on the ball, stepped in front of TE Jacob Hollister at the 29 and raced down the sideline into the end zone for his first NFL touchdown. The score put the Cards up 24-19 with :24 left in the third and they would never look back. After a Jags' 3-n-out, Murray again moved the Cardinals by completing all 5 of his pass attempts, the biggest of which was a 36-yard actch by Green on 3rd-n-9 that moved it to the 15. Three plays later they faced a 4th-n-1 at the 6 with 8:17 to go and leading by just 5. They boldly went for it and Murray's 2-yard run around the right end extered a drive that Conner capped two plays later with a 1-yard TD. The next two Jaguar drives ended with Lawrence sacks/lost fumbles, first when LB Chandler Jones fell on a loose ball and then when LB Jordan Hicks caused a fumble recovered by DL Zach Allen.

#### SCORING DRIVES

									CORING	DRIVES									
TEAM	QTR	TIME		SCORING	PLAY													ARI	JAX
Cardinals	1	06:42		K.Murray	1 yd. rur	n (M.P	rater k	ick) (7-	56, 3:22)									7	0
Jaguars	2	00:21		D.Chark	12 yd. pa	ss fron	n T.Lav	vrence (	J.Lambo kick	) (9-74, 3:01)								7	7
Jaquars	2	00:00		J.Agnew	109 yd. 1	field g	oal ret	urn (kic	k failed, wl)									7	13
Cardinals	3	07:38		M.Prater	34 yď. Fi	eld Go	al (12-	68, 4:4	7)									10	13
Jaquars	3	03:33		J.Robins	on 4 yd. i	run (ki	ck fail	ed, wr)	(8-75, 4:05)									10	19
Cardinals	3	01:21		J.Conner	4 yd. rur	1 (M.P	rater k	ick) (5-	75, 2:12)									17	19
Cardinals	3	00:24		B.Murphy	/29 yd.i	nterce	ption 1	eturn (	M.Prater kick	)								24	19
Cardinals	4	06:49		J.Conner	1 yď. rur	ו (M.P	rater k	ick) (11	-65, 6:52)									31	19
		ARIZON			IALS						JACKS	SON	IVILL	E JA	GUARS				
PASSING		ATT	CP	YDS	SK/YD	TD	LG	INT	RTG	PASSING	ŀ	ATT	СР	YDS	SK/YD	TD	LG	INT	RTG
Kyler Murray		34	28	316	0/0	0	36	1	93.1	Trevor Lawrence		34	22	219	3/17	1	25	2	68.1
TÖTAL		34	28	316	0/0	0	36	1	93.1	TOTAL		34	22	219	3/17	1	25	2	68.1
RUSHING			ATT	YD	s	AVG		LG	TD	RUSHING			ATT	Y	)S	AVG		LG	TD
James Conner			11	4	3	3.9		11	2	James Robinson			15	8	38	5.9		21	1
Chase Edmonds			11	2	6	2.4		7	0	Carlos Hyde			8	4	4	5.5		18	0
Kyler Murray			7	1	9	2.7		9	ĩ	Trevor Lawrence			6	2	27	4.5		10	Ő
Rondale Moore			1		3	3.0		3	0	TOTAL			29	15	9	5.5		21	1
TOTAL			30	9	1	3.0		11	3										
RECEIVING			NO	YDS	5	AVG		LG	TD	RECEIVING			NO	YD	s	AVG		LG	TD
Christian Kirk			7	104		14.9		33	0	Marvin Jones Jr.			6	6	2	10.3		14	0
Chase Edmonds			7	49		7.0		12	Ő	James Robinson			6	4		7.7		13	Ő
A.J. Green			5	112		22.4		36	0	Laviska Shenault Jr.			4	4		12.0		20	Ő
DeAndre Hopkins			3	21		7.0		8	Ő	DJ Chark Jr.			3	4	9	16.3		25	1
Maxx Williams			3	19		6.3		7	õ	Jacob Hollister			2	1		7.5		9	0
Rondale Moore			2	- 1		0.5		3	õ	Luke Farrell			1	-		-1.0		-1	Ő
James Conner			1	10	)	10.0		10	Ő	TOTAL			22	21	9	10.0		25	1

TOP DEFENSE

Damien Wilson

Tyson Campbell

FIELD GOALS

Myles Jack

TOTAL	
TOP DEFENSE	
Jordan Hicks	
Jalen Thompson	
Marco Wilson	

28

тот

12

7

6

AST

5

3

0

316

SOLO

FGM/FGA

7

4

6

1-2

1-2

11.3

SCK

1.0

0.0

0.0

50.0

50.0

PERCENT

36

YDS

11.0

0.0

0.0

0

INT

0

0

RESULTS

(68) 34G

FIELD GOALS Matt Prater TOTAL

Team Statistics	Cardinals	Jaguars
First Downs	23	20
3rd-Down Eff. (Made/Att/Pct)	1/9/11%	2/11/18%
4th-Down Eff. (Made/Att/Pct)	2/2/100%	1/1/100%
Total Net Yards	407	361
Total Plays	64	66
Yards Per Play	6.4	5.5
Rushes/Net Yards	30/91	29/159
Net Passing	316	202
Pass Attempts/Completions	34/28	34/22
Had Intercepted	1	2
Sacked/Yards Lost	0/0	3/17
Punts/Average	5/50.6	6/48.2
Penalties/Yards	7/58	4/40
Fumbles/Lost	1/0	4/2
Possession Time	32:54	27:06

тот

10

9

8

SOLO

FGM/FGA No Field Goals

6

6

6

SCK

0.0

0.0

0.0

PERCENT

AST

4

3

2

YDS

0.0

0.0

0.0

INT

0

0

0

RESULTS

# **2021 GAME SUMMARIES**



## WEEK 4 Arizona Cardinals 37, Los Angeles Rams 20 70,003 SoFi Stadium Cot 3, 2021



Arizona Cardinals ..... 7 17 10 3 37 Los Angeles Rams ..... 10 3 0 7 20

Recap Meeting at SoFi Stadium with matching 3-0 records, the Cardinals hoped to reverse recent history against the Rams, who had won 8 straight in the series. They did just that thanks to a dominating overall effort. QB Kyler Murray was again sensational and completed 24-of-32 passes (75%) for 268 yards and 2 TDs (0 INIs) while the ground game was led by RBs Chase Edmonds (12-120) and James Conner (2 rushing TDs). The defense forced two turnovers that led to AZ touchdowns and kept in check a high-flying LA offense that had been averaging 31.6 points/game. It all added up to a 37-20 win that gave the Cardinals a 4-0 record for the first time since 2012 and 8th time in team history.

The Rams opened the game with a 42-yard FG on the opening drive which was followed by a 3-n-out from AZ. But on the second play of LA's ensuing drive, QB Matthew Stafford threw it deep down the middle where CB Byron Murphy Jr. picked it off at the AZ 13. The Cards moved to the LA 41 and faced a 3rd-n-o from there when Murray launched a pass down the seem to WR A.J. Green who hauled it in for a 41-yard TD. The Rams responded and re-claimed the lead with a 9-play. 75-yard drive that Stafford ended on his 14-yard scoring pass to WR Van Jefferson. But Murray answered by completing all 7 of his pass attempts on the next drive, the last of which was a 14-yard TD pass in traffic to TE Maxx Williams. The next play from scrimmage saw LB Markus Golden force a RB Sony Michel fumble at the line of scrimmage that S Budda Baker recovered at the LA 25. Five plays later, Conner's 1-yard fun the final seconds of the half that made it 24-13.

Prate's 55-yarder capped the opening drive of the third quarter and made it 27-13. It remained that way when Gay missed from 46 yards out on the next drive. Late in the third, a 64-yard, 9-play drive ended with another 1-yard Conner run; the biggest play was a well-executed screen to Maxx Williams that picked up 25 yards to the 8. The next LA drive reached the AZ 1 but the Cards defense stuffed Stafford on a 3rd down sneak and LB Tanner Vallejo knocked down a 4th down pass in the flat to turn it over on downs. Backed up at their own goal-line but leading 34-13 with 12:05 to go, the Cardinals needed to run the ball. They did exactly that – 11 straight times, in fact. The biggest run came on 3rd-n-7 from the AZ 4 when Edmonds ripped off a 54-yard jaunt to the LA 42. The drive – which covered 94 yards and more importantly chewed 8:27 off the clock – ended with Prater's 23-yard FG that made it 37-13. A late Stafford-to-WR Robert Woods TD pass (14 yards) provided the final margin of victory.

#### **SCORING DRIVES**

TEAM Rams Cardinals Cardinals Cardinals Rams Cardinals Cardinals Cardinals Cardinals Cardinals Rams	QTR 1 1 2 2 2 3 3 4 4	<b>TIME</b> 11:18 05:50 00:52 10:44 08:44 03:22 00:04 10:15 01:14 03:38 01:14	M A V M J M M M R R	.Jefferson I.Williams .Conner 1 I.Gay 22 y I.Prater 23 I.Prater 55 .Conner 1 I.Prater 23 .Woods 14	d. Field yd. pass 14 yd. p 14 yd. p yd. run d. Field yd. Fiel yd. Fiel yd. run yd. run yd. Fiel yd. run	5 from K.N pass from (M.Prater Goal (9-4 d Goal (1 d Goal (1 (M.Prater d Goal (1	Murray (M. M.Stafford K.Murray ( kick) (5-2 8, 3:19) 7-70, 3:18 0-38, 4:45 kick) (9-6 2-94, 8:27	d (M.Gay kií M.Prater ki 1, 1:51) 3) 5) 4, 5:09) 7)	(6-87, 3:07) :k) (9-75, 4:58) :k) (11-75, 5:08) (9-75, 2:24)						AR 0 7 14 21 24 27 34 37 37	3 3 10 10 10 13 13 13
PASSING		ARIZON	AAC CP		ALS SK/YD	TD L	.G INT	RTG	PASSING	LOS AI ATT	NGE CP	LES RA	<u>MS</u> SK/YD	TD	LG IN	IT RTG
Kyler Murray TOTAL		32 32	24 24 24	268 268	3/19 3/19 3/19	2 4 2 41	1t 0	120.3 120.3	Matthew Stafford TOTAL	41 <b>41</b>	26 26	280 280	0/0 <b>0/0</b>	2 2 2	35	1 89.5 1 89.5
RUSHING Chase Edmonds James Conner Kyler Murray Rondale Moore Colt McCoy TOTAL			ATT 12 18 6 2 2 40	YDS 120 50 39 -2 216	) ) ) 2	AVG 10.0 2.8 6.5 4.5 -1.0 5.4	LG 54 10 18 10 -1 54	<b>TD</b> 0 2 0 0 0 2	RUSHING Darrell Henderson Jr. Matthew Stafford Sony Michel TOTAL		ATT 14 6 3 23	<b>YDS</b> 89 21 11 <b>121</b>		AVG 6.4 3.5 3.7 <b>5.3</b>	LG 15 8 9 15	<b>TD</b> 0 0 0 <b>0</b> <b>0</b>
RECEIVING A.J. Green Maxx Williams DeAndre Hopkins Chase Edmonds Rondale Moore James Conner Christian Kirk TOTAL			NO 5 4 4 3 2 1 <b>24</b>	YDS 67 66 67 19 28 16 5 <b>268</b>		AVG 13.4 13.2 16.8 4.8 9.3 8.0 5.0 11.2	LG 41t 25 25 9 16 9 5 <b>41T</b>	<b>TD</b> 1 0 0 0 0 0 2	RECEIVING Van Jefferson Cooper Kupp Darrell Henderson Jr. Robert Woods Tyler Higbee Johnny Mundt DeSean Jackson TOTAL		NO 5 5 4 1 1 26	<b>YDS</b> 90 64 27 48 36 9 6 <b>280</b>		AVG 15.0 12.8 5.4 12.0 9.0 9.0 6.0 <b>10.8</b>	LG 22 35 13 18 18 9 6 35	<b>TD</b> 1 0 1 0 0 0 0 <b>2</b>
<b>TOP DEFENSE</b> Jalen Thompson Jordan Hicks Marco Wilson				<b>SOLO</b> 5 6 6	<b>AST</b> 5 2 2	<b>SCK</b> 0.0 0.0 0.0	<b>YDS</b> 0.0 0.0 0.0	<b>INT</b> 0 0 0	<b>TOP DEFENSE</b> Taylor Rapp Sebastian Joseph-Day Jordan Fuller			<b>SOLO</b> 6 7 5	<b>AST</b> 6 1 2	SCK 0.0 1.0 0.0	0. 3.	) () ) ()
FIELD GOALS Matt Prater TOTAL			FGM/	FGA 3-3 <b>3-3</b>		ENT 00.0 00.0		<b>RESULTS</b> 55G, 23G	FIELD GOALS Matt Gay TOTAL			<b>FGA</b> 2-3 <b>2-3</b>		ENT 6.7 6.0	42G,	<b>RESULTS</b> 22G, 46WR
				4th-Dow Total Ne Total Pla Yards Pe Rushes/ Net Pass	wns n Eff. (M rn Eff. (N t Yards ays rr Play Net Yard sing empts/C ercepted Yards Lo verage s/Yards	lade/Att/ lade/Att/ s ompletion	'Pcť)		Cardinals 27 8/13/62% 0/0/0% 465 75 6.2 40/216 249 32/24 0 3/19 2/44.0 7/63 1/0	6/11/5 0/1/0 4 23/1 2 41/ 0 1/33 5/	24 5% 0% 01 64 5.3 21 80 26 1 26 1 0/0					

35:10

24:50

Possession Time

Rushes/Net Yards

Had Intercepted

Punts/Average

Penalties/Yards

Possession Time

Fumbles/Lost

Sacked/Yards Lost

Pass Attempts/Completions

Net Passing



# WEEK 5 San Francisco 49ers 10, Arizona Cardinals 17 62,716 📕 State Farm Stadium 📕 Oct 10, 2021



San Francisco 49ers ..... 0 10 0 7 3 Arizona Cardinals ..... 7 3 7 17 0

#### Recap

The Cardinals remained the NFL's only undefeated team and improved to 5-0 for the first time since 1974 (5th time ever) with a 17-10 division win over the 49ers at State Farm Stadium. While the offense's gaudy numbers generated most of the attention in the season's first four games, Arizona's defense was clearly the difference in this one. That unit held San Fran scoreless for nearly three quarters and stopped the Niners four times on 4th down throughout the game, including a pivotal goal-line play on 4th-n-1 in the second quarter. As usual when these two teams meet, it was a physical affair and the 49ers were within 3 late before WR DeAndre Hopkins made a series of game-changing plays to secure the victory. He also made history when his first catch of the afternoon gave him the most receptions ever by an NFL player before the age of 30.

San Fran rookie QB Trey Lance made his first career start and on the game-opening drive he marched the 49ers into AZ territory before All-Pro safety Budda Baker's interception halted the threat. Cards QB Kyler Murray then led an 8-play, 66-yard drive completing 3-of-3 passes for 28 yards before rookie WR Rondale Moore's 26-yard run took it to the 1. RB James Conner punched it in from there to put AZ up 7-o. The next San Fran series saw the Niners reach the AZ 34 where they faced a 4th-n-2; they went for it but rookie LB Zaven Collins stopped a Lance run to turn it over on downs. The next 49ers possession was a long one as they moves of 93 yards in 12 plays before facing a 4th-n-goal at the 1. On what would be the play of the game, Lance scrambled to his right and angled toward goal-line with a full head of steam; he was met first by LB Isaiah Simmons and then by LB Tanner Vallejo and the collision kept him short of the end zone. On the ensuing series, Moore made an amazing, toe-tapping catch along the Cardinals sideline for a 33-yard gain; that led to a 21-yard Matt Prater FG that gave AZ a 10-0 lead it took into halftime.

The third quarter was scoreless until the 1:42 mark when WR Deebo Samuel's 13-yard TD run put the 49ers on the board and pulled them to within 3 at 10-7. On their next possession, San Fran reached the AZ 48, again faced a 4th-n-1, again went for it, and again was turned away. With Lance in shotgun, FB Kyle Juszczyk went in motion and stepped behind the center; he took the snap and tried to sneak it for the first down but DL Zach Allen stuffed him for no gain. Two plays later, though, AZ turned it back on a fumble by RB Chase Edmonds near midfield. Trailing by just 3, the Niners took over at their own 46 with 8:39 to go. Once again, the Cardinals defense occasion on 4th down. This time it was 4th-n-4 at the AZ 48 when Lance's pass downfield was knocked down at the line by DL JW JW att. Four plays later from the SF 39, Murray rolled to his left and lofted a cross-field pass that Hopkins lept to snag at the 9 for a 30-yard gain. On the next snap, Murray put it up for Hopkins just inside the gaal line and despite tight coverage from CB Josh Norman, Hopkins somehow got both hands on it for a 9-yard TD that made it 17-7. The Niners quickly added a 47-yard Joey Slye FG to pull within 7 with 4:12 to go. The Cards needed a couple first downs to avoid giving the ball back to san Fran and they qot them. The first was on an 11-yard catch near the sideline by Hopkins who smartly went down immediately to keep the clock moving. Conner then ripped off runs of 8 and 4 yards that enabled AZ to salt the game away. The victory did come at a cost as several players exited with injuries, most notably TE Maxx Williams who suffered a serious knee injury in the 2nd quarter.

								9		G DRIVES								
<b>TEAM</b> Cardinals Cardinals 49ers Cardinals 49ers	<b>QTR</b> 1 2 3 4 4	<b>TIME</b> 09:02 05:27 01:42 05:13 04:12		M.Prater D.Samue	1 yd. r 21 yd. l 13 yd. 1s 9 yd.	Field G run (J pass fi	oal (1 .Slye rom K.	kick) (8 4-96, 5 kick) (6 Murray	8-66, 3:44) :59) -59, 3:28) (M.Prater k	ick) (5-52, 2:36)							SF 0 0 7 7 10	<b>ARI</b> 7 10 10 17 17
49013				5CO 49	5		1 (0 4	5, 1.01)			ARIZOI						10	
PASSING	34	ATT	CP		SK/YD	TD	LG	INT	RTG	PASSING	ATT	CP	YDS	SK/YD	TD	LG	INT	RTG
Trey Lance		29	15	192	2/6	0	26	1	58.4	Kyler Murray	31	22	239	2/29	1	33	0	104.1
TOTAL		29	15	192	2/6	0	26	1	58.4	TOTAL	31	22	239	2/29	1	33	0	104.1
RUSHING		AT		YDS		AVG		LG	TD	RUSHING		ATT		DS	AVG		LG	TD
Trey Lance			16	89		5.6		15	0	Rondale Moore		3		38	12.7		26	0
Elijah Mitchell Deebo Samuel			9 1	43 13		4.8 13.0		14 13t	0 1	James Conner Chase Edmonds		10 6		29 15	2.9 2.5		8 5	1
Trey Sermon			1	15		7.0		7	0	Christian Kirk		0		15	11.0		5 11	0 0
Kyle Juszczyk			1	, 0		0.0		0	0	Kyler Murray		7		1	0.1		10	0
TOTAL		2		152		5.4		15	ĩ	TOTAL		27	ġ	94	3.5		26	ĭ
RECEIVING		N	0	YDS		AVG		LG	TD	RECEIVING		NO	YC	S	AVG		LG	TD
Deebo Samuel			3	58		19.3		26	0	DeAndre Hopkins		6		37	14.5		30	1
Kyle Juszczyk			3	35		11.7		18	0	Rondale Moore		5		59	11.8		33	0
Brandon Aiyuk			2	32		16.0		26	0	Christian Kirk		5		9	7.8		9	0
Ross Dwelley			2	25		12.5		13	0	Chase Edmonds		3		9	6.3		10	0
Elijah Mitchell Mohamed Sanu			2 2	19 19		9.5 9.5		14 13	0	Maxx Williams A.J. Green		1 1	-	4	14.0 13.0		14 13	0
Charlie Woerner			2 1	19		9.5 4.0		4	0	James Conner		1		.3 8	8.0		8	0 0
TOTAL		1		192		12.8		26	0	TOTAL		22	23		10.9		33	1
TOP DEFENSE		тот	:	SOLO	AST	SCI	к	YDS	INT	TOP DEFENSE	то	т	SOLO	AST	S	ск	YDS	INT
Fred Warner		9		7	2	0.	0	0.0	0	Jalen Thompson		6	6	0	0	.0	0.0	0
Jaquiski Tartt		7		3	4	0.		0.0	0	Budda Baker		6	5	1		.0	0.0	1
Jimmie Ward		7		3	4	0.	0	0.0	0	Antonio Hamilton		6	4	2	0	.0	0.0	0
FIELD GOALS Joey Slye			FGM/	/ <b>FGA</b> 1-1	Р	ERCEN 100.0		R	ESULTS 47G	FIELD GOALS Matt Prater		FGM	/FGA 1-2	PI	ERCEN1 50.0			<b>RESULTS</b> G, 61WR
TOTAL				1-1		100.0				TOTAL			1-2		50.0			0, 01
				Team 3	Statis	stics				49ers	Cardina	ls						
				First Dow 3rd-Down		ado /^+	+ /D_+			19 3/11/27%	3/10/3	20						
				4th-Down						3/11/2/% 1/5/20%	3/10/3							
				Total Net				,		338		304						
				Total Play	/S					59		60						
				Yards Per						5.7	07	5.1						

186

1

2/6

29/15

2/48.5

7/60

0/0

31:54

28/152

210

0

27/94

31/22

2/29

6/62

4/128:06

4/51.3

# **2021 GAME SUMMARIES**



## WEEK 6 Arizona Cardinals 37, Cleveland Browns 14 67,431 FirstEnergy Stadium Cct 17, 2021



Arizona Cardinals ..... 7 7 7 37 16 Cleveland Browns ..... 0 14 14 0 0

#### Recap

In the days leading up to their Week 6 showdown vs. the Browns in Cleveland, the Cards were dealt a series of unprecedented and daunting challenges. The team was already without TE Maxx Williams and All-Pro center Rodney Hudson due to injuries suffered in the previous week's game. A series of positive COVID tests then forced several others to miss the game including Pro Bowl pass rusher Chandler Jones and defensive linemen Zach Allen and Corey Peters, not to mention head coach Kliff Kingsbury and QBs coach Cam Turner.

Despite that adversity, the rest of the staff and players banded together and delivered a dominant effort to take down the Browns. Despite missing its play-caller and starting center, the Arizona offense scored on all five of its 1st half possessions to take an early lead and never looked back. The Cards ultimately earned a 37-14 win that upped the team's record to 6-0 – the franchise's best since 1974. The offense was led by QB Kyler Murray, who matched a career-best with four TD passes, including 2 to WR DeAndre Hopkins, Against a Cleveland offense that had been averaging 28.4 points per game, the AZ defense pitched a 2nd half shut-out and sacked QB Baker Mayfield 5 times; LBs Markus Golden and Jordan Hicks each had a pair of sacks while DL J.J. Watt recorded his first as a Cardinal and it also caused a pivotal turnover.

Arizona opened the scoring on its first offensive series. A RB Chase Edmonds run not only converted a 3rd-n-6 but gained 40 yards to the CLE 30. On a subsequent 3rd-n-7. Christian Kirk hauled in a 15-yard reception to the 12 but after an errant snap, the Cards faced a 3rd-n-19 at the 21. Murray bought time in the pocket before firing a strike to Kirk at the left side of the end zone to make it 7-0. The Browns then marched into AZ territory and decided to go for it on 4th-n-3 at the AZ 13; Hicks shot through the middle and sacked Mayfield to turn it over on downs. The Cards then moved 78 yards in 11 plays on a drive aided by 2 pass interference calls against CB Denzel Ward covering Hopkins and a pair of personal fouls by DJ Malik Jackson. They hit paydit to 3rd-n-goal at the 13 when Murray found Hopkins near the 10 and the WR juve 3 defenders sen route to the end zone. Two snaps later, Golden sacked Mayfield causing a fumble that DL Michael Dogbe recovered at the CLE 18 and K Matt Prater's subsequent 36-yard F0 put AZ up 17-0. On the 3rd play of the ensuing drive, CB Robert Alford intercepted Mayfield and that takeaway also led to a Prater FG, this one a 51-yarder that made it 20-0. With 5:06 to go in the half, the Browns made it 20-7 when WR Donovan People-Jones ended an 8-play, 75-yard drive with his 11-yard TD catch. A 33-yard Hopkins catch on the next possession was instrumental in setting up another Prater FG and that 33-yard kick made it 23-7 with 43 seconds left before intermission. That was enough time for Cleveland to deliver a gut punch; with :03 left and at his own 43, Mayfield heaved a Hail Mary pass and Peoples-Jones came down with it in the end zone to make it 23-14.

But any chance that the Browns had of carrying that momentum in the 2nd half was quickly extinguished by the AZ defense. Cleveland's first series was a 3-n-out that included sacks by both Golden and Hicks. The next one ended when Watt took down Mayfield and forced a fumble that LB Devon Kennard recovered at the AZ 46. After 2 incompletions, a WR AJ Green catch picked up 34 yards on 3rd-n-10 and Murray would end the drive when he found Hopkins all alone in the back of the end zone for a 9-yard TD. Trailing 30-14, the Browns advanced to the AZ 7 with 12:12 left and went for it on 4th-n-4 from three. It again failed, this time when Alford broke up a pass intended for WR Odell Beckham Jr. The Cardinals then moved 79 yards – 40 of which came via 6 RB James Conner runs – before a 14-yard Murray-to-Green TD provided the game's final score.

#### SCORING DRIVES

TEAM	QTR	TIME		RING PLAY						IG DRIVES							ARI	CLE
Cardinals	1	08:34	C.Kir	k 21 yd. p	ass fron	n K.Mur	ray (N	1.Prater	kick) (9-7	4, 5:00)							7	0
Cardinals	2	14:49							rater kick)	(11-78, 4:41)							14	0
Cardinals	2	13:02		ater 36 yd													17	0
Cardinals	2	09:24		ater 51 yd													20	0
Browns	2 2	05:06							eld (C.McLa	ughlin kick) (8-75, 4:18)							20 23	7 7
Cardinals	2	00:43 00:00		ater 33 yd													23	/ 14
Browns	2	00:00								ughlin kick) (5-75, 0:43)							30	14 14
Cardinals	5 4	02:50								8-54, 3:30)							30	14 14
Cardinals	4					om K.M	lurray	(M.Prat	er кіск) (1	1-93, 7:18)							57	14
BACCING		ARIZO									CLEVE		-					
PASSING		ATT	CP		SK/YD	TD	LG	INT	RTG	PASSING	ATT	CP	YDS	SK/YD	TD	LG	INT	RTG
Kyler Murray		30	20	229	2/21	4	34	0	129.0	Baker Mayfield	28	19	234	5/23	2	57t	1	102.4
TOTAL		30	20	229	2/21	4	34	0	129.0	Case Keenum	3	1	6	0/0	0 2	6	0	42.4
										TOTAL	31	20	240	5/23	2	57T	1	96.2
RUSHING			ATT	YDS		AVG		LG	TD	RUSHING		ATT	YI	S	AVG		LG	TD
James Conner			16	71		4.4		16	0	Kareem Hunt		14	(	i6	4.7		17	0
Chase Edmonds			4	46		11.5		40	0	Baker Mayfield		3		8	2.7		4	0
Jonathan Ward			4	14		3.5		7	0	D'Ernest Johnson		1		2	2.0		2	0
Rondale Moore			3	10		3.3		5	0	Anthony Schwartz		1		-3	-3.0		-3	0
Kyler Murray			7	6		0.9		4	0	TOTAL		19	7	3	3.8		17	0
Colt McCoy			3	-3		-1.0		-1	0									
TOTAL			37	144	•	3.9		40	0									
RECEIVING			NO	YDS		AVG		LG	TD	RECEIVING		NO	YD		AVG		LG	TD
A.J. Green			5	79		15.8		34	1	Odell Beckham Jr.		5	7		15.8		25	0
Christian Kirk			5	75		15.0		21t	1	Donovan Peoples-Jones		4	10		25.3		57t	2
DeAndre Hopkins	S		3	55		18.3		33	2	Kareem Hunt		3	1		4.0		5	0
Rondale Moore			3	16		5.3		10	0	Demetric Felton Jr.		2	1		7.0		10	0
Chase Edmonds			3	4		1.3		5	0	Anthony Schwartz		2	1		5.5		6	0
James Conner			1	0		0.0		0	0	D'Ernest Johnson		1			7.0		7	0
TOTAL			20	229		11.5		34	4	David Njoku		1		5	6.0		6	0
										Johnny Stanton IV		1		5	6.0		6	0
										Austin Hooper		1		í.	4.0		4	0
										TOTAL		20	24	)	12.0		57T	2
TOP DEFENSE		т		SOLO	AST	SC		YDS	INT	TOP DEFENSE	т	ОТ	SOLO	AST	SC		YDS	INT
Byron Murphy Jr			6	5	1	0.		0.0	0	Anthony Walker Jr.		9	6	3	0.		0.0	0
Isaiah Simmons			6	5	1	0.		0.0	0	Jeremiah Owusu-Koramoah		8	5	3	0.		0.0	0
Jalen Thompson			6	5	1	0.	.0	0.0	0	Troy Hill		7	6	1	0.	0	0.0	0
FIELD GOALS			FGM/			CENT			RESULTS	FIELD GOALS			M/FGA		PERCEN	т	R	ESULTS
Matt Prater				3-3		00.0		36G, 5	1G, 33G		1	No Fiel	d Goals					
TOTAL				3-3	1	00.0												
		Tean	n Stati	istics				Cardi	nals	Browns								
		First Do	owns						24	16								
		3rd-Do	wn Eff. (I	Made/Att/Pct)					15/53%	3/10/30%								
		4th-Do Total N	wn Eff. (I Iet Yards	Made/Att/Pct)				1/	1/100% 352	1/4/25% 290								
		Total P	lays						69	55								
		Yards F Rushes	Per Play /Net Yard	ls					5.1 37/144	5.3 19/73								
		Not Par							208	217								

208

30/20 0 2/21

2/50.5 5/45 4/0

34:39

217 31/20

5/23

2/53.0 9/88 2/2

25:22

Rushes/Net Yards Net Pass Attempts/Completions Had Intercepted Sacked/Yards Lost Punts/Average Penalties/Yards Fumbles/Lost Possession Time







Houston Texans ...... 2 3 0 0 5 Arizona Cardinals ..... 0 17 7 7 31

Recap The Cardinals remained the NFL's only unbeaten team and improved to 7-0 for just the 2nd time in franchise history (1974) with a 31-5 home victory over the Houston Texans. The defense was exceptional, allowing a season-low 3.3 yards per play, no touchdowns and surrendering just 5 points. LB Markus Golden led that effort with 2.0 sacks and a forced fumble. After a one-week absence due to COVID, head coach Kliff Kingsbury was cleared to return the morning of the game. TE Zach Ertz – acquired via trade 9 days earlier – made his Cardinals debut and finished with 3 catches for 66 yards and a TD. Two of the best Texans ever – WR DeAndre Hopkins & DL JJ Watt – played against their old team for the first time. Hopkins had a game-high 7 catches for 53 yards and a TD while Watt was part of a defense that allowed Houston's offense no deeper than the AZ 35. QB Kyler Murray continued his torrid pace, completing 71.4% of his passes for 261 yards, 3 TDs and a passer rating of 121.3.

The visitors took an early 5-0 lead thanks to a safety and field goal in a 3-minute stretch late in the first guarter before Arizona scored 31 unanswered. With 3:06 to go in the first guarter, a Texans punt backed the Cards up to their own 2. On the first play thereafter, Murray kept it on a designed run. Officials missed an apparent facemask foul on LB Jacob Martin who kept Murray in the end zone for a safety. Houston then took over at its own 40 after the free kick and moved 25 yards before K Ka'mi Fairbains' 53-yard FG on the first guarter bag of the scond guarter made it 5-0. The next series saw the Cards offens reach the HOU 24 and on 4th-n-3 from there, Kingsbury chose to go for it. Murray moved the chains with a 14-yard completion to WR Christian Kik and ultimately ended the drive with a 1-yard TD toss to Hopkins. The ensuing Texans possession reached the AZ 43 before Golden ended it with his sack, forced fumble and fumble recovery near midfield. The Cards score at 2rd -n-23 from the HOU 24 shore Murray alunched a 41-yard strike down the right sideline to WR A.J. Green at the 4. Two plays later Murray hit Kirk with a 5-yard TD pass that made it 14-5 with 2:45 to go in the half. K Matt Prater's 31-yard FG in the closing seconds of the quarter made it 17-5 at intermission.

After the Texans opened the third quarter with a 3-n-out, Murray would lead another long TD drive. This time he completed 5-of-5 passes for 85 yards, the last of which was a 47-yard catch-and-run by Ertz. It was the TE's longest career touchdown and made him the first player in NFL history with TD receptions in consecutive weeks of a season for different teams. The next series saw Murray's streak of attempts without an INT end at 134 on a pick by Stonie Johnson but the defense responded with another 3-n-out. Early in the fourth, the Cards provided the game's final points when RB James Conner capped a 7-play, 63-yard drive with his 18-yard scoring run. That TD took it to 31-5 and made it the first game in NFL history decided by that score.

								5	CORIN	G DRIVES							
TEAM Texans Cardinals Cardinals Cardinals Cardinals Cardinals Cardinals	<b>QTR</b> 1 2 2 2 2 3 4	TIME 02:58 14:55 09:01 02:45 00:05 07:58 10:22	K.Mu K.Fai D.Ho C.Kirl M.Pra Z.Ertz	rbairn pkins 1 k 5 yd. ater 31 z 47 yd	ckled in 53 yd. 1 yd. pa pass fi yd. Fie 1. pass	Field Go ass from rom K.M eld Goal from K.	oal (5- n K.Mu Iurray I (8-61 Murray	25, 3:0 rray (M (M.Pra , 1:32) y (M.Pr	l.Ýrater kick ter kick) (6	.) (14-75, 5:54) -49, 2:58)						HOU 2 5 5 5 5 5 5 5 5	<b>ARI</b> 0 7 14 17 24 31
		HOUST									ARIZO						
<b>PASSING</b> Davis Mills <b>TOTAL</b>		ATT 32 32		35	5K/YD 2/17 2/17 2/17	TD 0 0	LG 22 22	INT 0 0	<b>RTG</b> 79.6 <b>79.6</b>	PASSING Kyler Murray TOTAL	ATT 28 28	20	YDS 261 <b>261</b>	SK/YD 4/36 4/36	TD L 3 47 3 47	t 1	RTG 121.3 121.3
RUSHING David Johnson Mark Ingram II Phillip Lindsay TOTAL			11 7 6 2 15	YDS 25 9 8 42		AVG 3.6 1.5 4.0 <b>2.8</b>		LG 13 4 13	TD 0 0 0 0	RUSHING Chase Edmonds James Conner Kyler Murray Eno Benjamin Jonathan Ward Zach Ertz Colt McCoy TOTAL		ATT 15 10 6 2 1 1 2 37	6	54 .0 7 7 4	AVG 5.4 6.4 1.7 3.5 7.0 4.0 -0.5 <b>4.6</b>	LG 16 18t 7 8 7 4 0 18T	<b>TD</b> 0 1 0 0 0 0 0 1
RECEIVING David Johnson Brandin Cooks Mark Ingram II Danny Amendola Pharaoh Brown Nico Collins Jordan Akins TOTAL			10 5 3 3 2 2 23	YDS 27 21 18 17 11 28 13 135		AVG 5.4 4.2 6.0 5.7 3.7 14.0 6.5 <b>5.9</b>		LG 10 18 10 10 5 22 8 22	<b>TD</b> 0 0 0 0 0 0 0 0 0 0 0	RECEIVING DeAndre Hopkins Christian Kirk Zach Ertz A.J. Green Rondale Moore Chase Edmonds TOTAL		NO 7 4 3 2 1 20	<b>YD</b> 5 5 6 1 <b>26</b>	3 0 6 6 7 9	AVG 7.6 12.5 22.0 22.0 8.5 9.0 13.1	LG 15 19 47t 41 16 9 <b>47T</b>	<b>TD</b> 1 1 0 0 0 <b>3</b>
<b>TOP DEFENSE</b> Lonnie Johnson Jr. Christian Kirksey Justin Reid		<b>TOT</b> 9 8 7		.0 6 4 4	<b>AST</b> 3 4 3	<b>SCH</b> 0.0 0.0 0.0	)	YDS 0.0 0.0 0.0	<b>INT</b> 1 0 0	<b>TOP DEFENSE</b> Isaiah Simmons Marco Wilson Jalen Thompson	т	<b>0T</b> 7 5 5	<b>SOLO</b> 4 5 4	<b>AST</b> 3 0 1	SCK 0.0 0.0 0.0	<b>YDS</b> 0.0 0.0 0.0	<b>INT</b> 0 0 0
<b>FIELD GOALS</b> Ka'imi Fairbairn <b>TOTAL</b>			FGM/FG/ 1- 1-1	1	Р	ERCENT 100.0 100.0	)	R	<b>ESULTS</b> 53G	FIELD GOALS Matt Prater TOTAL		FG	M/FGA 1-1 <b>1-1</b>		PERCENT 100.0 100.0		RESULTS 31G
			Firs 3rd 4th Tot Yar Rus Net Pas Hac Sac Pur Per Fun	st Down -Down al Net al Play ds Per shes/Net Passir s Atter d Inter	Eff. (M Eff. (M Yards 's Play et Yards mpts/Cu cepted ards Los erage /Yards Lost	lade/At lade/At s ompleti	ť/Pcť)			<b>Texans</b> 8 2/13/15% 0/2/0% 160 49 3.3 15/42 118 32/23 0 2/17 7/49.1 8/80 1/1 25:57	37/ 28 4/- 7	24 50%					



#### WEEK 8 Green Bay Packers 24, Arizona Cardinals 21 63.696 📕 State Farm Stadium 📕 Oct 28, 2021



Green Bay Packers ..... 0 7 24 10 7 Arizona Cardinals ..... 7 7 7 21 0

Recap On a Thursday night at State Farm Stadium, the Cardinals suffered defeat for the first time after starting the season 7-0 and it came in heartbreaking fashion. With 4:46 to go and leading by 3, the Packers had a 1st-n-goal at the AZ 1-yard line before the AZ defense rose to the occasion and forced them to turn it over on downs. OB Kyler Murray and the Cards offense then moved 94 yards in 11 plays and were at the GB 5 with 15 left. However on 2nd-n-goal from there, a miscommunication between Murray and WR A.J. Green resulted in CB Rasul Douglas' end zone INT that sealed the 24-21 decision and moved the Packers to 7-1 on the season. Green Bay enjoyed a time of possession advantage of over 12 minutes and also benefitted from a 3-0 edge in turnovers, each of which was costly for the Cards.

The game's first big play came from Arizona's offense on its 2nd possession. On 3rd-n-9 from his own 38, Murray connected with WR DeAndre Hopkins on a deep ball down the left sideline that he took into the end zone. However, officials flagged Hopkins for a rare facemask infraction and it resulted in a completion to the GB 21 rather than a TD. That would have to wait until four plays later when RB Chase Edmonds – lined up in Wildcat – took a direct snap and ran for an 11-yard score that made it 7-0. Green Bay answered with a long drive both in terms of plays (14) and time (8:23) and RB Aaron Jones capped it with his game-tying 2-yard TD run early in the 2nd quarter. Later in that quarter, a mishandled punt by WR Rondale Moore gave Green Bay possession at the AZ 3. However the Cardinals defense surrendered zero yards on the next 3 plays and K Mason Crosby's 21-yard FG gave the Packers a 10-7 lead they took into halftime.

On the 3rd play of the 3rd quarter, Green Bay S Henry Black INI'd a Murray pass that deflected off Moore's hand and the Packers offense again benefitted from a short field, this time taking over at the AZ 14. QB Aaron Rodgers converted a 4th-n-3 from the 7 with a 5-yard completion and then put Green Bay up 17-7 with a 2-yard TD toss to WR Randall Cobb. The Cardinals needed to answer, and they did on the next drive as Murray completed 8-of-10 passes for 72 yards. Big plays included his 7-yarder to WR Antoine Wesley 4th-n-4 at the AZ 47 that kept the drive alive, an 11-yarder to Hopkins and a 12-yard catch by IE Zach Erzt that took it to the 2. One play later, RB James Conner punched it in to trim GS's lead to 17-14. The Packers came right back with a 12-yard 17-yard drive and Cobb's 6-yard TD reception on the first play of the 4th quarter made it a 10-point game again. The Cards again narrowed it to 3 thanks to an 11-play, 75-yard drive that Conner ended with his 2nd rushing TD of the game, this one from 9 yards out. Leading 24-21, the Packers took over at their own 25 with 10:45 to go. With 4:46 left, they had advanced to the AZ 3 when a pass interference penalty gave them a 1st-n-goal at the 1. On the next play, Jones was a awarded a rushing TD but replay reversed it. Ultimately GB went for it on 4th-n-goal from the 1 Boevon Kennard knocked down Rodgers' attempt to give his offense the ball back. AZ took over at the 3 on 1 with 3:23 to play and down 3. A 23-yard completion to GFs (47. A 22-yard Chase Edmonds reception moved the Cards to the 18 and 3 plays later they were at the 5 before Douglas' takeaway ended it.

#### **SCORING DRIVES**

TEAM	QTR	TIME		SCORING	PLAY												GB	ARI
Cardinals	1	06:17		C.Edmon	ds 11 yd.	run (M	I.Prate	r kick)	(7-63, 3:43								0	7
Packers	2	12:54		A.Jones	2 vd. run	(M.Cro	sby ki	ck) (14-	75, 8:23)	,							7	7
Packers	2	06:24		M.Crosby	21 vd. Fi	ièld Go	al (4-0	), 0:19)	. ,								10	7
Packers	3	11:37		R.Cobb 2	vd. pass	from A	∖a.Rod	aers (Á	.Crosby kic	k) (5-14, 2:16)							17	7
Cardinals	3	06:22							-81, 5:15)								17	14
Packers	4	14:56								k) (12-91, 6:26)							24	14
Cardinals	4	10:45							-75, 4:11)								24	21
		GREEN	BAY	PAC	ERS						ARIZON		ARDI	NALS				
PASSING		ATT	СР	YDS	SK/YD	TD	LG	INT	RTG	PASSING	ATT	СР	YDS	SK/YD	TD	LG	INT	RTG
Aaron Rodgers		37	22	184	1/0	2	33	0	90.4	Kyler Murray	33	22	274	2/14	0	55	2	67.0
TOTAL		37	22	184	1/0	2	33	0	90.4	TÖTAL	33	22	274	2/14	0	55	2	67.0
RUSHING			ΑΤΤ	YD	s	AVG		LG	TD	RUSHING		ATT	YD	s .	AVG		LG	TD
AJ Dillon			16	7	8	4.9		12	0	Chase Edmonds		7	3	0	4.3		11t	1
Aaron Jones			15	5	9	3.9		16	1	James Conner		5	2	2	4.4		9t	2
Amari Rodgers			1	1	1	11.0		11	0	Kyler Murray		6	2	1	3.5		9	0
A D. I			~		•	4 5		,		District Marian		~			~ -		~	

Adron Jones	15	59		5.9	10	1	James Conner	5	22		4.4	91	2
Amari Rodgers	1	11		11.0	11	0	Kyler Murray	6	21		3.5	9	0
Aaron Rodgers	2	3		1.5	4	0	Rondale Moore	2	1		0.5	2	0
TOTAL	34	151		4.4	16	1	TOTAL	20	74		3.7	11T	3
RECEIVING	NO	YDS		AVG	LG	TD	RECEIVING	NO	YDS		AVG	LG	TD
Aaron Jones	7	51		7.3	19	0	A.J. Green	5	50		10.0	23	0
Juwann Winfree	4	30		7.5	12	0	Christian Kirk	4	46		11.5	29	0
Robert Tonyan	3	49		16.3	33	0	Zach Ertz	4	42		10.5	20	0
Randall Cobb	3	15		5.0	7	2	Chase Edmonds	3	39		13.0	22	0
Josiah Deguara	2	20		10.0	12	0	Rondale Moore	3	24		8.0	9	0
Equanimeous St. Brown	2	12		6.0	7	0	DeAndre Hopkins	2	66		33.0	55	0
Amari Rodgers	1	7		7.0	7	0	Antoine Wesley	1	7		7.0	7	0
TOTAL	22	184		8.4	33	2	TOTAL	22	274	:	12.5	55	0
TOP DEFENSE	тот	SOLO	AST	SCK	YDS	INT	TOP DEFENSE	тот	SOLO	AST	SCK	YDS	INT
Rasul Douglas	9	9	0	0.0	0.0	1	Jordan Hicks	12	7	5	0.0	0.0	0
De'Vondre Campbell	7	4	3	1.0	4.0	0	Jalen Thompson	10	4	6	0.0	0.0	0
Eric Stokes	6	5	1	0.0	0.0	0	Budda Baker	7	6	1	0.0	0.0	0
FIELD GOALS	F	GM/FGA	Р	ERCENT	RI	ESULTS	FIELD GOALS	FG	M/FGA	PE	RCENT	R	ESULTS
Mason Crosby		1-1		100.0		21G		No Fie	ld Goals				
TOTAL		1-1		100.0									

Team Statistics	Packers	Cardinals
First Downs	24	22
3rd-Down Eff. (Made/Att/Pct)	6/14/43%	4/10/40%
4th-Down Eff. (Made/Att/Pct)	2/4/50%	2/2/100%
Total Net Yards	335	334
Total Plays	72	55
Yards Per Play	4.7	6.1
Rushes/Net Yards	34/151	20/74
Net Passing	184	260
Pass Attempts/Completions	37/22	33/22
Had Intercepted	0	2
Sacked/Yards Lost	1/0	2/14
Punts/Average	3/51.3	3/55.3
Penalties/Yards	7/60	7/59
Fumbles/Lost	2/0	2/1
Possession Time	37:35	22:25

Fumbles/Lost

Possession Time



# WEEK 9 Arizona Cardinals 31, San Francisco 49ers 17 59,012 📕 Levi's Stadium 📕 Nov 7, 2021



Arizona Cardinals ..... 14 3 14 0 31 San Francisco 49ers ..... 0 7 7 3 17

Recap A depleted Cardinals team headed to San Francisco for a Week 9 divisional showdown vs. the 49ers. Arizona was missing its MVP-candidate QB Kyler Murray (ankle) and All-Pro WR DeAndre Hopkins (hamstring) as well as starting WR A.J. Green and three assistants due to COVID. Then on the 1st offensive play of the afternoon, the Cards lost starting RB Chase Edmonds with an ankle injury. Despite all that, they would post a decisive 31-17 road win thanks to an amazing team effort. With back-up QB colt McCoy under center, the Cards would score on five straight possessions (1D, TD, FG, TD, TD) to build a 31-7 lead. McCoy completed a career-high 47.7% of his 26 passes – the 2nd-best single-game performance in team history – for 249 yards with a TD and no turnovers. RB James Conner gained 173 yards from scrimmage (96 rushing & 77 receiving) and his 3 TDs (2 rushing/1 receiving) gave him an NFL-best 11 for the season. LB Markus Golden notched a career-high sol, while LB Chandler Jones became the franchise's all-time leader in career sacks thanks to his takedown of QB Jimmy Garoppolo. AZ enjoyed a 3-0 advantage in takeaways and 13:35 edge in time of possession while out-rushing San Fran 163 yards to 39. The win improved AZ to 8-1, matching the best record in franchise history thru 9 games.

The afternoon's opening series was halted when Golden's 3rd down sack of Garoppolo forced a San Fran punt. The next 49ers possession ended when CB Byron Murphy Jr. tracked down TE George Kittle after a catch and forced a fumble that LB Jordan Hicks recovered at the AZ 43. Nine plays later, Conner capped the 57-yard drive with a 13-yard run around the right side of the line. After a Niners 3n-out, AZ took over at its own 20. The Cards soon faced a 3rd-n-18 at the 12 when Conner snared a McCoy pass at the line of scrimmage and picked up 21 yards. On the next set of downs, it was 3rd-n-9 and McCoy was sacked but a personal foul extended it. On the next snap, WR Christian Kirk got the ball on a reverse and fired a 33-yard strike that WR Antoine Wesley hauled in at the 1. Conner made it 14-0 with a TD run on the next play. San Fran responded by driving deep to AZ territory when WR Brandon Aiyuk picked up 18 to the 12 but at the end of the play. IB Isaiah Simmons forced a fumble and Hicks again pounced on it at the 7. McCoy then connected with Kirk on a 50-yard completion from the AZ 9 to the SF 41. That drive appeared to reach its conclusion when the Cardimals lost 2 yards on a 3rd-n-18 at the SF 19 but unsportsmanlike conduct fouls between downs by both teams resulted in an AZ first down. That ultimately led to K Matt Prater's 26-yard FG that made it 17-0 with 4:02 to play in the half. San Fran then went on a 9-play, 75-yard drive that ended with a Kittle TD catch (6 yards), making it 17-7 at halftime.

The 49ers hoped to carry momentum into the 2nd half as AZ's offense started with the ball. But a 25-yard McCoy completion to Wesley on the first play from scrimmage moved it to the SF 47 and a play later Conner again struck. This time he took a screen pass and raced through the open field for a career-long catch of 45 yards and a TD. After a quick 3-n-out, AZ took over at its own 29. On the first play Conner rushed 35 yards to the SF 36 and 4 McCoy completions and a sneak on 4th-n-1 helped move it to the 21. From there, RB Eno Benjamin scored his 1st NFL TD when he bowled over CB Dre Kirkpatrick near the line of scrimmage and continued on to the end zone. That score made it 31-7 midway thru the third. Aiyuk's TD catch on the next drive and a Robbie Gould FG midway thru the 4th closed it to 31-17 but the Niners would get no closer. With 3:03 to go, S Budda Baker intercepted Garoppolo to effectively secure the victory and a season sweep over the 49ers.

									SCORING	G DRIVES								
TEAM Cardinals Cardinals Cardinals 49ers Cardinals Cardinals 49ers 49ers	<b>QTR</b> 1 2 3 3 3 4	TIME 06:08 00:39 04:02 00:16 13:33 08:05 04:56 08:23	J. J. M G. J. E. B.	Conner 1 .Prater 26 .Kittle 6 y .Conner 49 .Benjamin	3 yd. ru yd. run d. pass 5 yd. pa 21 yd. yd. pas	(M.Pra eld Goal from J ass from run (M ass from	iter ki . (14- . Garoj n C.Mc I. Prate J.Garo	ck) (8-8 85, 8:22 opolo (1 Coy (M er kick) oppolo	3) R.Gould kick .Prater kick) (7-71, 3:47) (R.Gould kic	) (9-75, 3:46) (3-72, 1:27) k) (6-75, 3:09)							AR 6 14 17 17 24 31 31 31	0 0 7 7 7 14
		ARIZON									SAN FRA							
<b>PASSING</b> Colt McCoy Christian Kirk <b>TOTAL</b>		ATT 26 1 27	CP 22 1 23	YDS 9 249 33 282	2/8 2/8 0/0 <b>2/8</b>	TD 1 0 1	LG 50 33 50	INT 0 0 0	<b>RTG</b> 119.4 118.8 <b>122.5</b>	PASSING Jimmy Garoppolo TOTAL	<b>ATT</b> 40 <b>40</b>	CP 28 28	YDS 326 326	5/28 5/28 5/28	TD 2 2	LG 32 32	INT 1 1	RTG 100.6 100.6
RUSHING James Conner Eno Benjamin Colt McCoy Chase Edmonds Chris Streveler TOTAL			ATT 21 9 7 1 1 39	<b>YDS</b> 96 39 23 3 2 <b>163</b>		AVG 4.6 4.3 3.3 3.0 2.0 4.2		LG 35 21t 8 3 2 35	<b>TD</b> 2 1 0 0 0 <b>3</b>	RUSHING Elijah Mitchell Jimmy Garoppolo JaMycal Hasty Brandon Aiyuk TOTAL		ATT 8 1 1 1 1 1 1		6 3 2 2	AVG 4.5 3.0 2.0 -2.0 <b>3.5</b>		LG 14 3 -2 -2 14	<b>TD</b> 0 0 0 0 <b>0</b> <b>0</b>
RECEIVING Christian Kirk James Conner Rondale Moore Antoine Wesley Zach Ertz Darrell Daniels TOTAL			NO 5 5 3 1 23	<b>YDS</b> 91 77 25 62 27 0 <b>282</b>		AVG 15.2 15.4 5.0 20.7 9.0 0.0 12.3		LG 50 45t 9 33 17 0 50	TD 0 1 0 0 0 0 1	RECEIVING George Kittle Brandon Aiyuk Deebo Samuel Elijah Mitchell JaMycal Hasty Kyle Juszczyk Mohamed Sanu TOTAL		NO 6 5 3 2 1 28	YD 10 8 6 4 1 1 1 32	1 9 3 3 1 4 5	AVG 16.8 14.8 12.6 8.6 3.7 7.0 5.0 <b>11.6</b>		LG 29 22 32 12 5 10 5 <b>32</b>	<b>TD</b> 1 0 0 0 0 0 2
<b>TOP DEFENSE</b> Jordan Hicks Budda Baker Isaiah Simmons		<b>TO</b> T 8 7 6	8	5 5 2 6	<b>AST</b> 3 5 0	<b>SC</b> 0. 0. 0.	0 0	<b>YDS</b> 0.0 0.0 0.0	<b>INT</b> 0 1 0	<b>TOP DEFENSE</b> Fred Warner Arik Armstead Azeez Al-Shaair	<b>TO</b> 1 1	3	<b>SOLO</b> 5 2 4	<b>AST</b> 8 8 5	<b>SC</b> 0. 1. 0.	.0 .0	<b>YDS</b> 0.0 4.0 0.0	<b>INT</b> 0 0 0
FIELD GOALS Matt Prater TOTAL			FGM/	/FGA 1-1 <b>1-1</b>	F	PERCEN 100. 100.	0	F	26G	FIELD GOALS Robbie Gould TOTAL		FGI	M/FGA 1-1 <b>1-1</b>	I	PERCEN 100. 100.	0	I	26G
				Team First Down 3rd-Down 4th-Down Total Net Total Net Total Net Pass Atte Had Inte Sacked/Y Punts/Av Penalties	rns Eff. (M Ffr. (M Yards Play Play Play Play empts/C rcepted ards Lo rerage /Yards	Made/A Made/A Is	tt/Pct tt/Pct			Cardinals 22 7/15/47% 1/2/50% 437 68 6.4 39/163 274 27/23 0 0 2/8 4/51.8 9/84 4/51.8	4/10/40 0/0// 3 (11/ 2 40/ 5/ 4/40 3/	22 0% 37 56 5.0 39 98 28 1 28						

36:47

1/0

23:13

2/2

**2021 GAME SUMMARIES** 



## **WEEK 10** Carolina Panthers 34, Arizona Cardinals 10 62,400 State Farm Stadium Nov 14, 2021



Carolina Panthers ..... 17 8 3 34 6 Arizona Cardinals ..... 0 3 7 10 0

Recap The 8-1 Cardinals hosted Carolina and the NFL's #2 defense missing two of their biggest offensive weapons. For the 2nd straight game, QB Kyler Murray (ankle) and WR DeAndre Hopkins (hamstring) were out with injuries. The Panthers were also without their #1 QB as Sam Darnold was placed on IR during the week with a shoulder injury. Back-up PJ Walker made the start for a Carolina offense that was also bolstered by the Thursday signing of former QB Cam Newton. Both of them played key roles for the Panthers offense as did RB Christian McCaffrey, who had 23 touches for 161 yards from scrimmage (95 rushing and 66 receiving). Carolina took advantage of early Arizona turnovers, led 23-0 at halftime, and ultimately improved to 5-5 with a 34-10 win.

On the game's third play, the Cards faced a 3rd-n-5 at their own 32 when former Cardinal Haason Reddick got to QB Colt McCoy and forced a fumble that DE Morgan Fox recovered at the AZ 15. Five plays later on 2nd-n-goal from the 2, Newton entered the game for the first time and ran it off the right side for a TD. On the ensuing drive, the Cardinals faced a 4th-and-1 at their own 42 and went for it. For just the 2nd time all season, AZ did not convert on 4th down as McCoy's sneak was stopped short. The Panthers took over at the AZ 41 and 4 plays later again faced a goal to go from the 2. Again, Newton entered and this time entosed a short TD pass to WR Robby Anderson that put Cardinau p 14-0. The AZ offense marched to the Cardinal 31 on the next drive but CB Donte Jackson made a diving INT that set the Panthers up at their own 34. That led to a 44-yard Zane Gonzalez FG that put Cardinau p 17-0 with a minute to go in the first quarter. He added another from 48 yards away early in the 2nd quarter to extend the lead to 20-0. The Cardinals could not capitalize on a 2nd quarter INT from S Jalen Thompson and Gonzalez's 3rd FG of the half – this one from 49 yards as the 2nd quarter expired – made it 23-0 at intermission.

AZ's defense forced a 3-n-out to start the 2nd half and the offense then crossed midfield for the first time on the next drive thanks to consecutive completions of 19 and 21 yards to TE Zach Ertz and RB James Conner, respectively. Matt Prater's 47-yard FG made it 23-3 but the Panthers answered quickly. A 33-yard pass interference penalty moved it the to 20 and RB Chuba Hubbard ran it in from 5 yards out to make it 31-3. McCoy was injured on the next drive (chest) and #3 0B Chris Streveler guided AZ the rest of the way. With 9:19 to play, Cards RB James Conner scored on an 11-yard run to cap an 11-play, 71-yard drive. That made it 31-10 and was Conner's 11th rushing TD of the year. Arizona would not threaten further and a 27-yard Gonzalez FG with 3:36 left provided the game's final points.

#### **SCORING DRIVES**

Parthers         1         11:12         Clowein 2 yd, nar (Ton Likeki) (1-51, 5:22)         7         7         10           Parthers         1         01:30         Z. Jonnalize X dy (J. Fedd Guil (7-40, 5:23))         10         11         10 <th>TEAM</th> <th>QTR</th> <th>TIME</th> <th></th> <th>SCORING</th> <th>ΡΙΑΥ</th> <th></th> <th>CA</th> <th>R ARI</th>	TEAM	QTR	TIME		SCORING	ΡΙΑΥ												CA	R ARI
Panthers 1 08:39 E.Andeison 2, yd. pasis from C.Meetoh (2.40, 523) Panthers 2 00:40 Z.Gonzalez 44 yd. Field Gaul (10-51, 5:09) Panthers 3 00:50 Z.Gonzalez 44 yd. Field Gaul (10-51, 5:09) Panthers 3 00:52 Z.Gonzalez 44 yd. Field Gaul (10-51, 5:09) Panthers 3 00:52 Z.Gonzalez 44 yd. Field Gaul (10-51, 5:09) Panthers 3 00:52 Z.Gonzalez 44 yd. Field Gaul (10-51, 5:09) Panthers 3 00:52 Z.Gonzalez 27 yd. Field Gaul (10-52, 5:28) Panthers 4 02:52 Z.Gonzalez 27 yd. Field Gaul (10-24, 5:53) Panthers 4 02:52 Z.Gonzalez 27 yd. Field Gaul (10-24, 5:53) Panthers 4 02:52 Z.Gonzalez 27 yd. Field Gaul (10-24, 5:53) Panthers 4 02:52 Z.Gonzalez 27 yd. Field Gaul (10-24, 5:53) Panthers 4 02:52 Z.Gonzalez 27 yd. Field Gaul (10-24, 5:53) Panther 2 21 21 7 0 0 1 1 6 NT RTG Cont McCorp 200 1 107 7 0 7 42, 1 107 7 0 7 42, 1 107 7 0 7 42, 1 107 7 0 7 42, 1 107 7 0 7 42, 1 107 7 0 7 42, 1 107 7 0 7 42, 1 107 7 0 7 42, 1 107 7 0 7 42, 1 107 7 0 7 42, 1 107 7 0 0 1 1 5 7, 7 107 1 454. Cam Nexton 4 3 8 0/0 1 1 8 0 115.7 Chris Streetler 9 0 3 6 2 7/1 7 0 1 7 0 7 4, 1 49, 4 1 20 1 107 7 0 7 4, 1 49, 4 1 107 7 0 7 4, 1 49, 4 1 107 7 0 7 4, 1 49, 4 1 107 7 0 7 4, 1 49, 4 1 00, 0 1 1 6 1 7 7 0 7 4, 1 49, 4 1 1 1 7 1 49, 4 1 1 1 1 7 7 0 7 4, 1 1 1 1 7 7 0 7 4, 1 1 1 1 7 7 0 7 4, 1 1 1 1 7 7 0 7 4, 1 1 1 1 7 7 0 7 4, 1 1 1 7 7 0 7 4, 1 1 1 7 7 0 7 4, 1 1 1 7 7 0 7 4, 1 1 1 7 7 0 7 4, 1 1 1 7 7 0 7 4, 1 1 1 7 7 0 7 4, 1 1 1 7 7 0 7 4, 1 1 1 7 7 0 7 4, 1 1 1 7 7 0 7 4, 1 1 1 7 7 0 7 4, 1 1 1 7 7 0 7 4, 1 0 0 7 7 0 7 4, 1 0 0 7 7 0 7 4, 1 0 0 7 7 0 7 4, 1 0 0 7 7 0 7 4, 0 0 7 7 7							n (7 Gc	nzale	z kick)	(5-15 2.22)									
Pathers         1         01:00         Z.Gonzalez 4/ yel, Field Gail (2-40, 5:53)         The Network         17         0           Pathers         2         00:30         Z.Gonzalez 49 yel, Field Gail (12-33, 3:16)         23         0           Pathers         2         00:30         Z.Gonzalez 49 yel, Field Gail (12-33, 3:16)         23         0           Pathers         2         00:30         Z.Gonzalez 29 yel, Field Gail (12-35, 3:16)         31         31           Statistic         4         09:19         J.Conner 11 yel, run (M.Pater tick) (11:71, 4:33)         31         10           Pathers         2         J.Conner 12 yel, Field Gail (12-35, 5:53)         31         10         31         10           Pathers         4         09:19         J.Conner 12 yel, Field Gail (12-36, 5:53)         31         10         72/20         17         17         7, 428           Cam Nevton         4         3         80 (10:3, 553)         31         10         72/20         11         10         72/20         11         70         70         70         70         70         70         70         70         70         70         70         70         70         70         70         70         70         <																			
Parthers         2         09:40         Zéconzále: 49 yd. field Gal (12-53, 509)         20         0           Cardinals         3         10:32         M. Preter 47 yd. Field Gal (12-53, 519)         21         3         21         3           Parthers         4         03:32         S. Cardinale (12-53, 516)         31         10         31         31           Parthers         4         03:32         S. Cardinale (12-53, 516)         31         31         31           Parthers         4         03:32         S. Cardinale (12-51, 516)         Attract (12-51, 526)         31											(inck) (+ +1, 1.12)								
Panthers       2       00:00       Z.Gonzalez 49 jd. field Goal (12-53, 31:6)       23       0         Cardinals       3       10024       M.Peter 47 yd. Field Goal (12-64, 24:6)       31																			
Cardinals       3       10:02       M.Patter 47, yd. Fried Goal (7-46, 2:45)       23       3         Parthers       3       05:24       C.Strubacker-Marshall pass) (8:75, 4:28)       31																			-
Panthers 4 00:54 CHubbard 5.yd. nn (P.Walker-f.Marsfall pass) (8:75, 4:28) Panthers 4 00:326 CLobard 5.yd. field Goal (10:36, 5:33) CGAROLINA PANTHERS CARDINALS CAROLINA PANTHERS CARDINAL PANTHERS CARDINAL PANTHERS PANTHERS CARDINAL PANTHERS CARDINAL PANTHERS CARDINAL PANTHERS CARDINAL PANTHERS CARDINAL PANTHERS CARDINAL PANTH																			
Cardinals       4       09:19       J.Conner 11 Jd. (m) (M.Pater rised; (11-71, 4:33)       34       10         Partners       24       09:19       J.Conner 11 Jd. (m) (M.Pater rised; (11-71, 4:33)       34       10         PASING       All CF VDS       SK/70       10       10       10       55:53)       34       10         PASING       All CF VDS       SK/70       10       11       10       16       11       10       16       11       10       14       44       34       10         Month       33       25       175       0/0       1       10       16       11       10       16       14       14       44       35       15       0       14       10       44       35       11       10       14       44       35       11       10       44       35       11       1       14       44       10       44       10       44       10       44       10       44       10       44       10       44       10       44       10       44       10       44       10       44       10       44       10       44       10       44       10       44       10											75 (.29)								
Panthers         4         03:20         Zeonzalez 27 yel. Field Goal (10-36) 5:33         00           CAROLINA PANTHERS         ARIZONA CARDINALS         ARIZONA CARDINALS           Passing PM Naker.         24         2         10         N         ARIZONA CARDINALS         N																			
CAROLINA PANTHERS         ARIZONA CARDINALS           PASING         ATI         CV         VIS         SKY0         TO         Li         IN         Rts           PASING         21         2         25         17         1         74,95         Catt MCGy         21         1         74,95           Cam Newton         4         3         6         0/0         1         8         0         15.7         Catt MCGy         9         6         35         2/1         0         14.44         44.4         9         6         35         2/1         0         14.44         44.4         9         6         35         2/1         0         14.44         45.7         15         0         3         3         16         1         16.9         1         16.9         1         16.1         1         1.0         1         1.0         1         1.0         1         1.0         1         0         1.0																			
PASSING         ATT         CP         YDS         SK/YD         TD         L6         INT         RTG           PW Walker         29         22         157         0/0         0         17         1         74.9         Cot McCoy         20         11         107         2/2         0         21         1         4.94           Cam Newton         4         3         8         0/0         1         8         0         16.7         Chris Streeder         9         6         36         2/17         0         17         0         7.0         7.4           RUSHING         ATT         YDS         AVG         LG         TD         RUSHING         ATT         VDS         AVG         LG         TD         AUG         15.0         Jans Streeder         29         17         143         4/39         0         16.0         1         1         1         1.0         1         1.0         1         1         1.0         1         1         1.0         1         1         1.0         1         1         1.0         1         1         1.0         1         1         1         1         1         1         1 <td< td=""><td>Failuliers</td><td>4</td><td>05.20</td><td>,</td><td>Z.GOIIZate</td><td>z z7 yu.</td><td>Field G</td><td>10al (</td><td>10-50, 5</td><td>5:55)</td><td></td><td></td><td></td><td></td><td></td><td></td><td></td><td>54</td><td>10</td></td<>	Failuliers	4	05.20	,	Z.GOIIZate	z z7 yu.	Field G	10al (	10-50, 5	5:55)								54	10
PJ Walker 29 22 167 0/0 0 17 1 74.9 Cott McCoy 20 11 107 2/22 0 21 1 494. Can Newton 33 25 175 0/0 1 17 1 84.8 TOTAL 29 17 143 4/39 0 21 1 57.1 RUSHING ATT VDS AVG LG TD AUSCINET 10 39 3.0 11 107 74.3 Christan McLaffrey 13 95 7.3 15 0 Janes Conner 10 39 3.0 11 1 Christan McLaffrey 13 95 7.3 15 0 Janes Conner 10 39 3.0 11 1 Christan McLaffrey 13 95 7.3 15 0 Janes Conner 10 39 3.0 11 1 Christan McLaffrey 13 95 7.3 15 0 Janes Conner 1 0 39 3.0 11 1 Christan McLaffrey 13 95 7.3 15 0 Christon McCore 1 1 -1 1.0 1 -1 0 Christan McLaffrey 10 66 6.5 16 2 CH MCCoy 1 1 -1 1.0 1 -1 0 Christan McLaffrey 10 66 6.6 15 0 Christon McCore 1 1 -1 1.0 1 -1 0 Christan McLaffrey 10 66 6.6 15 0 Christon McCore 2 10 65 3.3 11T 0 RECEIVING 10 66 6.6 15 0 Christon McCore 2 10 5.0 7 0 Christan McLaffrey 10 66 6.6 15 0 Christon McCore 2 10 5.0 7 0 Christan McLaffrey 10 66 6.4 15 0 Christon McCore 2 10 5.0 7 0 Christan McLaffrey 10 66 6.4 15 0 Christon McCore 2 10 5.0 7 0 Christan McLaffrey 10 66 6.4 15 0 Christon McCore 2 10 5.0 7 0 Christon McCore 2 10 5.0 7 0 0 Christon McCore 2 10 0 5.0 0 7 0 0 Christon McCore 2 10 0 0 0 0 0 0 0 0 0 0 0 0 0 0 0 0 0			CAROL	.INA	PANTH	ERS						ARIZ	ON/	A C		ALS			
Can Newton       4       3       8       0/0       1       8       0       16.7       Chris Streider       9       6       5       6       2       1       7       0       7       7       0       1       7       0       1       7       1       84.8       0       0       2       1       5       7.3       1       84.8       0       0       2       1       5       7.3       1       0       3       3.9       11       1       1         Christan McGafrey       13       95       7.3       15       0       RUSHING       ATT       YOS       AVG       L6       TD         Ameer Abdullah       9       2.4       2.7       15       0       Christan McGare       1 <th1< th=""> <th1<< td=""><td>PASSING</td><td></td><td>ATT</td><td>CP</td><td>YDS</td><td>SK/YD</td><td>TD</td><td>LG</td><td>INT</td><td>RTG</td><td>PASSING</td><td>A</td><td>TT</td><td>СР</td><td>YDS</td><td>SK/YD</td><td>TD</td><td>LG IN</td><td>r rtg</td></th1<<></th1<>	PASSING		ATT	CP	YDS	SK/YD	TD	LG	INT	RTG	PASSING	A	TT	СР	YDS	SK/YD	TD	LG IN	r rtg
TOTAL       33       25       175       0/0       1       17       1       84.8       TOTAL       29       17       143       4/39       0       21       1       57.1         RUSHING Christian KCaffrey Chuba Hubbard       31       95       7.3       15       0       Ruse Conner       10       39       3.3       11       1 <th1< th="">       1       <th1< th=""> <th1< th=""></th1<></th1<></th1<>	PJ Walker		29	22	167	0/0	0	17	1	74.9	Colt McCoy	2	20	11	107	2/22	0	21	49.4
RUSHING Christian McCaffrey         13         95         7.3         15         0         RUSHING         ATT         YDS         AVC         LG         TD           Christian McCaffrey         13         95         7.3         15         0         James Conner         10         39         3.9         111         1           Christian McCaffrey         9         2.4         2.7         15         0         Christian Kick         2         4         2.0         4         0           Can Newton         3         16         4.5         16         2         0         1         1.0         1.0         0         1         0         1         0         1         0         1         0         1         0         1         0         1         0         1         0         1         0         1         0         1         0         1         0         0         0         1         0         0         1         0         0         0         1         1         0         1         0         0         0         0         0         0         0         0         0         0         0         0         0<	Cam Newton		4	3	8	0/0	1	8	0	116.7	Chris Streveler		9	6	36	2/17	0	17	) 74.3
Christian McCaffrey       13       95       7.3       15       0       James Conner       10       39       3.9       11t       1         Chuba Hubbard       9       27       3.0       16       1       Eno Benjamin       6       22       3.7       9       0         Cam Newton       3       14       4.7       8       1       Rondale Moore       1       1       1.0       1       0       1       1       1.0       1       0       1       0       1       0       1       0       1       0       1       0       1.0       1       0       1.0       1       0       1.0       1.0       1.0       0       0       1.0       1.0       1.0       0       0       1.0       1.0       0	TOTAL		33	25	175	0/0	1	17	1	84.8	TOTAL	2	29	17	143	4/39	Ō	21	57.1
Christian McCaffrey       13       95       7.3       15       0       James Conner       10       39       3.9       11t       1         Chuba Hubbard       9       24       2.7       15       0       Chris Streveler       2       4       2.0       4       0         Cam Newton       3       14       4.7       8       1       Rondale Moore       1       1       1.0       1       0       0       1       0       1       0       1       0       1       0       1       0       1       0       1       0       1       0       1       1       0       0       0       0       0       0       0       0       0       0       0       0       0       0	DUCUTUC				VDC					-	BUCUTUC				VEC				
Chuba Hubbard       9       27       3.0       16       I       Eno Benjamin       6       22       3.7       9       0         Cam Newton       3       14       4.7       8       1       Rondale Moore       1       1       1.0       1       0         VBMater       3       6       2.0       5       0       Colt McCoy       1       1       1.0       1       0         VBMater       3       6       2.0       5       0       Colt McCoy       1       1       1.0       1       0         VBMater       3       6       2.0       6       3.3       11       1       1.0       1       0																			
Ameer Abdullah (am Newton PJ Walker       9       2.4       2.7       15       0       Chris Streveler       2       4       2.0       4       0         Cam Newton       3       14       4.7       8       1       Rondale Moore       1       1       1.0       1       0         PJ Walker       3       6       2.0       5       0       Cott McCoy       1       -1       -1.0       -1       0         PJ Walker       37       166       4.5       16       2       TOTAL       20       65       3.3       11       1         RECEIVING       N0       YDS       AVG       L6       TD       RECEIVING       N0       YDS       AVG       L6       TD         Christian McCaffrey       10       66       6.5       15       0       Christian Kirk       7       58       8.3       20       0         Ameer Abdullah       4       27       6.8       11       0       3ares Conner       3       25       8.3       21       0         Domore       4       20       13       30       3       0       TOTAL       17       14       4.0       0       0 <td></td>																			
Can Newton       3       14       4.7       8       1       Rendal Moore       1       1       1.0       1       0       1       0       1       0       1       1       1.0       1       0       1       1       1.0       1       1       1.0       1       1       1.0       1       1       1.0       1       1       1.0       1       1       1.0       1       1       1.0       1       1       1.0       1       1.0       1       1       1.0       1       1.0       1       1.0       1       1.0       1       1.0       1       1.0       1       1.0       1       1.0       1       1.0       1       1.0       1       1.0       1       1.0       1       1.0       1       1.0       1       1.0       1       1.0       1       1.0       1       1.0       1.1       1.0       1.1       1.0       1.1       1.0       1.1       1.0       1.1       1.0       1.1       1.0       1.1       1.0       1.1       1.0       1.1       1.0       1.1       1.0       1.1       1.0       1.1       1.0       1.1       1.0       1.1																			
P3 Walker 37 166 2.0 5 0 Cut MCCy 1 1 -1 1.0 -1.1 0 TOTAL 37 166 4.5 16 2 TOTAL 20 65 3.3 117 1 RECEIVING NO YOS AVG LG TD RECEIVING NO YOS AVG LG TD Christian McCaffrey 10 66 6.6 15 0 Christian Kirk 7 58 8.3 20 0 Ameer Abdullah 4 27 6.8 11 0 James Conner 3 25 8.3 21 0 0 D3 Moore 4 22 18 9.0 10 0 AJ Green 1 4 4.0 7 0 0 Brandon Zylstra 2 18 9.0 10 0 AJ Green 1 4 4.0 40 1 TOTAL 25 175 7.0 17 1 0 TOTAL 17 143 8.4 21 0 DO 0 0 0 0 0 0 Jacem 1 4 4.0 0 0 0 0 HELD GOALS 2 0 0 0.0 0 0 Jacem 1 4 4.0 0 0 0 0 Jacem Christian Kirk 7 0 0 0 0 0 0 HELD GOALS 4 0 0 0 0 0 0 0 0 0 0 0 0 0 0 0 0 0 0																			
TOTAL         37         166         4.5         16         2         TOTAL         20         65         3.3         117         1           RECEIVING Christian MCcaffrey         10         66         6.6         15         0         Christian Mirkik         7         58         8.3         20         0         0         Robie Anderson         4         37         9.3         17         1         Zach Etz         4         46         11.5         19         0           Ameer Abdullah         4         27         6.8         10         0         Robie Anderson         2         10         5.0         7         0           Dandor Zystra         2         18         9.0         10         0         A.J. Green         1         14         4.0         4.2         0         <																			
RECEIVING Christian KCaffrey         NO         YOS         AVG         LG         TD         RECEIVING Christian Krik         NO         YOS         AVG         LG         TD           Christian Krik         7         58         8.3         20         0           Ameer Abdullah         4         27         6.8         11         0         3mes Conner         3         25         8.3         21         0           Brandon Zylstra         2         18         9.0         10         0         Rondale Moore         2         10         5.0         7.0         0           Tormy Tremble         1         3         3.0         3         0         TOTAL         17         143         8.4         21         0           Tor DEFENSE         TOT         SOLO         AST         SCK         YDS         INT         TOP DEFENSE         TOT         SOLO         AST         SCK         YDS         INT           Shaq Thompson         7         4         3         1.0         8.0         0         Jordan Hicks         10         8         2         0.0         0.0         0         Jaleen Thompson         9         5         4         0.0																			
Christian McCaffrey       10       66       6.6       15       0       Christian Kirk       7       58       8.3       20       0         Ameer Abdullah       4       27       6.8       11       0       James Conner       3       25       8.3       21       0         Di Moore       4       27       6.8       11       0       James Conner       3       25       8.3       21       0         Di Moore       4       24       6.0       10       0       All free       2       10       5.0       7       0         Brandon Zystra       2       18       9.0       10       0       All free       2       10       5.0       7       0         Torn       Solo       AST       SCK       YDS       INT       TOP DEFENSE       TOT       Solo       AST       SCK       YDS       INT         Shaf Thompson       7       4       3       1.0       8.0       0       Jarden Thompson       9       5       4       0.0       0.0       0         Jerem YChin       4       4       0       0.0       0       Jalen Thompson       8       4       4	TOTAL			37	166		4.5		16	2	TOTAL		2	20	65		3.3	11T	1
Christian McCaffrey       10       66       6.6       15       0       Christian Kirk       7       58       8.3       20       0         Ameer Abdullah       4       27       6.8       11       0       James Conner       3       25       8.3       21       0         DJ Moore       4       27       6.8       11       0       James Conner       3       25       8.3       21       0         DJ Moore       4       24       6.0       10       0       A.J. Green       1       4       4.0       4       0         Torn       25       17       7.0       17       17       17       143       8.4       21       0         Torn       25       17       7.0       17       17       143       8.4       21       0         Shat Thompson       7       4       3       1.0       8.0       0       Jarden Monpson       9       5       4       0.0       0.0       0         Jerem Statistic       FGM/FGA       PERCENT       RESULTS       Matt Prater       1-1       100.0       466, 486, 496, 276       Matt Prater       1-1       100.0       476	RECEIVING			NO	VDS		AVG		16	тп	RECEIVING		N	0	VDS		AVG	16	тп
Robbie Anderson       4       37       9.3       17       1       Zach Ertz       4       46       11.5       19       0         Ameer Abdullah       4       27       6.8       11       0       James Conner       3       25       8.3       21       0         DJ Moore       2       18       9.0       10       0       AJ. Green       1       4       4.0       4       0         TOM Sylstra       1       3       3.0       3       0       TOT       17       143       8.4       21       0         TOTAL       25       175       7.0       17       1       17       143       8.4       21       0         TOP DEFENSE       TOT       SOLO       AST       SCK       YDS       INT       State Thompson       9       5       4       0.0       0.0       0       10       8       4       0.0       0.0       0.0       0       0.0																			
Ameer Abdullah         4         27         6.8         11         0         James Conner         3         25         8.3         21         0           DJ Moore         2         18         9.0         10         0         Andrale Moore         2         10         5.0         7         0           Brandon Zytstra         2         18         9.0         10         0         AJ. Green         1         4         4.0         4         0           Tommy Tremble         1         3         3.0         3         0         TOTAL         17         143         8.4         21         0           TOP DEFENSE         TOT         SOLO         AST         SCK         YDS         INT         TOP DEFENSE         TOT         SOLO         AST         SCK         YDS         INT         Jordan Hicks         10         8         2         0.0         0.0         0         Jalen Thompson         9         5         4         0.0         0.0         0         Jalen Thompson         9         5         4         0.0         0.0         0         Jalen Thompson         8         4         4         0.0         0.0         0         Jalen Thompson																			
DJ More       4       24       6.0       10       0       Rondale Moore       2       10       5.0       7       0         Brandon Zylstra       2       18       9.0       10       0       AJ. Green       1       4       4.0       4.0       7       0       0         Tommy Temble       1       3       3.0       3       0       TOTAL       17       143       8.4       21       0         TOP DEFENSE       TOT       Solo       AST       SCK       VDS       INT       TOP DEFENSE       TOT       Solo       AST       SCK       VDS       INT         Shaq Thompson       7       4       3       1.0       8.0       0       Jordan Hicks       10       8       4       4       0.0       0.0       10       Jaler Thompson       9       5       4       0.0       0.0       11       Jaler Thompson       9       5       4       0.0       0.0       10       Jaler Thompson       9       5       4       0.0       0.0       10       Jaler Thompson       9       5       4       0.0       0.0       0.0       Jaler Thompson       11       100.0       KESUITS       Za																			
Brandon Zystra Tommy Tremble         2         18         0.0         10         0         A.J. Green         1         4         4.0         4         0           Tommy Tremble         1         3         3.0         3         0         TOTAL         17         143         8.4         21         0           TOTAL         25         175         7.0         17         1         1         4         4.0         4         0           TOP DEFENSE         TOT         SOLO         AST         SCK         YDS         INT         TOP DEFENSE         TOT         SOLO         AST         SCK         YDS         INT           Shaq Thompson         7         4         3         1.0         8.0         0         Jordan Hicks         10         8         2         0.0         0.0         0         Jalen Thompson         9         5         4         0.0         0.0         0         Jalen Thompson         9         5         4         0.0         0.0         0         Jalen Thompson         9         5         4         0.0         0.0         0           Jeremy Chinn         4         4         0.0.0         0         0																			
Tommy Tremble TOTAL       1       3       3.0       3       0       TOTAL       17       143       8.4       21       0         TOT NAL       25       175       7.0       17       1       17       143       8.4       21       0         TOP DEFENSE Shaq Thompson Myles Hartsfield       TOT SOLO       AST       SCK       YDS       INT       TOP DEFENSE       TOT SOLO       AST       SCK       YDS       INT         Jeremy Chinn       4       3       1.0       8.0       0       Jarten Thompson       9       5       4       0.0       0.0       1         Jeremy Chinn       4       4       0       0.0       0.0       0       Jaten Thompson       9       5       4       0.0       0.0       1         Field GoALS       FGM/FGA       PERCENT       RESULTS       RESULTS       Matt Prater       1-1       100.0       476         TOTAL       4-4       100.0       446, 486, 496, 276       Panthers       Cardinals       Essues       First Downs       37d-Down Eff. (Made/Att/Pct)       7/15/47%       4/13/31%       100.0       476         TOTAL       7/15/47%       4/13/31%       3/41       169										•									
TOTAL       25       175       7.0       17       1         TOP DEFENSE Shaq Thompson       TOT       SOLO       AST       SCK       YDS       INT       TOP DEFENSE       TOT       SOLO       AST       SCK       YDS       INT         Shaq Thompson       7       4       3       1.0       8.0       0       Jordan Hicks       10       8       2       0.0       0.0       0         Jeremy Chinn       4       4       0       0.0       0.0       0       Jalen Thompson       9       5       4       0.0       0.0       1         Jeremy Chinn       4       4       0       0.0       0.0       0       Jalen Thompson       9       5       4       0.0       0.0       0         FIELD GOALS       FGM/FGA       PERCENT       RESULTS       RESULTS       Matt Prater       1-1       100.0       476         TOTAL       4-4       100.0       446, 486, 496, 276       Panthers       Cardinals       FIELD GOALS       FGM/FGA       PERCENT       RESULTS         Total       1       100.0       446, 486, 496, 276       Panthers       Cardinals       Panthers       Cardinals         First D										-									
TOP DEFENSE Shaq Thompson Myles Hartsfield         TOT         SOLO         AST         SCK         YDS         INT         TOP DEFENSE         TOT         SOLO         AST         SCK         YDS         INT           Myles Hartsfield         5         2         3         0.0         0.0         0         Jalen Thompson         9         5         4         0.0         0.0         1           Jeremy Chinn         4         4         0         0.0         0         Isaih Simmons         8         4         4         0.0         0.0         1           Zane Gonzalez         FGM/FGA         PERCENT         RESULTS         HELD GOALS         FIELD GOALS         FGM/FGA         PERCENT         RESULTS           Zane Gonzalez         4-4         100.0         446, 486, 496, 276         Matt Prater         1-1         100.0         476           TOTAL         100.0         446, 486, 496, 276         Matt Prater         1-1         100.0         476           TOTAL         7/15/47%         4/13/31%         4/13/31%         4/14         100.0         476           Total         Play         341         169         1         1         1         1         1         1											IUIAL		1	/	145		0.4	21	0
Shaq Thompson       7       4       3       1.0       8.0       0       Jordan Hicks       10       8       2       0.0       0.0       0         Myles Hartsfield       5       2       3       0.0       0.0       0       Jalen Thompson       9       5       4       0.0       0.0       1         Jeremy Chinn       4       0       0.0       0.0       0       Isaiah Simmons       8       4       4       0.0       0.0       0       0         Jeremy Chinn       4-4       100.0       446, 486, 496, 276       FIELD GOALS       FGM/FGA       PERCENT       RESULTS         Zane Gonzalez       4-4       100.0       446, 486, 496, 276       Matt Prater       1-1       100.0       476         TOTAL       1-1       100.0       446, 486, 496, 276       Matt Prater       1-1       100.0       476         TotAL       70.0       7       4.4       100.0       7/15/47%       4/13/31%       4/13/31%         3rd-Down Eff. (Made/Att/Pct)       7/15/47%       4/13/31%       0/0/0%       32/2       32/2         Yards Per Play       4.9       3.2       37/166       20/65       20/65       4/4 <t< td=""><td></td><td></td><td></td><td></td><td></td><td></td><td></td><td></td><td></td><td>-</td><td></td><td></td><td></td><td></td><td></td><td></td><td></td><td></td><td></td></t<>										-									
Myles Hartsfrield Jeremy Chinn         5         2         3         0.0         0.0         0         Jalen Thompson Isaiah Simmons         9         5         4         0.0         0.0         1           FIELD GOALS Zane Gonzalez         FGM/FGA         PERCENT         RESULTS 4-4         FIELD GOALS 4-4         FIELD GOALS 4-4         FGM/FGA         PERCENT 4-4         RESULTS 100.0         FIELD GOALS Matt Prater TOTAL         FGM/FGA         PERCENT 4-4         RESULTS 100.0         Add (46, 486, 496, 27G) 4-4         Panthers         Cardinals           First Downs Total         First Downs 3rd-Down Eff. (Made/Att/Pct)         7/15/47% 0/0/0%         4/13/31% 0/0/0%         4/13/31% 0/0/0%         4/13/31% 169 175         104           Yards Per Play Yards Per Play         4.9         3.2         2/1         1         1           Pass Attempts/Completions Fundox Lost         0/0         0/3         3/25         29/17         1           Hatt Pratege Total         1         1         1         1         1         1					SOLO		SC	К		INT									
Jeremy Chinn         4         4         0         0.0         0.0         Isaiah Simmons         8         4         4         0.0         0           FIELD GOALS Zane Gonzalez         FGM/FGA 4-4         PERCENT 100.0         RESULTS 44.4         FIELD GOALS 100.0         FGM/FGA 4-4         PERCENT 100.0         RESULTS 44.4         FIELD GOALS 44.4         FORM/FGA 100.0         PERCENT 44.4         RESULTS 100.0         FIELD GOALS 44.6         FGM/FGA 1-1         PERCENT 100.0         RESULTS 476           TOTAL         4-4         100.0         446, 486, 496, 276         Matt Prater TOTAL         1-1         100.0         476           Team Statistics         Panthers         Cardinals         First Down Efr. (Made/Att/Pct)         7/15/47%         4/13/31%         4/13/31%           4th-Down Efr. (Made/Att/Pct)         7/15/47%         4/13/31%         341         169         32           Total Net Yards         33/1         169         3.2         32/15         104         32/15         104           Pass Attempts/Completions         33/25         29/17         1         1         1         1           Pass Attempts/Completions         33/25         29/17         1         1         1         1         1									8.0	0						2	0.0	0.0	0
Field GOALS Zane Gonzalez TOTAL         FGM/FGA 4-4         PECCENT 100.0         RESULTS 446, 486, 496, 276         FIELD GOALS Matt Prater TOTAL         FGM/FGA 1-1         PERCENT 100.0         RESULTS 476           TotAL         4-4         100.0         446, 486, 496, 276         Matt Prater TOTAL         1-1         100.0         476           TotAL         Team Statistics         Panthers         Cardinals         1-1         100.0         476           First Downs         24         11         1-1         100.0         476           Jard-Down Eff. (Made/Att/Pct)         7/15/47%         4/13/31%         4/13/31%           dth-Down Eff. (Made/Att/Pct)         0/00%         0/3/0%         0/3/0%           Total Net Yards         341         169         3.2           Rushes/Net Yards         37/166         20/65           Net Passing         175         104           Pass Attempts/Completions         33/25         29/17           Had Intercepted         1         1           Sacked/Yards Lost         0/0         4/48.5           Penatites/Yards         9/115         4/58				5	2	3	0.	0	0.0	0					5				1
Zane Gonzalez       4-4       100.0       446, 486, 496, 276       Matt Prater       1-1       100.0       476         TOTAL       TOTAL       1-1       100.0       476         Team Statistics       Panthers       Cardinals         First Downs       24       11       100.0       476         3rd-Down Eff. (Made/Att/Pct)       7/15/47%       4/13/31%       4/13/31%       4/13/31%         Total Net Yards       341       169       104       169       3.2         Yards Per Play       4.9       3.2       37/166       20/65       1       1         Pass Attempts/Completions       33/25       29/17       104       1       1       3cked/Yards Lost       0/0       4/39         Punts/Average       3/51.0       4/48.5       9/115       4/58       5       5         Punts/Average       3/51.0       4/58       2/1       2/1       2/1       2/1	Jeremy Chinn			4	4	0	0.	0	0.0	0	Isaiah Simmons		8		4	4	0.0	0.0	0
Zane Gonzalez       4-4       100.0       446, 486, 496, 276       Matt Prater       1-1       100.0       476         TOTAL       TOTAL       1-1       100.0       476         Team Statistics       Panthers       Cardinals         First Downs       24       11       100.0       476         3rd-Down Eff. (Made/Att/Pct)       7/15/47%       4/13/31%       4/13/31%       4/13/31%         Total Net Yards       341       169       104       169       3.2         Yards Per Play       4.9       3.2       37/166       20/65       1       1         Pass Attempts/Completions       33/25       29/17       104       1       1       3cked/Yards Lost       0/0       4/39         Punts/Average       3/51.0       4/48.5       9/115       4/58       5       5         Punts/Average       3/51.0       4/58       2/1       2/1       2/1       2/1				FGM /	-C.A.	DEDCENI	r		D	FSIIITS				FGM	/FGA	D	FDCENT		DECI II TC
TOTAL         4-4         100.0         TOTAL         1-1         100.0           TOTAL         TOTAL         1-1         100.0           Team Statistics         Panthers         Cardinals           First Downs         24         11           3rd-Down Eff. (Made/Att/Pct)         7/15/47%         4/13/31%           4th-Down Eff. (Made/Att/Pct)         0/0/0%         0/3/0%           Total Net Yards         341         169           Total Net Yards         341         169           Total Net Yards         37/166         20/65           Nards Per Play         4.9         3.2           Yards Per Play         4.9         3.2           Pass Attempts/Completions         33/25         29/17           Had Intercepted         1         1           Sacked/Yards Lost         0/0         4/39           Punts/Average         3/51.0         4/48.5           Penalties/Yards         9/115         4/58           Fumbles/Lost         2/1         2/1								44G						1014					
Team Statistics         Panthers         Cardinals           First Downs         24         11           3rd-Down Eff. (Made/Att/Pct)         7/15/47%         4/13/31%           4th-Down Eff. (Made/Att/Pct)         0/0/0%         0/3/0%           Total Net Yards         341         169           Total Net Yards         70         53           Yards Per Play         4.9         3.2           Rushes/Net Yards         37/166         20/65           Net Passing         175         104           Pass Attempts/Completions         33/25         29/17           Had Intercepted         1         1           Sacked/Yards Lost         0/0         4/39           Punts/Average         3/51.0         4/48.5           Penalties/Yards         9/115         4/58           Fumbles/Lost         2/1         2/1								440,	400, 4	50, 270									470
First Downs       24       11         3rd-Down Eff. (Made/Att/Pct)       7/15/47%       4/13/31%         4th-Down Eff. (Made/Att/Pct)       0/0/0%       0/3/0%         Total Net Yards       341       169         Total Plays       70       53         Yards Per Play       4.9       3.2         Rushes/Net Yards       37/166       20/65         Net Passing       175       104         Pass Attempts/Completions       33/25       29/17         Had Intercepted       1       1         Sacked/Yards Lost       0/0       4/39         Punts/Average       3/51.0       4/48.5         Penalties/Yards       2/1       2/1																			
3rd-Down Eff. (Made/Att/Pct)       7/15/47%       4/13/31%         4th-Down Eff. (Made/Att/Pct)       0/0/0%       0/3/0%         Total Net Yards       341       169         Total Plays       70       53         Yards Per Play       4.9       3.2         Rushes/Net Yards       37/166       20/65         Net Passing       175       104         Pass Attempts/Completions       33/25       29/17         Had Intercepted       1       1         Sacked/Yards Lost       0/0       4/39         Punts/Average       3/51.0       4/48.5         Penalties/Yards       9/115       4/58         Fumbles/Lost       2/1       2/1					Team	Stati	stics				Panthers	Cardiı	nals	5					
4th-Down Eff. (Made/Att/Pct)       0/0/0%       0/3/0%         Total Net Yards       341       169         Total Plays       70       53         Yards Per Play       4.9       3.2         Rushes/Net Yards       37/166       20/65         Net Passing       175       104         Pass Attempts/Completions       33/25       29/17         Had Intercepted       1       1         Sacked/Yards Lost       0/0       4/39         Punts/Average       3/51.0       4/48.5         Penalties/Yards       9/115       4/58         Fumbles/Lost       2/1       2/1									<b>`</b>										
Total Net Yards       341       169         Total Plays       70       53         Yards Per Play       4.9       3.2         Rushes/Net Yards       37/166       20/65         Net Passing       175       104         Pass Attempts/Completions       33/25       29/17         Had Intercepted       1       1         Sacked/Yards Lost       0/0       4/39         Punts/Average       3/51.0       4/48.5         Penalties/Yards       9/115       4/58         Fumbles/Lost       2/1       2/1																			
Total Plays       70       53         Yards Per Play       4.9       3.2         Rushes/Net Yards       37/166       20/65         Net Passing       175       104         Pass Attempts/Completions       33/25       29/17         Had Intercepted       1       1         Sacked/Yards Lost       0/0       4/39         Punts/Average       3/51.0       4/48.5         Pendites/Yards       9/115       4/58         Fumbles/Lost       2/1       2/1							iade/A	tt/Pct	.)			0/							
Yards Per Play       4.9       3.2         Rushes/Net Yards       37/166       20/65         Net Passing       175       104         Pass Attempts/Completions       33/25       29/17         Had Intercepted       1       1         Sacked/Yards Lost       0/0       4/39         Punts/Average       3/51.0       4/48.5         Penalties/Yards       9/115       4/58         Fumbles/Lost       2/1       2/1																			
Rushes/Net Yards       37/166       20/65         Net Passing       175       104         Pass Attempts/Completions       33/25       29/17         Had Intercepted       1       1         Sacked/Yards Lost       0/0       4/39         Punts/Average       3/51.0       4/48.5         Penalties/Yards       9/115       4/58         Fumbles/Lost       2/1       2/1																			
Net Passing175104Pass Attempts/Completions33/2529/17Had Intercepted11Sacked/Yards Lost0/04/39Punts/Average3/51.04/48.5Penalties/Yards9/1154/58Fumbles/Lost2/12/1																			
Pass Attempts/Completions       33/25       29/17         Had Intercepted       1       1         Sacked/Yards Lost       0/0       4/39         Punts/Average       3/51.0       4/48.5         Penalties/Yards       9/15       4/58         Fumbles/Lost       2/1       2/1							S					i							
Had Intercepted     1     1       Sacked/Yards Lost     0/0     4/39       Punts/Average     3/51.0     4/48.5       Penalties/Yards     9/115     4/58       Fumbles/Lost     2/1     2/1																			
Sacked/Yards Lost         0/0         4/39           Punts/Average         3/51.0         4/48.5           Penalties/Yards         9/115         4/58           Fumbles/Lost         2/1         2/1							omplet	ions				1							
Punts/Average         3/51.0         4/48.5           Penalties/Yards         9/115         4/58           Fumbles/Lost         2/1         2/1																			
Penalties/Yards 9/115 4/58 Fumbles/Lost 2/1 2/1							st												
Fumbles/Lost 2/1 2/1												4							
											2/1								

2/1 37:42

22:18

Possession Time



## **WEEK 11** Arizona Cardinals 23, Seattle Seahawks 13 68,833 📕 Lumen Field 📕 Nov 21, 2021



Arizona Cardinals ..... 7 3 7 — 23 6 Seattle Seahawks ..... 0 7 - 13 6 0

#### Recap

Heading to Seattle for a Week 11 showdown against the Seahawks, the Cardinals were without key offensive weapons Kyler Murray and DeAndre Hopkins for the third straight week. But behind another superb performance from #2 0B Colt McCoy and a stellar defensive performance that held Seattle to 13 total points, Arizona emerged with a 10-point victory. With it, the Cards re-claimed the NFL's best record at 9-2 and improved to 6-0 on the road in 2021. They enjoyed decisive advantages in total yards (413-266), net passing yards (318-180) and time of possession (40:22 to 19:38). McCoy completed 35-of-44 passes for 328 yards with 2 TDs. Both scoring tosses were to TE Zach Erzz who had 8 catches for 88 yards while RB James Conner scored a rushing TD for the 5th straight game with his 12th of the year. LB Chandler Jones recorded 2 of the defense's 4 sacks of Russell Wilson to give him 12.5 in just 6 career games at Lumen Field.

On the game-opening series, consecutive sacks by Jones and LB Isaiah Simmons forced a Seahawks punt after which the AZ offense began at the SEA 18. From there, the Cards moved 82 yards in 16 plays and chewed 9:27 off the 1st quarter clock. McCoy converted 3 first downs and was 7-for-8 passing for 53 yards, capping the drive with a 1-yard shovel pass to Ertz. Midway thru the 2nd, the Seahawks advanced inside the AZ 10 but had to settle for a 27-yard Jason Myers FG that made it 7-3. McCoy and the Cards then launched another lengthy TD drive, this time going 92 yards in 13 plays and again ended it on an Ertz TD. This one was a 2-yard toss from McCoy who was 6-for-7 on the series for 68 yards. Down 13-3 (after the missed PAT), Seattle again advanced into AZ territory thanks largely to a 36-yard Wilson completion to WR Tyler Lockett. The drive would reach the 9 but no further and Myers' 27-yard FG made it 13-6 with 2:40 to go in the half. McCoy moved AZ 54 yards in 9 plays to the SEA 21 but Matt Prater's 39-yard try as the half expired was wide to the left.

Prater soon had another chance on the opening drive of the 3rd quarter and put AZ up 16-6 with his 53-yard FG. The Cards quickly got the ball back after a 3-n-out before Seattle appeared to make a momentum-grabbing play. CB Sidney Jones picked off a 3rd down pass and returned it to the AZ 11 but a replay review ruled the would-be INT hit the ground. After the clubs exchanged punts on the next four series, McCoy marched the Cards into the red zone but they came away empty when Prater's try from 36 was wide left and the AZ lead remained at 10. On the next snap, Wilson and Lockett connected on a 48-yard completion to the AZ 26. Three plays later, RB DeeJay Dallas punched it in from 2 yards out and the Seahawks were within a field goal at 16-13 with 7:05 to go. To the chagrin of the Seahawks and the hostile Lumen Field crowd, McCoy again moved the Cards. Facing a 3rd-n-9 at the SEA 39, he scrambled out of trouble to find Erz for a 20-yard pick-up to the 19. On the next snap, McCoy gaine 11 on a designed 0B run up the middle and then appeared to hit WR Christians Kirk in the right side of the end zone for a 4-yard TD. However, replay again intervened to reverse the on-Field ruling and the Cards faced a 3rd-n-goal at the 4 with 2:27 to go. S Jamal Adams then interfered with Ertz to give AZ a fresh set of downs. On the next play, Conner sealed the game with his 1-yard TD that made it 23-13 with 2:20 left.

#### SCORING DRIVES

							SCORING	BRITES						
TEAM	QTR	TIME		NG PLA				/·····					ARI	SEA
Cardinals	1	02:47						(16-82, 9:27)					7	0
Seahawks	2	08:23				oal (7-36, 2							7	3
Cardinals	2	01:52						) (13-92, 6:31)					13	3
Seahawks	2	01:05				oal (7-68, 0							13	6
Cardinals	3	12:57				oal (5-25, 3							16	6
Seahawks	4	07:05					5-74, 1:51)						16	13
Cardinals	4	02:20	J.Conn	er 1 yd.	run (M.	Prater kick)	(10-67, 4:4	5)					23	13
	A			ALS					SEATTLE S	SEAHAW	/KS			
PASSING		ATT CP	YDS S	SK/YD	TD	LG INT	RTG	PASSING	ATT CF	YDS	SK/YD	TD	LG INT	RTG
Colt McCov		44 35	328	2/10	2	31 0	112.9	Russell Wilson	26 14	207	4/27	0	48 0	80.1
TOTAL		44 35	328	2/10	2	31 0	112.9	TOTAL	26 14	207	4/27	Ō	48 0	80.1
RUSHING		ATT	YDS		AVG	LG	TD	RUSHING	ATT	YDS		AVG	LG	TD
James Conner		21	62		3.0	8	1	Alex Collins	10	36		3.6	11	0
Colt McCov		6	18		3.0	11	0	DeeJay Dallas	4	25		6.3	15	ı 1
Eno Benjamin		6	15		2.5	5	õ	Rashaad Penny	2	19		9.5	18	0
TOTAL		33	95		2.9	11	ĭ	Travis Homer	1	4		4.0	4	Ő
							-	Russell Wilson	2	2		1.0	2	0
								TOTAL	19	86		4.5	18	ĭ
RECEIVING		NO	YDS		AVG	LG	TD	RECEIVING	NO	YDS		AVG	LG	TD
Rondale Moore		11	51		4.6	11	0	Tyler Lockett	4	115		28.8	48	0
Zach Ertz		8	88		11.0	25	2	DK Metcalf	4	31		7.8	40	0
James Conner		5	37		7.4	17	0	Gerald Everett	3	37		12.3	14	0
A.J. Green		4	78		19.5	31	0	Will Dissly	1	16		16.0	16	0
Antoine Wesley		4	44		19.5	20		Colby Parkinson	1	10		6.0	6	
Christian Kirk		2	25		12.5	14	0	DeeJay Dallas	1	2		2.0	2	0
Eno Benjamin		2	25 5		5.0	5	0	TOTAL	14	207		14.8	48	0 <b>0</b>
TOTAL		35	328		9.4	31	0 2	IUIAL	14	207		14.0	40	0
TOP DEFENSE		тот	SOLO	AST	SCK	YDS	INT	TOP DEFENSE	тот	SOLO	AST	SCK	YDS	TNT
														INT
Jordan Hicks		8	4	4	0.0	0.0	0	Jordyn Brooks	15	11	4	0.0	0.0	0
Jalen Thompson		6	5	1	0.0	0.0	0	Bobby Wagner	13	5	8	0.0	0.0	0
Isaiah Simmons		6	2	4	1.0	6.0	0	Sidney Jones IV	11	9	2	0.0	0.0	0
FIELD GOALS		FGM/FC	GA	PERCE			RESULTS	FIELD GOALS	FG	M/FGA	P	ERCENT		RESULTS
Matt Prater			L-3	33		39WL, 53	G, 36WL	Jason Myers		2-2		100.0	2	27G, 27G
TOTAL		1	-3	33	.0			TOTAL		2-2		100.0		
			Team	Stati	ctics			Cardinals	Seahawks					
					SUICS									
			First Dow					29	16					
			3rd-Dowi					7/14/50%	2/10/20%					
			4th-Dow	n Eff. (M	1ade/Att	/Pct)		1/1/100%	0/1/0%					

icum statistics	curumuts	Scanawits
First Downs	29	16
3rd-Down Eff. (Made/Att/Pct)	7/14/50%	2/10/20%
4th-Down Eff. (Made/Att/Pct)	1/1/100%	0/1/0%
Total Net Yards	413	266
Total Plays	79	49
Yards Per Play	5.2	5.4
Rushes/Net Yards	33/95	19/86
Net Passing	318	180
Pass Attempts/Completions	44/35	26/14
Had Intercepted	0	0
Sacked/Yards Lost	2/10	4/27
Punts/Average	4/41.3	5/51.4
Penalties/Yards	3/32	2/17
Fumbles/Lost	4/0	2/0
Possession Time	40:22	19:38



## **WEEK 12** Arizona Cardinals 33, Chicago Bears 22 60,803 Soldier Field Dec 5, 2021



Arizona Cardinals ..... 14 3 9 33 7 Chicago Bears ..... 0 7 7 8 22

#### Recap

The Cardinals returned from the bye week to face the Bears on a cold, rainy and windy Sunday afternoon at Soldier Field. Already in possession of the NFL's best record at 9-2, Arizona was bolstered by the return of two offensive stars - QB Kyler Murray and WR DeAndre Hopkins - each of whom missed the previous three games with injuries. While both clearly made their presence felt, the Cardinals defense significantly aided the effort with four INIs off QB Andy Dalton that each led to scores (3 TDs and 1 FG for 23 points). Arizona committed zero turnovers itself and Murray accounted for four total TDs (two passing) in leading the Cards to a 33-22 win, their 10th victory of the year. It also improved their road record to 7-0 in 2021 and each was by 10+ points; the Cards joined the 1968 Cowboys as the only teams in NFL history to accomplish that.

On the game's third play from scrimmage, Arizona created its first takeaway when Dalton's 3rd-n-6 pass deflected off WR Jakeem Grant into the hands of Cards S Jalen Thompson, who returned the INT 6 yards to the CHI 28. The Cardinals soon faced a 4th-n-2 at the 20 and decided to go for it. And Murray went for all of it, lofting a pass down the right sideline that Hopkins gathered at the front pylon and somehow managed to tap both feet in bounds. Down 7-0, the Bears moved to the AZ 20 in 9 plays but on 3rd-n-6 from there, TE Cole Kmet could not get a handle on Dalton's pass and the ball bounced in the air. S Budda Baker snatched it and returned the pick 77 yards to the CHI 15. On 3rd-n-gal from the 9, Murray scrambled around the right side for a TD that put AZ up 14-0 with 1:39 to go in the opening guarter. The Bears next drive saw them convert a 4th-n-8 from the AZ 27 with an 11-yard completion to Grant and RB David Montgomery eventually punched it in from a yard out to make it 14-7. The Cards then moved 74 yards in 7 plays on a drive that was dominated by RB James Conner. After rushing 3 times for 31 yards, on 3rd-n-2 from the CHI 23 he stabbed a Murray pass with his left hand near the line of scrimmage, transferred it to his right and raced down the sideline for a TD that gave AZ a 21-7 lead it would take into halftime. halftime.

The lead increase to 24-7 on the opening drive of the 3rd quarter thanks to a 33-yard Matt Prater FG that capped a 9-play, 51-yard drive. Chicago trimmed it to 24-14 on its next drive when Montgomery scored again, this time from 2 yards out after a lengthy drive that covered 73 yards in 13 plays and consumed 7:02. P Andy Lee's 58-yard punt pinned the Bears at their own 2 to start the next drive. AZ forced a punt thanks to LB Jordan Hicks' 2nd sack of the day but a roughing the punter call gave the Bears a fresh set of downs. On the next play though, LB Chandler Jones pressured Dalton and deflected a pass that CB Byron Murphy Jr. picked off and returned to the Chicago 12. Murray ran for 9 yards on 1st down and then raced around the right end for 3 yards to claim his 2nd rushing TD of the afternoon. With 2:45 to go, an 8-yard Dalton-to-Grant TD pass and successful two-point conversion provided the game's final points.

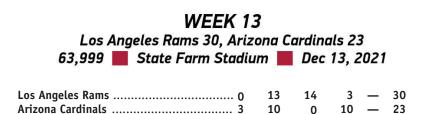
Murray reached a host of milestones on the day, including becoming the 4th youngest QB in NFL history to eclipse 10,000 career passing yards. His 2 rushing TDs gave him 20 in his career and made him the fastest player in NFL history (41 games) to have 20+ rushing and 60+ passing TDs.

#### **SCORING DRIVES**

TEAM	QTR	TIME	SCORING	PLAY												ARI	CHI
Cardinals	1	10:55	D.Hopkins	20 yd. p	ass from	K.Murray	(M.I	Prater kick)	(4-28, 2:40)							7	0
Cardinals	1	01:39	K.Murray 9													14	0
Bears	2	08:50	D.Montgo	nery 1 yo	l. run (C	.Santos k	ck) (	13-77, 7:49	)							14	7
Cardinals	2	05:40	J.Conner 2	23 yd. pa	ss from I	K.Murray	M.Pr	ater kick) (7	7-74, 3:10)							21	7
Cardinals	3	09:52	M.Prater 3													24	7
Bears	3	02:49						ntos kick) (1	3-73, 7:03)							24	14
Cardinals	4	08:31	M.Prater 2													27	14
Cardinals	4	06:23	K.Murray 3													33	14
Bears	4	02:45	J.Grant 8	yd. pass	from A.D	alton (A.	Dalto	on-J.Graham	pass) (12-75, 3:38)							33	22
		ARIZON		-						СНІС		) BEAF	-				
PASSING		ATT	CP YDS	SK/YD			NT	RTG	PASSING	ATT	CP	YDS	SK/YD	TD	LG	INT	RTG
Kyler Murray		15	11 123	1/3		23t	0	136.9	Andy Dalton	41	26	229	3/12	2	34	4	54.9
TOTAL		15	11 123	1/3	2	23T	0	136.9	TOTAL	41	26	229	3/12	2	34	4	54.9
RUSHING			ATT	YDS	AVG	L	G	TD	RUSHING		ATT	YD	s	AVG		LG	TD
James Conner			20	75	3.8	2	1	0	David Montgomery		21	9	0	4.3		24	1
Kyler Murray			10	59	5.9	1	4	2	Khalil Herbert		4	1	6	4.0		7	0
Rondale Moore			3	2	0.7		7	0	Andy Dalton		2		6	3.0		6	0
Eno Benjamin			2	1	0.5		1	Ō	TOTĂL		27	11	2	4.1		24	1
TOTAL			35	137	3.9	2	1	2									
RECEIVING		1	NO Y	DS	AVG	L	G	TD	RECEIVING		NO	YD	5	AVG		LG	TD
James Conner			2	36	18.0	2	ßt	1	David Montgomery		8	51	1	6.4		12	0
DeAndre Hopkins			2	32	16.0	20	)t	1	Jakeem Grant Sr.		5	67	2	12.4		34	1
Demetrius Harris			2	7	3.5		7	0	Darnell Mooney		5	2	7	5.4		12	0
A.J. Green			1	14	14.0	1	4	0	Cole Kmet		3	41	1	13.7		24	0
Eno Benjamin			1	12	12.0	1	2	0	Damiere Byrd		3	30	5	12.0		19	0
Zach Ertz			1	10	10.0	1	0	0	Khalil Herbert		1	11	1	11.0		11	0
Rondale Moore			1	8	8.0		8	0	Jimmy Graham		1			1.0		1t	1
Christian Kirk			1	4	4.0		4	0	TOTAL		26	229	9	8.8		34	2
TOTAL			11 1	23	11.2	23	Т	2									
TOP DEFENSE		TO		AST	r so	CK Y	DS	INT	TOP DEFENSE	то	т	SOLO	AST	SCI	к	YDS	INT
Jordan Hicks		12		4			1.0	0	Roquan Smith		8	4	4	0.0		0.0	0
Jalen Thompson		10		3			0.0	1	Artie Burns		5	5	0	0.0		0.0	0
Budda Baker		6	5 4	2	2 0	.0	0.0	1	Eddie Jackson		5	4	1	0.0	0	0.0	0
FIELD GOALS Matt Prater TOTAL			FGM/FGA 2-2 <b>2-2</b>		PERCEN 100 100	.0		<b>RESULTS</b> 3G, 25G	FIELD GOALS	N		<b>I/FGA</b> d Goals	F	PERCENT	г	RI	ESULTS

Team Statistics	Cardinals	Bears
First Downs	14	26
3rd-Down Eff. (Made/Att/Pct)	5/11/45%	6/15/40%
4th-Down Eff. (Made/Att/Pct)	1/2/50%	4/4/100%
Total Net Yards	257	329
Total Plays	51	71
Yards Per Play	5.0	4.6
Rushes/Net Yards	35/137	27/112
Net Passing	120	217
Pass Attempts/Completions	15/11	41/26
Had Intercepted	0	4
Sacked/Yards Lost	1/3	3/12
Punts/Average	2/49.5	2/45.5
Penalties/Yards	8/63	6/45
Fumbles/Lost	2/0	2/0
Possession Time	25:15	34:45







Recap In a week 14 Monday night match-up at State Farm Stadium, the 10-2 Cardinals had a chance to clinch a playoff berth when they hosted the 8-4 Rams. But it was the undermanned visitors who left town with a 30-23 win after capitalizing on two Arizona turnovers as well as a pair of key 4th down stops. The Cards fought til the end, recovering an on-side kick to gain one final possession but the comeback came up short. Arizona RB James Conner was exceptional gaining 125 total yards (31 rushing, 94 receiving) and rushing for 2 TDs to give him 14 for the year. WR A.J. Green caught 7 passes for 102 yards and QB Kyler Murray led AZ with 61 rushing yards.

Arizona got the ball first and took a 3-0 lead when K Matt Prater's 53-yard FG capped a 10-play, 40-yard drive. After an LA 3-n-out, the Cards again marched deep into Rams territory. But on 2nd-n-goal from the 4, DT Aaron Donald tipped Murray's pass at the line and LB Ernest Jones intercepted it at the 1. His 31-yard return set the Rams up at their own 32. From there they moved 68 yards in 10 plays and UB Matthew Stafford ended the drive with a 2-yard TD pass to WR Odell Beckham Jr. on 3rd and goal that gave LA a 7-3 lead. It increased to 10-3 on the next Rams possession thanks to a 55-yard Matt Gay FG. The ensuing series saw the Cards again move deep downfield and they ultimately went for it on 4th-n-goal at the 1. RB James Conner punched it in to the the game at 10 with 3:18 to go in the half. The biggest play of the next drive was a 40-yard Stafford-to-Beckham completion to the AZ 24. It set up Gay's 35-yard FG that made it 13-10 with 0:35 left until halftime. Murray then got the Cards in position for their own FG thanks to 3 runs for 36 yards and Prater tied it as the half expired on his second 53-yard FG of the game.

The opening minutes of the 3rd quarter would prove to be a key critical juncture in the game. On the 3rd play from scrimmage, Stafford connected deep down the field with WR Van Jefferson for a 52-yard ID that made it 20-13. Then two plays later, Murray attempted to loft a pass to TE Zach Ertz but LB Leonard Floyd leapt, batted it in the air and INT'd it to set the Rams up at the AZ 19. They cashed in on the takeaway when Stafford found WR Cooper Kupp for a 4-yard ID that made it 27-13. The ensuing drive saw AZ advance to the LA 14; on 4th-n-2 from there they went for it but came up empty when WR DeAndre Hopkins could not come down with a Murray pass. A LD Zach Allen 3rd down sack of Stafford ended the next LA drive and when the Cards got the ball back they made it court. Murray marched them 73 yards in 6 plays and Conner's 2nd runshing ID of the night – an 8-yard run on a direct snap – made it 27-20 with 13:38 left. Stafford completions of 18 yards to Beckham and 44 yards to Cupp set up a 33-yard FG that put LA back up 10 with 7:20 remaining. Two minutes later, AZ was at the LA 37 and faced a 4th-n-1 but Conner was stopped for no gain and the Cards turned it back to the Rams with 5:17 left. With 2:44 to play, the Cards would get it back at their own 13 following an LA punt. Prater's 49-yard FG with :37 no go left AZ down 7 and in need of an onside kick recovery. They got it when LB Zaven Collins came away with the ball to set the Cards up at their own 48 with :34 on the clock. But penalties and a sack ultimately extinguished the comeback hopes and the Cards ended the game 7 points short.

#### **SCORING DRIVES**

TEAM	QTR	TIME	SCORING PLAY	LAR	ARI
Cardinals	1	10:58	M.Prater 53 yd. Field Goal (10-40, 4:02)	0	3
Rams	2	12:53	0.Beckham 2 yd. pass from M.Stafford (M.Gay kick) (10-68, 5:57)	7	3
Rams	2	07:23	M.Gay 55 yd. Field Goal (8-34, 2:54)	10	3
Cardinals	2	03:18	J.Conner 1 yd. run (M.Prater kick) (9-75, 4:05)	10	10
Rams	2	00:35	M.Gay 35 yd. Field Goal (7-53, 2:43)	13	10
Cardinals	2	00:00	M.Prater 53 yd. Field Goal (6-40, 0:35)	13	13
Rams	3	13:36	V.Jefferson 52 yd. pass from M.Stafford (M.Gay kick) (3-75, 1:24)	20	13
Rams	3	09:45	C.Kupp 4 yd. pass from M.Stafford (M.Gay kick) (7-19, 3:19)	27	13
Cardinals	4	13:38	J.Conner 8 yd. run (M.Prater kick) (6-73, 3:07)	27	20
Rams	4	07:20	M.Gay 33 yd. Field Ġoal (10-60, 6:18)	30	20
Cardinals	4	00:37	M.Prater 49 yd. Field Goal (11-56, 2:07)	30	23
			IGELES RAMS ARIZON	A CARDINALS	

	LOS AN	NGE	LES R	AMS						ARIZON		ARDIN	IALS				
PASSING	ATT	СР	YDS	SK/YD	TD	LG	INT	RTG	PASSING	ATT	СР	YDS	SK/YD	TD	LG	INT	RTG
Matthew Stafford	30	23	287	3/20	3	52t	0	139.2	Kyler Murray	49	32	383	4/39	0	47	2	72.1
TOTAL	30	23	287	3/20	3	52T	0	139.2	TÖTAL	49	32	383	4/39	0	47	2	72.1
RUSHING		ATT	Y	DS	AVG		LG	TD	RUSHING		ATT	YD	s	AVG		LG	TD
Sony Michel		20		79	4.0		19	0	Kyler Murray		7	6	1	8.7		17	0
Van Jefferson		1		10	10.0		10	0	James Conner		13	3	1	2.4		13	2
TOTAL		21	;	89	4.2		19	0	Rondale Moore		2	1	1	5.5		6	0
									TOTAL		22	10	3	4.7		17	2
RECEIVING	1	0/	YD	S	AVG		LG	TD	RECEIVING		NO	YDS	5	AVG		LG	TD
Cooper Kupp		13	12	3	9.5		44	1	James Conner		9	94	, ŧ	10.4		18	0
Odell Beckham		6	7	7	12.8		40	1	A.J. Green		7	102	2	14.6		36	Ō
Van Jefferson		2	5	8	29.0		52t	1	DeAndre Hopkins		5	54	, ŧ	10.8		15	0
Kendall Blanton		2	2	9	14.5		23	0	Zach Ertz		5	42	2	8.4		14	0
TOTAL	:	23	28	7	12.5		52T	3	Christian Kirk		3	86	5	28.7		47	0
									Rondale Moore		3	1	5	1.7		7	0
									TOTAL		32	383	3	12.0		47	0
TOP DEFENSE	<b>T0</b> 1	г	SOLO	AST	S	ск	YDS	INT	TOP DEFENSE	то	т	SOLO	AST	SC	к	YDS	INT
Leonard Floyd	8	3	5	3	C	0.0	0.0	1	Jalen Thompson		9	5	4	0.	0	0.0	0
Ernest Jones	7	7	5	2	C	0.0	0.0	1	Jordan Hicks		7	6	1	0.	0	0.0	0
Darious Williams	6	5	6	0	C	0.0	0.0	0	Robert Alford		7	5	2	0.	0	0.0	0
FIELD GOALS		FGM/	FGA	PER	CENT		F	RESULTS	FIELD GOALS		FGM/	FGA	PERC	ENT		R	ESULTS
Matt Gay		,	3-3	1	100.0		55G, 3	5G, 33G	Matt Prater			3-3	10	0.0		53G, 53	3G, 49G
TOTAL			3-3	1	00.0				TOTAL			3-3	10	0.0			

Team Statistics	Rams	Cardinals
First Downs	18	22
3rd-Down Eff. (Made/Att/Pct)	6/12/50%	8/15/53%
4th-Down Eff. (Made/Att/Pct)	0/0/0%	2/4/50%
Total Net Yards	356	447
Total Plays	54	75
Yards Per Play	6.6	6.0
Rushes/Net Yards	21/89	22/103
Net Passing	267	344
Pass Attempts/Completions	30/23	49/32
Had Intercepted	0	2
Sacked/Yards Lost	3/20	4/39
Punts/Average	3/40.0	1/52.0
Penalties/Yards	5/40	7/54
Fumbles/Lost	1/0	1/0
Possession Time	29:04	30:56



## **WEEK 14** Arizona Cardinals 12, Detroit Lions 30 45,211 📕 Ford Field 📕 Dec 19, 2021



Arizona Cardinals ..... 0 0 6 6 12 Detroit Lions ..... 3 14 7 6 30

#### Recap

Playing on a short week following a Monday night game vs. the Rams, the Cardinals went to Detroit in Week 15 with a perfect 7-0 road record on the season and a chance to clinch a playoff berth. They returned to AZ with a 30-12 loss after falling behind the Lions early and not being able to find a rhythm. Detroit – which was led by RB Craig Reynolds' 112 rushing yards and QB Jared Goff's 3 passing TDs – led 17-0 at halftime and kept the Cardinals out of the end zone until the 4th quarter.

The Lions started their afternoon by taking the opening kickoff and embarking upon a 15-play, 63-yard drive that consumed 8:50 of the first quarter; it ended on a 37-yard Riley Patterson FG. Detroit's on-side attempt on the kickoff that followed was recovered by LB Joe Walker and the Cards offense took over in Lions territory. While they could not capitalize on the field position, the ensuing punt pinned the Lions at their own 7. But Detroit responded by marching to the AZ 37 by the end of the first guarter and struck big on the first play of the second. Goff eluded an AZ blitzer before finding WR Amon-R3 St. Brown deep down the left side for a 37-yard TO that made it 10-0. Midway thru the 2nd the Cards reached the DET 44 but a 3rd down sack ended that drive. Just before halftime, they had their deepest penetration of the game to that point and reached the DET 6 but incomplete passes on 3rd and 4th downs turned it over at the 2:00 warning. The Lions then moved to the AZ 21 in 8 plays, aided by two roughing the passer penalties. With 0:19 left, Goff found WR Josh Reynolds down the middle and the Td connection that put the Lions up 17-0 at halftime.

The Cards got on the board on the opening series of the 2nd half when a heavy dose of runs from RBs Chase Edmonds (3 for 30) and James Conner (3 for 24) helped set up K Matt Prater's 29-yard FG. On the next series, DT Leki Fotu forced a fumble by RB Godwin Igwebuike and CB Byron Murphy Jr. recovered at the AZ 44. However, 2 plays later CB Amani Oruwariye made a diving INT along the sideline and returned it 50 yards to the AZ 6. On the next snap, Goff hit FB Jason Cabinda for a 6-yard TD pass that made it 24-3. The following AZ drive covered 72 yards in 11 plays and Prater's 29-yard FG made it 24-6 with just under 4 minutes to go in the third. But Detroit answered early in the 4th with Patterson's 47-yard FG that increased the lead to 27-6. With 4:40 remaining, Murray ended a 12-play, 87-yard rive with hits 26-yard TD completion to WR Christian Kirk. Now down 27-12 after an incompletion on the 2-point try, AZ attempted an onside kick but was unsuccessful. After the Lions recovery, Patterson's 45-yard FG in al points in the 30-12 contest.

#### SCORING DRIVES

TEAM Lions Lions Cardinals Lions Cardinals Lions Cardinals Lions	QTR 1 2 3 3 3 4 4 4 4	<b>TIME</b> 06:10 14:53 00:19 11:22 08:10 03:54 13:15 04:40 02:46	R.F A.S J.F M.I J.C M.I R.F C.k R.F	Reynolds 2 Prater 29 Cabinda 6 Prater 29 Patterson Kirk 26 yd. Patterson	37 yd. Fi 37 yd. p 2 yd. pa yd. Field yd. pass yd. Field 47 yd. Fi pass fro 45 yd. Fi	ass from ss from Goal (! from J Goal ( ield Goa om K.Mi	m Ì.G 1 J.Go 9-64, .Goff 11-72 al (10 urray	-63, 8:5 off (R.P. ff (R.Pa 3:38) (R.Patte , 4:16) -46, 5:3 (pass fa	i0) atterson k tterson kick) erson kick) iled) (12-1	ick) (8-93, 3:49) :k) (9-97, 1:40) (1-6, 0:05) 87, 3:08)						<b>ARI</b> 0 0 3 3 6 6 12 12	<b>DET</b> 3 10 17 17 24 24 27 27 30
<b>PASSING</b> Kyler Murray Colt McCoy		ARIZON ATT 41 9	<b>CP</b> 23 6	<b>YDS</b> 257 56	<b>SK/YD</b> 2/20 0/0	<b>TD</b> 1 0	<b>LG</b> 27 13	INT 1 0	<b>RTG</b> 72.9 83.6	<b>PASSING</b> Jared Goff <b>TOTAL</b>	DETRO ATT CP 26 21 26 21	<b>YDS</b> 216	NS SK/YD 2/4 2/4	TD 3 3	LG 37t 37T	INT 0 0	<b>RTG</b> 139.7 <b>139.7</b>
TOTAL RUSHING Chase Edmonds James Conner Jonathan Ward Kyler Murray Colt McCoy Rondale Moore TOTAL			29 (TT 6 8 1 4 1 1 21	313 YDS 53 39 6 3 3 1 105		1 AVG 8.8 4.9 6.0 0.8 3.0 1.0 5.0	27	1 LG 23 22 6 4 3 1 23	74.8 TD 0 0 0 0 0 0 0 0 0 0	<b>RUSHING</b> Craig Reynolds Jermar Jefferson Amon-Ra St. Brown Godwin Igwebuike <b>TOTAL</b>	ATT 26 5 1 2 34	1	DS 12 9 5 0 26	<b>AVG</b> 4.3 1.8 5.0 0.0 <b>3.7</b>		LG 27 6 5 0 27	<b>TD</b> 0 0 0 0 <b>0</b> <b>0</b>
RECEIVING Christian Kirk Zach Ertz A.J. Green Antoine Wesley Rondale Moore James Conner Andy Isabella Jonathan Ward TOTAL			9 6 4 3 2 1 1 29	<b>YDS</b> 94 74 64 19 9 31 13 9 <b>313</b>		AVG 10.4 12.3 16.0 6.3 3.0 15.5 13.0 9.0 <b>10.8</b>		LG 26t 20 27 7 10 16 13 9 <b>27</b>	<b>TD</b> 1 0 0 0 0 0 0 0 1	RECEIVING Amon-Ra St. Brown Josh Reynolds Kalif Raymond Godwin Igwebuike Shane Zylstra Jason Cabinda Craig Reynolds TOTAL	NO 8 2 2 1 1 1 2 1 21	6 2 1 1	00 58 20 11 16 5	AVG 11.3 11.3 10.0 5.5 16.0 6.0 5.0 <b>10.3</b>		LG 37t 22t 15 13 16 6t 5 37T	<b>TD</b> 1 1 0 0 0 1 0 <b>3</b>
<b>TOP DEFENSE</b> Jalen Thompson Markus Golden Isaiah Simmons		<b>TOT</b> 10 8 6	)	<b>SOLO</b> 7 8 6	<b>AST</b> 3 0 0	<b>SCI</b> 0.0 1.0 0.0	0 0	<b>YDS</b> 0.0 0.0 0.0	<b>INT</b> 0 0 0	<b>TOP DEFENSE</b> Charles Harris A.J. Parker Dean Marlowe	<b>TOT</b> 12 6 5	<b>SOLO</b> 7 6 4	<b>AST</b> 5 0 1	<b>SC</b> 1. 0. 0.	5	<b>YDS</b> 16.0 0.0 0.0	<b>INT</b> 0 0 0
FIELD GOALS Matt Prater TOTAL			FG₽	1/FGA 2-2 2-2 2-2	Р	ERCEN1 100.0 100.0	)		<b>ESULTS</b> 9G, 29G	FIELD GOALS Riley Patterson TOTAL	FGN	1/FGA 3-3 <b>3-3</b>		CENT 100.0 .00.0			<b>RESULTS</b> 7G, 45G
				Team First Dow 3rd-Dow 4th-Dow Total Ne Total Ne Total Pla Yards Pe Rushes// Net Pass Pass Atth Had Inte Sacked/\ Punts/Ar Penaltie:	vns n Eff. (M n Eff. (M t Yards ys r Play Net Yard ing empts/C ercepted (ards Lo: verage s/Yards	lade/At Iade/At s ompleti	tť/Pct			Cardinals 23 7/15/47% 1/3/33% 398 73 5.5 21/105 293 50/29 1 2/20 3/44.0 7/83 1/0	Lions 22 6/13/46% 1/1/100% 338 62 5.5 34/126 212 26/21 0 2/4 3/44.3 6/49						

28:08

1/0

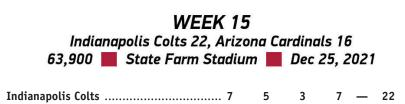
31:52

1/1

Fumbles/Lost

Possession Time





Arizona Cardinals ..... 6



Recap On a Christmas Saturday night at State Farm Stadium, the Cardinals hosted one of NFL's hottest teams in a nationally-televised tilt. The Indianapolis Colts had won 4 of their last 5 and 7 of their last 9 while the Cards had dropped two straight. In the end, it was the visitors who made more big plays and fewer mistakes to claim the 22-16 win. While the loss kept them from clinching a playoff berth, the Cardinals gained postseason entry the next day thanks to a Vikings loss to the Rams.

7

0

3

16

The Cards received the night's opening kickoff and QB Kyler Murray completed 5 straight passes to help them move from their own 20 to the Indy 33. However, they came away empty when K Matt Prater's 51-yard try from there was just wide. On the next play, RB Jonathan Taylor ran 43 yards to the AZ 16. Five plays later on 3rd-n-goal from the 1, QB Carson Wentz found WR T.Y. Hilton in the back of the end zone to give the Colts a 7-0 lead. Arizona started the ensuing drive at its own 10 but they would go 90 yards in 7 plays, the biggest of which came on a spectacular Murray run. It covered 57 yards to the IND 2 and set up RB Chase Edmonds' 2-yard TD that made it 7-6 after the PAT was missed. Early in the 2nd quarter, Indy came up short in attempting to increase its lead when K Michael Badgley's 53-yard FG try descended shy of the cross bar. The Cards then advanced to the IND 34 and went for it on 4th-n-6 from there. Murray appeared to connect with TE Zach Ertz on a 17-yard completion to the 17 but the call was reversed after a Colts challenge. LB Chandler Jones seemed to end Indy's next drive with a strip sack and recovery but the play was wiped out by an illegal contact penalty. That possession ultimately ended in a punt, after which AZ took over at its own 8. On 3rd-n-7 from the 11, Murray had to track down an errant snap in the end zone and was flagged for intentional grounding. The resulting safety made it 9-6 with 4:20 to go in the half and Indy got the ball back after the free kick. Three straight WR Michael Pittman catches covered 12, 14 and 7 yards and helped Indy move into position for a 41-yard Badgley FG that made it 12-6 at intermission.

A sack by Cards S Budda Baker ended the Cotts first drive of the 2nd half leading to a punt on which AZ executed some skillful deception. While returner Christian Kirk drifted to the left side of the field and drew the coverage that way, the punt actually went to the other side where CB Byron Murphy fielded it and raced 48 yards to the Indy 41. After Edmonds picked up 11 yards on a screen pass and a Murray rung gained 7. WR Antoine Wesley hauled in a Murray pass down the left sideline for his first career TD, a 24-yarder that put AZ up 13-12. On the next series, Indy had a 3rd-n-5 at the AZ 35 but Baker tackled Taylor for a 1-yard loss and the Cotts went for it on 4th--4. The Wentz pass fell incomplete and the Cards offense took over at its own 36. Indy got the ball back after a 3-n-out and soon faced a 3rd-n-4 at its own 31, this time Wentz connected with TE Mo Allie-Cox for a 37-yard carch-n-run to the AZ 32. That led to a 37-yard Badgley FG that put Indy back up 15-13 with :03 left in the 3rd. Arizona then drove to the Indy 23 and had a chance to reclaim the lead but Prater's 41-yard FG try hit dreight upright. Completions of 20 yards to Pittman and 31 to Hitkom moved Indy deep into AZ territory where they ultimately faced a 3rd-n-9 at the 14. On that play, Wentz found WR Dezmon Patmon in the back of the end zone to give Indy a 22-13 lead with 6:37 to play. Arizona made a 28-yarder with :28 left to trim the deficit to 6 but were not able to recover the ensuing onside kick and the Colts won by that margin.

#### SCORING DRIVES

TEAM Colts Cardinals Colts Colts Cardinals Colts Colts Cardinals	<b>QTR</b> 1 1 2 2 3 3 4 4 4	TIME 06:11 03:03 04:20 00:01 10:53 00:03 06:37 00:42	T.H C.E Pe M. A.\ M. D.H	Edmonds 2 nalty on K Badgley 42 Wesley 24 Badgley 32	l. pass f yd. rur .Murray Lyd. Fie yd. pas 7 yd. Fie yd. pas	i (kick f enforce eld Goa s from I eld Goa ss from	failed, v ed in er l (10-49 K.Murra l (10-50 C.Went	M.Bad wl) (7- nd zor 5, 4:19 y (M.F 5, 5:18 5, 5:18	lgley kick) ( -90, 3:08) ne for a Safe 9) Prater kick) 8) 3adgley kick								IND 7 9 12 12 15 22 22	<b>ARI</b> 0 6 6 13 13 13 13 16
		INDIAN											CARDIN					
PASSING Carson Wentz		ATT	<b>CP</b>		SK/YD	TD		INT	RTG	PASSING	ATT			SK/YD	<b>TD</b> 1	LG	INT	RTG
TOTAL		28 <b>28</b>	18 <b>18</b>	225 <b>225</b>	2/5 <b>2/5</b>	2 2	39 <b>39</b>	0 0	112.9 <b>112.9</b>	Kyler Murray <b>TOTAL</b>	43 43			0/0 <b>0/0</b>	1	33 <b>33</b>	0 0	85.9 <b>85.9</b>
								-						,			-	
<b>RUSHING</b> Jonathan Taylor		1	<b>ATT</b> 27	<b>YDS</b> 108		AVG 4.0		<b>LG</b> 43	TD	<b>RUSHING</b> Kyler Murray		ATT 4	YD 7		AVG 18.5		LG 57	TD
Nyheim Hines			3	108		4.0 3.7		45 5	0 0	Chase Edmonds		4 16	5		3.5		57 11	0 1
Carson Wentz			2	4		2.0		5	0	Jonathan Ward		10		3	3.0		3	0
Michael Pittman	Jr.		1	3		3.0		3	Õ	TOTAL		21	13		6.3		57	ĭ
TOTAL			33	126		3.8		43	0									
RECEIVING			NO	YDS		AVG		LG	TD	RECEIVING		NO	YDS		AVG		LG	TD
Michael Pittman	Jr.		8	82		10.3		20	0	Chase Edmonds		8	71		8.9		16	0
T.Y. Hilton			4	51		12.8		39	1	Zach Ertz		8	54		6.8		11	0
Mo Alie-Cox			2	42		21.0		37	0	Christian Kirk		7	48		6.9		14	0
Ashton Dulin			1	23		23.0		23	0	Antoine Wesley		2	29		14.5		24t	1
Dezmon Patmon Nyheim Hines			1 1	14 7		14.0 7.0	1	14t 7	1 0	A.J. Green Demetrius Harris		1 1	33		33.0 3.0		33 3	0 0
Kylen Granson			1	6		6.0		6	0	TOTAL		27	245		9.1		33	1
TOTAL			18	225		12.5		39	2			_,						-
TOP DEFENSE		TO	г	SOLO	AST	SC	к	YDS	INT	TOP DEFENSE	Т	от	SOLO	AST	SCK		YDS	INT
E.J. Speed			9	8	1	0.	0	0.0	0	Budda Baker		13	7	6	1.0		4.0	0
George Odum			8	7	1	0.		0.0	0	Antonio Hamilton		7	6	1	0.0		0.0	0
Bobby Okereke		8	8	5	3	0.	.0	0.0	0	Leki Fotu		5	2	3	0.0	)	0.0	0
FIELD GOALS Michael Badgley			FGM/I	F <b>GA</b> 2-3	PERC 6	ENT 6.7	53		<b>RESULTS</b> 1G, 37G	FIELD GOALS Matt Prater		FGM/	FGA 1-3	PERCE 33	NT 3.3	51\		<b>ESULTS</b> RU, 28G
TOTAL				2-3	6	6.0				TOTAL			1-3	33	.0			
				Team	Stati	stics				Colts	Cardina	als						
				First Dov						20		20						
				3rd-Dow						8/15/53%	6/13/4	46%						
				4th-Dow Total Net		Made/A	tt/Pct)			0/1/0% 346	1/3/3	33% 378						
				Total Pla						63		578 64						
				Yards Pe						5.5		5.9						
				Rushes/N		ls				33/126	21/	133						
				Net Pass						220		245						
				Pass Atte			10NS			28/18	43	8/27						
				Had Inte Sacked/\						0 2/5		0 0/0						
				Punts/A		JL				3/38.3		0/0 39.0						
				Penalties						5/40		/85						
				Fumbles/	Lost					0/0		2/0						
				Possessio	on Time					35:29	24	4:31						

**2021 GAME SUMMARIES** 



## **WEEK 16** Arizona Cardinals 25, Dallas Cowboys 22 93,459 📕 AT&T Stadium 📕 Jan 2, 2022



Arizona Cardinals ..... 3 9 3 25 10 Dallas Cowboys ..... 0 7 15 22 0

#### Recap

The Cardinals went to Dallas in the penultimate game of the regular season to face one of the NFL's hottest teams. The 11-4 Cowboys had won 4 straight and were coming off a 56-14 division-clinching win over Washington. They featured the NFL's #1 offense in terms of yards and points per game and a defense that led the league in takeaways. On top of that, the Cardinals were without 6 starters – 3 on each side of the ball – while looking to snap a 3-game losing streak. Behind an inspired performance in all 3 phases – as well as some strategic sleight of hand – the Cards emerged with a 25-22 victory that gave them a franchise record 8th road win and improved their overall record to 11-5. Led by QB Kyler Murray – who upped his lifetime mark as a starter at AT&B Stadium to 8-0 – the Cardinals offense scored on 5 of its first 6 drives and played turnover-free football. The AZ defense surrendered points on just 1 of Dallas' first 6 possessions and held the Cowboys to 45 rushing yards, including 16 for All-Pro RB Ezekiel Elliott.

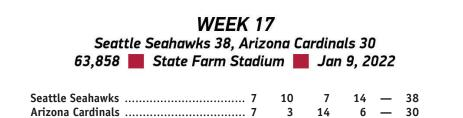
After forcing a Dallas punt to begin the game, Arizona opened the scoring on its first series when a 42-yard WR A.J. Green catch down the left sideline helped set-up a 24-yard K Matt Prater FG. Dallas had a chance to even things up on the ensuing drive but K Greg Zuerlein's 43-yard FG try missed to the left. Early in the 2nd, the Cards faced a 4th-n-2 at their own 36 and lined up to punt. But 5 Chris Banjo took the direct snap and lofted a pass down the middle to 3rd-5tring RB Jonathan Ward who executed the NFL's catch of the season. Leaving his feet and reaching around the Dallas defender who interfered with him, Wars and lofted the NFL's catch of the season. Leaving his feet and reaching around the Dallas defender who interfered with him, Wars and the DAL 41. The long drive would ultimately reach the 1-yard line where AZ went for it on 4th down. Murray faked a handoff and ran to his left before flipping it to WR Antoine Wesley for a 10. With 1:25 to go in the half. Dallas trimmed the deficit to 10-7 when QB Dak Prescott's 21-yard TD pass to WR Michael Galup capped an 11-play, 77-yard drive. After the kickoff, AZ took over at its own 25 with 3 timeouts and 85 seconds until halftime. Murray moved the Cards 40 yards into position for a 53-yard FG that made it 13-7 at intermission.

Murray opened the 2nd half by going 7-for-7 passing for 77 yards, the biggest throw of which was a 43-yard WR Christian Kirk connection to the DAL 23. On 3rd-n-6 from the 19, Murray again went the way of Wesley who made a leaping catch inside the left pylon for his 2nd TD of the day. After a Dallas 3n-out, the Cards again moved inside the Cowboys 10 and faced a 4th-n-5 at the 8. While Prater came out, most of the regular offense – including Murray - stayed on the field and lined up to run a play. The subterfuge forced Dallas to use its 1st time out of the 2nd half – something that would prove critical later in the game – and after it Prater hit the 26-yarder to make it 22-7 with 4:01 to go in the 3rd. Later in the quarter, the Cowboys would take over at the AZ 31 after a Cardinals punt and Prescott capitalized on the fortuitous field position by getting Dallas into the end zone with his 2-yard toss to WR Cedrick Wilson. With 10:30 to go, the Cowboys again had the ball and down by 8 when a scrambling Prescott was tracked down by LB Isaiah Simmons who forced a fumble that LB Dennis Gardeck recovered at the PAL 4th 2 1 by 11 with 8:32 to go. Dallas answered by moving 75 yards in 8 plays and Prescott's 2-yard D to WR Amari Cooper and subsequent 2-point conversion made it a 3-point game with 4:42 to play. Arizona needed its offense to deliver a sustained drive and it did just that. After Murray gained 15 yards on a designed run, he three for 11 to IE Zach Ertz and RB Chase Edmonds ran for 11 in before doing so. However, the on-field official ruled him down and the timeout-less Cowboys had no ability to challenge. The next play saw Murray run for 9 yards to the other side of the 2-minute warming and the Cards could kneel down after that.

#### **SCORING DRIVES**

TEAM Cardinals Cardinals Cardinals Cardinals Cardinals Cowboys Cardinals Cowboys Cardinals Cowboys	QTR 1 2 2 3 3 4 4 4	<b>TIME</b> 07:46 05:27 01:25 00:03 09:39 04:01 13:49 08:32 04:42	M.F A.W M.G M.F A.W M.F C.W M.F	iallup 21 Prater 53 Vesley 19 Prater 26 Vilson 2 y Prater 38	yd. Field yd. pass f yd. pass yd. Field yd. Field d. pass f yd. Field	from K from I Goal ( from I Goal ( rom D. Goal (	Murra D.Preso 10-40 K.Murr 9-49, Presco 5-24,	3:12) y (M.Pra cott (G.J , 1:25) ay (pass 4:44) ott (G.Zu 1:58)	s failed) (8-7 uerlein kick)	-91, 8:25)   (11-77, 4:02) 5, 5:21)								ARI 3 10 10 13 19 22 22 25 25	DAL 0 7 7 7 7 13 14 22
		ARIZOI	NA C		IALS						D	ALL	AS C	оwво	OYS				
<b>PASSING</b> Kyler Murray Chris Banjo <b>TOTAL</b>		ATT 38 1 39	26 1 27	YDS 263 23 286	SK/YD 1/14 0/0 1/14	<b>TD</b> 2 0 <b>2</b>	<b>LG</b> 43 23 <b>43</b>	INT 0 0 0	<b>RTG</b> 105.5 118.8 <b>107.4</b>	<b>PASSING</b> Dak Prescott Cedrick Wilson <b>TOTAL</b>		ATT 38 1 39	24 1 25	YDS 226 31 257	SK/YD 1/1 0/0 1/1	<b>TD</b> 3 0 <b>3</b>	LG 26 31 31	INT 0 0 0	RTG 105.8 118.8 108.6
RUSHING Chase Edmonds Kyler Murray Greg Dortch Eno Benjamin Jonathan Ward TOTAL			ATT 18 9 1 2 2 32		3 4 3 3	AVG 2.9 4.9 24.0 1.5 1.5 <b>4.0</b>		LG 14 15 24 2 2 2 24	<b>TD</b> 0 0 0 0 0 0 <b>0</b> 0 <b>0</b>	<b>RUSHING</b> Dak Prescott Ezekiel Elliott Tony Pollard <b>TOTAL</b>			ATT 5 9 3 17	1	<b>S</b> 0 6 9 <b>5</b>	AVG 4.0 1.8 3.0 <b>2.6</b>		LG 12 6 5 12	<b>TD</b> 0 0 0 <b>0</b> <b>0</b>
RECEIVING Zach Ertz Christian Kirk Chase Edmonds Antoine Wesley A.J. Green Jonathan Ward Greg Dortch TOTAL			NO 7 5 4 3 1 1 27	<b>YDS</b> 41 79 20 30 74 23 10 <b>286</b>	L ) ) ; 3	AVG 5.9 13.2 5.8 7.5 24.7 23.0 10.0 <b>10.6</b>		LG 11 43 17 19t 42 23 10 43	<b>TD</b> 0 0 2 0 0 0 0 2	RECEIVING Dalton Schultz Cedrick Wilson CeeDee Lamb Tony Pollard Michael Gallup Amari Cooper Ezekiel Elliott TOTAL			NO 6 3 3 3 1 25	<b>YD</b> 54 35 57 49 30 18 14 <b>25</b> 7	4 5 1 9 5 3 4	AVG 9.0 5.8 17.0 16.3 12.0 6.0 14.0 <b>10.3</b>		LG 14 11 26 31 21t 9 14 31	TD 0 1 0 1 1 1 3
<b>TOP DEFENSE</b> Isaiah Simmons Byron Murphy Jr. Kevin Peterson			9 7 7	<b>SOLO</b> 7 7 5	<b>AST</b> 2 0 2	0	CK .0 .0	<b>YDS</b> 0.0 0.0 0.0	<b>INT</b> 0 0 0	<b>TOP DEFENSE</b> Leighton Vander Escl Jayron Kearse Donovan Wilson	h		0 0 6 6	<b>SOLO</b> 9 5 3	<b>AST</b> 1 1 3	0	CK 1.0 1.0 1.0	<b>YDS</b> 0.0 0.0 0.0	INT 0 0 0
FIELD GOALS Matt Prater TOTAL		F		5A -4 -4	PERCEN 100. 100.	0	24G		<b>RESULTS</b> 26G, 38G	FIELD GOALS Greg Zuerlein TOTAL			FGN	1/FGA 0-1 0-1	I	PERCEN 0 0	.0	R	<b>ESULTS</b> 43WL
			Fi 31 41 Ta 74 Ri Ri Ri 82 Ri 84 Ri 84 Ri 84 Fi	rst Downs rst Downs rd-Down E hotal Net Ya otal Plays ards Per Pl ushes/Net et Passing ass Attem ad Interce acked/Yaru unts/Avery umbles/Lo ossession	ff. (Made iff. (Made ards Yards pts/Comp ppted ds Lost age ards st	/Att/Po /Att/Po	ct)			Cardinals 23 7/16/44% 2/2/100% 399 72 5.5 32/127 272 39/27 0 1/14 3/40.3 7/45 0/0 34:42	Cowboys 19 3/11/27% 3/3/100% 3/100% 3/17/45 256 39/25 0 1/1 4/488 10/88 3/1 25:18								







Recap Playing a Week 18 regular season game for the first time, Arizona hosted Seattle with a chance to claim the NFC West crown with a win and Rams loss to the 49ers. While the latter occurred, the Cards could not take care of the former as 08 Russell Wilson threw three TD passes and RB Rashaad Penny ran for one to give the visitors a 38-30 win. RB James Conner returned to the lineup and scored a pair of TDs – a 20-yard catch as well as his 15th rushing TD of the year. It was a back-and-forth affair with multiple lead changes but Seattle outscored the Cards 21-6 over the final 17 minutes to earn the victory.

The first score of the game came 12 seconds into it on the second play from scrimmage. LB Chandler Jones sacked Wilson from behind forcing a fumble that DT Zach Allen scooped up and returned 16 yards for his first TD since high school. The Seahawks answered almost as quickly when Wilson and WR Tyler Lockett connected on a 43-yard TD completion less than two-and-a-half minutes later to tie the game. Midway through the opening quarter the Cards offense took over at its own 11 and embarked upon the longest drive of the season in terms of plays (19) and time (10:41). It ended with K Matt Prater's 41-yard FG that made it 10-7 with 11:44 to go in the second quarter. The Seahawks responded with their own long drive – this one 10 plays and 75 yards – and Wilson ended it with another TD pass to Lockett (5 yards). With 1:21 to play in the half, Seattle increased its lead to 17-10 via a 38-yard K Jason Myers FG.

The Cards got the ball first after intermission and made it count. QB Kyler Murray completed all 5 of his pass attempts including a 35-yarder to WR Christian Kirk, a 14-yarder to TE Zach Ertz and finally with a short pass to Conner that he took 20 yards for a game-tying TD. Soon thereafter the Seahawks faced a 3rd-n-7 from their own 28 when S Jalen Thompson INT'd a Wilson pass and returned it 33 yards to the 1. That led to a 1-yard Conner run that put AZ back on top by 7 with 9:25 to go in the third. After trading punts, the Seahawks tied the game again later in the quarter with a 5-play, 72-yard TD drive. A 29-yard Penny run took it to the AZ 25 and on the next play Wilson hit WR Fredite Swain down the left sideline for a TD. On the final play of the quarter, the Cards were lined up to punt it back to Seattle from deep in their own territory but P Andy Lee lost the handle on it and the Seahawks took over at the AZ 10. On 3rd-n-goal from the 4, Wilson ran it in on a scramble to put Seattle back up 31-24 with 13:15 remaining. The ensuing AZ drive reached deep into Seattle territory but the Cards had to settle for a 30-yard frater f6 that narrowed the lead to 11 with 4:34 remaining. After a Prater FG with 1:13 left trimmed it to 38-30, the Cards needed an on-side kick recovery to stay alive. They didn't get it and Seattle secured the victory after a series of kneel downs.

#### SCORING DRIVES

TEAM	QTR	TIME	SCORING PLAY	SEA	ARI
Cardinals	1	14:48	Z.Allen 16 yd. fumble return (M.Prater kick)	0	7
Seahawks	1	12:26	T.Lockett 43 vd. pass from R.Wilson (J.Mvers kick) (5-75, 2:22)	7	7
Cardinals	2	11:44	M.Prater 41 vd. Field Goal (19-66,10:41)	7	10
Seahawks	2	07:41	T.Lockett 5 vd. pass from R.Wilson (J.Mvers kick) (10-75, 4:03)	14	10
Seahawks	2	01:21	J.Mvers 38 vd. Field Goal (11-52, 2:19)	17	10
Cardinals	3	11:02	J.Conner 20 vd. pass from K.Murray (M.Prater kick) (6-77, 3:58)	17	17
Cardinals	3	09:25	J.Conner 1 vd. run (M.Prater kick) (2-1, 0:37)	17	24
Seahawks	3	01:57	F.Swain 25 vd. pass from R.Wilson (J.Myers kick) (5-72, 2:38)	24	24
Seahawks	4	13:15	R.Wilson 4 vd. run (J.Mvers kick) (3-10, 1:45)	31	24
Cardinals	4	06:14	M.Prater 30 vd. Field Goal (14-67, 7:01)	31	27
Seahawks	4	04:34	R.Penny 62 vd. run (J.Mvers kick) (3-75, 1:40)	38	27
Cardinals	4	01:13	M.Prater 36 yd. Field Goal (14-57, 3:21)	38	30

	SEATT	LE S	EAHA\	NKS						ARIZ	ZON		ARDIN	IALS				
PASSING	ATT	CP	YDS	SK/YD	TD	LG	INT	RTG	PASSING		ATT	СР	YDS	SK/YD	TD	LG	INT	RTG
Russell Wilson	26	15	238	1/9	3	43t	1	110.7	Kyler Murray		39	28	240	5/53	1	35	0	96.1
TOTAL	26	15	238	1/9	3	43T	1	110.7	TOTAL		39	28	240	5/53	1	35	0	96.1
RUSHING		ATT	YDS	5	AVG		LG	TD	RUSHING			ATT	YD	s	AVG		LG	TD
Rashaad Penny		23	190	)	8.3		62t	1	James Conner			15	5	2	3.5		19	1
Russell Wilson		4	1	5	1.3		4t	1	Kyler Murray			5		5	7.0		11	0
Travis Homer		1	4	•	4.0		4	0	Eno Benjamin			7	3	1	4.4		10	0
Tyler Lockett		1	í	2	2.0		2	0	Andy Lee			1		0	0.0		0	0
DeeJay Dallas		1		L	1.0		1	0	TOTAL			28	11	8	4.2		19	1
TOTAL		30	202	2	6.7		62T	2										
RECEIVING		NO	YDS		AVG		LG	TD	RECEIVING		1	NO	YDS	5	AVG		LG	TD
Tyler Lockett		5	98		19.6		43t	2	Zach Ertz			7	84	÷	12.0		19	0
DK Metcalf		5	58		11.6		31	0	James Conner			6	41	L	6.8		20t	1
Colby Parkinson		2	14		7.0		12	0	Eno Benjamin			4	25	5	6.3		10	0
Freddie Swain		1	25		25.0		25t	1	A.J. Green			4	23		5.8		9	0
Travis Homer		1	23		23.0		23	0	Christian Kirk			2	43	3	21.5		35	0
Gerald Everett		1	20		20.0		20	0	Antoine Wesley			2	17	7	8.5		9	0
TOTAL		15	238		15.9		43T	3	Greg Dortch			2	5	5	2.5		4	0
									Jonathan Ward			1	2		2.0		2	0 1
									TOTAL			28	240	)	8.6		35	1
TOP DEFENSE	тс	т	SOLO	AST	S	ск	YDS	INT	TOP DEFENSE		<b>TO</b>	г	SOLO	AST	SC	к	YDS	INT
Jordyn Brooks	2	20	15	5	C	0.0	0.0	0	Jalen Thompson		6	6	4	2	0.	0	0.0	1
Cody Barton	1	1	7	4	C	0.0	0.0	0	Antonio Hamilton		1	5	5	0	0.	0	0.0	0
Josh Jones	1	10	6	4	C	0.0	0.0	0	Isaiah Simmons		ļ	5	4	1	0.	0	0.0	0
FIELD GOALS		FGM	4/FGA		PERCE	т	F	RESULTS	FIELD GOALS			FGM/F	GA	PERC	ENT		R	ESULTS
Jason Myers			1-1		100			38G	Matt Prater				3-3		0.0			DG, 36G
TOTAL			1-1		100				TOTAL				3-3		0.0		,	,
			Team	Stati	stics				Seahawks	Cardina	alc							

leam Statistics	Seanawks	Cardinals
First Downs	19	20
3rd-Down Eff. (Made/Att/Pct)	8/12/67%	9/18/50%
4th-Down Eff. (Made/Att/Pct)	0/0/0%	1/2/50%
Total Net Yards	431	305
Total Plays	57	72
Yards Per Play	7.6	4.2
Rushes/Net Yards	30/202	28/118
Net Passing	229	187
Pass Attempts/Completions	26/15	39/28
Had Intercepted	1	0
Sacked/Yards Lost	1/9	5/53
Punts/Average	2/39.0	3/51.3
Penalties/Yards	4/30	6/46
Fumbles/Lost	1/1	2/1
Possession Time	24:12	35:48

# **2021 GAME SUMMARIES**



## NFC WILD CARD PLAYOFF GAME Arizona Cardinals 11, Los Angeles Rams 34 70,625 📕 SoFi Stadium 📕 Jan 17, 2022



Arizona Cardinals ..... 0 0 8 3 11 Los Angeles Rams ......7 7 6 34 14

Recap Back in the postseason for the first time since 2015, the 11-6 Cardinals earned a Wild Card berth and traveled to Los Angeles to take on the division champion Rams (12-5). The teams split the regular season series with the road team winning each and were now facing off in the NFL's first-ever Monday night Wild Card contest. Arizona entered the game bolstered by its historic road success in 2021 (8-1 during the regular season) as well as by team captain DL J.J. Watt, whose inspiring comeback saw him return to action following a devastating shoulder injury that kept him out of the final 10 regular season games.

Unlike the regular season, however, this Rams-Cards match-up was dominated by the home team. LA's defense forced 3-n-outs on the first 4 Arizona possessions and in that time its offense found the end zone twice. A defensive score made it 21-0 midway through the 2nd and the Rams ultimately advanced on the strength of a 34-11 victory.

On its second drive of the night, LA produced the game's first points after a 10-play, 52-yard drive that ended on a 4-yard TD pass from Matthew Stafford to WR Odell Beckham Jr. The Rams stretched their lead to 14-0 on their next possession and it was another Stafford-to-Beckham connection that set up the TD. Facing a 3rd-n-2 at the AZ 33, Stafford hit Beckham for a 31-yard gain down the left sideline to the AZ 2. Two snaps later Stafford scored on a UB sneak. On the next Rams possession, Arizona's defense forced a punt that was downed at the AZ 1. A play later, it appeared the Cards had their first big gain of the evening when QB Kyler Murray threw a 22-yard strike to WR AJ. Green down the right sideline. However, following a lengthy review the play was ruled an incompletion, a reversal that proved costly. On the very next play Murray was under heavy pressure in his own EZ and flipped an underhand pass that CB David Long grabbed at the AZ 3 and took to the end zone to give the Rams a 21-0 lead that they took into intermission.

On the opening possession of the 3rd quarter, the Rams drove 75 yards on 8 plays, converting a pair of 3rd down attempts before Stafford connected with WR Cooper Kupp on a 7-yard TD to give LA a 28-0 lead. AZ's best drive of the evening came on the next possession, as Murray went 5-for-5 passing while directing a 12-play, 75-yard drive. After converting on 4th-n-4 from the AZ 44 with a 7-yard TD. to give LA a 28-0 lead. AZ's best drive of the evening came on the next possession, as Murray went 5-for-5 passing while directing a 12-play, 75-yard drive. After converting on 4th-n-4 from the AZ 44 with a 7-yard TD. to give LA a 28-0 lead. AZ's best drive of the evening came on the next possession, as Murray went 5-for-5 passing while directing a 12-play, 75-yard drive. After converting on 4th-n-4 from the AZ 44 with a 7-yard TD. Murray hit WR Christian Kirk for a 23-yard gain to LA 14. Following a Rams penalty, RB James Conner ran it in from 2 yards out and Murray connected with WR Antoine Wesley on the 2-point try to make it 28-8 late in the 37d quarter. But that was a close as the Cardinals would get. The Rams answered by going 50 yards in 7 plays, setting up a 37-yard FG by Matt Gay. Down 31-8, AZ looked poised for another TD when Murray connected with Kirk for a 16-yard play to the LAR 11 on 4th-n-10 but a holding penalty wiped out the gain. K Matt Prater then kicked a 55-yard FG - the longest in franchise postseason history – to make it 31-11 with just over 10 minutes remaining. LA was able to put the game away on its next possession, eating 5:52 off the clock with a 9-play drive that provided the game's final points on Gay's 46-yard FG.

#### **SCORING DRIVES**

TEAM	QTR	TIME	SC	ORING PL	AY												ARI	LAR
Rams	1	03:50								(10-52, 6:05)							0	7
Rams	2	11:58		Stafford 1													0	14
Rams	2	07:59		Long 3 yd													0	21
Rams	3	10:36							y kick) (8-								0	28
Cardinals	3 4	04:11 14:55							ass) (12-7	5, 6:25)							8 8	28 31
Rams	4	14:55		Gay 37 yd													。 11	31
Cardinals Rams	4	04:21		Prater 55 Gay 46 yd													11	34
Nams	4	04.21	м.	.0ay 40 yu	I. Hetu	duai (9-	-01, 5.	.52)									11	54
		ARIZON		ARDIN	ALS						LOS A	NGE	LES RA	MS				
PASSING		ATT	СР		SK/YD	TD	LG	INT	RTG	PASSING	ATT	СР		SK/YD	TD	LG	INT	RTG
Kyler Murray		34	19	137	2/15	0	23	2	40.9	Matthew Stafford	17	13	202	1/7	2	41	0	154.5
TOTAL		34	19	137	2/15	0	23	2	40.9	Odell Beckham	1	1	40	0/0	0	40	0	118.8
										TOTAL	18	14	242	1/7	2	41	0	155.8
RUSHING		,	ATT	YDS		AVG		LG	TD	RUSHING		ATT	YDS	:	AVG		LG	TD
Chase Edmonds		,	8	28		3.5		10	0	Sony Michel		13	58		4.5		35	0
James Conner			4	19		4.8		11	1	Cam Akers		17	55		3.2		15	0
Eno Benjamin			4	8		2.0		5	Ō	Matthew Stafford		6	22		3.7		10	1
Kyler Murray			2	6		3.0		7	Õ	Jake Funk		2			2.5		8	0
TOTAL			18	61		3.4		11	1	TOTAL		38	140		3.7		35	ı 1
DECEMBRIC				VBC						DECEMBRIC			VDC					
RECEIVING		r	0	YDS		AVG		LG	TD	RECEIVING		NO	YDS		AVG		LG	TD
Christian Kirk Rondale Moore			6 5	51 32		8.5 6.4		23 11	0	Cooper Kupp Odell Beckham		5 4	61 54		12.2 13.5		29 31	1 1
Zach Ertz			3	21		7.0		12	0	Tyler Higbee		3	46		15.3		22	0
Eno Benjamin			2	26		13.0		13	0	Van Jefferson		1	40		41.0		41	0
Darrell Daniels			2	20		1.0		2	0	Cam Akers		1	41		40.0		40	0
James Conner			1	5		5.0		5	0	TOTAL		14	242		17.3		41	2
TOTAL		:	19	137		7.2		23	ŏ									_
TOP DEFENSE		тот	r	SOLO	AST	SCI	<	YDS	INT	TOP DEFENSE	тс	т	SOLO	AST	so	к	YDS	INT
Jalen Thompson		12		6	6	0.0		0.0	0	A'Shawn Robinson		7	3	4		.0	0.0	0
Chandler Jones		g	)	6	3	0.0	0	0.0	Õ	Von Miller		6	6	0	1	.0	8.0	Ő
Jordan Hicks		8	3	2	6	0.0	D	0.0	0	Terrell Burgess		5	4	1	0	.0	0.0	0
FIELD GOALS			FGM	/FGA		PERCENT	r	RI	ESULTS	FIELD GOALS		FGN	4/FGA		PERCEN	т	R	ESULTS
Matt Prater			1011	1-1		100.0		N.	55G	Matt Gay		101	2-2		100.			7G, 46G
TOTAL				1-1		100.0				TOTAL			2-2		100.			
				Team	Stati	stics				Cardinals	Ran	ns						
				First Dow	vns					14		16						
				3rd-Dowi		1ade/At	t/Pct)			0/9/0%	6/13/4	6%						
				4th-Dow						1/2/50%	0/0/							
				Total Net	t Yards	,				183		375						
				Total Pla						54		57						
				Yards Per						3.4		6.6						
				Rushes/N		S				18/61	38/1							
				Net Pass		omplet	onc			122 34/19		235						
				Pass Atte Had Inte			0115			34/19	18,	/14						
				Sacked/Y						2/15		0 1/7						
				Punts/Av		36				5/48.2	5/3							
				Penalties						7/50		/48						
				Fumbles/						1/0		0/0						
				Possessio						24:14		:46						



# **2021 PLAYER PARTICIPATION**

	1	2	3	4	5	6	7	8	9	10	R PARTICI	12	13	14	15	16	17		20	)21
	@ TEN	MIN	@ JAX	@ LAR	SF	@ CLE	HOU	GB	@ SF	CAR	@ SEA	@ CHI	LAR	@ DET	IND	@ DAL	SEA	<b>CD</b>	~	DND
PLAYERS Robert Alford	9/12 P	9/19 CB	9/26 P	10/3 CB	10/10 CB	10/17 P	10/24 P	10/28 CB	11/7 P	11/14 P	11/21 P	12/5 P	12/13 CB	12/19 IR	12/25 IR	1/2 IR	1/9 IR	<b>GP</b> 13	<b>GS</b> 5	<b>DNP</b> 0
Zach Allen	DT	DE	DE	P	DE	R/C19	R/C19	DE	ĎT	ĎT	ĎT	ĎT	DT	DT	DT	DT	DT	15	14	0
Andre Baccellia	PS	PS	PS	PS	PS	PS	PS	PS	PS	PS	PS	PS	PS	PS	PS	PS	PS	0	0	0
Budda Baker	S	S	S	S	S	S	S	S	S	S	S	S	S	S	S	S	S	17	17	0
Chris Banjo Lug Barcoo	PS IA	P IA	P 	- P	P PS	Р	P	P	- P	P	P	P	P	P -	Р	Р	P	16 0	0	0
Kelvin Beachum	RT	RT	IAJ	IAJ	RT	RT	RT	RT	RT	RT	RT	RT	RT	RT	RT	LT	RT	15	15	0
Eno Benjamin	IA	IA	IA	IA	Р	IA	Р	IA	Р	Р	Р	Р	Р	IA	DNP	Р	Р	9	0	1
Breon Borders	-	-	-	-	-	-	-	-	-	-	-	-	-	IA	IA	R/C19	Р	1	0	0
Bashaud Breeland	- P	- P	- P	- P	- P	- P	-	- P	- P	- IR	- IR	-	- P	-	- P	- P	<u>PS</u> P	0	0	0
Aaron Brewer Beau Brinklev	P	P -	P -	P -	P -	P -	P	P -	P -	P	-	IR -	P -	P -	P -	P -	P -	14 1	0 0	0 0
Nate Brooks	-	-	-	-	-	-	-	-	-	-	-	-	-	-	-	PS	PS	Ō	Ő	Ő
Shaq Calhoun	-	-	-	PS	-	-	-	-	-	-	-	-	-	-	-	-	-	0	0	0
Ron'Dell Carter	PS	PS	PS	PS	PS	PS	PS	PS	PS	PS	PS	PS	PS	PS	-	-	-	0	0	0
Zaven Collins Iames Conner	ILB P	P	ILB P	P	ILB P	ILB P	ILB P	P	P	P RB	P RB	P RB	P RB	P RB	P IAJ	ILB IAJ	Р <b>RB</b>	17 15	6 6	0 0
lack Crawford	IR	IR	IR	IR	IR	IR	IR	IR	IR	IR	IR	IR	IR	IR	IR	IR	IR	0	0	0
Darrell Daniels	Р	Р	TE	Р	R/C19	TE	IAJ	Р	Р	Р	TE	Р	Р	Р	Р	TE	Р	15	4	0
Vatt Dickerson	-	-	-	-	-	-	-	-	PS	PS	-	-	-	-	-	PS	PS	0	0	0
/ictor Dimukeje	P PS	P PS	IA PS	IA R/C19	IA PS	Р	Р	Р	Р	Р	Р	Р	Р	Р	Р	Р	Р	14 0	0 0	0
losh Doctson Vichael Dogbe	PS	P3 P	P3 P	R/C19 P	PS IA	DE	P	- P	- P	- P	- P	- P	- P	- P	- P	- P	- P	16	1	0 0
Greg Dortch	PS	PS	PS	PS	PS	PS	PS	PS	P	P	PS	PS	PS	PS	P	ŴR	ŴR	5	2	0
Quinton Dunbar	-	-	-	PS	-	-	-	-	-	-	-	-	-	-	-	-	-	0	0	0
Chase Edmonds	RB	RB	RB	RB	RB	RB	RB	RB	RB	IR	IR	IR	IR	P	RB	RB	IAJ	12	11	0
Zach Ertz Tavien Feaster	-	-	-	-	- PS	- PS	TE PS	TE	TE PS	TE P	TE P	TE P	TE PS	TE PS	TE PS	TE PS	TE PS	11 3	11 0	0 0
ravien Feaster Kylie Fitts	- P	- P	- P	P	PS	PS	PS IR	- IR	PS IR	IR I	IR I	IR	PS IR	PS IR	PS IR	PS IR	PS IR	3 6	0	0
.eki Fotu	P	P	P	P	P	DT	DT	Р	Р	Р	Р	Р	Р	Р	DT	Р	Р	17	3	0
Max Garcia	Р	P	Р	RG	Р	С	С	IAJ	RG	IAJ	RG	RG	RG	C	С	RG	RG	15	11	0
Dennis Gardeck	IR P	IR P	IR P	P OLB	P P	P OLB	P OLB	P OLB	P P	P P	P OLB	OLB P	P	OLB P	P P	Р <i>R/C19</i>	OLB P	14	3	0 0
Markus Golden Fay Gowan	P IA	P IA	P IA	IA	P IA	-	-	-	Р -	Р -	-	Р -	۲ -	P -	P -	-	Р -	16 0	5 0	0
A.J. Green	P	P	WR	WR	WR	WR	WR	WR	R/C19	P	P	P	P	WR	WR	P	WR	16	9	0
lavon Hagan	-	-	-	-	-	-	-	PS	PS	PS	PS	PS	PS	PS	PS	PS	PS	0	0	0
Nate Hall	-	-	-	-	-	-	-	-	-	-	-	-	PS	-	PS	PS	PS	0	0	0
Antonio Hamilton Sean Harlow	P PS	P PS	P	P P	CB P	P	P P	Р С	P P	P LG	P LG	P LG	P LG	P	CB P	P	P P	17 15	2 5	0 0
Demetrius Harris	TE	P	Р	P	P	Р	TE	P	г R/C19	P	P	TE	P	Р	TE	IAJ	IAJ	14	4	0
Marcus Henry	-	-	-	-	-	-	-	-	PS	Р	Р	DNP	DNP	Р	DNP	DNP	Р	4	0	4
lordan Hicks	LB	LB	LB	LB	LB	LB	LB	LB	LB	LB	LB	LB	LB	LB	LB	LB	LB	17	17	0
Lavert Hill	-	-	-	-	-	-	-	PS	-	-	-	-	-	-	-	-	-	0	0	0
DeAndre Hopkins Rodney Hudson	WR C	WR C	WR C	WR C	WR C	WR IR	WR IR	WR IR	IAJ C	IAJ C	IAJ C	WR C	WR C	IR R/C19	IR R/C19	IR C	IR C	10 12	10 12	0 0
D.J. Humphries	LT	LT	LT	LT	LT	LT	LT	LT	LT	LT	LT	LT	LT	LT	LT	R/C19	LT	16	16	0
Andy Isabella	DNP	Р	IA	IA	Р	IA	IA	IA	Р	IA	Р	IA	DNP	Р	Р	Р	Р	8	0	2
Danny Isidora	-	-	-	PS	Р	P	Р	Р	PS	Р	PS	PS	PS	PS	PS	PS	PS	5	0	0
Zack Johnson Chandler Jones	OLB	OLB	OLB	PS OLB	PS OLB	PS R/C19	PS R/C19	DNP OLB	OLB	- OLB	OLB	OLB	- OLB	OLB	OLB	OLB	OLB	0 15	0 15	1 0
Josh Jones	RG	RG	RT	RT	RG	RG	RG	RG	P	RG	P	P	P	RG	RG	RT	P	17	12	0
Devon Kennard	P	IAJ	Р	Р	P	P	P	Р	P	P	Р	OLB	P	OLB	P	R/C19	OLB	15	3	0
Zach Kerr	-	-	-	-	-	-	-	-	-	Р	Р	Р	IAJ	IAJ	IAJ	IA	R/C19	3	0	0
Christian Kirk	P NT	WR P	P NT	WR NT	WR NT	WR DT	P IAJ	WR IAJ	WR IR	WR IR	WR IR	P IR	WR P	WR P	P	P DT	WR DT	17 11	11 7	0 0
Rashard Lawrence Jeremiah Ledbetter	-	- -	-	-	-	-	- IAJ	- 1AJ	PS	PS	PS	-		- P	-	-	-	0	0	0
Ionathan Ledbetter	PS	PS	PS	PS	PS	Р	PS	PS	PS	PS	PS	PS	PS	PS	PS	PS	PS	1	0	0
Andy Lee	Р	Р	Р	Р	Р	Р	Р	Р	Р	Р	Р	Р	Р	Р	R/C19	Р	Р	16	0	0
Greg Mabin Kada Martin	- PS	- PS	- P	- P	PS PS	PS	- PS	-	-	- PS	- PS	- PS	- PS	-	-	- PS	- PS	0	0 0	0 0
Koda Martin Iosh Mauro		-	۲ -	P -	-	PS -	PS P	PS P	DL	PS PS	PS	PS PS	PS	PS PS	PS P	P3 P	PS PS	2	1	0
Colt McCoy	DNP	DNP	DNP	Р	DNP	Р	P	DNP	QB	QB	QB	DNP	DNP	P	P	DNP	DNP	8	3	9
Matt McCrane	-	PS	-	-	-	-	-	-	-	-	-	-	-	-	-	-	-	0	0	0
Frace McSorley	-	-	-	-	-	-	-	-	-	-	-	-	IA	IA	IA	DNP	IA	0	0	1
Vichal Menet losh Miles	- IA	- IA	- IR	PS IR	- IR	- P	- P	- P	- P	- P	- P	- P	- IA	- P	- P	- P	- IA	0	0	0
Rondale Moore	WR	WR	P	P	P	P	P	P	ŴR	ŴR	ŴR	ŴR	WR	P	IAJ	IAJ	IAJ	10	7	0
Byron Murphy Jr.	CB	СВ	СВ	СВ	IAJ	СВ	СВ	СВ	CB	СВ	CB	СВ	CB	CB	CB	СВ	СВ	16	16	0
lustin Murray	P	P	RG	IAJ	IR	IR	IR	IR	IR	IR	IR	IR	IR	IR	IR	IR	IR	3	1	0
Kyler Murray Corey Peters	<u>QB</u> Р	QB DT	<b>QB</b> Р	<b>QB</b> Р	QB DT	QB R/C19	QB R/C19	QB R/C19	IAJ NT	IAJ NT	IAJ NT	QB NT	QB NT	QB NT	QB NT	QB NT	QB NT	14 14	14 11	0
Kevin Peterson	-	-	-	-	-	PS	PS	PS	IA	PS	PS	PS	PS	P	P	CB	CB	4	2	0
ordan Phillips	IR	IR	IR	IR	IR	Р	DT	DT	DE	DE	DE	DE	DE	DE	IAJ	IAJ	IAJ	9	8	0
Matt Prater	P	P	P	P	P	P	P	P	P	P	P	P	Р	P	P	P	P	17	0	0
lustin Pugh Bernhard Seikovits	LG IPP	LG IPP	LG IPP	LG IPP	LG IPP	LG IPP	LG IPP	LG IPP	LG IPP	IAJ IPP	IAJ IPP	IAJ IPP	P IPP	LG IPP	LG IPP	LG IPP	LG IPP	14 0	13 0	0
Isaiah Simmons	ILB	ILB	ILB	ILB	ILB	ILB	ILB	ILB	ILB	ILB	ILB	ILB	ILB	ILB	ILB	ILB	ILB	17	17	0
Eric Smith	PS	PS	PS	Р	PS	PS	PS	PS	PS	PS	PS	PS	PS	PS	PS	PS	PS	1	0	0
to Smith	-	-	-	-	-	-	-	-	-	-	-	-	-	-	-	PS	-	0	0	0
Chris Streveler	IA P	<u>IA</u> P	<u>IA</u> P	IA P	IA P	IA	<u>IA</u> P	IA P	P	Р Р	DNP P	- P	- P	-	-	- P	-	2	0	0
Deionte Thompson Ialen Thompson	S S	Р <b>S</b>	Р S	Р <b>S</b>	P	P P	р <b>S</b>	S P	P P	s S	s S	S P	Р <b>S</b>	P P	Р <b>S</b>	s S	P P	17 17	12	0
Ross Travis	PS	PS	PS	PS	P	P	P	PS	-	-	-	-	-	-	-	-	-	3	0	0
zekiel Turner	Р	Р	Р	Р	Р	IR	IR	IR	IR	IR	IR	IR	IR	IR	IR	IR	IR	5	0	0
Fanner Vallejo	Р	Р	Р	Р	Р	IAJ	<u>Р</u>	P	ILB	ILB	IR	IR	IR	IR	IR	P	R/C19	10	2	0
oe Walker onathan Ward	- P	- P	- P	- P	- P	P P	P P	P P	P IAJ	P IAJ	P IAJ	Р <i>R/C19</i>	P P	P P	P P	P P	P	12 13	0 0	0 0
Charles Washington	P	P	P	IR I	IR	IR	IR	IR	IR	IR	IR	IR	IR	P	P	P	P	7	0	0
.J. Watt	DE	DE	DE	DE	DE	DE	DE	IAJ	IR	IR	IR	IR	IR	IR	IR	IR	IR	7	7	0
David Wells	-	-	-	-	-	-	PS	PS	Р	IR	IR	IR	IR	IR	PS	TE	Р	3	1	0
Antoine Wesley	R/C19	R/C19	Р	Р	Р	Р	Р	Р	WR	WR	WR	Р	P	WR	WR	P	Р	15	5	0
ahir Whitehead ace Whittaker	- PS	- PS	- PS	- PS	- P	- PS	- PS	- PS	PS PS	PS PS	P PS	P IA	PS PS	PS PS	PS PS	PS P	P PS	3 2	0 0	0 0
ames Wiggins	PS PS	PS PS	PS PS	PS PS	P PS	PS	PS	PS	PS IAJ	PS IAJ	PS IAJ	IR	PS IR	PS IR	PS IR	IR I	PS IR	2	0	0
Aazzi Wilkins	-	-	PS	-	-		-	-	-	-	-	-		-	-	-	-	0	Ő	0
Aaxx Williams	TE	TE	TE	TE	TE	IR	IR	IR	IR	IR	IR	IR	IR	IR	IR	IR	IR	5	5	0
Marco Wilson	CB	СВ	CB	CB	IAJ	СВ	СВ	СВ	CB	СВ	CB	Р	CB	CB	CB P	IAJ	IAJ	14	13	0
yan Winslow	- P	- P	-	-	-	-	-	-	-	-	-	-	-	-	Р -	-	-	1 2	0 0	0 0
rian Winters																				

Position=Started, P=Played, DNP=Did Not Play, IA=On Inactive List, IAJ=Inactive/Injured, PS=Practice Squad, IR=Injured Reserve, R/C19=Reserve/COVID-19, IPP=International Player Pathway/PS Exemption, -=With Other Team/Not on Roster

# 2021 PLAYER PARTICIPATION (POSTSEASON)

	_	

		2021 POSTSEASON ARIZONA CA	RDINALS PLAYER PARTICIPATION		
	1		2	021	
	@ LAR				
PLAYERS Robert Alford	1/17 IR	<b>GP</b> 0	<b>GS</b> 0	0	0 IN
Zach Allen	DT	1	0	0	0
Andre Baccellia	PS	0	0	0	0
Budda Baker	S	1	1	0	0
Chris Banjo	P	1	0	0	0
Kelvin Beachum	RT	1	1	0	0
Eno Benjamin	P	1	0	0	0
Bashaud Breeland	PS	0	0	0	0
Aaron Brewer	Р	1	0	0	0
Nate Brooks	PS	0	0	0	0
Zaven Collins	ILB	1	1	0	0
James Conner	Р	1	0	0	0
Jack Crawford	IR	0	0	0	0
Darrell Daniels	TE	1	1	0	0
Victor Dimukeje	IA	0	0	0	1
Michael Dogbe	Р	1	0	0	0
Greg Dortch	DNP	0	0	1	0
Chase Edmonds	RB	1	1	0	0
Alex Ellis	PS	0	0	0	0
Zach Ertz	TE	1	1	0	0
Tavien Feaster	PS	0	0	0	0
Kylie Fitts	IR	0	0	0	0
Leki Fotu May Careia	P	1	0	0	0
Max Garcia Doppis Gardock	RG P	1	1	0	0
Dennis Gardeck	P	1	0	0	0
Markus Golden A.J. Green	P WR	1	0 1	0 0	0
Javon Hagan	PS	0	0	0	0
Antonio Hamilton	P	1	0	0	0
Sean Harlow	P	1	0	0	0
Demetrius Harris	P	1	0	0	0
Marcus Henry	DNP	0	0	1	0
Jordan Hicks	LB	1	1	0	0
DeAndre Hopkins	IR	0	0	0	0
Rodney Hudson	с	1	1	0	0
D.J. Humphries	LT	1	1	0	0
Andy Isabella	IA	0	0	0	1
Danny Isidora	PS	0	0	0	0
Chandler Jones	OLB	1	1	0	0
Josh Jones	Р	1	0	0	0
Devon Kennard	Р	1	0	0	0
Zach Kerr	IA	0	0	0	1
Christian Kirk	Р	1	0	0	0
Rashard Lawrence	NT	1	1	0	0
Jonathan Ledbetter	PS	0	0	0	0
Andy Lee	P	1	0	0	0
Koda Martin	PS	0	0	0	0
Josh Mauro	PS P	0	0	0	0 0
Colt McCoy	P IA	1	0 0	0 0	1
Trace McSorley Josh Miles	IA IA	0	0	0	1
Rondale Moore	P	0	0	0	1 0
Byron Murphy Jr.	CB	1	1	0	0
Justin Murray	IR	0	0	0	0
Kyler Murray	QB	1	1	0	0
Corey Peters	NT	1	1	0	0
Kevin Peterson	СВ	1	1	0	0
Jordan Phillips	IAJ	0	0	0	1
Matt Prater	Р	1	0	0	0
Justin Pugh	LG	1	1	0	0
Bernhard Seikovits	IPP	0	0	0	0
Isaiah Simmons	Р	1	0	0	0
Eric Smith	PS	0	0	0	0
Deionte Thompson	Р	1	0	0	0
Jalen Thompson	S	1	1	0	0
Ezekiel Turner	Р	1	0	0	0
Tanner Vallejo	P	1	0	0	0
Joe Walker	PS	0	0	0	0
Jonathan Ward	IAJ	0	0	0	1
Charles Washington	Р	1	0	0	0
J.J. Watt	P	1	0	0	0
David Wells	PS	0	0	0	0
Antoine Wesley	WR	1 0	1	0 0	0 0
Jace Whittaker	PS IR	0	0 0	0	0
James Wiggins	IR IR	0	0	0	0
Maxx Williams Marco Wilson	CB	1	1	0	0
	0	1	1	U	U

LEGEND:

Position-Started, P=Played, IA=On Inactive List, IAJ=Inactive/Injured, DNP=Did Not Play, PS=Practice Squad, IR=Injured Reserve, IPP=International Player Pathway/PS Exemption, -=With Other Team/Not on Roster



# 2021 MISCELLANEOUS STATS

Season Record	11-6
In NFC West Games	4-2
In NFC East Games	1-0
In NFC North Games	2-2
In NFC South Games	0-1
In September	3-0
In October	4-1

<u> </u>
4-1
2-1
1-3
1-1

With roof open at State Farm Stadium	0-3
With roof closed at State Farm Stadium	3-2

When Yielding 20 Points or Less	8-0
When Scoring 20 Points or More	10-3
When Led at Halftime	10-0
When Trailed at Halftime	1-5

When Arizona had a 100-yd rusher	1-0
When opp. had a 100-yd rusher	1-3
When Arizona had a 100-yd receiver	2-1
When opp. had a 100-yd receiver	3-1

At Home	3-5
On the Road	8-1
Outdoors	7-3
Indoors	4-3
On Natural Grass	8-5

3-5 8-1 7-3 4-3 s 8-5	When won coin toss When lost coin toss When scored first When opp. scores first In overtime games	1-2 8-3 3-3
When Cards out-ru When Cards out-pa	ished opponent assed opponent	<u>8-2</u> 7-4
While wearing whit While wearing whit While wearing red While wearing red	e jersey/white pants e jersey/red pants jersey/white pants jersey/red pants k jersey/white-black pants	5-1 0-0 5-2 0-2
When Led at the E When Trailed at th	ime nd of 3 <sup>rd</sup> Quarter e End of 3 <sup>rd</sup> Quarter End of 3 <sup>rd</sup> Quarter	<u>11-0</u> 0-5
When opponent ha When Arizona wor	a 300-yard passer d a 300-yard passer turnover margin on turnover margin	<u>1-0</u> 7-1

### **2021 Booth Initiated Reviews**

Date	Орр	Explanation	Result
9-12	@ TEN	Reviewed the runner broke the plane ruling for ARZ DL Corey Peters-(Short of goal line)	Reversed
9-19	vs. MIN	Reviewed the loose ball recovery ruling for MIN LB Nick Vigil-(Moore ran out of bounds)	Reversed
10-17	@ CLE	Reviewed the runner was inbounds ruing for ARZ CB Robert Alford-(Out of bounds)	Reversed
10-24	vs. HOU	Reviewed the fumble ruling for ARZ TE Zach Ertz-(Down by contact)	Reversed
10-28	vs. GB	Reviewed the runner broke the plane ruling for GB RB Aaron Jones-(Short of goal line)	Reversed
11-14	vs. CAR	Reviewed the runner broke the plane ruling for CAR RB Christian McCaffrey-(Short of goal line	) Reversed
11-21	@ SEA	Reviewed the interception ruling for SEA CB Sidney Jones-(Incomplete pass)	Reversed
		Reviewed the touchdown ruling for ARZ WR Christian Kirk-(Incomplete pass)	Reversed
12-5	@ CHI	Reviewed the runner broke the plane ruling for CHI RB David Montgomery-(Short of goal line)	Reversed

## 2021 Arizona Instant Replay Challenges (0-2)

Date 0	Орр	Explanation	Result
11-7	@ SF	Challenged the short of the goal line ruling for ARZ WR Antoine Wesley	Upheld
12-25	vs. IND	Challenged the pass completion ruling for IND RB Nyheim Hines	Upheld

### 2021 Opponent Instant Replay Challenges (4-1)

Date	Орр	Explanation	Result
10-10	vs. SF	Challenged the runner was down by contact ruling for ARZ RB Chase Edmonds-(Fumble)	Reversed
10-28	vs. GB	Challenged the kick downed ruling for ARZ WR Rondale Moore-(Muffed punt)	Reversed
11-7	@ SF	Challenged the incomplete pass ruling for SF FB Kyle Juszczyk-(Completed pass)	Reversed
11-21	@ SEA	Challenged the first down ruling for ARZ RB James Conner	Upheld
12-25	vs. IND	Challenged the pass completion ruling for ARZ TE Zach Ertz-(Incomplete pass)	Reversed

#### 2021 Overtime Scoring Plays (0-0)

Date Opp

Play

#### 2021 Arizona Defensive Touchdowns

Date	Орр	Play
9-26	@ JAX	CB Byron Murphy Jr. 29-yard interception return for a touchdown
1-9	vs. SEA	DL Zach Allen 16-yard fumble return for a touchdown

2021 Arizona Return Touchdowns

### Arizona Two-Point Conversion Attempts (0-3)

Date	Opp	Play
12-5	@ CHI	Pass attempt from P Andy Lee is incomplete
12-19	@ DET	Pass attempt from QB Kyler Murray to WR A.J. Green is incomplete
1-2	@ DAL	Pass attempt from QB Kyler Murray to TE Zach Ertz is incomplete

#### Arizona Onside Kick Attempts/Recoveries (1-3)

Date	Орр	Play
11-14	vs. CAR	K Matt Prater onside kick is recovered by CAR S Sean Chandler
12-13	vs. LAR	K Matt Prater onside kick is recovered by ARZ LB Zaven Collins
12-25	vs. IND	K Matt Prater onside kick is recovered by IND WR Michael Pittman
1-9	vs. SEA	K Matt Prater onside kick is recovered by SEA LB Jordyn Brooks