

SEATTLE SEAHAWKS (5-0) VS. **ARIZONA CARDINALS (4-2)** State Farm Stadium | October 25, 2020 | 1:05 PM



THIS WEEK'S PREVIEW

After a three-game road swing, the Cardinals begin a month-long homestand (3 homes games and a bye) with an NFC West showdown against the undefeated Seahawks. While Arizona has a short week to prepare after a 38-10 victory over Dallas on Monday Night Football, Seattle is coming off its bye week.

The matchup represents the 43rd all-time meeting between the division rivals and the Seahawks currently hold a one-game advantage (21-20-1) in the alltime series. The Cardinals claimed the most recent meeting, a 27-13 decision at CenturyLink Field in Week 16 last season.

It will be just the second divisional game for the Cardinals and the first for the Seahawks. Widely regarded as the toughest division in football, the NFC West leads the NFL in wins (16), points scored (635) and fewest points allowed (491). It remains the only division in which every team has a record of .500 or better and in which every team has a positive point differential.

The Seahawks enter the contest leading the league in scoring at 33.8 points per game and they meet a Cardinals defense that ranks #2 in the NFL in scoring de-fense (18.7 ppg). Arizona is coming off back-to-back games in which it held opponents to 10 points, including last week in Dallas against the NFL's #3 ranked scoring offense. On the other side of the ball, Arizona has scored 21 or more points in nine consecutive games and ranks fifth in total yards per game (402.5)

Arizona has benefited from several standout performances from star players this year, including from recently minted defensive captain Budda Baker, who will take the field against his hometown team for the seventh time in his career. Baker - who is tied for fifth among NFL DBs with 45 tackles this season - is coming off one of the best games of his career with seven tackles, a sack, his first career INT, a tackle for loss, two QB hits, a pass defensed and a forced fumble against the Cowboys.

Also coming off a strong performance against Dallas (164 yards and two TDs on 20 carries), RB **Kenyan Drake** totaled a career-high 166 rushing yards and two scoring runs, including a career-long 80-yarder, the last time he lined up against the Seahawks.

Someone more familiar to the Seahawks, WR Larry Fitzgerald, enters the game just one reception shy of 1,400 for his career. Making his 32^{nd} appearance against Seattle, Fitzgerald has more receptions (179) and receiving yards (2,117) against the Seahawks than any other player in NFL history.

The Cardinals have a bye in Week 8 before hosting the Dolphins in Week 9 while the Seahawks return to CenturyLink Field to host the 49ers next week.

GAME RELEASE INDEX

- Page **Contents** 2-3 Cardinals-Seahawks Series / Crucial Catch Initiative 4-6 2020 Season Highlights By The Numbers / What To Look For / Media Guide-Twitter Info Kyler Murray Highlights Fitz & Hopkins Duo / AZ Natives on Roster / Passing of Larry Wilson 8-9 10 Cards Leadership / Michael Bidwill / Steve Keim / Social Justice Initiatives Larry Fitzgerald Highlights 11 12-15 DeAndre Hopkins Highlights Kenyan Drake / Chase Edmonds Highlights 16-17 18 19-20 Defensive Highlights / Peterson / Hicks / Special Teams 2019 Highlights 21
 - 22-23 Cardinals COVID-19 Relief Efforts
 - Individual Player Notes 24-25
 - Rosters / Depth Chart / Transactions / 2020 Statistics 26-60

ARIZONA CARDINALS - 2020 SCHEDULE

Regular Season					
<u>Date</u>	Opponent	Location	<u>AZ Time</u>		
Sep. 13	@ San Francisco	Levi's Stadium	W, 24-20		
Sep. 20	WASHINGTON	State Farm Stadium	W, 30-15		
Sep. 27	DETROIT	State Farm Stadium	L, 23-26		
Oct. 4	@ Carolina	Bank of America Stadium	L 21-31		
Oct. 11	@ N.Y. Jets	MetLife Stadium	W, 30-10		
Oct. 19	@ Dallas+	AT&T Stadium	W, 38-10		
Oct. 25	SEATTLE	State Farm Stadium	1:05 PM		
	- BYE-				
Nov. 8	MIAMI	State Farm Stadium	2:25 PM		
Nov. 15	BUFFALO*	State Farm Stadium	2:05 PM		
Nov. 19	@ Seattle#	CenturyLink Field	6:20 PM		
Nov. 29	@ New England*	Gillette Stadium	11:00 AM		
Dec. 6	L.A. RAMS [*]	State Farm Stadium	2:05 PM		
Dec. 13	@ N.Y. Giants*	MetLife Stadium	11:00 AM		
Dec. 20	PHILADELPHIA*	State Farm Stadium	2:05 PM		
Dec. 26/27	SAN FRANCISCO [^]	State Farm Stadium	TBD		
Jan. 3	@ L.A. Rams*	SoFi Stadium	2:25 PM		

- + ESPN Monday Night Football # FOX/NFL Network/Amazon Thursday Night Football
- ^ Date and Time TBD
 * Subject to flexible scheduling decisions

#SEAvsAZ - WEEK 7 HIGHLIGHTS

When the Cardinals and Seahawks square off at State Farm Stadium on Sunday, it will be a matchup of Arizona's #2 ranked scoring defense (18.7 ppg) vs. Seattle's #1 ranked scoring offense (33.8 ppg). Despite already having played six games, the Cardinals have allowed the fewest points among teams in the NFC (112).

 Arizona's defense collected a season-high four takeaways (2 INT, 2 FR), 3.0 sacks, 7 tackles for loss, 8 QB hits and a season-high 7 passes defensed against the Cowboys last week. The Cardinals scored 24 points (3 TD, 1 FG) off the Cowboys four turnovers.

 In the three Week 7 games that will feature the teams with the most combined wins - Seahawks/Cardinals (9); Rams/Bears (9); Steelers/Titans (10) - three NFC West teams are involved.

RB Kenyan Drake rushed for 164 yards and two TDs (1 and 69 yards) on 20 carries last week in Dallas. It was the second-highest single-game rushing total of his career, behind only the 166 yards he ran for in Seattle in Week 16 last season.

After rushing for 261 yards and three TDs on 35 carries (7.5 avg.) last week in Dallas, the Cardinals rank fourth in the NFL averaging 161.0 rushing yards per game in 2020. Arizona's 11 rushing TDs - including six in the last two games - lead the NFL.

S Budda Baker had one of the best games of his career in the Cardinals win over Dallas, recording seven tackles, a sack, his first career INT, a tack-le for loss, two QB hits, a pass defensed and a forced fumble. He became the first Cardinals player since 2003 (Renaldo Hill on 11/2 vs. Cincinnati) to record a sack, an INT and a forced fumble in the same game.

BROADCAST INFORMATION



Television: FOX / Play-By-Play: Adam Amin Analyst: Mark Schlereth Sideline: Lindsay Czarniak Cardinals Radio: Arizona Sports 98.7 FM / Play-Blay: Dave Pasch Analyst: Ron Wolfley Sideline: Paul Calvisi Cardinals Spanish Radio: KHOV 105.1 FM / Play-By-Play: Luis Hernandez Analyst: Rolando Cantu



CARDINALS-SEAHAWKS CONNECTIONS

Seahawks Connections Cardinals QB Brett Hundley was with the Seahawks during the 2018 season.

Cardinals TE Darrell Daniels played in nine games (two starts) with the Seahawks in 2018. Daniels attended the University of Washington where he appeared in 47 games over four seasons (2013-16) with the Huskies.

Cardinals DBs coach Marcus Robertson played for the Seahawks from 2001-02.

Cardinals PS TE Justin Johnson entered the NFL as an undrafted free agent with Seattle in 2019 and spent the year on injured reserve.

Cardinals Western Regional Scout **Josh Scobey** played for the Seahawks from 2005-07 and helped Seattle advance to Super Bowl XL.

Cardinals Director of College Scouting **Chris Culmer** is from West Richland, WA, graduated from Washington State University and resides in Seattle. He worked for the Seahawks for nine seasons prior to joining the Cardinals, first as a scouting assistant (2000-03) and then as a pro scout (2004-08).

<u>Cardinals Connections</u> Seahawks DE Jonathan Bullard spent the 2019-20 seasons with the Cardinals before being signed by Seattle off Arizona's practice squad in Week 5.

Seahawks G Mike lupati played in 39 games for the Cardinals from 2015-18.

Seahawks DE Benson Mayowa spent the 2018 season in Arizona, appearing in 15 games and starting four.

Seahawks O-Line coach Mike Solari served in the same role with the Cardinals in 1989.

Washington Area Connections

Cardinals S Budda Baker was born and raised in Bellevue and played at the University of Washington from 2014-16 where he was a consensus All-American in 2016. At Bellevue High School, he won three consecutive 3A state championships and was the Associated Press and The Seattle Times State Player of the Year for 2013 and earned The Seattle Times Male Athlete of the Year in 2013-14.

Cardinals CB Byron Murphy Jr. played at the University of Washington from 2016-18 and was named a second-team All-American by the Associated Press, SI.com, USA Today and The Sporting News in 2018.

Cardinals LB **Ezekiel Turner** played at the University of Washington from 2015-17 and was named the Huskies Special Teams Player of the Week four different times in his college career.

Arizona Connections Seahawks TE Jacob Hollister Earned first-team all-conference honors at Arizona Western Junior College in 2013.

Seahawks K Jason Myers (2014) and Strength and Conditioning coach Grant Steen (2007) played for the Arizona Rattlers. Steen also served as Football/ Strength coach for Brophy (Phoenix, AZ) College Preparatory from 2007-08.

Seahawks Offensive Assistant Keli'i Kekuewa (2010-11) played at Arizona Western Junior College and led the Matadors to an 11-1 record and berth in the National Junior College Athletic Association Championship.

Cardinals S Budda Baker (2014-16), LB Ezekiel Turner (2015-17), CB Byron Murphy Jr. (2016-18) and TE Darrell Daniels (2013-16) played at Washington with Seahawks LB Ben Burr-Kirven (2015-18) and TE Will Dissly (2014-17)

Cardinals RB Kenyan Drake (2012-15) played at Alabama with Seahawks DT Jarran Reed (2014-15). The two were part of the Crimson Tide's 2015 national championship squad.

Cardinals LB Jordan Hicks (2010-14) played with Seahawks SS Quandre Diggs (2011-14) and DT Poona Ford (2014-17) at Texas.

Seahawks T Brandon Shell (2016-19), SS Jamal Adams (2017-19) and K Jason Myers (2018) played for the Jets with Cardinals OL Kelvin Beachum (2017-19). Myers (2015-17) and Beachum (2016) also played together in Jacksonville.

Cardinals LB **Devon Kennard** (2018-19) and S **Charles Washington** (2017-18) played with Seahawks SS **Quandre Diggs** (2015-19), TE **Luke Willson** (2018) and FB **Nick Bellore** (2017-18) in Detroit.

Cardinals OL **D.J. Humphries** and OL **Max Garcia** (2012-14) played with Se-ahawks DE **Jonathan Bullard** (2012-15) and CB **Quinton Dunbar** (2011-14) at Florida.

Cardinals WR **DeAndre Hopkins** (2013-19) and DL **Angelo Blackson** (2017-19) played with Seahawks T **Duane Brown** (2008-17), C/G **Kyle Fuller** (2017) and RB Carlos Hyde (2019) in Houston.

Seahawks DE Branden Jackson (2013-15) and LB Jordyn Brooks (2016-19) played under Cardinals Head Coach Kliff Kingsbury (2013-18) at Texas Tech.

Cardinals OL Mason Cole (2014-17) played with Seahawks SS Lano Hill (2013-16) and DT Bryan Mone (2015-18) at Michigan.

Cardinals OL **Justin Pugh** (2013-17) played for the Giants with Seahawks LS **Tyler Ott** (2015), QB **Geno Smith** (2017), and DE **Damontre Moore** (2013-15) while Seahawks O-Line coach **Mike Solari** (2016-17) was on staff.

Cardinals OL Justin Murray and Seahawks DE Damontre Moore played to-gether for the Raiders in 2018.

ALL-TIME SERIES

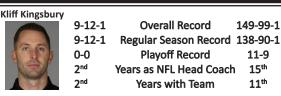
The matchup between the Cardinals and Seahawks this week represents the 43rd all-time meeting between the division rivals. Seattle holds a one-game advantage (21-20-1) in the all-time series.

In the first 18 seasons (2002-19) as division rivals, the Cardinals and Seahawks split the season series nine times, including in six of the last nine seasons. Arizona has won the season series three times (most recently in 2016) and Seattle four times (most recently in 2018).

Arizona has a 6-7-1 record at home against the Seahawks since the team began play at State Farm Stadium in 2006. Although both teams have traditionally enjoyed a significant home field advantage, the Cardinals and Seahawks have seen a reversal in fortunes when playing each other. Dating back to 2013, Arizona is 5-2 playing at Seattle and 0-6-1 at home vs. the Seahawks. The Cardinals enter this week's game looking for their first home win vs. Seattle since 2012.

CARDS-SEAHAWKS REGULAR SEASON SERIES **Overall Regular Season Series:** 20-21-1 Cardinals at home vs. SEA: 9-10-1 First Meeting: 9/12/76 @ Seattle, W, 30-24 Last Meeting: 12/22/19 @ Seattle, W, 27-13 Last Cards Home Win vs. SEA: 9/9/12 vs. Sea, W, 20-16

HEAD COACHES





Kliff Kingsbury became an NFL head coach for the first time when he was hired by the Cardinals on January 11, 2019, coming to Arizona after six seasons (2013-18) as the head coach at his alma mater, Texas Tech. In Kingsbury's first season with the Cardinals, the offense went from #32 overall in scoring in 2018 to #16 in 2019 and went from #32 overall in scoring drives in 2018 to number #9. Known for his work with QBs in the college ranks, Kingsbury helped guide first-year signal-caller Kyler Murray, the #1 overall pick in the 2019 draft, to AP NFL Offensive Rookie of the Year honors last season. While at Texas Tech, Kingsbury served as the play-caller for one of college football's most explosive offenses that ranked in the top-20 in total offense all six seasons. A former star QB at Texas Tech, Kingsbury was drafted by the Patriots in the sixth round of the 2003 NFL Draft and also spent time with the Saints and Jets during his playing career.

Hired as the eighth head coach in franchise history on January 11, 2010, **Pete Carroll** is in his 11th season leading the Seahawks, where he has accumulated an 105-59-1 record in the regular season and a 10-7 mark in the postseason. Carroll's tenure with the Seahawks has included eight postseason appearance, four division titles and hask to back Super Revul appearance, included ances, four division titles and back-to-back Super Bowl appearances, includ-ing a win in Super Bowl XLVIII. Carroll entered the 2020 campaign having led Seattle to eight consecutive winning seasons, including seven seasons of 10+ wins. Prior to joining the Seahawks, Carroll spent nine seasons as head coach at USC. That tenure with the Trojans followed stints as a head coach with the Patriots (1997-99) and Jets (1994).

SEASON STATISTICS

StatisticAZRankSEARankPoints Scored/Game27.71133.81Points Allowed/Game18.7227.0t-18TDs Scored21t-2231TDs Allowed12t-415t-12Rushing TDs1114t-24Passing TDs10t-16191Return TDs0t-30t-3Rushing TDs Allowed3t-26t-17Passing TDs Allowed9t-128t-8Return TDs Allowed0t-11t-7Sacked/Yards Lost9/381015/100t-22Fumbles/Lost5/1t-54/1t-5Field Goals Made7/9t-222/232Total Yards/Game346.213471.232Rushing Yards/Game119.717100.87Passing Yards/Game19.717100.87Opp. Rushing Yards/Game226.511370.432Turnover RatioEvent-17+6t-1Average Time of Possession28:592328:2226					
Points Allowed/Game18.7227.0t-18TDs Scored21t-2231TDs Allowed12t-415t-12Rushing TDs1114t-24Passing TDs10t-16191Return TDs0t-30t-3Rushing TDs Allowed3t-26t-17Passing TDs Allowed9t-128t-8Return TDs Allowed0t-11t-7Sacked/Yards Lost9/381015/100t-22Fumbles/Lost5/1t-54/1t-5Field Goals Made7/9t-222/232Total Yards/Game346.213471.232Rushing Yards/Game119.717100.87Passing Yards/Game241.5t-18280.44Opp. Passing Yards/Game226.511370.432Turnover RatioEvent-17+6t-1	<u>Statistic</u>	AZ	<u>Rank</u>	SEA	<u>Rank</u>
TDs Scored21t-2231TDs Allowed12t-415t-12Rushing TDs1114t-24Passing TDs10t-16191Return TDs0t-30t-3Rushing TDs Allowed9t-128t-8Return TDs Allowed0t-11t-7Sacked/Yards Lost9/381015/100t-22Fumbles/Lost5/1t-54/1t-5Field Goals Made7/9t-222/232Total Yards/Game346.213471.232Rushing Yards/Game119.717100.87Passing Yards/Game241.5t-18280.44Opp. Passing Yards/Game226.511370.432Turnover RatioEvent-17+6t-1	Points Scored/Game	27.7	11	33.8	1
TDs Allowed12t-415t-12Rushing TDs1114t-24Passing TDs10t-16191Return TDs0t-30t-3Rushing TDs Allowed3t-26t-17Passing TDs Allowed9t-128t-8Return TDs Allowed0t-11t-7Sacked/Yards Lost9/381015/100t-22Fumbles/Lost5/1t-54/1t-5Field Goals Made7/9t-222/232Total Yards/Game346.213471.232Rushing Yards/Game119.717100.87Passing Yards/Game241.5t-18280.44Opp. Passing Yards/Game226.511370.432Turnover RatioEvent-17+6t-1	Points Allowed/Game	18.7	2	27.0	t-18
Rushing TDs 11 1 4 t-24 Passing TDs 10 t-16 19 1 Return TDs 0 t-3 0 t-3 Rushing TDs Allowed 3 t-2 6 t-17 Passing TDs Allowed 9 t-12 8 t-8 Return TDs Allowed 0 t-1 1 t-7 Sacked/Yards Lost 9/38 10 15/100 t-22 Fumbles/Lost 5/1 t-5 4/1 t-5 Field Goals Made 7/9 t-22 2/2 32 Total Yards/Game 346.2 13 471.2 32 Rushing Yards/Game 161.0 4 115.4 17 Opp. Total Yards/Game 119.7 17 100.8 7 Passing Yards/Game 241.5 t-18 280.4 4 Opp. Passing Yards/Game 226.5 11 370.4 32 Turnover Ratio Even t-17 +6 t-1	TDs Scored	21	t-2	23	1
Passing TDs 10 t-16 19 1 Return TDs 0 t-3 0 t-3 Rushing TDs Allowed 3 t-2 6 t-17 Passing TDs Allowed 9 t-12 8 t-8 Return TDs Allowed 0 t-1 1 t-7 Sacked/Yards Lost 9/38 10 15/100 t-22 Fumbles/Lost 5/1 t-5 4/1 t-5 Field Goals Made 7/9 t-22 2/2 32 Total Yards/Game 402.5 5 395.8 8 Opp. Total Yards/Game 161.0 4 115.4 17 Opp. Rushing Yards/Game 119.7 17 100.8 7 Passing Yards/Game 241.5 t-18 280.4 4 Opp. Passing Yards/Game 226.5 11 370.4 32 Turnover Ratio Even t-17 +6 t-1	TDs Allowed	12	t-4	15	t-12
Return TDs 0 t-3 0 t-3 Rushing TDs Allowed 3 t-2 6 t-17 Passing TDs Allowed 9 t-12 8 t-8 Return TDs Allowed 0 t-1 1 t-7 Sacked/Yards Lost 9/38 10 15/100 t-22 Fumbles/Lost 5/1 t-5 4/1 t-5 Field Goals Made 7/9 t-22 2/2 32 Total Yards/Game 402.5 5 395.8 8 Opp. Total Yards/Game 161.0 4 115.4 17 Opp. Rushing Yards/Game 119.7 17 100.8 7 Passing Yards/Game 241.5 t-18 280.4 4 Opp. Passing Yards/Game 226.5 11 370.4 32 Turnover Ratio Even t-17 +6 t-1	Rushing TDs	11	1	4	t-24
Rushing TDs Allowed 3 t-2 6 t-17 Passing TDs Allowed 9 t-12 8 t-8 Return TDs Allowed 0 t-1 1 t-7 Sacked/Yards Lost 9/38 10 15/100 t-22 Fumbles/Lost 5/1 t-5 4/1 t-5 Field Goals Made 7/9 t-22 2/2 32 Total Yards/Game 402.5 5 395.8 8 Opp. Total Yards/Game 161.0 4 115.4 17 Opp. Rushing Yards/Game 161.0 4 115.4 17 Passing Yards/Game 241.5 t-18 280.4 4 Opp. Passing Yards/Game 226.5 11 370.4 32 Turnover Ratio Even t-17 +6 t-1	Passing TDs	10	t-16	19	1
Passing TDs Allowed9t-128t-8Return TDs Allowed0t-11t-7Sacked/Yards Lost9/381015/100t-22Fumbles/Lost5/1t-54/1t-5Field Goals Made7/9t-222/232Total Yards/Game402.55395.88Opp. Total Yards/Game161.04115.417Opp. Rushing Yards/Game119.717100.87Passing Yards/Game241.5t-18280.44Opp. Passing Yards/Game226.511370.432Turnover RatioEvent-17+6t-1	Return TDs	0	t-3	0	t-3
Passing TDs Allowed9t-128t-8Return TDs Allowed0t-11t-7Sacked/Yards Lost9/381015/100t-22Fumbles/Lost5/1t-54/1t-5Field Goals Made7/9t-222/232Total Yards/Game402.55395.88Opp. Total Yards/Game161.04115.417Opp. Rushing Yards/Game119.717100.87Passing Yards/Game241.5t-18280.44Opp. Passing Yards/Game226.511370.432Turnover RatioEvent-17+6t-1	Rushing TDs Allowed	3	t-2	6	t-17
Sacked/Yards Lost9/381015/100t-22Fumbles/Lost5/1t-54/1t-5Field Goals Made7/9t-222/232Total Yards/Game402.55395.88Opp. Total Yards/Game346.213471.232Rushing Yards/Game161.04115.417Opp. Rushing Yards/Game241.5t-18280.44Opp. Passing Yards/Game226.511370.432Turnover RatioEvent-17+6t-1	Passing TDs Allowed	9	t-12	8	t-8
Fumbles/Lost5/1t-54/1t-5Field Goals Made7/9t-222/232Total Yards/Game402.55395.88Opp. Total Yards/Game346.213471.232Rushing Yards/Game161.04115.417Opp. Rushing Yards/Game119.717100.87Passing Yards/Game241.5t-18280.44Opp. Passing Yards/Game226.511370.432Turnover RatioEvent-17+6t-1	Return TDs Allowed	0	t-1	1	t-7
Field Goals Made7/9t-222/232Total Yards/Game402.55395.88Opp. Total Yards/Game346.213471.232Rushing Yards/Game161.04115.417Opp. Rushing Yards/Game241.5t-18280.44Opp. Passing Yards/Game226.511370.432Turnover RatioEvent-17+6t-1	Sacked/Yards Lost	9/38	10	15/100	t-22
Total Yards/Game 402.5 5 395.8 8 Opp. Total Yards/Game 346.2 13 471.2 32 Rushing Yards/Game 161.0 4 115.4 17 Opp. Rushing Yards/Game 119.7 17 100.8 7 Passing Yards/Game 241.5 t-18 280.4 4 Opp. Passing Yards/Game 226.5 11 370.4 32 Turnover Ratio Even t-17 +6 t-1	Fumbles/Lost	5/1	t-5	4/1	t-5
Opp. Total Yards/Game 346.2 13 471.2 32 Rushing Yards/Game 161.0 4 115.4 17 Opp. Rushing Yards/Game 119.7 17 100.8 7 Passing Yards/Game 241.5 t-18 280.4 4 Opp. Passing Yards/Game 226.5 11 370.4 32 Turnover Ratio Even t-17 +6 t-1	Field Goals Made	7/9	t-22	2/2	32
Rushing Yards/Game 161.0 4 115.4 17 Opp. Rushing Yards/Game 119.7 17 100.8 7 Passing Yards/Game 241.5 t-18 280.4 4 Opp. Passing Yards/Game 226.5 11 370.4 32 Turnover Ratio Even t-17 +6 t-1	Total Yards/Game	402.5	5	395.8	8
Opp. Rushing Yards/Game 119.7 17 100.8 7 Passing Yards/Game 241.5 t-18 280.4 4 Opp. Passing Yards/Game 226.5 11 370.4 32 Turnover Ratio Even t-17 +6 t-1	Opp. Total Yards/Game	346.2	13	471.2	32
Passing Yards/Game 241.5 t-18 280.4 4 Opp. Passing Yards/Game 226.5 11 370.4 32 Turnover Ratio Even t-17 +6 t-1		161.0	4	115.4	17
Opp. Passing Yards/Game 226.5 11 370.4 32 Turnover Ratio Even t-17 +6 t-1	Opp. Rushing Yards/Game	119.7	17	100.8	7
Turnover Ratio Even t-17 +6 t-1	Passing Yards/Game	241.5	t-18	280.4	4
	Opp. Passing Yards/Game	226.5	11	370.4	32
Average Time of Possession 28:59 23 28:22 26	Turnover Ratio	Even	t-17	+6	t-1
	Average Time of Possession	28:59	23	28:22	26

CRUCIAL CATCH: INTERCEPT CANCER

FITZGERALD'S CAREER VS. SEATTLE

All types of cancers impact the NFL family and NFL fans. The league's Crucial Catch campaign which began in 2009 in partnership with the



American Cancer Society (ACS) - is an evolution of the NFL's breast cancer awareness campaign, expanding the impact of the league's work to multiple types of cancers, in addition to breast cancer.

This year specifically, *Crucial Catch* is serving as part of the NFL's *It Takes All of Us* campaign, which highlights the importance of everyone joining together to make a difference in the lives of others.

Crucial Catch helps people catch cancer early, when it may be easier to treat. This is a greater challenge than ever. The COVID-19 pandemic has had a devastating impact on screening. Since March 2020, routine cancer screenings have dropped, resulting in a screening rate drop between 86% and 94% for some cancers. Through Crucial Catch, the NFL and American Cancer Society are allocating resources dedicated to safely restarting cancer screenings in communities with the most need. For many forms of cancer (breast, cervical, colorectal and prostate), the five-year survival rate is above 90% when detected early before it has a chance to spread.

Since 2012, the NFL has funded ACS' Community Health Advocates Imple-mentation Nationwide Grants for Empowerment and Equity (CHANGE) grants, which have contributed to **370,000 screenings in underserved com**munities and reached more than 1,070,000 million individuals with educa-tion, screening reminders and patient navigation, bringing these life-saving messages and screening services to those who need them most.

CARDS HOST SEAHAWKS IN CRUCIAL CATCH GAME

All 32 NFL teams are dedicating one home game during the month of Octo-ber as their official *Crucial Catch* game and the Cardinals will host their game this week when the team hosts the division-rival Seattle Seahawks.

At Sunday's game, the Cardinals will host a "fan mosaic" via Zoom with cancer survivors in partnership with Cigna and the Amercian Cancer Society. To help support on the Cardinals throughout the game, 25-30 fans will appear on the videoboard to celebrate TDs and cheer on the team.

Cardinals coaches and staff will wear NFL-issued Crucial Catch branding and gameday apparel that will feature a multi-colored logo representing all cancers. Cardinals players will use multi-colored equipment including helmet decals, captains patches, cleats, gloves, sideline caps, shoelaces and quarterback towels. In addition, Cardinals Cheerleaders will be using multicolored poms representing all cancers and the field will be covered with banners, goal post wraps and field stencils featuring the Crucial Catch logo.

Game-worn Crucial Catch merchandise will be autographed and auctioned at NFL Auction (nfl.com/auction). Charitable contributions are donated to the American Cancer Society to support its CHANGE grant program.

15TH SEASON AT STATE FARM STADIUM

The Cardinals began the 15th season at State Farm Stadium with a 30-15 victory over Washington in Week 2.

Opened in 2006, State Farm Stadium has proved a catalyst for the Cardinals success in the last decade-plus.



The Cardinals have posted a winning record at home in eight of 14 full seasons at State Farm Stadium, earning four playoff berths and three NFC West titles during that time. The Cardinals finished .500 or better just twice and made the playoffs only one time in 18 seasons prior.

Below is a look at the results at State Farm Stadium compared to 18 seasons at Sun Devil Stadium.

Overall Comparison <u>Statistic</u> Sellouts	14+ seasons at <u>State Farm Stadium</u> 144	18 seasons at <u>Sun Devil Stadium</u> 12
Regular Season Home Record	65-47-2	64-80
Home Win %	.579	.444
Postseason Record	5-4	1-1
Postseason Home Record	4-0	0-0
Seasons w/ Winning Record	5	1
Seasons w/ Winning Home Record	8	4
Postseason Berths	4	1
Division Titles	3	0
Conference Championship Games	2	0
Super Bowl Appearances	1	0

14 SEASONS AND 144 SELLOUTS

Arizona sold out every game (preseason and postseason included) in the first 14 seasons at the venue. There were only 12 games that sold out in time to be televised locally in 18 years at Sun Devil Stadium.

This Sunday at State Farm Stadium, WR Larry Fitzgerald will play his 32nd career game against the division-rival Seahawks. In his first 31 games vs. Seattle, the 11time Pro Bowl selection recorded 179 receptions for 2,117 yards and 13 TDs.

Fitzgerald has seven career 100-yard receiving performances against Seattle, and two games with multiple TD catches.



Fitzgerald has more career receptions and receiving yards against the Se ahawks than any other player in NFL history.

Fitzgerald's reception totals against the Seahawks (179), Rams (195), 49ers (186) are the three highest in NFL history against a single opponent.

1100		ICSL III I		annst a sin	iyic	
NFL	NFL History – Receptions vs. Single Opponent					
Rnk	Playér	Rec	Öpponent	Gms		
1	Larry Fitzgerald	195	Rams	32		
2	Larrý Fitzgerald	186	49ers	33		
3	Larry Fitzgerald	179	Seattle	31		
4	Jerry Rice	175	Falcons	30		
5	Jerry Rice	166	Rams	32		
	111 0 11-					

Fitzgerald's 2,117 career receiving yards against Seattle represent the fifth-highest total for any player against a single opponent in NFL history.

NFL	H <u>iş</u> tory – Receivin	g Yards	vs. Single Op	ponent
Rnk	Player	Yds	Opponent	Gms
1	Jerry Rice	2,731	Falcons	30
2 3	Jerrý Rice	2.551	Rams	32
3	Larry Fitzgerald	2,551 2,415	49ers	33
4	Larry Fitzgerald	2.199	Rams	32
5	Larrý Fitzgerald Larry Fitzgerald	2,117	Seahawks	31

FITZ GOES FOR STADIUM RECEPTIONS RECORD

WR Larry Fitzgerald enters Sunday's matchup vs. Seattle with 646 career receptions at State Farm Stadium.

Fitzgerald's next catch at the venue will make history.

He is currently tied with Hall of Famer Jerry Rice (646 at Candlestick Park) for the most recep-tions in NFL history at a single stadium.

NFL History – Receptions By Stadium

- Rnk Player (Team)
- Larry Fitzgerald (AZ) 1t 1t Jerry Rice (SF)
- 3 Andre Johnson (Hou)
- 4 Cris Carter (Min)
- 5 Marvin Harrison (Ind) 515

RCA Dome Fitzgerald's 7,909 career receiving yards at State Farm Stadium rank second in NFL history for a single venue behind Rice (9,403 at Candlestick Park).

<u>Stadium</u>

State Farm Stadium

Candlestick Park

Mall of America

NRG Stadium

NFL History – Receiving Yards By Stadium					
Rnk	Player (Team)	Yds	Gms	<u>Stadium</u>	
1	Jerry Rice (SF)	9,403	119	Candlestick Park	
2	Larry Fitzgerald (AZ)	7,909	112	State Farm Stadium	
3	Andre Johnson (Hou)	7,776	88	NRG Stadium	
4	Marvin Harrison (Ind)	7,189	87	RCA Dome	
5	Steve Largent (Sea)	6,822	101	Kingdome	

Rec

646

646

560

531

MEMORABLE PERFORMANCES VS. SEATTLE

Two of the Cardinals stars on offense - WR DeAndre Hopkins and RB Kenyan Drake - had memorable performances the last time they faced the Seahawks.

In the Cardinals Week 15 victory at Seattle last season, Drake carried 24 times for a career-high 166 yards against the Seahawks. That total included a career-long 80-yard TD run in the first quarter that is tied for the third-longest TD run in Cardinals history.

Longest Runs—Franchise History

Rnk	Player	Yds	Opponent
1	John David Crow (TD)	83	vs. Was, 10/4/58
2	Elmer Angsman (TD)	82	vs. Det, 10/23/49
3t	Kenyan Drake (TD)	80	at Sea, 12/22/19
3t	Andre Ellington (TD)	80	vs. Atl, 10/27/13
3t	Tim Hightower (TD)	80	at Atl, 9/19/10
3t	Paddy Driscoll (TD)	80	vs. KĆ, 10/18/25

While playing with Houston in 2017, Hopkins recorded eight receptions for 224 yards and a TD in Week 8 at Seattle. The 224 receiving yards remain the second-highest single-game total of his career (238 vs. Ten in 2014). In-cluded in that total was a 72-yard TD catch in the fourth quarter that is the second-longest TD catch of his career.



A CRUCIAL MATCHUP OUT WEST

The Cardinals remain in the thick of a tough race in the NFL's winningest division in 2020.

The Cardinals victory over Dallas on Monday Night Football last week - coupled with the Rams loss in San Francisco - means Arizona enters this week's showdown vs. the division-leading and undefeated Seahawks tied for second place in the NFC West.

The NFC West in 2020

The NFC West leads the NFL in wins (16), points scored (635) and fewest points allowed (491) in 2020. It remains the only division in which every team has a record of .500 or better and in which every team has a positive point differential.

2020 NFC West Standings

Team	w	L	PF	PA	Hm	Road	Div	Cont
Seattle	5	Ō	169	135	3-0	2-0	0-0	3-0
Arizona	4	2	166	112	1-1	3-1	1-0	3-2
L.A. Rams	4	2	152	114	2-0	2-2	0-1	4-1
San Francisco	3	3	148	130	1-3	2-0	1-1	2-2

This week in the division: Arizona (3-2) vs. Seattle (5-0) L.A. Rams (4-2) vs. Chicago (5-1) San Francisco (3-3) at New England (2-3)

A HEAVYWEIGHT BATTLE AT STATE FARM STADIUM

When the Cardinals and Seahawks square off at State Farm Stadium on Sunday, Arizona's #2 ranked scoring defense will try to slow down the NFL's #1 ranked scoring offense.

The Cardinals rank second in the NFL allowing just 18.7 points per game in 2020. The Seahawks enter the game leading the NFL averaging 33.8 points per game.

Poin	t Allowed/Ga	ame (2020)	Point	ts Scored/Game	e (2020)
Rnk	Team	<u>PPĠ</u>	Rnk	Team	` <u>PPG</u> ´
1	Baltimore	17.3	1	Seattle	33.8
2	Arizona	18.7	2	Tennessee	32.8
3t	Pittsburgh	18.8	3	Green Bay	32.4
3t	Miami	18.8	4	Pittsburgh	31.2
5	L.A. Rams	19.0	5	New Orelans	30.6

NINE STRAIGHT WITH 21+ POINTS



<u>Gms</u> **GOING FOR 21+ UNDER KINGSBURY** 1983-84 11 The Cardinals have scored 21+ points in 16 of 22 2007-08 10 games under Kingsbury. Arizona scored 21+ points in an NFL-low 9 games in the two seasons prior to his 1948-49 10 2019-20 9 arrival (2017-18) 1975-76

A BIG WIN ON MONDAY NIGHT

The Cardinals defeated the Cowboys 38-10 at AT&T Stadium on Monday Night Football in Week 6.

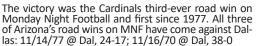
2t

2t

4t

4t

The final score represented Arizona's largest margin of victory on MNF since a 28-0 shutout of the NY Giants on 10/31/77.



Arizona is 4-1 in its last five appearances on MNF. The Cardinals have as many wins in their last five MNF appearances (4) as they had in their previous 20 (4).

With the win on Monday, the Cardinals improved to 5-1 in their last six games against the Cowboys and also improved to 2-0 all-time at AT&T Stadium.



WINNING BIG IN 2020

Following their 28-point victory at Dallas, <u>the Cardinals now have the second-best point differential (+54) in the NFC and the fourth-best in the NFL</u>.

NFL I	Leaders – Poir	nt Diffe	erentia	I (2020)
Rnk	Team	Diff	PF	PA (
	Baltimore	+75	179	104
2	Pittsburgh	+62	156	94
3	Tampa Bay	+55	177	122
1	Arizona	+54	166	112
5	Kansas City	+48	175	127

Combined with their 30-10 win over the Jets in Week 5, the Cardinals have won consecutive road games by 20+ points for just the fifth time in franchise history. It marks just the second time in franchise history (Games 7-8 in 1949) the Cardinals have won road games by 20+ points in consecutive weeks.

Franchise History – Consecutive Road Wins By 20+ Points

- <u>Year</u> 2020
- 2015
- 2015 196
- 1949

Games Games Game 5 @ Jets (+20); Game 6 @ Dal (+28) Game 12 @ Rams (+24); Game 14 @ Eagles (+23) Game 2 @ Bears (+25); Game 5 @ Lions (+25) Game 2 @ Browns (+36); Games 4 @ Washington (+21) Game 4 @ Yankees (+45); Game 7 @ Lions (+23); Game 8 @ Packers (+22) Between 2017-19, the Cardinals had just one win decided by 20 points or more.

Of Arizona's four wins this season, three have come by 15+ points.

Arizona (2) joins Baltimore (2) and Miami (2) as the only teams with multiple wins by 20+ points this season.

OFFENSE ROLLS OVER THE COWBOYS

The Cardinals finished Monday's game with a season-high 38 points, to go along with 438 total net yards (261 rushing; 177 passing).

It marks the eighth time - and fourth time this season - Arizona reached 400+ total yards in 22 games under head coach **Kliff Kingsbury**. Arizona reached 400+ yards just once in 32 games over the two seasons com-bined (2017-18) prior to his arrival.



Arizona (4) joins the L.A. Rams (4) and Dallas (4) as the only teams in the NFL this season with at least four games of 400+ total yards.

Cardinals 400-Yard Games in 2020				
Opponent	Yds	Pass	Rush	
10/19 @ Dallas	438	177	261	
10/11 @ NYJ	496	369	127	
9/20 vs. Was	438	278	160	
9/13 @ SF	404	224	180	

OVER 2,400 YARDS THROUGH SIX GAMES

The Cardinals have 2,415 total net yards on offense (1,449 passing; 966 rushing) in 2020. Arizona's 2,415 total yards represent the fifth-highest total in franchise history through the first six games of a season - and the most since the team had 2,434 total yards in 2015.

Franchise History – Most Yards Thru 6 Games

Rnk	Year	Yds
1	1984	2,559
2	1948	2,493
3	1988	2.446
4	2015	2,434
5	2020	2,415

The 2020 season marks the third time in franchise history the Cardinals have at least 1,400 passing yards and 900 rushing yards through the first six games of a season.

Franchise History – 1,400 Pass Yards & 900 Rush Yds Thru 6 Games

<u>Year</u>	<u>Pass</u>	<u>Rush</u>	<u>Total</u>
2020	1,449	966	2,415
1988	1,647	912	2,559
1984	1,493	953	2,446

AMONG THE TOUCHDOWN LEADERS

The only team who has scored more TDs than the Cardinals (21) in 2020 is this week's opponent - the Seattle Seahawks (23). After scoring five TDs in Dallas on Monday, Arizona is tied for second in the NFL in TDs this season.

NFL Leaders - Total Touchdowns (2020)					
Rnk	Team	TDs	Rush	Pass	Ret
1	Seattle	23	4	19	0
2t	Arizona	21	11	10	0
2t	Kansas City	21	5	15	1
2t	Dallas	21	9	11	1
2t	Tampa Bay	21	6	14	1



MONDAY

NIGHT

FOOTBALL

NFL

INSIDE THE NUMBERS - WHERE AZ RANKS

Below is a breakdown of the Cardinals offensive and defensive rankings in a variety of different categories this season.

I	Arizona Offensive Rankings in 2	020	
I	Statistic	NFL Rnk	
I	Rushing TDs (11)	1 st	
I	Goal-to-Go TD Pct. (100.0)	t-1 st	
I	4th Down Conv. Pct. (100.0)	t-1 st	
I	Rushing 1st Downs (59)	1 st	
I	Red Zone TD Pct. (80.0)	5nd	5.
I	Total 1st Downs (150)	2 nd	S
I	Total TDs (21)	t-2 nd	. he
I	Big Plays (47)	t-2 nd	1
I	Big Diay Bung (20)	3 rd	6
I	Big Play Runs (29)	4 th	-
I	Rushing Yards/Game (161.0)	5 th	1
I	Total Yards/Game (402.5)	6 th	2
I	Total Plays (397)	0 ^{en}	14
I	Sacks Allowed (9)	10 th	S.
I	Passing TDs (10)	t-16 th	
	···· U ··· ·· · · · · · · · · · · · · ·		
l			
	Arizona Defensive Rankings in 2	2020 NFL Rnk	
	Arizona Defensive Rankings in 2 Statistic	2020 NFL Rnk	
	Arizona Defensive Rankings in 2 <u>Statistic</u> Goal-to-Go TD Pct. (41.7)	2020 <u>NFL Rnk</u> 1 st	
	Arizona Defensive Rankings in 2 <u>Statistic</u> Goal-to-Go TD Pct. (41.7) Points Allowed/Game (18.7)	2020 <u>NFL Rnk</u> 1 st 2 nd	
	Arizona Defensive Rankings in 2 <u>Statistic</u> Goal-to-Go TD Pct. (41.7) Points Allowed/Game (18.7) Red Zone TD Pct. (41.7)	2020 <u>NFL Rnk</u> 1 st 2 nd 2 nd	
	Arizona Defensive Rankings in 2 Statistic Goal-to-Go TD Pct. (41.7) Points Allowed/Game (18.7) Red Zone TD Pct. (41.7) Rushing TDs Allowed (3)	2020 <u>NFL Rnk</u> 1 st 2 nd 2 nd t-2 nd	
	Arizona Defensive Rankings in 2 <u>Statistic</u> Goal-to-Go TD Pct. (41.7) Points Allowed/Game (18.7) Red Zone TD Pct. (41.7) Rushing TDs Allowed (3) Total TDs Allowed (12)	2020 <u>NFL Rnk</u> 1 st 2 nd 2 nd t-2 nd t-4 th	
	Arizona Defensive Rankings in 2 Statistic Goal-to-Go TD Pct. (41.7) Points Allowed/Game (18.7) Red Zone TD Pct. (41.7) Rushing TDs Allowed (3) Total TDs Allowed (12) QB Hits (37)	2020 <u>NFL Rnk</u> 1^{st} 2^{nd} 2^{nd} $t-2^{nd}$ $t-4^{th}$ $t-6^{th}$	
	Arizona Defensive Rankings in 2 Statistic Goal-to-Go TD Pct. (41.7) Points Allowed/Game (18.7) Red Zone TD Pct. (41.7) Rushing TDs Allowed (3) Total TDs Allowed (12) QB Hits (37) Sacks (17.0)	2020 <u>NFL Rnk</u> 1^{st} 2^{rd} 2^{rd} $t-2^{rd}$ $t-2^{th}$ $t-6^{th}$ $t-6^{th}$	
	Arizona Defensive Rankings in 2 Statistic Goal-to-Go TD Pct. (41.7) Points Allowed/Game (18.7) Red Zone TD Pct. (41.7) Rushing TDs Allowed (3) Total TDs Allowed (2) QB Hits (37) Sacks (17.0) Yards Allowed/Play (5.15)	2020 <u>NFL Rnk</u> 1^{st} 2^{nd} 2^{nd} $t-2^{nd}$ $t-4^{th}$ $t-6^{th}$ 7^{th} 7^{th}	
	Arizona Defensive Rankings in 2 <u>Statistic</u> Goal-to-Go TD Pct. (41.7) Points Allowed/Game (18.7) Red Zone TD Pct. (41.7) Rushing TDs Allowed (3) Total TDs Allowed (12) QB Hits (37) Sacks (17.0) Yards Allowed/Play (5.15) 3rd Down Pct. (36.5)	2020 <u>NFL Rnk</u> 1^{st} 2^{nd} 2^{nd} $t-2^{nd}$ $t-4^{th}$ $t-6^{th}$ 7^{th}	
	Arizona Defensive Rankings in 2 <u>Statistic</u> Goal-to-Go TD Pct. (41.7) Points Allowed/Game (18.7) Red Zone TD Pct. (41.7) Rushing TDs Allowed (3) Total TDs Allowed (12) OB Hits (37) Sacks (17.0) Yards Allowed/Play (5.15) 3rd Down Pct. (36.5) Tackles for Loss (31)	2020 <u>NFL Rnk</u> 1^{st} 2^{rd} 2^{rd} $t-2^{rd}$ $t-2^{rh}$ $t-6^{th}$ 7^{th} $t-7^{th}$ $t-7^{th}$	
	Arizona Defensive Rankings in 2 <u>Statistic</u> Goal-to-Go TD Pct. (41.7) Points Allowed/Game (18.7) Red Zone TD Pct. (41.7) Rushing TDs Allowed (3) Total TDs Allowed (12) QB Hits (37) Sacks (17.0) Yards Allowed/Play (5.15) 3rd Down Pct. (36.5) Tackles for Loss (31) Points/Drive Allowed (1.75)	$\begin{array}{c} 2020 \\ \underline{NFL Rnk} \\ 1^{st} \\ 2^{nd} \\ 2^{nd} \\ t - 2^{nd} \\ t - 2^{nd} \\ t - 4^{th} \\ t - 6^{th} \\ t - 6^{th} \\ 7^{th} \\ 7^{th} \\ 7^{th} \\ 8^{th} \end{array}$	
	Arizona Defensive Rankings in 2 <u>Statistic</u> Goal-to-Go TD Pct. (41.7) Points Allowed/Game (18.7) Red Zone TD Pct. (41.7) Rushing TDs Allowed (3) Total TDs Allowed (12) QB Hits (37) Sacks (17.0) Yards Allowed/Play (5.15) 3rd Down Pct. (36.5) Tackles for Loss (31) Points/Drive Allowed (1.75) Passing Yards/Game (226.5)	2020 <u>NFL Rnk</u> 1^{st} 2^{nd} 2^{nd} $t-2^{nd}$ $t-6^{th}$ $t-6^{th}$ $t-6^{th}$ 7^{th} 7^{th} $t-7^{th}$ 8^{th} 11^{th}	
	Arizona Defensive Rankings in 2 <u>Statistic</u> Goal-to-Go TD Pct. (41.7) Points Allowed/Game (18.7) Red Zone TD Pct. (41.7) Rushing TDs Allowed (3) Total TDs Allowed (12) QB Hits (37) Sacks (17.0) Yards Allowed/Play (5.15) 3rd Down Pct. (36.5) Tackles for Loss (31) Points/Drive Allowed (1.75)	$\begin{array}{c} 2020 \\ \underline{NFL Rnk} \\ 1^{st} \\ 2^{nd} \\ 2^{nd} \\ t - 2^{nd} \\ t - 2^{nd} \\ t - 4^{th} \\ t - 6^{th} \\ t - 6^{th} \\ 7^{th} \\ 7^{th} \\ 7^{th} \\ 8^{th} \end{array}$	

AZ RUNS FOR SEASON-HIGH 261 YARDS

The Cardinals ran for a season-high 261 yards and three TDs on 35 carries (7.5 avg.) in the win over the Cowboys on Monday. Arizona has now rushed for 100+ yards in all six games this season – and in 16 of 22 games under Kingsbury.

<u>The 2020 season marks just the third time in the last 46 years (1975-20) that the</u> <u>Cardinals have rushed for 100+ yards in each of the first six games of a season.</u>

Monday's victory over the Cowboys marked the second time the Cardinals rushed for 260+ yards in a game in the last two seasons (266 yards at Cincinnati, J0/6/19). That equals the number of the games in which Arizona had 260+ yards in the previous 38 seasons: 11/27/11 at St. Louis (268) and 9/22/96 at New Orleans (267).

The Cardinals have rushed for 966 yards and 11 TDs on 183 carries (5.28 avg.) in 2020. Arizona's 966 rushing yards are the most through the first six games of a season since the team had 1,088 rushing yards through six games in 1976.

Through Week 6, Arizona ranks fourth in the NFL averaging 161.0 rushing yards per game in 2020.

NFL Leaders – Rushing Yards/Game (2020)

Rnk	Team	Yds/Gm	Att	Avg	TD
1	Cleveland	169.5	194	5.2	8
2	New England	167.2	165	5.1	8
3	Baltimore	164.3	181	5.5	7
4	Arizona	161.0	183	5.3	11
5	Tennessee	157.8	163	4.8	7

After rushing for three TDs against the Cowboys on Monday, the Cardinals now have six rushing TDs in their last two games and an NFL-high 11 rushing TDs in 2020.

NFL Leaders - Rushing TDs (2020)

INFL Leduers - Rushing TDS (20		
Rnk	Team	TDs
1	Arizona	11
2t	L.A. Rams	9
2t	Dallas	9
4t	Cleveland	8
4t	New Orelans	8
4t	New England	8
4t	Minnesota	8
4t	San Francisco	8

RUNNING FOR 150+ UNDER KINGSBURY

Monday's contest marked the eighth time the Cardinals have rushed for 150+ yards in 22 games under Kingsbury. Arizona had seven such games in the three seasons (2016-18) prior to his arrival.

With the victory over Dallas, Arizona improved to 7-1 in games it has rushed for 150+ yards under Kingsbury.

LONG DISTANCE RUSHING TOUCHDOWNS RB Chase Edmonds had a 29-yard rushing TD last week vs. the Jets, giving Arizona three rushing TDs of 20+ yards in 2020 (QB **Kyler Murray** has two such TD runs). That is tied with Cincinnati for the most in the NFL this season.

DEFENSE CLAMPS DOWN ON THE COWBOYS

Facing the NFL's #3 ranked scoring offense in Dallas on Monday Night Football, the Cardinals held the Cowboys (who entered the contest averaging 32.6 points/game) to season lows in points (10) and total TDs (1).

The 10 points allowed tied for the fewest for the Cardinals under defensive coordinator Vance Joseph - matching their total from Week 5 against the Jets.

KEEPING POINTS TO A MINIMUM <u>Over the past two weeks, the Cardinals joined</u> the Rams (Weeks 4-5) as the only teams in the NFL to hold opponents to 10 points or fewer in consecutive games this season.

The victory over Dallas marked the fifth time in the last eight games Arizona's defense has allowed 20 points or fewer. With the win on MNF, the Cardinals improved to 4-0 this season when holding an opponent to 20 points or fewer.

Only Kansas City (5) has held an opponent to 20 points or fewer more times than the Cardinals (4) this season.

NFL Leaders - Games Allowing 20 Points or Fewer (2020)

<u>Gms</u>

4

4

4

Δ

- Rnk Team 1 Kansas City
- **2**† Arizona
- 2t Chicago 2t
 - I A Rams
- 2t 2† Baltimore Tampa Bav

The Cardinals defense is allowing just 18.7 points per game in 2020. That is the second-best total in the NFL behind only Baltimore (17.3).

NFL Leaders – Point Allowed/Game (2020) R

nk	Team	PPG
	Baltimore	17.3
	Arizona	18.7
t	Pittsburgh	18.8
t	Miami	18.8
	L.A. Rams	19.0

1 3 3

The Cardinals (112) have allowed the fewest points in the NFC – despite having already played six games in 2020.

NFL Leaders – Fewest Points Allowed ns

Rnk	Team	<u>Pts</u> 94	Gn
1	Pittsburgh	94	5
2	Baltimore	104	6
3t	Denver	110	5
3t	New England	110	5
5	Arizona	112	6

The Cardinals defense has allowed just two TDs in the last two games (1 at NYJ; 1 at Dal). It marks just the second time in the last 16 seasons (2005-20) that Arizona allowed one TD or fewer in back-to-back road games: Games 12-13 in 2015.

SHUTTING IT DOWN INSIDE THE RED ZONE The Cardinals held the Cowboys to just one TD on three red zone possessions and kept them out of the end zone two of their three goal-to-goal possession.

That performance kept with a trend for the Cardinals defense in 2020. Arizona has allowed opponents to score a TD on just 10 of 24 red zone possessions this season. Only Chicago (36.4%) has a better opponent red zone TD percentage than Arizona (41.7) in 2020.

When opponents get really close is when the Cardinals defense clamps down best. *In goal-to-goal situations, Arizona has allowed TDs on just five of 12 possessions. The Cardinals 41.7% opponent goal-to-goal percentage leads the NFL* in 2020.

VANCE'S DEFENSE GETTING IT DONE

Coming off a Week 6 victory in which the Cardinals defense held the Cowboys to just 10 points, an aver-age of 4.1 yards per play, 3.6 yards per rush attempt and 4.3 yards per pass attempt, below is a look at Arizona's defensive rankings under defensive coordinator Vance Joseph dating back to the final four games of the 2019 season.

NFL Defensive Ranks (Since Week 14	4 of 2019)
Statistic	Rnk t-2 nd
Rushing TDs Allowed (5)	
Yards/Play Allowed (5.13)	4 th
Tackles for Loss (58)	t-4 th
Points Allowed/Game (20.3)	5 th
Passing Yards/Game (217.9)	6 th
Red Zone TD % (50.0)	t-6 th 7 th
Sacks (27)	
TDs Allowed (21)	8 th
Net Yards Allowed/Game (339.3)	9 th





HOPKINS' RECORD-SETTING START

WR DeAndre Hopkins has been as good as advertised in his first season with the Cardinals, who acquired the three-time 1st-team All-Proin the offseason in a trade with Houston.	Signed to a four-year contract extension during training camp, S Budda Baker is delivering quite the encore performance this year after a breakout campaign in 2019.
Through six games, Hopkins has 47 receptions for 601 yards and two TDs. <u>He leads the NFL</u> in receptions, receiving yards and first down receptions in 2020.	In addition to developing into one of the top defenders in the game, Baker recently added another role in 2020: team captain. He received the honor last Sunday evening prior to the Mon-
NFL Leaders - Receptions (2020) Rnk Player (Team) Rec 1 DeAndre Hopkins (AZ) 47 2 Amari Cooper (Dal) 46 3 Stefon Diggs (Buf) 42 4t Robby Anderson (Car) 40	day night game, taking over the spot LB Chan- dler Jones held prior to his season-ending injury. <u>NEW ROLE SUITS HIM WELL</u> Baker acquited himself quite well in his first game as a captain during the Cardinals 38-10 victory over Dallas on MNF.
4tAllen Robinson (Chi)40NFL Leaders - Receiving Yards (2020)NFL Leaders - 1st Down Receptions (2020)RnkPlayer (Team)Yds1DeAndre Hopkins (AZ)6012Robby Anderson (Car)5663Stefon Diggs (Buf)5554Calvin Ridley (Atl)5465Justin Jefferson (Min)5375Terry McLaurin (Was)26	Still wearing a cast on his hand due to a thumb injury suffered earlier this season, Baker had one of the best games of his career. <u>The Pro Bowler</u> <u>finished Monday's game with seven tackles, a</u> <u>sack, his first career INT, a tackle for loss, two QB</u> <u>hits, a pass defensed and a forced fumble.</u> <u>He became the first Cardinals player since 2003 (Renaldo Hi</u>
A START FOR THE CARDINALS RECORD BOOKS	Cincinnati) to record a sack, an INT and a forced fumble in the
Hopkins (47) tied the franchise record for receptions in the first six games of the season, matching the total posted by J.T. Smith in 1989.	In the fourth quarter, Baker dove in front of an Andy Dalton pass Amari Cooper and intercepted it at the AZ 10-yard line. <u>It was t</u> his NFL career and first INT since his junior year at the Universit
Franchise Record – Receptions in 1 st 6 Games of Season <u>Rnk Plaver (Year) Rec</u>	ton, when he intercepted a Luke Falk pass on 11/25/16 vs. Was
1t DeÅndre Hopkins (2020) 47 1t J.T. Smith (1989) 47 3t Larry Fitzgerald (2015) 43 3t Larry Centers (1996) 43 5 Larry Fitzgerald (2017) 42	<u>Through Week 6, Baker has 45 tackles, three tackles for loss, 2.</u> <u>QB hits, his first-career INT, two passes defensed and a forced pames (all starts).</u> He missed Arizona's Week 4 game against thumb surgery, but still ranks top-five among NFL DBs in tackles
5 Larry Fitzgerald (2017) 42 In franchise history, only Smith (603 in 1989) had more receiving yards in the first six games of a season than Hopkins has in 2020 (601).	NFL Leaders – Total Tackles by a DB (2020) Rnk Player (Team) Tackles 1 S Jordan Poyer (Buf) 50 2 S Jeremy Chinn (Car) 48
Franchise Record – Receiving Yards in 1st 6 Games of Season Rnk Player (Year) Yds 1 J.T. Smith (1989) 603 2 DeAndre Hopkins (2020) 601	2 S Jeremy Chinn (Car) 48 6 3 S Josh Jones (Jax) 47 6 4 S John Johnson (LAR) 46 6 5t S Budda Baker (AZ) 45 5 5t S Vonn Bell (Cin) 45 6
3 Anquan Boldin (2003) 592 4 David Boston (2001) 589 5 Larry Fitzgerald (2015) 583	Since the start of the 2019 season, Baker leads all NFL DBs and solo (126) tackles.
A CAREER-HIGH IN WEEK 1 Making his Cardinals debut at San Francisco, Hopkins established a career- high with 14 receptions, finishing with 151 receiving yards. Hopkins' 14 receptions were the most in franchise history in a season-opener	NFL Leaders – Total Tackles by a DB (2019-20)RnkPlayer (Team)TacklesSolo1S Budda Baker (AZ)1921262tS Landon Collins (Was)154932tS Jordan Poyer (Buf)15485
and tied for the second-highest single-game total in franchise history. Franchise Record – Receptions (Single-Game)	4CB Logan Rýan (Ten/NYG)151945S Jessie Bates III (Cin)14493
RnkPlayerRecOpponent1Sonny Randle1611/4/62 at NYG2tDeAndre Hopkins149/13/20 at SF2tAnguan Boldin149/23/07 at Bal	THE "HEART AND SOUL" ON DEFENSE Baker missed the Week 4 game against the Panthers while red thumb surgery, and in his first game back, he led the team with 1 had a 16-yard sack in the win against the Jets in Week 5.
4t 7 times 13	His absence was felt, and those within the organization spoke standout safety prior to his Week 5 return:
KIRK'S BIG RETURN TO AT&T STADIUM	General Manager Steve Keim: "When you don't see him out or just goes to show how valuable he is. The guy is a human erase

Like teammate Kyler Murray, WR **Christian Kirk** entered last Monday's game with experience playing at AT&T Stadium. He played three games at the venue during his time at Texas A&M, scoring six TDs in those contests. He added to that total on MNF, scoring his second and third TDs of the season.

Kirk's first catch was a six-yard TD reception early in the second quarter. Two drives later, he hauled in a career-long 80-yard TD catch. Dating back to his col-lege career at Texas A&M, Kirk now has eight TDs in four games played at AT&T Stadium.

Kirk's 80-yard TD reception was his ninth career TD catch, four of which have covered 50+ yards (59, 69, 75 and 80 yards). Dating back to his rookie season in 2018, only Tyreek Hill (6) and DeSean Jackson (5) have more TD receptions of 50+ yards.

NFL Leaders - TD Receptions of 50+ Yards (2018-20)

Rnk	Player (Team)	TDs
1 2	Tyréek Hill (KČ)	6
2	DeSean Jackson (Phi)	5
3t	Christian Kirk (AZ)	4
3t	A.J. Brown (Ten)	4
3t	Stefon Diggs (Buf)	4
3t	Mike Evans (TB)	4
3t	Cooper Kupp (LAR)	4
3t	Cooper Kupp (LAR) D.J. Moore (Car)	4

In five games played this season, Kirk has 13 receptions for 240 yards and a team-high three TD recep-tions. His three TD catches tie his career high for a single season.



CAPTAIN BAKER SHINES IN DALLAS



<u> iill on 11/2 vs.</u> ne same game.

iss intended for s the first INT of ity of Washingshington State.

2.0 sacks, three d fumble in five t Carolina after es this year.

s in total (192)

Rnk	Player (Team)	Tackles	Solo	GP
1	S Budda Baker (AZ)	192	126	<u>GP</u> 21
2t	S Landon Collins (Was)	154	93	21
2t	S Jordan Poyer (Buf)	154	85	22
4	CB Logan Ryan (Ten/NYG)	151	94	22
5	S Jessie Bates III (Cin)	144	93	22

ecovering from h 10 tackles and

ke highly of the

on the field, it ser. He makes a ton of tackles. He brings energy. He brings juice. He's physical. He's our leader and our heart and soul on defense.'

WR Larry Fitzgerald: "Nobody means more to this football team than Budda Baker, and you can take that to the bank. The guy plays the game the right way. He works at it the right way. The way he's wired mentally, as a teammate, he's approachable. ... This guy is the best of the best as a human being, as a football player, as a teammate. And I love him. I know his teammates all feel the same way about him and we're very privileged to have him back on the field with us.

MONDAY NIGHT NOTABLES

Fourth-year LB Haason Reddick had one of the best games of his career against the Cowboys, recording five tackles, 2.0 sacks, two tackles for loss and a pass defensed. It was the first multi-sack performance of his career.

Second-year CB Byron Murphy Jr. also had a career game in Dallas, finishing with eight tackles, a tackle for loss, two passes defensed and his first career fumble recovery.

Playing just days after attending the funeral of his father, DL **Jordan Phillips** recorded two tackles, two QB hits, a forced fumble and a fumble recovery against the Cowboys. Playing in his 82nd career game, it was the first time in his career Phillips recorded a forced fumble and fumble recovery in the same game.

BY THE NUMBERS

16

Wins for the teams in the NFC West, the most among any division in the NFL. The NFC West leads the NFL in wins, points scored (635) and fewest points allowed (491). It remains the only division in which every team has a record of .500 or better and in which every team has a positive point differential.

646

Career receptions for WR Larry Fitzgerald at State Farm Stadium. He needs just one catch to establish an NFL record for the most receptions at a single stadium in NFL history. He enters this week's game vs. Seattle tied with Jerry Rice (646 at Candlestick Park) for the record.

256

Career games played for WR Larry Fitzgerald. In NFL history, only seven players have appeared in more games with a single team. The only offensive players in NFL history to appear in more games with a single team are OL Bruce Mat-thews (296 w/Titans), QB Tom Brady (285 w/Patriots) and OL Jackie Slater (259 w/ Rams).

18.7

Points allowed per game by the Cardinals defense this season, which ranks second in the NFL behind only Baltimore (17.3). After holding the Cowboys #3 ranked scoring offense to just 10 points last week, Arizona will go head-to-head with Seattle's #1 ranked scoring offense (33.8 ppg).

224

Receiving yards for WR DeAndre Hopkins in his last game against the Se-ahawks (Week 8 of the 2017 while in Houston). Hopkins finished that game with eight catches for 224 yards, including a 72-yard TD reception.

7-0

Kyler Murray's record as a starting QB at AT&T Stadium dating back to his sophomore year in high school in 2012. After leading the Cardinals past the Cowboys last week, Murray now has a win at AT&T Stadium at the high school, college and NFL levels.

5

Games this season in which Murray has both a passing and rushing TD. He is the first player in NFL history to accomplish the feat at least five times in the first six games of a season.

72.0

Cardinals conversion percentage on fourth down under head coach Kliff Kings-bury, the best in the NFL. Arizona is 18-of-25 on fourth down conversion attempts in that span, including five-of-five in 2020.

+54

Cardinals point differential through six games. Following their 28-point vic-tory on the road in Dallas on Monday night, the Cardinals now have the second-best point differential in the NFC and fourth-best in the NFL.

Consecutive games the Cardinals have scored 21+ points. Only Kansas City (17) and New Orleans (12) have scored 21+ in more consecutive games.

Rushing TDs for the Cardinals this season, an NFL high. Arizona has rushed for six TDs in the last two games.

Total TDs scored by the Cardinals this season (10 passing, 11 rushing). Only Seattle (23) has scored more TDs than Arizona in 2020.

164

Rushing yards for RB Kenyan Drake last week in Dallas. He finished with 164 yards and two TDs (1 and 69 yards) on 20 carries. It was the second-highest single-game rushing total of Drake's career, behind only the 166 yards he ran for in Seattle in Week 16 last season.

100.0

Cardinals TD percentage (14-of-14) in goal-to-go situations in 2020, tied with Tampa Bay and Tennesse for the best in the NFL.

Receptions for Hopkins this season. His 47 catches, 601 receiving yards and 31 first down receptions all lead the NFL in 2020.

261

Total yards for the Cardinals in their win over the Jets last week (369 passing, 127 rushing). It marked the seventh time Arizona reached 400+ total yards in 21 games under Kingsbury. The Cardinals reached 400+ yards just once in 32 games over the two seasons combined (2017-18) prior to his arrival.

2,415

Total yards for the Cardinals offense in 2020 (1,449 passing, 966 rushing). Arizona's 2,415 total yards represent the fifth-highest total in franchise history through the first six games of a season – and the most since the team had 2,434 total yards in 2015.

Games this season in which the Cardinals have held an opponent to 20 points or fewer. Arizona is 4-0 in those contests.

WHAT TO LOOK FOR IN WEEK 7

WITH A WIN THIS WEEK ...

• Arizona would snap a seven-game winless streak at home against the Seahawks. The Cardinals would earn their first home win against Seattle since 2012.

• The Cardinals would improve to 5-2 on the year, and would pull to within a half game of Seattle in the NFC West

MILESTONES WITHIN REACH

• With a rushing TD, Murray (7) would establish a new franchise single-season record for rushing TDs by a QB. He is currently tied with Jim Hart (6 in 1968).

• With both rushing and passing TD, Murray would become the first player in NFL history to accomplish that feat in six of the first seven games of a season.

WR Larry Fitzgerald

• With a reception, Fitzgerald would have at least one catch in 250 consecutive games, extending the second-longest streak in NFL history (Jerry Rice - 274).

• With a reception, Fitzgerald would have 647 catches at State Farm Stadium, the most in NFL history at a single venue. Currently, Fitzgerald is tied with Jerry Rice (646 at Candlestick Park) for the most receptions at a single venue.

• With 100+ receiving yards, Fitzgerald would have 50 career 100-yard games to extend his franchise record. He would have more than the players in second and third place on the franchise all-time list combined (49).

WR DeAndre Hopkins

• With eight catches, Hopkins (55) would establish a franchise record for recep-tions in the first seven games of a season. J.T. Smith (54 in 1989) holds the current mark.

• With 129 receiving yards, Hopkins would establish a franchise record for receiving yards through the first seven games of a season. Roy Green (729 in 1984) holds the current mark.

WR Christian Kirk

• With a TD reception, Kirk (4) would establish a new career high for TD catches in a season (had 3 in both 2018 and 2019).

LB Haason Reddick

• With a sack, Reddick (5.0) would establish a new career high for sacks in a season (previous high was 4.0 in 2018).

WEEK 7 AROUND THE NFL

Teams on bye: Vikings, Dolphins, Colts, Ravens

Sunday, October 22 New York Giants at Philadelphia Eagles - 5:20 PM (FOX/NFLN/Amazon)

<u>Sunday, October 25</u> Pittsburgh Steelers at Tennessee Titans - 10:00 AM (CBS) Dallas Cowboys at Washington - 10:00 AM (FOX) Buffalo Bills at New York Jets - 10:00 AM (CBS) Carolina Panthers at New Orleans Saints - 10:00 AM (FOX)

Green Bay Packers at Houston Texans - 10:00 AM (FOX) Cleveland Browns at Cincinnati Bengals - 10:00 AM (FOX) Detroit Lions at Atlanta Falcons - 10:00 AM (FOX) Seattle Seahawks at Arizona Cardinals - 1:05 PM (FOX)

Jacksonville Jaguars at Los Angeles Chargers - 1:25 PM (CBS) San Francisco 49ers at New England Patriots - 1:25 PM (CBS) Kansas City Chiefs at Denver Broncos - 1:25 PM (CBS) Tampa Bay Buccaneers at Las Vegas Raiders - 5:20 PM (NBC)

Monday, October 26 Chicago Bears at Los Angeles Rams - 5:15 PM (ESPN)

KEEPING UP WITH THE CARDINALS

Last year the Cardinals launched a new media site on NFL Online Media Guide (www.NFLOMG.com).

The all-encompassing media resource has taken on special importance in following the Cardinals in 2020. Due to safety precautions put in place during the ongoing COVID-19 outbreak, hard copies of the game release, game books, transcripts and other team produced materials are not passed out during the week or on game day at State Farm Stadium.

The Cardinals OMG site is updated continuously and includes the following and more:

- Traditional media guide information
 Player bios that will feature career and seasons stats updated in real-time.
- stats updated in real-time. Official league statistics from NFL GSIS Tweet-ready charts and stat grids that update in real time Customizable in-game reports Final game books and statistics Records and milestones tracked live Pasterne guider

- Postgame quotes



• Voted a team captain in 2020.

Named the 2019 AP NFL Offensive Rookie of the Year.

• In 22 NFL starts, has completed 484-of-747 pass attempts (64.8%) for 5,209 yards and 30 TDs while rushing for 914 yards and 10 TDs on 144 carries (6.3 avg.).

> In 2020, became the first QB in NFL history with both a passing and rushing TD in at least five of the first six games of a season.

 In just six games in '20, has tied the franchise single-season record for rushing TDs by a QB, matching Jim Hart's to-tal (6 in 13 games) from the 1968 season.

> In 2020, has become the first QB in the Super Bowl era with at least 10 passing TDs and 6 rushing TDs through the first six games of a season.

• Named NFC "Offensive Player of the Week" for his performance in Week 5 vs. the Jets, marking second time he has won the award. Now one of just four QBs in franchise history to win the award multiple times.

• Became just the 6th different QB in NFL history with 3,500+ passing yards and 500+ rushing yards in a season. Joined Cam Newton (2011)

as the only rookies to accomplish the feat.

• Set franchise rookie records for wins by a QB (5), passing yards (3,722), TD passes (20), completions (349), attempts (542), and games with multiple TD passes (8).

• In franchise history, only Kurt Warner (3x) had a better completion percentage in a season than Murray had in 2019 (64.39).

 Became the first rookie QB in team history to start all 16 games in a season and was only rookie QB to start all 16 games in 2019 (NFL's first since 2016).

• His 544 rushing yards in 2019 were the most by a QB in franchise history, surpassing the previous record of 501 (Hall of Famer Charley Trippi in 1951).

 First QB in team history to throw for 3,000+ yards and run for 500+ yards in a season.

• One of three rookies in NFL history with at least five 300-yard passing performances: Andrew Luck (6 in 2012) and Daniel Jones (5 in 2019).

• Between Weeks 4-10 last season, set an NFL rookie record with 211 consecutive pass attempts without an INT.

 First player in NFL history with 20+ completions in each of his first six games.

 Joined Cam Newton (2011) as the only QBs in NFL history to throw for 300+ yards in each of their first two career games.

 Became the first Cardinals rookie QB to start a season opener since Lamar McHan in 1954.

 Selected #1 overall by the Cardinals in the 2019 NFL Draft. Fifth player ever taken by Arizona #1 overall and first since 1958.

MURRAY WINS PLAYER OF THE WEEK

QB **Kyler Murray** was named the "NFC Offensive Player of the Week" for his performance in the Cardinals Week 5 victory over the Jets.

It marks Murray's second career "Offensive Plaver of the Week" selection (Week 6 vs. Atlanta in 2019) and he becomes just the fourth QB in franchise history to win multiple "Player of the Week" awards (Kurt Warner, Boomer Esiason, Neil Lomax).

Murray completed 27-of-37 pass attempts (72.9%) for a career-high 380 yards, a TD and a passer rating of 103.4 in the win. He also ran for 31 yards and a TD on nine carries.

On the Cardinals five scoring drives against the Jets, Murray completed 18-of-22 pass attempts (81.8%) for 290 yards and a TD while also rushing for 33 yards and a TD on five carries.

TD, including his fifth such performance this season. is the first player in NFL history to accomplish the feat five times in the first six games of a season. Murray (5) joins Jim Hart (5 in 1968) as the only players in franchise history with at least five such

games in a single season.

Murray's five games with both a passing and rushing TD lead the NFL in 2020.

 NFL Leaders - Games w/ Pass & Rush TD (2020)

 Rnk
 Player (Team)
 Gms

 1
 Kyler Murray (AZ)
 5

 2t
 Josh Allen (Buf)
 3

- 2t 2t 2t 4t Carson Wentz (Phi)
- Patrick Mahomes (KC)
- 4t 4t Jared Goff (LAR) Lamar Jackson (Bal)

Only three players in franchise history had more games with both a passing and rushing TD in their career than Murray has in his first 22 career games.

11

8

6

6

NOTHING LIKE NUMBERS MURRAY IS PUTTING UP

Through six games in 2020, **Murray** has completed 135-of-205 pass attempts for 1,487 yards and 10 TDs, while also rushing for 370 yards and six TDs on

He is the first QB in the Super Bowl era with at least

10 passing TDs and 6 rushing TDs in the first six

Murray has completed 484-of-747 pass attempts (64.8%) for 5,209 yards and 30 TDs while rushing for

He is just the fifth player in NFL history with 30+

passing TDs and 10+ rushing TDs in their first two NFL seasons. NFL History – 30+ Pass TDs & 10+ Rush TDs in 1st 2 Seasons Rnk Player (Years) Pass Rush Gms

<u>Pass</u> 40

45

42

30

30

Rush Gms 22 32

32

31

28

22

12

17

17

10

THROUGH THE AIR AND ON THE GROUND

RARE NUMBERS SO FAR IN A YOUNG CAREER

914 yards and 10 TDs on 144 carries (6.3 avg.).

Cam Newton (2011-12) Dak Prescott (2016-17)

Josh Allen (2018-19)

Lamar Jackson (2018-19)

Kyler Murray (2019-20)

51 carries.

2

3

4 5

games of a season.

Franchise Record – Games w/ Rush & Pass TD (Career) Gms

3

2

2

Rnk	Player (Years)
1	Jim Hart (1966-83)
2	Ernie Nevers (1929-31)
3	Charley Johnson (1961-69)
4t	Kyler Murray (2019-20)

4t	Kyler Murray (2019-20)
4t	Paul Christman (1945-49)

games, including two TD tosses in last Monday's victory

over the Cowboys. His 80-yard TD pass to WR Christian Kirk in the second quarter in Dalla's was his 30th career TD pass. He now needs just three more to pass Jake Plummer (32) for the most in franchise history by a player in his first two seasons.

Franchise Record – TD Passes in 1st 2 NFL Seasons <u>TDs</u> 32 Rnk Player (Years)

- Jake Plummer (1997-98) Kyler Murray (2019-20)
- Jim Hart (1966-67)
- 3 4 Paul Christman (1945-46)
- 5 Lamar McHan (1954-55)

Murray's performance at Dallas last week was his 11th career game with multiple TD passes. Despite being just six games into his second season, he has already established a franchise record for most games with multiple TD passes in a player's first two NFL seasons.

30

19

18

17

Franchise Record – Games w/ 2+ TD Passes (1st 2 Seasons)				
Rnk	Player (Years)	Gms		
1	Kyler Murray (2019-20)	11		
23	Jake Plummer (1997-98)	8		
3	Sam Etcheverry (1961-62)	7		
4t	Jim Hart (1966-67)	6		
4t	M.C. Reynolds (1958)	6		
4t	Lamar ŃcHan (1954-55)	6		





2

MURRAY TOSSING MORE TDS

Murray has thrown six TD passes in the last three

ONE MORE RUSHING TD FOR THE RECORD

In the second quarter at Dallas last week, Murray ran for his sixth TD of the season (and 10th of his career) on a one-yard run.

Despite being just six games into the season, his six rushing TDs tie the franchise single-season record for rushing TDs by a QB. He matched the total put up by Jim Hart, who had six rushing TDs in 13 games in 1968.

Franchise Record – Rushing TDs by QB (Season)

- Player (Year) Rnk <u>TDs</u> Gms Kyler Murray (2020) 1t 6 6 Jim Hart (1968) 13 1t 6 3t King Hill (1959) 5 11 3t Lamar McHan (1956) 5 12 Kyler Murray (2019) 5t Δ 16 5t Jake Plummer (1998) 4 16 Charley Trippi (1952) 5t 4 11
- Charley Trippi (1951) 5t Δ
- 5t Arnie Horween (1922)

11 No QB in the Super Bowl era had more rushing TDs than Murray through the first six games of a season.

12

4

5 5

5 5

4

3

1

1

1

1

1

1

Only Minnesota RB Dalvin Cook (7) has more rushing TDs than Murray in 2020.

NFL Leaders – Rushing TDs (2020) <u>TDs</u> 7 <u>Rnk</u> Player (Team) **RB** Dalvin Cook (Min) 2t **QB Kyler Murray (AZ)** 6 6

- 2t **RB** Derrick Henry (Ten)
- 4t RB Todd Gurley (Atl)
- 4t RB Josh Jacobs (LV)
- 4t **RB** Aaron Jones (GB)
- 4t QB Cam Newton (Car)
- 4t **RB Ezekiel Elliott (Dal)**

MURRAY'S LONG TD RUNS

Murray had TD runs of 14 and 21 yards vs. Washington in Week 2. His 21-yard TD run in the fourth quarter was his third career TD run of 20+ yards (22-yarder at San Francisco in Week 1 of 2020; 22-yarder at San Francisco in Week 11 of 2019).

He joins Baltimore's Lamar Jackson the only QBs with at least three TD runs of 20+ yards dating back to last season.

NFL Leaders - QB TD Runs of 20+ Yards (2019-20) <u>TD</u>

- Rnk Player (Team) Lamar Jackson (Bal) 1
- Kyler Murray (AZ) 2
- 3t
- Joe Burrow (Cin)
- 3t Sam Darnold (NYJ) 3t
- Taysom Hill (NO)
- 3t Ryan Tannehill (Ten) **3**t
- Mitchell Trubisky (Chi)
- Deshaun Watson (Hou) 3t

Over the last 61 seasons (1960-2020), there have been six total TD runs of 20+ yards by a Cardinals QB. Murray has three of those TD runs in his last 12 aames.

TD Runs of 20+ Yards by Cardinals QB (1960-2020) <u>Player</u> **Opponent** Distance 9/20/20 vs. Washington 9/13/20 @ San Francisco Kyler Murray 21

Kyler Wurray	9/13/20@San Francisco	22	
Kyler Murray	11/17/19 @ San Francisco	22	
Jake Plummer	10/27/02 @ San Francisco	34	
Neil Lomax	12/6/81 vs. New Orleans	22	
Jim Hart	9/24/67 @ Pittsburgh	23	

NOT JUST ABOUT THE TOUCHDOWN RUNS

Murray's 48-yard run in the third quarter at Carolina in Week 4 was the thirdlongest run by a QB in franchise history. It was the longest since M.C. Reynolds had a 50-yard run vs. Philadelphia in 1958.

Longest Runs By Quarterback (All-Time)

Rnk	Player	Dist	<u>Opponent</u>	
1	Charley Trippi	59t	10/5/52 vs. Chicago Bears	
2	M.C. Reynolds	50	11/2/58 vs. Philadelphia	
3	Kyler Murray	48	10/4/20 @ Carolina	
4	Sam Etcheverry	44	12/17/61 vs. Pittsburgh	
5	Lamar McHan	38	10/2/55 vs. NY Giants	
		-		

Murray's 48-yard run vs. Carolina was his 11th career run of 20+ yards. Dating back to last season, Murray and Lamar Jackson (13) are the only QBs in the NFL with at least 10 runs of 20+ yards.

Murray has rushed for 183 yards and two TDs on 19 carries (9.6 avg.) over the last three games, including 74 yards and a TD on 10 carries last week in Dallas. He now has 370 rushing yards in 2020. <u>In the Super</u> Bowl era, only four different QBs rushed for more yards through the first six games of a season.

NFL Record – QB Rush Yards Thru 1st 6 Games (Season)					
Rnk	Player (Team)	Yds	Year		
1	Bobby Douglass (Chi)	475	1972		
2	Lamar Jackson (Bal)	460	2019		
3	Michael Vick (Atl)	441	2006		
4	Robert Griffin III (Was)	379	2012		
5	Michael Vick (Phi)	372	2011		
6	Kyler Murray (AZ)	370	2020		



MURRAY BREAKS INTO TOP-5 JUST SIX GAMES IN

After rushing for 74 yards last week in Dallas, Murray broke into the top-5 on the Cardinals single-season list for rushing yards by a QB - despite being just six games into the 2020 campaign. Murray established the franchise record as a rookie in '19.

Franchise Record - Rushing Yards By QB (Season)

Rnk	Player	(Year)		Yds
1	Kyler N	lurra	y (2019)*	544
2	Charley	/ Trinr	5i (1951)	501
3	Timm F	Roseni	bach (199)	0) 470
4	Kvler N	Jurray	y (2020)	370
5	Charley	/ Tripp	oi (1952)	350
*Rook	ie Seaso	n "	/	

ANOTHER TOP RUSHING TOTAL

Murray already owns seven of the top-11 singlegame rushing performances by a QB in franchise history, despite having played in just 22 games.

Rushing Yards By	QB – Single Game (All-Time)
Dud. Distant	Vala Omman	

Rnk	Player	Yds	Opponent	
1	Charley Trippi	145	12/16/51 @ Chi	
2	M.C. Reynolds*	99	11/2/58 vs. Phil	
3	Kyler Murray*	93	10/6/19 @ Cin	
4	Kyler Murray	91	9/13/20 @ SF	
5	Charley Trippi	86	10/5/52 vs. Chi	
6	Charley Trippi	81	11/18/51 @ SF	
7	Kyler Murray	78	10/4/20 @ Car	
8	Kyler Murray	74	10/19/20 @ Dal	
9	Kyler Murray*	69	9/22/19 vs. Car	
10t	Kyler Murray	67	9/20/20 vs. Was	
10t	Kyler Murray*	67	11/17/19 @ SF	
*Rookie Season				



A CAREER HIGH IN NEW YORK

In the Cardinals Week 5 win over the Jets, Murray completed 27-of-37 pass attempts (72.9%) for a career-high 380 yards, a TD and a passer rating of 103.4. He also rushed for 31 yards and a TD on nine carries. Murray earned NFC "Offensive Player of the Week" honors for the performance.

Murray's 380 passing yards are the highest total for a Cardinals QB since Carson Palmer threw for 421 yards on 10/18/15 at Pittsburgh. It was the most passing yards by a Cardinals QB in a win since Palmer threw for 419 yards in a 27-14 victory at Jacksonville on 11/17/13.



Murray has six career 300-yard outings. No other QB in franchise history had more than four games with 300+ passing yards in their first two NFL seasons.

> 4 3 2

> 22

2

Franchise Record – Games w/ 300+ Passing Yards in 1st 2 Seasons Player (Years) Rnk Gms 6

- Kyler Murray (2019-20) Jake Plummer (1997-98) 3 Charley Johnson (1962-63)
- 4t Ryan Lindley (2012-14)
- John Skelton (2011-12) 4t
- Timm Rosenbach (1989-90) 4t

4t Jim Hart (1966-67)

Below is a breakdown of Murray's statistics by game: areer)

Murray Statistical Game E	Gms
300 Yards Passing	6
100+ Passer Rating	5
2+ TD Passes	11
3+ TD Passes	3
50+ Rush Yards	8
1+ Rushing TD	9
2+ Total TD (Pass & Rush)	14





THE PASSING OF A LEGEND

On September 17th, Hall of Fame safety Larry Wison passed away at the age of 82. A legendary figure in NFL history, Wilson

spent more than 43 years with the Cardinals organization. Some of those highlights:

· A seventh-round selection in the 1960 Draft out of Utah, he played 13 seasons for the Cardinals

• Earned 8 Pro Bowl selections and was named 1st-team All-Pro 5 times

• Was named to both the NFL's 75th and 100th Anniversary teams

· Enshrined in the Pro Football Hall of Fame in 1978

 Held a variety of roles in the Cardinals front office from 1973-2002 including VP & General Manager from 1988-93

Inducted into the Cardinals Ring of Honor at State Farm Stadium in 2006, his #8 jersey was retired at the end of his playing career - and is one just five retired jersey numbers in franchise history

Wilson played in 169 games and his toughness and versatility as a player have come to define the safety position. During his career, he is credited with originating the safety blitz, a tactic that was originally named "Wildcat' after Wilson's nickname.

To celebrate the NFL's 100th season last year, Wilson was one of six safeties (Jack Christiansen, Ken Houston, Ronnie Lott, Emlen Tunnell, Ed Reed) selected to the NFL 100 All-Time team after previously being named to the All-NFL team in 1994 to commemorate the league's 75th anniversary.

His 52 INTs are a Cardinals franchise record as are his 800 career INT return yards. Wilson led the NFL with 10 INTs in 1966, a year in which in established a franchise record with INTs in seven straight games, which also is tied for the second-longest streak in NFL history

Regarded as one of the toughest players in NFL history, Wilson once intercepted a pass in a 1965 game against the Steelers with casts on both hands to protect broken fingers. He returned the INT 35 yards for a TD, giving the Cardinals a 21-17 victory.

Following his playing days, Wilson embarked on a 30-year career as a team executive with the Cardinals. He worked as the team's director of pro scouting (1973-76), director of pro personnel (1977-78) and also served as interim head coach for the final three games of the 1979 season, earning victories over the San Francisco 49ers and New York Giants.

Wilson was appointed to Vice President and General Manager with the team during the Cardinals inaugural season in Arizona in 1988, a position he served through 1993. Wilson continued his role as the team's Vice President until his retirement in 2003.

Larry Wilson was born on March 24, 1938 in Rigby, ID. He is survived by Nancy, his wife of 40 years, as well as daughter Christie, son Larry, Jr. and numerous grandchildren and one great-grandchild.

REMEMBERING LARRY IN THEIR OWN WORDS

Nancy Wilson (Larry's wife of 40 years)

"Larry Wilson was the kindest, most humble person that I will ever know. To most, he was this ferocious and fierce football player who some described as pound for pound the toughest player of his generation. To me, he was the about everyone else and what he could do for them. And especially in the times we live, that's something that that we could use more of today.


Michael Bidwill (Cardinals Owner)

"Besides my father, Larry Wilson was the most influential male figure in my life. He was someone who truly lived his faith and demonstrated it daily in the kindness he showed every single person he met. Any of us lucky enough to be in his orbit – whether that was for a few minutes or four decades - was always better off from the experience. I will remember Larry Wilson first as a fanbetter off from the experience. I will remember Larry willson first as a fain-tastic person but then obviously as one of the greatest players the National Football League has ever seen. It's fitting that his passing coincides with the league's 100th birthday because his toughness and the way he revolutionized his position make him one of our game's most unforgettable figures. Whether on the field playing with casts on both hands or brightening the lives of every person he knew, Larry's selflessness defined who he was and how we will all remember him.

Roger Goodell (NFL Commissioner)

"For more than 40 years, Larry Wilson played a remarkable role in the history of the Cardinals and National Football League as a Hall of Fame player and team executive. While he will be recognized for his toughness and excellence on the field and his many contributions to the Cardinals organization, we will also remember Larry as loyal, humble and kind to everyone he met. Larry enriched the lives of many players and colleagues around the league.

Larry helped revolutionize the safety position in his 13 years as the versatile anchor of the Cardinals' defense. His toughness and football instincts earned him recognition as one of the greatest to ever play the game."



EXTRAORDINARY DUO

With the acquisition of WR DeAndre Hopkins this offseason, the Cardinals receiving corps includes the only wideout to earn 1st-Team All-Pro honors each of the last three seasons (Hopkins) and the receiver who currently ranks second in NFL history in both receptions and receiving yards (Larry Fitzgerald)



Between the two All-Pros, Fitzgerald and Hopkins have combined for:

Statistic	<u>Total</u>
Total Seasons Played	23
Pro Bowls	15
1 st -Team All-Pro Selections	4
Games Played	372
Seasons of 1,000+ Receiving Yards	14
Receptions	2,078
Receiving Yards	26,431
TD Receptions	176
100-Yard Receiving Performances	82

GREAT THINGS ACCOMPLISHED AT A YOUNGE AGE With a 131-yard performance against the Jets in Week 5, Hopkins eclipsed 9,000 re-ceiving yards for his career. Only three players in NFL history reached the milestone at a younger age than Hopkins (28 years, 127 days).

NFL Histor	/ – Young	est Play	yers to Reach 9,	,000 Receiving	g Yards

Plaver	Age	Years
Randy Moss	27 years, 310 days	<u>1998-04</u>
Calviń Johnson	28 ýears, 56 days	2007-13
Larry Fitzgerald	28 years, 81 days	2004-11
DeAndre Hopkins	28 years, 127 days	2013-20
Julio Jones	28 years, 326 days	2011-17

In Week 11 of the 2019 season at Baltimore, Hopkins (27 years, 5 months, 12 days) became the second-youngest player in NFL history to reach 600 career receptions - behind only Larry Fitzgerald

NFL History – Youngest Players to Reach 600 Receptions Larry Fitzger DeAndre Ho

rald	27 years, 3 months, 20 days	2004-10
opkins	27 ýears, 5 months, 12 daýs	2013-19

Three weeks prior (Week 8 vs. Oakland), Hopkins (27 years, 4 months, 22 days) be-came the third-youngest player in NFL history to reach 8,000 career receiving yards behind only Fitzgerald and Hall of Famer Randy Moss.

NFL History – Youn	gest Pl
Plaver	Age
Randy Moss	26 ve
Larry Fitzgerald	27 ve
DeAndre Hopkins	27 ýe

layers to Reach 8,000 Receiving Ya					
ars, 9 months, 25 days a rs, 3 months, 20 days	Years 1998-03 2004-10				
ars, 4 months, 22 days	2013-19				

ing Yards

ars, 9 m **ars, 3 n ars, 4 m** er receptions and 8,000 career receiving yards in the same game Fitzaerald reached 600 co (Week 15 at Carolina in 2010)

COLLECTING TALENT FROM STATE #48

The Cardinals current 53-man roster includes six players who played either high school or college football in the state of Arizona. That includes 2020 seventh round pick RB **Eno Benjamin** - who had a record-breaking career at Arizona State. Benjamin (222nd overall) was <u>selected in nearly the same spot as the</u> <u>last ASU player drafted before him: S **Pat Tillman** (7th round, 226th overall)</u> in 1998

The selection of Benjamin in 2020 marked the third consecutive year that the Cards drafted a player who played high school or college football in Arizona. In 2018 the team drafted WR Christian Kirk and in 2019 it was CB Byron Murphy, Jr.

Player RB Eno Benjamin QB Brett Hundlev LB Devon Kennard WR Christian Kirk CB Byron Murphy Jr. Saguaro (Scottsdale) Saguaro (Scottsdale)

Arizona Products on the Cardinals Roster Player High School (City) / College RB Eno Benjamin Arizona State K Zane Gonzalez Arizona State Chandler (Chandler) Desert Vista (Phoenix, AZ)

Draft Rnd - Year (Team) 7th-2020 (Cardinals) 7th-2017 (Browns) 5th-2015 (Packers) 5th-2014 (Giants) 2nd-2018 (Cardinals) 2nd-2019 (Cardinals)

A LOCAL KID RETURNS TO AZ, FOLLOWS IN FATHER'S CARDINALS FOOTSTEPS One of the Cardinals top signings of the 2020 free agency period was LB Devon Kennard. He is the son of former Cardinals offensive lineman Derek Kennard Sr., who also played for the Los Angeles Express of the USFL in addition to the Saints and Cowboys.

Following his playing career, Derek returned to Arizona to raise his family. Devon grew up in Phoenix and starred at Desert Vista High School before attending USC.

When Devon took the field in Week 1 at San Francisco, the Kennards became the third father-son duo to play for the Cardinals, joining the Butlers (Kevin and Drew) and the Metcalfs (Terry and Eric).



ELEVATING A FRANCHISE

The 2020 season is the 14th since owner **Michael Bidwill** began leading the organization. His leadership during that time has been instrumental in transforming the franchise both on and off the field.

Highlights of Bidwill's tenure: • Leading the list of Bidwill's accomplishments with the Cardinals is the creation of State Farm Stadium. In the first 14 seasons after opened in 2006, the team sold out all 144 games (preseason and postseason included) played at the world-class venue that has been awarded three Super Bowls.

• In addition to his role in helping Arizona land Super Bowls XLII and XLIX, he led the effort to land Super Bowl LVII (2023) in the spring of 2018. Michael was instrumental in getting the 2015 Pro Bowl moved to Arizona; played a week before Super Bowl XLIX and the 2015 Pro Bowl combined to deliver a record economic impact of \$720 million to the region.

• By the time it hosts Super Bowl LVII, State Farm Stadium will have undergone \$100 million in improvements including parking infrastructure, state-of-the-art wifi, video boards, sound system upgrades and club-area enhancements since it staged Super Bowl XLIX.

• Of the Cardinals seven all-time postseason wins, five have come with Bidwill's leading the team. Arizona has played in nine postseason contests over the last 13 seasons, after playing just seven prior to his tenure as team president.

• AZ has appeared in the NFC Championship Game twice since 2008, including a victory in the 2008 conference title game that led to the team's first-ever Super Bowl appearance (Super Bowl XLIII).

• In January of 2018, Michael was one of five owners named to the NFL's Player-Owner Committee focused on social and racial justice initiatives. In December of 2014, Commissioner Roger Goodell tapped Bidwill to chair the league's Conduct Committee.

 In January of 2019, Michael received the Paul Tagliabue Award from the Fritz Pollard Alliance for demonstrating integrity and leadership in the area of career development for minorities and advocating for diversity.

Cardinals Under Michael Bidwill (2007-Present)

Statistic	Totals
Regular Season Record	106-106-2
Postseason Record	5-4
Overall Record	111-110-2
Overall Win Pct.	.502
Regular Season Home Record	62-42-2
Postseason Home Record	4-0
Overall Home Record (RS+post)	66-42-2
Seasons with .500 Record or Better	8
Seasons with 10+ Wins	4
Best Regular Season Record	13-3
Postseason Berths	4
Division Titles	3
Conference Championship Games	2
Super Bowl Appearances	1

KEIM HAS BUILT SOME OF THE BEST

Steve Keim was promoted to GM on January 8, 2013 after 14 seasons in the Cardinals organization. The team has experienced unprecedented success during his tenure as GM. The teams put together by Keim have been some of the most successful in franchise history.



• In 2014, the Cardinals tied the franchise record for wins in a season (11) before setting a new mark in 2015 when Arizona won 13 games and earned its first-ever postseason bye.

• During Keim's tenure, Arizona has established franchise records for wins in a season (13 in 2015), points in a season (489 in 2015), led the NFL in total of-fense for the first time in team history (#1 in 2015) and led the NFL in sacks for the second time ever (48.0 in 2016).

• Selected QB **Kyler Murray** with the #1 overall pick in the 2019 NFL Draft. Murray was named the NFL Offensive Rookie of the Year following a recordsetting season.

• Among the trades negotiated by Keim during his tenure as GM are the acquisition of QB Carson Palmer from Oakland in 2013, acquiring LB **Chandler Jones** from New England in 2016 and the trade that landed WR DeAndre Hopkins from Houston in 2020. During the 2019 season, Keim also orchestrated a trade with Miami for RB Kenyan Drake.

• Arizona has featured a top-10 defense four times and a top-10 offense twice dating back to Keim's first season as GM. The Cardinals had a top-10 defense in three consecutive seasons (2015-17) for the first time since the 1970 merger.

• Named Sporting News 2014 NFL Executive of the Year and earned back-toback NFL Executive of the Year honors from Pro Football Talk (2013-14).

CARDINALS TAKE PART IN PUSH FOR JUSTICE

Throughout the 2020 season, Cardinals players and coaches are joining the rest of the NFL in honoring and memorializing victims of systemic racism and showing their support for Social Justice efforts by displaying names or phrases as decals on the back of their helmets and patches on their caps.



The season-long effort highlights the actions being taken to reach solutions, engages fans to act, and gives players and coaches a platform on gameday to share their voice and efforts to

inspire change. Together, the NFL is joining its players and coaches in building awareness, educating fans, and paying homage to those who deserve to have their legacies live on.

The NFL will partner with players to tell the stories of the victims or phrase that they have chosen to honor on their helmets. Fans will be able to learn more about these stories and how to get involved at <u>nfl.com/inspirechange</u>.

Among the Cardinals players taking part in the campaign in 2020:

Helmet Decal Cause

RB Kenyan Drake WR DeAndre Hopkins QB Kyler Murray OB Ryler Warray DL Corey Peters OB Brett Hundley OL Kelvin Beachúm K Zane Gonzalez WR Andy Isabella LB Devon Kennard DL Rashard Lawrence DL Zach Allen

Player

Stop Hate Denmark Vesey End Racism End Racism George Floyd Breonna Taylor Vanessa Guillen It Takes All of Us It Takes All of Us Stop Hate Stop Hate

<u>CARDINALS SPEAKING UP</u> Throughout the offseason, numerous Cardinals players spoke up about their own experiences and and the importance of coming together to make meaningful change a reality in the United States.

DL Corey Peters - 8/28/20

DL Corey Peters spoke about how important it is that everyone engage in the conversations and understand other viewpoints:

One thing we want to do is be sensitive to one another, have compassion for one another and you know, we can disagree with certain things peacefully and all work towards the same goal of not only winning but make this a better country for everybody.'

OL D.J. Humpries - 8/28/20

OL D.J. Humphries spoke about his children being a major motivator in trying to help bring about change:

"I know how to accept what the world has for you. I know how to maneuver in this world. But for my children, that's not what I want. I want my children to grow up in a fair world and grow up in a world where what the Constitution says is how it really is."

Head Coach Kliff Kingsbury - 8/27/2020

Kingsbury talked about what the Cardinals players and coaches have been discussing and learning from each other during recent events across the country:

"I had a great conversation with my dad over the summer, and his perspective on things that was really valuable as we get closer to the season - the anthem, discussions and things of that nature.

"My dad was a longtime football coach but also a Marine. He served in Vietnam, received a Purple Heart. Talking to him, there were two words that really stood out. One was respect, and the second thing was understanding. Respect viewpoints people have on this topic. They're very personal and very passionate. And respect their right to express themselves.

"You've got to understand, at its core, what this is really about. It's always been about drawing attention to the social injustice that continues to take place. We saw it again this week with Jacob Blake. It's about increasing awareness that racism exists, police brutality against people of color con-tinues to happen, and let's not confuse it with something else and make the narrative different.

"My biggest takeaway from talking to my dad is that kneeling doesn't re-flect a lack of patriotism or respect for the military in any way, just like standing during the anthem doesn't mean you're OK with racism or social injustice. It's important to respect and understand that. These are important issues that need to be addressed, and important conversations that need to be had. I'm grateful that I've been able to be around a great group of guys that have enlightened me – hearing their stories and their struggles. Those conversations will continue throughout the year. I just hope we can all continue to push in the right direction.

<u>OB Kyler Murray - 6/17/20</u> Following the death of George Floyd and the resulting protests around the country, Murray spoke the change he saw happening in real time:

"There is a lot of hate in this world, but at the same time, what's happening and what we're seeing right now, it's huge. I don't condone rioting and stuff like that, but the peaceful protests, I think they're great, they're amazing. Whether it takes years, I feel like we're getting there. At least we're making a step towards it.

LARRY FITZGERALD - AT A GLANCE

• An 11-time Pro Bowl selection, ranks second in NFL history in receptions (1,399) and receiv-ing yards (17,228) and sixth in league annals with 120 TD receptions.

 Named a team captain in 2020, marking the 10th time in his career he has earned the honor.

 \bullet Selected by the Cardinals 3^{rd} overall in the 2004 NFL Draft, is in his 17^{th} season in Arizona in 2020. In team history, only QB Jim Hart (18) played more seasons with the team.

• Has played more games with the Cardinals (256) than any other WR in NFL history has played with a single team.

 Has an active streak of 90 consecutive starts, the longest active streak among NFL WRs.

 One of 10 WRs named to the NFL 100 All-Time Team in December 2019, joining nine Pro Football Hall of Famers as the only active player in the group.

• In April of 2020, named to the 2010-19 All-Decade Team by the Pro Football Hall of Fame's 48-member selection committee.

 Selected to a franchise-record 11 Pro Bowls, joining Hall of Fame WR Jerry Rice (13) as the only WRs in NFL history selected to the Pro Bowl at least 11 times.

 His streak of 249 consecutive games with a reception is the secondlongest in NFL history. Has a catch in 255 of 256 career games played.

 His 1,399 career receptions are the most for any player in NFL history with a single team, surpassing the previous record held by Rice (1,281 with SF).

• Named a co-winner (along with QB Eli Manning) of the 2016 Walter Payton NFL Man of the Year award.

• At #69 on the NFL Networks Top-100 Players of 2020, has now made the All-100 Team in all 10 years of its existence. He is the only non-QB to accomplish that feat.

• The 2019 season marked the 13th time in 16 seasons he led the Cards in receiving yards. In NFL history, only Jerry Rice (15 times) led his team in receiving yards more times.

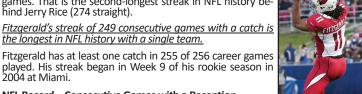
• Has caught at least one pass in all 42 different stadiums he has played in during his NFL career and has at least one TD reception in 27 different stadiums.

• In February of 2018, joined PGA pro Kevin Streelman in winning the Pebble Beach Pro-Am golf tournament. Became the first African-American amateur to win the event – which dates back to 1937 – and the first professional athlete to win the title since Dan Marino in 1988.

249 STRAIGHT WITH A CATCH

After catching three passes in last week's win over the Cowboys, Fitzgerald has at least one catch in 249 consecutive games. That is the second-longest streak in NFL history be-hind Jerry Rice (274 straight).

Fitzgerald's streak of 249 consecutive games with a catch is the longest in NFL history with a single team.



played. His streak began in Week 9 of his rookie season in 2004 at Miami.

NFL Record - Consecutive Games with a Reception Games 274 **Duration**

- Rnk Player (Years) Jerry Rice (1985-2004)
- 1 2 3 249 Larry Fitzgerald (2004-) Tony Gonzalez (2000-2013) 211
- 4 Marvin Harrison (1996-2008)
- 5 Hines Ward (1998-2010)
- 15 years, 11 months, 12 days 13 years, 26 days 12 years, 3 months, 28 days 12 vears

18 years, 8 months, 15 days

186 Among active streaks, Fitzgerald's run of 249 consecutive games with a reception is more than twice as long as the second-place player: Julio Jones (122 games).

190

SEASON #17 FOR FITZ

Fitzgerald is in his 17th NFL season in 2020 - all of which have come in a Cardinals uniform.

No active player has spent more seasons with just one team than Arizona's 2004 first round pick.

Seasons with One NFL Team (Active)

Rnk Player (Team)

- WR Larry Fitzgerald (Arizona) QB Ben Roethlisberger (Pittsburgh) 1t
- 1t LS Don Muhlbach (Detroit)
- 4tQB Aaron Rodgers (Green Bay)
- 4t LS L.P. Ladouceur (Dallas)

Only six players in NFL history played more sea-sons exclusively with one team than Fitzgerald in Arizona.

NFL History – Most Seasons Spent w/ Only One Team Rnk Player (Team) 1 K Jason Hanson (Det) 21

- CB Darrell Green (Was) OL Jackie Slater (LAR) OL Bruce Matthews (Ten)
- 2t 2t 4

K Pat Leahy (NYJ) OL Jeff Van Note (Atl)

WR Larry Fitzgerald (AZ)* K Jim Bakken (AZ) K Lou Groza (Cle)

- 5t 5t 7t 7t 7t 7t 7t OL David Binn (LAC)
- QB John Brodie (SF) OL Mike Kenn (Atl) 7t 7t
- Źť LB Ray Lewis (Bal)
- 7t 7t
- QB Dan Marino (Mia) LS Don Muhlbach (Det)* QB Ben Roethlisberger (Pit)* OL Mick Tingelhoff (Min) Źť
- 7t OL IVING. *Active player



Last week's win over the Cowboys was Fitzgerald's 256th career game.

In NFL history, only seven players (including just three offensive players) have appeared in more games with a single team.

Fitzgerald is the first WR in NFL history to ap-pear in at least 250 career games with a single team.

NFL Leaders - Games w/ Single Team (All-Time) Player (Team) K Jason Hanson (Det) OL Bruce Matthews (Hou/Ten) <u>Rnk</u> Games 327

- 2 296
- 3 CB Darrell Green (Was)
- QB Tom Brady (NE)* DE Jim Marshall (Min) 4
- 5
- 6 K Sebastian Janikowski (Oak)
- OL Jackie Slater (LAR) 8t
- WR Larry Fitzgerald (AZ)* LS David Binn (SD) 8t
- QB Brett Favre (GB) TE Jason Witten (Dal) 10t
- 10t

In the 2019 season-opener against the Lions, Fitzgerald appeared in his 235th career game, establishing a new franchise record for career games played. He surpassed the previous record for games played held by former K Jim Bakken (234).

295

285

270

268

259

256

256

255

255

ACTIVE STARTS STREAK LEADS ALL WRS

Fitzgerald made his 90th consecutive start in last week's win over the Cowboys a streak that dates back to Week 14 of the 2014 season.

The 37-year old Fitzgerald entered 2020 having started all 16 games in each of the last five seasons (2015-19). <u>His 90 consecutive starts represent the longest</u> <u>streak among active NFL receivers</u> and is the 6th-longest streak among all active offensive players.

134

133

100

95

90

87

86

86

66

NFL Leaders – Consecutive Starts by Offensive Players (Active) <u>Rnk Player (Team)</u> <u>Starts</u> Starts 230

- OB Philip Rivers (Ind) T Mitchell Schwartz (KC) 1 2 3
- QB Russell Wilson (Sea) 4
- T Jake Matthews (Atl) C Jason Kelce (Phi) 5 6

7

12

WR Larry Fitzgerald (AZ) TE Kyle Rudolph (Min) C Alex Mack (Atl)

- źt T Morgan Moses (Was) 8t
- 10 QB Tom Brady (TB)







17 17 16 16



Season

FITZGERALD ON THE NFL'S ALL-TIME LISTS - WHERE HE RANKS

GETTING CLOSER TO RICE'S RECEPTIONS RECORD

With all-time receptions leader Jerry Rice on hand at State Farm Stadium in Week 4 last season, **Fitzgerald** passed Hall of Fame TE Tony Gonzalez for second place on the NFL's all-time list for career receptions. With 1,399 career receptions, he is 151 catches from passing Rice for the all-time record.

NFL All-Time Receptions Leaders Rnk Player (Years)

<u>Rec</u> 1,549 **1,399** Jerry Rice (1985-04)+ Larry Fitzgerald (2004-) 2 1,325

- Tony Gonzalez (1997-13)+ Jason Witten (2003-17; 19-)* 3
- 4
- 1,221 5 Marvin Harrison (1996-08)+ 1,102

*Active Player +Hall of Fame Inductee

Below is a breakdown of the reception total - by passer - for all players in top-5 in NFL history.

RECEPTIONS BY PASSER - RICE/FITZGERALD/GONZALEZ/WITTEN/HARRISON vrov Pico (22) Larry Eitzgerald (22)

Jerry	Rice (23)		Fitzgerald (2	2)		Gonzalez (13)		ow is a l
Rec 618 354 202 121 62 53 32 25 22 10 8 8 7 6 5 5 3 2 2 1 1 1 1 1	Passer Steve Young Joe Montana Rich Gannon Jeff Garcia Elvis Grbac Steve Bono Jeff Kemp Rick Mirer Matt Hasselbeck Steve Stenstrom Mike Moroski Marques Tuiasosopo Jeff Brohm Ty Detmer Matt Cavanaugh Tee Martin Trent Dilfer Kerry Collins Rob Johnson Cary Conklin Terry Kirby (RB) Harry Sydney (RB) Harry Sydney (RB)	Rec 363 3645 95 84 82 70 68 549 32 13 12 10 8 76 5 3 1	Passer Carson Palr Kurt Warne Kyler Murr Josh McCoo John Skelto Matt Leina Kevin Kolb Drew Stant Josh Rosen Derek Ande Blaine Gabl Ryan Lindle Max Hall Sam Bradfo Shaun King John Navar Rich Bartel Brian Hoye Tim Rattay Mike Glenr Brett Hund Brian St. Pie	er ay wn n rt on erson bert ry pord re r erson bert ry	Rec 419 383 207 120 74 53 38 24 2 2 1 1 1	Passer Trent Green Matt Ryan Elvis Grbac Damon Huard Tyler Thigpen Rich Gannon Brodie Croyle Chris Redman Dominique Davis Quinn Gray Todd Collins Larry Johnson (RB) Warren Moon	Jerr	53 Stev 21 Joe I 21 Rich 28 Jeff 29 Elvis 30 Stev 81 Rick 40 Stev 51 Stev 51 Stev 51 Stev 51 Stev
<u>Rec</u> 649 194	Witten (14) Passer Tony Romo Dak Prescott	<u>Rec</u> 953 90	vin Harrison <u>Passer</u> Peyton Ma Jim Harbau	nning			26 24	Rob Terr
87 82 64 35 33	Vinny Testaverde Drew Bledsoe Jon Kitna Quincy Carter Matt Cassel	34 11 11 2 1	Paul Justin Jim Sorgi Kelly Holco Kerwin Bel Ken Dilger	ļ			the	second second ory at Se
24 16 12 11 7 6	Brandon Weeden Kyle Orton Stephen McGee Kellen Moore Brad Johnson Derok Carr	car	tz (22) has a re eer than Jasor	i Witten ony Goni	from m and Ma	ore passers in his rvin Harrison com- d Marvin Harrison	ran TD mo	vas the 2 ks sixth catches. re than my Grah
1	Derek Carr Dez Bryant (WR)			combin	ieu (20).	·]	NFL Rnk	Career
<u>in NF</u>	erald has more catc L history has had wi	<u>hes with</u> th a sing	<u>lle team.</u>	<u>WITH (</u> 1 <u>ls (1,39</u>	<u>ONE TE</u> 19) thai	AM any other player	1 2 3 4 5 6 7	WR Je WR R WR Te WR C
<u>Rnk</u> 1 2	listory – Receptions <u>Player</u> Larry Fitzgerald* Jarry Rice+ Jason Witten* Marvin Harrison+ Reggie Wayne Tim Brown+	<u>Rec</u> 1,399 1,281 1,215 1,102 1,070 1,070	Team Arizona San Francis Dallas Indianapol Indianapol L.A./Oaklai	is is			8 9t 9t +Ha	WR M WR La TE An TE Toi WR Si WR Ti all of Fan
	of Fame Inductee	*Activ	ie Pläyer				(12	l <u>y Hall of</u> 8 with In gerald b
Rec 195 186 179 67 59 58 55 49 47 44 42	L.A. Rams 4 San Francisco 3 Seattle 2 Carolina 2 Washington 2 Detroit 2 Minnesota 2 NY Giants 2 Philadelphia 2 Atlanta 2	Rec Op 1 Da 2 Ne 2 Ne 3 Cir 45 Pit 43 Ho 42 Mi 43 Ho 43 Ho 44 Inc 45 Bu	ponent llas w Orleans icinnati icago tsburgh uston ami lianapolis Jets ffalo pressee	Rec 18 18 17 17 16 16 15 14 8	Oppo Kansa Denv Jacks New Green Baltir Cleve	onent as City er onville England n Bay more iland Chargers		Example for the second

19

Tennessee

42

Tampa Bay



SITTING AT #2 IN RECEIVING YARDS

Fitzgerald – who ranks second on the NFL's all-time receiving yardage list behind Jerry Rice (22,895) – has 17,228 receiving yards for his career, which converts to 9.8 miles.

No other player in NFL history is within 1,000 yards of Fitzgerald or Rice on the all-time receiving yard-age list. Fitzgerald has over 4,000 more receiving yards than any other active player. Raiders TE Jason Witten – who ranks second among active players – has 13,006 career receiving yards.

NFL Leaders - Career Receiving Yards (All-Time) <u>Yds</u> 22,895 **17,228**

- NFL Leaders Career December

 Rnk
 Player (Years)

 1
 Jerry Rice (1985-2004)

 2
 Larry Fitzgerald (2004-)

 3
 Terrell Owens (1996-2010)

 4
 Randy Moss (1998-2012)

 5
 Price Price (1994-2009)
 15,934 15,292 Isaac Bruce (1994-2009) 15,208

HOW THEY GOT WHERE THEY ARE

Below is a breakdown of Fitzgerald's career receiving yards by quarterback, to the career total of Rice. Larry Fitzgerald Receiving Yds By Passer (22) Yds Quarterback 4,583 Kurt Warner ds By Passer (23) arterback

LONE AT #6 WITH 120 TD CATCHES

hauled in a 21-yard TD reception in d quarter of the Cardinals Week 16 Seattle last year.

 120^{th} TD catch of his career, which on the NFL's all-time list for career s. His 120 career TD catches are 42 n any other active player (Bears TE aham ranks 2nd with 78). _

NFL C	Career Leaders—Touchdown Recept	tions
Rnk	Player (Years)	TDs
1	WR Jerry Rice (1985-04)+	197
2	WR Randy Moss (1998-12)+	156
2 3	WR Terrell Owens (1996-10)+	153
	WR Cris Carter (1987-02)+ '	130
5	WR Marvin Harrison (1996-08)+	128
4 5 6 7	WR Larry Fitzgerald (2004-)*	120
7	TE Antonio Gates (2003-18)	116
8	TE Tony Gonzalez (1997-14)+	111
9t	WR Stéve Largent (1976-89)+	100
9t	WR Tim Brown (1988-04)+	100
+Hall	WR Tim Brown (1988-04)+ of Fame Inductee *Active Player	

of Fame WRs Jerry Rice (176 with San Francisco) and Marvin Harrison Indianapolis) had more career receiving TDs with a single team than has with Arizona (120)

TILLY								
NFL Leaders – TDs with Single Team (All-Time)								
Rnk	Player	Team	ťDs	Type				
1	WR Jerry Rice+	49ers	187	176 Rec; 10 Rush, 1 FR				
2	RB Emmitt Smith+	Cowboys	164	153 Rush; 11 Rec				
3	RB LaDainian Tomlinson+	Chargers	153	138 Rush; 15 Rec				
4	WR Marvin Harrison+	Colts	128	128 Rec				
4 5 6	RB Jim Brown+	Browns	126	106 Rush; 20 Rec				
6	RB Walter Payton+	Bears	125	110 Rush, 15 Rec				
7	WR Larry Fitzgerald* TE Antonio Gates	Cardinals	120	120 Rec				
8 9	TE Antonio Gates	Chargers	116	116 Rec				
9	HB Lenny Moore+	Colts	113	63 Rush; 48 Rec; 2 Ret				
10	RB Shaun Alexander	Seahawks	112	100 Rush; 12 Rec				
+Hal	l of Fame Inductee *Activ	e Player		,				



BREAKDOWN OF FITZGERALD'S 120 CAREER TOUCHDOWNS

CAREER TOUCHDOWN SPLITS

By Or	ponent (28)	By O	uarterback (16)	By S	ihati
7 19 18 13 8 6 5 5 4 3 3 3 3 3 3 3 3 3 3 3 2 2 2 2 2 2 1 1 1 1	Opponent San Francisco L.A./StL Rams Seattle Philadelphia Detroit Chicago Tampa Bay Houston Green Bay Indianapolis Jacksonville New England Buffalo Oakland Washington Carolina Cincinnati Dallas Kansas City L.A./SD Chargers Miami NY Giants Atlanta Cleveland Denver Minnesota New Orleans Tennessee	TDs 39 28 12 7 6 5 5 4 4 3 2 1 1 1 1 1 1 1	Quarterback Kurt Warner Carson Palmer Josh McCown Josh Rosen Kevin Kolb Matt Leinart Kyler Murray Derek Anderson Drew Stanton Blaine Gabbert Max Hall Richard Bartel John Navarre Shaun King Brian St. Pierre	$\frac{Tbs}{55}$ 7776553322221111111111111111111111111111111	Sta Sta Sud Cea Sol Lin For For Par Arn Bast Fir Gill Ha Lar Ca Sol Lin For For Par Arn Bast Fir Gill Ha Ca Sol Lin Cea Sol Lin For NR For Par An For Sol Lin For NR For Sol Lin Ca Sol Lin For NR For Sol Lin Ca Sol Lin For NR For Sol Ca Sol Lin For NR For Sol Ca Sol Lin For NR For Sol Ca Sol Lin For NR For Sol Ca Sol Lin For NR For Sol Ca Sol Sol Sol Ca Sol Sol Sol Sol Sol Sol Sol Sol Sol Sol
	<u>TĎs</u> 19 18 13	18 L.A./StL Rams 13 Seattle	TDs Opponent TDs 19 San Francisco 39 18 L.A./StL Rams 28 13 Seattle 12	TDs Opponent TDs Quarterback 19 San Francisco 39 Kurt Warner 18 L.A./StL Rams 28 Carson Palmer 13 Seattle 12 Josh McCown	T <u>Ds</u> <u>Opponent</u> <u>TDs</u> <u>Quarterback</u> <u>TDs</u> 19 San Francisco 39 Kurt Warner 55 18 L.A./StL Rams 28 Carson Palmer 7 13 Seattle 12 Josh McCown 7

Stadium (27) <u>S</u> Stadium State Farm Stadium* Edward Jones Dome* CenturyLink Field Candlestick Park* Soldier Field Lincoln Financial Field Ford Field Levi's Stadium FedEx Field NRG Stadium Paul Brown Stadium TIAA Bank Field Arrowhead Stadium Bank of America Stadium Bank of America Stadium Giants Stadium* Gillette Stadium Hard Rock Stadium Lambeau Field L.A. Memorial Coliseum* Merccedes-Benz Superdome RCA Dome* Raymond James Stadium Dignity Health Sports Park* Qualcomm Stadium*
adium no longer an NFL venue

19 GAMES WITH MORE THAN ONE

Fitzgerald finished the Cardinals Week 11 matchup vs. Oakland in 2018 with two receptions, both of which went for TDs.

It marked Fitzgerald's 19th outing with multiple TD catches. That represents the highest total among all active players in the NFL.

NFL Leaders - Games with 2+ TD Catches (Active) Games

19

16

16

13

12

- Rnk Player (Team) Larry Fitzgerald (AZ) 1
- Jimmy Graham (Chi) 2†
- 2t Rob Gronkowski (TB)
- Julio Jones (Atl) 4
- 5 Odell Beckham (Cle)

GIVING DIVISION OPPONENTS FITZ

Fitzgerald's career TD reception totals against the 49ers (19) and Rams (18) are two of the five highest in NFL history for a player against a single opponent.

NFL History – TD Receptions vs. Single Opponent							
Rnk	Player	TDs	Opponent	Gms			
1	Jerry Rice	25	Falcons	30			
2	Jerry Rice	20	Rams	32			
3t	Larry Fitzgerald	19	49ers	33			
3t	Bob Hayes	19	Giants	16			
5t	Larry Fitzgerald	18	Rams	32			
5t	Don Hutson	18	Rams	18			

10 MORE IN THE POSTSEASON

In addition to his 120 career TD catches in the regular season, Fitzgerald has 10 TD catches in nine career postseason games.

Fitzgerald is one of just eight players in NFL history with 10+ TD receptions in the postsea-son. Of those eight, only Fitzgerald (9) has played in fewer than 15 career playoff games. Only Hall of Fame WRs Jerry Rice (22 in 29 games) and John Stallworth (12 in 17 games) pluś Bucs TE Rob Gronkowski (12 in 16 games) have more TD receptions in the postseason.

Career TD Receptions In The Postseason – NFL History							
<u>Rnk</u>	<u>Player</u>	<u>TDs</u>	<u>Gms</u>				
1	Jerry Rice	22	29				
2t	John Stallworth	12	17				
2t	Rob Gronkowski	12	16				
4t	Larry Fitzgerald	10	9				
4t	Fred Biletnikoff	10	18				
4t	Antonio Freeman	10	16				
4t	Randy Moss	10	15				
4t	Hines Ward	10	18				

	ronological loo	k at every on		itzgerald's 120 TD recepti
#123456789101123456789101123456789	<u>Date</u> 10/10/2004	Opp @ SF SEA @ MIA @ CAR	<u>Yds</u> 24 25 21 8 4 29 29	Quartatu 3 rizo rib recepti Josh McCown Josh McCown Josh McCown Josh McCown Josh McCown Josh McCown Josh McCown Kurt Warner Josh McCown Josh McCown Josh McCown Josh McCown Josh McCown
2	10/24/2004	SEA	25	Josh McCown
4	11/21/2004	CAR	21	Shaun King
6	12/19/2004	@ MIA @ CAR STL @ SEA @ SEA @ SEA	4	Josh McCown
8	12/26/2004	@ SEA @ SEA	29 29	Josh McCown Josh McCown
9 10	9/11/2005	@ Mig	1	Kurt Warner
11	10/9/2005	ČAR	26	Josh McCown
13	11/13/2005	SF CAR TEN @ DET @ STL	34 8	Kurt Warner
14 15	11/20/2005 11/27/2005	@ STL JAX @ HOU	17 17 24 75 125 25	Kurt Warner Kurt Warner
16 17	12/18/2005	@ HOU	12	John Navarre
<u>18</u>	17172006	@ IND STL	25	Josh McCown
20	10/8/2006	KAN	5	John Navarre Josh McCown Josh McCown Kurt Warner Matt Leinart Matt Leinart Matt Leinart Matt Leinart Matt Leinart Kurt Warner
22	12/3/2006	@ STL SEA	5	Matt Leinart
23 24	12/24/2006 12/31/2006	@ SF @ SD	6	Matt Leinart Kurt Warner
25	10/7/2007	© STL DET DET @ CIN SF SF @ SEA	7	Kurt Warner
27	11/11/2007	DET	20	Kurt Warner Kurt Warner Kurt Warner Kurt Warner Kurt Warner
29	11/25/2007	@ CIN SE	28	Kurt Warner
30 31	12/9/2007	@ SEA @ NO	48 11	Kurt Warner Kurt Warner
32 33	12/16/2007 12/30/2007		18 21	Kurt Warner Kurt Warner
34	12/30/2007	<u>ŠŤĒ</u>	6	Kurt Warner
36	9/21/2008	@ SF @ WAS BUF BUF	ธุ๋2	Kurt Warner
38	10/5/2008	BUF	2	Kurt Warner
39 40	10/12/2008	SF	25	Kurt Warner Kurt Warner
41 42	11/27/2008 11/27/2008	@ PHI @ PHI	17	Kurt Warner Kurt Warner
2012394567890123345678901234 22222222222222233333355678901234	12/7/2008	@ NE	12	Kurt Warner
45	12/28/2008	SEA	12 511 569 7120 528811821 62251728 538	Kurt Warner Kurt Warner Matt Leinart Kurt Warner Kurt Warner Kurt Warner Kurt Warner Kurt Warner Kurt Warner Kurt Warner Kurt Warner
46 47	9/13/2009	SEO	<u> </u>	Kurt Warner Kurt Warner
48 49	9/20/2009 10/11/2009	@ JAX HOU	52 926 21 17 18 11	Kurt Warner Kurt Warner
50 51	10/11/2009	 JAX HOU BEA CHI SEA CHI SEA MIT 	26	Kurt Warner
52	11/8/2009	@ SEA @ CHI @ CHI	11	Kurt Warner
54	11/15/2009	SEA	18	Kurt Warner
55 56	12/6/2009	@ STL MIN	34 34	Kurt Warner
57 58	12/20/2009 12/27/2009	@ DET STL	34 1 10	Kurt Warner Kurt Warner
59 60	1/3/2010 9/12/2010	GNB @ STL	321 283 53	Brian St. Pierre Derek Anderson
61	9/26/2010	@ STL OAK TB	8	Derek Anderson
63	10/31/2010	ТВ	5	Derek Anderson
4444449012334556758900123345667889012374	1/2/2010	(M) SE	10	Kurt Warner Kurt Warner Brian St. Pierre Derek Anderson Derek Anderson Max Hall Derek Anderson Derek Anderson John Skelton Kevin Kolb Kevin Kolb John Skelton John Skelton John Skelton John Skelton
67 67	9/18/2011 9/25/2011	0 SF 0 WAS 0 SEA 0 SF 0 PHI 0 SF 0 SF 0 PHI 0 SF 0 PHI 0 SF	10 73 12 13 10 7 23 46 30	Kevin Kolb
68 69	11/6/2011 11/13/2011	@ PHI	13 10	John Skelton John Skelton
70 71	11/13/2011 11/20/2011	@ PHI @ PHI @ SF	7 23	John Skelton Richard Bartel
72	12/11/2011 12/24/2011	Ø SF Ø CIN	46	Richard Bartel John Skelton John Skelton Kevin Kolb
74	9/23/2012	PHI	37	Kevin Kolb
76	9/23/2012 9/30/2012 10/14/2012 11/4/2012 9/8/2013	MIA BUF @ GB @ STL @ TB @ SF @ ATL	37 39 31 4 24 13 75 10 14 4 26 43 7	Kevin Kolb Kevin Kolb John Skelton Carson Palmer Carson Palmer Carson Palmer Carson Palmer Carson Palmer Carson Palmer
$\frac{77}{78}$	9/8/2013	@ <u>GB</u> @ <u>STL</u>	4	Carson Palmer
80	9/29/2013	@ STL @ STL @ TB @ SE	13	Carson Palmer
81 82	10/13/2013 10/27/2013	@ SF ATL	75 10	Carson Palmer Carson Palmer
83 84	11/17/2013 11/24/2013	@ JAX IND IND	14 4	Carson Palmer Carson Palmer Carson Palmer
85 86	11/24/2013 12/1/2013	IND @ PHI	26 43	Carson Palmer
87	<u>12//8//2013</u>	- STI	7	Carson Palmer Carson Palmer
89	10/26/2014	WAS PHI	24 80 28 9 4 8 26 3 17 3 1 4 21 29 5	Carson Palmer Carson Palmer Carson Palmer
91 91	9/20/2015	@ CHI @ CHI @ CHI SF SF @ DET @ CLE GB SEA	28	Carson Paimer
92 93	9/27/2015	@ CHI SE	9	Carson Palmer Carson Palmer
94 95	9/27/2015 10/11/2015	Ø DET	8	Carson Palmer Carson Palmer
96 97	11/1/2015 12/27/2015	@ DET @ CLE GB	6	Carson Palmer Carson Palmer Carson Palmer
98	1/3/2016	SEA NF	17	Carson Palmer
100	9/11/2016	ŅĒ	1	Carson Palmer
102	10/6/2016	NE NE TB @ SF @ SF @ LA	21	Drew Stanton
75677 789 8882384 8889 99239 9939 9939 9939 9939 9939 11003 110057 10057 10057 10057 10057 10057 10057 10057 10057 10057 10057 10057 10	1/1/2017	@ SF @ SF @ LA	5	Carson Palmer Carson Palmer Carson Palmer Carson Palmer Carson Palmer Drew Stanton Drew Stanton Carson Palmer Carson Palmer
105	9/25/2017 10/1/2017	DAL SF TB	19	Carson Palmer Carson Palmer Carson Palmer
107	10/15/17 11/19/17	@ Hou	15 19 11 20 15 13	Carson Palmer Blaine Gabbert
109 110	12/3/17 12/24/17	@ Hou LAR NYG	15 13	Blaine Gabbert Blaine Gabbert Drew Stanton
111 112	10/18/18 10/28/18	DEN SF	4	Josh Rosen Josh Rosen
113	<u>11/18/18</u>	Öak Oak	ĪŠ	Josh Rosen
$ \begin{array}{r} 111\\ 112\\ 113\\ 114\\ 115\\ 116 \end{array} $	Date 10/10/2004 10/24/2004 11/21/2004 12/19/2004 12/19/2004 12/19/2004 12/19/2004 12/19/2004 12/19/2004 12/19/2004 12/19/2004 12/19/2005 10/9/2005 10/9/2005 11/23/2005 12/18/2005 12/18/2005 12/18/2005 12/18/2005 12/18/2005 12/18/2005 12/12/2006 12/24/2006 12/24/2006 12/24/2006 12/24/2006 12/24/2006 12/24/2006 12/24/2006 12/24/2006 12/24/2006 12/24/2006 12/24/2006 12/24/2006 12/24/2006 12/24/2007 12/10/2007 12/2007 12/26/2008 12/27/2008 12/26/2008 12/26/2008 12/26/2008 12/26/2010 10/31/2010 11/27/2008 12/26/2010 10/31/2010 11/27/2010 9/26/2011 11/26/2011 11/26/2011 11/26/2011 11/26/2011 11/26/2011 11/26/2013 9/29/2013 10/27/2013 10/27/2015 10/12/2013 10/27/2015 10/12/2013 10/27/2015 10/12/2013 10/27/2015 10/12/2013 10/27/2015 10/12/2013 10/27/2015 10/12/2014 9/20/2015 9/20/2015 9/27/2015 12/27/2015	@ LAC @ Sea	25	Josh Rosen Josh Rosen Josh Rosen Josh Rosen Josh Rosen Josh Rosen
$\frac{110}{117}$	9/25/2017 10/15/17 11/12/017 11/19/17 12/24/17 12/24/17 10/28/18 11/18/18 11/18/18 11/18/18 11/18/18 11/25/18 12/30/18 9/8/19 9/22/19 11/17/19	Det	4 13 18 5 25 15 4 35 21	Rylei Iviullay
$\frac{110}{117}$ 118 119 120	11/17/19	Det Car @ SF @ Sea	5	Kýler Murraý Kýler Murray
120	12/22/19	് sea	21	Kýler Murraý

A chronological look at every one of Fitzgerald's 120 TD receptions.

#11 HAS HALL OF FAME CREDENTIALS

Below is a look at the career of Larry Fitzgerald through his first 256 career games compared to the 29 modern era WRs currently in the HOF and where they stood at that point in their career.

At this point in his career, Fitzgerald has more receptions (1,399) than all of the receivers enshrined in Canton had through 256 games. Fitzgerald also has more receiving yards (17,228) than all HOF receivers except Jerry Rice (20,505) through 256 games.

Fitzgerald Vs. Modern Era WRs in the Hall of Fame (256 Games)							100-	
Player, HOF Year	Years	G	Rec	<u>Yds</u>	Avg.	<u>Y/G</u>	TD	Yd G
Larry Fitzgerald	2004-	256	1,399	17,228	12.3	67.3	120	49
Jerry Rice, '10	1985-04	256	1,377	20,505	14.9	80.1	185	67
Marvin Harrison, '16	1996-08	190	1,102	14,580	13.2	76.7	128	59
Cris Carter, '13	1987-02	234	1,101	13,899	12.6	59.4	130	41
Tim Brown, '15	1988-04	255	1,094	14,934	13.7	58.6	100	43
Terrell Owens, '18	1996-2010	219	1,078	15,934	14.8	72.8	153	51
Isaac Bruce, '20	1994-2009	223	1,024	15,208	14.9	68.2	91	45
Randy Moss, '18	1998-2012	218	982	15,292	15.6	70.1	156	64
Andre Reed, '14	1985-00	234	951	13,198	13.9	56.4	87	36
Art Monk, '08	1980-95	224	940	12,721	13.5	56.8	68	33
Steve Largent, '95	1976-89	200	819	13,089	16.0	65.4	100	40
James Lofton, '03	1978-93	233	764	14,004	18.3	60.1	75	43
Michael Irvin, '07	1988-99	159	750	11,904	15.9	74.9	65	47
Charlie Joiner, '96	1969-86	239	750	12,146	16.2	50.8	65	28
Charley Taylor, 84	1964-77	165	649	9,110	14.0	55.2	79	21
Don Maynard, '87	1958 <i>,</i> 60-73	186	633	11,834	18.7	63.6	88	50
Raymond Berry, '73	1955-67	154	631	9,275	14.7	60.2	68	23
Harold Carmichael, '20	1971-84	182	590	8 <i>,</i> 985	15.2	49.4	79	20
Fred Biletnikoff, '88	1965-78	190	589	8,974	15.2	47.2	76	21
Lance Alworth, '78	1962-72	136	542	10,266	18.9	75.5	85	41
John Stallworth, '02	1974-87	165	537	8,723	16.2	52.9	63	25
Bobby Mitchell, '83	1958-68	148	521	7,954	15.3	53.7	65	25
Tommy McDonald, '98	1957-68	152	495	8,410	17.0	55.3	84	24
Paul Warfield, '83	1964-77	157	427	8,565	20.1	54.6	85	22
Tom Fears, '70	1948-56	87	400	5 <i>,</i> 397	13.5	62.0	38	15
Elroy "Crazy Legs" Hirsch, '68	1946-57	127	387	7,029	18.2	55.3	60	-
Dante Lavelli, '75	1946-56	123	386	6,488	16.8	52.7	62	-
Pete Pihos, '70	1947-55	107	373	5,619	15.1	52.5	61	14
Bob Hayes, '09	1965-75	132	371	7,414	20.0	56.2	71	23
Lynn Swann, '01	1974-82	116	336	5,462	16.3	47.1	51	11



In fact, Fitzgerald's career numbers already surpass all but one receiver currently in the HOF (Rice). He has more career receptions than 28 of the 29 receivers in the HOF: Swann (336), Hayes (371), Pihos (373), Lavelli (386), Hirsch (387), Fears (400), Warfield (427), McDonald (495), Mitchell (521), Stallworth (537), Alworth (542), Biletnikoff (589), Carmichael (590), Berry (631), Maynard (633), Taylor (649), Irvin (750), Joiner (750), Lofton (764), Largent (819), Monk (940), Reed (951), Moss (982), Owens (1,078), Bruce (1,024), Brown (1,094), Carter (1,101) and Harrison (1,102).

He has more career receiving yards than 28 of the 29 receivers in the HOF: Fears (5,397), Swann (5,462), Pihos (5,619), Lavelli (6,488), Hirsch (7,029), Hayes (7,414), Mitchell (7,954), McDonald (8,410), Warfield (8,565), Stallworth (8,723), Biletnikoff (8,974), Carmichael (8,985), Taylor (9,110), Berry (9,275), Alworth (10,266), Maynard (11,834), Irvin (11,904), Joiner (12,146), Monk (12,721), Largent (13,089), Reed (13,198), Carter (13,899), Lofton (14,004), Brown (14,934), Harrison (14,580), Bruce (15,208), Moss (15,292) and Owens (15,934).

A Career Full of Accomplishments:

• Franchise career leader in receptions (1,399), receiving yards (17,228), receiving TDs (120), total TDs (120) and 100-yard receiving games (49). His nine 1,000-yard seasons are also a franchise record. His reception and receiving yardage totals both rank second in NFL history behind Jerry Rice while his 120 receiving TDs rank sixth in league annals.

•Led the NFL with 107 receptions in 2016, marking the second time in his career (103 in 2005; tied with Steve Smith) he had done so. He became the first player in NFL history to lead the NFL in receptions at least 11 years apart. Prior to Fitzgerald, the longest span between leading the league in receptions was six by Jerry Rice (1990, 1996).

•Led the NFL in receiving TDs in both the 2008 (12) and 2009 (13) seasons. In addition to his 10 receiving TDs in 2007, he became the first player in franchise history to record at least 10 TDs in three consecutive seasons.

• Fitzgerald (11) joins Hall of Famer Jerry Rice (13) as the only wide receivers in NFL history to be named to the Pro Bowl at least 11 times.

•Fitzgerald had more receptions in his first 200 career games (1,116) than any player in NFL history.

•One of just seven players in NFL history to record at least 1,400 receiving yards in a season four times in their career: Jerry Rice (6), Julio Jones (5), Randy Moss (4), Marvin Harrison (4), Antonio Brown (4) and Andre Johnson (4).

•At 28 years, 74 days old, he became the third-youngest player in NFL history to reach 70 career receiving TDs behind only Hall of Famers Randy Moss (26 years, 269 days old) and Jerry Rice (28 years, one day old).

•At 32 years, 97 days old, he became the youngest player in NFL history to reach 1,000 career receptions.

•At 31 years, 102 days old, he became the youngest player in NFL history to reach 900 career receptions.

•At 30 years, 57 days old, he became the youngest player in NFL history to reach 800 career receptions.

•At 30 years, 85 days old, he became the youngest player in NFL history to reach 11,000 receiving yards.

•In 2010, he became the first player in NFL history to record 90+ receptions five times in their first seven seasons.

• During the 2008 postseason, he broke virtually every major playoff receiving record, establishing new single-season marks for receptions (30), receiving yards (546) and TDs (7). His four 100-yard receiving games in the postseason established a new NFL record for consecutive games with 100 yards receiving.

His 10 TD receptions in nine career postseason games are an NFL record for a player in their first nine career playoff contests.

•With a then franchise-record 103 receptions during the 2005 season, he became the youngest player in NFL history to record a 100-catch campaign when he reached the mark at 22 years, 123 days old.

At 29 years, 44 days old, joined Randy Moss (28 years, 314 days) as the only players in NFL history to reach 10,000 career receiving yards before the age of 30.
One of just five players in NFL history to record 15,000+ receiving yards and 100+ TD receptions in their career.

DEANDRE HOPKINS - AT A GLANCE

• Four-time Pro Bowl (2015; 2017-19) and threetime 1st-team All-Pro (2017-19) selection. Joins Eagles C Jason Kelce as the only offensive players in the NFL named 1st-team All-Pro each of the last three seasons (2017-19).

• Through six weeks, Hopkins leads the NFL in receptions (47), receiving yards (601) and first down receptions (31) in his first season with the Cardinals.

One of three players in NFL history with at least 600 receptions, 8,500 yards and 50 TDs in his first seven seasons (Marvin Harrison; Torry Holt).

In NFL history, only Marvin Harrison (665) had more receptions in his first seven NFL seasons than Hopkins (632).

 Has been top-20 on list of the NFL Network Top 100 Players in four of the last five seasons and earned his highest-ever rating (#8) in 2020.

 Since entering the league in 2013, ranks third in the NFL in receptions, second in receiving yards and second in TD receptions.

• Dating back to 2017, his 548 total targets, 249 receiving 1st downs and 33 TD receptions lead the NFL. In the same span, ranks second in the NFL in receptions (362) and second in receiving yards (4,716).

 Has appeared in 116 of a possible 118 games in his NFL career and has missed just one game (in 2017) due to injury.

 Has at least one reception in all 116 career games played during the regular season, the fourth-longest active streak in the NFL.

• In 2019, had 104 receptions for 1,165 yards and seven TDs while being named to the Pro Bowl for the third consecutive year and being named 1st-team All-Pro for the third straight season.

 Has surpassed 100 receptions three times in his career, has five seasons of 1,000+ receiving yards, three seasons with 10+ TDs and has posted 100+ receiving yards in a game 33 times in the regular season.

 Only active NFL player with at least 100 receptions, 1,500 receiving yards and 11 TD receptions in multiple seasons (2015; 2018).

HISTORIC FIRST SEVEN SEASONS

Hopkins put up some historic numbers during his first seven seasons, totals that placed him among some of the best receivers to ever play in the NFL.

In league history, only Hall of Famer Harvin Harrison (665) had more receptions in his first seven NFL seasons than Hopkins (632).

NFL History – Receptions in 1st 7 SeasonsRnkPlayer (Years)1Marvin Harrison (1996-02) <u>Rec</u> 665

Keyshawn Johnson (1996-02)

- DeAndre Hopkins (2013-19)
- 2t

3t

Hopkins is one of just three players in history with at least 600 receptions, 8,500 yards and 50 TDs in his first seven NFL seasons. 600 - Pocontione: & 500+ Receiving Vards: 50+ TD Catches (1st 7 Seasons)

632

		Receptions; 8,500+ Receiving	rarus;	50+ ID	Catches (Ist 7 Seas
I	Rnk	Player (Years)	Rec	Yds	TDs
I	1	Marvin Harrison (1996-02)	665	8,800	73
I	1 2 3	DeAndre Hopkins (2013-19)	632	8,602	54
I	3	Torry Holt (1999-05)	619	9.487	54
I		- / - (/		-, -	

The 2019 season marked Hopkins' seventh-consecutive season with 800+ receiving yards. In NFL history, only Jerry Rice (12) and Gary Clark (9) started their careers with more consecutive seasons with 800+ receiving yards. Hopkins' streak is the longest active streak in the NFL.

NFL History - Consecutive Seasons w/ 800+ Receiving Yds to Start CareerRnkPlayer (Years)Seasons1Jerry Rice (1985-96)122Gary Clark (1985-93)9 DeAndre Hopkins (2013-19) 3t 7 3t T.Y. Hilton (2012-18) 7 3t A.J. Green (2011-17

7

ALL-PRO THREE YEARS RUNNING

Hopkins is one of just two offensive players – and one of just four players total – to be named first-team All-Pro each of the last three seasons (2017-19).

Three of the four are now playing in the NFC West in 2020.

1st-Team All-Pro Last 3 Seasons (2017-19) Plaver (Team) **Position** DeAndre Hopkins (Hou) Wide Receiver

Jason Kelce (Phi) Aaron Donald (LAR) Bobby Wagner (Sea) Center **Defensive Tackle** Linebacker

Dating back to 2017, Hopkins is the only player in the NFL that ranks in the top-3 in targets (548), receptions (362), receiving yards (4,716), receiving TDs (33), first down catches (249), receptions of 25+ yards (46) and TD receptions of 25+ yards (13).

NFL Receiving Rankings (2017-)						
Statistic	Hopkins	<u>NFL Rank</u>				
Targets	548	1 st				
Receptions	362	2 nd				
Receiving Yards	4,716	2 nd				
Receiving TDs	33	1 st				
Rec. First Downs	249	1 st				
Receptions of 25+ Yds	46	3 rd				
TD Rec. of 25+ Yds	13	2 nd				

WHERE HOPKINS RANKS (2013-20)

690 687

679

635

588

9.203

9,201

7.979

7,541

56

54

53

51

48 39

33 28

26

26

Since entering the league as a first-round selection $(27^{th} \text{ overall})$ in the 2013 NFL Draft, Hopkins ranks third in the NFL in receptions (679), second in receiving yards (9,203) and second in TD receptions (56).

NFL Leaders – Receptions (2013-20) Rec

- Rnk Player (Current Team) Antonio Brown (FA)
- Julio Jones (Atl)
- 3 **DeAndre Hopkins (AZ)**
- 4 Larry Fitzgerald (AZ)
- 5 Jarvis Landry (Cle)

NFL Leaders – Receiving Yards (2013-20) Rnk Player (Current Team) <u>Yds</u> 10,318

- Julio Jones (Atl) 1
- DeAndre Hopkins (AZ) 2
- Antonio Brown (FA) 3
- 4 T.Y. Hilton (Ind)
- 5 Mike Evans (TB)

2

- NFL Leaders Receiving Touchdowns (2013-20) <u>TD</u> 68
- Rnk Player (Current Team)
 - Antonio Brown (FA) **DeAndre Hopkins (AZ)**
 - Mike Evans (TB)
- 3 4 Jimmy Graham (Chi)
- 5 Odell Beckham (Cle)

Dating back to Hopkins' debut season in 2013, his 33 100-yard outings rank third in the NFL.

NFL Leaders – 100-Yard Receiving Games (2013-20) Gms

Rnk	Player (Current Team)	
1	Julio Jones (Atl)	

- 2 Antonio Brown (FA) 2
- DeAndre Hopkins (AZ) 4 T.Y. Hilton (Ind)
- 5t Odell Beckham (Cle)
- 5t Mike Evans (TB)

AMONG ALL-TIME LEADERS IN YARDS PER GAME In his 116 games played, Hopkins has averaged 79.3 receiving yards per outing. Only three players in NFL history averaged more (min. 100 games played).

NFL History – Receiving Yards/Game (Min. 100 Games)

Rnk	Player (Years)	Yds/G	Yds	<u>Gms</u>
1	Julio Jones (2011-)	96.0	12,475	130
2	Calvin Johnson (2007-15)	86.1	11,619	135
3	Antonio Brown (2010-19)	86.0	11,263	131
4	DeAndre Hopkins (2013-)	79.3	9,203	116
5	A.J. Green (2011-)	78.0	9,112	117

Dating back to his rookie season in 2013, Hopkins and Atlanta's Julio Jones (102.2) are the only active players to appear in at least 100 games and average at least 75.0 receiving yards per contest.



Antonio Brown (2010-16) Torry Holt (1999-05) 632 4 619 Larry Fitzgerald (2004-10) 5 613

GO-TO THREATS WHEN IT MATTERS MOST

CLAIN

Leading the Cardinals receiving corps this season are two of the NFL's best in crucial-down situations: Hopkins and Larry Fitzgerald.

Since entering the league in 2013, Hopkins leads the NFL with 160 first down receptions on third and fourth down. In that same span, Fitzgerald ranks sixth with 127 first down catches.

1st Down Receptions on 3rd & 4th Down (2013-20) <u>Rec</u> 160

- Rnk Player (Team) DeAndre Hopkins (AZ)
- 2 Julio Jones (Atl)
- 3 Antonio Brown (FA)
- Keenan Allen (LÀC) 4
- Golden Tate (NYG) 5
- Larry Fitzgerald (AZ) 6

Tampa Bay

Overall, Hopkins has caught 187 passes for 2,481 yards (13.3 avg.) and 14 TDs on third and fourth down in his NFL career (2013-20).

Fitzgerald has caught 356 passes for 4,348 yards (12.2 avg.) and 31 TDs on third and fourth down in his career (2004-20).

HOPKINS - INSIDE THE NUMBERS

145

138

133

130

127

CAREER RECEPTION/RECEIVING YARDAGE SPLITS

CAREER RECEPTION/RECEIVING YARDAGE SPLITS							
Rec E <u>Rec</u>	By Opponent (31) Opponent	Rec Yds <u>Yds</u>	s By Opponent (3 <u>Opponent</u>	1)			
83 797 32 297 275 23 210 200 177 17 16 16 15 15 15 13 13 13 12 10 10 10 5 5 3	Ternessee Jacksonville Indianapolis Kansas City New England San Francisco Baltimore Denver NY Jets Cincinnati Las Vegas Carolina Dallas Washington Atlanta LA Chargers Buffalo Philadelphia Detroit Cleveland New Orleans Tampa Bay Miami NY Giants Arizona LA Rams Pittsburgh Seattle Chicago Minnesota Green Bay	1,313 1,053 930 419 403 394 232 203 245 219 215 212 203 202 196 191 190 173 158 147 145 132 124 58 56 54	Tennessee Jacksonville Indianapolis NY Jets New England Kansas City San Francisco Baltimore Dallas Denver Seattle Atlanta Philadelphia Buffalo Washington Cincinnati LA Chargers NY Giants Las Vegas Detroit Cleveland Pittsburgh LA Rams New Orleans Arizona Carolina Miami Tampa Bay Green Bay Minnesota Chicago		PKINS		
		CAREER	TOUCHDOWN SPI				
By O TDs 7 6 6 5 3 3 2 2 2 2 1 1 1 1 1 1 1 1 1 1 1 1 1	pponent (22) <u>Opponent</u> Kansas City Tennessee Indianapolis Jacksonville NY Jets Buffalo Washington Denver Miami New Orleans San Francisco Arizona Chicago Cincinnati Cleveland Green Bay Las Vegas Minnesota Philadelphia Pittsburgh Seattle Tampa Bay	TÚs Q 25 1 7 6 5 1 4 1 2 1 1 1 2 1 1 1 1 1 15 13 13 9	Arterback (11) Quarterback Deshaun Watson T.J. Yates Ryan Fitzpatrick Brian Hoyer Brock Osweiler Kyler Murray Ryan Mallett Tom Savage Case Keenum Matt Schaub Brandon Weeden tance Distance 30 or more yards 4-9 yards 20-29 yards 10-19 yards 3 or fewer yards	By Se TDs 13 11 11 7 6 4 2 2 By D 4 4 4 2 2 By Q TDs 21 15 12 7 7	Season 2017 2018 2015 2019 2014 2016 2013 2020		



With six receptions for 131 yards in Week 5 against the Jets, Hopkins pushed his streak of consecutive games with five-or-more receptions in 23. The streak ended in the Week 6 win over the Cowboys when he had two catches for 73 yards, **but in NFL history, Hopkins and Antonio Brown (36 straight)** are the only players with 5+ receptions in at least 23 consecutive games.

36

23

20

20

19

NFL History - Consecutive Games with 5+ Rec. (All-Time) Gms Years 2013-15

- Rnk Player (Team) Antonio Brown (Pit)
- DeAndre Hopkins (Hou/AZ)

5

1 2

3

4

5t

5t

- Michael Thomas (NO)
- 3t Jarvis Landry (Mia/Cle) 3t
 - Laveranues Coles (NYJ/Was)

2018-20 2018-19 2017-18 2002-03

Hopkins has at least one reception in all 116 games played in his career. His streak of 116 consecutive games with a catch is the fourth-longest active streak in the NFL.



NFL Leaders - Consecutive Games with a Reception (Active Streaks) Gms

249

122

120

116

101

101

Rnk Player (Team) Larry Fitzgerald (AZ) Julio Jones (Atl) Golden Tate (NYG) **DeAndre Hopkins (AZ)**

Travis Kelce (KC)

Jarvis Landry (Cle)

Date Streak Started Nov. 7, 2004 Dec. 4, 2011 Oct. 28, 2011 Oct. 28, 2012 Sept. 9, 2013 Sept. 7, 2014 Sept. 14, 2014

AN EXPLOSIVE TALENT

Hopkins has posted some explosive performances in his NFL career. In the season-opener at San Francisco, he finished with a career-high 14 recep-tions for 151 yards. In Week 3 vs. Detroit, he had 10 receptions for 137 yards. Hopkins now has eight career games with 150+ receiving yards, 11 game with 10+ receptions and 10 games with multiple TD catches.

Hopkins Career Games w/3 Opponent 9/13/20 @ San Francisco 12/30/18 vs. Jacksonville 10/27/19 vs. Oakland 12/10/17 vs. San Francisco 10/8/15 vs. Indianapolis 9/27/20 vs. Detroit 12/15/18 @ NY Jets 11/4/18 @ Denver 9/30/18 @ Indianapolis 10/1/17 vs. Tennessee 10/18/15 @ Jacksonville	10+ Rec 14 12 11 11 10 10 10 10 10 10 10 10	Explicit Yds 151 147 109 149 169 137 170 105 169 107 148	ns
Hopkins Career Games w/3 Opponent 11/30/14 vs. Tennessee 10/29/17 @ Seattle 12/15/18 @ NY Jets 10/8/15 vs. Indianapolis 9/30/18 @ Indianapolis 10/4/15 @ Atlanta 9/13/20 @ San Francisco 10/7/18 vs. Dallas	150+ Re <u>Yds</u> 238 224 170 169 169 157 151 151	Rec 9 8 10 11 10 9 14 9	Avg 26.4 28.0 17.0 15.4 16.9 17.4 10.8 16.8
Hopkins Career Games wit Opponent 10/8/17 vs. Kansas City 11/21/19 vs. Indianapolis 9/9/19 @ New Orleans 12/15/18 @ NY Jets 10/25/18 vs. Miami 12/10/17 vs. San Francisco 11/22/15 vs. NY Jets 10/18/15 @ Jacksonville 9/13/15 vs. Kansas City 11/30/14 vs. Tennessee	h 2+ TE 3 2 2 2 2 2 2 2 2 2 2 2 2 2 2 2 2 2 2		ptions



LIGHTING UP THE BIG APPLE

With his 131-yard performance in Week 5, Hopkins has gone over 100 yards receiving in all three career games against the Jets. In those three games, he had 419 yards and five TDs on 21 receptions.

ło	pkins	Career	vs.	the	Jets	

Date	Rec	Yds	Avg.	TD (Dist)			
10/11/20 @ NYJ	6	131	21.8	1 (37)			
12/15/18 @ NYJ	10	170	17.0	2 (45, 14)			
11/22/15 vs. NYJ	5	118	23.6	2 (61, 20)			
Totals	21	419	19.9	5			



Combined with his 116 yards against the Giants in 2014, Hopkins now has 100+ receiving yards in all three games he has played at MetLife Stadium (2 vs. Jets: 1 vs. the Giants)

OT

AN ARIZONA SUCCESS STORY

 on 20 cárries (8.2 avg.) in last week's Monday night victory over Dallas, including TD runs of 1 and 60 yards. <i>It. was. Drake's sixth career 100-yard outing - and fourth in 14 games with Aliana. He has twice as many 100-yard performances with the Cardinals (4) than he had in 54 games with Miami (2).</i> Drake's Career Games with 10/19/20 at Dallas Arizona 164 10/19/20 at Dallas Arizona 164 10/19/20 at Dallas Arizona 137 12/15/19 vs. Cleveland Miami 124 2/11/17 vs. New England Arizona 110 10/31/19 vs. San Francisco MMONG THE LEAGUE RUSHING LEADERS IN 2020 Drake has 478 yards and four TDs on 105 carries in 2020. His 478 rushing yards rank fourth in the NFL. NFL Leaders – Rushing Yards (2020) Rnk Player (Team) Yet Leaders – Rushing Yards (Week 9 of 2019 – present) Since the Cardinals acquired him in week 9 last season, Drake ranks fourth in the NFL. NFL Leaders – Rushing Yards (Week 9 of 2019 – present) Rnk Player (Team) Yet Leaders – Rushing TDs (Week 9 of 2019 – present) Rnk Player (Team) The Perrick Henry (Ten) The Park (Az) The Cardinals acquired him in Week 9 last season, Drake ranks fourth in the NFL. NFL Leaders – Rushing Yards (Week 9 of 2019 – present) Rnk Player (Team) Yet Leaders – Rushing TDs (Week 9 of 2019 – present) Rnk Player (Team) The Perrick Henry (Ten) The Park (Kers) The Derrick Henry (Ten) The Park (Kers) The Derrick Henry (Ten) The Park Player (Team) The Sa cano Jones (GB) The Park (Kers) The Park (Kers) The Park (Kers) The Park (Kers) The NEL The Park (Kers) The Park (Kers)		
Inter The product of the product o	on 20 carries (8.2 avg.) in last week's Monday night victory over Dallas, including TD runs of 1 and 69 yards. It was Drake's sixth career 100-yard outing - and fourth in 14 games with Arizona. He has twice as many 100-yard performances with the Cardinals (4)	Drafted by the Cardinals in the fourt out of Fordham – RB Chase Edmon like fellow 2018 draftee WR Christia "We all feel like he's a starting runn head coach Kliff Kingsbury said of he shined, and he continues to shir teams, and he's really bright footba
Att Chase Edmonds (2018-20)Drake has 478 yards and four TDs on 105 carries in 2020. His 478 rushing yardsDrake has 478 yards and four TDs on 105 carries in 2020. His 478 rushing yardsNFL Leaders – Rushing Yards (2020)RnkPlayer (Team)YdsAttAuterry Metcalf (1973-77)IDerrick Henry (Ten)5Since the Cardinals acquired him in Week 9 last season, Drake ranks fourth in the NFL.NFL Leaders – Rushing Yards (Week 9 of 2019 – present)NFL Leaders – Rushing Yards (Week 9 of 2019 – present)NFL Leaders – Rushing TDs (Week 9 of 2019 – present)NFL Leaders – Rushing TDs (Week 9 of 2019 – present)NFL Leaders – Rushing TDs (Week 9 of 2019 – present)NFL Leaders – Rushing TDs (Week 9 of 2019 – present)NFL Leaders – Rushing TDs (Week 9 of 2019 – present)NFL Leaders – Rushing TDs (Week 9 of 2019 – present)NFL Leaders – Rushing TDs (Week 9 of 2019 – present)NFL Leaders – Rushing TDs (Week 9 of 2019 – present)NFL Leaders – Rushing TDs (Week 9 of 2019 – present)NFL Leaders – Rushing TDs (Week 9 of 2019 – present)NFL Leaders – Rushing TDs (Week 9 of 2019 – present)NFL Leaders – Rushing TDs (Week 9 of 2019 – present)NFL Leaders – Rushing TDs (Week 9 of 2019 – present)NFL Leaders – Rushing TDs (Week 9 of 2019 – present)NFL Leaders – Rushing TDs (Week 9 of 2019 – present)NFL Leaders – Rushing TDs (Week 9 of 2019 – present)NFL Leaders – Rushing TDs (Week 9 of 2019 – present)Ar No nones (GB)11112	Drake's Career Games with 100+ Rushing Yards <u>Rnk Team Yds Opponent</u> 1 Arizona 166 12/22/19 at Seattle 2 Arizona 164 10/19/20 at Dallas 3 Arizona 137 12/15/19 vs. Cleveland 4 Miami 120 12/3/17 vs. Denver 5 Miami 114 12/11/17 vs. New England	1 Ottis Anderson (1979-86) 2 Elmer Angsman (1946-52)
Rnk 1Player (Team)Yds StatAtt Avg.1Derrick Henry (Ten)5881234.82Clyde Edwards-Helaire (KC)5051074.73Dalvin Cook (Min)489925.34Kenyan Drake (AZ)4781054.65Ronald Jones (TB)472974.9Since the Cardinals acquired him in Week 9 last season, Drake ranks fourth in the NFL with 1,121 rushing yards. His 12 rushing TDs during that span rank third in the NFL.1Chase Edmonds (AZ) Christian McCaffrey (Car) 2tNFL Leaders – Rushing Yards (Week 9 of 2019 – present)5tKyler Murray (AZ) StSaquon Barkley (NYG) St1Derrick Henry (Ten)1,5472Joe Mixon (Cin)1,2453Ezekiel Elliott (Dal)1,1684Kenyan Drake (AZ)1,1215Nick Chubb (Cle)1,091NFL Leaders – Rushing TDS (Week 9 of 2019 – present)Edmonds finished the game wit rushing) and a TD on eight touc had a 30-yard reception vs. the J5Nick Chubb (Cle)1,091NFL Leaders – Rushing TDS (Week 9 of 2019 – present)After becoming just the sixth pl7Derrick Henry (Ten)178Attick Player (Team)TDs91314	Drake has 478 yards and four TDs on 105 carries in 2020. His 478 rushing yards rank fourth in the NFL.	4t Chase Edmonds (2018-20) 4t John David Crow (1958-64)
2Clyde Edwards-Helaire (KC)5051074.73Dalvin Cook (Min)489925.34Kenyan Drake (AZ)4781054.65Ronald Jones (TB)472974.9Since the Cardinals acquired him in Week 9 last season, Drake ranks fourth in the NFL with 1,121 rushing yards. His 12 rushing TDs during that span rank third in the NFL.The NFL with 1,121 rushing yards (Week 9 of 2019 - present)The NFL Leaders - Rushing Yards (Week 9 of 2019 - present)NFL Leaders - Rushing TDs (Week 9 of 2019 - present)StNick Chubb (Cle)St1Derrick Henry (Ten)1,547StSaquon Barkley (NYG)2Joe Mixon (Cin)1,245StRaheem Mostert (SF)3Ezekiel Elliott (Dal)1,168StRaheem Mostert (SF)4Kenyan Drake (AZ)1,1211StSudown cert (SF)5Nick Chubb (Cle)1,0911StStRaheem Mostert (SF)6NFL Leaders - Rushing TDs (Week 9 of 2019 - present)The Sacura of the sixth plYards in a single game in the Carc7Derrick Henry (Ten)1717StStadium last season, Edmonds I1Derrick Henry (Ten)1714Yards in a single game in the Carc2Aaron Jones (GB)13Yards in a single game in the Carc	<u>Rnk</u> <u>Player (Team)</u> <u>Yds</u> <u>Att</u> <u>Avg.</u>	Edmonds five TD runs of 20+ yards two seasons (2019-20) are the mos
RnkPlayer (Team)Yds1Derrick Henry (Ten)1,5472Joe Mixon (Cin)1,2453Ezekiel Elliott (Dal)1,1684Kenyan Drake (AZ)1,1215Nick Chubb (Cle)1,091NFL Leaders – Rushing TDs (Week 9 of 2019 – present)7TDs1Derrick Henry (Ten)172Aaron Jones (GB)13	2Clyde Edwards-Helaire (KC)5051074.73Dalvin Cook (Min)489925.34Kenyan Drake (AZ)4781054.65Ronald Jones (TB)472974.9Since the Cardinals acquired him in Week 9 last season, Drake ranks fourth in the NFL with 1,121 rushing yards. His 12 rushing TDs during that span rank third in the NFL.	Chase Edmonds (AZ) 2t Christian McCaffrey (Car) 2t Lamar Jackson (Bal) 2t Derrick Henry (Ten) 5t Kyler Murray (AZ) 5t Saquon Barkley (NYG) 5t Nick Chubb (Cle)
A Kenyan Drake (AZ) 1,121 4 Kenyan Drake (AZ) 1,121 5 Nick Chubb (Cle) 1,091 NFL Leaders – Rushing TDs (Week 9 of 2019 – present) After becoming just the sixth pl yards in a single game in the Carc Stadium last season, Edmonds I 1 Derrick Henry (Ten) 17 2 Aaron Jones (GB) 13	RnkPlayer (Team)Yds1Derrick Henry (Ten)1,5472Joe Mixon (Cin)1,245	5t Aaron Jones (GB) 5t Raheem Mostert (SF) Edmonds finished the game with 9
NFL Leaders – Rushing TDs (Week 9 of 2019 – present)After becoming just the sixth pl yards in a single game in the CarcRnkPlayer (Team)TDs1Derrick Henry (Ten)172Aaron Jones (GB)13	4 Kenyan Drake (AZ) 1,121	had a 30-yard reception vs. the Jets
5 Relivali Diake (AZ) 12	NFL Leaders – Rushing TDs (Week 9 of 2019 – present) Rnk Player (Team) TDs 1 Derrick Henry (Ten) 17 2 Aaron Jones (GB) 13 3 Kenyan Drake (AZ) 12	EDMONDS SHINES NEAR HIS OLD S After becoming just the sixth playe yards in a single game in the Cardina Stadium last season, Edmonds bro Jets last Sunday. The third-year bac yard run in the first quarter.

Dalvin Cook (Min) Ezekiel Elliott (Dal) 4t 11 4t Christian McCaffrey (Car) 11 4t Todd Gurley (Atl) 11

DRAKE KEEPS ON SCORING

Opposing defenses have had a hard time keeping RB Kenyan Drake out of the end zone since he joined the Cardinals in the middle of last season.

has more rushing TDs in 14 games with Arizona (12) than he had in 54 games with Miami (9).

A FOUR TD PERFORMANCE VS. THE BROWNS In Week 15 vs. Cleveland last season, Drake led the Cardinals to a victory by rushing for a 133 yards and a career-high four TDs. He became the first Cardinals player to rush for at least four TDs in a game since RB Ronald Moore had four vs. the L.A. Rams on 12/5/93. In franchise history only Ernie Nevers who had an NFL single-game record six rushing TDs vs. Chicago on 11/28/29 – had more rushing TDs in a game than Drake had vs. the Browns



Rnk	Player	TDs	Opponent
1	Ernie Nevers	6*	11/28/29 vs. Chicago
2t	Kenyan Drake	4	12/15/19 vs. Cleveland
2t	Ronald Moore	4	12/5/93 vs. L.A. Rams
2t	Wayne Morris	4	10/23/77 vs. New Orleans
2t	Paddy Driscoll	4	10/17/23 vs. Rochester
*NFL	Single-Ġame Recor	d	

DRAKE TAKES THE LONG ROUTE TO FIRST TD IN SEATTLE

Drake's second carry in Seattle in Week 16 last season was an 80-yard TD run in the first quarter. It was just the sixth TD run of 80+ yards in franchise history.

Longest Runs—Franchise History				
Rnk	Player	Yds	Opponent	
1 2 3t	John David Crow (TD)	83t	vs. Washington, 10/4/58	
2	Elmer Angsman (TD)		vs. Detroit, 10/23/49	
3t	Kenyan Drake (TD)	80t	at Seattle, 12/22/19	
3t	Andre Ellington (TD)	80t	vs. Atlanta, 10/27/13	
3t	Tim Hightower (TD)	80t	at Atlanta, 9/19/10	
3t 3t 3t	Paddy Driscoll (TD)	80t	vs. Kansas City, 10/18/25	



CHANGE OF PACE CHASE

rth round (134th overall) in the 2018 NFL Draft onds is in his third NFL season in 2020. Much ian Kirk, the Cardinals see big things ahead.

nning back in this league, and he does, too," f Edmonds. "When he had his opportunities, ine. He can catch it, run it, block, play special all-wise. He's everything you want.

ME RUN THREAT

are so high on Edmonds is his big-play ability, Week 5 win over the Jets. <u>His 29-yard TD run</u> eer TD run of 20+ yards. Only three players in s of 20+ yards in their career.

+ Yards <u>TD</u>

over the last ost in the NFL

ds (2019-20) TD



92 total scrimmage yards (56 receiving, 36 es. In addition to his 29-yard TD run, he also

STOMPING GROUNDS

er in NFL history with three TD runs of 20+ als Week 7 victory over the Giants at MetLife oke off yet another long TD run against the ack scored the first TD of the game on a 29-

Combined with his three rushing TDs (20, 20 and 22 yards) against the Giants last season, Edmonds now has four TDs in two career games at MetLife Stadium. He has 6 TDs in 32 career games played away from MetLife Stadium.

Against the Giants last year, <u>Edmonds became just the sixth player in NFL history</u> with at least three rushing TDs of 20+ yards in a game.

NFL History – Most Rushing TDs of 20+ Yards (Game)

	Opponent
(AZ) 3	10/20/19 @ NY Giants
3	11/4/12 @ Oakland
(Min) 3	10/14/07 @ Chicago
èn) 3	12/7/03 vs. Kansas City
Mia) 3	9/30/73 vs. New England
t) 3	9/20/35 vs. Philadelphia
	(AZ) 3 (Min) 3 en) 3 Mia) 3

LOTS OF PRODUCTION FROM THE LOCAL TALENT

In his first two seasons, WR Christian Kirk had 111 receptions for 1,299 yards and six TDs despite missing seven games due to injury.

ONLY ANQUAN WAS FASTER TO 100 Playing in his 22nd career game in Week 14 vs. Pitts-burgh last season, Kirk reached 100 receptions for his career. In franchise history, the only player to have 100 catches in fewer games was Anguan Boldin (16). Franchise Record - Fewest Games to 100 Receptions <u>Gms (Receptions)</u> 16 (101) 22 (100)

- RnkPlayer (Years)1Anguan Boldin (2003)2Christian Kirk (2018-19)3Larry Fitzgerald (2004-05)4Don Stonesifer (1951-53)53 alayers tind

- 5t 3 players tied

THE MURRAY-TO-KIRK TD CONNECTION IS REVIVED

Kirk has caught eight TD passes from **Kyler Murray** dating back to their season together at Texas A&M in 2015.

23 (102 27 (101

28

80-yard TD pass in the second quarter @ Dallas on 10/19/20 6-yard TD pass in the first quarter @ Dallas on 10/19/20 3-yard TD pass in the third quarter @ Carolina on 10/4/20 15-yard TD pass in the tourth quarter @ Tampa Bay on 11/10/19 69-yard TD pass in the third quarter @ Tampa Bay on 11/10/19 33-yard TD pass in the second quarter @ Tampa Bay on 11/10/19 10-yard TD pass in the second quarter vs. Ball State on 9/12/15 14-yard TD pass in the second quarter vs. Ball State on 9/12/15 14-yard TD pass in the second quarter vs. Western Carolina on 11/14/15



P2 IN YEAR #10

 Six-time team captain (2013, 2015-18, 2020) has totaled 444 tackles, 26 INTs (one returned for a TD) and 109 passes defensed in 144 games (all starts) during his first 10 NFL seasons. Only six players in Cardinals history – including four Pro Football Hall of Fame inductees have had more INTs than Peterson (26).

 Started all 128 games during his first eight NFL seasons, becoming the first Cardinal since at least the 1970 NFL-AFL merger to start 100+ straight games to begin a career.

In April of 2020, named to the 2010-19 All-Decade Team by the Pro Football Hall of Fame's 48-member selection committee.

 Voted to the Pro Bowl in each of his first eight NFL seasons – seven times at CB (2012-18) and once as a kick returner (2011). Joined Hall of Famers Jim Brown and Barry Sanders as the only players in NFL history to be chosen to eight Pro Bowls before their 29th birthday.

• Peterson is the only player in team history se-lected to the Pro Bowl in each of his first eight NFL seasons, and his eight consecutive Pro Bowl selections are a franchise record.

Earned first-team All-Pro honors three times with two selections at CB (2013, 2015) and one as a kick returner (2011).

Named NFC Defensive Player of the Week three times (Week 15, 2019; Week 10, 2014; Week 4, 2013), NFC Special Teams Player of the Week twice (Week 9, 2011; Week 12, 2011) and Special Teams Player of the Month once (November 2011).

 Became the first NFL defender since at least the 1970 NFL-AFL merger to have a reception and a completion in the same game vs. Det (9/15/13). Peterson's gloves and the football used on the pass completion were sent to the Pro Football Hall of Fame in Canton, OH.

21 NOW WITH 26 INTERCEPTIONS

The Cardinals selected CB Patrick Peterson with the fifth pick in the 2011 NFL Draft, and in his first nine seasons, he earned eight Pro Bowl selections and was named first-team All-Pro three times. Considered one of the game's best cover corners, he has proven to be one of the most unique talents in NFL history. Since his rookie season in 2011, only three NFL players have more INTs than Peterson.
NFL Leaders – Interceptions (2011-20)RnkPlayer (Team)INTs1Richard Sherman (SF)352tReggie Nelson (FA)292tMarcus Peters (Bal)294Patrick Peterson (AZ)265tEarl Thomas (FA)255tStephon Gilmore (NE)255tTashaun Gipson (Chi)25
Only six players in franchise history, including four Pro Football Hall of Fame inductees, have more INTs than Peterson.
Franchise Leaders – Interceptions (All-Time) Rnk Player (Years) INTs 1 Larry Wilson (1960-72)+ 52 2 Aeneas Williams (1991-2000)+ 46 3 Roger Wehrli (1969-82)+ 40 4 Night Train Lane (1954-59)+ 30 5 Pat Fischer (1961-67) 29 6 Adrian Wilson (2001-12) 27 7 Patrick Peterson (2011-) 26 8 Kwamie Lassiter (1995-2002) 24 9 Norm Thompson (1971-76) 22 10t Jerry Davis (1948-51) 21 10t Faue Inductee 21
PETERSON NOW 10/10 WITH PICK IN 2020 After intercepting Panthers QB Teddy Bridgewater in Week 4, Peterson now has at least one INT in each of his 10 NFL seasons, which is the league's second-longest active streak behind Patriots DB Devin McCourty (11).
NFL Leaders – Consecutive Seasons with an INT (Active)RnkPlayer (Team)YrsINTs1Devin McCourty (NE)11272Patrick Peterson (AZ)10263tStephon Gilmore (Buf/NE)9253tTashaun Gipson (Cle/Jax/Hou/Chi)9243tJanoris Jenkins (StL/NYG/NO)924

CARDS HAVE A TACKLING MACHINE IN HICKS

LB Jordan Hicks – signed as a free agent in 2019 after four years with the Eagles put together a breakout campaign in his first season with the Cardinals.

Hicks had a career-high 150 tackles (third in the NFL) to go along with 1.5 sacks, 11 tackles for loss, three INTs, two forced fumbles and a fumble recovery in 2019.

Since the start of last season, Hicks ranks fourth in the NFL with 202 total tackles.

NFL Leaders – Tackles (2019-20)

- Rnk Player (Team) LB Blake Martinez (GB/NYG)
 - LB Bobby Wagner (Sea)
 - LB Jaylon Smith (Dal)
 - LB Jordan Hicks (AZ LB Zach Cunningham (Hou)
- 5 6 S Budda Baker (AZ)

In the Cardinals Week 6 win over the

Cowboys, the first-year defensive team captain had a game-high 10 tackles, sincluding two tackles for loss. It marked his $12^{\rm th}$ game with at least 10 tackles since joining Arizona in 2019, which ties for first in the NFL during that span.

12

12

11

10

9

9

8

8

7

6

6

10

10 g

9

8

8

<u>Tkls</u>

219

211

205

202

198

192

NFL Leaders – Games w/ 10+ Tackles (2019-20) Gms

- 1t Jordan Hicks (AZ)
- 1t
- Bobby Wagner (Sea) Blake Martinez (GNB/NYG) 3
- 4 Zach Cunningham (Hou)
- 5t Darius Leonard (Ind)
- 5t Eric Kendricks (Min)

Last year, his nine 10+ tackle performances broke a franchise record previously shared by LB Ronald McKinnon and S Pat Tillman, who each had eight such games during the 2000 season.

Franchise History - Games w/ 10+ Tackles (Single Season) Gms 9

- Player (Year) Jordan Hicks (2019) Rnk
- 2t 2t
- Pat Tillman (2000) Ronald McKinnon (2000) Ronald McKinnon (1999) 4
- Budda Baker (2019 5t
- 5t Rob Fredrickson (1999)

HICKS LEADS LINEBACKERS IN INTs

Hicks secured three INTs in 2019, giving him 10 for his career, which is tied for the league lead among all active LBs dating back to his rookie year in 2015.

NFL Leaders - INTs By Active LBs (2015-20) INTs

- Rnk Player (Team) 1t Jordan Hicks (AZ)
- 1t Deion Jones (Atl) 3t Jamie Collins (Det)
- 3t Alec Ogletree (FA)
- 5t C.J. Mosley (NYJ) 5t Telvin Smith (FA)

Hicks is tied for the sixth-most INTs among all active NFL LBs, and he has played the fewest games (65) among those in the top-10.

KIRKPATRICK GETS FIRST INT AS A CARDINAL

CB Dre Kirkpatrick recorded his 11th career INT when he picked off a pass from for Bengals teammate QB Andy Dalton that was intended for WR CeeDee Lamb in the third quarter last week in Dallas.

It was his fourth INT in eight career MNF appearances. Among active play-ers, only New England CB Devin McCourty (5 in 12 games) has more INTs while playing on MNF.

12

11

6

7

3

8

3

3

3

3

Active NFL Leaders – INTs on Monday Night Football **INTs** Gms

- Rnk Player (Team) Devin McCourty (NE) 1
- 2t Dre Kirkpatrick (AZ) Marcus Peters (Bal) 4 2t
- 4t Richard Sherman (SF)
- 4t Jason McCourty (NE)
- Tyrann Mathieu (KC) 4t
- 4t Xavien Howard (Mia)

Kirkpatrick signed with the Cardinals soon after the start of training, joining the team after eight sea-sons in Cincinnati, where DC Vance Joseph was his position coach during the 2014-15 seasons.

The former first-rounder had 288 tackles, 10 INTs (two returned for TDs), 65 passes defensed, a forced fumble and two fumble recoveries in 99 games with the Bengals before signing a one-year contract with Arizona.





1 23

TRADING THE DEEP FRYER FOR A GAME BALL

The only game ball given out following the Cardinals Week 5 victory over the Jets went to third-year LB Dennis Gardeck - adding a new chapter in the inspiring story the former undrafted rookie authored on his way to the NFL playing field.

Playing the first defensive snaps of his career, Gardeck - a special teams captain who signed with the Cardinals as a rookie free agent out of the University of Sioux Falls in 2018 - finished the game against the Jets with 2.0 sacks in just 10 defensive snaps.

His second quarter sack of Jets QB Joe Flacco was his first sack since his senior year at Sioux Falls in 2017.

It was a big performance for the Lake of the Hills, IL native but it wasn't the first success he has experienced in the NFL.

A special teams standout in his first two seasons, Gardeck was named a Pro Bowl alternate in 2019 after posting a team-high 10 tackles and a fumble recovery. In 36 career games, he has 24 special teams tackles, three punt deflections, a fumble recovery on a fake punt and also scored a TD on a blocked punt. In 2018, he led all NFL rookies with 388 total snaps on special teams.

A SMALL SCHOOL STANDOUT AND FAST FOOD STAR

Gardeck's path to the NFL didn't run through a blue-chip college. Following high school, he attended Division II West Virginia State University for three seasons before spending his final college season at Sioux Falls as a graduate transfer. He was a standout in college though.

He recorded 345 tackles, 32.0 sacks, 57.5 tackles for loss, nine forced fumbles, two fumble recoveries in four seasons and was named to five Division II All-America teams as a senior in 2017.

He kept himself busy off the field during his college days as well. He earned a degree from West Virginia State (Gardeck is currently studying for a Masters of Business Administration degree) while also working at McDonald's. He started out on the grill crew but "worked his way up" to the assembly table and fryars. "It feels weird saying it was a good fit, but I had a blast there," he said. "I loved it. I loved my coworkers.

ALL-PRO HOPKINS HAPPY FOR HIS TRAINING PARTNER Following the win over the Jets, WR DeAndre Hopkins spoke of how happy he was to see Gardeck's hard work paying off. "I rehabbed and trained with Dennis this offseason before I came here and I saw the work that he put in. I got to see the work he put in behind the scenes and for him to go in do what he did today. I knew he was going to give his all and it resulted in two sacks. That is what you look for in a guy like that. It gives the team motivation.

FOLLOWING UP WITH ANOTHER STRONG SHOWING IN WEEK 6

In last week's Monday night victory at Dallas, Gardeck again saw limited action on defense but - again - he made his presence felt when he was in. In 16 defensive snaps, he had a tackle, a QB pressure and a QB hit. He nearly took down Andy Dalton in the Dallas end zone for a sack but the QB got the ball out just before going down. In 26 total defensive snaps the last two games, Gardeck has three tackles, 2.0 sacks, three QB hits and two tackles for loss.

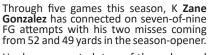
SPECIAL TEAMS COMES UP BIG IN 2020

In their first six games this season, the Cardinals have benefitted from big plays on special teams:

• Third-year LB Ezekiel Turner – a PFWA All-Rookie pick as a special teamer in 2018 – made one of the biggest plays of the game in Arizona's Week 1 win over San Francisco. He set up the Cardinals first TD of the game in the first quarter when he blocked a 49ers punt, which was recovered by LB Dennis Gardeck and returned to the SF 10-yard line. It was the Cardinals first blocked punt since the 2018 season finale, which was also recovered by Gardeck for a TD.



- K Zane Gonzalez connected on a 56-yard FG just prior to halftime against San Francisco. It was the longest FG of his career and tied for the fourth-longest FG in franchise history.
- LS Aaron Brewer now in his ninth NFL season and playing in his 119th career game in Week 2 – recovered the first fumble of his career in the first quarter. Covering a punt return, Brewer jumped on a ball forced loose by TE Darrell Daniels at the Washington 40-yard line. Six plays later QB Kyler Murray scored on a 14-yard TD run to give Arizona a 14-0 lead.
- In the fourth quarter of the Cardinals Week 5 games against the Jets, CB Kevin Peterson recovered a muffed punt near the Cardinals goal line, setting up a six-play, 96-yard TD drive on Arizona's next possession.



He has converted two-of-three beyond 50 yards, including a 54-yard FG in Week 3 against the Lions and a career-long 56-yarder in Week 1 against the 49ers.

In franchise history, just three made FGs have covered more ground than his 56vard FG against San Francisco.

Franchise Record - Longest FG (All-Time)

<u>Rnk</u>	Player	Dist	<u>Opponent</u>	
1	Jay Feely	61	10/14/12 vs. Buffalo	
2	Chandler Catanzaro	60	9/25/16 at Buffalo	
3	Phil Dawson	57	11/26/17 vs. Jacksonville	
1 2 3 4t	Zane Gonzalez	56	9/13/20 @ San Francisco	
4t	Chandler Catanzaro	56	12/11/16 @ Miami	

9/13/20 @ San Francisco 12/11/16 @ Miami

31 FGs, which ranked fourth in the NFL last season and marked the third-

KICKING HIS WAY TO THE TOP

A CAREER YEAR FOR GONZALEZ In 2019, Gonzalez had the best year of his career – and one of the best seasons by a kicker in team history – earning Pro Bowl alternate status. The NFC "Special Teams Player of the Month" for October, <u>Gonzalez made</u>

<u>highest total in team history.</u>				
 Harrison Butker (KC) Josh Lambo (Jax) Wil Lutz (NO) Zane Gonzalez (AZ) 	D19) France FGs Rnk 34 1 33 2 32 3 31 4t 29 4t	hise Record – FGs Made (Se <u>Player (Year)</u> Neil Rackers (2005) Phil Dawson (2017) Zane Gonzalez (2019) Jay Feely (2013) Greg Davis (1995)	FGs 40 32 31 30 30	
Gonzalez (31 FGs; 34 PATs) ranked fourth in the NFL and tied for third in franchise history with 127 points in 2019. NFL Leaders – Total Points (2019) Franchise Record – Points (Season) Rnk Player (Team) Pts Rnk Player (Year) Pts				

	cuucis ioturi onits	(2015)	- runc		
Rnk	<u>Player (Team)</u>	Pts	Rnk	Player (Year)	Pts
1	Harrison Butker (KC)	147	1	Neil Rackers (2005)	140
2	Wil Lutz (NO)	144	2	Chandler Catanzaro (2015)	137
3	Justin Tucker (Bal)	141	3t	Zane Gonzalez (2019)	127
4	Zane Gonzalez (AZ)	127	3t	Jay Feely (2013)	127
5	Matt Gay (TB)	124	5	David Johnson (2016)	122

LEE STILL ON TOP OF HIS GAME

Now in his 17th NFL season - and fourth with the Cardinals - P Andy Lee is still one of the league's most productive punters. Last season, his 47.8-yard gross punting average ranked second in the NFL.

NFL Leaders – Gross Punting Average (2019)

Rnk	Player (Team)	Punts	Avg.
1	Tress Way (Was)	79	49.6
2	Andy Lee (AZ)	61	47.8
3	Johnny Hekker (LAR)	66	47.4
4	Brett Kern (Ten)	78	47.1
5	Ty Long (LAC)	48	47.0

<u>Lee has finished in the top-10 in punting average in 13 of his first 16 NFL seasons.</u> That includes ranking seventh (2017), first (2018) and second (2019) in punting average while with the Cardinals.

A LEADER IN ARIZONA Since joining the Cardinals in 2017, Lee ranks third in the NFL with a 47.7yard gross punting average.

NFL Leaders – Gross Punting Average (2017-20)

<u>Rnk</u>	Player (Team)	Punts	Ävg.
1	Brett Kern (Ten)	241	47.9
2	Cameron Johnston (Phi)	159	47.8
3	Andy Lee (AZ)	266	47.5
4	Johnny Hekker (LAR)	195	47.4
5	Michael Dickson (Sea)	174	47.1

REWRITING THE RECORDS BOOKS

His first three seasons in Arizona resulted in the three highest single-season punting averages in franchise history. In 2018, he led the NFL with a single-season franchise-record 48.6-yard gross punting average.

Franchise Record – Gross Punting Average (Season) <u>Rr</u> 1

		GI0331	arreiting /
nk	Player (Se	ason)	Avg.
	Andy Lee	(2018)	48.6
	Andy Lee	(2019)	47.8
	Andy Lee	(2017)	47.3
	Ben Graha	m (2009)	47.0
		udil (2012)	46.5





2

3

4

KINGSBURY TURNS OFFENSE AROUND IN 2019

URRA

Under first-year head coach Kliff Kingsbury, the Cardinals offense in 2019 displayed a dramatic improvement from 2018, including a 60.4% jump in points scored and a 91.7% increase in the total number of scoring drives.

Below are a few highlights of what the Arizona offense accomplished in 2019 as compared to 2018:

- --Went from #32 in scoring to #16
- --Went from #32 in scoring drives to #9(t)
- --Went from #32 in rush yds/game to #30 --Went from #32 in rush yds/game to #10 --Went from #32 in rushing avg. to #2 --Went from #27 in rushing TDs to #7(t) --Averaged 100 total yards/game more

	-		
Cardinals Offensive Statis			
<u>Statistic</u>	2018	2019	<u>% Improvement</u>
Touchdowns	27	38	40.7
Scoring Drives	36	69	91.7
Total Points	225	361	60.4
First Downs	239	314	31.4
Total Yards/Game	241.6	341.7	41.4
Passing Yards/Game	157.7	217.3	37.8
Rushing Yards/Game	83.9	124.4	49.2
Rushing Avg.	3.78	5.03	33.1
Rushing TDs	9	18	100.0
Field Goals Made	12	31	158.3
Turnovers	28	18	55.6
Games w/20+ Points	3	11	266.7
Games w/25+ Points	1	9	800.0
Games w/ 3+ TDs	2	8	300.0
Games w/20+ 1st Downs	3	10	233.3
Games w/100+ Rush Yds	5	10	100.0

OFFENSIVE HIGHLIGHTS IN 2019

Posted 400+ net yards in a game five times in 2019 after totaling 400+ net yards just once over the previous two seasons combined (2017-18).

• Scored 25+ points in game nine times, including eight times in the final 12 games. From the beginning of October (Week 5) through the end of the sea-son, only New Orleans (10), San Francisco (9) and Baltimore (9) scored 25+ points in more games than the Cardinals (8).

• Arizona's seven games without a turnover in 2019 were the most in a season in franchise history.

• Arizona averaged a franchise record 5.03 yards per rush attempt as a team in 2019 after rushing for 1,990 yards and 18 TDs on 396 attempts. The Cardinals 1,990 rushing yards were the most in a season since 1988 (2,027), the team's first in Arizona.

• 2019 marked just the sixth time in franchise history (2016, 1984, 1975, 1949, 1948) the Cardinals had at least 20 passing TDs and 18 rushing TDs in a season.

• The Cardinals rushed for 200+ yards in a game three times in 2019. It is the first time since 1983 (3x) that Arizona had 200+ rushing yards in at least three games.

• In Week 5 at Cincinnati, the Cardinals posted 500+ net yards and 250+ rushing yards in a game for the first time since 1960.

TURNOVER-FREE FOOTBALL

The Cardinals went without a turnover in seven games last season, a franchise record despite a rookie starting all 16 games at OB.

Franchise Record – Games w/o a Turnover Dwk Voor

Rnk	Year	Games
1	2019	7
2t	2016	6
2t	2015	6
2t	1974	6
5t	2014	5
5t	2008	5

GI

Only Green Bay (9) and New Orleans (8) posted more games without turning the ball over than Árizona last season.

NFL Leaders - Games w/o a Turnover (2019) mes

<u>Rnk</u>	<u>Team</u>	Gar
1	Green Bay	9
2	New Orleans	8
3t	Arizona	7
3t	Buffalo	7
3t	Baltimore	7

The Cardinals committed just 18 total turnovers in 2019. There have only been three seasons in franchise history in which Arizona turned the ball over fewer times than it did last season: 1982 (16), 2014 (17) and 1974 (17).

KINGSBURY'S RECORD-BREAKING RUN GAME

When Arizona hired Kingsbury in 2019, much of the talk surrounding the hire in-volved the former Texas-Tech head coach implementing a pass-heavy "Air-Raid" system in the desert.

Although the passing offense made significant strides in 2019, it was the rushing attack that showed the biggest improvement last season.

After finishing #32 in the NFL in both rush-ing yards and rushing average in 2018, the Cardinals finished the 2019 season having averaged over 5.0 yards per rush attempt as a team for the first time in franchise history. Arizona averaged a franchise-record 5.03 yards per rush attempt last season (1,990 yards & 18 TDs on 396 attempts).

The previous record for team rushing average (4.87) was established in 1960.

Franchise Record – Team Rushing Avg. (Season)

Rnk	Year	Avg.	Yds	Aťt
1	2019	5.03	1,990	396
2	1960	4.87	2,356	484
3	1948	4.82	2,560	531
4	1985	4.73	1,974	417
5	1979	4.66	1,998	429

Arizona's 5.03-yard rushing average ranked second in the NFL in 2019.

NFL Leaders – Team Rushing Avg. (2019)				
Rnk	Team	Avg.	Yds	Att
1	Baltimore	5.53	3,296	596
2	Arizona	5.03	1,990	396
3	Tennessee	5.00	2,223	445
4	Cleveland	4.84	1,901	393
5	Dallas	4.80	2,153	449

The Cardinals 1,990 rushing yards in 2019 represent the team's highest total since rushing for 2,027 yards in 1988, the year the team moved to Arizona.

The 2019 season marked the first time since 1984 (2,008 yards; 21 TDs) that the Cardinals rushed for at least 1,900 yards and 18 TDs in a season.

After having the #32 ranked rushing attack in 2018, the Cardinals had the #10 ranked rushing attack in 2019, averaging 124.4 yards per game. It marked just the second time in the last 35 years (#8 in 2015) that the Cardinals ranked in the top-10 in rushing yards per game

NFL Leaders - Rushing Yards/Game (2019)

	.eauers – Rusiin	
Rnk	Team	Yds/0
1	Baltimore	206.0
2 3	San Francisco	144.1
	Tennessee	138.9
4	Seattle	137.5
5	Dallas	134.6
6	Minnesota	133.3
7	Indianapolis	133.1
8	Buffalo	128.4
9	Houston	125.6
10	Arizona	124.4

200 YARDS IN A GAME - THREE TIMES

Arizona rushed for 200+ yards in a game three times in 2019: 266 @ Cincinnati in Week 5; 226 vs. Cleveland in Week 15; 253 @ Seattle in Week 16. It was the first time since 1983 (3x) that the Cardinals had 200+ rushing yards in at least three games in a season.

POINTS BY THE BUNCH

After scoring 25+ points in a game just once **Kingsbury**'s offense posted 25+ points in a game nine times last season, doing so eight times in the final 12 games.

Arizona's nine games with 25+ points in 2019 tied for the sixth-best total in the NFL.

Ν 25+ Points (2019) <u>R</u> 11 iames 2

IFL L	eaders - Games	w/ 2
<u>nk</u> t	Team	Ga
t	Baltimore	12
t	New Orleans	12
t	Kansas City	10
t t	Seattle	10
	San Francisco	10
t	Arizona	9
t	L.A. Rams	9
t	Minnesota	9
t	Tampa Bay	9
Ot	New England	8
Ot	Tennessee	9 9 9 9 9 8 8 8 8
Ot	Dallas	8



Over the final three months of last season (Weeks 5-17), only New Orleans (10), San Francisco (9) and Baltimore (9) scored 25+ points in more games than the Cardinals (8).



133366666

CARDINALS COVID-19 RELIEF EFFORTS (TEAM INITIATIVES)

Since the COVID-19 pandemic hit the country earlier this year the effects of the outbreak have reached every corner of the U.S. and has had a devastating impact on citizens and businesses across the nation. The Cardinals organization – along with the players and staff – immediately mobilized to donate time, money and other resources throughout Arizona to assist the individuals, businesses, schools, frontline health care personnel and other organizations that have been so greatly affected by the crisis.

\$1 MILLION FOUNDING CONTRIBUTION TO THE AZ CORONAVIRUS RELIEF FUND

On March 24, the Cardinals made a \$1 million founding contribution to the AZ Coronavirus Relief Fund. As part of the Arizona Together initiative launched earlier that day by Governor Doug Ducey, the fund was set upestablished to provide financial support to organizations working to mitigate the impacts of COVID-19 in Arizona. Initially, it focused on the following immediate needs:

• Funding of Personal Protective Equipment (PPE) for frontline medical personnel.

Non-profit organizations that support the most vulnerable Arizonans through food banks, homeless shelters, domestic violence facilities, and other services.

• Providing disadvantaged students with the technology necessary to transition to online learning.

"Like so many in our community, this unprecedented crisis has us asking what we can do to help and what might have the greatest impact," said Cardinals Owner **Michael Bidwill** said of the donation. "We are grateful for the creation of this relief fund, are proud to support its critically important mission and hope that others throughout the community can join this effort in whatever way that they are able. As a team, we will continue to work on additional ways to make a difference and know that as a community we will get through this challenging time together."

To assist local businesses during the crisis, the Cardinals made a \$100,000 donation to Local First Arizona, Arizona's Coronavirus Micro Grant Fund

MILLION MEALS DONATION TO LOCAL FOOD BANKS



In early April, the Cardinals and State Farm partnered on an historic initiative to address a pressing local need arising from the COVID-19 pandemic. The number of people seeking assistance from local food banks more than doubled as a result of the unparalleled crisis. Unfortunately, the number of donations to them decreased just as dramatically.

As part of their on-going commitment to improve the local community, State Farm and the Cardinals helped tackle the issue by donating over a million 1,000,000 meals that were distributed to five non-profit organizations throughout the Valley. The five groups involved in the "Million Meal" donation were:

- St. Mary's Food Bank
- St. Vincent DePaul
- United Food Bank
- Phoenix Rescue Mission
- Midwest Food Bank

ORGANIZATION LAUNCHES "CARDINALS CARRY-OUT" INITIATIVE TO ASSIST INDEPENDENT, LOCALLY OWNED RESTAURANTS



On April 13 the team launched "Cardinals Carry-out" - an unprecedented initiative with a dual purpose: assist independent, locally-owned restaurants hit hard by the coronavirus crisis and recognize those working on the front lines of the pandemic in the medical community, law enforcement and emergency services.

Cardinals players and fans nominated their favorite establishments for inclusion on the team's interactive statewide map and supported them with take-out business.

In the spirit of the NFL Draft, the team selected establishments from the map each day and purchased meals which were delivered to nurses, doctors, first responders and others who work daily to combat the impact of COVID-19.

When it was launched, the first 47 establishments on the map reflected the favorites of Cardinals players and staff as well as those near area hospitals suggested by Local First Arizona. Within the first week, over 800 restaurants throughout the state have been added based on recommendations from fans.

"It's great that a major sports team would put together such a thing that is community driven and helps restaurants navigate these tough times...we're kind of in survival mode but we're going to make it out," said **Chris Hove**, owner of Perfect Pear Bistro in Chandler which was recommended by defensive lineman **Zach Allen**.

HOSTING CRITICAL BLOOD DRIVES, DRIVE-THROUGH TESTING AND PPE DRIVES AT STATE FARM STADIUM One area hit particularly hard by the COVID-19 crisis was the local blood donation community,

One area hit particularly hard by the COVID-19 crisis was the local blood donation community, where the supply reached critically low levels during a crucial time in March. In a seven-day span between March 19 and March 26, nearly 200 blood drives in Arizona were cancelled, resulting in the loss of more than 5,000 blood donations for hospital patients.

To assist in meeting this direly pressing need, the Cardinals partnered with Dignity Health and Cigna to host a major one-day blood drive at State Farm Stadium. In conjunction with Scottsdalebased Vitalant (pronounced "vye-TAL-ent" and formerly known as United Blood Services) the event took place at State Farm Stadium on March 31. All donation slots for the drive were filled within hours of the event being announced.

The outpouring of support from the community resulted in two additional blood drives being scheduled at State Farm Stadium. On back-to-backs on April 7-8, in conjunction with the American Red Cross, the Cardinals partnered with Anheuser-Busch to host blood drives at State Farm Stadium and all donation slots were again filled.

On April 15, the Cardinals and Project C.U.R.E hosted a Personal Protective Equipment (PPE) drive at State Farm Stadium. The event was to help collect equipment for use by those in the local healthcare community including our protection face chields surgical marks. NPE marks along



healthcare community, including eye protection, face shields, surgical masks, N95 masks, gloves, shoe covers and hand sanitizer.

In May, the Cardinals and Dignity Health partnered to participate in the state's drive-through COVID-19 testing blitz by hosting events open to the public at State Farm Stadium.



CARDINALS COVID-19 RELIEF EFFORTS (PLAYER INITIATIVES)

KLIFF KINGSBURY – \$50,000 DONATION TO THE NAVAJO RELIEF FUND (NRF) The Native American population in Arizona was hit particularly hard by the COVID-19 outbreak and the Cardinals head coach was among the many who stepped up to help. In April, Kingsbury donated \$50,000 to the Navajo Relief Fund to assist one of the communities that was most affected – the Navajo Nation. The NRF was established to help with the shortage of healthy food, safe drinking water, healthcare and supply stores in remote reservation communities. During the pandemic, the fund served as urgent need in making available food, water and other basic supplies.

DEANDRE HOPKINS – \$150,000 DONATION TO THE ARIZONA CORONAVIRUS RELIEF FUND; #THEREALHEROES PROJECT It didn't take long for the All-Pro wideout to make a significant impact in Arizona. On

March 27, 2020 - just a week after being acquired by the Cardinals --- Hopkins announced a \$150,000 donation to the AZ Coronavirus Relief Fund, which was established to provide financial support to multiple organizations trying to deal with the impact of COVID-19. Money raised by Arizona Relief Fund goes to purchasing Personal Protective Equipment for medical personnel working with the coronavirus patients; supporting non-profits that aid the most vulnerable such as food banks, homeless shelters and domestic violence facilities; and providing technology for disadvantaged students needed for online learning.

Hopkins was among the sports stars who participated in a national project to recognize and celebrate health care workers for their efforts on the front lines of the coronavirus pandemic. "The Real Heroes Project" was a collaboration involving Hopkins and athletes from a combined 14 leagues. Others include New Orleans Saints QB Drew Brees, New York Yankees All-Star outfielder Aaron Judge, U.S. women's soccer stars Carli Lloyd and Alex Morgan, and Hockey Hall of Famer Wayne Gretzky. In the PSA – which was released on National Nurses Day - Hopkins recognized local nurse Tracy Thomas, an RN at Dignity Health St. Joseph's Hospital and Medical Center. She was selected in recognition of the incredible work she has done leading the COVID-19 Response



CHANDLER JONES – DONATED 150,000 MEALS TO FOOD BANKS IN ARIZONA AND NEW YORK In late March, the Cardinals All-Pro LB donated over 150,000 meals to food banks in both Arizona and his hometown of Endicott, NY to assist with families affected by the Coronavirus outbreak. Jones provided meals to St. Mary's Food Bank and Midwest Food Bank of Arizona while also donating to Mother Teresa's Cupboard through the Catholic Charities of Broome County in New York.

JORDAN HICKS --- \$100,000 TO IMPACT CHURCH COVID-19 RELIEF EFFORTS; ANIMAL ADOPTION INITIATIVE Following a career year on the field in his first season with Arizona, Hicks joined his wife, Ivana, to announce in April that they would match and donate up to \$100,000 to their church in Scottsdale -- Impact Church -- to assist single mothers during the pandemic. Those efforts included providing meals and helping cover rent and mortgage payments. Hicks' donation also helped facilitate a COVID-19 drive-through testing initiative at the church that saw over 500 people receive free tests.

Hicks and his wife also organized an animal adoption campaign in Austin that saw 260 animals adopted in under a week. The couple partnered with Austin (TX) Pets Alive to provide new pet owners with a care package that included a crate, pet food, treats, a leash and a toy.

KYLER MURRAY — \$25,000 DONATION TO GENYOUTH FOR ITS COVID-19 EMERGENCY SCHOOL NUTRITION FUND With schools across the country closed because of the coronavirus, the reigning NFL Offensive Rookie of the Year stepped up in April to help children who counted on school meals to be fed on a daily basis. He donated \$25,000 to GENYOUth for its COVID-19 Emergency School Nutrition Fund, which was established to provide resources that allowed school meal programs to continue despite school closures.

ISAIAH SIMMONS – DONATED 60,000 MEALS TO HARVEST COMPASSION CENTERS IN ARIZONA Within a week of becoming the #8 overall pick in the 2020 NFL Draft, the former Clemson star was already reaching out to help people in Arizona struggling as a result of the pandemic. Simmon's teamed up with the Cardinals and Bose to donate 60,000 meals to the Harvest Compassion Center for its facilities in Phoenix, Maryvale and Chandler. Harvest Compassion Center is a food and clothing bank dedicated to providing a hope-filled environment to the underserved in the greater Phoenix area. HCC locations offer free food, hygiene, baby, home and clothing items to the many Arizonans living below the poverty line.

Dre of the most prolific WRs in NFL history, Fitzgerald long ago set the standard for making an impact in the community – and those efforts continued duringto the COVID-19 outbreak. In late April, he teamed with Steak 44, Ocean 44 and Dominick's to deliver meals to healthcare workers all over the Valley. In addition to helping those who have gone above-and-beyond to serve the community during the pandemic, it also served as a very personal cause for Fitzgerald, who's late mother, Carol, was a nurse.

COREY PETERS – STARTED VIRTUAL BOOK CLUB FOR ARIZONA HIGH SCHOOL STUDENTS

A passionate advocate for reading, the Cardinals starting DT set up an in-person book club a few years ago. When the pandemic hit, forcing the closure of "The Corey Peterson Playbook" to help provide an educational outlet for all Arizona high school students during the COVID-19 crisis.

PATRICK PETERSON – DONATED TO ARIZONA FIRST RESPONDERS ON MEMORIAL DAY WEEKEND With Memorial Day occurring in the middle of the pandemic, the Cardinals All-Pro helped keep the spirit of the holiday when he teamed with Pit Boss Grills to donate grill products and gift cards to Arizona first responders. Peterson had his followers on social media nominate a first responder of their choice and he selected three winners on Memorial Day who each received a new top-of-the-line grill, grilling products and a gift card from Bashas supermarket.

DEVON KENNARD – DELIVERED MEALS TO FOUR VALLEY FIRE DEPARTMENTS; VIRTUAL HOSPITAL VISITS

In May, Arizona native – and Cardinals 2020 free agent signing – Kennard gave back to his hometown when he teamed with Salad and Go to provide dinner for firefighters at dour different fire stations in the Ahwatukee area.

Every year Cardinals players and staff make numerous visits to Phoenix Children's Hospital to lift the spirits of the children and their families in pediatric units. Due to COVID-19 and the resulting safety restrictions, those visits have taken a new form. In late August, Kennard became the first Cardinals player to take the controls of a telepresence robot in order to spend time with children at PCH. While Kennard was at training camp at State Farm Stadium, he was able to drive the robot through the halls of PCH and interact with children through a video monitor.

