WEEK 5 **GAME RELEASE #PHIvsAZ**

Dalton - Sr. Vice President, Media Relations Chris Melvin - Sr. Director, Media Relations Mike Helm - Sr. Manager, Media Relations Jeffrey Sanders - Manager, Corporate Communications Imani Suber - Media Relations Coordinato



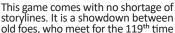
PHILADELPHIA EAGLES (4-0)

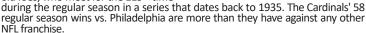
ARIZONA CARDINALS (2-2) State Farm Stadium | October 9, 2022 | 1:25 PM



THIS WEEK'S PREVIEW

The Cardinals challenging early-season gauntlet continues this week as they host the Philadelphia Eagles at State Farm Stadium on Sunday. It will mark the fourth game vs. a 2021 play-off team so far this season - and the Eagles enter the contest as the NFL's lone undefeated team.





Sunday's matchup marks the sixth regular season meeting between the two teams in the last 10 years. Including postseason, the Cardinals have won six of the last eight vs. Philadelphia and enter Sunday's contest having won five consecutive home games against the Eagles.

The most recent of those wins came in Week 15 of the 2020 season when Kyler Murray led the Cardinals to a 33-26 victory over the Eagles and then-rookie QB Jalen Hurts, who was making just his second NFL start. Both former University of Oklahoma QBs who hail from the state of Texas, Murray and Hurts have developed into two of the league's most exciting young signal-callers.

Although both Murray and Hurts both put up impressive numbers in that 2020 contest (each had 3 passing TDs and a rushing TD), Arizona's defense left its mark on Hurts. The Cardinals defense piled up six sacks in that game, including two by LB Dennis Gardeck.

After playing 123 games with the Eagles over nine seasons (2013-21), TE Zach Ertz will face his former team for the first time. One of the top pass catchers in franchise history, Ertz set Philadelphia's single-season record for receptions in 2018 (116) and ranks second all-time in career receptions (579). He also scored the gamewinning TD in the fourth quarter of the Eagles Super Bowl LII win vs. New England.

Next week the Cardinals are back on the road when they travel to face the division-rival Seahawks in Seattle

GAME RELEASE INDEX

rage	contents
2 3	Violet Bidwill's Legacy and the '47 Championship Team
3	Cardinals-Eagles Matchup Notes
4 5	Alternate Helmet / Crucial Catch
5	By The Numbers / What To Look For in Week 5 / NFL Schedule
6-8	Season Highlights / M. Brown / J. Watt / Z. Allen
9	Michael Bidwill / Steve Keim / Hard Knocks
10	State Farm Stadium / Bill Bidwill Into Ring of Honor / BetMGM Sportsbook
11	2021 Season Highlights
12-14	Kyler Murray Highlights
15	Zach Ertz Highlights
16	A.J. Green Highlights
17	James Conner / Marquise Brown / Rondale Moore
18-19	J.J. Watt Highlights
20	B. Baker / J. Thompson / M. Golden / I. Simmons / Z. Allen / B. Murphy
21	Special Teams Highlights / Matt Prater / Andy Lee

20-56 2022 Statistics / Rosters / Depth Chart / 2022 NFL Standings

ARIZONA CARDINALS - 2022 SCHEDULE **Regular Season**

<u>Date</u>	<u>Opponent</u>	<u>Location</u>	<u>AZ Time</u>
Sep. 11	KANSAS CITY	State Farm Stadium	L, 21-44
Sep. 18	@ Las Vegas	Allegiant Stadium	W, 29-23 (OT)
Sep. 25	L.A. RAMŠ	State Farm Stadium	L, 12-20
Oct. 2	@ Carolina	Bank of America Stadium	W, 26-16
Oct. 9	PHILADELPHIA	State Farm Stadium	1:25 PM
Oct. 16	@ Seattle*	Lumen Field	1:05 PM
Oct. 20	NEW ORLEANS#	State Farm Stadium	5:15 PM
Oct. 30	@ Minnesota*	U.S. Bank Stadium	10:00 AM
Nov. 6	SEATTLE*	State Farm Stadium	2:05 PM
Nov. 13	@ L.A. Rams*	SoFi Stadium	2:25 PM
Nov. 21	SAN FRANCISCO [^]	Estadio Azteca (Mexico City)	6:15 PM
Nov. 27	L.A. CHARGERS*	State Farm Stadium	2:05 PM
	-BYE-		
Dec. 12	NEW ENGLAND^	State Farm Stadium	6:15 PM
Dec. 18	@ Denver*	Empower Field at Mile High	2:05 PM
Dec. 25	TAMPA BAY>	State Farm Stadium	6:20 PM
Jan. 1	@ Atlanta*	Mercedes-Benz Stadium	11:00 AM
TBD	@ San Francisco*	Levi's Stadium	TBD

- # Prime Video Thursday Night Football ^ ESPN Monday Night Football
- > NBC Sunday Night Football
- Subject to flexible scheduling decisions

75TH ANNIVERSARY OF HISTORIC SEASON

The 2022 season marks the 75th anniversary of the Cardinals historic 1947 season. It was a year in which Violet Bidwill made history as the first female owner of an NFL team while guiding the Cardinals to an NFL Championship with a win over the Eagles.

--See page 2 for more information on Violet Bidwill and the '47 Championship Team--



THIS WEEK'S HIGHLIGHTS

- Under head coach Kliff Kingsbury, the Cardinals have never lost to a team from the NFC East. Arizona enters Sunday's game vs. Philadelphia with a 6-0 record vs. the NFC East dating back to 2019.
- There are currently three former Oklahoma QBs starting in the NFL: Kyler Murray, Baker Mayfield (Carolina) and Jalen Hurts (Philadelphia). Murray has a combined 4-0 record against Mayfield (3-0) and Hurts (1-0).
- When DL Zach Allen a star of last week's win at Carolina last faced the Eagles (Week 15 of 2020) he had 11 tackles, a sack, a tackle for loss, a QB hit and a pass defensed. He joined NE's Willie McGinest (12/20/03 at NY Jets) and TB's Warren Sapp (8/31/97 vs. SF) as the only NFL defensive lineman ever to have at least 11 tackles, a sack and a pass defensed in a game.

BROADCAST INFORMATION



Dago

Television: FOX / Play-By-Play: Chris Myers Analyst: Robert Smith Sideline: Jennifer Hale National Radio: Sports USA Radio / Play-By-Play: Larry Kahn Analyst: Doug Plank

Cardinals Radio: Arizona Sports 98.7 FM / Play-By-Play: Dave Pasch Analyst: Ron Wolfley Sideline: Paul Calvisi

Cardinals Spanish Radio: KHOV 105.1 FM / Play-By-Play: Luis Hernandez Analyst: Jose Romero



VIOLET BIDWILL TAKES THE REINS

The 2022 season marks the 75th anniversary of the Cardinals historic 1947 season. It was a year in which Violet Bidwill made league history and one that ultimately ended in the team winning an NFL Championship over the Eagles.

The Cardinals suffered a big loss when team owner **Charles W. Bidwill** - having just recently assembled his "Dream Backfield" with the unprecedented signing of All-American rupping heak Charlow Tring, passed awaying running back Charley Trippi - passed away in April. He had run the franchise since purchasing it in 1933 and was credited with pulling the team - and on a larger scale the NFL through the Great Depression.

THE NFL'S FIRST FEMALE OWNER

With the passing of Charles, his wife, Violet
Bidwill - while raising the couple's two teenage sons Stormy (18) and William (16) - took over as team owner. It was a historic moment, as she became the first female owner in NFL history and one of the first females to serve as a primary owner in professional sports.

"She was a wonderful person and was in a tough situation with losing her husband at a young age," Violet's grandson, current Cardinals owner **Michael Bidwill**, said. "She decided she would take over the family businesses."

"Things worked out well," then-team president Ray Benningsen said of the front office under Violet. "I ran the business end of it, (head coach) Jimmy (Conzelman) ran the team on the field and we both appreciated Vi's (Violet) counsel. I'll tell you one thing. She knew her football and she was a shrewd

"She didn't suffer fools, and she was right there in the meetings with the rest of the owners and held her own," said Michael Bidwill.

Violet Bidwill's first year of ownership saw the franchise win the NFL Champion-ship after defeating the Philadelphia Eagles 28-21 in the Championship Game.

MAKING HER MARK IN THE NFL

Born on January 10, 1900 in Red Bud, III, **Violet Bidwill** was raised by her mother, a waitress, following the death of her father when she was just four years old. Violet met Charles W. Bidwill - a popular Chicago sports figure and future Hall of Fame owner of the Cardinals - in the 1920s and the two were soon married. Even before Charles' death, Violet had a big impact on the Cardinals - and it would turn out the NFL as a whole.

"Why Don't You Sell The Team To Charley": In 1932, then-Cardinals owner Dr. David Jones and his wife were dinner guests of the Bidwills. Jones was

lamenting the state of his football franchise with Charley and Violet Bidwill, when Mrs. Bidwill asked Jones, "Why don't you sell the Cardinals to Charley?" In the following months, Charley Bidwill - who liked the idea but at the time was a Vice President with the Chicago Bears - and Jones negotiated cago Bears - and Jones Regulated on a price for the team. In 1933, Bidwill - after divesting himself of his Bears holdings - officially pur-chased the Chicago Cardinals for \$50,000 on October 24, 1933.



Violet Refuses To Sell: With both the Cardinals and Bears sharing the city of Chicago, Violet was approached repeatedly by various groups of business-men with lucrative offers to buy the team. Although quiet by nature, Violet was well-known for her business acumen. Long before the league came to dominate the sports landscape in America, she believed strongly in maintaining control of the Cardinals and in the future of the NFL. "She wouldn't say much," said former Cardinals treasurer Charley Shea, "but when you sat down to discuss a business matter with her, that's when you realized how much she knew.

Creating A Legacy Of Inclusion: As the first female owner in NFL history, Violet Bidwill forged her own path in a male dominated industry. Her experiences greatly influenced her sons, especially future owner Bill Bidwill. During his tenure as owner, Bill Bidwill became a pioneer in the hiring of women and minorities.

"She shaped my father's life in a very meaningful way," **Michael Bidwill** said of his late father. "He grew up with a female owner of the team and he didn't look at women any differently than men and he didn't look at color of skin or diversity, equity, or inclusion as anything besides normal. He was way ahead of his time. I think he was shaped by seeing a woman run a business in an overlighted wheel a prespective for society. exclusively male-run industry, except for her. He had a perspective for seeing people on their merit. And his imprint on me was clear and I've tried to continue that legacy, but it all started with Violet."

CARDS TAKE DOWN EAGLES IN TITLE GAME

NFL CHAMPIONSHIP GAME **CARDINALS 28. Eagles 21** December 28, 1947 – Comiskey Park (30,759)



Cardinals DT Stan Maudlin tackles Eagles HB Steve Van Buren for a loss in the first quarter of the '47 Championship Game.

The Cardinals had beaten the Eagles 45-21 during the regular season and had a strategy designed to exploit Philadelphia's 5-2-4 defense. The Cardinals led all the way, scoring a touchdown in every quarter. They held Philadelphia's Steve Van Buren, the league's leading rusher, to 26 yards on the ground while Chicago's Elmer Angsman gained a total of 159 yards on the ground. Angsman and Charley Trippi each scored a pair of TDs for the Cardinals - including three that covered 40+ yards (44, 70 and 75 yards).

Midway through the opening quarter, on an icy field, the Cardinals double-teamed the Eagles defensive guard and sent Trippi roaring up the middle. Since there was no middle linebacker in the Philadelphia defense, Trippi went 44 yards for the TD.

The Cardinals scored again in the second quarter on another quick opener through the Eagles defense, when Angsman scored on a 10-yard run. Just before the half, Eagles quarterback Tommy Thompson's 70-yard TD pass to Pat McHugh made the score 14-7 going into intermission.

Cardinals HB Elmer Angsman celebrates title with Bill Bidwill and Violet Bidwill.



The Cardinals offense stalled early in the third quarter and the Eagles hoped to climb back into the game, but a 75-yard punt return by Trippi made the score 21-7. A Van Buren 1-yard touchdown run cut the Cardinals lead to 21-14 with 0:08 left in the third but Angsman's 70-yard run in the fourth quarter put the Cardinals up 28-14. The Eagles responded with a one-yard Russ Craft TD run, cutting the Cardinals lead to just seven points with just under five minutes remaining in the fourth quarter. However, the Cardinals got the ball back and converted three first downs that covered 40 yards, consuming the remaining time on the clock and securing the Championship.

CARDS VS. EAGLES - AN 86 YEAR OLD RIVALRY

This week's game between the Cardinals and Eagles marks the 119th all-time regular season meeting between the two teams. The Cards lead the series 58-55-5. Arizona and Philadelphia have also met three times in the postseason - including in title games in 1947 and 1948 - with the Cardinals holding a 2-1 edge in those matchups.

The rivalry dates back to 1935, when the Cardinals defeated the Eagles 12-3 in front of 6,000 fans at Wrigley Field in Chicago in the first-ever meeting be-tween the teams. The Cardinals and Eagles met at least once every season between 1947 and 2001, including twice annually from 1970-01 as members of the NFC Fast.

The Cardinals 58 regular season wins vs. Philadelphia are more than they have against any other NFL franchise.

CARDS-EAGLES ALL-TIME SERIES OVERVIEW

- **Overall Regular Season Series: 58-55-5**
- **Overall Postseason Series: 2-1**
- Cardinals at home vs. PHI: 31-25-2
- First Meeting: 11/10/35 vs. PHI, W, 12-3

CARDINALS-EAGLES CONNECTIONS

EAGLES CONNECTIONS

Cardinals D-Line coach Matt Burke coached two seasons with the Eagles, first serving as a defensive assistant (2019) and then as run game coordinator/D-

Cardinals LBs coach Bill Davis served as the Eagles defensive coordinator from 2013-15.

Cardinals Director of Player Personnel Dru Grigson was a volunteer scout for the Eagles from 2005-06.

Cardinals Senior Vice President, Media Relations **Mark Dalton** is a West Chester, PA native and Temple University graduate. He was a member of the Eagles public relations staff from 1991-94.

Cardinals Senior Vice President, Business Development Steve Ryan was the Director of Corporate Sales for the Eagles for six seasons (1998-2003).

Mark Whipple, the father of Cardinals Co-Pass Game Coordinator Spencer Whipple, was an offensive assistant for the Eagles in 2008.

CARDINALS CONNECTIONS

Eagles TEs coach Jason Michael served in the same position with the Cardinals in 2018.

Eagles LB Haason Reddick was drafted by the Cardinals in the first round (13th overall) of the 2017 NFL Draft and appeared in all 64 games for the Cardinals between 2017-20.

PHILADELPHIA/PENNSYLVANIA CONNECTIONS

Cardinals OL Justin Pugh is a native of Holland, PA and attended Council Rock South (Holland) High School where he earned the Maxwell Award as a senior, presented to the Top 50 high school scholar-athletes in the tri-state area (Pennsylvania, New Jersey and Delaware).

PRO/COLLEGE CONNECTIONS

Cardinals CBs coach Greg Williams (2009-15) coached with Eagles Head Coach Nick Sirianni (2013-17), Offensive Coordinator Shane Steichen (2011-12, 2014-19), and TEs coach Jason Michael (2011-13) with the Chargers.

Cardinals Associate Head Coach/WRs **Shawn Jefferson** (2013-15) coached with Eagles Defensive Coordinator **Jonathan Gannon** (2012-13), Passing Game Coordinator **Kevin Patullo** (2014), D-line coach **Tracy Rocker** (2011-13), and TEs coach **Jason Michael** (2014-17) with the Titans.

Eagles DT Javon Hargrave (2016-19) and Cardinals RB James Conner (2017-20) played together in Pittsburgh.

Cardinals DL **Michael Dogbe** (2014-19) played with Eagles LB **Haason Reddick** (2012-16) and LB **Shaun Bradley** (2016-19) at Temple.

Eagles LB **Kyzir White** (2018-21) played with Cardinals TE **Stephen Anderson** (2019-21) and LB **Nick Vigil** (2020) with the Chargers.

Cardinals CB Marco Wilson (2017-20) and Eagles CB C.J. Gardner-Johnson (2016-18) were teammates for two seasons at Florida.


Eagles S K'Von Wallace (2016-19) played with Cardinals LB Isaiah Simmons (2016-19) and CB Trayvon Mullen (2016-18) at Clemson and won the College Football Playoff National Championship in 2018.

Cardinals LB Jesse Luketa played with Eagles CB Zech McPhearson and RB Miles Sanders for one season in 2018 at Penn State.

TOUCHDOWNS FEED MORE

The Ertz Family Foundation (Zach and Julie Ertz) and The Athletes' Corner thave teamed up again to fight hunger through the on-field performance of the Cardinals. The two foundations are running back their *Score More n' Feed* More initiative to help provide meals to Arizona food banks for every TD the Cardinals score this season.

Last year, the Score More n' Feed More initiative helped provide a total of 150,000 meals to food banks in Arizona. This year, Zach and Julie are personally raising the bar, by pledging to help provide 500,000 meals to food banks via the Score More n' Feed More initiative.



Score More n' Feed More launched in Week 3 and will last the duration of the 2022 season.

"Julie and I are proud to provide 500,000 meals this season with The Athletes" Corner," Ertz said of the initiative. "We are passionate about doing all we can to support the children and families who are affected by food insecurity in our home state of Arizona, and we are excited to support as many people as possible.

The 2022 season is the third in which the Ertz Family Foundation has partnered with The Athletes' Corner to help fight hunger. In the first two years of the program, the partnership resulted in a total of 1.4 million meals being provided to families in need with the help of Feeding America.

The Ertz Family Foundation and The Athletes' Corner have a goal to help provide over 1 million meals this season through the initiative.

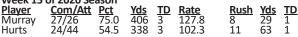
MURRAY AND HURTS MEET AGAIN

SOONERS

Sunday's game between the Cardinals and Eagles will be the second meeting between Arizona QB Kyler Murray and Philadelphia QB Jalen Hurts.

Both former Oklahoma signal-callers, Murray and Hurts first faced each other in Week 15 of 2020 when Murray led the Cardinals to a 33-26 victory in Hurts' second NFL start. The game was a shootout in which the two combined for 836 total yards and 8 TDs.

Cardinals vs. Eagles Week 15 of 2020 Season



MURRAY AND HURTS TAKE SIMILAR PATHS TO NFL

Both QBs played high school football in Texas. Murray led Allen High School (near Dallas) to a perfect 43-0 record and earned National Player of the Year honors from Gatorade, Parade and USA Today. Hurts was ESPN's top-ranked dual-threat QB in the state at Channelview High School (near Houston).

After beginning their college careers elsewhere, both had breakout campaigns at Oklahoma before entering the NFL draft in back-to-back seasons. In 2018, Murray won the Heisman Trophy before being selected #1 overall by the Cardinals. In 2019, Hurts finished as the runner-up for the Heisman Trophy and was then taken in the second round (53rd overall) by Philadelphia in the 2020 NFL Draft.

MURRAY LOOKS TO IMPROVE TO 5-0 VS. FELLOW SOONER QBS Murray is a combined 4-0 against former Oklahoma QBs Baker Mayfield (3-0) and Jalen Hurts (1-0) during his NFL career.

Murray inherited his starting job at Oklahoma in 2018 following the departure Mayfield. He then passed the starting job to Hurts after leaving for the NFL in 2019.

Murray's Career Games vs. Mayfield and Hurts

Opponent (QB)	Com/Att	Pct	Yds	TD	Rate	Rush	Yds	TD
vs. Car, 2022 (Mayfield)	23/32	71.9	207	2	96.7	12	26	1
vs. Cle, 2021 (Mayfield)	20/30	66.7	229	4	129.0	7	6	0
vs. Phi, 2020 (Hurts)	27/36	75.0	406	3	127.8	8	29	1
vs. Cle, 2019 (Mayfield)	19/25	76.0	219	1	98.6	8	56	0
Totals	89/123	72.4	1,061	10	115.3	35	117	2

A YEAR LATER - ERTZ FACES THE EAGLES

On Sunday - exactly 360 days after the Cardinals acquired him in a trade with the Philadelphia Eagles - TE **Zach Ertz** will face his former team for the first time.

Ertz played 123 games over nine seasons (2013-21) with Philadelphia, who selected him in the second round (35th overall) in the 2013 NFL Draft. A three-time Pro Bowl selection (2017-19) and 2018 All-Pro, Ertz totaled E70 reception for 673-874 and 32 The second 2019 and 2018 All-Pro taled 579 receptions for 6,267 yards and 38 TDs with the Eagles. He also played in seven postseason games, catching 33 passes for 360 yards and two TDs.

Some highlights from Ertz's tenure with the Eagles:

 Caught the game-winning TD in Super Bowl LII that gave the Eagles a 38-33 lead with just over two minutes left in regulation.

• Set the NFL single-season record for receptions by a TE with 116 catches in 2018. His 116 catches that season remain an Eagles single-season record.

• His 579 receptions rank second on the Eagles all-time receptions list behind only Hall of Famer Harold Carmichael (589).

• His 6,267 receiving yards rank fifth on the Eagles all-time list behind Carmichael (8,978), Pete Retzlaff (7,412), DeSean Jackson (6,512) and Mike Quick (6,464).

ZACH AND JULIE PROVIDE A HELPING HAND

Ertz and his wife, Julie, continue to have strong ties to Philadelphia through the Ertz Family Foundation, which launched in 2018.

A cornerstone program of the foundation is the House of Hope project. In partnership with Grace Peace Community Fellowship in Philadelphia, the House of Hope was the renovation of a building adjacent to the church that provides area youth a safe place to receive career support, Wi-Fi access, healthy food options, employment support, and financial literacy.

Through their foundation, Zach and Julie also raised funds for numerous area food banks and local char-

ities through their annual Ertz Par-Tee Golf Tournament and Reception, the City of Love Auction Fundraiser and the Score More n' Feed More initiative.



CRUCIAL CATCH: INTERCEPT CANCER

For the 14th consecutive year, the National Football League (NFL) and the American Cancer Society (ACS) are working together to support the fight against cancer through "Crucial Catch: Intercept Cancer.



The initiative, which kicked off in Week 4 and continues through Week 6, addresses early detection and risk reduction efforts across multiple types of

Since its inception, Crucial Catch has placed an emphasis on getting screened and catching cancer early when it may be easier to treat. New this year, through funding provided by the NFL as part of the Crucial Catch initiative, fans and members of the NFL Family will be able to easily find their nearest cancer screening center and additional screening resources at NFL.com/CrucialCatch or by texting "CATCH" to 635635. The site also provides resources for fans to determine the type of cancer screening they need, a cancer hotline and a 24hour chat for anyone who needs their screening questions answered.

The NFL has funded the American Cancer Society's Community Health Advocates Implementation Nationwide Grants for Empowerment and Equity (CHANGE) grants since 2012, which have contributed to more than 600,000 screenings in under-resourced communities and reached more than 1.3 million individuals through education, screening reminders and patient navigation. Some of the services provided this season include providing funding for mobile mammograms, expanding screening services to the uninsured and operations outside of normal business hours, plus rides to those experiencing transportation barriers.

CARDS HOST EAGLES IN CRUCIAL CATCH GAME

All 32 NFL teams are dedicating one home game during the month of October as their official Crucial Catch game. The Cardinals will host their Crucial Catch game presented by Cigna this week when the team faces the Eagles.

NFL-issued *Crucial Catch* gameday apparel will feature a multi-colored logo representing all cancers. New Era and Nike have created newly designed *Cru*cial Catch gear, highlighting the NFL's commitment to drawing awareness to and supporting multiple cancer prevention efforts. Fans can purchase NFLlicensed Crucial Catch apparel on NFLShop.com.

At halftime of Sunday's game, Cigna employees and guests along with 125 other cancer survivors and "previvors" will be honored and perform in the halftime show with the Arizona Cardinals cheerleaders.

CRUCIAL CATCH COMMUNITY EVENT

On Tuesday (10/4), the Cardinals hosted a group of 20 cancer survivors from the American Cancer Society and Cigna for an exclusive Paint N' Sip night at Mini Social in recognition of the NFL's Crucial Catch initiative.

Cardinals LBs Zaven Collins, Dennis Gardeck, Markus Golden and Jesse Luketa, OL Rodney Hudson, DL Michael Dogbe, team staff and invited guests from the American Cancer Society and Cigna will be in attendance to paint, sip wine and interact with cancer survivors and caregivers throughout the night.

CONNER IS CLOSE TO THE CAUSE

Pro Bowl RB James Conner is in his second season with the Cardinals in 2021 following a four-year run with the Pittsburgh Steelers.

Years before his NFL career began, Conner's life - and football future - received a major scare when he was diagnosed with Hodgkin's Lymphoma in 2015.

Conner was coming off a remarkable sophomore season at the University of Pittsburgh where he earned 1st-team All-American, 1stteam All-ACC and ACC Player of the



Year honors after rushing for 1,765 yards and 26 TDs on 298 carries. His 26 TDs set an ACC single-season record.

However, just eight carries into his junior season Conner tore his MCL in the season-opener. It was during rehab that the injury helped save his life.

While rehabbing Conner began experiencing excessive fatigue and couldn't sleep, leading doctors to perform a chest x-ray that revealed the tumors around his heart. "The doctor told me I had about a week left," Conner said. "He said, 'You got about a week.' If you didn't get this treated, you had about a week at the rate it was growing." about a week at the rate it was growing.

While still rehabbing his knee, Conner endured 12 rounds of chemotherapy and on May 23, 2016 he announced that he was cancer free. He returned to Pitt for his senior season and was drafted by the Steelers in the third round of the 2017 NFL draft.

2022 SEASON STATISTICS

Statistic Points Scored/Game Points Allowed/Game TDs Scored TDs Allowed Rushing TDs Passing TDs Return TDs Rushing TDs Allowed Passing TDs Allowed Return TDs Allowed Return TDs Allowed Sacked/Yards Lost Fumbles/Lost Field Goals Made Total Yards/Game Opp. Total Yards/Game Rushing Yards/Game Popp. Rushing Yards/Game Popp. Passing Yards/Game Opp. Passing Yards/Game Opp. Passing Yards/Game Turnover Ratio Average Time of Possession	AZ 22.0 25.8 10 12 4 5 1 3 8 1 7/53 6/0 6/6 349.5 342.8 112.0 87.0 237.5 255.8 +4 32:42		PHI 28.8 17.8 15 10 10 4 1 4 5 1 9/39 3/0 4/5 435.5 277.3 165.3 100.3 270.3 177.0 +8 33:41	Rank 4 t-9 t-3 t-14 1 t-21 t-3 t-12 t-18 t-18 t-18 t-1 t-26 2 3 5 9 6 7 1 3
--	--	--	---	--

ALTERNATE HELMET RETURNS FOR WEEK 5

After debuting their new alternate helmet in a nationally televised preseason matchup vs. the Ravens, the Cardinals will sport them for the first time in the regular season when they host the Philadelphia Eagles on Sunday.

The alternate helmet has a shiny, gloss black shell with red flecks as well as a black facemask. It features iridescent chrome decals with a gradient screen of the team's Cardinal head logo as well as front and back bumpers displaying "ARIZONA" in black type.

Sunday's contest vs. Philadelphia is the first of two regular season games in which the team will wear the alternate helmet.

Games in Alternate Helmet (2022) **Date Opponent** vs. Baltimore vs. Philadelphia vs. New Orleans

For this week's matchup vs. Philadelphia, the alternate helmet will accompany the

team's alternate black jersey. For the Week 7 clash with New Orleans, the Cardinals will wear the alternate helmet with their Color Rush uniform



CARDS JOIN INTERNATIONAL FLAG INITIATIVE

The Cardinals are participating in the NFL's International Flag Decal initiative that allows players from across the league to wear an international flag decal alongside the American flag decal on their helmets in Weeks 4-5 of the 2022 season to celebrate players nationalities and heritage.

There are 10 Cardinals players - representing eight different countries participating: Kyler Murray (South Korea), Will Hernandez and Max Garcia (Mexico), Marco Wilson (Puerto Rico), Leki Fotu (Tonga), Michael Dogbe and Victor Dimukeje (Nigeria), Tanner Vallejo (Ecuador), Jesse Luketa (Canada) and Bernhard Seikovits

"I'm proud to play with the flag of South Korea on my helmet," said Kyler Murray. "It's a great way to honor my mom, honor my heritage and highlight the diverse backgrounds that make up the NFL."

Participating Cardinals players began wearing their new international flag decals on their helmets at practice last week and will continue to showcase their respective flag through this week's game vs. the Philadelphia Eagles at State Farm Stadium.

There are over 200 athletes, coaches and executives across the NFL representing more than 50 nations in the player-led initiative that will help support the growth of football around the world. Athletes can choose to wear the flag of an international nation if they lived in that country for two years or more, or have a parent or grandparent who were born there.

BY THE NUMBERS

1947
Year in which former Cardinals owner Violet Bidwill became the first female owner of an NFL team and one of the first females to serve as a primary owner in professional sports. The 2022 season marks the 75th anniversary of the historic season which also ended in an NFL championship for the Cardinals after they defeated the Eagles in the title game.

Arizona's record against teams from the NFC East under head coach Kliff Kingsbury. The Cardinals were 1-0 vs. the NFC East in 2019, 4-0 in 2020 and 1-0 in 2021.

Regular season wins for the Cardinals in their all-time series against the Eagles, which dates back to 1935. Arizona has more wins against Philadelphia than any other NFL franchise.

Receptions for TE Zach Ertz during his time with the Eagles. He left Philadel-phia ranked second on the franchise all-time receptions list behind only Hall of Famer Harold Carmichael (589). Ertz set the Eagles single-season receptions record with 116 catches in 2018.

Kyler Murray's record in head-to-head matchups vs. the other two former Oklahoma QBs currently in the NFL. He has a 3-0 record vs. Baker Mayfield and a 1-0 record vs. Jalen Hurts.

Total TDs for Murray (4) and Hurts (4) in their only meeting (Week 15 of the 2020 season). Both players threw for three TDs and rushed for another.

Cardinals record on the road dating back to 2021. Arizona has the best road record in the NFL during that span.

Cardinals record on the road in the last three seasons (2020-22). Only Kansas City (.789) has a higher road winning percentage than Arizona (.737) during that span.

Turnovers for the Cardinals this season. That is tied with Philadelphia and Dallas for the fewest in the NFL.

Turnovers for the Cardinals in 53 games under head coach Kliff Kingsbury. Dating back to 2019, only two teams have fewer: Packers (44) and Saints (54).

Fumbles lost by the Cardinals under Kingsbury. That is the fewest in the NFL dating back to 2019.

Receptions for WR Marquise Brown this season. He ranks fourth in the NFL in receptions in 2022 while also eighth in the NFL in receiving yards (339). Brown has never finished a season in the top-10 in either category.

Combined passes defensed for DL Zach Allen (4) and DL J.J. Watt (3) this season. They are both among just seven NFL D-Linemen with at least three passes defensed in 2022. Allen is tied with Carolina's Derrick Brown for the NFL lead among D-Linemen.

QB hits for DL Zach Allen in 36 career games. Half of those (14) have come in his last nine games played.

Tackles for Allen in his only career game vs. the Eagles (Week 15 of 2020). He finished the game with 11 tackles, a sack, a tackle for loss and a pass defensed. Allen joined New England's Willie McGinest (12/20/03 at NYI) and Tampa Bay's Warren Sapp (8/31/97 vs. SF) as the only NFL D-Linemen ever to have at least 11 tackles, a sack and a pass defensed in a game.

Tackles for second-year LB Zaven Collins this season. He has more tackles in four games this season than he had in 17 games as a rookie in 2021 (25).

Interceptions for S Jalen Thompson in his last 12 games played.

Tackles for S Budda Baker this season. Only three safeties have more in 2022: Jonathan Owens (42), Mike Edwards (34) and Donovan Wilson (33).

Players in the NFL this season that have both an INT and a sack in the same game. That group includes LB Dennis Gardeck, who accomplished the feat last week in Carolina. His INT was the first of his NFL career and his first since his sophomore year at West Virginia State in 2015.

WHAT TO LOOK FOR IN WEEK 5

WITH A WIN THIS WEEK...

- The Cardinals would improve to 7-0 against teams from the NFC East under head coach Kliff Kingsbury.
- Arizona would push its home winning streak vs. the Eagles to six straight (including postseason).
- The Cardinals would improve to 7-2 in its last nine games vs. Philadelphia (including postseason).

MILESTONES WITHIN REACH

TE Zach Ertz

- With 1 reception, Ertz would have at least one catch against all 32 NFL franchises in his career. He would join Gerald Everett as the only active TEs to have at least one catch against all 32 teams.
- With 6 receptions, Ertz (663) would pass Hall of Famer Ozzie Newsome (662) for eighth place on the NFL's all-time receptions list among TEs.

QB Kyler Murray

• With a passer rating of 120.0+, Murray would have 10 such performances in his career. That would tie Neil Lomax (10 times in 108 games) for the most games with a passer rating of 120.0+ in franchise history.

DL J.J. Watt

- With 1.0 sack, Watt would have 4.0 sacks in his last six regular season games played.
- With 1.0 sack, Eagles QB Jalen Hurts would become the 43rd different QB Watt has sacked in his career.
- With 2.0 sacks, Watt would have 5.0 sacks in his last six regular season games.

WR Marquise Brown

- With 7+ receptions, Brown would become just the third player in franchise history with 37+ receptions through the first five games of a season, joining DeAndre Hopkins (45 in 2020) and J.T. Smith (44 in 1989).
- With 100+ receiving yards, Brown would have 100+ yards in a game for the seventh time in his career and for the second time in five games with the Cardinals.

RB James Conner
With 2 TDs (of any kind), Conner would have 20 TDs in his first 20 games with the Cardinals.

LB Dennis Gardeck

• With 1.0 sack, Gardeck would have 3.0 sacks in his last two games vs. the Eagles (had 2.0 sacks of Jalen Hurts on 12/20/20).

WEEK 5 AROUND THE NFL

Thursday, October 6

Indianapolis Colts at Denver Broncos - 5:15 PM (Prime Video)

Sunday, October 9

New York Giants at Green Bay Packers - 6:30 AM (NFLN) - London Pittsburgh Steelers at Buffalo Bills - 10:00 AM (CBS)

Los Angeles Chargers at Cleveland Browns - 10:00 AM (CBS)

Houston Texans at Jacksonville Jaguars - 10:00 AM (CBS)

Chicago Bears at Minnesota Vikings - 10:00 AM (FOX)

Detroit Lions at New England Patriots - 10:00 AM (FOX)

Seattle Seahawks at New Orleans Saints - 10:00 AM (FOX)

Miami Dolphins at New York Jets - 10:00 AM (CBS)

Atlanta Falcons at Tampa Bay Buccaneers - 10:00 AM (FOX) Atlanta Falcons at Tampa Bay Buccaneers - 10:00 AM (FOX) Tennessee Titans at Washington Commanders - 10:00 AM (CBS) San Francisco 49ers at Carolina Panthers - 1:05 PM (CBS) Philadelphia Eagles at Arizona Cardinals - 1:25 PM (FOX) Dallas Cowboys at Los Angeles Rams - 1:25 PM (FOX) Cincinnati Bengals at Baltimore Ravens - 5:20 PM (NBC)

Monday, October 10

Las Vegas Raiders at Kansas City Chiefs - 5:15 PM (ESPN, ESPN Deportes)

KEEPING UP WITH THE CARDINALS

The Cardinals 2022 media guide can be found at the team's media site on NFL Online Media Guide (www.NFLOMG.com).

The all-encompassing media resource is updated continuously and will include the following:

- Traditional media guide information
- Player bios that feature career and seasons stats updated in real-time.
- Official league statistics from NFL GSIS
- Tweet-ready charts and stat grids that update in real time
- Customizable in-game reports
- Final game books and statistics
- Records and milestones tracked live
- Postgame quotes



up 26-10.

CARDS CONTINUE ROAD SUCCESS

After leading the NFL with a franchise single-season record eight road wins in 2021, Arizona started the 2022 season going 2-0 on the road. The latest win was last week's 26-16 victory over the Panthers in Carolina.

Following last week's win, Arizona now has an NFL-best 10-1 road record dating back to last season.

NFL Leaders Road Winning Percentage (2021-22) Win% <u>Rnk</u> Team Arizona W 10 .800 Dallas 8 2 3t 3t 8 3 L.A. Rams .727 8 .727Tampa Bay

Philadelphia

3t

With the win at Carolina, the Car-

.727

dinals also improved to 14-5 on the road over the last three seasons (2020-22). In that span, only Kansas City (.789) has a higher road winning percentages than Arizona (.737).

NFL Leaders – Road Winning Percentage (2020-22)

8 3

Rnk	Team	<u>Win%</u>	W	<u>L</u>
1	Kansas City	.789	15	4
2t	Arizona	.737	14	5
2t	Tampa Bay	.737	14	5
4t	New Orleans	.684	13	6
4t	Buffalo	.684	13	6

Of the Cardinals 14 road wins over the last three seasons (2020-22), an NFL-<u>high 11 have come by 10+ points.</u>

NFL Leaders - Road Wins of 10+ Points (2020-22)

<u>Team</u>	Wi
Arizona	11
Buffalo	9
Tampa Bay	8
Kansas City	7
New Orleans	7
Baltimore	7
Indianapolis	7
	Arizona Buffalo Tampa Bay Kansas City New Orleans Baltimore

A LONG-AWAITED WIN AT CAROLINA

Last week, the Cardinals earned their first road win vs. the Panthers since the 2008 postseason and their first regular season road win since 2002.

WEEK 2 WIN IN VEGAS WAS A WILD ONE

Arizona's Week 2 win at Las Vegas resulted in one of the biggest comeback wins in franchise history.

The Cardinals trailed 20-0 at halftime and came from behind to earn the OT victory. It marked just the fifth time in franchise history - and first time since 1999 - Arizona overcame a deficit of 20+ points to win a game.

The Cards 20-point comeback is the largest lead surrendered in Raiders history.

Franchise History - Biggest Comebacks

Rnk	Pts	Opponent	Comeback Notes
1	25	vs. Tampa Bay, 11/8/87	Trailed 28-3 entering the 4 th quarter
2	23	vs. San Francisco, 11/6/88	Trailed 23-0 in the 3 rd quarter
3t	21	at Philadelphia, 9/12/99	Trailed 21-0 after 1st quarter
3t	21	at L.A. Rams, 12/4/49	Trailed 24-3 in the 3 rd quarter
5	20	at Las Vegas, 9/18/22	Trailed 20-0 at halftime

ALLEN CONTINUES HIS RAPID ASCENT

DL **Zach Allen** had perhaps the best game of his career in the Cardinals victory over Carolina, *finishing with six tackles, a sack, a career-high three passes defensed, two QB hits and a tackle for loss.*

It was a rare performance for a player at his position. Prior to Allen, the last Cardinals defensive lineman to have at least three passes defensed in a single game was Andre Wadsworth (3) on 9/19/99 vs. Miami.

The performance vs. the Panthers was the continuation of Allen's ascension dating back to last season. Last week's game was the 36th of Allen's career. A look at his first 21 career games compared to his last 15:

Allen Comparison

First 21 Career Games vs. Last 15 Games 1st 21 2.0 Last 15 5.0 <u>Statistic</u> Sacks **QB** Hits 10 18 **Passes Defensed** 8 Tackles for Loss **Fumble Recoveries**

A few more facts about Allen's recent play:

- Thru 4 games in 2022, has tied his career high for passes defensed (4 in 2021)
- Of his 28 career QB hits, half (14) have come in his last 9 games played
- Has at least 2 QB hits in 6 of his last 9 games played
- Has 5 passes defensed in last 6 games, compared to 6 in his first 30 games

DEFENSE KEYS WIN AT CAROLINA

In the victory at Carolina last week, the Cardinals defense turned in its best overall performance of the season, not allowing an offensive TD until late <u>in the fourth quarter with Arizona</u>

Arizona's defense recorded season-highs in total takeaways (3) and INTs (2) and allowed seasonlows for:

Total Points (16) Offensive Points (9) First Downs (11) 3rd Down Percentage (20.0%) Total Net Yards (220) Rushing Yards (40) Net Passing Yards (180) Average Yards/Play (4.3) Time of Possession (21:25)



With the performance, the Cardinals joined the 49ers (9/28 vs. Seattle) as the only teams in the NFL this season to have held an opponent to 200 net passing yards or fewer and 40 rushing yards or fewer in a single game.

Of the Panthers 11 offensive drives on Sunday:

- 8 consisted of 5 plays or fewer 9 consisted of 1 first down or fewer
- 7 gained fewer than 10 net yards 1 covered more than 40 yards
- 5 consisted of 0 first downs
- 3 resulted in turnovers

With the Cardinals trailing 10-3 at halftime, Arizona's defense held the Carolina offense to just 16 total net yards, one first down and 12 total plays in their first four drives of the second half combined. During that stretch, the Cardinals scored 23 unanswered points to take a 26-10 lead.

FRONT SEVEN GETS THE JOB DONE

Players on the Cardinals front seven - consisting of the D-Line and LBs - <u>combined for 35 tackles</u>, <u>2.0 sacks</u>, <u>an INT</u>, <u>seven passes defensed</u>, <u>three tackles</u> for loss, three QB hits and a fumble recovery in the win over the Panthers last week.

<u> Arizona had a pair of D-linemen put up multiple passes defensed: Zach Al-</u> len (3) and J.J. Watt (2). It marked the first time since at least 1994 the Cardinals had multiple D-Linemen with 2+ passes defensed in a single game.

Allen and Watt became the first set of D-Line teammates to each have multiple passes defensed in a game since New Orleans' Cameron Jordan (2) and Alex Okafor (2) on 10/15/17 vs. Detroit.

Allen (4) and Watt (3) are both among the seven D-Linemen in the NFL this season with at least three passes defensed.

2022 NFL Leaders Passes Defensed (D-Lineman) PD

Player (Team) Zach Allen (AZ Derrick Brown (Car) J.J. Watt (AZ) B.J. Hill (Cin) **3t** 3t

3t D.J. Jones (Den) Daron Payne (Was) Teair Tart (Ten)



ENO PULLS TRIPLE DUTY IN CAROLINA

Like he did in each of the first three games this season, RB Eno Benjamin served as both a RB and kickoff returner in last Sunday's win over the Panthers. After K Matt Prater was forced from the game in the fourth quarter due to a hip injury, Benjamin added kickoffs to his job duties in Carolina. He kicked off following all three of the Cardinals fourth quarter scoring drives.

Benjamin became the first Cardinals player in the Super Bowl era to have a rush attempt, reception, a kickoff return and a kickoff in the same game. He was the first NFL player to do so since Atlanta's Keith Jones on 11/12/89 at San Francisco.




Prior to Benjamin, the last non-specialist to kick off for the Cardinals was S Pat Tillman on 12/15/01 at the N.Y. Giants following a knee injury to K Bill Gramatica. Benjamin and Tillman are the last two Arizona State players drafted by the Cardinals.

BROWN CLIMBS RECEIVING LEADERBOARDS

WR Marquise Brown caught six passes for a game-high 88 yards against the Panthers, including a remarkable 23-yard TD catch in the fourth quarter. Brown - who established a career high with 14 catches in Week 3 vs. the Rams - now has 30 receptions in 2022.

Only two players in franchise history had more receptions through the first four games of a season.

Franchise Record Receptions Thru 1st 4 Games (Season) Player (Year) Rnk **Rec** 39 DeAndre Hopkins (2020) J.T. Smith (1989) 36 3t Marquise Brown (2022) 30 3t Larry Fitzgerald (2015) 30 Anguan Boldin (2003) 3t 30



In his first four games with the Cardinals, Brown leads the team in both receptions (30) and receiving yards (339) and is tied for the team lead with two TD receptions.

Brown's 30 receptions rank second the NFC and fourth in the NFL this season. His 339 receiving yards rank fourth in the NFC and eighth in the NFL.

Brown has never finished a season ranked in the top-10 in either category.

2022 NFL Leaders – Receptions			2022	2022 NFL Leaders – Receiving Yards			
Rnk	Player (Team)	Rec	Rnk	Player (Team)	<u>Yds</u> 477		
1	Cooper Kupp (LAR)	42	1	Tyreek Hill (Mia)	477		
2t	Tyreek Hill (Mia)	31	2	Stefon Diggs (Buf)	406		
2t	Stefon Diggs (Buf)	31	3	A.J. Brown (Phi)	404		
4	Marquise Brown (AZ)	30	4	Cooper Kupp (LAR)	402		
5	Justin Jefferson (Min)	28	5	Justin Jefferson (Min)	393		
	,		6	Jaylen Waddle (Mia)	381		
			7	Courtland Sutton (Den)	343		
			8	Marquise Brown (AZ)	339		

In Week 3 vs. the Rams - playing just his third game with the Cardinals -Brown had a career-high 14 receptions for 140 yards. In addition to representing a career high for the fourth year pro, it also tied for the secondhighest single-game total in franchise history.

Franchise Record - Receptions (Single-Game) Rec Opponent 11/4/62 at NYG 14 9/25/22 vs. LAR 14 9/13/20 at SF Rnk Player
Sonny Randle
Warquise Brown
DeAndre Hopkins
Anguan Boldin 2t 2t 2t 5t 9/23/07 at Bal

7 times Last - Larry Fitzgerald, 9/25/17 vs. Dal

GARDECK'S BIG GAME - AND OTHER WEEK 4 NOTES

LB Dennis Gardeck totaled two tackles, a sack, an INT, a tackle for loss and a pass defensed in last week's win at Carolina.

His INT - which he returned 24 yards to the CAR 5-yard line - was the first of his NFL career and first since his sophomore year at West Virginia State in 2015.

Gardeck became just the seventh player in the NFL this season to have a sack and INT in the same game.

Players w/ Sack and Interception in a Game (2022)					
Player (Team)	Sack	INT			
LB Dennis Gardeck (AZ)	10/2 @ Car	1.0	1		
S Jalen Pitre (Hou)	9/25 @ Chi	1.0	2		
CB Decobie Durant (LAR)	9/18 vs. Atl	1.0	1		
DE Jerry Hughes (Hou)	9/11 vs. Ind	2.0	1		
DE Travon Walker (Jax)	9/11 @ Was	1.0	1		
LB T.J. Watt (Pit)	9/11 @ Cin	1.0	1		
DE Boogie Basham (Buf)	9/8 @ LAR	1.0	1		



On top of his defensive performance, Gardeck also tied his career high with three special teams tackles at Carolina.

A FEW OTHER WEEK 4 NOTES

S JALEN THOMPSON: Recorded his first INT of the season when he picked off a Baker Mayfield pass at the AZ 18-yard line in the second quarter last Sunday. After recording one INT in his first 29 career games, Thompson now has four in his last 12 games played. Last week's game was Thompson's second career outing vs. the Panthers. He has an INT in both contests.

LB ZAVEN COLLINS: The second-year LB - selected by the Cardinals in the first round (16^{th} overall) of the 2021 NFL Draft - established a career high with 8 tackles in the Cardinals victory over the Raiders in Week 2. He matched that total in Carolina, leading the team with 8 tackles, including a career-high 6 solo tackles. So far this season, Collins has 27 tackles (19 solo), two tackles for loss and a forced fumble. He already has more tackles in four games this season (27) than he had 17 games as a rookie last season (25).

ERTZ HITTING MILESTONES BY THE GAME

Just a week after becoming the third-youngest TE in NFL history to reach 650 career receptions, TE Zach Ertz caught six passes for 47 yards and a TD last week in Carolina.

In doing so, he joined KC's Travis Kelce as the only active TEs with 7,000+ career receiving

Active NFL Leaders - Receiving Yards (Tight End)

Rnk Player (Team)
1 Travis Kelce (KC) Yds 9,328 **7,022** Zach Ertz (AŻ) 3 Marcedes Lewis (GB) 5,018 Kyle Rudolph (TB) 4,757 George Kittle (SF) 4,541

Playing against his former team - the Philadelphia Eagles - this week, Ertz needs six receptions to pass Hall of Famer Ozzie Newsome for eighth place on the NFL's

all-time list for career receptions by a TE.

NFL History - Receptions by Tight End (Career)						
Rnk		Rec	<u>To Pass</u>			
1	Tony Gonzalez (1997-13)	1,325	669			
2	Jason Witten (2003-20)	1,228	572			
3	Antonio Gates (2003-18)	955	299			
4	Shannon Sharpe (1990-03)	815	159			
5	Greg Olsen (2007-20)	742	86			
6	Travis Kelce (2013-)	730	74			
7	Jimmy Grahàm (2010-21)	713	57			
8	Ozzie Newsome (1978-90)	662	6			
9	Zach Ertz (2013-)	657	-			
10	Rob Gronkowski (2010-21)	621	-			

ERTZ SURPASSES 650 RECEPTIONS IN WEEK 3

In Week 3 vs. the Rams - at 31 years, 319 days old - Ertz surpassed 650 career receptions. Only two TEs in NFL history reached 650 career receptions at a vounger age than Ertz.

NFL History - Youngest TEs to 650 Receptions

Rnk Player (Years)
1 Jason Witten (2003-11) Age 29 years, 170 days 30 years, 195 days 31 years, 319 days Tony Gonzalez (1997-06) Zach Ertz (2013-22) Travis Kelce (2013-21) 32 years, 12 days Antonio Gates (2003-13) 33 years, 89 days

The game vs. the Rams was the 137th of Ertz's career. Only two TEs in NFL history reached 650 receptions in fewer games.

NFL History – Fewest Games to 650 Receptions (TE)
Rnk Player (Years) Games
Travis Kelce (2013-21) 117 Jason Witten (2003-11) 133 3 Zach Ertz (2013-22) 137 Tony Gonzalez (1997-06) 144 Antonio Gates (2003-13) 149

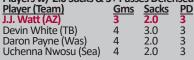
WATT BRINGS BACK THE PRESSURE

After missing the season-opener, DL **J.J. Watt** returned in Week 2 and <u>in his three games</u> played this season he has six tackles, 2.0 sacks, two tackles for loss, two **QB** pressures and three passes defensed.

Last week in Carolina, Watt finished with three tackles and two passes defensed, one of which was a deflection that led to the INT by LB Dennis Gardeck in the fourth quarter.

His return has made a big impact. *Despite hav*ing played in just three games, Watt is one of just four defenders in the NFL this season with 2.0+ sacks and 3+ passes defensed.

Players w/ 2.0 Sacks & 3+ Passes Defensed (2022)





Playing his first regular season game since Week 7 of 2021, Watt tallied two tackles, a sack, a tackle for loss, a QB hit and pass defensed in the win over the Raiders in Week 2.

He followed that performance with another sack in Week 3 vs. the Rams. Watt has 2.0 sacks in three games played this season and 3.0 sacks in his last five regular season games played.

His sacks vs. the Raiders and Rams gave him a sack in back-to-back games for the first time since Games 4-5 of the 2019 season.

CARDS HISTORIC COMEBACK IN VEGAS

A LOOK AT HOW IMPROBABLE THE WIN WAS

- Prior to the victory over the Raiders in Week 2, the Cardinals had never won a game when trailing by 20+ points at halftime.
- Including postseason, Arizona was 0-88-1 in games they faced a halftime deficit of at least 20 points prior to last week.
- The Cardinals (down 20-0) and Dolphins (down 28-7) each faced halftime deficits of 20+ points and came back to win in Week 2. It was the first time in NFL history that two



teams overcame 20-point halftime deficits to win on the same day.

- Down 16 points with just 12:07 remaining in regulation, the Cardinals scored TDs - and converted a pair of two-point attempts - on their final two drives. Those two drives combined for 26 plays, 127 net yards and 12 first downs.
- · Arizona became the first team in NFL history to score a TD on the last play of regulation, execute a two-point conversion to force OT, then go on to win in OT.

KYLER DIRECTS THE COMEBACK

QB Kyler Murray put on a historic performance in leading the Cardinals second half comeback over the Raiders. In the second half/OT, he completed 25-of-40 pass attempts for 224 yards and a TD, while also rushing for 28 yards and a TD on five carries. He also ran for an unforgettable two-point conversion and threw for another.



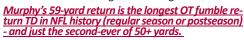
He became the first player in NFL history to have a passing TD, rushing TD, a two-point conversion pass and a two-point conversion run in the same game.

On his remarkable two-point conversion run that lasted nearly 21 seconds, he ran a total distance of 84.9 yards according to NFL Next Gen Stats.

In the second half/OT, Murray accounted for 16 of the Cardinals 20 first downs. He threw for 11 first downs and all five of his rushing attempts resulted in first downs.

MURPHY WINS IT WITH A LONG RETURN

The score that won it in OT for the Cardinals in Las Vegas was a 59-yard fumble return TD by CB **Byron Murphy, Jr**. On a 2nd-n-10 play from the AZ 39-yard line, Raiders WR Hunter Renfrow caught a one-yard pass when LB Isaiah Simmons laid a hard hit that forced the ball loose. Murphy picked up the fumble and returned it for the game-winning TD.





NFL History

Longest OT Fumble Return TDs (Regular & Postseason)

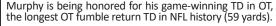
Rnk	<u>Player (Team)</u>	Dist	Opponent
1	Byron Murphy, Jr. (AZ)	59	9/18/22 at Las Vegas
2	Johnie Cooks (Bal)	52	9/4/83 at New England
3	Glenn Cadrez (Den)	37	12/19/99 vs. Seattle
4	Anthony Barr (Min)	27	10/26/14 at Tampa Bay
5	Karlos Ďansby (AZ)	17	1/10/10 vs. Green Bay (WC)*
*Play	off Game		, , , ,

Murphy's TD was just the second OT fumble return TD in franchise history - and the first-ever during the regular season. The only other OT fumble return TD in franchise history was LB Karlos Dansby's 17-yarder off an Aaron Rodgers fumble in the 51-45 victory vs. Green Bay in the 2009 NFC Wild Card matchup.

MURPHY AND MURRAY NOW IN THE HALL OF FAME

After making history in the Cardinals comeback win over the Raiders, both QB **Kyler Murray** and CB **Byron Murphy**, **Jr.** are being honored at the Pro Football Hall of Fame, which has a game-used ball signed by Murray and the jersey of Murphy now on display in Canton.

Murray is being honored for becoming the first player in NFL history to have a passing TD, rushing TD, a two-point conversion pass and a two-point conversion run in the same game.





AZ AMONG TURNOVER DIFFERENTIAL LEADERS

The Cardinals finished last Sunday's game at Carolina with a +2 turnover differential (3 takeaways, 1 giveaway) and now rank third in the NFL with a +4 turnover differ-ential in 2022.

2022	NFL Leaders -	Turnov	er Dif	ferent	tia
<u>Rnk</u>	Team	Diff	TA	TO	
1	Philadelphia	+8	10	2	
2	Baltimore	+5	10	5	
3	Arizona	+4	6	2	
/l+	Tamna Ray	Τ3	۵	6	

9 6



Arizona's opponent this week is Philadelphia, who leads the NFL in turnover differential (+8), is tied for the league lead in takeaways (10) and is tied with Arizona for the fewest turnovers (2) in the NFL this season. Arizona and Philadelphia are the only two teams in the league this season that have yet to lose a fumble.

2022 NEL Leaders – Fewest Turnovers

2022	INFL Leauers -	LEMEST	IUIII
<u>Rnk</u>	<u>Team</u>	<u>TO</u>	
1t	Arizona	2	
1t	Philadelphia	2	
1t	Dallas ·	2	
4	Cleveland	3	
5t	4 teams tied	4	

Jacksonville

UNDER KINGSBURY - TURNOVERS HAVE BEEN RARE

A lack of turnovers continues to be a hallmark of the Cardinals under head coach Kliff Kingsbury.

Arizona has committed just 56 turnovers in 53 games under Kingsbury. Dating back to 2019, only two teams have fewer.

In that same span, the Cardinals have lost an NFL-low 18 fumbles. No other team in the NFL has lost fewer than 22 fumbles.

NFL Leaders (2019-22) Fewest Total Turnovers				Leaders (2019-2) est Fumbles Lost		
	<u>Rnk</u>	<u>Team</u>	<u>TO</u>	<u>Rnk</u>		
	1	Green Bay	44	1	Arizona	18
	2	New Orleans	54	2	New Orleans	22
	3	Arizona	56	3	Baltimore	23
	4	Seattle	57	4	Cleveland	24
	5t	Kansas City	60	5t	5 teams tied	25
	5t	Tennessee	60			

In 2021, Arizona committed just 15 turnovers, including four fumbles lost. Both numbers represent the lowest single-season totals in franchise history.

Fewest Total Turnovers (Season)			Fewe	est Fum	bles Lost (Seaso
Rnk	Year	TO 15	Rnk	Year	<u>FL</u>
1	2021	15	1	2021	4
2	1982*	16	2t	2014	5
3t	2014	17	2t	1943	5
3t	1974	17	4	2019	6
5	2019	18	5t	2017	7
*9-ac	ame seasc	on	5t	1965	7

The Cardinals went without a turnover in seven games in 2021, tied for the most in a single season in franchise history. Only twice in franchise history has that happened, and both seasons have come under Kingsbury (also 7 in 2019).

CARDS ARE NFL'S BEST IN OVERTIME

The Week 2 win over the Raiders was the Cardinals 28th all-time OT win. That is tied with Denver for the most in NFL history.

_		
		Total OT Victories
Rnk		Wins
1t	Arizona	28
1+	Donicor	20

KNK	ieam	win
1t	Arizona	28
1t	Denver	28
3t	Washington	25
3t	Chicago	25
3t	NY Jets	25
3t	Minnesota	25
3t	San Francisco	25
3t	Pittsburgh	25
	· ·	



With the victory, Arizona improved to 28-16-4 in OT games all time. The Cardinals .625 winning percentage in OT games is the best in NFL history.

NFL History - Overtime Winning Percentage

Rnk	Team	Win%	Record
1	Arizona	.625	28-16-4
2	Denver	.604	28-18-2
3	Washington	.591	25-17-2
4	NY Giants	.585	23-16-2
5	Pittsburgh	.574	25-18-4

Dating back to 2007, the Cardinals are 12-2-2 in 16 OT games – a winning percentage of .813. Arizona remains unbeaten in OT games (5-0-2) dating back to 2013.

ELEVATING A FRANCHISE

The 2022 season marks the 16th with owner Michael Bidwill steering the organization. His leadership during that time has been instrumental in transforming the franchise both on and off the field.

- Highlights of Bidwill's tenure:

 Michael continues a tradition of Bidwill ownership of the Cardinals that dates back to his grandfather, Hall of Famer Charles Bidwill, who purchased the team in 1933.
- Of the franchise's seven all-time postseason wins, five have come during Michael's tenure leading the organization. Arizona has played in 10 postseason contests over the last 15 seasons, after having appeared in just seven total playoff games prior.



- Arizona has appeared in the NFC Championship Game twice since 2008 including a victory in the 2008 conference title game that led to the franchise's first-ever Super Bowl appearance (Super Bowl XLIII).
- With an 11-6 record in 2021, the Cardinals reached 11+ wins in a season for the sixth time in franchise history. Three of those six 11-win campaigns came with Michael leading the team: 13 in 2015, 11 in 2014, 11 in 2021.
- Among Bidwill's most substantial accomplishments with the Cardinals is the creation of State Farm Stadium. The world-class venue has proved a critical turning point for the franchise, an economic engine for the state of Arizona, and a crucial resource in the battle against the COVID-19 pandemic.
- At the conclusion of the 2022 season, State Farm Stadium will host Super Bowl LVII – the third Super Bowl held at the venue since it opened in 2006. State Farm Stadium also hosted Super Bowls XLII (following 2007 season) and XLIX (following 2014 season).
- In addition to his role in helping Arizona land three Super Bowls, Michael was also instrumental in getting the 2015 Pro Bowl moved to State Farm Stadium; played a week before Super Bowl XLIX, the two events combined to deliver a record economic impact of \$720 million to the region.
- Since State Farm Stadium opened in 2006, the Cardinals have sold out 156 games at the venue (which is every non-pandemic game played there).
- During the 2022 season, the Cardinals will make their first-ever appearance on *Hard Knocks*, television's most acclaimed sports reality franchise. Arizona will be the second team to be featured on *Hard Knocks In Season*, which will document the second half of the Cardinals season in real time.
- In January of 2016, the National Football Foundation (NFF) and College Hall of Fame inducted Bidwill and Governor Doug Ducey into the NFF Leadership

Cardinals Under Michael Bidwill (2007-Present)

Statistic Overall Record (RS + Post) Overall Win Pct. Postseason Record Regular Season Home Record	Totals 128-125-2 .506 5-5 68-52-2
Poštseason Home Record	4-0
Overall Home Record (RS + Post)	72-52-2
Seasons with .500 Record or Better	10
Seasons with 10+ Wins	5
Postseason Berths	5
Best Regular Season Record	13-3
Division Titles	3
Conference Championship Games	2
Super Bowl Appearances	1

AN INFLUENTIAL OWNER

Within the National Football League, Bidwill's considerable influence is illustrated by his appointment to a number of notable league committees, including his inclusion on the prestigious Management Council Executive Committee.

In 2021, the league announced that Bidwill would replace Bengals owner Mike

Brown on the Management Council Executive Committee that deals with the NFLPA on labor

The full list of league committees that Bidwill serves or has served on while running the Cardinals:

- Management Council Executive Committee
- Compensation Committee
- Legislative Committee
- Stadium Security & Fan Behavior (Chairman)
- Business Ventures Committee
- Conduct Committee (Chairman)
- NFL Foundation
- Diversity, Equity & Inclusion Committee
- Social Justice Working Group
- Health & Safety Advisory Committee



HBO Sports and NFL Films will



HARD KNOCKS IN SEASON: ARIZONA CARDINALS

The first epsiode will premiere on Wednesday, November 9. Additional episodes will premiere each Wednesday through the end of the Cardinals season.

The 18-time Emmy-winning weekly series will deliver its signature all access coverage to document an NFL franchise in-season and in real time, following the Cardinals as the team navigates the challenges of an NFL season and battles to return to the post-season. The series will be available on HBO and to stream on HBO Max during the 2022 NFL season beginning in November.

Hard Knocks In Season debuted last fall with the engaging and eventful drama of the Indianapolis Colts' 2021 regular season journey.

"Last season Hard Knocks made an unprecedented leap, documenting an NFL regular season in real time for the first time ever with the Indianapolis Colts," said Keith Cossrow, NFL Films Vice President and Senior Coordinating Producer. This season, we are eager to build on that success and go even further with one of the most exciting teams in the NFL."

This will mark the Cardinals first appearance as part of the Hard Knocks franchise, which originally launched in 2001

"I think coaches and players, you're gonna want to be on your A-game and be well prepared anytime that camera's around and make sure that you're putting your best foot forward," head coach Kliff Kingsbury said of appearing on the show.

KEIM HAS BUILT SOME OF THE BEST

After 14 seasons working within the Cardinals personnel department, Steve Keim was elevated to GM on January 8, 2013.

AMONG THE NFL'S BEST IN 2021

In 2021, the Cardinals posted an 11-6 record and secured their first playoff berth since 2015.

In addition to winning 11 games during the regular season, the Cardinals also ranked in the top 10 in both offensive points scored and defensive points allowed per game.

KEIM TRADES FOR THE NFL'S BEST

Among the trades negotiated by Keim during his tenure as GM:

- --QB Carson Palmer from Oakland in 2013
- -- LB Chandler Jones from New England in 2016
- --WR **DeAndre Hopkins** from Houston in 2020 --OL Rodney Hudson from Las Vegas in 2021
- --TE Zach Ertz from Philadelphia in 2021
- --WR Marquise Brown from Baltimore in 2022

CARDINALS HIGHLIGHTS IN KEIM'S TENURE

- The 2021 season marked the fourth time in his tenure the Cardinals have won 10+ games. That includes the 2015 season when Arizona won a franchise record 13 games and earned its first-ever postseason bye.
- During Keim's tenure, Arizona has established franchise records for wins in a season (13 in 2015), points in a season (489 in 2015), led the NFL in total offense for the first time in team history (#1 in 2015) and led the NFL in sacks for the second time ever (48.0 in 2016).
- Arizona has featured a top-10 defense four times and a top-10 offense four times dating back to Keim's first season as GM. The Cardinals had a top-10 defense in three consecutive seasons (2015-17) for the first time since the 1970 merger. In 2021, Arizona ranked 10th in the NFL in offensive points scored (435) and eighth in defensive points allowed (349).
- Selected QB Kyler Murray with the #1 overall pick in the 2019 NFL Draft. Murray was named the 2019 NFL Offensive Rookie of the Year and followed up with Pro Bowl selections in each of the last two years (2020-21), becoming the first QB in team history to earn multiple Pro Bowls in his first three seasons.
- The 2021 free agency period was one of Keim's busiest as GM. The players the Cardinals acquired have a combined 20 Pro Bowl selections and 11 All-Pro nods. Arizona brought in five different Pro Bowlers in the offseason: DL J.J. Watt, WR A.J. Green, OL Rodney Hudson, K Matt Prater and RB James Conner. Conner was selected to the Pro Bowl in 2021.
- Named Sporting News 2014 NFL Executive of the Year and earned backto-back NFL Executive of the Year honors from Pro Football Talk (2013-14).



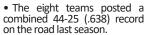


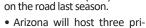
17TH SEASON AT STATE FARM STADIUM

The Cardinals are in their 17th season at State Farm Stadium.

A LOOK AT THE CARDINALS OPPONENTS AT STATE FARM STADIUM IN 2022

Of the Cardinals eight home games at State Farm Stadium, seven come vs. teams that posted a winning record in 2021 and five will come vs. teams that made the playoffs last season.





metime games at State Farm Stadium this season.

vs. Saints on Thursday Night Football (Week 7) vs. Patriots on Monday Night Football (Week 14)

vs. Buccaneers on Sunday Night Football (Week 16 on Christmas night)

Cardinals Remaining Home Games at State Farm Stadium (2022)

week	Opponent	2021 Highlights
5	Philadelphia	9-8 record; earned playoff berth
7	New Orleans	9-8 record; finished 2 nd in NFC South
9	Seattle	7-10 record
12	L.A. Chargers	9-8 record; finished 3 rd in AFC West
14	New England	10-7 record; earned playoff berth
16	Tampa Bay	13-4 record; made Divisional Round of playoffs

A CATALYST FOR THE CARDINALS SUCCESS

State Farm Stadium has been a catalyst for the Cardinals success since it opened in 2006. Below is a look at the Cardinals results in their first 16+ years at State Farm Stadium compared to 18 seasons at Sun Devil Stadium.

Overall Comparison Statistic Sellouts	156 (excluding 2020)	12
Regular Season Home Record	71-57-2	64-80
Home Win %	.554	.444
Postseason Record	5-4	1-1
Postseason Home Record	4-0	0-0
Seasons with Winning Record	6	1
Postseason Berths	5	1
Division Titles	3	0
Conference Championship Games	2	0
Super Bowl Appearances	1	0

IT GETS LOUD IN THERE

The home crowd at State Farm Stadium has given the Cardinals one of the best home-field advantages in the NFL. Dating back to the inaugural year at State Farm Stadium in 2006, Cardinals opponents have accumulated 199 accepted false start penalties in the regular season. That is the most for any home team in the NFL during that span

NFL Leaders - Opponent False Start Penalties (2006-)

Rnk	Home Team	FS	<u>Stadium</u>
1	Cardinals	19 9	State Farm Stadium
2	Titans	190	Nissan Stadium
3	Seahawks	184	Lumen Field
4	Eagles	175	Lincoln Financial Field
5	Falcons	169	Mercedes Benz Stadium

BETMGM SPORTSBOOK OPENS AT STATE FARM STADIUM

In September, the Cardinals and BetMGM debuted the first sportsbook at an NFL stadium. The BetMGM Sportsbook at State Farm Stadium is a two-story, 17,000-square-foot entertainment destination featuring state-of-the-art sports wagering amenities, concert-hosting facilities, a gourmet grille and bar and a variety of screens to watch games.

"We are proud and thrilled to be the NFL's first team to offer its fans this type of unprecedented amenity and innovative experience," Cardinals owner Michael Bidwill said at the opening. "The Bet-MGM Sportsbook at



State Farm Stadium gives us a chance to engage current and potential fans on a year-round basis in a fun, entertaining and responsible way.

Located on The Great Lawn, the BetMGM Sportsbook at State Farm Stadium operates on both event and non-event days, offering guests a massive 265-square-foot video wall, 38 TVs and indoor-and-outdoor dining options.

Throughout the year, the BetMGM Sportsbook at State Farm Stadium also will serve as an outdoor music and comedy concert amphitheater, hosting events for audiences gathered on The Great Lawn.

SUPER BOWL RETURNS TO AZ

Valley Will Host 4th Super Bowl in February

The final game of the 2022 NFL season will take place in Arizona when State Farm Stadium plays host to Super Bowl LVII on Sunday, February 12, 2023.

It will be the fourth Super Bowl played in the state of Arizona and the third time the nation's most popular sporting event will be played at State Farm Stadium. The Cardinals home venue last staged the mega event when it hosted Su-



per Bowl XLIX following the 2014 season.

Arizona joins South Florida, New Orleans, Los Angeles and Tampa Bay as the only sites selected to host the Super Bowl at least four times.

Past Super Bowls in Arizona

Super Bowl	<u>Site</u>	<u>Date</u>	Result
XLIX (49)	State Farm Stadium	Feb. 1, 2015	Patriots 28, Seahawks 24
XLII (42)	State Farm Stadium	Feb. 3, 2008	Giants 17, Patriots 14
XXX (30)	Sun Devil Stadium	Jan. 28, 1996	Cowboys 27, Steelers 17

ECONOMIC IMPACT: The last time the game was staged in Arizona, it produced a record economic impact for the state. A 2015 study by the Seidman Research Institute, W.P. Carey School of Business at Arizona State University determined that Super Bowl XLIX, the 2015 Pro Bowl and related events produced a gross economic impact of \$719.4 million for the region. That was the largest economic impact of any special event ever held in Arizona. In addition to the games played in Glendale, more than 1 million people visited Verizon Super Bowl Central in downtown Phoenix and more than 500,000 people enjoyed events in downtown Scottsdale.

In a span of just over 26 months in 2015-17, State Farm Stadium hosted a Pro Bowl, Super Bowl, College Football National Championship Game and the NCAA Men's Final Four.

It was an unprecedented stretch for a stadium that generated \$1.3 billion in economic impact for the state during that 26-month span.

"MR. B" ENTERS RING OF HONOR

In a halftime ceremony during the season-opener vs. the Chiefs, the Cardinals in-ducted former owner **Bill Bidwill** into the team's Ring of Honor.

Bidwill, who passed away in October of 2019 at the age of 88, had a life-long association with the Cardinals which spanned eight decades. After his father, Hall of Fame owner Charles W. Bidwill, Sr. purchased the team, Bill worked as a ball boy when he was a child. Upon graduating from Georgetown University and serving proudly in the United States Navy, Bidwill took on a full-time role with the Cardinals in 1960



While well-known for his understated

nature and a preference for staying out of the spotlight, "Mr. B" was recognized often for his contributions and accomplishments as Cardinals owner. In 2017, he was enshrined in the Arizona Sports Hall of Fame which honors those who have made significant contributions to the state's athletics community. In 2010, Bidwill was inducted into the Sports Faith Hall of Fame in Lake Forest, IL. At its December 2010 commencement exercises, Northern Arizona University awarded Bidwill an honorary doctor of humane letters degree for "his contributions to the university, his community and his profession."

During his time as owner, Bidwill was also at the forefront of diversity in employment practices, which was evidenced by the hiring of the NFL's first African American female executive (Adele Harris), first African American contract negotiator (Bob Wallace) and first African American head coach/GM tandem (Dennis Green and Rod Graves). In 2015, the team established the Bill Bidwill Coaching Fellowship to increase diversity and provide opportunities to gain NFL coaching experience. At the 2010 annual NFL Combine in Indianapolis, Bidwill was honored with the Paul "Tank" Younger Award from the Fritz Pollard Alliance, whose purpose is to promote diversity and equality of job opportunity in the NFL.

Bidwill became the 19th individual inducted into the Cardinals Ring of Honor. Created in 2006 to coincide with the opening of State Farm Stadium, the Ring of Honor. Greated in 2006 to coincide with the opening of State Farm Stadium, the Ring of Honor also includes Charles W. Bidwill, Sr. (Owner), Jimmy Conzelman (Coach), T Dan Dierdorf, HB John "Paddy" Driscoll, HB/DB Marshall Goldberg, WR Roy Green, QB Jim Hart, CB Dick "Night Train" Lane, HB Ollie Matson, HB Ernie Nevers, QB Carson Palmer, S Pat Tillman, HB Charley Trippi, QB Kurt Warner, CB Roger Wehrli, CB Aeneas Williams, S Adrian Wilson and S Larry Wilson

CARDS COMING OFF 11-WIN SEASON IN '21

The Cardinals finished the 2021 regular season with an 11-6 record.

It marked just the sixth time in franchise history Arizona won at least 11 games in a season, with half of those coming during Michael Bidwill's 15 seasons <u>(2007-21) running the team.</u>

Kliff Kingsbury became the fifth coach in franchise history to win 11+ games in

Franchise Record – Wins (Season)

Rı	<u>nk Wins</u>	<u>Year</u>	<u>Coach</u>
1	13	2015*	Bruce Arians
2t	11	2021*	Kliff Kingsbury
2t	11	2014*	Bruce Arians
2t	11	1975	Don Coryell
2t	11	1948	Jimmy Conzelman
2t	11	1925	Norm Barry vill's tenure running team
*[During Micl	hael Bidw	vill's tenure ru'nning team

HISTORIC WINNING-STREAK TO START 2021

<u>Arizona started the 2021 season 7-0, tying the franchise record for wins to open</u> a season (also had 7 in 1974).

Franchise Record

Longest Winning Streak to Open Season

<u>Rnk</u>	<u>Year</u>	Wins
1t	2021	7
1t	1974	7
3	1922	6
4t	1966	5
4t	1923	5

In franchise history, there were just three winning streaks of any kind longer than the Cardinals seven-game winning streak to open the '21 campaign. A look at the longest winning streaks in franchise history:

Franchise History - Longest Winning Streaks

Rnk	Year(s)	Wins	Games
1	1948-49	11	Games 3-12 in 1948 - Game 1 in '49
2	2015	9	Games 7-15
3	1925	8	Games 2-9
4t	2021	7	Games 1-7
4t	1974	7	Games 1-7

COMPLEMENTARY FOOTBALL WINS

Much of the Cardinals success in 2021 was the result of the team playing complementary football.

Arizona ranked 10th in the NFL in <u>offensive</u> points scored (435) and eighth in <u>defensive</u> points allowed (349) in 2021.

2021 NFL Leaders

Offensive Points Scored				
<u>Rnk</u>	<u>Team</u>	Pts		
1	Tampa Bay	498		
2	Buffalo	476		
3	Dallas	468		
4 5	L.A. Chargers	460		
5	L.A. Rams	453		
6	Kansas City	452		
7	Cincinnati	446		
8	New England	441		
9	Green Bay	437		
10	Arizona	435		

2021 NFL Leaders ...

Defensive Points Allowed				
Rnk	Team	Pts		
1	New England	270		
1 2 3	Buffalo	280		
3	Denver	288		
4 5	New Orleans	314		
5	L.A. Rams	338		
6	Tampa Bay	339		
7	Dallas	345		
8	Arizona	349		
9	Kansas City	350		
10	Tennessee	354		



The Cardinals scored 30+ points in a game AND allowed 20 points or less in the same game six times last season, tied for the most in the NFL. Arizona, Buffalo and Tampa Bay were the only teams in the NFL in 2021 that had six games in which the team did both.

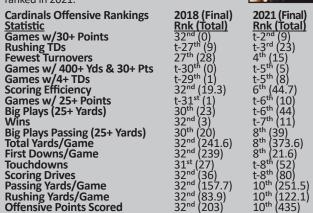
The Cardinals scored 30+ points in a game nine times in 2021, tied for the second-highest total in the NFL behind only Tampa Bay (10). Arizona allowed 20 points or fewer eight times, tied for eighth in the NFL.

A REMARKABLE TURNAROUND IN THE DESERT

When he took over the Cardinals in 2019, head coach Kliff Kingsbury inherited a team with the league's worst record and one of the NFL's least-productive offenses.

The Cardinals had an NFL-low three wins and were ranked last in nearly every offensive category in 2018. In 2021, Arizona secured a playoff spot, posted 11 wins in the regular season and ranked in the top-10 in total offense, passing offense and rushing offense.

A look at the Cardinals offense in 2018 - the year prior to Kingsbury's arrival - compared to where it ranked in 2021.



UPPING THE WIN TOTAL IN EACH OF HIS FIRST THREE YEARS Arizona increased its win total by at least two games in each of the first three seasons under head coach Kliff Kingsbury:

3 in 2018 the year before his arrival 5 in 2019 (+2) 8 in 2020 (+3) 11 in 2021 (+3)

HISTORICALLY-BALANCED ATTACK

Arizona finished the 2021 regular season with 6,352 total net yards, the second-high total in franchise history.

Franchise Record

ı)

Total	Net Yards	s (Season
Rnk	Year	Yards
1	2015	6,533
2	2021	6,352
3	1984	6,345
3	2020	6,153
5	2016	5.868



The Cardinals had 4,276 net passing yards and 2,076 rushing yards in 2021. It marked just the second time in franchise history (1984) that Arizona had 4,000+ net passing yards and 2,000+ rushing yards in a season.

Arizona ranked in the top-10 in total offense (#8), rushing offense (#10) and passing offense (#10) in 2021. Arizona, Buffalo and Dallas were the only teams in the NFL last season that ranked in the top-10 in all three categories in 2021.

2021 OFFENSIVE NFL LEADERS

	NFL Leaders -	
Rnk	Team	Y/G
1	Dallas	407 .0
2	Tampa Bay	405.9
3	Kansas City	396.8
4	L.A. Chargers	390.2
1 2 3 4 5	Buffalo	381.9
6	Baltimore	378.6
7	San Francisco	375.7
8	Arizona	373.6
9	L.A. Rams	372.1
10	Green Bay	365.6



10	Green Bay	365.6			1000
Rush	ing Offense		Pass	ing Offense	
<u>Rnk</u>	<u>Team</u>	Y/G 159.7	<u>Rnk</u>	<u>Team</u>	<u>Y/G</u> 307.6
1	Philadelphia	159.7	1	Tampa Bay	307.6
2	Indianapolis	149.4	2t	Dallas	282.4
3	Baltimore	145.8	2t	L.A. Chargers	282.4
4	Cleveland	145.4	4	Kansas City	281.8
5	Tennessee	141.4	5	L.A. Rams	273.1
6	Buffalo	129.9	6	Las Vegas	268.6
7	San Francisco	127.4	7	Cincinnati	259.0
8	New England	126.5	8	Green Bay	253.8
9	Dallas	124.6	9	Buffalo	252.0
10	Arizona	122.1	10	Arizona	251.5
1					

KYLER MURRAY - AT A GLANCE

•Selected #1 overall by the Cardinals in the 2019 NFL Draft. Signed the largest contract in franchise history when he agreed to an extension in July of 2022 that will keep him under contract through the end of the 2028 season.

> For the second straight season, earned Pro Bowl honors in 2021. 1st QB in franchise history named to Pro Bowl twice within his first three NFL seasons and joined Aaron Rodgers, Patrick Mahomes and Rus-sell Wilson as only NFL QBs named to each of last two Super Bowls.

> > • 2019 AP NFL Offensive Rookie of the Year.

• In his career (50 games), has completed 1,170-of-1,754 pass attempts (66.7%) for 12,471 yards and 75 TDs while rushing for 1,877 yards and 22 TDs on 338 carries (5.6 avg.).

NFL HISTORY

Only player in NFL history with 70+ passing TDs and 20+ rushing TDs in his first three seasons.

• First player in NFL history with 3,500+ passing yards and 400+ rushing in each of his first three seasons.

• His 66.86 completion percentage was the best in NFL history in a player's first three seasons (min. 1,000 attempts).

Fourth-youngest player in NFL history (24 years, 120 days) to reach 10,000 career passing yards.

 Second player in NFL history (Cam Newton) with 11,000+ passing yards and 1,500+ rushing yards in first three seasons.

- His five games with 3+ pass TDs and 1+ rush TDs were the most in NFL history in a player's first three seasons.
- Joins Peyton Manning (2) and Aaron Rodgers (2) as the only players in NFL history with multiple games of 400+ passing yards, 3+ passing TDs and 1+ rushing TD.
- Only player in NFL history with 7,500+ passing yards, 45+ TD passes and 15+ TD runs in his first two NFL seasons.
- Only player in NFL history with 6,000+ passing yards and 1,100+ rushing yards in his first 25 career games.
- In 2020, set an NFL record for the most games (9) with a passing and rushing TD in a single season. Has 15 such performances in 50 career games, surpassing Jim Hart for the team record (11 in 199 games).
- Only player in NFL history with both a passing and rushing TD in five consecutive games (Games 5-9) in 2020.
- In Week 7 of the 2020 season vs. Seattle, became the first player in NFL history to throw for 350+ yards and 3+ TDs while also rushing for 50+ yards and a TD in a single game.
- Just the 6th different QB in NFL history with 3,500+ passing yards and 500+ rushing yards in a season (2019) and just the second rookie (Cam Newton, 2011).
- Between Weeks 4-10 of the 2019 season, set an NFL rookie record with 211 consecutive pass attempts without an INT.

CARDINALS HISTORY

- Only player in franchise history to have 3,500+ passing yards in three consecutive seasons.
- Only player in franchise history with 11,000+ passing yards and 1,500+ rushing yards in their career.
- \bullet Already owns the franchise record for rushing TDs by a QB (22) and career games with both a passing and rushing TD (15).
- Tied Kurt Warner (5 in 2009) for the most games with a passer rating of 120.0+ in a single season in 2021.
- Established a single-season franchise record with a 67.2 completion percentage (375-of-558) in 2020, which he topped in 2021 with a 69.2 completion percentage (333-of-481).
- Set a single-season franchise record for rushing TDs (11) and rushing yards (819) by a QB in 2020.
- Has been named NFC "Offensive Player of the Week" five times, tying Kurt Warner for the most in franchise history. In 2020 became the first player in team history to earn the honor three times in a single season.
- First Cardinals rookie QB to start a season opener since Lamar McHan in 1954. Selected #1 overall by the Cardinals in the 2019 NFL Draft, the fifth player ever taken by Arizona #1 overall and first since 1958.

A TALENT UNLIKE ANY OTHER

QB Kyler Murray was named to his second consecutive Pro Bowl in 2021 after completing 333-of-481 pass attempts (69.2%) for 3,787 yards, 24 TDs, 10 INTs and a 100.6 passer rating. He also rushed for 423 yards and five TDs.

A look at where Murray's totals ranked among NFL QBs in 2021 despite having missed three games due to injury:

Murrav's NFL Rankings in 2021

Statistic	Total	Rnk
Completion%	69.2	2 nd
Pass Yards/Attempt	7.87	4 th
Games w/ 120+ Rating	5	t-4 th
Rushing TDs (QBs)	5	t-4rd
Games w/ 70+ Comp%	7	t-6 th
Passer Rating	100.6	8 th
Passing Yards/Game	270.5	8 th
Games w/ 100+ Rating	8	t-8 th
Completions of 25+ Yds	33	t-9 th
Offensive TDs (Pass/Rush)	29	10^{th}



As good as Murray was in 2021, it is the combined numbers he put up in his first three seasons that has him in the NFL record books.

Through three seasons, the former #1 overall pick completed 1,057-of-1,581 pass attempts (66.9%) for 11,480 yards, 70 TDs, 34 INTs and a 93.9 passer rating. He also rushed for 1,786 yards and 20 TDs on 314 carries (5.7 avg.).

1st player in NFL history with:

70+ TD passes and 20+ TD runs in 1st 3 seasons

3,500+ passing yards and 400+ rushing yards in each of his 1st 3 seasons 17+ games with a 70+ completion percentage in 1st 3 seasons

1st player in Cardinals history with:

3,500+ passing yards in 3 consecutive seasons 20+ TD passes in each of his 1st 3 seasons

3,500+ passing yards in each of his 1st 3 NFL seasons 60+ TD passes and 20+ TD runs in 1st 41 career games

2nd player in NFL history with: 11,000+ passing yards and 1,700+ rushing yards in 1st 3 seasons Joined Cam Newton (2011-13)

20+ pass TDs and 4+ rushing TDs in each of his 1st 3 seasons Joined Dak Prescott (2016-18)

2nd player in Cardinals history with: Multiple games with 4+TD passes in a single season (2021) Joined Carson Palmer (2015) as only players to accomplish the feat

Passer rating of 100.0+ for an entire season (2021) Joined Carson Palmer (2015) as only players to accomplish the feat

90 TDS IN FIRST THREE SEASONS

Murray accounted for 90 total TDs (70 passing; 20 rushing) in his first three NFL seasons.

He became the first player in NFL history with 70+ passing TDs and 20+ rushing TDs in his first three

Murray's 70 TD passes were 26 more than any other player in franchise history in their first three NFL seasons.

Seasons

Franchise Record – TD Passes in 1st 3 NFL S			
Rnk	Player (Years)	TDs	
1	Kyler Murray (2019-21)	70	
2	Charley Johnson (1961-63)	44	
3	Jake Plummer (1997-99)	41	
4	Paul Christman (1945-47)	35	
5	Jim Hart (1966-68)	34	



Murray's 20 rushing TDs marked the fourth-best total in franchise history in a player's first three NFL seasons - regardless of position.

Franchise Record – Rushing TDs in 1st 3 Seasons

···	Transcribe Necora Mashing 193 in 130 3 Seasons				
Rnk	Player (Years)	<u>TD</u>	Gms		
1	RB Ottis Anderson (1979-81)	26	48		
2	RB David Johnson (2015-17)	24	33		
3	RB Tim Hightower (2008-10)	23	48		
4	QB Kyler Murray (2019-21)	20	46		
5	RB Beanie Wells (2009-11)	19	43		

Only two QBs in NFL history had more rushing TDs in their first three seasons than Murray.

NFL History - Rushing TDs by QB in 1st 3 Seasons

Rnk	Player (Years)	TDs
1	Cam Newton (2011-13)	28
2	Josh Allen (2018-20)	25
3	Kyler Murray (2019-21)	20
4	Lamar Jackson (2018-20)	19
5	Dak Prescott (2016-18)	18

HIGH PERCENTAGE PASSER IN 2021

Murray completed 333-of-481 pass attempts (69.2%) during the regular season in 2021. His 69.2 completion percentage established a new franchise single-season record and also ranked second in the NFL in 2021.

Murray now owns the top two - and three of the top six - single-season completion percentages in Cardinals history.

Franchise Record - Completion Pct. (Season)

 Rnk
 Player (Year)
 Pct.

 1
 Kyler Murray (2021)
 69.2

 2t
 Kyler Murray (2020)
 67.2

 2t
 Kurt Warner (2008)
 67.1

 4
 Kurt Warner (2009)
 66.1

 5
 Kurt Warner (2005)
 64.5

 6
 Kyler Murray (2019)
 64.4

2021 NFL Leaders - Completion Percentage

 Rnk
 Player (Team)
 Pct.

 1
 Joe Burrow (Cin)
 70.4

 2
 Kyler Murray (AZ)
 69.2

 3
 Aaron Rodgers (GB)
 68.9

 4
 Dak Prescott (Dal)
 68.8

 5
 Derek Carr (LV)
 68.4



NO ONE MORE ACCURATE IN 1ST THREE SEASONS

Murray has completed 1,057-of-1,581 career pass attempts. His 66.86 completion percentage is the best in NFL history in a player's first three seasons (min. 1,000 pass attempts).

NFL History - Completion Percentage in 1st 3 Seasons (Min. 1,000 Attempts)



KEEPING IT ABOVE 70 PERCENT

Murray has had 18 games with a 70+ completion percentage in his first three-plus seasons. That the most in franchise history - for an entire career. Murray's 17 such performances were the most in NFL history in player's first three seasons.

Franchise History – Games w/ 70.0+ Comp. % (Career)

 Rnk
 Player (Years)
 Games

 1t
 Kyler Murray (2019-22)
 18

 2
 Kurt Warner (2005-09)
 15

 3
 Neil Lomax (1981-88)
 12

 4
 Carson Palmer (2013-17)
 10

 5
 Jim Hart (1966-83)
 8

NFL History – Games w/ 70.0+ Comp. % (1st 3 Seasons)
Rnk Player (Team) Games
Kyler Murray (AZ) 17

 Rnk
 Player (Team)
 Ga

 1
 Kyler Murray (AZ)
 17

 2t
 Dak Prescott (Dal)
 16

 2t
 Deshaun Watson (Hou)
 16

 4t
 Russell Wilson (Sea)
 15

 4t
 Lamar Jackson (Bal)
 15



HISTORIC COMPLETIONS TOTAL

Murray had 1,057 career completions in his first three seasons. *In NFL history, only Andrew Luck had more.*

Murray owns three of the top-10 single-season completion totals in team history.

Franchise History — Completions (Season)
Rnk Player (Year)

Kurt Warner (2008)

Kyler Murray (2020)

Carson Palmer (2016)

Kyler Murray (2019)

Kyler Murray (2019)

Neil Lomax (1984)

Carson Palmer (2015)

Kurt Warner (2009)

Kurt Warner (2009)

Kyler Murray (2019)

Kurt Warner (2015)

Kurt Warner (2015)

Kyler Murray (2011)

Additional Completions (Season)

Kyler Murray (2011)

Kyler Murray (2021)

Additional Completions (Season)

Ruft Warner (2015)

Kyler Murray (2021)

Carson Palmer (1998)

A HIGHLY-RATED CAMPAIGN IN 2021

Murray posted a 100.6 passer rating in 2021. It represented the secondhighest single-season total in franchise history. He now owns two of the top-5 single-season passer rating totals in franchise history.

 Franchise Record - Passer Rating (Season)

 Rnk
 Player (Year)
 Rating

 1
 Carson Palmer (2015)
 104.6

 2
 Kyler Murray (2021)
 100.6

 3
 Kurt Warner (2008)
 96.9

 4
 Carson Palmer (2014)
 95.6

 5
 Kyler Murray (2020)
 94.3

Murray's 110.6 passer rating in 2021 ranked eighth in the NFL.

NFL Leaders - Passer Rating (2021) Player (Team) <u>Rnk</u> Rating 111.9 Aaron Rodgers (GB) 2 3 4t Joe Burrow (Cin) 108.3 Dak Prescott (Dál) 104.2 Kirk Cousins (Min) Russell Wilson (Sea) 103.1 4t 103.1 102.9 6 Matthew Stafford (LAR) Tom Brady (TB) 102.1 Kyler Murray (AZ) 100.6 Jimmy Garoppolo Patrick Mahomes 98.7 10 98.5



Murray's five games with a passer rating of 120.0+ in 2021 tied for the most in a single season in franchise history.

Franchise Record - Games w/ 120+ Passer Rating (Season)

 Training Record - Games Wy 120+F

 Rnk
 Player (Year)
 120+

 1t
 Kyler Murray (2021)
 5

 1t
 Kurt Warner (2009)
 5

 3
 Neil Lomax (1984)
 4

 4t
 Carson Palmer (2015)
 3

 4t
 Kurt Warner (2008)
 3

 4t
 Neil Lomax (1983)
 3

In franchise history, only Neil Lomax (10 in 108 games) had more such outings in a career than Murray has in his first 50 career games (9).

Franchise Record – Games w/ 120.0+ Passer Rating (Career)
Rnk Player (Years) 120+ Gms Played

 Rnk
 Player (Years)
 120+
 Gms

 1
 Neil Lomax (1981-88)
 10
 108

 2t
 Kyler Murray (2019-21)
 9
 50

 2t
 Kurt Warner (2005-09)
 9
 61

 4
 Jim Hart (1966-83)
 6
 199

 5
 Carson Palmer (2013-17)
 4
 60

Murray's Career Games w/ Passer Rating of 120+

Rate Opponent 11/8/20 vs. Mia 150.5 12/5/21 @ Chi 136.9 10/31/19 vs. SF 130.7 10/17/21 @ Cle 129.0 10/13/19 vs. Atl 12/20/20 vs. Phi 128.2 127.8 10/24/21 vs. Hou 121.3 9/12/21 @ Ten 121.0 10/3/21 @ LAR 120.3

AMONG THE YOUNGEST TO 10.000

In Week 13 of the 2021 season at Chicago, <u>Murray surpassed 10,000 passing yards in his career (currently sits at 11,480).</u>

At 24 years, 120 days old he became the fourthyoungest player in NFL history to reach 10,000 career passing yards.

NFL History

Youngest to Reach 10,000+ Passing Yards

RnkPlayer (Team)Age1Drew Bledsoe (NE)23 years, 299 days2Jameis Winston (TB)23 years, 303 days3Dan Marino (Mia)24 years, 63 days4Kyler Murray (AZ)24 years, 120 days5Cam Newton (Car)24 years, 191 days



Murray (11,480 passing yards and 1,786 rushing yards) joined Cam Newton (2011-13) as the only players in NFL history with 11,000+ passing yards and 1,500+ rushing yards in their first three seasons.

Murray's 11,480 passing yards are the fourth most in NFL history in a player's first three seasons.

 NFL History - Passing Yards in 1st 3 Seasons

 Rnk
 Player (Years)
 Yards

 1
 Andrew Luck (2012-14)
 12,957

 2
 Peyton Manning (1998-00)
 12,287

 3
 Jameis Winston (2015-17)
 11,636

 4
 Kyler Murray (2019-21)
 11,480

 5
 Dan Marino (1983-85)
 11,431

TDS BY THE BUNCH

In his first three seasons, Murray had seven games with 4+ TDs. Four of those performances came in 2021.

Murray Career Games with 4+ Combined TDs

TD	Opponent	Pass/Ru
5	9/12/21 @ Ten	4/1
4	12/5/21 @ Chi	2/2
4	10/17/21 @ Cle	4/0
4	9/19/21 vs. Min	3/1
4	12/20/20 vs. Phi	3/1
4	11/8/20 vs. Mia	3/1
4	10/25/20 vs. Sea	3/1

In 2021, Murray (2) joined Carson Palmer (3 in 2015) as the only players in Cardinals history with multiple games of at least four TD passes in a single season.



In franchise history, only Charley Johnson (4), Jim Hart (3) and Carson Palmer (3) had more games with at least four TD passes in their career than Murray has in his first 50 games.

Franchise Histor	v – Games w	/4+ TD Passes	(Career)	ĺ
------------------	-------------	---------------	----------	---

Rnk	Player (Years)	4+	Gms
1	Charley Johnson (1961-69)	4	108
2t	Carson Palmer (2013-17)	3	60
2t	Jim Hart (1966-83)	3	199
4t	Kyler Murray (2019-21)	2	50
4t	Kurt Warner (2005-09)	2	61
4t	Jake Plummer (1997-02)	2	84
4t	Lamar McHan (1954-58)	2	60

In Week 6 of the 2021 season at Cleveland, Murray threw four TD passes without throwing an INT. It marked just the ninth time in franchise history – and just the second time in the last 15 years – that a player threw for 4+ TDs with no INTs in a game. Murray became the first Cardinals player to do so since Hall of Famer Kurt Warner in 2009.

Franchise History - Players w/ 4+ TD Passes & 0 INTs (Game)

Player	Opponent	TD/IN
Kyler Murray	10/17/21 @ Cle	4/0
Kurt Warner	11/8/09 @ Chi	5/0
Kent Graham	9/29/96 vs. StL	4/0
Neil Lomax	11/13/83 vs. Sea	4/0
Jim Hart	10/28/73 vs. NYG	4/0
Jim Hart	10/22/67 vs. Phi	4/0
Charley Johnson	12/8/63 vs. Phi	4/0
Lamar McHan	11/4/56 vs. Phi	4/0
Ray Mallouf	10/17/48 @ NYG	4/0

The Week 13 victory at Chicago last season marked the first time Murray had multiple passing TDs and multiple rushing TDs in a game. It marked just the seventh such performance in franchise history and the first in 17 years - since Josh McCown had two passing TDs and two rushing TDs vs. St. Louis on 12/19/04.

MURRAY'S IMPRESSIVE GROUND GAME

Murray had three of the top-five QB rushing totals in franchise history in his first three seasons. In 2021, he rushed for 423 yards, the fifth-best single-season total in team history.

Franchise Record - Rushing Yards By QB (Season)

<u>Rnk</u>	Player (Year)	<u>Yds</u>
1	Kyler Murray (2020)	816
2	Kyler Murray (2019)	544
3	Charley Trippi (1951)	501
4	Charley Trippi (1951) Timm Rosenbach (1990)	470
5	Kyler Murray (2021)	423

Murray is one of just five QBs in NFL history with 400+ rushing yards in each of his first three seasons.



NFL History - QBs w/ 400+ Rushing Yards in Each of 1st 3 Seasons

Rnk	Player		(Yards)
1	Kyler Murray		544), 2 020 (816), 2021 (423)
2	Lamar Jackson	2018 ((695), 2019 (1,206), 2020 (1,005)
3	Josh Allen	2018 (631), 2019 (510), 2020 (421)
4	Russell Wilson	2012 (489), 2013 (539), 2014 (849)
5	Cam Newton	2011 (489), 2013 (539), 2014 (849) 706), 2012 (741), 2013 (585)

A COUPLE OF LONG RUNS ALREADY

Murray's 57-yard run in Week 16 vs. Indianapolis last season was the second-longest by a QB in franchise history.

Franchise Record - Longest Runs By Quarterback (All-Time)
Rnk Plaver Dist Opponent

IVIIIV	riayci	טוטנ	Opponent
1	Charley Trippi	59t	10/5/52 vs. Chi
2	Kyler Murray	57	12/25/21 vs. Ind
3	M.C. Reynolds	50	11/2/58 vs. Phi
4	Kyler Murray	48	10/4/20 at Car
5	Sam Etcheverry	44	12/17/61 vs. Pit
	•		

A DUAL THREAT UNLIKE ANY OTHER

In just 50 career starts, Murray has 15 career games with both a passing and rushing TD, a franchise record.

Franchise Record – Games w/ Rush & Pass TD (Career)			
Rnk	Player (Years)	Gms	Gms Played
1	Kyler Murray (2019-)	15	50
2	Jim Hart (1966-83)	11	199
3	Ernie Nevers (1929-31)	8	31
4	Charley Johnson (1961-69)	7	87
5	Paul Christman (1945-49)	6	50

Murray has 14 such performances over the last three seasons (2020-22). That total leads the NFL.

NFL Leaders – Games w/Rushing & Passing TD (2020-22)

Rnk	Player (Team)	Gm
1	Kyler Murray (AZ)	14
2	Josh Allen (Buf)	12
3	Ryan Tannehill (Ten)	10
4t	Jústin Herbert (LAC)	8
4t	Lamar Jackson (Bal)	8

Dating back to Murray's rookie season in 2019, only Bills QB Josh Allen has more games with both a passing and rushing TD.

NFL Leaders - Games w/ Rushing & Passing TD (2019-22)

Rnk	Player (Team)	Gm
1	Josh Allen (Buf)	18
2	Kyler Murray (AZ)	15
3	Ryan Tannehill (Ten)	13
4	Lamar Jackson (Bal)	11
5	Justin Herhert (Ì AĆ)	8

NFL RECORD FIVE GAMES WITH 3+ PASS TDS AND 1+ RUSH TD

The Cardinals win over Minnesota in Week 2 last season was Murray's fifth career game with at least three passing TDs and a rushing TD. **That is the most such performances in NFL history in a player's first three seasons.**

NFL History - Games w/ 3+ Pass TD & 1+ Rush TD (1st 3 Seasons)

<u>KNK</u>	Player (leam)	Gms	years
1	Kyler Murray (AZ)	5	2019-21
2t	Josh Allen (Buf)	4	2018-20
2t	Jack Kemp (LAC)	4	1957, '60-61
4t	Justin Herbert (LAC)	3	2020-21
4t	Marcus Mariotà (Ten)	3	2015-17
4t	Cam Newton (FA)	3	2011-13
4t	Daunte Culpepper (Min)	3	1999-01

22 RUSHING TDS AND COUNTING

Murray has 22 rushing TDs in his career, including two in the last three games this season.

Murray's four-yard TD run at Carolina last week was his 22nd career rushing TD. Dating back to 1970, only three QBs had more rushing TDs in their first career 50 starts.

Rushing TDs by QB in 1st 50 Career Starts (1970-22)

	ing i boby Qb iii bocoo caic	
Rnk	Player (Team)	TD
1t	Josh Allen (Buf)	28
1t	Cam Newton (Car)	28
3	Daunte Culpepper (Min)	25
4	Kyler Murray (AZ)	22
5t	Steve Grogan (NE)	21
5t	Steve McNair (Ten)	21

Dating back to his rookie season in 2019, Murray and Josh Allen (25) are the only QBs in the NFL with 20+ rushing TDs.

NFL Leaders – Rushing TDs by QB (2019-22)

NFL L	eaders – Rushing TDs by	y QB
Rnk	Player (Team)	TDs
1	Josh Allen (Buf)	25
2	Kyler Murray (AZ)	22
3	Ryan Tannehill (Ten)	19
4	Lámar Jackson (Bal)	18
5	Ialan Hurts (Phi)	17

<u>In just 50 starts, Murray already has six more rushing TDs than any other QB in franchise history in their career.</u>

Franchise Record – Rushing TDs by QB (Career)
Rnk Player (Years) TD Gms
1 Kyler Murray (2019-) 22 50

_	Kyler Murray (2019-)	22	50
	Jim Hart (1963-88)	16	199
	Lamar McHan (1954-58)	11	60
t	Jake Plummer (1997-02)	10	84
t	Neil Lomax (1981-88)	10	108
t	Charley Johnson (1961-69)	10	87

Only five times in franchise history has a QB had at least five rushing TDs in a season. Murray – who established a franchise single-season QB record with 11 rushing TDs in 2020 – has accounted for two of those seasons.



ZACH ERTZ - AT A GLANCE

Selected by Philadelphia in the 2nd round (35th overall) of the 2013 NFL Draft and acquired by Arizona in a trade with the Eagles in Week 6 of the 2021 season.

 A three-time Pro Bowl selection (2017-19), has appeared in 138 games (100 starts) during the regular season with 657 receptions for 7,022 yards and 43 TDs. Also has 12 games with 100+ receiving yards.

• In eight career playoff games (6 starts), has 36 receptions for 381 yards and two TDs.

• Caught game-winning TD in Super Bowl LII that gave the Eagles a 38-33 lead with just over two minutes left in regulation.

NFL LEADER

Among TEs dating back to his first season in 2013, ranks 2nd in receptions (657), 2nd in receiv-ing yards (7,022), 4th in TD receptions (43), and 4th in 100-yard receiving games (12).

NFL HISTORY

• His 657 receptions rank 9th in NFL history among TEs. His 635 receptions between 2013-21 represent the fourth-highest total in history by a TE in his first nine seasons behind Travis Kelce (704), Jason Witten (696) and Tony Gonzalez (648).

• In NFL history, the only TEs to reach 650 receptions in fewer games than Ertz (137) were Travis Kelce (117) and Jason Witten (133).

- Set the NFL single-season record for receptions by a TE with 116 catches in 2018, surpassing the mark of Jason Witten (110 in 2012).
- Playing his first game with Arizona in Week 7 vs. Houston, caught a 47-yard TD reception. Combined with his five-yard TD catch in Week 6 in his final game with Philly, became the first player in NFL history with a TD reception in back-to-back games in a season for two different teams.
- The 2021 season was his sixth with 70+ receptions. Joined Tony Gonzalez (14), Jason Witten (9), Travis Kelce (7) and Antonio Gates (6) as the only TEs in NFL history with at least six seasons of 70+ receptions.
- The 2021 season was his seventh with 700+ receiving yards. Joined Tony Gonzalez (14), Jason Witten (12), Antonio Gates (10), Shannon Sharpe (9) and Travis Kelce (8) as the only TEs in NFL history with at least seven seasons of 700+ receiving yards.

FRANCHISE HISTORY

• In 11 games with the Cardinals in 2021, caught 56 passes for 574 yards and three TDs. His 56 catches tied the franchise single-season record for receptions by a TE and his 574 receiving yards represent the ninth-best total by a TE in team history.

107 STRAIGHT WITH A CATCH

After hauling in six catches against the Panthers last week, Ertz now has at least one reception in 107 consecutive games. Only four players in the NFL have longer active streaks.

Ertz - whose streak dates back to the final four games of the 2014 season - has at least one catch in 135 of 138 games played in his career.

Consecutive Games w/ Reception (Active)

Knk	Player (Team)	Gm
1	DeAndre Hopkins (AZ)	136
2	Travis Kelce (KC)	130
3	Jarvis Landry (NO)	126
4	Marvin Jones (Jax)	115
5	Zach Ertz (AZ)	107



43 TDS SO FAR

Ertz's two-yard TD catch in the third quarter last week in Carolina was the 43rd of his career. Only two active tight ends have more.

Active NFL Leaders - TD Receptions by TE

<u>KNK</u>	<u>Player (leam)</u>	עו
1	Travis Kelce (KC)	60
2	Kyle Rudolph (TB)	49
3	Zách Ertz (AZ)	43
4	Marcedes Lewis (GB)	37
5	Cameron Brate (TB)	33



ERTZ MAKES BIG FIRST IMPRESSION IN AZ

After the Cards acquired Ertz in October last year, the Pro Bowl TE made a memorable first impression in Arizona despite playing in just 11 games.

Ertz caught 56 passes for 574 yards and three TDs in 11 games with Arizona last season. His 56 catches tied the franchise single-season record for receptions by a TE (56).

Franchise Record – Receptions by TE (Season)

Rnk	Player (Year)	Rec	<u>Gms</u>
1t	Zach Ertz (2021)	56	11
1t	Jackie Smith (1967)	56	14
3	Freddie Jones (2003)	55	16
4	Jackie Smith (1968)	49	14
5	Jackie Smith (1964)	47	14

He also became the first Cardinals TE since Freddie Jones (517) in 2003 to have 500+ receiving yards in a season.

Franchise Record – Receiving Yards by TE (Season) Rnk Player (Year) 1 Jackie Smith (1967) 2 Jackie Smith (1966) 3 Jackie Smith (1968) Yds 1,205 810 <u>Gms</u> 14 14 789 14 Jackie Smith (1970) Jackie Smith (1964) 687 14 4 5 6 7 657 14 648 608 Jackie Smith (1965) 14 Doug Marsh (1984) Jackie Smith (1973) Zach Ertz (2021) 16

8

Jay Novacek (1988) 569 A BIG GAME IN THE PACIFIC NORTHWEST

600 **574**

Ertz had his best game of the season in the Cardinals Week 11 win at Seattle, hauling in eight receptions for 88 yards and two TDs. It marked just the second time in franchise history a tight end had 8+ receptions, 80+ receiving yards and 2+ TD receptions in a game: Jackie Smith (9 for 212 yards and 2 TDs) on 10/13/63 vs. Pittsburgh.

14 11

ERTZ HITS MILESTONES IN SEASON #9

Ertz finished the 2021 regular season with 74 receptions for 763 yards and five TDs in 17 games with the Eagles and Cardinals.

He had 56 receptions for 574 yards with Arizona and 18 receptions for 189 yards with Philadelphia.

His 74 receptions ranked fourth among NFL TEs

2021 NFL Leaders - Receptions (TE)

ZOZI INI E LEGUEIS - MECEPHONS (IL			
<u>Rnk</u>	Player (Team)	Rec	
1	Mark Andrews (Bal)	107	
2	Travis Kelce (KC)	92	
3	Dalton Schultz (Dal)	78	
4	Zach Ertz (AZ/Phi)	74	
5	Mike Gesicki (Mia)	73	



SIX SEASONS WITH 70+ RECEPTIONS

The 2021 season marked Ertz's sixth with 70+ catches. He became just the fifth TE in NFL history to have at least six seasons of 70+ receptions in their

NFL History – Seasons w/ 70+ Receptions by TE

Player (Years)	<u>70+</u>
Tony Gonzalez (1997-2013)	14
Jason Witten (2003-20)	9
Travis Kelce (2013-)	7
Zach Ertz (2013-)	6
Antonio Gates (2003-18)	6
	Tony Gonzalez (1997-2013) Jason Witten (2003-20) Travis Kelce (2013-) Zach Ertz (2013-)

Ertz (6) joined Kelce (7), Gonzalez (6) and Witten (6) as the only TEs in NFL history with 70+ catches at least six times in their first nine seasons.

SEVEN SEASONS WITH 700+ RECEIVING YARDS

The 2021 season marked Ertz's seventh with at least 700 receiving yards. He became just the sixth TE in NFL history to have at least seven seasons of 700+ receiving yards in their career.

NFL History – Seasons w/ 700+ Receiving Yards by TE (All-Time)

<u>Rnk</u>	Player (Years)	700
1	Tony Gonzalez (1997-2013)	14
2	Jason Witten (2003-20)	12
3	Antonio Gates (2003-18)	10
1	Shannon Sharpe (1990-2003)	9
5	Travis Kelce (2013-)	8
5	Zach Ertz (2013-)	7

Ertz (7) joins Gates (8), Kelce (8), Witten (8) and Gonzalez (7) as the only TEs in NFL history with 700+ receiving yards at least seven times in their first nine seasons.

A.J. GREEN - AT A GLANCE

 Seven-time Pro Bowl selection (2011-17) and two-time 2nd-team All-Pro honoree (2012-13). First WR in NFL history to be named to the Pro Bowl in each of his first seven seasons.

Has appeared in 146 games (137 starts) with 708 receptions for 10,307 yards and 68 TDs during the regular season. One of three active NFL players – DeAndre Hopkins and Julio Jones – with 700+ receptions and 10,000+ receiving yards.

• Has 35 career games with 100+ receiving yards and six 1,000-yard receiving seasons.

• Since entering the league in 2011, ranks 4th in the NFL in receiving yards, 7th in receptions, t-7th in TD receptions, 4th in 100-yard receiving games and 7th in receiving yards per game.

• Joins teammate DeAndre Hopkins (6), Travis Kelce (6), Brandin Cooks (6), Julio Jones (7), Antonio Brown (7) and Mike Evans (8) as the only players in the NFL with at least six seasons of 1,000+ receiving yards dating back to 2011.

 In 2021, playing in his 11th NFL season at the age of 33 years old, Green's 15.7-yard receiving average was the second-highest of his career (16.3 as a rookie in 2011 at 23 years old).

• Had 10 games of 150+ receiving yards in his first 10 seasons in the league. Only nine other players in NFL history, including six Hall of Famers, had at least 10 games of 150+ receiving yards in their first

• Has five career games of 180+ receiving yards. Only Antonio Brown (8) has more such performances over the past 11 seasons (2011-21).

 Has ranked in the top-10 in the NFL in receptions twice (2012-13), receiving yards three times (2012-13, 2015), receiving TDs four times (2012-13, 2015, 2017) and receiving yards per game four times (2012-13, 2015-16).

• Of Green's 68 career TD receptions, 18 covered at least 40 yards and 13 went for 50+ yards. His 13 TD catches of 50+ yards trail only DeSean Jackson (21) and Tyreek Hill (14) dating back to 2011.

WHERE GREEN RANKS SINCE 2011

Since entering the league as a first-round selection (4th overall) in the 2011 NFL Draft, Green ranks 4th in the NFL in receiving yards, t-7th in TD catches, 7th in receptions and 4th in 100-yard receiving games.

NFL Leaders – Receiving Yards (2011-)				
Rnk	Player	Current Te	eam)	Yds
1	Julio Jo	nes (TB)		13,406
2	Antonio	o Browń (F.	A)	12,124
3	DeAnd	Brown (Fare Hopkins	: (AZ)	10,581
4	A.J. Gre	en (ÅZ)	. ,	10,307
5	T.Y. Hilt	e en (AZ) on (FA)		9,691
			10000	

_	(, ,	-,
NFL	Leaders - Receptions (2011	L-)
	Player (Current Team)	Rec
	Antonio Brown (FA)	912
2	Julio Jones (TB)	883
3	Larry Fitzgerald	819
4	DeAndre Hopkins (AZ)	789
5	Keenan Allen (LAC)	734
5 6	Travis Kelce (KC)	730
7	A.J. Green (AZ)	708

-		
NFL	Leaders - TD Receptions (20	11-)
Rnk	Player (Current Team)	TDs
1	Antonio Brown (FA)	83
2	Rob Gronkowski	82
3	Jimmy Graham (FA)	80
4	Mike Evans (TB)	78
5	Devante Adàms (LV)	76
6	Dez Bryant (FA) ` ´	69
7t	Dez Bryant (FA) A.J. Green (AZ)	68

NFL Leaders - 100-Yard Receiving Games (2011-)

Rnk Player (Current Team) **Gms** 59 Julio Jones (TB) Antonio Brown (FA)

DeAndre Hopkins (AZ)

A.J. Green (AZ)

T.Y. Hilton (FA) 46 2 3 4 5 37 35

DeAndre Hopkins (AZ)



GREEN MUCH BETTER THAN AVERAGE IN 2021

In his first season with the Cardinals in 2021, WR A.J. Green had 54 receptions for 848 yards (15.7 avg.) and three TDs.

He easily exceeded his totals from his final season with the Bengals in 2020 when he had 47 catches for 523 yards (11.1 avg.) and two TDs.

Among players with at least 50 receptions in 2021, Green's 15.7 receiving average ranked fifth in the NFL

2021	NFL Leaders - Receiving	g Avg. (Min	. 50 Re	ceptions
Rnk	Player (Team)	Avg	Yds	Rec
1	Deebo Samuel (SF)	18.2	77	1,405
2	Ja'Marr Chase (Cin)	18.0	81	1,455
3	Tyler Lockett (Sea)	16.1	73	1,175
4	Van Jefferson (LAŔ)	16.0	50	802
5	A.J. Green (AZ)	15.7	54	848



Playing in his 11th NFL season at the age of 33 years old, Green's 15.7-yard receiving average was the second-highest of his career. He established his career <u>high of 16.3 yards per reception in his rookie season when he was 23 years old.</u>

Green had 11 receptions of 25+ yards during the regular season. Only three times in his career - in his first three NFL seasons: 14 in 2011; 12 in 2012; 12 in 2013 - did Green have more receptions of 25+ yards.

INSIDE THE NUMBERS

CAREER RECEPTION/RECEIVING YARDAGE SPLITS

	O TITLE IT IT		1/ INECEIVING 1/
Rec B	By Opponent (31)	Rec Yds	By Opponent (
Rec	Opponent	Yds	Opponent
90	Pittsburgh	1,218	Pittsburgh
77	Cleveland	1,143	Cleveland
53	Baltimore	886	Baltimore
36	Miami	478	Miami
35	Denver	446	Buffalo
34	Houston	444	Houston
29	Indianapolis	414	Denver
24	LA Rams	372	Jacksonville
24 22	Kansas City	371	Indianapolis
22	LA Chargers	345	LA Rams
22	Tennessee	345	Washington
22	Washington	344	Tennessee
21	Buffalo	303	Kansas City
21	Jacksonville	300	Detroit
19	Green Bay	295	NY Jets
18	Seattle	264	LA Chargers
16	Dallas	242	Seattle
16	Detroit	240	Chicago
16	New England	230	Dallas
15	Chicago	230	New England
15	NY Jets	207	Green Bay
14	NY Giants	190	Las Vegas
12	Minnesota	171	Minnesota
11	Las Vegas	153	NY Giants
11	Philadelphia	133	Tampa Bay
	Tampa Bay	127	New Orleans
9	Arizona	104	Arizona
6	New Orleans	93	Philadelphia
6	San Francisco	79	San Francisco
6	Carolina	78 78	Atlanta
~	Curonina	70	Atlanta



Carolina PLITS

y Opponent (26) Ds Opponent Baltimore Cleveland Pittsburgh Denver Indianapolis Jacksonville LA Rams Minnesota Buffalo	CAREER TOUCHDOWN SI By Quarterback (6) TDs Quarterback 58 Andy Dalton 3 Kyler Murray 3 A.J. McCarron 1 Joe Burrow 1 Mohamed Sanu 1 Brandon Allen 1 Bruce Gradkowsi	
Chicago Green Bay LA Chargers Miami NY Giants Tampa Bay Washington Atlanta Dallas	By Distance TDs Distance 22 30 or more yards 19 4-9 yards 19 10-19 yards 5 20-29 yards 3 3 or fewer yards	
Detroit Kansas City New England New Orleans NY Jets Philadelphia Seattle	By Quarter TDs Quarter 22 1 st 18 4 th 17 2 nd 11 3 rd	

103	Distance
22	30 or more yards
19	4-9 yards
19	10-19 yards
5	20-29 vards
3	3 or fewer yards
By ∩ı	ıarter
TĎs	Quarter

,	J OI ICWCI
	uarter
<u>TDs</u>	Quarter
22	1 st
18	4 th
17	2 nd
11	3 _{rd}

By Se TDs 11 11 10 8 7 6 6 4 3 2	Season 2013 2012 2015 2017 2011 2018 2014 2016 2021 2020
By Da	ay <u>Day</u>

Sunday Thursday Monday

4

Atlanta

Tennessee

CONNER BACK IN PRO BOWL FORM IN 2021

<u>Signed to a one-year contract as a free</u> agent, RB James Conner had perhaps the best season of his NFL career en route to his second career Pro Bowl selection in 2021.

In his first season with the Cardinals, Con-ner totaled 1,127 scrimmage yards (752 rushing, 375 receiving) and 18 TDs (15 rush-<u>ing; 3 receiving).</u>

Conner in 2021

- 1,127 scrimmage yards was a team-high
- 752 rushing yards was a team-high
- 18 total TDs were a team & career-high
- 15 rushing TDs were a team & career-high

Conner's 18 total TDs during the regular season marked the second-highest single-season total in franchise history.



ı	Franchise Record - Touchdowns (Season)				
ı	Rnk	Player (Year)	<u>TDs</u>	Rush/Rec	
ı	1	David Johnson (2016)	20	16/4	
ı	2	James Conner (2021)	18	15/3	
ı	3	John David Crow (1962)	17	14/3	
ı	4t	Sonny Randle (1960)	15	0/15	
I	4t	Mal Kutner (1948)	15	1/14	
	3	John David Crow (1962) Sonny Randle (1960)	17 15	14/3 0/15	

His 18 TDs also ranked third in the NFL in 2021.

2021 NFL Leaders – Scrimmage TDs				
Rnk	Player (Team)		TDs	
1t	RB Jonathan Taylo	r (Ind)	20	
1t	RB Austin Ekeler (I	LAC)	20	
3	RB James Conner		18	
4t	RB Joe Mixon (Cin))	16	
4t	WR Cooper Kupp ((LAR)	16	

Conner's 15 rushing TDs in 2021 marked the second-highest single-season total in franchise history.

Franchise Record - Rushing TDs (Season) Rnk Player (Year) <u>ŤDs</u> David Johnson (2016) 16 James Conner (2021) John David Crow (1962) 14 Ernie Nevers (1929) Kyler Murray (2020) 12

His 15 rushing TDs also tied for second in the NFL in 2021.

11

2021 NFL Leaders - Rushing TDs Player (Team) Jonathan Taylor (Ind) <u>Rnk</u> 15 15 13 **2t** 2t James Conner (*F* Damien Harris (NE) Joe Mixon (Cin) Austin Ekeler (LAC)

MacArthur Lane (1970)

19 TDS IN FIRST 16 GAMES WITH CARDINALS

In the Cardinals 2022 opener vs. the Chiefs, Conner scored Arizona's first TD of the season on a two-yard run. It gave him 19 total TDs in his first 16 regular season games with the Cardinals. In NFL history, only four players - all Hall of Famers - had more TDs in their first 16 games with a team.

NFL Record - Total TDs in 1st 16 Games w/ a Team Player (Team) RB Gale Sayers (Chi) WR Randy Moss (NE) RB Jim Brown (Cle) TDs 24 <u>Years</u> 1965-66 2007 20 1957-58 RB Eric Dickerson (LAR) 20 1983-84 RB James Conner (AZ) HB Bill Paschal (NYG) 19 2021 19 1943-44

Conner's 19 TDs are six more than any other player in Cards history in their first 16 games with the team.

Franchise Record - Total TDs in 1st 16 Games w/ Team

Rnk	Player (Years)	TDS
1	RB James Conner (2021-22)	19
2	RB David Johnson (2015)	13
3	HB Ernie Nevers (1929-30)	13
4	RB Donny Anderson (1972-73)	12
5	RB Kenyan Drake (2019-20)	12
5t	WR Bob Shaw (1950)	12

Conner had 16 rushing TDs in his first 16 regular season games with the Cardinals. In NFL history, only four players had more in their first 16 games with a team.

NFL Record - Rushing TDs in 1st 16 Games w/ a Team

KNK	Player (leam)	IDS	years
1t	RB Jim Brown (Cle)	18	1957- 58
1t	RB Eric Dickerson (LAR)	18	1983-84
3t	HB Bill Paschal (NYG)	17	1943-44
3t	RB Michael Turner (Átl)	17	2008
5t	RB James Conner (AZ)	16	2021-22
5t	RB Gale Sayers (Chi)	16	1965-66
5t	RB Ricky Williams (Mia)	16	2002
	- / /		

AZ ACQUIRED DEEP THREAT IN HOLLYWOOD

On the first day of the 2022 NEL Draft. the Cardinals sent their first-round pick (#23 overall) to the Baltimore Ravens in exchange for WR Marquise "Hollywood" **Brown** and the Ravens '22 third-round pick (#100 overall)

Baltimore's first round pick (25th overall) in the 2019 NFL Draft, Brown has 225 receptions for 2,700 yards and 23 TDs in 50 games (45 starts) in his career. The 25-year old set career highs with 91 receptions for 1,008 yards last season while starting all 16 games in which he played.

Has also played in three postseason games and totaled 18 receptions for 322 yards.



Since he entered the league in 2019, only two players in the NFL have more TD receptions of 20+ yards (12) and 40+ yards than Brown (7).

, ccc	cions of Eo. yaras (EE) an	u .u. j	, W. W. C.	IGHT DI CHITTI I I	
NFL Leaders TD Catches of 20+ Yds (2019-22)			NFL Leaders TD Catches of 40+ Yds (2019-22)		
Rnk	Player (Team)	TDs	Rnk	Player (Team)	TDs 13
1	Tyreek Hill (Mia)	17	1	Tyreek Hill (Mia)	13
2	Mike Evans (TB)	13	2	A.J. Brown (Phi)	8
3	Marquise Brown (AZ)	12	3t	Marquise Brown (AZ)	7
4	D.K. Metcalf (Sea)	11	3t	Tyler Lockett (Sea)	7
5t	A.J. Brown (Phi)	10	3t	Marquez VScantling (KC)	7
5t	Diontae Johnson (Pit)	10	3t	Mike Williams (LAC)	7
5t	Darius Slayton (NYG)	10	3t	Stefon Diggs (Buf)	7
5t	Mike Williams (LAC)	10			

- BROWN'S TD CONNECTIONS

 Dating back to his two seasons (2017-18) at Oklahoma, Brown has 40 TD receptions, 39 of which have come from three different Heisman Trophy winning QBs (Kyler Murray, Baker Mayfield, Lamar Jackson) and the other coming from QB Trace McSorley - his former teammate in Baltimore and current teammate with the Cardinals.
- Of his 17 TD receptions at Oklahoma, 11 came from Murray including Brown's first TD with the Sooners (87-yarder from Kyler on 9/16/17 vs. Tulane)
- Brown's 11 TD catches from Murray at Oklahoma averaged 51.0 yards. Only one covered fewer than 20 yards and seven covered 50+ yards.

THE RELATIONSHIP RUNS DEEP

WR Marquise Brown received his nickname "Hollywood" during his time at the University of Oklahoma. It was with the Sooners that Brown met - and became best friends with - Cardinals QB Kyler Murray.

Brown and Murray played together with the Sooners for two seasons (2017-18), including in 2018 when Brown had 75 receptions for 1,318 yards and 10 TDs. That season, Brown led the

nation in receptions of 40+ yards (11), 50+ yards (7) and 60+ yards (4) and Murray won the Heisman Trophy.



They were both selected in the first round of the 2019 NFL Draft - Murray #1 overall to Arizona and Brown #25 overall to Baltimore. Even though they were not playing together, the two continued to work out together in the offseason.

"In college you go through more with your quarterback than in the NFL," Brown said of the tight bond. "Me and Kyler, we got in together, we were on the 'B' squad against the starting defense (at Oklahoma) to all the way to both of us playing.

MOORE READY FOR LEAP IN YEAR TWO

Despite playing just 14 games in a limited role as a rookie last season, WR Ron-

dale Moore totaled 973 all-purpose yards: 435 receiving; 76 rushing; 171 punt return; 291 kickoff return. That tied for eighth among NFL rookies in 2021.

NFL Rookie Leaders – All-Purpose Yards (2021) Player (Team) RB Najee Harris (Pit) **Yḋs** 1,667 WR Ja' Marr Chase (Cin) RB Javonte Williams (Den) WR Jaylen Waddle (Mia) 1,476 RB Khalil Herbert (Chi) RB Eli Mitchell (SF) TE Kyle Pitts (Atl) .179 1,100 1,026 WR Rondale Moore (AZ) WR Amon-Ra St. Brown (Det) **973** 973

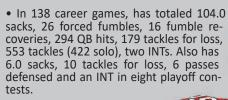


Despite his success last season - including a franchise single-game rookie record 11 catches at Seattle in Week 11 and scoring the Cardinals longest TD of the year in Week 2 vs. Minnesota (77-yard TD catch) - much is being expected of the second-year pro in 2022.

"We utilized him in different ways than we will this year," head coach Kliff Kingsbury said this offseason. "But he's a dynamic route runner. I think that's what people are going to see. He's really good getting out of his cuts, good at the top of routes, so I think people are going to see a different side of him.

J.J. WATT - AT A GLANCE

- After spending his first 10 seasons with the Texans who selected Watt in the first round (11th overall) in the 2011 NFL Draft signed a two-year contract with the Cardinals on 3/2/21 as a free agent.
- A five-time 1st-team All-Pro and five-time Pro Bowl selection, was also named the 2017 Walter Payton NFL Man of the Year.
- Has been named NFL Defensive Player of the Year three times (2012, '14-15), tied with Rams DT Aaron Donald and Giants LB Lawrence Taylor for the most in NFL history.



• Has scored seven career TDs (6 regular season, 1 postseason): 3 career receiving TDs, 3 INT return TDs and a fumble return TD.

NFL LEADER

- His 179 tackles for loss, 294 QB hits, 48 games with multiple tackles for loss and 26 games with 2.0+ sacks lead the NFL since he entered the league in 2011.
- Has 104.0 career sacks. Since entering the NFL in 2011, only Von Miller (118.5), Cameron Jordan (108.5) and Chandler Jones (107.5) have more.
- Led the NFL in sacks with 20.5 in 2012 and 17.5 in 2015 and finished second in the league with 20.5 in 2014 and 16.0 in 2018.
- Has 66 passes defensed in his career. Among active NFL defensive linemen, only Kansas City's Carlos Dunlap (69) has more.
- Played 1,016 total snaps in 2020, which led all NFL defensive linemen. Has played 1,000+ snaps in a season six times.

NFL HISTORY

- Only player in NFL history to have multiple seasons of 20.0 or more sacks (2012, '14) and joins Hall of Famer Reggie White as the only players in NFL history to post three or more seasons with at least 17.5 sacks (2012, '14-15).
- Ranks fifth in NFL history (min. 75 games played) in sacks per game (.753), trailing only brother T.J. Watt (.936), Reggie White (.853), De-Marcus Ware (.778) and Aaron Donald (.763).
- Became just the fourth player in NFL history to record at least 100.0 career sacks in his first 120 games (Reggie White, Bruce Smith, De-Marcus Ware).
- In the 17 years (2006-22) Pro Football Reference has tracked QB hits, owns the NFL's four highest single-season totals: 51 in 2014, 50 in 2015, 46 in 2013 and 43 in 2012.
- His six AFC Defensive Player of the Month awards are tied for the most by any defensive player in NFL history (Bruce Smith) while his seven AFC Defensive Player of the Week awards rank second (Aaron Donald-8) for the most among any active players in the league.

OFF THE FIELD

- Wife, Kealia, plays for the Chicago Red Stars of the NWSL and his brothers, Derek (FB) and T.J. (LB), play for the Pittsburgh Steelers.
- In response to the devastation in Houston as the result of Hurricane Harvey in 2017, organized what would become the largest crowd-sourced fundraiser in history. Originally set a goal of \$200,000 but within 19 days, more than 200,000 individuals collectively donated \$37 million to the cause. Contributions continued, and the final tally reached \$41.6 million.

INSIDE WATT'S SACK TOTALS

In Week 2 at Las Vegas, Watt took down Raiders QB Derek Carr in the first quarter. Carr became the 42nd different QB Watt has sacked in his career.

In Week 3, Watt took down QB Matthew Stafford for his first career sack against the Rams.

With a sack on Sunday vs. Philadelphia, Eagles QB Jalen Hurts would become the 43rd different QB Watt has sacked in his career.

Sacks By Quarterback (42) Sacks Quarterback

Sacks	Quarterback
11.0	Andrew Luck
10.5	Blake Bortles
6.5	Zach Mettenberger
5.0	Jake Locker
4.5	Alex Smith
4.0	Ryan Fitzpatrick
4.0	Eli Manning
4.0	Matthew Stafford
3.5	Blaine Gabbert
3.5 3.5	Ryan Tannehill
3.0	Drew Brees
3.0	Matt Hasselbeck
3.0	
5.U 5.E	Philip Rivers
2.5	Peyton Manning
2.5	Mark Sanchez
2.0	Sam Darnold
2.0	Joe Flacco
2.0	Chad Henne
2.0	Lamar Jackson
2.0	Matt McGloin
2.0	Aaron Rodgers
2.0	Matt Ryan
1.5	Marcus Mariota
1.0	Josh Allen
1.0	Kyle Allen
1.0	Derek Carr
1.0	Andy Dalton
1.0	Robert Griffin III
1.0	Brian Hoyer
1.0	Case Keenum
1.0	Jake Luton
1.0	Baker Mayfield
1.0	Colt McCoy
1.0	Cam Newton
1.0	Dan Orlovsky
1.0	Brock Osweiler
1.0	Carson Palmer
1.0	Christian Ponder
1.0	Dak Prescott
1.0	Ben Roethlisberger
0.5	Josh Freeman
0.5	Russell Wilson



Sacks By Opponent

Watt has at least a partial sack against 28 different teams.

Sacks By Opponent (28)

Sacks	Opponent `
18.0	Opponent Tennessee
17.0	Jacksonville
13.0	Indianapolis
5.0	NY Jets
4.5	Kansas City
4.0	Baltimore [']
	NY Giants
3.5	Denver
	Miami
3.0	Detroit
	Las Vegas
	New Orleans
2.0	Atlanta
	Buffalo
	Carolina
	Cleveland
	Green Bay
	LA Chargers
	Washington
1.5	Philadelphia
1.0	Arizona
	Cincinnati
	Dallas
	L.A. Rams
	Minnesota
	Pittsburgh
0.5	Seattle
	Tampa Bay
	7

Teams w/ no sacks against: Chicago

Houston New England San Francisco

WATT AND 104.0 AND COUNTING

Watt has 104.0 sacks in his career. Only three active players have more.


Active NFL Leaders - Career Sacks

<u>Rnk</u>	Player (1st Year)	Sacks
1	Von Miller (2011)	118.5
2	Cameron Jordan (2011)	108.0
3	Chandler Jones (2012)	107.5
4t	J.J. Watt (2011)	104.0
4t	Justin Houston (2011)	104.0

Watt recorded career sack #104 in the Cardinals game vs. the Rams in Week 3 - while playing in his 137th career game. He became just the 10th player in NFL history with at least 104.0 sacks in his first 137 career games.

NFL History - Sacks Thru 1st 137 Career Games

NFL History - Sacks Thru 1" 137 Career Game				
Rnk	<u>Player</u>	Sacks	Seasons	
1	Reggie White+	137.0	1985-93	
2	DeMarcus Ware	116.0	2005-13	
3	Bruce Smith+	116.0	1985-94	
4	Jared Allen	114.0	2004-12	
5	Von Miller	109.0	2011-21	
6	Lawrence Taylor+	108.5	1982-90	
7t	Chandler Jones	106.5	2012-21	
7t	Leslie O'Neal	106.5	1986-96	
7t	Derrick Thomas+	106.5	1989-97	
10	J.J. Watt	104.0	2011-22	
+Hall	of Fame Inductee			



A SCORING THREAT ON DEFENSE

One of the NFL's top pass rushers, **Watt** has also proved to be a scoring threat, both on offense and defense. Including postseason, Watt has scored seven TDs in his career (6 regular season, 1 postseason).

He has three career receiving TDs, three INT return TDs and

His most recent TD came in Week 12 of 2020 when he picked off a Matthew Stafford pass and returned it 19 yards for a TD in a win vs. Detroit.



*2011 Postseason

Watt's Career Io	uchdowns	
Type	Dist. (Yds)	Opponent
INT Return	19	11/26/20 @ Detroit (QB Matthew Stafford)
Receiving	1	11/30/14 vs. Tennessee
Receiving	2	11/16/14 @ Cleveland
Fumble Return	45	10/9/14 vs. Indianapolis
INT Return	80	9/28/14 vs. Buffalo (QB E.J. Manuel)
Receiving	1	9/14/14 @ Oakland
INT Return	29	1/7/12 vs. Cincinnati (QB Andy Dalton)*

MAKING PLAYS ON THE BALL

Throughout his career, **Watt** has shown a remarkable ability to both force and recover fumbles. Since his rookie season in 2011, he has 26 forced fumbles and 16 fumble recoveries in the regular season.

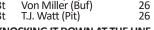
In the past 12 seasons (2011-22), Watt's 16 fumble recoveries rank second among active players while only two active defenders have more forced fumbles.

Active NFL Leaders - Fumble Recoveries

<u>Rnk</u>	Player (Team)	<u>FR</u>
1	Lavonte David (TB)	17
2	J.J. Watt (AZ)	16
3	Justin Houston (Bal)	14
4	Fletcher Cox (Phi)	13
5	Calais Campbell (Bal)	12

Active NFL Leaders – Forced Fumbles

7	C INI E ECAUCIS I DICCU	I WIIIN
<u>Rnk</u>		FF 33
1	Chandler Jones (LV)	33
2	Robert Quinn (Chi)	31
3t	J.J. Watt (AZ)	26
3t	Von Miller (Buf)	26
3t	T.J. Watt (Pit)	26



KNOCKING IT DOWN AT THE LINE

Watt also has 66 passes defensed in his career. Among active NFL defensive linemen, only Kansas City's Carlos Dunlap (69) has more.

Active NFL Leaders - Passes Defensed (D-Linemen)

Rnk	Player (Team)	FF
1	Carlos Dunlap (KC)	69
2	J.J. Watt (AZ)	66
3t	Cameron Jordan (NO)	56
3t	Calais Campbell (Bal)	56
5	Cameron Heyward (Pit)	43

A WATT OF ACCOMPLISHMENTS

In his first 11 NFL seasons, Watt accumulated 547 tackles, 102.0 sacks, 26 forced fumbles, 16 fumble recoveries, 292 QB hits, 177 tackles for loss, 63 passes defensed and two INTs during the regular season.

His list of accomplishments is long. Those accolades include being one of just three

NORS

players in league history to be named AP NFL Defensive Player of the Year at least three times.

There have been eight players in league history that have earned multiple DPOY Awards. Six are enshrined in the Pro Football Hall of Fame. The other two are Watt and Rams DT Aaron Donald.

vers w/ Multiple AP NFL DPOY Awards

riayers w/ ividitiple Ar INFL DPOT Awards					
Player	DPOY	Years			
J.J. Watt	3	2012, 2014-15			
Aaron Donald	3	2017-18, 2020			
Lawrence Taylor+	3	1981-82, 1986			
Reggie Whité+	2	1987, 1998			
Ray Lewis+	2	2000, 2003			
Joé Greene+	2	1972, 1974			
Mike Singletary+	2	1985, 1988			
Bruce Smith+ '	2	1990, 1996			
+Hall of Fame Induct	tee	,			

WATT'S CAREER SNAPSHOT
NFL Defensive Player of the Year (3x): 2012, 2014, 2015
Walter Payton NFL Man of the Year: 2017
Pro Bowl (5x): 2012, 2013, 2014, 2015, 2018
1st-Team All-Pro (5x): 2012, 2013, 2014, 2015, 2018
NFL Sack Leader (2x): 2012 (20.5), 2015 (17.5)
AFC Defensive Player of the Month: 6 times
AFC Defensive Player of the Week: 7 times AFC Defensive Player of the Week: 7 times



In addition to his 104.0 career sacks, Watt also has 294 QB hits since entering the league in 2011. That is far and away the highest total in the NFL during that span ac-cording to ProFootballReference.com.

00.0	co. a b to c. cottoa te.e. ece.ec			
NFL Leaders - QB Hits (2011-22)				
Rnk	Player (Team)	QBH		
1	J.J. Watt (AZ)	294		
2	Carlos Dunlap (KC)	242		
3	Von Miller (Buf)	237		
4	Aaron Donald (LAR)	230		
5	Cameron Jordan (NO)	210		



In the 17 years (2006-22) the site has tracked QB hits, Watt owns the NFL's four highest single-season totals.

<u>~ .</u>	med, redict diring t	,, <u>c</u> ,,,,	Jour migness sing		
NFL Single-Season Leaders - QB Hits (2006-20)					
Rnk	Player	QBH	Season		
1	J.J. Watt	51	2014		
2	J.J. Watt	50	2015		
3	J.J. Watt	46	2013		
4	J.J. Watt	43	2012		
5t	Aaron Donald	41	2018		
5t	T.J. Watt	41	2020		

Watt has 179 tackles for loss in his career, leading all active NFL defenders.

Active NFL Leaders - Tackles for Loss			
Rnk	Player (Team)	TFL	
1	J.J. Watt (AZ)	179	
2	Calais Campbell (Bal)	162	
3	Von Miller (Buf)	159	
4	Aaron Donald (I AR)	155	
5	Cameron Jordan (NO)	140	

In the last 12 seasons (2011-22), a player has recorded at least 28 tackles for loss in a season five times. Watt accounts for three of those five seasons.

NFL Players w/ 28+ Tackles For Loss in a Season (2011-21)

_

A CONSTANT SOURCE OF PRESSURE

Both by the season, and by the game, Watt's sacks have come in bunches. He is the only active player in the NFL with at least three seasons of 17.0+ sacks.

Active NFL Leaders - Seasons w/ 17+ Sacks Years (Sacks)
2012 (20.5), 2014 (20.5), 2015 (17.5)
2017 (17.0), 2019 (19.0)
2013 (19.0), 2021 (18.5) Player (Current Team)
J.J. Watt (AZ)
Chandler Jones (LV)
2 2t 2t Robert Quinn (Chi) 2021 (22.5 2019 (19.5 4t T.J. Watt (Pit) 4t Shaquil Barrett (TB) 2018 (20.5) 2014 (22.0) 2012 (18.5) 4t Aaron Donald (LAR) 4t Justin Houston (Bal) 1 4t Von Miller (Buf) 4t

Aldon Smith (FÁ) 2012 (19.5) Watt has 31 career multi-sack (1.5+) performanc-

es, the most among all active NFL defenders.

Active NFL Leaders - Games w/ Multiple Sacks (1.5+) Rnk Player (Current Team)

1 J.J. Watt (AZ) Games 31

Von Miller (Buf) 26 25 25 Chandler Jones (LV) ۵t Justin Houston (Bal) Jason Pierre-Paul (FA) Cameron Jordan (NO)

Watt has had at least 2.0 sacks in a game 26 times in his career. That total also leads all active NFL defenders.

Active NEL Leaders - Games w/2.0+ Sacks

Rnk	Player (Current Team)	Games
1	J.J. Watt (AZ)	26
2t	Chandler Jones (LV)	22
2t	Cameron Jordan (NO)	22
4t	Jason Pierre-Paul (FA)	21
4t	Von Miller (Buf) ` ´	21
6	Justin Houston (Bal)	20

Watt has six career games with 3.0+ sacks. Among active players, only Justin Houston (8) has more games with 3.0+ sacks than Watt (7).

Active NFL Leaders - Games w/3.0+ Sacks Player (Current Team) Justin Houston (Bal) <u>Rnk</u> J.J. Watt (AZ) 2t 2t 2t 2t





THE NFL STANDARD AT SAFETY

"The auv is a human eraser. He makes a ton of tackles, he brings energy, he brings juice, he's physical. He's our leader and our heart and soul on defense." – GM Steve Keim

S Budda Baker had another outstanding year in 2021 on his way to his fourth career Pro Bowl se-lection. The All-Pro totaled 98 tackles, 2.0 sacks, six tackles for loss, a career-high three INTs, three QB hits, seven passes defensed and a forced fumble in the regular season.

SETTING THE STANDARD AT DEFENSIVE BACK Over the last four seasons (2019-22), Baker leads all NFL DBs in total (395) and solo (276) tackles and leads by a wide margin.



S Harrison Smith (Min) 314

3



INTERCEPTIONS COMING AT A QUICKER PACE NOW

Baker finished the 2021 regular season with a career-high three INTs. Prior to 2021, his career high for INTs in a season was 2 in 2020.

223

49

After going without an INT in his first 50 career games, Baker has five in his last 32 games played.

Of Baker's five career INTs, three have come against division opponents (2 vs. San Francisco and 1 vs. Seattle).

THOMPSON'S BIG ASCENT IN 2021

S Jalen Thompson - selected in the fifth round of the 2019 NFL Supplemental Draft out of Washington State - had a Pro Bowl caliber season in 2021. He established career highs in tackles (120), solo tackles (78), INTs (3), passes defensed (7) and tackles for loss (3).

He was one of just five players - and three defensive backs - in the NFL with 100+ tackles, 3+ INTs and 5+ passes defensed during the regular season.

Players w/ 100+ Tackles, 3+ IN	ITs and	5+ PD	in 2021
Player (Team)	Tkl	INT	PD
LB Foyesade Oluokun (Atl)	19 2	3	6
LB Darius Leonard (Ind)	122	4	8
S Jalen Thompson (AZ)	120	3	7
S Xavier Woods (Min)	108	3	10
CB Kenny Moore (Ind)	102	4	13

Thompson's 120 tackles in 2021 were a team high and also marked the second-highest total in the NFL among defensive backs.

2021 NFL Leaders - Total Tackles (DBs)									
Rnk	Player (Team)	Tkl							
1	S Minkah Fitzpatrick (Pit)	124							
2	S Jalen Thompson (AZ)	120							
3	S Derwin James (LAC)	118							
4	CB Logan Ryan (NYG)	117							
5t	S Johnathan Abram (LV)	114							
5t	S Harrison Smith (Min)	114							



ARIZONA'S OWN INTERCEPTION LEADER

Third-year CB **Byron Murphy Jr.** - a native of Scottsdale and a product of Saguaro High School - was one of the Cardinals top defenders in 2021.

(2021)

In 16 regular season games, he totaled 64 tack-les, 4 INTs (one returned for a TD), 12 passes defensed, a forced fumble and a fumble recovery.

Murphy's 4 INTs and 12 passes defensed both set career-highs. He had one INT and 18 passes defensed in his first two NFL seasons combined (31 games).

Murphy was one of just 11 players in the NFL with 12+ passes defensed and 4+ INTs in 2021.

zz · passes acjensea and	<i>y</i>	* 1 3 111 E
NFL Players with 4+ INTS Player (Team)	PD	INT
J.C. Jackson (NE)	23	8
Trevon Diggs (Dal)	21	11
James Bradberry (NYG)	17	4
Xavien Howard (Mia)	16	5
Jalen Ramsey (LAR)	16	4
Pat Surtain II (Den)	14	4
Kevin Byard (Ten)	13	5 5
Rasul Douglas (GB)	13	5
Kenny Moore (Ind)	13	4
Byron Murphy Jr. (AZ)	12	4
Justin Simmons (Den)	12	5



ANOTHER GOLDEN SEASON

LB Markus Golden had a highly-productive season for the Cardinals in 2021. He recorded 48 tackles, a team-high 11.0 sacks, 10 tackles for loss, 19 QB hits, four forced fumbles, two fumble recoveries and a pass defensed in the regular season.

Golden joined T.J. Watt as the only players in the NFL last season with 10.0+ sacks, 4+ forced fumbles and 2+ fumble recoveries.

During the 2021 regular season, Golden:
--tied for 11th in the NFL in sacks
--tied for 7th in forced fumbles

--tied for 8th in fumble recoveries

The 2021 season was Golden's third with 10.0+ and his second as a member of the Cardinals (12.5 in

2016). Dating back to 2016, only Chandler Jones (5), Aaron Donald (5), Myles Garrett (4), Joey Bosa (4), Cameron Jordan (4) and T.J. Watt (4) have more seasons with 10.0+ sacks than Golden (3).

MARKUS DOUBLES UP

Golden is one of just six players in Cardinals history with multiple seasons of 10.0+ sacks. With another such season in 2022, he would become just the fourth player in team annals with three double-digit sack campaigns.

Franchise Record - Seasons w/ 10.0+ Sacks (Career)

Player (Years) Chandler Jones (2016-21) 2̄t Simeon Rice (1996-2000) Al Baker (1983-86)

Markus Golden (2015-18; 20-)

Freddie Joe Nunc (2015-18) 2t 4t 4t Curtis Greer (1982-87)

SIMMONS' BIG SEASON IN 2021

Following a standout season in 2021, third-year LB Isaiah Simmons - the Cardinals first round (8th overall) pick in the 2020 NFL Draft - is expected to make another big leap this season.

A rare athlete for his position, Simmons is one of the fastest players on the team - having run a 4.39 40yard dash at the 2020 NFL Combine.

He will continue to be used all over the field in 2022. seeing action at LB, nickel and safety according to de-fensive coordinator Vance Joseph.

"He's a big man who can tackle, run and chase, he can blitz, he could play that edge," Jospeh said at the start of training camp. "But also he's covered guys in the slot like CeeDee Lamb and those guys and he likes it. That's different from most linebackers.

In 2021 Simmons proved to be the versatile defen-

sive weapon the Cardinals hoped he would be. <u>He finished the regular season</u> with 103 tackles, 7 passes defensed, an INT, 4 forced fumbles, 4 tackles for loss, 4 QB hits and 1.5 sacks.

Simmons become the first Cardinals defender since Tim McDonald in 1988 to have 100+ tackles and 4+ forced fumbles in a season.

He also joined Colts All-Pro LB Darius Leonard as the only players in the NFL last season with 100+ tackles, 4+ forced fumbles and 7+ passes defensed.

ALLEN BECOMES A PLAYMAKER ON "D"

Like LB Isaiah Simmons - DL **Zach Allen** is a young defender who had a breakout season for the Cardinals in 2021. Selected in the third round (65th overall) of the 2019 NFL Draft, Allen emerged as a playmaker last season.

In 15 games (14 starts) last season, Allen established career highs in tackles (48), sacks (4.0), tackles for loss (5), QB hits (14), passes defensed (4), fumble recoveries (3) and also recorded his first career INT. He scored his first career TD with a 16-yard fumble return in the regular season final formal tables. <u>nale vs. the Seahawks.</u>



Allen had twice as many sacks in 2021 (4.0) as he had in his first two years combined (2.0) while also more than doubling his previous career high for QB hits (from 6 in 2020 to 13 in 2021). Allen's three fumble recoveries were tied for the NFL lead among all defenders in 2021, and he was the only defensive lineman in the NFL with three fumble recoveries.

2021 NFL Leaders - Defensive Fumble Recoveries

Player (Team)
DL Zach Allen (AZ)
LB Darius Leonard (Ind)
S Tyrann Mathieu (KC)
LB T.J. Watt (Pit)
LB Fred Warner (SF) Rnk 1t 1t <u>FR</u> 3 3 3 3 3 3 3 3 3 3 1t 1t 1t LB Frankie Luvu (Car)

PRATER KICKS PAST 1,600 POINTS

After connecting on all four of his FG attempts in Week 3 vs. the Rams, K Matt Prater became just the 24th player in NFL history - and one of just three active players - with at least 1,600 career points.

Active NFL Leaders - Career Points Rnk Player (Team)
1 Robbie Gould (SF) 1.853 Mason Crosby (GB)
Matt Prater (AZ) 1,827 3 1.613 Nick Folk (NE) 1.409 Justin Tucker (Bal) 1.389

During his first season with the Cardinals, Prater accumulated 137 points (30 FG, 47 PAT) in 2021. That tied for the second-highest single-season total in franchise history.

Franchise Record - Points (Season)

Rnk	Player (Year)	Points (Type)
1	Neil Rackers (2005)	140 (40 FG, 20 PAT)
2t	Matt Prater (2021)	137 (30 FG, 47 PAT)
2t	Chandler Catanzaro (2015)	137 (28 FG, 53 PAT)
4t	Zane Gonzalez (2019)	127 (31 FG, 34 PAT)
4t	Jay Feely (2013)	127 (30 FG, 37 PAT)

The 2021 season marked Prater's 11th with 100+ points in his career. It was also his seventh consecutive season (2015-21) scoring 100+ points.

ONE OF THE BEST EVER FROM LONG DISTANCE

Prater tied h<u>is career high and established a Car</u>dinals single-season record with seven made FGs of 50+ yards in 2021.

Franchise Record – FGs of 50+ Yards (Season)

		50
Matt Prater	(2021)	7
Neil Rackers	(2005)	6
Neil Rackers	(2004)	5
Phil Dawson	(2017)	4
Greg Davis (1	1993) ´	4
	Matt Prater Neil Rackers Neil Rackers Phil Dawson	Player (Year) Matt Prater (2021) Neil Rackers (2005) Neil Rackers (2004) Phil Dawson (2017) Greg Davis (1993)

Now in his 17th season, Prater is the NFL's alltime leader with 66 career FGs of 50+ yards.

NFL History - Field Goals Made of 50+ Yards Player Matt Prater Made 66 58 <u>Rnk</u> Att. 89 105 Sebastian Janikowski 93 Jason Hanson Justin Tucker Adam Vinatieri



Prater has made 66-of-89 FG attempts from 50+ yards in his career. His 74.2% success rate is the second-best in NFL history.

NFL I	History - Field Goal Per	centage	From 50	+ Yards
Rnk	Playér	Pct.	Made	Att.
1	Stephen Gostkowski	74.4	32	43
2	Matt Prater	74.2	66	89
3	Justin Tucker	73.9	51	69
4	Harrison Butker	72.4	21	29
5	Jeff Wilkins	72.2	26	36

PRATER (REALLY) GOOD FROM 60+

In Week 2 vs. Minnesota last season - in just his second game with the Cardinals - Prater set a franchise record with a 62-yard FG.

Franchise Record - Longest Field Goal

1 2 3 4t	Player Matt Prater Jay Feely Chandler Catanzaro Zane Gonzalez Phil Dawson	<u>Dist</u> 62 61 60 57 57	Opponent 9/19/21 vs. Minnesota 10/14/12 vs. Buffalo 9/25/16 at Buffalo 9/13/20 at San Franciso 11/26/17 vs. Jacksonvil
4t	Phil Dawson	5/	11/26/17 vs. Jacksonv

There have been just 13 made FGs of at least 62 yards. Prater - who owns the second-longest FG in NFL history (64 yards) - has two of those. He joins Brett Maher (3) as the only kickers in league history with multiple FGs of 62 yards or longer.

NFL F	NFL History - Longest Made Field Goal								
Rnk	Player (Team)	Dist	Opponent						
1	Justin Tucker (Bal)	66	9/26/21 at Detroit						
2	Matt Prater (Den)	64	12/8/13 vs. Tennessee						
3t	Brett Maher (Dal)	63	10/20/19 vs. Philadelphia						
3t	Graham Gano (Car)	64 63 63 63 63	10/7/18 vs. NY Giants						
3t	David Akers (SF)	63	9/9/12 at Green Bay						
3t	Sebastian Janikówski (Oak)	63	9/12/11 at Denver '						
3t	Jason Elam (Den) ` ´	63	10/25/98 vs. Jacksonville						
3t	Tom Dempsey (NO)	63	11/8/70 vs. Detroit						
9t	Matt Prater (AZ)	63 62	9/19/21 vs. Minnesota						
2 3t 3t 3t 3t 3t 3t 9t	Brett Maher (Dal)	62	10/13/19 at N.Y. Jets						
9t	Brett Maher (Dal)	62	12/9/18 vs. Philadelphia						
9t 9t 9t	Stephen Gostkowski (NE)	62 62 62	11/19/17 at Oakland						
9t	Matt Bryant (TB)	62	10/22/06 vs. Philadelphia						

Prater owns franchise records for the longest FG with Denver (64 yards), Arizona (62 yards) and Detroit (59 yards, twice).

LEE STILL KICKING IN SEASON #19

K Andy Lee is in his sixth season with the Cardinals - and his 19th season in the NFL - in 2022. Among all active players, only Tampa Bay QB Tom Brady (23rd NFL season in 2022) has played more seasons than Lee.

Active Players with Most Seasons Played (2022 Included)

<u>Player (leam)</u>	<u>Seasons</u>	1° Year
QB Tom Brady (TB)	23	2000
P Andy Lee (AZ)	19	2004
OL Jason Peters (Dal)	19	2004
QB Aaron Rodgers (GB)	18	2005
K Robbie Gould (SF)	18	2005
	QB Tom Brady (TB) P Andy Lee (AZ) OL Jason Peters (Dal) QB Aaron Rodgers (GB)	QB Tom Brady (TB) 23 P Andy Lee (AZ) 19 OL Jason Peters (Dal) 19 QB Aaron Rodgers (GB) 18

On August 11, Lee turned 40 years old. He joins Brady (45) and Jason Peters (40) as the only active NFL players currently playing in their 40s.

Lee finished in the top-10 in punting average in 15 of his first 18 NFL seasons.

That includes ranking 7^{th} (2017), 1^{st} (2018), 2^{nd} (2019) and 3^{rd} (2021) during his five seasons with the Cardinals.

<u>Lee's 46.7-yard career punting average is tied</u> for the fifth-best in NFL history.

NFL History – Career Punting Average (Career)
Rnk Player (Seasons)
1 Shane Lechler (2000-17) 47.6
2 Michael Dickson (2018-)* 47.1
3t Cameron Johnston (2018-)* 47.1
5t Andy Lee (2004-)* 46.7
5t Johnny Hekker (2012-)* 46.7
5t Marquette King (2013-18) 46.7
5t Brandon Fields (2007-15) 46.7
8t Logan Cooke (2018-)* 46.6
10 Thomas Morstead (2009-)* 46.5
*Active Player



His 459 career punts inside the 20-yard line rank fourth in NFL history.

	History – Punts Inside the 20 (C	areer
Rnk	Player (Seasons)	In20
1	Jeff Feagles (1988-2009)	554
2	Dustin Čolquitt (2005-21)	483
3	Shane Lechler (2000-17)	469
4	Andy Lee (2004-)*	459
5	Sam Koch (2006-21)	453
*Activ	ue Plaver	

*Active Playe

LEE STILL AMONG THE NFL'S BEST

Lee's success has not diminished with age. He has been one of the NFL's top punters since joining the Cardinals in 2017. During that time (2017-22) Lee's 47.6-yard punting average is the best in the NFL.

NFL Leaders - Punting Average (2017-22) <u>Punts</u> Rnk Player (Team) Avg. Andy Lee (AZ 2 Michael Dickson (Sea) 305 47.5 3 397 47.4 4

Tress Way (Was) Brett Kern (FA) 311 47.2 Cameron Johnston (Hou) 311

Lee's five full seasons in Arizona have resulted in the four highest single-season punting averages in franchise history. His 49.0-yard punt-ing average in 2021 broke his own franchise record set in 2018 - when he led the NFL with a <u>48.6-yard average.</u>

Franchise Record – Punting Average (Season)

er. Avg. 19.0 Rnk Player (Season) Andy Lee (2021) Andy Lee (2018) Andy Lee (2019) Andy Lee (2017) 48.6 47.8 47.3 Ben Graham (2009) 47.0



It also marked the third-best average in the NFL last season.

NFL Leaders - Punting Avg. (2021) Player (Team) A.J. Cole (LV) <u>Rnk</u> Jack Fox (Det) 49.2 Andy Lee (AZ) Bryan Anger (Dal) Tress Way (Was) 49.0 4t 48 4 48.4

A look at where Lee's punting averages have ranked in the NFL during his five full seasons with Arizona:

Lee NFL Rank for Punting Average (2017-21)

ear	Avg.	NFL Rank
2021	49.0	3 rd
2020	44.8	22 nd
2019	47.8	2 nd
2018	48.6	1 st
2017	47.3	7 th



CARDINALS PLAYER NOTES (OFFENSE/SPECIAL TEAMS)

QUARTERBACKS

Trace McSorley – Baltimore's 2019 sixth-round pick (197th overall) out of Penn State, has appeared in four NFL games.

Kyler Murray – Won the 2018 Heisman Trophy, was selected 9th overall in the 2018 MLB Draft, 1st overall in the 2019 NFL Draft, earned 2019 AP NFL Offensive Rookie of the Year honors and selected to consecutive Pro Bowls in 2020-21.

RUNNING BACKS

Eno Benjamin – Has appeared in 13 games for Arizona after being selected by the Cardinals in the seventh round (222nd overall) of the 2020 NFL Draft out of Arizona State where he totaled 2,867 rushing yards and 27 TDs in 35 games (25 starts).

James Conner – Two-time Pro Bowler who signed with Arizona in 2021 after four seasons (2017-20) with Pittsburgh, where he played 50 games (33 starts). Was tied for second in the NFL in rushing TDs (15) and ranked third in total TDs (18) in his first season with the Cardinals.

Keaontay Ingram – Cardinals sixth-round pick (201st overall) in the 2022 NFL Draft out of USC. Rushed for 2,722 yards and 16 TDs on 495 carries in 42 collegiate games at Texas and USC.

Jonathan Ward – Played in 31 games for the Cardinals since joining the league in 2020 after joining Arizona as an undrafted free agent out of Central Michigan.

Darrel Williams – Played in 51 games in four seasons (2018-21) with Kansas City as an undrafted free agent out of LSU, rushing for 912 yards and 10 TDs on 237 carries and adding 83 receptions for 762 yards and four TDs. Member of Chiefs team that won Super Bowl LIV. Signed with Arizona in the offseason.

TIGHT ENDS

Stephen Anderson – Entered the NFL as an undrafted free agent with the Texans and was signed by Arizona this summer after spending the last three seasons with the Chargers.

Zach Ertz – Ten-year NFL veteran, three-time Pro Bowler (2017-19) and first-team All-Pro (2018). Became 2nd-youngest TE to surpass 7,000 career receiving yards on October 2. Was acquired by the Cardinals in a Week 6 trade last season.

Trey McBride – Cardinals 2nd round pick (55th overall) in the 2022 NFL draft out of Colorado State. Winner of the 2021 John Mackey Award as nation's top tight end and named the Mountain West 2021-22 Male Athlete of the Year.

Maxx Williams – Former 2nd round pick by the Ravens in the 2015 NFL Draft, has played in 34 games (24 starts) the past four seasons with Arizona.

WIDE RECEIVERS

Marquise Brown— Reunites with college teammate Kyler Murray. In their lone season starting together at Oklahoma in 2018, Brown hauled in 75 receptions for 1,318 yards and 10 TDs, leading the nation in 40+ (11), 50+ (7) and 60+ (4) plays. Was acquired by the Cardinals in a trade from Baltimore.

Greg Dortch – Originally signed with the Jets as an undrafted rookie free agent in 2019 and has appeared in 11 career NFL games (two starts) for the Panthers (2019) and Cardinals (2021-2022).

A.J. Green – Seven-time Pro Bowl selection (2011-17) and two-time second-team All-Pro honoree (2012-13). First receiver in NFL history to be named to the Pro Bowl in each of his first seven seasons.

Rondale Moore – Selected by the Cardinals in the second-round (49th overall) of the 2021 NFL Draft out of Purdue. Last season finished sixth among NFL rookies with 973 all-purpose yards.

OFFENSIVE LINE

Kelvin Beachum – Selected by Pittsburgh in the seventh round (248th overall) of the 2012 NFL Draft and has started 134 of 139 games played with the Steelers (2012-15), Jaguars (2016), Jets (2017-19) and Cardinals (2020-22).

Max Garcia – Has played 97 games (52 starts) with Denver (2015-18) and Arizona (2019-2022). Was claimed off New York Giants practice squad on Sept. 10.

Sean Harlow – Atlanta's fourth round (136th overall) selection of the 2017 NFL Draft and has appeared in 19 games (six starts) for the Falcons (2019) and Cardinals (2021-2022).

Will Hernandez – New York Giants 2018 second round (34th overall) draft choice, started 60 of the 66 games he has appeared in for the Giants and Cardinals. SIgned with Arizona as a free agent in March 2022.

Rodney Hudson – A 12-year NFL veteran, three-time Pro Bowler (2016-17,'19) and 2019 second-team All-Pro selection was acquired by the Cardinals in a trade with the Las Vegas Raiders in March of 2021.

D.J. Humphries – Cardinals first-round pick (24th overall) in the 2015 NFL Draft out of Florida, has started all 79 NFL games played, including all 69 at LT since 2019.

Josh Jones – Arizona's 2020 third-round pick (72nd overall) out of Houston where he started all 45 games he played at LT in four seasons (2016-19) for the Cougars. Has played 32 games (12 starts) for the Cardinals during his first three NFL seasons.

Billy Price – Cincinnati's first-round pick (21st overall) in the 2018 NFL Draft out of Ohio State, started 34 of 59 games with the Bengals and Giants during his first four seasons.

Justin Pugh – Has started 117-of-118 games played with the Giants (2013-17) and Cardinals (2018-22) since entering the league as a first-round pick (19th overall) in the 2013 NFL Draft. His 116 starts have come at left guard (71), right tackle (38), right guard (7) and left tackle (1).

Lecitus Smith – Arizona's second pick in the sixth-round (215th overall) of the 2022 NFL Draft out of Virginia Tech, where he appeared in 45 games at guard and left tackle. Was originally recruited to play tight end.

SPECIALISTS

Aaron Brewer – Entered the league with the Broncos as a rookie free agent and has played 150 regular season and eight playoff games with Denver (2012-15) and Arizona (2016-22).

Andy Lee – The four-time All-Pro joined Arizona in 2017 after playing for the 49ers (2004-14), Browns (2015) and Panthers (2016). Ranks third in NFL history in career punting yards (65,969).

Matt Prater – Two-time Pro Bowler (2013, '16) and NFL record-holder for FGs of 50+ yards (66). Joined Arizona in 2021 after 14 seasons with the Lions, Broncos and Falcons.

CARDINALS PLAYER NOTES (DEFENSE)



DEFENSIVE LINE

Zach Allen – Cardinals third-round pick (65th overall) in the 2019 NFL Draft out of Boston College. Posted a career-year in 2021 with 48 tackles, 4.0 sacks, 14 QB hits and tied for the NFL lead with three fumble recoveries.

Michael Dogbe – Selected by Arizona with its second pick in the seventh round (249th overall) of the 2019 NFL Draft out of Temple. Has appeared in 31 games (three starts) in his NFL career.

Leki Fotu – Cardinals first pick in the fourth round (114th overall) of the 2020 NFL Draft. Has appeared in 32 games (three starts) for the Cardinals during his first three NFL seasons. Family hails from the island of Tonga.

Rashard Lawrence – Arizona's second pick in the fourth-round (131st overall) of the 2020 NFL Draft out of LSU, where he was a three-time team captain including for LSU's 2019 National Championshp team.

Jonathan Ledbetter – Originally sigend with Miami as an undrafted free agent in 2019, has played in three NFL games with the Dolphins and Cardinals.

J.J. Watt – Five-time first-team All-Pro, five-time Pro Bowl selection, three-time NFL Defensive Player of the Year and 2017 Walter Payton NFL Man of the Year. Signed a two-year contract with Arizona in 2021 after 10 years in Houston.

LINEBACKERS

Zaven Collins – Selected by the Cardinals in the first round (16th overall) of the 2021 NFL Draft out of Tulsa where he received the Bronko Nagurski Trophy, the Chuck Bednarik Award and the Lombardi Award.

Victor Dimukeje – Selected by Arizona with their first pick of the sixth round (210th overall) of the 2021 NFL Draft out of Duke. Earned All-ACC honors as a junior and senior and named a semifinalist for the 2020 Lott IMPACT Trophy.

Dennis Gardeck – Named a Pro Bowl alternate on special teams in 2019 and selected as a team captain each of the last three seasons (2020-22). Signed by Arizona as a rookie free agent out of Sioux Falls in 2018 and has played 62 games in five seasons.

Markus Golden – Arizona's 2015 second-round pick (58th overall) out of Missouri has appeared in 98 games for the Cardinals (2015-18; 2020-22) and Giants (2019-20). Led the Arizona defense with 11.0 total sacks during the 2021 season.

Devon Kennard – Nine-year NFL veteran and Phoenix native has played 115 games (72 starts) with the Giants (2014-17), Lions (2018-19) and Cardinals (2020-22) after being selected by New York in the fifth-round (174th overall) of the 2014 NFL Draft.

Jesse Luketa – Selected by the Cardinals in the seventh round (256th overall) of the 2022 NFL Draft out of Penn State. A native of Ottawa, Ontario, played four seasons (2018-21) at Penn State and appeared in 46 games.

Ben Niemann – Undrafted free agent out of Iowa, signed with Kansas City in 2018 and appeared in 66 games with the Chiefs (2018-21) and Cardinals (2022) and was a member of the Super Bowl LIV championship team.

Myjai Sanders – Selected by Arizona with its second pick in the third round (100th overall) of the 2022 NFL Draft out of Cincinnati. Finished 2021 leading the AAC with 62 total QB pressures and was a two-time first-team AAC selection (2020-21).

Isaiah Simmons – Named to the 2020 PFWAAII-Rookie team after being selected eighth by the Cardinals out of Clemson. One of two NFL players with 100+ tackles, 4+ forced fumbles and 7+ passes defensed last season.

Cameron Thomas – Arizona's first pick in the third-round (87th overall) of the 2022 NFL Draft out of San Diego State. Last season he led the conference with 11.5 sacks, 21 QB hurries and tied the conference record with 20.5 tackles for loss.

Ezekiel Turner – Signed with Arizona as an undrafted rookie free agent out of Washington in 2018. Has blocked two punts and has 44 special teams tackles in 51 career games.

Tanner Vallejo – Buffalo's 2017 sixth-round (195th overall) pick out of Boise State has played 69 games with Buffalo (2017), Cleveland (2018), Washington (2019) and Arizona (2019-22).

Nick Vigil – Signed a one-year contract with Arizona in the offseason. Spent first six seasons with the Vikings (2021), Chargers (2020) and Bengals (2016-19).

DEFENSIVE BACKS

Budda Baker – Arizona's 2017 second-round pick (36th overall) out of Washington is a four-time Pro Bowler (2017, '19-21), three-time team captain (2020-22) and a 2020 first-team All-Pro honors.

Christian Matthew – Arizona's first pick in the seventh-round (244th overall) of the 2022 NFL Draft out of Valdosta State becoming the sixth player to be drafted in school history.

Trayvon Mullen Jr. – Las Vegas' second round (40th overall) selection of the 2019 NFL Draft and has appeared in 39 games (31 starts) since entering the NFL. Was teammates with Isaiah Simmons at Clemson.

Byron Murphy Jr. –Scottsdale native and Arizona's 2019 second-round pick (33rd overall) out of Washington. Has recorded 203 tackles, five INTs and 30 passes defensed in 51 games (43 starts) during his first four NFL seasons.

Jalen Thompson – Selected by Arizona in the fifth-round of the 2019 NFL Supplemental Draft out of Washington State. Signed a three-year contract extension in September 2022.

Marco Wilson – Selected by Arizona in the fourth-round (136th overall) of the 2021 NFL Draft out of Florida. Has started 17 of 18 games played so far in his NFL career.



TFAM

Chiefs

Chiefs

Chiefs

Cardinals

QTR

1

1

2

2

TIME

09:37

03:20

13:05

07:32

SCORING PLAY

CARDINALS GAME SUMMARIES

SCORING DRIVES

T.Kelce 9 yd. pass from P.Mahomes (H.Butker kick) (11-75, 5:23)

1-1

100.0

100.0

J.Conner 2 yd. run (M.Prater kick) (11-75, 5:15)

C.Edwards-Helaire 3 yd. pass from P.Mahomes (J.Reid kick) (7-86, 4:23)

C.Edwards-Helaire 4 yd. pass from P.Mahomes (kick failed, wr) (11-75, 5:33)



WEEK 1

Kansas City Chiefs 44, Arizona Cardinals 21
63,697 State Farm Stadium Sep 11, 2022



21

Chiefs Cardinals

18

282

3/12/25%

3/4/75%

33

488

5/8/63%

1/1/100%

Kansas City Chiefs	14	9	14	7	_	44
Arizona Cardinals	0	7	0	14	_	21

The Cardinals opened the 2022 regular season against the Kansas City Chiefs at State Farm Stadium. The contest reunited AZ head coach Kliff Kingsbury with KC quarterback Patrick Mahomes, whom he recruited to Texas Tech and coached for three seasons there. On this particular afternoon, it was the pupil who led his team to victory with an impressive passing effort. The 2018 league MVP threw for 360 yards and 5 touchdowns with no INTs in steering the Chiefs to a 44-21 win. Kansas City jumped out early with TDs on their first three drives and never looked back. Playing without several regular starters – including DE JJ Watt, WR DeAndre Hopkins, G Justin Pugh – the Cards battled and late in the first half had opportunities to make it a one score game but could not take advantage of them. The victory gave the Chiefs their eight consecutive season with a week 1 win while the Cardinals fell in the regular season opener for the first time in four seasons under Kingsbury and QB Kyler Murray.

Kansas City received the opening kickoff and proceeded to move 75 yards in 11 plays as Mahomes capped the drive with a 9-yard TD pass to TE Travis Kelce. The next Chiefs drive was equally effective, covering 86 yards in 7 plays. It ended on a Mahomes shovel pass to RB Clyde Edwards-Helaire for a 3-yard score that made it 14-0 late in the opening quarter. The Cards desperately needed a scoring drive and Murray delivered. He completed 4 of 5 pass attempts on the ensuing series, the biggest of which was a 24-yarder to WR Greg Dortch that moved it to the KC35. Shortly thereafter, Kyler scampered 21 yards up the middle to the 2, setting up James Conner's TD run that cut the lead in half at 14-7 two minutes into the second quarter. The next drive saw the Chiefs move 71 yards in 10 plays before facing a 4th-n-2 at the 4; KC went for it and Edwards-Helaire's 4-yard completion from Mahomes made it 20-7 after the PAT failed. With 1:05 to go in the half, the Chiefs continued to lead by 13 and took over at their own 20. On the first play from scrimmage, Mahomes connected with WR Juju Smith-Schuster before LB Dennis Gardeck forced a fumble that CB Byron Murphy recovered at the KC43 with :58 left. AZ soon faced a 4th-n-2 at the 34 but turned it over on downs when Murray's pass attempt was incomplete. The Chiefs quickly moved into position for a 54-yard FG try from Harrison Butker, who returned to action after exiting the game via cart in the first quarter. The kick was good and Kansas City took a 23-7 lead into the halftime locker room.

Kansas City's opening possession of the second half also resulted in a TD, this one a 1-yard pass from Mahomes to TE Jody Fortson. The Chiefs increased their lead to 37-7 late in the third on Mahomes' fifth TD pass of the day, this one a 2-yarder to WR Mecole Hardman. Early in the fourth, Murray's 2-yard TD pass to new Cardinals WR – and Murray's former Oklahoma teammate – Marquise Brown was followed by a successful two-point toss to TE Zach Ertz that made it 37-15. After a TD run by Chiefs RB Isiah Pacheco capped the next KC possession, Ertz's 6-yard TD catch from Murray provided the game's final score with 5:11 remaining.

Team Statistics

3rd-Down Eff. (Made/Att/Pct)

4th-Down Eff. (Made/Att/Pct)

First Downs

Total Net Yards

KC ARI

14 0

14

20

Chiefs 2 00:02	H.Butker 54 yd. Field			runcu, m	1) (11 / 5,	3.33)		23	7	Total Plays				66		63
Chiefs 3 09:55	J.Fortson 1 vd. pass			1 // 75	2.12\			30		Yards Per Play				7.4		4.5
Chiefs 3 03:56	M.Hardman 2 yd. pas		,	,	,			37		Rushes/Net Yards			27	7/128		22/103
Cardinals 4 12:52	M.Brown 6 yd. pass f					`		37		Net Passing				360		179
Chiefs 4 07:39	I.Pacheco 3 yd. run (- ,	-	pass) (1-	-75, 0.04	,			15	Pass Attempts/Com	nletions		5	39/30		38/24
Cardinals 4 05:11	Z.Ertz 6 yd. pass from			2.28)					21	Had Intercepted	piccions		_	0		0
				,						Sacked/Yards Lost				0/0		3/26
										Punts/Average			2	/54.0		5/51.0
										Penalties/Yards			,	3/25		5/49
										Fumbles/Lost				5/1		3/49
										Possession Time				,		,
										Possession time			-	34:42		25:18
	KANSAS	CITY CH	IIEFS							ARIZONA	CARDI	NALS	5			
PASSING	АТТ	CP YDS	SK/YD TD	LG	INT	RTG	PASSING				P YDS	SK/YD	TD	LG	INT	RTG
Patrick Mahomes	39	30 360	0/0 5	35	0	144.2	Kyler Murray			34 2	2 193	2/18	2	26	0	99.3
TOTAL	39	30 360	0/0 5	35	0	144.2	Trace McSorley				2 12	1/8	0	10	0	56.2
							TOTAL			38 2	4 205	3/26	2	26	0	94.7
RUSHING	AT	T YDS	AV0		LG	TD	RUSHING			ATT	YD	5	AVG		LG	TD
Isiah Pacheco	1:				22	1	Kyler Murray			5	2		5.8		21	0
Clyde Edwards-Helaire		7 42			18	0	Eno Benjamin			4	2		7.0		16	0
Jerick McKinnon		4 22			18	0	James Conner			10	2		2.6		8	1
Patrick Mahomes		3 5	1.7		4	0	Trace McSorley			3	2)	6.7		14	0
Marquez Valdes-Scantling		1 -3	-3.0	1	-3	0	TOTAL			22	10:	3	4.7		21	1
TOTAL	2	7 128	4.7		22	1										
RECEIVING	NO	YDS	AVO		LG	TD	RECEIVING			NO	YDS	;	AVG	ı	LG	TD
Travis Kelce	8	121	15.1		35	1	Greg Dortch			7	63	;	9.0	1	24	0
JuJu Smith-Schuster	6		13.2		20	0	James Conner			5	29		5.8		11	0
Marquez Valdes-Scantling	4		11.0		17	0	Marquise Brown			4	43		10.8		26	1
Clyde Edwards-Helaire	3				25	2	Eno Benjamin			3	33		11.0		22	0
Jerick McKinnon	3		9.0		18	0	Zach Ertz			2	14		7.0		8	1
Mecole Hardman	3				8	1	A.J. Green			2	13		6.5		8	0
Skyy Moore Noah Gray	1				30 10	0	Andy Isabella TOTAL			1 24	10 20 5		10.0 8.5		10 26	0 2
Jody Fortson	1		1.0		1t	1	TOTAL			24	200	'	6.5	,	20	2
TOTAL	30				35	5										
TOP DEFENSE	тот	SOLO	AST	SCK	YDS	INT	TOP DEFENSE			тот	SOLO	AST	SCI	К	YDS	INT
Nick Bolton	10	8	2	0.0	0.0	0	Budda Baker			13	7	6	0.0		0.0	0
L'Jarius Sneed	8	8	0	1.0	7.0	0	Jalen Thompson			9	9	0	0.0		0.0	0
Rashad Fenton	5	4	1	0.0	0.0	0	Zaven Collins			7	4	3	0.0		0.0	0
FIELD GOALS		FGM/FGA	PERC	ENT		RESULTS	FIELD GOALS				FGM/FGA		PERCENT	٢	ı	RESULTS

54G

Harrison Butker

TOTAL

No Field Goals

CARDINALS GAME SUMMARIES

Team Statistics

3rd-Down Eff. (Made/Att/Pct)

First Downs

ARI LV





QTR

Raiders

TIME

SCORING PLAY

WEEK 2 Arizona Cardinals 29, Las Vegas Raiders 23 (OT) 61,707 Allegiant Stadium Sep 18, 2022



Cardinals

3/13/23%

Raiders

6/11/55%

The Cardinals made their first-ever appearance at Allegiant Field for a week 2 showdown with the Raiders and it was one for the ages. Vegas jumped out to a 20-0 halftime lead and led 23-7 after 3 quarters. But the gritty Cardinals battled back. And QB Kyler Murray engineered one of the greatest and most improbable comebacks in franchise history. Arizona would score the game's final 22 points, send the contest to overtime with a TD and 2-point conversion as regulation expired, and win it in the extra period with the longest OT return of a fumble in NFL history. It was the franchise's biggest comeback since 1999 and 5th largest ever; it was also the greatest comeback ever against the Raiders.

While the game ended in thrilling fashion for Arizona, its beginning was inauspicious. The Raiders took the opening kickoff, moved 75 yards in 15 plays and Derek Carr's 1-yard TD pass to WR Davante Adams made it 7-0. The next Vegas drive reached the AZ12 in 8 plays before Daniel Carlson's 32-yard FG made it 10-0. The Raiders increased it to 17-0 on their next possession when Carr capped a 7-play, 59-yard drive with his 3-yard scoring pass to TE Darren Waller. With just over 2 minutes to go in the first half, the Cards faced a 3rd-n-2 at the LV42 when Murray's pass attempt to Hollywood Brown was intercepted by CB Amik Robertson. The return set Vegas up at its own 27 with 1:51 to go. That was enough time to move into position for a 55-yard Carlson FG as the half expired that made it 20-0 at intermission. In their history, the Cardinals were 0-88-1 in games they trailed by 20+ points at halftime.

The AZ comeback began on its 2nd offensive series of the 3rd quarter. Murray completed 5 of 7 passes for 66 yards and ended the 79-yard drive with a scoring pass to WR Greg Dortch, a 5-yarder that was his first NFL TD catch. A 47-yard pass interference penalty on the ensuing Vegas possession led to a 25-yard Carlson FG that made it 23-7 late in the 3rd quarter. Two minutes into the 4th, the Cards trailed by 16 but were at the LV11 when they went for it on 4th-n-1. It ended there, though, as Murray's pass was just beyond the reach of TE Zach Ertz. However, 3 straight incompletions led to a punt and more importantly took just 9 seconds off the clock. An 18-yard Dortch punt return set AZ up at its own 46 with 12:07 to play. Murray marched the Cards to the LV25 where they faced a 4th-n-4 midway thru the 4th and down 16. They went for it and converted when Brown made a spectacular 1-handed grab at the 1. A play later, RB Darrel Williams punched it in and the Cards went for 2. What happened on that try was unforgettable and vintage Murray: the 0B kept the pass play alive for 20 seconds, snaking around in the backfield for almost 85 total yards before finally outracing the defense to the pylon for a successful conversion. After another Vegas punt, the Cards took over at their own 27, down 8 with 4:43 to play. Needing to cover 73 yards and another 2-point conversion to force OT, AZ soon faced a 4th-n-1 at the LV43. A Murray scramble picked it up. With :30 left it was 4th-n-4 at the 6 when a defensive holding foul kept the drive going. It set up a 1st-n-goal at the 3 but after 3 incompletions it was 4th-n-goal from there with time for one more shot. Murray again delivered, scrambling to his left and into the end zone to cap the incredible 18-play drive. AZ still needed a 2-point conversion to send the game to OT and a delay penalty pushed the try back to the 7. It didn't matter. Murray fired a dart to WR AJ Green in the back of the end zone and the game was tied.

AZ won the OT coin toss and advanced to the LV37. They went for it on 4th-n-1 from there but Brown could not hold onto a Murray pass down the left side and the Raiders took over. On the edge of FG range, they faced 2nd-n-10 at the AZ39 when Carr hit WR Hunter Renfrow with a short pass but LB Isaiah Simmons dislodged the ball with a devastating hit. CB Byron Murphy scooped the loose ball and returned it 59 yards down the sideline to clinch the amazing comeback victory.

SCORING DRIVES

D.Adams 1 yd. pass from D.Carr (D.Carlson kick) (15-75, 9:38)

Raiders	1	05:22	D.Adams 1					(15-7	5, 9:38)		U	,	3rd-l	Down E	ff. (Ma	de/Att/P	ct)	3/1:	3/23%	6/:	11/55%
Raiders	2	11:40	D.Carlson 3	-	,		,					0	10	4th-l	Down E	ff. (Ma	de/Att/P	ct)	3/	5/60%		0/0/0%
Raiders	2	07:00	D.Waller 3			,	,	(7-59	, 2:02)			0	17		Net Y	•	, ,	,	,	413		324
Raiders	2	00:00	D.Carlson 5									0	20		l Plays					78		61
Cardinals	3	06:03	G.Dortch 5					ck) (11	-79, 5:2	27)		7	20		s Per P	lav				5.3		5.3
Raiders	3	01:38	D.Carlson 2	-	,		,					7	23			,			_			
Cardinals	4	08:13	D.Williams	1 yd. ru	ın (K.Murra	y run) (9	-54, 3:54	4)				15	23		es/Net				2	8/143		21/80
Cardinals	4	00:00	K.Murray 3	-		,						21	23		Passing	,				270		244
Cardinals	OT	03:51	B.Murphy 5	59 yd. fi	ımble retur	'n						29	23				mpletions			49/31		39/25
														Had	Interce	epted				1		0
														Sack	ed/Yar	ds Lost				1/7		1/8
														Punt	s/Aver	age			3	3/45.3		3/53.7
														Pena	lties/Y	ards			1	2/120		10/68
															oles/Lo					0/0		2/1
															ession					36:22		29:47
														1 033	C331011	Time				JU.LL		23.47
		ΔΙ	RIZON	Δ C	ΔΡΝΙ	ΝΔΙ	S							ΙΔς	VE	GΔS	RAIL	FDS				
PASSING			ATT	СР	YDS	SK/YD	TD	LG	INT	RTG	PASSING			LAS	ATT	СР	YDS	SK/YD	TD	LG	INT	RTG
Kyler Murray			49	31	277	1/7	1	29	1		Derek Carr				39	25	252	1/8	2	23	0	99.5
TOTAL			49	31	277	1/7	1	29	1		TOTAL				39	25	252	1/8	2	23	0	99.5
						,												, -			-	
RUSHING				ATT	YDS	;	AVG		LG	TD	RUSHING					ATT	YDS		AVG		LG	TD
Darrel Williams				8	59)	7.4		30	1	Josh Jacobs					19	69		3.6		13	0
Eno Benjamin				8	31		3.9		7	0	Derek Carr					1	9		9.0		9	0
Kyler Murray				5	28		5.6		10	1	Zamir White					1	2		2.0		2	0
James Conner				7	25		3.6		6	0	TOTAL					21	80		3.8		13	0
TOTAL				28	143	:	5.1		30	2												
RECEIVING				NO	YDS		AVG		LG	TD	RECEIVING					NO	YDS		AVG		LG	TD
Zach Ertz				8	75		9.4		16	0	Hunter Renfrow					7	59		8.4		20	0
Marquise Brown	n			6	68		11.3		24	0	Darren Waller					6	50		8.3		19	1
Greg Dortch				4	55		13.8		29	1	Mack Hollins					5	66		13.2		23	0
Eno Benjamin				3	20		6.7		9	0	Foster Moreau					3	30		10.0		19	0
A.J. Green				3	16		5.3		10	0	Davante Adams					2	12		6.0		11	1
James Conner				2	26		13.0		21	0	Ameer Abdullah					1	23		23.0		23	0
Andre Baccellia	a			2	12		6.0		11	0	Josh Jacobs					1	12		12.0		12	0
Darrel Williams				2	3		1.5		2	0	TOTAL					25	252		10.1		23	2
Stephen Anders	son			1	2		2.0		2	0												
TOTAL				31	277		8.9		29	1												
TOP DEFENSE			TO	т	SOLO	AST	SC	K	YDS	INT	TOP DEFENSE				то	т	SOLO	AST	SC	к	YDS	INT
Jalen Thompson	n			0	7	3	0.		0.0	0	Divine Deablo				1		6	10	0.		0.0	0
Zaven Collins				8	5	3	0.		0.0	0	Jayon Brown					2	8	4	0.		0.0	0
Budda Baker				6	5	1	0.		0.0	0	Nate Hobbs				1		9	2	0.		0.0	0
										,												,
FIELD GOALS					1/FGA		PERCEN	T		RESULTS	FIELD GOALS					FGM/	FGA	PE	CENT			RESULTS
			N	No Field	Goals						Daniel Carlson						3-3		100.0		32G,	55G, 25G
											TOTAL						3-3	:	100.0			



TEAM

CARDINALS GAME SUMMARIES

SCORING DRIVES



WEEK 3

Los Angeles Rams 20, Arizona Cardinals 12 63,243 State Farm Stadium Sep 25, 2022



12

Rams Cardinals

Los Angeles Rams	10	3	7	0 —	20
Arizona Cardinals	0	6	3	3 —	12

In a match-up of 1-1 teams, the defending Super Bowl champion Rams came to State Farm Stadium and jumped out to an early 13-0 lead, thanks to a pair of field goals and a TD. The Cardinals would respond with the game's next three scores. They were lengthy drives of 19, 17 and 16 plays that produced FGs rather than TDs but it still got AZ to within 4 points late in the third quarter. However, LA's second TD of the day made it 20-9 and the Cards would only be able to close to within 8 before running out of time. QB Kyler Murray set career highs in completions (37) and attempts (58) and his favorite target was Marquise Brown. The WR racked up 140 yards on a career-best 14 receptions, a total that tied the 2nd most in franchise history.

The Rams forced a punt on the Cardinals' game opening drive and LA's Michael Hoecht got a hand on it to set the visitors up at the AZ35. Arizona's defense rose to the challenge and limited the Rams to a 22-yard Matt Gay FG that made it 3-0. Following a 3-n-out from the AZ offense, the Rams took over their own 42. Six plays later they had it at the AZ20 when WR Cooper Kupp went in motion, took a handoff from QB Matthew Stafford and raced around the left end for 20 yards and a TD that made it 10-0. Gay's 40-yard FG capped LA's next drive and put the Rams up 13-0 early in the 2nd quarter. With 11:21 left in the half, AZ took over at its own 30 and down 13-0. The Cards would move 65 yards in 19 plays, converting a pair of 4th downs on a much-needed drive. It would reach the 5 but no further and Matt Prater's 23-yard FG made it 13-3 with 1:51 before halftime. After forcing another 3-n-out by the LA offense, the Cards took over at their own 28 with :48 left in the first half. Murray moved them 47 yards, the biggest chunk of which came on a 30-yard completion to WR Greg Dortch on the last play before Prater's 45-yard FG made it 13-65 at intermission.

Arizona opened the 2nd half by forcing a 3-n-out that included a JJ Watt sack of Stafford. The Cards offense then took over at its own 11 and soon faced a 4th-n-1 at the 20; they went for it and RB James Conner converted. The drive would reach the LA31 and Prater's 3rd straight FG – this one from 49 – made it a 4-point game with 5:10 to go in the Brown LB Zaven Collins and hit Cupp for 11 and the first down. A screen to TE Typer Highee picked up 26 yards and Cam Akers' 14-yard TD run ended the drive to put LA up 20-9 with 16 minutes to play. With 11:30 remaining, the Cards had reached the LA26 where they went for it on 4th-n-4 but Murray's pass attempt to Brown was batted away. Up 11 with 7 minutes to go, the Rams advanced to AZ1 and poised to put the game away; however, S Budda Baker forced an Akers fumble that Jalen Thompson recovered to keep it a 2-possesion game. Murray would move AZ to the LA13 in 16 plays – the longest of which was 14 yards – and Prater's 31-yard FG with 1:07 pulled the Cards to within 8. They would need an onside kick recovery to keep their hopes alive but the Rams dashed them by successfully corralling the kick.

Team Statistics

TEAM	QTR	TIME		NG PLAY							LAR	ARI	First Down	ns					15		23
Rams	1	09:45			ield Goal (3	0	3rd-Down	Eff. (Made/	Att/Pct)		3/8	3/38%	6/1	18/33%
Rams	1	04:00		-	run (M.Gay	, ,)			10	0	4th-Down	Eff. (Made/	Att/Pct)		0,	/0/0%	4/	/5/80%
Rams	2	13:23	-	-	ield Goal (,				13	0	Total Net	,	,	, ,		,	339	,	365
Cardinals	2	01:51			I. Field Goa						13	3	Total Play						46		81
Cardinals	2	00:02			I. Field Goa						13	6	Yards Per						7.4		4.5
Cardinals	3	05:10			I. Field Goa						13	9	Rushes/No					2			
Rams	3	01:00		-	run (M.Ga	. , ,)			20	9	,		us			2	0/100		21/70
Cardinals	4	01:07	M.Prate	er 31 yd	I. Field Goa	l (17-84,	5:32)				20	12	Net Passir	_					239		295
													Pass Atter			etions			25/18		58/37
													Had Inter						0		0
													Sacked/Ya	ards Lo	ost				1/10		2/19
													Punts/Ave	erage				3	/45.0		4/40.0
													Penalties/	/Yards					6/35		6/50
													Fumbles/l	Lost					1/1		1/0
													Possession	n Time	9				26:04		33:56
		1.09	: ΔΝ	IGFI	LES R	ΔΜS							ARIZ	ON.	Δ C.	ΔPDI	ΝΔΙ				
PASSING			АП	СР	YDS	SK/YD	TD	LG	INT	RTG	PASSING		AIII	ATT	СР	YDS	SK/YD	TD	LG	INT	RTG
Matthew Staffo	ord		25	18	249	1/10	0	32	0	103.6	Kyler Murray			58	37	314	2/19		30	0	77.8
TOTAL			25	18	249	1/10	Ö	32	0	103.6	TOTAL			58	37	314	2/19	Ö	30	0	77.8
RUSHING				ATT	YDS		AVG		LG	TD	RUSHING				ATT	YD		AVG		LG	TD
Cam Akers				12	61		5.1		14t	1	James Conner				13	3		3.0		10	0
Cooper Kupp				1	20		20.0		20t	1	Eno Benjamin				5	1		3.2		9	0
Darrell Henders				4	17		4.3		7	0	Kyler Murray				2		8	4.0		6	0
Matthew Staffo	ora			3 20	100		0.7		4 20T	0 2	Darrel Williams				1 21	7	7	7.0		7 10	0
TOTAL				20	100	'	5.0		201	2	TOTAL				21	,	U	3.3		10	0
RECEIVING				NO	YDS		AVG		LG	TD	RECEIVING				NO	YD		AVG		LG	TD
Ben Skowronek	k			4	66		16.5		32	0	Marquise Brown				14	140		10.0		20	0
Tyler Higbee				4	61		15.3		26	0	Greg Dortch				9	80		8.9		30	0
Cooper Kupp				4	44		11.0		14	0	Zach Ertz				6	4!		7.5		12	0
Brandon Powel				3	27		9.0		16	0	James Conner				3	18		6.0		7	0
Allen Robinson Kendall Blanto				2	23 28		11.5		15 28	0	Andre Baccellia				2	1:		6.5		10 6	0
TOTAL	ОΠ			18	28 249		28.0 13.8		32	0	Eno Benjamin Andy Isabella				1	1		3.5 11.0		11	0 0
TOTAL				10	249		13.0		32	U	TOTAL				37	314		8.5		30	0
											IVIAL				37	31.	•	0.5		30	U
TOP DEFENSE			TO		S0L0	AST	SC		YDS	INT	TOP DEFENSE			T01		S0L0	AST	SC		YDS	INT
Derion Kendric				9	9	0	0.		0.0	0	Budda Baker			8		5	3	0.		0.0	0
Bobby Wagner				9	6	3	0.		0.0	0	Jalen Thompson			7		5	2	0.		0.0	0
Jalen Ramsey			8	8	8	0	0.	.0	0.0	0	Zaven Collins			4	4	4	0	0.	.0	0.0	0
FIELD GOALS				FGN	4/FGA		PERCEN	т		RESULTS	FIELD GOALS				FGM/F0	5A	PERCE	NT			RESULTS
Matt Gay					2-2		100.0			22G, 40G	Matt Prater				,	-4	100		23		49G, 31G
TOTAL					2-2		100.0			.,	TOTAL					-4	100			.,,	,

CARDINALS GAME SUMMARIES

Team Statistics

3rd-Down Fff. (Made/Att/Pct)

First Downs





TFΔM

Panthers

OTR

TIME

12:13

SCORING PLAY

WEEK 4 Arizona Cardinals 26, Carolina Panthers 16 69,810 Bank of America Stadium Oct 2, 2022



Cardinals Panthers

2/10/20%

6/15/40%

Arizona Cardinals	0	3	7	16 —	26
Carolina Panthers	0	10	0	6 —	16

The Cardinals traveled to Carolina for a week 4 match-up of teams desperately trying to even their record at 2-2. Arizona had not won a regular season game there since 2002 and the Panthers had won 6 straight in the series. Through two quarters, it looked like they were on their way to making it 7 and took a 10-3 lead into halftime. But the Cards ran off 23 points in the second half as Kyler Murray threw two TDs and ran for another. The AZ defense, meanwhile, was exceptional throughout; it created three takeaways and generally harassed Panthers QB Baker Mayfield all afternoon while limiting RB Christian McCaffrey to 27 rushing yards on 8 attempts. Leading that effort was DE Zach Allen who had a career-day; he finished with 6 tackles, a sack, three knockdowns, two QB hits and a tackle for loss. All of it added up to a 26-16 win that continued Arizona's success on the road with 10 wins in its last 11 opportunities.

On their first possession of the game, the Panthers were stopped on a 3rd-n-1 Mayfield QB sneak and went for it on 4th-n-inches from their own 39; led by LB Zaven Collins, the Cards D stopped McCaffrey and the offense took over. The Cards reached the Carolina 10 where they faced a 4th-n-1 themselves but WR Rondale Moore was tackled behind the line of scrimmage and the threat was extinguished. The game remained scoreless into the 2nd quarter before the Panthers defense created its first points. On 3rd-n-6 from the AZ31, LB Frankie Luvi intercepted a Murray pass intended for Hollywood Brown and returned it 33 yards for a TD. The next series saw the Cards go for it again on 4th-n-1 - this time from their own 42 – but turned it over on downs when the snap went over Murray's head. That gave it back to the Panthers at the AZ42 with 9:02 to go before halftime but they would soon return it. A fumbled exchange between Mayfield and WR Rashard Higgins was recovered by Aziona LB Ben Niemann at the AZ35. The Cards offense then went 50 yards in 8 plays and pull to within 7-3 on Matt Prater's 33-yard FG with 3:34 left in the 2nd quarter. S Jalen Thompson's INT gave the offense the ball back at the AZ18 with 1:05 to go in the half. After a 3-n-out, Carolina took over at its own 35 with :21 left and advanced to the AZ36 on 4 completions before Eddy Pineiro's 54-yard FG as the half expired made it 10-3.

Carolina got the ball to start the 2nd half but on its 3rd play from scrimmage, Allen's 9-yard sack of Mayfield forced a punt. The Cards would then tie the game with a 9-play, 89-yard TD drive. Key plays were a 22-yard reception by TE Zach Ertz and a 37-yard defensive pass interference penalty drawn by WR Marquise Brown. Ertz ended it with a TD pass from Murray on 3rd-n-goal from the 2. After again forcing a Panther punt, the Cards embarked on another long drive, this one consuming 9:26 and extending into the 4th quarter. Matt Prater capped it with his 39-yard FG that gave AZ its first lead at 13-10. On the next play from scrimmage, DE J.J. Watt deflected a Mayfield pass into the air where LB Dennis Gardeck caught it and returned his first career INT 24 yards to the Carolina 5. A play later, Murray ran it in around the right side for a 4-yard TD that made it 20-10 with 10:26 left in the game. Carolina's ensuing series ended when Allen knocked down another Mayfield pass, this time on 4th-n-1 at the CAR 31. Two plays later on 3rd-n-3 from the 23, Murray hit Brown with an over-the-shoulder throw and the WR artfully tapped his toes just inside the end zone. The connection put AZ up 26-10 with 7:37 to play and the game's only other score came on a Mayfield-to-McCaffrey TD pass of 13 yards.

SCORING DRIVES

F.Luvu 33 yd. interception return (E.Pineiro kick)

rantheis	_	12.13		-	eption letui	,	ello kick	,			0		_	3rd-Down Eff.	(Made	e/Att/Pct)	6/15	5/40%	2/	10/20%
Cardinals	2	03:34		-	d Goal (8-50	,					3		7	4th-Down Eff.	. (Mad	e/Att/Pct	.)	0,	/2/0%	1	/3/33%
Panthers	2	00:00			ld Goal (5-2						3		10	Total Net Yard	•	, ,	′	,	338		220
Cardinals	3	07:42	-		m K.Murray	,	r kick) (9-89, 5:08)			10		10	Total Plays					70		51
Cardinals	4	11:22			d Goal (15-5						13		10	Yards Per Play	,				4.8		4.3
Cardinals	4	10:26			(M.Prater kic						20		10					-			
Cardinals	4	07:37	M.Brown 2	3 yd. pas	s from K.Mu	rray (pas	s failed)	(3-31, 1:36	5)		26		10	Rushes/Net Y	aras			3	7/132		13/40
Panthers	4	04:47	C.McCaffre	y 13 yd. _I	pass from B.	Mayfield	(pass fa	iled) (9-74,	2:50)		26	5	16	Net Passing					206		180
														Pass Attempts	s/Com _l	pletions			32/23		36/22
														Had Intercept	ted				1		2
														Sacked/Yards	Lost				1/1		2/17
														Punts/Averag	e			3	3/56.7		4/52.3
														Penalties/Yar					7/61		6/76
														Fumbles/Lost					2/0		2/1
														Possession Ti					38:35		21:25
														Possession in	ille				30:33		21:25
		A	ARIZON	NA C	ARDII	NAL	S							CAROLIN	IA F	PANT	HER!	S			
PASSING			ATT			SK/YD	TD	LG 1	INT	RTG	PASSING			ATT	СР	YDS	SK/YD	TD	LG	INT	RTG
Kyler Murray			32	23	207	1/1	2	23t	1	96.7	Baker Mayfield			36	22	197	2/17	1	34	2	61.9
TOTAL			32	23	207	1/1	2	23T	1	96.7	TOTAL			36	22	197	2/17	1	34	2	61.9
RUSHING				ATT	YDS		AVG	LG		TD	RUSHING				ATT	YDS		AVG		LG	TD
James Conner				15	55		3.7	8		0	Christian McCaffrey				8	27		3.4		10	0
Eno Benjamin				5	36		7.2	15		0	DJ Moore				1 1	11		11.0		11	0
Kyler Murray Darrel Williams				12 4	26		2.2	10		1	D'Onta Foreman				2	2		2.0		2	0
Rondale Moore				1	19 -4		4.8 -4.0	13 -4		0	Baker Mayfield Laviska Shenault Jr.				1	0		0.0		0	0
TOTAL				37	132		3.6	-4 15		0 1	TOTAL				13	0 40		3.1		0 11	0 0
IOIAL				37	132		3.0	15		1	TOTAL				13	40		3.1		11	U
RECEIVING				NO	YDS		AVG	LG	i	TD	RECEIVING				NO	YDS		AVG		LG	TD
Marquise Brown				6	88		14.7	23t	:	1	Christian McCaffrey				9	81		9.0		34	1
Zach Ertz				6	47		7.8	23		1	DJ Moore				6	50		8.3		16	0
Trey McBride				3	24		8.0	11		0	Tommy Tremble				3	34		11.3		16	0
James Conner				3	22		7.3	14		0	Robbie Anderson				3	26		8.7		13	0
Rondale Moore				3	11		3.7	7		0	Ian Thomas				1	6		6.0		6	0
Eno Benjamin				1	9		9.0	9		0	TOTAL				22	197		9.0		34	1
Greg Dortch				1	6		6.0	6		0											
TOTAL				23	207		9.0	23T		2											
TOP DEFENSE			1	ТОТ	S0L0	AST	SC	K YD	os	INT	TOP DEFENSE			T01	Г	S0L0	AST	SC	.K	YDS	INT
Zaven Collins				8	6	2	0.	.0 0.	.0	0	Frankie Luvu			11	Į.	6	5	0.	.0	0.0	1
Zach Allen				6	3	3	1.		.0	0	Shaq Thompson			8		3	5	0.	.0	0.0	0
Budda Baker				5	2	3	0.	.0 0.	.0	0	Brian Burns			7	,	4	3	1.	.0	1.0	0
FIELD GOALS				FG	M/FGA		PERCEN	Т	RE	SULTS	FIELD GOALS				FGM	1/FGA		PERCEN	т		RESULTS
Matt Prater					2-2		100.			G, 39G	Eddy Pi⊠eiro					1-1		100.			54G
TOTAL					2-2		100.				TOTAL					1-1		100.0			
									33	G, 39G											



WON 2, LOST 2

CARDINALS 2022 TEAM STATS

09/11		24 44							
00/10		21-44 20. 22. (O	Τ\		ansas City				707
09/18		29-23 (O 12-20	1)		t Las Vegas	5			.,707
09/25					A. Rams				3,243
10/02	VV	26-16	22 TEAI	ه M STAT	t Carolina			05	,810
		20.	ZZ TEAI	VISIAI	1511C3		ARI	0	PP.
FIRST DOWNS							89		79
Rushing							33		19
Passing							50		54
Penalty							6		6
Third Dow	n-Made/	Att				18	/58	16,	/37
Third Dow	n Efficien	су				31	.0%	43.	2%
Fourth Dov						10	/16	:	2/4
Fourth Dov	wn Efficie	ncy					.5%		0%
TOTAL NET YARDS							398		371
Avg. Per G							19.5		2.8
Total Plays							292		224
Avg. Per Pl							4.8		6.1
NET YARDS RUSHIN							448		348
Avg. Per G							12.0	8	7.0
Total Rush							108		81
Avg. Per Ru							4.1		4.3
NET YARDS PASSING							950		023
Avg. Per G							37.5		5.8
Sacked/Yai							/53		/35
Gross Yard							003	,)58 (05
Attempts/0		ons				177/	.0%	139,	795 3%
Pct. of Con Had Interco						65		68.	
PUNTS/AVERAGE	epteu					15/4	2	12/5	2 1 1
Net Puntin	a Avoraa	•				-	37.7		5.8
PUNT RETURN/AVG		C					4.9	11/1	
KICKOFF RETURN/A							25.2	7/1	
INTERCEPTION RETU		i.					2.0	2/2	
PENALTIES/YARDS	,	-				30/		25/2	
FUMBLES/BALL LOS	т						6/0		0/4
TOUCHDOWNS							10		12
Rushing							4		3
Passing							5		8
Returns							1		1
Neturns							4/4		
EXTRA POINTS/ATTI	EMPTS						4/4	10,	/11
		TT.					4/4 3/5		/11 0/1
EXTRA POINTS/ATTI	RSION/A	TT.					-		
EXTRA POINTS/ATTI	RSION/A VIPTS	тт.					3/5	;	0/1
EXTRA POINTS/ATTI TWO POINT CONVE FIELD GOALS/ATTEN	RSION/A VIPTS	тт. Q1	(Q2	Q3		3/5 6/6 2:43	;	0/1 7/7 :17
EXTRA POINTS/ATTI TWO POINT CONVE FIELD GOALS/ATTEN AVG. TIME OF POSS	RSION/A VIPTS			Q2 16	Q3 17	32	3/5 6/6 2:43	27	0/1 7/7 :17 PTS
EXTRA POINTS/ATTI TWO POINT CONVEI FIELD GOALS/ATTEN AVG. TIME OF POSS SCORE BY PERIODS	RSION/A VIPTS	Q1				32 Q	3/5 6/6 2:43 4	27 OT	0/1 7/7 :17 PTS
EXTRA POINTS/ATTI TWO POINT CONVEI FIELD GOALS/ATTEN AVG. TIME OF POSS SCORE BY PERIODS TEAM OPPONENTS SCORING	RSION/A MPTS ESSION TD	Q1 0 31 RU	PA	16 35 RT	17 24 K-PAT	32 Q. 4: 1: FG	3/5 6/6 2:43 4 9 3	27 OT 6 0	0/1 7/7 :17 PTS 88 103 PTS
EXTRA POINTS/ATTI TWO POINT CONVEI FIELD GOALS/ATTEN AVG. TIME OF POSS SCORE BY PERIODS TEAM OPPONENTS SCORING M. Prater	RSION/A MPTS ESSION TD 0	Q1 0 31 RU 0	PA 0	16 35 RT 0	17 24 K-PAT 4/4	32 Q 4: 1: FG 6/6	3/5 6/6 2:43 4 9 3 2PT 0	27 OT 6 0 S 0	0/1 7/7 :17 PTS 88 103 PTS
EXTRA POINTS/ATTI TWO POINT CONVEI FIELD GOALS/ATTEN AVG. TIME OF POSS SCORE BY PERIODS TEAM OPPONENTS SCORING M. Prater Z. Ertz	RSION/A MPTS ESSION TD 0 2	Q1 0 31 RU 0 0	PA 0 2	16 35 RT 0 0	17 24 K-PAT 4/4 0/0	32 Q 4: 1: FG 6/6 0/0	3/5 6/6 2:43 4 9 3 2PT 0 1	27 OT 6 0 s 0 0	0/1 7/7 :17 PTS 88 103 PTS 22 14
EXTRA POINTS/ATTI TWO POINT CONVEI FIELD GOALS/ATTEN AVG. TIME OF POSS SCORE BY PERIODS TEAM OPPONENTS SCORING M. Prater Z. Ertz K. Murray	RSION/A MPTS ESSION TD 0 2 2	Q1 0 31 RU 0 0 2	PA 0 2 0	16 35 RT 0 0	17 24 K-PAT 4/4 0/0 0/0	32 Q. 4: 1. FG 6/6 0/0 0/0	3/5 6/6 2:43 4 9 3 2PT 0 1	0 CT	0/1 7/7 :17 PTS 88 103 PTS 22 14 14
EXTRA POINTS/ATTI TWO POINT CONVEI FIELD GOALS/ATTEN AVG. TIME OF POSS SCORE BY PERIODS TEAM OPPONENTS SCORING M. Prater Z. Ertz K. Murray M. Brown	RSION/A MPTS ESSION TD 0 2 2 2	Q1 0 31 RU 0 0 2	PA 0 2 0 2	16 35 RT 0 0 0	17 24 K-PAT 4/4 0/0 0/0 0/0	32 Q. 4! 1. FG 6/6 0/0 0/0 0/0	3/5 6/6 2:43 4 9 3 2PT 0 1 1	27 OT 6 0 5 0 0 0 0 0	0/1 7/7 :17 PTS 88 103 PTS 22 14 14 12
EXTRA POINTS/ATTI TWO POINT CONVEI FIELD GOALS/ATTEN AVG. TIME OF POSS SCORE BY PERIODS TEAM OPPONENTS SCORING M. Prater Z. Ertz K. Murray M. Brown J. Conner	RSION/A MPTS ESSION TD 0 2 2 2 1	Q1 0 31 RU 0 0 2 0	PA 0 2 0 2 0 0	16 35 RT 0 0 0 0	17 24 K-PAT 4/4 0/0 0/0 0/0 0/0	32 Q. 4! 1. FG 6/6 0/0 0/0 0/0 0/0	3/5 6/6 2:43 4 9 3 2PT 0 1 1 0	27 OT 6 0 5 0 0 0 0 0 0 0	0/1 7/7 :17 PTS 88 103 PTS 22 14 14 12 6
EXTRA POINTS/ATTI TWO POINT CONVEI FIELD GOALS/ATTEN AVG. TIME OF POSS SCORE BY PERIODS TEAM OPPONENTS SCORING M. Prater Z. Ertz K. Murray M. Brown J. Conner G. Dortch	RSION/A MPTS ESSION TD 0 2 2 2 1 1	Q1 0 31 RU 0 0 2 0 1	PA 0 2 0 2 0 1	16 35 RT 0 0 0 0 0	17 24 K-PAT 4/4 0/0 0/0 0/0 0/0 0/0	32 Q. 4! 1. FG 6/6 0/0 0/0 0/0 0/0 0/0	3/5 6/6 2:43 4 9 3 2PT 0 1 0 0	27 OT 6 0 5 0 0 0 0 0 0 0 0	0/1 7/7 ::17 PTS 88 103 PTS 22 14 14 12 6
EXTRA POINTS/ATTI TWO POINT CONVEI FIELD GOALS/ATTEN AVG. TIME OF POSS SCORE BY PERIODS TEAM OPPONENTS SCORING M. Prater Z. Ertz K. Murray M. Brown J. Conner G. Dortch B. Murphy Jr.	RSION/A MPTS ESSION TD 0 2 2 2 1 1 1	Q1 0 31 RU 0 0 2 0 1 0	PA 0 2 0 2 0 1 0	16 35 RT 0 0 0 0 0 0	17 24 K-PAT 4/4 0/0 0/0 0/0 0/0 0/0 0/0	32 Q: 4: 1: FG 6/6 0/0 0/0 0/0 0/0 0/0 0/0	3/5 6/6 2:43 4 9 3 2PT 0 1 1 0 0	27 OT 6 0 5 0 0 0 0 0 0 0 0 0 0	0/1 7/7 ::17 PTS 88 103 PTS 22 14 14 12 6 6
EXTRA POINTS/ATTI TWO POINT CONVEI FIELD GOALS/ATTEN AVG. TIME OF POSS SCORE BY PERIODS TEAM OPPONENTS SCORING M. Prater Z. Ertz K. Murray M. Brown J. Conner G. Dortch B. Murphy Jr. D. Williams	RSION/A MPTS ESSION TD 0 2 2 2 1 1 1 1	Q1 0 31 RU 0 0 2 0 1 0 0	PA 0 2 0 2 0 1 0 0	16 35 RT 0 0 0 0 0 0	17 24 K-PAT 4/4 0/0 0/0 0/0 0/0 0/0 0/0 0/0	32 Q: 4! 1: FG 6/6 0/0 0/0 0/0 0/0 0/0 0/0 0/0 0/0	3/5 6/6 2:43 4 9 3 3 2PT 0 1 1 0 0 0	27 OT 6 0 5 0 0 0 0 0 0 0 0 0 0 0 0 0	7/7 7/7 ::17 PTS 88 103 PTS 22 14 14 12 6 6 6 6
EXTRA POINTS/ATTI TWO POINT CONVEI FIELD GOALS/ATTEN AVG. TIME OF POSS SCORE BY PERIODS TEAM OPPONENTS SCORING M. Prater Z. Ertz K. Murray M. Brown J. Conner G. Dortch B. Murphy Jr.	RSION/A MPTS ESSION TD 0 2 2 2 1 1 1	Q1 0 31 RU 0 0 2 0 1 0	PA 0 2 0 2 0 1 0	16 35 RT 0 0 0 0 0 0	17 24 K-PAT 4/4 0/0 0/0 0/0 0/0 0/0 0/0	32 Q: 4: 1: FG 6/6 0/0 0/0 0/0 0/0 0/0 0/0	3/5 6/6 2:43 4 9 3 2PT 0 1 1 0 0	27 OT 6 0 5 0 0 0 0 0 0 0 0 0 0	0/1 7/7 ::17 PTS 88 103 PTS 22 14 14 12 6 6 6

RUSHING	NO.	YDS	AVG		LONG		TD
J. Conner	45	145	3.2		10		1
E. Benjamin	22	111	5.0		16		0
K. Murray	24	91	3.8		21		2
D. Williams	13	85	6.5		30		1
T. McSorley	3	20	6.7		14		0
R. Moore	1	-4	-4.0		-4		0
TEAM	108	448	4.1		30		4
OPPONENTS	81	348	4.3		22		3
RECEIVING	TAR	NO.	YDS	AVG	LON	G	TD
M. Brown	45	30	339	11.0	26		2
Z. Ertz	31	22	181	8.0	23		2
G. Dortch	24	21	204	9.0	30		1
J. Conner	18	13	95	7.0	21		0
E. Benjamin	13	9	69	7.0	22		0
A. Green	13	5	29	5.0	10		0
A. Baccellia	6	4	25	6.0	11		0
A. Isabella	5	2	21	10.0	11		0
R. Moore	5	3	11	3.0	7		0
D. Williams	5	2	3	1.0	2		0
T. McBride	3	3	24	8.0	11		0
S. Anderson	1	1	2	2.0	2		0
TEAM	169	115	1,003	8.7	30		5
OPPONENTS	139	95	1,058	11.1	35		8
INTERCEPTIONS	NO.	YDS	AVG		LONG		TD
D. Gardeck	1	24	24.0		24		0
J. Thompson	1	0	0.0		0		0
TEAM	2	24	12.0		24		0
OPPONENTS	2	40	20.0		33		1
OPPONENTS FUMBLES	FUM	LST	FF		REC		TD
	FUM 2	LST 0	FF 0		REC 0		TD 0
FUMBLES	FUM 2 1	0 0	FF 0 0		0 1		0 0
FUMBLES R. Hudson J. Conner K. Murray	FUM 2 1 2	0 0 0	FF 0 0 0		0 1 3		0 0 0
FUMBLES R. Hudson J. Conner K. Murray S. Harlow	FUM 2 1 2 1	0 0 0 0	0 0 0 0		0 1 3 0		0 0 0 0
FUMBLES R. Hudson J. Conner K. Murray	FUM 2 1 2 1 0	0 0 0 0 0	0 0 0 0 0		REC 0 1 3 0 1		0 0 0 0 0
FUMBLES R. Hudson J. Conner K. Murray S. Harlow	FUM 2 1 2 1 0 6	0 0 0 0 0 0	FF 0 0 0 0 0 0		REC 0 1 3 0 1 5		0 0 0 0
FUMBLES R. Hudson J. Conner K. Murray S. Harlow T. McSorley	FUM 2 1 2 1 0	0 0 0 0 0	0 0 0 0 0		REC 0 1 3 0 1		0 0 0 0 0
FUMBLES R. Hudson J. Conner K. Murray S. Harlow T. McSorley TEAM	FUM 2 1 2 1 0 6 10 NO.	0 0 0 0 0 0	FF 0 0 0 0 0 0	ТВ	REC 0 1 3 0 1 5 2	LG	0 0 0 0 0 0 0
FUMBLES R. Hudson J. Conner K. Murray S. Harlow T. McSorley TEAM OPPONENTS	FUM 2 1 2 1 0 6 10	0 0 0 0 0 0 0	FF 0 0 0 0 0 0 0 0 0 0 0 0 0 0 0 0 0 0	TB 2	REC 0 1 3 0 1 5 2	LG 62	TD 0 0 0 0 0 0 0 0 0 0 0
FUMBLES R. Hudson J. Conner K. Murray S. Harlow T. McSorley TEAM OPPONENTS PUNTING	FUM 2 1 2 1 0 6 10 NO. 15	UST 0 0 0 0 0 0 4 YDS AVG 721 48.1 721 48.1	0 0 0 0 0 0 0 0 0 0 0 0 0 0 37.7	2	REC 0 1 3 0 1 5 2 IN 1	62 62	0 0 0 0 0 0 0 0 0
FUMBLES R. Hudson J. Conner K. Murray S. Harlow T. McSorley TEAM OPPONENTS PUNTING A. Lee	FUM 2 1 2 1 0 6 10 NO. 15	UST 0 0 0 0 0 0 0 4 YDS AVG 721 48.1	FF 0 0 0 0 0 0 0 0 0 0 0 0 0	2	REC 0 1 3 0 1 5 2 IN 1	62	0 0 0 0 0 0 0 0 0 0 0 0
FUMBLES R. Hudson J. Conner K. Murray S. Harlow T. McSorley TEAM OPPONENTS PUNTING A. Lee TEAM OPPONENTS PUNT RETURNS	FUM 2 1 2 1 0 6 10 NO. 15 15 12 RET	LST 0 0 0 0 0 4 YDS AVG 721 48.1 721 48.1 613 51.1	0 0 0 0 0 0 0 0 0 NET 37.7 45.8	2 2 1 AVG	REC 0 1 3 0 1 5 2 IN 1 1 1 LON	62 62 66	TD 0 0 0 0 0 0 0 0 0 0 0 0 0 0 0 0 0 0 0
FUMBLES R. Hudson J. Conner K. Murray S. Harlow T. McSorley TEAM OPPONENTS PUNTING A. Lee TEAM OPPONENTS	FUM 2 1 2 1 0 6 10 NO. 15 15 12 RET 9	LST 0 0 0 0 0 4 YDS AVG 721 48.1 721 48.1 613 51.1 FC 0	0 0 0 0 0 0 0 0 0 NET 37.7 45.8 YDS	2 2 1 AVG 4.9	REC 0 1 3 0 1 5 2 IN 1 1 1 1 1 1	62 62 66	TD 0 0 0 0 0 0 0 0 0 0 0 0 0 0 0 0 0 0 0
FUMBLES R. Hudson J. Conner K. Murray S. Harlow T. McSorley TEAM OPPONENTS PUNTING A. Lee TEAM OPPONENTS PUNT RETURNS	FUM 2 1 2 1 0 6 10 NO. 15 15 12 RET 9	LST 0 0 0 0 0 4 YDS AVG 721 48.1 721 48.1 613 51.1 FC 0	0 0 0 0 0 0 0 0 NET 37.7 45.8 YDS	2 2 1 AVG 4.9 4.9	REC 0 1 3 0 1 5 2 IN 1 1 1 1 1 18 18	62 62 66	TD 0 0 0 0 0 0 0 0 0 0 0 0 0 0 0 0 0 0 0
FUMBLES R. Hudson J. Conner K. Murray S. Harlow T. McSorley TEAM OPPONENTS PUNTING A. Lee TEAM OPPONENTS PUNT RETURNS G. Dortch	FUM 2 1 2 1 0 6 10 NO. 15 15 12 RET 9	LST 0 0 0 0 0 4 YDS AVG 721 48.1 721 48.1 613 51.1 FC 0	0 0 0 0 0 0 0 0 0 NET 37.7 45.8 YDS	2 2 1 AVG 4.9	REC 0 1 3 0 1 5 2 IN 1 1 1 1 1 1	62 62 66	TD 0 0 0 0 0 0 0 0 0 0 0 0 0 0 0 0 0 0 0
FUMBLES R. Hudson J. Conner K. Murray S. Harlow T. McSorley TEAM OPPONENTS PUNTING A. Lee TEAM OPPONENTS PUNT RETURNS G. Dortch	FUM 2 1 2 1 0 6 10 NO. 15 15 12 RET 9	LST 0 0 0 0 0 4 YDS AVG 721 48.1 721 48.1 613 51.1 FC 0	0 0 0 0 0 0 0 0 NET 37.7 45.8 YDS	2 2 1 AVG 4.9 4.9	REC 0 1 3 0 1 5 2 IN 1 1 1 1 1 18 18	62 62 66	TD 0 0 0 0 0 0 0 0 0 0 0 0 0 0 0 0 0 0 0
FUMBLES R. Hudson J. Conner K. Murray S. Harlow T. McSorley TEAM OPPONENTS PUNTING A. Lee TEAM OPPONENTS PUNT RETURNS G. Dortch TEAM OPPONENTS	FUM 2 1 2 1 0 6 10 NO. 15 15 12 RET 9 9 11	LST 0 0 0 0 0 4 YDS AVG 721 48.1 721 48.1 613 51.1 FC 0 0 0 VDS 151	9 FF 0 0 0 0 0 0 0 0 0 NET 37.7 45.8 YDS 44 44 116 AVG 25.2	2 2 1 AVG 4.9 4.9	REC 0 1 3 0 1 5 2 IN 1 1 1 1 LON 18 18 22 LONG	62 62 66	TD 0 0 0 0 0 0 0 0 0 0 0 0 0 0 0 0 0 0 0
FUMBLES R. Hudson J. Conner K. Murray S. Harlow T. McSorley TEAM OPPONENTS PUNTING A. Lee TEAM OPPONENTS PUNT RETURNS G. Dortch TEAM OPPONENTS KICKOFF RETURNS	FUM 2 1 2 1 0 6 10 NO. 15 15 12 RET 9 9 11 NO. 6 6	LST 0 0 0 0 0 0 4 YDS AVG 721 48.1 721 48.1 613 51.1 FC 0 0 0 VDS 151 151	9 FF 0 0 0 0 0 0 0 0 0 NET 37.7 45.8 YDS 44 44 116 AVG 25.2 25.2	2 1 AVG 4.9 4.9	REC 0 1 3 0 1 5 2 IN 1 1 1 LON 18 18 22 LONG 44	62 62 66	TD 0 0 0 0 0 0 0 0 0 0 0 0 0 0 0 0 0 0 0
FUMBLES R. Hudson J. Conner K. Murray S. Harlow T. McSorley TEAM OPPONENTS PUNTING A. Lee TEAM OPPONENTS PUNT RETURNS G. Dortch TEAM OPPONENTS KICKOFF RETURNS E. Benjamin	FUM 2 1 2 1 0 6 10 NO. 15 15 12 RET 9 9 11 NO. 6	LST 0 0 0 0 0 4 YDS AVG 721 48.1 721 48.1 613 51.1 FC 0 0 0 VDS 151	9 FF 0 0 0 0 0 0 0 0 0 NET 37.7 45.8 YDS 44 44 116 AVG 25.2	2 1 AVG 4.9 4.9	REC 0 1 3 0 1 5 2 IN 1 1 1 1 LON 18 18 22 LONG	62 62 66	TD 0 0 0 0 0 0 0 0 0 0 0 0 0 0 0 0 0 0 0
FUMBLES R. Hudson J. Conner K. Murray S. Harlow T. McSorley TEAM OPPONENTS PUNTING A. Lee TEAM OPPONENTS PUNT RETURNS G. Dortch TEAM OPPONENTS KICKOFF RETURNS E. Benjamin	FUM 2 1 2 1 0 6 10 NO. 15 15 12 RET 9 9 11 NO. 6 7	LST 0 0 0 0 0 0 4 YDS AVG 721 48.1 721 48.1 613 51.1 FC 0 0 0 YDS 151 151 138 20-29	FF 0 0 0 0 0 0 0 NET 37.7 37.7 45.8 YDS 44 44 116 AVG 25.2 19.7 30-39	2 2 1 AVG 4.9 4.9	REC 0 1 3 0 1 5 2 IN 1 1 1 1 LON 18 18 22 LONG 44 44 31 40-49	62 62 66	TD 0 0 0 0 TD 0 0 0 0 0 0 0 0 0 0 0 0 0
FUMBLES R. Hudson J. Conner K. Murray S. Harlow T. McSorley TEAM OPPONENTS PUNTING A. Lee TEAM OPPONENTS PUNT RETURNS G. Dortch TEAM OPPONENTS KICKOFF RETURNS E. Benjamin TEAM OPPONENTS FIELD GOALS M. Prater	FUM 2 1 2 1 0 6 10 NO. 15 15 12 RET 9 9 11 NO. 6 6 7 1-19 0/0	LST 0 0 0 0 0 0 4 YDS AVG 721 48.1 721 48.1 613 51.1 FC 0 0 0 YDS 151 151 138 20-29	FF 0 0 0 0 0 0 0 0 NET 37.7 45.8 YDS 44 44 116 AVG 25.2 25.2 19.7 30-39 3/3	2 2 1 AVG 4.9 4.9	REC 0 1 3 0 1 5 2 IN 1 1 1 LON 18 18 22 LONG 44 44 31 40-49 2/2	62 62 66	TD 0 0 0 0 TD 0 0 0 0 0 0 0 0 0 0 0 0 0
FUMBLES R. Hudson J. Conner K. Murray S. Harlow T. McSorley TEAM OPPONENTS PUNTING A. Lee TEAM OPPONENTS PUNT RETURNS G. Dortch TEAM OPPONENTS KICKOFF RETURNS E. Benjamin TEAM OPPONENTS FIELD GOALS	FUM 2 1 2 1 0 6 10 NO. 15 15 12 RET 9 9 11 NO. 6 7	LST 0 0 0 0 0 0 4 YDS AVG 721 48.1 721 48.1 613 51.1 FC 0 0 0 YDS 151 151 138 20-29	FF 0 0 0 0 0 0 0 NET 37.7 37.7 45.8 YDS 44 44 116 AVG 25.2 19.7 30-39	2 2 1 AVG 4.9 4.9	REC 0 1 3 0 1 5 2 IN 1 1 1 1 LON 18 18 22 LONG 44 44 31 40-49	62 62 66	TD 0 0 0 0 TD 0 0 0 0 0 0 0 0 0 0 0 0 0

2-Pt Conv: Z. Ertz 1, A. Green 1, K. Murray 1, **TM** 3-5, **OPP** 0-1

SACKS: J. Watt 2.0, Z. Allen 1.0, D. Gardeck 1.0, TM 4.0, OPP 7.0 FUM/LOST: K. Murray 2/0, R. Hudson 2/0, S. Harlow 1/0, J. Conner 1/0, TM 6/0, OPP 10/4

PASSING	ATT	CMP	YDS	CMP%	YDS/ATT	TD	TD%	INT	INT%	LONG	SACK	LOST	RATING
K. Murray	173	113	991	65.3	5.7	5	2.9	2	1.2	30	6	45	85.2
T. McSorley	4	2	12	50.0	3.0	0	0.0	0	0.0	10	1	8	56.3
TEAM	177	115	1,003	65.0	5.7	5	2.8	2	1.1	30	7.0	53	84.5
OPPONENTS	139	95	1,058	68.3	7.6	8	5.8	2	1.4	35	4.0	35	103.9

CARDINALS 2022 DEFENSIVE STATS



POS.	PLAYER	TKL.	AST.	COMB	TFL	SACKS/SK. YDS.	QH	FR	FF	INT./YDS.	PD
S	Baker, Budda	19	13	32	0	0.0/0.0	1	0	1	0/0	0
S	Thompson, Jalen	22	6	28	0	0.0/0.0	1	1	0	1/0	2
LB	Collins, Zaven	19	8	27	2	0.0/0.0	0	0	1	0/0	0
LB	Vigil, Nick	7	6	13	1	0.0/0.0	0	0	0	0/0	1
DL	Allen, Zach	5	8	13	2	1.0/9.0	6	0	0	0/0	4
СВ	Wilson, Marco	7	5	12	0	0.0/0.0	0	0	1	0/0	2
LB	Gardeck, Dennis	8	2	10	1	1.0/8.0	2	0	1	1/24	1
СВ	Murphy Jr., Byron	7	3	10	0	0.0/0.0	0	2	0	0/0	0
LB	Simmons, Isaiah	8	1	9	0	0.0/0.0	0	0	1	0/0	0
LB	Golden, Markus	4	4	8	1	0.0/0.0	5	0	0	0/0	0
DL	Dogbe, Michael	3	5	8	0	0.0/0.0	0	0	0	0/0	0
СВ	Whittaker, Jace	5	2	7	0	0.0/0.0	0	0	0	0/0	1
LB	Niemann, Ben	4	2	6	1	0.0/0.0	0	1	0	0/0	0
DL	Watt, J.J.	4	2	6	2	2.0/18.0	2	0	0	0/0	3
DL	Lawrence, Rashard	3	1	4	2	0.0/0.0	0	0	1	0/0	0
DL	Fotu, Leki	2	2	4	0	0.0/0.0	0	0	0	0/0	0
LB	Kennard, Devon	1	2	3	0	0.0/0.0	1	0	0	0/0	0
LB	Thomas, Cameron	0	3	3	0	0.0/0.0	0	0	0	0/0	0
LB	Dimukeje, Victor	2	0	2	0	0.0/0.0	1	0	0	0/0	0
СВ	Mullen Jr., Trayvon	1	1	2	0	0.0/0.0	0	0	0	0/0	0
LB	Vallejo, Tanner	1	1	2	0	0.0/0.0	0	0	0	0/0	0
LB	Turner, Ezekiel	1	0	1	0	0.0/0.0	0	0	0	0/0	0
СВ	Matthew, Christian	0	1	1	0	0.0/0.0	0	0	0	0/0	0
	TOTALS	133	78	211	12	4.0/35.0	19	4	6	2/24	14

POS.	PLAYER	TKL.	AST.	сомв.
LB	Gardeck, Dennis	6	0	6
TE	Anderson, Stephen	4	2	6
LB	Turner, Ezekiel	1	2	3
LS	Brewer, Aaron	2	0	2
LB	Dimukeje, Victor	2	0	2
RB	Benjamin, Eno	1	0	1
СВ	Mullen Jr., Trayvon	1	0	1
RB	Ward, Jonathan	1	0	1
S	Banjo, Chris	0	1	1
СВ	Matthew, Christian	0	1	1
LB	Niemann, Ben	0	1	1
LB	Vallejo, Tanner	0	0	0
	TOTALS	18	7	25

DEFENSIVE SCORES

(4:05) (Shotgun) D.Carr pass short left to H.Renfrow to ARZ 38 for 1 yard (I.Simmons). FUMBLES (I.Simmons), touched at ARZ 39, RECOVERED by ARZ-B.Murphy at ARZ 41. B.Murphy for 59 yards. The Replay Official reviewed the runner broke the plane ruling, and the play was Upheld. The ruling on the field stands. @ LV (09/18/22)

Safety (0)

INT (0) FR (1)

FR (0)

SPECIAL TEAMS BIG PLAYS



CARDINALS GAME-BY-GAME OFFENSE

		2	022 REC	SULAR S	EASO	N CARI	DINALS	GAM	E-BY-G	AME	OFFEN	SE						
	09/11 VS. KC	09/18 @ LV	09/25 vs. LAR	10/02 @ CAR	10/09 vs. PHI	10/16 @ SEA	10/20 vs. NO	10/30 @ MIN	11/06 vs. SEA	11/13 @ LAR	11/21 vs. SF	11/27 vs. LAC	12/12 vs. NE	12/18 @ DEN	12/25 vs. TB	01/01 @ ATL	01/08 @ SF	Totals
FIRST DOWNS Total Rushing Passing	18 6 12	28 11 13	23 8 15	20 8 10		52 . 1			52 . 1	-	0.				. 5	, <u>-</u>	O.	89 33 50
Penalty THIRD DOWNS Attempts Converted	0 12 3	13 3 23.1%	0 18 6	15 6														58 18 31.0%
Percentage FOURTH DOWNS Attempts Converted Percentage	4 3	5 3 60.0%	5 4	2 0 0.0%														16 10 62.5%
TOT. OFFENSE Net Yards Plays Avg./Play	282 63 4.5	413 78 5.3	365 81 4.5	338 70 4.8														1,398 292 4.8
RUSHING Net Yards Rush. Att. Avg./Att.	103 22 4.7	143 28 5.1	70 21 3.3	132 37 3.6														448 108 4.1
PASSING Net Yards Attempts Completions Intercepted Gross Yards Sacked Yards Lost	179 38 24 0 205 3.0 26	270 49 31 1 277 1.0 7	295 58 37 0 314 2.0 19	206 32 23 1 207 1.0 1														950 177 115 2 1,003 7.0 53
ADVANCES Rushes Completions Totals Total Drives	22 24 46 11	28 31 59 9	21 37 58 9	37 23 60 12														108 115 223 41
PENALTIES Number Yards	5 49	12 120	6 50	7 61														30 280
FUMBLES Number Lost PUNTING	3 0	0 0	1 0	2 0														6 0
Yards Punts Net Avg. Gross Avg.	255 5 42.2 51.0	136 3 38.7 45.3	160 4 29.0 40.0	170 3 40.7 56.7														721 15 37.7 48.1
Points Q1 Q2 Q3 Q4 OT TD Rushing TD Passing TD KO Returns TD Punt Returns TD Pp. Teams TD Def. Returns FG Attempts FG Made Safety 2-Pt Attempts 2-Pt Made	21 0 7 0 14 0 1 2 0 0 0 0 0 0	29 0 0 7 16 6 2 1 0 0 0 0 1 0 0 2 2 2 2 2 2 2 2 2 2 2	12 0 6 3 3 0 0 0 0 0 0 0 0 4 4 0 0	26 0 3 7 16 0 1 2 0 0 0 0 0 2 2 0														88 0 16 17 49 6 4 5 0 0 0 1 6 6 6 0 5 3 3 33:32

CARDINALS GAME-BY-GAME DEFENSE



2022 REGULAR SEASON CARDINALS GAME-BY-GAME DEFENSE

			22 REG															
	09/11	09/18	09/25	10/02														
	VS.	@	VS.	@	VS.	@	VS.	@	VS.	@	VS.	VS.	VS.	@	VS.	@	@	
	KC	LV	LAR	CAR	PHI	SEA	NO	MIN	SEA	LAR	SF	LAC	NE	DEN	TB	ATL	SF	Totals
FIRST DOWNS																		
Total	33	20	15	11														79
Rushing	7	4	5	3														19
Passing	22	14	10	8														54
Penalty	4	2	0	0														6
THIRD DOWNS																		
	8	11	8	10														37
Attempts	5	6	3	2														16
Converted	62.5%																	43.2%
Percentage	62.5%	54.5%	37.5%	20.0%														43.2%
FOURTH DOWNS																		
Attempts	1	0	0	3														4
Converted	1	0	0	1														2
Percentage	100.0%	0	0	33.3%														50.0%
TOT. OFFENSE																		
Net Yards	488	324	339	220														1,371
Plays	66	61	46	51														224
Avg./Play	7.4	5.3	7.4	4.3														6.1
	7.17	5.5	,	1.5														J
RUSHING	120	00	100	40														2/10
Net Yards	128	80	100	40														348
Rush. Att.	27	21	20	13														81
Avg./Att.	4.7	3.8	5.0	3.1														4.3
PASSING																		
Net Yards	360	244	239	180														1,023
Attempts	39	39	25	36														139
Completions	30	25	18	22														95
Intercepted	0	0	0	2														2
Gross Yards	360	252	249	197														1,058
Sacked	0.0	1.0	1.0	2.0														4.0
Yards Lost	0	8	10	17														35
	-	J																
ADVANCES Durch as	27	21	20	13														81
Rushes																		95
Completions	30	25	18	22														
Totals	57	46	38	35														176
Total Drives	10	9	10	11														40
PENALTIES																		
Number	3	10	6	6														25
Yards	25	68	35	76														204
FUMBLES																		
Number	5	2	1	2														10
Lost	1	1	1	1														4
	_	_	_															
PUNTING Vards	100	161	125	200														613
Yards	108	161	135	209														12
Punts	2	3	3	4														
Net Avg.	44.5	46.7	41.0	49.3														45.8
Gross Avg.	54.0	53.7	45.0	52.3														51.1
SCORING																		
Points	44	23	20	16														103
Q1	14	7	10	0														31
Q2	9	13	3	10														35
Q3	14	3	7	0														24
Q4	7	0	0	6														13
OT	0	0	0	0														0
TD Rushing	1	0	2	0														3
TD Passing	5	2	0	1														8
TD KO Returns	0	0	0	0														0
TD Punt Returns	0	0	0	0														0
TD Sp. Teams	0	0	0	0														0
	0	0	0	1														1
TD Def. Returns		3	2															7
FG Attempts	1		2	1														7
FG Made	1	3		1														
Safety	0	0	0	0														0
2-Pt Attempts	0	0	0	1														1
2-Pt Made	0	0	0	0														0
Time of Possession	34:42	29:47	26:04	21:25														27:59



THE LAST TIME - REGULAR SEASON

RUSHING

200 Yards Rushing

By Cardinals: 228, Beanie Wells at St. Louis, Nov. 27, 2011 (27 att., 1 TD) By Opponent: 228, Clinton Portis at Denver, Dec. 29, 2002 (24 att., 2 TD)

150 Yards Rushing

By Cardinals: 164, Kenyan Drake at Dallas, Oct. 19, 2020 (20 att., 2 TD) By Opponent: 190, Rashaad Penny vs. Seattle, Jan. 9, 2022 (23 att., 1 TD)

100 Yards Rushing

By Cardinals: 120, Chase Edmonds at LA Rams, Oct. 3, 2021 (12 att., 0 TD) By Opponent: 190, Rashaad Penny vs. Seattle, Jan. 9, 2022 (23 att., 1 TD)

Two 100-Yard Rushers

By Cardinals: 126 yards, Ottis Anderson/102 yards, Wayne Morris at New Orleans, Oct. 5. 1980

By Opponent: 128 yards, Marshawn Lynch/108 yards, Robert Turbin at Seattle, Dec. 9, 2012

Four Rushing Touchdowns

By Cardinals: Kenyan Drake vs. Cleveland, Dec. 15, 2019 (5, 1, 1, 17 yards) By Opponent: Shaun Alexander at Seattle, Sep. 25, 2005 (25, 1, 1, 1 yards)

Three Rushing Touchdowns

By Cardinals: Kenyan Drake (4) vs. Cleveland, Dec. 15, 2019 (5, 1, 1, 17 yards) By Opponent: Todd Gurley at LA Rams, Sep. 16, 2018 (11, 1, 2 yards)

Two Rushing Touchdowns

By Cardinals: James Conner vs. LA Rams, Dec. 13, 2021 (1, 8 yards) By Opponent: James White at New England, Nov. 29, 2020 (7, 1 yards)

PASSING

500 Yards Passing

By Cardinals: 522, Boomer Esiason at Washington, Nov. 10, 1996-OT (35 comp., 59 att.)

By Opponent: Never happened

400 Yards Passing

By Cardinals: 400, Kyler Murray vs. Minnesota, Sep. 19, 2021 (29 comp., 36 att.) By Opponent: 424, Jared Goff vs. LA Rams, Dec. 1, 2019 (32 comp., 43 att.)

300 Yards Passing

By Cardinals: 314, Kyler Murray vs. LA Rams, Sep. 25, 2022 (37 comp., 58 att.) By Opponent: 360, Patrick Mahomes vs. Kansas City, Sep. 11, 2022 (30 comp., 39 att.)

Six Touchdown Passes

By Cardinals: Charley Johnson vs. New Orleans, Nov. 2, 1969 (32, 14, 28, 31, 26, 14 yards)

By Opponent: Brett Favre at NY Jets, Sep. 28, 2008 (12, 34, 2, 17, 40, 24 yards)

Five Touchdown Passes

By Cardinals: Kurt Warner at Chicago, Nov. 8, 2009 (11, 6, 17, 15, 4 yards)

By Opponent: Patrick Mahomes vs. Kansas City, Sep. 11, 2022 (9, 3, 4, 1, 2 yards)

Four Touchdown Passes

By Cardinals: Kyler Murray at Cleveland, Oct. 17, 2021 (21, 13, 9, 14 yards)

By Opponent: Patrick Mahomes vs. Kansas City, Sep. 11, 2022 (9, 3, 4, 1, 2 yards)

Three Touchdown Passes

By Cardinals: Kyler Murray vs. Houston, Oct. 24, 2021 (1, 5, 47 yards)

By Opponent: Patrick Mahomes vs. Kansas City, Sep. 11, 2022 (9, 3, 4, 1, 2 yards)

RECEIVING

200 Yards Receiving

By Cardinals: 217, Anquan Boldin at Detroit, Sep. 7, 2003 (10 rec., 2 TD)

By Opponent: 200, Tyler Lockett vs. Seattle, Oct. 25, 2020 (15 rec., 3 TD)

150 Yards Receiving

By Cardinals: 169, DeAndre Hopkins vs. Philadelphia, Dec. 20, 2020 (9 rec., 1 TD) By Opponent: 200, Tyler Lockett vs. Seattle, Oct. 25, 2020 (15 rec., 3 TD)

100 Yards Receiving

By Cardinals: 140, Marquise Brown vs. LA Rams, Sep. 25, 2022 (14 rec.) By Opponent: 121, Travis Kelce vs. Kansas City, Sep. 11, 2022 (8 rec., 1 TD)

Two 100-Yard Receivers

By Cardinals: 112, A.J. Green (5 rec.), 104, Christian Kirk (7 rec.) at Jacksonville, Sep. 26, 2021

By Opponent: 172, Robert Woods (13 rec.), 107, Tyler Higbee (7 rec., 1 TD) vs. LA Rams, Dec. 1, 2019

Four Receiving Touchdowns

By Cardinals: Roy Green vs. Seattle, Nov. 13, 1983 (15, 23, 7, 63 yards)
By Opponent: Earnest Gray vs. NY Giants, Sep. 7, 1980 (10, 37, 42, 20 yards)

Three Receiving Touchdowns

By Cardinals: Christian Kirk at Tampa Bay, Nov. 10, 2019 (33, 69, 15 yards) By Opponent: Tyler Lockett vs. Seattle, Oct. 25, 2020 (3, 47, 3 yards)

Two Receiving Touchdowns

By Cardinals: Antoine Wesley at Dallas, Jan. 2, 2022 (1, 19 yards) By Opponent: Clyde Edwards-Helaire, Sep. 11, 2022 (3, 4 yards)

10 or More Receptions in a Game

By Cardinals: Marquise Brown (14 for 140 yards) vs. LA Rams, Sep. 25, 2022 By Opponent: Cooper Kupp (13 for 123 yards) vs. LA Rams, Dec. 13, 2021

COMBOS

100-Yard Rusher/100-Yard Receiver

By Cardinals: Kenyan Drake, 100 rushing yards/DeAndre Hopkins, 127 receiving yards vs. Buffalo, Nov. 15, 2020

By Opponent: Latavius Murray, 102 rushing yards/Michael Thomas, 112 receiving yards at New Orleans, Oct. 27, 2019

100-Yard Rusher/Two 100-Yard Receivers

By Cardinals: Johnny Johnson, 103 rushing yards/Ernie Jones, 117 receiving yards/Roy Green, 120 receiving yards vs. Green Bay, Nov. 18, 1990 By Opponent: Marshawn Lynch, 113 rushing yards/Luke Willson, 139 receiving yards/Doug Baldwin, 113 receiving yards vs. Seattle, Dec. 21, 2014

100-Yard Rusher/100-Yard Receiver/300-Yard Passer

By Cardinals: Chris Johnson, 109 rushing yards/Michael Floyd, 106 receiving yards/Carson Palmer 374 passing yards at Cleveland, Nov. 1, 2015 By Opponent: Latavius Murray, 102 rushing yards/Michael Thomas, 112 receiving yards/Drew Brees, 373 passing yards at New Orleans, Oct. 27, 2019

Two 100-Yard Receivers/300-Yard Passer

By Cardinals: A.J. Green, 112; Christian Kirk, 104; Kyler Murray, 316, at Jacksonville, Sep. 26, 2021

By Opponent: Robert Woods, 172; Tyler Higbee, 107; Jared Goff, 424 vs. LA Rams, Dec. 1, 2019

SCORING

Four Total Touchdowns

By Cardinals: Kenyan Drake vs. Cleveland, Dec. 15, 2019 (4 rush)

By Opponent: Brian Westbrook at Philadelphia, Nov. 27, 2008 (2 rush, 2 rec.)

Three Total Touchdowns

By Cardinals: James Conner at San Francisco, Nov. 7, 2021 (2 rush, 1 rec.) By Opponent: Tyler Lockett vs. Seattle, Oct. 25, 2020 (3 rec.)

Two-Point Conversion

By Cardinals: A.J. Green reception at Las Vegas, Sept. 18, 2022

By Opponent: Cedrick Wilson reception at Dallas, Jan. 2, 2022

Multiple Two-Point Conversions

By Cardinals: Kyler Murray run; A.J. Green reception at Las Vegas, Sept. 18, 2022 By Opponent: Todd Gurley run (2x); Malcom Brown reception vs. LA Rams Sep. 16, 2018

Safety

By Cardinals: Intentional grounding by Jalen Hurts in end zone vs. Philadelphia, Dec. 20, 2020

By Opponent: Intentional grounding by Kyler Murray in end zone vs. Indianapolis, Dec. 25, 2021

KICKING

Six Field Goals

By Cardinals: Neil Rackers vs. San Francisco, Oct. 2, 2005 (40, 45, 48, 23, 43, 24 yards) By Opponent: Never happened

Five Field Goals

By Cardinals: Phil Dawson at Washington, Dec. 17, 2017 (40, 35, 19, 34, 32 yards) By Opponent: Robbie Gould vs. San Francisco, Oct. 1, 2017 (49, 39, 47, 48, 23 yards)

Four Field Goals

By Cardinals: Matt Prater vs. LA Rams, Sep. 25, 2022 (23, 43, 49, 31 yards)
By Opponent: Zane Gonzalez vs. Carolina, Nov. 14, 2021 (44, 48, 49, 27 yards)

Three Field Goals

By Cardinals: Matt Prater vs. LA Rams, Sep. 25, 2022 (23, 43, 49, 31 yards) By Opponent: Daniel Carlson at Las Vegas, Sep. 18, 2022 (32, 55, 25 yards)

THE LAST TIME - REGULAR SEASON

3

Missed Point-After-Touchdown

By Cardinals: Matt Prater vs. Indianapolis, Dec. 25, 2021 (wide left) By Opponent: Justin Reid vs. Kansas City, Sep. 11, 2022 (wide right)

Blocked Punt

By Cardinals: Ezekiel Turner vs. Philadelphia, Dec. 20, 2020 (Cameron Johnston punt)

By Opponent: Michael Thomas at NY Giants, Oct. 20, 2019 (Andy Lee Punt)

Blocked Punt Return For Touchdown

By Cardinals: Dennis Gardeck (Cameron Malveaux block) at Seattle, Dec. 30, 2018, 0 yards (Michael Dickson punt)

By Opponent: Elijhaa Penny (Michael Thomas block) at NY Giants, Oct. 20, 2019, 0 yards (Andy Lee punt)

Blocked Field Goal Attempt

By Cardinals: Rodney Gunter at Seattle, Dec. 24, 2016 (Steven Hauschka 45-yard attempt)

By Opponent: A'Shawn Robinson at LA Rams, Jan. 3, 2021 (Mike Nugent 37-yard attempt)

Blocked Field Goal Attempt For Touchdown

By Cardinals: Justin Bethel (Adrian Wilson block) vs. Chicago, Dec. 23, 2012, 82 yards (Olindo Mare kick)

By Opponent: Mike Bass (Verlon Biggs block) at Washington, Sep. 24, 1972, 32 yards (Jim Bakken kick)

RETURNS

Punt Return For Touchdown

By Cardinals: Ted Ginn, Jr. at NY Giants, Sep. 14, 2014, 71 yards (Steve Weatherford punt)

By Opponent: Diontae Johnson vs. Pittsburgh, Dec. 8, 2019, 85 yards (Andy Lee punt)

Kickoff Return For Touchdown

By Cardinals: David Johnson at Chicago, Sep. 20, 2015, 108 yards (Robbie Gould kickoff)

By Opponent: Tyler Lockettt at Seattle, Dec. 31, 2017, 99 yards (Phil Dawson kickoff)

Interception Return For Touchdown

By Cardinals: Byron Murphy Jr. at Jacksonville, Sep. 26, 2021 (29 yards, Trevor Lawrence pass)

By Opponent: Frankie Luvu at Carolina, Oct. 2, 2022 (33 yards, Kyler Murray pass)

Fumble Return For Touchdown

By Cardinals: Byron Murphy Jr. at Las Vegas, Sep. 18, 2022, 59 yards (Hunter Renfrow fumble) $\,$

By Opponent: Shaq Lawson vs. Miami, Nov. 8, 2020, 36 yards (Kyler Murray fumble)

DEFENSE

Four Interceptions

By Cardinals: Kwamie Lassiter vs. San Diego, Dec. 27, 1998

By Opponent: Never happened

Three Interceptions

By Cardinals: Antrel Rolle at Cincinnati, Nov. 18, 2007

By Opponent: Marcus Trufant at Seattle, Dec. 9, 2007

Two Interceptions

By Cardinals: Byron Murphy Jr. at Jacksonville, Sep. 26, 2021

By Opponent: Joe Haden vs. Pittsburgh, Dec. 8, 2019

Two Interceptions By Teammates

By Cardinals: At Washington, Oct. 16, 1994 (Aeneas Williams and James Williams)

By Opponent: At Seattle, Dec. 9, 2012 (Richard Sherman and Bobby Wagner)

Four Quarterback Sacks

By Cardinals: Chandler Jones (5.0) at Tennessee, Sep. 12, 2021

By Opponent: Cameron Wake (4.5) vs. Miami, Sep. 30, 2012

Three Quarterback Sacks

By Cardinals: Markus Golden at San Francisco, Nov. 7, 2021

By Opponent: Aaron Donald vs. LA Rams, Dec. 13, 2021

Two Quarterback Sacks By Teammates

By Cardinals: at Cleveland, Oct. 17, 2021 (Markus Golden 2.0, Jordan Hicks 2.0)

By Opponent: vs. Carolina, Sep. 22, 2019 (Mario Addison 3.0, Christian Miller 2.0)

Two Opponent Fumble Recoveries

By Cardinals: Jordan Hicks at San Francisco, Nov. 7, 2021

By Opponent: J.J. Watt vs. Houston, Nov. 10, 2013

TEAM SCORING

50 Points Scored By Team

By Cardinals: St. Louis 56 at Minnesota 14, Oct. 6, 1963

By Opponent: Arizona 0 at Seattle 58, Dec. 9, 2012

40 Points Scored By Team

By Cardinals: Arizona 44, at LA Rams 6, Jan. 1, 2017

By Opponent: Arizona 21, vs. Kansas City 44, Sep. 11, 2022

20 First-Quarter Points

By Cardinals: 21 vs. San Francisco, Sep. 10, 2006

By Opponent: 21 vs. Denver, Oct. 18, 2018

20 Second-Quarter Points

By Cardinals: 21 at Dallas, Oct. 19, 2020

By Opponent: 20 vs. Philadelphia, Dec. 20, 2020

20 Third-Quarter Points

By Cardinals: 21 vs. Green Bay, Dec. 27, 2015

By Opponent: 21 at San Francisco, Jan. 2, 2011

20 Fourth-Quarter Points

By Cardinals: 20 at Seattle, Dec. 24, 2016

By Opponent: 21 vs. LA Rams, Dec. 6, 2020

30 One-Half Points

By Cardinals: 31 in first half vs. San Francisco, Sep. 27, 2015

By Opponent: 35 in first half vs. Denver, Oct. 18, 2018

Score Touchdown In Each Quarter

By Cardinals: at Cleveland, Oct. 17, 2021 (7, 16, 7, 7 points)

By Opponent: vs. Kansas City, Sep. 11 2022 (14, 9, 14, 7 points)

OFFENSE

500 Yards Total Offense

By Cardinals: 503 vs. Minnesota, Sep. 19, 2021

By Opponent: 572 vs. Seattle, Oct. 25, 2020

No Sacks/No Interceptions Allowed

By Cardinals: vs. Indianapolis, Dec. 25, 2021

By Opponent: vs. Kansas City, Sep. 11, 2022

DEFENSE

Shutout

By Cardinals: Arizona 23, vs. NY Giants 0, Dec. 24, 2017 (State Farm Stadium)

By Opponent: Arizona 0, at LA Rams 34, Sep. 16, 2018 (Los Angeles Memorial Coliseum)

Shutout At Home

By Cardinals: Arizona 23, vs. NY Giants 0, Dec. 24, 2017 (State Farm Stadium)

By Opponent: Arizona 0, vs. Seattle 38, Sep. 14, 2003 (Sun Devil Stadium)

Shutout On The Road

By Cardinals: Arizona 38, at Dallas 0, Nov. 16, 1970 (Cotton Bowl)

By Opponent: Arizona 0, at LA Rams 34, Sep. 16, 2018 (Los Angeles Memorial Coliseum)

MISCELLANEOUS

Overtime Win At Home

By Cardinals: vs. Seattle, Oct. 25, 2020, 37-34 (State Farm Stadium)

By Opponent: Oct. 14, 2012 vs. Buffalo, 19-16 (State Farm Stadium)

Overtime Win On The Road

By Cardinals: Sep. 18, 2022 at Las Vegas, 29-23 (Allegiant Stadium)

By Opponent: Nov. 7, 2010 at Minnesota, 27-24 (Metrodome)

10 Or More Penalties

By Cardinals: 12, at Las Vegas, Sep. 18, 2022 (120 yards)

By Opponent: 10, at Las Vegas, Sep. 18, 2022 (68 yards)

Tie Game

By Cardinals: Sep. 8, 2019 vs. Detroit, 27-27

Over 40:00 Time of Possession (Non-OT)

By Cardinals: 40:22 at Seattle, Nov. 21, 2021

By Opponent: 40:12 at San Francisco, Oct. 7, 2018

CARDINALS MISCELLANEOUS STATS

Seaso	on Record	2-2	At Home	0-2	When won coin toss	1-1
		mes 0-1		2-0	When lost coin toss	1_1
					When seered first	
		nes <u>0-0</u>		1-0	When scored first	
		mes 0-0	Indoors	1-2	When opp. scores first	2-2
In NF	C South Ga	ames 1-0	On Natural Gra	iss 1-2	In overtime games	1-0
		1-2		When Cards out-	rushed opponent	2-0
In Oc	tober	1-0		When Cards out-	passed opponent	2-1
		0-0				
		0-0		While wearing wh	ite jersey/white pants	1-0
		0-0		While wearing wh	nite jersey/red pants	0-0
iii oai	iddi y			While wearing w	d jersey/white pants	0-1
١٨/:٠١.		t Ctata Farma Ctadion	- 00	While wearing re	diamante de la conta	4.4
		t State Farm Stadiun			d jersey/red pants	
vvitn i	root closed	at State Farm Stadiu	ım 0-2	while wearing bia	ack jersey/white-black pants	0-0
		0 Points or Less		When Tied at Ha	ftime	0-0
When	Scoring 20	Points or More	2-1	When Led at the	End of 3 rd Quarter	0-0
When	Led at Hal	lftime	0-0	When Trailed at t	he End of 3 rd Quarter	1-2
When	Trailed at	Halftime	2-2	When Tied at the	End of 3 rd Quarter	1-0
*******	. manoa at	r idirairio		Wildir Flou at all	Life of o Quartor	
\//hen	Δrizona ha	ad a 100-yd rusher	$\Omega_{-}\Omega$	When Arizona ha	d a 300-yard passer	0_1
				When concert I	u a 500-yaiu passei	0-1
vvnen	i opp. nad a	a 100-yd rusher	0-0	when opponent r	nad a 300-yard passer	<u></u> <u>0-1</u>
		ad a 100-yd receiver		When Arizona wo	on turnover margin	1-2
When	າ opp. had a	a 100-yd receiver	0-1	When opponent v	von turnover margin	0-0
			Booth In	nitiated Reviews		
<u>Date</u>	Орр	Explanation				Result
9-11	vs. KC			or ARZ WR Greg Do		Reversed
9-18	@ LV	Reviewed the runne	r broke the plane r	uling for ARZ WR Ma	arquise Brown-(Short of goal line)	Reversed
		Reviewed the pass	completion ruling for	or ARZ WR A.J. Gree	en-(Incomplete)	Reversed
		Reviewed the pass (completion ruling fo	or ARZ WR A.J. Gree	en .	Upheld
				or ARZ WR A.J. Gree ruling for ARZ CB By		
				or ARZ WR A.J. Green ruling for ARZ CB By		Upheld Upheld
			r broke the plane r		on Murphy Jr.	
Date	Орр		r broke the plane r	uling for ARZ CB By	on Murphy Jr.	
<u>Date</u>	Орр	Reviewed the runne	r broke the plane r	uling for ARZ CB By	on Murphy Jr.	Upheld
Date	Орр	Reviewed the runne	r broke the plane r	uling for ARZ CB By	ron Murphy Jr. s (0-0)	Upheld
<u>Date</u>	Орр	Reviewed the runne	r broke the plane r	uling for ARZ CB By	ron Murphy Jr. s (0-0)	Upheld
	Орр	Reviewed the runne	r broke the plane r	uling for ARZ CB By	ron Murphy Jr. s (0-0)	Upheld
	_	Reviewed the runne	r broke the plane r	uling for ARZ CB By	ron Murphy Jr. s (0-0)	Upheld Result
	_	Reviewed the runne	r broke the plane r Arizona Instant Opponent Instan	uling for ARZ CB By Replay Challenge	es (0-0)	Upheld Result
Date	_	Reviewed the runne	r broke the plane r Arizona Instant Opponent Instan	uling for ARZ CB By	es (0-0)	Upheld Result
Date	Орр	Explanation Explanation Play	r broke the plane r Arizona Instant Opponent Instan Overtime	Replay Challenge It Replay Challenge It Replay Challenge Scoring Plays (1-0	es (0-0)	Upheld Result
Date Date	Орр	Explanation Explanation Play	r broke the plane r Arizona Instant Opponent Instan Overtime	uling for ARZ CB By Replay Challenge	es (0-0)	Upheld Result
Date Date	Орр	Explanation Explanation Play	Opponent Instant Overtime 7. 59-yard fumble re	Replay Challenge It Replay Challenge It Replay Challenge Scoring Plays (1-0	es (0-0)	Upheld Result
Date Date 9-18	Opp Opp @ LV	Explanation Explanation Play CB Byron Murphy Jr	Opponent Instant Overtime 7. 59-yard fumble re	Replay Challenge It Replay Challenge It Replay Challenge Scoring Plays (1-0 eturn for a touchdow	es (0-0)	Upheld Result
Date Date 9-18 Date	Opp Opp @ LV Opp	Explanation Explanation Play CB Byron Murphy Jr	Opponent Instant Overtime 59-yard fumble re	Replay Challenge of Replay Challenge of Replay Challenge of Replay Challenge Scoring Plays (1-0 eturn for a touchdow fensive Touchdow	es (0-0) es (0-0) n	Upheld Result
Date Date 9-18	Opp Opp @ LV	Explanation Explanation Play CB Byron Murphy Jr	Opponent Instant Overtime 59-yard fumble re	Replay Challenge It Replay Challenge It Replay Challenge Scoring Plays (1-0 eturn for a touchdow	es (0-0) es (0-0) n	Upheld Result
Date Date 9-18 Date	Opp Opp @ LV Opp	Explanation Explanation Play CB Byron Murphy Jr	Opponent Instant Overtime 7. 59-yard fumble re Arizona Def	Replay Challenge At Replay Challenge Scoring Plays (1-0 eturn for a touchdow fensive Touchdow eturn for a touchdow	es (0-0) es (0-0) n ns	Upheld Result
<u>Date</u> 9-18 <u>Date</u> 9-18	Opp Opp LV Opp LV	Explanation Explanation Play CB Byron Murphy Jr Play CB Byron Murphy Jr	Opponent Instant Overtime 7. 59-yard fumble re Arizona Def	Replay Challenge of Replay Challenge of Replay Challenge of Replay Challenge Scoring Plays (1-0 eturn for a touchdow fensive Touchdow	es (0-0) es (0-0) n ns	Upheld Result
Date Date 9-18 Date	Opp Opp LV Opp LV	Explanation Explanation Play CB Byron Murphy Jr	Opponent Instant Overtime 7. 59-yard fumble re Arizona Def	Replay Challenge At Replay Challenge Scoring Plays (1-0 eturn for a touchdow fensive Touchdow eturn for a touchdow	es (0-0) es (0-0) n ns	Upheld Result
<u>Date</u> 9-18 <u>Date</u> 9-18	Opp Opp LV Opp LV	Explanation Explanation Play CB Byron Murphy Jr. Play CB Byron Murphy Jr. Play Play	Opponent Instant Overtime T. 59-yard fumble re Arizona Def T. 59-yard fumble re Arizona R	Replay Challenge At Replay Challenge Scoring Plays (1-0 eturn for a touchdow fensive Touchdow eturn for a touchdow eturn for a touchdow	es (0-0) es (0-0) n ns	Upheld Result
<u>Date</u> 9-18 <u>Date</u> 9-18 <u>Date</u> 9-18	Opp Opp LV Opp LV Opp	Explanation Explanation Play CB Byron Murphy Jr Play CB Byron Murphy Jr Play Ali	Opponent Instant Overtime T. 59-yard fumble re Arizona Def T. 59-yard fumble re Arizona R	Replay Challenge At Replay Challenge Scoring Plays (1-0 eturn for a touchdow fensive Touchdow eturn for a touchdow	es (0-0) es (0-0) n ns	Upheld Result
Date 9-18 Date 9-18 Date 9-18	Opp Opp LV Opp LV Opp	Explanation Explanation Explanation Play CB Byron Murphy Jr Play CB Byron Murphy Jr Play And Play And Play	Opponent Instant Overtime T. 59-yard fumble re Arizona Def Arizona R Arizona R	Replay Challenge It Replay Challenge Scoring Plays (1-0 eturn for a touchdown eturn for a touchdown eturn for a touchdown teturn Touchdown teturn Touchdown teturn Touchdown	ron Murphy Jr. s (0-0) es (0-0)) n ns ns npts (3-5)	Upheld Result
Date 9-18 Date 9-18 Date	Opp Opp LV Opp LV Opp	Explanation Explanation Play CB Byron Murphy Jr Play CB Byron Murphy Jr Play Play And Play Pass attempt from C	Opponent Instant Overtime T. 59-yard fumble re Arizona Def T. 59-yard fumble re Arizona R Trizona Two-Point	Replay Challenge It Replay Challenge It Replay Challenge Scoring Plays (1-0 eturn for a touchdown eturn for a touchdown teturn Touchdown teturn Touchdown teturn Touchdown TE Zach Ertz is succession	es (0-0) es (0-0) n ns n se npts (3-5)	Upheld Result
Date 9-18 Date 9-18 Date 9-11	Opp Opp LV Opp LV Opp Opp Vs. KC	Explanation Explanation Play CB Byron Murphy Jr Play CB Byron Murphy Jr Play Play Play Pass attempt from C Pass attempt from C Pass attempt from C	Opponent Instant Overtime T. 59-yard fumble re Arizona Def T. 59-yard fumble re Arizona R Trizona Two-Point QB Kyler Murray to QB Kyler Murray to	Replay Challenge It Replay Challenge Scoring Plays (1-0 eturn for a touchdown eturn for a touchdown eturn for a touchdown teturn Touchdown teturn Touchdown teturn Touchdown	es (0-0) es (0-0) n ns n se npts (3-5)	Upheld Result
Date 9-18 Date 9-18 Date 9-18	Opp Opp LV Opp LV Opp	Explanation Explanation Play CB Byron Murphy Jr Play CB Byron Murphy Jr Play Play Play Pass attempt from G Pass attempt from G Run by Kyler Murray	Opponent Instant Overtime T. 59-yard fumble re Arizona Def T. 59-yard fumble re Arizona R Trizona Two-Point OB Kyler Murray to Y is successful	Replay Challenge It Replay Challenge It Replay Challenge Scoring Plays (1-0 eturn for a touchdown eturn for a touchdown teturn Touchdown teturn Touchdown teturn Touchdown TE Zach Ertz is succ WR A.J. Green is income	es (0-0) es (0-0) n ns n se npts (3-5) cessful complete	Upheld Result
Date 9-18 Date 9-18 Date 9-11 9-18	Opp Opp LV Opp LV Opp Opp vs. KC LV	Explanation Explanation Play CB Byron Murphy Jr Play CB Byron Murphy Jr Play Play Play Pass attempt from G Pass attempt from G Run by Kyler Murray Pass attempt from G Run by Kyler Murray Pass attempt from G Run by Kyler Murray Pass attempt from G	Opponent Instant Overtime T. 59-yard fumble re Arizona Def T. 59-yard fumble re Arizona R Trizona Two-Point OB Kyler Murray to V is successful OB Kyler Murray to V is successful OB Kyler Murray to	Replay Challenge It Replay Challenge It Replay Challenge Scoring Plays (1-0 eturn for a touchdown eturn for a touchdown teturn Touchdown teturn Touchdown teturn Touchdown TE Zach Ertz is succession	es (0-0) es (0-0) n ns n se npts (3-5) cessful complete	Upheld Result
Date 9-18 Date 9-18 Date 9-11	Opp Opp LV Opp LV Opp Opp Vs. KC	Explanation Explanation Play CB Byron Murphy Jr Play CB Byron Murphy Jr Play Play Play Pass attempt from G Pass attempt from G Run by Kyler Murray	Opponent Instant Overtime T. 59-yard fumble re Arizona Def T. 59-yard fumble re Arizona R Trizona Two-Point OB Kyler Murray to V is successful OB Kyler Murray to V is successful OB Kyler Murray to	Replay Challenge It Replay Challenge It Replay Challenge Scoring Plays (1-0 eturn for a touchdown eturn for a touchdown teturn Touchdown teturn Touchdown teturn Touchdown TE Zach Ertz is succ WR A.J. Green is income	es (0-0) es (0-0) n ns n se npts (3-5) cessful complete	Upheld Result
Date 9-18 Date 9-18 Date 9-11 9-18	Opp Opp LV Opp LV Opp Opp vs. KC LV	Explanation Explanation Play CB Byron Murphy Jr Play CB Byron Murphy Jr Play Play Play Pass attempt from Grass attempt	Opponent Instant Overtime T. 59-yard fumble re Arizona Def T. 59-yard fumble re Arizona R Trizona Two-Point OB Kyler Murray to	Replay Challenge It Replay Challenge It Replay Challenge Scoring Plays (1-0 eturn for a touchdown eturn for a touchdown eturn Touchdown t Conversion Atter TE Zach Ertz is succ WR A.J. Green is in WR A.J. Green is successory	es (0-0) es (0-0) n ns n s npts (3-5) cessful complete	Upheld Result
Date 9-18 Date 9-18 Date 9-11 9-18	Opp Opp LV Opp LV Opp Vs. KC LV CAR	Explanation Explanation Play CB Byron Murphy Jr Play CB Byron Murphy Jr Play Play Play Pass attempt from Grass attempt	Opponent Instant Overtime T. 59-yard fumble re Arizona Def T. 59-yard fumble re Arizona R Trizona Two-Point OB Kyler Murray to	Replay Challenge It Replay Challenge It Replay Challenge Scoring Plays (1-0 eturn for a touchdown eturn for a touchdown teturn Touchdown teturn Touchdown teturn Touchdown TE Zach Ertz is succ WR A.J. Green is income	es (0-0) es (0-0) n ns n s npts (3-5) cessful complete	Upheld Result
Date 9-18 Date 9-18 Date 9-11 9-18 10-2 Date	Opp Opp Opp Copp Vs. KC Copp CAR Opp	Explanation Explanation Explanation Play CB Byron Murphy Jr Play CB Byron Murphy Jr Play Play And Play Pass attempt from Company Pass atte	Opponent Instant Overtime T. 59-yard fumble re Arizona Def T. 59-yard fumble re Arizona R Arizona Two-Point OB Kyler Murray to	Replay Challenge At Replay Challenge At Replay Challenge Scoring Plays (1-0 eturn for a touchdow eturn for a touchdow eturn Touchdown t Conversion Atter TE Zach Ertz is succ WR A.J. Green is in WR A.J. Green is successed.	es (0-0) es (0-0) n ns n s npts (3-5) cessful complete ccessful eries (0-1)	Upheld Result
Date 9-18 Date 9-18 Date 9-11 9-18 10-2	Opp Opp LV Opp LV Opp Vs. KC LV CAR	Explanation Explanation Explanation Play CB Byron Murphy Jr Play CB Byron Murphy Jr Play Play And Play Pass attempt from Company Pass atte	Opponent Instant Overtime T. 59-yard fumble re Arizona Def T. 59-yard fumble re Arizona R Arizona Two-Point OB Kyler Murray to	Replay Challenge It Replay Challenge It Replay Challenge Scoring Plays (1-0 eturn for a touchdown eturn for a touchdown eturn Touchdown t Conversion Atter TE Zach Ertz is succ WR A.J. Green is in WR A.J. Green is successory	es (0-0) es (0-0) n ns n s npts (3-5) cessful complete ccessful eries (0-1)	Upheld Result

CARDINALS SCORING DRIVES



CARDINALS 2022 REGULAR SEASON SCORING DRIVES

DATE	OPPONENT	ACQUIRED	DRIVE START	PLAYS	YARDS	Q	TIME	FIRST DOWNS	SCORING PLAY	ARI	ОРР
09/11	Kansas City	Kickoff	ARI 25	11	75	Q1	5:15	6	Q2: J. Conner: 2-yard run	7	14
		Kickoff	ARI 25	14	75	Q3	6:04	5	Q4: M. Brown: 6-yard pass from K.	15	37
		Kickoff	KC 48	6	48	Q4	2:28	3	Murray Z. Ertz: 6-yard pass from K. Murray	21	44
09/18	at Las Vegas	Punt	ARI 21	11	79	Q3	5:27	5	G. Dortch: 5-yard pass from K.	7	20
		Punt	ARI 46	9	54	Q4	3:54	4	Murray	15	23
		Punt	ARI 27	18	73	Q4	4:43	8	D. Williams: 1-yard run K. Murray: 3-yard run	23	23
09/25	L.A. Rams	Punt	ARI 30	19	65	Q2	9:30	5	M. Prater: 23-yard FG	3	13
		Punt	ARI 28	8	47	Q2	0:46	3	M. Prater: 43-yard FG	6	13
		Punt	ARI 11	16	58	Q3	7:47	4	M. Prater: 49-yard FG	9	13
		Fumble	ARI 3	17	84	Q4	5:32	6	M. Prater: 31-yard FG	12	20
10/02	at Carolina	Fumble	ARI 35	8	50	Q2	3:19	2	M. Prater: 33-yard FG	3	7
		Punt	ARI 11	9	89	Q3	5:08	5	Z. Ertz: 2-yard pass from K. Murray	10	10
		Punt	ARI 22	15	57	Q3	9:26	6	Q4: M. Prater: 39-yard FG	13	10
		Interception	CAR 5	2	5	Q4	0:42	1	K. Murray: 4-yard run	20	10
		Downs	CAR 31	3	31	Q4	1:36	1	M. Brown: 23-yard pass from K. Murray	26	10
10/09	Philadelphia										
10/16	at Seattle										
10/20	New Orleans										
10/30	at Minnesota										
11/06	Seattle										
11/13	at L.A. Rams										
11/21	San Francisco										
11/27	L.A. Chargers										
12/12	New England								-		
12/18	at Denver										
12/25	Tampa Bay										
01/01	at Atlanta										
01/08	at San Francisco										
	AVG			11.1	59.3		4:46	4.3			



CARDINALS DEFENSIVE SUMMARIES

SEPTEMBER 11, 2022 CARDINALS VS. KANSAS CITY CHIEFS L 44-21

TOP TACKLERS		SACKS		INTS		FORCED FUMBLES		RECOVERED FUMBLES	
PLAYER	NO.	PLAYER	NO.	PLAYER	NO.	PLAYER	NO.	PLAYER	NO.
B. Baker	13					D. Gardeck	1	B. Murphy Jr.	1
J. Thompson	9					R. Lawrence	1		
Z. Collins	7					M. Wilson	1		
M. Dogbe	5								
M. Wilson	5								

SEPTEMBER 18, 2022 CARDINALS @ LAS VEGAS RAIDERS W 29-23 (OT)

TOP TACKLERS		SACKS		INTS		FORCED FUMBLES		RECOVERED FUMBLES	
PLAYER	NO.	PLAYER	NO.	PLAYER	NO.	PLAYER	NO.	PLAYER	NO.
J. Thompson	10	J. Watt	1.0			Z. Collins	1	B. Murphy Jr.	1
Z. Collins	8					I. Simmons	1		
B. Baker	6								
N. Vigil	5								
D. Gardeck	4								

SEPTEMBER 25, 2022 CARDINALS VS. LOS ANGELES RAMS L 20-12

TOP TACKLERS		SACKS			INTS		FORCED FUMBLES		RECOVERED FUMBLES	
PLAYER	NO.	PLAYER	NO.	PLAYER	NO.	PLAYER	NO.	PLAYER	NO.	
B. Baker	8	J. Watt	1.0			B. Baker	1	J. Thompson	1	
J. Thompson	7									
Z. Collins	4									
B. Murphy Jr.	4									
Z. Allen	3									

OCTOBER 2, 2022 CARDINALS @ CAROLINA PANTHERS W 26-16

TOP TACKLERS		SACKS		INTS		FORCED FUMBLES		RECOVERED FUMBLES	
PLAYER	NO.	PLAYER	NO.	PLAYER	NO.	PLAYER	NO.	PLAYER	NO.
Z. Collins	8	Z. Allen	1.0	D. Gardeck	1			B. Niemann	1
Z. Allen	6	D. Gardeck	1.0	J. Thompson	1				
B. Baker	5								
M. Golden	4								
B. Niemann	3								

CARDINALS TURNOVER ANALYSIS



		2022 REGULAR SEASON - DEFENSIVE TAKEA	WAYS			
DATE	OPPONENT	TAKEAWAY	QTR.	SCORE	YD-LINE	RESULT
09/11	Kansas City	B. Murphy Jr. FR (D. Gardeck FF)	2	7-20	KC-42	Downs
09/18	at Las Vegas	B. Murphy Jr. FR (I. Simmons FF)	5	29-23	ARZ-41	TD
09/25	L.A. Rams	J. Thompson FR (B. Baker FF)	4	9-20	ARZ-3	FG
10/02	at Carolina	B. Niemann FR (B. Mayfield fumble) J. Thompson INT (B. Mayfield) D. Gardeck INT (B. Mayfield)	2 2 4	0-7 3-7 13-10	ARZ-35 ARZ-18 CAR-29	FG Punt TD
10/09	Philadelphia					
10/16	at Seattle					
10/20	New Orleans					
10/30	at Minnesota					
11/06	Seattle					
11/13	at L.A. Rams					
11/21	San Francisco					
11/27	L.A. Chargers					
12/12	New England					
12/18	at Denver					
12/25	Tampa Bay					
01/01	at Atlanta					
01/08	at San Francisco					

DATE	OPPONENT	TAKEAWAY	QTR.	SCORE	YD-LINE	RESULT
09/11	Kansas City	None				
09/18	at Las Vegas	K. Murray INT (A. Robertson)	2	0-17	LV-20	FG
09/25	L.A. Rams	None				
10/02	at Carolina	K. Murray INT (F. Luvu)	2	0-7	ARZ-33	TD
10/09	Philadelphia					
10/16	at Seattle					
10/20	New Orleans					
10/30	at Minnesota					
11/06	Seattle					
11/13	at L.A. Rams					
11/21	San Francisco					
11/27	L.A. Chargers					
12/12	New England					
12/18	at Denver					
12/25	Tampa Bay					
01/01	at Atlanta					
01/08	at San Francisco					

	2022 REGULAR SEAS	ON - TURNOVERS
Offense:	2 Giveaways 10 Points (1 TD, 1 FG)	Ratio
Defense:	6 Takeaways 19 Points (2 TD, 2 FG)	+4 (6 takeaways, 2 giveaways)
Special Teams:	0 Giveaways 0 Points (0 TD, 0 FG)	Points Off Turnovers Ratio
	0 Takeaways 0 Points (0 TD, 0 FG)	+9 (19 scored, 10 allowed)



CARDINALS BIG PLAYS

			RUSHES			RECEPTIONS RESULT GAIN PLAYER OTR RESULT					RETURNS		
DATE	OPPONENT			QTR	RESULT	GAIN		QTR	RESULT		PLAYER	QTR	RESULT
09/11	Kansas City	10	Kyler Murray	1	Punt	24	Greg Dortch	1	TD	44	Eno Benjamin (KR)	4	TD
		21	Kyler Murray	2	TD	26	Marquise Brown	2	Punt				
		16	Eno Benjamin	3	TD	22	Eno Benjamin	4	TD				
		14	Trace McSorley	4	Game								
09/18	at Las Vegas	10	Kyler Murray	3	TD	21	James Conner	2	INT	59t	Byron Murphy Jr. (FR)	5	Fumble
		30	Darrel Williams	4	Downs	29	Greg Dortch	3	TD				
						24	Marquise Brown	4	TD				
09/25	L.A. Rams	10	James Conner	4	FG	20	Marquise Brown	2	FG				
						30	Greg Dortch	2	FG				
10/02	at Carolina	15	Eno Benjamin	1	Downs	21	Marquise Brown	2	FG				
•		13	Darrel Williams	3'	FG	23	Zach Ertz	3	TD				
		10	Kyler Murray	3	FG	23t	Marguise Brown	4	TD				
10/09	Philadelphia												
10/16	at Seattle												
10/20	New Orleans												
10/30	at Minnesota												
11/06	Seattle												
11/13	at L.A. Rams												
11/21	San Francisco												
11/27	L.A. Chargers												
12/12	New England												
12/18	at Denver												
12/25	Tampa Bay												
01/01	at Atlanta												
01/08	at San Francisco										-		

^{&#}x27; - result within the same drive

OPPONENT BIG PLAYS



			RUSHES				RECEPTIONS				RETURNS		
DATE	OPPONENT	GAIN	PLAYER	QTR	RESULT	GAIN		QTR	RESULT	GAIN	PLAYER	QTR	RESULT
09/11	Kansas City	18	Clyde Edwards-Helaire	1	TD	25	Clyde Edwards-Helaire	1'	TD				
•	•	18	Jerick McKinnon	3	TD	20	JuJu Smith-Schuster	1'	TD				
		11	Isiah Pacheco	4'	TD	35	Travis Kelce	3'	TD				
		19	Isiah Pacheco	4'	TD	30	Skyy Moore	3'	TD				
		22	Isiah Pacheco	4	Punt	26	Travis Kelce	3	TD				
09/18	at Las Vegas	13	Josh Jacobs	1	TD	20	Mack Hollins	1'	TD				
•	· ·					23	Mack Hollins	1'	TD				
						20	Hunter Renfrow	2'	TD				
						23	Ameer Abdullah	2	TD				
09/25	L.A. Rams	20t	Cooper Kupp	1	TD	28	Kendall Blanton	1'	FG	31	Brandon Powell (KR)	2	Half
		14	Cam Akers	3'	TD	26	Ben Skowronek	1'	FG				
		14t	Cam Akers	3'	TD	26	Tyler Higbee	3	TD				
		12	Cam Akers	4	Fumble	32	Ben Skowronek	4	Fumble				
10/02	at Carolina	10	Christian McCaffrey	1	Punt	34	Christian McCaffrey	4	TD	33t	Frankie Luvu (INT)	2	INT
		10	Christian McCaffrey	2'	INT		•				, ,		
		11	DJ Moore	2	INT								
10/09	Philadelphia												
10/16	at Seattle												
10/20	New Orleans												
10/30	at Minnesota												
11/06	Seattle												
11/13	at L.A. Rams												
11/21	San Francisco												
11/27	L.A. Chargers												
12/12	New England												
12/18	at Denver												
12/25	Tampa Bay												
01/01	at Atlanta												
01/08	at San Francisco												



CARDINALS SCORING AND TAKEAWAY CHART

					CAR	DINALS					OPPO	ONENTS			POINT	OVERALL
DATE	OPPONENT	W/L/T	1ST	2ND	3RD	4TH	ОТ	TOTAL	1ST	2ND	3RD	4TH	ОТ	TOTAL	DIFF	RECORD
9/11	Kansas City	L	0	7	0	14		21	14	9	14	7		44	-23	0-1
9/18	at Las Vegas	W	0	0	7	16	6	29	7	13	3	0	0	23	+6	1-1
9/25	L.A. Rams	L	0	6	3	3		12	10	3	7	0		20	-8	1-2
10/2	at Carolina	W	0	3	7	16		26	0	10	0	6		16	+10	2-2
10/9	Philadelphia															
10/16	at Seattle															
10/20	New Orleans															
10/30	at Minnesota															
11/6	Seattle															
11/13	at L.A. Rams															
11/21	San Francisco															
11/27	L.A. Chargers															
12/12	New England															
12/18	at Denver															
12/25	Tampa Bay															
1/1	at Atlanta															
1/8	at San Francisco															
	2022 TOTALS	2-2	0	16	17	49	6	88	31	35	24	13	0	103	-15	2-2
	AVG/GAME		0.0	4.0	4.3	12.3	6.0	22.0	7.8	8.8	6.0	3.3	0.0	25.8	-3.8	

2022 REGULAR SEASON TAKEAWAY/GIVEAWAY CHART

DATE	OPPONENT	ARI +/- RATIO	ARI TAKEAWAYS	POINTS OFF TAKEAWAYS	ARI GIVEAWAYS	POINTS OFF GIVEAWAYS	POINTS OFF TO RATIO
09/11	Kansas City	+1	1 (1 FUM, 0 INT)	0	0 (0 FUM, 0 INT)	0	0
09/18	at Las Vegas	0	1 (1 FUM, 0 INT)	6	1 (0 FUM, 1 INT)	3	+3
09/25	L.A. Rams	+1	1 (1 FUM, 0 INT)	3	0 (0 FUM, 0 INT)	0	+3
10/02	at Carolina	+2	3 (1 FUM, 2 INT)	10	1 (0 FUM, 1 INT)	7	+3
10/09	Philadelphia						
10/16	at Seattle						
10/20	New Orleans						
10/30	at Minnesota						
11/06	Seattle						
11/13	at L.A. Rams						
11/21	San Francisco						
11/27	L.A. Chargers						
12/12	New England						
12/18	at Denver						
12/25	Tampa Bay						
01/01	at Atlanta						
01/08	at San Francisco						
	TOTALS	+4	6 (4 FUM, 2 INT)	19	2 (0 FUM, 2 INT)	10	+9

POSSESSION BREAKDOWN

7 7 0 0 12 2 4 0 2 1 1 96 27.5 45.0



DATE	OPPONENT	STARTING QB	POSS	TD	PAT	2-PT	M-2PT	FG	FGA	FGM	BK-FG	PUNT	INT	FUM	SAF	DWNS	HE	GM	PTS	TD%	SCORE%	PTS/POSS
9/11	Kansas City	K. Murray	11	3	2	2	1	0	0	0	0	5	0	0	0	1	1	1	21	27.3	27.3	1.91
9/18	at Las Vegas	K. Murray	9	3	3	2	2	0	0	0	0	3	1	0	0	2	0	0	23	33.3	33.3	2.56
9/25	L.A. Rams	K. Murray	9	0	0	0	0	4	4	0	0	4	0	0	0	1	0	0	12	0.0	44.4	1.33
10/2	at Carolina	K. Murray	12	3	2	1	0	2	2	0	0	3	1	0	0	2	0	1	26	25.0	41.7	2.17
10/9	Philadelphia																					
10/16	at Seattle																					
10/20	New Orleans																					
10/30	at Minnesota																					
11/6	Seattle										-											
11/13	at L.A. Rams																					
11/21	San Francisco										-											
11/27	L.A. Chargers																					
12/12	New England										-											
12/18	at Denver																					
12/25	Tampa Bay																					
1/1	at Atlanta																					
1/8	at San Francisco																					
	2022 TOTALS		41	9	7	5	3	6	6	0	0	15	2	0	0	6	1	2	82	22.0	36.6	2.00
DATE	OPPONENT	STARTING QB	POSS	TD	PAT	2-PT	M-2PT	FG	FGA	FGM	BK-FG	PUNT	INT	FUM	SAF	DWNS	HF	GM	PTS	TD%	SCORE%	PTS/POSS
DATE 9/11	OPPONENT Kansas City	STARTING QB P. Mahomes	POSS 10	TD	PAT 5	2-PT 0	M-2PT	FG 1	FGA 1	FGM 0	BK-FG 0	PUNT 2	INT 0	FUM 1	SAF 0	DWNS 0	HF 0	GM 0	PTS 44	TD% 60.0	SCORE% 70.0	PTS/POSS 4.40
																						<u>.</u>
9/11	Kansas City	P. Mahomes	10	6	5	0	0	1	1	0	0	2	0	1	0	0	0	0	44	60.0	70.0	4.40
9/11 9/18	Kansas City at Las Vegas	P. Mahomes D. Carr	10 9	6 2	5 2	0	0	1	1 3	0	0	2	0	1	0	0	0	0	44 23	60.0 22.2	70.0 55.6	4.40 2.56
9/11 9/18 9/25	Kansas City at Las Vegas L.A. Rams	P. Mahomes D. Carr M. Stafford	10 9 10	6 2 2	5 2 2	0 0 0	0 0 0	1 3 2	1 3 2	0 0 0	0 0 0	2 3 3	0 0 0	1 1 1	0 0 0	0 0 0	0 0 1	0 0 1	44 23 20	60.0 22.2 20.0	70.0 55.6 40.0	4.40 2.56 2.00
9/11 9/18 9/25 10/2	Kansas City at Las Vegas L.A. Rams at Carolina	P. Mahomes D. Carr M. Stafford B. Mayfield	10 9 10 11	6 2 2	5 2 2	0 0 0 1	0 0 0 0	1 3 2	1 3 2	0 0 0 0	0 0 0 0	2 3 3	0 0 0	1 1 1	0 0 0 0	0 0 0	0 0 1	0 0 1	44 23 20	60.0 22.2 20.0 9.1	70.0 55.6 40.0 18.2	4.40 2.56 2.00 0.82
9/11 9/18 9/25 10/2 10/9	Kansas City at Las Vegas L.A. Rams at Carolina Philadelphia	P. Mahomes D. Carr M. Stafford B. Mayfield	10 9 10 11 	6 2 2	5 2 2 1	0 0 0 1	0 0 0 0	1 3 2	1 3 2 1	0 0 0 0	0 0 0 0	2 3 3 4	0 0 0 2	1 1 1 1	0 0 0 0	0 0 0	0 0 1	0 0 1	44 23 20	60.0 22.2 20.0 9.1	70.0 55.6 40.0 18.2	4.40 2.56 2.00 0.82
9/11 9/18 9/25 10/2 10/9 10/16	Kansas City at Las Vegas L.A. Rams at Carolina Philadelphia at Seattle	P. Mahomes D. Carr M. Stafford B. Mayfield	10 9 10 11 	6 2 2	5 2 2 1	0 0 0 1	0 0 0 0	1 3 2	1 3 2 1	0 0 0 0	0 0 0 0	2 3 3 4	0 0 0 2	1 1 1 1	0 0 0 0	0 0 0	0 0 1	0 0 1	44 23 20	60.0 22.2 20.0 9.1	70.0 55.6 40.0 18.2	4.40 2.56 2.00 0.82
9/11 9/18 9/25 10/2 10/9 10/16 10/20	Kansas City at Las Vegas L.A. Rams at Carolina Philadelphia at Seattle New Orleans	P. Mahomes D. Carr M. Stafford B. Mayfield	10 9 10 11 	6 2 2	5 2 2 1	0 0 0 1	0 0 0 0	1 3 2	1 3 2 1	0 0 0 0	0 0 0 0 	2 3 3 4	0 0 0 2	1 1 1 1	0 0 0 0	0 0 0	0 0 1	0 0 1	44 23 20	60.0 22.2 20.0 9.1 	70.0 55.6 40.0 18.2 	4.40 2.56 2.00 0.82
9/11 9/18 9/25 10/2 10/9 10/16 10/20 10/30	Kansas City at Las Vegas L.A. Rams at Carolina Philadelphia at Seattle New Orleans at Minnesota	P. Mahomes D. Carr M. Stafford B. Mayfield	10 9 10 11 	6 2 2	5 2 2 1	0 0 0 1	0 0 0 0	1 3 2	1 3 2 1	0 0 0 0	0 0 0 0 	2 3 3 4	0 0 0 2	1 1 1 1	0 0 0 0	0 0 0	0 0 1	0 0 1	44 23 20	60.0 22.2 20.0 9.1 	70.0 55.6 40.0 18.2 	4.40 2.56 2.00 0.82
9/11 9/18 9/25 10/2 10/9 10/16 10/20 10/30 11/6	Kansas City at Las Vegas L.A. Rams at Carolina Philadelphia at Seattle New Orleans at Minnesota Seattle	P. Mahomes D. Carr M. Stafford B. Mayfield	10 9 10 11 	6 2 2	5 2 2 1	0 0 0 1	0 0 0 0	1 3 2	1 3 2 1	0 0 0 0	0 0 0 0 0	2 3 3 4	0 0 0 2	1 1 1 1	0 0 0 0	0 0 0	0 0 1	0 0 1	44 23 20	60.0 22.2 20.0 9.1 	70.0 55.6 40.0 18.2 	4.40 2.56 2.00 0.82
9/11 9/18 9/25 10/2 10/9 10/16 10/20 10/30 11/6 11/13	Kansas City at Las Vegas L.A. Rams at Carolina Philadelphia at Seattle New Orleans at Minnesota Seattle at L.A. Rams	P. Mahomes D. Carr M. Stafford B. Mayfield	10 9 10 11 	6 2 2	5 2 2 1	0 0 0 1	0 0 0 0	1 3 2	1 3 2 1	0 0 0 0	0 0 0 0 0	2 3 3 4	0 0 0 2	1 1 1 1	0 0 0 0 0	0 0 0	0 0 1	0 0 1	44 23 20	60.0 22.2 20.0 9.1 	70.0 55.6 40.0 18.2 	4.40 2.56 2.00 0.82
9/11 9/18 9/25 10/2 10/9 10/16 10/20 10/30 11/6 11/13 11/21	Kansas City at Las Vegas L.A. Rams at Carolina Philadelphia at Seattle New Orleans at Minnesota Seattle at L.A. Rams San Francisco	P. Mahomes D. Carr M. Stafford B. Mayfield	10 9 10 11 	6 2 2	5 2 2 1	0 0 0 1 	0 0 0 0	1 3 2	1 3 2 1 	0 0 0 0	0 0 0 0	2 3 3 4	0 0 0 2	1 1 1 1 	0 0 0 0	0 0 0	0 0 1	0 0 1	44 23 20	60.0 22.2 20.0 9.1 	70.0 55.6 40.0 18.2 	4.40 2.56 2.00 0.82
9/11 9/18 9/25 10/2 10/9 10/16 10/20 10/30 11/6 11/13 11/21 11/27	Kansas City at Las Vegas L.A. Rams at Carolina Philadelphia at Seattle New Orleans at Minnesota Seattle at L.A. Rams San Francisco L.A. Chargers	P. Mahomes D. Carr M. Stafford B. Mayfield	10 9 10 11 	6 2 2	5 2 2 1	0 0 0 1 	0 0 0 0	1 3 2	1 3 2 1 	0 0 0 0	0 0 0 0 	2 3 3 4	0 0 0 2	1 1 1 1 	0 0 0 0	0 0 0	0 0 1	0 0 1	44 23 20	60.0 22.2 20.0 9.1 	70.0 55.6 40.0 18.2 	4.40 2.56 2.00 0.82
9/11 9/18 9/25 10/2 10/9 10/16 10/20 10/30 11/6 11/13 11/21 11/27	Kansas City at Las Vegas L.A. Rams at Carolina Philadelphia at Seattle New Orleans at Minnesota Seattle at L.A. Rams San Francisco L.A. Chargers New England	P. Mahomes D. Carr M. Stafford B. Mayfield	10 9 10 11 	6 2 2	5 2 2 1	0 0 0 1 	0 0 0 0	1 3 2	1 3 2 1 	0 0 0 0 	0 0 0 0 	2 3 3 4	0 0 0 2	1 1 1 1 	0 0 0 0	0 0 0	0 0 1	0 0 1	44 23 20	60.0 22.2 20.0 9.1 	70.0 55.6 40.0 18.2 	4.40 2.56 2.00 0.82
9/11 9/18 9/25 10/2 10/9 10/16 10/20 10/30 11/6 11/13 11/21 11/27 12/12	Kansas City at Las Vegas L.A. Rams at Carolina Philadelphia at Seattle New Orleans at Minnesota Seattle at L.A. Rams San Francisco L.A. Chargers New England at Denver	P. Mahomes D. Carr M. Stafford B. Mayfield	10 9 10 11 	6 2 2	5 2 2 1	0 0 0 1	0 0 0 0	1 3 2	1 3 2 1 	0 0 0 0	0 0 0 0 	2 3 3 4	0 0 0 2	1 1 1 1 	0 0 0 0 0	0 0 0	0 0 1	0 0 1	44 23 20	60.0 22.2 20.0 9.1 	70.0 55.6 40.0 18.2 	4.40 2.56 2.00 0.82

2022 TOTALS

40 11 10 1

2.40



THIRD DOWN EFFICIENCY ANALYSIS

CARRIALC 2022	DECLUAR SEASO		AUNI EFFICIENCY
CARDINALS 2022	REGULAR SEASO	IN THIKD DOV	WN EFFICIENCY

CARDINALS														
Date	Opponent	3rd & 1	3rd & 2	3rd & 3	3rd & 4	3rd & 5	3rd & 6	3rd & 7	3rd & 8	3rd & 9	3rd & 10+	Total		
09/11	Kansas City	1/2	0/0	0/1	0/1	1/4	0/1	0/0	0/0	1/1	0/2	3 / 12		
09/18	at Las Vegas	1/3	0/1	0/1	0/2	1/2	1/1	0/0	0/0	0/1	0/2	3 / 13		
09/25	L.A. Rams	1/3	2/3	1/1	0/1	0/1	0/0	0/0	0/1	0/1	2/7	6 / 18		
10/02	at Carolina	3/3	2/3	1/1	0/1	0/1	0/3	0/0	0/0	0/1	0/2	6 / 15		
10/09	Philadelphia													
10/16	at Seattle													
10/20	New Orleans													
10/30	at Minnesota													
11/06	Seattle													
11/13	at L.A. Rams													
11/21	San Francisco													
11/27	L.A. Chargers													
12/12	New England													
12/18	at Denver													
12/25	Tampa Bay													
01/01	at Atlanta													
01/08	at San Francisco													
	TOTALS	6 / 11	4/7	2/4	0/5	2/8	1/5	0/0	0/1	1/4	2 / 13	18 / 58		
		54.5%	57.1%	50.0%	0.0%	25.0%	20.0%	0.0%	0.0%	25.0%	15.4%	31.0%		
		3RD &	1-3: 12 / 22 =	54.5%	3RD 8	k 4-6: 3 / 18 =	16.7%		3RD & 7-10+:	3 / 18 = 16.7%	6			

OPPONENT 2022 REGULAR SEASON THIRD DOWN EFFICIENCY

					OP	PONENT						
Date	Opponent	3rd & 1	3rd & 2	3rd & 3	3rd & 4	3rd & 5	3rd & 6	3rd & 7	3rd & 8	3rd & 9	3rd & 10+	Total
09/11	Kansas City	0/0	2/2	0/1	0/1	0/0	1/1	1/1	0/0	0/0	1/2	5/8
09/18	at Las Vegas	1/1	0/0	1/1	0/0	0/1	1/1	0/1	0/0	0/1	3/5	6 / 11
09/25	L.A. Rams	1/1	0/0	1/1	0/1	0/1	0/0	0/1	0/0	0/0	1/3	3/8
10/02	at Carolina	1/2	0/1	0/0	0/0	0/2	0/0	1/2	0/0	0/0	0/3	2 / 10
10/09	Philadelphia											
10/16	at Seattle											
10/20	New Orleans											
10/30	at Minnesota											
11/06	Seattle											
11/13	at L.A. Rams											
11/21	San Francisco											
11/27	L.A. Chargers											
12/12	New England											
12/18	at Denver											
12/25	Tampa Bay											
01/01	at Atlanta											
01/08	at San Francisco											
	TOTALS	3 / 4	2/3	2/3	0/2	0/4	2/2	2/5	0/0	0/1	5 / 13	16 / 37
		75.0%	66.7%	66.7%	0.0%	0.0%	100.0%	40.0%	0.0%	0.0%	38.5%	43.2%
		3RD 8	& 1-3: 7 / 10 =	70.0%	3RD	& 4-6: 2 / 8 = 2	25.0%		3RD & 7-10+:	7 / 19 = 36.89	6	

RED ZONE BREAKDOWN



								CARD	INALS									
						Miss			Blk/					Drive Ends			Score	
Date	Opponent	Pos	TD	PAT	2-Pt.	PAT	FG	FGA	MFG	INT	Fum	Dwns	Half	Game	Pts	TD%	Pct.	Pts/Poss
09/11	Kansas City	3	3	1	1	0	0	0	0	0	0	0	0	0	21	100.0	100.0	7.0
09/18	at Las Vegas	4	3	1	2	0	0	0	0	0	0	1	0	0	23	75.0	75.0	5.8
09/25	L.A. Rams	2	0	0	0	0	2	2	0	0	0	0	0	0	6	0.0	100.0	3.0
10/02	at Carolina	5	2	2	0	0	2	2	0	0	0	1	0	0	20	40.0	80.0	4.0
10/09	Philadelphia																	
10/16	at Seattle																	
10/20	New Orleans																	
10/30	at Minnesota																	
11/06	Seattle																	
11/13	at L.A. Rams																	
11/21	San Francisco																	
11/27	L.A. Chargers																	
12/12	New England																	
12/18	at Denver																	
12/25	Tampa Bay						-			-								
01/01	at Atlanta																	
01/08	at San Francisco																	

	TOTALS	14	8	4	3	0	4	4	0	0	0	2	0	0	70	57.1	85.7	5.0
								OPPO	NENT									
						Miss			Blk/					Drive Ends	5		Score	
Date	Opponent	Pos	TD	PAT	2-Pt.	PAT	FG	FGA	MFG	INT	Fum	Dwns	Half	Game	Pts	TD%	Pct.	Pts/Poss
09/11	Kansas City	6	6	5	0	1	0	0	0	0	0	0	0	0	41	100.0	100.0	6.8
09/18	at Las Vegas	4	2	2	0	0	2	2	0	0	0	0	0	0	20	50.0	100.0	5.0
09/25	L.A. Rams	3	1	1	0	0	1	1	0	0	1	0	0	0	10	33.3	66.7	3.3
10/02	at Carolina	1	1	0	0	0	0	0	0	0	0	0	0	0	6	100.0	100.0	6.0
10/09	Philadelphia																	
10/16	at Seattle																	
10/20	New Orleans																	
10/30	at Minnesota																	
11/06	Seattle																	
11/13	at L.A. Rams																	
11/21	San Francisco																	
11/27	L.A. Chargers																	
12/12	New England																	
12/18	at Denver																	
12/25	Tampa Bay																	
01/01	at Atlanta																	
01/08	at San Francisco																	
	TOTALS	14	10	8	0	1	3	3	0	0	1	0	0	0	77	71.4	92.9	5.5



CARDINALS HIGHS AND LOWS

			OFFENSIVE			
HIGH	DATE	OPPONENT	CATEGORY	OPPONENT	DATE	LOW
29	9/18	at Las Vegas	Points	vs. L.A. Rams	9/25	12
16	9/18	at Las Vegas	Points in a Quarter	vs. Kansas City	9/11	0
	10/2	at Carolina		at Las Vegas	9/18	
				vs. L.A. Rams	9/25	
				at Carolina	10/2	
23	9/18	at Las Vegas	Points in a Half	at Las Vegas	9/18	0
	10/2	at Carolina				
4	9/18	at Las Vegas	Total Touchdowns	vs. L.A. Rams	9/25	0
81	9/25	vs. L.A. Rams	Total Plays	vs. Kansas City	9/11	63
413	9/18	at Las Vegas	Total Net Yards	vs. Kansas City	9/11	282
28	9/18	at Las Vegas	Total First Downs	vs. Kansas City	9/11	18
11	9/18	at Las Vegas	First Downs Rushing	vs. Kansas City	9/11	6
15	9/25	vs. L.A. Rams	First Downs Passing	at Carolina	10/2	10
4	9/18	at Las Vegas	First Down Penalties	vs. Kansas City	9/11	0
7	3/10	at Las Vegas	Thist Bown I charles	vs. L.A. Rams	9/25	
40.0%	10/2	at Carolina	Third Down Efficiency	at Las Vegas	9/18	23.1%
					1	
5.3	9/18	at Las Vegas	Average Yards Per Play	vs. Kansas City	9/11	4.5
	0/10		IN . W . I S . I .	vs. L.A. Rams	9/25	
143	9/18	at Las Vegas	Total Net Yards Rushing	vs. L.A. Rams	9/25	70
37	10/2	at Carolina	Rushing Attempts	vs. L.A. Rams	9/25	21
5.1	9/18	at Las Vegas	Rushing Average Yards	vs. L.A. Rams	9/25	3.3
2	9/18	at Las Vegas	Rushing Touchdowns	vs. L.A. Rams	9/25	0
295	9/25	vs. L.A. Rams	Total Net Yards Passing	vs. Kansas City	9/11	179
58	9/25	vs. L.A. Rams	Passing Attempts	at Carolina	10/2	32
37	9/25	vs. L.A. Rams	Passing Completions	at Carolina	10/2	23
2	9/11	vs. Kansas City	Passing Touchdowns	vs. L.A. Rams	9/25	0
	10/2	at Carolina				
6.2	10/2	at Carolina	Passing Yards Average	vs. Kansas City	9/11	4.4
1	9/18	at Las Vegas	Passes Thrown for Interception	vs. Kansas City	9/11	0
	10/2	at Carolina		vs. L.A. Rams	9/25	
3	9/11	vs. Kansas City	Times Sacked	at Las Vegas	9/18	1
	- '	, , , , , , , , , , , , , , , , , , , ,		at Carolina	10/2	
3	9/11	vs. Kansas City	QB Sacks	at Las Vegas	9/18	1
J	3,11	Torritarious Grey	4 - 2000	at Carolina	10/2	_
26	9/11	vs. Kansas City	Sack Yards Lost	at Carolina	10/2	1
5	9/11	vs. Kansas City	Total Punts	at Las Vegas	9/18	3
3	3/11	vs. Karisas City	Total Fullts	at Carolina	10/2] 3
255	9/11	vs. Kansas City	Total Punt Yards		9/18	136
56.7		vs. Kansas City		at Las Vegas		
	10/2	at Carolina	Punt Gross Average Yards	vs. L.A. Rams	9/25	40
42.2	9/11	vs. Kansas City	Punt Net Average Yards	vs. L.A. Rams	9/25	29
3	9/25	vs. L.A. Rams	Punt Returns	vs. Kansas City	9/11	1
	10/2	at Carolina				_
21	9/18	at Las Vegas	Punt Return Yards	vs. Kansas City	9/11	-1
10.5	9/18	at Las Vegas	Punt Return Yards Average	vs. Kansas City	9/11	-1.0
2	9/11	vs. Kansas City	Kickoff Returns	vs. L.A. Rams	9/25	0
	9/18	at Las Vegas				
	10/2	at Carolina				
68	9/11	vs. Kansas City	Kickoff Return Yards	vs. L.A. Rams	9/25	0
12	9/18	at Las Vegas	Total Penalties	vs. Kansas City	9/11	5
120	9/18	at Las Vegas	Penalty Yards	vs. Kansas City	9/11	49
3	9/11	vs. Kansas City	Total Fumbles	at Las Vegas	9/18	0
0	9/11	vs. Kansas City	Fumbles Lost	vs. Kansas City	9/11	0
_	9/18	at Las Vegas		at Las Vegas	9/18	
	9/25	vs. L.A. Rams		vs. L.A. Rams	9/25	
	10/2	at Carolina		at Carolina	10/2	
38:35	10/2	at Carolina at Carolina	Time of Possession	vs. Kansas City	9/11	25:18
1	9/18	at Las Vegas	Turnovers	vs. Kansas City	9/11	0
1	10/2	at Carolina	TUITIOVEIS	vs. L.A. Rams	9/11	0
	10/2	at Cal Ullila		VS. L.A. Nailis	3/23	

CARDINALS HIGHS AND LOWS



	_			
			S	

			DEFENSIVE			
HIGH	DATE	OPPONENT	CATEGORY	OPPONENT	DATE	LOW
44	9/11	vs. Kansas City	Points	at Carolina	10/2	16
14	9/11	vs. Kansas City	Points in a Quarter	at Las Vegas	9/18	0
	•	,	·	vs. L.A. Rams	9/25	
				at Carolina	10/2	
23	9/11	vs. Kansas City	Points in a Half	at Las Vegas	9/18	3
6	9/11	vs. Kansas City	Total Touchdowns	at Las Vegas	9/18	2
U	9/11	vs. Kalisas City	Total Touchdowns	_		
				vs. L.A. Rams	9/25	
66	0/44	14 6"	Tatal Blace	at Carolina	10/2	4.5
66	9/11	vs. Kansas City	Total Plays	vs. L.A. Rams	9/25	46
488	9/11	vs. Kansas City	Total Net Yards	at Carolina	10/2	220
33	9/11	vs. Kansas City	Total First Downs	at Carolina	10/2	11
7	9/11	vs. Kansas City	First Downs Rushing	at Carolina	10/2	3
22	9/11	vs. Kansas City	First Downs Passing	at Carolina	10/2	8
4	9/11	vs. Kansas City	First Down Penalties	vs. L.A. Rams	9/25	0
				at Carolina	10/2	
62.5%	9/11	vs. Kansas City	Third Down Efficiency	at Carolina	10/2	20.0%
7.4	9/11	vs. Kansas City	Average Yards Per Play	at Carolina	10/2	4.3
	9/25	vs. L.A. Rams				
128	9/11	vs. Kansas City	Total Net Yards Rushing	at Carolina	10/2	40
27	9/11	vs. Kansas City	Rushing Attempts	at Carolina	10/2	13
5	9/25	vs. L.A. Rams	Rushing Average Yards	at Carolina	10/2	3.1
2	9/25	vs. L.A. Rams	Rushing Touchdowns		9/18	0
2	9/25	VS. L.A. Nailis	Rushing rouchdowns	at Las Vegas		0
260	0/44	Kanasa Cit.	Total Not Youda Dassins	at Carolina	10/2	400
360	9/11	vs. Kansas City	Total Net Yards Passing	at Carolina	10/2	180
39	9/11	vs. Kansas City	Passing Attempts	vs. L.A. Rams	9/25	25
	9/18	at Las Vegas				
30	9/11	vs. Kansas City	Passing Completions	vs. L.A. Rams	9/25	18
5	9/11	vs. Kansas City	Passing Touchdowns	vs. L.A. Rams	9/25	0
9.2	9/11	vs. Kansas City	Passing Yards Average	at Carolina	10/2	4.7
	9/25	vs. L.A. Rams				
2	10/2	at Carolina	Passes Thrown for Interception	vs. Kansas City	9/11	0
				at Las Vegas	9/18	
				vs. L.A. Rams	9/25	
2	10/2	at Carolina	Times Sacked	vs. Kansas City	9/11	0
2	10/2	at Carolina	QB Sacks	vs. Kansas City	9/11	0
17	10/2	at Carolina	Sack Yards Lost	vs. Kansas City	9/11	0
4	10/2	at Carolina	Total Punts	vs. Kansas City	9/11	2
209	10/2	at Carolina	Total Punt Yards	vs. Kansas City	9/11	108
54	9/11	vs. Kansas City	Punt Gross Average Yards	vs. L.A. Rams	9/25	45
	10/2	•	Punt Net Average Yards		9/25	
49.3		at Carolina		vs. L.A. Rams		41 0
5	9/11	vs. Kansas City	Punt Returns Punt Return Yards	at Las Vegas	9/18	
44	9/11	vs. Kansas City	runt keturn yards	at Las Vegas	9/18	0
4.5	9/25	vs. L.A. Rams			0.4:5	•
14.0	10/2	at Carolina	Punt Return Yards Average	at Las Vegas	9/18	0.0
4	10/2	at Carolina	Kickoff Returns	at Las Vegas	9/18	0
62	10/2	at Carolina	Kickoff Return Yards	at Las Vegas	9/18	0
10	9/18	at Las Vegas	Total Penalties	vs. Kansas City	9/11	3
76	10/2	at Carolina	Penalty Yards	vs. Kansas City	9/11	25
5	9/11	vs. Kansas City	Total Fumbles	vs. L.A. Rams	9/25	1
1	9/11	vs. Kansas City	Fumbles Lost	vs. Kansas City	9/11	1
	9/18	at Las Vegas		at Las Vegas	9/18	
	9/25	vs. L.A. Rams		vs. L.A. Rams	9/25	
	10/2	at Carolina		at Carolina	10/2	
34:42	9/11	vs. Kansas City	Time of Possession	at Carolina at Carolina		21:25
		· ·			10/2	
3	10/2	at Carolina	Turnovers	vs. Kansas City	9/11	1
				at Las Vegas	9/18	
				vs. L.A. Rams	9/25	



CARDINALS SUPERLATIVES

2022 REGULAR SEASON CARDINALS IND			OPPONEN	
Touchdowns	1	Marquise Brown	at Panthers	10/02
		Zach Ertz	at Panthers	10/0
		Kyler Murray	at Panthers	10/0
		Greg Dortch	at Raiders	09/1
		Kyler Murray	at Raiders	09/1
		Darrel Williams	at Raiders	09/1
		Marquise Brown	vs. Chiefs	09/1
		James Conner	vs. Chiefs	09/1
		Zach Ertz	vs. Chiefs	09/1
Passes Attempted	58	Kyler Murray	vs. Rams	09/2
Passes Completed	37	Kyler Murray	vs. Rams	09/2
Completion Percentage	71.8	Kyler Murray	at Panthers	10/0
Passing Yards	314			
		Kyler Murray	vs. Rams	09/2
/ards Per Attempt	6.5	Kyler Murray	at Panthers	10/0
Touchdown Passes	2	Kyler Murray	at Panthers	10/0
		Kyler Murray	vs. Chiefs	09/1
Pass Receptions	14	Marquise Brown	vs. Rams	09/2
Receiving Yards	140	Marquise Brown	vs. Rams	09/2
Touchdown Receptions	1	Marquise Brown	at Panthers	10/0
•		Zach Ertz	at Panthers	10/0
		Greg Dortch	at Raiders	09/1
		Marguise Brown	vs. Chiefs	09/1
		Zach Ertz	vs. Chiefs	09/1
Rushing Yards	59	Darrel Williams		09/1
			at Raiders	
Rushing Attempts	15	James Conner	at Panthers	10/0
Rushing Average	7.4	Darrel Williams	at Raiders	09/1
Rushing Touchdowns	1	Kyler Murray	at Panthers	10/0
		Kyler Murray	at Raiders	09/1
		Darrel Williams	at Raiders	09/1
		James Conner	vs. Chiefs	09/1
Yards From Scrimmage	140	Marquise Brown	vs. Rams	09/2
Combined Net Yards	140	Marquise Brown	vs. Rams	09/2
Interceptions Made	1	Dennis Gardeck	at Panthers	10/0
	-	Jalen Thompson	at Panthers	10/0
Interceptions Thrown	1	•		10/0
interceptions infown	1	Kyler Murray	at Panthers	
NT D-4 Vl-	2.4	Kyler Murray	at Raiders	09/1
NT Return Yards	24	Dennis Gardeck	at Panthers	10/0
Tackles	13	Budda Baker	vs. Chiefs	09/1
Sacks	1.0	Zach Allen	at Panthers	10/0
		Dennis Gardeck	at Panthers	10/0
		J.J. Watt	vs. Rams	09/2
		J.J. Watt	at Raiders	09/1
Punts	5	Andy Lee	vs. Chiefs	09/1
Punts Inside the 20	1	Andy Lee	at Raiders	09/1
Punting Average	56.7	Andy Lee	at Panthers	10/0
Punt Returns	30.7	Greg Dortch	at Panthers	10/0
i wiit neturii3	3	Greg Dortch	vs. Rams	09/2
Donat Datoma Vanda	24			
Punt Return Yards	21	Greg Dortch	at Raiders	09/1
Kickoff Returns	2	Eno Benjamin	at Panthers	10/0
		Eno Benjamin	at Raiders	09/1
		Eno Benjamin	vs. Chiefs	09/1
Kickoff Return Yards	68	Eno Benjamin	vs. Chiefs	09/1
Field Goals Attempted	4	Matt Prater	vs. Rams	09/2
Field Goals Made	4	Matt Prater	vs. Rams	09/2
2022 REGULAR SEASON ARIZONA CARD	INAIS LONGEST DI AV	' S	OPPONEN'	T DAT
Run From Scrimmage	30	Darrel Williams	at Raiders	
•				09/1
Touchdown Run	4	Kyler Murray	at Panthers	10/0
Passing Long	30	Kyler Murray	vs. Rams	09/2
Fouchdown Pass Long	23	Kyler Murray	at Panthers	10/0
Pass Reception	30	Greg Dortch	vs. Rams	09/2
Touchdown Reception	23	Marquise Brown	at Panthers	10/0
nterception Return	24	Dennis Gardeck	at Panthers	10/0
ongest Opponent's Fumble Return	59	Byron Murphy Jr.	at Raiders	09/1
Punt Return	18	Greg Dortch	at Raiders	09/1
Cickoff Return		<u> </u>		
Punt	44	Eno Benjamin	vs. Chiefs	09/1
V11F11	62	Andy Lee	at Panthers	10/0
	••			
Field Goal Field Goal Attempt	49 49	Matt Prater Matt Prater	vs. Rams vs. Rams	09/25 09/25

OPPONENT SUPERLATIVES



	N OPPONENTS INDIVIDUAL SINGLE-G		OPPONENT D	
Touchdowns	2	Clyde Edwards-Helaire		09/1
Passes Attempted	39	Derek Carr		09/1
		Patrick Mahomes		09/1
Passes Completed	30	Patrick Mahomes	vs. Chiefs	09/1
Completion Percentage	76.9	Patrick Mahomes		09/1
Passing Yards	360	Patrick Mahomes	vs. Chiefs	09/1
ards Per Attempt	10.0	Matthew Stafford	vs. Rams	09/2
Touchdown Passes	5	Patrick Mahomes		09/1
Pass Receptions	9	Christian McCaffrey		10/0
Receiving Yards	121	Travis Kelce		09/1
Touchdown Receptions	2	Clyde Edwards-Helaire		09/2
Rushing Yards	69	Josh Jacobs		09/2
Rushing Attempts	19	Josh Jacobs		09/3
Rushing Average	6.0	Clyde Edwards-Helaire		09/3
Rushing Touchdowns	1	Cam Akers		09/2
asiming routindowns	1	Cooper Kupp		09/2
		Isiah Pacheco		09/
ards From Scrimmage	121	Travis Kelce		09/
Combined Net Yards	121	Travis Kelce		09/
nterceptions Made	1			
interceptions iviate	1	Frankie Luvu		10/0
utanaantiana Thuanna	2	Amik Robertson		09/
nterceptions Thrown	2	Baker Mayfield		10/
NT Return Yards	33	Frankie Luvu		10/
ackles	16	Divine Deablo		09/
acks	1.0	Brian Burns		10/
		Aaron Donald		09/
		Terrell Lewis		09/
		Maxx Crosby		09/
		Carlos Dunlap II		09/
		L'Jarius Sneed	vs. Chiefs	09/
		Tershawn Wharton	vs. Chiefs	09/
Punts	4	Johnny Hekker	at Panthers	10/0
unts Inside the 20	1	Johnny Hekker	at Panthers	10/0
unting Average	54.0	Tommy Townsend		09/
unt Returns	4	Skyy Moore		09/
unt Return Yards	43	Brandon Powell		09/
ickoff Returns	2	Chuba Hubbard		10/
ickoff Return Yards	31	Brandon Powell		09/
ield Goals Attempted	3	Daniel Carlson		09/
ield Goals Made	3	Daniel Carlson		09/
icia douis iviade	<u> </u>	Daniel Carison	at Naiders	05/.
2022 REGULAR SEASO	N OPPONENTS LONGEST PLAYS		OPPONENT D	TAC
Run From Scrimmage	22	Isiah Pacheco		09/
ouchdown Run	20	Cooper Kupp		09/
assing Long	35	Patrick Mahomes		09/
ouchdown Pass Long	13	Baker Mayfield		10/
ass Reception	35	Travis Kelce		09/
ouchdown Reception	13	Christian McCaffrey		10/
nterception Return	33	Frankie Luvu		10/
•				
ongest INT Return for TD	33	Frankie Luvu		10/
unt Return	22	Brandon Powell		09/
unt	66	AJ Cole		09/
ield Goal	55	Daniel Carlson		09/
Field Goal Attempt	55	Daniel Carlson	at Raiders	09/



CARDINALS TRANSACTIONS

			TRANSACTION
1/16	CB	. NAME Breon Borders	TRANSACTION Released
1/17	DL	Zach Kerr	Elevated to the active roster from the practice squad as a
			standard elevation
1/17	СВ	Kevin Peterson	Elevated to the active roster from the practice squad as a standard elevation
1/17	LB	Ezekiel Turner	Activated from the injured reserve/designated for return list
1/17	DL	J.J. Watt	Activated from the injured reserve/designated for return list
1/19	G	Eric Smith	Signed a reserve/future contract
1/19	S	Javon Hagan	Signed a reserve/future contract
1/19 1/19		Bernhard Seikovits Joe Walker	Signed a reserve/future contract
		Andre Baccellia	Signed a reserve/future contract Signed a reserve/future contract
1/19	СВ	Breon Borders	Signed a reserve/future contract
1/19	CB	Nate Brooks	Signed a reserve/future contract
1/19	DE	Matt Dickerson	Signed a reserve/future contract
1/19	G G	Danny Isidora	Signed a reserve/future contract
1/19 1/19	RB	Koda Martin Jaylen Samuels	Signed a reserve/future contract Signed a reserve/future contract
1/19	TE	David Wells	Signed a reserve/future contract
1/19	CB	Jace Whittaker	Signed a reserve/future contract
1/19	TE	Deon Yelder	Signed a reserve/future contract
1/25	P	Nolan Cooney	Signed a reserve/future contract
2/9 3/9	DE RB	Jonathan Ledbetter Jonathan Ward	Signed a reserve/future contract Signed to a one-year contract
3/9	ILB	Jordan Hicks	Released
3/10	WR	Antoine Wesley	Signed to a one-year contract
3/13	TE	Zach Ertz	Signed to a three-year contract
3/14	QB	Colt McCoy	Signed to a two-year contract
3/14 3/14	RB OLB	James Conner Dennis Gardeck	Signed to a three-year contract Signed to a three-year contract
3/14	DE	Michael Dogbe	Signed to a one-year contract
3/16		Jeff Gladney	Signed to a two-year contract
3/16	TE	Maxx Williams	Signed to a one-year contract
3/17	LS	Aaron Brewer	Signed to a one-year contract
3/17 3/18	P ILB	Andy Lee Ezekiel Turner	Signed to a one-year contract Signed to a one-year contract
- '		Nick Vigil	Signed to a one-year contract
3/28	G	Will Hernandez	Signed to a one-year contract
4/4	TE	Stephen Anderson	Signed to a one-year contract
4/14		A.J. Green	Signed to a one-year contract
4/19 4/26	OLB	Haggai Ndubuisi Ron'Dell Carter	Signed to a three-year contract Awarded waiver claim (Houston)
4/26	CB	Antonio Hamilton	Re-signed to a one-year contract
4/28	WR	Marquise Brown	Acquired from the Ravens along with a third-round selection in the 2022 NEL Profit for a first round selection in the 2022
			in the 2022 NFL Draft for a first-round selection in the 2022 NFL Draft
5/2	S	Charles Washington	Re-signed to a one-year contract
5/12		Keaontay Ingram	Signed to a four-year contract
5/12	LB	Jesse Luketa	Signed to a four-year contract
5/12 5/12	LB OL	Jesse Luketa Lecitus Smith	Signed to a four-year contract Signed to a four-year contract
5/12	LB	Jesse Luketa	Signed to a four-year contract
5/12 5/12 5/13 5/17 5/17	OL DL LB OL	Jesse Luketa Lecitus Smith Kingsley Keke Jessie Lemonier Marquis Hayes	Signed to a four-year contract Signed to a four-year contract Signed to a one-year contract Awarded waiver claim (Detroit) Signed to a four-year contract
5/12 5/12 5/13 5/17 5/17 5/17	OL DL LB OL CB	Jesse Luketa Lecitus Smith Kingsley Keke Jessie Lemonier Marquis Hayes Christian Matthew	Signed to a four-year contract Signed to a four-year contract Signed to a one-year contract Awarded waiver claim (Detroit) Signed to a four-year contract Signed to a four-year contract
5/12 5/12 5/13 5/17 5/17 5/17	OL DL LB OL CB	Jesse Luketa Lecitus Smith Kingsley Keke Jessie Lemonier Marquis Hayes Christian Matthew Trey McBride	Signed to a four-year contract Signed to a four-year contract Signed to a one-year contract Awarded waiver claim (Detroit) Signed to a four-year contract Signed to a four-year contract Signed to a four-year contract
5/12 5/12 5/13 5/17 5/17 5/17 5/17 5/18	OL DL LB OL CB	Jesse Luketa Lecitus Smith Kingsley Keke Jessie Lemonier Marquis Hayes Christian Matthew	Signed to a four-year contract Signed to a four-year contract Signed to a one-year contract Awarded waiver claim (Detroit) Signed to a four-year contract Signed to a four-year contract
5/12 5/12 5/13 5/17 5/17 5/17 5/17 5/18 5/31	OL DL LB OL CB TE DE	Jesse Luketa Lecitus Smith Kingsley Keke Jessie Lemonier Marquis Hayes Christian Matthew Trey McBride Myjai Sanders	Signed to a four-year contract Signed to a four-year contract Signed to a one-year contract Awarded waiver claim (Detroit) Signed to a four-year contract Signed to a one-year contract Released Signed to a one-year contract
5/12 5/13 5/17 5/17 5/17 5/17 5/18 5/31 5/31 6/16	LB OL LB OL CB TE DE RB RB CB	Jesse Luketa Lecitus Smith Kingsley Keke Jessie Lemonier Marquis Hayes Christian Matthew Trey McBride Myjai Sanders Jaylen Samuels Darrel Williams Josh Jackson	Signed to a four-year contract Signed to a four-year contract Signed to a one-year contract Awarded waiver claim (Detroit) Signed to a four-year contract Signed to a one-year contract Signed to a one-year contract
5/12 5/13 5/17 5/17 5/17 5/17 5/18 5/31 5/31 6/16 6/16	CB TE DE RB RB CB LB	Jesse Luketa Lecitus Smith Kingsley Keke Jessie Lemonier Marquis Hayes Christian Matthew Trey McBride Myjai Sanders Jaylen Samuels Darrel Williams Josh Jackson Ben Niemann	Signed to a four-year contract Signed to a four-year contract Signed to a one-year contract Awarded waiver claim (Detroit) Signed to a four-year contract Signed to a one-year contract
5/12 5/13 5/17 5/17 5/17 5/17 5/18 5/31 5/31 6/16 6/16 7/21	LB OL LB OL CB TE DE RB RB CB LB QB	Jesse Luketa Lecitus Smith Kingsley Keke Jessie Lemonier Marquis Hayes Christian Matthew Trey McBride Myjai Sanders Jaylen Samuels Darrel Williams Josh Jackson Ben Niemann Kyler Murray	Signed to a four-year contract Signed to a four-year contract Signed to a one-year contract Awarded waiver claim (Detroit) Signed to a four-year contract Signed to a one-year contract
5/12 5/12 5/13 5/17 5/17 5/17 5/18 5/31 5/31 6/16 6/16 7/21 7/22	LB OL LB OL CB TE DE RB RB CB LB QB TE	Jesse Luketa Lecitus Smith Kingsley Keke Jessie Lemonier Marquis Hayes Christian Matthew Trey McBride Myjai Sanders Jaylen Samuels Darrel Williams Josh Jackson Ben Niemann	Signed to a four-year contract Signed to a four-year contract Signed to a one-year contract Awarded waiver claim (Detroit) Signed to a four-year contract Signed to a one-year contract
5/12 5/12 5/13 5/17 5/17 5/17 5/18 5/31 6/16 6/16 7/21 7/22 7/22	LB OL LB OL CB TE DE RB RB CB LB QB TE WR WR	Jesse Luketa Lecitus Smith Kingsley Keke Jessie Lemonier Marquis Hayes Christian Matthew Trey McBride Myjai Sanders Jaylen Samuels Darrel Williams Josh Jackson Ben Niemann Kyler Murray Maxx Williams Victor Bolden Jr. Marquise Brown	Signed to a four-year contract Signed to a four-year contract Signed to a one-year contract Awarded waiver claim (Detroit) Signed to a four-year contract Signed to a one-year contract Placed on PUP Signed a one-year contract Placed on NFI
5/12 5/12 5/13 5/17 5/17 5/17 5/18 5/31 6/16 6/16 6/16 7/21 7/22 7/22 7/26 7/29	DL LB OL CB TE DE RB RB CB LB QB TE WR WR DL	Jesse Luketa Lecitus Smith Kingsley Keke Jessie Lemonier Marquis Hayes Christian Matthew Trey McBride Myjai Sanders Jaylen Samuels Darrel Williams Josh Jackson Ben Niemann Kyler Murray Maxx Williams Victor Bolden Jr. Marquise Brown Matt Dickerson	Signed to a four-year contract Signed to a four-year contract Signed to a one-year contract Awarded waiver claim (Detroit) Signed to a four-year contract Signed to a one-year contract Placed on PUP Signed a one-year contract Placed on NFI Released
5/12 5/13 5/17 5/17 5/17 5/17 5/18 5/31 6/16 6/16 7/21 7/22 7/26 7/29 7/29	LB OL DL LB OL CB TE DE RB RB CB LB QB TE WR WR DL TE	Jesse Luketa Lecitus Smith Kingsley Keke Jessie Lemonier Marquis Hayes Christian Matthew Trey McBride Myjai Sanders Jaylen Samuels Darrel Williams Josh Jackson Ben Niemann Kyler Murray Maxx Williams Victor Bolden Jr. Marquise Brown Matt Dickerson David Wells	Signed to a four-year contract Signed to a one-year contract Signed to a one-year contract Awarded waiver claim (Detroit) Signed to a four-year contract Signed to a one-year contract Signed to a five-year contract Signed to a five-year contract Piaced on PUP Signed a one-year contract Placed on NFI Released Released
5/12 5/13 5/17 5/17 5/17 5/17 5/18 5/31 6/16 6/16 6/16 7/21 7/22 7/26 7/29 7/29 7/29	CB OL DL LB OL CB TE DE RB RB CB LB QB TE WR WR DL TE DL	Jesse Luketa Lecitus Smith Kingsley Keke Jessie Lemonier Marquis Hayes Christian Matthew Trey McBride Myjai Sanders Jaylen Samuels Darrel Williams Josh Jackson Ben Niemann Kyler Murray Maxx Williams Victor Bolden Jr. Marquise Brown Matt Dickerson David Wells Antwaun Woods	Signed to a four-year contract Signed to a four-year contract Signed to a one-year contract Awarded waiver claim (Detroit) Signed to a four-year contract Signed to a one-year contract Signed to a five-year contract Signed to a five-year contract Placed on PUP Signed a one-year contract Placed on NFI Released Released Signed to a one-year contract
5/12 5/13 5/17 5/17 5/17 5/17 5/18 5/31 6/16 6/16 7/21 7/22 7/26 7/29 7/29	LB OL DL LB OL CB TE DE RB RB CB LB QB TE WR WR DL TE DL DL	Jesse Luketa Lecitus Smith Kingsley Keke Jessie Lemonier Marquis Hayes Christian Matthew Trey McBride Myjai Sanders Jaylen Samuels Darrel Williams Josh Jackson Ben Niemann Kyler Murray Maxx Williams Victor Bolden Jr. Marquise Brown Matt Dickerson David Wells	Signed to a four-year contract Signed to a one-year contract Signed to a one-year contract Awarded waiver claim (Detroit) Signed to a four-year contract Signed to a one-year contract Signed to a five-year contract Signed to a five-year contract Piaced on PUP Signed a one-year contract Placed on NFI Released Released
5/12 5/13 5/17 5/17 5/17 5/17 5/18 5/31 6/16 6/16 7/21 7/22 7/26 7/29 7/29 7/29 7/29 8/2 8/2	LB OL DL LB OL CB TE DE RB RB CB LB QB TE WR WR TD L TE DL DL WR OL	Jesse Luketa Lecitus Smith Kingsley Keke Jessie Lemonier Marquis Hayes Christian Matthew Trey McBride Myjai Sanders Jaylen Samuels Darrel Williams Josh Jackson Ben Niemann Kyler Murray Maxx Williams Victor Bolden Jr. Marquise Brown Matt Dickerson David Wells Antwaun Woods Christian Blake Rashaad Coward	Signed to a four-year contract Signed to a four-year contract Signed to a one-year contract Awarded waiver claim (Detroit) Signed to a four-year contract Signed to a one-year contract
5/12 5/12 5/13 5/17 5/17 5/17 5/17 5/18 5/31 6/16 6/16 7/21 7/22 7/26 7/29 7/29 7/29 8/2 8/2 8/2	LB OL DL LB OL CB TE DE RB RB CB LB QB TE WR WR DL TE DL DL WR OL WR	Jesse Luketa Lecitus Smith Kingsley Keke Jessie Lemonier Marquis Hayes Christian Matthew Trey McBride Myjai Sanders Jaylen Samuels Darrel Williams Josh Jackson Ben Niemann Kyler Murray Maxx Williams Victor Bolden Jr. Marquise Brown Matt Dickerson David Wells Antwaun Woods Christian Blake Rashaad Coward Marquise Brown	Signed to a four-year contract Signed to a four-year contract Signed to a one-year contract Awarded waiver claim (Detroit) Signed to a four-year contract Signed to a one-year contract Signed to a five-year contract Signed to n PUP Signed a one-year contract Placed on NFI Released Released Signed to a one-year contract Released Signed to a one-year contract Released Signed to a one-year contract Released
5/12 5/13 5/17 5/17 5/17 5/17 5/18 5/31 5/31 6/16 6/16 7/21 7/22 7/29 7/29 7/29 7/29 8/2 8/2 8/2 8/4	LB OL DL LB OCB TE DE RB RB CB CB UR	Jesse Luketa Lecitus Smith Kingsley Keke Jessie Lemonier Marquis Hayes Christian Matthew Trey McBride Myjai Sanders Jaylen Samuels Darrel Williams Josh Jackson Ben Niemann Kyler Murray Maxx Williams Victor Bolden Jr. Marquise Brown Matt Dickerson David Wells Antwaun Woods Christian Ringo Christian Blake Rashaad Coward Marquise Brown Maxx Williams	Signed to a four-year contract Signed to a four-year contract Signed to a one-year contract Awarded waiver claim (Detroit) Signed to a four-year contract Signed to a one-year contract Signed to a five-year contract Signed to a five-year contract Signed to a one-year contract Placed on NFI Released Signed to a one-year contract Released Signed to a one-year contract Released Signed to a one-year contract Activated from NFI Activated from PUP
5/12 5/12 5/13 5/17 5/17 5/17 5/17 5/18 5/31 6/16 7/21 7/22 7/29 7/29 7/29 8/2 8/2 8/2 8/4	LB OL DL LB OCB TE DE RB RB CB LB QB TE WR WR DL TE DL DL WR OL WR OL TE OL	Jesse Luketa Lecitus Smith Kingsley Keke Jessie Lemonier Marquis Hayes Christian Matthew Trey McBride Myjai Sanders Jaylen Samuels Darrel Williams Josh Jackson Ben Niemann Kyler Murray Maxx Williams Victor Bolden Jr. Marquise Brown Matt Dickerson David Wells Antwaun Woods Christian Blake Rashaad Coward Marquise Brown	Signed to a four-year contract Signed to a one-year contract Signed to a one-year contract Awarded waiver claim (Detroit) Signed to a four-year contract Signed to a one-year contract Signed a one-year contract Placed on NFI Released Released Signed to a one-year contract Signed to a one-year contract Signed to a one-year contract Released Signed to a one-year contract Activated from NFI Activated from PUP Released
5/12 5/13 5/17 5/17 5/17 5/17 5/18 5/31 5/31 6/16 6/16 7/21 7/22 7/29 7/29 7/29 7/29 8/2 8/2 8/2 8/4	LB OL DL LB OCB TE DE RB RB CB LB QB TE WR WR DL TE DL DL WR OL WR OL TE OL	Jesse Luketa Lecitus Smith Kingsley Keke Jessie Lemonier Marquis Hayes Christian Matthew Trey McBride Myjai Sanders Jaylen Samuels Darrel Williams Josh Jackson Ben Niemann Kyler Murray Maxx Williams Victor Bolden Jr. Marquise Brown Matt Dickerson David Wells Antwaun Woods Christian Ringo Christian Blake Rashaad Coward Marquise Brown Maxx Williams Eric Smith	Signed to a four-year contract Signed to a four-year contract Signed to a one-year contract Awarded waiver claim (Detroit) Signed to a four-year contract Signed to a one-year contract Signed to a five-year contract Signed to a five-year contract Signed to a one-year contract Placed on NFI Released Signed to a one-year contract Released Signed to a one-year contract Released Signed to a one-year contract Activated from NFI Activated from PUP
5/12 5/12 5/13 5/13 5/17 5/17 5/17 5/18 5/31 6/16 6/16 7/21 7/22 7/22 7/29 7/29 8/2 8/2 8/4 8/4 8/9	LB OL DL LB OL CB TE DE RB CB CB LB QB TE WR DL TE DL UWR TE OL WR	Jesse Luketa Lecitus Smith Kingsley Keke Jessie Lemonier Marquis Hayes Christian Matthew Trey McBride Myjai Sanders Jaylen Samuels Darrel Williams Josh Jackson Ben Niemann Kyler Murray Maxx Williams Victor Bolden Jr. Marquise Brown Matt Dickerson David Wells Antwaun Woods Christian Ringo Christian Ringo Christian Blake Rashaad Coward Marquise Brown Maxx Williams Eric Smith Marcell Ateman Nate Brooks Cortez Davis	Signed to a four-year contract Signed to a four-year contract Signed to a one-year contract Awarded waiver claim (Detroit) Signed to a four-year contract Signed to a one-year contract Placed on NFI Released Released Signed to a one-year contract Signed to a one-year contract Activated from NFI Activated from NFI Released Signed to a one-year contract
5/12 5/12 5/13 5/17 5/17 5/17 5/17 5/18 5/31 6/16 6/16 7/21 7/22 7/29 7/29 7/29 7/29 8/2 8/2 8/4 8/4 8/9 8/14	LB OL DL LB OL CB TE DE RB RB RB CB LB UR WR UR DL UR DL WR CC UR CC	Jesse Luketa Lecitus Smith Kingsley Keke Jessie Lemonier Marquis Hayes Christian Matthew Trey McBride Myjai Sanders Jaylen Samuels Darrel Williams Josh Jackson Ben Niemann Kyler Murray Maxx Williams Victor Bolden Jr. Marquise Brown Matt Dickerson David Wells Antwaun Woods Christian Ringo Christian Ringo Christian Blake Rashaad Coward Marquise Brown Maxx Williams Eric Smith Marcell Ateman Nate Brooks Cortez Davis Breon Borders	Signed to a four-year contract Signed to a one-year contract Signed to a one-year contract Awarded waiver claim (Detroit) Signed to a four-year contract Signed to a one-year contract Signed to a five-year contract Signed to a five-year contract Signed to a one-year contract Activated from NFI Activated from NFI Activated from PUP Released Signed to a one-year contract Released
5/12 5/12 5/13 5/17 5/17 5/17 5/18 5/31 5/31 6/16 6/16 6/16 7/22 7/29 7/29 7/29 7/29 8/2 8/2 8/4 8/9 8/9 8/14	LB OL DL LB OL CB CB RB RB CB CB TE WR DL TE DL WR OL WR CCB CB	Jesse Luketa Lecitus Smith Kingsley Keke Jessie Lemonier Marquis Hayes Christian Matthew Trey McBride Myjai Sanders Jaylen Samuels Darrel Williams Josh Jackson Ben Niemann Kyler Murray Maxx Williams Victor Bolden Jr. Marquise Brown Matt Dickerson David Wells Antwaun Woods Christian Ringo Christian Blake Rashaad Coward Marquise Brown Maxx Williams Eric Smith Marcell Ateman Nate Brooks Cortez Davis Breon Borders Kingsley Keke	Signed to a four-year contract Signed to a four-year contract Signed to a one-year contract Awarded waiver claim (Detroit) Signed to a four-year contract Signed to a one-year contract Signed to a five-year contract Signed to a five-year contract Signed to a ne-year contract Signed to a one-year contract Signed to a one-year contract Signed to a one-year contract Placed on NFI Released Signed to a one-year contract Signed to a one-year contract Signed to a one-year contract Released Released Released
5/12 5/12 5/13 5/17 5/17 5/17 5/18 5/31 5/31 6/16 6/16 6/16 7/21 7/22 7/29 7/29 8/2 8/2 8/4 8/4 8/9 8/9 8/14 8/14	LB OL DL LB OL CB CB RB RB CB CB TE WR DL TE DL WR OL WR CCB CB	Jesse Luketa Lecitus Smith Kingsley Keke Jessie Lemonier Marquis Hayes Christian Matthew Trey McBride Myjai Sanders Jaylen Samuels Darrel Williams Josh Jackson Ben Niemann Kyler Murray Maxx Williams Victor Bolden Jr. Marquise Brown Matt Dickerson David Wells Antwaun Woods Christian Ringo Christian Ringo Christian Blake Rashaad Coward Marquise Brown Maxx Williams Eric Smith Marcell Ateman Nate Brooks Cortez Davis Breon Borders	Signed to a four-year contract Signed to a one-year contract Signed to a one-year contract Awarded waiver claim (Detroit) Signed to a four-year contract Signed to a one-year contract Signed to a five-year contract Signed to a five-year contract Signed to a one-year contract Activated from NFI Activated from NFI Activated from PUP Released Signed to a one-year contract Released
5/12 5/12 5/13 5/17 5/17 5/17 5/17 5/18 5/31 6/16 6/16 6/16 7/21 7/22 7/29 7/29 7/29 7/29 8/2 8/2 8/4 8/4 8/4 8/14 8/14 8/14 8/14	LB OL DL LB OL CB TE DE RB RB CB LB QB TE WR DL TE DL UWR OL WR CB	Jesse Luketa Lecitus Smith Kingsley Keke Jessie Lemonier Marquis Hayes Christian Matthew Trey McBride Myjai Sanders Jaylen Samuels Darrel Williams Josh Jackson Ben Niemann Kyler Murray Maxx Williams Victor Bolden Jr. Marquise Brown Matt Dickerson David Wells Antwaun Woods Christian Ringo Christian Ringo Christian Blake Rashaad Coward Marquise Brown Maxx Williams Eric Smith Marcell Ateman Nate Brooks Cortez Davis Breon Borders Kingsley Keke Greg Long Haggai Ndubuisi Ronnie Rivers	Signed to a four-year contract Signed to a four-year contract Signed to a one-year contract Awarded waiver claim (Detroit) Signed to a four-year contract Signed to a one-year contract Signed a one-year contract Signed to a one-year contract Placed on NFI Released Signed to a one-year contract Signed to a one-year contract Activated from NFI Activated from NFI Activated from PUP Released Signed to a one-year contract Released Signed to a one-year contract Released Signed to a one-year contract Released
5/12 5/12 5/13 5/17 5/17 5/17 5/18 5/31 5/31 6/16 6/16 6/16 7/21 7/22 7/29 7/29 7/29 8/2 8/2 8/4 8/9 8/9 8/14 8/14 8/14 8/14	LB OL LB OL LB OL CB TE DE RB RB CB LB UR WR TE OL UWR TE OL UWR CB	Jesse Luketa Lecitus Smith Kingsley Keke Jessie Lemonier Marquis Hayes Christian Matthew Trey McBride Myjai Sanders Jaylen Samuels Darrel Williams Josh Jackson Ben Niemann Kyler Murray Maxx Williams Victor Bolden Jr. Marquise Brown Matt Dickerson David Wells Antwaun Woods Christian Ringo Christian Ringo Christian Blake Rashaad Coward Marquise Brown Maxx Williams Eric Smith Marcell Ateman Nate Brooks Cortez Davis Breon Borders Kingsley Keke Greg Long Haggai Ndubuisi Ronnie Rivers Jessie Lemonier	Signed to a four-year contract Signed to a four-year contract Signed to a one-year contract Awarded waiver claim (Detroit) Signed to a four-year contract Signed to a one-year contract Signed to a five-year contract Signed to a noe-year contract Signed to a one-year contract Signed to nPUP Signed a one-year contract Placed on NFI Released Signed to a one-year contract Signed to a one-year contract Signed to a one-year contract Released
5/12 5/12 5/13 5/17 5/17 5/17 5/18 5/31 6/16 6/16 6/16 7/21 7/22 7/29 7/29 7/29 8/2 8/2 8/4 8/4 8/9 8/14 8/14 8/14 8/14 8/14 8/14	LB OL LB OL CB TE DE RB CB CB LB QB TE WR WR OL TE DL WR CB	Jesse Luketa Lecitus Smith Kingsley Keke Jessie Lemonier Marquis Hayes Christian Matthew Trey McBride Myjai Sanders Jaylen Samuels Darrel Williams Josh Jackson Ben Niemann Kyler Murray Maxx Williams Victor Bolden Jr. Marquise Brown Matt Dickerson David Wells Antwaun Woods Christian Ringo Christian Ringo Christian Blake Rashaad Coward Marquise Brown Maxx Williams Eric Smith Marcell Ateman Nate Brooks Cortez Davis Breon Borders Kingsley Keke Greg Long Haggai Ndubuisi Ronnie Rivers Jessie Lemonier Josh Hokit	Signed to a four-year contract Signed to a four-year contract Signed to a one-year contract Awarded waiver claim (Detroit) Signed to a four-year contract Signed to a one-year contract Placed on NFI Released Released Signed to a one-year contract Signed to a one-year contract Released Signed to a one-year contract Activated from NFI Activated from NFI Released Signed to a one-year contract Released Signed to a one-year contract Released Signed a one-year contract
5/12 5/12 5/13 5/17 5/17 5/17 5/18 5/31 6/16 6/16 6/16 7/21 7/22 7/29 7/29 7/29 8/2 8/4 8/4 8/4 8/16 8/16	LB OL LB OL LB OL CB TE DE RB RB CB LB UB CB UC UC UC UC UC UC RB LB CC UC UC RB LB CC UC UC RB LB CC CC CC RB LB CC CC CC RB LB CC	Jesse Luketa Lecitus Smith Kingsley Keke Jessie Lemonier Marquis Hayes Christian Matthew Trey McBride Myjai Sanders Jaylen Samuels Darrel Williams Josh Jackson Ben Niemann Kyler Murray Maxx Williams Victor Bolden Jr. Marquise Brown Matt Dickerson David Wells Antwaun Woods Christian Ringo Christian Ringo Christian Blake Rashaad Coward Marquise Brown Maxx Williams Eric Smith Marcell Ateman Nate Brooks Cortez Davis Breon Borders Kingsley Keke Greg Long Haggai Ndubuisi Ronnie Rivers Jessie Lemonier Josh Hokit Deon Yelder	Signed to a four-year contract Signed to a four-year contract Signed to a one-year contract Awarded waiver claim (Detroit) Signed to a four-year contract Signed to a one-year contract Signed to a five-year contract Signed to a one-year contract Signed a one-year contract Signed to a one-year contract Released Signed a one-year contract Released
5/12 5/12 5/13 5/17 5/17 5/17 5/18 5/31 6/16 6/16 6/16 7/21 7/22 7/29 7/29 7/29 8/2 8/2 8/4 8/4 8/9 8/14 8/14 8/14 8/14 8/14 8/14	LB OL LB OL CB TE RB RB RB CB LB VWR WR DL TE DL UWR CB	Jesse Luketa Lecitus Smith Kingsley Keke Jessie Lemonier Marquis Hayes Christian Matthew Trey McBride Myjai Sanders Jaylen Samuels Darrel Williams Josh Jackson Ben Niemann Kyler Murray Maxx Williams Victor Bolden Jr. Marquise Brown Matt Dickerson David Wells Antwaun Woods Christian Ringo Christian Ringo Christian Blake Rashaad Coward Marquise Brown Maxx Williams Fric Smith Marcell Ateman Nate Brooks Cortez Davis Breon Borders Kingsley Keke Greg Long Haggai Ndubuisi Ronnie Rivers Jessie Lemonier Josh Hokit Deon Yelder Greg Long	Signed to a four-year contract Signed to a four-year contract Signed to a one-year contract Awarded waiver claim (Detroit) Signed to a four-year contract Signed to a one-year contract Placed on NFI Released Released Signed to a one-year contract Signed to a one-year contract Released Signed to a one-year contract Activated from NFI Activated from NFI Released Signed to a one-year contract Released Signed to a one-year contract Released Signed a one-year contract
5/12 5/12 5/13 5/17 5/17 5/17 5/18 5/31 6/16 6/16 6/16 7/21 7/22 7/29 7/29 7/29 7/29 8/2 8/2 8/4 8/4 8/4 8/15 8/16	LB OL DL BOL CB RB RB CB CB LB QB TE TE DL DL WR TE OL WR CB	Jesse Luketa Lecitus Smith Kingsley Keke Jessie Lemonier Marquis Hayes Christian Matthew Trey McBride Myjai Sanders Jaylen Samuels Darrel Williams Josh Jackson Ben Niemann Kyler Murray Maxx Williams Victor Bolden Jr. Marquise Brown Matt Dickerson David Wells Antwaun Woods Christian Ringo Christian Ringo Christian Blake Rashaad Coward Marquise Brown Maxx Williams Eric Smith Marcell Ateman Nate Brooks Cortez Davis Breon Borders Kingsley Keke Greg Long Haggai Ndubuisi Ronnie Rivers Jessie Lemonier Josh Hokit Deon Yelder Greg Long	Signed to a four-year contract Signed to a one-year contract Signed to a one-year contract Awarded waiver claim (Detroit) Signed to a four-year contract Signed to a one-year contract Signed to a five-year contract Signed to a one-year contract Signed a one-year contract Signed to a one-year contract Placed on NFI Released Signed to a one-year contract Signed to a one-year contract Activated from NFI Activated from NFI Activated from PUP Released Signed to a one-year contract Released Signed to a one-year contract Released
5/12 5/12 5/13 5/17 5/17 5/17 5/18 5/31 6/16 6/16 6/16 7/21 7/22 7/29 7/29 7/29 7/29 8/2 8/4 8/4 8/4 8/16 8/16	LB OL LB OL LB OL CB TE DE RB RB CB LB UR WR TE DL DL UR CB CB CB UR CB CB UR CB CB UR CB	Jesse Luketa Lecitus Smith Kingsley Keke Jessie Lemonier Marquis Hayes Christian Matthew Trey McBride Myjai Sanders Jaylen Samuels Darrel Williams Josh Jackson Ben Niemann Kyler Murray Maxx Williams Victor Bolden Jr. Marquise Brown Matt Dickerson David Wells Antwaun Woods Christian Ringo Christian Ringo Christian Blake Rashaad Coward Marquise Brown Maxx Williams Eric Smith Marcell Ateman Nate Brooks Cortez Davis Breon Borders Kingsley Keke Greg Long Haggai Ndubuisi Ronnie Rivers Jessie Lemonier Josh Hokit Deon Yelder Greg Long Marcell Ateman Cody Ford	Signed to a four-year contract Signed to a four-year contract Signed to a one-year contract Awarded waiver claim (Detroit) Signed to a four-year contract Signed to a one-year contract Signed to a five-year contract Signed to a one-year contract Released Resigned Released Resigned Released Resigned
5/12 5/12 5/13 5/17 5/17 5/17 5/18 5/31 5/31 6/16 6/16 6/16 7/22 7/22 7/29 7/29 7/29 8/2 8/2 8/4 8/4 8/14 8/14 8/14 8/14 8/18 8/19 8/18 8/18 8/18 8/19 8/2	LB OL DL BOL CB TE DE RB RB CB LB CB TE TE DL DL WR TE OL OL OL OL CB	Jesse Luketa Lecitus Smith Kingsley Keke Jessie Lemonier Marquis Hayes Christian Matthew Trey McBride Myjai Sanders Jaylen Samuels Darrel Williams Josh Jackson Ben Niemann Kyler Murray Maxx Williams Victor Bolden Jr. Marquise Brown Matt Dickerson David Wells Antwaun Woods Christian Ringo Christian Blake Rashaad Coward Marquise Brown Maxx Williams Eric Smith Marcell Ateman Nate Brooks Cortez Davis Breon Borders Kingsley Keke Greg Long Haggai Ndubuisi Ronnie Rivers Jessie Lemonier Josh Hokit Deon Yelder Greg Long Marcell Ateman	Signed to a four-year contract Signed to a one-year contract Signed to a one-year contract Awarded waiver claim (Detroit) Signed to a four-year contract Signed to a one-year contract Signed to a five-year contract Signed to a one-year contract Signed a one-year contract Signed to a one-year contract Placed on NFI Released Signed to a one-year contract Signed to a one-year contract Activated from NFI Activated from NFI Activated from PUP Released Signed to a one-year contract Released Signed to a one-year contract Released
5/12 5/12 5/13 5/17 5/17 5/17 5/18 5/31 6/16 6/16 6/16 7/21 7/22 7/29 7/29 7/29 7/29 8/2 8/4 8/4 8/16 8/1	LB OL LB OL LB OL CB TE DE RB RB CB LB UR VWR DL TE DL WWR TE DL WWR CB CB CB DL OL CB	Jesse Luketa Lecitus Smith Kingsley Keke Jessie Lemonier Marquis Hayes Christian Matthew Trey McBride Myjai Sanders Jaylen Samuels Darrel Williams Josh Jackson Ben Niemann Kyler Murray Maxx Williams Victor Bolden Jr. Marquise Brown Matt Dickerson David Wells Antwaun Woods Christian Ringo Christian Ringo Christian Blake Rashaad Coward Marquise Brown Maxx Williams Fric Smith Marcell Ateman Nate Brooks Cortez Davis Breon Borders Kingsley Keke Greg Long Haggai Ndubuisi Ronnie Rivers Jessie Lemonier Josh Hokit Deon Yelder Greg Long Marcell Ateman Cody Ford Darrell Baker Jr. Nolan Cooney Cortez Davis	Signed to a four-year contract Signed to a four-year contract Signed to a one-year contract Awarded waiver claim (Detroit) Signed to a four-year contract Signed to a one-year contract Signed a one-year contract Signed to a one-year contract Released Resigned from the Bills in exchange for a 2023 fifth round draft choice Waived/Injured Released Released Released Released
5/12 5/12 5/13 5/17 5/17 5/17 5/18 5/31 5/31 5/31 6/16 6/16 7/21 7/22 7/29 7/29 7/29 7/29 8/2 8/4 8/4 8/4 8/16 8/16	LB OL DL BOL CB RB RB RB RB CB LB UR WR DL TE DL UR CB	Jesse Luketa Lecitus Smith Kingsley Keke Jessie Lemonier Marquis Hayes Christian Matthew Trey McBride Myjai Sanders Jaylen Samuels Darrel Williams Josh Jackson Ben Niemann Kyler Murray Maxx Williams Victor Bolden Jr. Marquise Brown Matt Dickerson David Wells Antwaun Woods Christian Ringo Christian Ringo Christian Blake Rashaad Coward Marquise Brown Maxx Williams Eric Smith Marcell Ateman Nate Brooks Cortez Davis Breon Borders Kingsley Keke Greg Long Haggai Ndubuisi Ronnie Rivers Jessie Lemonier Josh Hokit Deon Yelder Greg Long Marcell Ateman Cody Ford Darrell Baker Jr. Nolan Cooney Cortez Davis Josh Hokit	Signed to a four-year contract Signed to a four-year contract Signed to a one-year contract Awarded waiver claim (Detroit) Signed to a four-year contract Signed to a one-year contract Signed to a five-year contract Signed to a one-year contract Released
5/12 5/12 5/13 5/17 5/17 5/17 5/18 5/31 6/16 6/16 6/16 7/21 7/22 7/29 7/29 7/29 7/29 8/2 8/4 8/4 8/16 8/1	LB OL LB OL CB TE DE RB RB CB LB QB TE VWR OL TE DL WR OL WR CB	Jesse Luketa Lecitus Smith Kingsley Keke Jessie Lemonier Marquis Hayes Christian Matthew Trey McBride Myjai Sanders Jaylen Samuels Darrel Williams Josh Jackson Ben Niemann Kyler Murray Maxx Williams Victor Bolden Jr. Marquise Brown Matt Dickerson David Wells Antwaun Woods Christian Ringo Christian Ringo Christian Blake Rashaad Coward Marquise Brown Maxx Williams Fric Smith Marcell Ateman Nate Brooks Cortez Davis Breon Borders Kingsley Keke Greg Long Haggai Ndubuisi Ronnie Rivers Jessie Lemonier Josh Hokit Deon Yelder Greg Long Marcell Ateman Cody Ford Darrell Baker Jr. Nolan Cooney Cortez Davis	Signed to a four-year contract Signed to a four-year contract Signed to a one-year contract Awarded waiver claim (Detroit) Signed to a four-year contract Signed to a one-year contract Signed a one-year contract Signed to a one-year contract Released Resigned from the Bills in exchange for a 2023 fifth round draft choice Waived/Injured Released Released Released Released

0/00			
8/29 8/30	LB CB	Joe Walker Trayvon Mullen Jr.	Released Acquired from Raiders in exchange for an undisclosed 2023
		•	draft pick
8/30 8/30	OL TE	Marquis Hayes Stephen Anderson	Placed on Injured Reserve Released
8/30	WR	Andre Baccellia	Released
		Victor Bolden Jr.	Released
8/30 8/30		Aaron Brewer Rashaad Coward	Released Released
8/30	OL	Danny Isidora	Released
8/30		Manny Jones	Released
8/30 8/30		Devon Kennard Jontre Kirklin	Released Released
8/30		Jesse Luketa	Released
8/30		Trace McSorley	Released
8/30	TE	JaVonta Payton Bernhard Seikovits	Released Released
8/30		Jace Whittaker	Released
8/30		James Wiggins	Released
8/30 8/30		Antwaun Woods Chandler Wooten	Released Released
8/30		Justin Murray	Reached injury settlement
8/30		Christian Ringo	Reached injury settlement
8/30 8/30	TE	Josh Miles Chris Pierce Jr.	Waived/Injured Waived/Injured
-,		DeAndre Hopkins	Placed on Reserve/Suspended List
8/31		Christian Matthew Andre Baccellia	Released
- /		Victor Bolden Jr.	Signed to practice squad Signed to practice squad
8/31		Rashaad Coward	Signed to practice squad
8/31 8/31		Danny Isidora	Signed to practice squad
		Manny Jones Jontre Kirklin	Signed to practice squad Signed to practice squad
8/31	LB	Jesse Luketa	Signed to practice squad
8/31		Trace McSorley	Signed to practice squad
8/31 8/31	DF	Jace Whittaker Antwaun Woods	Signed to practice squad Signed to practice squad
	LB	Chandler Wooten	Signed to practice squad
8/31 8/31	TE	Bernhard Seikovits	International Player Practice Squad Exemption
*.	CB TE	Javelin Guidry Chris Pierce Jr.	Claimed off waivers (NYJ) Placed on Injured Reserve
8/31	OL	Josh Miles	Placed on Injured Reserve
9/1	TE	Stephen Anderson	Re-signed to roster
9/1 9/1	CB LS	Christian Matthew Aaron Brewer	Re-signed to roster Re-signed to roster
9/1	СВ	Antonio Hamilton	Placed on non-football injury
9/1 9/1	S M/P	Charles Washington Antoine Wesley	Placed on Injured Reserve Placed on Injured Reserve
9/1	LB	Devon Kennard	Signed to practice squad
9/1	S	Steven Parker	Signed to practice squad
9/1 9/1	S OL	Josh Thomas Badara Traore	Signed to practice squad Signed to practice squad
9/2	TE	Chris Pierce Jr.	Waived/Injured
9/2	S	Jalen Thompson	Signed to a three-year contract extension
9/2 9/7	DT QB	Andrew Brown Colt McCoy	Signed to practice squad Placed on Injured Reserve
9/7	QB	Trace McSorley	Signed to active roster
9/7		Jontre Kirklin	Released
9/7 9/10	CB LB	Corey Ballentine Devon Kennard	Signed to practice squad Elevated from practice squad to active roster
	CB	Jace Whittaker	Elevated from practice squad to active roster
9/10		Javelin Guidry	Released
9/10		Andre Baccellia Cody Ford	Signed from practice squad to active roster Placed on Injured Reserve
9/10	OL	Max Garcia	Signed from NYG's practice squad to active roster
		Victor Bolden Jr.	Placed on PS-Injured Reserve
9/14 9/14		Rashaad Coward Jeff Cotton Jr.	Placed on PS-Injured Reserve Signed to practice squad
9/14	WR	JaVonta Payton	Signed to practice squad
9/14		Koda Martin JaVonta Payton	Signed to practice squad Released
		Javon Wims	Signed to practice squad
9/17	LB	Devon Kennard	Elevated from practice squad to active roster
9/17 9/20		Jace Whittaker Andre Baccellia	Elevated from practice squad to active roster Released
9/20		Devon Kennard	Signed to active roster
9/20			Signed to practice squad
9/20 9/20		Koda Martin Corey Ballentine	Released Released
9/20	WR	Jeff Cotton Jr.	Released
9/20		Steven Parker	Released
		Andre Baccellia Andre Baccellia	Signed to practice squad Elevated from practice squad to active roster
9/24		Jace Whittaker	Elevated from practice squad to active roster
9/27		Jesse Luketa	Signed to the active roster
9/27 9/29		Deionte Thompson Chris Banjo	Released Signed to practice squad
10/1	WR	Andre Baccellia	Elevated from practice squad to active roster
10/1		Chris Banjo	Elevated from practice squad to active roster
10/4 10/4		Billy Price Andy Isabella	Signed from LV's practice squad to active roster Released
10/4	QB	Jarrett Guarantano	Released
10/4	K	Matt Ammendola	Signed to practice squad

CARDINALS PARTICIPATION



					21	122 REGIII	AR SFASO	N ARIZON	A CARDII	ΝΔΙς ΡΙΔΥ	FR PARTI	CIPATION									
	1	2	3	4	5	6	7	8	9	10	11	12	13	14	15	16	17		20)22	
DIAVEDE	KC 0/11	@ LV	LAR	@ CAR	PHI	@ SEA	NO 10/20	@ MIN	SEA 11/6	@ LAR	SF 11/21	11/27	NE	@ DEN	TB	@ ATL	@ SF	CD	<u> </u>	DND	
PLAYERS Zach Allen	9/11 DT	9/18 DT	9/25 DT	10/2 DT	10/9	10/16	10/20	10/30	11/6	11/13	11/21	11/2/	12/12	12/18	12/25	1/1	1/8	GP 4	GS 4	DNP 0	IN 0
Stephen Anderson	Р.	Р.	Р.	Р.	_	_	-	_	_	_	-	-	-	_			_	4	0	0	0
Andre Baccellia	P	P	P	P	-	-	-	-	-	-	-	-	-	-	-	-	-	4	0	0	0
Budda Baker	S	S	S	S	-	-	-	-	-	-	-	-	-	-	-	-	-	4	4	0	0
Corey Ballentine	PS	PS	-	-	-	-	-	-	-	-	-	-	-	-	-	-	-	0	0	0	0
Chris Banjo Kelvin Beachum	- RT	- RT	RT	P RT	-	-	-	-	-	-	-	-	-	-	-	-	-	1 4	0 4	0 0	0
Eno Benjamin	R I	R I	R I	R I	-	-	-	-	-	-	-	-	-	-		-	-	4	0	0	0
Stanley Berryhill	-	-	PS .	PS	-	-	-	-	-	-	-	-	-	-	-	-	-	0	0	0	0
C.J. Board	-	-	PS	PS	-	-	-	-	-	-	-	-	-	-	-	-	-	0	0	0	0
Victor Bolden Jr.	PS	PS/IR	-	-	-	-	-	-	-	-	-	-	-	-	-	-	-	0	0	0	0
Aaron Brewer	Р	Р	P	Р	-	-	-	-	-	-	-	-	-	-	-	-	-	4	0	0	0
Andrew Brown	-	PS	PS	PS	-	-	-	-	-	-	-	-	-	-	-	-	-	0	0	0	0
Zaven Collins James Conner	ILB RB	ILB RB	ILB RB	ILB RB	-	-	-		-	-		-	-	-		-	-	4	4	0 0	0
Jeff Cotton Jr.	-	PS	-	-														0	0	0	0
Tae Daley	IR	-	-	-	-	-	-	-	-	-	-	-	-	-	-	-	-	0	0	0	0
Victor Dimukeje	P	Р	Р	Р	-	-	-	-	-	-	-	-	-	-	-	-	-	4	0	0	0
Michael Dogbe	DE	Р	P	DE	-	-	-	-	-	-	-	-	-	-	-	-	-	4	2	0	0
Greg Dortch	WR	WR	P	P	-	-	-	-	-	-	-	-	-	-	-	-	-	4	2	0	0
Zach Ertz	TE P	TE	TE	TE P	-	-	-	-	-	-	-	-	-	-	-	-	-	4	4 0	0 0	0
Leki Fotu Max Garcia	P P	P P	P P	P P	-	-	-	-	-	-	-	-	-	-	-	-	-	4	0	0	0
Dennis Gardeck	P	OLB	P	P	-	-	-	-	-	-	-	-	-	-	-	-	-	4	1	0	0
Markus Golden	OLB	OLB	OLB	OLB	-	-	-	-	-	-	-	-	-	-	-	-	-	4	4	0	0
A.J. Green	WR	WR	WR	IAJ	-	-	-	-	-	-	-	-	-	-	-	-	-	3	3	0	1
Jarrett Guarantano	PS	PS	PS	PS	-	-	-	-	-	-	-	-	-	-	-	-	-	0	0	0	0
Nate Hairston	-	-	PS	PS	-	-	-	-	-	-	-	-	-	-	-	-	-	0	0	0	0
Antonio Hamilton	NFIN	NFIN	NFIN	NFIN	-	-	-	-	-	-	-	-	-	-	-	-	-	0	0	0	0
Sean Harlow Marquis Hayes	C IR	P IR	P IR	P IR	-	-	-	-	-	-	-	-	-	-	-	-	-	4 0	0	0	0
Marquis Hayes Will Hernandez	RG	RG	RG	RG	-	-	-	-	-	-	-	-	-	-	-	-	-	4	4	0	0
DeAndre Hopkins	SUS	SUS	SUS	SUS	_	_	-	_	_	_	-	-	-	_			_	0	0	0	0
Rodney Hudson	С	С	С	C	-	-	-	-	-	-	-	-	-	-	-	-	-	4	4	0	0
D.J. Humphries	LT	LT	LT	LT	-	-	-	-	-	-	-	-	-	-	-	-	-	4	4	0	0
Keaontay Ingram	IA	IA	IA	IA	-	-	-	-	-	-	-	-	-	-	-	-	-	0	0	0	4
Andy Isabella	P	IAJ	P	Р	-	-	-	-	-	-	-	-	-	-	-	-	-	3	0	0	1
Danny Isidora	PS	PS	PS	PS	-	-	-	-	-	-	-	-	-	-	-	-	-	0	0	0	0
Josh Jones Manny Jones	P PS	P PS	P PS	P PS	-	-	-	-	-	-	-	-	-	-	-	-	-	4 0	0	0 0	0 0
Manny Jones Devon Kennard	<i>PS</i> P	<u>Р</u> S Р	PS P	PS P														4	0	0	0
Rashard Lawrence	NT	NT	NT	IAJ	-	-	-	-	-	-	-	-	-	-	-	-	-	3	3	0	1
Jonathan Ledbetter	P	IA	IA	P	-	-	-	-	-	-	-	-	-	-	-	-	-	2	0	0	2
Andy Lee	P	Р	Р	Р	-	-	-	-	-	-	-	-	-	-	-	-	-	4	0	0	0
Jesse Luketa	PS	PS	PS	IA	-	-			-	-	-	-	-	-	-	-	-	0	0	0	1
Koda Martin	-	PS	-	-	-	-	-	-	-	-	-	-	-	-	-	-	-	0	0	0	0
Christian Matthew	P	P	IA TE	Р ТЕ	-	-	-	-	-	-	-	-	-	-	-	-	-	3	0	0	1
Trey McBride Colt McCoy	IA IR	P IR	TE IR	IE IR	-	-	-	-	-	-	-	-	-	-	-	-	-	3 0	2 0	0	1 0
Trace McSorley	P	DNP	DNP	DNP	-	-	-	-	-	-	-	-	-	-		-	-	1	0	3	0
Josh Miles	IR.	IR	IR	IR	-	-	-	-	-	-	-	-	-	-	-	-	-	0	0	0	0
Rondale Moore	IAJ	IAJ	IAJ	WR	-	-	-	-	-	-	-	-	-	-	-	-	-	1	1	0	3
Trayvon Mullen Jr.	IAJ	IAJ	Р	Р	-	-	-	-	-	-	-	-	-	-	-	-	-	2	0	0	2
Byron Murphy Jr.	СВ	СВ	СВ	СВ	-	-	-	-	-	-	-	-	-	-	-	-	-	4	4	0	0
Kyler Murray	QB	QB	QB	QB	-	-	-	-	-	-	-	-	-	-	-	-	-	4	4	0	0
Ben Niemann	P	P	Р	ILB	-	-	-	-	-	-	-	-	-	-	-	-	-	4	1	0	0
Steven Parker Matt Prater	<i>PS</i> P	<i>PS</i> P	- Р	- Р	-	-	-	-	-	-	-	-	-	-	-	-	-	0	0	0 0	0
Matt Prater Justin Pugh	P IAJ	LG	LG	LG	-	-	-	-	-	-	-	-	-	-	-	-	-	4 3	3	0	1
Myjai Sanders	IA.	IA	IA	IA	-	-	-	-	-	-	-	-	-	-	-	-	-	0	0	0	4
Bernhard Seikovits	IPP	IPP	IPP	IPP	-	-	-	-	-	-	-	-	-	-	-	-	-	0	0	0	0
Isaiah Simmons	ILB	Р	Р	ILB	-	-	-	-	-	-	-	-	-	-	-	-	-	4	2	0	0
Lachavious Simmons	-	-	PS	PS	-	-	-	-	-	-	-	-	-	-	-	-	-	0	0	0	0
Lecitus Smith	P	IA	IA	IA	-	-	-	-	-	-	-	-	-	-	-	-	-	1	0	0	3
Cameron Thomas	P	P	P	P	-	-	-	-	-	-	-	-	-	-	-	-	-	4	0	0	0
Josh Thomas	PS D	PS	PS	PS -	-	-	-	-	-	-	-	-	-	-	-	-	-	0	0	0	0
Deionte Thompson Jalen Thompson	P S	P S	P S	S		-	-	-		-	-	-	-	-	-	-	-	3 4	4	0	0
Badara Traore	s PS	S PS	S PS	S PS	-	-	-	-	-	-	-	-	-	-	-	-	-	0	0	0	0
Ezekiel Turner	P	P	IAJ	IAJ	-	-	-	-	-	-	-	-	-	-	-	-	-	2	0	0	2
Tanner Vallejo	P	ILB	P	P	-	-	-	-	-	-	-	-	-	-	-	-	-	4	1	0	0
Nick Vigil	LB	Р	ILB	Р	-	-	-	-	-	-	-	-	-	-	-	-	-	4	2	0	0
Jonathan Ward	Р	Р	Р	Р	-	-	-	-	-	-	-	-	-	-	-	-	-	4	0	0	0
Charles Washington	IR	IR	IR	IR	-	-	-	-	-	-	-	-	-	-	-	-	-	0	0	0	0
J.J. Watt	IAJ	DE	DE	DE	-	-		-	-	-	-	-		-	-		-	3	3	0	1
Antoine Wesley	IR D	IR	IR DB	IR DC	-	-	-	-	-	-	-	-	-	-	-	-	-	0	0	0	0
Jace Whittaker James Wiggins	P PS	P -	DB -	PS -	-	-	-	-	-	-	-	-	-	-	-	-	-	3 0	1 0	0 0	0
Darrel Williams	P3 P	- P	- P	- P	-	-	-	-	-	-	-	-	-	-	-	-	-	4	0	0	0
Maxx Williams	P	r P	P	P	-	-	-	-	-	-	-	-		-		-	-	4	0	0	0
Marco Wilson	СВ	СВ	СВ	СВ	-	-	-	-	-	-	-	-	-	-	-	-	-	4	4	0	0
Javon Wims	-	PS	PS	PS	-	-	-	-	-	-	-	-	-	-	-	-	-	0	0	0	0
Antwaun Woods	PS	PS	PS	PS	-	-	-	-	-	-	-	-	-	-	-	-	-	0	0	0	0
Chandler Wooten	PS	PS	PS	PS	-	-	-	-	-	-	-	-	-	-	-	-	-	0	0	0	0
LEGEND:																					

Position=Started, P=Played, IA=On Inactive List, IAJ=Inactive/Injured, DNP=Did Not Play, PS=Practice Squad, IR=Injured Reserve, IPP=International Player Pathway/PS Exemption, SUS=Reserve/Suspension, NFIN=Non-Football Injury, PS/IR=Practice Squad/Injured Reserve, -=With Other Team/Not on Roster



CARDINALS STARTERS AND INACTIVES

	OFFENSE											
DATE	OPPONENT	WR	LT	LG	С	RG	RT	TE	QB	RB		
9/11	Kansas City	A. Green/ G. Dortch/ M. Brown	D. Humphries	S. Harlow	R. Hudson	W. Hernandez	K. Beachum	Z. Ertz	K. Murray	J. Conner		
9/18	at Las Vegas	A. Green/ G. Dortch/ M. Brown	D. Humphries	J. Pugh	R. Hudson	W. Hernandez	K. Beachum	Z. Ertz	K. Murray	J. Conner		
9/25	L.A. Rams	A. Green/ M. Brown	D. Humphries	J. Pugh	R. Hudson	W. Hernandez	K. Beachum	T. McBride/ Z. Ertz	K. Murray	J. Conner		
10/2	at Carolina	R. Moore/ M. Brown	D. Humphries	J. Pugh	R. Hudson	W. Hernandez	K. Beachum	T. McBride/ Z. Ertz	K. Murray	J. Conner		
10/9	Philadelphia											
10/16	at Seattle											
10/20	New Orleans											
10/30	at Minnesota											
11/6	Seattle											
11/13	at L.A. Rams											
11/21	San Francisco											
11/27	L.A. Chargers											
12/12	New England											
12/18	at Denver											
12/25	Tampa Bay											
1/1	at Atlanta											
1/8	at San Francisco											

DATE	OPPONENT	DE	NT	DT	ILB	ILB	OLB	СВ	S	DB
9/11	Kansas City	M. Dogbe	R. Lawrence	Z. Allen	N. Vigil	Z. Collins/ I. Simmons	M. Golden	B. Murphy Jr./ M. Wilson	J. Thompson/ B. Baker	
9/18	at Las Vegas	J. Watt	R. Lawrence	Z. Allen	T. Vallejo	Z. Collins	M. Golden/ D. Gardeck	B. Murphy Jr./ M. Wilson	J. Thompson/ B. Baker	
9/25	L.A. Rams	J. Watt	R. Lawrence	Z. Allen	N. Vigil	Z. Collins	M. Golden	B. Murphy Jr./ M. Wilson	J. Thompson/ B. Baker	J. Whittaker
10/2	at Carolina	J. Watt	M. Dogbe	Z. Allen	B. Niemann	Z. Collins/ I. Simmons	M. Golden	B. Murphy Jr./ M. Wilson	J. Thompson/ B. Baker	
10/9	Philadelphia									
10/16	at Seattle									
10/20	New Orleans									
10/30	at Minnesota									
11/6	Seattle									
11/13	at L.A. Rams									
11/21	San Francisco									
11/27	L.A. Chargers									
12/12	New England									
12/18	at Denver									
12/25	Tampa Bay									
1/1	at Atlanta									
1/8	at San Francisco									

2022 REGULAR SEASON INACTIVES

DATE	OPPONENT	1	2	3	4	5	6	7
09/11	Kansas City	RB Keaontay Ingram	TE Trey McBride	WR Rondale Moore	CB Trayvon Mullen Jr.	OL Justin Pugh	LB Myjai Sanders	DL J.J. Watt
09/18	at Las Vegas	RB Keaontay Ingram	WR Andy Isabella	DL Jonathan Ledbetter	WR Rondale Moore	CB Trayvon Mullen Jr.	LB Myjai Sanders	OL Lecitus Smith
09/25	L.A. Rams	RB Keaontay Ingram	DL Jonathan Ledbetter	CB Christian Matthew	WR Rondale Moore	LB Myjai Sanders	OL Lecitus Smith	LB Ezekiel Turner
10/02	at Carolina	WR A.J. Green	RB Keaontay Ingram	DL Rashard Lawrence	LB Jesse Luketa	LB Myjai Sanders	OL Lecitus Smith	LB Ezekiel Turner
10/09	Philadelphia							
10/16	at Seattle							
10/20	New Orleans							
10/30	at Minnesota							
11/06	Seattle							
11/13	at L.A. Rams							
11/21	San Francisco							
11/27	L.A. Chargers							
12/12	New England							
12/18	at Denver							
12/25	Tampa Bay							
01/01	at Atlanta							
01/08	at San Francisco							

CARDINALS ROSTER BY POSITION

NO.	NAME	POS.	нт.	WT.	AGE	EXP.	COLLEGE	HOMETOWN	HOW ACQ.
					QUART	ΓERBAC	:KS (2)		
1	Murray, Kyler	QB	5-10	207	25	4	Oklahoma	Allen, TX	D1-19
19	McSorley, Trace	QB	6-0	202	27	3	Penn State	Ashburn, VA	FA-21
					RUNNI	NG BA	CKS (5)		
6	Conner, James	RB	6-1	233	27	6	Pittsburgh	Erie, PA	UFA-21 (Pit)
24	Williams, Darrel	RB	5-11	219	27	5	LSU	Marrero, La.	FA-22
26	Benjamin, Eno	RB	5-9	207	23	2	Arizona State	Wylie, TX	D7-20
29	Ward, Jonathan	RB	6-0	202	25	3	Central Michigan	Kankakee, IL	FA-20
30	Ingram, Keaontay	RB	6-0	221	22	R	USC	Carthage, TX	D6-22
30	ingram, redontar				WIDE F			cartilage, 17	50 22
2	Dunium Manautina	WR	5-9	180	25	4		Halloward Fl	TD 22 (Dal)
2	Brown, Marquise	WR	5-7	181	22	2	Oklahoma Purdue	Hollywood, FL	TR-22 (Bal)
4	Moore, Rondale	WR	5-7 6-4	210	34	12		New Albany, IN	D2-21
18	Green, A.J.	WR	5-7	175	24	3	Georgia	Summerville, SC	UFA-21 (Cin)
83	Dortch, Greg	VVIN	5-7	1/5			Wake Forest	Richmond, VA	FA-21
						IT ENDS			
85	McBride, Trey	TE	6-4	246	22	R	Colorado State	Fort Morgan, CO	D2-22
86	Ertz, Zach	TE	6-5	250	31	10	Stanford	Danville, CA	TR-21 (Phi)
87	Williams, Maxx	TE	6-4	252	28	8	Minnesota	Waconia, MN	UFA-19 (Bal)
89	Anderson, Stephen	TE	6-3	230	29	5	California	San Jose, CA	UFA-22 (LAC)
					OFFENS	SIVE LIN	VE (10)		
53	Price, Billy	OL	6-4	310	27	5	Ohio State	Austintown, Ohio	FA-22
54	Smith, Lecitus	OL	6-3	314	24	R	Virginia Tech	Fitzgerald, GA	D6-22
61	Hudson, Rodney	OL	6-2	315	33	12	Florida State	Mobile, AL	TR-21 (LV)
64	Harlow, Sean	OL	6-4	303	27	2	Oregon State	San Clemente, CA	FA-21
67	Pugh, Justin	OL	6-5	311	32	10	Syracuse	Holland, PA	UFA-18 (NYG)
68	Beachum, Kelvin	OL	6-3	308	33	11	SMU	Mexia, TX	FA-20
74	Humphries, D.J.	OL	6-5	307	28	7	Florida	Union, SC	D1-15
75	Garcia, Max	OL	6-4	309	30	8	Florida	Norcross, GA	FA-22
76	Hernandez, Will	G	6-3	332	27	5	UTEP	Las Vegas, NV	UFA-22 (NYG)
79	Jones, Josh	OL	6-7	310	25	3	Houston	Richmond, TX	D3-20
, ,	301103, 30311		0.	010				Memmona, 17	D3 20
•	6	LD	C 1	220		ACKER!		01.11.146	54.20
9	Simmons, Isaiah	LB	6-4	238	24	3	Clemson	Olathe, KS	D1-20
25	Collins, Zaven	LB	6-4	260	23	2	Tulsa	Hominy, OK	D1-21
41	Sanders, Myjai	LB	6-5	248	24	R	Cincinnati	Jacksonville, FL	D3-22
42	Kennard, Devon	LB	6-3	256	31	9	USC	Phoenix, AZ	FA-20
43	Luketa, Jesse	LB	6-3	253	23	R	Penn State	Ottawa, Ontario	D7-22
44	Golden, Markus	LB	6-3	260	31	8	Missouri	St. Louis, MO	TR-20 (NYG)
45	Gardeck, Dennis	LB	6-0	232	28	5	Sioux Falls	Lake in the Hills, IL	FA-18
47	Turner, Ezekiel	LB	6-2	214	26	5	Washington	Pasadena, MD	FA-18
51	Vallejo, Tanner	LB	6-1	230	27	6	Boise State	Penn Valley, CA	FA-19
52	Dimukeje, Victor	LB	6-2	262	22	2	Duke	Baltimore, MD	D6a-21
56	Niemann, Ben	LB	6-2	235	27	5	lowa	Sycamore, IL	FA-22
59	Vigil, Nick	LB	6-2	235	29	7	Utah State	Plain City, UT	UFA-22 (Min)
97	Thomas, Cameron	LB	6-4	267	22	R	San Diego State	Carlsbad, CA	D3-22
					DEFENS	IVE BA	CKS (6)		
3	Baker, Budda	S	5-10	195	26	6	Washington	Bellevue, WA	D2-17
7	Murphy Jr., Byron	СВ	5-11	190	24	4	Washington	Scottsdale, AZ	D2a-19
20	Wilson, Marco	СВ	6-0	191	23	2	Florida	Fort Lauderdale, FL	D4-21
21	Mullen Jr., Trayvon	СВ	6-2	200	25	4	Clemson	Fort Lauderdale, Fla.	TR - 22 (LV)
34	Thompson, Jalen	S	5-11	190	24	4	Washington State	Downey, CA	SD5-19
35	Matthew, Christian	СВ	6-2	195	25	R	Valdosta State	Columbus, GA	D7-22
33	Watthew, Christian	-						columbus, art	<i>57 22</i>
00	Laurence Backand	DI	6.3	200		SIVE LI		14	D41- 20
90	Lawrence, Rashard	DL	6-2	308	24	3	LSU	Monroe, LA	D4b-20
91	Dogbe, Michael	DL	6-3	280	26 25	4	Temple	Morris Plains, NJ	D7b-19
93	Ledbetter, Jonathan	DL	6-4	282	25 25	1	Georgia	Tucker, GA	FA-21
94	Allen, Zach	DL	6-5	285	25	4	Boston College	New Canaan, CT	D3-19
95	Fotu, Leki	DL	6-5	335	24	3	Utah	West Valley City, UT	D4a-20
99	Watt, J.J.	DL	6-5	288	33	12	Wisconsin	Pewaukee, WI	FA-21
					SPEC	CIALISTS	5 (3)		
5	Prater, Matt	K	5-10	201	38	16	Central Florida	Estero, FL	UFA-21 (Det)
14	Lee, Andy	Р	6-1	185	40	19	Pittsburgh	Westminster, SC	FA-17
46	Brewer, Aaron	LS	6-5	232	32	11	San Diego State	Fullerton, CA	FA-16



CARDINALS HOW THEY WERE BUILT

YEAR	DRAFTEES (22)	FREE AGENTS (23)	TRADES (5)	PRACTICE SQUAD (1)	SUP. DRAFT (1)
2015	OL D.J. Humphries (1)				
2016		LS Aaron Brewer (FA-16)			
2017	S Budda Baker (2)	P Andy Lee (FA-17)			
2018		LB Dennis Gardeck (FA-18)			
		OL Justin Pugh (UFA-18 NYG)			
		LB Ezekiel Turner (FA-18)			
2019	QB Kyler Murray (1)	LB Tanner Vallejo (FA-19)			S Jalen Thompson (SD5-19)
	CB Byron Murphy Jr. (2)	TE Maxx Williams (UFA-19 Bal)			
	DL Zach Allen (3)				
	DL Michael Dogbe (7)				
2020	LB Isaiah Simmons (1)	OL Kelvin Beachum (FA-20)	LB Markus Golden (TR-20 NYG)		
	OL Josh Jones (3)	LB Devon Kennard (FA-20)			
	DL Leki Fotu (4)	RB Jonathan Ward (FA-20)			
	DL Rashard Lawrence (4)				
	RB Eno Benjamin (7)				
2021	LB Zaven Collins (1)	RB James Conner (UFA-21 Pit)	TE Zach Ertz (TR-21 Phi)		
	WR Rondale Moore (2)	WR Greg Dortch (FA-21)	OL Rodney Hudson (TR-21 LV)		
	CB Marco Wilson (4)	WR A.J. Green (UFA-21 Cin)			
	LB Victor Dimukeje (6a)	OL Sean Harlow (FA-21)			
		DL Jonathan Ledbetter (FA-21)			
		QB Trace McSorley (FA-21)			
		K Matt Prater (UFA-21 Det)			
		DL J.J. Watt (FA-21)			
2022	TE Trey McBride (2)	TE Stephen Anderson (UFA-22 LAC)	WR Marquise Brown (TR-22 Bal)	OL Max Garcia (FA-22)	
	LB Myjai Sanders (3)	G Will Hernandez (UFA-22 NYG)	CB Trayvon Mullen Jr. (TR - 22 LV)		
	LB Cameron Thomas (3)	LB Ben Niemann (FA-22)			
	RB Keaontay Ingram (6)	LB Nick Vigil (UFA-22 Min)			
	OL Lecitus Smith (6)	RB Darrel Williams (FA-22)			
	CB Christian Matthew (7a)				
	LB Jesse Luketa (7b)				

CARDINALS DEPTH CHART



(As of October 4, 2022)

As Prepared by Team's Media Relations Department

		As Prep	area D	y Team's Media Relations Di OFFENSE	еранитети	
WR	18 A.J. Green					
LT	74 D.J. Humphries	79 Josh Jones				
LG	67 Justin Pugh	75 Max Garcia		54 Lecitus Smith		
С	61 Rodney Hudson	64 Sean Harlow		53 Billy Price		
RG	76 Will Hernandez	75 Max Garcia				
RT	68 Kelvin Beachum	79 Josh Jones				
TE	86 Zach Ertz	87 Maxx Williams		85 Trey McBride	89 Stephen Anderson	
WR	2 Marquise Brown	83 Greg Dortch				
WR	4 Rondale Moore					
QB	1 Kyler Murray	19 Trace McSorley				
RB	6 James Conner	26 Eno Benjamin	-or-	24 Darrel Williams	29 Jonathan Ward	30 Keaontay Ingram
				DEFENSE		
DE	99 J.J. Watt	91 Michael Dogbe				
NT	90 Rashard Lawrence	95 Leki Fotu				
DT	94 Zach Allen	93 Jonathan Ledbetter				
OLB	45 Dennis Gardeck	52 Victor Dimukeje		41 Myjai Sanders	43 Jesse Luketa	
ILB	9 Isaiah Simmons	47 Ezekiel Turner	-or-	51 Tanner Vallejo		
ILB	25 Zaven Collins	59 Nick Vigil		56 Ben Niemann		
OLB	44 Markus Golden	42 Devon Kennard		97 Cameron Thomas		
СВ	7 Byron Murphy Jr.	21 Trayvon Mullen Jr.				
СВ	20 Marco Wilson	35 Christian Matthew				
S	34 Jalen Thompson					
S	3 Budda Baker					
				SPECIALISTS		
К	5 Matt Prater					
Р	14 Andy Lee					
LS	46 Aaron Brewer					
н	14 Andy Lee					
KR	26 Eno Benjamin	29 Jonathan Ward				
PR	83 Greg Dortch	4 Rondale Moore				
			D	RONLINCIATION GLUDE		

PRONUNCIATION GUIDE

Victor Dimukeje	dee-moo-KAY-gee	Jesse Luketa	loo-KETT-uh
Michael Dogbe	DOG-bee	Myjai Sanders	MY-jay
Leki Fotu	LECK-ee / FOH-too	Lecitus Smith	luh-SEET-us
Devon Kennard	duh-VONN / ken-ARD	Tanner Vallejo	vuh-LAY-ho

NOTE: Rookies are underlined



CARDINALS ALPHABETICAL ROSTER

NO.	NAME	POS	нт	WT	DOB	EXP	COLLEGE	HOMETOWN	HOW ACQ
94	Allen, Zach	DL	6-5	285	8/20/1997	4	Boston College	New Canaan, CT	D3-19
89	Anderson, Stephen	TE	6-3	230	1/30/1993	5	California	San Jose, CA	UFA-22 (LAC)
3	Baker, Budda	S	5-10	195	1/10/1996	6	Washington	Bellevue, WA	D2-17
68	Beachum, Kelvin	OL	6-3	308	6/8/1989	11	SMU	Mexia, TX	FA-20
26	Benjamin, Eno	RB	5-9	207	4/13/1999	2	Arizona State	Wylie, TX	D7-20
46	Brewer, Aaron	LS	6-5	232	7/5/1990	11	San Diego State	Fullerton, CA	FA-16
2 25	Brown, Marquise Collins, Zaven	WR LB	5-9 6-4	180 260	6/4/1997 5/19/1999	4 2	Oklahoma Tulsa	Hollywood, FL Hominy, OK	TR-22 (Bal) D1-21
6	Conner, James	RB	6-1	233	5/5/1995	6	Pittsburgh	Erie, PA	UFA-21 (Pit)
52	Dimukeje, Victor	LB	6-2	262	11/18/1999	2	Duke	Baltimore, MD	D6a-21
91	Dogbe, Michael	DL	6-3	280	5/5/1996	4	Temple	Morris Plains, NJ	D7b-19
83	Dortch, Greg	WR	5-7	175	5/29/1998	3	Wake Forest	Richmond, VA	FA-21
86	Ertz, Zach	TE	6-5	250	11/10/1990	10	Stanford	Danville, CA	TR-21 (Phi)
95	Fotu, Leki	DL	6-5	335	8/23/1998	3	Utah	West Valley City, UT	D4a-20
75	Garcia, Max	OL	6-4	309	11/9/1991	8	Florida	Norcross, GA	FA-22
45	Gardeck, Dennis	LB	6-0	232	8/9/1994	5	Sioux Falls	Lake in the Hills, IL	FA-18
44	Golden, Markus	LB	6-3	260	3/13/1991	8	Missouri	St. Louis, MO	TR-20 (NYG)
18 64	Green, A.J. Harlow, Sean	WR OL	6-4 6-4	210 303	7/31/1988 3/28/1995	12 2	Georgia Oregon State	Summerville, SC San Clemente, CA	UFA-21 (Cin) FA-21
76	Hernandez, Will	G	6-3	332	9/2/1995	5	UTEP	Las Vegas, NV	UFA-22 (NYG)
61	Hudson, Rodney	OL	6-2	315	7/12/1989	12	Florida State	Mobile, AL	TR-21 (LV)
74	Humphries, D.J.	OL	6-5	307	12/28/1993	7	Florida	Union, SC	D1-15
30	Ingram, Keaontay	RB	6-0	221	10/26/1999	R	USC	Carthage, TX	D6-22
79	Jones, Josh	OL	6-7	310	6/21/1997	3	Houston	Richmond, TX	D3-20
42	Kennard, Devon	LB	6-3	256	6/24/1991	9	USC	Phoenix, AZ	FA-20
90	Lawrence, Rashard	DL	6-2	308	8/27/1998	3	LSU	Monroe, LA	D4b-20
93	Ledbetter, Jonathan	DL	6-4	282	9/12/1997	1	Georgia	Tucker, GA	FA-21
14	Lee, Andy	Р	6-1	185	8/11/1982	19	Pittsburgh	Westminster, SC	FA-17
43 35	Luketa, Jesse Matthew, Christian	LB CB	6-3 6-2	253 195	1/15/1999 10/26/1996	R R	Penn State Valdosta State	Ottawa, Ontario Columbus, GA	D7-22 D7-22
85	McBride, Trey	TE	6-4	246	11/22/1999	R	Colorado State	Fort Morgan, CO	D2-22
19	McSorley, Trace	QB	6-0	202	8/23/1995	3	Penn State	Ashburn, VA	FA-21
4	Moore, Rondale	WR	5-7	181	6/9/2000	2	Purdue	New Albany, IN	D2-21
21	Mullen Jr., Trayvon	CB	6-2	200	9/20/1997	4	Clemson	Fort Lauderdale, Fla.	TR - 22 (LV)
7	Murphy Jr., Byron	СВ	5-11	190	1/18/1998	4	Washington	Scottsdale, AZ	D2a-19
1	Murray, Kyler	QB	5-10	207	8/7/1997	4	Oklahoma	Allen, TX	D1-19
56	Niemann, Ben	LB	6-2	235	7/27/1995	5	lowa	Sycamore, IL	FA-22
5	Prater, Matt	K	5-10	201	8/10/1984	16	Central Florida	Estero, FL	UFA-21 (Det)
53	Price, Billy	OL	6-4	310	10/11/1994	5	Ohio State	Austintown, Ohio	FA-22
67 41	Pugh, Justin	OL LB	6-5 6-5	311 248	8/15/1990 7/12/1998	10 R	Syracuse Cincinnati	Holland, PA Jacksonville, FL	UFA-18 (NYG) D3-22
9	Sanders, Myjai Simmons, Isaiah	LB	6-4	238	7/12/1998	3	Clemson	Olathe, KS	D1-20
54	Smith, Lecitus	OL	6-3	314	7/13/1998	R	Virginia Tech	Fitzgerald, GA	D6-22
97	Thomas, Cameron	LB	6-4	267	7/1/2000	R	San Diego State	Carlsbad, CA	D3-22
34	Thompson, Jalen	S	5-11	190	7/18/1998	4	Washington State	Downey, CA	SD5-19
47	Turner, Ezekiel	LB	6-2	214	6/9/1996	5	Washington	Pasadena, MD	FA-18
51	Vallejo, Tanner	LB	6-1	230	12/16/1994	6	Boise State	Penn Valley, CA	FA-19
59	Vigil, Nick	LB	6-2	235	8/20/1993	7	Utah State	Plain City, UT	UFA-22 (Min)
29	Ward, Jonathan	RB	6-0	202	9/30/1997	3	Central Michigan	Kankakee, IL	FA-20
99	Watt, J.J.	DL	6-5	288	3/22/1989	12	Wisconsin	Pewaukee, WI	FA-21
24 87	Williams, Darrel Williams, Maxx	RB TE	5-11 6-4	219 252	4/15/1995 4/12/1994	5 8	LSU Minnesota	Marrero, La. Waconia. MN	FA-22 UFA-19 (Bal)
20	Wilson, Marco	CB	6-0	191	3/3/1999	2	Florida	Fort Lauderdale, FL	D4-21
		CD	0 0	131	3/3/1333	-	Tionau	r or e Educationic, r E	5-721
-	Reserve (7)	_	<i>c</i> 1	201	10/0/1000	В	Minerie in Tarek	Managa Babina GA	FA 22
48 72	Daley, Tae Ford, Cody	S OL	6-1 6-3	201 329	10/8/1998 12/28/1996	R 4	Virginia Tech Oklahoma	Warner Robins, GA Pineville, LA	FA-22 TR-22 (Buf)
72 78	Hayes, Marquis	OL	6-5	318	2/14/1999	R	Oklahoma	St. Louis, MO	D7-22
12	McCoy, Colt	QB	6-1	212	9/5/1986	13	Texas	Hobbs, NM	UFA-21 (NYG)
66	Miles, Josh	OL	6-5	325	1/4/1996	3	Morgan State	Baltimore, MD	D7a-19 ` ´
28	Washington, Charles	S	5-10	192	3/10/1993	6	Fresno State	Inglewood, CA	WV-19 (Det)
13	Wesley, Antoine	WR	6-4	206	10/22/1997	2	Texas Tech	Cibolo, TX	FA-21
Practice	Squad (16)								
15	Ammendola, Matt	K	5-9	195	12/11/1996	2	Oklahoma State	Lansdale, Penn.	FA-22
82	Baccellia, Andre	WR	5-10	175	1/7/1997	1	Washington	Thousand Oaks, CA	FA-21
31	Banjo, Chris	S	5-10	207	2/26/1990	10	SMU	Sugar Land, TX	FA-22
38	Berryhill, Stanley	WR	5-9	182	6/9/1998	R	Arizona	Tucson, Ariz.	FA - '22
81	Board, C.J.	WR	6-1 6-3	181	12/12/1993	5	Tennessee-Chattanooga	Clarksville, Tenn.	FA 22
71 27	Brown, Andrew Hairston, Nate	DL CB	6-3 6-0	290 185	12/30/1995 6/30/1994	5 5	Virginia Temple	Chesapeake, Va. Frederick, MD	FA-'22 FA '22
63	Isidora, Danny	OL	6-3	306	6/5/1994	6	Miami	Miami, FL	FA-21
96	Jones, Manny	DL	6-4	290	6/6/1999	R	Colorado State	Cartersville, GA	UDFA-22
73	Simmons, Lachavious	OL	6-5	319	9/12/1996	3	Tennessee State	Selma, Ala.	FA-22
32	Thomas, Josh	S	6-0	205	11/19/1996	2	Appalachian State	Montgomery, AL	
70	Traore, Badara	OL	6-7	327	3/12/1997	3	LSU	Boston, Mass.	UDFA-20
39	Whittaker, Jace	CB	5-11	185	7/16/1995	2	Arizona	Oceanside, CA	FA-20
84	Wims, Javon	WR	6-4	222	9/11/1994	5	Georgia	Carol City, Fla.	FA-'22
92	Woods, Antwaun	DL	6-1	307	1/3/1993	7	USC	Los Angeles, CA	FA-22
50	Wooten, Chandler	LB	6-3	232	4/25/1999	R	Auburn	Acworth, GA	UDFA-22
	ional Player Pathway/PS Exemption								
80	Seikovits, Bernhard	TE	6-5	262	7/24/1997	1	No College	Vienna, Austria	FA-21
Non-Foo	otball Injury (1)								
33	Hamilton, Antonio	СВ	6-0	195	1/24/1993	7	South Carolina State	Johnston, SC	FA-21
Reserve	/Suspension (1)								
10	Hopkins, DeAndre	WR	6-1	212	6/6/1992	10	Clemson	Central, SC	TR-20 (Hou)
								•	. ,

CARDINALS NUMERICAL ROSTER



NO.	NAME	POS	HT	WT	DOB	EXP	COLLEGE	HOW ACQ
1	Kyler Murray	QB	5-10	207	8/7/1997	4	Oklahoma	D1-19
2	Marquise Brown	WR	5-9	180	6/4/1997	4	Oklahoma	TR-22 (Bal)
}	Budda Baker	S	5-10	195	1/10/1996	6	Washington	D2-17
ļ	Rondale Moore	WR	5-7	181	6/9/2000	2	Purdue	D2-21
	Matt Prater	K	5-10	201	8/10/1984	16	Central Florida	UFA-21 (Det)
	James Conner	RB	6-1	233	5/5/1995	6	Pittsburgh	UFA-21 (Pit)
,	Byron Murphy Jr.	СВ	5-11	190	1/18/1998	4	Washington	D2a-19
)	Isaiah Simmons	LB	6-4	238	7/26/1998	3	Clemson	D1-20
4	Andy Lee	Р	6-1	185	8/11/1982	19	Pittsburgh	FA-17
L8	A.J. Green	WR	6-4	210	7/31/1988	12	Georgia	UFA-21 (Cin)
L9	Trace McSorley	QB	6-0	202	8/23/1995	3	Penn State	FA-21
20	Marco Wilson	СВ	6-0	191	3/3/1999	2	Florida	D4-21
21	Trayvon Mullen Jr.	СВ	6-2	200	9/20/1997	4	Clemson	TR - 22 (LV)
24	Darrel Williams	RB	5-11	219	4/15/1995	5	LSU	FA-22
:5	Zaven Collins	LB	6-4	260	5/19/1999	2	Tulsa	D1-21
6	Eno Benjamin	RB	5-9	207	4/13/1999	2	Arizona State	D7-20
.9	Jonathan Ward	RB	6-0	202	9/30/1997	3	Central Michigan	FA-20
30	Keaontay Ingram	RB	6-0	221	10/26/1999	R	USC	D6-22
34	Jalen Thompson	S	5-11	190	7/18/1998	4	Washington State	SD5-19
35	Christian Matthew	СВ	6-2	195	10/26/1996	R	Valdosta State	D7-22
ļ1	Myjai Sanders	LB	6-5	248	7/12/1998	R	Cincinnati	D3-22
12	Devon Kennard	LB	6-3	256	6/24/1991	9	USC	FA-20
13	Jesse Luketa	LB	6-3	253	1/15/1999	R	Penn State	D7-22
+3 14	Markus Golden	LB	6-3	260	3/13/1991	8	Missouri	TR-20 (NYG)
		LB				5	Sioux Falls	• •
15 16	Dennis Gardeck Aaron Brewer	LS	6-0 6-5	232 232	8/9/1994 7/5/1990	11		FA-18
46 47							San Diego State	FA-16
17	Ezekiel Turner	LB	6-2	214	6/9/1996	5	Washington	FA-18
51	Tanner Vallejo	LB	6-1	230	12/16/1994	6	Boise State	FA-19
52	Victor Dimukeje	LB	6-2	262	11/18/1999	2	Duke	D6a-21
53	Billy Price	OL	6-4	310	10/11/1994	5	Ohio State	FA-22
54	Lecitus Smith	OL	6-3	314	7/13/1998	R	Virginia Tech	D6-22
56	Ben Niemann	LB	6-2	235	7/27/1995	5	lowa	FA-22
59	Nick Vigil	LB	6-2	235	8/20/1993	7	Utah State	UFA-22 (Min)
61	Rodney Hudson	OL	6-2	315	7/12/1989	12	Florida State	TR-21 (LV)
54	Sean Harlow	OL	6-4	303	3/28/1995	2	Oregon State	FA-21
67	Justin Pugh	OL	6-5	311	8/15/1990	10	Syracuse	UFA-18 (NYG)
58	Kelvin Beachum	OL	6-3	308	6/8/1989	11	SMU	FA-20
74	D.J. Humphries	OL	6-5	307	12/28/1993	7	Florida	D1-15
75	Max Garcia	OL	6-4	309	11/9/1991	8	Florida	FA-22
76	Will Hernandez	G	6-3	332	9/2/1995	5	UTEP	UFA-22 (NYG)
79	Josh Jones	OL	6-7	310	6/21/1997	3	Houston	D3-20
33	Greg Dortch	WR	5-7	175	5/29/1998	3	Wake Forest	FA-21
35	Trey McBride	TE	6-4	246	11/22/1999	R	Colorado State	D2-22
36	Zach Ertz	TE	6-5	250	11/10/1990	10	Stanford	TR-21 (Phi)
37	Maxx Williams	TE	6-4	252	4/12/1994	8	Minnesota	UFA-19 (Bal)
39	Stephen Anderson	TE	6-3	230	1/30/1993	5	California	UFA-22 (LAC)
90	Rashard Lawrence	DL	6-2	308	8/27/1998	3	LSU	D4b-20
91	Michael Dogbe	DL	6-3	280	5/5/1996	4	Temple	D7b-19
93	Jonathan Ledbetter	DL	6-4	282	9/12/1997	1	Georgia	FA-21
	Zach Allen	DL	6-5	285	8/20/1997	4	Boston College	D3-19
74								
	Leki Fotu	וח	p-5	445	X//3/144X	٠,	Uran	1)42-711
94 95 97	Leki Fotu Cameron Thomas	DL LB	6-5 6-4	335 267	8/23/1998 7/1/2000	3 R	Utah San Diego State	D4a-20 D3-22

COACHING STAFF

HEAD COACH: Kliff Kingsbury

ASSISTANTS:

Assistants: Jeff Rodgers (Asst. Head Coach/Special Teams Coordinator), Shawn Jefferson (Associate Head Coach/Wide Receivers), Vance Joseph (Defensive Coordinator), Sean Kugler (Run Game Coordinator/Offensive Line), Cam Turner (Co-Pass Game Coordinator/Quarterbacks), Spencer Whipple (Co-Pass Game Coordinator), Kenny Bell (Chief of Staff/Offensive Asst.), Mike Bercovici (Offensive Asst.), Ronald Booker (Defensive Asst.), Charlie Bullen (Outside Linebackers), Matt Burke (Defensive Line), Bill Davis (Linebackers), Devin Fitzsimmons (Asst. Special Teams), Rob Grosso (Defensive Quality Control), Steve Heiden (Tight Ends), Rusty McKinney (Defensive Asst.), Buddy Morris (Strength & Conditioning), Brian Natkin (Asst. Offensive Line), Mark Naylor (Asst. Strength and Conditioning), Marcus Robertson (Defensive Backs), James Saxon (Running Backs), Connor Senger (Bill Bidwill Fellowship/QBs), Greg Williams (Cornerbacks)



2022 NFL STANDINGS AND SCHEDULE

Bolded and Underlined Opponent - win Italics - Tie *Clinched Playoff Berth **Clinched Division Title ***Clinched First-Round Bye