

X Signed by Tampa Bay as a free agent on September 10, 2019.

ORIGINALLY ENTERED NFL:

X Originally entered the league as a college free agent with the New York Giants on May 6, 2016.

CAREER HIGHLIGHTS:

- X Spent time with the New York Giants from 2016-17 and with the Detroit Lions during the 2019 offseason.
- X Has played in 64 games, with 32 starts, totaling 154 tackles, six interceptions, 19 passes defensed, two forced fumbles, and one fumble recovery, while adding seven special teams tackles.
- X Tied a Buccaneers record with three interceptions in a win vs. Carolina (12/2/18). Became the third Tampa Bay player (four times) to record three interceptions in one game and only the second NFL player in seven seasons to do so.
- X Notched first career forced fumble at San Francisco (11/12/17).
- X Tallied a career-high in tackles (nine) vs. Philadelphia (11/6/16), while also recording his first career interception.
- X Recovered first career fumble against Baltimore (10/16/16).
- X Made first career start at Minnesota (10/3/16).



X Made NFL debut against Washington (9/25/16).

2020 HIGHLIGHTS:

X Played in a reserve role in Weeks 1-7.

- X Played in 14 games, starting the last 11, and recorded 45 tackles, including three for loss, one forced fumble, one interception and three passes defensed. Also added one special teams tackle.
- X Spent the 2019 offseason with the Detroit Lions.
- X Inactive at Carolina (9/12).
- X Made season debut playing on special teams, recording one tackle, vs. New York Giants (9/22).
- X Played on special teams in win at Los Angeles Rams (9/29).
- X Played in a reserve role at New Orleans (10/6).
- X Made first start of season vs. Carolina (10/13) and recorded five tackles. including one for loss.
- X Started at Tennessee (10/27), recording five tackles, one forced fumble (recovered by Buccaneers) and one pass defensed.
- X Collected five tackles in start at Seattle (11/3).
- X Registered three tackles in start vs. Arizona (11/10).

MOST INTER	CEPTIONS IN A SINGLE GAME (TEAM HISTORY)	
Name	Date-Opponent	INT
S Andrew Adams	12/2/18 vs. Carolina	3
CB Ronde Barber	12/23/02 vs. New Orleans	3
CB Ronde Barber	12/4/05 at New Orleans	3
CB Aqib Talib	10/4/09 at Washington	3

- X Notched seven tackles in start vs. New Orleans (11/17).
- X Recorded five tackles and one pass defensed in win at Atlanta (11/24).
- X Made one tackle in win at Jacksonville (12/1).
- X Tallied four tackles, including one for loss, in win vs. Indianapolis (12/8).
- X Posted his first interception of the season in win at Detroit (12/15).

- X Registered two tackles vs. Houston (12/21).
- X Collected seven tackles, including one for loss, vs. Atlanta (12/29).

COLLEGE/PERSONAL:

- X Played in 44 games with 33 starts at Connecticut, totaling 263 tackles, 15 passes defensed and nine interceptions.
- X A native of Fayetteville, Georgia, he played at Woodward Academy in College Park, Georgia.

ADAMS' CAREER STATISTICS ST INT **Fumbles Tackles** Tackles **Year Team** GP GS T S Sk Yds No Yds Lg TD PD FF FR Yds TSA 2016 N.Y. Giants 14 13 45 31 14 0.0 0.0 1 19 19 0 5 1 0 0 1 0 1 2017 N.Y. Giants 16 4 28 28 0 0.0 0.0 0 0 0 0 2 0 0 0 6 6 0 Tampa Bay 13 4 36 27 9 0.0 0.0 4 34 16 0 9 0 0 0 2 2 2018 0 2019 Tampa Bay 14 11 45 41 4 0.0 0.0 21 21 0 3 O O 2020 Tampa Bay 7 0 0 0 0.0 0 0 0 0 0 0 0 0.0 0 0 0 0 0 64 32 154 127 27 0.0 0.0 74 21 0 2 10 8 **NFL Totals** 19 0 0 **PLAYOFFS** ST INT **Tackles Fumbles** Tackles GP GS т S Sk Yds No Yds Lg TD PD FF FR Yds TSA **Year Team** N.Y. Giants 0 0 0 0 0 0 0 0 0 0 0 0 0 0 0 0 Postseason 0 0 0

ADAMS' GAME-BY-GAME STATISTICS

2020																		ST	
		TA	CKI	LES					IN.	ΓERC	EPT	IONS	3	FU	JMB	LES	TA	CKL	.ES
DATE	OPP	T	s	Α	TFL	SK Y	/DS	QH	NO	YDS	LG	TD	PD	FF	FR	YDS		S	<u>A</u>
Sept. 13	@NO	0	0	0	0	0.0	0.0	0	0	0	0	0	0	0	0	0	0	0	0
Sept. 20	CAR	0	0	0	0	0.0	0.0	0	0	0	0	0	0	0	0	0	0	0	0
Sept. 27	@DEN	0	0	0	0	0.0	0.0	0	0	0	0	0	0	0	0	0	0	0	0
Oct. 4	LAC	0	0	0	0	0.0	0.0	0	0	0	0	0	0	0	0	0	0	0	0
Oct. 8	@CHI	0	0	0	0	0.0	0.0	0	0	0	0	0	0	0	0	0	0	0	0
Oct. 18	GB	0	0	0	0	0.0	0.0	0	0	0	0	0	0	0	0	0	0	0	0
Oct. 25	@LV	0	0	0	0	0.0	0.0	0	0	0	0	0	0	0	0	0	0	0	0
Nov. 2	@NYG																		
Nov. 8	NO																		
Nov. 15	@CAR																		
Nov. 23	LAR																		
Nov. 29	KC																		
Dec. 13	MIN																		
Dec. 20	@ATL																		
Dec. 27	@DET																		
Jan. 3	ATL																		
TOTALS		0	0	0	0	0.0	0.0	0	0	0	0	0	0	0	0	0	0	0	0

2019																	ST	
		TA	CKL	.ES				IN.	TERC	EPT	ION	S	FU	JMB	LES	TA	CKL	.ES
DATE	OPP	<u>T</u>	S	Α	TFL	SK YDS	QH	NO	YDS	LG	TD	PD	FF	FR	YDS	T	S	<u>A</u>
Sept. 8	SF						No	t With	Team	า								
Sept. 12	@CAR						- 1	nactiv	e									
Sept. 22	NYG	0	0	0	0	0.0 0.0	0	0	0	0	0	0	0	0	0	1	0	1
Sept. 29	@LAR	0	0	0	0	0.0 0.0	0	0	0	0	0	0	0	0	0	0	0	0
Oct. 6	@NO	0	0	0	0	0.0 0.0	0	0	0	0	0	0	0	0	0	0	0	0
Oct. 13	CAR	5	5	0	1	0.0 0.0	0	0	0	0	0	0	0	0	0	0	0	0
Oct. 27	@TEN	5	4	1	0	0.0 0.0	0	0	0	0	0	1	1	0	0	0	0	0
Nov. 3	@SEA	5	5	0	0	0.0 0.0	0	0	0	0	0	0	0	0	0	0	0	0
Nov. 10	ARI	3	3	0	0	0.0 0.0	0	0	0	0	0	0	0	0	0	0	0	0
Nov. 17	NO	7	7	0	0	0.0 0.0	0	0	0	0	0	0	0	0	0	0	0	0
Nov. 24	@ATL	5	5	0	0	0.0 0.0	0	0	0	0	0	1	0	0	0	0	0	0
Dec. 1	@JAC	1	1	0	0	0.0 0.0	0	0	0	0	0	0	0	0	0	0	0	0
Dec. 8	IND	4	4	0	1	0.0 0.0	0	0	0	0	0	0	0	0	0	0	0	0
Dec. 15	@DET	1	1	0	0	0.0 0.0	0	1	21	21	0	1	0	0	0	0	0	0
Dec. 21	HOU	2	2	0	0	0.0 0.0	0	0	0	0	0	0	0	0	0	0	0	0
Dec. 29	ATL	7	4	3	1	0.0 0.0	0	0	0	0	0	0	0	0	0	0	0	0
TOTALS		45	41	4	2	0.0 0.0	0	1	21	21	0	3	1	0	0	1	0	1

2018																		ST	`
DATE	OPP	TA T	CKI S	.ES A	TFL	SKY	/DS	QH		TERC YDS			_		IMBI FR	LES YDS	TA T	CKI S	.ES A
Sept. 9	@NO							No	t With	Team	1								
Sept. 16	PHI							No	t With	Team	n								
Sept. 24	PIT							No	t With	Team	1								
Sept. 30	@CHI	0	0	0	0	0.0	0.0	0	0	0	0	0	0	0	0	0	1	1	0
Oct. 14	@ATL	0	0	0	0	0.0	0.0	0	0	0	0	0	0	0	0	0	0	0	0
Oct. 21	CLE	0	0	0	0	0.0	0.0	0	0	0	0	0	0	0	0	0	0	0	0
Oct. 28	@CIN	3	2	1	0	0.0	0.0	0	0	0	0	0	1	0	0	0	0	0	0
Nov. 4	@CAR	1	1	0	0	0.0	0.0	0	0	0	0	0	0	0	0	0	0	0	0
Nov. 11	WAS	4	4	0	0	0.0	0.0	0	0	0	0	0	1	0	0	0	1	1	0
Nov. 18	@NYG	3	1	2	0	0.0	0.0	0	0	0	0	0	0	0	0	0	0	0	0
Nov. 25	SF	1	0	1	0	0.0	0.0	0	0	0	0	0	1	0	0	0	0	0	0
Dec. 2	CAR	1	1	0	0	0.0	0.0	0	3	21	16	0	3	0	0	0	0	0	0
Dec. 9	NO	5	4	1	0	0.0	0.0	0	0	0	0	0	0	0	0	0	0	0	0
Dec. 16	@BAL	7	6	1	0	0.0	0.0	0	0	0	0	0	1	0	0	0	0	0	0
Dec. 23	@DAL	7	5	2	0	0.0	0.0	1	0	0	0	0	0	0	0	0	0	0	0
Dec. 30	ATL	4	3	1	0	0.0	0.0	0	1	13	13	0	2	0	0	0	0	0	0
TOTALS		36	27	9	0	0.0	0.0	1	4	34	16	0	9	0	0	0	2	2	0

2017 (W/N.Y. C	AIE	NTS)														ST	
		TA	CKL	.ES					IN'	TERC	EPT	ION	S	FU	JMB	LES	TA	CKL	.ES
DATE	OPP	<u>T</u>	S	Α	TFL	SK	YDS	QH	NO	YDS	LG	TD	PD	FF	FR	YDS	T_	S	<u>A</u>
Sept. 10	@DAL	0	0	0	0	0	0	0	0	0	0	0	0	0	0	0	0	0	0
Sept. 18	DET	0	0	0	0	0	0	0	0	0	0	0	0	0	0	0	0	0	0
Sept. 24	@PHI	0	0	0	0	0	0	0	0	0	0	0	0	0	0	0	1	1	0
Oct. 1	@TB	0	0	0	0	0	0	0	0	0	0	0	0	0	0	0	0	0	0
Oct. 8	LAC	0	0	0	0	0	0	0	0	0	0	0	0	0	0	0	0	0	0
Oct. 15	@DEN	0	0	0	0	0	0	0	0	0	0	0	0	0	0	0	0	0	0
Oct. 22	SEA	0	0	0	0	0	0	0	0	0	0	0	0	0	0	0	1	1	0
Nov. 5	LAR	2	2	0	0	0	0	0	0	0	0	0	0	0	0	0	1	1	0
Nov. 12	@SF	2	2	0	0	0	0	0	0	0	0	0	1	1	0	0	0	0	0
Nov. 19	KC	5	5	0	0	0	0	0	0	0	0	0	0	0	0	0	0	0	0
Nov. 23	@WAS	2	2	0	0	0	0	0	0	0	0	0	0	0	0	0	0	0	0
Dec. 3	@OAK	0	0	0	0	0	0	0	0	0	0	0	0	0	0	0	0	0	0
Dec. 10	DAL	0	0	0	0	0	0	0	0	0	0	0	0	0	0	0	0	0	0
Dec. 17	PHI	6	6	0	0	0	0	0	0	0	0	0	0	0	0	0	0	0	0
Dec. 24	@ARI	5	5	0	0	0	0	0	0	0	0	0	0	0	0	0	0	0	0
Dec. 31	WAS	6	6	0	1	0	0	1	0	0	0	0	1	0	0	0	1	1	0
TOTALS		28	28	0	1	0.0	0.0	1	0	0	0	0	2	1	0	0	4	4	<u> </u>

2016 (W/N.Y. (_				ST	`
			CKI							TERC					MB			CKL	
DATE	OPP	<u>T</u>	<u>s</u>	<u>A</u>	TFL	SK	<u>YDS</u>	QH	NO	YDS	LG	TD	PD	FF	FR	YDS	<u>T</u>	<u>s</u>	<u>A</u>
Sept. 11	@DAL							N.Y	. Giar	ts Pr	actice	Squ	ıad						
Sept. 18	NO							N.Y	'. Giar	ts Pr	actice	Squ	uad						
Sept. 25	WAS	0	0	0	0	0	0	0	0	0	0	0	0	0	0	0	1	0	1
Oct. 3	@MIN	6	2	4	0	0	0	0	0	0	0	0	1	0	0	0	0	0	0
Oct. 9	@GB	5	3	2	0	0	0	0	0	0	0	0	1	0	0	0	0	0	0
Oct. 16	BAL	4	2	2	0	0	0	1	0	0	0	0	0	0	0	0	0	0	0
Oct. 23	@LAR	4	4	0	0	0	0	0	0	0	0	0	0	0	0	0	0	0	0
Nov. 6	PHI	9	9	0	0	0	0	0	1	19	19	0	2	0	0	0	0	0	0
Nov. 14	CIN	1	0	1	0	0	0	0	0	0	0	0	0	0	0	0	0	0	0
Nov. 20	CHI	3	0	3	0	0	0	0	0	0	0	0	0	0	0	0	0	0	0
Nov. 27	@CLE	1	1	0	0	0	0	0	0	0	0	0	1	0	0	0	0	0	0
Dec. 4	@PIT	4	3	1	0	0	0	0	0	0	0	0	0	0	0	0	0	0	0
Dec. 11	DAL	3	3	0	0	0	0	0	0	0	0	0	0	0	0	0	0	0	0
Dec. 18	DET	3	3	0	0	0	0	0	0	0	0	0	0	0	0	0	0	0	0
Dec. 22	@PHI	1	1	0	1	0	0	0	0	0	0	0	0	0	0	0	0	0	0
Jan. 1	@WAS	1	0	1	0	0	0	0	0	0	0	0	0	0	0	0	0	0	0
TOTALS		45	31	14	1	0.0	0.0	1	1	19	19	0	5	0	0	0	1	0	1
PLAYOF	FS																		
Jan. 3	@CAR	0	0	0	0	0	0	0	0	0	0	0	0	0	0	0	0	0	0
TOTALS		0	0	0	0	0	0	0	0	0	0	0	0	0	0	0	0	0	▔







X Signed by Tampa Bay on March 18, 2019, as an unrestricted free agent from the Denver Broncos.

ORIGINALLY ENTERED NFL:

X Originally entered the NFL as a college free agent with the Denver Broncos on May 16, 2014.

AWARDS & ACCOLADES:

- X 2019 AP Second-Team All-Pro
- X 2019 Pro Bowl Selection
- X 2x NFC Defensive Player of the Week (Week 2, 2019; Week 3, 2020).
- X NFC Defensive Player of the Month (September, 2019).

CAREER HIGHLIGHTS:

- X Spent his first five seasons with the Denver Broncos (2014-18)
- X Has played in 84 regular season games, with 37 starts, totaling 222 tackles (49 for loss), 36.5 sacks, 13 forced fumbles, one interception, 11 passes defensed and three fumble recoveries. Also has 16 career special teams tackles, two blocked extra points and a blocked punt.
- X Earned first career Pro Bowl selection for the 2019 season when he led the NFL in sacks (19.5) and quarterback hits (37), while ranking second in tackles for loss (19) and third in forced fumbles (6).
- X His 19.5 sacks in 2019 set a Tampa Bay single-season franchise record as he

- became the first Buccaneer to lead the NFI in sacks.
- X Barrett's 19.5 sacks are the most in a single season by an undrafted player in NFL history.
- X Recorded three games with 3+ sacks. tied for the second-most such games in a single season in league history, trailing only Lawrence Taylor's four in 1986.
- X His nine sacks in Weeks 1-4 of 2019 tied an NFL record for the most through four games of a season. He added three forced fumbles and one interception on his way to being named NFC Defensive Player of the Month for September.
- X Posted a career-best 4.0 sacks against N.Y. Giants (9/22/19), while adding two forced fumbles.
- X Tallied a then-career-high three sacks in Thursday Night Football win at Carolina (9/12/19), a performance which earned him NFC Defensive of Player of the Week.
- X Played in three postseason games in 2015, helping the Denver Broncos win Super Bowl 50.
- X Blocked an extra point against Oakland (9/16/18) and vs. San Diego (10/30/16).
- X Blocked a punt vs. Cincinnati (11/19/17).
- X Made first career start at the Cleveland Browns (10/18/15), recording a careerhigh nine tackles (three for loss) and a career-high 1.5 sacks, to go along with a forced fumble, a fumble recovery and a pass defensed.
- X Made NFL debut against the Baltimore Ravens (9/13/15).

2020 HIGHLIGHTS:

X Tampa Bay's defense is No. 1 in the league in yards allowed per play (4.75), rushing yards allowed per game (66.0) and yards allowed per rush (3.00),

MOST SACKS - SI (TEAM HIS		N
Name	Season	Sacks
1 Shaquil Barrett	2019	19.5
2. Warren Sapp	2000	16.5
3. Simeon Rice	2002	15.5
4. Simeon Rice	2003	15.0
5. Simeon Rice	2005	14.0

2019-20 NFL SACK LEADERS

Name (Team)	<u>Sacks</u>
1. Shaquil Barrett (TB)	22.5
2. Aaron Donald (LAR)	20.5
3. Chandler Jones (ARI)	20.0
3. T.J. Watt (PIT)	20.0
5. Za'Darius Smith (GB)	19.5

while ranking third in yards allowed per game (291.3), tying for the second-most sacks (25.0) and tying for the third-most takeaways (12).

- X Notched three tackles and a pass defensed at New Orleans (9/13).
- X Tallied five tackles against Carolina (9/20).
- X At Denver (9/27), registered six tackles (three for loss), including two sacks and a safety.
- X Recorded seven tackles and one sack against L.A. Chargers (10/4/20). Part of a defense that limited the Chargers to 46 yards on 23 carries (2.0 avg).
- X Tallied three tackles and a quarterback hit on Thursday Night Football at Chicago (10/8). Part of a defense that held the Bears to 35 rushing yards on 14 attempts (2.5 avg.).
- X Tampa Bay's defense held three consecutive opponents under rushing yards (Weeks 3-5), establishing a new franchise record.
- X Against Green Bay (10/18), Barrett was part of a defense that limited the Packers to just 201 net yards, the fewest allowed by a Buccaneers defense since 2010. Packers QB Aaron Rodgers posted a quarterback rating of 35.4, the thirdlowest single-game mark of his career.
- X Recorded six tackles (one for loss) and a pass defensed at Las Vegas (10/25), while helping limit the Raiders to 76 rushing yards on 24 carries (3.2 avg.)
- X Dating back to last season, the Buccaneers defense has held consecutive opponents under rushing yards, a franchise record and tied for the third-longest streak in the NFL since the 1970 NFL/AFL merger.

- X Earned Pro Bowl selection as outside linebacker.
- X Led the NFL in sacks (19.5) and quarterback hits (37), while ranking second in tackles for loss (19) and third in forced fumbles (6).
- X His 19.5 sacks set a single-season franchise record as he became the first Buccaneer to lead the NFL in sacks.
- X Recorded three games with 3+ sacks, tied for the second-most such games in a single season in league history, trailing only Lawrence Taylor's four in 1986.
- X Also totaled 58 tackles, one interception and two passes defensed.
- X His nine sacks in Weeks 1-4 tied an NFL record for the most through four games of a season. He added three forced fumbles and one interception on his way to being named NFC Defensive Player of the Month for September.
- X Started season opener and Buccaneers debut vs. San Francisco (9/8) and recorded a sack among his four tackles.
- X Tallied a career-high three sacks in Thursday Night Football win at Carolina (9/12). In doing so, became second Buccaneers player (since at least 1991) to record three sacks in a single quarter, joining Simeon Rice (12/1/02).
- X Set a new career high and tied a franchise record with four sacks vs. New York Giants (9/22), while adding two forced fumbles, both recovered by the

- Buccaneers, and eight tackles. Became the first Tampa Bay player to record 3+ sacks in consecutive games. First NFL player since Aaron Donald in Week 7 of 2018 to record four sacks in a game.
- X Recorded first career interception (Jared Goff) and recorded one sack, while forcing a fumble, which was recovered by the Buccaneers and returned for a touchdown to seal win at Los Angeles Rams (9/29).
- X Posted two tackles at New Orleans (10/6).
- X Logged one tackle vs. Carolina (10/13).
- X Contributed four tackles, including two for loss, one sack and one forced fumble at Tennessee (10/27).
- X Notched a half-sack, one tackle, and two quarterback hits at Seattle (11/3).
- X Registered a sack of Kyler Murray as part of his three tackles and two tackles for loss in win vs. Arizona (11/10).
- X Tallied a sack-fumble of Matt Ryan as part of his four tackles in win at Atlanta (11/24).
- X Collected two sacks, three tackles. four quarterback hits, and one forced fumble, which was returned by the Buccaneers for a touchdown, in win at Jacksonville (12/1).
- X Posted one sack among his seven tackles, including two for loss, and three quarterback hits in win vs. Indianapolis (12/8).

2019 NFL SACK LEADERS	3	2019 NFL QB HIT LEADERS	
Name (Team)	Sacks	Name (Team)	QBH
1. Shaquil Barrett (TB)	19.5	1. Shaquil Barrett (TB)	37
2. Chandler Jones (ARI)	19.0	1. Za'Darius Smith (GB)	37
3. Cameron Jordan (NO)	15.5	3. T.J. Watt (PIT)	36
4. Danieele Hunter (MIN)	14.5	4. Matt Judon (BAL)	33
5. T.J. Watt (PIT)	14.5	3. Joey Bosa (LAC)	31
2019 NFL TACKLE FOR LOSS LE	ADERS	2019 NFL FORCED FUMBLE LEAD	DERS
Name (Team)	TFL	Name (Team)	FF
1. Aaron Donald (LAR)	20	1. T.J. Watt (PIT)	8
2. Shaquil Barrett (TB)	19	2. Chandler Jones (ARI)	8
3. Joey Bosa (LAC)	18	3. Shaquil Barrett (TB)	6
4. Za'Darius Smith (GB)	17	4. Khalil Mack (CHI)	5
5. Four Tied		5. 10 Tied	

- X Recorded a sack of David Blough in win at Detroit (12/15) to give him 16.5 on the season, tying a Buccaneers singleseason franchise record.
- X Logged two tackles and one quarterback hit vs. Houston (12/21).

COLLEGE/PERSONAL:

- X Played three seasons for Colorado State (2011-13) after transferring from the University of Nebraska-Omaha.
- X Started 35-of-38 games for CSU, totaling 246 tackles (32.5 for loss), 18.0 sacks, seven forced fumbles, six passes defensed, four fumble recoveries, three interceptions (returned 101 yards) and three blocked kicks.
- X Named Mountain West Conference Defensive Player of the Year as a senior in 2013, after posting 12.0 sacks (seventhmost in the NCAA) and 20.5 tackles for loss (tied for the sixth-most in the NCAA).
- X Attended Boys Town High School (Boys Town, Nebraska), earning all-state honors as a defensive lineman and being named Athlete of the Year at Boys Town.



X Born on November 17, 1992, in Baltimore.

COMMUNITY:

- X For My Cause My Cleats, Barrett chose to support foster care by donating proceeds to the Realties of Children foundation.
- X Barrett participated in the Linebackers Light Up the Holidays event as part of the 2019 holiday season, helping surprise a group of children with a shopping spree at Target.
- X As part of Nurses Appreciation Week, Barrett partnered with Eat Right to donate 100 lunches to nurses at Tampa General Hospital.

BARRETT'S CAREER STATISTICS

																		ST	
				Ta	ackle	es				INT				Fu	umbl	les	Ta	ack	des
Year	Team	GP	GS	Т	S	Α	Sk	Yds	No	Yds	Lg	TD	PD	FF	FR	Yds	_T	S	Α
2015	Denver	16	6	41	28	13	5.5	39.0	0	0	0	0	4	4	2	0	8	6	2
2016	Denver	16	0	31	20	11	1.5	14.5	0	0	0	0	2	1	0	0	5	3	2
2017	Denver	16	9	36	30	6	4.0	19.0	0	0	0	0	0	2	1	0	2	2	0
2018	Denver	13	0	26	20	6	3.0	38.0	0	0	0	0	1	0	0	0	1	1	0
2019	Tampa Bay	16	16	58	45	13	19.5	138.5	1	4	4	0	2	6	0	0	0	0	0
2020	Tampa Bay	7	7	30	22	8	3.0	20.0	0	0	0	0	2	0	0	0	0	0	0
NFL To	otals	84	38	222	165	57	36.5	269.0	1	4	4	0	11	13	3	0	16	12	4
DI AV	DEEC																		

ST Tackles INT **Fumbles** Tackles GP GS Sk Yds No Yds Lg TD PD FF FR Yds **Year Team** S SA Denver O 2 O O O O Ω O O O O O 1 1 Ω 3 n Postseason

SINGLE-GAME HIGHS

Tackles: 9, at Cleveland, 10/18/15 (w/Denver) Sacks: 4.0, vs. N.Y. Giants, 9/22/18 Interceptions: 1, at. L.A. Rams, 9/29/19 Passes Defensed: 2, at. L.A. Rams, 9/29/19 Forced Fumbles: 2, vs. N.Y. Giants, 9/22/18

Fumble Recoveries: 1, three times, last at Oakland, 11/26/17 (w/Denver)

Safeties: 1, at Denver, 9/27/20

BARRETT'S GAME-BY-GAME STATISTICS

2020																	ST	•
		TA	CKI	.ES				IN [*]	ΓERC	EPT	IONS	3	FU	JMB	LES	TA	CKL	.ES
DATE	OPP	Т	S	Α	TFL	SK YDS	QH	NO	YDS	LG	TD	PD	FF	FR	YDS		S	<u>A</u>
Sept. 13	@NO	3	3	0	0	0.0 0.0	0	0	0	0	0	1	0	0	0	0	0	0
Sept. 20	CAR	5	3	2	0	0.0 0.0	0	0	0	0	0	0	0	0	0	0	0	0
Sept. 27	@DEN	6	5	1	3	2.0 17.0	2	0	0	0	0	0	0	0	0	0	0	0
Oct. 4	LAC	7	5	2	1	1.0 3.0	1	0	0	0	0	0	0	0	0	0	0	0
Oct. 8	@CHI	3	2	1	0	0.0 0.0	1	0	0	0	0	0	0	0	0	0	0	0
Oct. 18	GB	0	0	0	0	0.0 0.0	0	0	0	0	0	0	0	0	0	0	0	0
Oct. 25	@LV	6	4	2	1	0.0 0.0	0	0	0	0	0	1	0	0	0	0	0	0
Nov. 2	@NYG																	
Nov. 8	NO																	
Nov. 15	@CAR																	
Nov. 23	LAR																	
Nov. 29	KC																	
Dec. 13	MIN																	
Dec. 20	@ATL																	
Dec. 27	@DET																	
Jan. 3	ATL																	
TOTALS		30	22	8	5	3.020.0	4	0	0	0	0	2	0	0	0	0	0	0

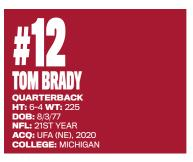
																ST	`
	TA	CKL	.ES				IN ⁻	ΓERC	EPT	ION	5	FU	ІМВІ	LES	TA	CKL	ES
OPP	Т	s	Α	TFL	SK YDS	QH	NO	YDS	LG	TD	PD	FF	FR	YDS		S	Α
SF	5	3	2	1	1.0 8.0	1	0	0	0	0	0	0	0	0	0	0	0
@CAR	3	3	0	3	3.0 20.0	4	0	0	0	0	0	0	0	0	0	0	0
NYG	8	6	2	3	4.0 23.0	4	0	0	0	0	0	2	0	0	0	0	0
@LAR	4	3	1	0	1.0 17.0	1	1	4	4	0	2	1	0	0	0	0	0
@NO	2	1	1	0	0.0 0.0	0	0	0	0	0	0	0	0	0	0	0	0
CAR	1	1	0	0	0.0 0.0	0	0	0	0	0	0	0	0	0	0	0	0
@TEN	4	4	0	2	1.0 7.0	2	0	0	0	0	0	1	0	0	0	0	0
@SEA	1	0	1	0	0.5 3.5	2	0	0	0	0	0	0	0	0	0	0	0
ARI	3	3	0	2	1.0 5.0	2	0	0	0	0	0	0	0	0	0	0	0
NO	0	0	0	0	0.0 0.0	1	0	0	0	0	0	0	0	0	0	0	0
@ATL	4	2	2	1	1.0 8.0	5	0	0	0	0	0	1	0	0	0	0	0
@JAC	3	2	1	1	2.0 17.0	4	0	0	0	0	0	1	0	0	0	0	0
IND	7	6	1	2	1.0 8.0	3	0	0	0	0	0	0	0	0	0	0	0
@DET	5	4	1	1	1.0 7.0	2	0	0	0	0	0	0	0	0	0	0	0
HOU	2	1	1	0	0.0 0.0	1	0	0	0	0	0	0	0	0	0	0	0
ATL	6	6	0	3	3.0 15.0	5	0	0	0	0	0	0	0	0	0	0	0
	58	45	13	19	19.5138.5	37	1	4	4	0	2	6	0	0	0	0	0
	SF @CAR NYG @LAR @NO CAR @TEN @SEA ARI NO @ATL @JAC IND @DET HOU	OPP T SF 5 @CAR 3 NYG 8 @LAR 4 @NO 2 CAR 1 @TEN 4 @SEA 1 ARI 3 NO 0 @ATL 3 IND 7 @DET 5 HOU 2 ATL 6	OPP T S SF 5 3 @CAR 3 3 NYG 8 6 @LAR 4 3 @NO 2 1 CAR 1 1 4 @SEA 1 0 ARI 3 3 NO 0 0 ARI 4 0 ARI 6 6	SF 5 3 2 @CAR 3 3 0 NYG 8 6 2 @LAR 4 3 1 @NO 2 1 1 CAR 1 1 0 @TEN 4 4 0 @SEA 1 0 1 ARI 3 3 0 NO 0 0 0 @ATL 4 2 2 @JAC 3 2 1 IND 7 6 1 IND 7 6 1 IND 7 6 1 ALL 4 1 ALL 6 6 6 0	OPP T S A TFL SF 5 3 2 1 @CAR 3 3 0 3 NYG 8 6 2 3 @LAR 4 3 1 0 @NO 2 1 1 0 0 GETEN 4 4 0 2 NO 0 0 0 0 0 ARI 3 3 0 2 1 @AIL 4 2 2 1 1 IND 7 6 1 2 2 QEDET 5 4 1 2 1 HOU 2 1 1 0	OPP T S A TFL SK VDS SF 5 3 2 1 1.0 8.0 @CAR 3 3 0 3.3 2.0 20.0 NYG 8 6 2 3 3.0 20.0 QEAR 4 3 1 0 1.0 17.0 QENO 2 1 1 0 0.0 0.0 0.0 CAR 1 1 0 0 0.0 0.0 0.0 QETEN 4 4 0 2 10 5.0 NO 0<	OPP T S A TFL SK yDS QH SF 5 3 2 1 1.0 8.0 1 @CAR 3 3 0 3 3.0 20.0 4 NYG 8 6 2 3 4.0 23.0 4 QHAR 4 3 1 0 1.0 17.0 1 @NO 2 1 1 0 0 0.0 0.0 0 GETEN 4 4 0 2 1.0 7.0 2 GESEA 1 0 0 0 0.5 3.5 2 ARI 3 3 0 2 1.0 5.0 2 NO 0 0 0 0 0 0 0 1 @AIL 4 2 2 1 1 8.0 5 @AIL 4 2	OPP T S A TFL SK YDS QH NO SF 5 3 2 1 1.0 8.0 1 0 @CAR 3 3 0 3 3.0 20.0 4 0 NYG 8 6 2 3 4.0 23.0 4 0 NYG 8 3 1 0 10.0 17.0 1 1 @NO 2 1 1 0 0.0 0.0 0<	OPP T S A TFL SK YDS H NO YDS SF 5 3 2 1 1.0 8.0 1 0 0 @CAR 3 3 0 3 3.0 20.0 4 0 0 @LAR 4 3 1 0 1.0 1.0 1 1 4 @NO 2 1 1 0 0.0 0.0 0	OPP T S A TFL SK YDS HO YDS LG SF 5 3 2 1 1.0 8.0 1 0	OPP T S A TFL SK YDS QH NO YDS LG TD SF 5 3 2 1 1.0 8.0 1 0	OPP T S A TFL SK YDS QH NO YDS LG TD PD SF 5 3 2 1 1.0 8.0 1 0	OPP T S A TFL SK YDS QH NO YDS LG TD PD FF SF 5 3 2 1 1.0 8.0 1 0	OPP T S A TFL SK yDS QH NO YDS LG TD PD FF FR SF 5 3 2 1 1.0 8.0 1 0 </td <td>OPP T S A TFL SK yDS QH NO YDS LG TD PD FF FR YDS SF 5 3 2 1 1.0 8.0 1 0</td> <td>OPP T S A TFL SK YDS QH NO YDS LG TD PD FF FR YDS T SF 5 3 2 1 1.0 8.0 1 0</td> <td> TACKLES</td>	OPP T S A TFL SK yDS QH NO YDS LG TD PD FF FR YDS SF 5 3 2 1 1.0 8.0 1 0	OPP T S A TFL SK YDS QH NO YDS LG TD PD FF FR YDS T SF 5 3 2 1 1.0 8.0 1 0	TACKLES

2018 (W/DENVER) TACKLES INTERCEPTIONS FUMBLES T															ST				
		TA	CKL	.ES					IN.	TERC	EPT	ION	S	FU	JMB	LES	TA	CKI	.ES
DATE	OPP	<u>T</u>	S	Α	TFL	SK	YDS	QH	NO	YDS	LG	TD	PD	FF	FR	YDS		S	<u>A</u>
Sept. 9	SEA	2	2	0	1	1	22	1	0	0	0	0	0	0	0	0	0	0	0
Sept. 16	OAK	3	2	1	0	0	0	0	0	0	0	0	0	0	0	0	0	0	0
Sept. 23	@BAL	4	3	1	1	0	0	0	0	0	0	0	0	0	0	0	0	0	0
Oct. 1	KC	3	2	1	0	0	0	0	0	0	0	0	1	0	0	0	0	0	0
Oct. 7	@NYJ	1	1	0	0	0	0	1	0	0	0	0	0	0	0	0	0	0	0
Oct. 14	LAR	1	1	0	0	0	0	0	0	0	0	0	0	0	0	0	0	0	0
Oct. 18	@ARI	1	1	0	1	1	10	1	0	0	0	0	0	0	0	0	0	0	0
Oct. 28	@KC	2	2	0	1	0	0	2	0	0	0	0	0	0	0	0	2	2	0
Nov. 4	HOU	1	1	0	0	0	0	0	0	0	0	0	0	0	0	0	0	0	0
Nov. 18	@LAC	3	1	2	0	0	0	0	0	0	0	0	0	0	0	0	0	0	0
Nov. 25	PIT	1	1	0	1	1	6	1	0	0	0	0	0	0	0	0	0	0	0
Dec. 2	@CIN							li	nactiv	/e									
Dec. 9	@SF							li	nactiv	/e									
Dec. 15	CLE							li	nactiv	/e									
Dec. 24	@OAK	3	2	1	0	0	0	0	0	0	0	0	0	0	0	0	0	0	0
Dec. 30	LAC	1	1	0	1	0	0	1	0	0	0	0	0	0	0	0	0	0	0
TOTALS		26	20	6	6	3.0	38.0	7	0	0	0	0	1	0	0	0	2	2	<u> </u>

2017 (2017 (W/DENVER) TACKLES INTERCEPTIONS FUMBLES															ST	`		
				.ES					IN1	ΓERC	EPT	IONS	3	FU	MB	LES	TA	CKL	.ES
DATE	OPP	<u>T</u>	S	Α	TFL	SK	YDS	QH	NO	YDS	LG	TD	PD	FF	FR	YDS	T_	S	<u>A</u>
Sept. 11	LAC	1	1	0	1	1	7	1	0	0	0	0	0	0	0	0	0	0	0
Sept. 17	DAL	7	4	3	0	0	0	1	0	0	0	0	0	0	0	0	0	0	0
Sept. 24	@BUF	2	2	0	0	0	0	1	0	0	0	0	0	0	0	0	0	0	0
Oct. 1	OAK	2	2	0	1	0	0	0	0	0	0	0	0	0	0	0	0	0	0
Oct. 15	NYG	4	3	1	1	1	2	1	0	0	0	0	0	0	0	0	0	0	0
Oct. 22	@LAC	1	1	0	0	0	0	0	0	0	0	0	0	0	0	0	0	0	0
Oct. 30	@KC	2	2	0	1	1	5	1	0	0	0	0	0	1	0	0	0	0	0
Nov. 5	@PHI	2	2	0	0	0	0	0	0	0	0	0	0	0	0	0	0	0	0
Nov. 12	NE	3	2	1	0	0	0	1	0	0	0	0	0	0	0	0	0	0	0
Nov. 19	CIN	1	1	0	1	0	0	0	0	0	0	0	0	0	0	0	0	0	0
Nov. 26	@OAK	2	2	0	0	1	5	1	0	0	0	0	0	1	1	0	0	0	0
Dec. 3	@MIA	1	1	0	0	0	0	0	0	0	0	0	0	0	0	0	1	1	0
Dec. 10	NYJ	0	0	0	0	0	0	0	0	0	0	0	0	0	0	0	0	0	0
Dec. 14	@IND	0	0	0	0	0	0	0	0	0	0	0	0	0	0	0	0	0	0
Dec. 24	@WAS	5	4	1	1	0	0	2	0	0	0	0	0	0	0	0	0	0	0
Dec. 31	KC	3	3	0	1	0	0	3	0	0	0	0	0	0	0	0	0	0	0
TOTALS		36	30	6	7	4.0	19.0	12	0	0	0	0	0	2	1	0	1	1	0

2016 (W/DEN	VEF	S)						INTERCEPTIONS FUM							ST LES TACKLES			
		TA	CKI	.ES					IN	ΓERC	EPT	IONS	S	FU	MB	LES	TA	CKL	.ES
DATE	OPP	<u>T</u>	S	Α	TFL	SK	<u>YDS</u>	QH	NO	YDS	LG	TD	PD	FF	FR	YDS	T_	S	<u>A</u>
Sept. 8	CAR	1	1	0	0	0	0	1	0	0	0	0	1	0	0	0	0	0	0
Sept. 18	IND	1	1	0	0	0	0	0	0	0	0	0	0	0	0	0	0	0	0
Sept. 25	@CIN	1	1	0	0	0	0	0	0	0	0	0	0	0	0	0	1	0	1
Oct. 2	@TB	6	3	3	1	0.5	4.5	1	0	0	0	0	1	0	0	0	0	0	0
Oct. 9	ATL	3	2	1	0	0	0	0	0	0	0	0	0	0	0	0	0	0	0
Oct. 13	@SD	1	1	0	1	0	0	0	0	0	0	0	0	0	0	0	0	0	0
Oct. 24	HOU	1	0	1	0	0	0	0	0	0	0	0	0	0	0	0	0	0	0
Oct. 30	SD	1	0	1	0	0	0	0	0	0	0	0	0	0	0	0	0	0	0
Nov. 6	@OAK	4	3	1	0	0	0	0	0	0	0	0	0	0	0	0	2	1	1
Nov. 13	@NO	1	1	0	1	1	10	1	0	0	0	0	0	0	0	0	0	0	0
Nov. 27	KC	0	0	0	0	0	0	0	0	0	0	0	0	0	0	0	0	0	0
Dec. 4	@JAC	3	3	0	1	0	0	0	0	0	0	0	0	0	0	0	0	0	0
Dec. 11	@TEN	1	0	1	0	0	0	0	0	0	0	0	0	0	0	0	0	0	0
Dec. 18	NE	3	1	2	0	0	0	0	0	0	0	0	0	0	0	0	0	0	0
Dec. 25	@KC	2	1	1	0	0	0	0	0	0	0	0	0	1	0	0	2	2	0
Jan. 1	OAK	2	2	0	0	0	0	1	0	0	0	0	0	0	0	0	0	0	0
TOTALS		31	20	11	4	1.5	14.5	4	0	0	0	0	2	1	0	0	5	3	2

2015 (W/DENVER) TACKLES INTERCEPTIONS FUMBLES T.															ST				
		TA	CKL	.ES					IN'	TERC	EPT	ION	S	FU	JMB	LES	TA	CKI	.ES
DATE	OPP	<u>T</u>	S	Α	TFL	SK	<u>YDS</u>	QH	NO	YDS	LG	TD	PD	FF	FR	YDS		S	_A
Sept. 13	BAL	1	0	1	0	0	0	0	0	0	0	0	0	0	0	0	1	1	0
Sept. 17	@KC	1	1	0	1	0	0	0	0	0	0	0	0	0	0	0	0	0	0
Sept. 27	@DET	1	1	0	0	1	7	1	0	0	0	0	1	1	0	0	0	0	0
Oct. 4	MIN	1	1	0	0	0	0	1	0	0	0	0	0	0	0	0	1	0	1
Oct. 11	@OAK	4	2	2	1	1	7	1	0	0	0	0	1	1	0	0	3	3	0
Oct. 18	@CLE	9	6	3	3	1.5	10	2	0	0	0	1	1	1	0	0	0	0	0
Nov. 1	GB	2	1	1	0	0	0	1	0	0	0	0	0	0	0	0	1	0	1
Nov. 8	@IND	5	2	3	0	0	0	1	0	0	0	0	0	0	0	0	0	0	0
Nov. 15	KC	1	0	1	0	0	0	1	0	0	0	1	0	0	0	0	0	0	0
Nov. 22	@CHI	3	3	0	0	0	0	0	0	0	0	1	0	0	0	0	0	0	0
Nov. 29	NE	3	2	1	0	0	0	1	0	0	0	0	0	0	0	0	0	0	0
Dec. 6	@SD	3	3	0	2	1	3	2	0	0	0	1	0	0	0	0	0	0	0
Dec. 13	OAK	3	3	0	1	1	12	1	0	0	0	0	0	0	0	0	1	1	0
Dec. 20	@PIT	1	0	1	0	0	0	0	0	0	0	0	0	0	0	0	0	0	0
Dec. 28	CIN	1	1	0	0	0	0	0	0	0	0	0	0	0	0	0	1	1	0
Jan. 3	SD	2	2	0	0	0	0	0	0	0	0	0	1	1	0	0	0	0	0
TOTALS		41	28	13	8	5.5	39.0	12	0	0	0	4	4	4	0	0	8	6	2
PLAYOF																			
Jan. 17	PIT	1	0	1	0	0.0	0.0	0	0	0	0	0	0	0	0	0	0	0	0
Jan. 24	NE	1	0	1	0	0.0	0.0	0	0	0	0	0	0	0	0	0	0	0	0
Feb. 7	CAR	0	0	0	0	0.0	0.0	0	0	0	0	0	0	0	0	0	1	1	0
TOTALS		2	0	2	0	0.0	0.0	0	0	0	0	0	0	0	0	0	1	1	0

































X Signed by Tampa Bay on March 20, 2020, as an unrestricted free agent from the New England Patriots.

ORIGINALLY ENTERED NFL:

X Originally entered the NFL as a sixthround pick (199th overall) of the New England Patriots in the 2000 NFL Draft.

AWARDS & ACCOLADES:

- X 6x Super Bowl Champion (XXXVI, XXXVIII, XXXIX, XLIX, LI, LIII)
- X 4x Super Bowl MVP (XXXVI, XXXVIII, XLIX, LI)
- X 14x Pro Bowl Selection (2001, 2004-05, 2007, 2009-18)
- X 3x Associated Press Most Valuable Player (2007, 2010, 2017)
- X 3x Associated Press First-Team All-Pro Selection (2007, 2010, 2017)
- X Associated Press Offensive Player of the Year (2010)
- X Associated Press Comeback Player of the Year (2009)
- X Associated Press Male Athlete of the Year (2007)
- X PFWA Most Valuable Player (2017)
- X 2x Pro Football Weekly/PFWA Most Valuable Player (2007, 2010)
- X 2x Pro Football Weekly/PFWA All-NFL Team Selection (2010, 2017)

- X 2x PFWA All-AFC Team Selection (2014, 2016)
- X 2x Sports Illustrated Most Valuable Player/NFL Player of the Year (2004, 2017)
- X Sporting News NFL Player of the Year (2007)
- X 2x Sporting News Sportsman of the Year (2004, 2007)
- X 3x Sporting News Offensive Player of the Year (2010, 2016, 2017)
- X 3x Sporting News All-Pro Selection (2010, 2016, 2017)
- X Peter King's SI.com Most Valuable Player (2010)
- X Peter King's Sl.com Offensive Player of the Year (2010)
- X Peter King's SI.com All-Pro Offensive Team (2010)
- X Peter King's SI.com Offensive Player of the Week (Week 13 2006)
- X Pro Football Weekly Offensive Player of the Week (Week 5 2005)
- X Vic Carucci's All-Vic Team NFL.com (2005)
- X 2007 NFL MVP USA Today, Dallas Morning News, Fort Worth Star-Telegram, San Francisco Chronicle
- X 2003 NFL MVP Dallas Morning News, Sl.com
- X USA Today's All-Joe Team (2003)

- X NFL Alumni Quarterback of the Year (2007)
- X AFC Offensive Player of the Year (2007)
- X 10x AFC Offensive Player of the Month (September & October 2007; October 2009: December/January. November & December 2011; October 2014; September 2015; October 2016; November 2017)
- X 31x Offensive Player of the Week (30x) AFC: Weeks 5 & 11, 2001; Weeks 1 & 9, 2002; Weeks 9 & 17, 2003; Week 5, 2005; Weeks 3, 6, 7, 14 & 17, 2007; Weeks 1, 6 & 16, 2009; Weeks 12 & 13, 2010; Weeks 1, 2 & 16, 2011; Weeks 4, 8 & 14, 2012; Week 12, 2013; Week 8, 2015; Weeks 5 & 11, 2016; Weeks 2, 3 & 10, 2017; 1x NFC: Week 4, 2020)
- X 11x FedEx Air NFL Player of the Week (Weeks 9 & 17, 2003; Week 8, 2006; Weeks 6, 7, 11 & 17, 2007; Week 14, 2010; Week 1, 2011; Week 4, 2012; Week 4, 2020)
- X Miller Lite NFL Player of the Week (Week 12, 2001).

CAREER HIGHLIGHTS:

- X Played with the New England Patriots (2000-19).
- X 19-time team captain.
- X Three-time NFL MVP (2007, 2010, 2017), tied with Jim Brown, Brett Favre and Johnny Unitas for second-most all-time to Peyton Manning's five. At age 40 in 2007, became the oldest player in NFL history to win the award.
- X Brady's 254 career wins combined in the regular season and playoffs are the most all-time by an NFL player. He surpassed Peyton Manning (200) in New England's win vs. L.A. Rams (12/4/16) to

- become the NFL's all-time winningest quarterback.
- X His 224 regular-season wins are also most in NFL history. He passed Brett Favre and Peyton Manning with his 187th career regular season win in the victory at N.Y. Jets (10/15/17).
- X Brady's 125 career regular season win at home and 100 victories on the road are also NFL records.
- X Brady is the first quarterback in NFL history to lead his team to six Super Bowl wins, surpassing Terry Bradshaw (four) and Joe Montana (four).
- X Brady has nine Super Bowl appearances, more than any franchise in the Super Bowl era (Dallas, Denver & Pittsburgh, eight each).
- X Surpassed Charles Haley (five) with his sixth Super Bowl win in 2018 and holds 15 other Super Bowl records.
- X Brady owns four Pete Rozelle Awards as Super Bowl MVP (XXXVI, XXXVIII. XLIX and LI) and is the first player in Super Bowl history to earn four MVP awards, one more than Pro Football Hall of Famer Joe Montana (three).
- X Brady is the all-time leader in Super Bowl passing yards (2,838), completions (256), touchdown passes (18) and starts (nine) by a quarterback. His 13 conference game title starts and nine conference championship are the most of any starting quarterback in the Super Bowl era.
- X Brady is 30-11 (.732) in the playoffs, the most playoff wins in NFL history by a starting quarterback. His 41 postseason appearances are also most in NFL history among all NFL players.
- X Holds all-time postseason records for passing yards (11,388), completions

HIGHEST WINNING PERCENTAGE BY (1970-2020 - REGULAR SEASON, MIN. 50		MOST WINS BY AN NFL (NFL HISTORY - INCLUDING	
Name (Years)	Pct.	Name	Wins
1. Tom Brady (2000-20)	.772	1. Tom Brady	254
2. Roger Staubach (1969-79)	.743	2. Adam Vinatieri	242
3. Joe Montana (1979-94)	.713	3. George Blanda	218
4. Peyton Manning (1998-2015)	.702	4. Jerry Rice	211
5. Bob Griese (1967-80)	.695	5. Gary Anderson	210
		6. Peyton Manning	200

- (1,025), touchdowns (73), multi-touchdown passing games (23) and 300-yard passing games (16).
- X The 2019 AFC East title marked Brady's 17th career division title, the most in NFL history. Peyton Manning is second with 12. Brady's 11 consecutive division titles (2009-19) are also an NFL record.
- X His 15 career appearances in a Divisional Playoff game surpassed Jerry Rice's previous record of 13, while his 10 three-touchdown games in the postseason moved him past Joe Montana for the most such games since the 1970 NFL/AFL merger.
- X Brady's touchdown-to-interception ratio (3.05) ranks third in NFL history among all players with 2,000 or more passing attempts.
- X Brady has been elected to the Pro Bowl 14 times in his career, tying Tony Gonzalez (14), Peyton Manning (14), Bruce Matthews (14) and Merlin Olsen (14) as the only NFL players with at least 14 Pro Bowl berths.
- X Won an NFL record 31 consecutive home games from 2006-11.
- X In the Super Bowl era, three quarterbacks have had at least 10 seasons in which the made at least one start and never had a losing season Tom Brady (19), Jeff Hostetler (10) and Roger Staubach (10).
- X Posted an NFL single-season touchdown-to-interception ratio record of 14.00 in 2016, throwing 28 touchdowns to only two interceptions.
- X Brady has led the league in touchdown passes four times in his career (2002, 2007, 2010, 2015), tied with Drew Brees, Len Dawson, Brett Favre, Peyton Manning, Johnny Unitas and Steve Young for the most seasons leading the league in that category.

QUARTERBACKS WITH THE Super Bowl Victo	
Name	Wins
1. Tom Brady	6
2. Terry Bradshaw	4
2 loe Montana	4

3

PLAYERS WITH MULTIPLE SUPER BOWL MVP AWARDS Name MVP 1. Tom Brady 4 2. Joe Montana 3 3. Terry Bradshaw 2 3. Eli Manning 2

2

X Has amassed 94 300-yard passing games in the regular season, the second-most all-time, trailing only Drew Brees (122).

3. Bart Starr

- X Has thrown 559 regular-season career touchdown passes, the most in NFL history.
- X Through 2020, has 87,869 total passing yards in his career (regular season and postseason combined), the most in NFL history.
- X Has 632 combined touchdown passes in the regular season and postseason, the most in NFL history.
- X Has amassed eight 50-point games in his career, most in NFL history.
- X Became the fourth player in NFL history to reach 70,000 career regular-season passing yards in 2018.
- X Brady won 76 of his first 100 regular season starts, tying Roger Staubach's markformost victories by a quarterback in his first 100 starts during the Super Bowl Era (since 1966).
- X Brady is the only quarterback in NFL history to start and win three Super Bowls before his 28th birthday.
- X Brady led a game-winning drive to break a tie or take the lead in the fourth quarter of each of the Patriots six Super Bowl victories, becoming the only quarterback in NFL history to lead six game-winning drives in the Super Bowl.
- X Brady won his first 10 playoff games, setting an NFL record for the most consecutive playoff wins.
- X Brady (24 years, 184 days old) was voted MVP of Super Bowl XXXVI and was the fourth-youngest player to earn the honor (Marcus Allen, 23 years and 302 days at Super Bowl XVIII, Lynn Swann, 23 years, 316 days at Super

4. Tory Aikman

- Bowl X and Patrick Mahomes, 24 years and 138 days at Super Bowl LIV).
- X Brady threw for 53 yards on the Patriots game-winning drive in Super Bowl XXXVI, completing five of his eight passes. Two of his pass attempts he spiked to kill the game clock. With just 1:21 remaining, he moved the Patriots into field goal range without the benefit of timeouts.
- X Brady completed 13-of-15 passes for 124 yards and two touchdowns in the fourth quarter of Super Bowl XLIX vs. Seattle to rally the Patriots from a 10-point deficit.
- X Brady led New England back from a Super Bowl record 25-point secondhalf deficit in Super Bowl LI vs. Atlanta. passing for 282 yards on 27-of-36 attempts and two touchdowns in the second half and overtime.
- X With the win in Super Bowl LIII over the L.A. Rams, Brady earned his 237th career victory (regular season and playoffs), passing Adam Vinatieri for most overall wins in NFL history.

SEASONAL HIGHLIGHTS:

- X Extended his NFL record with a 18thwinning season in 2019.
- X Led the NFL in passing yards in 2017 for the third time in his career.
- X In 2016, Brady set a new NFL record for touchdown-to-interception ratio (14.00), throwing only two interceptions on 432 pass attempts in the regular season.
- X Brady set a career high in 2015 with 402 completions and his 36 touchdown passes led the NFL, marking the fourth time he led the league in touchdown passes in his career and making him the second QB in NFL history with



four separate seasons of 35 or more touchdown passes.

- X Bradv threw his 484th overall touchdown with the Patriots in 2015, the most touchdowns with one team in NFL history.
- X With 32 touchdown passes in 2017, Brady became one of five quarterbacks in NFL history with seven separate seasons of 30 or more touchdown passes.
- X Finished 2011 with 5,235 passing yards and joined Drew Brees (5.208 in 2016. 5,162 in 2013, 5,177 in 2012, 5,476 in 2011 and 5,069 in 2008), Patrick Mahomes (5.097 in 2018), Peyton Manning (5.477 in 2013). Dan Marino (5.084 in 1984). Matthew Stafford (5.038 in 2011) and Jameis Winston (5,109 in 2019), as the only players in NFL history to reach 5,000 passing yards in a single season.
- X In 2010, became the first player in NFL history to be unanimously selected as the Associated Press Most Valuable Player.
- X Threw at least one touchdown pass in 52 straight regular-season games from 2010-2013. Brady's 52 straight games are second all time, behind Drew Brees (54).
- X In 2007, Brady was named the NFL's Most Valuable Player, setting then-NFL records for most touchdown

MOST PASSING TOUCHDOWNS (NFL HISTORY - REGULAR SEASON)

Name (Years) TD 1. Tom Brady (2000-Present) 559 2. Drew Brees (2001-Present) 558

3. Peyton Manning (1998-2015) 539

4. Brett Favre (1991-2010) Dan Marino (1983-99)

508 420

MOST PASSING YARDS (NFL HISTORY - REGULAR SEASON)

Name (Years) Yards 1. Drew Brees (2001-Present) 79,034 2. Tom Brady (2000-Present) 76,481

3. Peyton Manning (1998-2015) 71,940

4. Brett Favre (1991-2010) 71.838 5. Dan Marino (1983-99) 61.361 passes in a season (50) and the highest touchdown-interception differential (+42). His marks of most games with three or more touchdown passes (12), most touchdown passes in a month (20 in October 2007), and highest completion percentage in a game (92.9 percent on Jan. 12, 2008) are still NFL records. Brady's 117.2 passer rating in 2007 is the fourth highest of all-time, while his 4,806 passing yards were the third highest single-season total in league history up to that point.

- X In 2007, Brady contributed to the Patriots establishment of several then-NFL single-season team records, including most points scored in a season (589), largest point differential in a season (+315) and most touchdowns in a season (75). The Patriots became the first team in NFL history to complete a 16-0 regular season and tied the league's single-season mark with 18 overall victories.
- X Brady and receiver Randy Moss set an NFL single-season record in 2007 for most touchdown passes between a passer and a receiver (23), with Moss' 23 touchdown catches also setting a league record.
- X Brady completed over 70 percent of his passes in four consecutive games during the 2001 season and joined an exclusive club of quarterbacks who accomplished the feat. He joined Joe Montana (8 games, 1989), Troy Aikman (4, 1995), Steve Young (4, 1993) and Sammy Baugh (4, 1945). He repeated the accomplishment in 2007.

MOST PASSING TOUCHDOWNS - SINGLE S (NFL HISTORY)	EASON
Name (Year-Team)	TD
1. Peyton Manning (2013-DEN)	55
2. Tom Brady (2011-NE)	50
2. Patrick Mahomes (2018-KC)	50
4. Peyton Manning (2004-IND)	49
5. Dan Marino (1984-MIA)	48
6. Drew Brees (2011-NO)	46
7. Aaron Rodgers (2011-GB)	45
8. Dan Marino (1986-MIA)	44
9. Drew Brees (2012-NO)	43
10. Matthew Stafford (2011-DET)	41
10. Kurt Warner (1999-STL)	41

MOST PASSING YARDS - SINGLE SEASON (NFL HISTORY)

Name (Year-Team)	Yards
1. Peyton Manning (2013-DEN)	5,477
2. Drew Brees (2011-NO)	5,476
3. Tom Brady (2011-NE)	5,235
4. Drew Brees (2016-NO)	5,208
5. Drew Brees (2012-NO)	5,177
6. Drew Brees (2013-NO)	5,162
7. Ben Roethlisberger (2018-PIT)	5,189
8. Jameis Winston (2019-TB)	5,109
9. Patrick Mahomes (2018-KC)	5,097
10. Dan Marino (1984-MIA)	5,084
11. Drew Brees (2008-NO)	5,069
12. Matthew Stafford (2011-DET)	5,038

- X Ranks second in the NFL in passing touchdowns (18), sixth in passing yards (1,910) and 10th in passer rating (102.7). He has accounted for 20 total touchdowns (18 passing, two rushing), tied for the second-most in the NFL. His 18 passing touchdowns are the most through seven games in franchise history.
- X Named co-captain for the 19th consecutive season.
- X Made Buccaneers debut at New Orleans (9/13), throwing for 239 yards and two touchdowns, along with a rushing touchdown. His three total touchdowns are the most ever by a Buccaneers quarterback in their franchise debut.
- X Threw for 217 yards with one touchdown in a win against Carolina (9/20).
- X At Denver (9/27), threw for 297 yards with three touchdowns and no interceptions, for a passer rating of 115.8. It marked his 59th career game with at least three passing touchdowns and no interceptions, the most such games in NFL history. It also marked his 133rd career game with a passer rating over 100, the second-most such games in NFL history.
- X Threw for 369 yards and five touchdowns in a comeback win against L.A. Chargers (10/4), tying the Buccaneers franchise record for passing touchdowns in a single game.

- X The win was the 222nd of Brady's career, surpassing Adam Vinatieri (221) for the most wins by any player in league history.
- X The Buccaneers trailed the Chargers 24-7 in the second quarter, rallying for a 38-31 victory, matching the secondlargest comeback in franchise history. It marked the 34th time Brady has led a comeback from a deficit of 10-or-more, the most in NFL history.
- X Brady now has seven games with at least 300 passing yards and five touchdowns, tied with Peyton Manning for the second-most such games in NFL history.
- X The game against the Chargers marked Brady's 93rd game with at least 300 passing yards, tying Peyton Manning for the second-most in NFL history.
- X At Chicago on Thursday Night Football (10/8), threw for 253 yards and one touchdown.
- X Threw for 166 yards with two touchdowns and no interceptions for a 104.9 passer rating in a 38-10 Buccaneers victory over the Green Bay Packers (10/18).
- X At the Las Vegas Raiders (10/25), Brady completed 33-of-45 passes (73.3 pct.) for 369 yards (8.2 avg.) and four touchdowns, for a passer rating of 127.0. Also added a rushing touchdown.
- X The Raiders game marked Brady's 94th career regular season game with at least 300 passing yards, surpassing Peyton Manning for the second-most in NFL history.
- X One of Brady's touchdown passes against the Radiers went to TE Rob Gronkowski, the pair's 80th career touchdown connection in the regular season, surpassing Dan Marino & Mark Clayton for the fourth-most touchdown



connections in NFL history. Including the postseason, Brady & Gronkowski now have 92 touchdown connections. tying Steve Young & Jerry Rice for the second-most in NFL history.

- X Named co-captain for 18th the consecutive season.
- X Started all 16 regular-season games and totaled 4,057 passing yards and 24 touchdowns. Led the team to his 13th 12-win season and became the fourth quarterback in NFL history with 11 4,000-yard passing seasons.
- X Extended his NFL record by playing in a postseason game for the 17th season of his career and completed 20-of-37 passes for 209 yards in the AFC Wild Card loss vs. Tennessee (1/6).
- X Extended his NFL records by winning an 11th consecutive division title and 17th overall.
- X Started every game for the 16th season, tied with Pevton Manning for secondmost for a quarterback, behind Brett Favre (17). Offensive lineman Bruce Matthews also started every game for 17 seasons.
- X Threw 20-plus touchdowns for the 17th time in his career, breaking the NFL record for seasons with 20-plus touchdown passes (Peyton Manning, 16).
- X With 24 touchdown passes, set the record for most in a single season past his 42nd birthday.
- X Moved past Brett Favre and Peyton Manning for most career regular-season passing yards, behind only Drew Brees. Finished the season with 74.571 career passing vards.
- X Eclipsed 300 yards passing five times in the regular season: Week 1 vs. Pittsburgh (341); Week 3 vs. N.Y. Jets (306); Week 5 at Washington (348); Week 6 vs. N.Y. Giants (334): Week 13 at Houston (326)
- X Improved to 6-0 at home vs. Pittsburgh, completing 24- of-36 passes for 341 yards with three touchdowns in the opening-night win vs. the Steelers (9/8). The win gave Brady his 14th openingday victory which moved him past

- Peyton Manning for the most wins on opening day in the Super Bowl era.
- X Finished 28-of-42 passing for 306 yards and two touchdowns in the win vs. N.Y. Jets (9/22).
- X Completed 18-of-39 passes for 150 yards and earned his 16th career win at Buffalo (9/29), which are the most wins by a quarterback in Buffalo since the 2001 season. It was his 31st win vs. Buffalo, extending his NFL record for most wins against a single opponent.
- X Finished 28-of-42 for 348 yards with three touchdown passes in the win at Washington (10/6). Became one of just three quarterbacks in league history to have 90 300-yard passing games, behind only Drew Brees and Peyton Manning, and moved past Brett Favre (71,838) into third place in all-time passing yards while completing passes to nine different players.
- X Passed Peyton Manning to move into second place all-time for passing yards while also passing Manning to move into third place for all-time completions in the win vs. N.Y. Giants (10/10). Finished 31of-41 for 334 yards, while also scoring twice on 1-yard touchdown runs in the second and fourth quarters.
- X Completed 31 passes to eclipse 30 completions in a game for the 38th time in his career, third most all-time, in the win at N.Y. Jets (10/21). His 31 completions marked the fifth time (2019, 2014, 2013, 2007 and 2002) in his career that he recorded 30-plus completions in back-to-back contests. Finished the game 31-45 for 248 yards and one touchdown with one interception.
- X Completed 20-of-36 passes for 259 yards and two touchdowns in the win vs. Cleveland (10/27). With his first quarter 8-yard touchdown pass to Julian Edelman, he threw his 12th touchdown pass of the season and broke the NFL record for most touchdown passes in a season for quarterbacks age 42 or older.
- X Completed 17-of-37 passes for 190 yards and one touchdown in the win vs. Dallas (11/24). His 10-yard first quarter touchdown pass to WR N'Keal Harry extended his NFL record with 75 different career touchdown targets. The




win also moved Brady's career record vs. Dallas to 5-0.

- X Completed 24-of-47 passes for 326 yards with three touchdowns in the loss at Houston (12/1). His 24 completions in the game moved him past Brett Favre (6,300) for second-most completions all-time with 6,301 and his 326 passing yards marked the 92nd game that Brady has eclipsed 300 yards passing.
- X Completed 15-of-29 passes for 128 yards with two touchdowns in the win at Cincinnati (12/15). Connected with RB James White on a 23-yard touchdown in the first quarter, throwing his 20th touchdown of the season for the 17th time in his career, breaking the NFL record for seasons with 20-plus touchdown passes (P. Manning, 16).
- X Finished 26-of-33 passing for 271 yards with one touchdown in the win vs. Buffalo (12/21). With his first-quarter touchdown pass, Brady tied Peyton Manning with 539 career regular season touchdown passes, second-most alltime. Brady connected with TE Matt LaCosse on the touchdown, extending his NFL record by throwing touchdown passes to 76 different receivers. With the win, Brady extended the NFL record for most 12-win seasons in a career with 13. The Patriots also secured the 2019 AFC East with the victory, extending Brady's NFL record with 17 division titles and 11 consecutive division crowns. Brady also won his 32nd career game against Buffalo, extending his NFL record for most wins over an opponent and remained undefeated when he starts and finishes the game against Buffalo at home, moving his record to 16-0 at home in such games.
- X Started his 16th game of the season, making Brady the oldest player to start all 16 games in the regular season at

age 42 in the loss vs. Miami (12/29). Completed 16-of-29 passes for 221 yards and two touchdowns in the game. Brady's first touchdown of the game came in the third quarter when he connected with LB Elandon Roberts on a 38-yard touchdown pass and broke a tie with Peyton Manning for the secondmost regular season touchdown passes in NFL history with 540 (extended his mark to 541 on a touchdown to James White in the fourth quarter.) Roberts became the 77th different touchdown target for Brady in his career and the second defensive player to catch a touchdown pass from Brady (Mike Vrabel). Brady's 221 yards in the game saw him eclipse 4,000 yards on the season for the 11th time in his career, joining Drew Brees (14), Peyton Manning (12) and Philip Rivers (11) as the only other quarterbacks in NFL history to reach the mark.

COLLEGE/PERSONAL:

- X Brady earned three letters at Michigan (1997-99) and recorded a 20-5 record as a two-year starter for the Wolverines.
- X Started all 25 games of his junior and senior seasons, including victories in the 1999 Citrus Bowl and the 2000 Orange Bowl.
- X Led the Wolverines to 15 wins in a 16game span from 1998-99.
- X Finished his career ranking third in Michigan history with 710 attempts and 442 completions, fourth with 5,351 yards and a 62.3 completion percentage and fifth with 35 touchdown passes.
- X Completed 31-of-56 attempts for 375 yards against Ohio State to establish school single game-records, breaking the old marks of 52 attempts for 372 yards by Scott Dreisbach vs. Virginia in 1995 and 29 completions by Todd Collins vs. Oklahoma State in 1992.
- X Threw at least one touchdown pass in all 16 Big Ten conference games as a starter.
- X As a senior in 1999 was named All-Big Ten Conference second-team selection and team MVP after completing 214-



of-341 passes (62.8 percent) for 2,586 yards, 20 touchdowns and only six interceptions.

- X Led Michigan to the Big Ten title as a iunior in 1998.
- X Served as Brian Griese's backup during the Wolverines national championship season, in which they went 12-0 in 1997.
- X Thomas Brady was born the son of Tom and Galynn Brady on Aug. 3, 1977 in San Mateo, Calif.
- X Blue Chip Illustrated and Prep Football All-American selection Junipero Serra High in San Mateo, Calif.
- X Added all-state and All-Far West honors as the team's Most Valuable Plaver.
- X Earned two letters in both football and baseball.
- X Was the starting varsity quarterback for two seasons (1993-94) and completed 236-of-447 passes (52.8 percent) for 3,702 yards and 31 touchdowns during his high school career.
- X Drafted in the 18th round of the 1995 Major League Baseball draft as a catcher by the Montreal Expos.
- X Inducted into the Junipero Serra High School Hall of Fame in 2003, joining fellow Serra High graduates Barry Bonds, Lynn Swann, Gregg Jeffries, Jim Fregosi, and his older sister Maureen, among many others.

BRADY'S CAREER PASSING STATISTICS

				F	assin	g							Yds	
Year	Team	GP	GS	Att	Cmp	Pct	Yds	Y/A	TD	Int	Lg	Sk	Lst	RTG
2000	New England	1	0	3	1	33.3	6	2.0	0	0	6	0	0	42.4
2001	New England	15	14	413	264	63.9	2,843	6.9	18	12	91	41	216	86.5
2002	New England	16	16	601	373	62.1	3,764	6.3	28	14	49	31	190	85.7
2003	New England	16	16	527	317	60.2	3,620	6.9	23	12	82	32	219	85.9
2004	New England	16	16	474	288	60.8	3,692	7.8	28	14	50	26	162	92.6
2005	New England	16	16	530	334	63.0	4,110	7.8	26	14	71	26	188	92.3
2006	New England	16	16	516	319	61.8	3,529	6.8	24	12	62	26	175	87.9
2007	New England	16	16	578	398	68.9	4,806	8.3	50	8	69	21	128	117.2
2008	New England	1	1	11	7	63.6	76	6.9	0	0	26	0	0	83.9
2009	New England	16	16	565	371	65.7	4,398	7.8	28	13	81	16	86	96.2
2010	New England	16	16	492	324	65.9	3,900	7.9	36	4	79	25	175	111.0
2011	New England	16	16	611	401	65.6	5,235	8.6	39	12	99	32	173	105.6
2012	New England	16	16	637	401	63.0	4,827	7.6	34	8	83	27	182	98.7
2013	New England	16	16	628	380	60.5	4,343	6.9	25	11	81	40	256	87.3
2014	New England	16	16	582	373	64.1	4,109	7.1	33	9	69	21	134	97.4
2015	New England	16	16	624	402	64.4	4,770	7.6	36	7	76	38	225	102.2
2016	New England	16	16	432	291	67.4	3,554	8.2	28	2	79	15	87	112.2
2017	New England	16	16	581	385	66.3	4,577	7.9	32	8	64	35	201	102.8
2018	New England	16	16	570	375	65.8	4,355	7.6	29	11	63	21	147	97.7
2019	New England	16	16	613	373	60.8	4,057	6.6	24	8	59	27	185	88.0
2020	Tampa Bay	7	7	268	176	65.7	1,910	7.1	18	4	50	8	49	102.7
NFL T	otals	292	290	10,256	6,553	63.9	76,481	7.5	559	183	99	508	3,176	97.1
				-			-							

, .				F	Passin							Yds		
Year	Team	GP	GS	Att	Cmp	Pct	Yds	Y/A	TD	Int	Lg	Sk	Lst	RTG
2001	New England	3	3	97	60	61.9	572	5.9	1	1	29	5	36	77.3
2003	New England	3	3	126	75	59.5	792	6.3	5	2	52	0	0	84.5
2004	New England	3	3	81	55	67.9	587	7.2	5	0	60	7	57	109.4
2005	New England	2	2	63	35	55.6	542	8.6	4	2	73	4	12	92.2
2006	New England	3	3	119	70	58.5	724	6.1	5	4	49	4	22	76.5
2007	New England	3	3	109	77	70.6	737	6.8	6	3	53	8	52	96.0
2009	New England	1	1	42	23	54.8	154	3.7	2	3	24	3	22	49.1
2010	New England	1	1	45	29	64.4	299	6.6	2	1	37	5	40	89.0
2011	New England	3	3	111	75	67.6	878	7.9	8	4	61	3	15	100.4
2012	New England	2	2	94	54	57.4	664	7.1	4	2	47	1	9	84.7
2013	New England	2	2	63	37	58.7	475	7.5	1	0	53	4	34	87.7
2014	New England	3	3	135	93	68.9	921	6.8	10	4	46	4	24	100.3
2015	New England	2	2	98	55	56.1	612	6.2	3	2	42	4	18	76.6
2016	New England	3	3	142	93	65.5	1,137	8.0	7	3	48	9	42	97.7
2017	New England	3	3	139	89	64.0	1,132	8.1	8	0	50	4	17	108.6
2018	New England	3	3	125	85	68.0	953	7.6	2	3	35	1	9	85.8
2019	New England	1	1	37	20	54.1	209	5.6	0	1	29	0	0	59.4
NFL T	otals	41	41	1.626	1.025	63.0	11.388	7.0	73	35	73	66	409	89.8

REGULAR SEASON SINGLE-GAME HIGHS

Pass Attempts: 65, vs. San Francisco, 12/16/12 (w/New England) Pass Completions: 39, twice, last vs. Buffalo, 9/14/09 (w/New England) Completion Percentage: 88.5, vs. Jacksonville, 12/27/09 (w/New England) Passing Yards: 517, at Miami, 9/12/11 (w/New England) Touchdowns: 6, twice, last vs. Tennessee, 10/18/09 (w/New England) Quarterback Rating: 158.3, twice, last at Detroit, 11/25/10 (w/New Englandd - min. 14 att.) Long Pass: 99-yard touchdown, at Miami, 9/12/11 (w/New England)

POSTSEASON SINGLE-GAME HIGHS

Pass Attempts: 62, vs. Atlanta, Super Bowl LI, 2/5/17 (w/New England) Pass Completions: 43, vs. Atlanta, Super Bowl LI, 2/5/17 (w/New England) Completion Percentage: 92.9, vs. Jacksonville, 1/12/08 (w/New England) Passing Yards: 505, vs. Philadelphia, Super Bowl LII 2/4/18 (w/New England) Touchdowns: 6, vs. Denver, 1/14/12 (w/New England) Quarterback Rating: 141.4, vs. Jacksonville, 1/12/08 (w/New England) Long Pass: 73-yard pass, at Denver, 1/14/05 (w/New England)

BRADY'S CAREER RUSHING & ADDITIONAL STATISTICS

Rush			V-I-	A		TD							
	Team	Att		Avg	Lg	TD	ъ.						
2000	New England	0	0	0	0	0		offs Rushing	_		_	_	
2001	New England	36	43	1.2	12	0	Year	Team	Att	Yds	Avg	Lg	TD
2002	New England	42	110	2.6	15	1	2001	New England	8	22	2.8	6	1
2003	New England	42	63	1.5	11	1	2003	New England	12	18	1.5	12	0
2004	New England	43	28	0.7	10	0	2004	New England	7	3	0.4	3	1
2005	New England	27	89	3.3	15	1	2005	New England	3	8	2.7	7	0
2006	New England	49	102	2.1	22	0	2006	New England	8	18	2.3	12	0
2007	New England	37	98	2.7	19	2	2007	New England	4	-1	-0.3	2	0
2008	New England	0	0	0	0	0	2009	New England	0	0	0	0	0
2009	New England	29	44	1.5	9	1	2010	New England	2	2	1.0	3	0
2010	New England	31	30	1.0	9	1	2011	New England	9	10	1.1	4	1
2011	New England	43	109	2.5	13	3	2012	New England	3	4	1.3	3	0
2012	New England	23	32	1.4	7	4	2013	New England	3	6	2.0	5	1
2013	New England	32	18	0.6	11	0	2014	New England	11	10	0.9	9	1
2014	New England	36	57	1.6	17	0	2015	New England	9	19	2.1	11	1
2015	New England	34	53	1.6	13	3	2016	New England	9	13	1.4	15	0
2016	New England	28	64	2.3	15	0	2017	New England	7	8	1.1	6	0
2017	New England	25	28	1.1	7	0	2018	New England	5	-4	-0.8	0	0
2018	New England	23	35	1.5	10	2	2019	New England	0	0	0	0	0
2019	New England	26	34	1.3	17	3	Totals		100	136	1.4	15	6
2020	Tampa Bay	16	7	0.4	4	2	·otais	•	.50	.50		.0	•
Totals	B	622	1,044	1.7	22	24							

ADDITIONAL STATS

Fumbles-Lost: 125-49 - 4-1 in 2020; 4-1 in 2019; 4-2 in 2018; 7-3 in 2017; 5-0 in 2016; 6-2 in 2015; 6-3 in 2014; 9-3 in 2013; 2-0 in 2012; 6-2 in 2011; 3-1 in 2010; 4-2 in 2009; 6-4 in 2007; 12-4 in 2006; 4-3 in 2005; 7-5 in 2004; 13-5 in 2003; 11-5 in 2002; 12-3 in 2001;

Misc. Tackles: 13 - 1 in 2019; 1 in 2018; 2 in 2015; 1 in 2014; 2 in 2012; 2 in 2004; 1 in 2002; 3 in 2001

Receiving: 2018: one for six yards - (11/11/18 at Tennessee); 2015: 1 for 36 yards (12/6/15 vs. Philadelphia); 2001: one for 23 yards (12/22/01 vs. Miami)

Punting: 2013: one for 32 yards, fair caught at 22-yard line (12/29/13 vs. Buffalo); 2011: 1 for 48 yards, downed at 10-yard line (1/14/12 vs. Denver); 2003: one for 48 yards, downed at one-vard line (12/7/03 vs. Miami) (12/22/01 vs. Miami)

BRADY'S GAME-BY-GAME STATISTICS

2020					PASS	SING					
DATE	OPP	ATT	СМР	PCT		YDS/ATT	TD	INT	LG	SK-YDS	RTG
Sept. 13	@NO	36	23	63.9	239	6.6	2	2	39	3-15	78.4
Sept. 20	CAR	35	23	65.7	217	6.2	1	1	50	0-0	80.3
Sept. 27	@DEN	38	25	65.8	297	7.8	3	0	47	2-12	115.8
Oct. 4	LAC	46	30	65.2	369	8.0	5	1	48	0-0	117.0
Oct. 8	@CHI	41	25	61.0	253	6.2	1	0	35	3-20	86.7
Oct. 18	GB	27	17	63.0	166	6.1	2	0	31	0-0	104.9
Oct. 25	@LV	45	33	73.3	369	8.2	4	0	35	0-0	127.0
Nov. 2	@NYG										
Nov. 8	NO										
Nov. 15	@CAR										
Nov. 23	LAR										
Nov. 29	KC										
Dec. 13	MIN										
Dec. 20	@ATL										
Dec. 27	@DET										
Jan. 3	ATL										
TOTALS		268	176	65.7	1,910	7.1	18	4	50	8-49	102.7

2019 (W/NEW E	NGLAND))		PASS						
DATE	OPP	ATT	CMP	PCT	YDS \	/DS/ATT	TD	INT	LG	SK-YDS	RTG
Sept. 8	PIT	36	24	66.7	341	9.5	3	0	58	1-7	124.9
Sept. 15	@MIA	28	20	71.4	264	9.4	2	0	32	2-9	124.7
Sept. 22	lУЛ	42	28	66.7	306	7.3	2	0	41	0-0	103.9
Sept. 29	@BUF	39	18	46.2	150	3.8	0	1	31	0-0	45.9
Oct. 6	@WAS	42	28	66.7	348	8.3	3	1	31	4-36	106.1
Oct. 10	NYG	41	31	75.6	334	8.1	0	1	36	3-21	88.9
Oct. 21	@NYJ	45	31	68.9	249	5.5	1	1	28	0-0	80.7
Oct. 27	CLE	36	20	55.6	259	7.2	2	0	59	3-20	96.9
Nov. 30	@BAL	46	30	65.2	285	6.2	1	1	30	2-17	80.4
Nov. 17	@PHI	47	26	55.3	216	4.6	0	0	30	1-7	67.3
Nov. 24	DAL	37	17	45.9	190	5.1	1	0	32	2-9	70.8
Dec. 1	@HOU	47	24	51.1	326	6.9	3	1	44	3-23	85.9
Dec. 8	KC	36	19	52.8	169	4.7	1	1	37	3-20	63.3
Dec. 15	@CIN	29	15	51.7	128	4.4	2	0	23	2-12	86.6
Dec. 21	BUF	33	26	78.8	271	8.2	1	0	31	0-0	111
Dec. 29	MIA	29	16	55.2	221	7.6	2	1	50	1-4	88.4
TOTALS		613	373	60.8	4,057	6.6	24	8	59	27-185	88.0
Playoffs											
DATE	OPP	ATT	СМР	PCT	YDS \	/DS/ATT	TD	INT	LG	SK-YDS	RTG
Sept. 8	PIT	37	20	54.1	209	5.6	0	1	29	0-0	59.4
TOTALS		37	20	54.1	209	5.6	0	1	29	0-0	59.4

2018 (W/NEW	ENGLAND)		PASS	SING					
DATE	OPP	ATT	СМР	PCT	YDS	YDS/ATT	TD	INT	LG	SK-YDS	RTG
Sept. 9	HOU	39	26	66.7	277	7.1	3	1	30	2-10	102.2
Sept. 16	@JAC	35	24	68.6	234	6.7	2	0	29	2-14	106.1
Sept. 23	@DET	26	14	53.8	133	5.1	1	1	19	2-13	65.1
Sept. 30	MIA	35	23	65.7	274	7.8	3	2	55	0-0	94.2
Oct. 4	IND	44	34	77.3	341	7.8	3	2	34	0-0	102.6
Oct. 14	KC	35	24	68.6	340	9.7	1	0	42	2-13	109.2
Oct. 21	@CHI	36	25	69.4	277	7.7	3	1	55	1-4	108.2
Oct. 29	@BUF	45	29	64.4	324	7.2	0	0	29	2-13	85.8
Nov. 4	GB	35	22	62.9	294	8.4	1	0	55	2-21	99.0
Nov. 11	@TEN	41	21	51.2	254	6.2	0	0	44	3-23	70.6
Nov. 25	@NYJ	31	20	64.5	283	9.1	2	0	36	0-0	115.4
Dec. 2	MIN	32	24	75.0	311	9.7	1	1	42	0-0	102.5
Dec. 9	@MIA	43	27	62.8	358	8.3	3	0	37	2-14	112.4
Dec. 16	@PIT	36	25	69.4	279	7.8	1	1	63	1-7	89.9
Dec. 23	BUF	24	13	54.2	126	5.3	1	2	32	1-9	48.3
Dec. 30	NYJ	33	24	72.7	250	7.6	4	0	20	1-6	133.8
TOTALS		570	375	65.8	4,355	7.6	29	11	63	21-147	97.7
Playoffs											
DATE	OPP	ATT	СМР	PCT	YDS	YDS/ATT	TD	INT	LG	SK-YDS	RTG
Jan. 13	LAC	44	34	77.3%	343	7.8	1	0	35	0-0	106.5
Jan. 20	@KC	46	30	65.2%	348	7.6	1	2	30	0-0	77.1
Feb. 3	LAR	35	21	60.0%	262	7.5	0	1	29	1-9	71.4
TOTALS		37	20	54.1	209	5.6	0	1	29	0-0	59.4

2017 (W/NEW	ENGLAND)		PASS	SING					
DATE	OPP	ATT	CMP	PCT	YDS	YDS/ATT	TD	INT	LG	SK-YDS	RTG
Sept. 7	KC	36	16	44.4	267	7.4	0	0	54	3-20	70.0
Sept. 17	@NO	39	30	76.9	447	11.5	3	0	53	2-11	139.6
Sept. 24	HOU	35	25	71.4	378	10.8	5	0	47	5-41	146.2
Oct. 1	CAR	45	32	71.1	307	6.8	2	0	43	3-14	104.6
Oct. 5	@TB	40	30	75.0	303	7.6	1	1	34	3-14	94.1
Oct. 15	@NYJ	38	20	52.6	257	6.8	2	1	42	0-0	80.7
Oct. 22	ATL	29	21	72.4	249	8.6	2	0	30	2-8	121.2
Oct. 29	LAC	47	32	68.1	333	7.1	1	0	27	3-16	95.4
Nov. 12	@DEN	34	25	73.5	266	7.8	3	0	27	1-6	125.4
Nov. 19	@OAK	37	30	81.1	340	9.2	3	0	64	1-8	132.0
Nov. 26	MIA	28	18	64.3	227	8.1	4	1	39	1-6	114.1
Dec. 3	@BUF	30	21	70.0	258	8.6	0	1	30	3-14	82.4
Dec. 11	@MIA	43	24	55.8	233	5.4	1	2	38	2-10	59.5
Dec. 17	@PIT	35	22	62.9	298	8.5	1	1	43	2-15	87.6
Dec. 24	BUF	28	21	75.0	224	8.0	2	1	24	2-6	106.8
Dec. 31	NYJ	37	18	48.6	190	5.1	2	0	37	2-12	82.0
TOTALS		581	385	66.3	4,577	7.9	32	8	64	35-201	102.8
Playoffs											
DATE	OPP	ATT	СМР	PCT	YDS	YDS/ATT	TD	INT	LG	SK-YDS	RTG
Jan. 13	TEN	53	35	66.0	337	6.4	3	0	31	0-0	102.5
Jan. 21	JAC	38	26	68.4	290	7.6	2	0	31	3-12	108.4
Feb. 4	PHI	48	28	58.3	505	10.5	3	0	31	1-5	115.4
TOTALS		139	89	64.0	1,132	8.1	8	0	50	4-17	108.6

2016 (W/NEW	ENGLAND)		PASS	SING					
DATE	OPP	ATT	СМР	PCT	YDS	YDS/ATT	TD	INT	LG	SK-YDS	RTG
Sept. 11	@ARI			S	Suspend	ed					
Sept. 18	MIA			S	Suspend	ed					
Sept. 22	HOU			S	Suspend	ed					
Oct. 2	BUF			S	Suspend	ed					
Oct. 9	@CLE	40	28	70.0	406	10.2	3	0	63	1-3	127.7
Oct. 16	CIN	35	29	82.9	376	10.7	3	0	39	3-18	140.0
Oct. 23	@PIT	26	19	73.1	222	8.5	2	0	37	0-0	124.2
Oct. 30	@BUF	33	22	66.7	315	9.5	4	0	53	4-22	137.0
Nov. 13	SEA	32	23	71.9	316	9.9	0	1	36	2-12	90.1
Nov. 20	@SF	40	24	60.0	280	7.0	4	0	56	1-7	114.6
Nov. 27	@NYJ	50	30	60.0	286	5.7	2	0	25	0-0	89.3
Dec. 4	LAR	46	33	71.7	269	5.8	1	0	32	0-0	93.5
Dec. 12	BAL	38	25	65.8	406	10.7	3	1	79	1-5	116.8
Dec. 18	@DEN	32	16	50.0	188	5.9	0	0	34	2-11	68.2
Dec. 24	NYJ	27	17	63.0	214	7.9	3	0	35	1-9	124.6
Jan. 1	@MIA	33	25	75.8	276	8.4	3	0	77	0-0	130.4
TOTALS		581	385	66.3	4,577	7.9	32	8	64	35-201	102.8
Playoffs											
DATE	OPP	ATT	CMP	PCT	YDS	YDS/ATT	TD	INT	LG	SK-YDS	RTG
Jan. 14	HOU	38	18	47.4	287	7.6	2	2	48	2-8	68.6
Jan. 22	PIT	42	32	76.2	384	9.1	3	0	41	2-10	127.5
Feb. 5	ATL	62	43	69.4	466	7.5	2	1	28	5-24	95.2
TOTALS		142	93	65.5	1,137	8.0	7	3	48	9-42	97.7

2015 (W/NEW E	NGI AND	13		PASS	ING					
DATE	OPP	ATT	CMP	PCT		YDS/ATT	TD	INT	LG	SK-YDS	RTG
Sept. 10	PIT	32	25	78.1	288	9.0	4	0	52	2-7	143.8
Sept. 20	@BUF	59	38	64.4	466	7.9	3	0	40	2-15	105.6
Sept. 27	JAC	42	33	78.6	358	8.5	2	0	43	2-12	118.1
Oct. 11	@DAL	27	20	74.1	275	10.2	2	0	59	5-28	130.9
Oct. 18	@IND	37	23	62.2	312	8.4	3	1	39	2-11	104.8
Oct. 25	NYJ	54	34	63.0	355	6.6	2	0	27	3-18	94.3
Oct. 29	MIA	38	26	68.4	356	9.4	4	0	47	2-14	133.2
Nov. 8	WAS	39	26	66.7	299	7.7	2	1	48	0-0	96.0
Nov. 15	@NYG	42	26	61.9	334	8.0	2	1	76	3-5	92.8
Nov. 23	BUF	39	20	51.3	277	7.1	1	1	41	1-6	72.3
Nov. 29	@DEN	42	23	54.8	280	6.7	3	0	63	3-18	99.3
Dec. 6	PHI	56	29	51.8	312	5.6	3	2	30	4-24	71.4
Dec. 13	@HOU	30	22	73.3	226	7.5	2	0	45	3-29	116.8
Dec. 20	TEN	35	23	65.7	267	7.6	2	0	31	2-14	107.7
Dec. 27	@NYJ	31	22	71.0	231	7.5	1	1	30	2-10	89.6
Jan. 3	@MIA	21	12	57.1	134	6.4	0	0	68	2-14	76.3
TOTALS		624	402	64.4	4,770	7.6	36	7	76	38-225	102.2
Playoffs											
DATE	OPP	ATT	СМР	PCT	YDS Y	YDS/ATT	TD	INT	LG	SK-YDS	RTG
Jan. 16	KC	42	28	66.7	302	7.2	2	0	42	0-0	103.5
Jan. 24	@DEN	56	27	48.2	310	5.5	1	2	40	4-18	56.4
TOTALS		98	55	56.1	612	6.2	3	2	42	4-18	76.6

0014											
		ENGLAND			PASS						
DATE	OPP	ATT	СМР	PCT	YDS	YDS/ATT	TD	INT	LG	SK-YDS	RTG
Sept. 7	@MIA	56	29	51.8	249	4.4	1	0	44	4-23	69.7
Sept. 14	@MIN	21	14	66.7	149	7.1	1	0	44	1-7	103.1
Sept. 21	OAK	37	24	64.9	234	6.3	1	0	22	2-13	91.5
Sept. 29	@KC	23	14	60.9	159	6.9	1	2	44	2-8	59.9
Oct. 5	CIN	35	23	65.7	292	8.3	2	0	30	1-7	110.7
Oct. 12	@BUF	37	27	73.0	361	9.8	4	0	56	2-15	139.6
Oct. 16	NYJ	37	20	54.1	261	7.1	3	0	49	1-1	103.5
Oct. 26	CHI	35	30	85.7	354	10.1	5	0	46	0-0	148.4
Nov. 2	DEN	53	33	62.3	333	6.3	4	1	26	1-1	97.4
Nov. 16	@IND	30	19	63.3	257	8.6	2	2	39	0-0	85.0
Nov. 23	DET	53	38	71.7	349	6.6	2	1	24	0-0	94.0
Nov. 30	@GB	35	22	62.9	245	7.0	2	0	29	1-9	102.7
Dec. 7	@SD	44	28	63.6	317	7.2	2	1	69	1-7	90.8
Dec. 14	MIA	35	21	60.0	287	8.2	2	1	35	0-0	93.4
Dec. 21	@NYJ	35	23	65.7	182	5.2	1	1	14	4-36	76.1
Dec. 28	BUF	16	8	50.0	80	5.0	0	0	27	1-7	64.6
TOTALS		582	373	64.1	4,109	7.1	33	9	69	21-134	97.4
Playoffs											
DATE	OPP	ATT_	СМР	PCT	YDS	YDS/ATT	TD	INT	LG	SK-YDS	RTG
Jan. 10	BAL	50	33	66.0	367	7.3	3	1	46	2-10	99.3
Jan. 18	IND	35	23	65.7	226	6.5	3	1	30	1-6	100.4
Feb. 1	SEA	50	37	74.0	328	6.6	4	2	23	1-8	101.1
TOTALS		135	93	68.9	921	6.8	10	4	46	4-24	100.3

2012	AZ/AIFTAZ	ENCLAND			DACC	NINO					
DATE	W/NEW I	ENGLAND ATT	CMP	PCT	PASS	YDS/ATT	TD	INT	LG	SK-YDS	RTG
Sept. 8	@BUF	52	29	55.8	288	5.5	2	1	35	3-15	76.4
	_							•			
Sept. 12	NYJ	39	19	48.7	185	4.7	1	0	39	1-7	71.0
Sept. 22	TB	36	25	69.4	225	6.3	2	1	20	3-23	92.9
Sept. 29	@ATL	31	20	64.5	316	10.2	2	0	49	0-0	119.8
Oct. 6	@CIN	38	18	47.5	197	5.2	0	1	53	4-31	52.2
Oct. 13	NO	43	25	58.1	269	6.3	1	1	23	5-34	74.7
Oct. 20	@NYJ	46	22	47.8	228	5.0	0	1	30	4-23	53.5
Oct. 27	MIA	22	13	59.1	116	5.3	1	1	26	3-16	69.5
Nov. 3	PIT	33	23	69.7	432	13.1	4	0	81	3-19	151.8
Nov. 18	@CAR	40	29	72.5	296	7.4	1	1	37	2-13	91.3
Nov. 24	DEN	50	34	68.0	344	6.9	3	0	43	3-20	107.4
Dec. 1	@HOU	41	29	70.7	371	9.0	2	1	50	1-6	104.8
Dec. 8	CLE	52	32	61.5	418	8.0	2	1	50	4-21	91.7
Dec. 15	@MIA	55	34	61.8	364	6.6	2	1	30	1-7	85.7
Dec. 22	@BAL	26	14	53.8	172	6.6	1	0	34	2-14	87.3
Dec. 29	BUF	24	14	58.3	122	5.1	1	1	22	1-7	68.4
TOTALS		628	380	60.5	4,343	6.9	25	11	81	40-256	87.3
Playoffs											
DATE	OPP	ATT	CMP	PCT	YDS '	YDS/ATT	TD	INT	LG	SK-YDS	RTG
Jan. 11	IND	25	13	52.0	198	7.9	0	0	53	2-13	78.4
Jan. 19	@DEN	38	24	63.2	277	7.3	1	0	27	2-21	93.9
TOTALS		63	37	58.7	475	7.5	1	0	53	4-34	87.7

2012 (W/NEW	ENGLAND)		PASS	ING					
DATE	OPP	ATT	CMP	PCT		DS/ATT	TD	INT	LG	SK-YDS	RTG
Sept. 9	@TEN	31	23	74.2	236	7.6	2	0	28	1-8	117.1
Sept. 16	ARI	46	28	60.9	316	6.9	1	1	36	4-19	79.6
Sept. 23	@BAL	41	28	68.3	335	8.2	1	0	59	2-16	101.2
Sept. 30	@BUF	36	22	61.1	340	9.4	3	0	41	1-7	120.1
Oct. 7	DEN	31	23	74.2	223	7.2	1	0	25	4-30	104.6
Oct. 14	@SEA	58	36	62.1	395	6.8	2	2	46	1-7	79.3
Oct. 21	NYJ	42	26	61.9	259	6.2	2	0	21	1-9	95.2
Oct. 28	@STL	35	23	65.7	304	8.7	4	0	32	0-0	131.1
Nov. 11	BUF	38	23	60.5	237	6.2	2	0	24	1-7	96.1
Nov. 18	IND	35	24	68.6	331	9.5	3	0	36	0-0	127.2
Nov. 22	@NYJ	27	18	66.7	323	12.0	3	0	83	0-0	144.5
Dec. 2	@MIA	40	24	60.0	238	6.0	1	1	31	4-25	74.8
Dec. 10	HOU	35	21	60.0	296	8.5	4	0	63	1-7	125.4
Dec. 16	SF	65	36	55.4	443	6.8	1	2	53	3-18	68.9
Dec. 23	@JAC	41	24	58.5	267	6.5	2	2	32	3-21	73.9
Dec. 30	MIA	36	22	61.1	284	7.9	2	0	25	1-8	104.4
TOTALS		637	401	63.0	4,827	7.6	34	8	83	27-182	98.7
Playoffs											
DATE	OPP	ATT	СМР	PCT	YDS Y	DS/ATT	TD	INT	LG	SK-YDS	RTG
Jan. 13	HOU	40	25	62.5	344	8.6	3	0	47	1-9	115.0
Jan. 20	BAL	54	29	53.7	320	5.9	1	2	36	0-0	63.2
TOTALS		94	54	57.4	664	7.1	4	2	47	1-9	84.7

2011 N	V/NEW E	NGLAND)			PASS	ING					
DATE	OPP	ATT	СМР	PCT		YDS/ATT	TD	INT	LG	SK-YDS	RTG
Sept. 12	@MIA	48	32	66.7	517	10.8	4	1	99	1-1	121.6
Sept. 18	SD	40	31	77.5	423	10.6	3	0	33	2-13	135.7
Sept. 25	@BUF	45	30	66.7	387	8.6	4	4	33	0-0	86.1
Oct. 2	@OAK	30	16	53.3	226	7.5	2	0	32	1-0	100.1
Oct. 9	NYJ	33	24	72.7	321	9.7	1	1	73	4-27	100.7
Oct. 16	DAL	41	27	65.9	289	7.0	2	2	45	3-19	82.3
Oct. 30	@PIT	35	24	68.6	198	5.7	2	0	23	3-28	101.8
Nov. 6	NYG	49	28	57.1	342	7.0	2	2	28	2-10	75.4
Nov. 13	@NYJ	39	26	66.7	329	8.4	3	0	53	0-0	118.4
Nov. 21	KC	27	15	55.6	234	8.7	2	0	52	3-11	109.2
Nov. 27	@PHI	34	24	70.6	361	10.6	3	0	63	1-8	134.6
Dec. 4	IND	38	29	76.3	289	7.6	2	0	23	1-0	114.9
Dec. 11	@WAS	37	22	59.5	357	9.6	3	1	50	1-5	107.6
Dec. 18	@DEN	34	23	67.6	320	9.4	2	0	46	2-10	117.3
Dec. 24	MIA	46	27	58.7	304	6.6	1	0	42	4-23	85.8
Jan. 1	BUF	35	23	65.7	338	9.7	3	1	53	4-18	113.8
TOTALS		611	401	65.6	5,235	8.6	39	12	99	32-173	105.6
Playoffs											
DATE	OPP	ATT	CMP	PCT	YDS Y	YDS/ATT	TD	INT	LG	SK-YDS	RTG
Jan. 14	DEN	34	26	76.5	363	10.7	6	1	61	0-0	137.6
Jan. 22	BAL	36	22	61.1	239	6.6	0	2	23	1-5	57.5
Feb. 5	NYG	41	27	65.9	276	6.7	2	1	21	2-10	91.1
TOTALS		111	75	67.6	878	7.9	8	4	61	3-15	100.4

2010 (W/NEW E	NGLAND))		PASS	ING					
DATE	OPP	ATT	СМР	PCT	YDS Y	DS/ATT	TD	INT	LG	SK-YDS	RTG
Sept. 12	CIN	35	25	71.4	258	7.4	3	0	45	0-0	120.9
Sept. 19	@NYJ	36	20	55.6	248	6.9	2	2	46	1-9	72.5
Sept. 26	BUF	27	21	77.8	252	9.3	3	0	35	1-7	142.6
Oct. 4	@MIA	24	19	79.2	153	6.4	1	0	17	3-7	107.1
Oct. 17	BAL	44	27	61.4	292	6.6	1	2	30	3-25	69.5
Oct. 24	@SD	32	19	59.4	159	5.0	1	0	24	4-31	82.7
Oct. 31	MIN	27	16	59.3	240	8.9	1	0	65	0-0	100.8
Nov. 7	@CLE	36	19	52.8	224	6.2	2	0	26	1-9	90.5
Nov. 14	@PIT	43	30	69.8	350	8.1	3	0	45	0-0	117.4
Nov. 21	IND	25	19	76.0	186	7.4	2	0	25	1-8	123.1
Nov. 25	@DET	27	21	77.8	341	12.6	4	0	79	1-3	158.3
Dec. 6	NYJ	29	21	72.4	326	11.2	4	0	50	3-22	148.9
Dec. 12	@CHI	40	27	67.5	369	9.2	2	0	59	3-18	113.4
Dec. 19	GB	24	15	62.5	163	6.8	2	0	35	3-27	110.2
Dec. 26	@BUF	27	15	55.6	140	5.2	3	0	23	1-9	107.0
Jan. 2	MIA	16	10	62.5	199	12.4	2	0	40	0-0	145.6
TOTALS		492	324	65.9	3,900	7.9	36	4	79	25-175	111.0
Playoffs											
DATE	OPP	ATT	CMP	PCT	YDS Y	DS/ATT	TD	INT	LG	SK-YDS	RTG
Jan. 16	NYJ	45	29	64.4	299	6.6	2	1	37	5-40	89.0
TOTALS		45	29	64.4	299	6.6	2	1	37	5-40	89.0

	W/NEW I				PASS					OV 1/70	
DATE	OPP	ATT	СМР	PCT	YDS Y	/DS/ATT	TD	INT	LG	SK-YDS	RTG
Sept. 14	BUF	53	39	73.6	378	7.1	2	1	31	1-10	97.8
Sept. 20	@NYJ	47	23	48.9	216	4.6	0	1	29	0-0	53.1
Sept. 27	ATL	42	25	59.5	277	6.6	1	0	36	0-0	87.1
Oct. 4	BAL	32	21	65.6	258	8.1	1	0	34	3-24	100.8
Oct. 11	@DEN	33	19	57.6	215	6.5	2	0	36	1-6	97.4
Oct. 18	TEN	34	29	85.3	380	11.2	6	0	48	2-6	152.8
Oct. 25	@TB	32	23	71.9	308	9.6	3	2	54	1-1	107.3
Nov. 8	MIA	37	25	67.6	332	9.0	1	1	71	2-9	93.5
Nov. 15	@IND	42	29	69.0	375	8.9	3	1	63	2-11	110.7
Nov. 22	NYJ	41	28	68.3	310	7.6	1	0	43	2-11	98.6
Nov. 30	@NO	36	21	58.3	237	6.6	0	2	47	1-4	55.0
Dec. 6	@MIA	29	19	65.5	352	12.1	2	2	81	0-0	101.5
Dec. 13	CAR	32	19	59.4	192	6.0	1	1	23	0-0	74.0
Dec. 20	@BUF	23	11	47.8	115	5.0	1	1	16	0-0	59.1
Dec. 27	JAC	26	23	88.5	267	10.3	4	0	29	0-0	149
Jan. 3	@HOU	26	17	65.4	186	7.2	0	1	41	1-4	70.4
TOTALS		565	371	65.7	4,398	7.8	28	13	81	16-86	96.2
Playoffs											
DATE	OPP	ATT	CMP	PCT	YDS \	/DS/ATT	TD	INT	LG	SK-YDS	RTG
Jan. 10	BAL	42	23	54.8	154	3.7	2	3	24	3-22	49.1
TOTALS		42	23	54.8	154	3.7	2	3	24	3-22	49.1

2008	(W/NEW	ENGLANI	D)		PASS	ing								
DATE	OPP	ATT	CMP	PCT	YDS Y	/DS/ATT	TD	INT	LG	SK-YDS	RTG			
Sept. 7	KC	11	7	63.6	76	6.9	0	0	26	0-0	83.9			
Sept. 14	@NYJ				Inju	red Rese	ve							
Sept. 21	MIA				Inju	red Rese	ve							
Oct. 5	@SF				lnju	red Rese	ve							
Oct. 12	@SD				lnju	red Rese	ve							
Oct. 20	DEN		Injured Reserve											
Oct. 26	STL		Injured Reserve											
Nov. 2	@IND				lnju	red Rese	ve							
Nov. 9	BUF				lnju	red Rese	ve							
Nov. 13	NYJ				lnju	red Rese	ve							
Nov. 23	@MIA				lnju	red Rese	ve							
Nov. 30	PIT				lnju	red Rese	ve							
Dec. 7	@SEA				lnju	red Rese	ve							
Dec. 14	@OAK		Injured Reserve											
Dec. 21	ARI				Inju	red Rese	ve							
Dec. 28	@BUF				lnju	red Rese	ve							
TOTALS		11	7	63.6	76	6.9	0	0	26	0-0	83.9			

2007 (W/NEW	ENGLAND)		PASS	SING					
DATE	OPP	ATT	СМР	PCT	YDS Y	YDS/ATT	TD	INT	LG	SK-YDS	RTG
Sept. 9	@NYJ	28	22	78.6	297	10.6	3	0	51	0-0	146.6
Sept. 16	SD	31	25	80.6	279	9.0	3	1	34	2-16	123
Sept. 23	BUF	29	23	79.3	311	10.7	4	0	45	1-3	150.9
Oct. 1	@CIN	32	25	78.1	231	7.2	3	1	23	0-0	115.0
Oct. 7	CLE	38	22	57.9	265	7.0	3	0	35	0-0	105.7
Oct. 14	@DAL	46	31	67.4	388	8.4	5	0	69	3-15	129.6
Oct. 21	@MIA	25	21	84.0	354	14.2	6	0	50	1-10	158.3
Oct. 28	WAS	38	29	76.3	306	8.1	3	0	35	1-0	125.5
Nov. 4	@IND	32	21	65.6	255	8.0	3	2	55	2-18	95.2
Nov. 18	@BUF	39	31	79.5	373	9.6	5	0	43	0-0	146.1
Nov. 25	PHI	54	34	63.0	380	7.0	1	0	42	3-18	90.0
Dec. 3	@BAL	38	18	47.4	257	6.8	2	1	43	3-21	76.3
Dec. 9	PIT	46	32	69.6	399	8.7	4	0	63	0-0	125.2
Dec. 16	NYJ	27	14	51.9	140	5.2	0	1	46	1-6	51.5
Dec. 23	MIA	33	18	54.5	215	6.5	3	2	48	3-11	79.7
Dec. 29	@NYG	42	32	76.2	356	8.5	2	0	65	1-10	116.8
TOTALS		578	398	68.9	4,806	8.3	50	8	69	21-128	117.2
Playoffs											
DATE	OPP	ATT	СМР	PCT	YDS Y	YDS/ATT	TD	INT	LG	SK-YDS	RTG
Jan. 12	JAC	28	26	92.9	262	9.4	3	0	53	1-4	141.1
Jan. 20	SD	33	22	66.7	209	6.3	2	3	18	2-11	66.4
Feb. 3	NYG	48	29	60.4	266	5.5	1	0	19	5-37	82.5
TOTALS		109	77	70.6	737	6.8	6	3	53	8-52	96.0

2006 (W/NEW ENGLAND) PASSING													
DATE	OPP	ATT	CMP	PCT		YDS/ATT	TD	INT	LG	SK-YDS	RTG		
Sept. 10	BUF	23	11	47.8	163	7.1	2	1	34	3-27	82.3		
Sept. 17	@NYJ	29	15	51.7	220	7.6	1	1	29	1-9	73.9		
Sept. 24	DEN	55	31	56.4	320	5.8	1	0	31	0-0	79.4		
Oct. 1	@CIN	26	15	57.7	188	7.2	2	1	35	0-0	89.9		
Oct. 8	MIA	29	16	55.2	140	4.8	2	0	15	1-6	91.2		
Oct. 22	@BUF	27	18	66.7	195	7.2	2	0	35	4-24	112.4		
Oct. 30	@MIN	43	29	67.4	372	8.7	4	1	45	3-27	115.6		
Nov. 5	IND	35	20	57.1	201	5.7	0	4	39	0-0	34.0		
Nov. 12	NYJ	36	24	66.7	253	7.0	1	1	33	4-21	84.6		
Nov. 19	@GB	31	20	64.5	244	7.9	4	0	54	1-4	128.2		
Nov. 26	CHI	33	22	66.7	267	8.1	1	2	40	0-0	76.2		
Dec. 3	DET	38	27	71.1	305	8.0	0	1	28	2-21	83.8		
Dec.10	@MIA	25	12	48.0	78	3.1	0	0	21	4-20	55.1		
Dec. 17	HOU	23	16	69.6	109	4.7	2	0	43	1-4	108.8		
Dec. 24	@JAC	39	28	71.8	249	6.4	1	0	36	1-7	97.1		
Dec. 31	@TEN	24	15	62.5	225	9.4	1	0	62	1-5	107.1		
TOTALS		516	319	61.8	3,529	6.8	24	12	62	26-175	87.9		
Playoffs													
DATE	OPP	ATT	CMP	PCT	YDS Y	YDS/ATT	TD	INT	LG	SK-YDS	RTG		
Jan. 7	NYJ	34	22	64.7	212	6.2	2	0	31	1-12	101.6		
Jan. 14	@SD	51	27	52.9	280	5.5	2	3	49	2-4	57.6		
Jan. 21	@IND	34	21	61.8	232	6.8	1	1	27	1-6	79.5		
TOTALS		119	70	58.8	724	6.1	5	4	49	4-22	76.5		

		ENGLAND			PAS						
DATE	OPP	ATT	CMP	PCT	YDS	YDS/ATT	TD	INT	LG	SK-YDS	RTG
Sept. 8	OAK	38	24	63.2	306	8.1	2	0	35	0-0	105.8
Sept. 18	@CAR	44	23	52.3	270	6.1	1	1	71	2-21	69.3
Sept. 25	@PIT	41	31	75.6	372	9.1	0	1	30	3-26	92.7
Oct. 2	SD	32	19	59.4	224	7.0	1	1	30	1-8	78.1
Oct. 9	@ATL	27	22	81.5	350	13	3	1	55	1-8	140.4
Oct. 16	@DEN	46	24	52.2	299	6.5	1	0	49	0-0	79.9
Oct. 30	BUF	21	14	66.7	199	9.5	1	0	37	3-19	113.0
Nov. 7	IND	33	22	66.7	265	8.0	3	0	35	1-18	121.4
Nov. 13	@MIA	36	21	58.3	275	7.6	2	2	59	2-1	77.9
Nov. 20	NO	29	15	51.7	222	7.7	3	0	60	3-28	111.6
Nov. 27	@KC	40	22	55.0	248	6.2	1	4	25	3-16	42.5
Dec. 4	NYJ	37	27	73.0	271	7.3	0	0	25	2-20	93.4
Dec. 11	@BUF	38	29	76.3	329	8.7	2	2	40	1-1	97.4
Dec. 17	TB	31	20	64.5	258	8.3	3	0	37	1-5	122.8
Dec. 26	@NYJ	29	18	62.1	185	6.4	2	1	23	3-17	89.0
Jan. 1	MIA	8	3	37.5	37	4.6	1	1	18	0-0	52.6
TOTALS		530	334	63.0	4,110	7.8	26	14	71	26-188	92.3
Playoffs											
DATE	OPP	ATT	СМР	PCT	YDS	YDS/ATT	TD	INT	LG	SK-YDS	RTG
Jan. 7	JAC	27	15	55.6	201	7.4	3	0	63	4-12	116.4
Jan. 14	@DEN	36	20	55.6	341	9.5	1	2	73	0-0	74.0
TOTALS		63	35	55.6	542	8.6	4	2	73	4-12	92.2
				23.0			•	_			

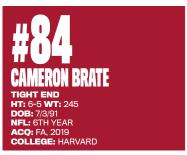
2004	(W/NEW	ENGLAND)		PASS	SING					
DATE	OPP	ATT	СМР	PCT	YDS	YDS/ATT	TD	INT	LG	SK-YDS	RTG
Sept. 9	IND	38	26	68.4	335	8.8	3	1	29	2-15	111.2
Sept. 19	@ARI	26	15	57.7	219	8.4	2	2	27	2-12	78.8
Oct. 3	@BUF	30	17	56.7	298	9.9	2	0	44	0-0	112.9
Oct. 10	MIA	19	7	36.8	76	4.0	2	1	28	1-7	62.6
Oct. 17	SEA	30	19	63.3	231	7.7	1	1	48	1-7	84.2
Oct. 24	NYJ	29	20	69.0	230	7.9	1	0	42	3-20	104.1
Oct. 31	@PIT	43	25	58.1	271	6.3	2	2	23	4-28	72.9
Nov. 7	@STL	31	18	58.1	234	7.5	2	0	50	2-9	103.4
Nov. 14	BUF	35	19	54.3	233	6.7	2	1	47	2-13	82.2
Nov. 22	@KC	26	17	65.4	315	12.1	1	0	48	1-6	119.9
Nov. 28	BAL	30	15	50.0	172	5.7	0	0	37	1-2	67.6
Dec. 5	@CLE	20	11	55.0	157	7.8	1	1	44	2-14	76.5
Dec. 12	CIN	26	18	69.2	260	10.0	2	0	48	1-3	127.1
Dec. 20	@MIA	29	18	62.1	171	5.9	3	4	31	2-15	73.3
Dec. 26	@NYJ	32	21	63.6	264	8.3	2	0	35	1-6	112.0
Jan. 2	SF	30	22	73.3	226	7.5	2	1	25	1-5	102.9
TOTALS		474	288	60.8	3,692	7.8	28	14	50	26-162	92.6
Playoffs											
DATE	OPP	ATT	СМР	PCT	YDS	YDS/ATT	TD	INT	LG	SK-YDS	RTG
Jan. 16	IND	27	18	66.7	144	5.3	1	0	17	3-29	92.2
Jan. 23	@PIT	21	14	66.7	207	9.9	2	0	60	2-11	130.5
Feb. 6	PHI	33	23	69.7	236	7.2	2	0	27	2-17	110.2
TOTALS		81	55	67.9	587	7.2	5	0	60	7-57	109.4

2003	(W/NEW	ENGLAND))		PASSING						
DATE	OPP	ATT	CMP	PCT		YDS/ATT	TD	INT	LG	SK-YDS	RTG
Sept. 7	@BUF	28	14	50.0	123	4.4	0	4	42	2-20	22.5
Sept. 14	@PHI	44	30	68.2	255	5.8	3	0	27	2-7	105.8
Sept. 21	NYJ	25	15	60.0	181	7.2	0	0	31	5-34	82.2
Sept. 28	@WAS	38	25	65.8	289	7.6	2	3	29	1-8	73.2
Oct. 5	TEN	31	17	54.8	219	7.1	1	0	58	3-26	0.88
Oct. 12	NYG	21	8	38.1	112	5.3	0	0	39	2-21	56.1
Oct. 19	@MIA	34	24	70.6	283	8.3	2	0	82	1-10	115.2
Oct. 26	CLE	33	20	60.6	259	7.8	0	0	45	1-6	85.3
Nov. 3	@DEN	35	20	57.1	350	10.0	3	1	66	0-0	108.0
Nov. 16	DAL	34	15	44.1	212	6.2	0	0	57	2-9	64.8
Nov. 23	@HOU	47	29	61.7	368	7.8	2	2	33	4-24	82.6
Nov. 30	@IND	35	26	74.3	236	6.7	2	2	31	2-10	87.3
Dec. 7	MIA	31	16	51.6	163	5.3	0	0	25	3-13	67.0
Dec. 14	JAC	34	22	64.7	228	6.7	2	0	32	2-16	103.6
Dec. 20	@NYJ	25	15	60.0	138	5.5	2	0	35	0-0	101.8
Dec. 27	BUF	32	21	65.6	204	6.4	4	0	30	2-14	122.9
TOTALS		527	317	60.2	3,620	6.9	23	12	82	32-219	85.9
Playoffs											
DATE	OPP	ATT	CMP	PCT	YDS '	YDS/ATT	TD	INT	LG	SK-YDS	RTG
Jan. 10	TEN	41	21	51.2	201	4.9	1	0	41	0-0	73.3
Jan. 18	IND	37	22	59.5	237	6.4	1	1	28	0-0	76.1
Feb. 1	CAR	48	32	66.7	354	7.4	3	1	52	0-0	100.5
TOTALS		126	75	59.5	792	6.3	5	2	52	0-0	84.5

2002	(W/NEW E	ENGLAN	D)		PASS	ING					
DATE	OPP	ATT	CMP	PCT	YDS Y	/DS/ATT	TD	INT	LG	SK-YDS	RTG
Sept. 9	PIT	43	29	67.4	294	6.8	3	0	40	2-14	110
Sept. 15	@NYJ	35	25	71.4	269	7.7	2	1	49	0-0	100.8
Sept. 22	KC	54	39	72.2	410	7.6	4	1	38	4-11	110.9
Sept. 29	@SD	53	36	67.9	353	6.7	2	2	26	0-0	83.3
Oct. 6	@MIA	31	17	54.8	240	7.7	2	2	34	3-32	74.7
Oct. 13	GB	44	24	54.5	183	4.2	1	3	18	2-17	44.0
Oct. 27	DEN	29	15	51.7	130	4.5	1	0	17	5-20	75.4
Nov. 3	@BUF	26	22	84.6	265	10.2	3	0	31	1-2	147.6
Nov. 10	@CHI	55	36	65.5	328	6.0	3	1	36	2-13	92.1
Nov. 17	@OAK	30	18	60.0	172	5.7	0	0	33	4-25	76.0
Nov. 24	MIN	34	21	61.8	239	7.0	3	0	27	2-20	112.3
Nov. 28	@DET	30	18	60.0	210	7.0	0	1	28	0-0	67.4
Dec. 8	BUF	27	15	55.6	183	6.8	2	0	41	0-0	101.3
Dec. 16	@TEN	29	14	48.3	134	4.6	0	1	35	3-17	47.2
Dec. 22	NYJ	37	19	51.4	133	3.6	1	1	15	2-14	57.6
Dec. 29	MIA	44	25	56.8	221	5.0	1	1	23	1-5	68.5
TOTALS		601	373	62.1	3,764	6.3	28	14	49	31-190	85.7

2001	W/NEW	ENGLAND))		PASS	ING					
DATE	OPP	ATT	CMP	PCT	YDS \	/DS/ATT	TD	INT	LG	SK-YDS	RTG
Sept. 9	@CIN					DNP					
Sept. 23	NYJ	10	5	50.0	46	4.6	0	0	21	0-0	62.9
Spet. 30	IND	23	13	56.5	168	7.3	0	0	38	1-9	79.6
Oct. 7	@MIA	24	12	50.0	86	3.6	0	0	15	4-17	58.7
Oct. 14	SD	54	33	61.1	364	6.7	2	0	26	3-19	93.4
Oct. 21	@IND	20	16	80.0	202	10.1	3	0	91	0-0	148.3
Oct. 28	@DEN	38	25	65.8	203	5.3	2	4	30	2-20	57.1
Nov. 4	@ATL	31	21	67.7	250	8.1	3	0	44	3-14	124.4
Nov. 11	BUF	21	15	71.4	107	5.1	1	1	26	7-36	78.9
Nov. 18	STL	27	19	70.4	185	6.9	1	2	27	2-6	70.8
Nov. 25	NO	26	19	73.1	258	9.9	4	0	41	4-17	143.9
Dec. 2	@NYJ	28	20	71.4	213	7.6	0	0	46	3-22	93.3
Dec. 9	CLE	28	19	67.9	218	7.8	0	2	23	3-9	61.3
Dec. 16	@BUF	35	19	54.3	237	6.8	0	1	40	5-31	63.6
Dec. 22	MIA	19	11	57.9	108	5.7	1	0	23	3-14	91.6
Jan. 6	@CAR	29	17	58.6	198	6.8	1	2	31	1-2	62.1
TOTALS		413	264	63.9	2,843	6.9	18	12	91	41-216	86.5
Playoffs											
DATE	OPP	ATT	СМР	PCT	YDS \	/DS/ATT	TD	INT	LG	SK-YDS	RTG
Jan. 19	OAK	52	32	61.5	312	6.0	0	1	29	2-15	70.4
Jan. 27	@PIT	18	12	66.7	115	6.4	0	0	28	2-14	84.3
Feb. 3	STL	27	16	59.3	145	5.4	1	0	23	1-7	86.2
TOTALS		97	60	61.9	572	5.9	1	1	29	5-36	77.3


2000	(W/NEW I	ENGLAN	D)		PASS	ING					
DATE	OPP	ATT	CMP	PCT	YDS Y	DS/ATT	TD	INT	LG	SK-YDS	RTG
Sept. 3	TB					DNP					
Sept. 11	@NYJ					DNP					
Sept. 17	MIN					DNP					
Sept. 24	@MIA					DNP					
Oct. 1	@DEN					DNP					
Oct. 8	IND					DNP					
Oct. 15	NYJ					DNP					
Oct. 22	@IND					DNP					
Nov. 5	BUF					DNP					
Nov. 12	@CLE					DNP					
Nov. 19	CIN					DNP					
Nov. 23	@DET	3	1	33.3	6	2.0	0	0	6	0-0	42.4
Dec. 4	KC					DNP					
Dec. 10	@CHI					DNP					
Dec. 17	@BUF					DNP					
Dec. 24	MIA					DNP					
TOTALS		3	1	33.3	6	2.0	0	0	6	0-0	42.4



X Signed by Tampa Bay on September 23, 2015 from the New Orleans Saints' practice squad.

CAREER HIGHLIGHTS:

- X Signed to Tampa Bay's active roster on September 23, 2015 following stints on the New Orleans Saints practice squad (Week 2 of 2015) and Buccaneers practice squad (Week 1 of 2015).
- X Has played in 89 games, with 28 starts, catching 203 passes for 2,214 yards and 28 touchdowns.
- X Tied for the fourth-most touchdown receptions in Buccaneers history.
- X Ranks fourth in receptions, fourth in receiving yards and second in receiving touchdowns all-time among Buccaneers tight ends.
- X Since the start of the 2016 season, has 25 touchdown receptions, tied for the fourth-most in the NFL among tight ends in that timeframe.
- X Among undrafted Buccaneers players, ranks second in receptions, second in receiving vards and holds the record for touchdown catches.
- X Since recording his first touchdown in 2015, ranks third in the NFL in total touchdowns among undrafted players (28).
- X Posted a career-high 10 receptions against New Orleans (11/17/19), tying the single-game franchise record for receptions by a tight end.
- X Caught a pass from QB Ryan Fitzpatrick at Arizona (10/15/17), the first time two Harvard players have done so in the NFI.
- X Registered first career multi-touchdown game vs. Los Angeles (9/25/16).



- X Recorded first career touchdown reception at Atlanta (11/1/2015), a 20yard scoring catch.
- X Recorded first NFL action at Houston on 9/27/2015 and first NFL start vs. Jacksonville on 10/11/2015.

2020 HIGHLIGHTS:

- X Played in a reserve role in Weeks 1-3.
- X Caught a three-yard touchdown in a win against L.A. Chargers (10/4), the 28th touchdown reception of his career. tying him with Joey Galloway for the fourth-most in franchise history.
- X At Chicago on Thursday Night Football (10/8), caught five passes for 44 yards.
- X Caught one three-yard pass against Green Bay (10/18).
- X At Las Vegas (10/25), had an eightvard reception for a first down on a Buccaneers scoring drive.

- X Played in 16 games, with six starts, catching 36 passes for 311 yards and four touchdowns.
- X Caught two passes for eight yards against San Francisco (9/8).
- X At Carolina on Thursday Night Football (9/12), caught two passes for 10 yards, including a five-yard reception on thirdand-four, helping set up a Buccaneers touchdown.
- X Against N.Y. Giants (9/22), caught two passes for seven vards.
- X Caught three passes for 36 yards, 13-vard including а touchdown reception, in Tampa Bay's 55-40 victory at L.A. Rams (9/29).
- X Had an 11-yard reception at New Orleans (10/6).
- X Against Carolina at Tottenham Hotspur Stadium in London (10/13), caught two

- passes for 47 yards, including a 37-yard catch that helped set up a touchdown.
- X Brate's touchdown reception in London was the 25th of his career, surpassing Dave Moore for the second-most touchdown receptions by a tight end in team history and tying Mike Williams for the sixth-most in team history.
- X Started at Tennessee (10/27), catching three passes for 32 yards.
- X Started against Arizona (11/10).
- X Caught 10 passes for 73 yards against New Orleans (11/17). His 10 receptions tied a single-game franchise record for a tight end.
- X At Jacksonville (12/1), started and had a five-yard reception on third-and-two.
- X Started against Indianapolis (12/8), catching four passes for 30 yards and a touchdown. His touchdown reception brought his career total to 26, passing Mike Williams for the sixth-most touchdown receptions in franchise history.
- X Caught three passes for 33 yards at Detroit (12/15).
- X Against Houston (12/21), caught two passes for 17 yards.
- X Caught a two-yard touchdown against Atlanta (12/29).

COLLEGE:

- X Ranks fourth in school history with 18 touchdown receptions.
- X Earned second straight unanimous Alllvy League first team selection after finishing senior season (2013), starting eight games with 25 receptions for 403 yards, and five touchdowns.
- X Member of the NCAA Football Championship Subdivision Academic All-Star Team.

- X Unanimous first-team All-Ivy League selection after junior season (2012), compiling 41 receptions for 592 yards and six touchdowns in 10 starts.
- X Named to first team Capital One All-America.
- X Voted second-team All-Ivy League after sophomore season (2011), recording 25 catches for 386 yards and seven touchdowns in 10 starts.
- X Was a member of the junior varsity team as a freshman in 2010.

PERSONAL:

- X Attended Naperville Central High School (Naperville, Illinois).
- X Played football, basketball and baseball.
- X Named captain of football team as a senior.
- X Earned All-State special mention by the Chicago Tribune.
- X Born Cameron Brate on July 3, 1991.

COMMUNITY:

- X Brate bought meals from Fresh Kitchen, one of his favorite restaurants, and donated them to Metropolitan Ministries to help local businesses and feed those in need during COVID-19.
- X In December 2017, helped distribute food and toys donated by fans and collected by Raymond James to benefit Feeding Tampa Bay, Metropolitan Ministries and Toys for Tots.
- X In November 2017, visited MacDill Air Force Base to kick off the team's Salute to Service Week participating in a meet and greet, teleconference with service members and tours of their facilities.
- X Hosted a Play 60 celebration for students at Buccaneers Academy Bing Elementary School in May 2017.

2016-20 NFL MOST RECEIVING TD (TIGHT ENDS) MOST RECEIVING TO (TEAM HISTORY) Name (Years) Rec. TD Name (Team) TD 1. WR Mike Evans (2014-Pres.) 54 1. Travis Kelce (KC) 32 2. TE Jimmie Giles (1978-86) 34 2. Zach Ertz (PHI) 27 3. WR Kevin House (1980-86) 31 3. Kyle Rudolph (MIN) 26 4. TE Cameron Brate (2014-Pres.) 28 4. Cameron Brate (TB) 25 25 4. WR Joey Galloway (2004-08) 28 4. Jimmy Graham (CHI)

- X In October 2016, joined teammates and the entire Buccaneers business operations staff for the team's "Hometown Huddle", helping to refurbish the Sulphur Springs K-8 School and Community Center and interact with students.
- X In September 2016, represented the Buccaneers at the opening of "Glazer Family Field" at the Jackson Heights NFL YET Center.
- X In August 2016, helped host athletes from Special Olympics Florida at training camp, encouraging the athletes and running Play 60 drills.
- X In Mav 2016. helped dedicate Buccaneers Academy at Bevis Elementary School, which was awarded a Fitness Zone and also presented with a special assembly and P.E. equipment for winning the 2016 Play 60 Challenge.
- X In December 2014, visited patients battling illness during the holidays at All Children's Hospital in St. Petersburg.
- November 2014. congratulated students at Pinellas Park Middle School for winning the Fuel Up to PLAY 60 "Defend Your Turf Challenge" and led students in fitness drills.



- X In September 2014, participated in a Buccaneers Academy ribbon-cutting ceremony and helped build an outdoor class at Sheehy Elementary in Tampa.
- X In September 2014, along with UnitedHealthcare employees and teammates. helped construct 35 Learning Garden boxes/kits to delivered to schools around Tampa Bay.
- X In June 2014, visited MacDill Air Force Base to greet service members and learn about U.S. military operations headquartered in Tampa.
- X In May 2014, participated in the Buccaneers Academy Fitness Zone ribbon cutting at Graham Elementary and helped lead students through PLAY 60 football drills.

BRATE'S CAREER STATISTICS

				R	eceivir	ng			F	Rushin	g		
Year	Team	GP	GS	No	Yds	Avg	Lg	TD	Att	Yds	Avg	Lg	TD
2014	Tampa Bay	5	1	1	17	17.0	17	0	0	0	-	-	0
2015	Tampa Bay	14	4	23	288	12.5	46	3	0	0	-	-	0
2016	Tampa Bay	15	10	57	660	11.6	38	8	0	0	-	-	0
2017	Tampa Bay	16	5	48	591	12.3	35	6	0	0	-	-	0
2018	Tampa Bay	16	2	30	289	9.6	21	6	0	0	-	-	0
2019	Tampa Bay	16	6	36	311	8.6	37	4	0	0	-	-	0
2020	Tampa Bay	7	0	8	58	7.3	20	1	0	0	-	-	0
NEL Tot	ale	89	28	203	2.214	10.9	46	28	0	0			

SINGLE-GAME HIGHS

Receptions: 10, vs. New Orleans, 11/17/19 Receiving Yards: 86, at San Diego, 12/4/16

Receiving TDs: 2, three time, last vs. New Orleans,

12/9/18

ADDITIONAL STATS

ST Tackles: 2 - 2 in 2016

Misc. Tackles: 5 - 1 in 2018; 2 in 2017;

1 in 2016; 1 in 2015

Fumbles-Lost: 3-1 - 1-1 in 2018; 1-0 in

2017; 1-0 in 2016

BRATE'S GAME-BY-GAME STATISTICS

2020			R	ECEIVIN	IG		RUSHING						
DATE	OPP	NO	YDS	AVG	LG	TD	ATT	YDS	AVG	LG	TD		
Sept. 13	@NO	0	0	-	-	0	0	0	-	-	0		
Sept. 20	CAR	0	0	-	-	0	0	0	-	-	0		
Sept. 27	@DEN	0	0	-	-	0	0	0	-	-	0		
Oct. 4	LAC	1	3	3.0	3t	1	0	0	-	-	0		
Oct. 8	@CHI	5	44	8.8	20	0	0	0	-	-	0		
Oct. 18	GB	1	3	3.0	3	0	0	0	-	-	0		
Oct. 25	@LV	1	8	8.0	8	0	0	0	-	-	0		
Nov. 2	@NYG												
Nov. 8	NO												
Nov. 15	@CAR												
Nov. 23	LAR												
Nov. 29	KC												
Dec. 13	MIN												
Dec. 20	@ATL												
Dec. 27	@DET												
Jan. 3	ATL												
TOTALS	•	8	58	7.3	20	1	0	0	-	-	0		

2019			R	ECEIVIN	IG		RUSHING						
DATE	OPP	NO	YDS	AVG	LG	TD	ATT	YDS	AVG	LG	TD_		
Sept. 8	SF	2	8	4.0	7	0	0	0	-	-	0		
Sept. 12	@CAR	2	10	5.0	5	0	0	0	-	-	0		
Sept. 22	NYG	2	7	3.5	6	0	0	0	-	-	0		
Sept. 29	@LAR	3	36	12.0	13t	1	0	0	-	-	0		
Oct. 6	@NO	1	11	11.0	11	0	0	0	-	-	0		
Oct. 13	CAR	2	47	23.5	37	1	0	0	-	-	0		
Oct. 27	@TEN	3	32	10.7	12	0	0	0	-	-	0		
Nov. 3	@SEA	0	0	-	-	0	0	0	-	-	0		
Nov. 10	ARI	0	0	-	-	0	0	0	-	-	0		
Nov. 17	NO	10	73	7.3	12	0	0	0	-	-	0		
Nov. 24	@ATL	0	0	-	-	0	0	0	-	-	0		
Dec. 1	@JAC	1	5	5.0	5	0	0	0	-	-	0		
Dec. 8	IND	4	30	7.5	13	1	0	0	-	-	0		
Dec. 15	@DET	3	33	11.0	16	0	0	0	-	-	0		
Dec. 21	HOU	2	17	8.5	12	0	0	0	-	-	0		
Dec. 29	ATL	1	2	2.0	2t	1	0	0	-	-	0		
TOTALS		36	311	8.6	37	4	0	0	-	-	0		

2018			R	ECEIVIN	RUSHING						
DATE	OPP	NO	YDS	AVG	LG	TD	ATT	YDS	AVG	LG	TD
Sept. 9	@NO	0	0	-	-	0	0	0	-	-	0
Sept. 16	PHI	0	0	-	-	0	0	0	-	-	0
Sept. 24	PIT	3	34	11.3	21	1	0	0	-	-	0
Sept. 30	@CHI	3	29	9.7	16t	1	0	0	-	-	0
Oct. 14	@ATL	1	15	15.0	15t	1	0	0	-	-	0
Oct. 21	CLE	3	23	7.7	11	0	0	0	-	-	0
Oct. 28	@CIN	1	13	13.0	13	0	0	0	-	-	0
Nov. 4	@CAR	3	15	5.0	9	0	0	0	-	-	0
Nov. 11	WAS	1	14	14.0	14	0	0	0	-	-	0
Nov. 18	@NYG	2	16	8.0	10	0	0	0	-	-	0
Nov. 25	SF	3	26	8.7	11	1	0	0	-	-	0
Dec. 2	CAR	3	36	12.0	18	0	0	0	-	-	0
Dec. 9	NO	2	12	6.0	11t	2	0	0	-	-	0
Dec. 16	@BAL	1	9	9.0	9	0	0	0	-	-	0
Dec. 23	@DAL	2	8	4.0	4	0	0	0	-	-	0
Dec. 30	ATL	2	39	19.5	21	0	0	0	-	-	0
TOTALS		30	289	9.6	21	6	0	0	-	-	0

2017			D	ECEIVIN	RUSHING						
DATE	OPP	NO	YDS	AVG	LG	TD	ATT	YDS	AVG	LG	TD
Sept. 17	CHI	2	24	12.0	13	0	0	0	-	-	0
Sept. 24	@MIN	4	33	8.3	18	1	0	0	-	-	0
Oct. 1	NYG	4	80	20.0	35	1	0	0	-	-	0
Oct. 5	NE	5	68	13.6	18t	1	0	0	-	-	0
Oct. 15	@ARI	6	76	12.7	21	1	0	0	-	-	0
Oct. 22	@BUF	6	60	10.0	14	0	0	0	-	-	0
Oct. 29	CAR	4	64	16.0	23	0	0	0	-	-	0
Nov. 5	@NO	1	9	9.0	9	0	0	0	-	-	0
Nov. 12	NYJ	1	10	10.0	10	0	0	0	-	-	1
Nov. 19	@MIA	1	12	12.0	12	0	0	0	-	-	0
Nov. 26	@ATL	1	6	6.0	6	0	0	0	-	-	0
Dec. 3	@GB	2	39	19.5	28t	2	0	0	-	-	0
Dec. 10	DET	1	11	11.0	11	0	0	0	-	-	0
Dec. 18	ATL	4	49	12.3	13	0	0	0	-	-	0
Dec. 24	@CAR	3	13	4.3	8	0	0	0	-	-	0
Dec. 31	NO	3	37	12.3	37	0	0	0	-	-	0
TOTALS		48	591	12.3	37	6	0	0	-	-	0

2016			R	ECEIVIN	RUSHING						
DATE	OPP	NO	YDS	AVG	LG	TD	ATT	YDS	AVG	LG	TD
Sept. 11	@ATL	3	30	10.0	17	0	0	0	-	-	0
Sept. 18	@ARI	3	16	5.3	15	0	0	0	-	-	0
Sept. 25	LA	5	46	9.2	20	2	0	0	-	-	0
Oct. 2	DEN	5	67	13.4	19	0	0	0	-	-	0
Oct. 10	@CAR	1	38	38.0	38	0	0	0	-	-	0
Oct. 23	@SF	3	29	9.7	17	0	0	0	-	-	0
Oct. 30	OAK	3	22	7.3	17	1	0	0	-	-	0
Nov. 3	ATL	5	43	8.6	17	1	0	0	-	-	0
Nov. 13	CHI	7	84	12.0	16	1	0	0	-	-	0
Nov. 20	@KC	2	18	9.0	10	0	0	0	-	-	0
Nov. 27	SEA	4	49	12.3	27	0	0	0	-	-	0
Dec. 4	@SD	6	86	14.3	38	1	0	0	-	-	0
Dec. 11	NO	4	47	11.8	18	0	0	0	-	-	0
Dec. 18	@DAL	5	73	14.6	22	1	0	0	-	-	0
Dec. 24	@NO	1	12	12.0	12t	1	0	0	-	-	0
Jan. 1	CAR				Inju	red Rese	erve				
TOTALS		57	660	11.6	38	8	0	0	-	-	0

2015			R	ECEIVIN	IG		RUSHING					
DATE	OPP	NO	YDS	AVG	LG	TD	ATT	YDS	AVG	LG	TD	
Sept. 13	TEN				TB P	ractice	Squad			,		
Sept. 20	@NO	NO Practice Squad										
Sept. 27	@HOU	0	0	-	-	0	0	0	-	-	0	
Oct. 4	CAR	1	7	7.0	7	0	0	0	-	-	0	
Oct. 11	JAC	0	0	-	-	0	0	0	-	-	0	
Oct. 25	@WAS	1	6	6.0	6	0	0	0	-	-	0	
Nov. 1	@ATL	2	48	24.0	28	1	0	0	-	-	0	
Nov. 8	NYG	1	17	17.0	17	0	0	0	-	-	0	
Nov. 15	DAL	1	6	6.0	6	0	0	0	-	-	0	
Nov. 22	@PHI	3	47	15.7	23	1	0	0	-	-	0	
Nov. 29	@IND	5	53	10.6	20t	1	0	0	-	-	0	
Dec. 6	ATL	2	12	6.0	7	0	0	0	-	-	0	
Dec. 13	NO	2	16	8.0	11	0	0	0	-	-	0	
Dec. 17	@STL	3	20	6.7	8	0	0	0	-	-	0	
Dec. 27	CHI	1	46	46.0	46	0	0	0	-	-	0	
Jan. 3	@CAR	1	10	10.0	10	0	0	0	-	-	0	
TOTALS		23	288	12.5	46	3	0	0	-	-	0	




X Selected in the third round (94th overall) of the 2018 NFL Draft by the Buccaneers.

CAREER HIGHLIGHTS:

- X Has played in 26 career games, with 20 starts.
- X Recorded first career start against San Francisco (9/8/19).
- X Made NFL debut against San Francisco (11/25/18).

2020 HIGHLIGHTS:

- X Part of an offensive line that is allowing a sack on 2.97 percent of all dropbacks, the second-lowest mark in the NFL.
- X Started at right guard in season opener at New Orleans (9/13).
- X Against Carolina (9/20), was part of an offensive line that helped pave the way for 122 rushing yards and allowed zero sacks in a win.
- X Started at right guard in a win at Denver (9/27).
- X Helped block for an offense that produced 115 rushing yards and totaled 484 net yards while allowing no sacks in a win against L.A. Chargers (10/4).
- X Started at right guard on Thursday Night Football at Chicago (10/8), helping block for Ronald Jones' 106 yard rushing effort.
- X Part of an offensive line that allowed zero sacks and helped block for 158 rushing yards in a 38-10 Buccaneers win against Green Bay (10/18).
- X At Las Vegas (10/25), part of the offensive line that held the Raiders without a sack on 45 pass attempts.
- X A member of the Buccaneers offensive line that held consecutive opponents



without a sack, the first time for Tampa Bay since 2008.

- X Started at right guard in all 13 games he played in, helping guide an offense that averaged 28.6 points per game, the third-highest mark in the league, posting 397.9 yards per game, the third-highest mark in the NFL, with 302.8 passing yards per game, the best mark in the NFL.
- X Made first career start against San Francisco (9/8), helping the team run for 121 yards.
- X Started at right guard on Thursday Night Football at Carolina (9/12).
- X Against N.Y. Giants (9/22), part of an offensive line that helped the team total 499 yards, including 144 rushing yards.
- X Started at right guard at L.A. Rams (9/29), helping the offense total 464 yards and score six touchdowns in the team's 55-40 victory.
- X At New Orleans (10/6), started at right guard.
- X Inactive against Carolina (10/13) and at Tennessee (10/27) with an arm injury (10/13).
- X Returned to action at Seattle (11/3), helping the offense total 418 yards.
- X Against Arizona (11/10), was part of an offense that totaled 457 yards, including 118 rushing yards.
- X Started against New Orleans (11/17).
- X At Atlanta (11/24), started at right guard, helping the offense record 446 yards, including 133 rushing yards, while allowing zero sacks.
- X Started a right guard at Jacksonville (12/1), before exiting with an elbow injury.

- X Inactive against Indianapolis (12/8) with an elbow injury.
- X Returned to action at Detroit (12/15), helping the offense total 495 yards.
- X Against Houston (12/21), started at right guard, helping the team gain 435 yards of offense, including 106 rushing yards.
- X Started at right guard against Atlanta (12/29), with the team recording 136 rushing yards, averaging 6.5 yards per rush.

COLLEGE/PERSONAL:

- X Played in 43 games at Humboldt State (2013-17), earning Great Northwest Athletic Conference Offensive Lineman of the Year all four years he played.
- X As a senior in 2017, was a unanimous first-team All-GNAC selection and was a national finalist for the Gene Upshaw Award, given annually to the best lineman - offensive or defensive - in Division II football.
- X Played in 11 games as a junior (2016), earning first-team All-GNAC honors. being named Division II Conference Commissioners Association first-team All-Region, American Football Coaches Association and Hero Sports first-team All-American, as well as being selected as a representative on the Associated Press Little All-America Second Team.
- X Named a D2CCA second-team All-American as a sophomore (2015), while earning Don Hansen Honorable Mention All-American honors and being selected to the D2CCA All-Region Team and the Don Hansen All-Super Region First Team. Was a unanimous first-team All-GNAC selection.
- X As a redshirt freshman (2014), played in 10 games and earned unanimous firstteam All-GNAC honors.



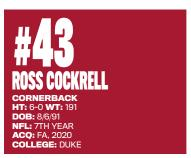
- X Redshirted in 2013.
- X Attended Dublin High School (Dublin, California).
- X Received first-team All-Diablo Foothill Athletic League honors as a defensive lineman in 2011, before moving to offensive line in 2012 and earning firstteam all-league honors.
- X Son of James and Loretta Cappa.

COMMUNITY:

- X Cappa participated in the 7th Annual Cut for a Cure with the National Pediatric Cancer Foundation and helped raise \$100,000.
- X In November 2019, Cappa participated in the 13th annual Turkey Time with the O-Line and sat in on bail and probation hearings at the Hillsborough County Courthouse on Tuesday to gain perspective on the criminal justice system.
- X To close out the 2019 holiday season, Cappa helped surprise 30 kids with a shopping spree at Target.
- X Cappa bought meals from Tour de Pizza in St. Pete and donated them to Metropolitan Ministries to help local businesses and feed those in need during COVID-19. General Manager Jason Licht, Head Coach Bruce Arians, and other teammates tagged along to ioin the mission.

CAPPA'S CAREER STATISTICS

Games/Starts: TB: 2018: 6/0; 2019: 13/13; 2020: 7/7 Career Totals: 26/20



X Signed to Tampa Bay practice squad on September 23, 2020. Promoted to active roster on October 13, 2020.

ORIGINALLY ENTERED NFL:

X Originally entered the NFL as a fourthround pick (109th overall) of the Buffalo Bills in the 2014 NFL Draft.

CAREER HIGHLIGHTS:

- X Has played for the Buffalo Bills (2014), Pittsburgh Steelers (2015-16), New York Giants (2017), Carolina Panthers (2019) and Buccaneers (2020)
- X Has played in 70 games, with 43 starts, totaling 217 tackles (eight for loss), 44 passes defensed, seven interceptions (returned 133 yards), two fumble recoveries and a forced fumble. Also has two special teams tackles.
- X Has played in five career postseason contests, with three starts, tallying 18 tackles (one for loss) and one fumble recovery.
- X Posted career-best two interceptions at Arizona (12/24/17).
- X Recorded a career-high 10 tackles at Indianapolis (12/22/19).
- X Tallied career-high four passes defensed against Washington (12/31/17).
- X Registered first career forced fumble at Seattle (11/29/15).
- X Tallied first career fumble recovery against Baltimore (10/1/15). Also recovered fumble against Kansas City (10/2/16).
- X Notched first career interception agaisnt Baltimore (10/1/15).
- X Made first career start at San Deigo (10/12/15).
- X Made NFL debut against Kansas City (11/9/14).



2020 HIGHLIGHTS:

- X Promoted from practice squad for Week 5, making Buccaneers debut in a reserve role on Thursday Night Football at Chicago.
- X Played in a reserve role in Weeks 6-7.

2019 HIGHLIGHTS:

- X Played in 14 games, with 11 starts, for the Carolina Panthers. Totaled 62 tackles (three for loss), eight passes defensed, two interceptions (returned 70 yards).
- X Made first start of the season at Arizona (9/22), notching six tackles.
- X In Week 4 at Houston (9/29), recorded two passes defensed, including an interception of Texans QB DeShaun Watson.
- X Recorded eight tackles and a pass defensed against Jacksonville (10/6).
- X Posted a season-high three passes defensed, including an interception, in a matchup against the Buccaneers in London.
- X Tallied eight tackles against the Titans (11/3/19).
- X Recorded two passes defesned and three tackles at Atlanta (12/8).
- X Notched a career-high 10 tackles at Indianapolis (12/22).

COLLEGE/PERSONAL:

- X Started all 49 games he played in at Duke (2009-13), totaling 233 tackles (seven for loss), 42 passes defensed, 12 interceptions and 2.0 sacks.
- X Earned first-team All-ACC honors in 2012 and 2013, while being named Honorable Mention All-America by Sports Illustrated in 2012.

- Academic ΧА three-time AII-ACC selection (2011-13) and an Academic All-ACC honoree in 2010.
- X In 2012, recorded a 75-yard blocked field goal return for a touchdown - a school record.
- X Graduated in May of 2013 with a degree in political science, while also earning a certificate in markets and management
- studies. Did graduate work in political science.
- X Attended Charlotte Latin School (Charlotte, N.C.).
- X Father, Keith, played football at Columbia, while one sister graduated as a volleyball athlete at Davidson College and the other runs track at Southern California.

COCKRELL'S CAREER STATISTICS

																		ST	
				Ta	ackle	s				INT				Fu	umbl	es	T	ack	des
Year	Team	GP	GS	Т	s	Α	Sk	Yds	No	Yds	Lg	TD	PD	FF	FR	Yds	Т	S	Α
2014	Buffalo	7	0	1	1	0	0.0	0.0	0	0	0	0	0	0	0	0	0	0	0
2015	Pittsburgh	15	7	43	33	10	0.0	0.0	2	62	37	0	11	1	1	0	1	0	1
2016	Pittsburgh	16	16	62	47	15	0.0	0.0	0	0	0	0	14	0	1	0	0	0	0
2017	New York	16	9	49	37	12	0.0	0.0	3	1	1	0	11	0	0	0	1	1	0
2019	Carolina	14	11	62	48	14	0.0	0.0	2	70	37	0	8	0	0	0	0	0	0
2020	Tampa Bay	3	0	0	0	0	0.0	0.0	0	0	0	0	0	0	0	0	0	0	0
NFL TO		71	43	217	166	51	0.0	0.0	7	133	37	0	44	1	2	0	2	1	1

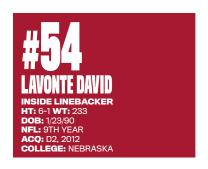
				Ta	ackle	98				INT				F	ımb	les		ST ack	les
Year	Team	GP	GS	T	S	Α	Sk	Yds	No	Yds	Lg	TD	PD	FF	FR	Yds	Т	<u>s</u>	<u>A</u>
2015	Pittsburgh	2	0	1	1	0	0	0	0	0	0	0	0	0	1	-3	0	0	0
2016	Pittsburgh	3	3	17	15	2	0	0	0	0	0	0	0	0	0	0	0	0	0
Posts	eason	5	3	18	16	2	0	0	0	0	0	0	0	0	1	-3	0	0	0


SINGLE-GAME HIGHS

Tackles: 10, at Indianapolis, 12/22/19 (w/Carolina) Interceptions: 2, at Arizona, 12/24/17 (w/N.Y. Giants) Passes Defensed: 4, vs. Washington, 12/31/17 (w/N.Y. Giants) Forced Fumbles: 1, at Seattle, 11/29/15 (w/Pittsburgh) Fumble Recoveries: 1, twice, last vs. Kansas City, 10/2/16 (w/Pittsburgh)

COCKRELL'S GAME-BY-GAME STATISTICS

2020																		ST	
			CKI							TERC					JMBI			CKL	
DATE	OPP	<u>T</u>	<u>s</u>	<u>A</u>	TFL	SK	YDS	QН	NO	YDS	LG	TD	PD	FF	FR	YDS	<u> </u>	<u>s</u>	<u>A</u>
Sept. 13	@NO							No	t With	Team	1								
Sept. 20	CAR							No	t With	Team	1								
Sept. 27	@DEN						Bu	ccane	ers P	ractio	e So	uad							
Oct. 4	LAC						Bu	ccane	ers P	ractio	e So	uad							
Oct. 8	@CHI	0	0	0	0	0.0	0.0	0	0	0	0	0	0	0	0	0	0	0	0
Oct. 18	GB	0	0	0	0	0.0	0.0	0	0	0	0	0	0	0	0	0	0	0	0
Oct. 25	@LV	0	0	0	0	0.0	0.0	0	0	0	0	0	0	0	0	0	0	0	0
Nov. 2	@NYG																		
Nov. 8	NO																		
Nov. 15	@CAR																		
Nov. 23	LAR																		
Nov. 29	KC																		
Dec. 13	MIN																		
Dec. 20	@ATL																		
Dec. 27	@DET																		
Jan. 3	ATL																		
TOTALS		0	0	0	0	0.0	0.0	0	0	0	0	0	0	0	0	0	0	0	0







X Selected by Tampa Bay in the second round (58th overall) of the 2012 NFL Draft.

AWARDS & ACCOLADES:

- X 2015 Pro Bowl Selection.
- X 2013 AP All-Pro First-Team Selection.
- X 2016 AP All-Pro Second-Team Selection
- X NFC Defensive Player Of The Month (September 2020).
- X 2x NFC Defensive Player of the Week (Week 12, 2013; Week 10, 2015).
- X USA Today All-Joe Team (2012, 2013).
- X 2012 PFW/PFWA All-Rookie Team.
- X NFC Defensive Rookie Of The Month (November 2012).

CAREER HIGHLIGHTS:

- X Has started all 128 games that he has played, totaling 1,061 tackles, including 121 for loss, 48 passes defensed, 24.0 sacks, 12 interceptions (2 return TDs), 22 forced fumbles, 15 fumble recoveries (1 return TD) and one safety.
- X Joined Ray Lewis as only players in NFL history to record 1,000 tackles, 20.0 sacks and 10 interceptions through their first eight seasons.
- X Selected to NFL.com's 2010s All-Decade Team.
- X Has served as Buccaneers Captain from 2014–20.
- X Ranks first the NFL in solo tackles (763), third in total tackles (1,061), and third in tackles for loss (121) among all NFL players since entering the league in 2012.

- X Only NFL player with 600+ tackles, 20+ sacks and 10+ interceptions since start of 2012 season.
- X Since 2012, ranks tied for second among NFL linebackers in interceptions with 12 and tied for fifth among linebackers with two interceptions returned for touchdowns, while ranking fourth among linebackers in passes defensed (48). Also during that span, ranks tied for fifth among all players with 22 forced fumbles and first with 15 opponent fumble recoveries.
- X Has scored 20 points (3 TDs, 1 safety) since entering the league in 2012, tied for the ninth-most among all frontseven players. Since start of 2015 season, ranks tied for 10th among all defensive players in return touchdowns with three.
- X Since start of 2015 season, one of two NFL players (Bobby Wagner) to record 500+ tackles, 10+ sacks and 5+ interceptions, while leading the NFL with 13 opponent fumble recoveries and ranking tied for third with 16 forced fumbles.
- X Ranks third in the league in the league forced fumbles since 2014 with 20, trailing only Khalil Mack (21) and Chandler Jones (23).
- X Leads all NFL players in fumble recoveries since 2012 (15), 2013 (15), 2014 (14), 2015 (13), 2016 (11), and 2017 (9).
- X His 15 career fumble recoveries are a Buccaneers franchise record.
- X His 128 starts are the eighth-most in Buccaneers franchise history.

- X His five fumble recoveries in 2017 are a Buccaneers single-season franchise record.
- X Recorded first fumble recovery return touchdown when he stripped Larry Fitzgerald, scooped the football and continued 21 yards for the score, at Arizona (10/15/17)
- X In 2016, tied for NFL lead, and most among linebackers, with 17 tackles for
- X Garnered Associated Press Second-Team All-Pro honors following the 2016 season.
- X Named to first Pro Bowl following the 2015 season when he ranked third in the league in tackles (147) and added three sacks, three interceptions, two forced fumbles, two fumble recoveries and 13 passes defensed (most among NFL linebackers).
- X Named Associated Press All-Pro First-Team following 2013 season when he ranked fifth in the NFL in both tackles (143) tackles and interceptions (5). Added a safety, two forced fumbles. one fumble recovery, and 10 passes defensed,
- X Tied for league lead with 14.5 run stuffs in 2013, according to STATS, Inc., and ranked third in the NFL in tackles for loss (20), behind Robert Quinn and J.J. Watt.

- X Ranked by Pro Football Focus as the No. 1 run stuffing outside linebacker finished with the third-most quarterback pressures (sacks, QB hits, hurries) at the position.
- X Only NFL player with 125+ tackles and 6+ sacks in 2013.
- X One of only two players since 1982 to record at least 7.0 sacks and five interceptions in the same season (S Dave Duerson).
- X In 2012, led the Buccaneers in tackles as a rookie, posting 139 tackles, tied for the seventh-most in the NFL. Also posted 112 solo tackles, the secondmost in the league.
- X Named to USA Today's All-Joe Team in both 2012 & 2013.
- X Selected to PFW/PFWA All-Rookie Team in 2012.
- X Only linebacker in Buccaneers history with two multiple-interception games.
- X Scored first career touchdown on a 20vard interception return (Mark Sanchez) in win at Philadelphia (11/22/15).
- X Registered his first career interception (Peyton Manning) at Denver (12/2/12).
- X Notched his first career sack vs. Philadelphia (12/9/12).
- X Started in his NFL debut against Carolina (9/9/12).

2012-20 NFL TACKLE FOR LOSS LEADE	RS	2012-20 NFL TACKLE LEAI	DERS
Name (Team)	TFL	Name (Current Team)	Tackles
1. J.J. Watt (HOU)	150	1. Bobby Wagner (SEA)	1,136
2. Aaron Donald (LAR)	123	1. Luke Kuechly (Retired)	1,092
3. Lavonte David (TB)	121	3. Lavonte David (TB)	1,061
4. Calais Campbell (BAL)	120	4. Demario Davis (NO)	825
5. Michael Bennett (Free Agent)	116	5. K.J. Wright (SEA)	821
5. Von Miller (DEN)	116		
		2012-20 NFL FORCED FUMBLE	LEADERS
2012-20 NFL SOLO TACKLE LEADER	S		
		Name (Current Team)	FF
Name (Current Team) Solo T	ackles	1. Chandler Jones (ARI)	27
1. Lavonte David (TB)	763	2. Robert Quinn (CHI)	25
2. Luke Kuechly (Retired)	690	3. J.J. Watt (HOU)	24
3. Bobby Wagner (SEA)	676	4. Von Miller (DEN)	23
4. Antoine Bethea (Free Agent)	582	5. Lavonte David (TB)	22
5. Demario Davis (NO)	559	5. Ryan Kerrigan (WAS)	22

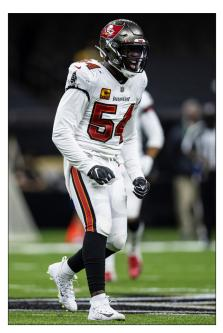
2020 HIGHLIGHTS:

- X Tampa Bay's defense is No. 1 in the league in yards allowed per play (4.75), rushing yards allowed per game (66.0) and yards allowed per rush (3.00), while ranking third in yards allowed per game (291.3), tying for the second-most sacks (25.0) and tying for the third-most takeaways (12).
- X Tied with teammate Devin White for a game-high 11 tackles (two for loss) at New Orleans (9/13). Was part of a defense that held the Saints to 2.4 yards per rush.
- X Against Carolina (9/20), recorded nine tackles and one forced fumble, which he recovered.
- X Notched an interception at Denver (9/27) one of two passes defensed on the day to go along with four tackles. Part of a defense that limited the Broncos to just 226 net yards, including 42 rushing yards.
- X His start at Denver was the 124th of his career, passing Gerald McCoy for the eighth-most in Buccaneers history.
- X Recorded a game-high 10 tackles (one for loss) and a pass defensed in a win against the L.A. Chargers (10/4). Part of a defense that limited the Chargers to 46 yards on 23 carries (2.0 avg).
- X On Thursday Night Football at Chicago (10/8), recorded five tackles. Part of a defense that held the Bears to 35 rushing yards on 14 attempts (2.5 avg.).
- X Tampa Bay's defense held three consecutive opponents under 50 rushing yards (Weeks 3-5), establishing a new franchise record.
- X Against Green Bay (10/18), David recorded eight tackles (two for loss) and tied for the team lead in sacks (1,5).
- X David was part of a defense that limited the Packers to just 201 net yards, the fewest allowed by a Buccaneers defense since 2010. Packers QB Aaron Rodgers posted a quarterback rating of 35.4, the third-lowest single-game mark of his career.
- X Recorded eight tackles at Las Vegas (10/25), while helping limit the Raiders to 76 rushing yards on 24 carries (3.2 avg.)
- X Dating back to last season, the Buccaneers defense has held 13

consecutive opponents under 100 rushing yards, a franchise record and tied for the third-longest streak in the NFL since the 1970 NFL/AFL merger.

2019 HIGHLIGHTS:

- X Started all 16 games, recording a teamleading 122 tackles, including 10 for loss, one sack, one interception, three forced fumbles, one fumble recovery and seven passes defensed.
- X Elected defensive captain by teammates for the sixth consecutive season.
- X Tampa Bay Buccaneers' nominee for the Art Rooney Sportsmanship Award and Bart Starr Award.
- X Started opener vs. San Francisco (9/8) and contributed seven tackles, including one for loss.
- X On Thursday Night Football at Carolina (9/12), tallied seven tackles.
- X Led Buccaneers with nine tackles and added one pass defensed vs. New York Giants (9/22).
- X Intercepted Jared Goff and returned it 26 yards to the Rams 9-yard line setting up a Buccaneers touchdown on the next play. Added seven tackles in win at Los Angeles (9/29).
- X Logged five tackles and one quarterback hit at New Orleans (10/6).



- X Notched six tackles, including one for loss, vs. Carolina (10/13).
- X Collected season-high 12 tackles, including one for loss, and one pass defensed at Tennessee (10/27).
- X Posted eight tackles, including one for loss, and one sack (Russell Wilson) at Seattle (11/3).
- X Tied for team lead with eight tackles, including one for loss, and added a forced fumble, which he recovered, in Buccaneers win vs. Arizona (11/10).
- X Recorded six tackles vs. New Orleans (11/17).
- X Tallied eight tackles, including one for loss, and one pass defensed in win at Atlanta (11/24).
- X Tied for team lead with seven tackles. including one for loss, while adding a pass defensed in win at Jacksonville (12/1).
- X Tied for team lead with seven tackles. including one for loss, while adding a pass defensed in win at Jacksonville (12/1).
- X With his 118th start as a Buccaneer. passed Lee Rov Selmon for the ninthmost in franchise history, contributing six tackles in win vs. Indianapolis (12/8).
- X Collected a team-high eight tackles, including two for loss, one forced fumble (recovered by Buccaneers), and one pass defensed in win at Detroit (12/15).
- X Led team with 10 tackles and forced a fumble that was recovered by the Buccaneers, vs. Houston (12/21).
- X Notched his 1.000th career tackle among his seven vs. Atlanta (12/29).

COLLEGE:

X Started all 27 games he played in at Nebraska (2010-11), recording



- tackles, 28 tackles for loss, 11.5 sacks, two interceptions, 12 passes defensed, three forced fumbles and two fumbles recovered.
- X In 2011, earned first-team All-American honors from the American Football Coaches Association, CBS and ESPN.
- X Also earned first-team All-Big Ten accolades (coaches, media, ESPN.com, Yahoo.com. Phil Steele).
- X Was a finalist for the Butkus Award (Top Linebacker), semifinalist for the Chuck Bednarik Award (Top Defensive Player) and semifinalist for the Lott Trophy (Top Defensive IMPACT Player) in 2011.
- X Named the 2011 Butkus-Fitzgerald Big Ten Linebacker of the Year and Nebraska team MVP.
- X 2011 Guy Chamberlin Award Winner for his play and contributions to the betterment of the University of Nebraska football team.
- X As a senior, led Nebraska with 133 tackles and ranked third in the Big Ten in tackles per game.
- X Also led Nebraska in tackles for loss sacks (5.5). interceptions (2), forced fumbles (2) and fumble recoveries (2) in 2011.
- X In 2010, set a school record with 152 tackles.
- X His 285 career tackles rank fourth in school history, and most by a two-year player.
- X Recorded a career-high 19 tackles in one game against South Dakota State, the seventh-most in school history.
- X Was named first-team All-American (Rivals.com and CBS), unanimous firstteam Big 12 and Big 12 Newcomer of the Year, as selected by the coaches. in 2010.
- X Prior to his time at Nebraska, led Fort Scott Community College (Fort Scott, Kansas) to the Junior College National Championship Game, while ranking among the conference's leaders in tackles and tackles for loss.
- X Was named Defensive MVP of the JUCO National Championship Game.
- X Two-time first-team All-Javhawk Conference selection and a Region VI All-American in 2009.

- X During his first season at Fort Scott, led the Jayhawk Conference with 93 tackles.
- X Majored in criminology and criminal justice.

COMMUNITY:

- X David participated in the 7th Annual Cut for a Cure with the National Pediatric Cancer Foundation and helped raise \$100,000.
- X As a national ambassador for Big Brother Big Sister, Lavonte hosted his 4th annual bowling event benefiting the organization in 2019.
- X David coordinated with teammates to help donate weekly meals from local businesses to Metropolitan Ministries, helping feed those in need during COVID-19.
- X In October 2016, joined teammates and the entire Buccaneers business operations staff for the team's "Hometown Huddle", helping to refurbish the Sulphur Springs K-8 School and Community Center and interact with students.
- X In June 2016, was named a national ambassador and BIG Champion for Big Brothers Big Sisters of America, with the mission of creating more matches between children and caring, adult mentors across the United States.
- X In May 2016, helped dedicate a Buccaneers Academy at Bevis Elementary School, which was awarded a Fitness Zone and also presented with a special assembly and P.E. equipment for winning the 2016 Play 60 Challenge.
- X In November 2015 and 2016, hosted a bowling event to benefit Big Brothers Big Sisters of Tampa Bay.
- X In July 2015, hosted his inaugural free backpack and school supply donation to youth in his hometown of Miami, FL.
- X In June 2015, had his head shaved by children battling cancer as part of the Buccaneers Cut for a Cure to raise funds and awareness for the Pediatric Cancer Foundation.



- X Paired up with United Way volunteers and students to install a "Learning Garden" at Edison Elementary in October 2013 and at Davis Elementary in September 2015.
- X Led students through football drills and promoted the importance of health and fitness for the opening of Buccaneers Academy Fitness Zones at Foster Elementary in September 2012 and Sulphur Springs Elementary in December 2012.
- X As a member of the Buccaneers Rookie Club in 2012, visited youth at All Children's Hospital in St. Petersburg and sang holiday carols to residents at Westminster Palms retirement home. visited MacDill Air Force Base to thank civilian workers and active duty military for their service, helped host a lunch for service members at Coast Guard Air Station Clearwater and visited veterans recovering from injury and illness at Bay Pines VA Hospital, hosted an educational scavenger hunt for children from the Boys & Girls Clubs of Tampa Bay at Busch Gardens Tampa, and greeted patients at St. Joseph's Children's Hospital in May 2012.
- X Volunteered time while at Nebraska with team hospital visits and the Husker Heroes program.

PERSONAL:

- X Attended Northwestern High School (Miami, Florida).
- X Won back-to-back Florida state titles in 2006 and 2007, while finishing with undefeated records both years.
- X Son of the late Lynette David.
- X Born Lavonte David on January 23, 1990, in Miami, Florida.

DAVID'S CAREER STATISTICS

				Ta	ckle	s				INT				Fu	ımbi	les	T	ST ack	les
Year	Team	GP	GS	Т	S	Α	Sk	Yds	No	Yds	Lg	TD	PD	FF	FR	Yds	Т	s	Α
2012	Tampa Bay	16	16	139	112	27	2.0	14.0	1	27	27	0	5	0	0	0	0	0	0
2013	Tampa Bay	16	16	144	106	38	7.0	52.5	5	87	32	0	9	2	1	0	1	1	0
2014	Tampa Bay	14	14	146	101	45	1.0	4.0	0	0	0	0	4	4	1	0	0	0	0
2015	Tampa Bay	16	16	147	85	62	3.0	17.0	3	19	20	1	13	2	2	0	0	0	0
2016	Tampa Bay	16	16	87	67	20	5.0	39.0	1	15	15t	1	4	4	2	53	0	0	0
2017	Tampa Bay	13	13	101	76	25	0.0	0.0	0	0	0	0	1	5	5	21	0	0	0
2018	Tampa Bay	14	14	120	94	26	3.5	14.5	0	0	0	0	2	1	2	0	0	0	0
2019	Tampa Bay	16	16	121	81	41	1.0	14.0	1	26	26	0	7	3	1	0	1	1	0
2020	Tampa Bay	7	7	55	41	14	1.5	15.0	1	-5	-5	0	3	1	1	0	0	0	0
NFL To	otals	128	128	1,061	763	298	24.0	170.0	12	169	32	2	48	22	15	74	2	2	0

SINGLE-GAME HIGHS

Tackles: 16, at Oakland, 11/4/12 Sacks: 2.0, twice, last vs. Carolina, 1/1/17 Interceptions: 2, twice, last at Philadelphia, 11/22/15 INT-TD: 1, twice, last at San Diego, 12/4/16 Passes Defensed: 2, eight times, last at Denver, 9/27/20 **Safeties**: 1, vs. Miami, 11/11/13 Forced Fumbles: 2, at Arizona, 10/15/17 Fumble Recoveries: 2, at Carolina, 1/3/16 FR-TD: 1, at Arizona, 10/15/17

DAVID'S GAME-BY-GAME STATISTICS

2020																	ST	`
2020		TA	СКІ	LES				IN ⁻	TERC	EPT	ION	S	FU	IMB	LES	TA	CKL	ES
DATE	OPP	Т	s	Α	TFL	SK YDS	QH	NO	YDS	LG	TD	PD	FF	FR	YDS	т	S	Α
Sept. 13	@NO	11	7	4	2	0.0 0.0	1	0	0	0	0	0	0	0	0	0	0	0
Sept. 20	CAR	9	7	2	0	0.0 0.0	0	0	0	0	0	0	1	1	0	0	0	0
Sept. 27	@DEN	4	2	2	0	0.0 0.0	0	1	-5	-5	0	2	0	0	0	0	0	0
Oct. 4	LAC	10	9	1	1	0.0 0.0	0	0	0	0	0	1	0	0	0	0	0	0
Oct. 8	@CHI	5	3	2	0	0.0 0.0	0	0	0	0	0	0	0	0	0	0	0	0
Oct. 18	GB	8	6	2	2	1.5 15.0	2	0	0	0	0	0	0	0	0	0	0	0
Oct. 25	@LV	8	7	1	0	0.0 0.0	0	0	0	0	0	0	0	0	0	0	0	0
Nov. 2	@NYG																	
Nov. 8	NO																	
Nov. 15	@CAR																	
Nov. 23	LAR																	
Nov. 29	KC																	
Dec. 13	MIN																	
Dec. 20	@ATL																	
Dec. 27	@DET																	
Jan. 3	ATL																	
TOTALS		55	41	14	5	1.5 15.0	1	1	-5	-5	0	3	1	1	0	0	0	0

2019																	ST	
		TA	CKI	.ES				IN.	TERC	EPT	ION	S	FU	JMB	LES	TA	CKL	.ES
DATE	OPP	T	S	Α	TFL	SK YDS	QH	NO	YDS	LG	TD	PD	FF	FR	YDS	T	S	<u>A</u>
Sept. 8	SF	7	6	1	1	0.0 0.0	0	0	0	0	0	0	0	0	0	0	0	0
Sept. 12	@CAR	7	2	5	0	0.0 0.0	0	0	0	0	0	0	0	0	0	0	0	0
Sept. 22	NYG	9	4	5	0	0.0 0.0	1	0	0	0	0	1	0	0	0	0	0	0
Sept. 29	@LAR	7	4	3	0	0.0 0.0	2	1	26	26	0	1	0	0	0	0	0	0
Oct. 6	@NO	5	5	0	0	0.0 0.0	1	0	0	0	0	1	0	0	0	0	0	0
Oct. 13	CAR	6	5	1	1	0.0 0.0	0	0	0	0	0	0	0	0	0	0	0	0
Oct. 27	@TEN	12	6	6	1	0.0 0.0	0	0	0	0	0	1	0	0	0	0	0	0
Nov. 3	@SEA	8	5	3	2	1.0 14.0	1	0	0	0	0	0	0	0	0	1	1	0
Nov. 10	ARI	8	6	2	1	0.0 0.0	0	0	0	0	0	0	1	1	0	0	0	0
Nov. 17	NO	6	5	1	0	0.0 0.0	0	0	0	0	0	0	0	0	0	0	0	0
Nov. 24	@ATL	8	6	2	1	0.0 0.0	0	0	0	0	0	1	0	0	0	0	0	0
Dec. 1	@JAC	7	4	3	1	0.0 0.0	0	0	0	0	0	1	0	0	0	0	0	0
Dec. 8	IND	6	3	3	0	0.0 0.0	1	0	0	0	0	1	0	0	0	0	0	0
Dec. 15	@DET	9	7	2	2	0.0 0.0	0	0	0	0	0	1	1	0	0	0	0	0
Dec. 21	HOU	10	8	2	0	0.0 0.0	1	0	0	0	0	1	1	0	0	0	0	0
Dec. 29	ATL	7	5	2	0	0.0 0.0	0	0	0	0	0	0	0	0	0	0	0	0
TOTALS		121	81	40	10	1.0 14.0	7	1	26	26	0	7	3	1	0	1	1	0

2018																		ST	`
		TA	CKL	.ES					IN'	TERC	EPT	ION	5	FU	JMB	LES	TA	CKL	.ES
DATE	OPP	Т	s	Α	TFL	SK Y	'DS	QH	NO	YDS	LG	TD	PD	FF	FR	YDS	Т	S	<u>A</u>
Sept. 9	@NO	9	6	3	0	0.0	0.0	0	0	0	0	0	0	0	0	0	0	0	0
Sept. 16	PHI	9	6	3	0	0.0	0.0	0	0	0	0	0	1	0	1	0	0	0	0
Sept. 24	PIT	9	8	1	3	0.0	0.0	0	0	0	0	0	0	0	0	0	0	0	0
Sept. 30	@CHI	7	7	0	1	0.0	0.0	1	0	0	0	0	0	0	0	0	0	0	0
Oct. 14	@ATL	6	6	0	1	0.0	0.0	1	0	0	0	0	0	0	0	0	0	0	0
Oct. 21	CLE	8	7	1	2	0.0	0.0	0	0	0	0	0	0	1	0	0	0	0	0
Oct. 28	@CIN	8	3	5	2	0.0	0.0	0	0	0	0	0	0	0	0	0	0	0	0
Nov. 4	@CAR	8	6	2	0	0.5 4	4.5	1	0	0	0	0	0	0	0	0	0	0	0
Nov. 11	WAS	7	7	0	0	0.0	0.0	0	0	0	0	0	0	0	0	0	0	0	0
Nov. 18	@NYG							- I	nactiv	/e									
Nov. 25	SF							- I	nactiv	e e									
Dec. 2	CAR	12	9	3	1	1.0	7.0	1	0	0	0	0	1	0	0	0	0	0	0
Dec. 9	NO	10	9	1	0	0.0	0.0	0	0	0	0	0	0	0	0	0	0	0	0
Dec. 16	@BAL	12	10	2	1	2.0 3	3.0	3	0	0	0	0	0	0	1	0	0	0	0
Dec. 23	@DAL	5	3	2	2	0.0	0.0	0	0	0	0	0	0	0	0	0	0	0	0
Dec. 30	ATL	10	7	3	0	0.0	0.0	0	0	0	0	0	0	0	0	0	0	0	0
TOTALS		120	94	26	13	3.5 1	4.5	7	0	0	0	0	2	1	2	0	0	0	0

2017																		ST	`
		TA	СКІ	LES					IN.	TERC	EPT	IONS	3	FU	МВ	LES	TA	CKL	ES
DATE	OPP	Т	S	Α	TFL	SK	YDS	QH	NO	YDS	LG	TD	PD	FF	FR	YDS	Т	S	Α
Sept. 17	CHI	9	8	1	1	0.0	0.0	0	0	0	0	0	0	0	1	0	0	0	0
Sept. 24	@MIN	7	4	3	1	0.0	0.0	1	0	0	0	0	0	0	0	0	0	0	0
Oct. 1	NYG							- I	nactiv	re									
Oct. 5	NE							- I	nactiv	e e									
Oct. 15	@ARI	3	3	0	1	0.0	0.0	0	0	0	0	0	0	2	1	21	0	0	0
Oct. 22	@BUF	14	12	2	0	0.0	0.0	0	0	0	0	0	0	1	1	0	0	0	0
Oct. 29	CAR	3	3	0	0	0.0	0.0	0	0	0	0	0	0	0	0	0	0	0	0
Nov. 5	@NO	7	6	1	1	0.0	0.0	0	0	0	0	0	1	1	0	0	0	0	0
Nov. 12	NYJ	8	7	1	2	0.0	0.0	0	0	0	0	0	0	0	1	0	0	0	0
Nov. 19	@MIA	7	4	3	0	0.0	0.0	1	0	0	0	0	0	0	0	0	0	0	0
Nov. 26	@ATL	6	4	2	1	0.0	0.0	1	0	0	0	0	0	0	0	0	0	0	0
Dec. 3	@GB	7	5	2	0	0.0	0.0	0	0	0	0	0	0	0	0	0	0	0	0
Dec. 10	DET	13	12	1	0	0.0	0.0	0	0	0	0	0	0	1	1	0	0	0	0
Dec. 18	ATL							- I	nactiv	e e									
Dec. 24	@CAR	11	3	8	0	0.0	0.0	0	0	0	0	0	0	0	0	0	0	0	0
Dec. 31	NO	6	5	1	1	0.0	0.0	0	0	0	0	0	0	0	0	0	0	0	0
TOTALS		101	76	25	8	0.0	0.0	3	0	0	0	0	1	5	5	21	0	0	0
\																			

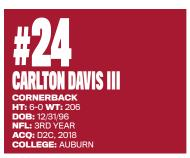
2016																	ST	·
		TA	CKI	.ES				IN.	TERC	EPT	ION	S	FU	JMB	LES	TA	CKL	.ES
DATE	OPP	<u>T</u>	S	Α	TFL	SK YDS	QH	NO	YDS	LG	TD	PD	FF	FR	YDS	T_	S	<u>A</u>
Sept. 11	@ATL	8	6	2	3	0.0 0.0	0	0	0	0	0	0	0	0	0	0	0	0
Sept. 18	@ARI	0	0	0	0	0.0 0.0	2	0	0	0	0	0	0	0	0	0	0	0
Sept. 25	LA	8	7	1	2	1.0 7.0	1	0	0	0	0	1	1	0	0	0	0	0
Oct. 2	DEN	5	4	1	0	0.0 0.0	0	0	0	0	0	0	0	0	0	0	0	0
Oct. 10	@CAR	5	1	4	0	0.0 0.0	0	0	0	0	0	0	0	0	0	0	0	0
Oct. 23	@SF	8	7	1	1	0.0 0.0	0	0	0	0	0	1	1	0	0	0	0	0
Oct. 30	OAK	6	6	0	1	0.0 0.0	0	0	0	0	0	0	0	0	0	0	0	0
Nov. 3	ATL	4	4	0	3	0.0 0.0	0	0	0	0	0	0	0	0	0	0	0	0
Nov. 13	CHI	2	1	1	1	0.0 0.0	0	0	0	0	0	0	0	0	0	0	0	0
Nov. 20	@KC	4	3	1	0	0.0 0.0	0	0	0	0	0	0	1	0	0	0	0	0
Nov. 27	SEA	7	5	2	0	0.0 0.0	0	0	0	0	0	0	1	1	53	0	0	0
Dec. 4	@SD	3	2	1	0	0.0 0.0	0	1	15	15t	1	2	0	0	0	0	0	0
Dec. 11	NO	5	5	0	1	0.0 0.0	0	0	0	0	0	0	0	0	0	0	0	0
Dec. 18	@DAL	9	5	4	1	1.0 6.0	1	0	0	0	0	0	0	1	0	0	0	0
Dec. 24	@NO	7	6	1	1	1.0 4.0	1	0	0	0	0	0	0	0	0	0	0	0
Jan. 1	CAR	6	5	1	3	2.0 22.0	2	0	0	0	0	0	0	0	0	0	0	0
TOTALS		87	67	20	17	5.039.0	7	1	15	15t	1	4	4	2	53	0	0	0

2015																		ST	`
		TA	CKI	.ES					IN	ΓERC	EPT	ION	S	FU	MB	LES	TA	CKL	ES
DATE	OPP	<u>T</u>	S	Α	TFL	SK \	/DS	QH	NO	YDS	LG	TD	PD	FF	FR	YDS		S	<u>A</u>
Sept. 13	TEN	5	3	2	0	0.0	0.0	0	0	0	0	0	0	1	0	0	0	0	0
Sept. 20	@NO	8	4	4	0	0.0	0.0	0	0	0	0	0	2	0	0	0	0	0	0
Sept. 27	@HOU	15	3	12	1	0.0	0.0	0	0	0	0	0	0	0	0	0	0	0	0
Oct. 4	CAR	6	3	3	0	0.0	0.0	0	0	0	0	0	1	0	0	0	0	0	0
Oct. 11	JAC	10	8	2	1	1.0	4.0	1	0	0	0	0	1	0	0	0	0	0	0
Oct. 25	@WAS	9	6	3	0	0.0	0.0	0	0	0	0	0	0	0	0	0	0	0	0
Nov. 1	@ATL	5	3	2	1	0.0	0.0	0	0	0	0	0	1	0	0	0	0	0	0
Nov. 8	NYG	11	6	5	0	0.0	0.0	0	0	0	0	0	0	0	0	0	0	0	0
Nov. 15	DAL	12	5	7	1	1.0	3.0	1	0	0	0	0	1	0	0	0	0	0	0
Nov. 22	@PHI	6	6	0	0	0.0	0.0	0	2	24	20	1	2	0	0	0	0	0	0
Nov. 29	@IND	7	4	3	0	0.0	0.0	1	0	0	0	0	1	0	0	0	0	0	0
Dec. 6	ATL	11	6	5	2	0.0	0.0	0	1	-5	-5	0	1	0	0	0	0	0	0
Dec. 13	NO	13	10	3	1	0.0	0.0	0	0	0	0	0	2	0	0	0	0	0	0
Dec. 17	@STL	8	6	2	1	0.0	0.0	1	0	0	0	0	0	0	0	0	0	0	0
Dec. 27	CHI	9	8	1	1	0.0	0.0	0	0	0	0	0	1	0	0	0	0	0	0
Jan. 3	@CAR	12	4	8	1	1.0	10.0	1	0	0	0	0	0	1	2	0	0	0	0
TOTALS		147	85	62	10	3.0	17.0	5	3	19	20	1	13	2	2	0	0	0	▔

2014																		ST	
		TA	CKL	.ES					IN'	TERC	EPT	ION	S	FU	JMB	LES	TA	CKL	ES
DATE	OPP	<u>T</u>	S	Α	TFL	SK	YDS	QH	NO	YDS	LG	TD	PD	FF	FR	YDS	T_	S	Α
Sept. 7	CAR	10	9	1	2	0.0	0.0	1	0	0	0	0	0	0	0	0	0	0	0
Sept. 14	STL	7	5	2	2	0.0	0.0	0	0	0	0	0	0	0	0	0	0	0	0
Sept. 18	@ATL	9	7	2	1	0.0	0.0	0	0	0	0	0	1	1	1	0	0	0	0
Sept. 28	@PIT	12	10	2	3	0.0	0.0	0	0	0	0	0	0	1	0	0	0	0	0
Oct. 5	@NO	14	10	4	2	0.0	0.0	0	0	0	0	0	1	0	0	0	0	0	0
Oct. 12	BAL	14	10	4	1	0.0	0.0	0	0	0	0	0	0	0	0	0	0	0	0
Oct. 26	MIN	14	9	5	3	0.0	0.0	0	0	0	0	0	0	0	0	0	0	0	0
Nov. 2	@CLE	9	3	6	0	0.0	0.0	0	0	0	0	0	0	0	0	0	0	0	0
Nov. 9	ATL	14	10	4	0	0.0	0.0	0	0	0	0	0	0	0	0	0	0	0	0
Nov. 16	@WAS	13	8	5	0	0.0	0.0	1	0	0	0	0	0	0	0	0	0	0	0
Nov. 23	@CHI							lı lı	nactiv	/e									
Nov. 30	CIN							lı	nactiv	/e									
Dec. 7	@DET	5	4	1	0	0.0	0.0	0	0	0	0	0	1	0	0	0	0	0	0
Dec. 14	@CAR	12	6	6	2	1.0	4.0	1	0	0	0	0	1	1	0	0	0	0	0
Dec. 21	GB	8	7	1	1	0.0	0.0	0	0	0	0	0	0	0	0	0	0	0	0
Dec. 28	NO	5	3	2	0	0.0	0.0	0	0	0	0	0	0	1	0	0	0	0	0
TOTALS		146	101	45	17	1.0	4.0	3	0	0	0	0	4	4	1	0	0	0	0

2013																	ST	•
		TA	CKL	.ES				IN [*]	TERC	EPT	IONS	5	FU	JMB	LES	TA	CKL	.ES
DATE	OPP	<u>T</u>	S	Α	TFL	SK YDS	QH	NO	YDS	LG	TD	PD	FF	FR	YDS		S	Α
Sept. 8	@NYJ	9	4	5	2	2.0 7.0	1	1	7	7	0	2	0	0	0	0	0	0
Sept. 15	NO	6	4	2	1	1.5 10.0	3	0	0	0	0	1	0	0	0	0	0	0
Sept. 22	@NE	9	8	1	2	0.5 4.5	1	0	0	0	0	0	0	0	0	0	0	0
Sept. 29	ARI	5	3	2	0	0.0 0.0	0	0	0	0	0	1	0	0	0	1	1	0
Oct. 13	PHI	9	9	0	1	1.0 9.0	2	0	0	0	0	0	0	0	0	0	0	0
Oct. 20	@ATL	10	10	0	3	0.0 0.0	0	0	0	0	0	1	0	0	0	0	0	0
Oct. 24	CAR	12	9	3	2	1.0 12.0	1	0	0	0	0	0	0	0	0	0	0	0
Nov. 3	@SEA	11	5	6	0	0.0 0.0	0	0	0	0	0	0	0	0	0	0	0	0
Nov. 11	MIA	7	4	3	2	0.0 0.0	1	0	0	0	0	0	0	0	0	0	0	0
Nov. 17	ATL	9	5	4	1	0.0 0.0	0	0	0	0	0	0	0	0	0	0	0	0
Nov. 24	@DET	12	9	3	0	0.0 0.0	0	1	7	7	0	1	1	0	0	0	0	0
Dec. 1	@CAR	8	4	4	1	0.0 0.0	0	1	16	16	0	1	0	0	0	0	0	0
Dec. 8	BUF	9	8	1	2	1.0 10.0	2	2	57	32	0	2	0	0	0	0	0	0
Dec. 15	SF	10	9	1	0	0.0 0.0	0	0	0	0	0	0	1	0	0	0	0	0
Dec. 22	@STL	11	10	1	2	0.0 0.0	1	0	0	0	0	0	0	1	0	0	0	0
Dec. 29	@NO	7	5	2	1	0.0 0.0	0	0	0	0	0	0	0	0	0	0	0	0
TOTALS		144	106	38	20	7.0 52.5	12	5	87	32	0	9	2	1	0	1	1	0

2012																	ST	`
		TA	CKI	LES				IN	TERC	EPT	IONS	5	FU	МВ	LES	TA	CKL	ES
DATE	OPP	Т	S	Α	TFL	SK YDS	QH	NO	YDS	LG	TD	PD	FF	FR	YDS	т	S	Α
Sept. 9	CAR	6	4	2	0	0.0 0.0	0	0	0	0	0	0	0	0	0	0	0	0
Sept. 16	@NYG	8	7	1	2	0.0 0.0	0	0	0	0	0	0	0	0	0	0	0	0
Sept. 23	@DAL	5	5	0	1	0.0 0.0	0	0	0	0	0	0	0	0	0	0	0	0
Sept. 30	WAS	14	12	2	3	0.0 0.0	0	0	0	0	0	0	0	0	0	0	0	0
Oct. 14	KC	8	5	3	1	0.0 0.0	0	0	0	0	0	0	0	0	0	0	0	0
Oct. 21	NO	8	6	1	2	0.0 0.0	0	0	0	0	0	1	0	0	0	0	0	0
Oct. 25	@MIN	2	1	1	0	0.0 0.0	0	0	0	0	0	0	0	0	0	0	0	0
Nov. 4	@OAK	16	14	2	2	0.0 0.0	0	0	0	0	0	0	0	0	0	0	0	0
Nov. 11	SD	14	13	1	1	0.0 0.0	0	0	0	0	0	0	0	0	0	0	0	0
Nov. 18	@CAR	9	6	3	1	0.0 0.0	0	0	0	0	0	0	0	0	0	0	0	0
Nov. 25	ATL	8	7	1	1	0.0 0.0	0	0	0	0	0	0	0	0	0	0	0	0
Dec. 2	@DEN	10	7	3	3	0.0 0.0	0	1	27	27	0	2	0	0	0	0	0	0
Dec. 9	PHI	9	7	2	0	1.0 0.0	2	0	0	0	0	0	0	0	0	0	0	0
Dec. 16	@NO	7	4	3	1	0.0 0.0	0	0	0	0	0	0	0	0	0	0	0	0
Dec. 23	STL	9	9	0	1	0.0 0.0	0	0	0	0	0	1	0	0	0	0	0	0
Dec. 30	@ATL	6	5	1	1	1.0 14.0	2	0	0	0	0	1	0	0	0	0	0	0
TOTALS		139	112	27	20	2.0 14.0	4	1	27	27	0	5	0	0	0	0	0	0
(



X Selected in the second round (63rd overall) of the 2018 NFL Draft by the Buccaneers.

CAREER HIGHLIGHTS:

- X Has started 33-of-34 games he has played, recording 129 tackles, including seven for loss, four interceptions, 34 passes defensed, two forced fumbles and two fumble recoveries.
- X Over the past two seasons, has recorded 30 passes defensed, the most in the NFL during that span. Also leads the league in games with multiple passes defensed (nine).
- X He is one of only six players to have multiple games of four-or-more passes defensed, along with teammate Jamel Dean.
- X Tallied 19 passes defensed in 2019, the second-most in the league and the most by a Buccaneers player since 2016.
- X Recorded first career interception (Matt Ryan) among his career-high five passes defensed in win at Atlanta (11/24).
- X Registered a career-high seven tackles twice (9/12/19 at Carolina; 9/29/19 at L.A.
- X Recorded first career forced fumble at Dallas Cowboys (12/23/18).
- X Recovered first career fumble vs. Philadelphia (9/16/18).
- X Started in NFL debut at New Orleans (9/9/18).

2020 HIGHLIGHTS:

- X Tied for the league lead in passes defensed with 11, while tying for the third-most interceptions, with three.
- X Tampa Bay's defense is No. 1 in the league in yards allowed per play (4.75), rushing yards allowed per game (66.0)



and yards allowed per rush (3.00), while ranking third in yards allowed per game (291.3), tying for the second-most sacks (25.0) and tying for the third-most takeaways (12).

- X Started at New Orleans (9/13), recording four tackles and helping hold Saints WR Michael Thomas to 17 receiving yards, the second-lowest total of his career.
- X Against Carolina (9/20), intercepted Panthers QB Teddy Bridgewater in the fourth quarter to help set up a Buccaneers field goal. One of two passes defensed on the day, to go along with four tackles (one for loss).
- X Registered three tackles (one for loss) at Denver (9/27) and was part of a defense that limited the Broncos to just 226 net vards.
- X Notched his second interception of the season in the final minutes of a win against L.A. Chargers (10/4), helping seal the Buccaneers victory. One of two passes defensed on the day.
- X On Thursday Night Football at Chicago (10/8).tallied seven tackles two passes defensed, including an interception.
- X Davis is the first Buccaneers player to post interceptions in consecutive games since 2016 (Keith Tandy, 12/4/16 at San Diego-12/11/16 vs. New Orleans).

2019-20 NFL PASSES DEFENSED LEADERS

Name (Team)	<u>PD</u>
1. Carlton Davis (TB)	30
2. Jamel Dean (TB)	23
2. James Bradberry (NYG)	23
2. Joe Haden (PIT)	23
2. Logan Ryan (TEN)	23

- X His three interceptions are the most by a Buccaneers player through five games since 2010 (Aqib Talib).
- X Against Green Bay (10/18), recorded six tackles and four passes defensed, including a deflection that was intercepted by safety Mike Edwards and returned to the Packers two-yard line, setting up a Buccaneers touchdown. Green Bay finished the game with 107 net passing yards.
- X Davis was part of a defense that limited the Packers to just 201 net yards, the fewest allowed by a Buccaneers defense since 2010. Packers QB Aaron Rodgers posted a quarterback rating of 35.4, the third-lowest single-game mark of his career.
- X Recorded three tackles and a pass defensed at Las Vegas (10/25).

2019 HIGHLIGHTS:

- X Started all 14 games he played, recording 59 tackles, including three for loss, one forced fumble, one fumble recovery, one interception and 19 passes defensed.
- X His 19 passes defensed ranked second in the NFL and were the most by a Buccaneers player since 2016.
- X Started season opener vs. San Francisco (9/8) and recovered a fumble to go along with three tackles.
- X Started in win at Carolina (9/12), recording six tackles and two passes defensed.
- X Logged four tackles vs. New York Giants (9/22).
- X Registered seven tackles, including two for loss, on defense and one on special teams in win at Los Angeles Rams (9/29).
- X Notched five tackles at New Orleans (10/6).
- X Recorded two tackles and one pass defensed vs. Carolina (10/13).
- X Contributed a career-high three passes defensed and two tackles at Tennessee (10/27).
- X Did not play (hip) at Seattle (11/3).
- X Inactive (hip) vs. Arizona (11/10).



- X Returned to action with two tackles, one pass defensed and one forced fumble, vs. New Orleans (11/17).
- X Intercepted Matt Ryan among his career-high five passes defensed and recorded five tackles in win at Atlanta (11/24). The five passes defensed tied for the most for any NFL player this season and the most for a Buccaneers player since 2007.
- X Posted three tackles and two passes defensed in win at Jacksonville (12/1).
- X Tallied five tackles and three passes defensed in win vs. Indianapolis (12/8).
- X Registered three tackles and one pass defensed in win at Detroit (12/15).
- X Helped limit Pro Bowl receiver DeAndre Hopkins to 23 receiving yards, his lowest output in three seasons, vs. Houston (12/21).
- X Recorded six tackles, including one for loss, and one pass defensed vs. Atlanta (12/29).

COLLEGE:

- X Started 32-of-38 career games, totaling 138 tackles (4.5 for loss), 33 passes defensed, four interceptions, three forced fumbles and four fumble recoveries.
- X Declared for the NFL Draft following his junior season (2017), when he earned first-team All-American honors from Sports Illustrated, as well as first-team all-Southeastern Conference from the league's coaches, while also earning second-team All-American distinction from the Associated Press, American Football Coaches Association and Walter Camp and second-team All-SEC honors from AP and Phil Steele.
- X Started all 13 games as a junior, recording 36 tackles, 12 passes

- defensed, one interception, one forced fumble and one fumble recovery.
- X As a sophomore (2016), started 10-of-12 games, tallying 46 tackles (two tackles for loss), 10 passes defensed and a forced fumble, earning third-team All-SEC selection from Athlon.
- X Named 24/7 Sports Freshman All-American and SEC All-Freshman team as a true freshman (2015) after playing in 13 games with nine starts, registering 56 tackles (two for loss), 11 passes defensed, three interceptions and one forced fumble.
- X Studied in the College of Business.

PERSONAL/COMMUNITY:

- X Attended Miami Norland High School (Miami, Florida).
- X Played in the Semper Fidelis All-American Bowl and was named Class 6A all-state and first-team All-Dade County.
- X Son of Sonia Mannings. and Carlton Davis II.
- X Davis spent a day at the Juvenile Detention Center in Tampa playing football, eating lunch, and discussing life experiences with kids.

DAVIS' CAREER STATISTICS

				Ta	ackle	s				INT				F	umbl	les		ST ack	les
Year	Team	GP	GS	Т	S	Α	Sk	Yds	No	Yds	Lg	TD	PD	FF	FR	Yds	Т	s	Α
2018	Tampa Bay	13	12	40	36	4	0.0	0.0	0	0	0	0	4	1	1	0	0	0	0
2019	Tampa Bay	14	14	59	53	6	0.0	0.0	1	0	0	0	19	1	1	6	0	0	0
2020	Tampa Bay	7	7	30	26	4	0.0	0.0	3	39	34	0	11	0	0	0	0	0	0
NFL To	FL Totals 34 33 129						0.0	0.0	4	39	34	0	34	2	2	6	0	0	0

SINGLE-GAME HIGHS

Tackles: 7, three times, last at Chicago, 10/8/20 Interceptions: 1, three times, last at Chicago, 10/8/20 Passes Defensed: 5, at Atlanta, 11/24/19 Forced Fumbles: 1, twice, last vs. New Orleans, 11/17/19 Fumble Recoveries: 1, twice, last vs. San Francisco, 9/8/19

DAVIS' GAME-BY-GAME STATISTICS

2020																		ST	
		TA	CKI	.ES					IN	TERC	EPT	ION	S	FU	JMB	LES	TA	CKL	ES
DATE	OPP	<u>T</u>	S	Α	TFL	SK	YDS	QH	NO	YDS	LG	TD	PD	FF	FR	YDS		S	Α
Sept. 13	@NO	4	4	0	1	0.0	0.0	0	0	0	0	0	0	0	0	0	0	0	0
Sept. 20	CAR	4	2	2	1	0.0	0.0	0	1	2	2	0	2	0	0	0	0	0	0
Sept. 27	@DEN	3	3	0	1	0.0	0.0	0	0	0	0	0	0	0	0	0	0	0	0
Oct. 4	LAC	3	2	1	0	0.0	0.0	0	1	3	3	0	2	0	0	0	0	0	0
Oct. 8	@CHI	7	7	0	0	0.0	0.0	0	1	34	34	0	2	0	0	0	0	0	0
Oct. 18	GB	6	5	1	0	0.0	0.0	0	0	0	0	0	4	0	0	0	0	0	0
Oct. 25	@LV	3	3	0	0	0.0	0.0	0	0	0	0	0	1	0	0	0	0	0	0
Nov. 2	@NYG																		
Nov. 8	NO																		
Nov. 15	@CAR																		
Nov. 23	LAR																		
Nov. 29	KC																		
Dec. 13	MIN																		
Dec. 20	@ATL																		
Dec. 27	@DET																		
Jan. 3	ATL																		
TOTALS		30	26	4	3	0.0	0.0	0	3	39	34	0	10	0	0	0	0	0	0
\																			

2019																		ST	·
		TA	CKL	.ES					IN.	TERC	EPT	ION	s	FU	JMB	LES	TA	CKL	.ES
DATE	OPP	<u>T</u>	S	Α	TFL	SK	YDS	QH	NO	YDS	LG	TD	PD	FF	FR	YDS	T	S	<u>A</u>
Sept. 8	SF	3	2	1	0	0.0	0.0	0	0	0	0	0	0	0	1	6	0	0	0
Sept. 12	@CAR	7	7	0	0	0.0	0.0	0	0	0	0	0	2	0	0	0	0	0	0
Sept. 22	NYG	4	4	0	0	0.0	0.0	0	0	0	0	0	0	0	0	0	0	0	0
Sept. 29	@LAR	7	7	0	2	0.0	0.0	0	0	0	0	0	0	0	0	0	1	1	0
Oct. 6	@NO	5	5	0	0	0.0	0.0	0	0	0	0	0	0	0	0	0	0	0	0
Oct. 13	CAR	2	2	0	0	0.0	0.0	0	0	0	0	0	1	0	0	0	0	0	0
Oct. 27	@TEN	2	1	1	0	0.0	0.0	0	0	0	0	0	3	0	0	0	0	0	0
Nov. 3	@SEA							Dic	l Not l	Play									
Nov. 10	ARI							- I	nactiv	e e									
Nov. 17	NO	2	2	0	0	0.0	0.0	0	0	0	0	0	1	1	0	0	0	0	0
Nov. 24	@ATL	5	5	0	0	0.0	0.0	0	1	0	0	0	5	0	0	0	0	0	0
Dec. 1	@JAC	3	1	2	0	0.0	0.0	0	0	0	0	0	2	0	0	0	0	0	0
Dec. 8	IND	5	5	0	0	0.0	0.0	0	0	0	0	0	3	0	0	0	0	0	0
Dec. 15	@DET	3	3	0	0	0.0	0.0	0	0	0	0	0	1	0	0	0	0	0	0
Dec. 21	HOU	5	4	1	0	0.0	0.0	0	0	0	0	0	0	0	0	0	0	0	0
Dec. 29	ATL	6	5	1	1	0.0	0.0	0	0	0	0	0	1	0	0	0	0	0	0
TOTALS		59	53	6	3	0.0	0.0	0	1	0	0	0	19	1	1	6	1	1	0

2018																		ST	`
		TA	CKL	.ES					IN.	TERC	EPT	ION	3	FU	JMB	LES	TA	CKL	.ES
DATE	OPP	Т	S	Α	TFL	SK'	YDS	QH	NO	YDS	LG	TD	PD	FF	FR	YDS	T_	S	<u>A</u>
Sept. 9	@NO	4	3	1	0	0.0	0.0	0	0	0	0	0	0	0	0	0	0	0	0
Sept. 16	PHI	6	6	0	0	0.0	0.0	0	0	0	0	0	1	0	1	0	0	0	0
Sept. 24	PIT	3	3	0	0	0.0	0.0	0	0	0	0	0	0	0	0	0	0	0	0
Sept. 30	@CHI	3	3	0	0	0.0	0.0	0	0	0	0	0	0	0	0	0	0	0	0
Oct. 14	@ATL							- I	nactiv	re									
Oct. 21	CLE	2	2	0	0	0.0	0.0	0	0	0	0	0	1	0	0	0	0	0	0
Oct. 28	@CIN	2	2	0	0	0.0	0.0	0	0	0	0	0	1	0	0	0	0	0	0
Nov. 4	@CAR	5	4	1	0	0.0	0.0	0	0	0	0	0	0	0	0	0	0	0	0
Nov. 11	WAS	5	3	2	1	0.0	0.0	0	0	0	0	0	0	0	0	0	0	0	0
Nov. 18	@NYG	3	3	0	0	0.0	0.0	0	0	0	0	0	0	0	0	0	0	0	0
Nov. 25	SF	1	1	0	0	0.0	0.0	0	0	0	0	0	0	0	0	0	0	0	0
Dec. 2	CAR							- 1	nactiv	e e									
Dec. 9	NO							- I	nactiv	e e									
Dec. 16	@BAL	2	2	0	0	0.0	0.0	0	0	0	0	0	0	0	0	0	0	0	0
Dec. 23	@DAL	2	2	0	0	0.0	0.0	0	0	0	0	0	0	1	0	0	0	0	0
Dec. 30	ATL	2	2	0	0	0.0	0.0	0	0	0	0	0	1	0	0	0	0	0	0
TOTALS		40	36	4	1	0.0	0.0	0	0	0	0	0	4	1	1	0	0	0	0



X Selected in the sixth round (194th overall) of the 2020 NFL Draft by the Buccaneers.

2020 HIGHLIGHTS:

X Inactive Weeks 1-7.

COLLEGE:

- X Played in 47 career games at Nebraska (2016-19), recording 106 tackles (26 for loss), 13.0 sacks, two forced fumbles. two passes defensed and one fumble recovery.
- X Started all 11 games he played in as a senior (2019), registering 45 tackles (12 for loss), 8.0 sacks and a pass defensed, earning third-team All-Big Ten honors from the league's coaches and honorable mention All-Big Ten distinction from the league's media, while being named the Nebraska Defensive Lineman. of the Year.
- X Named honorable mention All-Big Ten as a junior (2018), playing in 12 games, totaling 41 tackles (eight for loss), 3.0 sacks, one forced fumble and one fumble recovery.



- X As a sophomore (2017), played in 12 games, with 15 tackles (four for loss), 2.0 sacks, one forced fumble and a pass defensed.
- X In 2016, played in 12 games as a redshirt freshman, tallying five tackles (two for loss).
- X Redshirted in 2015.
- X An eight-time letterwinner at Nebraska (four each in football and track). He and his twin brother Carlos are the first Huskers in more than 50 yards to be eight-time letter winners and just the ninth and 10th eight-time letterwinners in the history of Nebraska Athletics.
- X Graduated with a degree in child, youth and family studies.

PERSONAL:

- X Attended Blue Springs High School (Blue Springs, Missouri).
- X As a senior, earned Class 6 allstate honors, as well as an All-Metro selection.
- X Son of Carl and Tracy Davis.
- X Has a twin brother, Carlos, who played alongside Khalil at Nebraska and was a seventh-round draft pick of the Pittsburgh Steelers in the 2020 NFL Draft.



X Selected in the third round (94th overall) of the 2019 NFL Draft by the Buccaneers.

CAREER HIGHLIGHTS:

- X Has played in 20 games with six starts, totaling 50 tackles (one for loss), 23 passes defensed, three interceptions (returned 63 yards, one touchdown) and three special teams tackles.
- X Over the past two seasons, has recorded 23 passes defensed, tied for the second-most in the NFL during that span. Has four games with at least four passes defensed in that span, the most such games in the NFL.
- X In 2019, tied for fourth in the NFL in passes defensed (17). Posted three separate games with at least four passes defensed, the most such games in a single season since 2000.
- X Made first career start at Atlanta (11/24/19), recording a career-high five passes defensed, tied for the most in a single game in the NFL in 2019 and tied for the most by a Buccaneers player in a single game since 2007 (also Carlton Davis, 2019 at Atlanta).
- X Recorded first career interception against Arizona (11/10/19).
- X Made NFL debut vs. San Francisco (9/8/19).

2019-20 NFL PASSES DEFENSED LI	ADERS
Name (Team)	PD
1. Carlton Davis (TB)	30
2. Jamel Dean (TB)	23
2. James Bradberry (NYG)	23
2. Joe Haden (PIT)	23
2. Logan Ryan (TEN)	23



2020 HIGHLIGHTS:

- X Tampa Bay's defense is No. 1 in the league in yards allowed per play (4.75), rushing yards allowed per game (66.0) and yards allowed per rush (3.00), while ranking third in yards allowed per game (291.3), tying for the second-most sacks (25.0) and tying for the third-most takeaways (12).
- X Registered four tackles and three special teams tackles at New Orleans (9/13).
- X Recorded six tackles and one pass defensed against Carolina (9/20).
- X Posted a career-high eight tackles in first start of the season at Denver (9/27), and was part of a defense that limited the Broncos to 226 net yards.
- X Notched two tackles against L.A. Chargers (10/4).
- X On Thursday Night Football at Chicago (10/8), recorded three tackles and four passes defensed.
- X His four passes defensed tied for the most in a single NFL game this season.
- X Against Green Bay (10/18), intercepted a pass from Packers quarterback Aaron Rodgers, returning it 32 yards for a touchdown - Dean's first career score.
- X Davis was part of a defense that limited the Packers to just 201 net yards, the fewest allowed by a Buccaneers defense since 2010. Packers QB Aaron Rodgers posted a quarterback rating of 35.4, the third-lowest single-game mark of his career.
- X Recorded four tackles at Las Vegas (10/25).

2019 HIGHLIGHTS:

X Played in 13 games, with five starts, totaling 21 tackles, two interceptions and 17 passes defensed.

- X Tied for fourth in the NFL with 17 passes defensed, all coming over the final nine weeks of the season.
- X Has three games of 4+ passes defensed this season, tying him for the most such games in a single season since at least 2000.
- X Made NFL debut in a reserve role in season opener vs. San Francisco (9/8).
- X Played in a reserve role in win at Carolina (9/12).
- X Inactive with an ankle injury vs. New York Giants (9/22) and at Los Angeles Rams (9/29).
- X Inactive at New Orleans (10/6).
- X Returned to action in a reserve role vs. Carolina (10/13).
- X Played in a reserve role at Tennessee (10/27).
- X Saw most extensive playing time of rookie season with 58 snaps at Seattle (11/3), recording five tackles and four passes defensed.
- X Notched first career interception (Kyler Murray) at the Tampa Bay 8-vard line with 3:40 remaining and Arizona leading 27-23, setting up the Buccaneers' game-winning touchdown drive. Totaled two tackles, including one for loss, and four tackles defensed. Became first NFL player since Jalen Ramsey in 2016 to record consecutive game with four passes defensed.
- X Played on special teams vs. New Orleans (11/17).
- X In first career start, set a career high with five passes defensed, to go along with two tackles, in win at Atlanta (11/24). It marked the third game this season in which Dean recorded 4+ passes defensed, tving him for the most such games in a single season since at least 2000. The five passes defensed tied for the most for any NFL player this season and the most for a Buccaneers player since 2007.
- X Started in win at Jacksonville (12/1) at recorded two tackles before leaving the game with a shoulder injury.
- X Started in win vs. Indianapolis (12/8), recording one tackle and one pass defensed.

2019 NFL PASSES DEFENSED LEADERS ICINGI E GAMEI

(Single anine)		
Name (Team)	Орр	PD
1 Carlton Davis (TB)	ATL	5
1 Jamel Dean (TB)	ATL	5
1. Stephon Gilmore (NE)	NYG	5
1. Joe Haden (PIT)	LAR	5
1. Pierre Desir (IND)	CAR	5

- X Posted three tackles and two passes defensed in win at Detroit (12/15).
- X Intercepted Deshaun Watson returned it 31 vards to set up a Buccaneers touchdown, vs. Houston (12/21).
- X Collected four tackles in start vs. Atlanta (12/29).

COLLEGE:

- X Played in 26 career games at Auburn (2015-18), totaling 73 tackles (4.5 for loss), 17 passes defensed, two interceptions, and a sack.
- X Entering the 2018 season, Dean was a preseason All-SEC second-team selection. On the year, he tied for the team lead in interceptions, with two, while posting the second-most passes defensed, with nine.
- X As a redshirt sophomore (2017), tallied 43 tackles (2.5 for loss) and eight passes defensed, the second-most on the team, trailing only current Buccaneers teammate Carlton Davis.
- X Suffered an injury prior to the 2016 season, missing the year.
- X Redshirted as a true freshman (2015).
- X Received a bachelor's degree from the College of Liberal Arts in May, 2018.



PERSONAL/COMMUNITY:

- X Attended Cocoa High School (Cocoa, Florida), where he was a two-time Florida first-team Class 4A all-state pick and was named the 2014 Brevard County player of the year and the Florida Athletic Coaches Association's District 12 MVP.
- X Son of Yolanda Kimbrough and James Dean.
- X Has four brothers: Derrick Jr., James Jr., Jamaine and Jayden.
- X In June 2019, Dean participated in Tampa's Police Department Citizen's Academy and visited MacDill's Air Force Base as part of the rookie's program.

DEAN'S CAREER STATISTICS

				Ta	ackle	98				INT				F	umbl	les		ST	des
Year	Team	GP	GS	Т	s	Α	Sk	Yds	No	Yds	Lg	TD	PD	FF	FR	Yds	T	S	Α
2019	Tampa Bay	13	5	21	16	5	0.0	0.0	2	31	31	0	17	0	0	0	0	0	0
2020	Tampa Bay	7	1	29	24	5	0.0	0.0	1	32	32t	1	6	0	0	0	3	3	0
NFL To	otals	20	6	50	40	10	0.0	0.0	3	63	32t	1	23	0	0	0	3	3	0

SINGLE-GAME HIGHS

Tackles: 8, at Denver, 9/27/20 Interceptions: 1, three times, last vs. Green Bay, 10/18/20 Interception TD: 1, vs. Green Bay, 10/18/20 Passes Defensed: 5, at Atlanta, 11/24/19

DEAN'S GAME-BY-GAME STATISTICS

2020																		ST	
		TA	CKI	LES					IN.	TERC	EPT	ONS	5	FU	JMB	LES	TA	CKL	.ES
DATE	OPP	<u>T</u>	s	Α	TFL	SK	YDS	QH	NO	YDS	LG	TD	PD	FF	FR	YDS		S	<u>A</u>
Sept. 13	@NO	4	4	0	0	0.0	0.0	0	0	0	0	0	0	0	0	0	3	3	0
Sept. 20	CAR	6	5	1	0	0.0	0.0	0	0	0	0	0	1	0	0	0	0	0	0
Sept. 27	@DEN	8	6	2	0	0.0	0.0	0	0	0	0	0	0	0	0	0	0	0	0
Oct. 4	LAC	2	2	0	0	0.0	0.0	0	0	0	0	0	0	0	0	0	0	0	0
Oct. 8	@CHI	3	2	1	0	0.0	0.0	0	0	0	0	0	4	0	0	0	0	0	0
Oct. 18	GB	2	1	1	0	0.0	0.0	0	1	32	32t	1	1	0	0	0	0	0	0
Oct. 25	@LV	4	4	0	0	0.0	0.0	0	0	0	0	0	0	0	0	0	0	0	0
Nov. 2	@NYG																		
Nov. 8	NO																		
Nov. 15	@CAR																		
Nov. 23	LAR																		
Nov. 29	KC																		
Dec. 13	MIN																		
Dec. 20	@ATL																		
Dec. 27	@DET																		
Jan. 3	ATL																		
TOTALS		29	24	5	0	0.0	0.0	0	1	32	32t	1	6	0	0	0	3	3	0

2019																		ST	
		TA	CKL	.ES					IN'	TERC	EPT	ION	S	FU	JMB	LES	TA	CKL	.ES
DATE	OPP	Т	S	Α	TFL	SK	YDS	QH	NO	YDS	LG	TD	PD	FF	FR	YDS	T_	S	<u>A</u>
Sept. 8	SF	0	0	0	0	0.0	0.0	0	0	0	0	0	0	0	0	0	0	0	0
Sept. 12	@CAR	0	0	0	0	0.0	0.0	0	0	0	0	0	0	0	0	0	0	0	0
Sept. 22	NYG							- 1	nactiv	re									
Sept. 29	@LAR							- I	nactiv	e e									
Oct. 6	@NO							- I	nactiv	re									
Oct. 13	CAR	0	0	0	0	0.0	0.0	0	0	0	0	0	0	0	0	0	0	0	0
Oct. 27	@TEN	0	0	0	0	0.0	0.0	0	0	0	0	0	0	0	0	0	0	0	0
Nov. 3	@SEA	6	5	1	0	0.0	0.0	0	0	0	0	0	4	0	0	0	0	0	0
Nov. 10	ARI	2	2	0	1	0.0	0.0	0	1	0	0	0	4	0	0	0	0	0	0
Nov. 17	NO	0	0	0	0	0.0	0.0	0	0	0	0	0	0	0	0	0	0	0	0
Nov. 24	@ATL	2	2	0	0	0.0	0.0	0	0	0	0	0	5	0	0	0	0	0	0
Dec. 1	@JAC	2	0	2	0	0.0	0.0	0	0	0	0	0	0	0	0	0	0	0	0
Dec. 8	IND	1	1	0	0	0.0	0.0	0	0	0	0	0	1	0	0	0	0	0	0
Dec. 15	@DET	3	3	0	0	0.0	0.0	0	0	0	0	0	2	0	0	0	0	0	0
Dec. 21	HOU	1	1	0	0	0.0	0.0	0	1	31	31	0	1	0	0	0	0	0	0
Dec. 29	ATL	4	2	2	0	0.0	0.0	0	0	0	0	0	0	0	0	0	0	0	0
TOTALS		21	16	5	1	0.0	0.0	0	2	31	31	0	17	0	0	0	0	0	0



X Selected in the third round (99th overall) of the 2019 NFL Draft by the Buccaneers.

CAREER HIGHLIGHTS:

- X Has played in 21 games, with seven starts, totaling 50 tackles (three for loss), eight passes defensed, one interception (returned 30 yards), one fumble recovery and one sack. Also has a special teams tackle.
- X Recorded first career interception at Denver (9/27/20).
- X Recovered first career fumble vs. Indianapolis (12/8/19).
- X Notched first career sack vs. New Orleans (11/17/91).
- X Registered first career start at Carolina (9/12/19).
- X Made NFL debut vs. San Francisco (9/8/19), recording a pass defensed.



2020 HIGHLIGHTS:

- X Tampa Bay's defense is No. 1 in the league in yards allowed per play (4.75), rushing yards allowed per game (66.0) and yards allowed per rush (3.00), while ranking third in yards allowed per game (291.3), tying for the second-most sacks (25.0) and tying for the third-most takeaways (12).
- X Played in a reserve role in Weeks 1 & 2.
- X At Denver (9/27), recorded first career interception, picking off a pass in the Buccaneers endzone and returning it 30 yards. Added four tackles and was part of a defense that limited the Broncos to 226 net yards.
- X Played in a reserve role in Weeks 4 & 5.
- X Against Green Bay (10/18), intercepted a pass from Aaron Rodgers that was deflected by Buccaneers CB Carlton Davis III, returning it 37 yards to the Packers two-yard line, helping set up a Tampa Bay touchdown.



X At Las Vegas (10/25), registered one tackle and a pass defensed, which was intercepted by S Antoine Winfield Jr.

2019 HIGHLIGHTS:

- X Played in 15 games, with seven starts, recording 45 tackles, including three for loss, one sack, six passes defensed and one fumble recovery.
- X Made NFL debut in a reserve role in season opener vs. San Francisco (9/8), recording a pass defensed on third down to force a 49ers field goal attempt.
- X Made first career start in win at Carolina (9/12) and registered three tackles.
- X Posted six tackles, including one for loss, and one pass defensed in start vs. New York Giants (9/22).
- X Notched six tackles in win at Los Angeles Rams (9/29).
- X Collected five tackles at New Orleans (10/6).
- X Active but did not play vs. Carolina (10/13).
- X Played in a reserve role at Tennessee
- X Saw action on 19 defensive snaps in a reserve role at Seattle (11/3), recording one tackle.
- X Played 35 snaps on defense in a reserve role in win vs. Arizona (11/10).
- X Started at nickelback and recorded first career sack among his six tackles, vs. New Orleans (11/17).
- X Posted two tackles and two passes defensed in win at Atlanta (11/24).
- X Recorded three tackles, including one for loss, in win at Jacksonville (12/1).
- X Notched first career fumble recovery to go along with three tackles in win vs. Indianapolis (12/8).

- X Registered one tackle and one pass defensed in win at Detroit (12/15).
- X Posted four tackles and one pass defensed in start vs. Houston (12/21).
- X Recorded four tackles in start vs. Atlanta (12/29).

COLLEGE:

- X Did not miss a game in his collegiate career, playing in 51 career games at Kentucky (2014-18), starting the final 44. He totaled 318 tackles (20.5 for loss), 23 passes defensed, 10 interceptions, four forced fumbles and one fumble recovery.
- X Finished his career ranked second in school history in tackles by a defensive back, while his 10 career interceptions ranked fourth in school history.
- X Named second-team All-SEC by the Associated Press as a senior (2018), while recording 82 tackles (nine for loss), six passes defensed and two interceptions. Was a member of the Thorpe Award Watch List and the Bronko Nagurski Trophy Watch List.
- X As a junior (2017), recorded 97 tackles (four for loss), seven passes defensed and one sack, earning All-SEC distinction from Phil Steele.
- X In 2016, as a sophomore, Edwards registered 100 tackles (5.5 for loss), eight passes defensed, three interceptions and a half sack, garnering second-team All-SEC honors from AP and third-team honors from both Athlon and Phil Steele.
- X Notched 29 tackles (two for loss), two passes defensed, one forced fumble and one interception as a redshirt freshman (2015).
- X Redshirted in 2014.

PERSONAL/COMMUNITY:

- X Attended Winton Woods High School (Cincinnati), where he was named firstteam Division II All-Ohio.
- X Son of Terri and Mike Edwards Jr.
- X In June 2019, rookies participated in Tampa's Police Department Citizen's Academy and visited MacDill's Air Force Base.

EDWARDS' CAREER STATISTICS

																		ST	
				Ta	ackle	es				INT				F	umb	les	Ta	ack	des
Year	Team	GP	GS	Т	S	Α	Sk	Yds	No	Yds	Lg	TD	PD	FF	FR	Yds	<u>T</u>	s	Α
2019	Tampa Bay	15	7	45	33	12	1.0	9.0	0	0	0	0	6	0	1	-1	0	0	0
2020	Tampa Bay	7	0	5	4	1	0.0	0.0	2	67	37	0	3	0	0	0	0	0	0
NFL To	otals	21	7	50	37	13	1.0	9.0	2	67	37	0	9	0	1	-1	0	0	0

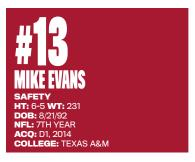
ADDITIONAL STATS

ST Fumbles-Lost: 1-1 - 1-1 in 2020

EDWARDS' GAME-BY-GAME STATISTICS

2020																		ST	
		TA	CKI	.ES					IN	TERC	EPT	ION	S	FU	JMB	LES	TA	CKL	ES
DATE	OPP	<u>T</u>	S	Α	TFL	SK	YDS	QH	NO	YDS	LG	TD	PD	FF	FR	YDS		s	<u>A</u>
Sept. 13	@NO	0	0	0	0	0.0	0.0	0	0	0	0	0	0	0	0	0	0	0	0
Sept. 20	CAR	0	0	0	0	0.0	0.0	0	0	0	0	0	0	0	0	0	0	0	0
Sept. 27	@DEN	4	3	1	0	0.0	0.0	0	1	30	30	0	1	0	0	0	0	0	0
Oct. 4	LAC	0	0	0	0	0.0	0.0	0	0	0	0	0	0	0	0	0	0	0	0
Oct. 8	@CHI	0	0	0	0	0.0	0.0	0	0	0	0	0	0	0	0	0	0	0	0
Oct. 18	GB	0	0	0	0	0.0	0.0	0	1	37	37	0	1	0	0	0	0	0	0
Oct. 25	@LV	1	1	0	0	0.0	0.0	0	0	0	0	0	1	0	0	0	1	1	0
Nov. 2	@NYG																		
Nov. 8	NO																		
Nov. 15	@CAR																		
Nov. 23	LAR																		
Nov. 29	KC																		
Dec. 13	MIN																		
Dec. 20	@ATL																		
Dec. 27	@DET																		
Jan. 3	ATL																		
TOTALS		5	4	1	0	0.0	0.0	0	2	67	37	0	3	0	0	0	1	1	0

2019																		ST	
		TA	CKL	.ES					IN	TERC	EPT	ION	5	FU	JMB	LES	TA	CKL	ES
DATE	OPP	<u>T</u>	S	Α	TFL	SK	YDS	QH	NO	YDS	LG	TD	PD	FF	FR	YDS	T_	S	Α
Sept. 8	SF	0	0	0	0	0.0	0.0	0	0	0	0	0	1	0	0	0	0	0	0
Sept. 12	@CAR	3	2	1	0	0.0	0.0	0	0	0	0	0	0	0	0	0	0	0	0
Sept. 22	NYG	6	4	2	1	0.0	0.0	0	0	0	0	0	1	0	0	0	0	0	0
Sept. 29	@LAR	6	5	1	0	0.0	0.0	0	0	0	0	0	0	0	0	0	0	0	0
Oct. 6	@NO	5	5	0	0	0.0	0.0	0	0	0	0	0	0	0	0	0	0	0	0
Oct. 13	CAR							Dic	Not	Play									
Oct. 27	@TEN	0	0	0	0	0.0	0.0	0	0	0	0	0	0	0	0	0	0	0	0
Nov. 3	@SEA	1	1	0	0	0.0	0.0	0	0	0	0	0	0	0	0	0	0	0	0
Nov. 10	ARI	0	0	0	0	0.0	0.0	0	0	0	0	0	0	0	0	0	0	0	0
Nov. 17	NO	6	5	1	1	1.0	9.0	1	0	0	0	0	0	0	0	0	0	0	0
Nov. 24	@ATL	3	2	1	0	0.0	0.0	0	0	0	0	0	2	0	0	0	0	0	0
Dec. 1	@JAC	3	2	1	1	0.0	0.0	0	0	0	0	0	0	0	0	0	0	0	0
Dec. 8	IND	3	1	2	0	0.0	0.0	0	0	0	0	0	0	0	1	-1	0	0	0
Dec. 15	@DET	1	0	1	0	0.0	0.0	0	0	0	0	0	1	0	0	0	0	0	0
Dec. 21	HOU	4	3	1	0	0.0	0.0	0	0	0	0	0	1	0	0	0	0	0	0
Dec. 29	ATL	4	3	1	0	0.0	0.0	0	0	0	0	0	0	0	0	0	0	0	0
TOTALS		45	33	12	3	1.0	9.0	1	0	0	0	0	6	0	1	-1	0	0	0











X Selected in the first round (seventh overall) of the 2014 NFL Draft by the Buccaneers.

AWARDS & ACCOLADES:

- X 2x Pro Bowl Selection (2016 & 2018).
- X 2016 AP All-Pro Second-Team Selection
- X NFC Offensive Player of the Week (Week 11, 2014).
- X 2012 PFWA All-Rookie Team Selection.

CAREER HIGHLIGHTS:

- X Has started 96-of-97 career games, catching 487 passes for 7,578 yards and 54 touchdowns.
- X Since entering the NFL in 2014, is third in receiving touchdowns, ranks fourth in receiving yards and tied for 10th in receptions, while his 15.6 yards per reception are the second-most among receivers with at least 300 catches.
- X Has the most touchdown receptions (54), receiving yards (7,578) and receptions (487) in franchise history.
- X Has recorded 26 100-yard receiving games in his career, the most in franchise history. His 26 100-yard receiving games since entering the league in 2014 are tied for the fourthmost in the NFL.
- X Has 10 games with multiple touchdown receptions, the most such games in team history. His 10 games with multiple touchdown catches are tied for the third-most in the NFL since 2014.
- X Had a career-best three touchdown receptions against N.Y. Giants (9/22),

- joining Jimmie Giles (four vs. Miami, 10/20/85) and Morris Owens (three vs. Miami, 10/24/76) as the only players in franchise history with at least three touchdown receptions in a game. All three of Evans' touchdown receptions came in the first half, joining Giles as the only players in franchise history with at least three touchdown catches in a half.
- X Topped 1,000 receiving yards in each of his six seasons, becoming one of only two players in NFL history to post 1,000 or more receiving yards in each of their first six seasons (also Randy Moss).
- X In 2019, Evans and teammate Chris Godwin became the first receivers in NFL history to each have three games with 150-plus receiving yards in a single season.
- X In 2017, Evans became the first player in team history to have four total 1,000-yard receiving seasons. All four of his came in his first four seasons, establishing a new franchise record for consecutive 1,000-yard seasons as well. He extended his records in 2018.
- X Through his first six seasons, totaled 7,260 receiving yards, the seventh-most in any players' first six seasons in NFL history.
- X Evans recorded 27 touchdown receptions through his first three seasons, the 10th-most in a players' first three seasons.
- X Owns three of the top 10 receiving seasons in franchise history, establishing a franchise record in 2018 (1,524), while ranking fifth in 2016 (1,256) and 10th in 2015 (1,206).

- X Reached 7,000 receiving yards at 26 years, 81 days old and 6,000 receiving yards at 25 years, 131 days old, becoming the youngest player to reach each mark in NFL history.
- X Caught at least three passes in 37 consecutive games (9/27/15-10/29/17), the longest streak in team history.
- X Has four career two point conversions, the most in franchise history.
- X Finished his rookie season ranking second amongst rookies and 19th in the NFL with 1,051 receiving yards, which also marked the ninth-most receiving yards by a rookie since the 1970 NFL/ AFL merger.
- X With 12 touchdown receptions as a rookie, tied for first among rookies and tied for fourth in the NFL in receiving touchdowns, while setting a new franchise rookie record.
- X Recorded at least four receptions in nine consecutive games in 2014, the longest streak by a rookie and tied with Keenan McCardell for the third-longest streak in team history.
- X Had a record-setting day at Washington finishing (11/16/2014). with receptions for 209 yards and two touchdowns, posting the third-best vardage total in franchise history and joining Antonio Bryant as the only other player in team history with at least 200 yards and two touchdowns in a single game, while becoming the first rookie in the NFL with at least 200 yards and two touchdowns since Anguan Boldin (217 yards in 2003).
- X Made NFL debut in start vs. Carolina on 9/7/14.

2020 HIGHLIGHTS:

- X Tied for third in the NFL in receiving touchdowns (six).
- X Caught a two-yard touchdown pass at New Orleans (9/13), while also drawing two pass interference calls, totaling 67 penalty yards.
- X Against Carolina (9/20), caught seven passes for 104 yards (14.9 avg.) and one touchdown.
- X Caught two touchdown passes at Denver (9/27), his 10th career game with multiple touchdown receptions.



- X Caught seven passes for 122 yards and a touchdown against L.A. Chargers (10/4).
- X On Thursday Night Football at Chicago (10/8), caught five passes for 41 yards and one touchdown.
- X Dating back to last season, Evans has caught at least one touchdown in six consecutive games, the longest streak in franchise history and the longest streak in the NFL since 2018-19 (Julio Jones, 12/9/18-9/22/19).
- X Evans joins Earnest Graham (2007) as the only players in franchise history to score a touchdown in six consecutive games
- X Caught a 10-yard pass against Green Bay (10/18).
- X At Las Vegas (10/25), caught two passes for 37 yards (18.5 avg.).

2019 HIGHLIGHTS:

- X Had 67 catches for 1,157 yards (17.3 avg.) with eight touchdowns on the season. Ranks fourth in the NFL in receiving vards per game (89.0), while tying for the ninth-most touchdown catches. His 17.3 yards per reception are the sixthhighest among qualified receivers.
- X Evans and teammate Chris Godwin (1.333) are only the second-ever pair of Buccaneers receivers to top 1,000 receiving vards in the same season. joining Evans and Vincent Jackson in 2014. They are the first pair of Buccaneers receivers to eclipse 1,100 receiving yards in the same season.
- X Against San Francisco (9/8), caught two passes for 28 yards.
- X On Thursday Night Football at Carolina (9/12), caught four passes for 61 yards, including a 41-yard reception that helped set up a Buccaneers touchdown.

- X Caught eight passes for 190 yards and three touchdowns against N.Y. Giants (9/22), establishing a new career high for touchdown receptions in a single game, joining Jimmie Giles (four vs. Miami, 10/20/85) and Morris Owens (three vs. Miami, 10/24/76) as the only players in franchise history with at least three touchdown receptions in a game. The 190 receiving yards mark the second-most in a single game in Evans' career and the fifth-most in a game in Buccaneers history.
- X Evans had 146 receiving yards in the first half, tied for the third-most in any half and the second-most in a first half in Buccaneers history. All three of his touchdown receptions came in the first half, joining Jimmie Giles as the only players in team history with at least three receiving touchdowns in a half. Evans' are the most ever by a Buccaneers player in the first half.
- X Evans and quarterback Jameis Winston now have 26 career touchdown connections, the most by any QBreceiver combination in team history.
- X At L.A. Rams (9/29), caught four passes for 89 yards, including a 67-yard touchdown reception, the secondlongest touchdown reception of his career.



- X Against Carolina at Tottenham Hotspur Stadium in London (10/13), caught nine passes for 96 yards.
- X Caught 11 passes for 198 yards and two touchdowns at Tennessee (10/27). The 198 receiving vards are the fifth-most in a single game in franchise history, while the 11 receptions match a career high for Evans.
- X With his totals at Tennessee, Evans surpassed James Wilder (430 catches) for the most receptions in franchise history. His second receiving touchdown brought his career touchdown total to 47 (46 receiving, one fumble recovery), surpassing Wilder for the second-most touchdowns in franchise history.
- X With Evans' totals in Week 3 against N.Y. Giants and Week 8 at Tennessee, he joins Charley Hennigan (1961) as the only players in NFL history with two games of at least eight catches, 190 receiving yards and two touchdown catches in a single season.
- X At Seattle (11/3), registered a careerbest 12 receptions for 180 yards and one touchdown. His 180 receiving yards are the seventh-most in a single game in franchise history, while his 12 receptions are tied for the third-most in a single game in team history.
- X With his totals in Weeks 3, 8 and 9, Evans joins A.J. Green (2016) and Wes Welker (2011) as the only players with at least eight receptions, 150 receiving yards and a touchdown in three of his team's first eight games.
- X Evans who caught 11 passes for 198 vards at Tennessee in Week 8 - became the first player in franchise history to post consecutive games of at least 150 receiving yards and he is the first player in the NFL to register consecutive game with at least 175 receiving yards since 2014 (Julio Jones).
- X Evans joined James Wilder as the only player in franchise history to post consecutive games with at least 10 receptions.
- X Caught four passes for a team-leading 82 yards against Arizona (11/10).
- X Against New Orleans (11/17), caught four passes for 69 yards.

- X Caught four passes for 50 yards at Atlanta (11/24). With his totals at Atlanta, Evans surpassed 1,000 receiving yards for the sixth consecutive season, ioining Randy Moss as the only players in NFL history to record 1,000 or more receiving yards in each of their first six seasons. He also extended his team records for both consecutive and total 1,000-yard seasons.
- X Had four receptions for 53 yards at Jacksonville (12/1).
- X Caught a 61-vard touchdown in the first quarter against Indianapolis (12/8), before exiting the game with a hamstring injury.
- X Inactive at Detroit (12/15) with a hamstring injury.
- X Placed on Injured Reserve on December

COLLEGE:

- X Started all 26 games in his collegiate career, finishing with 151 receptions for 2,499 yards and 17 touchdowns.
- X Registered eight career 100-vard receiving games.
- X Owns the two highest single-game receiving marks in school history 287 yards vs. Auburn (10/19/13) and 279 vards vs. Alabama (9/14/13).
- X One of only three players in SEC history to average at least 90 receiving

- yards per game for their career (Jabar Gaffney, Florida; Josh Reed, LSU).
- X Ranks fourth in receiving yards (2,499), fifth in receptions (151) and fifth in touchdown receptions (17) in Texas A&M history, despite playing only two seasons.
- X As a redshirt sophomore (2013), played in all 13 games, setting a school record with 1,394 receiving yards on 69 catches. Also tied a school-record with 12 receiving touchdowns, which led the SEC and were the 10th-most in the nation.
- X Earned first-team All-American honors from The NFL Draft Report and the Associated Press.
- X A unanimous first-team All-SEC selection
- X A finalist for the Biletnikoff Award (nation's top receiver), and a semifinalist for the Maxwell Award and the Walter Camp Player of the Year Award.
- X Had an average of 20.2 yards per catch, the highest in that nation for any college player with at least 45 receptions.
- X Grabbed 17 receptions of at least 30 yards, the most in the country.
- X Notched five 100-yard performances on the year.
- X Caught seven passes for a thencareer-high 279 yards against Alabama, including а career-long 95-yard

2014-20 NFL RECEIVING TO LEAD	ERS	MOST RECEIVING TD (TEAM HISTORY)	
Name (Current Team)	TD	Name (Years) Re	c. TD
1. Antonio Brown (Free Agent)	60	1. WR Mike Evans (2014-Pres.)	54
2. DeAndre Hopkins (ARI)	55	2. TE Jimmie Giles (1978-86)	34
3. Mike Evans (TB)	54	3. WR Kevin House (1980-86)	31
4. Odell Beckham Jr. (CLE)	51	4. TE Cameron Brate (2014-Pres.)	28
5. Davante Adams (GB)	48	4. WR Joey Galloway (2004-08)	28
2014-20 NFL RECEIVING YARD LEAD	DERS	MOST RECEIVING YARDS (TEAM HISTOR	Y)
Name (Current Team)	<u>Yards</u>	Name (Years) Rec. \	∕ards
1. Julio Jones (ATL)	9,835	1. WR Mike Evans (2014-Pres.)	,578
2. DeAndre Hopkins (ARI)	8,504	2. WR Mark Carrier (1987-92)	5,018
3. Antonio Brown (Free Agent)	7,702	3. WR Kevin House (1980-86)	1,928
4. Mike Evans (TB)	7,578	4. WR Vincent Jackson (2012-16)	1,326
5. Travis Kelce (KC)	6.966	5. TE Jimmie Giles (1978-86)	.300

- touchdown. His 279 receiving yards were the most ever allowed against the Crimson Tide.
- X Had a career day against Auburn, catching 11 passes for 287 yards and four touchdowns. His four receiving touchdowns are tied for the secondmost in a single game in school history.
- X As a redshirt freshman (2012), started all 13 games, catching 82 passes, the second-most in school history and the most ever by a freshman. Gained 1,105 yards, then the third-highest mark in school history, adding five receiving touchdowns.
- X Posted three 100-yard receiving games on the season.
- X Redshirted in 2011.
- X Majored in sports management.

PERSONAL:

- X Attended Ball High School (Galveston, Texas).
- X Lettered in football as a senior, his lone season.
- X Earned second-team District 24-4A honors after catching 25 passes for 648 yards and seven touchdowns.
- X Added two interceptions on defense.
- X Prep Star All-Region grid choice.
- X A standout basketball player, averaging 18.3 points, 8.4 rebounds and 5.2 assists as a senior.
- X An avid Harry Potter fan.
- X Married to the former Ashli Dotson.
- X Has two daughters, Mackenzie and Ariah.
- X Born Michael Lynn Evans on August 21, 1993 in Galveston, Texas.





COMMUNITY:

- X In 2020, surprised the winners of the inaugural Buccaneers Girls in Football Scholarship.
- X In 2019, Evans donated two \$40,000 scholarships to Texas A&M used to establish scholarships for 10 students. He also donated \$25,000 to USF for local students in need of financial assistance. Many of Evans' contributions are not publicized, such as hosting a free camp at his high school, donating new uniforms, and participating in social justice.
- X Every year his foundation hosts 'Catch for Christmas' where Mike hosts 13 kids at the practice facility and presents them with gifts from their wish list.
- X As a result of all his efforts in the community, Evans was nominated as the Buccaneers 2019 Man of Year candidate.
- X The Mike Evans Family Foundation donated a total of \$100,000 to help support local families during the COVID-19 pandemic, donating \$50,000 to his hometown of Galveston, Texas, and another \$50,000 to United Way Suncoast.
- X Sponsors "Evans' End Zone Club" Front Row Fans section to provide a special gameday experience to local charities who would otherwise not have a chance to attend Buccaneers home games.
- X In December 2015, provided holiday gifts to children of a local family whose parents were tragically killed in a car accident.
- X In December 2014, visited patients battling illness during the holidays at All Children's Hospital in St. Petersburg.
- X In November 2014, congratulated students at Pinellas Park Middle School for winning the Fuel Up to PLAY 60

- "Defend Your Turf Challenge" and led students in fitness drills.
- X In September 2014, participated in a Buccaneers Academy ribbon-cutting ceremony and helped build an outdoor class at Sheehy Elementary in Tampa.
- 2014. X In September along with UnitedHealthcare employees and
- helped 35 teammates. construct Learning Garden boxes/kits to delivered to schools around Tampa Bay.
- X In June 2014, visited MacDill Air Force Base to greet service members and learn about U.S. military operations headquartered in Tampa.

EVANS' CAREER STATISTICS

				R	eceivir	ıg			F	Rushin	g		
Year	Team	GP	GS	No	Yds	Avg	Lg	TD	Att	Yds	Avg	Lg	TD
2014	Tampa Bay	15	15	68	1,051	15.5	56t	12	0	0	-	-	0
2015	Tampa Bay	15	14	74	1,206	16.3	68	3	0	0	-	-	0
2016	Tampa Bay	16	16	96	1,321	13.8	45t	12	0	0	-	-	0
2017	Tampa Bay	15	15	71	1,001	14.1	42t	5	0	0	-	-	0
2018	Tampa Bay	16	16	86	1,524	17.7	72t	8	0	0	-	-	0
2019	Tampa Bay	13	13	67	1,157	17.3	67t	8	0	0	-	-	0
2020	Tampa Bay	7	7	25	318	12.7	50	6	0	0	-	-	0
NFL Tot	als	97	96	487	7.578	15.6	72t	54	0	0	-		0

SINGLE-GAME HIGHS

Receptions: 12, at Seattle, 11/3/19 Receiving Yards: 209, at Washington, 11/16/14 Receiving TDs: 3, vs. N.Y. Giants, 9/22/19 Long Reception: 72t, at Cincinnati, 10/28/18 26 100-Yard Receiving Games

10 games with multiple receiving touchdowns

ADDITIONAL STATS

Misc. Tackles: 20 - 4 in 2019; 3 in 2018; 3 in 2017; 1 in 2016; 5 in 2015; 4 in 2014

Fumbles-Lost: 4-2 - 2-1 in 2018; 1-0 in 2017: 1-1 in 2015

Fumble Recoveries: 3 - 2 in 2018 (1 for TD); 1 in 2017

EVANS' GAME-BY-GAME STATISTICS

2020			R	ECEIVIN	IG				RUSHING	a	
DATE	OPP	NO	YDS	AVG	LG	TD	ATT	YDS	AVG	LG	TD
Sept. 13	@NO	1	2	2.0	2t	1	0	0	-	-	0
Sept. 20	CAR	7	104	14.9	50	1	0	0	-	-	0
Sept. 27	@DEN	2	2	1.0	1t	2	0	0	-	-	0
Oct. 4	LAC	7	122	17.4	48	1	0	0	-	-	0
Oct. 8	@CHI	5	41	8.2	14	1	0	0	-	-	0
Oct. 18	GB	1	10	10.0	10	0	0	0	-	-	0
Oct. 25	@LV	2	37	18.5	22	0	0	0	-	-	0
Nov. 2	@NYG										
Nov. 8	NO										
Nov. 15	@CAR										
Nov. 23	LAR										
Nov. 29	KC										
Dec. 13	MIN										
Dec. 20	@ATL										
Dec. 27	@DET										
Jan. 3	ATL										
TOTALS		25	318	12.7	50	6	0	0	-	-	0

2019			R	ECEIVIN	IG				RUSHING	4	
DATE	OPP	NO	YDS	AVG	LG	TD	ATT	YDS	AVG	LG	TD
Sept. 8	SF	2	28	14.0	16	0	0	0	-	-	0
Sept. 12	@CAR	4	61	15.3	41	0	0	0	-	-	0
Sept. 22	NYG	8	190	23.8	55	3	0	0	-	-	0
Sept. 29	@LAR	4	89	22.3	67t	1	0	0	-	-	0
Oct. 6	@NO	0	0	-	-	0	0	0	-	-	0
Oct. 13	CAR	9	97	10.7	17	0	0	0	-	-	0
Oct. 27	@TEN	11	198	18.0	46	2	0	0	-	-	0
Nov. 3	@SEA	12	180	15.0	25	1	0	0	-	-	0
Nov. 10	ARI	4	82	20.5	27	0	0	0	-	-	0
Nov. 17	NO	4	69	17.3	27	0	0	0	-	-	0
Nov. 24	@ATL	4	50	12.5	17	0	0	0	-	-	0
Dec. 1	@JAC	4	53	13.3	25	0	0	0	-	-	0
Dec. 8	IND	1	61	61.0	61t	1	0	0	-	-	0
Dec. 15	@DET					Inactive					
Dec. 21	HOU				Inju	red Rese	erve				
Dec. 29	ATL				lnju	red Rese	erve				
TOTALS		67	1,157	17.3	67t	8	0	0	-	-	0

2018			R	ECEIVIN	ıG				RUSHING		
DATE	OPP	NO	YDS	AVG	LG	TD	ATT	YDS	AVG	LG	TD
Sept. 9	@NO	7	147	21.0	50t	1	0	0	-	-	0
Sept. 16	PHI	10	83	8.3	16	1	0	0	-	-	0
Sept. 24	PIT	6	137	22.8	51	1	0	0	-	-	0
Sept. 30	@CHI	6	59	9.8	17	0	0	0	-	-	0
Oct. 14	@ATL	4	58	14.5	19	0	0	0	-	-	0
Oct. 21	CLE	7	107	15.3	29	0	0	0	-	-	0
Oct. 28	@CIN	6	179	29.8	72t	1	0	0	-	-	0
Nov. 4	@CAR	1	16	16.0	16	0	0	0	-	-	0
Nov. 11	WAS	3	51	17.0	23	0	0	0	-	-	0
Nov. 18	@NYG	6	120	20.0	41t	1	0	0	-	-	0
Nov. 25	SF	6	116	19.3	42	0	0	0	-	-	0
Dec. 2	CAR	4	48	12.0	20	0	0	0	-	-	0
Dec. 9	NO	4	86	21.5	36	0	0	0	-	-	0
Dec. 16	@BAL	4	121	30.3	64	0	0	0	-	-	0
Dec. 23	@DAL	6	90	15.0	38	1	0	0	-	-	0
Dec. 30	ATL	6	106	17.7	33	2	0	0	-	-	0
TOTALS		86	1,524	17.7	72t	8	0	0	-	-	0

2017			R	ECEIVIN	IG				RUSHING	ì	
DATE	OPP	NO	YDS	AVG	LG	TD	ATT	YDS	AVG	LG	TD
Sept. 17	CHI	7	93	13.3	18	1	0	0	-	-	0
Sept. 24	@MIN	7	67	9.6	17	0	0	0	-	-	0
Oct. 1	NYG	5	67	13.4	31	1	0	0	-	-	0
Oct. 5	NE	5	49	9.8	15	0	0	0	-	-	0
Oct. 15	@ARI	3	95	31.7	41	1	0	0	-	-	0
Oct. 22	@BUF	7	88	12.6	23	1	0	0	-	-	0
Oct. 29	CAR	5	60	12.0	18	0	0	0	-	-	0
Nov. 5	@NO	1	13	13.0	13	0	0	0	-	-	0
Nov. 12	LYN				Rese	erve/Sus	pended				
Nov. 19	@MIA	5	92	18.4	29	0	0	0	-	-	0
Nov. 26	@ATL	6	78	13.0	20	0	0	0	-	-	0
Dec. 3	@GB	2	33	16.5	17	0	0	0	-	-	0
Dec. 10	DET	2	25	12.5	13	0	0	0	-	-	0
Dec. 18	ATL	5	79	15.8	42t	1	0	0	-	-	0
Dec. 24	@CAR	6	107	17.8	30	0	0	0	-	-	0
Dec. 31	NO	5	55	11.0	16	0	0	0	-	-	0
TOTALS		71	1,001	14.1	42t	5	0	0	-	-	0

2016				ECEIVIN	ıe				RUSHING		
DATE	OPP	NO	YDS	AVG	LG	TD	ATT	YDS	AVG	LG	TD
Sept. 11	@ATL	5	99	19.8	45t	1	0	0	-	-	0
Sept. 18	@ARI	6	70	11.7	19t	1	0	0	-	-	0
Sept. 25	LA	10	132	13.2	19	1	0	0	-	-	0
Oct. 2	DEN	5	59	11.8	25	0	0	0	-	-	0
Oct. 10	@CAR	6	89	14.8	26t	1	0	0	-	-	0
Oct. 23	@SF	8	96	12.0	31	2	0	0	-	-	0
Oct. 30	OAK	4	50	12.5	18	0	0	0	-	-	0
Nov. 3	ATL	11	150	13.6	28	2	0	0	-	-	0
Nov. 13	CHI	4	66	16.5	39	0	0	0	-	-	0
Nov. 20	@KC	6	105	17.5	31	0	0	0	-	-	0
Nov. 27	SEA	8	104	13.0	26	2	0	0	-	-	0
Dec. 4	@SD	3	38	12.7	22	0	0	0	-	-	0
Dec. 11	NO	4	42	10.5	13	0	0	0	-	-	0
Dec. 18	@DAL	4	59	14.8	18	0	0	0	-	-	0
Dec. 24	@NO	7	97	13.9	34t	1	0	0	-	-	0
Jan. 1	CAR	5	65	13.0	22	1	0	0	-	-	0
TOTALS		96	1,321	13.8	45t	12	0	0	-	-	0

2015			R	ECEIVIN	IG			F	RUSHING	ì	
DATE	OPP	NO	YDS	AVG	LG	TD	ATT	YDS	AVG	LG	TD
Sept. 13	TEN					Inactive					
Sept. 20	@NO	0	0	-	-	0	0	0	-	-	0
Sept. 27	@HOU	7	101	14.4	20	0	0	0	-	-	0
Oct. 4	CAR	3	32	10.7	21	0	0	0	-	-	0
Oct. 11	JAC	3	41	13.7	17	0	0	0	-	-	0
Oct. 25	@WAS	8	164	20.5	40t	1	0	0	-	-	0
Nov. 1	@ATL	3	48	16.0	21	0	0	0	-	-	0
Nov. 8	NYG	8	150	18.8	68	0	0	0	-	-	0
Nov. 15	DAL	8	126	15.8	26	0	0	0	-	-	0
Nov. 22	@PHI	4	63	15.8	25	1	0	0	-	-	0
Nov. 29	@IND	5	64	12.8	17	0	0	0	-	-	0
Dec. 6	ATL	5	61	12.2	16	1	0	0	-	-	0
Dec. 13	NO	3	39	13.0	14	0	0	0	-	-	0
Dec. 17	@STL	9	157	17.4	30	0	0	0	-	-	0
Dec. 27	CHI	4	61	15.3	16	0	0	0	-	-	0
Jan. 3	@CAR	4	99	24.8	30	0	0	0	-	-	0
TOTALS		74	1,206	16.3	68	3	0	0	-	-	0

2014			R	ECEIVI	NG				RUSHING	à	
DATE	OPP	NO	YDS	AVG	LG	TD	ATT	YDS	AVG	LG	TD
Sept. 7	CAR	5	37	7.4	11	0	0	0	-	-	0
Sept. 14	STL	4	49	12.3	29	0	0	0	-	-	0
Sept. 21	@ATL	4	52	13.0	36	0	0	0	-	-	0
Sept. 28	@PIT	4	65	16.3	40	1	0	0	-	-	0
Oct. 5	@NO				Inactive						
Oct. 19	BAL	4	55	13.8	25	1	0	0	-	-	0
Oct. 27	MIN	4	78	19.5	40	0	0	0	-	-	0
Nov. 2	@CLE	7	124	17.7	31	2	0	0	-	-	0
Nov. 9	ATL	7	125	17.9	34	1	0	0	-	-	0
Nov. 16	@WAS	7	209	29.9	56t	2	0	0	-	-	0
Nov. 23	@CHI	3	47	15.7	19	1	0	0	-	-	0
Nov. 27	CIN	4	49	12.3	23	0	0	0	-	-	0
Dec. 7	@DET	4	45	11.3	26	2	0	0	-	-	0
Dec. 14	@CAR	2	13	6.5	8	1	0	0	-	-	0
Dec. 21	GB	4	49	12.3	22	0	0	0	-	-	0
Dec. 28	NO	5	54	10.8	18	1	0	0	-	-	0
TOTALS		68	1,051	15.5	56t	12	0	0	-	-	0

LEONARD FOURNETTE

RUNNING BACK HT: 6-0 WT: 228 DOB: 1/18/95 NFL: 4TH YEAR ACQ: FA, 2020 COLLEGE: PITTSBURGH

ACQUIRED BY BUCS:


X Signed by Tampa Bay as a free agent on September 6, 2020.

ORIGINALLY ENTERED NFL:

X Originally entered the NFL as a firstround pick (fourth overall) in the 2017 NFL Draft by the Jacksonville Jaguars.

CAREER HIGHLIGHTS:

- X Played with the Jacksonville Jaguars (2017-19).
- X Has played in 41 games, with 36 starts, rushing 701 times for 2,804 yards (4.0 avg.) and 19 touchdowns, while catching 147 passes for 1,090 yards and two touchdowns.
- X Has started all three postseason contests he has played, rushing 70 times for 242 yards and four touchdowns, while catching seven passes for 44 yards.
- X Has nine career regular season games with at least 100 rushing yards and 18 career games with at least 100 scrimmage yards. Has one 100-yard rushing postseason contest.
- X Since entering the league in 2017, ranks 7th in the NFL in rushing yards per game (68.4 - min. 32 GP).
- X Posted a career-high three rushing touchdowns in AFC Divisional Round playoff contest at Pittsburgh (1/14). His regular season high is two rushing touchdowns, recorded four times (10/8/17 at Pittsburgh; 11/25/18 at Buffalo; 11/24/19 at Tennessee; 9/20/20 vs. Carolina).
- X Registered a career-high 225 rushing yards against Denver (9/29/19).
- X Recorded a career-best 67 receiving yards at Tennessee (12/31/17).



- X Caught a career-high nine passes twice (11/24/19 at Tennessee; 12/1/19 vs. Tampa Bay).
- X Caught first career touchdown pass at N.Y. Jets (10/1/17).
- X Started in NFL debut, rushing 26 times for 100 yards and one touchdown, while catching three passes for 24 yards at Houston (9/10/17).

2020 HIGHLIGHTS:

- X Made Buccaneers debut in his hometown of New Orleans (9/13), rushing five times for five yards and catching a 14-yard pass.
- X Against Carolina (9/20), rushed 12 times for 103 yards (8.6 avg.) and two touchdowns, while adding 13 receiving yards.
- X Fournette's 8.58 yards per attempt against Carolina are the ninth-highest single-game mark in Buccaneers history of any player with at least 10 carries.
- X Fournette is the first Buccaneers running back to post at least 100 rushing yards and two rushing touchdowns in the same game since 2015 (Doug Martin, 10/11/15 vs. Jacksonville).
- X Had 15 rushing yards and seven receiving yards at Denver (9/27).
- X Inactive vs. L.A. Chargers (10/4).
- X Played in a reserve role at Chicago on Thursday Night Football (10/8).



- X Inactive against Green Bay (10/18).
- X Returned to action at Las Vegas (10/25), totaling 97 yards from scrimmage (50 rushing, 47 receiving).

2019 HIGHLIGHTS:

- X Started all 15 regular season games he played in, totaling 1,152 rushing yards on 265 carries (4.3 avg.) and three rushing touchdowns. Also caught 76 passes for 522 yards.
- X Rankled fourth in the AFC and seventh in the NFL with 1,152 rushing yards.
- X At Denver, rushed for 225 yards on 29 carries (7.8 avg.), the second-most rushing yards in Jaguars history.
- X Rushed for 108 yards on 23 carries (4.7 avg.) at Carolina (10/6).
- X At Cincinnati (10/20), recorded 29 carries for 131 yards (4.5 avg,).
- X Scored two rushing touchdowns at Tennessee (11/24), while matching a career high with nine receptions.

COLLEGE:

- X Played in 32 games at LSU (2014-16), rushing for 3,830 yards and 40 touchdowns, while recording 4,981 allpurpose yards and 42 total touchdowns.
- X Set or tied 23 school records during his career (eight single-season, five singlegame, seven bowl and three career).
- X Finished his career ranked second in school history in all-purpose yards per game (155.7), third in total touchdowns (42), fourth in rushing touchdowns (40) and all-purpose yards (4,981).
- X Holds LSU career records for yards per play (6.2), rushing yards per game (119.7), 200-yard rushing games (five) consecuive 100-yard rushing games (nine)
- X Fastest player in LSu history to reach 2,000 and 3,000 yards.

2017-20 NFL RUSHING YARDS PER GAME LEADERS (MIN. 32 GP)

Name (Team)	Yds.
1. Ezekiel Elliott (DAL)	88.2
2. Nick Chubb (CLE)	78.5
3. Todd Gurley (ATL)	76.4
4. Dalvin Cook (MIN)	76.3
5. Derrick Henry (TEN)	75.6
6. Chris Carson (SEA)	74.7
7. Leonard Fournette (TB)	68.4
8. Joe Mixon (CIN)	67.2
9. Kareem Hunt (CLE)	66.5
10. Le'Veon Bell (NYJ)	66.5

PERSONAL:

- X Attended St. Augustine (La.) High School.
- X Has a daughter, Lyric, and one son, Leonard IV.
- X His brother, Lanard, also played running back while at LSU.
- X Listed as the No. 1 overall prospect by ESPN.com and Scout.com.
- X Selected to the Parade All-America first team.
- X Awarded the 2013 and 2014 Louisiana Gatorade Player of the Year awards, the first player in the state to win the award twice.
- X Contributed funds to ensure that more than 7.000 meals were distributed weekly to his hometown of New Orleans via the Second Harvest Food Bank in response to COVID-19 hardships
- X Led a peaceful protest alongside Jacksonville Mayor Lenny Curry in support for the Black Lives Matter movement in downtown Jacksonville in June 2020
- X Has a daughter, Lyric, and one son, Leonard IV.
- X His brother, Lanard, also played running back while at LSU.

FOURNETTE CAREER STATISTICS

		RUSHING								RECEIVING					
YEAR	TEAM	GP	GS	ATT	YDS	AVG	LG	TD	NO.	YDS	AVG	LG	TD		
2017	Jacksonville	13	13	268	1,040	3.9	90t	9	36	302	8.4	28	1		
2018	Jacksonville	8	8	133	439	3.3	25	5	22	185	8.4	31	1		
2019	Jacksonville	15	15	265	1,152	4.3	81	3	76	522	6.9	27	0		
2020	Tampa Bay	5	0	35	173	4.9	46t	2	13	81	6.2	14	0		
NFL Tota	ıls	41	36	701	2,804	4.0	90t	19	147	1,090	7.8	31	2		
POSTSE	POSTSEASON			R	USHIN	G			RI	CEIVII	NG				
YEAR	TEAM	GP	GS	ATT	YDS	AVG	LG	TD	NO.	YDS	AVG	LG	TD		
2017	Jacksonville	3	3	70	242	3.5	18t	4	7	44	6.3	12	0		

3.5

18t

70 242

SINGLE-GAME HIGHS

NFL Totals

Rushing Yards: 225, at Denver, 9/29/19 (w/Jacksonville) Rushing TDs: 3, at Pittsburgh, AFC Divisional Round, 1/14/18 (w/Jacksonville); Regular season high: 2, four times, last vs. Carolina, 9/20/20

times, last vs. Carolina, 9/20/20 **Receptions**: Nine, twice, last vs. Tampa Bay, 12/1/19 (w/ Jacksonville)

Receiving Yards: 67, at Tennessee, 12/31/17 (w/ Jacksonville)

Receiving TDs: 1, twice, last at Indianapolis, 11/11/18 (w/Jacksonville)

10 career 100-yard rushing games (one postseason)

ADDITIONAL STATS

6.3

12 0

Fumbles-Lost: 3-1 - 1-1 in 2019; 2-0 in 2017 Fumble Recoveries: 1 - 1 in 2019 Misc. Tackles: 3 - 2 in 2019; 1 in 2017

FOURNETTE'S GAME-BY-GAME STATISTICS

2020				RUSHING	G			R	ECEIVIN	G	
DATE	OPP	ATT	YDS	AVG	LG	TD	NO	YDS	AVG	LG	TD
Sept. 13	@NO	5	5	1.0	6	0	1	14	14.0	14	0
Sept. 20	CAR	12	103	8.6	46t	2	4	13	3.3	12	0
Sept. 27	@DEN	7	15	2.1	6	0	2	7	3.5	4	0
Oct. 4	LAC					Inactive					
Oct. 8	@CHI	0	0	-	-	0	0	0	-	-	0
Oct. 18	GB					Inactive					
Oct. 25	@LV	11	50	4.5	24	0	6	47	7.8	13	0
Nov. 2	@NYG										
Nov. 8	NO										
Nov. 15	@CAR										
Nov. 23	LAR										
Nov. 29	KC										
Dec. 13	MIN										
Dec. 20	@ATL										
Dec. 27	@DET										
Jan. 3	ATL										
TOTALS		35	173	4.9	46t	2	13	81	6.2	14	0

2019 (v	N/JACKS	ONVIL	LE)	RUSHING	G			R	ECEIVIN	IG				
DATE	OPP	ATT	YDS	AVG	LG	TD	NO	YDS	AVG	LG	TD			
Sept. 8	KC	13	66	5.1	14	0	4	28	7.0	12	0			
Sept. 15	@HOU	15	47	3.1	14	0	4	40	10.0	20	0			
Sept. 19	TEN	15	66	4.4	69	0	6	26	4.3	9	0			
Sept. 29	@DEN	29	225	7.8	81	0	2	20	10.0	19	0			
Oct. 6	@CAR	23	108	4.7	48	1	4	29	7.3	14	0			
Oct. 13	NO	20	72	3.6	16									
Oct. 20	@CIN	29	131	4.5	20									
Oct. 27	ИYJ	19	76	4.0	66	0	7	60	8.6	26	0			
Nov. 3	HOU	11	40	3.6	11	0	5	32	6.4	14	0			
Nov. 17	@IND	8	23	2.9	10	0	7	34	4.9	8	0			
Nov. 24	@TEN	24	97	4.0	16	2	9	62	6.9	27	0			
Dec. 1	TB	14	38	2.7	10	0	9	53	5.9	14	0			
Dec. 8	LAC	15	50	3.3	11	0	3	13	4.3	12	0			
Dec. 15	@OAK	15	42	2.8	17	0	5	31	6.2	11	0			
Dec. 22	@ATL	15	71	4.7	23	0	3	34	11.3	16	0			
Dec. 29	IND					Inactive								
TOTALS		265	1,152	4.3	81	3	76	522	6.9	27	0			

2018 (v	V/JACKS	ONVILL	.E)	RUSHING				R	ECEIVIN	G	
DATE	OPP	ATT	YDS	AVG	LG	TD	NO	YDS	AVG	LG	TD
Sept. 9	@NYG	9	41	4.6	12	0	3	14	4.7	11	0
Sept. 16	NE					Inactive					
Sept. 23	TEN					Inactive					
Sept. 30	NYJ	11	30	2.7	8	0	1	5	5.0	5	0
Oct. 7	@KC					Inactive					
Oct. 14	@DAL					Inactive					
Oct. 21	HOU					Inactive					
Oct. 28	PHI					Inactive					
Nov. 11	@IND	24	53	2.2	11	1	5	56	11.2	31	1
Nov. 18	PIT	28	95	3.4	20	1	2	46	23.0	26	0
Nov. 25	@BUF	18	95	5.3	16	2	3	13	4.3	8	0
Dec. 2	IND				Re	serve/Susp	ended				
Dec. 6	@TEN	14	36	2.6	7	0	2	5	2.5	9	0
Dec. 16	WAS	11	46	4.2	25	0	3	18	6.0	13	0
Dec. 23	@MIA	18	43	2.4	9	1	3	28	9.3	11	0
Dec. 30	HOU					Inactive					
TOTALS		133	439	3.3	25	5	22	185	8.4	31	1

2017	// A O // O				_			_		_	
2017 (W	I/JACKS(OPP	ONVILI ATT	.e) f Yds	RUSHING AVG	G LG	TD	NO	YDS	ECEIVIN AVG	IG LG	TD
Sept. 10	@HOU	26	100	3.8	17	1	3	24	8.0	12	0
	TEN	26 14	40	3.0 2.9	7	1	2	24	10.5	12	0
Sept. 17	BAL	14 17			/ 15	1	3	21	7.0	10	0
Sept. 24			59	3.5 3.6	15 11	0	3 4				1
Oct. 15	@NYJ	24	86			-	-	59	14.8	28	
Oct. 8	@PIT	28	181	6.5	90	2	1	3	3.0	3	0
Oct. 15	LAR	21	130	6.2	75	1	2	8	4.0	6	0
Oct. 22	@IND										
Nov. 5	CIN										
Nov. 12	LAC	17	33	1.9	8	0	2	13	6.5	8	0
Nov. 19	@CLE	28	111	4.0	29	0	2	7	3.5	9	0
Nov. 26	@ARI	12	25	2.1	8	0	3	17	5.7	17	0
Dec. 3	IND	20	57	2.9	24	1	3	22	7.3	11	0
Dec. 10	SEA	24	101	4.2	15	1	4	18	4.5	8	0
Dec. 17	HOU										
Dec. 24	@SF	18	48	2.7	7	1	3	22	7.3	8	0
Dec. 31	@TEN	19	69	3.6	9	0	4	67	16.8	23	0
TOTALS		268	1,040	3.9	90	9	36	302	8.4	28	1
PLAYOFF:	S										
DATE	OPP	ATT	YDS	AVG	LG	TD	NO	YDS	AVG	LG	TD
Jan. 7	BUF	21	57	2.7	16	0	3	21	7.0	12	0
Jan. 14	@PIT	25	109	4.4	18	3	2	10	5.0	10	0
Jan. 21	@NE	24	76	3.2	14	1	2	13	6.5	8	0
TOTALS		70	242	3.5	18	4	7	44	6.3	12	0



X Signed by Tampa Bay as a free agent on March 27, 2019.

ORIGINALLY ENTERED NFL:

X Originally entered the NFL as a first-round pick (10th overall) of the Jacksonville Jaguars in the 2011 NFL Draft.

CAREER HIGHLIGHTS:

- X Played with Jacksonville (2011-13), the San Francisco 49ers (2014-16), Arizona Cardinals (2017) and Tennessee Titans (2018) before joining the Buccaneers.
- X Has played in 56 career regular season games, with 16 starts, completing 842of-1,498 passes for 9,063 yards, with 48 touchdowns and 47 interceptions, for a passer rating of 71.7. Has also rushed 176 times for 631 yards and three touchdowns.
- X Recorded a career-best three passing touchdowns at Houston (11/19/17).
- X Threw for a career-high 354 yards against St. Louis Rams (1/3/16).
- X Notched first career rushing touchdown at Chicago Bears (12/6/15).
- X Completed a career-high 71.1 percent of passes against Detroit (11/4/12), going 27-of-38.
- X Made first career start at Carolina Panthers (9/25/11), throwing a touchdown.



X Made NFL debut at New York Jets (9/18/11), playing in relief and completing five-of-six passes for 52 yards.

2020 HIGHLIGHTS:

- X Did not play Weeks 1-5.
- X Made Buccaneers debut in relief of Tom Brady in a 38-10 against Green Bay (10/18).
- X Did not play at Las Vegas (10/25).

2019 HIGHLIGHTS:

- X Inactive Weeks 1-3.
- X Placed on Injured Reserve on September 24.

COLLEGE/PERSONAL/ COMMUNITY:

- X Started 26-of-31 games in three seasons at Missouri (2008-10), completing 568of-933 passes for 6,822 yards, with 40 touchdowns and 18 interceptions.
- X Finished his career ranked third in school history in passing yards (6,822) and second in passer efficiency (132.6).
- X Attended Parkway West High School (Ballwin, Missouri), earning MVP honors at EA Sports Elite 11 QB camp prior to his senior season.
- X Played in the U.S. Army All-America Bowl following his senior season.
- X Born Blaine Williamson Gabbert on October 15, 1989 in Ballwin, Missouri.
- X Gabbert participated in the 7th Annual Cut for a Cure with the National Pediatric Cancer Foundation and helped raise \$100,000.

GABBERT'S CAREER STATISTICS

				P	assin	g							Yds	
Year	Team	GP	GS	Att	Cmp	Pct	Yds	Y/A	TD	Int	Lg	Sk	Lst	RTG
2011	Jacksonville	15	14	413	210	50.8	2,214	5.4	12	11	74t	40	293	65.4
2012	Jacksonville	10	10	278	162	58.3	1,662	6.0	9	6	80t	22	158	77.4
2013	Jacksonville	3	3	86	42	48.8	481	5.6	1	7	67t	12	67	36.0
2014	San Francisco	1	0	7	3	42.9	38	5.4	1	0	20t	0	0	100.0
2015	San Francisco	8	8	282	178	63.1	2,031	7.2	10	7	71t	25	164	86.2
2016	San Francisco	6	5	160	91	56.9	925	5.8	5	6	75t	11	48	68.4
2017	Arizona	5	5	171	95	55.6	1,086	6.4	6	6	52t	23	149	71.9
2018	Tennessee	8	3	101	61	60.4	626	6.2	4	4	35	5	37	74.9
2019	9 Tampa Bay Injured Reserve													
2020	Tampa Bay	1	0	1	0	0.0	0	0.0	0	0	0	0	0	39.6
NFL T	otals	57	48	1.499	842	56.2	9.063	6.0	48	47	80t	138	916	71.7

Rush	ing					
Year	Team	Att	Yds	Avg	Lg	TD
2011	Jacksonville	48	98	2.0	12	0
2012	Jacksonville	18	56	3.1	10	0
2013	Jacksonville	9	32	3.6	7	0
2014	San Francisco	1	5	5.0	5	0
2015	San Francisco	32	185	5.8	44t	1
2016	San Francisco	40	173	4.3	24	2
2017	Arizona	22	82	3.7	12	0
2018	Tennessee	6	0	0.0	1	0
2019	Tampa Bay		Inju	ared Re	serve	
2020	Tampa Bay	0	0	-	-	0
Totals	•	176	631	3.6	44t	3

ADDITIONAL STATS

Fumbles-Lost: 32-11 - 7-2 in 2017, 4-1 in 2015, 2-0 in 2013, 5-3 in 2012, 14-5 in 2011 **Misc. Tackles**: 4 - 2 in 2018, 1 in 2015; 1 in 2011

SINGLE-GAME HIGHS

Pass Attempts: 50, vs. Cincinnati, 12/20/15 (w/San Francisco) Pass Completions: 30, vs. Cincinnati, 12/20/15 (w/San Francisco) Completion Percentage: 71.1, vs. Detroit, 11/4/12 (w/Jacksonville) Passing Yards: 354, vs. St. Louis, 1/3/16 (w/San Francisco) Touchdowns: 3, at Houston, 11/19/17 (w/Arizona)

Quarterback Rating: 106.3, vs. Detroit, 11/4/12 (w/Jacksonville - min. 14 attempts) Long Pass: 80-yard touchdown, at Indianapolis, 9/23/12 (w/Jacksonville)

GABBERT'S GAME-BY-GAME STATISTICS

2018 (W/TEN)	PASSING											
DATE	OPP	ATT	СМР	PCT		/DS/ATT	TD	INT	LG	SK-YDS	RATING		
Sept. 9	@MIA	22	11	50.0	117	5.3	0	1	18	0-0	47.0		
Sept. 16	HOU	20	13	65.0	117	5.9	1	0	18t	1-8	97.3		
Sept. 23	@JAC	3	1	33.3	8	2.7	0	0	8	2-17	42.4		
Sept. 30	PHI					Inactive							
Oct. 7	@BUF				Di	id Not Pla	ıy						
Oct. 14	BAL		Did Not Play Did Not Play										
Oct. 21	@LAC		Did Not Play										
Nov. 5	@DAL		Did Not Play Did Not Play										
Nov. 11	NE				Di	id Not Pla	iy						
Nov. 18	@IND	16	11	68.8	118	7.4	1	1	28	1-8	84.9		
Nov. 26	@HOU				Di	id Not Pla	iy						
Dec. 2	NYJ	0	0	-	0	-	0	0	0	0-0	-		
Dec. 6	JAC				Di	id Not Pla	iy						
Dec. 16	@NYG	0	0	-	0	-	0	0	0	0-0	-		
Dec. 22	WAS	11	7	63.6	101	9.2	1	0	35	1-4	123.7		
Dec. 30	IND	29	18	62.1	165	5.7	1	2	22	0-0	60.3		
TOTALS		101	61	60.4	626	6.2	4	4	35		74.9		

2017 (1	N/ARI)				PASS	ING					PASSING										
DATE	OPP	ATT	СМР	PCT		DS/ATT	TD	INT	LG	SK-YDS	RATING										
Sept. 10	@DET					Inactive															
Sept. 17	@IND					Inactive															
Sept. 25	DAL					Inactive															
Oct. 10	SF					Inactive															
Oct. 8	@PHI					Inactive															
Oct. 15	TB					Inactive															
Oct. 22	@LAR					Inactive															
Nov. 5	@SF				Die	d Not Pla	У														
Nov. 9	SEA				Die	d Not Pla	У														
Nov. 19	@HOU	34	22	64.7	257	7.6	3	2	28t	2-13	92.4										
Nov. 26	JAC	38	22	57.9	241	6.3	2	1	52t	1-5	83.3										
Dec. 3	LAR	32	18	56.3	221	6.9	1	2	27	7-34	62.1										
Dec. 10	TEN	26	17	65.4	178	6.8	0	0	23	8-53	85.1										
Dec. 17	@WAS	41	16	39.0	189	4.6	0	1	46	5-44	43.6										
Dec. 24	NYG				Die	d Not Pla	У														
Dec. 31	@SEA				Die	d Not Pla	У														
TOTALS		171	95	55.6	1,086	6.4	6	6	52t	23-149	71.9										

2016 (PASS						
DATE	OPP	ATT	CMP	PCT	YDS Y	/DS/ATT	TD	INT	<u>LG</u>	SK-YDS	RATING
Sept. 12	LAR	35	22	62.9	170	4.9	1	0	35	0-0	84.2
Sept. 18	@CAR	36	17	47.2	243	6.8	2	2	75t	2-6	64.9
Sept. 25	@SEA	25	14	56.0	119	4.8	0	1	20	0-0	51.9
Oct. 2	DAL	23	16	69.6	196	8.5	1	1	33t	1-7	91.9
Oct. 6	ARI	31	18	58.1	162	5.2	1	2	24	7-27	56.1
Oct. 16	@BUF										
Oct. 23	TB										
Nov. 6	NO										
Nov. 13	@ARI										
Nov. 20	NE										
Nov. 27	@MIA										
Dec. 4	@CHI	10	4	40.0	35	3.5	0	0	18	1-8	50.0
Dec. 11	NYJ										
Dec. 18	@ATL										
Dec. 24	@LAR										
Jan. 1	SEA										
TOTALS		160	91	56.9	925	5.8	5	6	75t	11-48	68.4

2015 (014D	ВОТ	PASS					OK VDO	
DATE	OPP	ATT	CMP	PCT	Y DS Y	DS/AT1	עו	INT	LG	SK-YDS	RATING
Sept. 14	MIN				Die	d Not Pla	ıy				
Sept. 20	@PIT				Die	d Not Pla	iy				
Sept. 27	@ARI				Die	d Not Pla	iy				
Oct. 4	GB				Die	d Not Pla	iy				
Oct. 11	@NYG				Die	d Not Pla	ıy				
Oct. 18	BAL				Die	d Not Pla	iy				
Oct. 22	SEA				Die	d Not Pla	iy				
Nov. 1	@STL				Die	d Not Pla	ıy				
Nov. 8	ATL	25	15	60.0	185	7.4	2	2	41	0-0	76.3
Nov. 22	@SEA	34	22	64.7	264	7.8	1	0	36	2-17	98.2
Nov. 29	ARI	36	25	69.4	318	8.8	1	1	48	2-17	94.4
Dec. 6	@CHI	32	18	56.3	196	6.1	1	0	71t	4-26	84.9
Dec. 13	@CLE	28	18	64.3	194	6.9	1	0	24	9-44	96.4
Dec. 20	CIN	50	30	60.0	295	5.9	1	3	29	4-32	58.3
Dec. 27	@DET	33	22	66.7	225	6.8	2	0	38	3-24	106.3
Jan. 3	STL	44	28	63.6	354	8.0	1	1	44	1-4	86.7
TOTALS		282	178	63.1	2,031	7.2	10	7	71t	25-164	86.2

2014 (W/SF)				PASSING					
DATE	OPP	ATT	CMP	PCT	YDS YDS/	ATT T	D INT	LG	SK-YDS	RATING
Sept. 7	@DAL				Did No	t Play				
Sept. 14	CHI				Did No	t Play				
Sept. 21	@ARI				Did No	t Play				
Sept. 28	PHI				Did No	t Play				
Oct. 5	KC				Did No	t Play				
Oct. 13	@STL				Did No	t Play				
Oct. 19	@DEN	7	3	42.9	38 5.	4 1	1 0	20t	0-0	100.0
Nov. 2	STL				Did No	t Play				
Nov. 9	@NO				Did No	t Play				
Nov. 16	@NYG				Did No	t Play				
Nov. 23	WAS				Did No	t Play				
Nov. 27	SEA				Did No	t Play				
Dec. 7	@OAK				Did No	t Play				
Dec. 14	@SEA				Did No	t Play				
Dec. 20	SD				Did No	t Play				
Dec. 28	ARI				Did No	t Play				
TOTALS		7	3	42.9	38 5.	4 1	0	20t	21-83	100.0

0010											
2013 (PASS						
DATE	OPP	ATT	СМР	PCT	YDS \	/DS/ATT	TD	INT	LG	SK-YDS	RATING
Sept. 8	KC	35	16	45.7	121	3.5	0	2	18	6-50	30.8
Sept. 15	@OAK										
Sept. 22	@SEA										
Sept. 29	IND	32	17	53.1	179	5.6	0	3	31	4-14	30.6
Oct. 6	@STL	19	9	47.4	181	9.5	1	2	67t	2-3	59.2
Oct. 13	@DEN					Inactive					
Oct. 20	SD					Inactive					
Oct. 27	SF				Di	id Not Pla	У				
Nov. 10	@TEN				Di	id Not Pla	У				
Nov. 17	ARI				Di	id Not Pla	У				
Nov. 24	@HOU				Di	id Not Pla	У				
Dec. 1	@CLE				Di	id Not Pla	У				
Dec. 5	HOU				Di	id Not Pla	У				
Dec. 15	BUF				Di	id Not Pla	У				
Dec. 22	TEN				Di	id Not Pla	У				
Dec. 29	@IND				Di	id Not Pla	У				
TOTALS		86	42	48.8	481	5.6	1	7	67t	2-3	36.0

2012 (W/JAC)				PASS	ING					
DATE	OPP	ATT	CMP	PCT	YDS Y	DS/ATT	TD	INT	LG	SK-YDS	RATING
Sept. 9	@MIN	39	23	59.0	260	6.7	2	0	39t	2-18	96.1
Sept. 16	HOU	19	7	36.8	53	2.8	1	0	32	3-24	62.8
Sept. 23	@IND	21	10	47.6	155	7.4	1	0	80t	1-7	88.4
Sept. 30	CIN	34	23	67.6	186	5.5	1	1	23	6-43	78.8
Oct. 7	CHI	33	17	51.5	142	4.3	0	2	34	3-13	37.7
Oct. 21	@OAK	12	8	66.7	110	9.2	1	0	42t	0-0	123.6
Oct. 28	@GB	49	27	55.1	303	6.2	1	0	36	2-24	80.6
Nov. 4	DET	38	27	71.1	220	5.8	2	2	25	1-5	81.0
Nov. 8	IND	31	18	58.1	209	6.7	0	1	52	3-24	65.1
Nov. 18	@HOU	2	2	100.0	24	12.0	0	0	15	1-0	116.7
Nov. 25	TEN										
Dec. 2	@BUF										
Dec. 9	NYJ										
Dec. 16	@MIA										
Dec. 23	NE										
Dec. 30	@TEN										
TOTALS		278	162	58.3	1,662	6.0	9	6	80t		77.4

2011 (v	N/JAC)				PASS	ING					
DATE	OPP	ATT	CMP	PCT	YDS Y	/DS/ATT	TD	INT	LG	SK-YDS	RATING
Sept. 11	TEN				Di	id Not Play	,				
Sept. 18	@NYJ	6	5	83.3	52	8.7	0	0	14	1-10	102.8
Sept. 25	@CAR	21	12	57.1	139	6.6	1	1	36t	2-10	73.3
Oct. 2	NO	42	16	38.1	196	4.7	1	1	47	3-26	51.3
Oct. 9	CIN	28	15	53.6	221	7.9	1	0	74t	3-21	91.5
Oct. 16	@PIT	26	12	46.2	109	4.2	1	0	21	5-33	70.8
Oct. 24	BAL	20	9	45.0	93	4.7	0	0	24	4-20	59.0
Oct. 30	@HOU	30	10	33.3	97	3.2	1	2	21	1-7	26.7
Nov. 13	@IND	21	14	66.7	118	5.6	1	1	19	2-8	77.1
Nov. 20	@CLE	41	22	53.7	210	5.1	0	0	28	1-15	68.1
Nov. 27	HOU	29	13	44.8	136	4.7	0	1	31	6-35	44.6
Dec. 5	SD	33	19	57.6	195	5.9	2	1	48	2-18	82.3
Dec. 11	TB	33	19	57.6	217	6.6	2	2	62	1-8	72.4
Dec. 15	@ATL	22	12	54.5	141	6.4	1	1	22	5-50	70.5
Dec. 24	@TEN	42	21	50.0	198	4.7	0	1	22	1-11	53.5
Jan. 1	IND	19	11	57.9	92	4.8	1	0	23t	3-21	88.0
TOTALS		413	210	50.8	2,214	5.4	12	11	74t	40-293	65.4



X Selected in the fourth round (126th overall) of the 2013 NFL Draft by the Buccaneers.

CAREER HIGHLIGHTS:

- X Has played in 110 career games, including 62 starts, totaling 289 tackles, including 43 for loss, 14.0 sacks, 10 passes defensed, two forced fumbles, one fumble recovery, and four blocked kicks.
- X Registered first career forced fumble in win at Philadelphia (11/22/15).
- X Recorded first career partial sack on Monday Night Football against Miami (11/11/13).
- X Made first career start at St. Louis (12/22/13).
- X Made NFL debut at New England (9/22/13).
- X Registered first career blocked field goal vs. Baltimore (10/12/14).



- X Blocked extra point at New Orleans (9/20/15).
- X Posted first career multi-sack game with two in win vs. Atlanta (12/6).

2020 HIGHLIGHTS:

- X Leads the team and is tied for seventh in the NFL in quarterback hits (11).
- X Tampa Bay's defense is No. 1 in the league in yards allowed per play (4.75), rushing yards allowed per game (66.0) and yards allowed per rush (3.00), while ranking third in yards allowed per game (291.3), tying for the second-most sacks (25.0) and tying for the third-most takeaways (12).
- X Notched seven tackles (two for loss) at New Orleans (9/13), while helping hold the Saints to just 2.4 yards per carry.
- X Against Carolina (9/20), sacked Panthers QB Teddy Bridgewater for a seven-yard loss, one of two tackles on the day.
- X Recorded one tackle at Denver (9/27) and was part of a defense that limited

- the Broncos to 226 net yards, including 42 rushing yards.
- X Registered three tackles and two quarterback hits against L.A. Chargers (10/4). Part of a defense that limited the Chargers to 46 yards on 23 carries (2.0 avg).
- X On Thursday Night Football at Chicago (10/8), recorded two tackles, including a nine-yard sack - one of three quarterback hits on the game. Part of a defense that held the Bears to 35 rushing yards on 14 attempts (2.5 avg.).
- X Tampa Bay's defense held three under consecutive opponents 50 rushing yards (Weeks 3-5), establishing a new franchise record.
- X Against Green Bay (10/18), Gholston tied for the team lead with three quarterback
- X Gholston was part of a defense that limited the Packers to just 201 net yards, the fewest allowed by a Buccaneers defense since 2010. Packers QB Aaron Rodgers posted a quarterback rating of 35.4. the third-lowest single-game mark of his career.
- X Recorded two tackles and a quarterback hit at Las Vegas (10/25), while helping limit the Raiders to 76 rushing yards on 24 carries (3.2 avg.).
- X Dating back to last season. the Buccaneers defense has held 13 consecutive opponents under 100 rushing yards, a franchise record and tied for the third-longest streak in the NFL since the 1970 NFL/AFL merger.

2019 HIGHLIGHTS:

X Played in all 16 games, with eight starts, recording 38 tackles, including five for loss, 1.0 sacks, and two passes defensed.



- X Key component of NFL's top-ranked rush defense.
- X Started season San opener VS. Francisco (9/8) and recorded four tackles.
- X Collected a career-high 12 tackles in Thursday Night Football win at Carolina (9/12), including a game-clinching stop of Christian McCaffrey on 4th-and-1 from the Tampa Bay two-yard line with 1:22 remaining.
- X Logged two tackles and two quarterback hits vs. New York Giants (9/22).
- X Notched first sack of the season in win at Los Angeles Rams (9/29).
- X Collected three tackles at New Orleans (10/6).
- X Recorded two tackles vs. Carolina (10/13).
- X Posted two tackles at Tennessee (10/27).
- X Notched season-high four tackles at Seattle (11/3).
- X Played in a reserve role in win vs. Arizona (11/10) and recorded one tackle.
- X Registered two tackles vs. New Orleans (11/17).
- X Tallied two tackles in win at Atlanta (11/24).
- X Collected three tackles, including one for loss, in win at Jacksonville (12/1).
- X Played in his 100th career game in win vs. Indianapolis (12/8).
- X Playing in his hometown of Detroit (12/15), recorded three tackles, including two for loss.
- X Recorded two tackles vs. Houston (12/21).
- X Collected four tackles, one pass defensed and two quarterback hits vs. Atlanta (12/29).

COLLEGE:

- X Started 24-of-36 games he played at Michigan State (2010-12), totaling 142 tackles, 13 passes defensed, 10.0 sacks, two forced fumbles, one fumble recovery and 30.0 tackles for loss.
- X Entered the NFL Draft after his junior season

- X Finished his Michigan State career ranked 10th in school history in tackles for loss (30.0).
- X Recorded 10 passes defensed in 2012, the most by a defensive lineman in Spartans history and the most amongst FBS defensive linemen.
- X Two-time winner of the Danziger Award for defense (most outstanding Detroitarea player).
- X Led the Spartans in sacks (4.5) and tackles for loss (13.0) as a junior.
- X Earned second-team All-Big Ten honors from the media, while earning honorable mention from the league's coaches in 2012. Earned second-team All-Big Ten Honors from Phil Steele.
- X Named a quarterfinalist for the Lombardi Award (college lineman of the year) in 2012.
- X Chosen as Defensive Player of the Game in the 2012 Buffalo Wild Wings Bowl.
- X Tallied 16.0 tackles for loss as a sophomore, tied for the seventh-most in Michigan State single-season history.
- X Recorded 5.0 tackles for loss in the 2012 Outback Bowl, the third-most in Michigan State history and the most ever in a bowl game, earning a spot on the ESPN.com and Yahoo! Sports All-Bowl teams.
- X Named All-Big Ten second team by coaches and media, while also being selected for the second-team All-Big Ten by Yahoo! Sports as a sophomore.
- X Selected to the CollegeFootballNews. com's second-team All-Sophomore team in 2011.
- X Led the team in tackles for loss (16.0), the seventh-most in Michigan State history.
- X Majored in human development and family studies.



PERSONAL:

- X Attended Southeastern High School (Detroit, Michigan).
- X Chosen as an All-American by EA Sports, MaxPreps, SuperPrep and PrepStar (Dream Team).
- X Ranked as a Top 60 recruit by Tom Lemming (No. 12), Rivals.com (No. 21), Lindy's (No. 21), Athlon Sports (No. 24), Scout.com (No. 29), ESPNU (No. 42) and Sporting News (No. 60).
- X Ranked as one of the top defensive ends in the country by Tom Lemming (No. 3), Rivals.com (No. 3, strongside), Scouts, Inc. (No. 3), Scout.com (No. 4), Lindy's (No. 5) and Athlon Sports (No. 5).
- X Rated as the top player in the state of Michigan by the Detroit News, Detroit Free Press, Rivals.com, Scout.com and Lansing State Journal.
- X Recorded 115 tackles as a senior, including 44.0 for loss, 27.0 sacks, 10 forced fumbles, two blocked punts and an interception returned for a touchdown.
- X Led the Public School League in tackles (101) and sacks (15.0) as a junior, while also tallying 37.0 tackles for loss.
- X Transferred from Mumford High School (Detroit, Michigan) following his sophomore season.
- X During his two seasons at Mumford, Gholston played both ways, recording 183 tackles, 28.0 sacks and two interceptions to go along with 55 catches for 970 yards and 14 touchdowns.
- X Cousin Vernon Gholston was a firstround selection of the New York Jets in the 2008 NFL Draft.
- X Born William Gholston on July 31, 1991, in Detroit, Michigan.

COMMUNITY:

- X Gholston, along with the defensive lineman hosted the 8th annual "D-Line Delivers Christmas". Local families were surprised with a tour of AdventHealth Training Center, dinner with D-Line, and a shopping spree at Target.
- X In December 2017, partnered with United Healthcare to build a playground along the historic Clarence Fort Freedom Trail in Tampa.

- X Served as an honorary starter with his mother. Dawn Ward, a breast cancer survivor at the Buccaneers annual Treasure Chest 5K, 10K, Fun Run & Corporate Challenge in October 2017.
- X In November 2015, helped deliver canned goods and toys to Metropolitan Ministries for the annual Raymond James "Sack Hunger Stack Tovs" program.
- X Along with the defensive line, purchased tovs and hosted a surprise shopping spree for underprivileged families in the "D-Line Does Christmas" event in December 2013-17.
- X Helped hand out candy to trick-ortreaters from Buccaneers Academy schools attending Lowry Park Zoo's ZooBoo KIDS Halloween event in October 2015.
- X Paired up with United Way volunteers and students to install a "Learning Garden" at Davis Elementary September 2015.
- X Had his head shaved by children battling cancer for the Buccaneers Cut for a Cure in 2014, 2015 and 2016 to raise funds and awareness for the National Pediatric Cancer Foundation.
- X In October 2014, visited Metropolitan Ministries to play games with children for the Ministries' annual Fall Festival.

- X In September 2014, participated in a Buccaneers Academy ribbon-cutting ceremony and helped build an outdoor class at Sheehy Elementary in Tampa.
- X In September 2014, interacted with military members stationed overseas through a Pro vs. GI Joe event at the Buccaneers-sponsored USO Welcome Center at Tampa International Airport.
- X In February 2014 presented students at Pizzo Elementary with \$2,000-worth of PE equipment for winning the Buccaneers PLAY 60 Challenge.
- X As part of the 2013 Buccaneers Rookie Club, took part in a variety of community service events. including: visiting patients at St. Joseph's Children's Hospital in Tampa; hosting an ice cream social for military veterans at James Haley VA Hospital; participating in a team-building scavenger hunt with the Boys & Girls Clubs of Tampa at Busch Gardens; hosting a bowling outing with Big Brothers/Big Sisters of Tampa Bay; challenging youths from the Central City YMCA in games at a local arcade; visiting local servicemen and servicewomen at MacDill Air Force Base: hosting a "Salute to Service" Barbecue with USAA at U.S. Coast Guard Sector St. Petersburg; greeting veterans at Bay Pines VA Hospital; visiting young patients over the holidays at All Children's Hospital; and singing Christmas carols to residents at

Westminster Palms Retirement Home.

GHOLSTON'S CAREER STATISTICS

				Ta	ckl	es				INT				F	umbl	les		ST ack	les
Year	Team	GP	GS	Т	s	Α	Sk	Yds	No	Yds	Lg	TD	PD	FF	FR	Yds	Т	S	Α
2013	Tampa Bay	12	2	30	14	16	2.0	14.0	0	0	0	0	3	0	0	0	0	0	0
2014	Tampa Bay	15	9	42	28	14	2.0	13.0	0	0	0	0	3	0	0	0	0	0	0
2015	Tampa Bay	16	11	67	47	20	3.0	7.0	0	0	0	0	2	1	0	0	0	0	0
2016	Tampa Bay	14	14	49	37	12	3.0	24.0	0	0	0	0	0	1	1	0	0	0	0
2017	Tampa Bay	14	10	36	21	15	0.0	0.0	0	0	0	0	0	0	0	0	0	0	0
2018	Tampa Bay	16	2	10	7	3	1.0	5.0	0	0	0	0	0	0	0	0	0	0	0
2019	Tampa Bay	16	8	38	26	12	1.0	10.0	0	0	0	0	2	0	0	0	0	0	0
2020	Tampa Bay	7	6	17	9	8	2.0	16.0	0	0	0	0	0	0	0	0	0	0	0
NFL To	otals	110	62	297	189	100	14.0	89.0	0	0	0	0	10	2	1	0	0	0	0

SINGLE-GAME HIGHS

Tackles: 11, at St. Louis, 12/17/15 Sacks: 2.0, vs. Atlanta, 12/6/13 Passes Defensed: 2, vs. San Francisco, 12/15/13 Fumble Recovery: 1, at Carolina, 10/10/16 Forced Fumble: 1, vs. Baltimore, 10/12/14 Blocked FG: 1, twice, last vs. Atlanta, 12/18/17 Blocked XP: 1, twice, last at Carolina, 12/24/17

GHOLSTON'S GAME-BY-GAME STATISTICS

2020																	ST	
		TA	CKI	.ES				IN	TERC	EPT	ION	s	FU	JMB	LES	TA	CKL	.ES
DATE	OPP	T	S	Α	TFL	SK YDS	QH	NO	YDS	LG	TD	PD	FF	FR	YDS	T_	S	<u>A</u>
Sept. 13	@NO	7	3	4	2	0.0 0.0	0	0	0	0	0	0	0	0	0	0	0	0
Sept. 20	CAR	2	1	1	1	1.0 7.0	2	0	0	0	0	0	0	0	0	0	0	0
Sept. 27	@DEN	1	0	1	0	0.0 0.0	0	0	0	0	0	0	0	0	0	0	0	0
Oct. 4	LAC	3	2	1	0	0.0 0.0	2	0	0	0	0	0	0	0	0	0	0	0
Oct. 8	@CHI	2	2	0	1	1.0 9.0	3	0	0	0	0	0	0	0	0	0	0	0
Oct. 18	GB	0	0	0	0	0.0 0.0	3	0	0	0	0	0	0	0	0	0	0	0
Oct. 25	@LV	2	1	1	0	0.0 0.0	1	0	0	0	0	0	0	0	0	0	0	0
Nov. 2	@NYG																	
Nov. 8	NO																	
Nov. 15	@CAR																	
Nov. 23	LAR																	
Nov. 29	KC																	
Dec. 13	MIN																	
Dec. 20	@ATL																	
Dec. 27	@DET																	
Jan. 3	ATL																	
TOTALS		17	9	8	4	2.0 16.0	10	0	0	0	0	0	0	0	0	0	0	0

2019																	ST	`
		TA	CKI	LES				IN1	ΓERC	EPT	IONS	5	FU	JMB	LES	TA	CKL	ES
DATE	OPP	<u>T</u>	S	Α	TFL	SK YDS	QH	NO	YDS	LG	TD	PD	FF	FR	YDS	T_	S	<u>A</u>
Sept. 8	SF	4	3	1	0	0.0 0.0	0	0	0	0	0	0	0	0	0	0	0	0
Sept. 12	@CAR	3	1	2	1	0.0 0.0	0	0	0	0	0	0	0	0	0	0	0	0
Sept. 22	NYG	2	1	1	0	0.0 0.0	2	0	0	0	0	0	0	0	0	0	0	0
Sept. 29	@LAR	1	1	0	1	1.0 10.0	2	0	0	0	0	1	0	0	0	0	0	0
Oct. 6	@NO	3	2	1	0	0.0 0.0	0	0	0	0	0	0	0	0	0	0	0	0
Oct. 13	CAR	2	2	0	0	0.0 0.0	0	0	0	0	0	0	0	0	0	0	0	0
Oct. 27	@TEN	2	0	2	0	0.0 0.0	0	0	0	0	0	0	0	0	0	0	0	0
Nov. 3	@SEA	4	2	2	0	0.0 0.0	0	0	0	0	0	0	0	0	0	0	0	0
Nov. 10	ARI	1	0	1	0	0.0 0.0	0	0	0	0	0	0	0	0	0	0	0	0
Nov. 17	NO	2	1	1	0	0.0 0.0	0	0	0	0	0	0	0	0	0	0	0	0
Nov. 24	@ATL	2	1	1	0	0.0 0.0	0	0	0	0	0	0	0	0	0	0	0	0
Dec. 1	@JAC	3	3	0	1	0.0 0.0	0	0	0	0	0	0	0	0	0	0	0	0
Dec. 8	IND	0	0	0	0	0.0 0.0	0	0	0	0	0	0	0	0	0	0	0	0
Dec. 15	@DET	3	3	0	2	0.0 0.0	1	0	0	0	0	0	0	0	0	0	0	0
Dec. 21	HOU	2	2	0	0	0.0 0.0	0	0	0	0	0	0	0	0	0	0	0	0
Dec. 29	ATL	4	4	0	0	0.0 0.0	2	0	0	0	0	1	0	0	0	0	0	0
TOTALS		38	26	12	5	1.0 10.0	7	0	0	0	0	2	0	0	0	0	0	0
\																		

/																			•
2018																		ST	
		TA	CKI	LES					IN.	TERC	EPT	ION	S	FU	JMBI	LES	TA	CKL	.ES
DATE	OPP	Т	S	Α	TFL	SK	YDS	QH	NO	YDS	LG	TD	PD	FF	FR	YDS	Т	s	<u>A</u>
Sept. 9	@NO	0	0	0	0	0	0	0	0	0	0	0	0	0	0	0	0	0	0
Sept. 16	PHI	1	1	0	0	0.0	0.0	2	0	0	0	0	0	0	0	0	0	0	0
Sept. 24	PIT	2	1	1	0	0.0	0.0	2	0	0	0	0	0	0	0	0	0	0	0
Sept. 30	@CHI	1	1	0	0	0.0	0.0	0	0	0	0	0	0	0	0	0	0	0	0
Oct. 14	@ATL	0	0	0	0	0.0	0.0	0	0	0	0	0	0	0	0	0	0	0	0
Oct. 21	CLE	1	1	0	1	1.0	5.0	1	0	0	0	0	0	0	0	0	0	0	0
Oct. 28	@CIN	1	0	1	0	0.0	0.0	0	0	0	0	0	0	0	0	0	0	0	0
Nov. 4	@CAR	0	0	0	0	0.0	0.0	0	0	0	0	0	0	0	0	0	0	0	0
Nov. 11	WAS	2	1	1	0	0.0	0.0	0	0	0	0	0	0	0	0	0	0	0	0
Nov. 18	@NYG	1	1	0	0	0.0	0.0	0	0	0	0	0	0	0	0	0	0	0	0
Nov. 25	SF	0	0	0	0	0.0	0.0	1	0	0	0	0	0	0	0	0	0	0	0
Dec. 2	CAR	1	1	0	0	0.0	0.0	1	0	0	0	0	0	0	0	0	0	0	0
Dec. 9	NO	0	0	0	0	0.0	0.0	0	0	0	0	0	0	0	0	0	0	0	0
Dec. 16	@BAL	0	0	0	0	0.0	0.0	0	0	0	0	0	0	0	0	0	0	0	0
Dec. 23	@DAL	0	0	0	0	0.0	0.0	0	0	0	0	0	0	0	0	0	0	0	0
Dec. 30	ATL	0	0	0	0	0.0	0.0	0	0	0	0	0	0	0	0	0	0	0	0
TOTALS		10	7	3	1	1.0	5.0	7	0	0	0	0	0	0	0	0	0	0	0

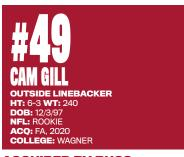
2017																		ST	
2017		TA	CKL	.ES					IN.	TERC	EPT	ION:	s	FU	JMB	LES	TA	CKL	.ES
DATE	OPP	T	S	Α	TFL	SK	YDS	QH		YDS	LG	TD	_	FF		YDS	Т	S	Α
Sept. 17	CHI	5	2	3	1	0.0	0.0	0	0	0	0	0	0	0	0	0	0	0	0
Sept. 24	@MIN	8	3	5	1	0.0	0.0	0	0	0	0	0	0	0	0	0	0	0	0
Oct. 1	NYG	0	0	0	0	0.0	0.0	0	0	0	0	0	0	0	0	0	0	0	0
Oct. 5	NE	3	1	2	0	0.0	0.0	0	0	0	0	0	0	0	0	0	0	0	0
Oct. 15	@ARI	1	1	0	0	0.0	0.0	0	0	0	0	0	0	0	0	0	0	0	0
Oct. 22	@BUF	2	2	0	0	0.0	0.0	0	0	0	0	0	0	0	0	0	0	0	0
Oct. 29	CAR	3	2	1	0	0.0	0.0	0	0	0	0	0	0	0	0	0	0	0	0
Nov. 5	@NO	2	1	1	0	0.0	0.0	0	0	0	0	0	0	0	0	0	0	0	0
Nov. 12	NYJ							- I	nactiv	/e									
Nov. 19	@MIA							li li	nactiv	/e									
Nov. 26	@ATL	3	3	0	1	0.0	0.0	0	0	0	0	0	0	0	0	0	0	0	0
Dec. 3	@GB	0	0	0	0	0.0	0.0	1	0	0	0	0	0	0	0	0	0	0	0
Dec. 10	DET	0	0	0	0	0.0	0.0	0	0	0	0	0	0	0	0	0	0	0	0
Dec. 18	ATL	4	4	0	1	0.0	0.0	0	0	0	0	0	0	0	0	0	0	0	0
Dec. 24	@CAR	1	0	1	0	0.0	0.0	0	0	0	0	0	0	0	0	0	0	0	0
Dec. 31	NO	4	2	2	0	0.0	0.0	0	0	0	0	0	0	0	0	0	0	0	0
TOTALS		36	21	15	4	0.0	0.0	1	0	0	0	0	0	0	0	0	0	0	0

DATE OPP T S A TFL SK YDS OH NO YDS LG TD PD FF FR YDS T S A A TFL SK YDS OH NO YDS LG TD PD FF FR YDS T S A A TFL SK YDS OH NO YDS LG TD PD FF FR YDS T S A Sept. 11 @ATL O O O O O O O O O	2016																		
Sept. 11	2016													_				ST	
Sept. 11 @ATL 0 <th< th=""><th></th><th></th><th></th><th></th><th></th><th></th><th>01/1/70</th><th></th><th></th><th></th><th></th><th></th><th>_</th><th></th><th></th><th></th><th></th><th></th><th></th></th<>							01/1/70						_						
Sept. 18 @ARI 3 2 1 0 0 0.0 0.0 0 0 0 0 0 0 0 0 0 0 0 0 0	DATE	OPP	<u> </u>	<u>s</u>	<u>A</u>	TFL	SK YDS	QН	NO	YDS	LG	TD	PD	FF	FR	YDS	T_	<u>s</u>	<u>A</u>
Sept. 25 LA 6 6 0 0 0 0.0 0.0 0 0 0 0 0 0 0 0 0 0 0	Sept. 11	@ATL	0	0	0	0	0.0 0.0	0	0	0	0	0	0	0	0	0	0	0	0
Oct. 2 DEN 3 2 1 1 0.5 5.5 2 0 <t< td=""><td>Sept. 18</td><td>@ARI</td><td>3</td><td>2</td><td>1</td><td>0</td><td>0.0 0.0</td><td>0</td><td>0</td><td>0</td><td>0</td><td>0</td><td>0</td><td>0</td><td>0</td><td>0</td><td>0</td><td>0</td><td>0</td></t<>	Sept. 18	@ARI	3	2	1	0	0.0 0.0	0	0	0	0	0	0	0	0	0	0	0	0
Oct. 10 @CAR 5 2 3 0 0.0 0.0 0	Sept. 25		6	6	0	0	0.0 0.0	0	0	0	0	0	0	_	0	0	0	0	0
Oct. 23 @SF 7 5 2 1 1.0 8.0 1 0 <	Oct. 2	DEN	3	2	1	1	0.5 5.5	2	0	0	0	0	0	0	0	0	0	0	0
Oct. 30 OAK 4 3 1 2 0.0 0.0 0 0 0 0 0 0 0 0 0 0 0 0 0 0 0	Oct. 10	@CAR	5	2	3	0	0.0 0.0	0	0	0	0	0	0	0	1	0	0	0	0
Nov. 3 ATL 4 3 1 2 1.0 10.0 3 0 <	Oct. 23	@SF	7	5	2	1	1.0 8.0	1	0	0	0	0	0	0	0	0	0	0	0
Nov. 13 CHI 4 4 0 0 0.0 0.0 <	Oct. 30	OAK	4	3	1	2	0.0 0.0	0	0	0	0	0	0	0	0	0	0	0	0
Nov. 20 @KC 2 2 0 1 0.0 0.0 1 0 <	Nov. 3	ATL	4	3	1	2	1.0 10.0	3	0	0	0	0	0	0	0	0	0	0	0
Nov. 27 SEA 1 1 0 0 0.0 0.0 <	Nov. 13	CHI	4	4	0	0	0.0 0.0	0	0	0	0	0	0	1	0	0	0	0	0
Dec. 4 @SD 6 5 1 1 0.0 0.0 0 <t< td=""><td>Nov. 20</td><td>@KC</td><td>2</td><td>2</td><td>0</td><td>1</td><td>0.0 0.0</td><td>1</td><td>0</td><td>0</td><td>0</td><td>0</td><td>0</td><td>0</td><td>0</td><td>0</td><td>0</td><td>0</td><td>0</td></t<>	Nov. 20	@KC	2	2	0	1	0.0 0.0	1	0	0	0	0	0	0	0	0	0	0	0
Dec. 11 NO 1 0 1 0 0.0 0.0 0 0 0 0 0 0 0 0 0 0 0 0	Nov. 27	SEA	1	1	0	0	0.0 0.0	0	0	0	0	0	0	0	0	0	0	0	0
Dec. 18 @DAL 4 2 2 1 1.0 6.0 1 0 0 0 0 0 0 0 0 0 0 0 0 0 0 0 0 0 0	Dec. 4	@SD	6	5	1	1	0.0 0.0	0	0	0	0	0	0	0	0	0	0	0	0
Dec. 24 @NO Inactive Jan. 1 CAR Inactive	Dec. 11	NO	1	0	1	0	0.0 0.0	0	0	0	0	0	0	0	0	0	0	0	0
Jan. 1 CAR Inactive	Dec. 18	@DAL	4	2	2	1	1.0 6.0	1	0	0	0	0	0	0	0	0	0	0	0
	Dec. 24	@NO						- 1	Inactiv	e									
TOTALS 49 37 12 9 3.024.0 7 0 0 0 0 0 1 1 0 0 0 0	Jan. 1	CAR							Inactiv	е									
	TOTALS		49	37	12	9	3.024.0	7	0	0	0	0	0	1	1	0	0	0	0

2015																		ST	
		TA	CKI	.ES					IN	TERC	EPT	IONS	3	FU	JMB	LES	TA	CKL	ES
DATE	OPP	T	S	Α	TFL	SK	YDS	QH	NO	YDS	LG	TD	PD	FF	FR	YDS	T_	S	<u>A</u>
Sept. 13	TEN	1	1	0	0	0.0	0.0	0	0	0	0	0	0	0	0	0	0	0	0
Sept. 20	@NO	6	3	3	0	0.0	0.0	0	0	0	0	0	0	0	0	0	0	0	0
Sept. 27	@HOU	4	2	2	2	0.0	0.0	1	0	0	0	0	0	0	0	0	0	0	0
Oct. 4	CAR	4	3	1	1	0.0	0.0	0	0	0	0	0	1	0	0	0	0	0	0
Oct. 11	JAC	0	0	0	0	0.0	0.0	0	0	0	0	0	0	0	0	0	0	0	0
Oct. 25	@WAS	2	2	0	1	0.0	0.0	0	0	0	0	0	0	0	0	0	0	0	0
Nov. 1	@ATL	5	3	2	0	0.0	0.0	0	0	0	0	0	0	0	0	0	0	0	0
Nov. 8	NYG	7	3	4	0	0.0	0.0	0	0	0	0	0	0	0	0	0	0	0	0
Nov. 15	DAL	2	2	0	1	1.0	1.0	1	0	0	0	0	0	0	0	0	0	0	0
Nov. 22	@PHI	5	5	0	0	0.0	0.0	1	0	0	0	0	0	1	0	0	0	0	0
Nov. 29	@IND	4	3	1	0	0.0	0.0	2	0	0	0	0	1	0	0	0	0	0	0
Dec. 6	ATL	3	2	1	2	2.0	6.0	3	0	0	0	0	0	0	0	0	0	0	0
Dec. 13	NO	5	5	0	0	0.0	0.0	0	0	0	0	0	0	0	0	0	0	0	0
Dec. 17	@STL	11	7	4	1	0.0	0.0	0	0	0	0	0	0	0	0	0	0	0	0
Dec. 27	CHI	5	3	2	0	0.0	0.0	0	0	0	0	0	0	0	0	0	0	0	0
Jan. 3	@CAR	3	3	0	0	0.0	0.0	0	0	0	0	0	0	0	0	0	0	0	0
TOTALS		67	47	20	8	3.0	7.0	8	0	0	0	0	2	1	0	0	0	0	0

2014																	ST	`
		TA	CKI	.ES				IN.	TERC	EPT	ION	3	FU	MBI	LES	TA	CKL	.ES
DATE	OPP	<u>T</u>	S	Α	TFL	SK YDS	QH	NO	YDS	LG	TD	PD	FF	FR	YDS		S	<u>A</u>
Sept. 7	CAR						ı	nactiv	e									
Sept. 14	STL	7	5	2	1	1.0 5.0	1	0	0	0	0	0	0	0	0	0	0	0
Sept. 18	@ATL	2	2	0	1	0.0 0.0	0	0	0	0	0	0	0	0	0	0	0	0
Sept. 28	@PIT	4	2	2	0	0.0 0.0	0	0	0	0	0	0	0	0	0	0	0	0
Oct. 5	@NO	5	3	2	1	0.0 0.0	1	0	0	0	0	1	0	0	0	0	0	0
Oct. 12	BAL	4	2	2	0	0.0 0.0	0	0	0	0	0	0	0	0	0	0	0	0
Oct. 26	MIN	3	3	0	0	0.0 0.0	2	0	0	0	0	1	0	0	0	0	0	0
Nov. 2	@CLE	6	3	3	2	0.0 0.0	1	0	0	0	0	0	0	0	0	0	0	0
Nov. 9	ATL	1	0	1	0	0.0 0.0	0	0	0	0	0	0	0	0	0	0	0	0
Nov. 16	@WAS	2	2	0	1	0.0 0.0	0	0	0	0	0	0	0	0	0	0	0	0
Nov. 23	@CHI	1	1	0	0	0.0 0.0	0	0	0	0	0	0	0	0	0	0	0	0
Nov. 30	CIN	0	0	0	0	0.0 0.0	0	0	0	0	0	1	0	0	0	0	0	0
Dec. 7	@DET	5	3	2	1	1.0 8.0	1	0	0	0	0	0	0	0	0	0	0	0
Dec. 14	@CAR	0	0	0	0	0.0 0.0	0	0	0	0	0	0	0	0	0	0	0	0
Dec. 21	GB	0	0	0	0	0.0 0.0	0	0	0	0	0	0	0	0	0	0	0	0
Dec. 28	NO	2	2	0	2	0.0 0.0	0	0	0	0	0	0	0	0	0	0	0	0
TOTALS		42	28	14	9	2.0 13.0	6	0	0	0	0	3	0	0	0	0	0	0

2013																	ST	
DATE	OPP	TA T	CKI S	LES A	TEI	SK YDS	ОΠ		TERC YDS			_		IMBI	LES YDS	TA	CKL S	.ES A
Sept. 8	@NYJ	_			IFL	3K 1 D3	_	nactiv		LG	10	PU	FF	FR	103			
Sept. 5 Sept. 15	NO							nactiv										
Sept. 22	@NE	1	0	1	0	0.0 0.0	0	0	0	0	0	0	0	0	0	0	0	0
Sept. 29	ARI						Dic	Not I	Play									
Oct. 13	PHI						- 1	nactiv	e .									
Oct. 20	@ATL	1	0	1	0	0.0 0.0	0	0	0	0	0	0	0	0	0	0	0	0
Oct. 24	CAR	0	0	0	0	0.0 0.0	0	0	0	0	0	0	0	0	0	0	0	0
Nov. 3	@SEA	2	1	1	0	0.0 0.0	0	0	0	0	0	0	0	0	0	0	0	0
Nov. 11	MIA	1	0	1	0	0.5 4.0	1	0	0	0	0	0	0	0	0	0	0	0
Nov. 17	ATL	2	1	1	0	0.0 0.0	0	0	0	0	0	0	0	0	0	0	0	0
Nov. 24	@DET	1	1	0	0	0.0 0.0	1	0	0	0	0	0	0	0	0	0	0	0
Dec. 1	@CAR	3	1	2	0	0.0 0.0	0	0	0	0	0	0	0	0	0	0	0	0
Dec. 8	BUF	4	2	2	1	1.5 10.0	2	0	0	0	0	1	0	0	0	0	0	0
Dec. 15	SF	8	5	3	1	0.0 0.0	0	0	0	0	0	2	0	0	0	0	0	0
Dec. 22	@STL	6	3	3	1	0.0 0.0	0	0	0	0	0	0	0	0	0	0	0	0
Dec. 29 TOTALS	@NO	30	0 14	16	<u>0</u>	0.0 0.0 2.0 14.0	<u>0</u>	0	0	0	0	<u>0</u>	0	0	0	0	0	0
IUIALS		3 U	14	16	3	2.0 14.0	4	U	U	U	U	3	U	U	U	U	U	U




X Signed by Tampa Bay as a college free agent on May 4, 2020.

2020 HIGHLIGHTS:

- X Inactive in Weeks 1-4.
- X Made NFL debut on Thursday Night Football at Chicago (10/8), recording a special teams tackle.
- X Played in a reserve role in Week 6.
- X Recorded one tackle at Las Vegas (10/25).

COLLEGE:

- X Played in 45 games at Wagner (2016-19), finishing his career as one of the most decorated players in program history, earning multiple FCS All-American honors and being selected as the Northeast Conference's Defensive Player of the Year in both his junior and senior seasons, becoming the fifth player in league history to repeat as the top defensive player.
- X In his career, played in 45 games, with 35 starts, totaling 188 tackles (59 for loss), 36.0 sacks, eight forced fumbles, three fumble recoveries and one interception. His 36.0 career sacks established a new NEC record
- X As a senior (2019), earned FCS All-American honors from STATS (first




team), Hero Sports (second team), Associated Press (third team) and first-team All-Eastern College Athletic Conference selection after posting 60 tackles (20 for loss), 9.5 sacks, three forced fumbles and two fumble recoveries in 12 games. Also a finalist for the Buck Buchanan Award, given to the top FCS defensive player in the country.

- X In 2018, as a junior, earned second-team FCS All-American honors from STATS and third-team distinction from the Associated press, while being named Defensive Player of the Year by both the ECAC and the NEC and finishing as a finalist for the Buck Buchannan Award. Started 10-of-11 games, registering 61 tackles (24 for loss), 13.5 sacks, three forced fumbles and one fumble recovery.
- X Started all 11 games as a sophomore (2017), recording 53 tackles (13 for loss), 11.0 sacks and one forced fumble.
- X As a true freshman (2016), played in 11 games, with two starts, notching 14 tackles (two for loss), 2.0 sacks, one forced fumble and one interception.

PERSONAL:

X Attended Chapel Hill High School (Douglasville, Georgia).







X Selected in the third round (84th overall) of the 2017 NFL Draft by the Buccaneers.

AWARDS & ACCOLADES:

- X 2019 AP Second-Team All-Pro
- X 2019 Pro Bowl Selection
- X 2x NFC Offensive Player of the Week (Week 12, 2019; Week 17, 2017)

CAREER HIGHLIGHTS:

- X Has played in 50 games, with 25 starts, totaling 204 receptions for 2,979 yards (14.6 avg.) with 18 receiving touchdowns.
- X Earned NFC Offensive Player of the Week against the New Orleans Saints (12/31/17), after catching seven passes for 111 yards and the game-winning touchdown with under a minute to play. It marked a career high in receptions, as well has his first career touchdown and first career 100-yard game.
- X Has 10 career 100-yard games (six in 2019, three in 2018, one in 2017), the seventh-most such games in franchise history.
- X Has four career games with multiple touchdown receptions (three in 2019, one in 2018), tied for the third-most such games in franchise history.
- X In 2019, Godwin and teammate Mike Evans became the first receivers in NFL history to each have three games with 150-plus receiving yards in a single season.
- X Posted a career-high 184 receiving yards at Atlanta (11/24/19), including a careerlong 71-yard touchdown reception,

- helping him earn NFC Offensive Player of the Week honors.
- X Registered a career day at L.A. Rams (9/29/19), catching 12 passes for 172 yards and two touchdowns, establishing new career best marks for receptions and receiving yards in a single game, while registering his second career multi-touchdown game.
- X Had a career-best two touchdown catches against Atlanta (12/30/18), which he later matched at L.A. Rams (9/29/19), at New Orleans (10/6/19) and at Atlanta (11/24/19).
- X Caught a touchdown in four straight games (Week 17, 2017-Week 3, 2018), tying the then franchise record for most consecutive games with a touchdown catch.
- X Made first career start against N.Y. Jets (11/12/17).
- X Caught first career pass against Minnesota, an 18-yard reception (9/24/17).
- X Made NFL debut against Chicago (9/17/17).



2020 HIGHLIGHTS:

- X At New Orleans (9/13), led the team in receptions (six) and receiving yards (79).
- X Inactive against Carolina (9/20).
- X Caught five passes for 64 yards and one touchdown at Denver (9/27).
- X Inactive Weeks 4 & 5.
- X Returned to action against Green Bay (10/18), catching five passes for 48 yards.
- X Led the team with nine receptions for 88 vards and one touchdown at Las Vegas (10/25).

2019 HIGHLIGHTS:

- X Had 86 catches for 1,333 yards and nine touchdowns on the season. His nine touchdown receptions tied for the fourth-most in the NFL, while his 1,333 receiving yards were the third-most in the league.
- X Godwin's nine touchdown receptions are tied for the fifth-most in a single season in team history, while 86 receptions are tied for the third-most in a single season in franchise history, and his 1,333 receiving yards are the fourthmost in a single season in Buccaneers history.
- X Godwin and teammate Mike Evans (1,157) are only the second-ever pair of Buccaneers receivers to top 1,000 receiving yards in the same season, joining Evans and Vincent Jackson in 2014. They are the first pair of Buccaneers receivers to eclipse 1,100 receiving yards in the same season.
- X Godwin has three games with multiple touchdowns this season, tied for the most such games in a single season in

- team history (also Mike Evans in 2014 and 2016).
- X Godwin has six games with at least 100 receiving yards this season, tied for the third-most such games in a single season in team history.
- X Led the team in receiving yards (53) against San Francisco (9/8) registered a receiving touchdown.
- X On Thursday Night Football at Carolina (9/12), caught eight passes for 121 yards (15.1 avg.) and a touchdown.
- X Against N.Y. Giants (9/22), caught three passes for 40 yards.
- X Had a career-day at L.A. Rams (9/29), catching 12 passes for 172 yards and two touchdowns, establishing career best marks for receptions and receiving yards in a single game, while registering his second career multitouchdown game.
- X Godwin's 12 catches are tied for the third-most in a single game in team history, while his 172 receiving yards are the ninth-most in a single game in team history. He recorded nine catches in the first half, the most in a half in team history dating back to 1991.
- X At New Orleans (10/6), caught seven passes for 125 yards with two touchdowns, becoming the first player in franchise history to post consecutive games with at least 125 receiving yards and two receiving touchdowns. Godwin is the first NFL player to do so since 2017 (Antonio Brown, Weeks 11-12).
- X Godwin joins Vincent Jackson (10/13/13 vs. Philadelphia-10/20/13 at Atlanta) and Horace Copeland (10/24/93 vs. Green Bay-10/31/93 at Atlanta) as the only players in franchise history to post

2019 NFL RECEIVING YARD LE	ADERS	2019 NFL RECEIVING TO LEADERS						
Name (Current Team)	<u>Yards</u>	Name (Current Team)	TD					
1. Michael Thomas (NO)	1,725	1. Kenny Golladay (DET)	11					
2. Julio Jones (ATL)	1,394	2. Cooper Kupp (LAR)	10					
3. Chris Godwin (TB)	1,333	2. Mark Andrews (BAL)	10					
4. Travis Kelce (KC)	1,229	4. Chris Godwin (TB)	9					
5. DeVante Parker (MIA)	1,202	4. Jared Cook (NO)	9					
		4. Marvin Jones (DET)	9					
		4. DeVante Parker (MIA)	9					
		4. Michael Thomas (NO)	9					

2017 NFL DRAFT CLASS RECEIVING YARD LEADERS

Name (Current Team)	Yards	<u>Na</u>
1. George Kittle (SF)	3,380	1. 0
2. JuJu Smith-Schuster (PIT)	3,174	2.1
3. Cooper Kupp (LAR)	3,013	2
4. Kenny Golladay (DET)	3,068	4.
5. Chris Godwin (TB)	2,799	5. I

consecutive games with at least two touchdowns receptions.

- X Against Carolina at Tottenham Hotspur Stadium in London (10/13), caught 10 passes for 151 yards, becoming the first player in franchise history to post three consecutive games with at least 125 receiving yards.
- X Had four receptions for 43 yards at Tennessee (10/27).
- X At Seattle (11/3), caught seven passes for 61 yards and recorded his first career rush, an eight-yard gain.
- X Had six catches for 74 yards, including a season-long 49-yard reception, against Arizona (11/10).
- X Against New Orleans (11/17), caught three passes for 47 yards, including a 30-yard touchdown reception.
- X Caught seven passes for a career-high 184 yards and two touchdowns at Atlanta (11/24), including a career-long 71-yard touchdown reception. Godwin's 184 receiving yards are the seventh-most in a single game in franchise history.
- X His totals at Atlanta brought him over 1,000 receiving yards on the season, marking his first career 1,000-yard season.
- X Caught four passes for 50 yards at Jacksonville (12/1).
- X Against Indianapolis (12/8), led the team in receptions (seven) and receiving vards (91).
- X Led the team with 121 receiving yards on five catches (24.2 avg.) at Detroit (12/15).
- X Inactive against Houston (12/21) and against Atlanta (12/29).

COLLEGE:

2017 NFL DRAFT CLASS RECEIVING TO LEADERS

Name (Current Team)	TD
1. Cooper Kupp (LAR)	23
2. Kenny Golladay (DET)	21
2. JuJu Smith-Schuster (PIT)	20
4. Chris Godwin (TB)	19
5. Kareem Hunt (CLE)	15
5. Christian McCaffrey (CAR)	15

- X Played in 40 games, with 28 starts, catching 153 passes for 2,404 yards (15.7 avg.) and 18 touchdowns.
- X Ranks fourth in Penn State history in touchdown receptions (18) and receiving yards (2,404), while standing at seventh on the all-time reception list (153).
- X Recorded nine 100-yard receiving games (three in 2016, five in 2015 and against Boston College in the 2014 New Era Pinstripe Bowl) and five games with multiple touchdown catches (four in 2016, one in 2015).
- X Started all 14 games as a true junior (2016), catching 59 passes for 982 yards and 11 touchdowns. His 11 touchdown receptions were the second-most in a single season in Penn State history.
- X Earned All-Bowl team honors from NCAA.com, Sports Illustrated, Athlon Sports (second team) and Associated Press (honorable mention), while also being named to the ESPN.com Big Ten All-Bowl Team.
- X Named All-Big Ten by Pro Football Focus (second team) Phil Steele and Athlon Sports (third team) and the league's coaches (honorable mention).
- X In the Rose Bowl against USC, recorded a career-high and Penn State bowl record 187 receiving yards, the fourthmost in Rose Bowl history, while adding two touchdown catches, which tied the school's bowl game record.
- X During his sophomore season (2015), started 11-of-13 games caught 69 passes for 1,101 yards and five touchdowns. He became one of only three Penn State receivers to eclipse 1,000 receiving yards in a season (also Bobby Engram & Allen Robinson) and his 1,101 yards are the second-most in a single season in school history.

- X Named All-Big ten by the Big Ten media (second team) and coaches (third team), while earning second-team All-Big Ten honors from the Associated Press.
- X As a true freshman (2014), was named to the BTN.com Big Ten All-Freshman Team after playing in 13 games with three starts, catching 26 passes for 338 vards and two touchdowns.
- X Farned FSPN.com All-Bowl Team honors after catching seven passes for 140 yards and one touchdown against Boston College in the New Era Pinstripe Bowl.

PERSONAL:

- X Attended Middletown High School (Middletown, Delaware)
- X As a senior, set a Delaware prep record with 18 receiving touchdowns and was named Delaware Gatorade Player of the Year, as well as being named first-team all-state and first-team All-Blue Hen Conference.
- X Selected to play in the Under Armour All-American Game.
- X Son of Rod Sr. and Lisa Godwin.
- X Has a brother, Marcus, and two sisters, Sharhonda and Rian.
- X Born Rod Christopher Godwin on February 27, 1996 in Philadelphia, Pennsylvania.

COMMUNITY:

X In 2019, Godwin launched his foundation. The Team Godwin Foundation helps

- provide at-risk children and animals a second chance through advocacy and financial support.
- X Godwin sat in on bail and probation hearings at the Hillsborough County Courthouse on Tuesday to gain perspective on the criminal justice system.
- X As a response to COVID-19, Godwin invited Bucs fans to send him a tweet shouting out an unsung hero and rewarded first responders around the country.
- X In November 2019, launched the Team Godwin Foundation, an organization designed to provide financial assisstance to local shelter and rescue groups.
- 2017. visited Lopez X In December Elementary School in Seffner to present a \$10,000 Fuel Up to Play 60 Hometown Grant, an initiative developed by the NFL to provide grants to support physical activity and nutrition programs in school districts.
- X In December 2017, visited patients battling illness at All Children's Hospital in St. Petersburg to raise their spirits during the holidays.
- X In June 2017, toured MacDill Air Force Base to greet military servicemen and servicewomen and learn about the important role that the base plays in the Tampa community and beyond.
- X In June 2017, went go-karting with firstyear members from Tampa Fire Rescue.

GODWIN'S CAREER STATISTICS

				RI	ECEIVII	RUSHING							
YEAR	TEAM	GP	GS	NO	YDS	AVG	LG	TD	ATT	YDS	AVG	LG	TD
2017	Tampa Bay	16	2	34	525	15.4	70	1	0	0	-	-	
2018	Tampa Bay	16	5	59	842	14.3	48	7	0	0	-	-	0
2019	Tampa Bay	14	14	86	1,333	15.5	71t	9	1	8	8.0	8	0
2020	Tampa Bay	4	4	25	279	11.2	30	2	0	0	-	-	0
NFL Tota	als	50	25	204	2,979	14.6	71t	19	1	8	8.0	8	0

SINGLE-GAME HIGHS

Receptions: 12, at L.A. Rams, 9/29/19 Receiving Yards: 184, at Atlanta, 11/24/19

Receiving TDs: 2, four times, last at Atlanta, 11/24/19 Long Reception: 71t, at Atlanta, 11/24/19

10 100-Yard Receiving Games

ADDITIONAL STATS

ST Tackles: 7 - 1 in 2018; 6 in 2017 ST Fumble Recoveries: 1 - 1 in 2017 Fumbles-Lost: 4-1 - 4-1 in 2018 Misc. Tackles: 12 - 1 in 2020; 6 in

2019: 4 in 2018: 1 in 2017

GODWIN'S GAME-BY-GAME STATISTICS

2020			R	ECEIVIN	IG		RUSHING							
DATE	OPP	NO	YDS	AVG	LG	TD	ATT	YDS	AVG	LG	TD			
Sept. 13	@NO	6	79	13.2	29	0	0	0	-	-	0			
Sept. 20	CAR					Inactive								
Sept. 27	@DEN	5	64	12.8	30	1	0	0	-	-	0			
Oct. 4	LAC					Inactive								
Oct. 8	@CHI					Inactive								
Oct. 18	GB	5	48	9.6	25	0	0	0	-	-	0			
Oct. 25	@LV	9	88	9.8	23	1	0	0	-	-	0			
Nov. 2	@NYG													
Nov. 8	NO													
Nov. 15	@CAR													
Nov. 23	LAR													
Nov. 29	KC													
Dec. 13	MIN													
Dec. 20	@ATL													
Dec. 27	@DET													
Jan. 3	ATL													
TOTALS		25	283	11.3	30	2	0	0	-	-	0			

•														
2019			R	ECEIVI	NG		RUSHING							
DATE	OPP	NO	YDS	AVG	LG	TD	ATT	YDS	AVG	LG	TD			
Sept. 8	SF	3	53	17.7	28	1	0	0	-	-	0			
Sept. 12	@CAR	8	121	15.1	24	1	0	0	-	-	0			
Sept. 22	NYG	3	40	13.3	20	0	0	0	-	-	0			
Sept. 29	@LAR	12	172	14.3	30	2	0	0	-	-	0			
Oct. 6	@NO	7	125	17.9	26t	2	0	0	-	-	0			
Oct. 13	CAR	10	151	15.1	26	0	0	0	-	-	0			
Oct. 27	@TEN	4	43	10.8	12	0	0	0	-	-	0			
Nov. 3	@SEA	7	61	8.7	18	0	1	8	8.0	8	0			
Nov. 10	ARI	6	74	12.3	49	0	0	0	-	-	0			
Nov. 17	NO	3	47	15.7	30t	1	0	0	-	-	0			
Nov. 24	@ATL	7	184	26.3	71t	2	0	0	-	-	0			
Dec. 1	@JAC	4	50	12.5	27	0	0	0	-	-	0			
Dec. 8	IND	7	91	13.0	28	0	0	0	-	-	0			
Dec. 15	@DET	5	121	24.2	51	0	0	0	-	-	0			
Dec. 21	HOU				Inactive									
Dec. 29	ATL				Inactive									
TOTALS		86	1,333	15.5	71t	9	1	8	8.0	8	0			


2018			R	ECEIVIN		RUSHING							
DATE	OPP	NO	YDS	AVG	LG	TD	ATT	YDS	AVG	LG	TD		
Sept. 9	@NO	3	41	13.7	16	1	0	0	-	-	0		
Sept. 16	PHI	5	56	11.2	17	1	0	0	-	-	0		
Sept. 24	PIT	5	74	14.8	20	1	0	0	-	-	0		
Sept. 30	@CHI	2	22	11.0	11	0	0	0	-	-	0		
Oct. 14	@ATL	6	56	9.3	14	1	0	0	-	-	0		
Oct. 21	CLE	5	59	11.8	23	0	0	0	-	-	0		
Oct. 28	@CIN	2	32	16.0	20	0	0	0	-	-	0		
Nov. 4	@CAR	2	40	20.0	25	0	0	0	-	-	0		
Nov. 11	WAS	7	103	14.7	20	0	0	0	-	-	0		
Nov. 18	@NYG	3	50	16.7	19	0	0	0	-	-	0		
Nov. 25	SF	4	42	10.5	15	0	0	0	-	-	0		
Dec. 2	CAR	5	101	20.2	48	1	0	0	-	-	0		
Dec. 9	NO	1	13	13.0	13	0	0	0	-	-	0		
Dec. 16	@BAL	0	0	-	-	0	0	0	-	-	0		
Dec. 23	@DAL	3	39	13.0	20	0	0	0	-	-	0		
Dec. 30	ATL	6	114	19.0	30t	2	0	0	-	-	0		
TOTALS		59	842	14.3	48	7	0	0	-	-	0		

2017			R	ECEIVIN	RUSHING							
DATE	OPP	NO	YDS	AVG	LG	TD	ATT	YDS	AVG	LG	TD	
Sept. 17	CHI	0	0	-	-	0	0	0	-	-	0	
Sept. 24	@MIN	3	44	14.7	18	0	0	0	-	-	0	
Oct. 1	NYG	0	0	-	-	0	0	0	-	-	0	
Oct. 5	NE	1	8	8.0	8	0	0	0	-	-	0	
Oct. 15	@ARI	1	9	9.0	9	0	0	0	-	-	0	
Oct. 22	@BUF	1	5	5.0	5	0	0	0	-	-	0	
Oct. 29	CAR	1	8	8.0	8	0	0	0	-	-	0	
Nov. 5	@NO	1	9	9.0	9	0	0	0	-	-	0	
Nov. 12	NYJ	5	68	13.6	20	0	0	0	-	-	0	
Nov. 19	@MIA	2	38	19.0	24	0	0	0	-	-	0	
Nov. 26	@ATL	1	17	17.0	17	0	0	0	-	-	0	
Dec. 3	@GB	2	24	12.0	17	0	0	0	-	-	0	
Dec. 10	DET	5	68	13.6	19	0	0	0	-	-	0	
Dec. 18	ATL	1	18	18.0	18	0	0	0	-	-	0	
Dec. 24	@CAR	3	98	32.7	70	0	0	0	-	-	0	
Dec. 31	NO	7	111	15.9	39t	1	0	0	-	-	0	
TOTALS		34	525	15.4	70	1	0	0	-	-	0	



TRANSACTIONS:

- X Signed by Seattle Seahawks as a college free agent on April 11, 2017. Waived on September 2, 2017.
- X Signed to Seahawks' practice squad on September 3, 2017. Released on September 8, 2017.
- X Signed to Indianapolis Colts' practice squad on September 3, 2017. Released on October 17, 2017.
- X Re-signed to Seahawks' practice squad on December 5, 2017. Signed a futures contract with Seattle on January 2, 2018. Waived on September 1, 2018.
- X Signed to Houston Texans' practice squad on October 1, 2018, Released on October 29, 2018.
- X Signed to Chicago Bears' practice squad on November 27, 2018, Signed a futures contract with Chicago on January 8, 2019. Waived on May 2, 2019.
- X Signed by New Orleans Saints on May 13, 2019. Waived on August 30, 2019.



- X Signed to Dallas Cowboys' practice squad on December 11, 2019.
- X Signed by Tampa Bay on December 17, 2019 from the Cowboys' practice squad. Released by Tampa Bay on September 5. 2020.
- X Signed to Tampa Bay's practice squad on September 6, 2020. Promoted to active roster on October 6, 2020.

2020 HIGHLIGHTS:

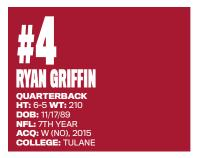
- X Spent the first four weeks of the season on the team's practice squad.
- X Elevated from practice squad for Week 1 at New Orleans (inactive) and Week 2 vs. Carolina.
- X Promoted to active roster on October 6.2020.
- X Drew a 16-yard pass interference penalty on Thursday Night Football at Chicago (10/8).
- X Returned one kickoff for 20 yards against Green Bay (10/18).
- X Inactive at Las Vegas (10/25).

2019 HIGHLIGHTS:

- X Made NFL debut against Houston (12/21).
- X Caught a three-yard pass against Atlanta (12/29).

COLLEGE/PERSONAL:

- X Competed in track & field at LSU, ending his career as a four-time NCAA Champion and seven-time All-American between the indoor and outdoor seasons from 2013-16.
- X Member of two NCAA Indoor Champion relay teams (2014 and 2016) and backto-back NCAA Outdoor Champion relay teams (2015-16).
- X Majored in kinesiology with a concentration in human movement.
- X Attended Archbishop Rummell High School (Metarie, Louisiana), where he played football as a senior.



ACQUIRED BY BUCS:

X Claimed by Tampa Bay off waivers from the New Orleans Saints on September 6, 2015.

ORIGINALLY ENTERED NFL:

X Originally entered the league as a college free agent with the New Orleans Saints on April 28, 2013.

TRANSACTIONS

- X Signed by New Orleans on April 28, 2013. Waived on August 31, 2013.
- X Signed to New Orleans' practice squad on September 1, 2013. Promoted to active roster on October 22, 2013. Waived on September 3, 2014.
- X Re-signed to New Orleans' practice squad on September 4, 2014. Promoted to active roster on December 27, 2014. Waived on September 5, 2015.

2020 HIGHLIGHTS:

X Inactive Weeks 1-7.



2019 HIGHLIGHTS:

- X Active, but did not play, Weeks 1-6, 7-13, 16-17.
- X Made NFL debut in the second half against Indianapolis (12/8), playing one series in relief of an injured Jameis Winston. Griffin completed two-of-four passes for 18 yards.
- X Played four snaps at Detroit (12/15), kneeling to run out the clock in a Buccaneers victory.

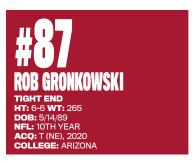
COLLEGE:

- X A four-year starter at Tulane (2009-12), completed 836-of-1,396 (59.9 pct.) for 9,026 yards with 56 touchdowns and 35 interceptions. Also caught one pass for 15 yards and scored one rushing touchdown.
- X Set school records in pass attempts, completions and completion percentage, while ranking second in passing yards and 300-yard passing game (10) and fourth in touchdown passes.

- X Named honorable mention All-Conference USA as a senior (2012). going 245-of-394 (62.2 pct.), for 2,771 yards with 20 touchdowns and 11 interceptions.
- X Established a school record 466 passing yards against UAB (10/27/12) with a career-best five touchdown passes, while being named C-USA and Louisiana Player of the Week as well as College Sports Madness C-USA Offensive Player of the Week.
- X Surpassed his own record against Rice (11/3/12), throwing for 476 yards and four touchdowns.
- X Started 13 games as a junior (2011), completing 227-of-408 passes (55.6 pct.) for 2,502 yards with 13 touchdowns and 10 interceptions.
- X As a sophomore (2010), started all 11 games he played, completing 223of-372 passes (59.9 pct.) for 2.371 yards, with 14 touchdowns and eight interceptions.
- X Played in nine games as a redshirt freshman (2009), starting the final six games of the year, establishing school freshman records in pass completions (141).attempts (222),completion percentage (63.5), passing yards (1,382) and touchdown passes (nine).
- X Redshirted as a true freshman (2008).
- X Graduated with a degree in business management.

PERSONAL/COMMUNITY:

- X Attended Chaminade College Prep (Westlake Village, California).
- X Earned Mission League MVP and firstteam All-League honors as a senior.
- X Griffin participated in the 7th Annual Cut for a Cure with the National Pediatric Cancer Foundation and helped raise \$100,000.
- X In November 2017, visited MacDill Air Force Base to kick off the team's Salute to Service Week participating in a meet and greet, teleconference with service members and tours of their facilities.
- X In December 2016, along with the Buccaneers quarterbacks, surprised the NFL Y.E.T. Center Flag Football Team with brand new equipment and led the team in football drills.
- X In October 2016, joined teammates and the entire Buccaneers business operations staff for the team's "Hometown Huddle", helping to refurbish the Sulphur Springs K-8 School and Community Center and interact with students.
- X In November 2016, visited Buccaneers Academies Cleveland Elementary and Kenly Elementary School to present NFL Flag kits and run students through football drills.
- X Has two brothers. Charlie and Mac. and one sister. Molly.
- X Son of David and Kelly Griffin.
- X Born Ryan Walsh Griffin on November 17, 1989 in Santa Monica, California.













X Joined Tampa Bay on April 21, 2020 in a trade with the New England Patriots.

ORIGINALLY ENTERED NFL:

X Originally entered the NFL as a secondround pick (42nd overall) of the New England in the 2010 NFL Draft.

AWARDS & ACCOLADES:

- X 5x Pro Bowl Selection (2011, 2012, 2014, 2015, 2017)
- X 4x Associated Press First-Team All-Pro Selection (2011, 2014, 2015, 2017)
- X 4x PFWA All-NFL Team Selection (2012, 2014, 2015, 2017)
- X 3x Sporting News All-Pro Selection (2011, 2014, 2015)
- X 2x AFC Offensive Player of the Week (Week 14, 2011; Week 15, 2017)
- X 2x Pepsi Rookie Player of the Week (Weeks 14 & 17, 2010)
- X 2014 Comeback Player of the Year (Associated Press, PFWA & Sporting News)
- X MMQB All-Pro Selection (2014)
- X Pro Football Weekly All-NFL Selection (2011)



- X Sports Illustrated All-Pro Selection (2011)
- X USA Today All-Joe Team Selection (2010)

CAREER HIGHLIGHTS:

- X Played with the New England Patriots (2010-18) before joining Tampa Bay.
- X Has played in 122 career regular season games, with 107 starts, catching 538 passes for 8,141 yards (15.1 avg.) and 81 touchdowns. Also has one rushing touchdown.
- X Has started all 16 career postseason contests he has appeared in, catching 81 passes for 1,163 yards (14.4 avg.) and 12 touchdowns, helping the Patriots win three Super Bowls (XLIX, LI, LII) and five AFC Championships (2011, 2014, 2016, 2017, 2018).
- X In 2011, set the NFL single-season records for receiving touchdowns (18) and receiving yards (1,327) by a tight end and became the first tight end in NFL history to lead the conference in scoring, with 108 points.
- X Became the first tight end in NFL history with three consecutive seasons of 10 or more touchdown receptions (2010-12).
- X Has five seasons with 10 or more receiving touchdowns, the most by a tight end in NFL history.
- X His 80 career receiving touchdowns are the third-most by a tight end in NFL history while his 8,079 career receiving yards are the seventh-most by a tight end in NFL history.
- X Has led all NFL tight ends in receiving yards in four seasons, trailing only Tony Gonzalez (seven) and Shannon Sharpe

- (five) for the most seasons leading the league in receiving yards by a tight end.
- X The only tight end in NFL history to post three seasons with at least 1,000 receiving yards and 10 or more receiving touchdowns.
- X Has four career 1,000-yard receiving seasons, tied with Tony Gonzalez, Travis Kelce and Jason Witten for the most such seasons in NFL history.
- X Set New England records for both overall touchdowns (80) and receiving touchdowns (79).
- X His 81 receiving touchdowns are the most in the NFL since 2010.
- X His 28 career 100-yard receiving games are the second-most by a tight end in NFL history.
- X Gronkowski and QB Tom Brady have connected on 80 touchdown passes. the fourth-most all-time and secondmost between a quarterback and a tight end in NFL history, trailing only Philip Rivers and Antonio Gates (89). including the postseason, Gronkowski & Brady are tied for second in league history. with 92 touchdown connections.
- X Scored his 50th career touchdown in his 59th career game, joining Lance Alworth, Randy Moss, Jerry Rice and Andre Rison as the only players to score
- NFL MOST TOUCHDOWN RECEPTIONS (TIGHT END - SINGLE SEASON) Name (Team-Season) TD 1. Rob Gronkwoski (NE-2011) 17 2. Jimmy Graham (NO-2013) 16 3. Vernon Davis (SF-2013) 13 13 3. Vernon Davis (SF-2009) 13 3. Eric Ebron (IND-2018) 13 3. Tyler Eifert (CIN-2015) 3. Antonio Gates (SD-2004) 13 **NFL MOST RECEIVING YARDS** (TIGHT END - SINGLE SEASON) Name (Team-Season) Yards 1. George Kittle (SF-2018) 1.377 2. Travis Kelce (KC-2018) 1,336 3. Rob Gronkowski (NE-2011) 1,327 4. Jimmy Graham (NO-2011) 1.310 1,290 5. Kellen Winslow (SD-1980)

- at least 50 touchdowns in their first five seasons.
- X Recorded 10 touchdown receptions as a rookie, the second-most by a tight end in NFL history, trailing only Mike Ditka (12).
- X Gronkowski's 12 career postseason touchdown receptions are the most by a tight end in NFL history and tied with John Stallworth for the second-most in league history - trailing only Jerry Rice (22).
- X Gronkowski's 81 postseason receptions and 1,163 postseason receiving yards are each the most by a tight end in NFL history.
- X Has caught a career-high touchdown passes in three separate regular season contests (11/14/10 at Pittsburgh; 10/26/14 against Chicago; 9/10/15 against Pittsburgh) and once in the postseason (1/14/12 against Denver).
- X Posted a career-best 168 receiving yards at Pittsburgh (12/17/17).
- X Registered a career-high 11 receptions against N.Y. Jets (10/25/15).
- X Caught first career postseason touchdown against Denver (1/14/11), finishing the game with 10 receptions for 145 yards and three touchdowns all career postseason bests.
- X Started in postseason debut against N.Y. Jets (1/16/11), catching four passes for 65 yards.
- X Started in NFL debut, vs. Cincinnati (9/12/10),catching one-yard а touchdown pass.

2020 HIGHLIGHTS:

- X Started in Buccaneers debut at New Orleans (9/13), catching two passes for 11 yards.
- X Against Carolina (9/20), helped block for the team's 122 rushing yards.
- X Caught a game-high six passes for 48 yards at Denver (9/27).
- X Had a 29-yard reception against L.A. Chargers (10/4) and helped block for a 115-yard rushing day.
- X On Thursday Night Football at Chicago (10/8), caught three passes for 52 yards and helped block for Ronald Jones' 106 yard rushing effort.

- X Caught five passes for a team-leading 78 yards and his first Buccaneers touchdown in a win over Green Bay (10/18).
- X At Las Vegas (10/25), caught five passes for 62 yards (12.4 avg.) and one touchdown.
- X The touchdown reception from QB Tom Brady was the pair's 80 career touchdown connection in the regular season, pass Dan Marino & Mark Clayton for the fourth-most touchdown connections in NFL history. Including the postseason, Brady & Gronkowski now have 92 touchdown connections, tying Steve Young & Jerry Rice the second-most in NFL history.

COLLEGE:

- X In two seasons at Arizona, Gronkowski registered more receptions, receiving yards and touchdown catches than any other tight end in school history.
- X His 75 receptions and 1,197 yards surpassed previous career records held by Mark Keel.
- X Honors and Awards (2009): Named to the Watch Lists for the Maxwell Award (nation's most outstanding player), John Mackey Award (nation's most outstanding tight end), and the Rotary Lombardi Award.
- X Missed the entire 2009 season after undergoing back surgery.
- X Honors and Awards (2008): First-team All-Pac-10 Conference choice by the league's coaches and media, adding third-team All-American honors from the Associated Press, Named to the Watch List for the John Mackey Award, given annually to the nation's most outstanding tight end. Selected John Mackey Tight End of the Week twice (vs. Washington, at Oregon).
- X Set new season records for Arizona tight ends in receptions, receiving yards and touchdowns as a sophomore.
- X Honors and Awards (2007): Freshman All-American selection by Sporting News and Rivals.com in 2007, TSN freshman All-Pac-10 Conference and honorable mention All-Pac-10 from the league's coaches.



PERSONAL:

- X Born May 14, 1989, to Diane and Gordon Gronkowski.
- X Has four brothers, Gordie, Dan, Chris and Glenn.
- X His father Gordon owns a string of national fitness retail outlets and lettered as an offensive guard at Syracuse (1977-81).
- X Athleticism runs in the family, as brother Gordie was selected in the 49th round of the 2006 Major League Baseball draft by the Los Angeles Angels.
 - X Dan played briefly for the Patriots in 2011 and several other teams after four-year career at Maryland (2005-08).
 - X Chris, was a teammate of Dan's at Maryland before transferring to Arizona, where he was Rob's teammate, playing H-Back for the Wildcats (2008-09).
 - X Glenn joined the Buffalo Bills as a rookie free agent in 2016 and played in one game. He also spent time on the New England practice squad and went to training camp with the team in 2017.
 - X His great-grandfather, Ignatius Gronkowski, was a member of the 1924 U.S. Olympic cycling team in Paris.
- X Attended Williamsville North High School (N.Y.) for three years before moving to Pittsburgh, and enrolling at Woodland Hills High School, where he played tight end and defensive end.
- X Earned University of Arizona Student-Athlete of the Month honors for April, 2008 as a pre-business major.
- X The Gronk Nation Youth Foundation helped replace the athletic shed that was lost in a recent fire at Blake High School.

GRONKOWSKI CAREER STATISTICS

				RE	CEIVII	NG		RUSHING						
YEAR	TEAM	GP	GS	NO	YDS	AVG	LG	TD	ATT	YDS	AVG	LG	TD	
2010	New England	16	11	42	546	13.0	28	10	0	0	-	-	0	
2011	New England	16	16	90	1,327	14.7	52t	17	1	2	2	2	1	
2012	New England	11	11	55	790	14.4	41	11	0	0	-	-	0	
2013	New England	7	6	39	592	15.2	50	4	0	0	-	-	0	
2014	New England	15	10	82	1,124	13.7	46t	12	0	0	-	-	0	
2015	New England	15	15	72	1,176	16.3	76t	11	0	0	-	-	0	
2016	New England	8	6	25	540	21.6	53t	3	0	0	-	-	0	
2017	New England	14	14	69	1,084	15.7	53t	8	0	0	-	-	0	
2018	New England	13	11	47	682	14.5	42	3	0	0	-	-	0	
2020	Tampa Bay	7	7	22	280	12.7	31	2	0	0	-	-	0	
NFL Tota	ls	122	107	543	8,141	15.0	76t	81	1	2	2.0	2t	1	

POSTSE	ASON			RI	ECEIVII	NG		RUSHING						
YEAR	TEAM	GP	GS	NO	YDS	AVG	LG	TD	ATT	YDS	AVG	LG	TD	
2010	New England	1	1	4	65	16.3	37	0	0	0	-	-		
2011	New England	3	3	17	258	15.2	28	3	0	0	-	-	0	
2012	New England	1	1	0	0	-	-	0	0	0	-	-	0	
2014	New England	3	3	16	204	12.8	46	3	0	0	-	-	0	
2015	New England	2	2	15	227	15.1	40	3	0	0	-	-	0	
2017	New England	3	3	16	218	13.6	27	3	0	0	-	-	0	
2018	New England	3	3	13	191	14.7	29	0	0	0	-	-	0	
NFL Tota	NFL Totals 10		16	81	1.163	14.4	46	12	0	0	-		0	

SINGLE-GAME HIGHS

Receptions: 11, vs. N.Y. Jets, 10/25/15 (w/New England) Receiving Yards: 168, vs. Pittsburgh, 12/17/17 (w/ New England)

Receiving TDs: 3, four times, last vs. Pittsburgh, 9/10/15 (w/New England)

Postseason Receptions: 10, vs. Denver, 1/14/12 (w/ New England)

Postseason Receiving Yards: 145, vs. Denver, 1/14/12 (w/New England)

Postseason Receiving TDs: 3, Denver, 1/14/12 (w/ New England)

ADDITIONAL STATS

Kick Returns: 3 for 16 yards - 1 for 11 yards (at Miami, 9/12/11); 1 for 0 yards vs. Denver, 10/7/12); 1 for 5 yards at Indianapolis, 10/18/15)

Pass Defensed: 1 vs. Houston (9/24/17)

Misc. Tackles: 6 - 1 in 2018; 1 in 2015; 1 in 2013; 1 in 2012; 2 in 2011

Fumbles-Lost: 5-3 - 1-0 in 2020; 1-1 in 2018; 1-0 in 2017; 1-1 in 2012; 1-1 in 2010

2010-20 NFL RECEIVING TO LEADERS

Name (Current Team)	TD
1. Rob Gronkowski (TB)	81
2. Jimmy Graham (CHI)	78
3. Antonio Brown (TB)	75
4. Dez Bryant (Free Agent)	73
5. Jordy Nelson (Retired)	68

MOST TD CONNECTIONS (REGULAR SEASON-NFL HISTORY)

QB-Player	<u> Τ</u> [
1. P. Manning-WR M. Harrison	112
2. P. Rivers-TE A. Gates	89
3. S. Young-WR J. Rice	8
4. T. Brady-TE R. Gronkowski	80
5 D Marino-WR M Clayton	70

NFL MOST POSTSEASON RECEIVING TO

<u>Name</u>	<u>TD</u>
1. Jerry Rice*	22
2. Rob Gronkowski	12
2. John Stallworth*	12
4. Fred Biletnikoff*	10
4. Larry Fitzgerald	10
4. Antonio Freeman	10
4. Randy Moss*	10
4. Hines Ward	10

*Elected to Pro Football Hall of Fame

GRONKOWSKI'S GAME-BY-GAME STATISTICS

Sept. 13 @ Sept. 20 C/ Sept. 27 @ Oct. 4 L/ Oct. 8 @ Oct. 18 G Oct. 25 @ Nov. 2 @ Nov. 8 NO	DPP NO DNO 2 CAR 0 DDEN 6 AC 1 DCHI 3	11 0 48 29	5.5 - 8.0	9 - 10	0 0	0 0	YDS 0	AVG -	LG -	TD
Sept. 20 CA Sept. 27 @ Oct. 4 LA Oct. 8 @ Oct. 18 GB Oct. 25 @ Nov. 2 @ Nov. 8 NO	CAR 0 DEN 6 AC 1 OCHI 3	0 48 29	- 8.0	-	-	-	-	-	-	0
Sept. 27 @ Oct. 4 L/4 Oct. 8 @ Oct. 18 GE Oct. 25 @ Nov. 2 @ Nov. 8 NO	DEN 6 AC 1 CHI 3	48 29	8.0		0	_				
Oct. 4 LA Oct. 8 @ Oct. 18 GB Oct. 25 @ Nov. 2 @ Nov. 8 NO	AC 1 CHI 3	29		10		0	0	-	-	0
Oct. 8 @ Oct. 18 GE Oct. 25 @ Nov. 2 @ Nov. 8 NO	CHI 3			10	0	0	0	-	-	0
Oct. 18 GE Oct. 25 @ Nov. 2 @ Nov. 8 NO			29.0	29	0	0	0	-	-	0
Oct. 25 @ Nov. 2 @ Nov. 8 NO		52	17.3	23	0	0	0	-	-	0
Nov. 2 @ Nov. 8 NO	B 5	78	15.6	31	1	0	0	-	-	0
Nov. 8)LV 5	62	12.4	26	1	0	0	-	-	0
	NYG									
	IO									
Nov. 15 @	CAR									
Nov. 23 LA	AR									
Nov. 29 K0	C									
Dec. 13 MI	/IN									
Dec. 20 @.	ATL									
Dec. 27 @	DET									
Jan. 3 AT	TL									
TOTALS	22	280	12.7	31	2	0	0	-	-	0

2018 (v	V/NEW EN	IGLAND)) R	ECEIVIN	IG	RUSHING							
DATE	OPP	NO	YDS	AVG	LG	TD	ATT	YDS	AVG	LG	TD		
Sept. 9	HOU	7	123	17.6	30	1	0	0	0	0	0		
Sept. 16	@JAC	2	15	7.5	9	0	0	0	0	0	0		
Sept. 23	@DET	4	51	12.8	19	0	0	0	0	0	0		
Sept. 30	MIA	4	44	11.0	14	0	0	0	0	0	0		
Oct. 4	IND	6	75	12.5	19	0	0	0	0	0	0		
Oct. 14	KC	3	97	32.3	42	0	0	0	0	0	0		
Oct. 21	@CHI					Inactive							
Oct. 29	@BUF	3	43	14.3	22	0	0	0	0	0	0		
Nov. 4	GB					Inactive							
Nov. 11	TEN					Inactive							
Nov. 25	@NYJ	3	56	18.7	34	1	0	0	0	0	0		
Dec. 2	MIN	3	26	8.7	15	0	0	0	0	0	0		
Dec. 9	@MIA	8	107	13.4	17	1	0	0	0	0	0		
Dec. 16	@PIT	2	21	10.5	13	0	0	0	0	0	0		
Dec. 23	BUF	0	0	-	-	0	0	0	0	0	0		
Dec. 30	NYJ	2	24	12	14	0	0	0	0	0	0		
TOTALS		47	682	14.5	42	3	0	0	-	-	0		
PLAYOFF	S												
DATE	OPP	NO	YDS	AVG	LG	TD	ATT	YDS	AVG	LG	TD		
Jan. 13	LAC	1	25	25.0	25	0	0	0	0	0	0		
Jan. 20	@KC	6	79	13.2	25	0	0	0	0	0	0		
Feb. 3	LAR	6	87	14.5	29	0	0	0	0	0	0		
TOTALS		13	191	14.7	29	0	0	0	0	0	0		

2017 (M				ECEIVIN				_	RUSHING	_	
DATE	OPP	NO	YDS	AVG	LG	TD	ATT	YDS	AVG	LG	TD
Sept. 7	KC	2	33	16.5	17	0	0	0	0	0	0
Sept. 17	@NO	6	116	19.3	53	1	0	0	0	0	0
Sept. 24	HOU	8	89	11.1	22	1	0	0	0	0	0
Oct. 1	CAR	4	80	20.0	43	0	0	0	0	0	0
Oct. 5	@TB					Inactive					
Oct. 15	@NYJ	6	83	13.8	33	2	0	0	0	0	0
Oct. 22	ATL	3	51	17.0	27	0	0	0	0	0	0
Oct. 29	LAC	5	57	11.4	26	1	0	0	0	0	0
Nov. 12	@DEN					Inactive					
Nov. 19	@OAK	4	74	18.5	26	0	0	0	0	0	0
Nov. 26	MIA	3	37	12.3	14	0	0	0	0	0	0
Dec. 3	@BUF	5	82	16.4	21	2	0	0	0	0	0
Dec. 11	@MIA	9	147	16.3	30	0	0	0	0	0	0
Dec. 17	@PIT					Inactive					
Dec. 24	BUF	9	168	18.7	31	0	0	0	0	0	0
Dec. 31	NYJ	5	67	13.4	18	1	0	0	0	0	00
TOTALS		69	1,084	15.7	43	8	0	0	-	-	0
PLAYOFF											
DATE	OPP	NO	YDS	AVG	LG	TD	ATT	YDS	AVG	LG	TD
Jan. 13	TEN	6	81	13.5	27	1	0	0	0	0	0
Jan. 21	JAC	1	21	21	21	0	0	0	0	0	0
Feb. 4	PHI	9	116	12.9	25	2	0	0	0	0	0
TOTALS		16	218	13.6	27	3	0	0	0	0	0

2016 (v	V/NEW EN		RUSHING								
DATE	OPP	NO	YDS	AVG	LG	TD	ATT	YDS	AVG	LG	TD
Sept. 11	@ARI					Inactive					
Sept. 18	MIA					Inactive					
Sept. 22	HOU					Inactive					
Oct. 2	BUF	1	11	11	11	0	0	0	0	0	0
Oct. 9	@CLE	5	109	21.8	37	0	0	0	0	0	0
Oct. 16	CIN	7	162	23.1	38	1	0	0	0	0	0
Oct. 23	@PIT	4	93	23.3	37	1	0	0	0	0	0
Oct. 30	@BUF	5	109	21.8	53	1	0	0	0	0	0
Nov. 13	SEA	3	56	18.7	26	0	0	0	0	0	0
Nov. 20	@SF			Inactive							
Nov. 27	@NYJ	0	0	0	0	0	0	0	0	0	0
Dec. 4	LAR				lnj	ured Rese	rve				
Dec. 12	BAL				lnj	ured Rese	rve				
Dec. 18	@DEN				lnj	ured Rese	rve				
Dec. 24	lү				lnj	ured Rese	rve				
Jan. 1	@MIA				lnj	ured Rese	rve				
TOTALS		25	540	21.6	53	3	0	0	-	-	0
PLAYOFF	S										
DATE	OPP	NO	YDS	AVG	LG	TD	ATT	YDS	AVG	LG	TD
Jan. 14	HOU				lnj	ured Rese	rve				
Jan. 22	PIT				lnj	ured Rese	rve				
Feb. 5	ATL				lnj	ured Rese	rve				
TOTALS		0	0	0.0	0	0	0	0	0	0	0

2015 (v	V/NEW EN	IGLAND)) R	RUSHING							
DATE	OPP	NO	YDS	AVG	LG	TD	ATT	YDS	AVG	LG	TD
Sept. 10	PIT	5	94	18.8	52	3	0	0	0	0	0
Sept. 20	@BUF	7	113	16.1	36	1	0	0	0	0	0
Sept. 27	JAC	4	101	25.3	43	0	0	0	0	0	0
Oct. 11	@DAL	4	67	16.8	33	0	0	0	0	0	0
Oct. 18	@IND	3	50	16.7	25	1	0	0	0	0	0
Oct. 25	ИYJ	11	108	9.8	26	1	0	0	0	0	0
Oct. 29	MIA	6	113	18.8	47	1	0	0	0	0	0
Nov. 8	WAS	4	47	11.8	15	0	0	0	0	0	0
Nov. 15	@NYG	5	113	22.6	76	1	0	0	0	0	0
Nov. 23	BUF	2	37	18.5	27	0	0	0	0	0	0
Nov. 29	@DEN	6	88	14.7	23	1	0	0	0	0	0
Dec. 6	PHI					Inactive					
Dec. 13	@HOU	4	87	21.8	45	1	0	0	0	0	0
Dec. 20	TEN	5	54	10.8	15	1	0	0	0	0	0
Dec. 27	@NYJ	4	86	21.5	30	0	0	0	0	0	0
Jan. 3	@MIA	2	18	9.0	12	0	0	0	0	0	0
TOTALS		72	1,176	16.3	76	11	0	0	-	-	0
PLAYOFF	S										
DATE	OPP	NO	YDS	AVG	LG	TD	ATT	YDS	AVG	LG	TD
Jan. 16	KC	7	83	11.9	32	2	0	0	0	0	0
Jan. 24	@DEN	8	144	18.0	40	1	0	0	0	0	0
TOTALS		15	227	15.1	40	3	0	0	0	0	0


2014 0				-o-n/n							
2014 (V	V/NEW EN	IGLANI NO	yds	ECEIVIN AVG	IG LG	TD	ATT	YDS	RUSHING AVG	i LG	TD
Sept. 7	@MIA	4	40	10.0	18	1	0	0	0	0	0
Sept. 14	@MIN	4	32	8.0	11	Ó	0	0	0	0	0
Sept. 14	OAK	3	44	14.7	22	1	0	0	0	0	0
Sept. 29	@KC	2	31	15.5	18	i	0	0	0	Ö	Ö
Oct. 5	CIN	6	100	16.7	27	1	Ô	0	0	Ö	Ö
Oct. 12	@BUF	7	94	13.4	33	Ó	0	0	0	0	Ö
Oct. 16	NYJ	5	68	13.6	24	Ö	Ö	Ö	Ö	Ö	Ö
Oct. 26	CHI	9	149	16.6	46	3	Ō	0	0	Ō	0
Nov. 2	DEN	9	105	11.7	20	1	Ō	Ō	Ō	Ō	Ō
Nov. 16	@IND	4	71	17.8	26	1	0	0	0	0	0
Nov. 23	DET	5	78	15.6	24	0	0	0	0	0	0
Nov. 30	@GB	7	98	14.0	29	0	0	0	0	0	0
Dec. 7	@SD	8	87	10.9	35	1	0	0	0	0	0
Dec. 14	MIA	3	96	32	35	1	0	0	0	0	0
Dec. 21	@NYJ	6	31	5.2	10	1	0	0	0	0	0
Dec. 28	BUF					Inactive					
TOTALS		82	1,124	13.7	46	12	0	0	-	-	0
PLAYOFF											
DATE	OPP	NO	YDS	AVG	LG	TD	ATT	YDS	AVG	LG	TD
Jan. 10	BAL	7	108	15.4	46	1	0	0	0	0	0
Jan. 18	IND	3	28	9.3	16	1	0	0	0	0	0
Feb. 1	SEA	6	68	11.3	22	1	0	0	0	0	0
TOTALS		16	204	12.8	46	3	0	0	0	0	0

2013 (v	V/NEW EN	IGLAND)) R	ECEIVIN	IG				RUSHING	à	
DATE	OPP	NO	YDS	AVG	LG	TD	ATT	YDS	AVG	LG	TD
Sept. 8	@BUF					Inactive					
Sept. 12	NYJ					Inactive					
Sept. 22	TB					Inactive					
Sept. 29	@ATL					Inactive					
Oct. 6	@CIN					Inactive					
Oct. 13	NO					Inactive					
Oct. 20	NYJ	8	114	14.3	30	0	0	0	0	0	0
Oct. 27	MIA	2	27	13.5	23	0	0	0	0	0	0
Nov. 3	PIT	9	143	15.9	34	1	0	0	0	0	0
Nov. 18	@CAR	5	59	11.8	23	1	0	0	0	0	0
Nov. 24	DEN	7	90	12.9	33	1	0	0	0	0	0
Dec. 1	@HOU	6	127	21.2	50	1	0	0	0	0	0
Dec. 8	CLE	2	32	16.0	21	0	0	0	0	0	0
Dec. 15	@MIA				Inju	ured Rese	rve				
Dec. 22	@BAL				Inju	ured Rese	rve				
Dec. 29	BUF				Inju	ured Rese	rve				
TOTALS		39	592	15.2	50	4	0	0	-	-	0
PLAYOFF:	S										
DATE	OPP	NO	YDS	AVG	LG	TD	ATT	YDS	AVG	LG	TD
Jan. 11	IND				Inju	ured Rese	rve				
Jan. 19	@DEN				Inju	ured Rese	rve				
TOTALS		0	0	0.0	0	0	0	0	-	-	0

2012 (v	V/NEW EN	IGLAND) R		RUSHING						
DATE	OPP	NO	YDS	AVG	LG	TD	ATT	YDS	AVG	LG	TD
Sept. 9	@TEN	6	60	10.0	28	1	0	0	0	0	0
Sept. 16	ARI	6	75	12.5	22	1	0	0	0	0	0
Sept. 23	@BAL	2	21	10.5	12	0	0	0	0	0	0
Sept. 30	@BUF	5	104	20.8	41	1	0	0	0	0	0
Oct. 7	DEN	4	35	8.8	13	0	0	0	0	0	0
Oct. 14	@SEA	6	61	10.2	20	0	0	0	0	0	0
Oct. 21	ИYJ	6	78	13.0	19	2	0	0	0	0	0
Oct. 28	@STL	8	146	18.3	32	2	0	0	0	0	0
Nov. 11	BUF	3	31	10.3	24	1	0	0	0	0	0
Nov. 18	IND	7	137	19.6	36	2	0	0	0	0	0
Nov. 22	@NYJ					Inactive					
Dec. 2	@MIA					Inactive					
Dec. 10	HOU					Inactive					
Dec. 16	SF					Inactive					
Dec. 23	@JAC					Inactive					
Dec. 30	MIA	2	42	21	23	1	0	0	0	0	0
TOTALS		55	790	14.4	41	11	0	0	-	-	0
PLAYOFF	S										
DATE	OPP	NO	YDS	AVG	LG	TD	ATT	YDS	AVG	LG	TD
Jan. 13	HOU					Inactive					
Jan. 20	BAL					Inactive					
TOTALS		0	0	0.0	0	0	0	0	-	-	0

Sept. 12 @I Sept. 18 SE Sept. 25 @I Oct. 2 @(Oct. 9 NY Oct. 16 DA	PP NO MIA 6 D 4 BUF 7 OAK 1 YJ 4 AL 7 PIT 7	86 86 109 15 31 74	14.3 21.5 15.6 15.0 7.8	23 30 29 15	1 2 2 0	0 0 0	YDS 0 0 0 0	AVG 0 0	LG 0 0	0 0
Sept. 18 SE Sept. 25 @B Oct. 2 @C Oct. 9 NY Oct. 16 DA	D 4 BUF 7 OAK 1 YJ 4 AL 7 PIT 7	86 109 15 31 74	21.5 15.6 15.0 7.8	30 29 15	2	Ō	Ō	Ō	Ö	Ō
Sept. 25 @B Oct. 2 @B Oct. 9 NY Oct. 16 DA	BUF 7 OAK 1 YJ 4 AL 7 PIT 7	109 15 31 74	15.6 15.0 7.8	29 15	2	_	_	-	-	
Oct. 2 @0 Oct. 9 NY Oct. 16 DA	OAK 1 YJ 4 AL 7 PIT 7	15 31 74	15.0 7.8	15		0	0	Ω	_	
Oct. 9 NY Oct. 16 DA	YJ 4 AL 7 PIT 7	31 74	7.8		Ω			J	0	0
Oct. 16 DA	AL 7 PIT 7	74		17	J	0	0	0	0	0
	PIT 7		10.0	1/	0	0	0	0	0	0
Oct. 30 @F			10.6	20	0	0	0	0	0	0
		94	13.4	23	0	0	0	0	0	0
Nov. 6 NY	YG 8	101	12.6	27	1	0	0	0	0	0
Nov. 13 @f	NYJ 8	113	14.1	23	2	0	0	0	0	0
Nov. 21 KC	0 4	96	24.0	52	2	0	0	0	0	0
Nov. 27 @F	PHI 4	59	14.8	24	1	0	0	0	0	0
Dec. 4 IN	ID 5	64	12.8	21	2	1	2	2	2	1
Dec. 11 @\	WAS 6	160	26.7	50	2	0	0	0	0	0
Dec. 18 @I	DEN 4	53	13.3	38	0	0	0	0	0	0
Dec. 24 MI	IA 7	78	11.1	22	0	0	0	0	0	0
Jan. 1 Bl	UF 8	108	13.5	22	2	0	0	0	0	0
TOTALS	90	1,327	14.7	52	17	1	2	-	-	1
PLAYOFFS										
	PP NO	YDS	AVG	LG	TD	ATT	YDS	AVG	LG	TD
	EN 10	145	14.5	28	3	0	0	0	0	0
Jan. 22 BA	AL 5	87	17.4	23	0	0	0	0	0	0
	YG 2	26	13.0	20	0	0	0	0	0	0
TOTALS	17	258	15.2	28	3	0	0	-	-	0

2010 (v	W/NEW EN	IGI AND) D	ECEIVIN	ıe				RUSHING	2	
DATE	OPP	NO	YDS	AVG	LG	TD	ATT	YDS .	AVG	LG	TD
Sept. 12	CIN	1	1	1.0	1	1	0	0	0	0	0
Sept. 19	@NYJ	1	14	14.0	14	0	0	0	0	0	0
Sept. 26	BUF	3	43	14.3	21	1	0	0	0	0	0
Oct. 4	@MIA	1	4	4.0	4	0	0	0	0	0	0
Oct. 17	BAL	1	24	24.0	24	0	0	0	0	0	0
Oct. 124	@SD	2	10	5.0	9	1	0	0	0	0	0
Oct. 31	MIN	1	5	5.0	5	0	0	0	0	0	0
Nov. 7	@CLE	4	47	11.8	22	0	0	0	0	0	0
Nov. 14	@PIT	5	72	14.4	25	3	0	0	0	0	0
Nov. 21	IND	1	25	25.0	25	0	0	0	0	0	0
Nov. 25	@DET	5	65	13.0	26	0	0	0	0	0	0
Dec. 6	LYN	1	12	12.0	12	0	0	0	0	0	0
Dec. 12	@CHI	5	43	8.6	15	1	0	0	0	0	0
Dec. 19	GB	1	25	25.0	25	0	0	0	0	0	0
Dec. 26	@BUF	4	54	13.5	23	2	0	0	0	0	0
Jan. 2	MIA	6	102	17.0	28	1	0	0	0	0	0
TOTALS		42	546	13.0	28	10	0	0	0	0	0
PLAYOFF											
DATE	OPP	NO	YDS	AVG	LG	TD	ATT	YDS	AVG	LG	TD
Jan. 16	NYJ	4	65	16.3	37	0	0	0	0	0	0
TOTALS		4	65	16.3	37	0	0	0	-	-	0



X Signed by Tampa Bay on March 21, 2020 as an unrestricted free agent from the Indianapolis Colts.

ORIGINALLY ENTERED NFL:

X Originally entered the NFL as a fifthround pick (155th overall) of the Indianapolis Colts in the 2016 NFL Draft.

CAREER HIGHLIGHTS:

- X Played with the Indianapolis Colts (2016-19).
- X Has played in 55 career regular season games, with 35 starts. Has also played in two career postseason contests.
- X Played in eight regular season games, with six starts, in 2018, along with appearing in both postseason contests.
- X In 2017, started 15-of-16 games.
- X As a rookie in 2016, started 14-of-15 games at three difference positions, blocking for a Colts offense that tied for fifth in the NFL in passing yards per game, seventh in points scored and 10th in vards per game.
- X Started first career game against San Diego Chargers (9/25/16).
- X Made NFL debut at Denver Broncos (9/18/16).

2020 HIGHLIGHTS:

X Did not play Weeks 1-4.



- X Made season debut on Thursday Night Football at Chicago (10/8).
- X Saw eight snaps as an extra lineman, helping as Tampa Bay rushed for 158 yards and two touchdowns in a 38-10 win over Green Bay.
- X Started as an extra offensive lineman at Las Vegas (10/25), seeing 12 snaps as an extra lineman in a 45-20 Buccaneers win.

2019 HIGHLIGHTS:

X Appeared in all 16 games with the Indianapolis Colts.

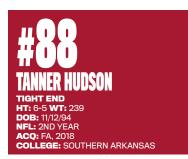
COLLEGE/PERSONAL:

- X A four-year letterman at North Dakota State, starting 60 games.
- X Part of a program that won the NCAA Division I FCS National Championship all five years he was a member of the program.
- X Earned first-team FCS All-American honors in both 2014 and 2015, while also being named to the 2015 Walter Camp FCS All-America Team, a 2015 STATS first-team All-American and earning an invite to the 2016 Senior Bowl.
- X Redshirted in 2011.
- X Attended Brainerd High School (Brainerd, Minnesota), where he was a three-time letterwinner and earned all-state, all-section and all-conference honors as a senior.

HAEG'S CAREER STATISTICS

Games/Starts: IND: 2016: 15/14; 2017: 16/15; 2018: 8/6 (P: 2/0); 2019: 16/0; TB: 3/0 Career Totals: 58/35 (P: 2/0)

Miscellaneous Tackles: 1 - 1 in 2017



X Signed by Tampa Bay as a college free agent on April 30, 2018.

2020 HIGHLIGHTS:

- X Spent Weeks 1-2 on the practice squad.
- X Elevated from the practice squad to play against Carolina (9/20).
- X Signed to active roster on 9/23.
- X Played in reserve role Weeks 3-4.
- X Caught a nine-yard pass on Thursday Night Football at Chicago (10/8).
- X Played in a reserve role in Week 6.
- X Had a 12-yard reception at Las Vegas (10/25).

2019 HIGHLIGHTS:

- X Inactive Weeks 1-6, 16,
- X Made NFL debut at Tennessee (10/27).
- X Caught first career-pass at Seattle (11/3), a 12-yard reception.
- X Played in a reserve role Weeks 10-14.
- X At Detroit (12/15), caught a 14-yard pass.

COLLEGE:

X Played in 43 career games, recording 2,231 total yards of offense with 143 receptions and 26 touchdowns.



- X Played in 11 games during his senior year (2017), leading the team in receiving yards with 624. He ranked second on the team and led all Great American Conference tight ends in receptions with 43 and receiving touchdowns with six, earning first-team All-GAC selection and second-team Division II All-American honors by both the American Football Coaches Association and the Division II Conference Commissioners Association.
- X His junior year was his most productive (2016), recording career-highs in all categories with 763 receiving yards on 48 receptions and nine touchdowns in his 12 games played.
- X Played in 11 his sophomore year (2015), connecting on 44 passes for 697 yards and eight touchdowns.
- X Transferred from Memphis to Southern Arkansas following his freshman season.
- X Recorded eight receptions for 68 yards and two touchdowns in nine games played his freshman year (2014).
- X Played quarterback and punter in high school.
- X Son of Danny and Karen Hudson.
- X Born Tanner Hudson on November 12, 1994 in Paris, Tennessee.

HUDSON'S CAREER STATISTICS

				RE	CEIVI	NG	RUSHING						
YEAR	TEAM	GP	GS	NO.	YDS	AVG	LG	TD	ATT	YDS	AVG	LG	TD
2019	Tampa Bay	9	1	2	26	13.0	14	0	0	0	-	-	0
2020	Tampa Bay	6	0	2	21	10.5	12	0	0	0	-	-	0
NFL Tota	als	15	1	4	47	11.8	14	0	0	0	-	-	0



X Signed by Tampa Bay on March 16, 2018 as an unrestricted free agent from the Baltimore Ravens.

ORIGINALLY ENTERED NFL:

X Originally entered the NFL as a sixthround pick (203rd overall) of the Baltimore Ravens in the 2013 NFL Draft.

CAREER HIGHLIGHTS:

- X Played with the Baltimore Ravens (2013-17) before joining Tampa Bay.
- X Has played in 74 career regular season games, with 64 starts. Also played in one postseason contest.
- X Since becoming a starter in 2017, has played 3,798 snaps, the second-most in the NFL, trailing only his quarterback, Tom Brady (3.807).
- X In 2019, was part of an offensive line that helped guide an offense that averaged 28.6 points per game, the third-highest mark in the league, posting 397.9 yards per game, the third-highest mark in the NFL, with 302.8 passing yards per game, the best mark in the NFL. The team's 458 points scored are a franchise record.
- X In 2018, was part of an offensive line that helped block for an offense that led the NFL in passing yards per game (320.3), while ranking third in total yards per game (415.5) and fourth in yards per play (6.30). Tampa Bay's offense set team records in net yards (6,648), passing yards (5,125), points scored (396) and first downs (388). The team's 5,125 passing yards are the fourth-most in a season in NFL history.
- X Played in first career postseason game in Wild Card round at Pittsburgh (1/3/15).
- X Started first career game vs. St. Louis (11/22/15).



X Made NFL debut in Week 17 of the 2014 season, vs. Cleveland (12/28/14).

2020 HIGHLIGHTS:

- X Part of an offensive line that is allowing a sack on 2.97 percent of all dropbacks, the second-lowest mark in the NFL.
- X Started at center in Week 1 at New Orleans (9/13).
- X Against Carolina (9/20), was part of an offensive line that helped pave the way for 122 rushing yards and allowed zero sacks in a win.
- X Started at center in a win at Denver (9/27).
- X Helped block for an offense that produced 115 rushing yards and totaled 484 net yards while allowing no sacks in a win against L.A. Chargers (10/4).
- X Started at center on Thursday Night Football at Chicago (10/8), helping block for Ronald Jones' 106 yard rushing effort
- X Part of an offensive line that allowed zero sacks and helped block for 158 rushing yards in a 38-10 Buccaneers win against Green Bay (10/18).
- X At Las Vegas (10/25), part of the offensive line that held the Raiders without a sack on 45 pass attempts.
- X A member of the Buccaneers offensive line that held consecutive opponents without a sack, the first time for Tampa Bay since 2008.

2019 HIGHLIGHTS:

X Started all 16 games at center, helping guide an offense that averaged 28.6 points per game, the third-highest mark in the league, posting 397.9 yards per game, the third-highest mark in the NFL, with 302.8 passing yards per game, the best mark in the NFL.

- X Started against San Francisco (9/8), helping the team rush for 121 yards.
- X Started at center on Thursday Night Football at Carolina (9/12).
- X Against N.Y. Giants (9/22), part of an offensive line that helped the team total 499 yards, including 144 rushing yards.
- X Started at center at L.A. Rams (9/29), helping the offense total 464 yards and score six touchdowns in the team's 55-40 victory.
- X At New Orleans (10/6), started at center.
- X Against Carolina at Tottenham Hotspur Stadium in London (10/13), started at center.
- X At Seattle (11/3), helped the team total 418 yards of offense.
- X Against Arizona (11/10), was part of an offense that totaled 457 yards, including 118 rushing yards.
- X At Atlanta (11/24), started at center, helping the offense record 446 yards, including 133 rushing yards, while allowing zero sacks.
- X Started at center at Jacksonville (12/1).
- X Part of an offense that totaled 542 yards, the third-most in a single game in team history, against Indianapolis (12/8), while limiting the Colts to one sack.
- X At Detroit (12/15), started at center, helping the offense total 495 yards.
- X Against Houston (12/21), started at center, helping the team gain 435 yards of offense, including 106 rushing yards.
- X Started at center against Atlanta (12/29), with the team recording 136 rushing yards, averaging 6.5 yards per rush.

COLLEGE/PERSONAL:

- X Started 44-of-46 career games played at Colorado State-Pueblo (2009-12).
- X As a junior (2011), earned secondteam Division II All-American and first-team All-Super Region 3 honors from Don Hansen's Football Gazette, while also being named first-team All-Rocky Mountain Athletic Conference (RMAC). He was also nominated for the Gene Upshaw Award (Best Division II lineman).
- X Earned second-team All-RMAC honors and was named second-team All-



Colorado by the National Football Foundation as a sophomore in 2010.

- X Attended Fort Morgan High School (Fort Morgan, Colorado), earning first-team all-state honors as a senior.
- X Married the former Stephanie Dufford in the spring of 2016.
- X Older brother, Seth, played college football at Nebraska.
- X Named the Buccaneers 2019 Salute to Service Award nominee, presented by USAA. The award annually recognizes NFL players, coaches and personnel who demonstrate an exemplary commitment to honoring and supporting the military community.
- X Born Ryan Jensen on May 27, 1991 in Rangely, Colorado.

COMMUNITY:

- X Jensen made a significant contribution to the National Pediatric Cancer Foundation in May during the Buccaneers 7th Annual Cut for a Cure event.
- X In November 2019, Jensen participated in the 13th annual Turkey Time with the O-Line, handing out Thanksgiving meals to those in need.
- X To close out the 2019 season, Bailey helped surprised 30 kids with a shopping spree at Target. Their families also received \$100 gift cards to Publix and TECO paid for their energy bills.
- X As a result of Jensen's active participation with the military, he was nominated as the Buccaneers Salute to Service nominee.
- X Jensen collaborated with teammates to help donate weekly meals from local businesses to Metropolitan Ministries, helping feed those in need during COVID-19.

JENSEN'S CAREER STATISTICS

Games/Starts: BAL: 2014: 1/0 (P:1/0); 2015: 11/6; 2016: 7/3; 2017: 16/16; TB: 2018: 16/16; 2019: 16/16; 2020: 7/7

Career Totals: 74/64 (P: 1/0)

Miscellaneous Tackles: 5 - 2 in 2018; 3 in 2016 Fumbles-Lost: 2-0 - 1-0 in 2018; 1-0 in 2017 Fumble Recoveries: 5 - 4 in 2019; 1 in 2018



ACOUIRED BY BUCS:


X Selected in the fifth round (161st overall) of the 2020 NFL Draft by the Buccaneers.

2020 HIGHLIGHTS:

- X Inactive Weeks 1 & 2.
- X Made NFL debut at Denver (9/27).
- X Played in a reserve role against L.A. Chargers (10/4).
- X Started on Thursday Night Football at Chicago (10/8), catching four passes for a team-leading 61 yards.
- X Caught first career touchdown in a Buccaneers win against the Green Bay Packers (10/18).
- X At Las Vegas (10/25), caught two passes for four yards, including a touchdown reception.

COLLEGE:

- X Played in 49 career games at Minnesota (2016-19), catching 213 passes for 3,305 yards and 33 touchdowns.
- X Finished his career as the school's all-time leader in receiving yards and receiving touchdowns while ranking second in Gopher history in receptions.



His 16 career 100-yard receiving games are the most in school history, as are his three career games with at least three receiving touchdowns.

- X Started all 13 games as a senior (2019), setting single-season program records for receptions (86), receiving yards (1,318) and receiving touchdowns (13), earning first-team All-Big Ten honors.
- X Notched seven 100-yard receiving games as a senior, the most in a season in team history. Also became the first player in school history to register consecutive 1.000-vard receiving seasons.
- X Named Outback Bowl MVP after setting career highs in receptions (12) and receiving yards (204), to go along with two touchdown catches.
- X As a junior (2018), started all 13 games, catching 78 passes for 1,169 yards and 12 touchdowns en route to earning firstteam All-Big Ten honors.
- X Caught 35 passes for 677 yards and seven touchdowns in 10 games as a sophomore (2017), garnering honorable mention All-Big Ten distinction.

X As a true freshman (2016), played in 13 games, with one start, tallying 14 receptions for 141 yards.

PERSONAL:

X Attended Minneapolis North High School (Minneapolis, Minnesota).

- X Played quarterback and defensive back, helping lead the team to a state championship appearance as a senior.
- X Son of Tyrone and Lacreasha Johnson.
- X Has one brothers, Tayler, and three sisters, Tytiana, Taylah and Tylynn.

JOHNSON'S CAREER STATISTICS													
YEAR	RECEIVING RUSHING TEAM GP GS NO. YDS AVG LG TD ATT YDS AVG LG T											TD	
2020	Tampa Bay	5	2	7	72	10.3	35	2	0	0	-	-	0
NFL Tota	als	5	2	7	72	10.3	35	2	0	0	-	-	0

JOHNSON'S GAME-BY-GAME STATISTICS

2020			R	ECEIVIN	RUSHING						
DATE	OPP	NO	YDS	AVG	LG	TD	ATT	YDS	AVG	LG	TD
Sept. 13	@NO					Inactive					
Sept. 20	CAR					Inactive					
Sept. 27	@DEN	0	0	-	-	0	0	0	-	-	0
Oct. 4	LAC	0	0	-	-	0	0	0	-	-	0
Oct. 8	@CHI	4	61	15.3	35	0	0	0	-	-	0
Oct. 18	GB	1	7	7.0	7t	1	0	0	-	-	0
Oct. 25	@LV	2	4	2.0	3	1	0	0	-	-	0
Nov. 2	@NYG										
Nov. 8	NO										
Nov. 15	@CAR										
Nov. 23	LAR										
Nov. 29	KC										
Dec. 13	MIN										
Dec. 20	@ATL										
Dec. 27	@DET										
Jan. 3	ATL										
TOTALS		7	72	10.3	35	2	0	0	-	-	0



X Selected in the second round (38th overall) of the 2018 NFL Draft by the Buccaneers.

CAREER HIGHLIGHTS:

- X Has played in 32 games, with 16 starts, rushing 305 times for 1,274 yards and 11 touchdowns, while catching 56 passes for 428 vards.
- X Posted a career day against Green Bay (10/18), rushed 23 times for a careerhigh 113 yards and two touchdowns, the first multi-touchdown game of his career.
- X Posted career-high 111 rushing yards against L.A. Chargers (10/4). Added 17 receiving yards to set a career best in yards from scrimmage (128).
- X Registered first career 100-yard rushing game vs. Atlanta (12/29/19), tallying 106 yards on the ground.
- X Had career-highs in receptions (eight) and receiving yards (77) against Arizona (11/10/19).
- X Scored first career rushing touchdown against Cleveland (10/21/18)
- X Started first career game at Seattle (11/3/19).
- X Made NFL debut at Chicago (9/30/18).

2020 HIGHLIGHTS:

- X Ranks fifth in the NFL in rushing yards (472) and his 4.87 rushing average ranks 11th in the league and third among players with at least 75 rushing attempts.
- X Started at New Orleans (9/13), rushing 17 times for 66 yards and catching two passes for 16 yards.
- X Against Carolina (9/20), scored his first touchdown of the season on a sevenyard run.



- X Rushed 13 times for 53 yards, while catching two passes for 20 yards at Denver (9/27).
- X Posted career-high 111 rushing yards against L.A. Chargers (10/4). Also added 17 receiving vards.
- X On Thursday Night Football at Chicago (10/8), rushed 17 times for 106 yards (6.2) avg.), while catching three passes for 19 yards.
- X Became the first Buccaneers running back to post consecutive 100-yard rushing games since 2016 (Jacquizz Rodgers).
- X Rushed 23 times for a career-high 113 yards and two touchdowns against Green Bay (10/18), his first career game with multiple rushing touchdowns.
- X Jones became the fourth player in franchise history to post three consecutive 100-yard rushing games, joining Doug Martin (three in 2015), Cadillac Williams (three in 2005) and James Wilder (franchise-record six from 1984-85).
- X At Las Vegas (10/25), rushed for 34 vards and one touchdown, while catching a two-yard pass.

2019 HIGHLIGHTS:

- X Played in 16 games, with nine starts, rushing 172 times for 724 yards and six touchdowns, while catching 31 passes for 309 yards.
- X Posted a career best 75 rushing yards on 13 carries (5.8 avg.) against San Francisco (9/8). Also added an 18-yard reception on third-and-17.
- X Against N.Y. Giants (9/22), rushed 14 times for a career-high 80 yards (5.7 avg.) and caught a 41-yard pass. His 121 vards from scrimmage mark a career high.

- X Scored his first touchdown of the season at L.A. Rams (9/29), a five-yard score. Finished the day with 19 rushes for 70 yards and one catch for 12 yards.
- X Totaled 56 yards from scrimmage (35 rushing, 21 receiving) at New Orleans (10/6).
- X Against Carolina at Tottenham Hotspur Stadium in London (10/13), scored a rushing touchdown.
- X Totaled 52 yards from scrimmage (35 rushing, 17 receiving) at Tennessee (10/27).
- X Made first career start at Seattle (11/3), rushing 18 times for 67 yards and a touchdown, while catching two passes for 15 yards.
- X Against Arizona (11/10), had career-highs in receptions (eight) and receiving yards (77), while adding 29 rushing yards and a rushing touchdown.
- X Rushed 12 times for 51 yards and one touchdown at Atlanta (11/24), while catching three passes for 16 yards.
- X Started against Indianapolis (12/8), rushing 11 times for 36 yards and catching four passes for 23 yards.
- X Rushed 11 times for 23 yards and caught a 26-yard pass at Detroit (12/15).
- X Totaled 109 yards of offense against Houston (12/21), with 32 receiving yards and 77 rushing yards including a career-long 49-yard run. It marked the longest rush by a Buccaneers player since 2015 (Doug Martin, 56-yard rush, 11/29/15).
- X Against Atlanta (12/29), rushed 11 times for 106 yards (9.6 avg.), while catching two passes for 10 yards. Jones' 9.6 yards per rush are the third-most in a single game by a Buccaneers player with at least 10 carries.

COLLEGE:

- X In three seasons with USC (2015-17), played in 40 games, with 19 starts, rushing 591 times for 3,619 yards (6.1 avg.), while catching 32 passes for 301 yards and three touchdowns.
- X Finished his collegiate career ranked fifth in school history in rushing yards.
- X As a junior (2017), started all 13 games he played in, rushing 261 times for 1,550 yards (5.9 avg.) with 19 touchdowns,



along with 14 catches for 187 yards and one touchdown. His 1,550 rushing yards were the eighth-most in a single season in school history. His 19 rushing touchdowns were the fifth-most in the NCAA and the second-most in the Pac-12, while his 20 total touchdowns were the sixth-most in the country and the second-most in the conference.

- X In his junior season, he was named first-team All-American by Pro Football Focus, second-team All-American by Sports on Earth, third-team All-American by the Associated Press and CollegeSportMadness.com, fourth-team All-American by Phil Steele and honorable mention All-American honors from CollegeFootballNews.com. He was a first-team All-Pac-12 selection by the league's coaches, the Associated press, Athlon, Phil Steele, College FootballNews.com and Pro Football Focus.
- X Led the team in rushing as a sophomore (2016), despite only starting the final six games of the season. Finished the year with 1,082 rushing yards on 177 carries (6.1 avg.), with 12 touchdowns, to go along with 11 catches for 76 yards and one touchdown.
- X Earned second-team All-Pac 12 honors from the league's coaches and Phil Steele
- X Played in 14 games as a freshman in 2015, leading the team with 987 rushing yards on 153 carries (6.5 avg.), with eight touchdowns, while contributing seven catches for 39 yards and one touchdown.
- X Joined LenDale White as the only true freshmen to lead USC in rushing and his 987 rushing yards broke Heisman Trophy winner Charles White's USC freshman season rushing record.

- X Named All-Pac-12 honorable mention by the league's coaches and third-team All-Pac-12 by Phil Steele.
- X Majored in communication.

PERSONAL/COMMUNITY:

- X Attended McKinney North High School (McKinney, Texas).
- X Named to the 2014 Prep Star All-American Dream Team and USA Today All-Texas as a senior.
- X Also sprinted for McKinney North's track team, winning district championships in 2015.
- X In 2019, Jones chose to support the American Heart Association for his My Cause My Cleats campaign as a tribute to his father and uncle.

JONES' CAREER STATISTICS

		RUSHING							RECEIVING						
YEAR	TEAM	GP	GS	ATT	YDS	AVG	LG	TD	NO.	YDS	AVG	LG	TD		
2018	Tampa Bay	9	0	23	44	1.9	9	1	7	33	4.7	15	0		
2019	Tampa Bay	16	9	172	724	4.2	49	6	31	309	10.0	41	0		
2020	Tampa Bay	7	7	110	506	4.6	37	4	18	86	4.8	11	0		
NFL Tota	als	32	16	305	1,274	4.2	49	11	56	428	7.6	41	0		

SINGLE-GAME HIGHS

Rushes: 23, vs. Green Bay, 10/18/20

Rushing Yards: 113, vs. Green Bay, 10/18/20 Rushing TD: 2, vs. Green Bay, 10/18/20 Receptions: 8, vs. Arizona, 11/10/19 Receiving Yards: 77, vs. Arizona, 11/10/19

Four 100-Yard Rushing Games

ADDITIONAL STATS

Fumbles-Lost: 3-2 - 3-2 in 2019 ST Tackles: 1 - 1 in 2018 Misc. Tackles: 2 - 2 in 2019

JONES' GAME-BY-GAME STATISTICS

2020			1	RUSHIN	G		R	ECEIVIN	IG		
DATE	OPP	ATT	YDS	AVG	LG	TD	NO	YDS	AVG	LG	TD
Sept. 13	@NO	17	66	3.9	21	0	2	16	8.0	8	0
Sept. 20	CAR	7	23	3.3	7t	1	2	4	2.0	2	0
Sept. 27	@DEN	13	53	4.1	13	0	2	20	10.0	11	0
Oct. 4	LAC	20	111	5.6	23	0	6	17	2.8	7	0
Oct. 8	@CHI	17	106	6.2	37	0	3	19	6.3	9	0
Oct. 18	GB	23	113	4.9	25	2	2	8	4.0	6	0
Oct. 25	@LV	13	34	2.6	13	1	1	2	2.0	2	0
Nov. 2	@NYG										
Nov. 8	NO										
Nov. 15	@CAR										
Nov. 23	LAR										
Nov. 29	KC										
Dec. 13	MIN										
Dec. 20	@ATL										
Dec. 27	@DET										
Jan. 3	ATL										
TOTALS		110	506	4.6	37	4	18	86	4.8	11	0

2019				RUSHING	RECEIVING						
DATE	OPP	ATT	YDS	AVG	LG	TD	NO	YDS	AVG	LG	TD
Sept. 8	SF	13	75	5.8	16	0	1	18	18.0	18	0
Sept. 12	@CAR	4	9	2.3	12	0	0	0	-	-	0
Sept. 22	NYG	14	80	5.7	25	0	1	41	41.0	41	0
Sept. 29	@LAR	19	70	3.7	24	1	1	12	12.0	12	0
Oct. 6	@NO	9	32	3.9	14	0	2	21	10.5	11	0
Oct. 13	CAR	4	10	2.5	5t	1	0	0	-	-	0
Oct. 27	@TEN	11	35	3.2	7	0	1	17	17.0	17	0
Nov. 3	@SEA	18	67	3.7	15	1	2	15	7.5	12	0
Nov. 10	ARI	11	29	2.6	11	1	8	77	9.6	17	0
Nov. 17	NO	4	13	3.3	6	0	2	1	0.5	4	0
Nov. 24	@ATL	12	51	4.3	25	1	3	16	5.3	8	0
Dec. 1	@JAC	6	8	1.3	5	0	0	0	-	-	0
Dec. 8	IND	11	36	3.3	10	0	4	23	5.8	9	0
Dec. 15	@DET	11	23	2.1	6	0	1	26	26.0	26	0
Dec. 21	HOU	14	77	5.5	49	1	3	32	10.7	23	0
Dec. 29	ATL	11	106	9.6	33	0	2	10	5.0	11	0
TOTALS		172	768	4.2	49	6	31	309	10.0	41	0

•												
2018			1	RUSHING	RECEIVING							
DATE	OPP	ATT	YDS	AVG	LG	TD	NO	YDS	AVG	LG	TD	
Sept. 9	@NO					Inactive						
Sept. 16	PHI					Inactive						
Sept. 24	PIT					Inactive						
Sept. 30	@CHI	10	29	2.9	7	0	1	-1	-1.0	-1	0	
Oct. 14	@ATL	1	3	3.0	3	0	3	16	5.3	10	0	
Oct. 21	CLE	6	13	2.2	9	1	1	15	15.0	15	0	
Oct. 28	@CIN	2	-3	-1.5	1	0	1	4	4.0	4	0	
Nov. 4	@CAR					Inactive						
Nov. 11	WAS					Inactive						
Nov. 18	@NYG					Inactive						
Nov. 25	SF					Inactive						
Dec. 2	CAR	4	2	0.5	3	0	0	0	-	-	0	
Dec. 9	NO	0	0	-	-	0	0	0	-	-	0	
Dec. 16	@BAL	0	0	-	-	0	1	-1	-1.0	-1	0	
Dec. 23	@DAL	0	0	-	-	0	0	0	-	-	0	
Dec. 30	ATL	0	0	-	-	0	0	0	-	-	0	
TOTALS		23	44	1.9	9	1	6	34	5.7	15	0	




X Selected in the second round (61st overall) of the 2015 NFL Draft by the Buccaneers.

AWARDS & ACCOLADES:

X 2015 PFWA All-Rookie Team Selection.

CAREER HIGHLIGHTS:

- X Has started all 79 career games he has
- X Since becoming a starter in 2015, has been part of a Buccaneers offensive line that has helped block for an offense that ranks third in third-down conversion rate (43.3), while recording the thirdmost yards per game in the NFL (379.2), third-most passing yards per game (274.6) and fifth-highest yards per play (5.77) in that span.
- X In 2019, was part of an offensive line that helped guide an offense that averaged 28.6 points per game, the third-highest mark in the league, posting 397.9 yards per game, the third-highest mark in the NFL, with 302.8 passing yards per game, the best mark in the NFL. The team's 458 points scored are a franchise record.
- X In 2018, was part of an offensive line that helped block for an offense that led the NFL in passing yards per game (320.3), while ranking third in total yards per game (415.5) and fourth in vards per play (6.30). Tampa Bay's offense set team records in net yards (6,648), passing yards (5,125), points scored (396) and first downs (388). The team's 5,125 passing yards are the fourth-most in a season in team history.
- X Made NFL and Buccaneers debut vs. Tennessee (9/13/2015), starting at right guard.



- X In 2015, helped block for an offense that finished the season ranked fifth in the league in total offense (375.9 ypg) and fifth in rushing (134.9 ypg), while tying for the league lead in rushing average (4.8).
- X Also in 2015, was part of a unit that helped the offense to a franchiserecord 6,014 net yards on the year, while also recording 2,162 rushing yards for the second-most in a single season in team history.
- X Part of an offensive line that allowed only 27 sacks in 2015, the third-fewest by a Buccaneers team since 1983 when sacks became an official statistic.

- X Part of an offensive line that is allowing a sack on 2.97 percent of all dropbacks, the second-lowest mark in the NFL.
- X Started at left guard in Week 1 in New Orleans (9/13).
- X Against Carolina (9/20), was part of an offensive line that helped pave the way for 122 rushing yards and allowed zero sacks in a win.
- X Started at left guard in a win at Denver (9/27).
- X Helped block for an offense that produced 115 rushing yards and totaled 484 net yards while allowing no sacks in a win against L.A. Chargers (10/4).
- X Started at left guard on Thursday Night Football at Chicago (10/8), helping block for Ronald Jones' 106 yard rushing effort.
- X Part of an offensive line that allowed zero sacks and helped block for 158 rushing yards in a 38-10 Buccaneers win against Green Bay (10/18).

- X At Las Vegas (10/25), part of the offensive line that held the Raiders without a sack on 45 pass attempts.
- X A member of the Buccaneers offensive line that held consecutive opponents without a sack, the first time for Tampa Bay since 2008.

- X Started all 16 games at left guard, helping guide an offense that averaged 28.6 points per game, the third-highest mark in the league, posting 397.9 yards per game, the third-highest mark in the NFL, with 302.8 passing yards per game, the best mark in the NFL.
- X Named team captain for the second consecutive season.
- X Started against San Francisco (9/8), helping the team rush for 121 yards.
- X Started at left guard on Thursday Night Football at Carolina (9/12).
- X Against N.Y. Giants (9/22), part of an offensive line that helped the team total 499 yards, including 144 rushing yards.
- X Started at left guard at L.A. Rams (9/29), helping the offense total 464 yards and score six touchdowns in the team's 55-40 victory.
- X At New Orleans (10/6), started at left guard.
- X Against Carolina at Tottenham Hotspur Stadium in London (10/13), started at left guard.
- X Started at left guard at Tennessee (10/27).
- X At Seattle (11/3), helped the team total 418 yards of offense.
- X Against Arizona (11/10), was part of an offense that totaled 457 yards, including 118 rushing yards.
- X Started against New Orleans (11/17).
- X At Atlanta (11/24), started at left guard, helping the offense record 446 yards, including 133 rushing yards, while allowing zero sacks.
- X Started at left guard at Jacksonville (12/1).
- X Part of an offense that totaled 542 yards, the third-most in a single game in team history, against Indianapolis (12/8), while limiting the Colts to one sack.



- X At Detroit (12/15), started at left guard, helping the offense total 495 yards.
- X Against Houston (12/21), started at left guard, helping the team gain 435 yards of offense, including 106 rushing yards.
- X Started at left guard against Atlanta (12/29), with the team recording 136 rushing yards, averaging 6.5 yards per rush.

COLLEGE:

- X Played in 43 games at Hobart (2011-14).
- X Played in the 2015 Senior Bowl.
- X A two-time captain.
- X Started 13 games as a senior (2014).
- X Highly decorated as a senior, being named American Football Coaches Association (AFCA) All-American, D3football.com first-team All-American, second-team AP Little All-American, Jewish Sports Review All-American, D3football.com first-team All-East, first-team Eastern Collegiate Athletic Conference (ECAC) North All-Star and unanimous first-team All-Liberty League selection.
- X Named Liberty League Co-Offensive Player of the Year, becoming the first offensive lineman in league history to earn the distinction.
- X Earned the Bill Middleton Memorial Football Award, given annually to the member of the football team whose offensive performance has been most valuable to the team.
- X Did not allow a sack all season.
- X Started the 11 games he played in as a junior (2013)
- X Selected as a Jewish Sports Review All-American, while being named D3football.com second-team All-East, ECAC North second-team All-Star, first-

- team All-Liberty League and Liberty League All-Academic.
- X Earned the Tryon Football Award, given annually to the outstanding lineman of the Hobart football team sportsmanship. team play whose and performance have contributed significantly to the team.
- X As a sophomore (2012), started 13 games.
- X Named second-team D3football.com and first-team All-Liberty All-East League.
- X Part of an offensive line that allowed the fewest sacks in the Liberty League.
- X Appeared in six games as a freshman (2011).

PERSONAL:

- X Majored in Sport & Exercise Science.
- X Attended Hastings High School (Hastings-on-Hudson, New York).
- X Played offensive tackle and defensive
- X Named second-team All-State and earned all-section honors.
- X Also played basketball at Hastings, earning all-league selection two times.
- X Son of Joy Rose and Bill Marpet.
- X Has three siblings: brothers Brody and Blaze, and sister Zena.
- X. Loves animals.
- X Born Ali Marpet on April 17, 1993 in Hastings-on-Hudson, New York.

COMMUNITY:

- X Marpet participated in the 7th Annual Cut for a Cure with the National Pediatric Cancer Foundation and helped raise \$100.000.
- X As one of four leaders on the Social Justice board. He helped create and participate in several social justice initiatives throughout the year, including spending time at the Juvenile Detention Center and Mock Trial.

- X In November 2019, Marpet participated in the 13th annual Turkey Time with the O-Line, handing out Thanksgiving meals to those in need.
- X To close out the 2019 season, Bailey helped surprised 30 kids with a shopping spree at Target. Their families also received \$100 gift cards to Publix and TECO paid for their energy bills.
- X Marpet bought meals from Noble Crust and donated them to Metropolitan Ministries to help local businesses and feed those in need during COVID-19.
- X Had his head shaved by children battling cancer for the Buccaneers 2015-17 Cut for a Cure to raise funds and awareness for the Pediatric Cancer Foundation.
- X Helps sponsor "Turkey Time with the O-Line," a Thanksgiving program carried out by the offensive line, which has provided more than 5,000 meals for local families in need.
- X In May 2016, supported the Johns Hopkins Medicine All Children's Hospital 5K fundraiser and presented awards to the participants.
- X In December 2015, visited patients battling injury and illness at All Children's Hospital in St. Petersburg.
- X In October 2015, participated in games, arts and crafts, and activities with children at Metropolitan Ministries annual Fall Festival.
- X In September 2015, served lunch to more than 250 hungry and homeless men and women at Trinity Café.
- X In July 2015, went bowling with rookie or first-year firefighters and paramedics.
- X In May 2015, visited wounded warriors recovering from injury and illness at James A. Haley Veterans' Hospital in Tampa.
- X In May 2015, toured MacDill Air Force Base to greet military servicemen and servicewomen and learn about the important role that the base plays in the Tampa community.

MARPET'S CAREER STATISTICS

Games/Starts: TB: 2015: 13/13; 2016: 16/16; 2017: 11/11; 2018: 16/16; 2019: 16/16; 2020: 7/7 Career Totals: 79/79

Miscellaneous Tackles: 9 - 2 in 2019: 1 in 2018: 1 in 2017: 3 in 2016: 2 in 2015

















X Signed by Tampa Bay as a free agent on August 4, 2020.

ORIGINALLY ENTERED NFL:

X Originally entered the NFL as a secondround pick (53rd overall) in the 2009 NFL Draft by the Philadelphia Eagles.

AWARDS & ACCOLADES:

- X Super Bowl LIV Champion
- X 6x Pro Bowl Selection (211, 2013-17)
- X 2x Associated Press First-Team All-Pro Selection (2011, 2013)
- X 2x PFWA All-NFL Team Selection (2011, 2013)
- X Member of the Pro Football Hall of Fame All-2010s Team
- X 2x NFC Offensive Player of the Week (Week 8, 2011; Week 16, 2013)
- X NFC Offensive Player of the Month (December 2013)

CAREER HIGHLIGHTS:

- X Played with the Philadelphia Eagles (2009-14), Buffalo Bills (2015-18) and Kansas City Chiefs (2019).
- X Has played in 165 career regular season games, with 141 starts, rushing 2,449 times for 11,069 yards (4.5 avg.) and 73 touchdowns, while catching 512 passes for 3,852 yards and 16 touchdowns.
- X Has played in five postseason contests, with three starts, rushing 57 times for 222 yards and one touchdown, while catching 15 passes for 104 yards.
- X Since entering the NFL in 2009, ranks third in the league in rushing

- yards (11,069) and second in rushing touchdowns (73), while leading the league in scrimmage yards (14,915) and ranking second in touchdowns from scrimmage (89).
- X Ranks 22nd in NFL history in rushing yards, 27th in yards from scrimmage, tied for 28th in rushing touchdowns and tied for 38th in total touchdowns.
- X Among active players, has the thirdmost career rushing yards and rushing touchdowns, trailing only Frank Gore and Adrian Peterson.
- X Ranks fourth among active players in total touchdowns.
- X Since 2009, has recorded 38 games with at least 100 rushing yards, the second-most in the NFL during that span, trailing only Adrian Peterson (40). During that same span, McCoy has tallied 75 games with at least 100 yards from scrimmage, the most in the NFL.
- X In 2013, led the NFL in rushing yards (1,607) and scrimmage yards (2,146).
- X Led the NFL in rushing touchdowns in 2011, with 17.
- X Has scored a career-high three rushing touchdowns in three separate regular season games (9/19/10 at Detroit; 12/18/11 vs. New York Jets; 10/16/16 vs. San Francisco).
- X Registered a career-high 217 rushing yards against Detroit (12/8/13).
- X Recorded a career-best 114 receiving yards against San Diego (9/15/13).
- X Caught a career-high 12 passes against Washington (10/3/10).

- X Caught first career touchdown pass at Washington (11/15/10).
- X Scored first career rushing touchdown against Kansas City (9/27/09).
- X Recorded first career start against New Orleans (9/20/09), rushing five times for 18 yards and catching four passes for 37 yards
- X Made NFL debut at Carolina (9/13/09), rushing nine times for 46 yards and catching one pass.

- X Made Buccaneers debut at New Orleans (9/13), catching a two-yard pass.
- X Against Carolina (9/20), caught five passes for 26 yards.
- X Inactive at Chicago (10/8).

2019 HIGHLIGHTS:

- X Member of the Super Bowl LIV winning Kansas City Chiefs.
- X Appeared in 13 regular season games, totaling 465 rushing yards on 101 carries (4.6 avg.) and four rushing touchdowns. Also caught 28 passes for 181 yards and one receiving touchdown.
- X In a Week 3 victory for the Chiefs, recorded both a rushing touchdown and a receiving touchdown for the seventh time in his career.

COLLEGE:

- X Started 22-of-25 career games at Pittsburgh, totaling 2,816 rushing yards on 584 carries and 35 touchdowns.
- X Caught 65 passes for 549 yards and one touchdown in his collegiate career.
- X His 36 total touchdowns topped the previous NCAA record for freshmen and sophomore of 32 by fellow Pitt Panther Larry Fitzgerald.
- X McCoy's 2,816 rushing yards ranks fourth in school history, joining Tony Dorsett and Curvin Richards as the only players to achieve multiple 1,000-yard rushing seasons.
- X Second-team All-America honors in 2008 after rushing for 1,488 yards and 21 touchdowns, which was good for second-most in school history behind Tony Dorsett's 22 touchdown season in 1976.
- X Named the Big East Offensive Player of the Year by the media and was the team's MVP.
- X McCoy's 35 rushing touchdowns in his sophomore season was the highest output by a player in program history, passing Dorsett's 24 in 1973-74.
- X Tallied six 100-yard games in 2008 and scored a touchdown in all but two games.
- X Unanimous Freshman All-American in 2007 after breaking the Big East

2009-20 NFL RUSHING TD LEADE	RS	2009-20 NFL SCRIMMAGE TO LEAD	ERS
Name (Current Team)	TD	Name (Current Team)	TD
1. Adrian Peterson (DET)	90	1. Adrian Peterson (DET)	96
2. LeSean McCoy (TB)	73	2. LeSean McCoy (TB)	89
3. Marshawn Lynch (Free Agent)	70	3. Rob Gronkowski (TB)	82
4. Todd Gurley (ATL)	65	4. Jimmy Graham (CHI)	78
4. Cam Newton (NE)	63	4. Marshawn Lynch (Free Agent)	78
TOGIT NOVICON (IL)		4. Marshawir Lynch (Free Agent)	,0
2009-20 NFL RUSHING YARD LEAD		2009-20 NFL SCRIMMAGE YARD LEA	
2009-20 NFL RUSHING YARD LEAD	ERS	2009-20 NFL SCRIMMAGE YARD LEA	DERS
2009-20 NFL RUSHING YARD LEAD Name (Current Team)	ER\$	2009-20 NFL SCRIMMAGE YARD LEA	DERS Yards
2009-20 NFL RUSHING YARD LEAD Name (Current Team) 1. Adrian Peterson (WAS)	Yards 11,429	2009-20 NFL SCRIMMAGE YARD LEA Name (Current Team) 1. LeSean McCoy (TB)	Vards 14,928
2009-20 NFL RUSHING YARD LEAD Name (Current Team) 1. Adrian Peterson (WAS) 2. Frank Gore (NYJ)	Yards 11,429 11,216	2009-20 NFL SCRIMMAGE YARD LEAN Name (Current Team) 1. LeSean McCoy (TB) 2. Frank Gore (NYJ)	Yards 14,928 13,722

- freshman record with 1,328 rushing yards.
- X Broke Dorsett's program freshman record with 14 rushing touchdowns.

PERSONAL:

- X Attended Bishop McDevitt High School (Pa.) where he finished as the state's ninth all-time leading rusher with 6,640 yards and 75 touchdowns.
- X Twice named the AP Pennsylvania Class AAAA All-State first-team and won player of the year honors as a junior.
- X Selected to the All-American Bowl, an All-Star game featuring the nation's top 80 high school players at the Alamo Dome in San Antonio, Texas.
- X Launched the foundation, 'Shades of Greatness' after his grandmother lost her battle with ALS. His foundation is dedicated to helping the fight against Lou Gehrig's Disease (ALS) and provides direct support to individuals battling ALS to ensure a comfortable quality of life.

2009-20 MOST GAMES WITH 100+ Yards from Scrimmage

Name (Current Team)	Games
1. LeSean McCoy (TB)	75
2. Adrian Peterson (WAS)	63
3. Matt Forte (Retired)	59
4. Julio Jones (ATL)	57
5. Jamaal Charles (Retired)	51
5. Arian Foster (Retired)	51

2009-20 MOST GAMES WITH 100+ RUSHING YARDS

Name (Current Team) 1. Adrian Peterson (WAS) 2. LeSean McCoy (TB)	Games 40 38
3. Chris Johnson (Retired)4. Arian Foster (Retired)	36 32
5. Fank Gore (NYJ)	30

- X Majored in general studies at Pittsburgh.
- X Native of Harrisburg, Pa.

MCCOY CAREER STATISTICS

				R	USHIN	G			RI	CEIVII	NG		
YEAR	TEAM	GP	GS	ATT	YDS	AVG	LG	TD	NO.	YDS	AVG	LG	TD
2009	Philadelphia	16	4	155	637	4.1	66	4	40	308	7.7	45	0
2010	Philadelphia	15	13	207	1,080	5.2	62	7	78	592	7.6	40	2
2011	Philadelphia	15	15	273	1,309	4.8	60	17	48	315	6.6	26	3
2012	Philadelphia	12	12	200	840	4.2	34	2	54	373	6.9	36	3
2013	Philadelphia	16	16	314	1,607	5.1	57	9	52	539	10.4	70	2
2014	Philadelphia	16	16	312	1,319	4.2	53	5	28	155	5.5	18	0
2015	Buffalo	12	12	203	895	4.4	48	3	32	292	9.1	22	2
2016	Buffalo	15	15	234	1,267	5.4	75	13	50	356	7.1	41	1
2017	Buffalo	16	16	287	1,138	4.0	48	6	59	448	7.6	39	2
2018	Buffalo	14	13	161	514	3.2	28	3	34	238	7.0	24	0
2019	Kansas City	13	9	101	465	4.6	39	4	28	181	6.5	23	1
2020	Tampa Bay	5	0	6	-1	-0.2	3	0	10	61	6.1	15	0_
		40=		- 4-0	44 050				=40				

NFL Totals 165 141 2,45311,070 4.5 75 73 513 3,858 7.5 70 1

POSTSE	ASON			R	USHIN	G			RE	CEIVI	NG		
YEAR	TEAM	GP	GS	ATT	YDS	AVG	LG	TD	NO.	YDS	AVG	LG	TD
2009	Philadelphia	1	0	5	24	4.8	14	0	1	9	9.0	9	0
2010	Philadelphia	1	1	12	46	3.8	9	0	4	36	9.0	16	0
2013	Philadelphia	1	1	21	77	3.7	11	1	4	15	3.8	7	0
2017	Buffalo	1	1	19	75	3.9	25	0	6	44	7.3	16	0
2019	Kansas City	1	0	0	0	0.0	0	0	0	0	0.0	0	0
NFL Tota	als	5	3	57	222	3.9	25	1	9	104	6.9	16	0

SINGLE-GAME HIGHS

Receptions: 12, vs. Washington, 10/3/10 (w/Philadelphia) **Receiving Yards**: 114, vs. San Diego, 9/15/13 (w/Philadelphia)

Receiving TDs: 1, 16 times, last vs. Baltimore, 9/10/19 (w/Kansas City)

Rushing Yards: 217, vs. Detroit, 12/8/13 (w/Philadelphia) **Rushing TDs**: 3, three times, last vs. San Francisco, 10/16/16 (w/Buffalo)

38 career 100-yard rushing games

ADDITIONAL STATS

Fumbles-Lost: 3-2 in 2019; 3-1 in 2017; 3-0 in 2016; 2-2 in 2015; 4-3 in 2014; 1-1 in 2013; 4-3 in 2012; 1-1 in 2011; 2-1 in 2010; 2-1 in 2009

Fumble Recoveries: 9: 1 in 2019; 1 in 2017; 1 in 2016; 2 in 2015; 2 in 2012; 1 in 2010; 1 in 2009

Misc. Tackles: 8 - 1 in 2017; 1 in 2014; 1 in 2013; 1 in 2012; 2 in 2011; 1 in 2010; 1 in 2009

MCCOY'S GAME-BY-GAME STATISTICS

2020			1	RUSHIN		RECEIVING					
DATE	OPP	ATT	YDS	AVG	LG	TD	NO	YDS	AVG	LG	TD
Sept. 13	@NO	0	0	-	-	0	1	2	2.0	2	0
Sept. 20	CAR	1	-5	-5.0	-5	0	5	26	5.2	7	0
Sept. 27	@DEN	0	0	-	-	0	2	24	12.0	15	0
Oct. 4	LAC	1	3	3.0	3	0	1	3	3.0	3	0
Oct. 8	@CHI					Inactive					
Oct. 18	GB	4	1	0.3	2	0	1	6	6.0	6	0
Oct. 25	@LV	0	0	-	-	0	0	0	-	-	0
Nov. 2	@NYG										
Nov. 8	NO										
Nov. 15	@CAR										
Nov. 23	LAR										
Nov. 29	KC										
Dec. 13	MIN										
Dec. 20	@ATL										
Dec. 27	@DET										
Jan. 3	ATL										
TOTALS		6	-1	-0.2	3	0	10	61	6.1	15	0

2010					_			_		_	
2019 (v				RUSHING	-				ECEIVIN		
DATE	OPP	ATT	YDS	AVG	LG	TD	NO	YDS	AVG	LG	TD_
Sept. 8	@JAC	11	16	1.5	9	0	1	10	10.0	10	1
Sept. 15	@OAK	17	90	5.3	33	1	2	4	2.0	3	0
Sept. 22	BAL	18	68	3.8	17	0	2	36	18.0	22	0
Sept. 29	@DET	16	112	7.0	48	1	2	7	3.5	14	0
Oct. 6	IND	19	112	5.9	16	0	5	47	9.4	17	0
Oct. 13	HOU	20	82	4.1	27	1	6	41	6.8	11	0
Oct. 17	@DEN	19	70	3.7	12	0	3	31	10.3	17	1
Oct. 27	GB	21	112	5.3	32	0	0	0	0.0	0	0
Nov. 3	MIN	20	74	3.7	24	0	4	35	8.8	10	0
Nov. 10	@TEN	10	29	2.9	10	0	1	8	8.0	8	0
Nov. 18	@LAC	7	29	4.1	8	1	4	28	7.0	16	0
Dec. 1	OAK	5	10	2.0	6	1	3	20	6.7	9	0
Dec. 8	@NE	11	39	3.6	13	0	1	4	4.0	4	0
Dec. 15	DEN	6	16	2.7	10	0	0	0	0.0	0	0
Dec. 22	@CHI					Inactive					
Dec. 29	LAC	0	0	0.0	0	0	0	0	0.0	0	0
TOTALS		34	271	8.0	17	1	101	465	4.6	39	4
PLAYOFF	S										
DATE	OPP	ATT	YDS	AVG	LG	TD	NO	YDS	AVG	LG	TD
Jan. 12	HOU	0	0	0.0	0	0	0	0	0.0	0	0
Jan. 19	TEN					Inactive					
Feb. 2	SF					Inactive					
TOTALS		0	0	0.0	0	0	0	0	0.0	0	0

2018 (1	W/BUFFA	ALO)		RUSHING	G			RECEIVING						
DATE	OPP	ATT	YDS	AVG	LG	TD	NO	YDS	AVG	LG	TD			
Sept. 9	@BAL	7	22	3.1	12	0	1	-1	-1.0	-1	0			
Sept. 16	LAC	9	39	4.3	27	0	4	29	7.3	9	0			
Sept. 23	@MIN					Inactive								
Sept. 30	@GB	5	24	4.8	11	0	3	13	4.3	7	0			
Oct. 7	TEN	24	85	3.5	16	0	2	23	11.5	13	0			
Oct. 14	@HOU	16	73	4.6	14	0	3	21	7.0	22	0			
Oct. 21	@IND	2	1	0.5	1	0	0	0	0.0	0	0			
Oct. 29	NE	12	13	1.1	12	0	6	82	13.7	24	0			
Nov. 4	CHI	10	10	1.0	4	0	4	19	4.8	8	0			
Nov. 11	@NYJ	26	113	4.4	28	2	1	5	5.0	5	0			
Nov. 25	JAC	17	46	2.7	7	0	1	7	7.0	7	0			
Dec. 2	@MIA	15	52	3.5	18	0	4	12	3.0	11	0			
Dec. 9	ИYJ	2	1	0.5	1	0	0	0	0.0	0	0			
Dec. 16	DET					Inactive								
Dec. 23	@NE	6	9	1.5	5	0	3	10	3.3	7	0			
Dec. 30	MIA	10	26	2.6	9	1	2	18	9.0	9	0			
TOTALS		161	514	3.2	28	3	34	238	7.0	24	0			

2017 (v	V/BUFFA	LO)		RUSHING	G			R	ECEIVIN	G	
DATE	OPP	ATT	YDS	AVG	LG	TD	NO	YDS	AVG	LG	TD
Sept. 10	NYJ	22	110	5.0	27	0	5	49	9.8	21	0
Sept. 17	@CAR	12	9	8.0	6	0	6	34	5.7	11	0
Sept. 24	DEN	14	21	1.5	7	0	7	48	6.9	15	0
Oct. 1	@ATL	20	76	3.8	8	0	3	32	10.7	17	0
Oct. 8	@CIN	19	63	3.3	14	0	6	26	4.3	7	0
Oct. 22	TB	23	91	4.0	23	2	5	31	6.2	12	0
Oct. 29	OAK	27	151	5.6	48	1	6	22	3.7	12	0
Nov. 2	@NYJ	12	25	2.1	13	0	0	0	0.0	0	0
Nov. 12	NO	8	49	6.1	36	0	3	11	3.7	6	0
Nov. 19	@LAC	13	114	8.8	37	1	1	12	12.0	12	1
Nov. 26	@KC	22	49	2.2	14	0	4	30	7.5	24	0
Dec. 3	NE	15	93	6.2	18	0	2	9	4.5	6	0
Dec. 10	IND	32	156	4.9	25	1	0	0	0.0	0	0
Dec. 17	MIA	20	50	2.5	14	1	4	46	11.5	16	1
Dec. 24	@NE	17	71	4.2	18	0	5	76	15.2	39	0
Dec. 31	@MIA	11	10	0.9	5	0	2	22	11.0	18	0
TOTALS		287	1,138	3.9	48	6	59	448	7.6	39	2
PLAYOFF											
DATE	OPP	ATT	YDS	AVG	LG	TD	NO	YDS	AVG	LG	TD
Jan. 7	@JAC	6	44	7.3	16	0	19	75	3.9	25	0
TOTALS		6	44	7.3	16	0	19	75	3.9	25	0

2016 (v	N/BUFFA	ALO)		RUSHING	G			R	ECEIVIN	G	
DATE	OPP	ATT	YDS	AVG	LG	TD	NO	YDS	AVG	LG	TD
Sept. 11	@BAL	16	58	3.6	16	1	4	12	3.0	5	0
Sept. 15	NYJ	15	59	3.9	24	0	4	31	7.8	10	0
Sept. 25	ARI	17	110	6.5	24	2	3	6	2.0	3	0
Oct. 2	@NE	19	70	3.7	9	0	6	38	6.3	13	1
Oct. 9	@LAR	18	150	8.3	53	0	2	8	4.0	5	0
Oct. 16	SF	19	140	7.4	38	3	1	2	2.0	2	0
Oct. 23	@MIA	8	11	1.4	4	0	0	0	0.0	0	0
Oct. 30	NE					Inactive					
Nov. 7	@SEA	21	85	4.1	15	0	4	35	8.8	15	0
Nov. 20	@CIN	5	33	6.6	21	1	2	12	6.0	8	0
Nov. 27	JAC	19	103	5.4	75	2	2	31	15.5	25	0
Dec. 4	@OAK	17	130	7.7	54	0	7	61	8.7	16	0
Dec. 11	PIT	12	27	2.3	9	1	6	81	13.5	41	0
Dec. 18	CLE	19	153	8.1	24	2	3	16	5.3	14	0
Dec. 24	MIA	24	128	5.3	19	1	5	17	3.4	7	0
Jan. 1	@NYJ	5	10	2.0	4	0	1	6	6.0	6	0
TOTALS		234	1,267	5.4	75	13	50	356	7.1	41	1

2015 (\	N/BUFFA	LO)		RUSHING	g			R	ECEIVIN	G	
DATE	OPP	ATT	YDS	AVG	LG	TD	NO	YDS	AVG	LG	TD
Sept. 13	IND	17	41	2.4	16	0	3	46	15.3	22	0
Sept. 20	NE	15	89	5.9	18	0	3	27	9.0	11	0
Sept. 27	@MIA	11	16	1.5	9	0	1	10	10.0	10	1
Oct. 4	NYG					Inactive					
Oct. 11	@TEN					Inactive					
Oct. 18	CIN	17	90	5.3	33	1	2	4	2.0	3	0
Oct. 25	@JAC	18	68	3.8	17	0	2	36	18.0	22	0
Nov. 8	MIA	16	112	7.0	48	1	2	7	3.5	14	0
Nov. 12	@NYJ	19	112	5.9	16	0	5	47	9.4	17	0
Nov. 23	@NE	20	82	4.1	27	1	6	41	6.8	11	0
Nov. 29	@KC	19	70	3.7	12	0	3	31	10.3	17	1
Dec. 6	HOU	21	112	5.3	32	0	0	0	0.0	0	0
Dec. 13	@PHI	20	74	3.7	24	0	4	35	8.8	10	0
Dec. 20	@WAS	10	29	2.9	10	0	1	8	8.0	8	0
Dec. 27	DAL					Inactive					
Jan. 3	NYJ					Inactive					
TOTALS		32	292	9.1	22	2	203	895	4.4	48	3

2014 (\	N/PHILA	DELPH	IA)	RUSHING	à		RECEIVING						
DATE	OPP	ATT	YDS	AVG	LG	TD	NO	YDS	AVG	LG	TD		
Sept. 7	JAC	21	74	3.5	19	0	6	41	6.8	12	0		
Sept. 15	@IND	19	79	4.2	21	1	4	23	5.8	12	0		
Sept. 21	WAS	19	22	1.2	9	0	0	0	0.0	0	0		
Sept. 28	@SF	10	17	1.7	5	0	0	0	0.0	0	0		
Oct. 5	STL	24	81	3.4	19	0	4	5	1.3	7	0		
Oct. 12	NYG	22	149	6.8	28	0	2	5	2.5	3	0		
Oct. 26	@ARI	20	83	4.2	13	0	3	14	4.7	8	0		
Nov. 2	@HOU	24	117	4.9	26	0	1	6	6.0	6	0		
Nov. 10	CAR	12	19	1.6	6	1	1	-2	-2.0	-2	0		
Nov. 16	@GB	23	88	3.8	13	0	1	18	18.0	18	0		
Nov. 23	TEN	21	130	6.2	53	1	1	1	1.0	1	0		
Nov. 27	@DAL	25	159	6.4	38	1	0	0	0.0	0	0		
Dec. 7	SEA	17	50	2.9	10	0	0	0	0.0	0	0		
Dec. 14	DAL	16	64	4.0	14	0	1	1	1.0	1	0		
Dec. 20	@WAS	22	88	4.0	22	1	3	28	9.3	18	0		
Dec. 28	@NYG	17	99	5.8	23	0	1	15	15.0	15	0		
TOTALS		312	1,319	4.2	53	5	28	155	5.5	18	0		

2013 (v	V/PHILA	DELPH	IA)	RUSHING	3			R	ECEIVIN	G	
DATE	OPP	ATT	YDS	AVG	LG	TD	NO	YDS	AVG	LG	TD
Sept. 9	@WAS	31	184	5.9	34	1	1	5	5.0	5	0
Sept. 15	SD	11	53	4.8	17	0	5	114	22.8	70	0
Sept. 19	KC	20	158	7.9	41	1	0	0	0.0	0	0
Sept. 29	@DEN	16	73	4.6	15	0	1	21	21.0	21	0
Oct. 6	@NYG	20	46	2.3	17	1	6	46	7.7	12	0
Oct. 13	@TB	25	116	4.6	19	0	2	55	27.5	44	0
Oct. 20	DAL	18	55	3.1	10	0	6	26	4.3	12	0
Oct. 27	NYG	15	48	3.2	9	0	4	17	4.3	7	0
Nov. 3	@OAK	12	44	3.7	17	0	4	36	9.0	25	1
Nov. 10	@GB	25	155	6.2	30	0	1	6	6.0	6	0
Nov. 17	WAS	20	77	3.9	16	2	4	73	18.3	49	0
Dec. 1	ARI	19	79	4.2	19	0	5	36	7.2	19	0
Dec. 8	DET	29	217	7.5	57	2	1	4	4.0	4	0
Dec. 15	@MIN	8	38	4.8	16	0	5	68	13.6	24	0
Dec. 22	CHI	18	133	7.4	19	2	6	29	4.8	16	0
Dec. 29	@DAL	27	131	4.9	20	0	1	3	3.0	3	1
TOTALS		314	1,607	5.1	57	9	52	539	10.4	49	2
PLAYOFF:	S										
DATE	OPP	ATT	YDS	AVG	LG	TD	NO	YDS	AVG	LG	TD
Jan. 4	NO	21	77	3.7	11	1	4	15	3.8	7	0
TOTALS		21	77	3.7	11	1	4	15	3.8	7	0

2012 (1	N/PHILA	DELPH	IA)	RUSHING	ì			R	ECEIVIN	G	
DATE	OPP	ATT	YDS	AVG	LG	TD	NO	YDS	AVG	LG	TD
Sept. 9	@CLE	20	110	5.5	22	0	6	26	4.3	10	0
Sept. 16	BAL	25	81	3.2	20	1	2	8	4.0	5	0
Sept. 23	@ARI	13	70	5.4	14	0	3	8	2.7	5	0
Sept. 30	NYG	23	123	5.4	34	0	3	17	5.7	12	0
Oct. 7	@PIT	16	53	3.3	10	0	4	27	6.8	15	1
Oct. 14	DET	14	22	1.6	11	0	7	26	3.7	17	1
Oct. 28	ATL	16	45	2.8	10	1	3	22	7.3	11	1
Nov. 5	@NO	19	119	6.3	34	0	2	14	7.0	14	0
Nov. 11	DAL	16	82	5.1	23	0	4	20	5.0	12	0
Nov. 18	@WAS	15	45	3.0	9	0	6	67	11.2	25	0
Nov. 26	CAR					Inactive					
Dec. 2	@DAL					Inactive					
Dec. 9	@TB					Inactive					
Dec. 13	CIN					Inactive					
Dec. 23	WAS	13	45	3.5	8	0	9	77	8.6	21	0
Dec. 30	@NYG	10	45	4.5	14	0	5	61	12.2	36	0
TOTALS		200	840	4.2	34	2	54	373	6.9	36	3

2011 (v	V/PHILAD	DELPH	IA)	RUSHING	G			R	ECEIVIN	G	
DATE	OPP	ATT	YDS	AVG	LG	TD	NO	YDS	AVG	LG	TD
Sept. 11	@STL	15	122	8.1	49	1	2	15	7.5	8	1
Sept. 18	@ATL	18	95	5.3	23	2	4	21	5.3	10	0
Sept. 25	NYG	24	128	5.3	21	1	3	13	4.3	9	0
Oct. 2	SF	9	18	2.0	5	0	6	34	5.7	15	1
Oct. 9	@BUF	11	80	7.3	32	1	4	27	6.8	16	0
Oct. 16	@WAS	28	126	4.5	21	1	2	13	6.5	10	0
Oct. 30	DAL	30	185	6.2	34	2	2	15	7.5	16	0
Nov. 7	CHI	16	71	4.4	33	1	5	46	9.2	13	0
Nov. 13	ARI	14	81	5.8	29	1	3	12	4.0	9	0
Nov. 20	@NYG	23	113	4.9	60	0	3	2	0.7	3	0
Nov. 27	NE	10	31	3.1	22	1	4	30	7.5	11	0
Dec. 1	@SEA	17	84	4.9	20	1	4	49	12.3	24	1
Dec. 11	@MIA	27	38	1.4	11	2	3	33	11.0	26	0
Dec. 18	NYJ	18	102	5.7	33	3	2	-5	-2.5	1	0
Dec. 24	@DAL	13	35	2.7	11	0	1	10	10.0	10	0
Jan. 1	WAS					Inactive					
TOTALS		273	1,309	4.8	60	17	48	315	6.6	26	2

2010 (v				RUSHING	-				ECEIVIN		
DATE	OPP	ATT	YDS	AVG	LG	TD	NO	YDS	AVG	LG	TD
Sept. 12	GB	7	35	5.0	12	1	5	47	9.4	27	0
Sept. 19	@DET	16	120	7.5	46	3	4	8	2.0	8	0
Sept. 26	@JAC	11	54	4.9	18	0	2	7	3.5	5	0
Oct. 3	WAS	16	64	4.0	12	0	12	110	9.2	31	0
Oct. 10	@SF	18	92	5.1	29	1	5	46	9.2	17	0
Oct. 17	ATL	21	64	3.1	9	0	4	21	5.3	13	0
Oct. 24	@TEN	16	48	3.0	8	0	6	54	9.0	11	0
Nov. 7	IND	16	95	5.9	62	0	3	8	2.7	5	0
Nov. 15	@WAS	11	43	3.9	9	0	5	51	10.2	27	1
Nov. 21	NYG	14	111	7.9	50	1	5	29	5.8	17	0
Nov. 28	@CHI	10	53	5.3	18	0	8	67	8.4	21	0
Dec. 2	HOU	12	44	3.7	13	1	8	86	10.8	40	1
Dec. 12	@DAL	16	149	9.3	56	0	3	4	1.3	6	0
Dec. 19	@NYG	10	64	6.4	20	0	4	13	3.3	5	0
Dec. 28	MIN	13	44	3.4	10	0	4	41	10.3	28	0
Jan. 2	DAL					Inactive					
TOTALS		207	1,080	5.2	62	7	78	592	7.6	40	2
PLAYOFF:	S										
DATE	OPP	ATT	YDS	AVG	LG	TD	NO	YDS	AVG	LG	TD
Jan. 9	GB	12	46	3.8	9	0	4	36	9.0	16	0
TOTALS		12	46	3.8	9	0	4	36	9.0	16	0

2009 (W/PHILA	DELPH	IIA) I	RUSHING	3			R	ECEIVIN	G	
DATE	OPP	ATT	YDS	AVG	LG	TD	NO	YDS	AVG	LG	TD
Sept. 13	@CAR	9	46	5.1	11	0	1	1	1.0	1	0
Sept. 20	NO	5	18	3.6	11	0	4	37	9.3	19	0
Sept. 27	KC	20	84	4.2	15	1	1	9	9.0	9	0
Oct. 11	TB	6	14	2.3	9	0	2	15	7.5	10	0
Oct. 18	@OAK	5	13	2.6	8	0	0	0	0.0	0	0
Oct. 26	@WAS	14	37	2.6	11	0	5	30	6.0	15	0
Nov. 1	NYG	11	82	7.5	66	1	2	10	5.0	16	0
Nov. 8	DAL	13	54	4.2	17	0	5	61	12.2	45	0
Nov. 15	@SD	3	5	1.7	5	0	3	18	6.0	8	0
Nov. 22	@CHI	20	99	5.0	17	1	0	0	0.0	0	0
Nov. 29	WAS	17	76	4.5	19	0	4	25	6.3	8	0
Dec. 6	@ATL	6	2	0.3	4	0	3	24	8.0	14	0
Dec. 13	@NYG	10	28	2.8	11	0	4	26	6.5	10	0
Dec. 20	SF	9	48	5.3	8	1	3	8	2.7	11	0
Dec. 27	DEN	6	27	4.5	11	0	1	39	39.0	39	0
Jan. 3	@DAL	1	4	4.0	4	0	2	5	2.5	9	0
TOTALS		207	1,080	5.2	62	7	78	592	7.6	40	2
PLAYOFF	S										
DATE	OPP	ATT	YDS	AVG	LG	TD	NO	YDS	AVG	LG	TD
Jan. 9	@DAL	5	24	4.8	14	0	1	9	9.0	9	0
TOTALS		5	24	4.8	14	0	1	9	9.0	9	0



X Joined Tampa Bay on October 20, 2020 in a trade with the New York Giants.

ORIGINALLY ENTERED NFL:

X Originally entered the NFL as a college free agent with the Pittsburgh Steelers on April 27, 2009.

CAREER HIGHLIGHTS:

- X Played with the Pittsburgh Steelers (2009-15) and New York Jets (2016-20) before joining the Buccaneers.
- X Has played in 145 career regular season games, with 90 starts, totaling 253 tackles (41 for loss), 12.5 sacks, three forced fumbles, two fumble recoveries and two passes defensed.
- X Has started two-of-four postseason contests he has played in, recording eight tackles (one for loss).
- X In his career, has been a part defenses that have finished in the top 10 in rushing average against six different times.
- X During his time with the Jets, New York allowed the second-lowest rushing average in the league (3.95).
- X While a member of the Steelers defense, Pittsburgh led the league in rushing yards allowed per game (92.9) and ranked fourth in yards allowed per carry (3.88).
- X Selected by teammates for the Dnnis Byrd Most Inspirational Player Award from 2017-19 (co-winner in 2017), becoming the first three-time recipient of the award in Jets history.
- X Posted a single-game career high of 2.0 sacks against Cincinnati (9/11/16).



- X Recorded a career-high six tackles twice: at Baltimore (9/11/14) and vs. Tennessee (9/8/13).
- X Tallied first career forced fumble vs. Philadelphia (10/7/12).
- X Registered first career fumble recovery at Tennessee (9/19/10).

2020 HIGHLIGHTS:

- X Spent the first six weeks of the season with the New York Jets before joining Tampa Bay in a trade.
- X Made Buccaneers debut at Las Vegas (10/25), recording five tackles and helping limit the Raiders to 76 rushing yards on 24 carries (3.2 avg.).

- X Started all 16 games, recording 38 tackles, including 10 for loss, 2.5 sacks, seven quarterback hits and one fumble recovery.
- X His 10 tackles for loss were tied for the ninth-most in the NFL among interior defensive linemen.
- X Helped anchor a defense that ranked second in the league in rush yards allowed pre game (86.9) and yards allowed per rush (3.34).
- X Recovered a fumble in the season opener against Buffalo (9/8).
- X Posted a season-high two tackles for loss at New England (9/22).
- X Notched first sack of the season at Philadelphia (10/6).
- X Registered a half sack and three tackles in a win over the New York Giants (11/10).
- X Recorded a sack at Cincinnati (12/1).
- X Matched season high with two tackles for loss in Week 17 at Buffalo (12/29).

MCLENDON'S CAREER STATISTICS

Tackles																		ST	
				Ta	ackle	s				INT				Fo	ımb	les	T	ack	les
Year	Team	GP	GS	Т	S	Α	Sk	Yds	No	Yds	Lg	TD	PD	FF	FR	Yds	Т	S	Α
2010	Pittsburgh	7	0	2	2	0	0.0	0.0	0	0	0	0	0	0	1	0	0	0	0
2011	Pittsburgh	14	1	13	9	4	1.0	5.5	0	0	0	0	0	0	0	0	0	0	0
2012	Pittsburgh	16	0	7	4	3	2.0	7.5	0	0	0	0	0	1	0	0	0	0	0
2013	Pittsburgh	14	10	33	20	13	0.0	0.0	0	0	0	0	0	1	0	0	0	0	0
2014	Pittsburgh	12	11	21	12	9	1.0	7.0	0	0	0	0	0	0	0	0	0	0	0
2015	Pittsburgh	16	9	14	11	3	1.0	9.0	0	0	0	0	1	0	0	0	0	0	0
2016	N.Y. Jets	11	9	28	20	8	3.5	16.5	0	0	0	0	0	1	0	0	0	0	0
2017	N.Y. Jets	16	14	46	30	16	1.5	7.5	0	0	0	0	0	0	0	0	0	0	0
2018	N.Y. Jets	16	14	34	21	13	0.0	0.0	0	0	0	0	1	0	0	0	0	0	0
2019	N.Y. Jets	16	16	36	21	15	2.5	23.0	0	0	0	0	0	0	1	0	0	0	0
2020	N.Y. Jets	7	6	19	12	7	0.0	0.0	0	0	0	0	0	0	0	0	0	0	0
NFL To	otals	145	90	253	162	91	12.5	76.0	0	0	0	0	2	3	2	0	0	0	0
PLAY	OFFS																	ST	

																		٠.	
	Tackles									INT				F	umb	les	T	ack	des
Year	Team	GP	GS	Т	S	Α	Sk	Yds	No	Yds	Lg	TD	PD	FF	FR	Yds	<u>T</u>	<u>s</u>	Α
2011	Pittsburgh	1	0	3	2	1	0	0	0	0	0	0	0	0	0	0	0	0	0
2014	Pittsburgh	1	1	1	0	1	0	0	0	0	0	0	0	0	0	0	0	0	0
2015	Pittsburgh	2	1	4	4	0	0	0	0	0	0	0	0	0	0	0	0	0	0
Posts	season	4	2	8	6	2	0	0	0	0	0	0	0	0	0	0	0	0	0

SINGLE-GAME HIGHS

Tackles: 6, twice, last at Baltimore, 9/11/14 (w/Pittsburgh)
Sacks: 2.0, vs. Cincinnati, 9/11/16 (w/N.Y. Jets)
Forced Fumbles: 1, three times, last at Miami, 11/6/16 (w/N.Y. Jets)
Fumble Recoveries: 1, twice, last vs. Buffalo, 9/8/19 (w/N.Y. Jets)

MCLENDON'S GAME-BY-GAME STATISTICS

2020																	ST	
			CKL						ΓERC			_		JMB			CKL	
DATE	OPP	<u>T</u>	<u>s</u>	<u>A</u>	TFL	SK YDS	QH	NO	YDS	LG	TD	PD	FF	FR	YDS	<u>T</u>	<u>s</u>	<u>A</u>
Sept. 13	@BUF*	1	1	0	0	0.0 0.0	0	0	0	0	0	0	0	0	0	0	0	0
Sept. 20	SF*	4	2	2	0	0.0 0.0	0	0	0	0	0	0	0	0	0	0	0	0
Sept. 27	@IND*	3	3	0	0	0.0 0.0	0	0	0	0	0	0	0	0	0	0	0	0
Oct. 1	DEN*	2	1	1	0	0.0 0.0	0	0	0	0	0	0	0	0	0	0	0	0
Oct. 8	ARI*	0	0	0	0	0.0 0.0	0	0	0	0	0	0	0	0	0	0	0	0
Oct. 18	@MIA*	4	1	3	0	0.0 0.0	0	0	0	0	0	0	0	0	0	0	0	0
Oct. 25	@LV	5	4	1	1	0.0 0.0	0	0	0	0	0	0	0	0	0	0	0	0
Nov. 2	@NYG																	
Nov. 8	NO																	
Nov. 15	@CAR																	
Nov. 23	LAR																	
Nov. 29	KC																	
Dec. 13	MIN																	
Dec. 20	@ATL																	
Dec. 27	@DET																	
Jan. 3	ATL																	
TOTALS		19	12	7	0	0.0 0.0	0	0	0	0	0	0	0	0	0	0	0	0
*Games playe	ed with N.Y.	Jets																

2019 (W/N.Y	JET:	S)												ST				
			CKI	.ES					IN.	TERC	EPT	ION	S	FU	JMB	LES	TA	CKL	.ES
DATE	OPP	<u>T</u>	S	Α	TFL	SK	YDS	QH	NO	YDS	LG	TD	PD	FF	FR	YDS	T	S	<u>A</u>
Sept. 8	BUF	1	0	1	0	0	0	0	0	0	0	0	0	0	1	0	0	0	0
Sept. 16	CLE	5	1	4	0	0	0	0	0	0	0	0	0	0	0	0	0	0	0
Sept. 22	@NE	2	2	0	2	0	0	1	0	0	0	0	0	0	0	0	0	0	0
Oct. 6	@PHI	3	2	1	1	1	8	1	0	0	0	0	0	0	0	0	0	0	0
Oct. 13	DAL	1	1	0	0	0	0	0	0	0	0	0	0	0	0	0	0	0	0
Oct. 21	NE	2	1	1	1	0	0	0	0	0	0	0	0	0	0	0	0	0	0
Oct. 27	@JAC	0	0	0	0	0	0	1	0	0	0	0	0	0	0	0	0	0	0
Nov. 3	@MIA	2	2	0	1	0	0	1	0	0	0	0	0	0	0	0	0	0	0
Nov. 10	NYG	3	2	1	0	0.5	5	1	0	0	0	0	0	0	0	0	0	0	0
Nov. 17	@WAS	1	1	0	0	0	0	0	0	0	0	0	0	0	0	0	0	0	0
Nov. 24	OAK	1	1	0	1	0	0	0	0	0	0	0	0	0	0	0	0	0	0
Dec. 1	@CIN	3	1	2	1	1	10	1	0	0	0	0	0	0	0	0	0	0	0
Dec. 8	MIA	3	2	1	1	0	0	1	0	0	0	0	0	0	0	0	0	0	0
Dec. 12	@BAL	4	2	2	0	0	0	0	0	0	0	0	0	0	0	0	0	0	0
Dec. 22	PIT	3	1	2	0	0	0	0	0	0	0	0	0	0	0	0	0	0	0
Dec. 29	@BUF	2	2	0	2	0	0	0	0	0	0	0	0	0	0	0	0	0	0
TOTALS		36	21	15	10	2.5	23	7	0	0	0	0	0	0	1	0	0	0	0

2018 (W/N.Y.	JET:	S)												ST				`
				LES					IN1	ΓERC	EPT	ION	3	FU	JMBI	LES	TA	CKL	.ES
DATE	OPP	Т	S	Α	TFL	SK	YDS	QH	NO	YDS	LG	TD	PD	FF	FR	YDS	Т	S	Α
Sept. 10	@DET	3	1	2	0	0	0	0	0	0	0	0	0	0	0	0	0	0	0
Sept. 16	MIA	3	2	1	1	0	0	0	0	0	0	0	0	0	0	0	0	0	0
Sept. 20	@CLE	2	0	2	0	0	0	0	0	0	0	0	1	0	0	0	0	0	0
Sept. 30	@JAC	2	2	0	0	0	0	0	0	0	0	0	0	0	0	0	0	0	0
Oct. 7	DEN	2	2	0	0	0	0	0	0	0	0	0	0	0	0	0	0	0	0
Oct. 14	IND	2	2	0	1	0	0	0	0	0	0	0	0	0	0	0	0	0	0
Oct. 21	MIN	3	1	2	0	0	0	0	0	0	0	0	0	0	0	0	0	0	0
Oct. 28	@CHI	1	0	1	0	0	0	0	0	0	0	0	0	0	0	0	0	0	0
Nov. 4	@MIA	2	2	0	0	0	0	0	0	0	0	0	0	0	0	0	0	0	0
Nov. 11	BUF	2	1	1	0	0	0	0	0	0	0	0	0	0	0	0	0	0	0
Nov. 25	NE	3	3	0	0	0	0	0	0	0	0	0	0	0	0	0	0	0	0
Dec. 2	@TEN	0	0	0	0	0	0	0	0	0	0	0	0	0	0	0	0	0	0
Dec. 9	@BUF	3	1	2	0	0	0	0	0	0	0	0	0	0	0	0	0	0	0
Dec. 15	HOU	4	3	1	1	0	0	0	0	0	0	0	0	0	0	0	0	0	0
Dec. 23	GB	1	0	1	0	0	0	0	0	0	0	0	0	0	0	0	0	0	0
Dec. 30	@NE	1	1	0	1	0	0	1	0	0	0	0	0	0	0	0	0	0	0
TOTALS		34	21	13	4	0	0	1	0	0	0	0	1	0	0	0	0	0	0

2017 (W/N.Y. J	ETS	S)															ST	
			CKL	.ES					IN.	TERC	EPT	ION	S	FU	JMB	LES	TA	CKL	.ES
DATE	OPP	T	S	Α	TFL	SK	YDS	QH	NO	YDS	LG	TD	PD	FF	FR	YDS	T_	S	Α
Sept. 10	@BUF	4	1	3	0	0	0	0	0	0	0	0	0	0	0	0	0	0	0
Sept. 17	@OAK	1	1	0	1	0	0	0	0	0	0	0	0	0	0	0	0	0	0
Sept. 24	MIA	1	1	0	1	0	0	0	0	0	0	0	0	0	0	0	0	0	0
Oct. 1	JAC	2	2	0	0	0	0	0	0	0	0	0	0	0	0	0	0	0	0
Oct. 8	@CLE	4	3	1	0	0	0	0	0	0	0	0	0	0	0	0	0	0	0
Oct. 15	NE	3	1	2	0	0	0	0	0	0	0	0	0	0	0	0	0	0	0
Oct. 22	@MIA	2	2	0	2	0	0	0	0	0	0	0	0	0	0	0	0	0	0
Oct. 29	ATL	5	4	1	1	0	0	0	0	0	0	0	0	0	0	0	0	0	0
Nov. 2	BUF	3	1	2	0	0.5	4.5	1	0	0	0	0	0	0	0	0	0	0	0
Nov. 12	@TB	5	3	2	0	0	0	0	0	0	0	0	0	0	0	0	0	0	0
Nov. 26	CAR	1	1	0	1	1	3	1	0	0	0	0	0	0	0	0	0	0	0
Dec. 3	KC	0	0	0	0	0	0	0	0	0	0	0	0	0	0	0	0	0	0
Dec. 11	@DEN	5	4	1	1	0	0	1	0	0	0	0	0	0	0	0	0	0	0
Dec. 17	@NO	3	3	0	0	0	0	0	0	0	0	0	0	0	0	0	0	0	0
Dec. 24	LAC	4	2	2	0	0	0	0	0	0	0	0	0	0	0	0	0	0	0
Dec. 31	@NE	3	1	2	0	0	0	0	0	0	0	0	0	0	0	0	0	0	0
TOTALS		46	30	16	7	1.5	7.5	3	0	0	0	0	0	0	0	0	0	0	0

2016 (W/N.Y.	JET	S)															ST	`
			CKI	LES					IN.	TERC	EPT	ION	S	FU	JMB	LES	TA	CKL	.ES
DATE	OPP	<u>T</u>	s	Α	TFL	SK	YDS	QH	NO	YDS	LG	TD	PD	FF	FR	YDS		S	<u>A</u>
Sept. 11	CIN	5	5	0	3	2	14	2	0	0	0	0	0	0	0	0	0	0	0
Sept. 15	@BUF	0	0	0	0	0	0	0	0	0	0	0	0	0	0	0	0	0	0
Sept. 25	@KC	3	3	0	0	0	0	0	0	0	0	0	0	0	0	0	0	0	0
Oct. 2	SEA	3	1	2	1	0	0	1	0	0	0	0	0	0	0	0	0	0	0
Oct. 9	@PIT	3	2	1	0	0	0	0	0	0	0	0	0	0	0	0	0	0	0
Oct. 17	@ARI	3	2	1	0	0	0	0	0	0	0	0	0	0	0	0	0	0	0
Oct. 23	BAL	2	1	1	0	0	0	0	0	0	0	0	0	0	0	0	0	0	0
Oct. 30	@CLE	0	0	0	0	0	0	1	0	0	0	0	0	0	0	0	0	0	0
Nov. 6	@MIA	4	3	1	1	0	0	0	0	0	0	0	0	1	0	0	0	0	0
Nov. 13	LAR	4	3	1	2	1.5	2.5	2	0	0	0	0	0	0	0	0	0	0	0
Nov. 27	NE	1	0	1	0	0	0	0	0	0	0	0	0	0	0	0	0	0	0
Dec. 5	IND							Inju	ured F	Reserv	/e								
Dec. 11	@SF							Inju	ured F	Reserv	/e								
Dec. 17	MIA							Inju	ured F	Reserv	/e								
Dec. 24	@NE							Inju	ured F	Reserv	/e								
Jan. 1	BUF							Inju	ured F	Reserv	/e								
TOTALS		28	20	8	7	3.5	16.5	6	0	0	0	0	0	1	0	0	0	0	0

/																			•
2015 (W/PITT	SBI	URG	iH)														ST	
			CKL						IN'	TERC	EPT	IONS	3	FU	JMB	LES	TA	CKL	ES
DATE	OPP	Т	s	Α	TFL	SK	YDS	QH	NO	YDS	LG	TD	PD	FF	FR	YDS	Т	S	A
Sept. 10	@NE	2	1	1	0	0	0	1	0	0	0	0	0	0	0	0	0	0	0
Sept. 20	SF	1	1	0	0	0	0	0	0	0	0	0	0	0	0	0	0	0	0
Sept. 27	@STL	2	2	0	0	0	0	0	0	0	0	0	0	0	0	0	0	0	0
Oct. 1	BAL	0	0	0	0	0	0	0	0	0	0	0	0	0	0	0	0	0	0
Oct. 12	@SD	0	0	0	0	0	0	0	0	0	0	0	0	0	0	0	0	0	0
Oct. 18	ARI	0	0	0	0	0	0	0	0	0	0	0	0	0	0	0	0	0	0
Oct. 25	@KC	1	1	0	0	0	0	0	0	0	0	0	0	0	0	0	0	0	0
Nov. 1	CIN	2	2	0	1	1	9	1	0	0	0	0	0	0	0	0	0	0	0
Nov. 8	OAK	0	0	0	0	0	0	0	0	0	0	0	0	0	0	0	0	0	0
Nov. 15	CLE	1	1	0	1	0	0	0	0	0	0	0	0	0	0	0	0	0	0
Nov. 29	@SEA	2	1	1	0	0	0	0	0	0	0	0	1	0	0	0	0	0	0
Dec. 6	IND	0	0	0	0	0	0	0	0	0	0	0	0	0	0	0	0	0	0
Dec. 13	@CIN	0	0	0	0	0	0	0	0	0	0	0	0	0	0	0	0	0	0
Dec. 20	DEN	1	1	0	1	0	0	0	0	0	0	0	0	0	0	0	0	0	0
Dec. 27	@BAL	1	0	1	0	0	0	0	0	0	0	0	0	0	0	0	0	0	0
Jan. 3	@CLE	1	1	0	1	0	0	0	0	0	0	0	0	0	0	0	0	0	0
TOTALS		14	11	3	4	1	9	2	0	0	0	0	1	0	0	0	0	0	0
PLAYOF																			
Jan. 9	@CIN	1	1	0	1	0.0	0.0	0	0	0	0	0	0	0	0	0	0	0	0
Jan. 17	@DEN	3	3	0	1	0.0	0.0	0	0	0	0	0	0	0	0	0	0	0	0
TOTALS		4	4	0	1	0.0	0.0	0	0	0	0	0	0	0	0	0	0	0	0

2014 (W/PITT	SBI	JRG	iH)														ST	`
	•		CKL						IN	TERC	EPT	ION	s	FU	JMB	LES	TA	СКІ	.ES
DATE	OPP	Т	S	Α	TFL	SK	YDS	QH	NO	YDS	LG	TD	PD	FF	FR	YDS	Т	S	<u>A</u>
Sept. 7	CLE	3	3	0	1	0	0	0	0	0	0	0	0	0	0	0	0	0	0
Sept. 11	@BAL	6	2	4	1	0	0	0	0	0	0	0	0	0	0	0	0	0	0
Sept. 21	@CAR	2	2	0	2	1	7	1	0	0	0	0	0	0	0	0	0	0	0
Sept. 28	TB	3	2	1	0	0	0	0	0	0	0	0	0	0	0	0	0	0	0
Oct. 5	@JAC	0	0	0	0	0	0	0	0	0	0	0	0	0	0	0	0	0	0
Oct. 12	@CLE	0	0	0	0	0	0	0	0	0	0	0	0	0	0	0	0	0	0
Oct. 20	HOU							l l	nactiv	/e									
Oct. 26	IND							I	nactiv	/e									
Nov. 2	BAL	2	1	1	0	0	0	0	0	0	0	0	0	0	0	0	0	0	0
Nov. 9	@NYJ	1	1	0	0	0	0	0	0	0	0	0	0	0	0	0	0	0	0
Nov. 17	@TEN							- I	nactiv	/e									
Nov. 30	NO							- I	nactiv	/e									
Dec. 7	@CIN	1	1	0	0	0	0	0	0	0	0	0	0	0	0	0	0	0	0
Dec. 14	@ATL	0	0	0	0	0	0	0	0	0	0	0	0	0	0	0	0	0	0
Dec. 21	KC	0	0	0	0	0	0	0	0	0	0	0	0	0	0	0	0	0	0
Dec. 28	CIN	3	0	3	0	0	0	0	0	0	0	0	0	0	0	0	0	0	0
TOTALS		21	12	9	4	1	7	1	0	0	0	0	0	0	0	0	0	0	0
PLAYOF	FS																		
Jan. 3	BAL	1	0	1	0	0	0	0	0	0	0	0	0	0	0	0	0	0	0
TOTALS		1	0	1	0	0	0	0	0	0	0	0	0	0	0	0	0	0	0

2013 (W/PITT	SBI	URG	ìH)														ST	`
		TA	CKI	.ES					IN.	TERC	EPT	ION	5	FU	MB	LES	TA	CKL	.ES
DATE	OPP	<u>T</u>	S	Α	TFL	SK	YDS	QH	NO	YDS	LG	TD	PD	FF	FR	YDS		S	<u>A</u>
Sept. 8	TEN	6	2	4	0	0	0	0	0	0	0	0	0	0	0	0	0	0	0
Sept. 16	@CIN	2	0	2	0	0	0	0	0	0	0	0	0	0	0	0	0	0	0
Sept. 22	CHI	5	3	2	0	0	0	0	0	0	0	0	0	0	0	0	0	0	0
Sept. 29	MIN	4	4	0	0	0	0	0	0	0	0	0	0	0	0	0	0	0	0
Oct. 13	@NYJ	0	0	0	0	0	0	0	0	0	0	0	0	0	0	0	0	0	0
Oct. 20	BAL	3	3	0	1	0	0	0	0	0	0	0	0	0	0	0	0	0	0
Oct. 27	@OAK	4	4	0	0	0	0	0	0	0	0	0	0	0	0	0	0	0	0
Nov. 3	@NE	1	0	1	0	0	0	0	0	0	0	0	0	0	0	0	0	0	0
Nov. 10	BUF	1	1	0	0	0	0	0	0	0	0	0	0	0	0	0	0	0	0
Nov. 17	DET	2	2	0	0	0	0	0	0	0	0	0	0	1	0	0	0	0	0
Nov. 24	@CLE	0	0	0	0	0	0	0	0	0	0	0	0	0	0	0	0	0	0
Nov. 28	@BAL																		
Dec. 8	MIA	1	0	1	0	0	0	0	0	0	0	0	0	0	0	0	0	0	0
Dec. 15	CIN																		
Dec. 22	@GB	1	0	1	0	0	0	0	0	0	0	0	0	0	0	0	0	0	0
Dec. 29	CLE	3	1	2	0	0	0	0	0	0	0	0	0	0	0	0	0	0	0
TOTALS		33	20	13	1	0	0	0	0	0	0	0	0	1	0	0	0	0	0

2012 (W/PITT		URG						IN ²	ΓERC	EPT	IONS	8	FL	IMBI	LES	TA	ST CKL	.ES
DATE	OPP	T	S	Α	TFL	SK	YDS	QH	NO	YDS	LG	TD	PD	FF	FR	YDS	Т	S	Α
Sept. 9	@DEN	0	0	0	0	0	0	0	0	0	0	0	0	0	0	0	0	0	0
Sept. 16	NYJ	2	1	1	0	0	0	0	0	0	0	0	0	0	0	0	0	0	0
Sept. 23	@OAK	0	0	0	0	0	0	0	0	0	0	0	0	0	0	0	0	0	0
Oct. 7	PHI	1	1	0	0	1	2	0	0	0	0	0	0	1	0	0	0	0	0
Oct. 11	@TEN	0	0	0	0	0	0	0	0	0	0	0	0	0	0	0	0	0	0
Oct. 21	@CIN	0	0	0	0	0	0	0	0	0	0	0	0	0	0	0	0	0	0
Oct. 28	WAS	0	0	0	0	0	0	0	0	0	0	0	0	0	0	0	0	0	0
Nov. 4	@NYG	0	0	0	0	0	0	1	0	0	0	0	0	0	0	0	0	0	0
Nov. 12	KC	0	0	0	0	0	0	0	0	0	0	0	0	0	0	0	0	0	0
Nov. 18	BAL	0	0	0	0	0	0	0	0	0	0	0	0	0	0	0	0	0	0
Nov. 25	@CLE	1	1	0	1	0	0	0	0	0	0	0	0	0	0	0	0	0	0
Dec. 2	@BAL	1	1	0	1	0	0	0	0	0	0	0	0	0	0	0	0	0	0
Dec. 9	SD	0	0	0	0	0	0	0	0	0	0	0	0	0	0	0	0	0	0
Dec. 16	@DAL	0	0	0	0	0	0	0	0	0	0	0	0	0	0	0	0	0	0
Dec. 22	CIN	1	0	1	0	0.5	3.5	1	0	0	0	0	0	0	0	0	0	0	0
Dec. 30	CLE	1	0	1	0	0.5	2	1	0	0	0	0	0	0	0	0	0	0	0
TOTALS		7	4	3	2	2	7.5	3	0	0	0	0	0	1	0	0	0	0	▔

2011 (N/PITTS		IRG CKL						INF	TERC	EDT	ION		=	JMB	I EC	т.	ST CKL	Ee
DATE	OPP	T	S	.ES A	TFL	SK	YDS	ОН		YDS						YDS	T		.ES A
Sept. 11	@BAL							_	l Not I	Play									
Sept. 18 Sept. 25	SEA @IND	1	0	1	0	0.5	3	1	0 l Not l	Ó	0	0	0	0	0	0	0	0	0
Oct. 2	@HOU	0	0	0	0	0	0	0	0	0	0	0	0	0	0	0	0	0	0
Oct. 9	TEN	Ō	Ō	Ō	ō	Ō	ō	Ō	ō	Ō	Ō	Ō	Ō	ō	Ō	ō	ō	ō	ō
Oct. 16	JAC	1	0	1	0	0	0	0	0	0	0	0	0	0	0	0	0	0	0
Oct. 23	@ARI	5	4	1	1	0	0	0	0	0	0	0	0	0	0	0	0	0	0
Oct. 30	NE	0	0	0	0	0	0	0	0	0	0	0	0	0	0	0	0	0	0
Nov. 6	BAL	1	1	0	0	0	0	0	0	0	0	0	0	0	0	0	0	0	0
Nov. 13	@CIN	1	1	0	0	0	0	0	0	0	0	0	0	0	0	0	0	0	0
Nov. 27	@KC	2	2	0	0	0	0	0	0	0	0	0	0	0	0	0	0	0	0
Dec. 4	CIN	0	0	0	0	0	0	0	0	0	0	0	0	0	0	0	0	0	0
Dec. 8	CLE	2	1	1	0	0.5	2.5	1	0	0	0	0	0	0	0	0	0	0	0
Dec. 19	@SF	0	0	0	0	0	0	0	0	0	0	0	0	0	0	0	0	0	0
Dec. 24	STL	0	0	0	0	0	0	0	0	0	0	0	0	0	0	0	0	0	0
Jan. 1	@CLE	0	0	0	0	0	0	0	0	0	0	0	0	0	0	0	0	0	0
TOTALS		13	9	4	1	1	5.5	2	0	0	0	0	0	0	0	0	0	0	0
PLAYOF	FS																		
Jan. 8	@DEN	3	2	1	0	0	0	0	0	0	0	0	0	0	0	0	0	0	0
TOTALS		3	2	1	0	0	0	0	0	0	0	0	0	0	0	0	0	0	0



X Signed to Tampa Bay's practice squad on December 19, 2019. Promoted to the active roster on December 24, 2019.

ORIGINALLY ENTERED NFL:

X Originally entered the NFL college free agent with the Oakland Raiders on May 13, 2016.

CAREER HIGHLIGHTS:

- X Has played in 20 career games, catching six passes for 77 yards and two touchdowns, while also returning 13 punts for 346 yards (26.6 avg.) with one touchdown, along with eight kickoff returns for 169 yards.
- X Had career highs in receptions (four), receiving yards (61) and receiving touchdowns (two) against Houston (12/17/17).
- X Caught first career pass against L.A. Chargers (11/12/17).
- X Returned a punt for a 63-yard touchdown against Cincinnati (11/5/17).
- X Made NFL debut at Indianapolis Colts (10/22/17).
- X Spent the 2016 season on the Oakland Raiders' practice squad.



2020 HIGHLIGHTS:

- X Served as the primary punt returner in Weeks 1-3.
- X Returned three punts for 21 yards (7.0 avg.) at Denver (9/27).
- X Had three punt returns for 27 yards and one kickoff return for 24 yards against L.A. Chargers (10/4).
- X On Thursday Night Football at Chicago (10/8), caught two passes for 22 yards while returning two punts for 20 yards.
- X Returned four punts for 30 yards against Green Bay (10/18).

2019 HIGHLIGHTS:

X Made Buccaneers debut in Week 17 against Atlanta (12/29).

COLLEGE/PERSONAL:

- X Played in 53 games, with 35 starts, totaling 203 receptions for 2,187 yards and 12 touchdowns.
- X Finished his career with second in school history in receptions and fifth in receiving yards.
- X Attended Dorsey High School (Los Angeles, California)

MICKENS' CAREER STATISTICS

				RI	CEIVI	NG			R	USHIN	G		
YEAR	TEAM	GP	GS	NO	YDS	AVG	LG	TD	ATT	YDS	AVG	LG	TD
2017	Jacksonville	10	0	6	77	12.8	41	2	0	0	-	-	
2018	Jacksonville	6	0	0	0	-	-	0	0	0	-	-	0
2020	Tampa Bay	6	0	2	22	11.0	11	0	0	0	-	-	0
NFL Tota	als	22	0	8	99	12.4	41	2	0	0	-	-	<u> </u>

ADDITIONAL STATS

Fumbles-Lost: 5-2 - 1-0 in 2018; 4-2

in 2017


Punt Return TD: 1 - 63-yard TD vs.

CIN, 11/5/17

Misc. Tackles: 1 - 1 in 2017

MICKENS' GAME-BY-GAME STATISTICS

2020			KICKO	FF RET	URNS			P	UNT RE	TURNS	•	
DATE	OPP	NO	YDS	AVG	LG	TD	NO	FC	YDS	AVG	LG	TD
Sept. 13	@NO	0	0	-	-	0	1	4	0	0.0	0	0
Sept. 20	CAR	0	0	-	-	0	1	0	0	0.0	0	0
Sept. 27	@DEN	1	17	17.0	17	0	3	0	21	7.0	13	0
Oct. 4	LAC	1	24	24.0	24	0	3	0	27	9.0	14	0
Oct. 8	@CHI	1	25	25.0	25	0	2	2	20	10.0	12	0
Oct. 18	GB	0	0	-	-	0	4	1	30	7.5	10	0
Oct. 25	@LV	4	98	24.5	34	0	0	3	0	-	-	0
Nov. 2	@NYG											
Nov. 8	NO											
Nov. 15	@CAR											
Nov. 23	LAR											
Nov. 29	KC											
Dec. 13	MIN											
Dec. 20	@ATL											
Dec. 27	@DET											
Jan. 3	ATL											
TOTALS		7	164	23.4	34	0	14	10	98	7.0	14	0




ACQUIRED BY BUCS:

X Selected in the sixth round (208th overall) of the 2019 NFL Draft by the Buccaneers.

CAREER HIGHLIGHTS:

- X Has played in 17 games, with six starts, catching 35 passes for 565 yards (16.1 avg.), with three touchdowns. Also has four rush attempts for 23 yards.
- X Set career highs in receptions (six) and receiving yards (109) at Las Vegas (10/25/20).
- X Caught first career touchdown at Detroit (12/15/19), a 33-yard reception.
- X Recorded first career reception against Carolina (10/13/19).
- X Made first career start at Atlanta (11/24/19).
- X Made NFL debut vs. N.Y. Giants (9/22/19).



- X Has the fifth-highest yards per reception (16.6) among players with at least 20 catches.
- X Had then career highs in receptions (five) and receiving yards (73) at New Orleans (9/13). Also rushed once for six yards.
- X Against Carolina (9/20), caught two passes for 11 yards.
- X Recorded a career-high 83 receiving yards on three receptions (27.7 avg.) at Denver (9/27).
- X Established new career highs in receptions (five) and matched a career best in receiving yards (83) against L.A. Chargers (10/4), with one receiving touchdown.
- X Played in a reserve role at Chicago (10/8).

- X Caught a six-yard pass and drew a 40yard pass interference penalty to help set up a Buccaneers touchdown against Green Bay (10/18).
- X Established new career highs in receptions (six) and receiving yards (109) at Las Vegas (10/25), while adding a touchdown.

- X Inactive against San Francisco (9/8) and at Carolina (9/12).
- X Made NFL debut against N.Y. Giants (9/22).
- X Played in a reserve role at L.A. Rams (9/29).
- X At New Orleans (10/6), had an 18-yard rush.
- X Against Carolina at Tottenham Hotspur Stadium in London (10/13), caught three passes for 39 yards.
- X Played in a reserve role at Tennessee (10/27) and at Seattle (11/3).
- X Caught two passes for 33 yards against Arizona (11/10).
- X Against New Orleans (11/17), had four receptions for 71 yards, including a 48yard reception.
- X Had an eight-yard reception at Atlanta (11/24).
- X Inactive at Jacksonville (12/1) and vs. Indianapolis (12/8), with a hamstring.
- X Returned to action at Detroit (12/15), catching three passes for 49 yards, including a 33-yard touchdown the first of his career before exiting with a hamstring injury.
- X Placed on Injured Reserve on December 17.

COLLEGE:

X Started 34-of-45 career games at Bowling Green (2015-18), catching



215 passes for 2,868 yards for 23 touchdowns.

- X Finished his career tied for the thirdmost receptions in school history, while ranking third in receiving yards.
- X Earned All-MAC honors.
- X Started all 11 games as a senior (2018), recording a career-best 1,148 receiving yards, with a team-leading nine touchdown receptions, earning second-team All-MAC honors.
- X Named third-team All-MAC as a junior in 2017, leading the team in receptions (63) and yards (722) as a junior, to go along with four touchdown receptions.
- X As a sophomore (2016), caught 74 passes for 968 yards and 10 touchdowns, earning first-team All-MAC honors. He tied for 25th in the country in touchdown receptions.
- X Played in the final 10 games of his freshman season (2015), catching seven passes for 29 yards and returning 24 kickoffs for 457 yards.

PERSONAL/COMMUNITY:

- X Attended Barrington High School (Barrington, Illinois), where he was a two-time all-conference and two-time all-area selection.
- X In June 2019, rookies participated in Tampa's Police Department Citizen's Academy and visited MacDill's Air Force Base.

MILLER'S CAREER STATISTICS

				RI	CEIVI	NG			R	USHIN	G		
YEAR	TEAM	GP	GS	NO.	YDS	AVG	LG	TD	ATT	YDS	AVG	LG	TD
2019	Tampa Bay	10	2	13	200	15.4	48	1	2	16	8.0	18	
2020	Tampa Bay	7	4	22	365	16.6	47	2	2	7	3.5	6	0
NFL Tota	als	16	6	35	565	16.1	48	3	4	23	5.8	18	0

SINGLE-GAME HIGHS

Receptions: Six, at Las Vegas, 10/25/20 Receiving Yards: 109, at Las Vegas, 10/25/20 Receiving TD: 1, three, last at Las Vegas, 10/25/20

MILLER'S GAME-BY-GAME STATISTICS

2020			R	ECEIVIN	IG				RUSHING	a	
DATE	OPP	NO	YDS	AVG	LG	TD	ATT	YDS	AVG	LG	TD
Sept. 13	@NO	5	73	14.6	37	0	1	6	6.0	6	0
Sept. 20	CAR	2	11	5.5	6	0	1	1	1.0	1	0
Sept. 27	@DEN	3	83	27.7	47	0	0	0	-	-	0
Oct. 4	LAC	5	83	16.6	44	1	0	0	-	-	0
Oct. 8	@CHI	0	0	-	-	0	0	0	-	-	0
Oct. 18	GB	1	6	6.0	6	0	0	0	-	-	0
Oct. 25	@LV	6	109	18.2	35	1	0	0	-	-	0
Nov. 2	@NYG										
Nov. 8	NO										
Nov. 15	@CAR										
Nov. 23	LAR										
Nov. 29	KC										
Dec. 13	MIN										
Dec. 20	@ATL										
Dec. 27	@DET										
Jan. 3	ATL										
TOTALS		22	365	16.6	47	2	2	7	3.5	6	0

2019			R	ECEIVII	NG				RUSHING	à	
DATE	OPP	NO	YDS	AVG	LG	TD	ATT	YDS	AVG	LG	TD
Sept. 8	SF				Inactive						
Sept. 12	@CAR				Inactive						
Sept. 22	NYG	0	0	-	-	0	0	0	-	-	0
Sept. 29	@LAR	0	0	-	-	0	0	0	-	-	0
Oct. 6	@NO	0	0	-	-	0	1	18	18.0	18	0
Oct. 13	CAR	3	39	13.0	19	0	0	0	-	-	0
Oct. 27	@TEN	0	0	-	-	0	0	0	-	-	0
Nov. 3	@SEA	0	0	-	-	0	0	0	-	-	0
Nov. 10	ARI	2	33	16.5	28	0	0	0	-	-	0
Nov. 17	NO	4	71	17.8	48	0	0	0	-	-	0
Nov. 24	@ATL	1	8	8.0	8	0	1	-2	-2.0	-2	0
Dec. 1	@JAC				Inactive						
Dec. 8	IND				Inactive						
Dec. 15	@DET	3	49	16.3	33t	1	0	0	-	-	0
Dec. 21	HOU			Inju	ired Rese	erve					
Dec. 29	ATL			lnju	ired Rese	erve					
TOTALS		13	200	15.4	48	2	2	16	8.0	18	0



X Signed by Tampa Bay as a free agent on October 23, 2018.

ORIGINALLY ENTERED NFL:

X Originally entered the NFL as a secondround pick (45th overall) of the Arizona Cardinals in the 2013 NFL Draft.

CAREER HIGHLIGHTS:

- X Played for Arizona (2012-13) and the Cincinnati Bengals (2017) before joining Tampa Bay.
- X Has played in 98 career regular season games, with 46 starts, registering 288 tackles (25 for loss), six sacks, six passes defensed, one forced fumble, and one fumble recovery. Has added 10 special teams tackles.
- X Has also played in three postseason games, with two starts, recording eight tackles.
- X Posted a career-high 11 tackles against New Orleans (12/18/16).
- X Notched a career-high 1.5 sacks at San Francisco (10/6/16).
- X Tallied first career sack at Buffalo (9/25/16).
- X Registered first career forced fumble at Seattle (11/15/15).
- X Made first career start at N.Y. Giants (9/14/14), recording five tackles.
- X Made NFL debut at St. Louis (9/8/13).

2020 HIGHLIGHTS:

- X Saw time on special teams in Weeks 1-3.
- X Recorded two tackles in a win against L.A. Chargers (10/4).
- X Played in a reserve role in Weeks 5-7.



- X Played in all 16 games, with two starts, recording 29 tackles, including two for loss, and two passes defensed. Added four tackles and a fumble recovery on special teams.
- X Played on special teams in season opener vs. San Francisco (9/8).
- X Took over in the first quarter for an injured Devin White in win at Carolina (9/12) and contributed eight tackles on defense, while adding one special teams tackle.
- X Started at inside linebacker vs. New York Giants (9/22), recording three tackles and one pass defensed.
- X Tied for team lead with nine tackles, including two for loss, and recorded one pass defensed in win at Los Angeles Rams (9/29).
- X Led team with 10 tackles in start at New Orleans (10/6).
- X Led team with 30 special teams snaps vs. Carolina (10/13), making one tackle and recovering a fumble.
- X Played in a reserve role at Tennessee (10/27).
- X Logged one special teams tackles at Seattle (11/3).
- X Led the team with 25 special teams snaps in win vs. Arizona (11/10).
- X Led team with 22 special teams snaps vs. New Orleans (11/17).
- X Played in a reserve role in win at Atlanta (11/24) and win at Jacksonville (12/1).
- X Led team with 25 special teams snaps in win vs. Indianapolis (12/8).
- X Played in a reserve role in win at Detroit (12/15).
- X Played on special teams vs. Houston (12/21).

X Led team with two special teams tackles vs. Atlanta (12/29).

COLLEGE/PERSONAL/ COMMUNITY:

Postseason

14

- X Played in 38 games at LSU (2009-12), starting the final 27, totaling 206 tackles (18.5 for loss), six passes defensed, five sacks, two forced fumbles, one interception and one fumble recovery.
- X Declared for the NFL Draft following his redshirt junior season.
- X A Butkus Award finalist as a junior (2012), earning first-team All-America honors from Sports Illustrated and

- second-team accolades from The NFL Draft Report and the Associated Press. Also named first-team All-SEC after leading LSU with 130 tackles, then the fourth-most in a season in team history.
- X Attended Peachtree Ridge High School (Suwanee, Georgia).
- X During the holiday season, Minter invited 60 kids from A Kid's Place to join him for pizza and a shopping spree. A Kid's Place is a unique program designed to support the foster care system by providing state of the art residential care for siblings.

MINTER'S CAREER STATISTICS

																		٠.	
				Ta	ckl	es				INT					ımb			ack	les
<u>Year</u>	Team	GP	GS	<u>T</u>	s	<u>A</u>	Sk	Yds	No	Yds	Lg	TD	PD	FF	FR	Yds	<u> </u>	s	Α_
2013	Arizona	13	0	0	0	0	0.0	0.0	0	0	0	0	0	0	0	0	4	4	0
2014	Arizona	16	5	44	39	5	1.0	1.0	0	0	0	0	0	0	0	0	0	0	0
2015	Arizona	16	16	94	72	22	0.5	3.5	0	0	0	0	2	1	0	0	0	0	0
2016	Arizona	16	16	81	59	22	3.5	28.0	0	0	0	0	2	0	0	0	0	0	0
2017	Cincinnati	9	7	32	16	16	0.0	0.0	0	0	0	0	0	0	0	0	0	0	0
2018	Tampa Bay	5	0	6	6	0	1.0	8.0	0	0	0	0	0	0	0	0	4	2	2
2019	Tampa Bay	16	2	29	17	12	0.0	0.0	0	0	0	0	2	0	1	0	5	4	1
2020	Tampa Bay	7	0	2	2	0	0.0	0.0	0	0	0	0	0	0	0	0	0	0	0
NFL T	otals	98	46	288	211	77	6.0	40.5	0	0	0	0	6	1	1	0	13	10	3
PLAY	OFFS																		
																		ST	
				Ta	ckl	es				INT				Fe	ımb	les	T	ack	les
Year	Team	GP	GS	Т	s	Α	Sk	Yds	No	Yds	Lg	TD	PD	FF	FR	Yds	т	S	Α
2014	Arizona	1	0	2	2	0	0.0	0.0	0	0	0	0	0	0	0	0	0	0	0
2015	Arizona	2	2	12	6	6	0.0	0.0	Ω	Ω	Ω	Ω	Ω	Ω	Ω	Ω	Ω	Ω	Ω

SINGLE-GAME HIGHS

0 0 0

0.0 0.0

Tackles: 11, vs. New Orleans, 12/18/16 (w/Arizona) Passes Defensed: 2, vs. New Orleans, 12/18/16 (w/Arizona) Sacks: 1.5, at San Francisco, 10/6/16 (w/Arizona) Forced Fumbles: 1, at Seattle, 11/15/15 (w/Arizona)

SТ

MINTER'S GAME-BY-GAME STATISTICS

2020																		ST	
		TA	CKL	.ES					IN.	TERC	EPT	ION	S	FU	JMB	LES	TA	CKL	.ES
DATE	OPP	T	s	Α	TFL	SK Y	/DS	QH	NO	YDS	LG	TD	PD	FF	FR	YDS	T_	S	<u>A</u>
Sept. 13	@NO	0	0	0	0	0.0	0.0	0	0	0	0	0	0	0	0	0	0	0	0
Sept. 20	CAR	0	0	0	0	0.0	0.0	0	0	0	0	0	0	0	0	0	0	0	0
Sept. 27	@DEN	0	0	0	0	0.0	0.0	0	0	0	0	0	0	0	0	0	0	0	0
Oct. 4	LAC	2	2	0	0	0.0	0.0	0	0	0	0	0	0	0	0	0	0	0	0
Oct. 8	@CHI	0	0	0	0	0.0	0.0	0	0	0	0	0	0	0	0	0	0	0	0
Oct. 18	GB	0	0	0	0	0.0	0.0	0	0	0	0	0	0	0	0	0	0	0	0
Oct. 25	@LV	0	0	0	0	0.0	0.0	0	0	0	0	0	0	0	0	0	0	0	0
Nov. 2	@NYG																		
Nov. 8	NO																		
Nov. 15	@CAR																		
Nov. 23	LAR																		
Nov. 29	KC																		
Dec. 13	MIN																		
Dec. 20	@ATL																		
Dec. 27	@DET																		
Jan. 3	ATL																		
TOTALS		2	2	0	0	0.0	0.0	0	0	0	0	0	0	0	0	0	0	0	0

2019																	ST	`
		TA	СКІ	.ES				IN'	TERC	EPT	ION	S	FU	JMB	LES	TA	CKL	.ES
DATE	OPP	<u>T</u>	S	Α	TFL	SK YD	S QH	NO	YDS	LG	TD	PD	FF	FR	YDS	T	S	<u>A</u>
Sept. 8	SF	0	0	0	0	0.0 0.0	0 0	0	0	0	0	0	0	0	0	0	0	0
Sept. 12	@CAR	8	4	4	0	0.0 0.0) 1	0	0	0	0	0	0	0	0	1	0	1
Sept. 22	NYG	2	1	1	0	0.0 0.0	0	0	0	0	0	1	0	0	0	0	0	0
Sept. 29	@LAR	9	5	4	2	0.0 0.0	0	0	0	0	0	1	0	0	0	0	0	0
Oct. 6	@NO	10	7	3	0	0.0 0.0	0	0	0	0	0	0	0	0	0	0	0	0
Oct. 13	CAR	0	0	0	0	0.0 0.0	0	0	0	0	0	0	0	1	0	1	1	0
Oct. 27	@TEN	0	0	0	0	0.0 0.0	0	0	0	0	0	0	0	0	0	0	0	0
Nov. 3	@SEA	0	0	0	0	0.0 0.0	0	0	0	0	0	0	0	0	0	1	1	0
Nov. 10	ARI	0	0	0	0	0.0 0.0	0	0	0	0	0	0	0	0	0	0	0	0
Nov. 17	NO	0	0	0	0	0.0 0.0	0	0	0	0	0	0	0	0	0	0	0	0
Nov. 24	@ATL	0	0	0	0	0.0 0.0	0	0	0	0	0	0	0	0	0	0	0	0
Dec. 1	@JAC	0	0	0	0	0.0 0.0	0	0	0	0	0	0	0	0	0	0	0	0
Dec. 8	IND	0	0	0	0	0.0 0.0	0	0	0	0	0	0	0	0	0	0	0	0
Dec. 15	@DET	0	0	0	0	0.0 0.0	0	0	0	0	0	0	0	0	0	0	0	0
Dec. 21	HOU	0	0	0	0	0.0 0.0	0	0	0	0	0	0	0	0	0	0	0	0
Dec. 29	ATL	0	0	0	0	0.0 0.0	0	0	0	0	0	0	0	0	0	2	2	0
TOTALS		29	17	12	2	0.0 0.0) 1	0	0	0	0	2	0	1	0	5	4	1

2018 (W/ARIZ	ON.	A)															ST	
			CKL	.ES					IN'	TERC	EPT	ION	S	FU	JMB	LES	TA	CKL	.ES
DATE	OPP	<u>T</u>	S	Α	TFL	SK	YDS	QH	NO	YDS	LG	TD	PD	FF	FR	YDS	T_	S	<u>A</u>
Sept. 9	WAS	7	5	2	0	0	0	1	0	0	0	0	0	0	0	0	0	0	0
Sept. 16	@LAR	1	1	0	0	0	0	0	0	0	0	0	0	0	0	0	0	0	0
Sept. 23	CHI	0	0	0	0	0	0	0	0	0	0	0	0	0	0	0	0	0	0
Sept. 30	SEA	5	5	0	0	0	0	0	0	0	0	0	0	1	0	0	1	1	0
Oct. 7	@SF	0	0	0	0	0	0	0	0	0	0	0	0	0	0	0	0	0	0
Oct. 14	@MIN	0	0	0	0	0	0	0	0	0	0	0	0	0	0	0	0	0	0
Oct. 18	DEN	0	0	0	0	0	0	0	0	0	0	0	0	0	0	0	0	0	0
Oct. 28	SF	5	4	1	0	0	0	0	0	0	0	0	0	0	0	0	0	0	0
Nov. 11	@KC	0	0	0	0	0	0	0	0	0	0	0	0	0	0	0	1	1	0
Nov. 18	OAK	1	0	1	0	0	0	0	0	0	0	0	0	0	0	0	0	0	0
Nov. 25	@LAC							li li	nactiv	/e									
Dec. 2	@GB							- I	nactiv	/e									
Dec. 9	DET							- I	nactiv	/e									
Dec. 16	@ATL	3	2	1	0	0	0	0	0	0	0	0	0	0	0	0	0	0	0
Dec. 23	LAR	7	7	0	0	0	0	0	0	0	0	0	0	0	1	4	0	0	0
Dec. 30	@SEA	7	4	3	1	1	8	1	0	0	0	0	0	0	0	0	0	0	0
TOTALS		36	28	8	1	1.0	8.0	2	0	0	28T	0	0	1	1	4	2	2	0

2017 (W/CINC	INN	IAT	I)														ST	`
		TA	СКІ	LES					IN'	TERC	EPT	ION	S	FU	JMB	LES	TA	CKL	.ES
DATE	OPP	<u>T</u>	S	Α	TFL	SK	YDS	QH	NO	YDS	LG	TD	PD	FF	FR	YDS		S	<u>A</u>
Sept. 10	BAL	10	4	6	0	0.0	0.0	0	0	0	0	0	0	0	0	0	0	0	0
Sept. 14	HOU	2	1	1	0	0.0	0.0	0	0	0	0	0	0	0	0	0	0	0	0
Sept. 24	@GB	5	2	3	0	0.0	0.0	0	0	0	0	0	0	0	0	0	0	0	0
Oct. 1	@CLE	0	0	0	0	0.0	0.0	0	0	0	0	0	0	0	0	0	0	0	0
Oct. 8	BUF	5	4	1	0	0.0	0.0	0	0	0	0	0	0	0	0	0	0	0	0
Oct. 22	@PIT	2	1	1	0	0.0	0.0	0	0	0	0	0	0	0	0	0	0	0	0
Oct. 29	IND							- 1	nactiv	/e									
Nov. 5	@JAC							- 1	nactiv	/e									
Nov. 12	@TEN							- 1	nactiv	/e									
Nov. 19	@DEN							- 1	nactiv	/e									
Nov. 26	CLE	2	0	2	0	0.0	0.0	0	0	0	0	0	0	0	0	0	0	0	0
Dec. 4	PIT	4	3	1	0		0.0	0	0	0	0	0	0	0	0	0	0	0	0
Dec. 10	CHI	2	1	1	0	0.0	0.0	0	0	0	0	0	0	0	0	0	0	0	0
Dec. 17	@MIN							Inji	ured F	Reserv	/e								
Dec. 24	DET									Reserv									
Dec. 31	@BAL							Inju	ured F	Reserv	/e								
TOTALS		32	16	16	0	0.0	0.0	0	0	0	0	0	0	0	0	0	0	0	0
TOTALS		32	16	16	0	0.0	0.0	0	0	0	0	0	0	0	0	0	0	0	

2016 (W/ARIZ	ON	A)														ST	`
			CKI	.ES				IN.	TERC	EPT	IONS	3	FU	MB	LES	TA	CKL	ES
DATE	OPP	<u>T</u>	S	Α	TFL	SK YDS	QH	NO	YDS	LG	TD	PD	FF	FR	YDS	T_	S	<u>A</u>
Sept. 11	NE	7	6	1	1	0.0 0.0	0	0	0	0	0	0	0	0	0	0	0	0
Sept. 18	TB	2	2	0	0	0.0 0.0	0	0	0	0	0	0	0	0	0	0	0	0
Sept. 25	@BUF	4	4	0	1	1.0 13.0	1	0	0	0	0	0	0	0	0	0	0	0
Oct. 2	LAR	5	4	1	1	0.0 0.0	0	0	0	0	0	0	0	0	0	0	0	0
Oct. 6	@SF	9	5	4	0	1.5 5.0	2	0	0	0	0	0	0	0	0	0	0	0
Oct. 17	NYJ	3	3	0	0	0.0 0.0	0	0	0	0	0	0	0	0	0	0	0	0
Oct. 23	SEA	7	6	1	2	0.0 0.0	0	0	0	0	0	0	0	0	0	0	0	0
Oct. 30	@CAR	9	2	7	0	0.0 0.0	0	0	0	0	0	0	0	0	0	0	0	0
Nov. 13	SF	3	3	0	0	0.0 0.0	0	0	0	0	0	0	0	0	0	0	0	0
Nov. 20	@MIN	6	5	1	1	0.0 0.0	1	0	0	0	0	0	0	0	0	0	0	0
Nov. 27	@ATL	2	2	0	0	0.0 0.0	0	0	0	0	0	0	0	0	0	0	0	0
Dec. 4	WAS	5	3	2	1	1.0 10.0	1	0	0	0	0	0	0	0	0	0	0	0
Dec. 11	@MIA	0	0	0	0	0.0 0.0	1	0	0	0	0	0	0	0	0	0	0	0
Dec. 18	NO	11	10	1	0	0.0 0.0	0	0	0	0	0	2	0	0	0	0	0	0
Dec. 24	@SEA	2	1	1	0	0.0 0.0	1	0	0	0	0	0	0	0	0	0	0	0
Jan. 1	@LAR	6	3	3	2	0.0 0.0	0	0	0	0	0	0	0	0	0	0	0	0
TOTALS		81	59	22	9	3.5 28.0	7	0	0	0	0	2	0	0	0	0	0	0

2015 (W/ARIZ	ON.	A)															ST	,
		TA	CKI	.ES					IN'	TERC	EPT	ION	S	FU	JMB	LES	TA	CKL	.ES
DATE	OPP	T	S	Α	TFL	SK'	YDS	QH	NO	YDS	LG	TD	PD	FF	FR	YDS	T_	S	<u>A</u>
Sept. 13	NO	7	5	2	1	0.0	0.0	0	0	0	0	0	0	0	0	0	0	0	0
Sept. 20	@CHI	4	4	0	0	0.0	0.0	0	0	0	0	0	0	0	0	0	0	0	0
Sept. 27	SF	8	7	1	2	0.0	0.0	0	0	0	0	0	0	0	0	0	0	0	0
Oct. 4	STL	2	1	1	1	0.0	0.0	0	0	0	0	0	0	0	0	0	0	0	0
Oct. 11	@DET	9	7	2	2	0.0	0.0	1	0	0	0	0	1	0	0	0	0	0	0
Oct. 18	@PIT	4	3	1	1	0.0	0.0	0	0	0	0	0	0	0	0	0	0	0	0
Oct. 26	BAL	6	4	2	0	0.0	0.0	0	0	0	0	0	0	0	0	0	0	0	0
Nov. 1	@CLE	7	5	2	1	0.0	0.0	2	0	0	0	0	0	0	0	0	0	0	0
Nov. 15	@SEA	4	2	2	0	0.0	0.0	0	0	0	0	0	0	1	0	0	0	0	0
Nov. 22	CIN	10	7	3	0	0.0	0.0	1	0	0	0	0	0	0	0	0	0	0	0
Nov. 29	@SF	7	5	2	0	0.5	3.5	1	0	0	0	0	0	0	0	0	0	0	0
Dec. 6	@STL	4	3	1	0	0.0	0.0	1	0	0	0	0	0	0	0	0	0	0	0
Dec. 10	MIN	3	3	0	0	0.0	0.0	0	0	0	0	0	0	0	0	0	0	0	0
Dec. 20	@PHI	6	6	0	0	0.0	0.0	0	0	0	0	0	0	0	0	0	0	0	0
Dec. 27	GB	8	6	2	0	0.0	0.0	0	0	0	0	0	0	0	0	0	0	0	0
Jan. 3	SEA	5	4	1	0		0.0	0	0	0	0	0	1	0	0	0	0	0	0
TOTALS		94	72	22	8	0.5	3.5	6	0	0	0	0	2	1	0	0	0	0	0
PLAYOF	-s																		
Jan. 16	GB	4	4	0	1		0.0	0	0	0	0	0	0	0	0	0	0	0	0
Jan. 24	@CAR	8	2	6	1	0.0	0.0	0	0	0	0	0	0	0	0	0	0	0	0
TOTALS		12	6	6	2	0.0	0.0	0	0	0	0	0	0	0	0	0	0	0	0

2014 (W/ARIZ	ON	A)															ST	
			CKI	.ES					IN.	TERC	EPT	IONS	3	FU	JMB	LES	TA	CKL	ES
DATE	OPP	<u>T</u>	S	Α	TFL	SK	<u>YDS</u>	QH	NO	YDS	LG	TD	PD	FF	FR	YDS	T_	S	Α
Sept. 8	SD	3	3	0	0	0.0	0.0	0	0	0	0	0	0	0	0	0	0	0	0
Sept. 14	@NYG	5	2	3	0	0.0	0.0	0	0	0	0	0	0	0	0	0	0	0	0
Sept. 21	SF	2	2	0	0	0.0	0.0	0	0	0	0	0	0	0	0	0	0	0	0
Oct. 5	@DEN	3	3	0	1	0.0	0.0	0	0	0	0	0	0	0	0	0	0	0	0
Oct. 12	WAS	0	0	0	0	0.0	0.0	0	0	0	0	0	0	0	0	0	0	0	0
Oct. 19	@OAK	4	4	0	0	0.0	0.0	0	0	0	0	0	0	0	0	0	0	0	0
Oct. 26	PHI	3	3	0	0	0.0	0.0	0	0	0	0	0	0	0	0	0	0	0	0
Nov. 2	@DAL	0	0	0	0	0.0	0.0	0	0	0	0	0	0	0	0	0	0	0	0
Nov. 9	STL	1	1	0	0	0.0	0.0	0	0	0	0	0	0	0	0	0	0	0	0
Nov. 16	DET	2	2	0	0	0.0	0.0	0	0	0	0	0	0	0	0	0	0	0	0
Nov. 23	@SEA	5	4	1	2	1.0	1.0	1	0	0	0	0	0	0	0	0	0	0	0
Nov. 30	@ATL	0	0	0	0	0.0	0.0	1	0	0	0	0	0	0	0	0	0	0	0
Dec. 7	KC	3	2	1	0	0.0	0.0	1	0	0	0	0	0	0	0	0	0	0	0
Dec. 11	@STL	3	3	0	0	0.0	0.0	0	0	0	0	0	0	0	0	0	0	0	0
Dec. 21	SEA	4	4	0	1	0.0	0.0	0	0	0	0	0	0	0	0	0	0	0	0
Dec. 28	SF	6	6	0	1	0.0	0.0	0	0	0	0	0	0	0	0	0	0	0	0
TOTALS		44	39	5	5	1.0	1.0	3	0	0	0	0	0	0	0	0	0	0	0
PLAYOF																			
Jan. 3	@CAR	2	2	0	0	0.0	0.0	0	0	0	0	0	0	0	0	0	0	0	0
TOTALS		2	2	0	0	0.0	0.0	0	0	0	0	0	0	0	0	0	0	0	0



X Selected in the second round (39th overall) of the 2019 NFL Draft by the Buccaneers.

AWARDS & ACCOLADES:

X PFWA All-Rookie Team Selection

CAREER HIGHLIGHTS:

- X Has played in 23 games, with 17 starts, totaling 66 tackles (two for loss), nine passes defensed, three interceptions (returned 88 yards, one touchdown), one sack and one forced fumble.
- X Tied for the lead among NFL rookies with three interceptions in 2019.
- X Scored first career touchdown on a 70-yard interception return at Detroit (12/15/19).
- X Notched first career sack vs. Houston (12/21/19), forcing a fumble from Texans



QB DeShaun Watson, marking Murphy-Bunting's first career forced fumble.

- X Registered first career interception at New Orleans (10/6/19).
- X Recorded career-high nine tackles at Atlanta (11/24/19).
- X Made first career start vs. Carolina (10/13/19) in London.
- X Made NFL debut vs. San Francisco (9/8/19).

2020 HIGHLIGHTS:

X Tampa Bay's defense is No. 1 in the league in yards allowed per play (4.75), rushing yards allowed per game (66.0) and yards allowed per rush (3.00), while ranking third in yards allowed per game (291.3), tying for the second-most sacks (25.0) and tying for the third-most takeaways (12).

- X Started at New Orleans (9/13), recording five tackles (one for loss).
- X Recorded four tackles against Carolina (9/20).
- X At Denver (9/27), recorded a pass defensed before exiting the game with a hamstring/groin injury.
- X Tallied two tackles in win against L.A. Chargers (10/4).
- X Recorded six tackles on Thursday Night Football at Chicago (10/8). Also added one tackle on special teams.
- X Against Green Bay (10/18), recorded four tackles and a quarterback hit.
- X Murphy-Bunting was part of a defense that limited the Packers to just 201 net yards, the fewest allowed by a Buccaneers defense since 2010. Packers QB Aaron Rodgers posted a quarterback rating of 35.4, the third-lowest single-game mark of his career.
- X Recorded two tackles at Las Vegas (10/25).

- X Played in all 16 games, with 10 starts, recording 43 tackles, including one for loss, one sack, a team-leading three interceptions (one returned for touchdown), eight passes defensed and one forced fumble. Added once tackle on special teams.
- X His three interceptions tied for the most among NFL rookies.
- X Made NFL debut in a reserve role in season opener vs. San Francisco (9/8).
- X Played a team-high 25 special teams snaps in win at Carolina (9/12) and recorded his first career special teams tackle.
- X Recorded one tackle vs. New York Giants (9/22).
- X Played in a reserve role in win at Los Angeles Rams (9/29), recording one pass defensed.
- X Registered first career interception (Teddy Bridgewater) to go along with five tackles at New Orleans (10/6).
- X Made first career start as primary nickelback vs. Carolina (10/13).
- X Posted two tackles and one pass defensed in a reserve role at Tennessee (10/27).



- X Played every defensive snap in start at Seattle (11/3), recording three tackles.
- X Played every defensive snap for second consecutive game in win vs. Arizona (11/10), recording three tackles, including one for loss.
- X Started vs. New Orleans (11/17) and recorded five tackles and one pass defensed.
- X Led team with nine tackles in start at Atlanta (11/24).
- X Killed a fourth-quarter Jacksonville (12/1) drive with an interception in the end zone to help preserve win.
- X Posted two tackles in a Buccaneers win over Indianapolis (12/8).
- X Playing in his native Michigan, recorded first career touchdown when he returned an interception 70 yards, to go along with a team-leading eight tackles, in win at Detroit (12/15).
- X Recorded first career sack (Deshaun Watson) and first career forced fumble to go along four tackles and one pass defensed in start vs. Houston (12/21).
- X Registered two tackles in start vs. Atlanta (12/29).

COLLEGE:

- X Played in 38 career games at Central Michigan (2016-18), starting 25, totaling 104 tackles (3.5 for loss), 15 passes defensed, seven interceptions, four forced fumbles and a fumble recovery.
- X Named first-team All-Mid-American Conference and Chippewas' Defensive Player of the Year as a junior (2018), starting 11-of-12 games, recording 37 tackles (three for loss), five passes defensed, two forced fumbles and a team-leading two interceptions.
- X Started all 13 games as a sophomore (2017), registering 49 tackles, five

- passes defensed, five interceptions, two forced fumbles and a fumble recovery. His five interceptions tied for the second-most in the MAC, trailing only teammate Josh Cox.
- X As a true freshman (2016), played in all 13 games, with one start, notching 18 tackles, five passes defensed and two interceptions.

PERSONAL/COMMUNITY:

- X Attended Chippewa Valley High School (Macomb, Michigan).
- X In June 2019, rookies participated in Tampa's Police Department Citizen's Academy and visited MacDill's Air Force Base.

MURPHY BUNTING'S CAREER STATISTICS

																		ST	
				Ta	ackle	es				INT				F	umb	les	T	ack	des
Year	Team	GP	GS	Т	S	Α	Sk	Yds	No	Yds	Lg	TD	PD	FF	FR	Yds	Т	s	Α
2019	Tampa Bay	16	10	43	36	7	1.0	7.0	3	88	70t	1	8	1	0	0	1	1	0
2020	Tampa Bay	7	7	23	19	4	0.0	0.0	0	0	0	0	1	0	0	0	1	1	0
NFL To	otals	23	17	66	55	11	1.0	7.0	3	88	70t	1	9	1	0	0	2	2	0

SINGLE-GAME HIGHS

Tackles: 9, at Atlanta, 11/24/19
Passes Defensed: 2, vs. Jacksonville, 12/1/19
Interceptions: 1, three times, last at Detroit, 12/15/19
INT-TD: 1, at Detroit, 12/15/19 (70-yard return)
Sacks: 1.0, vs. Houston, 12/21/19
Forced Fumbles: 1, vs. Houston, 12/21/19

MURPHY-BUNTING'S GAME-BY-GAME STATISTICS

2020																		ST	
		TA	CKI	LES					IN.	TERC	EPT	IONS	3	FU	JMB	LES	TA	CKL	ES
DATE	OPP	<u>T</u>	S	Α	TFL	SK'	YDS	QH	NO	YDS	LG	TD	PD	FF	FR	YDS	T_	S	<u>A</u>
Sept. 13	@NO	5	4	1	1	0.0	0.0	0	0	0	0	0	0	0	0	0	0	0	0
Sept. 20	CAR	4	3	1	0	0.0	0.0	0	0	0	0	0	0	0	0	0	0	0	0
Sept. 27	@DEN	0	0	0	0	0.0	0.0	0	0	0	0	0	1	0	0	0	0	0	0
Oct. 4	LAC	2	2	0	0	0.0	0.0	0	0	0	0	0	0	0	0	0	0	0	0
Oct. 8	@CHI	6	5	1	0	0.0	0.0	0	0	0	0	0	0	0	0	0	1	1	0
Oct. 18	GB	4	3	1	0	0.0	0.0	1	0	0	0	0	0	0	0	0	0	0	0
Oct. 25	@LV	2	2	0	0	0.0	0.0	0	0	0	0	0	0	0	0	0	0	0	0
Nov. 2	@NYG																		
Nov. 8	NO																		
Nov. 15	@CAR																		
Nov. 23	LAR																		
Nov. 29	KC																		
Dec. 13	MIN																		
Dec. 20	@ATL																		
Dec. 27	@DET																		
Jan. 3	ATL																		
TOTALS		23	19	4	1	0.0	0.0	1	0	0	0	0	1	0	0	0	1	1	0

/																			
2019																		ST	
		TA	CKI	.ES					IN.	TERC	EPT	ONS	3	FU	JMB	LES	TA	CKL	.ES
DATE	OPP	<u>T</u>	S	Α	TFL	SK	YDS	QH	NO	YDS	LG	TD	PD	FF	FR	YDS	T_	S	<u>A</u>
Sept. 8	SF	0	0	0	0	0.0	0.0	0	0	0	0	0	0	0	0	0	0	0	0
Sept. 12	@CAR	0	0	0	0	0.0	0.0	0	0	0	0	0	0	0	0	0	1	1	0
Sept. 22	NYG	1	1	0	0	0.0	0.0	0	0	0	0	0	0	0	0	0	0	0	0
Sept. 29	@LAR	0	0	0	0	0.0	0.0	0	0	0	0	0	1	0	0	0	0	0	0
Oct. 6	@NO	4	3	1	0	0.0	0.0	0	1	14	14	0	1	0	0	0	0	0	0
Oct. 13	CAR	0	0	0	0	0.0	0.0	0	0	0	0	0	0	0	0	0	0	0	0
Oct. 27	@TEN	2	2	0	0	0.0	0.0	0	0	0	0	0	1	0	0	0	0	0	0
Nov. 3	@SEA	3	2	1	0	0.0	0.0	0	0	0	0	0	0	0	0	0	0	0	0
Nov. 10	ARI	3	2	1	1	0.0	0.0	0	0	0	0	0	0	0	0	0	0	0	0
Nov. 17	NO	5	5	0	0	0.0	0.0	0	0	0	0	0	1	0	0	0	0	0	0
Nov. 24	@ATL	9	7	2	0	0.0	0.0	0	0	0	0	0	1	0	0	0	0	0	0
Dec. 1	@JAC	0	0	0	0	0.0	0.0	0	1	4	4	0	2	0	0	0	0	0	0
Dec. 8	IND	2	1	1	0	0.0	0.0	0	0	0	0	0	0	0	0	0	0	0	0
Dec. 15	@DET	8	8	0	0	0.0	0.0	0	1	70	70t	1	1	0	0	0	0	0	0
Dec. 21	HOU	4	4	0	0	1.0	7.0	0	0	0	0	0	1	1	0	0	0	0	0
Dec. 29	ATL	2	1	1	0	0.0	0.0	0	0	0	0	0	0	0	0	0	0	0	0
TOTALS		43	36	7	0	1.0	7.0	0	2	88	70t	1	8	1	0	0	1	1	0
<u> </u>																			



X Selected in the fourth round (107th overall) of the 2019 NFL Draft by the Buccaneers.

2020 HIGHLIGHTS:

- X Tampa Bay's defense is No. 1 in the league in yards allowed per play (4.75), rushing yards allowed per game (66.0) and yards allowed per rush (3.00), while ranking third in yards allowed per game (291.3), tying for the second-most sacks (25.0) and tying for the third-most takeaways (12).
- X Played in a reserve role at New Orleans (9/13).
- X Registered a special teams tackle against Carolina (9/20).
- X At Denver (9/27), notched two tackles and a quarterback hit, which led to a Buccaneers interception. Was part of a



defense that limited the Broncos to 226 net yards, including 42 rushing yards.

- X Recorded a tackle for loss against L.A. Chargers (10/4). Part of a defense that limited the Chargers to 46 yards on 23 carries (2.0 avg).
- X Played in a reserve role on Thursday Night Football at Chicago (10/8). Part of a defense that held the Bears to 35 rushing yards on 14 attempts (2.5 avg.).
- X Tampa Bay's defense held three consecutive opponents under 50 rushing yards (Weeks 3-5), establishing a new franchise record.
- X Recorded two tackles against Green Bay (10/18).
- X David was part of a defense that limited the Packers to just 201 net yards, the fewest allowed by a Buccaneers defense since 2010. Packers OB Aaron Rodgers posted a quarterback rating of

- 35.4, the third-lowest single-game mark of his career.
- X At Las Vegas (10/25), recorded three tackles and a quarterback hit, helping limit the Raiders to 76 rushing yards on 24 carries (3.2 avg.).
- X Dating back to last season, the Buccaneers defense has held 13 consecutive opponents under 100 rushing yards, a franchise record and tied for the third-longest streak in the NFL since the 1970 NFL/AFL merger.

- X Played in nine games, with one start, as a rookie, recording eight tackles, one forced fumble and one pass defensed.
- X Made NFL debut in a reserve role in season opener vs. San Francisco (9/8).
- X Played in a reserve role in win at Carolina (9/12), contributing one tackle, one pass defensed and a forced fumble (Cam Newton), which was recovered by the Buccaneers.
- X Registered three tackles in a reserve role vs. New York Giants (9/22).
- X Made first career start and recorded one tackle in win at Los Angeles Rams (9/29).
- X Recorded one tackle at New Orleans (10/6).
- X Played in a reserve role vs. Carolina (10/13).
- X Notched one tackle in a reserve role at Tennessee (10/27).
- X Played in a reserve role at Seattle (11/3) before leaving the game with a hamstring injury.
- X Inactive Weeks 10-15 with hamstring injury.
- X Returned to action in Week 17 and recorded one tackle vs. Atlanta (12/29).

COLLEGE:

X Played in 37 games at lowa (2015-18), totaling 119 tackles (31 for loss),

- 23.0 sacks, seven passes defensed, four forced fumbles and one fumble recovery, which was recovered in the end zone for a touchdown.
- X Three-time Academic All-Big Ten selection
- X Posted 9.5 sacks as a redshirt junior (2018), tied for the second-most in the Big Ten and tied for the 17th-most in the FBS, while adding 45 tackles (13.5 for loss).
- X Named second-team All-Big-Ten by the league's media, while earning thirdteam honors from Phil Steele and the league's coaches.
- X In 2017, as a redshirt sophomore (2017), recorded 41 tackles (9.5 for loss), 7.5 sacks, four passes defensed, two forced fumbles and a blocked field goal, earning third-team All-Big Ten honors from the league's media and honorable mention from the league's coaches.
- X Played in all 13 games as a redshirt freshman (2016), registering 33 tackles (eight for loss), 7.0 sacks, two forced fumbles and a pass defensed.
- X Redshirted in 2015.

PERSONAL/COMMUNITY:

- X Attended Waukee High School (Urbandale, Iowa), where he earned Class 4A Western Iowa Defensive Player of the Year as a senior was named to the Des Moines Register Elite all-state team as a senior and first-team all-state by Iowa Newspaper.
- X Son of Christy and Jeff Nelson.
- X Father, Jeff, played football at lowa.
- X In June 2019, rookies participated in Tampa's Police Department Citizen's Academy and visited MacDill's Air Force Base.
- X Nelson participated in the Linebackers Light Up the Holidays event as part of the 2019 holiday season, helping surprise a group of children with a shopping spree at Target.

NELSON'S CAREER STATISTICS

																		ST	•
				Ta	ackl	es				INT				F	amb	les	T	ack	des
Year	Team	GP	GS	Т	S	Α	Sk	Yds	No	Yds	Lg	TD	PD	FF	FR	Yds	Т	S	Α
2019	Tampa Bay	9	1	8	1	7	0.0	0.0	0	0	0	0	1	1	0	0	0	0	0
2020	Tampa Bay	7	0	8	6	2	0.0	0.0	0	0	0	0	0	0	0	0	2	2	0
NFL To	otals	16	1	16	7	9	0.0	0.0	0	0	0	0	1	1	0	0	2	2	0

NELSON'S GAME-BY-GAME STATISTICS

2020																		ST	
		TA	СКІ	LES					IN.	ΓERC	EPT	IONS	3	FU	ІМВ	LES	TA	CKL	ES
DATE	OPP	T	s	Α	TFL	SK Y	DS (ΗÇ	NO	YDS	LG	TD	PD	FF	FR	YDS	Т.	S	<u>A</u>
Sept. 13	@NO	0	0	0	0	0.0 0.	.0	0	0	0	0	0	0	0	0	0	0	0	0
Sept. 20	CAR	0	0	0	0	0.0 0.	.0	0	0	0	0	0	0	0	0	0	1	1	0
Sept. 27	@DEN	2	0	2	0	0.0 0.	.0	1	0	0	0	0	0	0	0	0	1	1	0
Oct. 4	LAC	1	1	0	1	0.0 0.	.0	0	0	0	0	0	0	0	0	0	0	0	0
Oct. 8	@CHI	0	0	0	0	0.0 0.	.0	0	0	0	0	0	0	0	0	0	0	0	0
Oct. 18	GB	2	2	0	0	0.0 0.	.0	0	0	0	0	0	0	0	0	0	0	0	0
Oct. 25	@LV	3	3	0	0	0.0 0.	.0	1	0	0	0	0	0	0	0	0	1	1	0
Nov. 2	@NYG																		
Nov. 8	NO																		
Nov. 15	@CAR																		
Nov. 23	LAR																		
Nov. 29	KC																		
Dec. 13	MIN																		
Dec. 20	@ATL																		
Dec. 27	@DET																		
Jan. 3	ATL																		
TOTALS		8	6	2	1	0.0 0.	.0	2	0	0	0	0	0	0	0	0	2	2	0

2019																		ST	
		TA	CKI	.ES					IN	TERC	EPT	ION	S	FU	JMB	LES	TA	CKL	.ES
DATE	OPP	T	S	Α	TFL	SK	YDS	QH	NO	YDS	LG	TD	PD	FF	FR	YDS	T_	S	<u>A</u>
Sept. 8	SF	0	0	0	0	0.0	0.0	0	0	0	0	0	0	0	0	0	0	0	0
Sept. 12	@CAR	1	0	1	0	0.0	0.0	0	0	0	0	0	1	1	0	0	0	0	0
Sept. 22	NYG	3	0	3	0	0.0	0.0	0	0	0	0	0	0	0	0	0	0	0	0
Sept. 29	@LAR	1	0	1	0	0.0	0.0	0	0	0	0	0	0	0	0	0	0	0	0
Oct. 6	@NO	1	1	0	0	0.0	0.0	0	0	0	0	0	0	0	0	0	0	0	0
Oct. 13	CAR	0	0	0	0	0.0	0.0	0	0	0	0	0	0	0	0	0	0	0	0
Oct. 27	@TEN	1	0	1	0	0.0	0.0	0	0	0	0	0	0	0	0	0	0	0	0
Nov. 3	@SEA	0	0	0	0	0.0	0.0	0	0	0	0	0	0	0	0	0	0	0	0
Nov. 10	ARI							- 1	nactiv	/e									
Nov. 17	NO							- 1	nactiv	/e									
Nov. 24	@ATL							- 1	nactiv	/e									
Dec. 1	@JAC							- 1	nactiv	/e									
Dec. 8	IND							- 1	nactiv	/e									
Dec. 15	@DET							- 1	nactiv	/e									
Dec. 21	HOU							Dic	l Not	P;ay									
Dec. 29	ATL	1	0	1	0		0.0	0	0	0	0	0	0	0	0	0	0	0	0
TOTALS		8	1	7	0	0.0	0.0	0	0	0	0	0	1	1	0	0	0	0	0



DEFENSIVE LINEMAN HT: 6-2 WT: 307 DOB: 3/4/97 NFL: 6TH YEAR ACQ: FA, 2018 COLLEGE: SOUTHERN MISS

ACQUIRED BY BUCS:

X Signed by Tampa Bay as a free agent on October 2, 2018.

ORIGINALLY ENTERED NFL:

X Originally entered the NFL as a sixthround pick (217th overall) of the Kansas City Chiefs in the 2015 NFL Draft.

CAREER HIGHLIGHTS:

- X Played for Kansas City (2015-17) and spent time in the 2018 offseason with the Indianapolis Colts.
- X Has played in 59 career regular season games, with 17 starts, registering 65 tackles (six for loss), 1.5 sacks and one fumble recovery.
- X Registered first career sack against Oakland (12/8/16).
- X Made first career start at Carolina (11/13/16), recording four tackles (two for loss) and a sack.
- X Made NFL debut at Minnesota (10/18/15).

2020 HIGHLIGHTS:

- X Tampa Bay's defense is No. 1 in the league in yards allowed per play (4.75), rushing yards allowed per game (66.0) and yards allowed per rush (3.00), while ranking third in yards allowed per game (291.3), tying for the second-most sacks (25.0) and tying for the third-most takeaways (12).
- X Played in a reserve role at New Orleans (9/13).
- X Tallied on tackle against Carolina (9/20).
- X Registered one tackle in a win at Denver (9/27) and was part of a defense that limited the Broncos to 226 net yards, including 42 rushing yards
- X Recorded one tackle against L.A. Chargers (10/4). Part of a defense that



limited the Chargers to 46 yards on 23 carries (2.0 avg).

- X Played in a reserve role on Thursday Night Football at Chicago (10/8). Part of a defense that held the Bears to 35 rushing yards on 14 attempts (2.5 avg.).
- X Tampa Bay's defense held three consecutive opponents under 50 rushing yards (Weeks 3-5), establishing a new franchise record.
- X Made first start of the season against Green Bay (10/18), recording two tackles.
- X Nunez-Roches was part of a defense that limited the Packers to just 201 net yards, the fewest allowed by a Buccaneers defense since 2010. Packers QB Aaron Rodgers posted a quarterback rating of 35.4, the third-lowest single-game mark of his career.
- X Started at Las Vegas (10/25), recording one tackle and helping limit the Raiders to 76 rushing yards on 24 carries (3.2 avg.).
- X Dating back to last season, the Buccaneers defense has held 13 consecutive opponents under 100 rushing yards, a franchise record and tied for the third-longest streak in the NFL since the 1970 NFL/AFL merger.

- X Saw action in all 16 games in a reserve role, recording nine tackles and a fumble recovery, while adding depth to the NFL's top-ranked run defense.
- X Played in a reserve role in season opener vs. San Francisco (9/8) and win at Carolina (9/12).
- X Recorded first career fumble recovery vs. New York Giants (9/22).
- X Logged two tackles, including one for loss, in win at Los Angeles Rams (9/29).

- X Registered one tackle at New Orleans (10/6).
- X Posted one tackle vs. Carolina (10/13).
- X Played in a reserve role at Tennessee (10/27) and at Seattle (11/3).
- X Played in a reserve role in win vs. Arizona (11/10).
- X Notched one tackle in a reserve role vs. New Orleans (11/17).
- X Posted one tackle and a quarterback hit in win at Atlanta (11/24).
- X Saw action in a reserve role in wins at Jacksonville (12/1), vs. Indianapolis (12/8) and at Detroit (12/15).
- X Registered one tackle vs. Houston (12/21).
- X Logged one tackle vs. Atlanta (12/29).

COLLEGE/PERSONAL/COMMUNITY:

- X Started 24-of-31 games at Southern Miss (2011-14), recording 105 tackles (22.0 for loss), 4.0 sacks, a forced fumble and a blocked field goal.
- X Declared for the NFL draft following his redshirt junior season.

- X Named first-team All-Conference USA following his redshirt junior year (2014), starting all 11 games, with 58 tackles and 3.0 sacks.
- X Took a medical redshirt in 2013.
- X Honorable mention All-Conference USA as a sophomore (2012), starting 11-of-12 games, with 37 tackles and one sack.
- X Earned Conference USA All-freshman team honors in 2011.
- X Majored in biological sciences.
- X Attended Central High School (Phenix City, Alabama).
- X Son of Stephanie Worthy and Bobby Smith
- X His wife serves in the Air Force, while his father and three cousins served in the Army and an additional cousin serves in the Navy.
- X A native of Dangriga, Belize.
- X Nunez-Roches, along with the defensive lineman hosted the 8th annual "D-Line Delivers Christmas". Local families were surprised with a tour of AdventHealth Training Center, dinner with D-Line, and a shopping spree at Target.

NUNEZ-ROCHES' CAREER STATISTICS

	GP	GS		ackle	98													
	GP	GS					INT								Fumbles			
		<u></u>	<u>T</u>	S	Α	Sk	Yds	No	Yds	Lg	TD	PD	FF	FR	Yds	T	s	Α
Kansas City	7	0	4	4	0	0.0	0.0	0	0	0	0	0	0	0	0	0	0	0
Kansas City	11	5	23	14	9	1.0	0.0	0	0	0	0	0	0	0	0	0	0	0
Kansas City	16	11	24	13	11	0.5	0.0	0	0	0	0	0	0	0	0	0	0	0
Tampa Bay	3	0	2	2	0	0.0	0.0	0	0	0	0	0	0	0	0	0	0	0
Tampa Bay	16	0	9	5	4	0.0	0.0	0	0	0	0	0	0	1	0	0	0	0
Tampa Bay	7	2	6	1	5	0.0	0.0	0	0	0	0	0	0	0	0	0	0	0
tals	60	18	68	39	29	1.5	0.0	0	0	0	0	0	0	1	0	0	0	0
k T T	ansas City ansas City ampa Bay ampa Bay ampa Bay	ampa Bay 16 ampa Bay 7	Xansas City 11 5 Xansas City 16 11 Yampa Bay 3 0 Yampa Bay 16 0 Yampa Bay 7 2	Aansas City 11 5 23 Aansas City 16 11 24 Aampa Bay 3 0 2 Aampa Bay 16 0 9 Aampa Bay 7 2 6	Aansas City 11 5 23 14 Aansas City 16 11 24 13 Aanpa Bay 3 0 2 2 Aampa Bay 16 0 9 5 Aanpa Bay 7 2 6 1	Cansas City 11 5 23 14 9 Cansas City 16 11 24 13 11 Campa Bay 3 0 2 2 0 Campa Bay 16 0 9 5 4 Campa Bay 7 2 6 1 5	Kansas City 11 5 23 14 9 1.0 Kansas City 16 11 24 13 11 0.5 Kampa Bay 3 0 2 2 0 0.0 Kampa Bay 16 0 9 5 4 0.0 Kampa Bay 7 2 6 1 5 0.0	Cansas City 11 5 23 14 9 1.0 0.0 Cansas City 16 11 24 13 11 0.5 0.0 Canpa Bay 3 0 2 2 0 0.0 0.0 Campa Bay 16 0 9 5 4 0.0 0.0 Campa Bay 7 2 6 1 5 0.0 0.0	Kansas City 11 5 23 14 9 1.0 0.0 0 Lansas City 16 11 24 13 11 0.5 0.0 0 Lampa Bay 3 0 2 2 0 0.0 0.0 0 Jampa Bay 16 0 9 5 4 0.0 0.0 0 Jampa Bay 7 2 6 1 5 0.0 0.0 0	Cansas City 11 5 23 14 9 1.0 0.0 0 0 Cansas City 16 11 24 13 11 0.5 0.0 0 0 0 Cansas City 16 24 13 11 0.5 0.0 0 0 0 Cansas City 16 0 9 5 4 0.0 0.0 0 0 Campa Bay 7 2 6 1 5 0.0 0.0 0 0	Cansas City 11 5 23 14 9 1.0 0.0 0 0 0 Cansas City 16 11 24 13 11 0.5 0.0 0 0 0 0 0 0 0 0 0 0 0 0 0 0 0 0	Kansas City 11 5 23 14 9 1.0 0.0 0 0 0 0 Kansas City 16 11 24 13 11 0.5 0.0 0	Cansas City 11 5 23 14 9 1.0 0.0 0 0 0 0 0 0 0 0 0 0 0 0 0 0 0 0	Cansas City 11 5 23 14 9 1.0 0.0 0 0 0 0 0 0 0 0 0 0 0 0 0 0 0 0	Cansas City 11 5 23 14 9 1.0 0.0 0 0 0 0 0 0 0 0 0 0 0 0 0 0 0 0	Cansas City 11 5 23 14 9 1.0 0.0 0 0 0 0 0 0 0 0 0 0 0 0 0 0 0 0	Cansas City 11 5 23 14 9 1.0 0.0 0 0 0 0 0 0 0 0 0 0 0 0 0 0 0 0	Cansas City 11 5 23 14 9 1.0 0.0 0 0 0 0 0 0 0 0 0 0 0 0 0 0 0 0

NUNEZ-ROCHES' GAME-BY-GAME STATISTICS

2020																		ST	`		
		TACKLES							IN	TERC	EPT	IONS	5	FU	JMB	LES	TA	TACKLES			
DATE	OPP	<u>T</u>	S	Α	TFL	SK'	YDS	QH	NO	YDS	LG	TD	PD	FF	FR	YDS	T_	S	<u>A</u>		
Sept. 13	@NO	0	0	0	0	0.0	0.0	0	0	0	0	0	0	0	0	0	0	0	0		
Sept. 20	CAR	1	1	0	0	0.0	0.0	0	0	0	0	0	0	0	0	0	0	0	0		
Sept. 27	@DEN	1	0	1	0	0.0	0.0	0	0	0	0	0	0	0	0	0	0	0	0		
Oct. 4	LAC	1	0	1	0	0.0	0.0	0	0	0	0	0	0	0	0	0	0	0	0		
Oct. 8	@CHI	0	0	0	0	0.0	0.0	0	0	0	0	0	0	0	0	0	0	0	0		
Oct. 18	GB	2	0	2	0	0.0	0.0	0	0	0	0	0	0	0	0	0	0	0	0		
Oct. 25	@LV	1	0	1	0	0.0	0.0	0	0	0	0	0	0	0	0	0	0	0	0		
Nov. 2	@NYG																				
Nov. 8	NO																				
Nov. 15	@CAR																				
Nov. 23	LAR																				
Nov. 29	KC																				
Dec. 13	MIN																				
Dec. 20	@ATL																				
Dec. 27	@DET																				
Jan. 3	ATL																				
TOTALS		6	1	5	0	0.0	0.0	0	0	0	0	0	0	0	0	0	0	0	0		

2019																		ST	`		
		TA	CKI	.ES					IN	ΓERC	EPT	IONS	5	FU	MB	LES	TA	TACKLES			
DATE	OPP	<u>T</u>	S	Α	TFL	SK Y	/DS	QH	NO	YDS	LG	TD	PD	FF	FR	YDS	T_	S	<u>A</u>		
Sept. 8	SF	0	0	0	0	0.0	0.0	0	0	0	0	0	0	0	0	0	0	0	0		
Sept. 12	@CAR	0	0	0	0	0.0	0.0	0	0	0	0	0	0	0	0	0	0	0	0		
Sept. 22	NYG	1	0	1	0	0.0	0.0	0	0	0	0	0	0	0	1	0	0	0	0		
Sept. 29	@LAR	2	2	0	1	0.0	0.0	0	0	0	0	0	0	0	0	0	0	0	0		
Oct. 6	@NO	1	1	0	0	0.0	0.0	0	0	0	0	0	0	0	0	0	0	0	0		
Oct. 13	CAR	1	1	0	0	0.0	0.0	0	0	0	0	0	0	0	0	0	0	0	0		
Oct. 27	@TEN	0	0	0	0	0.0	0.0	0	0	0	0	0	0	0	0	0	0	0	0		
Nov. 3	@SEA	0	0	0	0	0.0	0.0	0	0	0	0	0	0	0	0	0	0	0	0		
Nov. 10	ARI	0	0	0	0	0.0	0.0	0	0	0	0	0	0	0	0	0	0	0	0		
Nov. 17	NO	1	0	1	0	0.0	0.0	0	0	0	0	0	0	0	0	0	0	0	0		
Nov. 24	@ATL	1	0	1	0	0.0	0.0	1	0	0	0	0	0	0	0	0	0	0	0		
Dec. 1	@JAC	0	0	0	0	0.0	0.0	0	0	0	0	0	0	0	0	0	0	0	0		
Dec. 8	IND	0	0	0	0	0.0	0.0	0	0	0	0	0	0	0	0	0	0	0	0		
Dec. 15	@DET	0	0	0	0	0.0	0.0	0	0	0	0	0	0	0	0	0	0	0	0		
Dec. 21	HOU	1	0	1	0	0.0	0.0	0	0	0	0	0	0	0	0	0	0	0	0		
Dec. 29	ATL	1	1	0	0	0.0	0.0	0	0	0	0	0	0	0	0	0	0	0	0		
TOTALS		8	5	4	1	0.0	0.0	1	0	0	0	0	0	0	1	0	0	0	0		

2017 (2017 (W/KANSAS CITY) TACKLES INTERCEPTIONS FUMBLES																ST	`
		TA	CKI	.ES				IN'	TERC	FU	LES	TACKLES						
DATE	OPP	<u>T</u>	S	Α	TFL	SK YDS	QH	NO	YDS	LG	TD	PD	FF	FR	YDS		S	Α
Sept. 7	@NE	0	0	0	0	0.0 0.0	0	0	0	0	0	0	0	0	0	0	0	0
Sept. 17	PHI	2	2	0	0	0.0 0.0	0	0	0	0	0	0	0	0	0	0	0	0
Sept. 24	@LAC	1	1	0	0	0.0 0.0	0	0	0	0	0	0	0	0	0	0	0	0
Oct. 2	WAS	0	0	0	0	0.0 0.0	0	0	0	0	0	0	0	0	0	0	0	0
Oct. 8	@HOU	0	0	0	0	0.0 0.0	0	0	0	0	0	0	0	0	0	0	0	0
Oct. 15	PIT	1	0	1	0	0.0 0.0	0	0	0	0	0	0	0	0	0	0	0	0
Oct. 19	@OAK	1	1	0	0	0.0 0.0	0	0	0	0	0	0	0	0	0	0	0	0
Oct. 30	DEN	2	0	2	0	0.5 0.5	1	0	0	0	0	0	0	0	0	0	0	0
Nov. 5	@DAL	5	2	3	0	0.0 0.0	0	0	0	0	0	0	0	0	0	0	0	0
Nov. 19	@NYG	2	0	2	0	0.0 0.0	0	0	0	0	0	0	0	0	0	0	0	0
Nov. 26	BUF	4	4	0	0	0.0 0.0	0	0	0	0	0	0	0	0	0	0	0	0
Dec. 3	@NYJ	3	1	2	0	0.0 0.0	0	0	0	0	0	0	0	0	0	0	0	0
Dec. 10	OAK	1	1	0	0	0.0 0.0	0	0	0	0	0	0	0	0	0	0	0	0
Dec. 16	LAC	1	1	0	0	0.0 0.0	0	0	0	0	0	0	0	0	0	0	0	0
Dec. 24	MIA	0	0	0	0	0.0 0.0	0	0	0	0	0	0	0	0	0	0	0	0
Dec. 31	@DEN	1	0	1	0	0.0 0.0	0	0	0	0	0	0	0	0	0	0	0	0
TOTALS		24	13	11	0	0.5 0.5	1	0	0	0	0	0	0	0	0	0	0	0

2016 (W/KAN																	ST	
DATE	OPP	TA T	CKI S	.ES A	TFL	ek.	vne	ОН		rerc Yds		_		LES YDS	TA T	CKL S	.ES A		
Sept. 11	SD	•	Ť						nactiv						•••			Ŭ	
Sept. 18	@HOU								t With		1								
Sept. 25	NYJ			K.C. Practice Squad															
Oct. 2	@PIT			K.C. Practice Squad															
Oct. 16	@OAK							K.C	. Prad	ctice	Squa	d							
Oct. 23	NO	0	0	0	0	0.0	0.0	0	0	0	0	0	0	0	0	0	0	0	0
Oct. 30	@IND	0	0	0	0	0.0	0.0	1	0	0	0	0	0	0	0	0	0	0	0
Nov. 6	JAC	1	1	0	0	0.0	0.0	0	0	0	0	0	0	0	0	0	0	0	0
Nov. 13	@CAR	4	1	3	0	0.0	0.0	0	0	0	0	0	0	0	0	0	0	0	0
Nov. 20	TB	5	3	2	1		0.0	0	0	0	0	0	0	0	0	0	0	0	0
Nov. 27	@DEN	6	5	1	2	0.0	0.0	0	0	0	0	0	0	0	0	0	0	0	0
Dec. 4	@ATL	1	0	1	0		0.0	0	0	0	0	0	0	0	0	0	0	0	0
Dec. 8	OAKL	1	1	0	1		8.0	1	0	0	0	0	0	0	0	0	0	0	0
Dec. 18	TEN	0	0	0	0		0.0	0	0	0	0	0	0	0	0	0	0	0	0
Dec. 25	DEN	1	1	0	1		0.0	1	0	0	0	0	0	0	0	0	0	0	0
Jan. 1	@SD	4	2	2	0		0.0	0	0	0	0	0	0	0	0	0	0	0	0
TOTALS		23	14	9	5	1.0	8.0	3	0	0	0	0	0	0	0	0	0	0	0



X Signed by Tampa Bay to the practice squad on October 9, 2017. Promoted to the active roster on November 29, 2017.

ORIGINALLY ENTERED NFL:

X Originally entered the NFL as a seventhround pick (250th overall) with the Detroit Lions in the 2017 NFL Draft.

2020 HIGHLIGHTS:

- X Played in a reserve role Weeks 1 & 2.
- X At Denver (9/27), blocked a punt, which he recovered, helping set up Tampa Bay's first touchdown of the game. The blocked punt was the first for the Buccaneers since 2015 (Jeremiah George, 12/17/15 vs. Chicago).
- X Played in a reserve role Weeks 4-6.
- X At Las Vegas (10/25), recorded one tackle.



- X Played in eight games and recorded two special teams tackles.
- X Spent Weeks 1-3 on the practice squad.
- X Promoted to the active roster on September 24.
- X Inactive games 4-8.
- X Made season debut, playing on special teams and recording one tackle in win vs. Arizona (11/10).
- X Played on special teams vs. New Orleans (11/17).
- X Notched one special teams tackle in win at Atlanta (11/24).
- X Played in a reserve role in win at Jacksonville (12/1).
- X Registered one special teams tackle in win vs. Indianapolis (12/8)
- X Saw action in a reserve role in win at Detroit (12/15).

X Recorded one special teams tackle vs. Houston (12/21).

COLLEGE:

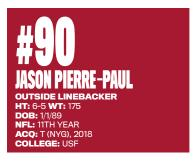
- X Played in 49 games at Eastern Michigan (2012-16), recording 166 tackles, 33.5 tackles for loss, 20.0 sacks, eight passes defensed and seven forced fumbles.
- X Recorded a career-best 14.5 tackles for loss, 8.5 sacks and five forced fumbles as a senior (2016), accumulating 42 tackles in 13 games.
- X Sat out the 2015 season as a medical redshirt.
- X Named first team All-MAC as a junior (2014), leading the MAC with 7.5 sacks and adding a career-best 64 tackles with 14 tackles for loss and two forced fumbles in 12 games played.
- X Honored with the John E. Borowiec Most Valuable Defensive Player Award in back-to-back seasons (2013-14) during his time with the Eagles and as the 2014 Team MVP at the end-of-year banquet.
- X Played in all 12 games as a sophomore (2013), collecting 44 tackles, five tackles for loss, four sacks and three passes defensed.
- X Appeared in all 12 games as a freshman (2012), recording 16 tackles.



- X Recognized as the E-Gridiron Group Defensive Newcomer of the Year at the team's 2012 banquet.
- X Majored in communications.

PERSONAL/COMMUNITY:

- X Attended Saint Rita High School (Chicago, Illinois).
- X Named 2011 Chicago Tribune All-State honorable mention, Chicago Sun Times All-Area honorable mention and first team All-Catholic League Blue.
- X Led his team to a Catholic League Championship in 2010.
- X Son of James O'Connor and Donna Craig.
- X Born Patrick Joseph O'Connor on November 1, 1993.
- X O'Connor, along with the defensive lineman hosted the 8th annual "D-Line Delivers Christmas". Local families were surprised with a tour of AdventHealth Training Center, dinner with D-Line, and a shopping spree at Target.









X Joined Tampa Bay on March 22, 2018 in a trade with the New York Giants.

ORIGINALLY ENTERED NFL:

X Originally entered the NFL as a firstround pick (15th overall) of the New York Giants in the 2010 NFL Draft.

AWARDS & ACCOLADES:

- X 2011 First-Team All-Pro Selection
- X 2x Pro Bowl Selection (2011, 2012)
- X NFC Defensive Player of the Month (December 2011)
- X 4x NFC Defensive Player of the Week (Week 12, 2016; Week 11, 2013; Week 16, 2011; Week 14, 2011)

CAREER HIGHLIGHTS:

- X Played with the New York Giants (2010-17) before joining Tampa Bay.
- X Has started in 116-of-144 career regular season games, totaling 529 tackles, 114 tackles for loss, 85.0 sacks, 51 passes defensed, 18 forced fumbles, nine fumble recoveries - including a 43-yard fumble returned for a touchdown - and two interceptions, both returned for touchdowns.
- X Started all four games in the 2011 postseason with New York, recording 18 tackles, four passes defensed and a half-sack in helping the Giants win Super Bowl XLVI.
- X Since 2012, when he scored his first touchdown, Pierre-Paul has three return touchdowns (two interceptions, one fumble recovery), which is tied for

- the seventh-most among all front-seven players.
- X Since 2010, when he entered the league, Pierre-Paul's 85.0 sacks are tied for eighth in the league, and his 114 tackles for loss rank tied for 10th among all NFL players.
- X Pierre-Paul's 51 passes defensed are tied for the seventh-most by a frontseven player since 2010.
- X Has 26.5 sacks with Tampa Bay, the ninth-most in franchise history. Since joining the team in 2018, is tied for ninth in the NFL in sacks and seventh in sacks per game (0.80 - minimum 16 games played).
- X Totaled 16.5 sacks in 2011, the fourthmost in a single season in Giants history. That same season, Pierre-Paul led all defensive linemen in tackles (86) and tackles for loss (23).
- X Registered a career-best 3.0 sacks in a win at Cleveland (11/27/16), which he matched in a win at Denver (10/15/17).
- X In that same game against Cleveland (11/27/16), recovered a fumble and returned it 43 yards for a touchdown.
- X Recorded first career interception in a win at Dallas, returning it 28 yards for a touchdown. Had his second career interception (also returned for a touchdown, 24 yards) in a win against Green Bay (11/17/13).
- X Tallied a career-high 16 tackles against Washington (12/18/11), the most recorded by a defensive lineman dating back to at least 1994, per Stats, Inc.
- X Forced a career-best two fumbles in a win at Jacksonville (11/28/10).

- X Made first career start at Washington (9/11/11), notching two sacks and a forced fumble, along with six tackles.
- X Made NFL debut against Carolina (9/12/10).

- X Tied for fifth in the NFL in sacks (5.5) and tied for third in forced fumbles (three). His three "strip-sacks" are tied for the second-most in the NFL.
- X Tampa Bay's defense is No. 1 in the league in yards allowed per play (4.75), rushing yards allowed per game (66.0) and yards allowed per rush (3.00), while ranking third in yards allowed per game (291.3), tying for the second-most sacks (25.0) and tying for the third-most takeaways (12).
- X At New Orleans (9/13), notched three tackles (one for loss) and a nine-yard sack of Drew Brees.
- X Recorded four tackles, a sack and a fumble recovery against Carolina (9/20).
- X At Denver (9/27), recorded a sackfumble and was part of a defense that limited the Broncos to 226 net yards, including 42 rushing yards.
- X From Week 16, 2019-Week 3, 2020, Pierre-Paul recorded a sack in five consecutive games, tied for the thirdlongest streak in franchise history. During that span he had 8.0 total sacks, the most in the NFL.
- X Registered two tackles against L.A. Chargers (10/4). Part of a defense that limited the Chargers to 46 yards on 23 carries (2.0 avg).

- X On Thursday Night Football at Chicago (10/8), recorded four tackles, including a strip-sack of Bears OB Nick Foles, Part of a defense that held the Bears to 35 rushing vards on 14 attempts (2.5 avg.).
- X Tampa Bav's defense held three consecutive opponents under 50 rushing yards (Weeks 3-5), establishing a new franchise record.
- X Recorded six tackles, 1.5 sacks and a forced fumble in a win against Green Bay (10/18).
- X Pierre-Paul was part of a defense that limited the Packers to just 201 net yards, the fewest allowed by a Buccaneers defense since 2010. Packers OB Aaron Rodgers posted a quarterback rating of 35.4, the third-lowest single-game mark of his career.
- X Started at Las Vegas (10/25), helping limit the Raiders to 76 rushing yards on 24 carries (3.2 avg.).
- X Dating back to last season. the Buccaneers defense has held 13 consecutive opponents under rushing vards, a franchise record and tied for the third-longest streak in the NFL since the 1970 NFL/AFL merger.

2019 HIGHLIGHTS:

- X Played in 10 games, with eight starts, recording 27 tackles, including nine for loss, 8.5 sacks, two forced fumbles and two passes defensed.
- X Has recorded 21 sacks and 25 tackles for loss in 26 games with the Buccaneers, both tied for 11th in the NFL over the past two seasons.
- X Missed first six games while on the Reserve/Non-Football Injury List.

2018-20 NFL SACKS/GAME (MIN. 16 GP) 2010-20 NFL SACKS Name (Team) Sacks/Gm. Name (Team) Sacks 1. Aaron Donald (LAR) 1.05 1. Von Miller (DEN) 106.0 2. Myles Garrett (CLE) 0.98 2. J.J. Watt (HOU) 99.0 3. Danielle Hunter (MIN) 0.91 3. Chandler Jones (ARI) 97.0 4. Chandler Jones (ARI) 0.89 4. Cameron Wake (Free Agent) 95.0 5. T.J. Watt (PIT) 0.87 5. Ryan Kerrigan (WAS) 94.0 6. Chris Jones (KC) 0.83 6. Justin Houston (IND) 93.0 7. Jason Pierre-Paul (TB) 0.80 7. Cameron Jordan (NO) 88.5 8. Cameron Jordan (NO) 0.76 8. Jason Pierre-Paul (TB) 85.0 9. J.J. Watt (HOU) 0.74 8. Calais Campbell (BAL) 85.0 82.5 10. Joey Bosa (LAC) 0.74 10. Carlos Dunlap (CIN)

- X Made an immediate impact in his return, at Tennessee (10/27), recording a sack on his first snap (second of game) and adding two additional tackles for loss.
- X Recorded three tackles, a half-sack, one pass defensed and three quarterback hits at Seattle (11/3).
- X Made first start of the season in win vs. Arizona (11/10), recording three tackles and one quarterback hit.
- X Registered three tackles in start vs. New Orleans (11/17).
- X Notched a sack-fumble of Matt Ryan, which was returned for a Buccaneers touchdown, in win at Atlanta (11/24).
- X Collected three tackles, including two for loss, and sack in win at Jacksonville (12/1).
- X Recorded one tackle in win vs. Indianapolis (12/8). Helped seal 38-35 victory by batting pass on Colts' final play, which was caught by Indianapolis QB Jacoby Brissett and resulted in no gain.
- X Registered one tackle in win at Detroit (12/15).
- X Matched a career high with three sacks vs. Houston (12/21).

COLLEGE/PERSONAL/ COMMUNITY:

- X Pierre-Paul participated in Linebackers Light Up the Holidays event as part of the 2019 holiday season, helping surprise a group of children with a shopping spree at Target.
- X Spent time at three schools College of the Canvons (Santa Clarita, California) in 2007, Fort Scott Community College



(Fort Scott, Kansas) in 2008 and South Florida in 2009.

- X In his college career, he played in 35 games, recording 161 tackles, 56 tackles for loss, 31.0 sacks, nine passes defensed. seven forced fumbles. three fumble recoveries and two interceptions.
- X In his lone season at USF (2009), earned first-team All-America honors from Pro Football Weekly and was a consensus first-team All-Big East selection.
- X Earned All-American and All-Jayhawk Football Conference honors at Fort Scott (2008).
- X Named All-American and first-team All-Western State Conference at College of the Canyons (2007).
- X Majored in interdisciplinary services.
- X Attended Deerfield Beach High School (Deerfield Beach, Florida).
- X Lettered in basketball four times before playing football as a senior and earning Class 6A All-District IX consideration.
- X Has a son, Josiah, and a daughter, Jolene.
- X Born Jason Andrew Pierre-Paul on January 1, 1989 in Deerfield Beach, Florida.

PIERRE-PAUL'S CAREER STATISTICS

																		ST	
				Ta	ackle	es				INT				Fu	ımb	les	T	ack	des
Year	Team	GP	GS	Т	S	Α	Sk	Yds	No	Yds	Lg	TD	PD	FF	FR	Yds	Т	s	Α
2010	N.Y. Giants	16	0	21	17	4	4.5	36.0	0	0	0	0	6	2	2	54	0	0	0
2011	N.Y. Giants	16	12	86	66	20	16.5	112.0	0	28	28t	1	7	2	0	0	0	0	0
2012	N.Y. Giants	16	15	66	43	23	6.5	67.0	1	24	24t	1	5	1	1	10	0	0	0
2013	N.Y. Giants	11	6	27	20	7	2.0	15.0	1	0	0	0	4	0	0	0	0	0	0
2014	N.Y. Giants	16	16	76	54	22	12.5	88.5	0	0	0	0	6	3	1	0	0	0	0
2015	N.Y. Giants	8	8	26	21	5	1.0	9.0	0	0	0	0	6	0	2	0	0	0	0
2016	N.Y. Giants	12	12	53	35	18	7.0	40.5	0	0	0	0	8	3	1	43	0	0	0
2017	N.Y. Giants	16	16	68	48	20	8.5	48.5	0	0	0	0	5	2	0	0	0	0	0
2018	Tampa Bay	16	16	58	48	10	12.5	84.0	0	0	0	0	2	1	1	0	0	0	0
2019	Tampa Bay	10	8	27	24	3	8.5	47.0	0	0	0	0	2	2	0	0	0	0	0
2020	Tampa Bay	7	7	21	11	10	5.5	47.0	0	0	0	0	0	3	1	6	0	0	0
NFL To	otals	144	116	529	387	142	85.0	594.5	2	52	0	2	51	19	9	113	0	0	0
PLAY	DFFS																		

				Ta	acki	es			II	T			F	umb	les	T	ack	les
Year	Team	GP	GS	<u>T</u>	S	Α	Sk Y	ds N	o Y	ds Lg	TD	PD	FF	FR	Yds	<u>T</u>	S	Α
2011	N.Y. Giants	4	4	18	15	3	0.5 3	.5 ()	0 0	0	4	0	0	0	0	0	0
Posts	season	4	4	18	15	3	0,5 3	.5 (0	0 0	0	4	0	0	0	0	0	0

SINGLE-GAME HIGHS

Tackles: 16 vs. Washington, 12/18/2011 (w/N.Y. Giants)
Sacks: 3.0, three times, last vs. Houston, 12/21/19
Interceptions: 1, twice, last vs. Green Bay, 11/17/13 (w/N.Y. Giants)
Passes Defensed: 2, nine times, last vs. New Orleans, 12/9/18
Forced Fumbles: 2, vs. Jacksonville, 11/28/10 (w/N.Y. Giants)
Fumble Recoveries: 1, nine times, last vs. Carolina (9/20/20)
Touchdowns: 1, three times, last at Cleveland, 11/27/16 (FR-TD, w/N.Y. Giants)

PIERRE-PAUL'S GAME-BY-GAME STATISTICS

2020																		ST	
		TA	CKI	.ES					IN.	TERC	EPT	ION	S	FU	JMB	LES	TA	CKL	ES
DATE	OPP	<u>T</u>	S	Α	TFL	SK	YDS	QH	NO	YDS	LG	TD	PD	FF	FR	YDS	T_	S	<u>A</u>
Sept. 13	@NO	3	2	1	1	1.0	9.0	1	0	0	0	0	0	0	0	0	0	0	0
Sept. 20	CAR	4	3	1	1	1.0	6.0	1	0	0	0	0	0	0	1	6	0	0	0
Sept. 27	@DEN	2	1	1	0	1.0	0.0	1	0	0	0	0	0	1	0	0	0	0	0
Oct. 4	LAC	2	0	2	0	0.0	0.0	0	0	0	0	0	0	0	0	0	0	0	0
Oct. 8	@CHI	4	3	1	0	1.0	17.0	1	0	0	0	0	0	1	0	0	0	0	0
Oct. 18	GB	6	2	4	0	1.5	15.0	3	0	0	0	0	0	1	0	0	0	0	0
Oct. 25	@LV	0	0	0	0	0.0	0.0	0	0	0	0	0	0	0	0	0	0	0	0
Nov. 2	@NYG																		
Nov. 8	NO																		
Nov. 15	@CAR																		
Nov. 23	LAR																		
Nov. 29	KC																		
Dec. 13	MIN																		
Dec. 20	@ATL																		
Dec. 27	@DET																		
Jan. 3	ATL																		
TOTALS		21	11	10	2	5.5	47.0	7	0	0	0	0	0	3	1	6	0	0	0
\																			

2019																	ST	`
DATE	OPP	TA T	CKI S		TEI	SK YDS	ОΠ		rerc Yds			_		IMBI	LES YDS		CKL S	
					IFL	3K 1 D3				LG	יוו	PU	FF	<u>rr</u>	103			
Sept. 8	SF							serve										
Sept. 12	@CAR							serve										
Sept. 22	NYG							serve										
Sept. 29	@LAR							serve										
Oct. 6	@NO							serve										
Oct. 13	CAR							serve										
Oct. 27	@TEN	3	3	0	3	1.0 4.0	2	0	0	0	0	0	0	0	0	0	0	0
Nov. 3	@SEA	4	2	2	0	0.5 5.0	3	0	0	0	0	1	0	0	0	0	0	0
Nov. 10	ARI	3	2	1	0	0.0 0.0	1	0	0	0	0	0	0	0	0	0	0	0
Nov. 17	NO	3	3	0	0	0.0 0.0	0	0	0	0	0	0	0	0	0	0	0	0
Nov. 24	@ATL	1	1	0	0	1.0 9.0	2	0	0	0	0	0	1	0	0	0	0	0
Dec. 1	@JAC	3	3	0	2	1.0 6.0	3	0	0	0	0	0	0	0	0	0	0	0
Dec. 8	IND	1	1	0	0	0.0 0.0	0	0	0	0	0	0	0	0	0	0	0	0
Dec. 15	@DET	1	1	0	0	0.0 0.0	0	0	0	0	0	0	0	0	0	0	0	0
Dec. 21	HOU	4	4	0	3	3.0 16.0	3	0	0	0	0	0	0	0	0	0	0	0
Dec. 29	ATL	4	4	0	1	2.0 7.0	2	0	0	0	0	1	1	0	0	0	0	0
TOTALS		27	24	3	9	8.5 47.0	16	0	0	0	0	2	2	0	0	0	0	0

´																			`
2018																		ST	
		TA	CKL	.ES					IN ¹	ΓERC	EPT	ION	3	FU	JMB	LES	TA	CKL	.ES
DATE	OPP	Т	S	Α	TFL	SK Y	DS	QH	NO	YDS	LG	TD	PD	FF	FR	YDS	Т	S	<u>A</u>
Sept. 9	@NO	0	0	0	0	0.0	0.0	0	0	0	0	0	0	0	0	0	0	0	0
Sept. 16	PHI	5	5	0	1	1.0	4.0	4	0	0	0	0	0	0	0	0	0	0	0
Sept. 24	PIT	5	5	0	2	2.0 8	3.0	4	0	0	0	0	0	1	0	0	0	0	0
Sept. 30	@CHI	7	6	1	2	1.0 1	0.0	1	0	0	0	0	0	0	0	0	0	0	0
Oct. 14	@ATL	2	2	0	1	1.0 8	3.0	1	0	0	0	0	0	0	0	0	0	0	0
Oct. 21	CLE	3	3	0	1	1.0	7.0	1	0	0	0	0	0	0	0	0	0	0	0
Oct. 28	@CIN	3	2	1	2	2.0 1	6.0	2	0	0	0	0	0	0	0	0	0	0	0
Nov. 4	@CAR	1	0	1	0	0.0	0.0	0	0	0	0	0	0	0	0	0	0	0	0
Nov. 11	WAS	1	0	1	0		0.0	0	0	0	0	0	0	0	0	0	0	0	0
Nov. 18	@NYG	7	4	3	1	1.5 1	3.0	2	0	0	0	0	0	0	0	0	0	0	0
Nov. 25	SF	3	3	0	1	1.0 1	1.0	2	0	0	0	0	0	0	0	0	0	0	0
Dec. 2	CAR	3	3	0	1	1.0	4.0	2	0	0	0	0	0	0	0	0	0	0	0
Dec. 9	NO	8	7	1	1	0.0	0.0	0	0	0	0	0	2	0	1	0	0	0	0
Dec. 16	@BAL	2	2	0	1	0.0	0.0	0	0	0	0	0	0	0	0	0	0	0	0
Dec. 23	@DAL	4	2	2	1		0.0	0	0	0	0	0	0	0	0	0	0	0	0
Dec. 30	ATL	4	4	0	1	1.0 3	3.0	1	0	0	0	0	0	0	0	0	0	0	0
TOTALS		58	48	10	16	12.58	4.0	20	0	0	0	0	2	1	1	0	0	0	0
																			_

2017 (W/N.Y. C	AIE	NTS)													ST	
			CKI					IN	TERC	EPT	ION	S	FU	JMB	LES	TA	CKL	.ES
DATE	OPP	<u>T</u>	S	Α	TFL	SK YDS	QH	NO	YDS	LG	TD	PD	FF	FR	YDS	T_	S	Α
Sept. 10	@DAL	5	3	2	1	0.0 0.0	1	0	0	0	0	0	0	0	0	0	0	0
Sept. 18	DET	3	3	0	0	1.0 3.0	1	0	0	0	0	0	1	0	0	0	0	0
Sept. 24	@PHI	5	1	4	0	0.0 0.0	0	0	0	0	0	0	0	0	0	0	0	0
Oct. 1	@TB	4	3	1	0	0.5 4.5	1	0	0	0	0	0	0	0	0	0	0	0
Oct. 8	LAC	4	4	0	0	0.0 0.0	1	0	0	0	0	0	0	0	0	0	0	0
Oct. 15	@DEN	8	7	1	3	3.0 17.0	2	0	0	0	0	0	1	0	0	0	0	0
Oct. 22	SEA	4	3	1	0	0.0 0.0	1	0	0	0	0	0	0	0	0	0	0	0
Nov. 5	LAR	3	3	0	0	0.0 0.0	0	0	0	0	0	0	0	0	0	0	0	0
Nov. 12	@SF	5	4	1	2	0.0 0.0	0	0	0	0	0	0	0	0	0	0	0	0
Nov. 19	KC	5	3	2	0	0.0 0.0	0	0	0	0	0	2	0	0	0	0	0	0
Nov. 23	@WAS	5	3	2	2	2.0 14.0	2	0	0	0	0	1	0	0	0	0	0	0
Dec. 3	@OAK	3	1	2	1	0.0 0.0	0	0	0	0	0	0	0	0	0	0	0	0
Dec. 10	DAL	5	2	3	0	0.0 0.0	1	0	0	0	0	0	0	0	0	0	0	0
Dec. 17	PHI	3	2	1	0	0.0 0.0	0	0	0	0	0	0	0	0	0	0	0	0
Dec. 24	@ARI	4	4	0	1	1.0 4.0	2	0	0	0	0	1	0	0	0	0	0	0
Dec. 31	WAS	2	2	0	1	1.0 6.0	1	0	0	0	0	1	0	0	0	0	0	0
TOTALS		68	48	20	11	8.5 48.5	13	0	0	0	0	5	2	0	0	0	0	<u> </u>

2016 (W/N.Y. (GIA	NTS	5)													ST	
		TA	CKI	LES				IN.	TERC	EPT	ION	S	FU	JMB	LES	TA	CKL	.ES
DATE	OPP	<u>T</u>	S	<u>A</u>	TFL	SK YDS	QH	NO	YDS	LG	TD	PD	FF	FR	YDS	<u> </u>	<u>s</u>	<u>A</u>
Sept. 11	@DAL	6	4	2	0	0.0 0.0	2	0	0	0	0	0	0	0	0	0	0	0
Sept. 18	NO	1	1	0	0	0.0 0.0	1	0	0	0	0	1	0	0	0	0	0	0
Sept. 25	WAS	8	6	2	2	1.0 6.0	1	0	0	0	0	1	1	0	0	0	0	0
Oct. 3	@MIN	2	1	1	0	0.0 0.0	1	0	0	0	0	0	0	0	0	0	0	0
Oct. 9	@GB	7	6	1	0	0.0 0.0	0	0	0	0	0	0	0	0	0	0	0	0
Oct. 16	BAL	3	2	1	0	0.0 0.0	1	0	0	0	0	2	0	0	0	0	0	0
Oct. 23	@LA	1	0	1	0	0.5 1.5	1	0	0	0	0	0	0	0	0	0	0	0
Nov. 6	PHI	5	3	2	1	0.0 0.0	2	0	0	0	0	1	0	0	0	0	0	0
Nov. 14	CIN	5	2	3	0	0.0 0.0	2	0	0	0	0	2	0	0	0	0	0	0
Nov. 20	CHI	5	4	1	1	2.5 19.0	3	0	0	0	0	1	1	0	0	0	0	0
Nov. 27	@CLE	7	5	2	3	3.0 14.0	2	0	0	0	0	0	1	1	43	0	0	0
Dec. 4	@PIT	3	1	2	0	0.0 0.0	0	0	0	0	0	0	0	0	0	0	0	0
Dec. 11	DAL							Inactiv	/e									
Dec. 18	DET							Inactiv	/e									
Dec. 22	@PHI							Inactiv	/e									
Jan. 1	@WAS							Inactiv	/e									
TOTALS		53	35	18	7	7.0 40.5	16	0	0	0	0	8	3	1	43	0	0	0

2015 (W/N.Y. (NTS CKI					INT	renc	EPT	ION:	5	FU	IMBI	LES	TA	ST CKL	
DATE	OPP	Т	S	Α	TFL	SK YDS	QH	NO	YDS	LG	TD	PD	FF	FR	YDS	т	S	Α
Sept. 13	@DAL																	
Sept. 20	ATL																	
Sept. 24	WAS																	
Oct. 4	@BUF																	
Oct. 11	SF																	
Oct. 19	@PHI																	
Oct. 25	DAL																	
Nov. 1	@NO																	
Nov. 8	@TB	2	2	0	0	0.0 0.0	2	0	0	0	0	0	0	0	0	0	0	0
Nov. 15	NE	0	0	0	0	0.0 0.0	1	0	0	0	0	1	0	0	0	0	0	0
Nov. 29	@WAS	4	2	2	1	0.0 0.0	0	0	0	0	0	0	0	0	0	0	0	0
Dec. 6	NYJ	6	5	1	2	0.0 0.0	1	0	0	0	0	1	0	1	0	0	0	0
Dec. 14	@MIA	3	1	2	0	0.0 0.0	1	0	0	0	0	0	0	1	0	0	0	0
Dec. 20	CAR	3	3	0	1	1.0 9.0	1	0	0	0	0	1	0	0	0	0	0	0
Dec. 27	@MIN	2	2	0	0	0.0 0.0	1	0	0	0	0	1	0	0	0	0	0	0
Jan. 3	PHI	6	6	0	0	0.0 0.0	0	0	0	0	0	2	0	0	0	0	0	0
TOTALS		26	21	5	4	1.0 9.0	7	0	0	0	0	6	0	0	0	0	0	0

2014 (W/N.Y. C		NTS CKI					IN	TERC	EDT	ION		-	ше	LES	т.	ST CKI	
DATE	OPP	T	S	A	TFL	SK YDS	QH		YDS			_	FF		YDS	T	S	A
Sept. 8	@DET	4	2	2	0	0.0 0.0	0	0	0	0	0	0	0	0	0	0	0	0
Sept. 14	ARI	4	2	2	2	1.5 8.5	2	0	0	0	0	2	0	0	0	0	0	0
Sept. 21	HOU	7	6	1	1	0.0 0.0	0	0	0	0	0	1	0	0	0	0	0	0
Sept. 25	@WAS	7	1	6	0	0.0 0.0	0	0	0	0	0	0	0	0	0	0	0	0
Oct. 5	ATL	5	2	3	0	0.0 0.0	2	0	0	0	0	1	0	0	0	0	0	0
Oct. 12	@PHI	4	4	0	0	0.0 0.0	0	0	0	0	0	0	0	0	0	0	0	0
Oct. 19	@DAL	6	6	0	3	2.0 12.0	3	0	0	0	0	0	0	0	0	0	0	0
Nov. 3	IND	2	1	1	0	0.0 0.0	1	0	0	0	0	1	0	0	0	0	0	0
Nov. 9	@SEA	7	6	1	1	0.0 0.0	1	0	0	0	0	1	1	0	0	0	0	0
Nov. 16	SF	1	1	0	0	0.0 0.0	0	0	0	0	0	0	0	0	0	0	0	0
Nov. 23	DAL	2	2	0	0	0.0 0.0	1	0	0	0	0	0	0	1	0	0	0	0
Nov. 30	@JAX	4	3	1	1	1.5 9.5	2	0	0	0	0	0	0	0	0	0	0	0
Dec. 7	@TEN	7	4	3	2	2.0 15.0	1	0	0	0	0	0	1	0	0	0	0	0
Dec. 14	WAS	7	6	1	2	2.5 17.5	5	0	0	0	0	0	1	0	0	0	0	0
Dec. 21	@STL	4	4	0	1	1.0 5.0	1	0	0	0	0	0	0	0	0	0	0	0
Dec. 28	PHI	5	4	1	3	2.0 21.0	2	0	0	0	0	0	0	0	0	0	0	0
TOTALS		76	54	22	16	12.588.5	21	0	0	0	0	6	3	1	0	0	0	o

/																			
2013 (W/N.Y.	GIA	NTS	S)														ST	
		TA	CK	LES					IN.	TERC	EPTI	ONS	S	FU	JMB	LES	TA	CKL	.ES
DATE	OPP	T	S	Α	TFL	SK	YDS	QH	NO	YDS	LG	TD	PD	FF	FR	YDS	T_	S	<u>A</u>
Sept. 8	@DAL	1	1	0	1	1.0	11.0	1	0	0	0	0	0	0	0	0	0	0	0
Sept. 15	DEN	5	4	1	0	0.0	0.0	0	0	0	0	0	0	0	0	0	0	0	0
Sept. 22	@CAR	5	5	0	1	0.0	0.0	0	0	0	0	0	0	0	0	0	0	0	0
Sept. 29	@KC	1	1	0	0	0.0	0.0	0	0	0	0	0	0	0	0	0	0	0	0
Oct. 6	PHI	1	1	0	1	0.0	0.0	2	0	0	0	0	1	0	0	0	0	0	0
Oct. 10	@CHI	2	1	1	1	0.0	0.0	0	0	0	0	0	0	0	0	0	0	0	0
Oct. 21	MIN	2	1	1	0	0.0	0.0	2	0	0	0	0	1	0	0	0	0	0	0
Oct. 27	@PHI	2	2	0	1	0.0	0.0	0	0	0	0	0	1	0	0	0	0	0	0
Nov. 10	OAK	4	2	2	1	0.0	4.0	1	0	0	0	0	0	0	0	0	0	0	0
Nov. 17	GB	3	1	2	0	0.0	0.0	0	1	24	24t	1	1	0	0	0	0	0	0
Nov. 24	DAL	1	1	0	0	0.0	0.0	0	0	0	0	0	0	0	0	0	0	0	0
Dec. 1	@WAS								Inactiv	e									
Dec. 8	@SD								Inactiv	e									
Dec. 15	SEA								Inactiv	e									
Dec. 22	@DET								Inactiv	e									
Dec. 29	WAS								Inactiv	⁄e									
TOTALS		27	20	7	6	1.0	15.0	6	1	24	24T	1	4	0	0	0	0	0	0

2012 (W/N.Y.	GIA	NTS	5)													ST	`
			CKI					IN	ΓERC	EPTI	ON	S	FU	JMBI	LES	TA	CKL	.ES
DATE	OPP	<u>T</u>	S	Α	TFL	SK YDS	QH	NO	YDS	LG	TD	PD	FF	FR	YDS	т_	S	Α
Sept. 5	DAL	4	3	1	1	0.0 0.0	0	0	0	0	0	0	0	0	0	0	0	0
Sept. 16	TB	8	4	4	2	1.0 8.0	1	0	0	0	0	0	0	0	0	0	0	0
Sept. 20	@CAR	3	1	2	0	0.5 3.0	2	0	0	0	0	2	0	0	0	0	0	0
Sept. 30	@PHI	2	2	0	1	0.0 0.0	0	0	0	0	0	0	0	0	0	0	0	0
Oct. 7	CLE	2	1	1	0	0.0 0.0	0	0	0	0	0	1	0	0	0	0	0	0
Oct. 14	@SF	3	2	1	2	2.0 20.0	3	0	0	0	0	1	0	0	0	0	0	0
Oct. 21	WAS	4	3	1	1	1.0 12.0	1	0	0	0	0	0	1	0	0	0	0	0
Oct. 28	@DAL	4	3	1	1	1.0 9.0	1	1	28	28t	1	1	0	0	0	0	0	0
Nov. 4	PIT	8	6	2	2	1.0 12.0	1	0	0	0	0	0	0	0	0	0	0	0
Nov. 11	@CIN	5	3	2	1	0.0 0.0	0	0	0	0	0	0	0	0	0	0	0	0
Nov. 25	GB	3	1	2	0	0.0 0.0	0	0	0	0	0	0	0	1	10	0	0	0
Dec. 3	@WAS	3	1	2	0	0.0 0.0	0	0	0	0	0	0	0	0	0	0	0	0
Dec. 9	NO	6	5	1	0	0.0 0.0	0	0	0	0	0	0	0	0	0	0	0	0
Dec. 16	@ATL	2	2	0	0	0.0 0.0	0	0	0	0	0	0	0	0	0	0	0	0
Dec. 23	@BAL	4	2	2	1	0.0 0.0	1	0	0	0	0	0	0	0	0	0	0	0
Dec. 30	PHI	5	4	1	1	0.0 0.0	0	0	0	0	0	0	0	0	0	0	0	0
TOTALS		66	43	23	13	6.5 64.0	10	1	28	28T	1	5	1	1	10	0	0	0

2011 (W/N.Y. G	IAI	ITS)													ST	`
		TA	CKI	.ES				IN'	TERC	EPT	ION	5	FU	MB	LES	TA	CKL	.ES
DATE	OPP	T	S	Α	TFL	SK YDS	QH	NO	YDS	LG	TD	PD	FF	FR	YDS	T_	S	<u>A</u>
Sept. 11	@WAS	6	5	1	3	2.0 26.0	1	0	0	0	0	0	1	0	0	0	0	0
Sept. 19	STL	2	2	0	2	0.5 4.0	2	0	0	0	0	1	0	0	0	0	0	0
Sept. 25	@PHI	9	7	2	2	2.0 12.0	2	0	0	0	0	1	0	0	0	0	0	0
Oct. 2	@ARI	4	2	2	0	0.0 0.0	1	0	0	0	0	1	0	0	0	0	0	0
Oct. 9	SEA	5	5	0	2	2.0 8.0	3	0	0	0	0	1	0	0	0	0	0	0
Oct. 16	BUF	3	3	0	1	1.0 9.0	2	0	0	0	0	1	0	0	0	0	0	0
Oct. 30	MIA	5	3	2	1	1.0 0.0	2	0	0	0	0	0	0	0	0	0	0	0
Nov. 6	@NE	3	1	2	1	1.0 4.0	1	0	0	0	0	0	0	0	0	0	0	0
Nov. 13	@SF	2	2	0	0	0.0 0.0	0	0	0	0	0	0	0	0	0	0	0	0
Nov. 20	PHI	4	3	1	1	1.0 3.0	1	0	0	0	0	0	0	0	0	0	0	0
Nov. 28	@NO	6	5	1	1	0.0 0.0	1	0	0	0	0	0	0	0	0	0	0	0
Dec. 4	GB	3	3	0	2	0.0 0.0	2	0	0	0	0	2	0	0	0	0	0	0
Dec. 11	@DAL	8	6	2	2	2.0 12.0	2	0	0	0	0	0	1	0	0	0	0	0
Dec. 18	WAS	16	11	5	2	1.0 8.0	3	0	0	0	0	0	0	0	0	0	0	0
Dec. 24	@NYJ	5	4	1	2	2.0 14.0	3	0	0	0	0	0	0	0	0	0	0	0
Jan. 1	DAL	5	4	1	1	1.0 12.0	2	0	0	0	0	0	0	0	0	0	0	0
TOTALS		86	66	20	23	16.5112.0	28	0	0	0	0	7	2	0	0	0	0	0
PLAYOF																		
Jan. 8	ATL	8	6	2	2	0.0 0.0	0	0	0	0	0	0	0	0	0	0	0	0
Jan. 15	@GB	2	2	0	0	0.0 0.0	0	0	0	0	0	1	0	0	0	0	0	0
Jan. 22	@SF	6	5	1	1	0.5 3.5	1	0	0	0	0	1	0	0	0	0	0	0
Feb. 5	@NE	2	2	0	1	0.0 0.0	1	0	0	0	0	2	0	0	0	0	0	0
TOTALS		18	15	3	4	0.5 3.5	2	0	0	0	0	4	0	0	0	0	0	0

2010	W/N.Y.	GIA	NTS	S)													ST	•
			CKI					IN	TERC	EPT	ION	S	FU	JMB	LES	TA	CKL	ES
DATE	OPP	<u>T</u>	S	Α	TFL	SK YDS	QBH	NO	YDS	LG	TD	PD	FF	FR	YDS	T_	S	<u>A</u>
Sept. 12	CAR	1	0	1	0	0.0 0.0	0	0	0	0	0	0	0	0	0	1	1	0
Sept. 19	@IND	0	0	0	0	0.0 0.0	0	0	0	0	0	0	0	0	0	0	0	0
Sept. 26	TEN	1	1	0	1	0.0 0.0	0	0	0	0	0	0	0	0	0	0	0	0
Oct. 3	CHI	0	0	0	0	0.0 0.0	0	0	0	0	0	0	0	0	0	0	0	0
Oct. 10	@HOU	0	0	0	0	0.0 0.0	1	0	0	0	0	1	0	0	0	2	2	0
Oct. 17	DET	2	2	0	1	0.0 0.0	0	0	0	0	0	0	0	0	0	2	2	0
Oct. 25	@DAL	0	0	0	0	0.0 0.0	1	0	0	0	0	0	0	0	0	0	0	0
Nov. 7	@SEA	0	0	0	0	0.0 0.0	0	0	0	0	0	0	0	0	0	0	0	0
Nov. 14	DAL	1	1	0	0	0.0 0.0	0	0	0	0	0	1	0	0	0	0	0	0
Nov. 21	@PHI	0	0	0	0	0.0 0.0	0	0	0	0	0	0	0	0	0	1	1	0
Nov. 28	JAC	6	5	1	0	2.0 18.0	1	0	0	0	0	0	2	0	0	2	1	1
Dec. 5	WAS	3	3	0	2	2.0 15.0	2	0	0	0	0	1	0	1	0	0	0	0
Dec. 13	@MIN	2	1	1	1	0.0 0.0	0	0	0	0	0	1	0	0	0	0	0	0
Dec. 19	PHI	2	2	0	1	0.5 3.0	2	0	0	0	0	2	0	0	0	0	0	0
Dec. 26	@GB	3	2	1	1	0.0 0.0	0	0	0	0	0	0	0	0	0	0	0	0
Jan. 2	@WAS	0	0	0	0	0.0 0.0	1	0	0	0	0	0	0	1	0	1	1	0
TOTALS		21	17	4	7	4.5 36.0	8	0	0	0	0	6	2	2	0	9	8	1





X Signed by Tampa Bay on March 14, 2019, as an unrestricted free agent from the San Francisco 49ers.

ORIGINALLY ENTERED NFL:

X Originally entered the NFL as a fifthround pick (165th overall) of the San Francisco 49ers in the 2015 NFL Draft.

AWARDS & ACCOLADES:

X NFC Special Teams Player of the Week (Week 9, 2018).

CAREER HIGHLIGHTS:

- X Played with the San Francisco 49ers (2015-18), before joining the Buccaneers.
- X Has played in 87 career regular season games, logging 419 punts (one blocked) for 18,317 yards (43.7 avg.), with 18 touchbacks, 141 punts inside the 20 and a net average of 39.8 yards.
- X Has kicked off 385 times, with 302 touchbacks (78.4 pct.).

- X Since entering the league in 2015, Pinion's 141 punts inside the 20 rank eighth in the NFL.
- X His 78.4 touchback percentage ranks second the league since 2015.
- X Set an NFL single-season record in 2019 with 88 touchbacks on kickoffs.
- X Earned NFC Special Teams Player of the Week after punting three times for 134 yards (career-high 54.7 avg.) with a net average of 48.0 against the Oakland Raiders (11/1/18)
- X Single-game career high for punts inside the 20 is four, accomplished six times (most recently at Arizona Cardinals, 10/28/18).
- X Notched a career-best 48.4 net punting average at Arizona (10/1/17).
- X Registered a career-long 65-yard punt against the Dallas Cowboys (10/2/16).
- X Recorded a career-high 433 punting yards at Chicago Bears (12/6/15), while tying a career-high nine punts (matched three times).

X Made NFL debut against Minnesota Vikings (9/14/15), punting three times for 140 yards, with two inside the 20.

2020 HIGHLIGHTS:

- X Tied for 10th in the NFL in punts inside the 20 (10), while leading the NFL in touchback percentage (90.9) total touchbacks (40).
- X At New Orleans (9/13), punted five times for 236 yards (47.2 avg.) and had all four kickoffs go for touchbacks.
- X Punted four times for 168 yards, with a net average of 42.3, including two punts inside the 20 against Carolina (9/20). Also had all six kickoffs go for touchbacks.
- X Placed three of his five punts at Denver (9/27) inside the 20-yard line, while recording all six kickoffs for touchbacks.
- X Punted three times for 171 yards (57.0) avg.), placing two inside the 20-yard line and finishing the day with a 53.7 net average. Also made a tackle on special teams.
- X His 53.7 net punting average in Week 4 is the highest for any NFL punter with at least three punts in a game since 2018 (Seattle P Michael Dickson, Week 1 vs. Denver).
- X On Thursday Night Football at Chicago (10/8), punted three times for 140 yards (46.7 avg.) with one inside the 20, for a net average of 44.7.
- X Punted five times for 192 vards, with zero return yards allowed, placing one punt inside the 20 against Green Bay (10/18). Also placed all seven kickoffs four touchbacks.
- X At Las Vegas (10/25), punted three times for 128 yards with no returns, a 42.7 net average. One of his punts was placed for inside the 20. Seven-of-eight kickoffs went for a touchback, with lone kickoff returned only four yards.

2019 HIGHLIGHTS:

- X Established an NFL single-season record with 88 touchbacks.
- X Ranked second in the NFL in touchback percentage (90.7)
- X Made Buccaneers debut in season opener vs. San Francisco (9/8), punting

- for 42 yards (21.0 avg.), with one punt inside the 20.
- X Posted a net average of 42.7 yards on six punts, including two placed inside the 20 and a long of 63, in win at Carolina (9/12).
- X Placed one of four punts inside the 20 and recorded six touchbacks on seven kickoffs vs. New York Giants (9/22).
- X Punted twice for 88 vards and recorded nine touchbacks on 10 kickoffs in win at Los Angeles Rams (9/29).
- X Logged a net average of 42.5 yards on six punts, including two inside the 20, at New Orleans (10/6).
- X Posted a net average of 42.8 yards on six punts, including one inside the 20, vs. Carolina (10/13).
- X On three punts, forced Tennessee (10/27) to start the ensuing drives on its own, 1, 8, and 10 yards lines, resulting in a net average of 43.0.
- X Recorded touchbacks on all eight kickoffs and added a punt inside the 20 at Seattle (11/3).
- X Placed two of his three punts inside the 20-yard line (7, 8) and posted a net average of 46.7 in win vs. Arizona (11/10).
- X Downed one of three punts inside the 20 vs. New Orleans (11/17).
- X Posted a 41.8-yard net average on four punts, with three inside the 20. Also recorded touchbacks on all seven of his kickoffs.
- X Averaged 48.3 yards on four punts, including a long of 63, in win at Jacksonville (12/1).
- X Recorded touchbacks on all seven of his kickoffs in win vs. Indianapolis (12/8).
- X Placed two of his three punts inside the 20 and recorded touchbacks on all seven of his kickoffs in win at Detroit (12/15).
- X Recorded touchbacks on all five of his kickoffs vs. Houston (12/21), giving him 85 on the season, setting an NFL record for most in single season, surpassing Matt Prater's 81 in 2013 with Denver.

COLLEGE/PERSONAL:

X Played in 34 games at Clemson (2012-14), punting 140 times for 5,754 yards

- (41.1 average), with 55 punts inside the 20 and a 39.2 net average.
- X Declared for the NFL Draft following his junior season.
- X Attended Northwest Cabarrus High School (Concord, North Carolina), where he earned USA Today High School All-American honors.
- X Born Bradley Alexander Pinion on June1, 1994, in Mecklenburg, North Carolina.

COMMUNITY:

X Pinion is one of four leaders on the Social Justice board. He helped create

- and participate in several social justice initiatives throughout the year, including a visit to the Juvenile Detention Center and Mock Trial.
- X In November, Buccaneers specialist helped serve dinner to patients undergoing cancer treatments and their families at Florida Cancer Specialist.
- X For every punt downed inside the 20-yard line Pinion sponsored a dog at the Hillsborough County Pet Resource Center, taking care of all costs in hopes of finding them a happy home. Since November 2019, Pinion sponsored a total of 15 dogs.

PINION'S CAREER STATISTICS

					PUNTIN	G OPP						
YEAR	TEAM	GP	NO	YDS	AVG	RET	YDS	NET	ТВ	IN 20	LG	BLK
2015	San Francisco	16	91	3,969	43.6	44	282	39.4	5	31	62	0
2016	San Francisco	16	100	4,402	44.0	40	345	39.8	4	28	65	0
2017	San Francisco	16	75	3.255	43.4	33	138	41.3	1	31	59	0
2018	San Francisco	16	68	2,973	43.7	25	195	39.1	4	22	64	1
2019	Tampa Bay	16	57	2.464	43.2	25	222	38.3	3	19	63	0
2020	Tampa Bay	7	28	1,254	44.8	8	74	41.4	1	10	59	0
NEL To	tale	87	419	18 317	437	174	1 246	39.8	18	141	65	1

SINGLE-GAME HIGHS

Punts: 9, five times, last vs. Seattle, 11/26/17 (w/San Francisco)
Gross Yards: 433, at Chicago, 12/6/15 (w/San Francisco)
Gross Average (min. 4 att.): 50.1, at Arizona, 10/1/17 (w/San Francisco)
Net Average (min. 4 att): 48.4, at Arizona, 10/1/17 (w/San Francisco)
Punts Inside the 20: 4, six times, last at Arizona, 10/28/18 (w/San Francisco)
Longest Punt: 65, vs. Dallas, 10/2/16 (w/San Francisco)
ST Tackles: 6 - 1 in 2020; 1 in 2019; 1 in 2018; 1 in 2016; 2 in 2015

PINION'S GAME-BY-GAME STATISTICS

2020											
2020						PUNTING	_				
DATE	OPP	NO_	YDS	AVG	RET	YDS	NET	<u>TB</u>	IN 20	LG	BLK
Sept. 13	@NO	5	236	47.2	4	59	35.4	0	0	59	0
Sept. 20	CAR	4	168	42.0	2	-1	-0.5	0	2	49	0
Sept. 27	@DEN	5	219	43.8	0	0	39.8	1	3	58	0
Oct. 4	LAC	3	171	57.0	1	10	53.7	0	2	58	0
Oct. 8	@CHI	3	140	46.7	1	6	44.7	0	1	56	0
Oct. 18	GB	5	192	38.4	0	-	38.4	0	1	47	0
Oct. 25	@LV	3	128	42.7	0	-	42.7	0	1	49	0
Nov. 2	@NYG										
Nov. 8	NO										
Nov. 15	@CAR										
Nov. 23	LAR										
Nov. 29	KC										
Dec. 13	MIN										
Dec. 20	@ATL										
Dec. 27	@DET										
Jan. 3	ATL										
TOTALS		28	1,254	44.8	8	74	41.4	1	10	59	0

2019						PUNTING	à				
DATE	OPP	NO	YDS	AVG	RET	YDS	NET	TB	IN 20	LG	BLK
Sept. 8	SF	2	42	21.0	0	0	21.0	0	1	39	0
Sept. 12	@CAR	6	295	49.2	4	39	42.7	0	2	63	0
Sept. 22	NYG	4	179	44.8	1	13	36.5	1	1	49	0
Sept. 29	@LAR	2	88	44.0	0	0	34.0	1	0	46	0
Oct. 6	@NO	6	263	43.8	3	8	42.5	0	2	48	0
Oct. 13	CAR	6	267	44.5	1	10	42.8	0	1	49	0
Oct. 27	@TEN	3	129	43.0	0	0	43.0	0	2	50	0
Nov. 3	@SEA	4	161	40.3	2	15	36.5	0	1	45	0
Nov. 10	ARI	3	142	47.3	1	2	46.7	0	2	49	0
Nov. 17	NO	3	129	43.0	3	32	32.3	0	1	46	0
Nov. 24	@ATL	4	175	43.8	3	8	41.8	0	3	54	0
Dec. 1	@JAC	4	193	48.3	2	48	31.3	1	0	63	0
Dec. 8	IND	2	91	45.5	2	34	28.5	0	0	46	0
Dec. 15	@DET	3	109	36.3	0	0	36.3	0	2	40	0
Dec. 21	HOU	2	81	40.5	1	10	35.5	0	1	42	0
Dec. 29	ATL	3	120	40.0	2	3	39.0	0	0	46	0
TOTALS		57	2,646	43.2	25	222	38.3	3	19	63	0

2018 (1	W/SAN I	FRANC	ISCO)			PUNTING	3				
DATE	OPP	NO	YDS	AVG	RET	YDS	NET	ТВ	IN 20	LG	BLK
Sept. 9	@MIN	4	174	43.5	3	7	41.8	0	1	48	0
Sept. 16	DET	5	227	45.4	4	11	43.2	0	3	59	0
Sept. 23	@KC	4	148	37	1	5	35.8	0	1	43	0
Sept. 30	@LAC	5	235	47	4	82	30.6	0	0	55	0
Oct. 7	ARI	4	177	44.3	1	0	39.3	1	1	50	0
Oct. 15	@GB	3	126	42	1	6	40.0	0	0	47	0
Oct. 21	LAR	4	160	40	2	36	24.8	0	2	54	1
Oct. 28	@ARI	7	285	40.7	0	0	40.7	0	4	48	0
Nov. 1	OAK	3	164	54.7	0	0	48.0	1	1	64	0
Nov. 12	NYG	3	133	44.3	1	7	42.0	0	1	47	0
Nov. 25	@TB	6	260	43.3	1	6	42.3	0	3	56	0
Dec. 2	@SEA	5	202	40.4	1	-4	41.2	0	2	48	0
Dec. 9	DEN	5	210	42	3	20	34.0	1	1	47	0
Dec. 16	SEA	4	192	48	1	8	41.0	1	0	55	0
Dec. 23	CHI	4	181	45.3	0	0	45.3	0	1	49	0
Dec. 30	@LAR	2	99	49.5	2	11	44.0	0	1	55	0
TOTALS		68	2,973	43.7	25	195	39.1	4	22	64	1

2017 (W/SAN F	RANC	ISCO)			PUNTING	3				
DATE	OPP	NO	YDS	AVG	RET	YDS	NET	ТВ	IN 20	LG	BLK
Sept. 10	CAR	4	163	40.8	3	7	39.0	0	1	49	0
Sept. 17	@SEA	7	307	43.9	3	0	43.9	0	4	51	0
Sept. 21	LAR	2	83	41.5	1	0	41.5	0	2	51	0
Oct. 1	@ARI	7	351	50.1	4	12	48.4	0	3	59	0
Oct. 8	@IND	6	274	45.7	2	-1	45.8	0	1	55	0
Oct. 15	@WAS	6	254	42.3	1	6	41.3	0	4	49	0
Oct. 22	DAL	4	180	45.0	1	0	45.0	0	2	48	0
Oct. 29	@PHI	8	364	45.5	2	14	41.3	1	2	57	0
Nov. 5	ARI	8	352	44.0	4	16	42.0	0	3	54	0
Nov. 12	NYG	1	45	45.0	1	0	45.0	0	1	45	0
Nov. 26	SEA	9	342	38.0	2	7	37.2	0	4	49	0
Dec. 3	@CHI	2	72	36.0	2	68	2.0	0	0	44	0
Dec. 10	@HOU	5	207	41.4	4	3	40.8	0	2	54	0
Dec. 17	TEN	1	43	43.0	1	0	43.0	0	0	43	0
Dec. 24	JAC	3	131	43.7	0	0	43.7	0	2	45	0
Dec. 31	@LAR	2	87	43.5	2	6	40.5	0	0	51	0
TOTALS		75	3,255	43.4	33	138	41.3	1	31	59	0

2016	W/SAN	FRANC	ISCO)			PUNTING	à				
DATE	OPP	NO	YDS	AVG	RET	YDS	NET	TB	IN 20	LG	BLK
Sept. 12	LAR	7	319	45.6	4	38	40.1	0	1	52	0
Sept. 18	@CAR	7	318	45.4	3	28	41.4	0	4	55	0
Sept. 25	@SEA	7	319	45.6	3	70	32.7	1	2	61	0
Oct. 2	DAL	4	196	49.0	2	25	42.8	0	1	65	0
Oct. 6	ARI	7	349	49.9	4	25	46.3	0	1	57	0
Oct. 16	@BUF	5	209	41.8	2	16	34.6	1	1	57	0
Oct. 23	TB	6	254	42.3	2	15	39.8	0	3	57	0
Nov. 6	NO	2	85	42.5	0	0	42.5	0	0	51	0
Nov. 13	@ARI	7	305	43.6	3	13	41.7	0	3	52	0
Nov. 20	NE	8	333	41.6	4	46	33.4	1	0	49	0
Nov. 27	@MIA	4	189	47.3	3	6	45.8	0	1	59	0
Dec. 4	@CHI	8	308	38.5	1	3	38.1	0	2	44	0
Dec. 11	NYJ	6	239	39.8	1	0	39.8	0	1	46	0
Dec. 18	@ATL	7	318	45.4	2	42	39.4	0	2	57	0
Dec. 24	@LAR	9	372	41.3	5	12	37.8	1	3	47	0
Jan. 1	SEA	6	289	48.2	1	6	47.2	0	3	53	0
TOTALS		100	4,402	44.0	40	345	39.8	4	28	65	0

2015 (W/SAN	FRANC	(ISCO)			PUNTING	3				`
DATE	OPP	NO	YDS	AVG	RET	YDS	NET	ТВ	IN 20	LG	BLK
Sept. 14	MIN	3	140	46.7	2	9	43.7	0	2	52	0
Sept. 20	@PIT	4	171	42.8	1	16	38.8	0	1	47	0
Sept. 27	@ARI	6	283	47.2	3	14	44.8	0	4	56	0
Oct. 4	GB	6	247	41.2	3	14	38.8	0	1	59	0
Oct. 11	@NYG	3	138	46.0	3	31	35.7	0	0	50	0
Oct. 18	BAL	4	152	38.0	1	9	30.8	1	1	52	0
Oct. 22	SEA	9	390	43.3	5	11	42.1	0	2	54	0
Nov. 1	@STL	9	412	45.8	3	-2	43.8	1	3	60	0
Nov. 8	ATL	5	241	48.2	4	76	33.0	0	0	58	0
Nov. 22	@SEA	7	306	43.7	4	1	43.6	0	2	52	0
Nov. 29	ARI	4	166	41.5	1	15	37.8	0	2	46	0
Dec. 6	@CHI	9	433	48.1	6	72	37.9	1	3	62	0
Dec. 13	@CLE	7	286	40.9	3	11	36.4	1	3	44	0
Dec. 20	CIN	7	284	40.6	3	-1	40.7	0	3	53	0
Dec. 27	@DET	3	125	41.7	0	0	41.7	0	1	47	0
Jan. 3	STL	5	195	39.0	2	6	33.8	1	3	61	0
TOTALS		91	3,969	43.6	44	282	39.4	5	31	62	0



X Selected in the seventh round (241st overall) of the 2020 NFL Draft by the Buccaneers.

2020 HIGHLIGHTS:

- X Spent Weeks 1-5 on Tampa Bay's practice squad.
- X Promoted to active roster on October 13.
- X Made NFL debut against Green Bay (10/18).
- X Played in a reserve role in Week 7.

COLLEGE:

- X Played in 45 career games at Temple (2016-19), recording 238 tackles (19.5 for loss), 10 passes defensed, six fumble recoveries, three forced fumbles and 3.0 sacks.
- X Started all 13 games he played in as a senior (2019), registering 73 tackles (nine for loss), 8.0 sacks and three passes defensed.
- X Led the NCAA in fumble recoveries as a redshirt junior (2018), with five, to go

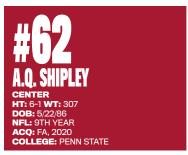


along with 70 tackles (five for loss) and 1.5 sacks.

- X Named Male Comeback Player of the Year by Temple Athletics.
- X Played in nine games, with eight starts, as a redshirt sophomore (2017). registering 70 tackles (3.5 for loss), two forced fumbles and a half sack.
- X In 2016, played in 10 games as a redshirt freshman, tallying 25 tackles (two for loss), two passes defensed, a forced fumble, a fumble recovery and one sack.
- X Redshirted in 2015.
- X Majored in media studies and production.

PERSONAL:

- X Attended Lakewood High School (Lakewood, New Jersev).
- X Named to All-Class B South team as a senior.
- X Mother, Nikita Smith, was in the Navv.
- X Has one brother, Anthony Cook.
- X Born Chapelle A. Cook. Took his father's last name following high school.



X Signed by Tampa Bay as a free agent on September 10, 2019.

ORIGINALLY ENTERED NFL:

X Originally entered the NFL as a seventhround pick (226th overall) of the Pittsburgh Steelers in the 2009 NFL Draft.

CAREER HIGHLIGHTS:

- X Has played with Indianapolis Colts (2012, 2014), Baltimore Raven (2013) and Arizona Cardinals (2015-19). Also spent time with Pittsburgh Steelers, and Philadelphia Eagles, but did not appear in a game.
- X Has played in 107 career regular season games, with 70 starts. Has also played in three career postseason contests.
- X Started all 16 games at center for the Cardinals in 2019, 2017 & 2016.
- X Started for the 2016 Cardinals that finished the season as the ninth-ranked offense in the NFL.
- X Part of the 2015 Cardinals offense that ranked No. 1 in the NFL for the first time in franchise history.
- X Started first career game against Green Bay Packers (10/7/12).



X Made NFL debut at Chicago Bears (9/9/12).

2020 HIGHLIGHTS:

- X Did not play Weeks 1-5.
- X Made Buccaneers debut in relief against Green Bay (10/18).
- X Played in a reserve role in Week 7.

2019 HIGHLIGHTS:

X Started all 16 games with the Arizona Cardinals.

COLLEGE/PERSONAL:

- X Started final 39 games of his career at Penn State.
- X Won the Rimington Trophy as the nation's top center as a senior in 2008, while also earning All-American honors and being named Big Ten Offensive Lineman of the Year.
- X Earned first-team All-Big Ten as a junior.
- X Majored in Labor and Industrial Relations.
- X Attended Moon Area High School (Moon Area, Pennsylvania).
- X He and his wife, Shari, have a daughter, Skylar.

SHIPLEY'S CAREER STATISTICS

Games/Starts: IND - 2012: 14/5 (P: 1/0); BAL - 2013: 16/9; IND - 2014: 15/5 (2/0); ARI - 2015: 12/3; 2016: 16/16; 2017: 16/16; 2019:16/16; TB: 2020: 2/0

Career Totals: 107/70

Misc. Tackles: 4 - 1 in 2019; 1 in 2017; 2 in 2016

Fumble Recoveries: 1 - 1 in 2017



X Selected in the second round (34th overall) of the 2015 NFL Draft by the Buccaneers.

AWARDS & ACCOLADES:

X 2015 PFWA All-Rookie Team Selection.

CAREER HIGHLIGHTS:

- X Has started all 86 career games he has played in.
- X Since entering the league in 2015, has played the second-most snaps of any offensive player in the NFL, 5,895, trailing only Jason Kelce (6,033).
- X Started the first 77 games of his career, trailing only Paul Gruber for the most consecutive starts to begin a Buccaneers career.
- X Since becoming a starter in 2015, has been part of a Buccaneers offensive line that has helped block for an offense that ranks third in third-down conversion rate (43.3), while recording the third-most yards per game in the NFL (379.2), third-most passing yards per game (274.6) and fifth-highest yards per play (5.77) in that span.
- X In 2019, was part of an offensive line that helped guide an offense that averaged 28.6 points per game, the third-highest mark in the league, posting 397.9 yards per game, the third-highest mark in the NFL, with 302.8 passing yards per game, the best mark in the NFL. The team's 458 points scored are a franchise record.
- X In 2018, was part of an offensive line that helped block for an offense that led the NFL in passing yards per game (320.3), while ranking third in total yards per game (415.5) and fourth in yards per play (6.30). Tampa Bay's offense set team records in net yards (6,648),



passing yards (5,125), points scored (396) and first downs (388). The team's 5,125 passing yards are the fourth-most in a season in NFL history.

- X Made NFL and Buccaneers debut in a start in the 2015 season opener vs. Tennessee (9/13/2015) and proceeded to start each of the remaining 15 games on the year, all at left tackle.
- X In 2015, helped block for an offense that finished the season ranked fifth in the league in total offense (375.9 ypg) and fifth in rushing (134.9 ypg), while tying for the league lead in rushing average (4.8).
- X Part of a 2015 unit that helped the offense to a then-franchise-record 6,014 net yards on the year, while also recording 2,162 rushing yards for the second-most in a single season in team history.
- X In 2015, the Tampa Bay offensive line allowed only 27 sacks over the season, the third-fewest since 1983 when sacks became an official statistic.

2020 HIGHLIGHTS:

- X Part of an offensive line that is allowing a sack on 2.97 percent of all dropbacks, the second-lowest mark in the NFL.
- X Started at left tackle in Week 1 at New Orleans (9/13).
- X Against Carolina (9/20), was part of an offensive line that helped pave the way for 122 rushing yards and allowed zero sacks in a win.
- X Started at left tackle in a win at Denver (9/27).
- X Helped block for an offense that produced 115 rushing yards and totaled 484 net yards while allowing no sacks in a win against L.A. Chargers (10/4).

- X Started at left tackle on Thursday Night Football at Chicago (10/8), helping block for Ronald Jones' 106 yard rushing effort.
- X Part of an offensive line that allowed zero sacks and helped block for 158 rushing yards in a 38-10 Buccaneers win against Green Bay (10/18).
- X At Las Vegas (10/25), part of the offensive line that held the Raiders without a sack on 45 pass attempts.
- X A member of the Buccaneers offensive line that held consecutive opponents without a sack, the first time for Tampa Bay since 2008.

2019 HIGHLIGHTS:

- X Started all 15 games he played in at left tackle, helping guide an offense that averaged 28.6 points per game, the third-highest mark in the league, posting 397.9 yards per game, the third-highest mark in the NFL, with 302.8 passing yards per game, the best mark in the NFI
- X Started against San Francisco (9/8), helping the team rush for 121 yards.
- X Started at left tackle on Thursday Night Football at Carolina (9/12).
- X Against N.Y. Giants (9/22), part of an offensive line that helped the team total 499 yards, including 144 rushing yards.
- X Started at left tackle at L.A. Rams (9/29), helping the offense total 464 yards and score six touchdowns in the team's 55-40 victory.
- X At New Orleans (10/6), started at left tackle.
- X Against Carolina at Tottenham Hotspur Stadium in London (10/13), started at left tackle.
- X Started at left tackle against Tennessee (10/27).
- X At Seattle (11/3), helped the team total 418 yards of offense.
- X Against Arizona (11/10), was part of an offense that totaled 457 yards, including 118 rushing yards.
- X Started against New Orleans (11/17).
- X At Atlanta (1½4), started at left guard, helping the offense record 446 yards, including 133 rushing yards, while allowing zero sacks.

- X Started at left tackle at Jacksonville (12/1).
- X Part of an offense that totaled 542 yards, the third-most in a single game in team history, against Indianapolis (12/8), while limiting the Colts to one sack.
- X Missed first career game at Detroit (12/15).
- X Returned to action against Houston (12/21), starting at left tackle, helping the team gain 435 yards of offense, including 106 rushing yards.
- X Started at left guard against Atlanta (12/29), with the team recording 136 rushing yards, averaging 6.5 yards per rush.

COLLEGE:

- X Started 31-of-32 career games played at Penn State (2011-14).
- X Played in the 2015 Senior Bowl.
- X Started 11 games in his redshirt junior season.
- X Named first-team preseason All-Big Ten by USA Today and Lindy's, while earning second-team preseason all-conference honors from Athlon Sports and Phil Steele.
- X Part of an offense that put together a school-record 454 passing yards against UCF.
- X As a redshirt sophomore (2013), started 11 games at left tackle.
- X Honorable mention All-Big Ten choice.
- X Blocked for Big Ten Freshman-ofthe-Year, quarterback Christian Hackenberg, who set 12 school freshman records.
- X Saw his first collegiate action as a redshirt freshman (2012), starting 9-of-10 games at left tackle.
- X Helped block for a Penn State squad that led the Big Ten in total offense

2015-20 OFFENSIVE SNAPS L	EADERS
Name (Team)	Snaps
1. Jason Kelce (PHI)	6,033
2. Donovan Smith (TB)	5,895
3. Alex Mack (ATL)	5841
4. Jake Matthews (ATL)	5,838
5. Matt Ryan (ATL)	5,760



(437.0 yards per game) in conference play, while ranking second in scoring offense (32.6 points per game) and passing offense (283.1 yards per game) against Big Ten opponents.

- X Selected to ESPN.com Big Ten All-Freshman team.
- X Redshirted as a freshman in 2011.
- X Graduated with a degree in criminology.

PERSONAL:

- X Attended Owings Mills High School (Owings Mills, Baltimore).
- X Played in the 2011 U.S. Army All-American Bowl.
- X Rated a four-star recruit by 24/7sports. com.
- X Earned first-team all-state honors and Baltimore Sun first-team all-met selection.
- X Did not allow a sack as a junior or senior.
- X Son of Sharon Thomas.
- X Has three sisters, Danielle and Tamika Thomas and Ebony Smith, and one brother, Dwayne Thomas.
- X Born Donovan Cole Smith on June 23, 1993 in Hempstead, New York.

COMMUNITY:

- X Smith helped encourage young men at the Juvenile Detention Center in Tampa sharing his childhood story during discussions. He also ate lunch and played football.
- X In November 2019, Smith participated in the 13th annual Turkey Time with the O-Line, handing out Thanksgiving meals to those in need.
- X To close out the 2019 season, Bailey helped surprised 30 kids with a shopping spree at Target. Their families also received \$100 gift cards to Publix and TECO paid for their energy bills.

- X Smith teamed up with teammates to help donate weekly meals from local businesses to Metropolitan Ministries, helping feed those in need during COVID-19.
- X In June 2017, hosted a group of children from Autism Speaks for a fun day at LegoLand, Florida.
- X Helped sponsor the 2015-17 "Turkey Time with the O-Line" event, a Thanksgiving program carried out by the offensive line which has provided thousands of meals for local families in need.
- X In October 2016, joined teammates and the entire Buccaneers business operations staff for the team's "Hometown Huddle", helping to refurbish the Sulphur Springs K-8 School and Community Center and interact with students.
- X In June 2016, participated in a surprise visit to the West Tampa Boys & Girls Club with WWE star Titus O'Neill and teammate Jameis Winston to share positive messages with the members and surprise kids with tickets to WWE Monday Night RAW.
- X In December 2015, visited patients battling injury and illness at All Children's Hospital in St. Petersburg.
- X In November 2015, congratulated students at Pinellas Park Middle School for winning the Fuel Up To Play 60 "Defend Your Turf Challenge" through a special assembly and P.E. class.
- X In October 2015, participated in games, arts and crafts, and activities with children at Metropolitan Ministries annual Fall Festival.
- X In September 2015, served lunch to more than 250 hungry and homeless men and women at Trinity Café.
- X In July 2015, went bowling with rookie or first-year firefighters and paramedics.
- X Had his head shaved by children battling cancer for the Buccaneers 2015 and 2016 Cut for a Cure to raise funds and awareness for the National Pediatric Cancer Foundation.
- X In May 2015, toured MacDill Air Force Base to greet military servicemen and servicewomen and learn about the

important role that the base plays in the Tampa community.

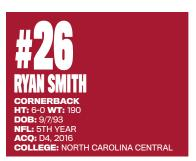
X In May 2015, visited wounded warriors recovering from injury and illness at James A. Haley Veterans' Hospital in Tampa.

SMITH'S CAREER STATISTICS

Games/Starts: TB: 2015: 16/16; 2016: 16/16; 2017: 16/16; 2018: 16/16; 2019: 15/15; 2020: 7/7

Career Totals: 86/86

Misc. Tackles: 2 - 2 in 2018 **Fumble Recoveries**: 1 - 1 in 2017 (10/22 at Buffalo)



ACQUIRED BY BUCS:

X Selected in the fourth round (108th overall) of the 2016 NFL Draft by the Buccaneers.

CAREER HIGHLIGHTS:

- X Has played in 64 career games, with 16 starts, recording 98 tackles, one interception, 12 passes defensed, three forced fumbles and two fumble recoveries.
- X On special teams, has returned 10 kickoffs for 169 yards (16.9 avg.) with a long of 24, and added 14 tackles and two forced fumbles.
- X Snagged first career interception (Nick Mullens) in win vs. San Francisco (11/25/18).
- X Recorded first career fumble recovery, which he also forced, in win at Miami (11/19/17).
- X Blocked a PAT at New Orleans (11/5/17).
- X Made first NFL start at Minnesota (9/24/17).
- X Registered first career forced fumble in win vs. Chicago (9/17/17).



- X With Buccaneers leading 16-11 in the fourth quarter vs. New Orleans (12/11/16), kept a Tampa Bay punt from going into the end zone with a leaning save at the goal line, which was downed at the one-yard line.
- X Made NFL debut vs. Los Angeles Rams (9/25/16).

2020 HIGHLIGHTS:

- X Saw time on special teams in Weeks 1-4.
- X Recorded one special teams tackle on Thursday Night Football at Chicago (10/8).
- X Downed a punt inside the 20 against Green Bay (10/18).
- X Played in a reserve role at Las Vegas (10/25).

2019 HIGHLIGHTS:

- X Leads special teams unit with seven tackles and one forced fumble.
- X Spent the first four weeks of the season on the Reserve/Suspended list.
- X Made season debut at New Orleans (10/6) and recorded one special teams tackle.

- X On consecutive Tampa Bay punts in the first half vs. Carolina (10/13), downed one at the Panthers' one-yard line, followed by a fumble-forcing tackle leading to a Buccaneer takeaway.
- X Downed a punt at the Tennessee (10/27) one-yard line and recorded a tackle on a kickoff.
- X Led team with 29 special teams snaps at Seattle (11/3).
- X Recorded one tackle on defense and one on special teams in win vs. Arizona (11/10).
- X Tackled Saints punt returner Alvin Kamara for no gain among his teamleading 22 special teams snaps, vs. New Orleans (11/17).
- X Stopped Atlanta punt returner Kenjon Barner twice for gains of zero and two yards in win at Atlanta (11/24).
- X Saw most extensive action of the season on defense in win at Jacksonville (12/1), recording three tackles and one pass defensed.
- X Led team with 25 special teams snaps in win vs. Indianapolis (12/8).

COLLEGE:

- X Attended North Carolina Central (2011-15), finishing his career starting 42-of-45 games, with 263 tackles, seven tackles for loss, 31 passes defensed, eight fumble recoveries, seven interceptions, one forced fumble and one blocked kick. Also returned 14 kickoffs for 394 vards. with one touchdown.
- X Set a school record for solo tackles (168) and kickoff return yard average (28.1).
- X Voted second-team All-Mid-Eastern Athletic Conference (MEAC) as both a defensive back and a kick returner. after recording 52 tackles, 1.5 tackles for loss, 11 passes defensed and two



- interceptions, to go along with 14 kickoff returns for 394 yards with one touchdown.
- X His 11 passes defensed were third in the MEAC, while his 28.1 yards per kick return led the conference and ranked 10th in the FCS.
- X As a redshirt junior (2014), started all 12 games, registering 58 tackles, 1.5 tackles for loss, seven passes defensed and one fumble recovery.
- X Started all 12 games as a redshirt sophomore (2013), tallying 88 tackles, 1.5 tackles for loss, five passes defensed, three fumble recoveries, two interceptions, one forced fumble and one blocked kick.
- X Selected to the College Sports Journal Freshman All-America team. following his redshirt freshman season (2012), when he notched 65 tackles, 2.5 tackles for loss, eight passes defensed. four fumble recoveries and three interceptions.
- X Led the MEAC and tied for second among FCS leaders with four fumble recoveries.
- X Named MEAC Defensive Player of the Week after recording six tackles, three passes defensed and an interceptions in a win at Savannah State (9/22/12).
- X Chosen as the MEAC Rookie of the Week after posting seven tackles, one interception and one fumble recovery in a win against Hampton (10/18/12).
- X Redshirted in 2011.
- X Graduated with a degree in criminal justice.

PERSONAL:

- X Attended Dr. Henry A. Wise, Jr. High School (Upper Marlboro, Maryland).
- X Selected first-team County 4A All-League and Maryland Big School All-State Honorable Mention.
- X Son of Damon and Traci Richardson.
- X Younger brother Tre was a teammate at NCCU.
- X Born Ryan Smith on September 7, 1993 in Augsburg, Germany.

COMMUNITY:

- X In December 2016, visited patients battling illness at All Children's Hospital in St. Petersburg to raise their spirits during the holidays.
- X In December 2016, congratulated Pizzo Elementary students and teachers for winning the Florida Dairy Council Defend Your Turf Challenge, hosting Play 60 drills and sharing the importance of a healthy diet.
- X In October 2016, joined teammates and the entire Buccaneers business operations staff for the team's "Hometown Huddle", helping to refurbish the Sulphur Springs K-8 School and Community Center and interact with students.

- X In September 2016, visited Moffitt Cancer Center in Tampa to visit with families battling cancer and run Play 60 drills for the children of patients and staff.
- X In June 2016, hosted a Play 60 event for children from the Jackson Heights NFL Y.E.T. Center.
- X In June 2016, toured MacDill Air Force Base to greet military servicemen and servicewomen and learn about the important role that the base plays in the Tampa community and beyond.
- X In May 2016, went bowling with rookie or first-year firefighters and paramedics from the City of Tampa.

SMITH'S CAREER STATISTICS

																		ST	
				Tε	ickle	es				INT				F	ımb	es	Ta	ack	les
Year	Team	GP	GS	Т	S	Α	Sk	Yds	No	Yds	Lg	TD	PD	FF	FR	Yds	т	s	Α
2016	Tampa Bay	14	0	0	0	0	0	0	0	0	0	0	0	0	0	0	1	1	0
2017	Tampa Bay	15	10	61	50	11	0	0	0	0	0	0	5	2	1	0	2	2	0
2018	Tampa Bay	16	6	33	28	5	0	0	1	0	0	0	6	1	1	3	4	4	0
2019	Tampa Bay	12	0	4	3	1	0	0	0	0	0	0	1	1	0	0	6	6	0
2020	Tampa Bay	7	0	0	0	0	0	0	0	0	0	0	0	0	0	0	0	0	0
NFL To	otals	63	16	98	81	17	0	0	1	0	0	0	12	4	2	3	15	15	0
					(ICK	OFF	RET	URNS	;					Pl	JNT	RETU	RNS	s	
YEAR	TEAM	NO	YD	S	AVG	L	.G 1	ΓD		NO	F	C	YDS	A'	VG	LG	Т	D	
2016	Tampa B	ay	10	169	9	16.9	- 2	24	0		0	C)	0		-	-	()

ADDITIONAL STATS

16.9

169

10

ST Forced Fumbles: 2 - 1 in 2019; 1 in 2017

24

Totals

SMITH'S GAME-BY-GAME STATISTICS

2020																		ST	
		TA	CKI	.ES					IN ⁻	ΓERC	EPT	IONS	S	FU	JMB	LES	TA	CKL	.ES
DATE	OPP	Т	S	Α	TFL	SK	YDS	QH	NO	YDS	LG	TD	PD	FF	FR	YDS	Т	s	<u>A</u>
Sept. 13	@NO	0	0	0	0	0.0	0.0	0	0	0	0	0	0	0	0	0	0	0	0
Sept. 20	CAR	0	0	0	0	0.0	0.0	0	0	0	0	0	0	0	0	0	0	0	0
Sept. 27	@DEN	0	0	0	0	0.0	0.0	0	0	0	0	0	0	0	0	0	0	0	0
Oct. 4	LAC	0	0	0	0	0.0	0.0	0	0	0	0	0	0	0	0	0	0	0	0
Oct. 8	@CHI	0	0	0	0	0.0	0.0	0	0	0	0	0	0	0	0	0	1	1	0
Oct. 18	GB	0	0	0	0	0.0	0.0	0	0	0	0	0	0	0	0	0	0	0	0
Oct. 25	@LV	0	0	0	0	0.0	0.0	0	0	0	0	0	0	0	0	0	0	0	0
Nov. 2	@NYG																		
Nov. 8	NO																		
Nov. 15	@CAR																		
Nov. 23	LAR																		
Nov. 29	KC																		
Dec. 13	MIN																		
Dec. 20	@ATL																		
Dec. 27	@DET																		
Jan. 3	ATL																		
TOTALS		0	0	0	0	0.0	0.0	0	0	0	0	0	0	0	0	0	1	1	0

2019																	ST	`
DATE	OPP	TA T	CKI S	LES A	TFL	SK YDS	ОН			EPT LG		S PD	FL FF	JMBI FR	LES YDS	TA T	CKL S	.ES A
Sept. 8	SF		_					serve									_	
Sept. 12	@CAR							serve										
Sept. 22	NYG							serve										
Sept. 29	@LAR						Re	serve	/Susp	ende	d							
Oct. 6	@NO	0	0	0	0	0.0 0.0	0	0	0	0	0	0	0	0	0	1	1	0
Oct. 13	CAR	0	0	0	0	0.0 0.0	0	0	0	0	0	0	0	0	0	1	1	0
Oct. 27	@TEN	0	0	0	0	0.0 0.0	0	0	0	0	0	0	0	0	0	0	0	0
Nov. 3	@SEA	0	0	0	0	0.0 0.0	0	0	0	0	0	0	0	0	0	0	0	0
Nov. 10	ARI	1	1	0	0	0.0 0.0	0	0	0	0	0	0	0	0	0	1	1	0
Nov. 17	NO	0	0	0	0	0.0 0.0	0	0	0	0	0	0	0	0	0	1	1	0
Nov. 24	@ATL	0	0	0	0	0.0 0.0	0	0	0	0	0	0	0	0	0	2	2	0
Dec. 1	@JAC	3	2	1	0	0.0 0.0	0	0	0	0	0	1	0	0	0	0	0	0
Dec. 8	IND	0	0	0	0	0.0 0.0	0	0	0	0	0	0	0	0	0	0	0	0
Dec. 15	@DET	0	0	0	0	0.0 0.0	0	0	0	0	0	0	0	0	0	0	0	0
Dec. 21	HOU	0	0	0	0	0.0 0.0	0	0	0	0	0	0	0	0	0	0	0	0
Dec. 29	ATL	0	0	0	0	0.0 0.0	0	0	0	0	0	0	0	0	0	0	0	0
TOTALS		4	3	1	0	0.0 0.0	0	0	0	0	0	1	0	0	0	6	6	0

2018																	ST	
		TA	CKL	.ES				IN	TERC	EPT	ION	S	FU	JMB	LES	TA	CKL	.ES
DATE	OPP	<u>T</u>	S	Α	TFL	SK YDS	QH	NO	YDS	LG	TD	PD	FF	FR	YDS		S	Α
Sept. 9	@NO	3	3	0	0	0.0 0.0	0	0	0	0	0	1	0	1	3	1	1	0
Sept. 16	PHI	7	5	2	0	0.0 0.0	0	0	0	0	0	2	0	0	0	2	2	0
Sept. 24	PIT	0	0	0	0	0.0 0.0	0	0	0	0	0	0	0	0	0	0	0	0
Sept. 30	@CHI	1	1	0	0	0.0 0.0	0	0	0	0	0	0	0	0	0	0	0	0
Oct. 14	@ATL	6	6	0	0	0.0 0.0	0	0	0	0	0	0	1	0	0	0	0	0
Oct. 21	CLE	0	0	0	0	0.0 0.0	0	0	0	0	0	0	0	0	0	1	1	0
Oct. 28	@CIN	0	0	0	0	0.0 0.0	0	0	0	0	0	0	0	0	0	0	0	0
Nov. 4	@CAR	1	1	0	1	0.0 0.0	0	0	0	0	0	0	0	0	0	0	0	0
Nov. 11	WAS	0	0	0	0	0.0 0.0	0	0	0	0	0	0	0	0	0	0	0	0
Nov. 18	@NYG	0	0	0	0	0.0 0.0	0	0	0	0	0	0	0	0	0	0	0	0
Nov. 25	SF	0	0	0	0	0.0 0.0	0	1	0	0	0	1	0	0	0	0	0	0
Dec. 2	CAR	3	3	0	0	0.0 0.0	0	0	0	0	0	1	0	0	0	0	0	0
Dec. 9	NO	4	3	1	0	0.0 0.0	0	0	0	0	0	0	0	0	0	0	0	0
Dec. 16	@BAL	4	3	1	0	0.0 0.0	0	0	0	0	0	0	0	0	0	0	0	0
Dec. 23	@DAL	0	0	0	0	0.0 0.0	0	0	0	0	0	0	0	0	0	0	0	0
Dec. 30	ATL	4	3	1	0	0.0 0.0	0	0	0	0	0	1	0	0	0	0	0	0
TOTALS		33	28	5	1	0.0 0.0	0	1	0	0	0	6	1	1	3	4	4	0

2017																	ST	`
		TA	CKI	.ES				IN	TERC	EPT	ION	S	FU	ІМВ	LES	TA	CKL	ES
DATE	OPP	<u>T</u>	S	Α	TFL	SK YDS	QH	NO	YDS	LG	TD	PD	FF	FR	YDS		S	Α
Sept. 17	CHI	3	3	0	0	0.0 0.0	0	0	0	0	0	0	1	0	0	1	1	0
Sept. 24	@MIN	3	3	0	0	0.0 0.0	0	0	0	0	0	1	0	0	0	0	0	0
Oct. 1	NYG	0	0	0	0	0.0 0.0	0	0	0	0	0	0	0	0	0	0	0	0
Oct. 5	NE	0	0	0	0	0.0 0.0	0	0	0	0	0	0	0	0	0	1	1	0
Oct. 15	@ARI	0	0	0	0	0.0 0.0	0	0	0	0	0	0	0	0	0	0	0	0
Oct. 22	@BUF	1	1	0	0	0.0 0.0	0	0	0	0	0	0	0	0	0	0	0	0
Oct. 29	CAR	6	6	0	0	0.0 0.0	0	0	0	0	0	2	0	0	0	0	0	0
Nov. 5	@NO	9	4	5	0	0.0 0.0	0	0	0	0	0	0	0	0	0	0	0	0
Nov. 12	NYJ	4	4	0	0	0.0 0.0	0	0	0	0	0	0	0	0	0	0	0	0
Nov. 19	@MIA	5	5	0	0	0.0 0.0	0	0	0	0	0	0	1	1	0	0	0	0
Nov. 26	@ATL	8	8	0	0	0.0 0.0	0	0	0	0	0	0	0	0	0	0	0	0
Dec. 3	@GB	5	2	3	0	0.0 0.0	0	0	0	0	0	1	0	0	0	0	0	0
Dec. 10	DET	8	5	3	0	0.0 0.0	0	0	0	0	0	0	0	0	0	0	0	0
Dec. 18	ATL	4	4	0	0	0.0 0.0	0	0	0	0	0	0	0	0	0	0	0	0
Dec. 24	@CAR						- 1	nactiv	/e									
Dec. 31	NO	5	5	0	0	0.0 0.0	0	0	0	0	0	1	0	0	0	0	0	0
TOTALS		61	50	11	0	0.0 0.0	0	0	0	0	0	5	2	1	0	2	2	0



X Claimed by Tampa Bay off waivers from the Tennessee Titans on November 11, 2019.

ORIGINALLY ENTERED NFL:

X Originally entered the league as a college free agent with the Tennessee Titans on May 11, 2018.

CAREER HIGHLIGHTS:

- X Played for the Tennessee Titans (2018-19) before joining Tampa Bay
- X Has played in four career games.
- X Made NFL debut against Los Angeles Chargers (10/21/18) in London.

2020 HIGHLIGHTS:

X Inactive in Weeks 1-7.



2019 HIGHLIGHTS:

- X Played in three games with Tennessee before joining Tampa Bay.
- X Inactive Weeks 10-12, 16-17.
- X Made Buccaneers debut against Indianapolis (12/8).
- X Played in a reserve role at Detroit (12/15).

COLLEGE/PERSONAL/ COMMUNITY:

- X Played at James Madison (2013-17), appearing in 54 games with 42 consecutive starts to finish his career.
- X Started all 15 games at left tackle as a redshirt senior (2017), earning Associated Press first-team FCS All-American honors, STATS FCS first-team

- All-Amercan honors and first-team All-CAA distinction.
- X Earned HERO Sports FCS second-team All-American honors and first-team All-CAA as a redshirt junior (2016).
- X Transitioned from defensive line to offensive line as a redshirt sophomore (2015).
- X Played in 12 games as a defensive lineman as a redshirt freshman (2014).
- X Redshirted in 2013.

- X Attended St. Anne's-Belfield High School (Charlottesville, Virginia).
- X Son of Phil and Julia Stinnie.
- X Born Aaron Phillip Stinnije on February 18, 1994 in Charlottesville, Virginia.
- X To close out the 2019 season, Stinnie helped surprised 30 kids with a shopping spree at Target. Their families also received \$100 gift cards to Publix and TECO paid for their energy bills.

STINNIE'S CAREER STATISTICS

Games/Starts: TEN: 2018: 1/0; 2019: 3/0; TB: 2019: 2/0 Career Totals: 6/0



ACOUIRED BY BUCS:

X Signed by Tampa Bay as a free agent on September 1, 2020.

ORIGINALLY ENTERED NFL:

X Originally entered the NFL as a seventhround pick (256th overall) in the 2009 NFL Draft by the Kansas City Chiefs.

AWARDS & ACCOLADES:

- X 5x AFC Offensive Player of the Week (Week 4, 2011; Week 15, 2011; Week 8, 2013, Week 15, 2016; Week 6, 2017)
- X AFC Special Teams Player of the Month (September 2017)
- X 2009 NFL All-Rookie Team



CAREER HIGHLIGHTS:

- X Played with the Kansas City Chiefs (2009-13) and Tennessee Titans (2014-19).
- X Has played in 173 career regular season games, connecting on 247-of-300 field goals (82.3 pct.) and 363-of-374 extra points (97.1 pct.).
- X Has played in four postseason contests, making all four field goal attempts and all nine extra point attempts.
- X Set an NFL record by recording 56 consecutive field goals from inside 50 yards from 2014-17.
- X His 247 made field goals rank seventh in the NFL among active kickers,

- X Made 83.6 percent of his field goal attempts while with the Titans, the second-highest mark in franchise history, trailing only Rob Bironas.
- X Ranks fifth in Titans history in points scored (529) and third in points scored in Chiefs history (517).
- X Posted a career-high 35 field goals made in 2017, resulting in a career-best 136 points.
- X Made 91.7 percent of field goal attempts in 2016, a career high and the third-most in a single season in Titans history.

2020 HIGHLIGHTS:

- X Made Buccaneers debut at New Orleans (9/13), connecting on one-of-two field goals and both extra point attempts.
- X Against Carolina (9/20), made all four extra point attempts and his lone field goal attempt, a 33-yarder.
- X Made both field goal attempts at Denver (9/27) and two-of-three extra point attempts, with one blocked.
- X Connected on all five extra point attempts and made one-of-two field goals in a win against L.A. Chargers (10/4).
- X On Thursday Night Football at Chicago (10/8), made all four field goal attempts and lone extra point attempt.
- X Became first Buccaneers kicker to connect on at least four field goals without a miss since 2016 (Roberto Aguayo, Week 11).
- X Connected on a season-long 50-yard field goal attempt and made all five extra point tries against Green Bay (10/18).

X At Las Vegas (10/25), connected on lone field goal attempt (29 yards) as well as all six extra point attempts.

2019 HIGHLIGHTS:

- X Spent the first eight weeks of the season on Injured Reserve.
- X Played in six games, making one-ofsix field goal attempts on the season and connected on 24-of-25 extra point attempts on the year.

COLLEGE:

- X Played in 50 games at South Carolina (2005-08), hitting 49-of-69 field goals (71.0 pct.) and made 104-of-106 extra points, finishing his career with 251 points, then the second-most in school history.
- X Earned honorable mention All-SEC honors as a junior and senior, while earning second-team All-SEC distinction as a sophomore, along with being named a Lou Groza Award semifinalist.
- X His 36 total touchdowns topped the previous NCAA record for freshmen and sophomore of 32 by fellow Pitt Panther Larry Fitzgerald.
- X Majored in Finance & Real Estate

PERSONAL:

- X Attended Hickory High School (Hickory, North Carolina) where he was a fourtime all-conference and two-time allstate selection.
- X Married to Paige, the couple have two children: son, Cooper, and daughter, Reese.

SUCCOP'S CAREER STATISTICS

					SCORIN							
Year	Team	GP	FG	FGA	Pet	u Lg	Blk	XP	XPA	Pct	Blk	Pts
2009	Kansas City	16	25	29	86.2	<u>-5</u>	1	29	29	100.0	0	104
2010	Kansas City	16	20	26	76.9	53	i	42	42	100.0	Ö	102
2011	Kansas City	16	24	30	80.0	54	2	20	20	100.0	ŏ	92
2012	Kansas City	16	28	34	82.4	52	ō	17	17	100.0	Ö	101
2013	Kansas City	16	22	28	78.6	51	1	52	52	100.0	Ö	118
2014	Tennessee	16	19	22	86.4	51	Ó	27	27	100.0	ő	84
2015	Tennessee	16	14	16	87.5	51	ő	29	31	93.5	1	71
2016	Tennessee	16	22	24	91.7	53	ő	39	41	95.1	i	105
2017	Tennessee	16	35	42	83.3	52	1	31	33	93.9	i	136
2017 2018	Tennessee	16	26	30	86.7	54	Ó	28	31	90.3	i	106
2016 2019		6	26 1	6	16.7	31	1	20 24	25	96.0	Ó	27
	Tennessee	7	11	13		50	1	25			0	58
2020	Tampa Bay				84.6	54			26	96.2		
NFL Tota	IS	173	247	300	82.3	54	8	363	374	97.1	4	1,104
Playoffs					CORIN	G						
Year	Team	GP	FG	FGA	Pct	Lg	Blk		XPA		Blk	Pts
2010	Kansas City	1	0	0	-	-	0	1	1	100.0	0	1
2013	Kansas City	1	3	3	100.0	43	0	5	5	100.0	0	14
2013	Nai isas City											
	Tennessee	2	1	1	100.0	49	0	3	3	100.0	0	6
2017 NFL Tota	Tennessee		4			49 49	0	9	<u>3</u>	100.0	0	6 21
2017 NFL Tota	Tennessee	4	4	1 4 FIE	100.0 100.0	49 ALS	0	9	9	100.0	0	21
2017 NFL Tota Year	Tennessee Éls	2 4 1/19		1 4 FIE 20/	100.0 100.0 ELD GO/29 Pc	49 ALS	30/39	9 Pct.	9	100.0	0 50+	21 Pct.
2017 NFL Tota Year 2009	Team Kansas City	2 4 1/19 0/0	4 Pct	1 4 FIE: 20/	100.0 100.0 ELD GO 29 Pc	49 ALS t.	30/39 7/7	9 Pct. 4	9 40/49 6/7	100.0 Pct. 85.7	50+ 2/5	21 Pct. 40.0
2017 NFL Tota Year 2009 2010	Team Kansas City Kansas City	2 4 1/19 0/0 0/0	Pet	1 4 FIE 20/ 6/	100.0 100.0 100.0 29 Po 10 100 6 100	49 ALS t.	30/39 7/7 7/9	9 Pct. 4 100.0 77.8	9 40/49 6/7 6/8	100.0 Pct. 85.7 75.0	50+ 2/5 1/3	Pct. 40.0 33.3
2017 NFL Tota Year 2009 2010 2011	Team Kansas City Kansas City Kansas City	2 4 1/19 0/0 0/0 1/1	Pct - 100.	1 4 FIE 20/	100.0 100.0 100.0 (29 Pc) (10 100) (6 100) 7 100	49 ALS ot. 0.0 0.0	30/39 7/7 7/9 6/7	9 Pct. 4 100.0 77.8 85.7	9 40/49 6/7 6/8 7/12	100.0 Pct. 85.7 75.0 58.3	50+ 2/5 1/3 3/3	Pct. 40.0 33.3 100.0
2017 NFL Tota Year 2009 2010 2011 2012	Team Kansas City Kansas City Kansas City Kansas City Kansas City	2 4 1/19 0/0 0/0 1/1 0/0	Pet - 100.	1 4 FIE: 20/ 6/ 0 7/ 4/	100.0 100.0 100.0 (29 Pc) 10 100 6 100 7 100 5 80	49 ALS it. 0.0 0.0 0.0	30/39 7/7 7/9 6/7 12/15	Pct. 4 100.0 77.8 85.7 80.0	9 40/49 6/7 6/8 7/12 10/12	100.0 Pct. 85.7 75.0 58.3 83.3	2/5 1/3 3/3 2/2	Pct. 40.0 33.3 100.0 100.0
2017 NFL Tota Year 2009 2010 2011 2012 2013	Team Kansas City	2 4 1/19 0/0 0/0 1/1 0/0 0/0	Pct - 100	1 4 FIE 20/ 10/ 6/ 0 7/ 4/ 6/	100.0 10	49 ALS 2.0.0 0.0 0.0 0.0	30/39 7/7 7/9 6/7 12/15 9/10	Pct. 4 100.0 77.8 85.7 80.0 90.0	9 40/49 6/7 6/8 7/12 10/12 6/8	100.0 Pct. 85.7 75.0 58.3 83.3 75.0	50+ 2/5 1/3 3/3 2/2 1/4	Pct. 40.0 33.3 100.0 100.0 25.0
Year 2009 2010 2010 2012 2013 2014	Team Kansas City Kansas City Kansas City Kansas City Kansas City Kansas City Tennessee	2 4 1/19 0/0 0/0 1/1 0/0 0/0 0/0	Pct	1 4 FIE 20/ 10/ 6/ 6/ 5/	100.0 10	49 0.0 0.0 0.0 0.0 0.0 0.0	30/39 7/7 7/9 6/7 12/15 9/10 7/7	Pct. 4 100.0 77.8 85.7 80.0 90.0 100.0	9 40/49 6/7 6/8 7/12 10/12 6/8 5/8	100.0 Pct. 85.7 75.0 58.3 83.3 75.0 62.5	50+ 2/5 1/3 3/3 2/2 1/4 2/2	Pct. 40.0 33.3 100.0 100.0 25.0 100.0
2017 NFL Tota Year 2009 2010 2011 2012 2013 2014 2015	Team Kansas City Kansas City Kansas City Kansas City Kansas City Kansas City Tennessee Tennessee	2 4 1/19 0/0 0/0 1/1 0/0 0/0 0/0 0/0	- 100. - -	1 4 FIE 20/ 10/ 6/ 0 7/ 4/ 6/ 5/ 3/	100.0 100.0 100.0 100.0 129 Pc 10 100 16 100 17 100 15 80 16 100 15 100 13 100	49 ALS 5t. 0.0 0.0 0.0 0.0 0.0 0.0 0.0	30/39 7/7 7/9 6/7 12/15 9/10 7/7 3/3	Pct. 4 100.0 77.8 85.7 80.0 90.0 100.0 100.0	9 40/49 6/7 6/8 7/12 10/12 6/8 5/8 7/7	95.7 75.0 58.3 83.3 75.0 62.5 100.0	50+ 2/5 1/3 3/3 2/2 1/4 2/2 1/3	Pct. 40.0 33.3 100.0 100.0 25.0 100.0 33.3
2017 NFL Total Year 2009 2010 2011 2012 2013 2014 2015 2015 2016	Team Kansas City Kansas City Kansas City Kansas City Kansas City Kansas City Tennessee Tennessee Tennessee	2 4 1/19 0/0 0/0 1/1 0/0 0/0 0/0 0/0 1/1	Pct	1 4 FIE 20/ 10/ 6/ 0 7/ 4/ 65/ 3/ 0 4/ 0	100.0 10	49 ALS 5t. 0.0 0.0 0.0 0.0 0.0 0.0 0.0 0.0	30/39 7/7 7/9 6/7 12/15 9/10 7/7 3/3 6/6	9 100.0 77.8 85.7 80.0 90.0 100.0 100.0 100.0 100.0	9 6/7 6/8 7/12 10/12 6/8 5/8 7/7 8/8	Pct. 85.7 75.0 58.3 83.3 75.0 62.5 100.0 100.0	2/5 1/3 3/3 2/2 1/4 2/2 1/3 3/5	Pct. 40.0 33.3 100.0 100.0 25.0 100.0 33.3 60.0
2017 NFL Total Year 2009 2010 2011 2012 2013 2014 2015 2016 2017	Team Kansas City Kansas City Kansas City Kansas City Kansas City Kansas City Tennessee Tennessee Tennessee Tennessee	2 4 1/19 0/0 0/0 1/1 0/0 0/0 0/0 0/0 1/1 0/0	- 100. - - 100.	1 4 20/ 20/ 10/ 0 7/ 4/ 6/ 5/ 3/ 0 4/ 10/	100.0 100.0 100.0 100.0 29 Po 100 100 6 100 7 100 5 80 6 100 5 100 3 100 4 100 10 100 10 100	49 ALS 5t. 0.0 0.0 0.0 0.0 0.0 0.0 0.0 0.0	7/7 7/9 6/7 12/15 9/10 7/7 3/3 6/6 7/7	Pct. 4 100.0 77.8 85.7 80.0 90.0 100.0 100.0 100.0	9 6/7 6/8 7/12 10/12 6/8 5/8 7/7 8/8 16/20	85.7 75.0 58.3 83.3 75.0 62.5 100.0 100.0 80.0	2/5 1/3 3/3 2/2 1/4 2/2 1/3 3/5 2/5	Pct. 40.0 33.3 100.0 100.0 25.0 100.0 33.3 60.0 40.0
2017 NFL Tota Year 2009 2010 2011 2012 2013 2014 2015 2016 2017 2018	Team Kansas City Kansas City Kansas City Kansas City Kansas City Tennessee Tennessee Tennessee Tennessee Tennessee Tennessee	2 4 1/19 0/0 0/0 0/0 1/1 0/0 0/0 0/0 0/0 1/1 0/0 0/0	Pot 100 100	1 4 5 FIBE 20/0 6/0 7/4 6/0 5/0 3/0 4/10/0 5/0 5/0 5/0 5/0 5/0 5/0 5/0 5/0 5/0	100.0 10	49 ALS 5t. 0.0 0.0 0.0 0.0 0.0 0.0 0.0 0.0 0.0 0	30/39 7/7 7/9 6/7 12/15 9/10 7/7 3/3 6/6 7/7 13/13	Pct. 4 100.0 77.8 85.7 80.0 90.0 100.0 100.0 100.0 100.0	9 6/7 6/8 7/12 10/12 6/8 5/8 7/7 8/8 16/20 5/7	Pct. 85.7 75.0 58.3 83.3 75.0 62.5 100.0 100.0 80.0 71.4	2/5 1/3 3/3 2/2 1/4 2/2 1/3 3/5 2/5 3/4	Pct. 40.0 33.3 100.0 100.0 25.0 100.0 33.3 60.0 40.0 75.0
2017 NFL Total Year 2009 2010 2011 2012 2013 2014 2015 2016 2017 2018 2018 2019	Team Kansas City Kansas City Kansas City Kansas City Kansas City Tennessee Tennessee Tennessee Tennessee Tennessee Tennessee Tennessee	2 4 1/19 0/0 0/0 1/1 0/0 0/0 0/0 0/0 1/1 0/0 0/0	Pet - 100 100	1 4 5 6 6 6 6 7 7 6 7 7 6 7 7 7 7 1 1 1 1 1 1	100.0 10	49 ALS it. 0.0 0.0 0.0 0.0 0.0 0.0 0.0 0	30/39 7/7 7/9 6/7 12/15 9/10 7/7 3/3 6/6 7/7 13/13 1/1	Pct. 4 100.0 77.8 85.7 80.0 100.0 100.0 100.0 100.0 100.0 100.0 100.0	9 6/7 6/8 7/12 10/12 6/8 5/8 7/7 8/8 16/20 5/7 0/4	Pct. 85.7 75.0 62.5 100.0 100.0 80.0 71.4 0.0	2/5 1/3 3/3 2/2 1/4 2/2 1/3 3/5 2/5 3/4 0/1	Pct. 40.0 33.3 100.0 25.0 100.0 33.3 60.0 40.0 75.0
2017 NFL Tota Year 2009 2010 2011 2012 2013 2014 2015 2016 2017 2018 2019 2020	Team Kansas City Kansas City Kansas City Kansas City Kansas City Kansas City Tennessee Tennessee Tennessee Tennessee Tennessee Tennessee Tennessee Tampa Bay	2 4 1/19 0/0 0/0 0/0 0/0 0/0 0/0 0/0 0/0 0/0 0/	Pet - 100 100	1 4 FIE 20/ 10/ 6/ 0 7/ 4/ 6/ 5/ 3/ 0 4/ 10/ 5/ 0/ 3/	100.0 10	49 ALS it. 0.0 0.0 0.0 0.0 0.0 0.0 0.0 0	30/39 7/7 7/9 6/7 12/15 9/10 7/7 3/3 6/6 7/7 13/13 1/1 5/5	Pot. 4 100.0 77.8 85.7 80.0 90.0 100.0 100.0 100.0 100.0 100.0 100.0 100.0	9 6/7 6/8 7/12 10/12 6/8 5/8 7/7 8/8 16/20 5/7 0/4 2/3	85.7 75.0 58.3 83.3 75.0 62.5 100.0 100.0 80.0 71.4 0.0 66.7	50+ 2/5 1/3 3/3 2/2 1/4 2/2 1/3 3/5 2/5 3/4 0/1 1/1	Pct. 40.0 33.3 100.0 100.0 25.0 100.0 33.3 60.0 75.0 0.0 50.0
2017 NFL Total Year 2009 2010 2011 2012 2013 2014 2015 2016 2017 2018 2019 2020 NFL Totals	Team Kansas City Kansas City Kansas City Kansas City Kansas City Kansas City Tennessee Tennessee Tennessee Tennessee Tennessee Tennessee Tennessee Tampa Bay	2 4 1/19 0/0 0/0 1/1 0/0 0/0 0/0 0/0 1/1 0/0 0/0	Pet - 100 100	1 4 FIE 20/ 10/ 0 7/ 4/ 6/ 5/ 3/ 0 4/ 10/ 5/ 0/ 3/ 0 63/	100.0 100.0 100.0 100.0 29 Pc 10 100 66 100 77 100 55 80 66 100 55 100 66 1	49 ALS it. 0.0 0.0 0.0 0.0 0.0 0.0 0.0 0	30/39 7/7 7/9 6/7 12/15 9/10 7/7 3/3 6/6 7/7 13/13 1/1	Pot. 4 100.0 77.8 85.7 80.0 90.0 100.0 100.0 100.0 100.0 100.0 100.0 100.0	9 6/7 6/8 7/12 10/12 6/8 5/8 7/7 8/8 16/20 5/7 0/4	Pct. 85.7 75.0 62.5 100.0 100.0 80.0 71.4 0.0	50+ 2/5 1/3 3/3 2/2 1/4 2/2 1/3 3/5 2/5 3/4 0/1 1/1	Pct. 40.0 33.3 100.0 25.0 100.0 33.3 60.0 40.0 75.0 0.0
2017 NFL Total Year 2009 2010 2011 2012 2013 2014 2015 2016 2017 2018 2019 2020 NFL Totals Playoffs	Team Kansas City Kansas City Kansas City Kansas City Kansas City Kansas City Tennessee	2 4 0/0 0/0 0/0 0/0 0/0 0/0 0/0 0/0 0/0 0	4 Pet - 100 100 100 100.	1 4 FIE 20/ 100/ 0 7// 6// 5/ 3/ 0 4/ 100/ 5/ 0 4/ 6/ 5/ 7/ 6/ 6/ 5/ 3/ 7/ 6/ 6/ 6/ 6/ 6/ 5/ 7/ 6/ 6/ 6/ 6/ 6/ 6/ 6/ 6/ 6/ 6/ 6/ 6/ 6/	100.0 100.0 100.0 100.0 29 Pe 100 100 66 100 7 100 55 80 66 100 65 100 64 100 44 100 44 100 44 100 68 83 60 3 65 96 66 9	49 ALS 10.0 0.0 0.0 0.0 0.0 0.0 0.0 0.0 0.0 0.	30/39 7/7 7/9 6/7 12/15 9/10 7/7 3/3 6/6 7/7 13/13 1/1 5/5 83/90	9 Pct. 4 100.0 77.8 85.7 80.0 90.0 100.0 100.0 100.0 100.0 100.0 100.0 100.0 92.2	9 6/7 6/8 7/12 10/12 10/12 5/8 5/8 7/7 6/8 5/8 16/20 5/7 0/4 2/3 78/104	85.7 75.0 58.3 83.3 75.0 62.5 100.0 100.0 71.4 0.0 66.7 75.0	50+ 2/5 1/3 3/3 2/2 1/4 2/2 1/3 3/5 2/5 3/4 0/1 1/1 21/38	21 40.0 33.3 100.0 100.0 25.0 100.0 33.3 60.0 40.0 75.0 50.0
2017 NFL Total Year 2009 2010 2011 2012 2013 2014 2015 2016 2017 2018 2019 2020 NFL Totals Playoffs Year	Team Kansas City Kansas City Kansas City Kansas City Kansas City Kansas City Tennessee Tennessee Tennessee Tennessee Tennessee Tennessee Tennessee Tennessee	2 4 0/0 0/0 1/1 0/0 0/0 0/0 0/0 0/0 0/0 0/0	4 Pet - 100 100 100 100	1 4 FIE 20/ 100/ 6/ 6/ 5/ 3/ 0 4/ 10/ 5/ 0/ 3/ 0 63/ FIELD 0: 20/	100.0 10	49 ALS 0.0 0.0 0.0 0.0 0.0 0.0 0.0 0.0 0.	30/39 7/7 7/9 6/7 12/15 9/10 7/7 3/3 6/6 7/7 13/13 1/1 5/5 83/90	Pct. 4 100.0 77.8 85.7 80.0 100.0 100.0 100.0 100.0 100.0 100.0 100.0 92.2	9 6/7 6/8 7/12 10/12 6/8 5/8 5/8 16/20 5/7 0/4 2/3 78/104	85.7 75.0 58.3 83.3 75.0 62.5 100.0 100.0 80.0 71.4 0.0 66.7	50+ 2/5 1/3 3/3 2/2 1/4 2/2 1/3 3/5 2/5 3/5 2/5 3/1 1/1 21/38	Pct. 40.0 33.3 100.0 100.0 25.0 100.0 33.3 60.0 75.0 50.0
2017 NFL Total Year 2009 2010 2011 2011 2012 2013 2014 2015 2016 2017 2018 2019 NFL Totals Playoffs Year 2010	Team Kansas City Kansas City Kansas City Kansas City Kansas City Kansas City Tennessee	2 4 1/19 0/0 0/0 1/1 0/0 0/0 0/0 0/0 0/0 0/0 0/0	4 Pet 100 100 100	1 4 FIED (10/0 0 7//0 0/0 3//0 0 63/ FIELD (10/0 0/0 0/0 0/0 0/0 0/0 0/0 0/0 0/0 0/0	100.0 100.0 100.0 100.0 100.0 29 Pc 100 100 6 100 7 100 5 80 6 100 3 100 6 100 6 83 0 3 100 6 83 0 6 83 0 80 6 83 0 8 80 6 83 0 8 80 6 83 0 8 80 0 8 80 0 8 80 0 8 80 0 8 80 0 8 80 0 8 80 0 8 80 0 8 80 0 8 80 0 8 80 0 8 80 0 8 90 0 8 90 0	49 ALS 0.00 0.00 0.00 0.00 0.00 0.00 0.00 0.	30/39 7/7 7/9 6/7 12/15 9/10 7/7 3/3 6/6 7/7 13/13 1/1 5/5 83/90 30/39	Pct. 4 100.0 77.8 85.7 80.0 90.0 100.0 100.0 100.0 100.0 100.0 100.0 92.2	9 6/7 6/8 7/12 10/12 6/8 5/8 7/7 8/8 16/20 5/7 0/4 2/3 78/104	Pct. 85.7 75.0 58.3 83.3 75.0 62.5 100.0 100.0 71.4 0.0 66.7 75.0 Pct.	50+ 2/5 3/3 2/2 1/4 2/2 2/5 3/4 0/1 1/1 21/38	Pct. 40.0 33.3 100.0 100.0 25.0 100.0 75.0 0.0 50.0 F55.2 Pct.
Year 2009 2010 2011 2012 2013 2014 2015 2016 2017 2018 2019 2020 NFL Totals Playoffs Year 2010 2010 2010	Team Kansas City Kansas City Kansas City Kansas City Kansas City Tennessee	2 4 0/0 0/0 0/0 1/1 0/0 0/0 0/0 0/0 0/0 0/0	Pot - 100 100 100. Pot - 100.	1 4 51 20/ 10/ 6/ 0 7/ 4/ 4/ 5/ 5/ 0/ 3/ 0 63/ FIELD 0 5: 20/ 0 0/ 0 0/	100.0 100.0	49 ALS t. 0.0 0.0 0.0 0.0 0.0 0.0 0.0 0.0 0.0	30/39 7/7 7/9 6/7 12/15 9/10 7/7 3/3 6/6 7/7 13/13 1/1 5/5 83/90 30/39	Pct. 4 100.0 77.8 85.7 80.0 100.0 100.0 100.0 100.0 100.0 100.0 100.0 92.2	9 6/7 6/8 7/12 10/12 6/8 7/7 8/8 7/7 8/8 7/7 0/4 2/3 78/104	Pct. 85.7 75.0 58.3 83.3 75.0 62.5 100.0 100.0 71.4 0.0 66.7 75.0 Pct.	50+ 2/5 1/3 3/3 2/2 1/4 2/2 1/3 3/3 3/3 2/5 3/4 0/1 1/1 21/38	Pct. 40.0 33.3 100.0 100.0 25.0 100.0 50.0 50.0 Fct.
2017 NFL Total Year 2009 2010 2011 2011 2012 2013 2014 2015 2016 2017 2018 2019 2020 NFL Totals Playoffs Year 2010	Team Kansas City Kansas City Kansas City Kansas City Kansas City Kansas City Tennessee	2 4 1/19 0/0 0/0 1/1 0/0 0/0 0/0 0/0 0/0 0/0 0/0	4 Pet 100 100 100	1 4 5 10/6/6/6/6/5/5/3/00 63/7 63/7 64/10/0/3/6/6/6/6/6/6/6/6/6/6/6/6/6/6/6/6/6/	100.0 100.0 100.0 100.0 29 Pc 10 100.6 6 100.7 7 100.6 6 100.7 3 100.6 6 83.3 100.6 6 83.3 100.6 6 83.0 6 96 GOALS 29 Pc 0 0	49 ALS t. 0.0 0.0 0.0 0.0 0.0 0.0 0.0 0.0 0.0	30/39 7/7 7/9 6/7 12/15 9/10 7/7 3/3 6/6 7/7 13/13 1/1 5/5 83/90 30/39	Pct. 4 100.0 77.8 85.7 80.0 90.0 100.0 100.0 100.0 100.0 100.0 100.0 92.2	9 40/49 6/7 6/8 7/12 10/12 6/8 5/8 7/7 0/4 2/3 78/104 40/49 0/0 2/2 1/1	Pct. 85.7 75.0 58.3 83.3 75.0 62.5 100.0 100.0 71.4 0.0 66.7 75.0 Pct.	50+ 2/5 3/3 2/2 1/4 2/2 2/5 3/4 0/1 1/1 21/38	Pct. 40.0 33.3 100.0 100.0 25.0 100.0 75.0 0.0 50.0 F55.2 Pct.

SUCCOP'S GAME-BY-GAME STATISTICS

2020					SCOR	ING					
DATE	OPP	FG	FGA	PCT	LG	BLK	ХP	XPA	PCT	BLK	PTS
Sept. 13	@NO	1	2	50.0	38	1	2	2	100.0	0	5
Sept. 20	CAR	1	1	100.0	33	0	4	4	100.0	0	7
Sept. 27	@DEN	2	2	100.0	43	0	2	3	66.7	1	8
Oct. 4	LAC	1	2	50.0	26	0	5	5	100.0	0	8
Oct. 8	@CHI	4	4	100.0	46	0	1	1	100.0	0	13
Oct. 18	GB	1	1	100.0	50	0	5	5	100.0	0	8
Oct. 25	@LV	1	1	100.0	29	0	6	6	100.0	0	9
Nov. 2	@NYG										
Nov. 8	NO										
Nov. 15	@CAR										
Nov. 23	LAR										
Nov. 29	KC										
Dec. 13	MIN										
Dec. 20	@ATL										
Dec. 27	@DET										
Jan. 3	ATL										
TOTALS		11	13	84.6	50	1	25	26	96.2	1	58













X Signed by Tampa Bay on May 29, 2019 as an unrestricted free agent from the Los Angeles Rams.

ORIGINALLY ENTERED NFL:

X Originally entered the NFL as a firstround pick (second overall) of the Detroit Lions in the 2010 NFL Draft.

AWARDS & ACCOLADES:

- X 5x Pro Bowl Selection (2010, 2012-14, 2016)
- X 3x First-Team All-Pro (2010, 2013-14)
- X 2x Second-Team All-Pro (2012, 2016)
- X 2010 NFL AP Defensive Rookie of the Year
- X 2010 NFL All-Rookie Team

CAREER HIGHLIGHTS:

- X Played with the Detroit Lions (2010-14), Miami Dolphins (2015-17) and Los Angeles Rams (2018) before joining the Buccaneers.
- X Has started all 165 career regular season games he has played, totaling 537 tackles (117 for loss), 61.5 sacks, 37 passes defensed, five forced fumbles, eight fumble recoveries (three touchdowns) and one interception (returned 20 yards).
- X Has started all six postseason contests he has played in, recording 20 tackles (five for loss) and 5.0 sacks.
- X Since entering the NFL in 2010, his 117 tackles for loss are the tied for the seventh-most in the NFL and his 187 quarterback hits are eighth.

- X Since entering the NFL in 2010, among defensive tackles, ranks third in sacks (61.5), second in tackles (537), second in tackles for loss (117), and first in passes defensed (37).
- X Has started 138 consecutive games, the longest active streak among defensive linemen and the second-longest among all players.
- X Since 2010, Suh has played 9,215 snaps, the seventh-most in the NFL and the most among any front-seven player.
- X His three career fumble return touchdowns are tied for the ninth-most in NFL history.
- X Registered third career fumble return touchdown in win at Atlanta (11/24/19).
- X Scored second career touchdown on a fumble recovery he returned 37 yards with 1:06 remaining to seal Buccaneers win over Los Angeles Rams (9/29/19).
- X Has posted a single-game career high of 2.0 sacks in five regular season games, most recently against Houston Texans (10/25/15). Also has one postseason multi-sack game (at Dallas, 1/4/15).
- X Recorded a career-high 12 tackles at New England (9/18/16).
- X Tallied first career forced fumble at Miami (12/26/10).
- X Registered first career fumble recovery against Washington Redskins (10/31/10), returning it 20 yards for a touchdown.
- X Notched only career interception against St. Louis Rams (10/10/10).
- X Made NFL debut in start at Chicago Bears (9/12/10), recording a sack.

2020 HIGHLIGHTS:

- X Tampa Bay's defense is No. 1 in the league in yards allowed per play (4.75), rushing yards allowed per game (66.0) and yards allowed per rush (3.00), while ranking third in yards allowed per game (291.3), tying for the second-most sacks (25.0) and tying for the third-most takeaways (12).
- X Notched one tackle in the season opener at New Orleans (9/13), while helping hold the Saints to just 2.4 yards per carry.
- X Against Carolina (9/20), recorded two sacks for 14 yards, part of a five tackel game.
- X Registered three tackles quarterback hit at Denver (9/27). Was part of a defense that limited the Broncos to 226 net yards, including 42 rushing yards.
- X With under a minute remaining in the first half against L.A. Chargers (10/4), forced a fumble from Chargers RB Joshua Kelly, which LB Devin White recovered, helping set up a Buccaneers touchdown prior to the end of the half. Also had three tackles and two quarterback hits.
- X Part of a defense that limited the Chargers to 46 yards on 23 carries (2.0 avg).
- X On Thursday Night Football at Chicago (10/8).recorded three tackles, quarterback hit and a pass defensed. Part of a defense that held the Bears to 35 rushing yards on 14 attempts (2.5 avg.).
- X Tampa Bay's defense held three consecutive opponents under 50

2010-20 QUARTERBACK HITS LEADERS

Name (Team)	QBH
1. J.J. Watt (HOU)	271
2. Carlos Dunlap (CIN)	225
3. Von Miller (DEN)	217
4. Cameron Wake (Free Agent)	215
5. Calais Campbell (BAL)	196
6. Michael Bennett (Retired)	191
7. Aaron Donald (LAR)	188
8. Ndamukong Suh (TB)	187
9. Everson Griffen (DET)	182
10. Clay Matthews (Free Agent)	179

2010-20 TACKLES FOR LOSS

Name (Team)	TFL
1. J.J. Watt (HOU)	163
2. Calais Campbell (BAL)	146
3. Von Miller (DEN)	135
4. Michael Bennett (Retired)	131
5. Aaron Donald (LAR)	123
6. Lavonte David (TB)	121
7. Ndamukong Suh (TB)	117
7. Cameron Jordan (NO)	117
9. Ryan Kerrigan (WAS)	114
10. Jason Pierre-Paul (TB)	114
10. Terrell Suggs (Free Agent)	114

rushing yards (Weeks 3-5), establishing a new franchise record.

- X Against Green Bay (10/18), sacked Packers QB Aaron Rodgers for a 12-yard loss to end the first half.
- X Suh was part of a defense that limited the Packers to just 201 net vards, the fewest allowed by a Buccaneers defense since 2010. Packers QB Aaron Rodgers posted a quarterback rating of 35.4, the thirdlowest single-game mark of his career.
- X Started at Las Vegas (10/25), helping limit the Raiders to 76 rushing yards on 24 carries (3.2 avg.).
- X Dating back to last season, the Buccaneers defense has held 13 consecutive opponents under rushing yards, a franchise record and tied for the third-longest streak in the NFL since the 1970 NFL/AFL merger.

2019 HIGHLIGHTS:

- X Started all 16 games, recording 41 tackles, including seven for loss, 2.5 sacks, 14 quarterback hits, four passes defensed and four fumble recoveries (two returned for touchdowns).
- X His two fumble return touchdowns tied for the most ever in a single season since the 1970 merger.
- X His four opponent fumble recoveries tied for second in the NFL and his six since the start of 2018 are tied for the NFL lead.
- X Started season opener and Buccaneers debut vs. San Francisco (9/8) and recorded four tackles, including one for loss.

- X Recovered a fumble in 20-14 win at Carolina (9/12).
- X Recovered a fumble and returned it 37 yards for a touchdown with 1:06 remaining to seal win at Los Angeles Rams (9/29).
- X Logged three tackles at New Orleans (10/6).
- X Posted three tackles and his first halfsack as a Buccaneer, vs. Carolina (10/16).
- X Recorded one tackle at Tennessee (10/27).
- X Collected three tackles and a quarterback hit at Seattle (11/3).
- X Logged two tackles, including a sack (Kyler Murray), and two quarterback hits in win vs. Arizona (11/10).
- X Had five tackles (two for loss) and a quarterback hit against New Orleans (11/17).
- X Recovered a fumble at the Falcons' six-yard line and returned it for a touchdown to seal Buccaneers win at Atlanta (11/24).
- X Recovered a fumble and registered two tackles in win at Jacksonville (12/1).
- X Logged one tackle, a pass defensed and one quarterback hit in win vs. Indianapolis (12/8).
- X Notched a sack among his three tackles and two quarterback hits in win at Detroit (12/15).
- X Collected a season-high five tackles, including one for loss, and one pass defensed vs. Houston (12/21).
- X Posted two tackles, including one for loss, and two passes defensed vs. Atlanta (12/29).



COLLEGE/PERSONAL/COMMUNITY:

- X Played in 53 games at Nebraska (2005-09), with 39 starts, totaling 215 tackles (57 for loss), 24.0 sacks, 15 passes defensed, four interceptions (returned 79 yards, two touchdowns), three forced fumbles and a fumble recovery. Also threw a two-yard touchdown pass and blocked six kicks.
- X As a senior, earned the Outland Trophy, the Lombardi Award, the Bronko Nagurski Trophy, the Chuck Bednarik Award along with being named AP Player of the Year, Big 12 Defensive Player of the Year and earning unanimous All-American honors.
- X Attended Grant High School (Portland, Oregon).
- X Mother, Bernadette, is from Jamaica, while his father, Michael, hails from Cameroon.
- X Suh, along with the defensive lineman, hosted the 8th annual "D-Line Delivers Christmas". Local families were surprised with a tour of AdventHealth Training Center, dinner with D-Line, and a shopping spree at Target.
- X Suh took a visit to MacDill Air Force Base to learn and speak with members of the military.

SUH'S CAREER STATISTICS

				т.	ackle					INT				E.	umb	loe.		ST	les
Year	Team	GP	GS	T	S	A	Sk	Yds	No		Lg	TD	PD			Yds	T		A
2010	Detroit	16	16	66	49	17	10.0	47.5	1	20	20	0	3	1	1	17	0	0	0
2011	Detroit	14	14	36	26	10	4.0	31.0	0	0	0	0	1	0	0	0	0	0	0
2012	Detroit	16	16	34	24	10	8.0	67.0	0	0	0	0	2	0	0	0	0	0	0
2013	Detroit	16	16	49	36	13	5.5	43.5	0	0	0	0	6	1	0	0	0	0	0
2014	Detroit	16	16	53	44	9	8.5	54.5	0	0	0	0	3	0	0	0	0	0	0
2015	Miami	16	16	61	39	22	6.0	41.0	0	0	0	0	5	0	0	0	0	0	0
2016	Miami	16	16	72	40	32	5.0	37.5	0	0	0	0	6	0	1	0	0	0	0
2017	Miami	16	16	48	29	19	4.5	170.	0	0	0	0	2	2	0	0	0	0	0
2018	L.A. Rams	16	16	59	36	23	4.5	25.5	0	0	0	0	4	0	2	0	0	0	0
2019	Tampa Bay	16	16	41	22	19	2.5	12.0	0	0	0	0	4	0	4	43	0	0	0
2020	Tampa Bay	7	7	18	10	8	3.0	26.0	0	0	0	0	1	1	0	0	0	0	0
NFL To		165	165	537	355	182	61.5	402.5	1	20	20	0	37	5	8	60	0	0	0

																		ЭI	
				Ta	ackl	es				INT				F	umb	les	Ta	ack	des
Year	Team	GP	GS	Т	S	Α	Sk	Yds	No	Yds	Lg	TD	PD	FF	FR	Yds	Т	S	Α
2011	Detroit	1	1	3	0	3	0.5	3	0	0	0	0	0	0	0	0	0	0	0
2014	Detroit	1	1	3	3	0	2	15	0	0	0	0	0	0	0	0	0	0	0
2016	Miami	1	1	4	4	0	1	9	0	0	0	0	0	0	0	0	0	0	0
2018	L.A. Rams	3	3	10	6	4	1.5	6.5	0	0	0	0	0	0	0	0	0	0	0
Posts	eason	4	4	18	15	3	0.5	3.5	0	0	0	0	4	0	0	0	0	0	0

SINGLE-GAME HIGHS

Tackles: 12, at New England, 9/18/16 (w/Miami) Sacks: 2.0, six times (one in postseason), last vs. Houston, 10/25/15 (w/Miami) Interceptions: 1, vs. St. Louis, 10/10/10 (w/Detroit) Forced Fumbles: 1, five times, last vs. L.A. Chargers, 10/4/20 Fumble Recoveries: 1, eight times, last at Jacksonville, 12/1/19

Passes Defensed: 2, five times, last vs. Atlanta, 12/29/19
Touchdowns: 3 (all FR-TD) - at Atlanta, 11/25/19; at L.A. Rams, 9/29/19, vs. Washington, 10/31/10 (w/Detroit)

SUH'S GAME-BY-GAME STATISTICS

2020																	ST	
		TA	CKI	.ES				IN'	TERC	EPT	ION	S	FU	JMB	LES	TA	CKL	.ES
DATE	OPP	<u>T</u>	S	Α	TFL	SK YDS	QH	NO	YDS	LG	TD	PD	FF	FR	YDS	T_	S	<u>A</u>
Sept. 13	@NO	1	0	1	0	0.0 0.0	0	0	0	0	0	0	0	0	0	0	0	0
Sept. 20	CAR	5	4	1	2	2.0 14.0	2	0	0	0	0	0	0	0	0	0	0	0
Sept. 27	@DEN	3	3	0	0	0.0 0.0	1	0	0	0	0	0	0	0	0	0	0	0
Oct. 4	LAC	4	1	3	0	0.0 0.0	2	0	0	0	0	0	1	0	0	0	0	0
Oct. 8	@CHI	4	1	3	0	0.0 0.0	1	0	0	0	0	1	0	0	0	0	0	0
Oct. 18	GB	1	1	0	1	1.0 12.0	1	0	0	0	0	0	0	0	0	0	0	0
Oct. 25	@LV	0	0	0	0	0.0 0.0	0	0	0	0	0	0	0	0	0	0	0	0
Nov. 2	@NYG																	
Nov. 8	NO																	
Nov. 15	@CAR																	
Nov. 23	LAR																	
Nov. 29	KC																	
Dec. 13	MIN																	
Dec. 20	@ATL																	
Dec. 27	@DET																	
Jan. 3	ATL																	
TOTALS		18	10	8	3	3.026.0	7	0	0	0	0	1	1	0	0	0	0	0

2019																	ST	`
		TA	CKI	.ES				IN	TERC	EPT	ION	S	FU	JMB	LES	TA	CKL	ES
DATE	OPP	T	S	Α	TFL	SK YDS	QH	NO	YDS	LG	TD	PD	FF	FR	YDS		S	Α
Sept. 8	SF	4	2	2	1	0.0 0.0	0	0	0	0	0	0	0	0	0	0	0	0
Sept. 12	@CAR	0	0	0	0	0.0 0.0	0	0	0	0	0	0	0	1	0	0	0	0
Sept. 22	NYG	1	0	1	0	0.0 0.0	1	0	0	0	0	0	0	0	0	0	0	0
Sept. 29	@LAR	2	1	1	0	0.0 0.0	2	0	0	0	0	0	0	1	37	0	0	0
Oct. 6	@NO	3	1	2	0	0.0 0.0	0	0	0	0	0	0	0	0	0	0	0	0
Oct. 13	CAR	3	2	1	0	0.5 6.0	1	0	0	0	0	0	0	0	0	0	0	0
Oct. 27	@TEN	1	0	1	0	0.0 0.0	0	0	0	0	0	0	0	0	0	0	0	0
Nov. 3	@SEA	3	0	3	0	0.0 0.0	1	0	0	0	0	0	0	0	0	0	0	0
Nov. 10	ARI	2	2	0	1	1.0 3.0	2	0	0	0	0	0	0	0	0	0	0	0
Nov. 17	NO	5	4	1	2	0.0 0.0	1	0	0	0	0	0	0	0	0	0	0	0
Nov. 24	@ATL	4	2	2	0	0.0 0.0	2	0	0	0	0	0	0	1	6	0	0	0
Dec. 1	@JAC	2	1	1	0	0.0 0.0	0	0	0	0	0	0	0	1	0	0	0	0
Dec. 8	IND	1	1	0	0	0.0 0.0	1	0	0	0	0	1	0	0	0	0	0	0
Dec. 15	@DET	3	2	1	1	1.0 3.0	2	0	0	0	0	0	0	0	0	0	0	0
Dec. 21	HOU	5	3	2	1	0.0 0.0	0	0	0	0	0	1	0	0	0	0	0	0
Dec. 29	ATL	2	1	1	1	0.0 0.0	1	0	0	0	0	2	0	0	0	0	0	0
TOTALS		41	22	19	7	2.5 12.0	14	0	0	0	0	4	0	4	43	0	0	0

2018 (W/L.A.	RAI	VIS)															ST	`
		TA	CKI	LES					IN'	TERC	EPT	ION	3	FU	JMBI	LES	TA	CKL	.ES
DATE	OPP	Т	S	Α	TFL	SK	YDS	QH	NO	YDS	LG	TD	PD	FF	FR	YDS	T_	S	<u>A</u>
Sept. 10	@OAK	4	2	2	0	0	0	1	0	0	0	0	0	0	0	0	0	0	0
Sept. 16	ARI	1	0	1	0	0	0	1	0	0	0	0	0	0	0	0	0	0	0
Sept. 23	LAC	3	2	1	1	1	4	2	0	0	0	0	1	0	1	0	0	0	0
Sept. 27	MIN	2	2	0	1	1	8	2	0	0	0	0	1	0	1	0	0	0	0
Oct. 7	@SEA	6	2	4	1	1	8	1	0	0	0	0	0	0	0	0	0	0	0
Oct. 14	@DEN	2	2	0	0	0	0	0	0	0	0	0	0	0	0	0	0	0	0
Oct. 21	@SF	2	2	0	0	0	0	1	0	0	0	0	0	0	0	0	0	0	0
Oct. 28	GB	2	2	0	0	0	0	1	0	0	0	0	0	0	0	0	0	0	0
Nov. 4	@NO	2	1	1	0	0	0	0	0	0	0	0	0	0	0	0	0	0	0
Nov. 11	SEA	9	5	4	0	0.5	3.5	3	0	0	0	0	0	0	0	0	0	0	0
Nov. 19	KC	1	0	1	0	0	0	0	0	0	0	0	0	0	0	0	0	0	0
Dec. 2	@DET	6	5	1	0	0	0	2	0	0	0	0	0	0	0	0	0	0	0
Dec. 9	@CHI	6	6	0	0	0	0	0	0	0	0	0	0	0	0	0	0	0	0
Dec. 16	PHI	5	3	2	0	0	0	2	0	0	0	0	0	0	0	0	0	0	0
Dec. 23	@ARI	5	1	4	1	1	2	2	0	0	0	0	2	0	0	0	0	0	0
Dec. 30	SF	3	1	2	0	0	0	1	0	0	0	0	0	0	0	0	0	0	0
TOTALS		59	36	23	4	4.5	25.5	19	0	0	0	0	4	0	2	0	0	0	0
PLAYOF																			
Jan. 12	DAL	4	3	1	1	0	0	2	0	0	0	0	0	0	0	0	0	0	0
Jan. 20	@NO	4	2	2	1	1.5	6.5	2	0	0	0	0	0	0	0	0	0	0	0
Feb. 3	NE	2	1	1	0	0	0_	1_	0	0	0	0	0	0	0	0	0	0	0
TOTALS		10	6	4	2	1.5	6.5	5	0	0	0	0	0	0	0	0	0	0	0

2017 (W/MIAN	AI)															ST	
			CKL	.ES				IN	TERC	EPT	ION	S	FU	JMB	LES	TA	CKI	.ES
DATE	OPP	<u>T</u>	S	Α	TFL	SK YE	S QH	NO	YDS	LG	TD	PD	FF	FR	YDS	T	S	<u>A</u>
Sept. 17	@LAC	4	2	2	2	0.0 0.	0 0	0	0	0	0	0	0	0	0	0	0	0
Sept. 24	@NYJ	4	3	1	0	0.0 0.	0 0	0	0	0	0	0	1	0	0	0	0	0
Oct. 1	NO	4	4	0	0	0.0 0.	0 0	0	0	0	0	0	0	0	0	0	0	0
Oct. 8	TEN	1	1	0	0	1.0 0.	0 1	0	0	0	0	0	0	0	0	0	0	0
Oct. 15	@ATL	3	2	1	1	1.0 5.	0 1	0	0	0	0	0	0	0	0	0	0	0
Oct. 22	NYJ	2	0	2	0	0.5 5.	0 2	0	0	0	0	0	0	0	0	0	0	0
Oct. 26	@BAL	5	3	2	1	0.0 0.	0 0	0	0	0	0	0	0	0	0	0	0	0
Nov. 5	OAK	1	1	0	0	1.0 5.	0 0	0	0	0	0	0	1	0	0	0	0	0
Nov. 13	@CAR	3	0	3	0	0.0 0.	0 0	0	0	0	0	0	0	0	0	0	0	0
Nov. 19	TB	3	0	3	0	0.0 0.	0 2	0	0	0	0	0	0	0	0	0	0	0
Nov. 26	@NE	1	1	0	1	0.0 0.	0 1	0	0	0	0	1	0	0	0	0	0	0
Dec. 3	DEN	4	4	0	0	0.0 0.	0 2	0	0	0	0	0	0	0	0	0	0	0
Dec. 11	NE	3	2	1	1	1.0 2.	0 2	0	0	0	0	1	0	0	0	0	0	0
Dec. 17	@BUF	7	6	1	3	0.0 0.	0 0	0	0	0	0	0	0	0	0	0	0	0
Dec. 24	@KC	2	0	2	0	0.0 0.	0 1	0	0	0	0	0	0	0	0	0	0	0
Dec. 31	BUF	1	0	1	0	0.0 0.	0 0	0	0	0	0	0	0	0	0	0	0	0
TOTALS		48	29	19	9	4.5 17	0 12	0	0	0	0	2	2	0	0	0	0	0

2016 (W/MIAI	MI)																ST	`
	•		CKI	.ES					IN.	TERC	EPT	ION	S	FU	ЈМВ	LES	TA	CKL	.ES
DATE	OPP	Т	S	Α	TFL	SK	YDS	QH	NO	YDS	LG	TD	PD	FF	FR	YDS	Т	s	Α
Sept. 11	@SEA	4	2	2	1	1.0	13.0	3	0	0	0	0	1	0	0	0	0	0	0
Sept. 18	@NE	12	4	8	1	0.0	0.0	0	0	0	0	0	0	0	0	0	0	0	0
Sept. 25	CLE	6	4	2	1	1.5	7.5	1	0	0	0	0	0	0	0	0	0	0	0
Sept. 29	@CIN	5	3	2	0	0.0	0.0	0	0	0	0	0	0	0	0	0	0	0	0
Oct. 9	TEN	1	1	0	0	0.0	0.0	0	0	0	0	0	0	0	0	0	0	0	0
Oct. 16	PIT	2	1	1	0	0.0	0.0	1	0	0	0	0	0	0	0	0	0	0	0
Oct. 23	BUF	2	1	1	1	1.0	6.0	4	0	0	0	0	0	0	0	0	0	0	0
Nov. 6	NYJ	5	4	1	1	1.0	8.0	1	0	0	0	0	1	0	0	0	0	0	0
Nov. 13	@SD	5	3	2	0	0.5	3.0	2	0	0	0	0	1	0	0	0	0	0	0
Nov. 20	@LAR	6	3	3	1	0.0	0.0	0	0	0	0	0	1	0	0	0	0	0	0
Nov. 27	SF	3	3	0	1	0.0	0.0	2	0	0	0	0	0	0	0	0	0	0	0
Dec. 4	@BAL	2	0	2	0	0.0	0.0	1	0	0	0	0	0	0	0	0	0	0	0
Dec. 11	ARI	4	2	2	0	0.0	0.0	2	0	0	0	0	0	0	0	0	0	0	0
Dec. 17	@NYJ	5	4	1	3	0.0	0.0	0	0	0	0	0	0	0	1	0	0	0	0
Dec. 24	@BUF	6	3	3	1	0.0	0.0	0	0	0	0	0	1	0	0	0	0	0	0
Jan. 1	NE	4	2	2	0	0.0	0.0	0	0	0	0	0	1	0	0	0	0	0	0
TOTALS		72	40	32	11	5.0	37.5	17	0	0	0	0	6	0	1	0	0	0	0
PLAYOF	FS																		
Jan. 8	@PIT	4	4	0	1	1.0	9.0	1	0	0	0	0	0	0	0	0	0	0	0
TOTALS		4	4	0	1	1.0	9.0	1	0	0	0	0	0	0	0	0	0	0	0

2015 (W/MIAI	AI)															ST	Ì
			CKI	.ES				IN.	TERC	EPT	ION	S	FU		LES	TA	CKL	.ES
DATE	OPP	<u>T</u>	S	Α	TFL	SK YDS	QH	NO	YDS	LG	TD	PD	FF	FR	YDS	T_	S	<u>A</u>
Sept. 13	@DAL	2	1	1	0	0.0 0.0	0	0	0	0	0	0	0	0	0	0	0	0
Sept. 20	ATL	1	1	0	0	0.0 0.0	0	0	0	0	0	0	0	0	0	0	0	0
Sept. 27	WAS	4	4	0	2	0.0 0.0	0	0	0	0	0	0	0	0	0	0	0	0
Oct. 4	@BUF	3	3	0	1	0.0 0.0	1	0	0	0	0	0	0	0	0	0	0	0
Oct. 18	SF	1	0	1	0	0.0 0.0	0	0	0	0	0	2	0	0	0	0	0	0
Oct. 25	@PHI	6	5	1	3	2.0 15.0	3	0	0	0	0	2	0	0	0	0	0	0
Oct. 29	DAL	2	0	2	0	0.0 0.0	2	0	0	0	0	0	0	0	0	0	0	0
Nov. 8	@NO	3	1	2	1	1.0 9.0	1	0	0	0	0	0	0	0	0	0	0	0
Nov. 15	@TB	9	7	2	4	1.0 7.0	3	0	0	0	0	0	0	0	0	0	0	0
Nov. 22	NE	7	4	3	1	0.0 0.0	0	0	0	0	0	0	0	0	0	0	0	0
Nov. 29	@WAS	4	1	3	1	0.0 0.0	1	0	0	0	0	0	0	0	0	0	0	0
Dec. 6	NYJ	4	2	2	0	0.0 0.0	2	0	0	0	0	0	0	0	0	0	0	0
Dec. 14	@MIA	4	3	1	1	0.0 0.0	0	0	0	0	0	1	0	0	0	0	0	0
Dec. 20	CAR	4	4	0	1	0.5 4.5	3	0	0	0	0	0	0	0	0	0	0	0
Dec. 27	@MIN	3	1	2	1	1.0 1.0	2	0	0	0	0	0	0	0	0	0	0	0
Jan. 3	PHI	4	2	2	1	0.5 4.5	2	0	0	0	0	0	0	0	0	0	0	0
TOTALS		61	39	22	17	6.0 41.0	20	0	0	0	0	5	0	0	0	0	0	0

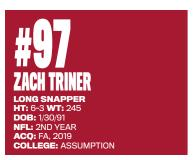
2014 (W/DET	ROI	T)														ST	
			CKL	.ES				IN.	TERC	EPT	ION	S	FU	JMB	LES	TA	CKL	.ES
DATE	OPP	<u>T</u>	S	Α	TFL	SK YDS	QH	NO	YDS	LG	TD	PD	FF	FR	YDS	T_	S	<u>A</u>
Sept. 8	NYG	3	3	0	0	0.0 0.0	0	0	0	0	0	0	0	0	0	0	0	0
Sept. 14	@CAR	3	3	0	2	0.0 0.0	0	0	0	0	0	0	0	0	0	0	0	0
Sept. 21	GB	2	1	1	1	1.0 8.0	1	0	0	0	0	0	0	0	0	0	0	0
Sept. 28	@NYJ	1	1	0	0	0.0 0.0	0	0	0	0	0	0	0	0	0	0	0	0
Oct. 5	BUF	5	3	2	1	0.0 0.0	1	0	0	0	0	0	0	0	0	0	0	0
Oct. 12	@MIN	4	4	0	3	2.0 3.0	2	0	0	0	0	0	0	0	0	0	0	0
Oct. 19	NO	2	1	1	0	0.5 3.5	1	0	0	0	0	1	0	0	0	0	0	0
Oct. 26	@ATL	3	3	0	0	0.0 0.0	0	0	0	0	0	0	0	0	0	0	0	0
Nov. 9	MIA	4	3	1	3	1.0 10.0	3	0	0	0	0	0	0	0	0	0	0	0
Nov. 16	@ARI	1	1	0	1	0.0 0.0	1	0	0	0	0	1	0	0	0	0	0	0
Nov. 23	@NE	4	4	0	3	0.0 0.0	1	0	0	0	0	0	0	0	0	0	0	0
Nov. 27	CHI	0	0	0	0	0.0 0.0	1	0	0	0	0	0	0	0	0	0	0	0
Dec. 7	TB	6	5	1	3	1.0 11.0	3	0	0	0	0	0	0	0	0	0	0	0
Dec. 14	MIN	4	2	2	1	1.0 8.0	1	0	0	0	0	0	0	0	0	0	0	0
Dec. 21	@CHI	4	4	0	2	2.0 11.0	4	0	0	0	0	0	0	0	0	0	0	0
Dec. 28	@GB	7	6	1	1	0.0 0.0	1	0	0	0	0	1	0	0	0	0	0	0
TOTALS		53	44	9	21	8.5 54.5	20	0	0	0	0	3	0	0	0	0	0	0
PLAYOF	FS																	
Jan. 4	DAL	3	3	0	2	2.0 15.0	2	0	0	0	0	0	0	0	0	0	0	0
TOTALS		3	3	0	2	2.0 15.0	2	0	0	0	0	0	0	0	0	0	0	0

2013 (W/DETI	ROI	T)														ST	`
			CKI	.ES				IN ⁻	TERC	EPT	ION	5	FU	JMB	LES	TA	CKL	ES
DATE	OPP	T	S	Α	TFL	SK YDS	QH	NO	YDS	LG	TD	PD	FF	FR	YDS	T_	S	Α
Sept. 8	MIN	0	0	0	0	0.0 0.0	1	0	0	0	0	1	0	0	0	0	0	0
Sept. 15	@ARI	3	3	0	2	0.0 0.0	2	0	0	0	0	0	0	0	0	0	0	0
Sept. 22	@WAS	5	4	1	0	0.0 0.0	1	0	0	0	0	0	0	0	0	0	0	0
Sept. 29	CHI	4	4	0	2	2.0 22.0	3	0	0	0	0	0	1	0	0	0	0	0
Oct. 6	@GB	5	3	2	1	0.5 2.5	1	0	0	0	0	0	0	0	0	0	0	0
Oct. 13	@CLE	1	1	0	0	0.0 0.0	1	0	0	0	0	0	0	0	0	0	0	0
Oct. 20	CIN	3	3	0	1	1.0 8.0	1	0	0	0	0	0	0	0	0	0	0	0
Oct. 27	DAL	1	1	0	0	0.0 0.0	1	0	0	0	0	0	0	0	0	0	0	0
Nov. 10	@CHI	2	2	0	1	1.0 9.0	4	0	0	0	0	1	0	0	0	0	0	0
Nov. 17	@PIT	1	0	1	0	0.0 0.0	0	0	0	0	0	0	0	0	0	0	0	0
Nov. 24	TB	3	1	2	1	0.0 0.0	0	0	0	0	0	0	0	0	0	0	0	0
Nov. 28	GB	4	2	2	1	1.0 2.0	2	0	0	0	0	1	0	0	0	0	0	0
Dec. 8	@PHI	10	7	3	0	0.0 0.0	1	0	0	0	0	0	0	0	0	0	0	0
Dec. 16	BAL	3	3	0	0	0.0 0.0	0	0	0	0	0	0	0	0	0	0	0	0
Dec. 22	NYG	1	0	1	0	0.0 0.0	2	0	0	0	0	1	0	0	0	0	0	0
Dec. 29	@MIN	3	2	1	0	0.0 0.0	0	0	0	0	0	2	0	0	0	0	0	0
TOTALS		49	36	13	9	5.5 43.5	20	0	0	0	0	6	1	0	0	0	0	0

2012 (W/DET	ROI	T)										_				ST	`
			CKL						ΓERC						LES		CKL	
DATE	OPP	<u>T</u>	<u>s</u>	<u>A</u>	TFL	SK YDS	QH_	NO	YDS	LG	TD	PD	FF	FR	YDS	<u> </u>	S	<u>A</u>
Sept. 9	STL	2	2	0	2	1.0 12.0	1	0	0	0	0	0	0	0	0	0	0	0
Sept. 16	@SF	1	1	0	1	1.0 12.0	2	0	0	0	0	0	0	0	0	0	0	0
Sept. 23	@TEN	2	2	0	0	0.0 0.0	1	0	0	0	0	0	0	0	0	0	0	0
Sept. 30	MIN	2	1	1	1	0.5 5.0	1	0	0	0	0	0	0	0	0	0	0	0
Oct. 14	@PHI	2	2	0	2	0.0 0.0	1	0	0	0	0	1	0	0	0	0	0	0
Oct. 22	@CHI	1	1	0	1	1.0 8.0	2	0	0	0	0	0	0	0	0	0	0	0
Oct. 28	SEA	2	2	0	2	0.0 0.0	2	0	0	0	0	0	0	0	0	0	0	0
Nov. 4	@JAC	0	0	0	0	0.0 0.0	0	0	0	0	0	0	0	0	0	0	0	0
Nov. 11	@MIN	2	2	0	1	1.0 7.0	2	0	0	0	0	0	0	0	0	0	0	0
Nov. 18	GB	5	2	3	0	0.0 0.0	0	0	0	0	0	0	0	0	0	0	0	0
Nov. 22	HOU	0	0	0	0	0.0 0.0	5	0	0	0	0	0	0	0	0	0	0	0
Dec. 2	IND	6	5	1	4	1.0 7.0	5	0	0	0	0	1	0	0	0	0	0	0
Dec. 9	@GB	1	0	1	0	0.0 0.0	0	0	0	0	0	0	0	0	0	0	0	0
Dec. 16	@ARI	3	2	1	1	1.0 7.0	4	0	0	0	0	0	0	0	0	0	0	0
Dec. 22	ATL	4	1	3	1	0.5 4.0	4	0	0	0	0	0	0	0	0	0	0	0
Dec. 30	CHI	1	1	0	1	1.0 5.0	2	0	0	0	0	0	0	0	0	0	0	0
TOTALS		34	24	10	17	8.0 67.0	32	0	0	0	0	2	0	0	0	0	0	<u> </u>

2011 (W/DETF	ROIT	()															ST	`
•	,		CKI	.ES					IN'	TERC	EPT	ION	S	FU	ΙМΒ	LES	TA	CKL	.ES
DATE	OPP	T	S	Α	TFL	SK	YDS	QH	NO	YDS	LG	TD	PD	FF	FR	YDS	T_	S	<u>A</u>
Sept. 11	@TB	1	1	0	0	0.0	0.0	1	0	0	0	0	0	0	0	0	0	0	0
Sept. 18	KC	3	2	1	1	1.0	9.0	2	0	0	0	0	0	0	0	0	0	0	0
Sept. 25	@MIN	5	3	2	1	1.0	9.0	2	0	0	0	0	0	0	0	0	0	0	0
Oct. 2	@DAL	3	2	1	1	0.0	0.0	0	0	0	0	0	0	0	0	0	0	0	0
Oct. 10	CHI	4	4	0	0	0.0	0.0	0	0	0	0	0	0	0	0	0	0	0	0
Oct. 16	SF	2	0	2	0	0.0	0.0	0	0	0	0	0	0	0	0	0	0	0	0
Oct. 23	ATL	5	4	1	1	1.0	5.0	1	0	0	0	0	0	0	0	0	0	0	0
Oct. 30	@DEN	1	1	0	0	0.0	0.0	0	0	0	0	0	0	0	0	0	0	0	0
Nov. 13	@CHI	3	3	0	0	0.0	0.0	1	0	0	0	0	1	0	0	0	0	0	0
Nov. 20	CAR	3	1	2	1	0.0	0.0	1	0	0	0	0	0	0	0	0	0	0	0
Nov. 24	GB	1	1	0	0	0.0	0.0	0	0	0	0	0	0	0	0	0	0	0	0
Dec. 4	@NO								Re	serve	/Sus	pend	led						
Dec. 11	MIN								Re	serve	/Sus	penc	led						
Dec. 18	@OAK	2	1	1	0	0.0	0.0	0	0	0	0	0	0	0	0	0	0	0	0
Dec. 24	SD	2	2	0	0	0.0	0.0	0	0	0	0	0	0	0	0	0	0	0	0
Jan. 1	@GB	1	1	0	1	1.0	8.0	1	0	0	0	0	0	0	0	0	0	0	0
TOTALS		36	26	10	6	4.0	31.0	9	0	0	0	0	1	0	0	0	0	0	0
PLAYOF	FS																		
Jan. 7	@NO	3	0	3	0	0.5	3.0	2	0	0	0	0	0	0	0	0	0	0	0
TOTALS		3	0	3	0	0.5	3.0	2	0	0	0	0	0	0	0	0	0	0	0

2010	W/DET	ROI	T)															ST	
			CKI	.ES					IN'	TERC	EPT	ION	5	FU	JMB	LES	TA	CKL	ES
DATE	OPP	<u>T</u>	S	Α	TFL	SK	YDS	QBH	NO	YDS	LG	TD	PD	FF	FR	YDS	T_	S	Α
Sept. 12	@CHI	1	1	0	1	1.0	1.0	1	0	0	0	0	0	0	0	0	0	0	0
Sept. 19	PHI	8	6	2	2	1.0	7.0	1	0	0	0	0	0	0	0	0	0	0	0
Sept. 26	@MIN	4	4	0	0	0.0	0.0	1	0	0	0	0	0	0	0	0	0	0	0
Oct. 3	@GB	3	3	0	1	1.0	5.0	1	0	0	0	0	0	0	0	0	0	0	0
Oct. 10	STL	3	2	1	0	0.0	0.0	0	1	20	20	0	1	0	0	0	0	0	0
Oct. 17	@NYG	3	2	1	2	1.5	7.5	3	0	0	0	0	0	0	0	0	0	0	0
Oct. 31	WAS	5	4	1	2	2.0	17.0	2	0	0	0	0	0	0	1	17	0	0	0
Nov. 7	NYJ	3	3	0	0	0.0	0.0	0	0	0	0	0	0	0	0	0	0	0	0
Nov. 14	@BUF	3	1	2	1	0.0	0.0	1	0	0	0	0	0	0	0	0	0	0	0
Nov. 21	@DAL	8	5	3	0	0.5	4.0	1	0	0	0	0	0	0	0	0	0	0	0
Nov. 25	NE	4	3	1	2	1.0	3.0	1	0	0	0	0	0	0	0	0	0	0	0
Dec. 5	CHI	4	3	1	0	0.0	0.0	0	0	0	0	0	1	0	0	0	0	0	0
Dec. 12	GB	3	1	2	1	0.0	0.0	1	0	0	0	0	0	0	0	0	0	0	0
Dec. 19	@TB	3	2	1	0	0.0	0.0	2	0	0	0	0	0	0	0	0	0	0	0
Dec. 26	@MIA	5	5	0	1	1.0	3.0	1	0	0	0	0	1	1	0	0	0	0	0
Jan. 2	MIN	6	4	2	0	1.0	0.0	1	0	0	0	0	0	0	0	0	0	0	0
TOTALS		66	49	17	13	10.0	47.5	17	1	20	20	0	3	1	1	17	0	0	0



TRANSACTIONS:

- X Signed to a futures contract with New York Jets on January 5, 2017. Waived on May 8, 2017.
- X Signed to Green Bay Packers' practice squad on December 27, 2017. Signed to a futures contract with Green Bay on January 2, 2018. Waived on September 1, 2018.
- X Signed to a futures contract with Tampa Bay Buccaneers on January 3.

2020 HIGHLIGHTS:

- X Served as team's long snapper on all place kicks and punts in Weeks 1-7.
- X Recorded a tackle on punt coverage at Chicago (10/8).

2019 HIGHLIGHTS:

- X Has served as team's long snapper on all place kicks and punts this season.
- X Made NFL debut in season opener vs. San Francisco (9/8).



X Made first career tackle in win at Carolina (9/12).

COLLEGE:

- X Appeared in 25 games in three seasons at Assumption College (2012-14) as a defensive lineman.
- X Logged 66 tackles, 14 tackles for loss. 8.5 sacks, three forced fumbles and two fumble recoveries.
- X As a senior (2014), played in all 11 games, tallying 31 tackles, with 7.5 for loss, 5.5 sacks, two forced fumbles and one fumble recovery.
- X As a junior (2013), recorded 31 tackles, five tackles for loss, two sacks, one forced fumble and one fumble recovery.
- X Appeared in three games in sophomore season (2012), notching four tackles and a sack.
- X Transferred from Sienna College. where he won a Metro Atlantic Athletic Conference title in lacrosse.
- X Majored in psychology.

PERSONAL:

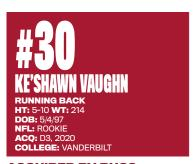
- X Played football and lacrosse at Marshfield High School (Marshfield, Massachusetts), where he was a two-time all-state and all-conference performer in both sports.
- X Son of Kristin and Stephen Gangi. Father, Stephen, played in the MLB for the Boston Red Sox and Atlanta Braves.

COMMUNITY:

- X In November, Buccaneers specialist helped serve dinner to patients undergoing cancer treatments and their families at Florida Cancer Specialist.
- X Triner took a visit to MacDill Air Force Base to learn and speak with members of the military.
- X Triner also participated in the Buccaneers Mock Trial and sat in on bail and probation hearings at the Hillsborough County Courthouse on Tuesday to gain perspective on the criminal justice system.

TRINER'S CAREER STATISTICS

Games/Starts: TB: 2019: 16/0; 2020: 7/0 Career Totals: 23/0 Special Teams Tackles: 2 - 1 in 2020; 1 in 2019



ACQUIRED BY BUCS:

X Selected in the third round (76th overall) of the 2020 NFL Draft by the Buccaneers.

2020 HIGHLIGHTS:

- X Did not play in Week 1.
- X Made NFL debut in Week 2, seeing time on special teams.
- X Inactive Week 3.
- X Against L.A. Chargers (10/4), scored first career touchdown, a nine-yard receiving score to put Tampa Bay ahead in the fourth quarter. Finished the day with four rushing yards and 22 receiving yards.



- X Caught two passes for five yards on Thursday Night Football at Chicago (10/8).
- X Against Green Bay (10/18), rushed five times for 42 yards (8.4 avg.).
- X Played in a reserve role at Las Vegas (10/25).

COLLEGE:

X Played in 46 career collegiate games, spending time at Illinois (2015-16) before transferring to Vanderbilt (2018-19).
 Totaled 3,296 yards on 572 attempts (5.8 avg.) with 30 touchdowns, while catching 67 passes for 666 yards.

- X In two seasons at Vanderbilt (2018-19). recorded 2,272 rushing yards on 355 carries (6.4 avg.), with 21 touchdowns, while catching 42 passes for 458 yards. Finished his career ranked fifth alltime in rushing yards and third all-time in rushing touchdowns in Vanderbilt history, while his nine 100-vard rushing games are fourth all-time. Joined Ralph Webb and Zac Staley as the only running backs in school history to post consecutive 1.000-vard seasons.
- X As a redshirt senior (2019), played in 12 games, rushing 198 times for 1,028 yards and nine touchdowns, while catching 29 passes for 288 yards.
- X In his first season at Vanderbilt (2018), rushed for 1,244 yards on 157 carries (7.9 avg.), with 12 touchdowns. Totaled the second-most rushing yards in a single season in school history, while his 7.9 rushing average ranked eighth in the NCAA (min. 50 attempts).

- X In the Texas Bowl against Baylor, posted 243 rushing yards and two touchdowns, the second-most single-game rushing yards in school history.
- X During two seasons at Illinois (2015-16), rushed 217 times for 1.024 vards (4.7 avg.) with nine rushing touchdowns and 25 receptions for 208 yards.
- X Graduated with a degree in sociology.

PERSONAL:

- X Attended Pearl-Cohn High School (Nashville, Tennessee).
- X 2014 Tennessee Gatorade Player of the Year and 2014 Mr. Football 4A Back of the Year.
- X Son of Keith Vaughn and Tameka Dennis.
- X Has two brothers, Dominique Trotter and Ke'Juan Vaughn, and two sisters. Ke'Osha Vaughn and Sydnee McGee.
- X Full name is Ke'Shawn LaMonte Vaughn.

VAUGHN'S CAREER STATISTICS

				K	USHIN	lG			K	:CEIVI	NG		
YEAR	TEAM	GP	GS	ATT	YDS	AVG	LG	TD	NO.	YDS	AVG	LG	TD
2020	Tampa Bay	4	0	8	46	5.8	19	0	4	27	6.8	13	1
NFL Tota	als	4	0	8	46	5.8	19	0	4	27	6.8	13	1

ADDITIONAL STATS

Fumbles-Lost: 1-1 - 1-1 in 2020

VAUGHN'S GAME-BY-GAME STATISTICS

2020			1	RUSHING	G			R	ECEIVIN	G	
DATE	OPP	ATT	YDS	AVG	LG	TD	NO	YDS	AVG	LG	TD
Sept. 13	@NO					Inactive					
Sept. 20	CAR					Inactive					
Sept. 27	@DEN					Inactive					
Oct. 4	LAC	3	4	1.3	3	0	2	22	11.0	13	1
Oct. 8	@CHI	0	0	-	-	0	2	5	2.5	4	0
Oct. 18	GB	5	42	8.4	19	0	0	0	_	-	0
Oct. 25	@LV	0	0	-	-	0	0	0	-	-	0
Nov. 2	@NYG										
Nov. 8	NO										
Nov. 15	@CAR										
Nov. 23	LAR										
Nov. 29	KC										
Dec. 13	MIN										
Dec. 20	@ATL										
Dec. 27	@DET										
Jan. 3	ATL										
TOTALS		8	46	5.8	19	0	4	27	6.8	13	1



X Selected in the fifth round (144th overall) of the 2018 NFL Draft by the Buccaneers.

2020 HIGHLIGHTS:

- X Caught a six-yard pass and added two special teams tackles at New Orleans (9/13).
- X Against Carolina (9/20), caught two passes for 48 yards (24.0 avg.), including a 36-yard reception off of a flea-flicker, helping set up a Buccaneers touchdown.
- X Inactive at Denver (9/27).
- X Caught four passes for 40 yards in a win against L.A. Chargers (10/4).
- X Inactive at Chicago (10/8).
- X Returned to action against Green Bay (10/18).
- X Played in a reserve role at Las Vegas (10/25).

2019 HIGHLIGHTS:

- X Played in a reserve role against San Francisco (9/8), downing a punt on special teams.
- X Caught a 12-yard pass at L.A. Rams (9/29).
- X Registered two special teams tackles against Arizona (11/10).
- X Against New Orleans (11/17), notched a special teams tackle.
- X Registered a special teams tackle at Jacksonville (12/1).
- X Saw the most extensive playing time on offense in his career against Indianapolis (12/8), catching five passes for 59 yards and a touchdown. Also served as the team's primary punt returner.
- X Caught two passes for 17 yards at Detroit (12/15).



- X Made first career start against Houston (12/21), catching five passes for 43 yards and one touchdown.
- X Started against Atlanta (12/29), catching two passes for 27 yards, while adding a special teams tackle.

COLLEGE:

- X Finished his collegiate career as Pennsylvania's all-time leader in receptions (285), receiving yards (3,777), receiving touchdowns (33) and all-purpose yards (4,116), while ranking second in total touchdowns (34).
- X Also set Ivy League career records in 100-yard games (19), consecutive games with a receiving touchdown (10) and consecutive games with a reception (40), while ranking second in conference history in receiving yards, third in receptions and third in receiving yards. His 2,675 receiving yards in conference play are the most in Ivy League history.
- X As a senior (2017) was a STATS FCS first-team All-American and a third-team Associated Press FCS All-American, as well as a finalist for the STATS FCS Walter Payton Award (FCS Offensive Player of the Year) and a finalist for the Stats FCS Doris Robinson Award (FCS Student-Athlete of the Year). Was a finalist for the Ivy League Offensive Player of the Year, a unanimous first-team All-Ivy League selection and a first-team Eastern College Athletic Conference Al-Star.
- X During his senior season, caught 81 passes for 1,083 yards and 14 receiving touchdowns. His 14 receiving touchdowns set a school single-season record.
- X A finalist for the Walter Payton Award, the Doris Robinson Award and the Ivy

- League Offensive Player of the Year as a junior (2016), while also earning second-team STATS FCS All-American honors and unanimous first-team All-Ivy league honors.
- X Set school single-season records in receiving yards (1,115) and receptions (89), while adding eight receiving touchdowns. Led the Ivy League in receiving yards, receptions and receiving touchdowns.
- X Named third-team STATS FCS All-American and unanimous first-team All-lvy League as a sophomore (2015), while finishing as the running up for the lvy League Offensive Player of the Year after leading the conference in

- receptions (74), receiving yards 1,082) and receiving touchdowns (nine).
- X Played in all 10 games as a freshman (2014), setting school records in receptions (42) and receiving yards (497), while adding two touchdown catches.
- X Graduated from Wharton School at Pennsylvania.

PERSONAL:

- X Attended South Fayette High School (McDonald, Pennsylvania).
- X Named first-team all-state and allconference as a senior.
- X Also lettered three years in basketball.
- X Son of Terri and Doug Watson.

			WATS	ON'S	CARE	ER STA	TIST	ICS					
YEAR	TEAM	GP	GS	RI NO	ECEIVII YDS	NG AVG	LG	TD	R ATT	USHIN YDS	G AVG	LG	TD
2018	Tampa Bay	12	0	1	5	5.0	.5	Ō	0	Ō	-	-	0
2019 2020	Tampa Bay Tampa Bay	16 5	2	15 7	159 94	10.6 13.4	17t 36	1 0	0	0	-	-	0
NFL Tota	<u> </u>	33	2	23	258	11.2	36	1	0	0	-	÷	0
				ADDI.	TION	AL ST	ATS		7				
					ns Tacl 9; 6 in 2		- 2 in						

WATSON'S GAME-BY-GAME STATISTICS

2020			R	ECEIVI	NG				RUSHING	à	
DATE	OPP	NO	YDS	AVG	LG	TD	ATT	YDS	AVG	LG	TD
Sept. 13	@NO	1	6	6.0	6	0	0	0	-	-	0
Sept. 20	CAR	2	48	24.0	36	0	0	0	-	-	0
Sept. 27	@DEN				Inactive						
Oct. 4	LAC	4	40	10.0	15	0	0	0	-	-	0
Oct. 8	@CHI				Inactive						
Oct. 18	GB	0	0	-	-	0	0	0	-	-	0
Oct. 25	@LV										
Nov. 2	@NYG										
Nov. 8	NO										
Nov. 15	@CAR										
Nov. 23	LAR										
Nov. 29	KC										
Dec. 13	MIN										
Dec. 20	@ATL										
Dec. 27	@DET										
Jan. 3	ATL										
TOTALS		7	94	13.4	36	0	0	0	-	-	0

2019				ECEIVIN	IG				RUSHING	ì	
DATE	OPP	NO	YDS	AVG	LG	TD	ATT	YDS	AVG	LG	TD
Sept. 8	SF	0	0	-	-	0	0	0	-	-	0
Sept. 12	@CAR	0	0	-	-	0	0	0	-	-	0
Sept. 22	NYG	0	0	-	-	0	0	0	-	-	0
Sept. 29	@LAR	1	13	13.0	13	0	0	0	-	-	0
Oct. 6	@NO	0	0	-	-	0	0	0	-	-	0
Oct. 13	CAR	0	0	-	-	0	0	0	-	-	0
Oct. 27	@TEN	0	0	-	-	0	0	0	-	-	0
Nov. 3	@SEA	0	0	-	-	0	0	0	-	-	0
Nov. 10	ARI	0	0	-	-	0	0	0	-	-	0
Nov. 17	NO	0	0	-	-	0	0	0	-	-	0
Nov. 24	@ATL	0	0	-	-	0	0	0	-	-	0
Dec. 1	@JAC	0	0	-	-	0	0	0	-	-	0
Dec. 8	IND	5	59	11.8	17t	1	0	0	-	-	0
Dec. 15	@DET	2	17	8.5	12	0	0	0	-	-	0
Dec. 21	HOU	5	43	8.6	12	1	0	0	-	-	0
Dec. 29	ATL	2	27	13.5	17	0	0	0	-	-	0
TOTALS		15	159	10.6	17t	2	0	0	-	-	0



X Signed by Tampa Bay as a free agent on September 10, 2019.

ORIGINALLY ENTERED NFL:

X Originally entered the league as a college free agent with the St. Louis Rams on May 13, 2014.

CAREER HIGHLIGHTS:

- X Played with the Jacksonville Jaguars from 2014-18.
- X Has played in 58 career games, with 11 starts.
- X Has played in three postseason contests.
- X Made first career start against L.A. Chargers (11/12/17).
- X Made NFL debut against Indianapolis Colts (9/21/14).



2020 HIGHLIGHTS:

- X Did not play in Week 1.
- X Made season debut against Carolina (9/20), seeing one snap on offense and five on special teams.
- X Played in a reserve role in Weeks 3-7.

2019 HIGHLIGHTS:

- X Inactive at Carolina (9/12)
- X Made Buccaneers debut against New York Giants (9/22).
- X Active, but did not play, at L.A. Rams (9/29).
- X Against Carolina at Tottenham Hotspur Stadium in London (10/13), started at right tackle.
- X Inactive at Tennessee (10/27).
- X At Seattle (11/3), played nine snaps on offense as a sixth offensive lineman.
- X Played eight snaps as a sixth offensive lineman against Arizona (11/10).
- X Saw time as a reserve lineman vs. New Orleans (11/17) and at Atlanta (11/24).

- X Played as an extra offensive lineman in the second half at Jacksonville (12/1), following an injury to Alex Cappa.
- X Against Indianapolis (12/8), played nine snaps as a sixth offensive linemen and filled in as a reserve offensive lineman.
- X Started at left tackle at Detroit (12/15). helping the team gain 495 yards of offense.
- X Played in a reserve role against Houston (12/21) and against Atlanta (12/29).

COLLEGE/PERSONAL:

- X Played at James Madison (2009-13).
- X Started all 12 games as a senior.

- X Two-time second-team AII-CAA selection.
- X Attended Hanover High School (Mechanicsville, Virginia).
- X He and his wife, Morgan, have one daughter.

COMMUNITY:

- X In November 2019, Wells participated in the 13th annual Turkey Time with the O-Line, handing out Thanksgiving meals to those in need.
- X To close out the 2019 holiday season, Wells helped surprised 30 kids with a shopping spree at Target. Their families also received \$100 gift cards to Publix and TECO paid for their energy bills.

WELLS' CAREER STATISTICS

Games/Starts: JAC: 2014: 12/0; 2016: 5/0; 2017: 15/4 (P: 3/0); 2018: 7/5; TB: 2019: 13/2; 2020: 6/0 Career Totals: 58/11 (P: 3/0)

Misc. Tackles: 1 - 1 in 2018



ACQUIRED BY BUCS:

X Selected in the first round (fifth overall) of the 2018 NFL Draft by the Buccaneers.

AWARDS AND ACCOLADES:

- X PFWA All-Rookie Team Selection
- X 2x NFL Defensive Rookie of the Month (November & December 2019)

CAREER HIGHLIGHTS:

X Has started all 20 games he has played in, totaling 152 tackles (11 for loss), 6.5 sacks, five passes defensed, five fumble recoveries (returned 123 yards,



two touchdowns), three forced fumbles and one interception.

- X Became first rookie since 1970 NFL/ AFL merger to return two fumbles for touchdowns. His four fumble recoveries tied a Buccaneers rookie record (Cecil Johnson, 1977) and tied for the secondmost in a single season in team history.
- X Has scored two career touchdowns. both on fumble returns. A 14-vard return TD at Jacksonville (12/1/19) and a 91-yard return against Atlanta (12/29/19). THe 91-yard score marked the longest fumble return touchdown in Buccaneers history and the seventhlongest touchdown of any kind.

- X Tallied a career-best 3.0 sacks at Las Vegas (10/25/20).
- X Recorded a career-high 15 tackles against Carolina (9/20/20).
- X Recorded first career fumble recovery and first career interception at Jacksonville (12/1/19).
- X Posted career-high two forced fumbles at Seattle (11/3).
- X Started in NFL debut vs. San Francisco (9/8/19).

2020 HIGHLIGHTS:

- X Ranks in the NFL in tackles (61).
- X Tampa Bay's defense is No. 1 in the league in yards allowed per play (4.75), rushing yards allowed per game (66.0) and yards allowed per rush (3.00), while ranking third in yards allowed per game (291.3), tying for the second-most sacks (25.0) and tying for the third-most takeaways (12).
- X Tied with teammate Lavonte David for a game-high 11 tackles (one for loss) and a pass defensed at New Orleans (9/13). Was part of a defense that held the Saints to 2.4 yards per rush.
- X Posted 15 tackles (one for loss), a quarterback hit and a pass defensed in a win against Carolina (9/20).
- X His 15 tackles are the most in a single game by a Buccaneers player since 2016 (Kwon Alexander, 21 at Dallas, 12/18/16).
- X Recorded seven tackles at Denver (9/27) and was part of a defense that limited the Broncos to 226 net yards, including 42 rushing yards.
- X Against L.A. Chargers (10/4), recovered a fumble inside the Chargers 10-yard line with under a minute to go in the first half, helping set up a Buccaneers touchdown.
- X Part of a defense that limited the Chargers to 46 yards on 23 carries (2.0 avg).
- X Recorded three tackles on Thursday Night Football at Chicago (10/8). Part of a defense that held the Bears to 35 rushing yards on 14 attempts (2.5 avg.).
- X Tampa Bay's defense held three consecutive opponents under 50



rushing yards (Weeks 3-5), establishing a new franchise record.

- X Led the team with 10 tackles (including a career-high three for loss) and one sack in a Buccaneers win against Green Bay (10/18).
- X White was part of a defense that limited the Packers to just 201 net yards, the fewest allowed by a Buccaneers defense since 2010. Packers QB Aaron Rodgers posted a quarterback rating of 35.4, the third-lowest single-game mark of his career.
- X At Las Vegas (10/25), recorded 11 tackles and posted a career-high 3.0 sacks. Helped limit the Raiders to 76 rushing yards on 24 carries (3.2 avg.).
- X Dating back to last season, the Buccaneers defense has held 13 consecutive opponents under 100 rushing yards, a franchise record and tied for the third-longest streak in the NFL since the 1970 NFL/AFL merger.

2019 HIGHLIGHTS:

- X Started all 13 games played, recording 91 tackles, including four for loss, 2.5 sacks, one interception, three passes defensed, three forced fumbles, four fumble recoveries and league-lead tying two fumble return touchdowns.
- X Earned NFL Defensive Rookie of the Month for December, in which he totaled 22 tackles, three fumble recoveries, one forced fumble and a 91-yard fumble return for a touchdown, the longest in Buccaneers history. He became the fifth player, and first since 2009, to win the award in consecutive months.
- X Earned NFL Defensive Rookie of the Month for November, in which he ranked sixth in the NFL with 46 tackles, including five for loss, and added 2.5 sacks, two forced fumbles (one returned for

- touchdown), one interception and two passes defensed.
- X His 91 tackles on the season ranked fourth among NFL rookies and his 83 since returning from injury in Week 6 were the most among rookies during that span.
- X Led all rookies with 7.0 tackles per game and tied for second among NFL rookies with three forced fumbles and four fumble recoveries.
- X His four fumble recoveries tied for the most ever by a Buccaneers rookie (Cecil Johnson, 1977) and ranked second in the NFL.
- X He is the first rookie since the 1970 merger with two opponent fumbles recovery touchdowns in a season.
- X Started NFL debut vs. San Francisco (9/8) and contributed six tackles.
- X Left win at Carolina (9/12) with a knee injury in first quarter.
- X Missed Weeks 3 and 4 with a knee injury.
- X Active, but did not play, at New Orleans (10/6).
- X Returned to action vs. Carolina (10/13) and led team with nine tackles, including one for loss.
- X Recorded six tackles, including a stop on a fake field goal in the fourth quarter. Also added a pass defensed.
- X Collected a career- and team-high 12 tackles, his first career half-sack, and two forced fumbles at Seattle (11/3).
- X Logged six tackles in win vs. Arizona (11/10).
- X Tallied a then career-high 13 tackles vs. New Orleans (11/17), the fifth-most by a Buccaneers rookie since 2010.
- X Notched a career-high two sacks among his eight tackles in win at Atlanta (11/24). Became first Buccaneers rookie since 2010 record to sacks in a single game.
- X Registered first career interception (Nick Foles) and touchdown (14-yard fumble return) to go along with team leading seven tackles and two passes defensed in win at Jacksonville (12/1).
- X Posted six tackles and forced a fumble, which was recovered by the Buccaneers, in the fourth quarter of a 38-35 win vs. Indianapolis (12/8).

- X Recorded three tackles and a fumble recovery in win at Detroit (12/15).
- X Collected eight tackles and one fumble recovery vs. Houston (12/21).
- X Notched the longest fumble return in Buccaneers history with a 91-yard touchdown vs. Atlanta (12/29). It was the seventh-longest touchdown of any kind in team annals.

COLLEGE:

- X Played in 38 career games at LSU (2016-18), with 25 starts, totaling 286 tackles (29 for loss), 8.5 sacks, four forced fumbles, four fumble recoveries and an interception.
- X Earned six career SEC Defensive player of the Week Award (two in 2018, four in 2017), and received the Charles McClendon Award in both 2017 and 2018 as LSU's Most Valuable Player.
- X Won the Butkus Award as a junior (2018), given annually to the nation's top linebacker, after starting 12-of-13 games, recording an SEC-best 123 tackles (12 for loss), six passes defensed, 3.0 sacks, three forced fumbles and two fumble recoveries. Also earned first-team All-American honors from Walter Camp, Associated Press, Sporting News and the American Football Coaches Association, as well as first-team All-SEC distinction.
- X Named second-team All-American and first-team All-SEC as a sophomore (2017), leading the conference in tackles per game (10.2) and ranking second in total tackles (133). Started all 13 games for the Tigers, with 14 tackles for loss, 4.5 sacks and an interception on the season.
- X As a true freshman (2016), earned Freshman All-SEC honors after posting



- 30 tackles (three for loss), a sack, a forced fumble and a fumble recovery.
- X Majored in sport administration.

PERSONAL:

- X Attended North Webster High School (Springhill, Louisiana).
- X Played linebacker and running back in high school.
- X A consensus four-start recruit, per Rivals, ESPN, 247Sports and Scout.
- X Invited to The Opening, an all-star summer prospect camp held on the Nike Campus.

X Parents are Coesha Standokes-White and Carlos Thomas.

COMMUNITY:

- X In June 2019, rookies participated in Tampa's Police Department Citizen's Academy and visited MacDill's Air Force Base.
- X White was also participated in the Mock Trial as part of the Buccaneers social justice initiative.
- X During the holiday season, White invited 50 kids from the Boys and Girls Club bowling as a reward for their academic and athletic success.

WHITE'S CAREER STATISTICS

				Ta	ckl	es			INT				F	umb	les	T	ST ack	les
Year	Team	GP	GS	T	S	Α	Sk Yds	No	Yds	Lg	TD	PD	FF	FR	Yds	<u>T</u>	S	Α
2019	Tampa Bay	13	13	91	58	33	2.5 24.0	1	5	5	0	3	3	4	121	0	0	0
2020	Tampa Bay	7	7	61	40	21	4.0 24.0	0	0	0	0	2	1	1	2	0	0	0
NFL To	otals	20	20	152	98	54	6.5 48.0	1	5	5	0	5	4	5	123	0	0	0

SINGLE-GAME HIGHS

Tackles: 15, vs. Carolina, 9/20/20 Sacks: 3.0, at Las Vegas, 10/25/20 Interceptions: 1, at Jacksonville, 121/19 Passes Defensed: 2, at Jacksonville, 12/1/19 Forced Fumbles: 2, at Seattle, 11/3/19

Fumble Recoveries: 1, five times, last vs. L.A. Chargers, 10/4/20 FR-TD: 2: 14 yards at Jacksonville (12/1/19), 91 yards vs. Atlanta 12/29/19

WHITE'S GAME-BY-GAME STATISTICS

2020																	ST	
		TA	СКІ	LES				IN'	TERC	EPT	ION	S	FU	ІМВІ	LES	TA	CKL	.ES
DATE	OPP	Т	S	Α	TFL	SK YDS	QH	NO	YDS	LG	TD	PD	FF	FR	YDS	т	s	<u>A</u>
Sept. 13	@NO	11	6	5	1	0.0 0.0	0	0	0	0	0	1	0	0	0	0	0	0
Sept. 20	CAR	15	11	4	1	0.0 0.0	1	0	0	0	0	1	0	0	0	0	0	0
Sept. 27	@DEN	7	3	4	0	0.0 0.0	0	0	0	0	0	0	0	0	0	0	0	0
Oct. 4	LAC	4	1	3	0	0.0 0.0	0	0	0	0	0	0	0	1	2	0	0	0
Oct. 8	@CHI	3	1	2	0	0.0 0.0	0	0	0	0	0	0	0	0	0	0	0	0
Oct. 18	GB	10	9	1	3	1.0 11.0	2	0	0	0	0	0	0	0	0	0	0	0
Oct. 25	@LV	11	9	2	2	3.0 13.0	3	0	0	0	0	0	0	0	0	0	0	0
Nov. 2	@NYG																	
Nov. 8	NO																	
Nov. 15	@CAR																	
Nov. 23	LAR																	
Nov. 29	KC																	
Dec. 13	MIN																	
Dec. 20	@ATL																	
Dec. 27	@DET																	
Jan. 3	ATL																	
TOTALS		61	40	21	7	4.024.0	6	0	0	0	0	2	0	1	2	0	0	0

2019																	ST	•
		TA	CKL	.ES				IN	TERC	EPT	ION	S	FU	MB	LES	TA	CKL	.ES
DATE	OPP	<u>T</u>	S	Α	TFL	SK YDS	QH	NO	YDS	LG	TD	PD	FF	FR	YDS	T	S	<u>A</u>
Sept. 8	SF	6	4	2	0	0.0 0.0	0	0	0	0	0	0	0	0	0	0	0	0
Sept. 12	@CAR	2	0	2	0	0.0 0.0	0	0	0	0	0	0	0	0	0	0	0	0
Sept. 22	NYG						- 1	nactiv	/e									
Sept. 29	@LAR						- I	nactiv	/e									
Oct. 6	@NO						Dic	Not	Play									
Oct. 13	CAR	9	8	1	1	0.0 0.0	0	0	0	0	0	0	0	0	0	0	0	0
Oct. 27	@TEN	6	4	2	0	0.0 0.0	0	0	0	0	0	1	0	0	0	0	0	0
Nov. 3	@SEA	12	5	7	0	0.5 5.0	2	0	0	0	0	0	2	0	0	0	0	0
Nov. 10	ARI	6	3	3	0	0.0 0.0	0	0	0	0	0	0	0	0	0	0	0	0
Nov. 17	NO	13	10	3	0	0.0 0.0	0	0	0	0	0	0	0	0	0	0	0	0
Nov. 24	@ATL	8	5	3	2	2.0 19.0	2	0	0	0	0	0	0	0	0	0	0	0
Dec. 1	@JAC	7	5	2	1	0.0 0.0	1	1	0	0	0	2	0	1	14	0	0	0
Dec. 8	IND	6	3	3	0	0.0 0.0	0	0	0	0	0	0	1	0	0	0	0	0
Dec. 15	@DET	3	3	0	0	0.0 0.0	0	0	0	0	0	0	0	1	9	0	0	0
Dec. 21	HOU	8	4	4	0	0.0 0.0	0	0	0	0	0	0	0	1	7	0	0	0
Dec. 29	ATL	5	4	1	0	0.0 0.0	0	0	0	0	0	0	0	1	91t	0	0	0
TOTALS		91	58	33	4	2.5 24.0	5	1	0	0	0	3	3	4	121	0	0	0



X Selected in the fourth round (117th overall) of the 2018 NFL Draft by the Buccaneers.

CAREER HIGHLIGHTS:

- X Has played in 36 games, with 32 starts, totaling 174 tackles, including 13 for loss, two interceptions, 2.0 sacks, one fumble recovery and 14 passes defensed.
- X As a rookie in 2018, started 11 games and ranked second on team with 76 tackles, including four for loss, while adding four passes defensed.
- X Made NFL debut in reserve role at New Orleans (9/9/18).
- X Recorded career-high 10 tackles and two passes defensed in win vs. San Francisco (11/25/19).
- X Registered first career interception (Jared Goff) among his three passes



defensed in win at Los Angeles Rams (9/29/19).

X Notched first career sack at Denver (9/27).

2020 HIGHLIGHTS:

- X Tied for the NFL lead in tackles for loss among defensive backs (five).
- X Tied for third-most sacks by an NFL defensive back (2.0).
- X Tampa Bay's defense is No. 1 in the league in yards allowed per play (4.75), rushing yards allowed per game (66.0) and yards allowed per rush (3.00), while ranking third in yards allowed per game (291.3), tying for the second-most sacks (25.0) and tying for the third-most takeaways (12).
- X Registered six tackles, with one for loss, at New Orleans (9/13).
- X Against Carolina (9/20), intercepted a pass from Panthers QB Teddy

- Bridgewater on the first defensive series of the game. Added five tackles (one for loss). Also recorded a special team tackle, stuffing a fake punt on fourth-and-one.
- X Recorded five tackles and his first career sack at Denver (9/27). Was part of a defense that limited the Broncos to 226 net yards, including 42 rushing yards.
- X Recorded a sack against L.A. Chargers (10/4), to go along with four tackles. Part of a defense that limited the Chargers to 46 yards on 23 carries (2.0 avg).
- X On Thursday Night Football at Chicago (10/8), recorded six tackles (one for loss). Part of a defense that held the Bears to 35 rushing yards on 14 attempts (2.5 avg.).
- X Tampa Bay's defense held three consecutive opponents under 50 rushing yards (Weeks 3-5), establishing a new franchise record.
- X Recorded one tackle in a win against Green Bay (10/18).
- X White was part of a defense that limited the Packers to just 201 net yards, the fewest allowed by a Buccaneers defense since 2010. Packers QB Aaron Rodgers posted a quarterback rating of 35.4, the third-lowest single-game mark of his career.
- X At Las Vegas (10/25), recorded three tackles, helping limit the Raiders to 76 rushing yards on 24 carries (3.2 avg.).
- X Dating back to last season, the Buccaneers defense has held 13 consecutive opponents under 100 rushing yards, a franchise record and tied for the third-longest streak in the NFL since the 1970 NFL/AFL merger.

2019 HIGHLIGHTS:

- X Started all 14 games he played, ranking third on the team with 68 tackles, including four for loss, and nine passes defensed, while recording one interception and one fumble recovery.
- X His nine passes defensed are tied for eighth among all safeties in the NFL.
- X Started opener vs. San Francisco (9/8) and led the team with eight tackles.
- X Tallied six tackles and one pass defensed in win at Carolina (9/12).



- X Logged three tackles vs. New York Giants (9/22).
- X Posted two tackles, his first career interception and three passes defensed in win at Los Angeles Rams (9/29).
- X Finished with seven tackles and two passes defensed at New Orleans (10/6).
- X Recorded four tackles and a pass defensed vs. Carolina (10/13).
- X Registered two tackles at Tennessee (10/27).
- X Collected seven tackles, including one for loss, one pass defensed, and the first fumble recovery of his career, at Seattle (11/3).
- X Notched six tackles (one for loss) against Arizona (11/10).
- X Posted three tackles vs. New Orleans (11/17).
- X Recorded six tackles in win at Atlanta (11/24).
- X Registered four tackles on defense and one on special teams in win at Jacksonville (12/1).
- X Led team with nine tackles, including one for loss, in win vs. Indianapolis (12/8).
- X Recorded one tackle for loss and one pass defensed in win at Detroit (12/15), before leaving the game with a hamstring injury.
- X Placed on Injured Reserve on December 18.

COLLEGE:

X Started 30-of-31 career games at Pittsburgh (2015-17), totaling 234 tackles (7.5 for loss), 12 passes defensed, three interceptions, three fumble recoveries, two forced fumbles and a half sack. Also saw time on offense, rushing 43 times for 362 yards (8.4 avg.) and three touchdowns.

- X Declared for the NFL Draft following his junior season (2017), when he started all nine games he played in, recording60 tackles, four passes defensed, one interception and one fumble recovery. Also rushed for 142 yards and a touchdown.
- X Earned honorable mention All-ACC honors from the league's coaches and was named ACC Co-Defensive Back of the Week after recording a teamleading 10 tackles and a game-clinching interception in a win against Duke.
- X Earned second-team All-ACC honors from the league's coaches and media as a sophomore (2016), after starting nine games and tallying 65 tackles (1.5 for loss), two passes defensed, one interception (returned 59 yards for a touchdown), one forced fumble and one fumble recovery.
- X A consensus Freshman All-American in 2015 after started 12-of-13 games, registering 109 tackles (six for loss), six passes defensed, one interception, one forced fumble, one fumble recovery (returned 22 yards for a touchdown) and a half-sack. Also rushed 12 times for 122 yards and two touchdowns.
- X Named the ACC Rookie of the Year and Defensive Rooke of the Year by the Atlantic Coast Sports Media Association (ACSMA), becoming the first player to earn both awards since North Carolina cornerback Dre Bly in 1996. He was also named ACC Defensive Rookie of

- the Year by the league's coaches and shared overall ACC Rookie of the Year with Pittsburgh running back Qadree Ollison.
- X A third-team All-ACC selection by the league's media and coaches and a three-time ACC rookie of the Week, his 109 tackles established a new school record for a freshman.
- X Majored in communication.

PERSONAL:

- X Attended Central Valley High School (Aliquippa, Pennsylvania).
- X Pennsylvania's No. 1 overall prospect according to Rivals, earning Player of the Year honors from the Pittsburgh Post-Gazette. Pittsburgh Tribune-Review and Beaver Country Times, while being selected All-State Class AAA by the Pennsylvania Sports Writers, first-team All-Class AAA and Class AAA Defensive Player of the Year by by Pennsylvania Football News, Named to the Pennsylvania Football News 2014 #TeamPA, which recognizes the best players in the state regardless of school classification.
- X Received the Pittsburgh Athletics Association Mercury Award, honoring the top high school football player in Western Pennsylvania.
- X Selected to play in the Semper Fidelis All-American Bowl.
- X Has one brother and one sister
- X Son of Gregory and Antonia Whitehead.

WHITEHEAD'S CAREER STATISTICS

				Ta	ackle	es				INT				F	umbl	les		ST ack	les
Year	Team	GP	GS	Α	Sk	Yds	No	Yds	Lg	TD	PD	FF	FR	Yds	T	s	<u>A</u>		
2018	Tampa Bay	15	11	76	61	15	0.0	0.0	0	0	0	0	4	0	0	0	0	0	0
2019	Tampa Bay	14	14	68	49	19	0.0	0.0	1	11	11	0	9	0	1	0	1	1	0
2020	Tampa Bay	7	7	30	21	9	2.0	19.0	1	0	0	0	1	0	0	0	0	0	0
NFL To	otals	36	32	174	131	43	2.0	19.0	1	11	11	0	13	0	1	0	1	1	0

SINGLE-GAME HIGHS

Tackles: 10, vs. San Francisco, 11/25/18
Sacks: 1.0, twice, last vs. L.A. Chargers, 10/4/20
Interceptions: 1, twice, last vs. Carolina, 9/20/20
Passes Defensed: 3, at L.A. Rams, 9/29/19
Fumble Recoveries: 1, at Seattle, 11/3/19

WHITEHEAD'S GAME-BY-GAME STATISTICS

2020																	ST	
		TA	CKI	.ES				IN ⁻	TERC	EPT	ION	S	FU	JMB	LES	TA	CKL	.ES
DATE	OPP	<u>T</u>	S	Α	TFL	SK YDS	QH	NO	YDS	LG	TD	PD	FF	FR	YDS	T_	S	<u>A</u>
Sept. 13	@NO	6	4	2	1	0.0 0.0	0	0	0	0	0	0	0	0	0	0	0	0
Sept. 20	CAR	5	4	1	1	0.0 0.0	0	1	0	0	0	1	0	0	0	0	0	0
Sept. 27	@DEN	5	4	1	1	1.0 10.0	2	0	0	0	0	0	0	0	0	0	0	0
Oct. 4	LAC	4	4	0	1	1.0 9.0	1	0	0	0	0	0	0	0	0	0	0	0
Oct. 8	@CHI	6	2	4	1	0.0 0.0	0	0	0	0	0	0	0	0	0	0	0	0
Oct. 18	GB	1	0	1	0	0.0 0.0	0	0	0	0	0	0	0	0	0	0	0	0
Oct. 25	@LV	3	3	0	0	0.0 0.0	0	0	0	0	0	0	0	0	0	0	0	0
Nov. 2	@NYG																	
Nov. 8	NO																	
Nov. 15	@CAR																	
Nov. 23	LAR																	
Nov. 29	KC																	
Dec. 13	MIN																	
Dec. 20	@ATL																	
Dec. 27	@DET																	
Jan. 3	ATL																	
TOTALS		30	21	9	5	2.0 19.0	3	1	0	0	0	1	0	0	0	0	0	0

2019																		ST	`
		TA	CKI	.ES					IN ¹	ΓERC	EPT	ION	S	FU	IMB	LES	TA	CKL	.ES
DATE	OPP	Т	S	Α	TFL	SKY	/DS	QH	NO	YDS	LG	TD	PD	FF	FR	YDS	Т	S	<u>A</u>
Sept. 8	SF	8	7	1	0	0.0	0.0	0	0	0	0	0	0	0	0	0	0	0	0
Sept. 12	@CAR	6	3	3	0	0.0	0.0	0	0	0	0	0	1	0	0	0	0	0	0
Sept. 22	NYG	3	2	1	0	0.0	0.0	0	0	0	0	0	0	0	0	0	0	0	0
Sept. 29	@LAR	2	2	0	0	0.0	0.0	0	1	11	11	0	3	0	0	0	0	0	0
Oct. 6	@NO	8	7	1	0	0.0	0.0	0	0	0	0	0	2	0	0	0	0	0	0
Oct. 13	CAR	4	3	1	0	0.0	0.0	0	0	0	0	0	1	0	0	0	0	0	0
Oct. 27	@TEN	2	1	1	0	0.0	0.0	0	0	0	0	0	0	0	0	0	0	0	0
Nov. 3	@SEA	7	7	0	1	0.0	0.0	0	0	0	0	0	1	0	1	0	0	0	0
Nov. 10	ARI	6	4	2	1	0.0	0.0	0	0	0	0	0	0	0	0	0	0	0	0
Nov. 17	NO	3	2	1	0	0.0	0.0	0	0	0	0	0	0	0	0	0	0	0	0
Nov. 24	@ATL	6	2	4	0	0.0	0.0	0	0	0	0	0	0	0	0	0	0	0	0
Dec. 1	@JAC	4	3	1	0	0.0	0.0	0	0	0	0	0	0	0	0	0	1	1	0
Dec. 8	IND	9	6	3	1	0.0	0.0	0	0	0	0	0	0	0	0	0	0	0	0
Dec. 15	@DET	1	1	0	1	0.0	0.0	1	0	0	0	0	1	0	0	0	0	0	0
Dec. 21	HOU									Reser									
Dec. 29	ATL							Inju	ıred F	Reser	ve								
TOTALS		69	50	19	4	0.0	0.0	1	1	11	11	0	9	0	1	0	1	1	0

2018																	ST	`
		TA	СКІ	.ES				IN	ΓERC	EPT	ION	S	FU	MB	LES	TA	CKL	.ES
DATE	OPP	<u>T</u>	S	Α	TFL	SK YDS	QH	NO	YDS	LG	TD	PD	FF	FR	YDS		s	Α
Sept. 9	@NO	0	0	0	0	0.0 0.0	0	0	0	0	0	0	0	0	0	0	0	0
Sept. 16	PHI	6	4	2	0	0.0 0.0	0	0	0	0	0	0	0	0	0	0	0	0
Sept. 24	PIT	4	4	0	1	0.0 0.0	0	0	0	0	0	0	0	0	0	0	0	0
Sept. 30	@CHI							Ir	nactiv	е								
Oct. 14	@ATL	6	4	2	0	0.0 0.0	0	0	0	0	0	0	0	0	0	0	0	0
Oct. 21	CLE	3	3	0	0	0.0 0.0	0	0	0	0	0	0	0	0	0	0	0	0
Oct. 28	@CIN	4	4	0	1	0.0 0.0	0	0	0	0	0	0	0	0	0	0	0	0
Nov. 4	@CAR	8	4	4	0	0.0 0.0	0	0	0	0	0	0	0	0	0	0	0	0
Nov. 11	WAS	4	3	1	0	0.0 0.0	0	0	0	0	0	0	0	0	0	0	0	0
Nov. 18	@NYG	8	7	1	1	0.0 0.0	0	0	0	0	0	0	0	0	0	0	0	0
Nov. 25	SF	10	10	0	0	0.0 0.0	0	0	0	0	0	2	0	0	0	0	0	0
Dec. 2	CAR	7	5	2	0	0.0 0.0	0	0	0	0	0	0	0	0	0	0	0	0
Dec. 9	NO	3	2	1	0	0.0 0.0	0	0	0	0	0	0	0	0	0	0	0	0
Dec. 16	@BAL	3	1	2	0	0.0 0.0	0	0	0	0	0	1	0	0	0	0	0	0
Dec. 23	@DAL	7	7	0	1	0.0 0.0	0	0	0	0	0	0	0	0	0	0	0	0
Dec. 30	ATL	3	3	0	0	0.0 0.0	0	0	0	0	0	1	0	0	0	0	0	0
TOTALS		76	61	15	4	0.0 0.0	0	0	0	0	0	4	0	0	0	0	0	0



COLLEGE: MINNESOTA

X Selected in the second round (45th overall) of the 2020 NFL Draft by the Buccaneers.

AWARDS & ACCOLADES:

X NFC Defensive Rookie Of The Month (September 2020).

2020 HIGHLIGHTS:

- X Tied for third-most sacks by an NFL defensive back (2.0).
- X Among rookies in the NFL, ranks fifth in tackles (37), tied for second in sacks (2.0), tied for fourth in passes defensed (four), tied for fourth in interceptions (one) and tied for third in forced fumbles (one).
- X Tampa Bay's defense is No. 1 in the league in yards allowed per play (4.75), rushing yards allowed per game (66.0) and yards allowed per rush (3.00), while ranking third in yards allowed per game (291.3), tying for the second-most sacks (25.0) and tying for the third-most takeaways (12).
- X Started at safety in NFL debut at New Orleans (9/13), recording six tackles, one quarterback hit and one pass defensed.
- X Notched 11 tackles and a sack-fumble against Carolina (9/20).
- X Became the first rookie defensive back in the NFL to post at least 10 tackles, a sack and a forced fumble since 2018 (San Francisco's D.J. Reed vs. Denver).
- X First Buccaneers player to record at least 10 tackles a sack and a forced fumble in a game since the 2015 season (Lavonte David at Carolina, 1/3/16).
- X At Denver (9/27), recorded six tackles. one sack and a pass defensed. Was part of a defense that limited the



Broncos to 226 net yards, including 42 rushing yards.

- X Became the first NFL rookie to post consecutive games with a since 2018 (L.A. Chargers S Derwin James) and he is the first Buccaneers rookie to post consecutive games with a sack since 2016 (Noah Spence).
- X His 2.0 sacks through three games are tied for the most by any NFL rookie defensive back dating back to at least 1982.
- X Recorded two tackles against L.A. Chargers (10/4). Part of a defense that limited the Chargers to 46 yards on 23 carries (2.0 avg).
- X On Thursday Night Football at Chicago (10/8), recorded five tackles and one pass defensed. Part of a defense that held the Bears to 35 rushing yards on 14 attempts (2.5 avg.).
- X Tampa Bay's defense held three consecutive opponents under 50 rushing yards (Weeks 3-5), establishing a new franchise record.
- X Recorded five tackles in a win against Green Bay (10/18).
- X White was part of a defense that limited the Packers to just 201 net yards, the fewest allowed by a Buccaneers defense since 2010. Packers QB Aaron Rodgers posted a quarterback rating of



- 35.4, the third-lowest single-game mark of his career.
- X Registered first career interception at Las Vegas (10/25), picking off a deflected pass. Also added two tackles.

COLLEGE:

- X Started 33 career games at Minnesota (2016-19), totaling 177 tackles (seven for loss), with nine interceptions (returned 180 yards, two touchdowns), 4.0 sacks, three fumble recoveries and two forced fumbles. Also returned a punt for a touchdown and blocked a field goal.
- X Earned unanimous All-American honors as a redshirt sophomore (2019), leading the Gophers with 88 tackles (3.5 for loss) and 3.0 sacks, while tying the modern era school record with seven interceptions, the fourth-most in the NCAA. Returned one interception for a touchdown.
- X Also selected All-Big Ten first team and named Big Ten Defensive Back of the Year while being named a finalist for the Brono Nagurski Award, given annually to the best defensive player in the nation.
- X Named Big Ten Defensive Player of the Week following game against Fresno State, in which he notched four tackles, one sack and recorded an interception in the end zone to seal the win in double overtime.
- X Named National and Big Ten Defensive Player of the Week after registering 11 tackles and two interceptions against Penn State.
- X In 2018, played in four games before missing the remainder of the season. During those four games, recorded a punt returned 76 yards for a touchdown against New Mexico State, a gamesealing end zone interception against Fresno State and a fumble recovery against Miami (OH).



- X Limited to four games in 2017, but recorded a sack, two pass breakup and a blocked field goal against Buffalo.
- X As a freshman in 2016, played in 12 games, with nine starts, tallying 52 tackles, one fumble recovery and an interception, returned 82 yards for a touchdown.
- X A three-time Academic All-Big Ten selection (2017-19) and a CoSida Academic All-District selection in 2019. Also named Big Ten Distinguished Scholar in both 2018 and 2019.
- X Majored in business & marketing education.

PERSONAL:

- X Attended The Woodlands High School (The Woodlands, Texas).
- X Named Montgomery County Player of the Year as a senior.
- X Son of Antoine and Erniece Winfield.
- X Father, Antoine, played defensive back at Ohio State, earning Jim Thorpe award as the nation's top defensive back in 1998. He was then a first-round draft selection by the Buffalo Bills and went on to play 14 seasons in the NFL with the Bills and the Minnesota Vikings, earning three All-Pro selections.
- X Has two brothers, Austin and Ethan. Austin is a defensive back for the Gophers.

WINFIELD JR.'S CAREER STATISTICS

																		ST	
				Ta	ackl	es				INT				Fe	umbl	es	T	ack	des
Year	Team	GP	GS	Т	S	Α	Sk	Yds	No	Yds	Lg	TD	PD	FF	FR	Yds	<u>T</u>	<u>s</u>	Α
2020	Tampa Bay	7	7	37	25	12	2.0	8.0	1	16	16	0	4	1	0	0	0	0	0
NFL T	otals	7	7	37	25	12	2.0	8.0	1	16	16	0	4	1	0	0	0	0	0

SINGLE-GAME HIGHS

Tackles: 11, vs. Carolina, 9/20/20
Sacks: 1.0, twice, last at Denver, 9/27/20
Interceptions: 1, at Las Vegas, 10/25/20
Passes Defensed: 1, four times, last at Las Vegas, 10/25/20
Forced Fumbles: 1, vs. Carolina, 9/20/20

WINFIELD JR.'S GAME-BY-GAME STATISTICS

2020																		ST	
		TA	CKI	LES					IN'	TERC	EPT	ION	S	FU	JMB	LES	TA	CKL	ES
DATE	OPP	<u>T</u>	s	Α	TFL	SK	YDS	QH	NO	YDS	LG	TD	PD	FF	FR	YDS		S	Α
Sept. 13	@NO	6	3	3	0	0.0	0.0	1	0	0	0	0	1	0	0	0	0	0	0
Sept. 20	CAR	11	8	3	0	1.0	0.0	1	0	0	0	0	0	1	0	0	0	0	0
Sept. 27	@DEN	6	4	2	1	1.0	8.0	1	0	0	0	0	1	0	0	0	0	0	0
Oct. 4	LAC	2	2	0	0	0.0	0.0	0	0	0	0	0	0	0	0	0	0	0	0
Oct. 8	@CHI	5	4	1	0	0.0	0.0	0	0	0	0	0	1	0	0	0	0	0	0
Oct. 18	GB	5	3	2	0	0.0	0.0	0	0	0	0	0	0	0	0	0	0	0	0
Oct. 25	@LV	2	1	1	0	0.0	0.0	0	1	16	16	0	1	0	0	0	0	0	0
Nov. 2	@NYG																		
Nov. 8	NO																		
Nov. 15	@CAR																		
Nov. 23	LAR																		
Nov. 29	KC																		
Dec. 13	MIN																		
Dec. 20	@ATL																		
Dec. 27	@DET																		
Jan. 3	ATL																		
TOTALS		37	25	12	1	2.0	8.0	3	1	16	16	0	4	1	0	0	0	0	0



X Selected in the first round (13th overall) of the 2020 NFL Draft by the Buccaneers.

2020 HIGHLIGHTS:

- X Part of an offensive line that is allowing a sack on 2.97 percent of all dropbacks, the second-lowest mark in the NFL.
- X Started at right tackle in NFL debut at New Orleans (9/13).
- X Against Carolina (9/20), was part of an offensive line that helped pave the way for 122 rushing yards and allowed zero sacks in a win.
- X Started at right tackle in a win at Denver (9/27).
- X Helped block for an offense that produced 115 rushing yards and totaled 484 net yards while allowing no sacks in a win against L.A. Chargers (10/4).
- X Started at right tackle on Thursday Night Football at Chicago (10/8), helping block for Ronald Jones' 106 yard rushing effort.
- X Part of an offensive line that allowed zero sacks and helped block for 158 rushing yards in a 38-10 Buccaneers win against Green Bay (10/18).
- X At Las Vegas (10/25), part of the offensive line that held the Raiders without a sack on 45 pass attempts.
- X A member of the Buccaneers offensive line that held consecutive opponents without a sack, the first time for Tampa Bay since 2008.

COLLEGE:

- X Started 32 career games at lowa (2017-19), seeing time at both right and left tackle.
- X As a junior (2019), earned first-team All-America honors from the Football



Writers of America, Walter Camp Foundation and Phil Steele, while being named second-team All-America by the Associated Press, American Football Coaches Association and The Athletic.

- X Earned the Rimington-Pace Offensive Lineman of the Year in the Big Ten, while garnering first-team All-Big Ten distinction from the league's coaches and media, as well as The Associated Press and Phil Steele. Also a semi-finalist for the 2019 Outland Trophy.
- X Named honorable mention All-Big Ten by both league coaches and media after starting all 12 at right games he played in as a sophomore (2018).
- X Started in seven games as a freshman (2017), becoming the first true freshman to start at either offensive tackle position in the Kirk Ferentz era.
- X Received honorable mention Big Ten Conference All-Freshman team designation from BTN.com, as well as the team's Next Man In award on offense.
- X Majored in communication studies.

PERSONAL:

- X Attended Mount Vernon High School (Mount Vernon, Iowa).
- X Played offensive and defensive line in high school.



- X Selected to the U.S. Army All-American Bowl following prep career.
- X Named to Des Moines Register Elite allstate team as a senior, while also being named captain of 2A lowa Newspaper Association all-state.
- X As a senior, was named district offensive line MVP and Class 2A Iowa Preps Offensive Lineman of the Year.
- X Named first-team all-district for three straight seasons.
- X Also lettered in track and wrestling during his prep career, winning a state wrestling championship as a senior, shot put as a junior and senior and discus in his sophomore, junior and senior years.
- X Just the fourth lowa male prep to win shot and discus titles in consecutive years and the first to win three straight discus titles since the 1950s.
- X Mother is Sarah Wirfs.

WIRFS' CAREER STATISTICS

Games/Starts: TB: 2020: 7/7 Career Totals: 7/7



X Signed by Tampa Bay as a college free agent on May 1, 2017.

CAREER HIGHLIGHTS:

- X Has played in 33 career games, with 18 starts, catching 10 passes for 84 yards.
- X Caught first career pass at Green Bay (12/3/17).
- X Made first career start at Atlanta (11/26/17)
- X Made NFL debut on Thursday Night Football against New England (10/5/17).

2020 HIGHLIGHTS:

X Played on special teams at New Orleans (9/14).

2019 HIGHLIGHTS:

- X Played in reserve against San Francisco (9/8).
- X Registered two special teams tackles on Thursday Night Football at Carolina (9/12).
- X Played in a reserve role against N.Y. Giants (9/22), with the team totaling 499 vards, including 144 rushing vards.
- X Started at L.A. Rams (9/29).
- X Recorded a special teams tackle at New Orleans (10/6).
- X Played in a reserve role against Carolina at Tottenham Hotspur Stadium in London (10/13).
- X Started at Tennessee (10/27).
- X Started at Seattle (11/3), catching an 11yard pass on a Tampa Bay scoring drive.
- X Placed on Injured Reserve on November 6

COLLEGE:

X Played in 32 games at Laval (2013-16), recording 55 receptions, 769 yards receiving and four touchdowns.



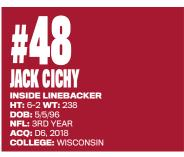
- X Named Équipe D'Étoiles Offensive in back-to-back seasons (2015-16) by RSEQ.
- X Notched 17 receptions for 229 yards and two touchdowns in eight games played in his final season (2016).
- X Registered 15 receptions for 185 yards as a junior (2015).
- X Hauled in 20 catches for 336 yards receiving and one touchdown as a sophomore (2014).
- X Contributed three receptions for 19 yards and one touchdown in his debut season (2013).
- X Majored in sports intervention.

PERSONAL:

- X Attended Champlain Regional College-Lennoxville (Sherbrooke, Quebec).
- X Born Antony Auclair on May 28, 1993 in Notre-Dame-des-Pins, Quebec.

COMMUNITY:

- X In December 2017, visited Lopez Elementary School in Seffner to present a \$10,000 Fuel Up to Play 60 Hometown Grant, an initiative developed by the NFL to provide grants to support physical activity and nutrition programs in school districts.
- X In December 2017, visited patients battling illness at All Children's Hospital in St. Petersburg to raise their spirits during the holidays.
- X In June 2017, toured MacDill Air Force Base to greet military servicemen and servicewomen and learn about the important role that the base plays in the Tampa community and beyond.
- X In June 2017, went go-karting with firstyear members from Tampa Fire Rescue.



X Selected in the sixth round (202nd overall) of the 2018 NFL Draft by the Buccaneers.

CAREER HIGHLIGHTS:

X Has played in 15 career games, recording one tackle on defense and four on special teams.

2020 HIGHLIGHTS:

- X Made one special teams tackle at New Orleans (9/13).
- X Played in a reserve role Weeks 2-5.

2019 HIGHLIGHTS:

- X Played in a reserve role in season opener vs. San Francisco (9/8).
- X Played in a reserve role in win at Carolina (9/12).
- X Saw action on special teams vs. New York Giants (9/22).
- X Played on special teams in win at Los Angeles Rams (9/29) before leaving the game with an elbow injury.
- X Missed games 5-7 with an elbow injury.
- X Placed on Injured Reserve on October 30.

COLLEGE:

- X Played in 24 games, with 11 starts, at Wisconsin (2013-17), totaling 121 tackles (15 for loss), 6.5 sacks, six passes defensed and two forced fumbles.
- X Missed the 2017 season due to injury.



- X In 2016, started all seven games he played at linebacker, registering 60 tackles (seven for loss), two passes defensed, two forced fumbles and 1.5 sacks.
- X Earned Big Ten Player of the Week honors after recording a career-high 15 tackles and a career-best 3.5 tackles for loss against Ohio State.
- X As a redshirt sophomore in 2015, played in all 13 games, making four starts, finishing the year with 60 tackles (eight for loss), 5.0 sacks and four passes defensed.
- X Named Defensive MVP of the Holiday Bowl after recording a team-high nine tackles, to go along with 3.0 sacks - all in the second half - against USC. All three sacks cane con consecutive plays.
- X Redshirted in 2014.
- X Played in four games as a true freshman (2013).
- X Graduated with a degree in economics.

PERSONAL:

- X Attended Hill Murray High (Somerset, Wisconsin).
- X Named all-conference as a senior and was honorable mention all-state.
- X Sister, Tessa, played basketball at Wisconsin.
- X Son of Lisa and Steve Cichy.
- X Father played football at Notre Dame and in the Canadian Football league, while his mother played basketball at Marguette.

CICHY'S CAREER STATISTICS

				Ta	acki	98				INT				F	umbl	les		ST ack	les
Year	Team	GP	GS	Т	S	Α	Sk `	Yds	No	Yds	Lg	TD	PD	FF	FR	Yds	<u>T</u>	s	<u>A</u>
2018	Tampa Bay	6	0	1	1	0	0.0	0.0	0	0	0	0	0	0	0	0	3	2	1
2019	Tampa Bay	4	0	1	0	1	0.0	0.0	0	0	0	0	0	0	0	0	0	0	0
2020	Tampa Bay	5	0	0	0	0	0.0	0.0	0	0	0	0	0	0	0	0	1	0	1
NFL To	otals	15	0	2	1	1	0.0	0.0	0	0	0	0	0	0	0	0	4	2	2

CICHY'S GAME-BY-GAME STATISTICS

2020																	ST	
		TA	CKI	.ES				IN'	TERC	EPT	ION	S	FU	JMBI	LES	TA	CKL	.ES
DATE	OPP	<u>T</u>	S	Α	TFL	SK YDS	QH	NO	YDS	LG	TD	PD	FF	FR	YDS	T	s	<u>A</u>
Sept. 13	@NO	0	0	0	0	0.0 0.0	0	0	0	0	0	0	0	0	0	1	0	1
Sept. 20	CAR	0	0	0	0	0.0 0.0	0	0	0	0	0	0	0	0	0	0	0	0
Sept. 27	@DEN	0	0	0	0	0.0 0.0	0	0	0	0	0	0	0	0	0	0	0	0
Oct. 4	LAC	0	0	0	0	0.0 0.0	0	0	0	0	0	0	0	0	0	0	0	0
Oct. 8	@CHI	0	0	0	0	0.0 0.0	0	0	0	0	0	0	0	0	0	0	0	0
Oct. 18	GB																	
Oct. 25	@LV																	
Nov. 2	@NYG																	
Nov. 8	NO																	
Nov. 15	@CAR																	
Nov. 23	LAR																	
Nov. 29	KC																	
Dec. 13	MIN																	
Dec. 20	@ATL																	
Dec. 27	@DET																	
Jan. 3	ATL																	
TOTALS		0	0	0	0	0.0 0.0	0	0	0	0	0	0	0	0	0	1	0	1



X Signed to Tampa Bay's practice squad on November 13, 2019. Promoted to the active roster on December 24, 2019.

ORIGINALLY ENTERED NFL:

X Originally entered the NFL as a college free agent with the Chicago Bears on May 14, 2018.

CAREER HIGHLIGHTS:

- X Made NFL debut against Atlanta (12/21). rushing one time for 11 yards.
- X Spent time on the Chicago Bears practice squad in 2018.

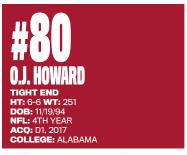
2019 HIGHLIGHTS:

- X Spent Weeks 11-16 on Tampa Bay's practice squad.
- X Made NFL debut against Atlanta (12/21), rushing one time for 11 yards.



COLLEGE/PERSONAL:

- X Played in 13 games at Florida Atlantic in 2017, switching from quarterback to wide receiver, catching seven passes for 95 yards and one touchdown, while rushing 16 times for 229 yards (14.3 avg.) and two touchdowns Also completed a 49-yard pass.
- X In 2016, played in 13 games quarterback for Auburn, completing 14-of-26 passes for 204 yards and a touchdown, while also rushing for 430 yards on 46 carries (9.3 avg.) and two touchdowns.
- X Played in nine games at quarterback for East Mississippi Community College in 2015, throwing for 733 yards and seven touchdowns and rushing for 451 yards and nine touchdowns.
- X Attended South Plantation High School (Fort Lauderdale, Florida).



X Selected in the first round (19th overall) of the 2017 NFL Draft by the Buccaneers.

CAREER HIGHLIGHTS:

- X Has started 37-of-42 career games, catching 105 passes for 1,602 yards (15.2 avg.) and 14 touchdowns.
- X Caught Tom Brady's first touchdown pass as a Buccaneer.
- X Recorded a career-long 75-yard touchdown catch against Philadelphia (9/16/18), the fourth-longest catch by a tight end in team history.
- X Caught six touchdowns as a rookie, tied for the second-most among rookies and the fourth-most ever by a Buccaneers rookie.
- X Had career highs in receptions (six), receiving yards (98) and receiving touchdowns (two) at Buffalo (10/22/17).
- X Recorded a 58-yard touchdown catch against N.Y. Giants (10/1/17), the longest touchdown reception by a rookie since 2012 (Doug Martin, 64 yards at Minnesota, 10/25/12) and then the then fourth-longest touchdown reception by a tight end in team history.
- X Made first career start NFL debut against Chicago (9/17/17).

2020 HIGHLIGHTS:

- X Had four receptions for 36 yards and one touchdown at New Orleans (9/13).
 The touchdown reception came from Tom Brady - the first touchdwon pass from Brady as a Buccaneer.
- X Against Carolina (9/20), had an 11-yard reception.
- X Caught three passes for 49 yards (16.3 avg.) at Denver (9/27).
- X Against L.A. Chargers (10/4), caught three passes for 50 yards and a



touchdown before exiting the game with an Achilles injury.

X Placed on Injured Reserve on October6.

2019 HIGHLIGHTS:

- X Tied for the team lead in receptions (four) for 32 yards against San Francisco (9/8).
- X Against N.Y. Giants (9/22) caught three passes for 66 yards.
- X Caught three passes for 33 yards at L.A. Rams (9/29).
- X Had a 10-yard reception at New Orleans (10/6).
- X Against Carolina at Tottenham Hotspur Stadium in London (10/13), caught two passes for 35 yards, including a 30yard reception that set up a touchdown.
- X Inactive at Tennessee (10/27) and at Seattle (11/3) with a hamstring injury.
- X Returned to action against Arizona (11/10), catching four passes for 47 yards and one touchdown.
- X At Atlanta (11/24), caught a 10-yard pass.
- X Had five receptions for 61 yards at Jacksonville (12/1).
- X Posted a season-high 73 receiving yards on four receptions (18.3 avg.) against Indianapolis (12/8).
- X At Detroit (12/15), caught four passes for 46 yards.
- X Caught three passes for 46 yards (15.3 avg.) against Houston (12/21).

COLLEGE:

- X Played in 57 games, with 37 starts, including 28 of the final 30 of his collegiate career.
- X Finished his career with 114 receptions for 1,726 yards and seven touchdowns.

- X In two College Football Playoff National Championship Games against Clemson, totaled nine receptions for 314 yards and three touchdowns.
- X A first-team All-American selection by Pro Football Focus and a third-team selection by the Associated Press, as a senior (2016), Howard started 13-of-15 games, recording 45 catches for 595 yards and three touchdowns.
- X Earned second-team All-SEC honors from both the league's coaches and the AP
- X Was one of three finalists for the John Mackey Award, given annually to the nation's best tight end.
- X Started all 15 games as a junior (2015), catching 38 passes for 602 yards (15.8 avg.).
- X Named MVP the National Championship Game against Clemson (1/11/16) after catching five passes for 208 yards and two touchdowns. His 208 receiving yards were the most in a bowl game by any player in Alabama history and the most by any player in a National Championship Game.
- X Played in 14 games, with three starts, as a sophomore (2014), catching 17 passes for 260 yards.
- X As a true freshman (2013), played in 13 games, with six starts, totaling 269 yards and two touchdowns on just 14 catches, averaging a team-leading 19.2 yards per catch.

PERSONAL:

X Attended Autauga Academy (Prattville, Alabama)

- X Participated in the 2013 Under Armour All-America Game.
- X Top tight end prospect in the country, rated as a five-star prospect and the No. 7 prospect nationally in the Rivals 100.
- X Born O'Terrius Jabari Howard on November 19, 1994.

COMMUNITY:

- X Howard teamed up with teammates to help donate weekly meals from local businesses to Metropolitan Ministries, helping feed those in need during COVID-19.
- December 2017. visited Lopez Elementary School in Seffner to present a \$10.000 Fuel Up to Play 60 Hometown Grant, an initiative developed by the NFL to provide grants to support physical activity and nutrition programs in school districts.
- X In December 2017, visited patients battling illness at All Children's Hospital in St. Petersburg to raise their spirits during the holidays.
- X In June 2017, toured MacDill Air Force Base to greet military servicemen and servicewomen and learn about the important role that the base plays in the Tampa community and beyond.
- X Served as a special guest at the annual "Sneaker Soiree" fundraiser for the Tampa Bay Sports Commission in June 2017.
- X In June 2017, went go-karting with firstyear members from Tampa Fire Rescue.

HOWARD'S CAREER STATISTICS

				RI	ECEIVII	NG			R	USHIN	G		
YEAR	TEAM	GP	GS	NO	YDS	AVG	LG	TD	ATT	YDS	AVG	LG	TD
2017	Tampa Bay	14	14	26	435	16.7	58t	6	0	0	-	-	0
2018	Tampa Bay	10	8	34	565	16.6	75t	5	0	0	-	-	0
2019	Tampa Bay	14	14	34	459	13.5	33	1	0	0	-	-	0
2020	Tampa Bay	4	1	11	96	13.3	33	2	0	0	-	-	0
NFL Tota	als	42	37	105	1,602	15.3	75t	14	0	0	-	-	0

SINGLE-GAME HIGHS

Receptions: 6, twice, last vs. Pittsburgh, 9/24/18 Receiving Yards: 98, at Buffalo, 10/22/17 Receiving TDs: 2, twice, last at Carolina, 11/4/18 Long Reception: 75t, vs. Philadelphia, 9/16/18

ADDITIONAL STATS

Fumbles-Lost: 4-3 - 1-1 in 2019; 2-1 in 2017

Fumble Recoveries: 1 - 1 in 2017 Misc. Tackles: 8 - 5 in 2019; 2 in 2018;

1 in 2017

HOWARD'S GAME-BY-GAME STATISTICS

2020			R	ECEIVIN	IG			F	RUSHING	à	
DATE	OPP	NO	YDS	AVG	LG	TD	ATT	YDS	AVG	LG	TD
Sept. 13	@NO	4	36	9.0	15	1	0	0	-	-	0
Sept. 20	CAR	1	11	11.0	11	0	0	0	-	-	0
Sept. 27	@DEN	3	49	16.3	33	0	0	0	-	-	0
Oct. 4	LAC	3	50	16.7	28t	1	0	0	-	-	0
Oct. 8	@CHI			Inju	red Rese	erve					
Oct. 18	GB			Inju	red Rese	erve					
Oct. 25	@LV			Inju	red Rese	erve					
Nov. 2	@NYG			Inju	red Rese	erve					
Nov. 8	NO			Inju	red Rese	erve					
Nov. 15	@CAR			Inju	red Rese	erve					
Nov. 23	LAR			Inju	red Rese	erve					
Nov. 29	KC			Inju	red Rese	erve					
Dec. 13	MIN			Inju	red Rese	erve					
Dec. 20	@ATL			Inju	red Rese	erve					
Dec. 27	@DET			Inju	red Rese	erve					
Jan. 3	ATL			Inju	red Rese	erve					
TOTALS		11	146	13.3	33	2	0	0	-	-	0

2019			R	ECEIVII	NG			F	RUSHING	9	
DATE	OPP	NO	YDS	AVG	LG	TD	ATT	YDS	AVG	LG	TD
Sept. 8	SF	4	32	8.0	15	0	0	0	-	-	0
Sept. 12	@CAR	0	0	-	-	0	0	0	-	-	0
Sept. 22	NYG	3	66	22.0	30	0	0	0	-	-	0
Sept. 29	@LAR	3	33	11.0	14	0	0	0	-	-	0
Oct. 6	@NO	1	10	10.0	10	0	0	0	-	-	0
Oct. 13	CAR	2	35	17.5	30	0	0	0	-	-	0
Oct. 27	@TEN				Inactive						
Nov. 3	@SEA				Inactive						
Nov. 10	ARI	4	47	11.8	26	1	0	0	-	-	0
Nov. 17	NO	0	0	-	-	0	0	0	-	-	0
Nov. 24	@ATL	1	10	10.0	10	0	0	0	-	-	0
Dec. 1	@JAC	5	61	12.2	25	0	0	0	-	-	0
Dec. 8	IND	4	73	18.3	33	0	0	0	-	-	0
Dec. 15	@DET	4	46	11.5	25	0	0	0	-	-	0
Dec. 21	HOU	3	46	15.3	18	0	0	0	-	-	0
Dec. 29	ATL	0	0	-	-	0	0	0	-	-	0
TOTALS		34	459	13.5	33	1	0	0	-	-	0

2018			R	ECEIVIN	IG				RUSHING	à	
DATE	OPP	NO	YDS	AVG	LG	TD	ATT	YDS	AVG	LG	TD
Sept. 9	@NO	2	54	27.0	35	0	0	0	-	-	0
Sept. 16	PHI	3	96	32.0	75t	1	0	0	-	-	0
Sept. 24	PIT	6	72	12.0	21	0	0	0	-	-	0
Sept. 30	@CHI	0	0	-	-	0	0	0	-	-	0
Oct. 14	@ATL	4	62	15.5	21	1	0	0	-	-	0
Oct. 21	CLE	5	67	13.4	24	0	0	0	-	-	0
Oct. 28	@CIN	4	68	17.0	20	1	0	0	-	-	0
Nov. 4	@CAR	4	53	13.3	31	2	0	0	-	-	0
Nov. 11	WAS	1	15	15.0	15	0	0	0	-	-	0
Nov. 18	@NYG	5	78	15.6	24	0	0	0	-	-	0
Nov. 25	SF			Inju	red Rese	erve					
Dec. 2	CAR			Inju	red Rese	erve					
Dec. 9	NO			Inju	red Rese	erve					
Dec. 16	@BAL			Inju	red Rese	erve					
Dec. 23	@DAL			Inju	red Rese	erve					
Dec. 30	ATL			Inju	red Rese	erve					
TOTALS		34	565	16.6	75t	5	0	0	-	-	0

2017			R	ECEIVIN	IG			F	RUSHING	à	
DATE	OPP	NO	YDS	AVG	LG	TD	ATT	YDS	AVG	LG	TD
Sept. 17	CHI	1	17	17.0	17	0	0	0	-	-	0
Sept. 24	@MIN	1	12	12.0	12	0	0	0	-	-	0
Oct. 1	NYG	2	66	33.0	58t	1	0	0	-	-	0
Oct. 5	NE	0	0	-	-	0	0	0	-	-	0
Oct. 15	@ARI	1	15	15.0	15	0	0	0	-	-	0
Oct. 22	@BUF	6	98	16.3	33t	2	0	0	-	-	0
Oct. 29	CAR	2	16	8.0	10	0	0	0	-	-	0
Nov. 5	@NO	1	6	6.0	6	0	0	0	-	-	0
Nov. 12	NYJ	0	0	-	-	0	0	0	-	-	0
Nov. 19	@MIA	3	52	17.3	24	1	0	0	-	-	0
Nov. 26	@ATL	3	52	17.3	29	0	0	0	-	-	0
Dec. 3	@GB	1	17	17.0	17	0	0	0	-	-	0
Dec. 10	DET	4	54	13.5	21	1	0	0	-	-	0
Dec. 18	ATL	1	30	30.0	30t	1	0	0	-	-	0
Dec. 24	@CAR			Inju	red Rese	erve					
Dec. 31	NO			Inju	red Rese	erve					
TOTALS		26	435	16.7	58t	6	0	0	-	-	0



X Claimed by Tampa Bay off of waivers Arizona from the Cardinals on September 2, 2019.

ORIGINALLY ENTERED NFL:

X Originally entered the NFL as a fifthround pick (179th overall) of the Arizona Cardinals in the 2017 NFL Draft.

CAREER HIGHLIGHTS:

- X Played with the Arizona Cardinals (2017-18) before joining Tampa Bay.
- X Has played in 22 career regular season games, rushing five times for 12 yards, recording nine receptions for 50 yards, returning 25 kickoffs for 567 yards (22.7 avg.) and 13 punts for 124 yards (9.5 avg.).
- X Spent the 2017 season on Injured Reserve.
- X Made NFL debut at L.A. Rams (9/16/18).



2019 HIGHLIGHTS:

- X Made Buccaneers debut against San Francisco (9/8), returning three kickoffs for 60 yards.
- X Registered a special teams tackle at New Orleans (10/6) and returned a kickoff 19 yards.
- X Served as the Buccaneers' primary punt and kick returner at Tennessee (10/27), returning a punt 40 yards to help set up a Buccaneers field goal. The 40-yard punt return was the longest for Tampa Bay since 2017 (Bernard Reedy, 44-yard return vs. N.Y. Jets, 11/12/17).
- X At Seattle (11/3), returned three punts for 32 yards and three kickoffs for 78 yards, including a 39-yard return that was the longest by a Buccaneers player since 2017 (Jacquizz Rodgers).
- X Had a six-yard rush, a 17-yard kickoff return and two punt returns for nine yards against Arizona (11/10).

- X Against New Orleans (11/17), caught an 11-yard pass, while returning one punt for seven yards and one kickoff for 16 yards.
- X Returned two punts for 13 yards at Atlanta (11/24).
- X At Jacksonville (12/1), returned two punts for 18 yards, while adding a twovard rush.
- X Inactive against Indianapolis (12/8) with a thumb injury.
- X Placed on Injured Reserve on December 10.

COLLEGE/PERSONAL:

X Played in 49 games at North Carolina (2013-16), totaling 4,926 all-purpose

- yards and 27 touchdowns. Rushed for 2,165 yards and 19 touchdowns on 398 carries (5.4 avg.), while adding 663 yards and four touchdowns on 76 receptions and 2,098 yards and four touchdowns on 77 kickoff returns.
- X Established a new school record for kickoff return touchdowns, while finishing his career fourth in all-purpose yards.
- X Attended Northern Guilford High School (Greensboro, North Carolina), earning AP All-State honors and being named AP Player of the Year and PrepStar All-American as a senior.

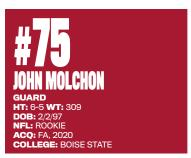
LOGAN'S CAREER STATISTICS

				R	USHIN	G			RE	CEIVII	NG		
YEAR	TEAM	GP	GS	ATT	YDS	AVG	LG	TD	NO.	YDS	AVG	LG	TD
2018	Arizona	10	0	2	2	1.0	5	0	7	37	5.3	17	
2019	Tampa Bay	12	0	3	10	3.3	6	0	2	13	6.5	11	0
NFL Tota	als	22	0	5	12	2.4	6	0	9	50	5.6	17	0

			KIC	KOFF R	ETUR	NS			PU	NT RET	URNS	3
YEAR	TEAM	NO	YDS	AVG	LG	TD	NO	FC	YDS	AVG	LG	TD
2018	Arizona	12	296	24.7	36	0	0	0	0	-	-	0
2019	Tampa Bay	13	271	20.8	39	0	13	2	124	9.5	40	0
Totals		25	567	22.7	39	0	13	2	124	9.5	40	0

LOGAN'S GAME-BY-GAME STATISTICS

2019			KICKO	FF RET	URNS			F	UNT RE	ETURNS	5	
DATE	OPP	NO	YDS	AVG	LG	TD	NO	FC	YDS	AVG	LG	TD
Sept. 8	SF	3	60	20.0	21	0	0	0	0	0	0	0
Sept. 8	@CAR	0	0	-	-	0	0	0	0	-	-	0
Sept. 8	NYG	0	0	-	-	0	0	0	0	-	-	0
Sept. 8	@LAR	2	34	17.0	21	0	0	0	0	-	-	0
Oct. 6	@NO	1	19	19.0	19	0	0	0	0	-	-	0
Oct. 6	CAR	0	0	-	-	0	0	0	0	-	-	0
Oct. 6	@TEN	2	47	23.5	25	0	3	0	45	15.0	40	0
Nov. 3	@SEA	3	78	26.0	39	0	3	0	32	10.7	19	0
Nov. 10	ARI	1	17	17.0	17	0	2	1	9	4.5	6	0
Nov. 17	NO	1	16	16.0	16	0	1	1	7	7.0	7	0
Nov. 24	@ATL	0	0	-	-	0	2	0	13	6.5	11	0
Dec. 1	@JAC	0	0	-	-	0	2	0	18	9.0	13	0
Dec. 8	IND				Inju	red Res	erve					
Dec. 15	@DET				Inju	red Res	erve					
Dec. 21	HOU				Inju	red Res	erve					
Dec. 29	ATL				Inju	red Res	erve					
TOTALS		13	271	20.8	39	0	13	2	124	9.5	40	0



X Signed by Tampa Bay as a college free agent on May 4, 2020.

COLLEGE:

- X Started 42-of-49 career games at Boise State (2016-19), earning first-team All-Mountain West honors as both a junior and senior, while earning honorable mention honors as a junior.
- X As a senior (2019), started all 13 games and was part of an offense that ranked 19th in the NCAA in scoring.
- X In 2018, started all 13 games, helping protect Mountain West Player of the Year Brett Rypien, who led a Broncos offense that ranked 18th in the country in passing offense. Also helped block for another 1.000-vard rusher, the 10th-consecutive season the program produced one.



- X Appeared in 14 games, with 13 starts as a redshirt sophomore (2017), helping block for Alexander Mattison's 1,086vard rushing campaign, the school's ninth-consecutive season with a 1,000vard rusher.
- X Saw action in seven games, with three starts as a redshirt freshman (2016), and was part of the Boise State offensive line that was a semi-finalist for the Joe Moore Award, given annually to college football's top offensive line unit.
- X Redshirted in 2015.

PERSONAL:

X Attended Faith Lutheran High School (Las Vegas, Nevada).



X Selected in the first round (12th overall) of the 2018 NFL Draft by the Buccaneers.

CAREER HIGHLIGHTS:

- X Has started 29-of-34 games he has played, recording 73 tackles, including 11 for loss, 7.5 sacks and three passes defensed.
- X Scored first NFL touchdown when he caught a 1-yard pass from Jameis Winston in Buccaneers' win at Atlanta (11/24).
- X Made NFL debut at Chicago (9/30/18).
- X Made first career start in win vs. Cleveland (10/21/18).
- X Recorded first career sack (Alex Smith) vs. Washington (11/11/18).
- X Recorded a career-high nine tackles, which is the most by a Buccaneers defensive lineman since Week 15 of 2015, at Baltimore (12/16/18).

2020 HIGHLIGHTS:

- X Notched one tackle in the season opener at New Orleans (9/13), while helping hold the Saints to just 2.4 yards per carry.
- X Against Carolina (9/20), recorded one tackle for loss.
- X Recorded his first sack of the season at Denver (9/27). Was part of a defense that limited the Broncos to 226 net yards, including 42 rushing yards.
- X Tallied two tackles against L.A. Chargers (10/4). Part of a defense that limited the Chargers to 46 yards on 23 carries (2.0 avg).
- X On Thursday Night Football at Chicago (10/8), notched three tackles and one sack. Part of a defense that held the



Bears to 35 rushing yards on 14 attempts (2.5 avg.).

- X Tampa Bay's defense has held three consecutive opponents under 50 rushing yards, establishing a new franchise record.
- X Dating back to last season, the Buccaneers defense has held 11 consecutive opponents under 100 rushing yards, a franchise record and the longest such streak in the NFL since 2014 (Detroit Lions, 11 games).
- X Placed on Injured Reserve on October 13.

2019 HIGHLIGHTS:

- X Started all 16 games as the centerpiece of the NFL's top-ranked run defense, recording 35 tackles, including four for loss, 2.5 sacks, three passes defensed and 12 quarterback hits.
- X Has played six offensive snaps in goalline situations, making one touchdown reception (one yard).
- X Started season opener vs. San Francisco (9/8) and recorded three tackles.
- X Contributed four tackles and a quarterback hit in win at Carolina (9/12).
- X Logged one tackle and two quarterback hits vs. New York Giants (9/22).
- X Recorded one tackle and two quarterback hits while anchoring defense which held Rams to 28 rushing yards in win at Los Angeles (9/29).
- X Posted one tackle at New Orleans (10/6).
- X Notched a half-sack and four tackles vs. Carolina (10/13).
- X Collected three tackles, including one for loss, at Tennessee (10/27).
- X Registered three tackles and one quarterback hit at Seattle (11/3).

- X Recorded three tackles and first career pass defensed in win vs. Arizona (11/10). Also logged three offensive snaps and provided key block on Buccaneers' game-winning one-yard touchdown run with 1:43 remaining.
- X Matched a season high with four tackles vs. New Orleans (11/17).
- X Caught a one-yard touchdown pass from Jameis Winston to go along with a sack and two passes defensed in the Buccaneers' win at Atlanta (11/24).
- X Anchored а defense that held Jacksonville (12/1) to 242 total net yards and 49 rushing yards (2.9 ypc) in victory. Also provided lead block on Peyton Barber one-yard touchdown run.
- X Anchored а defense that held Jacksonville (12/1) to 242 total net yards and 49 rushing yards (2.9 ypc) in victory. Also provided lead block on Peyton Barber one-vard touchdown run.
- X Registered one quarterback hit in win vs. Indianapolis (12/8).
- X Tallied three tackles, including one for loss, and one quarterback hit vs. Houston (12/21).
- X Logged three tackles, including a sack, vs. Atlanta (12/29).

COLLEGE:

- X Played in 40 career games at Washington (2014-17), recording 100 tackles (15 for loss), 9.5 sacks, six passes defensed, two forced fumbles and two blocked kicks.
- X As a redshirt junior (2017), earned the Pac-12 Pat Tillman Defensive Player of the Year Award, as well as the Morris Trophy, given annually to the top defensive lineman in the Pac-12, as voted on by the conference's offensive linemen.
- second-team All-American X Named by USA Today, Sports Illustrated, SB Nation and The Athletic, while earning first-team All-Pac-12 Honors from both the league's coaches and the Associated Press, Was also a finalist for the Polynesian Player of the Year and was a Bednarik Award semifinalist.



- X Started all 13 games as a senior, recording 44 tackles (5.5 for loss), four passes defensed, 2.5 sacks and a blocked punt.
- X Helped anchor Washington's run defense, which ranked fourth in the NCAA in rushing yards allowed per game (100.9), while only allowing 2.86 yards per carry, the second-lowest mark in the NCAA.
- X Part of a Washington defense that allowed just 16.1 points per game, the fifth-best mark in the country, and allowed only 298.0 yards per game, the eighth-fewest in the NCAA.
- X Played in all 14 games, with five starts, as a redshirt sophomore (2016), tallying 39 tackles (6.5 for loss), 5.0 sacks, two passes defensed and a forced fumble.
- X As a redshirt freshman in 2015, played in 13 games, registering 17 tackles (three for loss), one forced fumble, one pass defensed and one sack.
- X Redshirted in 2014.

PERSONAL/COMMUNITY:

- X Attended Milpitas High School (Milpitas, California).
- X Played defensive line and running back in high school.
- X Named to MaxPreps.com All-NorCal first team and Division II all-state firstteam as a senior, while also being named first-team All-Metro by the San Francisco Chronicle and the San Jose Mercury News.
- X Vea, along with the defensive lineman hosted the 8th annual "D-Line Delivers Christmas". Local families surprised with a tour of AdventHealth Training Center, dinner with D-Line, and a shopping spree at Target.

VEA'S CAREER STATISTICS

				Ta	ackle	es				INT				F	umbl	les		ST ack	les
Year	Team	GP	GS	Т	S	Α	Sk	Yds	No	Yds	Lg	TD	PD	FF	FR	Yds	<u>T</u>	s	<u>A</u>
2018	Tampa Bay	13	8	28	21	7	3.0	16.0	0	0	0	0	0	0	0	0	0	0	0
2019	Tampa Bay	16	16	35	19	16	2.5	17.0	0	0	0	0	3	0	0	0	0	0	0
2020	Tampa Bay	5	5	10	6	4	2.0	19.0	0	0	0	0	0	0	0	0	0	0	0
NFL To	otals	34	29	73	46	27	7.5	52.0	0	0	0	0	3	0	0	0	0	0	0

VEA'S GAME-BY-GAME STATISTICS

2020																	ST	
		TA	CKI	.ES				IN.	TERC	EPT	IONS	5	FU	JMB	LES	TA	CKL	.ES
DATE	OPP	<u>T</u>	S	Α	TFL	SK YDS	QH	NO	YDS	LG	TD	PD	FF	FR	YDS	T_	S	<u>A</u>
Sept. 13	@NO	1	0	1	0	0.0 0.0	0	0	0	0	0	0	0	0	0	0	0	0
Sept. 20	CAR	1	1	0	1	0.0 0.0	0	0	0	0	0	0	0	0	0	0	0	0
Sept. 27	@DEN	3	1	2	1	1.0 10.0	2	0	0	0	0	0	0	0	0	0	0	0
Oct. 4	LAC	2	2	0	0	0.0 0.0	0	0	0	0	0	0	0	0	0	0	0	0
Oct. 8	@CHI	3	2	1	1	1.0 9.0	1	0	0	0	0	0	0	0	0	0	0	0
Oct. 18	GB																	
Oct. 25	@LV																	
Nov. 2	@NYG																	
Nov. 8	NO																	
Nov. 15	@CAR																	
Nov. 23	LAR																	
Nov. 29	KC																	
Dec. 13	MIN																	
Dec. 20	@ATL																	
Dec. 27	@DET																	
Jan. 3	ATL																	
TOTALS		10	6	4	3	2.0 19.0	3	0	0	0	0	0	0	0	0	0	0	0

2019																	ST	`
		TA	CKI	LES				IN.	ΓERC	EPT	IONS	5	FU	МВ	LES	TA	CKL	ES
DATE	OPP	<u>T</u>	s	Α	TFL	SK YDS	QH	NO	YDS	LG	TD	PD	FF	FR	YDS		S	Α
Sept. 8	SF	3	2	1	0	0.0 0.0	0	0	0	0	0	0	0	0	0	0	0	0
Sept. 12	@CAR	4	0	4	0	0.0 0.0	1	0	0	0	0	0	0	0	0	0	0	0
Sept. 22	NYG	1	0	1	0	0.0 0.0	2	0	0	0	0	0	0	0	0	0	0	0
Sept. 29	@LAR	1	0	1	0	0.0 0.0	2	0	0	0	0	0	0	0	0	0	0	0
Oct. 6	@NO	1	1	0	0	0.0 0.0	0	0	0	0	0	0	0	0	0	0	0	0
Oct. 13	CAR	4	2	2	0	0.5 6.0	1	0	0	0	0	0	0	0	0	0	0	0
Oct. 27	@TEN	3	2	1	1	0.0 0.0	0	0	0	0	0	0	0	0	0	0	0	0
Nov. 3	@SEA	3	1	2	0	0.0 0.0	1	0	0	0	0	0	0	0	0	0	0	0
Nov. 10	ARI	3	3	0	0	0.0 0.0	0	0	0	0	0	1	0	0	0	0	0	0
Nov. 17	NO	4	3	1	0	0.0 0.0	0	0	0	0	0	0	0	0	0	0	0	0
Nov. 24	@ATL	2	1	1	1	1.0 6.0	1	0	0	0	0	2	0	0	0	0	0	0
Dec. 1	@JAC	0	0	0	0	0.0 0.0	0	0	0	0	0	0	0	0	0	0	0	0
Dec. 8	IND	0	0	0	0	0.0 0.0	1	0	0	0	0	0	0	0	0	0	0	0
Dec. 15	@DET	0	0	0	0	0.0 0.0	0	0	0	0	0	0	0	0	0	0	0	0
Dec. 21	HOU	3	2	1	1	0.0 0.0	1	0	0	0	0	0	0	0	0	0	0	0
Dec. 29	ATL	3	2	1	1	1.0 5.0	1	0	0	0	0	0	0	0	0	0	0	0
TOTALS		35	19	16	4	2.5 17.0	11	0	0	0	0	3	0	0	0	0	0	0

2018			01/1														ST	`
DATE	OPP	T	CKI S	A	TFL	SK YDS	QН			EPT LG		_		MBI FR	YDS	T	CKL S	
Sept. 9 Sept. 16	@NO PHI						I	nactiv nactiv	е									
Sept. 24	PIT	_	_	_	_			nactiv		_	_	_		_		_	_	_
Sept. 30 Oct. 14	@CHI @ATL	0	0	0	0	0.0 0.0 0.0 0.0	0	0	0	0	0	0	0	0	0	0	0	0
Oct. 14	CLE	1	1	0	0	0.0 0.0	0	0	0	0	0	0	0	0	0	0	0	0
Oct. 21	@CIN	1	Ó	1	0	0.0 0.0	0	0	0	0	0	0	0	0	0	0	0	0
Nov. 4	@CAR	ò	Ô	ò	0	0.0 0.0	Ô	Ö	Ô	Ô	Ô	0	0	Ô	0	Ô	Ô	Ô
Nov. 11	WAS	1	1	Ō	0	1.0 0.0	1	Ō	Ō	Ō	Ō	0	0	0	Ō	Ō	Ō	0
Nov. 18	@NYG	0	0	0	0	0.0 0.0	0	0	0	0	0	0	0	0	0	0	0	0
Nov. 25	SF	4	4	0	3	1.0 7.0	1	0	0	0	0	0	0	0	0	0	0	0
Dec. 2	CAR	1	0	1	0	0.0 0.0	0	0	0	0	0	0	0	0	0	0	0	0
Dec. 9	NO	4	3	1	0	0.0 0.0	1	0	0	0	0	0	0	0	0	0	0	0
Dec. 16	@BAL	9	6	3	0	0.0 0.0	0	0	0	0	0	0	0	0	0	0	0	0
Dec. 23	@DAL	3	2	1	1	1.0 9.0	1	0	0	0	0	0	0	0	0	0	0	0
Dec. 30	ATL	4	4	0	0	0.0 0.0	0	0	0	0	0	0	0	0	0	0	0	0
TOTALS		28	21	7	4	3.0 16.0	4	0	0	0	0	0	0	0	0	0	0	0



X Selected in the second round (50th overall) of the 2017 NFL Draft by the Buccaneers.

CAREER HIGHLIGHTS:


- X Has started 21-of-24 games he played, recording 126 tackles, including three for loss, four interceptions, eight passes defensed, and one fumble recovery (returned 34 yards for touchdown, at New Orleans (9/9/18).
- X His three interceptions in 2017 tied for the fourth-most among all NFL rookies.
- X Recorded one special teams tackle in NFL debut vs. Chicago (9/17/17).
- X Against New England on Thursday Night Football (10/5/17), made first career start, recording nine tackles and his first career interception. He was the first rookie to intercept New England QB Tom Brady since 2014 (NYJ CB Marcus Williams).
- X Led team with career-high eight tackles, including one for loss, at Atlanta (11/26/17).

2019 HIGHLIGHTS:

- X Inactive Week 1 with an Achilles injury.
- X Placed on Injured Reserve on September 10.

COLLEGE:

- X Spent two seasons at Texas A&M (2015-16), totaling 165 tackles (six for loss), 14 passes defensed and five interceptions, while returning 17 kickoffs for 474 yards (27.9 average).
- X As a senior (2016), was a second-team All-SEC selection and a semifinalist for the Thorpe Award (given annually to the best defensive back in the nation) after registering 87 tackles (five for loss), 10



- passes defensed and a team-leading four interceptions.
- X Also served as the Texas A&M's primary kick returner, with 15 kickoff returns for 428 yards (28.5), including a 90-yard return.
- X Had two interceptions against UCLA (9/3/16), including one to end a potential game-winning drive for the Bruins.
- X In his first season with the Aggies, tallied 78 tackles (one for loss), four passes defensed and one interception.
- X Prior to his time at Texas A&M, spent two seasons at Mississippi Gulf Coast Community College (Perkinston, Mississippi).
- X As a sophomore (2014), earned secondteam all-conference honors after posting 39 tackles and six passes defensed, along with an interception.
- X Made an immediate impact as a freshman (2013), registering 47 tackles, seven passes defensed and five interceptions, including two returned for touchdowns.
- X Majored in recreation, park and tourism sciences.

PERSONAL:

- X Attended Stone High School (Wiggins, Mississippi).
- X Son of Kenya and Reginald Robinson.
- X Born Justin Evans on August 26, 1995.

COMMUNITY:

X In December 2017, visited Lopez Elementary School in Seffner to present a \$10,000 Fuel Up to Play 60 Hometown Grant, an initiative developed by the NFL to provide grants to support physical activity and nutrition programs in school districts.

- X In December 2017, visited patients battling illness at All Children's Hospital in St. Petersburg to raise their spirits during the holidays.
- X In June 2017, toured MacDill Air Force Base to greet military servicemen and
- servicewomen and learn about the important role that the base plays in the Tampa community and beyond.
- X In June 2017, went go-karting with firstyear members from Tampa Fire Rescue.

EVANS' CAREER STATISTICS

					INT				Fu	ımbi	les	Т	ST ack	des					
Year	Team	GP	GS	Т	S	Α	Sk	Yds	No	Yds	Lg	TD	PD	FF	FR	Yds	T	s	Α
2017	Tampa Bay	14	11	65	49	16	0.0	0.0	3	28	15	0	6	0	0	0	1	1	0
2018	Tampa Bay	10	10	59	43	16	0.0	0.0	1	0	0	0	2	0	1	34	0	0	0
2019	Tampa Bay	0	0	0	0	0	0.0	0.0	0	0	0	0	0	0	0	0	0	0	0
NFL To	otals	24	21	124	92	32	0.0	0.0	4	28	15	0	8	0	1	34	1	1	0

SINGLE-GAME HIGHS

Tackles: 9, twice, last vs. Washington, 11/11/18
Interceptions: 1, four times, last vs. Pittsburgh, 9/24/18
Passes Defensed: 2, vs. New England, 10/5/17
Fumble Recoveries: 1, at New Orleans, 9/9/17 (returned for TD

EVANS' GAME-BY-GAME STATISTICS

2018																		ST	
		TACKLES							INTERCEPTIONS					FUMBLES			TACKLES		
DATE	OPP	<u>T</u>	S	Α	TFL	SK	YDS	QH	NO	YDS	LG	TD	PD	FF	FR	YDS	T_	S	<u>A</u>
Sept. 9	@NO	5	4	1	0	0.0	0.0	0	0	0	0	0	0	0	1	34	0	0	0
Sept. 16	PHI	6	5	1	0	0.0	0.0	0	0	0	0	0	1	0	0	0	0	0	0
Sept. 24	PIT	6	5	1	0	0.0	0.0	0	1	0	0	0	1	0	0	0	0	0	0
Sept. 30	@CHI	4	3	1	0	0.0	0.0	0	0	0	0	0	0	0	0	0	0	0	0
Oct. 14	@ATL	4	4	0	1	0.0	0.0	0	0	0	0	0	0	0	0	0	0	0	0
Oct. 21	CLE	8	5	3	0	0.0	0.0	0	0	0	0	0	0	0	0	0	0	0	0
Oct. 28	@CIN	8	6	2	0	0.0	0.0	0	0	0	0	0	0	0	0	0	0	0	0
Nov. 4	@CAR	7	5	2	0	0.0	0.0	0	0	0	0	0	0	0	0	0	0	0	0
Nov. 11	WAS	9	4	5	0	0.0	0.0	0	0	0	0	0	0	0	0	0	0	0	0
Nov. 18	@NYG	Inactive																	
Nov. 25	SF					Inactive													
Dec. 2	CAR	2	2	0	0	0.0	0.0	0	0	0	0	0	0	0	0	0	0	0	0
Dec. 9	NO	Inactive																	
Dec. 16	@BAL	AL Inactive																	
Dec. 23	@DAL																		
Dec. 30	ATL			Injured Reserve															
TOTALS		59	43	16	1	0.0	0.0	0	1	0	0	0	2	0	1	34	0	0	0