

AMPA BAY BUCCANEERS **Buccaneers Media Website** LINKS: **Weekly Information Materials Credential Request Form**

12-5 DIVISIONAL ROUND - TAMPA BAY AT NEW ORLEANS 13-4



GAMEDAY INFORMATION

Sunday, January 17, 2021 Kickoff: 6:40 p.m. ET Location: Mercedes-Benz Superdome

Television Network: FOX Broadcast Crew: Joe Buck (PxP), Troy Aikman (Color), Erin Andrews and Tom Rinaldi (Reporters)



Buccaneers Radio Network: 98ROCK, Flagship Station Broadcast Crew: Gene Deckerhoff (PxP), Dave Moore (Color), T.J. Rives (Reporter) Spanish Radio (96.1 Caliente): Carlos Bohorquez (PxP), Martin Gramatica (Analyst)

ຊ

띮

8

잂

STEERING THE SHIP THAT PLAYOFF FEELING NO. NO. ALL-TIME PASSING YARDS LEADERS Regular Season + Playoffs Player (Team if Active) Yards 1. **Tom Brady (TB)** 90,973 2. **Drew Brees (NO)** 85.590 З. Peyton Manning 79,279 77,693 4 Brett Favre 2020-21 PLAYOFFS 5. Philip Rivers (IND) 66,096 PLAYOFF OUICK FACTS ALL-TIME PASSING TD LEADERS 31-23 This 2021 Divisional Round showdown Regular Season + Playoffs between the Buccaneers and Saints IAN. 9 Player (Team if Active) marks the first time Tampa Bay has TD faced a member of the NFC South in **Tom Brady (TB)** 656 **Drew Brees (NO)** 607 the postseason. 2 DIVISIONAL ROUND Pevton Manning З. 579 **Buccaneers All-Time Divisional Round** 4. **Brett Favre** 552 Record: 3-2 (.600) 5t. Aaron Rodgers (GB)/Dan Marino 452 28-10 45-20 HOME AWAY 31-17 <u>___</u> SEPT. 1 EP. 5 Ľ 2020 BUCCANEER 46-23 26-14 31-27 24-2 SCHEDULE





TOM BRADY

PLAYOFF PASSING TOUCHDOWN LEADERS	
Player (Team if Active)	TD
1. Tom Brady (TB)	75
2. Joe Montana	45
3. Brett Favre	44
4t. Peyton Manning	40
4t. Aaron Rodgers (GB)	40

ALL-TIME PASSING TD LEADERS

	Regular Season + Playoffs	
Pla	ayer (Team if Active)	TD
1.	Tom Brady (TB)	656
2.	Drew Brees (NO)	607
З.	Peyton Manning	579
4.	Brett Favre	552
5t.	Aaron Rodgers (GB)/Dan Marino	452

MUSI SEASONS WITH A PLAYOFF GAME		
Player (Team if Active)	Seasons	
1. Tom Brady (TB)	18	
2t. Jerry Rice	16	
2t. Adam Vinatieri	16	
4. Peyton Manning	15	
5. Gary Anderson	14	

FIRST QB IN NFL HISTORY WITH 75 POSTSEASON PASSING TOUCHDOWNS



THE MOST PLAYOFF WINS IN NFL HISTORY

ALL-TIME PLAYOFF WINS LEADERS

Pla	ayer (Career Seasons)	Wins
1.	Tom Brady (2000-Present)	31
2.	Adam Vinatieri (1996-2019)	21
З.	Stephen Gostkowski (2006-Present)	20
4.	Bill Romanowski (1988-2003)	18
5t.	Ted Hendricks (1969–83)	17
5t.	D.D. Lewis (1968-81)	17
5t.	Jerry Rice (1985-2004)	17
5t.	Charlie Waters (1970-81)	17

PLAYOFF PASSING YARDS LEADERS		
Pla	Player (Team if Active) Yards	
1.	Tom Brady (TB)	11,769
2.	Peyton Manning	7,339
З.	Brett Favre	5,855
4.	Joe Montana	5,772
5.	Ben Roethlisberger (PIT)	5,757
ALL-TIME PASSING YARDS LEADERS		

	Regular Season+ Playoffs	
Pla	ayer (Team if Active)	Yards
1.	Tom Brady (TB)	90,973
2.	Drew Brees (NO)	85,590
З.	Peyton Manning	79,279
4.	Brett Favre	77,693
5.	Philip Rivers (IND)	66,096

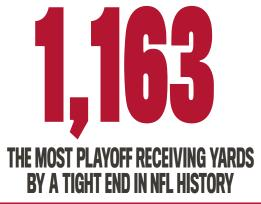
PLAYOFF GAMES PLAYED LEADERS

Pla	iyer (Career Seasons)	Games Played
1.	Tom Brady (2000-Present)	42
2.	Adam Vinatieri (1996-2019)	32
З.	Jerry Rice (1985-2004)	29
4.	Stephen Gostowski (2006-Present)	28
5t.	Peyton Manning (1998-2015)	27
5t.	D.D. Lewis (1968-81)	27

PLAYOFF GAMES PLAYED LEADERS AMONG CURRENT BUCCANEERS...

Player (Position)Playoff GPTom Brady (QB)42Rob Gronkowski (TE)17Antonio Brown (WR)11Ndamukong Suh (DT)7Ross Cockrell (CB)6Shaquil Barrett (OLB)5LeSean McCoy (RB)5Jason Pierre-Paul (OLB)5Ryan Succop (K)5





PLAYOFF RECEIVING YARDS BY A TE		
Pla	ayer	Yards
1.	Rob Gronkowski	1,163
2.	Dallas Clark	847
З.	Keith Jackson	834
4.	Shannon Sharpe	814
5.	Brent Jones	740

PLAYOFF RECEPTIONS BY A TE		
Player	Receptions	
1. Rob Gronkowski	81	
2. Dallas Clark	64	
3t. Shannon Sharpe	62	
3t. Jay Novacek	62	
5. Brent Jones	60	

PLAYOFF 100-YARD GAMES BY A TE	
Player (Team if Active)	Receptions
1t. Rob Gronkowski (TB)	4
1t. Vernon Davis	4
1t. Keith Jackson	4
4t. Travis Kelce (KC)	3
4t. Greg Olsen (SEA)	3
4t. Dallas Clark	3

ACTIVE PLAYOFF SACK LEADER	\sim
Player	Sacks
1. Frank Clark (KC)	8.0
2. Brooks Reed (TEN)	7.0
3. J.J. Watt (HOU)	6.0
4t. Cameron Jordan (NO)	5.5
4t. Kyle Van Noy (MIA)	5.5
4t. Aldon Smith (DAL)	5.5
7. Ndamukong Suh (TB)	5.0
8t. Everson Griffen (DET) 8t. Justin Houston (IND)	4.5 4.5
10t. Three Players Tied	4.5
	5.5
PLAYOFF 100-YARD GAMES LEAD	
PLAYOFF 100-YARD GAMES LEAD	DERS
PLAYOFF 100-YARD GAMES LEAD Player (Team if Active)	DERS Games 8 6
PLAYOFF 100-YARD GAMES LEAD Player (Team if Active) 1. Jerry Rice	DERS Games 8 6 6
PLAYOFF 100-YARD GAMES LEAD Player (Team if Active) 1. Jerry Rice 2t. Julian Edelman (NE)	DERS Games 8 6 6 5
PLAYOFF 100-YARD GAMES LEAD Player (Team if Active) 1. Jerry Rice 2t. Julian Edelman (NE) 2t. Michael Irvin	DERS Games 8 6 6 5
PLAYOFF 100-YARD GAMES LEAD Player (Team if Active) 1. Jerry Rice 2t. Julian Edelman (NE) 2t. Michael Irvin 4t. Antonio Brown (TB)	DERS Games 8 6 6 5
PLAYOFF 100-YARD GAMES LEAD Player (Team if Active) 1. Jerry Rice 2t. Julian Edelman (NE) 2t. Michael Irvin 4t. Antonio Brown (TB) 4t. Larry Fitzgerald (ARI)	DERS Games 8 6 6



ROB GRONKOWSKI

PLAYOFF RECEIVING TD BY A TE

Player	TD
1. Rob Gronkowski	12
2t. Dave Casper	7
2t. Vernon Davis	7
4t. Travis Kelce	6
4t. Keith Jackson	6
4t. Jay Novacek	6

PLAYOFF RECEIVING TOUCHDOWNS	
Player (Team if Active)	TD
1. Jerry Rice	22
2t. Rob Gronkowski (TB)	12
2t. John Stallworth	12
4t. Larry Fitzgerald (ARI)	10
4t. Randy Moss	10
4t. Hines Ward	10
4t. Fred Biletnikoff	10
4t. Antonio Freeman	10





	ACTIVE PLAYOFF RECEIVING	YARDS
Pla	ayer (Team)	Yards
1.	Rob Gronkowski (TB)	1,163
2.	Larry Fitzgerald (ARI)	942
3.	Antonio Brown (TB)	886
4.	Julio Jones (ATL)	834
5.	T.Y. Hilton (IND)	781

TAMPA BAY VS. NEW ORLEANS







MOST SINGLE GAME PASSING YARDS	5
---------------------------------------	---

Buccaneers Franchise Playoff History

Player (Opponent, Date)		Yards
1.	Tom Brady (at WAS, 1/9/21)	381
2.	Brad Johnson (at PHI, 1/19/03)	259
З.	Brad Johnson (vs. OAK, 1/2603)	215
4.	Jeff Garcia (vs. NYG, 1/6/08)	207
5.	Brad Johnson (at PHI, 1/12/02)	202

MOST SINGLE GAME RECEIVING YARDS

Buccaneers Franchise Playoff History

Player (Opponent, Date)		Yards
1.	Mike Evans (at WAS, 1/9/21)	119
2.	Keyshawn Johnson (at PHI, 12/31/00)	106
З.	Jimmie Giles (at DAL, 1/2/92)	98
4.	Keyshawn Johonson (vs. SF, 1/12/03)	85
5.	Cameron Brate (at WAS, 1/9/21)	80

MOST RECEIVING YARDS BY A TIGHT END

Buccaneers Franchise Playoff History

Baccarloor of randhistor hayon mistory			
ayer (Opponent, Date)	Yards		
Jimmie Giles (at DAL, 1/2/92)	98		
Cameron Brate (at WAS, 1/9/21)	80		
Dave Moore (at GB, 1/4/98)	54		
Jimmie Giles (vs. PHI, 12/29/79)	43		
Ken Dilger (vs. SF, 1/19/03)	41		
	Jimmie Giles (at DAL, 1/2/92) Cameron Brate (at WAS, 1/9/21) Dave Moore (at GB, 1/4/98) Jimmie Giles (vs. PHI, 12/29/79)		



MOST SINGLE GAME NET YARDS

Buccaneers Franchise Playoff History

Opponent, Date		Yards
1.	at WAS, 1/9/21	507
2.	vs. OAK, 1/26/03	365
З.	vs. SF, 1/12/03	329
4.	vs. PHI, 12/29/79	318
5.	vs. DET, 12/28/97	316

MOST SINGLE GAME NET PASSING YARDS

Buccaneers Franchise Playoff History

Opponent, Date		Yards
1.	at WAS, 1/9/21	365
2.	at PHI, 1/19/03	259
З.	vs. OAK, 1/26/03	215
4.	vs. SF, 1/12/03	208
5.	vs. NYG, 1/6/08	202

MOST SINGLE GAME POINTS SCORED

Buccaneers Franchise Playoff History

Opponent, Date	Yards
1. vs. OAK, 1/26/03	48
2t. at WAS, 1/9/21	31
2t. vs. SF, 1/12/03	31
4. at PHI, 1/19/03	27
5. vs. PHI, 12/29/79	24

MOST SINGLE GAME SCRIMMAGE YARDS

Buccaneers Franchise Playoff History

Pla	ayer (Opponent, Date)	Yards
1.	Ricky Bell (vs. PHI, 12/29/79)	142
2.	Leonard Fournette (at WAS, 1/9/21)	132
З.	Michael Pittman (vs. OAK, 1/26/03)	124
4.	Keyshawn Johnson (at PHI, 12/31/00)	106
5t.	Three Players Tied	98

MOST SINGLE GAME FIELD GOALS MADE

MOST SINGLE GAME TIELD GOALS MADE		
Buccaneers Franchise Playoff History		
Player (Opponent, Date) FGM		
Ryan Succop (at WAS, 1/9/21)	4	
Martin Gramatica (at PHI, 1/12/02)	3	
Martin Gramatica (vs. OAK, 1/26/03)	2	
Martin Gramatica (at PHI, 1/19/03)	2	
Martin Gramatica (at STL, 1/23/00)	2	
	Buccaneers Franchise Playoff History Ayer (Opponent, Date) Ryan Succop (at WAS, 1/9/21) Martin Gramatica (at PHI, 1/12/02) Martin Gramatica (vs. OAK, 1/26/03) Martin Gramatica (at PHI, 1/19/03)	

3t. Michael Husted (vs. DET, 12/28/97)



THE GREATEST OF ALL TIME

• Tom Brady finished his first season in Tampa Bay with 40 touchdown passes (the most ever by a player in his first season with a team) and 4,633 passing yards (the second-most ever by a player in his first season with a team). Over his last eight quarters of football, Brady has thrown



for 1,067 yards and 10 touchdowns with just one interception.

2020 PASSING TOUCHDOWN LEADERS

Player (Team)		Passing TD
1.	Aaron Rodgers (GB)	48
2t.	Tom Brady (TB)	40
2t.	Russell Wilson (SEA)	40
4.	Patrick Mahomes (KC)	38
5.	Josh Allen (BUF)	37

2020 PASSING YARDS LEADERS

Pla	ayer (Team)	Passing Yards
1.	DeShaun Watson (HOU)	4,823
2.	Patrick Mahomes (KC)	4,740
3.	Tom Brady (TB)	4,633
4.	Matt Ryan (ATL)	4,581
5.	Josh Allen (BUF)	4,544

GETTING RED ZONE RESULTS



• The Buccaneers offense scored a touchdown on 42-of-61 trips inside the red zone this season, while leading the NFL with a 95.1 scoring percentage (58-of-61) on red zone drives.

• The team has found success through the air in the red zone, recording 27 red zone passing touchdowns, tied for the second-most in the NFL this season.

RED ZONE SCORING PERCENTAGE

Те	am	RZ-Sc%	RZD	RZ TD
1.	Tampa Bay Buccaneers	95.1%	61	42
2.	Las Vegas Raiders	94.9%	59	32
З.	New Orleans Saints	92.6%	68	49
4.	Green Bay Packers	91.7%	60	48
5.	Kansas City Chiefs	91.5%	59	36

MOST RED ZONE TOUCHDOWNS

Team	TD
1. New Orleans Saints	49
2t. Green Bay Packers	48
2t. Tennessee Titans	48
4t. Tampa Bay Buccaneers	42
4t. Buffalo Bills	42
4t. Minnesota Vikings	42

A LEAGUE OF HIS OWN

• With 1,006 yards in 2020, Mike Evans became the first player in NFL history with 1,000-or-more receiving yards in each of his first seven NFL seasons, surpassing Randy Moss (first six seasons).



• Evans set a new franchise record with 13 receiving

touchdowns (fourth in the NFL) and is Tampa Bay's all-time leader in receptions, receiving yards and receiving touchdowns.

2020 RECEIVING TOUCHDOWN LEADERS

Player (Team)		TD
1.	Davante Adams (GB)	18
2.	Tyreek Hill (KC)	15
З.	Adam Thielen (MIN)	14
4.	Mike Evans (TB)	13
5.	Three Players Tied	11

LONGEST ACTIVE STREAKS - 1,000-YARD SEASONS

Player (Team)		Streak
1.	Mike Evans (TB)	7
2.	Travis Kelce (KC)	5
З.	DeAndre Hopkins (HOU)	4
4t.	Amari Cooper (DAL)	3
4t.	Stefon Diggs (BUF)	3

SOLID UP FRONT

SACKS ALLOWED PER PASS ATTEMPT

Team		Sacks Allowed %
1.	Pittsburgh Steelers	2.13
2.	Tampa Bay Buccaneers	3.51
З.	Indianapolis Colts	3.80
4.	Kansas City Chiefs	3.81
5.	Green Bay Packers	3.99



GAMES WITHOUT ALLOWING A SACK - 2020 SEASON

Team		Games
1.	Pittsburgh Steelers	6
2t.	Tampa Bay Buccaneers	5
2t.	Cleveland Browns	5
4t.	Denver Broncos	4
4t.	Green Bay Packers	4
4t.	Indianapolis Colts	4
4t.	Kansas City Chiefs	4
4t.	Las Vegas Raiders	4

DEFENSIVE NOTES

THE BUZZ AROUND BOWLES' DEFENSE



NO. 27 TO NO. 6

Buccaneers Defensive Coordinator Todd Bowles inherited the league's 27th-ranked defense. Over the past two seasons, Bowles has completely transformed Tampa Bay's defensive unit, finishing as the league's sixth-ranked defense in 2020.

TOTAL DEFENSE RANKINGS - 2020 SEASON

Tea	am	Yds/Game
1.	Los Angeles Rams	281.9
2.	Washington Football Team	304.6
З.	Pittsburgh Steelers	305.8
4.	New Orleans Saints	310.9
5.	San Francisco 49ers	314.4
6.	Tampa Bay Buccaneers	327.1
7.	Baltimore Ravens	329.8
8.	Indianapolis Colts	332.1
9.	Green Bay Packers	334.0
10.	Los Angeles Chargers	343.4

TALLY UP THE TAKEAWAYS



• The Buccaneers defense has been one of the best in the league in creating turnovers since **Todd Bowles** took over as defensive coordinator in 2019. From the start of last season, Tampa Bay ranks tied for fourth in takeaways and second in points off turnovers.

NFL TEAM TAKEAWAYS (2019-20)

Team		ТА
1.	Pittsburgh Steelers	65
2.	New England Patriots	58
З.	Seattle Seahawks	54
4t.	Tampa Bay Buccaneers	53
4t.	Minnesota Vikings	53

POINTS OFF TAKEAWAYS (2019-20)

Team		Points	
1.	Baltimore Ravens	234	
2.	Tampa Bay Buccaneers	231	
З.	Pittsburgh Steelers	219	
4.	Green Bay Packers	180	
5.	Seattle Seahawks	179	
_			

Team		Press/G
1.	Pittsburgh Steelers	12.3
2.	Tampa Bay Buccaneers	10.9
З.	Seattle Seahawks	10.6
4t.	Arizona Cardinals	9.9
4t.	New York Giants	9.9

TEAM SACK LEADERS - 2020 SEASON

Team		Sacks
1.	Pittsburgh Steelers	56.0
2.	Los Angeles Rams	53.0
З.	Philadelphia Eagles	49.0
4t.	Tampa Bay Buccaneers	48.0
4t.	Arizona Cardinals	48.0



THE BUCCANEERS DEFENSE ALSO FINISHED TIED FOR 2ND IN TFL (91) AND QBH (116).

ROUGHING UP THE RUN GAME



• In 2018, the Buccaneers ranked 20th in defensive rush average and 24th in rush yards allowed per game. Tampa Bay has now led the NFL in run defense in each of the past two seasons under Todd Bowles, becoming the first team to accomplish that feat since the Minnesota Vikings (2006-08).

NFL RUSHING YARDS PER ATTEMPT ALLOWED Since start of 2019 Season

Rank	Team	Opp. Rush Avg.
1.	Tampa Bay Buccaneers	3.43
2.	New York Jets	3.69
3.	Indianapolis Colts	3.90
4.	Los Angeles Rams	3.93
5.	New York Giants	3.99

NFL FEWEST RUSHING YARDS ALLOWED PER GAME Since start of 2019 Season

Rank	Team	Y/G
1.	Tampa Bay Buccaneeers	77.2
2.	New Orleans Saints	92.6
3.	Indianapolis Colts	94.2
4.	New York Jets	99.5
5.	Baltimore Ravens	101.1

TAMPA BAY VS. NEW ORLEANS

SECONDERVISED VS. NEW ORLEANS

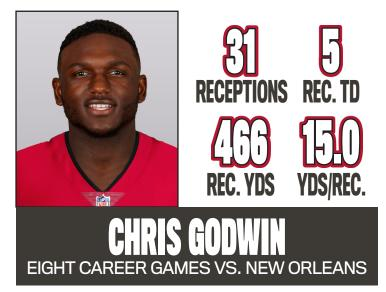
STANDOUT PERFORMERS



18 CAREER GAMES VS. NEW ORLEANS



MIKE EVANS 13 CAREER GAMES VS. NEW ORLEANS



BUCCA	NEERS		SAI	NTS
STAT	RANK		STAT	RANK
384.1	7th	TOTAL OFFENSE	376.4	12th
94.9	t-28th	RUSH OFFENSE	141.6	6th
298.5	4th	PASS OFFENSE	246.6	20th
327.1	6th	TOTAL DEFENSE	310.9	4th
80.6	1st	RUSH DEFENSE	93.9	4th
246.6	21st	PASS DEFENSE	217.0	5th
30.8	3rd	POINTS SCORED	30.1	5th
22.2	8th	POINTS ALLOWED	21.1	5th
48.0	t-4th	SACKS	45.0	8th
22.0	4th	SACKS ALLOWED	29.0	t-11th
+8	6th	TURNOVER MARGIN	+9	t-3rd

COMPARISO

2020 REGULAR SEASON

TEAM LEADERS

Ronald Jones II (978)	RUSHING YARDS	Alvin Kamara (932)
Ronald Jones II (7)	RUSHING TDS	Alvin Kamara (16) t-2nd in the NFL
Tom Brady (102.2) 9th in the NFL	PASSER RATING	Drew Brees (106.4) 6th in the NFL
Tom Brady (4,633) 3rd in the NFL	PASSING YARDS	Drew Brees (2,942)
Tom Brady (40) t-2nd in the NFL	PASSING TDS	Drew Brees (24)
Mike Evans (70)	RECEPTIONS	Alvin Kamara (83)
Mike Evans (1,006)	RECEIVING YARDS	Alvin Kamara (756)
Mike Evans (13) 4th in the NFL	RECEIVING TDS	Jared Cook (7)
Devin White (140) 5th in the NFL	TACKLES	Demario Davis (119)
Jason Pierre-Paul (9.5)	SACKS	Trey Hendrickson (13.5) t-2nd in the NFL
Carlton Davis III (4) t-7th in the NFL	INTERCEPTIONS	Three Players Tied (3)

TAMPA BAY VS. NEW ORLEANS

FIRST THINGS FIRST

Rob Gronkowski needs...

1 REC. TOUCHDOWN

to surpass John Stallworth (12 from 1985-2000) for the second-most postseason touchdown receptions in NFL history, trailing only Jerry Rice (22).

to surpass Vernon Davis (four) and set an

Rob Gronkowski needs...

A 100-YARD GAME

NFL postseason record for the most 100yard receiving performances by a tight end.

TOM BRADY

- Brady threw for 381 yards and two touchdowns at Washington. If he throws for at least 375 yards at New Orleans, it will mark only the second time in NFL history a player has had consecutive games with at least 375 passing yards in the same postseason – a feat Brady accomplished in the 2016 postseason (1/22/17 vs. Pittsburgh-2/5/17 vs. Atlanta).
- Brady's 381 passing yards are tied for the fourthmost in Buccaneers postseason history. He needs 64 more to pass Doug Williams (444) for third-most and 111 more to pass Shaun King for the second-most postseason passing yards in team history.
- Brady's two passing touchdowns are tied for the second-most in Buccaneers postseason history. He needs one more to surpass Doug Williams (two) for sole possession of second place and three more to tie Brad Johnson (five) for the most postseason passing touchdowns in team history.



ANTONIO BROWN

- Brown's one receiving touchdown is tied for the second-most in Buccaneers postseason history. He needs one more to tie Keenan McCardell (two) for the most receiving touchdowns in Buccaneers postseason history.
- Brown has five career 100-yard games in the postseason. He needs one more to tie Julian Edelman and Michael Irvin (six each) for the secondmost 100-yard receiving games in NFL postseason history.
- Brown has two career games with multiple touchdown receptions in the postseason, tied for the ninth-most such games in NFL history. He needs one more to tie for the second-most such games in NFL postseason history.
- Brown has 886 career postseason receiving yards, the third-most among active players. He needs 57 more to pass Larry Fitzgerald (942) for the second-most postseason receiving yards among active players.
- Including regular season and postseason, Brown has 12,632 career receiving yards, the 28th-most in NFL history. He needs 31 more to pass Derrick Mason (12,662 from 2007-2015) for the 27th-most receiving yards in NFL history (regular season and postseason combined).
- Including regular season and postseason,
 Brown has 84 career touchdown receptions,
 the 30th-most in NFL history. He needs one more
 to tie Harold Carmichael, Calvin Johnson and Tommy
 McDonald (85) for 27th-most and two more to tie
 Fred Biletnikoff and Irving Fryar (86) for 25th-most
 touchdown receptions in NFL history (regular season
 and postseason combined).



MIKE EVANS

Evans' **119 receiving yards** are the eighth-most in Buccaneers postseason history. He needs **two more** to pass Reidel Anthony (120) for seventh-most, **30 more** to pass Jimmie Giles (148) for sixth-most, **37 more** to pass Michael Pittman (155) for fifth-most, **43 more** to pass Mike Alstott (161) for fourth-most, **50 more** to pass Warrick Dunn (168) for third-most and **79 more** to pass Joe Jurevicius (197) for the second-most receiving yards in Buccaneers postseason history.

LEONARD FOURNETTE

- Fournette's one rushing touchdown is tied for the third-most in Buccaneers postseason history. He needs one more to tie Ricky Bell (two) for the second-most rushing touchdowns in Buccaneers postseason history.
- Fournette's 93 rushing yards are the sixth-most in Buccaneers postseason history. He needs 24 more to pass James Wilder (116) for fifth-most, 95 more to pass Michael Pittman (187) for fourth-most and 109 more to pass Ricky Bell (201) for third-most rushing yards in Buccaneers postseason history.



CHRIS GODWIN

Godwin's one receiving touchdown is tied for the second-most in Buccaneers postseason history.
 He needs one more to tie Keenan McCardell (two) for the most receiving touchdowns in Buccaneers postseason history.

SEAN MURPHY-BUNTING

Murphy-Bunting's **one interception** is tied for the seventh-most in Buccaneers postseason history. He needs **one more** to tie Ronde Barber, Derrick Brooks and Brian Kelly (two each) for the fourth-most interceptions in Buccaneers postseason history.



ROB GRONKOWSKI

- Gronkowski has 1,163 postseason receiving yards, ninth-most in NFL history. He needs five more to pass Fred Biletnikoff (1,167) for eighth-most, 19 more to pass Hines Ward (1,181) for seventh-most, 67 more to pass Andre Reed (1,229) for sixth-most and 92 more to pass Reggie Wayne (1,254) for the fifth-msot postseason receiving yards in NFL history.
- Gronkowski has four career 100-yard games in the postseason. He needs one more to surpass Vernon Davis (four) for the most such games by a tight end in NFL postseason history. With one more 100-yard receiving game, Gronkowski would tie Antonio Brown (active or current), Larry Fitzgerald, Andre Reed, John Stallworth and Hines Ward for the fourth-most 100-yard receiving games in NFL postseason history.
- Gronkowski has three career games with multiple touchdown receptions in the postseason, tied for the second-most such games in NFL history. He needs one more to have the second-most such games in NFL postseason history.
- Gronkowski has 98 receiving touchdowns (regular & postseason combined) and needs two more to tie Don Hutson (100) for the 11th-most receiving touchdowns in NFL history (regular season and postseason combined).

NDAMUKONG SUH

Suh has **5.0 career postseason sacks**. He needs **1.0 more** to tie J.J. Watt (6.0 each) for the third-most postseason sacks by an active player.

CONNECTIONS

COLLEGE CONNECTIONS

TB RB Leonard Fournette (2014-16) TB LB Devin White (2016-18)



NO OL Will Clapp (2014-17)



TB LB Jack Cichy (2013-16)

NO LB Zack Baun (2015-19) NO T Ryan Ramczyk (2015)

FORMER BUCCANEERS

- Saints QB Jameis Winston was drafted by the Buccaneers in 2015 and spent five seasons with the organization (2015–19).
- Saints LB Kwon Alexander (IR) was drafted by Tampa Bay in 2015 and spent four seasons with the Buccaneers (2015-18).
- Saints FS D.J. Swearinger played for the Buccaneers in 2015, appearing in seven games.
- Saints Director of Player Engagement Fred McAfee played for the Buccaneers in 1999, and Asst. Special Teams Coach Phil Galiano held the same role for Tampa from 2012-13.

FORMER SAINTS

- Buccaneers Head Coach Bruce Arians spent the 1996 season with New Orleans as the tight ends coach.
- Buccaneers QB Ryan Griffin spent the 2014 season with New Orleans as a backup quarterback.

HIGH SCHOOL CONNECTIONS

- Buccaneers CB Jamel Dean and Saints S C.J. Gardner-Johnson were teammates at Cocoa High School (Fla.).
- Buccaneers TE Cameron Brate and Saints Head Coach Sean Payton both played high school football at Naperville Central High School (III.).

FLORIDA TIES

- Saints LB Alex Anzalone played collegiately at the University of Florida.
- Saints S C.J. Gardner-Johnson is a Cocoa native and played collegiately at the University of Florida.
- Saints DE Trey Hendrickson is a native of Apopka and played collegiately at Florida Atlantic.
- Saints CB Janoris Jenkins is a Pahokee native.
- · Saints RB Tony Jones Jr. is a Bradenton native.
- Saints WR Tommylee Lewis is a West Palm Beach native.
- Saints OT Derrick Kelly is a native of Havana and played collegiately at Florida State.
- Saints RB Latavius Murray played collegiately at Central Florida.
- Saints CB Patrick Robinson is a Miami native and played collegiately at Florida State.
- Saints CB P.J. Williams is a Ocala native and played collegiately at Florida State.
- \cdot Saints QB Jameis Winston played collegiately at Florida State.

LOUISIANA TIES

- \cdot Buccaneers RB Leonard Fournette is a New Orleans native and played collegiately at LSU.
- Buccaneers QB Ryan Griffin played collegiately at Tulane.
- Buccaneers ILB Devin White is a native of Springhill and played collegiately at LSU.
- Buccaneers Specialist Coach Chris Boniol is a native of Alexandria and played collegiately at Louisiana Tech. Boniol also spent the 2015 season as Louisiana College's special teams coordinator and running backs coach.

FORMER NFL TEAMMATES

TB QB Tom Brady (2000-19) TB TE Rob Gronkowski (2010-18)

NO DT Malcom Brown (2015-18)

TB WR Antonio Brown (2010-18)

NO WR Emmanuel Sanders (2010-13)

TB NT Steve McLendon (2016-20)

NO LB Demario Davis (2012-15, 2017)

TB RB LeSean McCoy (2009-14)

NO S Malcolm Jenkins (2014-19)

TB S Andrew Adams (2016-17)

NO CB Janoris Jenkins (2016-18)

TB C Ryan Jensen (2014-17)



- NO T James Hurst (2014-19)
- Two key members of the Super Bowl winning 2015 Denver Broncos will reunite on Sunday, as Buccaneers OLB Shaquil Barrett (2015-18) squares off against Saints WR Emmanuel Sanders (2014-18). Barrett appeared in all 16 games and made six starts in his rookie campaign, making 50 tackles, while forcing four fumbles to go along with a pair of fumble recoveries. Sanders recorded 1,135 receiving yards and six receiving touchdowns.





CONNECTIONS

PLAYER/COACH CONNECTIONS

When Buccaneers Defensive Coordinator **Todd Bowles** (2015-18) was the head coach of the New York Jets, he helped Saints LB **Demario Davis** record the best season of his career during the 2017 campaign. Davis, who finished the season with career-best outputs in sacks (5.0), tackles (135), tackles for loss (13) and quarterback hits (15), also worked with a pair of current Buccaneer coaches who were on the defensive side of the ball in New York - **Mike Caldwell** and **Kacy Rodgers**. Davis led the New York defense in sacks, tackles and tackles for loss, while finishing with the second-most quarterback hits.

- Buccaneers T Tristan Wirfs played at lowa from 2016-18 when Saints Offensive Assistant Declan Doyle served in a similar role for the Hawkeyes.
- Buccaneers DT Ndamukong Suh played in Miami in 2015, when Saints Assistant Head Coach/Tight Ends Coach Dan Campbell was the tight ends coach and interim head coach.
- Saints WR **Michael Thomas** was on the Ohio State roster in 2013 when Buccaneers Head Strength & Conditioning Coach **Anthony Piroli** was a volunteer strength coach for the Buckeyes.





COACHING CONNECTIONS

- Saints Head Coach Sean Payton spent the 2003-05 seasons as the assistant head coach & quarterbacks coach in Dallas, while Buccaneers Defensive Coordinator Todd Bowles (2005-07) and Defensive Line Coach Kacy Rodgers (2003-07) were on the staff. Saints Assistant Head Coach/ Tight Ends Coach Dan Campbell also played in Dallas from 2003-05.
- Buccaneers Defensive Coordinator Todd Bowles and defensive line coach Kacy Rodgers coached alongside Saints Assistant Head Coach/ Tight Ends Coach Dan Campbell and Special Teams Coordinator Darren Rizzi with the Miami Dolphins from 2010-11. Rodgers and Rizzi were both on Miami's staff together from 2008-14.
- Buccaneers Quarterbacks Coach Clyde Christensen was on the Miami Dolphins staff when Saints Special Teams Coordinator Darren Rizzi coached in Miami from 2016-18. Saints Assistant Special Teams Coach Phil Galiano was a special teams intern for Miami in 2016.
- Saints Secondary Coach **Aaron Glenn** played for the New York Jets in 2000, when **Todd Bowles** was the defensive backs coach.
- Buccaneers Defensive Quality Control Coach Tim Atkins coached alongside Saints Secondary Coach Aaron Glen on the Cleveland Browns staff in 2014-15.
- **Chris Boniol** worked as the assistant special teams coach in Oakland in 2014, when Saints Defensive Coordinator **Dennis Allen** was the head coach.
- Buccaneers Cornerbacks Coach Kevin Ross and Saints Offensive Coordinator Pete Carmichael both coached for the San Diego Chargers in 2007-08.

HC BRUCE ARIANS

CAREER HIGHLIGHTS

- X Arians is a two-time Associated Press NFL Coach of the Year, earning the award in 2012 (Indianapolis Colts) and in 2014 (Arizona Cardinals).
- X He is the only coach in NFL history to earn the award multiple times in a three-year span with different teams and is one of only 12 coaches in NFL history to win the award multiple times.
- X Prior to his time with the Colts, Arians spent eight seasons with the Steelers, five as offensive coordinator (2007-11) and three as the wide receivers coach (2004-06). During his tenure as the offensive coordinator, the Steelers had a 55-25 record, tying Green Bay for the secondbest mark in the NFL during that span.
- X Pittsburgh won three AFC North Division titles, two AFC Championships and earned a victory in Super Bowl XLIII over the Cardinals. Arians was also part of the Steelers' Super Bowl XL win as the team's wide receivers coach.

ARIZONA CARDINALS

- X During his time in Arizona, Arians compiled a 49–30–1 regular season record (.619 winning percentage). The Cardinals' 49 wins during that span were the seventh-most in the NFL and the third-most in the NFC. Arians won 50 total games in Arizona (49 regular season, one postseason), finishing as the winningest coach in franchise history. His 49 regular season wins are also the most by any coach in Cardinals history.
- X In 2015, Arians led the Cardinals to a franchise record 13 wins, which also featured the team's first-ever postseason bye and second-ever appearance in the NFC Championship Game.
- X Under Arians, the Cardinals offense set several single-season team records, including points scored (489 in 2015), total touchdowns (59 in 2015), total net yards (6,533 in 2015) and first downs (373 in 2015).





COACHING CAPSULE

27th NFL Season (7th as Head Coach) BUCCANEERS HEAD COACH: 2nd Year REGULAR SEASON RECORD: 76-47-1 (.617)* INDIANAPOLIS COLTS: 9-3 (.750)* ARIZONA CARDINALS: 49-30-1 (.619) TAMPA BAY BUCCANEERS: 18-14 (.563) POSTSEASON RECORD: 2-2 (.500)

*Interim Head Coach



TAMPA BAY BUCCANEERS

- X Bruce Arians was named the 12th head coach in franchise history on January 8, 2019.
- X In his first season with the Buccaneers in 2019, Arians led Tampa Bay to a two-win improvement over the previous season, guiding the team to a 5-3 record over the last eight games to finish 7-9. The team's seven wins were its most since 2016. In addition, the Buccaneers 5-3 record on the road matched the third-best road mark in team history.
- X Under Arians' direction, Tampa Bay's offense set franchise records for both points scored (458) and touchdowns (54), while leading the league in passing offense at 302.8 yards per game and ranking third in the NFL in total offense at 397.9 yards per game. On the defensive side of the ball, the Buccaneers boasted the NFL's best run defense, limiting opponents to 1,181 rushing yards over 16 games (73.8 avg.), the lowest total allowed in a 16-game season in franchise history.

INDIANAPOLIS COLTS

- X Arians went to Arizona after spending the 2012 season with Indianapolis. Hired as the team's offensive coordinator, he also served as the team's interim head coach for 12 games while head coach Chuck Pagano was treated for leukemia. He led the Colts to a 9-3 record and was selected as the 2012 AP NFL Coach of the Year. Indianapolis' nine-win improvement (2-14 to 11-5) matched the third-largest singleseason turnaround in NFL history.
- X Arians helped the Colts' offense rank 10th in the NFL in yards (362.4 ypg) and seventh in passing yards (258.0 ypg). Rookie quarterback Andrew Luck - the first overall pick in the 2012 NFL Draft - made the Pro Bowl and set rookie records for passing yards (4,374) and 300-yard passing games (six). He also established the NFL singlegame rookie record for passing yards (433, 11/4 vs. Miami). Luck finished with the then-third-most passing touchdowns by a rookie in NFL history, with 23.

ASSISTANT COACHES

2020 TAMPA BAY BUCCANEERS COACHING STAFF



Assistant Head Coach/Run Game Coordinator **Harold**

• **Experience**: 16th Year NFL, 2nd Year Buccaneers • **Notes**: Ronald Jones II had four games with 100-ormore yards rushing this season, tying for the most such games in a single season since Doug Martin (4) in 2015. • **Gameday Location**: Sideline



Offensive Coordinator **Byron Leftwich**

• **Experience**: 4th Year NFL, 2nd Year Buccaneers • **Notes**: Tom Brady finished tied for second in the league with a franchise-record 40 passing touchdowns and third in the NFL with 4,633 passing yards. • **Gameday Location**: Sideline



Quarterbacks Coach Clyde Christensen

• **Experience**: 25th Year NFL, 2nd Year Buccaneers • **Notes**: Tom Brady's 40 passing touchdowns are the most by a player in his first season with a team, including rookies, surpassing Peyton Manning (37 in 2012 w/ DEN). • **Gameday Location**: Coaches Booth



Tight Ends Coach **Rick Christophel**

• Experience: 7th Year NFL, 2nd Year Buccaneers • Notes: Rob Gronkowski recorded his 29th-career 100yard receiving game in Week 12 vs. Kansas City, which rank as the second-most in NFL history by a tight end. • Gameday Location: Sideline



Wide Receivers Coach Kevin Garver

• Experience: 8th Year NFL, 2nd Year Buccaneers • Notes: WR Mike Evans finished fourth in the NFL with 13 receving touchdowns, setting a new team record for singleseason receiving touchdowns. • Gameday Location: Sideline



Offensive Line Coach **Joe Gilbert**

• **Experience**: 8th Year NFL, 2nd Year Buccaneers • **Notes**: The Buccaneers offensive line ranked second in the NFL, allowing sacks on just 3.5 percent of passing attempts.

· Gameday Location: Coaches Booth



Running Backs Coach Todd McNair

Experience: 5th Year NFL, 2nd Year Buccaneers
 Notes: Ronald Jones II rushed for 978 yards in 2020, setting a new career high for both single-season rushing yards and rushing touchdowns (seven).
 Gameday Location: Sideline



Assistant Coach **Tom Moore**

• **Experience**: 41st Year NFL, 2nd Year Buccaneers • **Notes**: Under Moore's guidance, three different quarterbacks have led the league in passing yards. • **Gameday Location**: Sideline



Offensive Assistant Antwaan Randle El

• **Experience**: 2nd Year NFL, 2nd Year Buccaneers • **Notes**: Wide receiver Chris Godwin ranks sixth in the NFL (min. 20 games played) averaging 83.6 receiving yards per game dating back to the start of the 2019 season. • **Gameday Location**: Sideline



Offensive Quality Control Coach John Van Dam • Experience: 2nd Year NFL, 2nd Year Buccaneers

• **Experience**: 2nd Year NFL, 2nd Year Buccaneers • **Notes**: The Buccaneers offense has scored on 58-of-61 red zone drives in 2020, which ranks as the best red zone scoring percentage in the NFL (95.1%). • **Gameday Location**: Coaches Booth







ASSISTANT COACH

2020 <u>TAMPA Bay</u> BUCCANEERS **COACHING STAFF**



Defensive Coordinator Todd Bowles Experience: 22nd Year NFL, 2nd Year Buccaneers Notes: Tampa Bay finished the 2020 regular season first in rush defense, tied for fourth in sacks, tied for fifth in takeaways and sixth in total defense. **Gameday Location: Sideline**



Defensive Quality Control Coach Tim Atkins • Experience: 11th Year NFL, 2nd Year Buccaneers • Notes: Devin White finished fifth in the NFL, with 140 tackles this season, in addition to his 9.0 sacks. Gameday Location: Coaches Booth



Inside Linebackers Coach Mike Caldwell Experience: 13th Year NFL, 2nd Year Buccaneers • Notes: Lavonte David and Devin White were two of just five players in the NFL this season with 100-or-more tackles and at least 10 tackles for loss. · Gameday Location: Sideline



Outside Linebackers Coach Larry Foote · Experience: 6th Year NFL, 2nd Year Buccaneers Notes: Shaquil Barrett (0.89) and Jason Pierre-Paul (0.69) rank sixth and 10th in the NFL in sacks per game since Foote arrived in 2019. **Gameday Location:** Sideline



Defensive/Special Teams Assistant Cody Grimm Experience: 2nd Year NFL, 2nd Year Buccaneers Notes: S Jordan Whitehead tied for second in the league among all defensive backs with a career-high nine tackles for loss in 2020. · Gameday Location: Sideline



Assistant Defensive Line Coach Lori Locust • Experience: 2nd Year NFL, 2nd Year Buccaneers • Notes: William Gholston had a career-high 18 quarterback hits in 2020, which were the eighth-most in the NFL by an interior defensive lineman this season. Gameday Location: Sideline



Safeties Coach Nick Rapone • Experience: 7th Year NFL, 2nd Year Buccaneers Notes: Five of the team's 14 interceptions came from

safeties this season. The five interceptions by safeties were the fifth-most in the NFL.

Gameday Location: Coaches Booth



Defensive Line Coach Kacy Rodgers

Experience: 14th Year NFL, 2nd Year Buccaneers • Notes: The Buccaneers defense ranked second in the NFL in guarterback pressures (184) and tied for second in auarterback hits (116). Gameday Location: Sideline



Cornerbacks Coach Kevin Ross

• Experience: 14th Year NFL, 2nd Year Buccaneers · Notes: CB Carlton Davis III tied for seventh in the NFL with four interceptions in 2020, while tying for second in the league in passes defensed (18).

· Gameday Location: Sideline

Special Teams Coordinator Keith Armstrong

• Experience: 27th Year NFL, 2nd Year Buccaneers · Notes: Punter and kickoff specialist Bradley Pinion led

Specialist Coach Chris Boniol

the NFL this season with 85 kickoff touchbacks. Last season, he set an NFL record with 88.

· Gameday Location: Sideline



• Experience: 7th Year NFL, 2nd Year Buccaneers • Notes: K Ryan Succop scored 136 points this season, setting a new Buccaneers franchise record for the most points scored by a player in a single season. **Gameday Location: Sideline**

Defensive/Special Teams Assistant Keith Tandy Experience: 1st Year NFL. 1st Year Buccaneers

Notes: In Week 3, Patrick O'Connor blocked and recovered a Denver punt - the team's first blocked punt since 12/17/15.

· Gameday Location: Coaches Booth









Since he was hired as head coach of the New Orleans Saints in 2006, Sean Payton has established himself as one of the most successful coaches in the NFL. Since coming to New Orleans, Payton has led the Saints to nine playoff berths, seven NFC South division titles and the franchise's first World Championship with a 31-17 win over the Indianapolis Colts in Super Bowl XLIV.

Entering the NFL Playoffs, Payton's 151 combined regular season and postseason wins in his NFL head coaching career rank 12th-most in NFL history. Payton holds

the club's top win total and winning percentage for a head coach.

SEAN PAYTON AT A GLANCE

- Payton has presided over the NFL's most prolific offense since his arrival, leading the league in net yards per game in 2006, 2008, 2009, 2011, 2014 and 2016 and finishing first in scoring in 2008 and 2009.
- Despite missing QB Drew Brees for five contests, the 2019 Saints won 13 games, including seven on the road, both for the second consecutive season and captured the NFC South division title for the third straight time.
- Payton was hired as the 14th head coach in Saints history on Jan. 18, 2006 after serving as a member of the Dallas Cowboys coaching staff from 2003-05 under 2013 Pro Football Hall of Fame inductee Bill Parcells. Prior to his final season with the Cowboys, Payton was promoted to assistant head coach/passing game coordinator and was responsible for the team's play-calling after serving as assistant head coach/quarterbacks from 2003-04.
- Payton went to Dallas following four years with the New York Giants (1999-2002), the last three as offensive coordinator after spending his first season as quarterbacks coach.
- Payton wrapped two coaching stints at San Diego State University (1988-89 and 1992-93) around a stop at Indiana State (1990-91). During his second stretch with the Aztecs, Payton was running backs coach, working with Heisman Trophy runner-up Marshall Faulk before becoming quarterbacks coach.
- Following the 1993 season, Payton moved to Miami (Ohio) (1994-95) where he was quarterbacks coach. He spent 1996 as quarterbacks coach at Illinois before entering the NFL with Philadelphia.
- Payton earned a bachelor's degree in communications at Eastern Illinois, where as a quarterback he had 10,665 passing yards, then the third-highest total in NCAA Division I-AA history. The three-time AP All-American selection had professional stints with Chicago of the Arena Football League, Ottawa of the Canadian Football League and the Chicago Bears in 1987. Payton was inducted into the Eastern Illinois Hall of Fame in September of 2000. He received an honorary doctorate from his alma mater in 2013.
- Payton was born Dec. 29, 1963 in San Mateo, Calif., and raised in Naperville, III., Payton has a daughter, Meghan and a son, Connor.

SEAN PAYTON COACHING CAPSULE

Coaching Years in NFL: 23rd year (14th as Head Coach) Saints Head Coach: 14th year Regular Season Record: 143-81-0 (.638) Postseason Record: 9-7 (.563)

NEW ORLEANS SAINTS ASSISTANT COACHES

Defensive Coordinator Assistant Head Coach/Tight Ends Offensive Coordinator Special Teams Coordinator Wide Receivers Offensive Assistant Assistant Special Teams Senior Defensive Assistant Secondary Linebackers Senior Offensive Assistant Quarterbacks Defensive Line Assistant Offensive Line/Run Game Assistant to the Head Coach/Offensive Assistant Offensive Line Running Backs Defensive Assistant	Dan Campbell Pete Carmichael Darren Rizzi Ronald Curry Declan Doyle Phil Galiano Peter Giunta Aaron Glenn Michael Hodges Curtis Johnson Joe Lombardi Ryan Nielsen Brendan Nugent Kevin Petry Cory Robinson Dan Roushar Joel Thomas Michael Wilhoite
Defensive Assistant Offensive Assistant	Michael Wilhoite D.J. Williams
Pass Rush Specialist	Brian Young



SAINTS HEAD COACH SEAN PAYTON AND BUCCANEERS TIGHT END CAMERON BRATE BOTH ATTENDED NAPERVILLE CENTRAL HIGH SCHOOL IN NAPERVILLE, ILLINOIS.





PWFA ALL-ROOKIE SELECTIONS DRAFTED BY LICHT FOR TAMPA BAY CURRENT PRO BOWL BUCCANEERS THAT WERE EITHER DRAFTED OR ACQUIRED BY LICHT

DEVELOPING THROUGH THE DRAFT

NOTABLE DRAFT SELECTIONS

Mike Evans	2014 (Round 1, No. 7 Overall)
Donovan Smith	
Ali Marpet	2015 (Round 2 , No. 61 Overall)
Chris Ġodwin	2017 (Round 3, No. 84 Overall)
Vita Vea	
Ronald Jones II	2018 (Round 2, No. 38 Overall)
Carlton Davis III	2018 (Round 2, No. 63 Overall)
Jordan Whitehead	2018 (Round 4, No. 117 Overall)
Devin White	2019 (Round 1, No. 5 Overall)
Sean Murphy-Bunting	
Jamel Dean.	
Scotty Miller	
Tristan Wirfs	
Antoine Winfield Jr	



MAKING THE MOST OF THE MARKET

NOTABLE FREE AGENT/TRADE ACQUISITIONS

Jason Pierre-Paul	2018 (Trade)
Ryan Jensen	
Shaquil Barrett	
Ndamukong Suh	
Tom Brady	
Rob Gronkowski	
LeSean McCoy	
Leonard Fournette	
Antonio Brown	



ZOZO ROOKIE CLASS

ROUND 1 - T TRISTAN WIRFS

Draft Selection Round 1, No. 13 Overall

College Career:	
Games Played	35
Games Started	
PFWA First Team All-America	2019
Rimington-Pace Offensive Lineman of the Year	2019
First Team All-Big Ten	2019

ROUND 2 - S ANTOINE WINFIELD JR.

Draft Selection Round 2, No. 45 Overall

College Career:

Tackles	
Interceptions	9
Unanimous All-America	2019
Big Ten Defensive Back of the Year	
First Team All-Big Ten	2019

V ROUND 3- RB KE'SHAWN VAUGHN

Draft Selection Round 3, No. 76 Overall

College Career:

Rushing Yards	3,296 (5.8 yards per carry)
Rushing Touchdowns	
100-Yard Rushing Perform	ances11
Receptions	
Receiving Yards	

ROUND 5 - WR TYLER JOHNSON

Draft Selection Round 5, No. 161 Overall









ZOZO ROOKIE CLASS

] 🚺 🚺 ROUND 6 - DL KHALIL DAVIS

Draft Selection Round 6, No. 194 Overall

	College Career:
Games Played	47
Tackles	
Tackles For Loss	
Sacks	
Third Team All-Big Ten	



🔊 UNDRAFTED - OLB CAM GILL

Signed	Mav 4.	2020
0.0.104		-0-0

	College Career:
Tackles	
Tackles For Loss	
Sacks	
Forced Fumbles	8
NEC Defensive Player of the Year	



ROUND 1, PICK 13 T Tristan Wirfs (Iowa) ROUND 2, PICK 45 S Antoine Winfield Jr. (Minnesota) ROUND 3, PICK 76 RB Ke'Shawn Vaughn (Vanderbilt)









Tristan Wirfs

GP: 17 Snaps: 1,073 Sacks Allowed: 1 QB Hits Allowed: 7 PFF Overall: 82.2 PFF Pass Block: 81.0 PFF Run Block: 75.8



Antoine Winfield Jr.

GP: 17 Tackles: 97 Passes Defensed: 6 QB Hits: 4 TFL: 3 Forced Fumbles: 2 Fumble Recoveries: 1 Interceptions: 1

ROSTER BREAKDOWN



BUCCANEERS WITH SB EXPERIENCE

. 36, 38, 39, 42, 46, 49,
51, 52, 53 (All with NE)
49, 52, 53 (All with NE)
53 (LAR)

PRO BOWL BUCCANEERS



Tom Brady	2010, 2011, 2012, 2013,
Shaquil Barrett Antonio Brown	
Lavonte David	2015, 2016, 2017, 2018
Mike Evans Chris Godwin	
Rob Gronkowski	
LeSean McCoy	
Jason Pierre-Paul Ndamukong Suh	

QUICK FACTS

Oldest	QB, Tom Brady , 43, Born 8/3/77
YoungestT	Tristan Wirfs , 21, Born 1/24/99
Tallest	OLB Anthony Nelson, 6'7
Shortest	S Antoine Winfield Jr., 5'9
Heaviest	T Donovan Smith, 338 lbs
Lightest	WR Scotty Miller , 174 lbs
Most Seasons as a Buccaneer	ILB Lavonte David , 9
Most NFL Seasons	QB Tom Brady , 21

FIRST ROUND PEDIGREE

Round (Pick)	Player
1(2)	Ndamukong Suh
1 (15)	Jason Pierre-Paul
1 (10)	Blaine Gabbert
1(7)	Mike Evans
1 (4)	Leonard Fournette
1 (19)	O.J. Howard*
1 (12)	Vita Vea*
1 (5)	Devin White
1 (13)	Tristan Wirfs

Team	Year
Detroit Lions	2010
New York Giants	2010
Jacksonville Jaguars	2011
Tampa Bay Buccaneers	2014
Jacksonville Jaguars	2017
Tampa Bay Buccaneers	2017
Tampa Bay Buccaneers	2018
Tampa Bay Buccaneers	2019
Tampa Bay Buccaneers	2020
*On Injured	Decembra

*On Injured Reserve

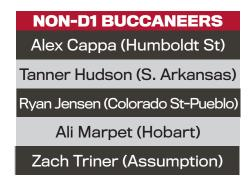


LSU: Fournette, Minter, White Nebraska: L. David, K. Davis, N. Suh Tied: Auburn, Central Michigan, Penn St., Minnesota, Pittsburgh, Iowa

		Bul Bill Iotta		
BY CONFERENCE				
B1G	Big Ten	11		
	SEC	11		
X	AAC	4		
<u> </u>	ACC	4		
	MAC	4		

	BY STATE	
	Pennsylvania	5
X	Florida	5
	Two States Tied	4

PA: R. Gronkowski, L. McCoy, A. Shipley, J. Watson, J. Whitehead FL: A. Brown, L. David, C. Davis, J. Dean, J. Pierre-Paul







NFC DEFENSIVE PLAYER OF THE WEEK - WEEK 3

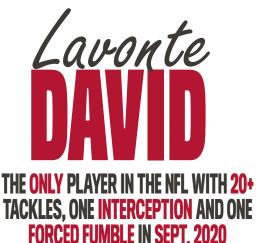






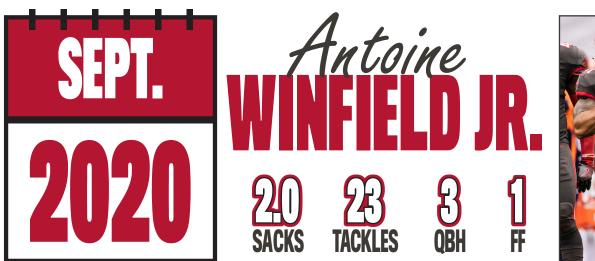
NFC DEFENSIVE PLAYER OF THE MONTH - SEPTEMBER







NFL DEFENSIVE ROOKIE OF THE MONTH - SEPTEMBER














NFC DEFENSIVE PLAYER OF THE WEEK - WEEK 7







NFC OFFENSIVE PLAYER OF THE MONTH - OCTOBER

IN THE MONTH OF OCTOBER








NFC SPECIAL TEAMS PLAYER OF THE WEEK - WEEK 8







FEDEX GROUND PLAYER OF THE WEEK - WEEK 10







NFC DEFENSIVE PLAYER OF THE WEEK - WEEK 15

ISH

YDS

DS

RUSH TD

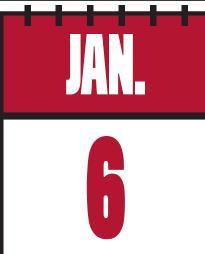









NFC SPECIAL TEAMS PLAYER OF THE WEEK - WEEK 17

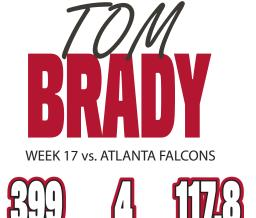






FEDEX AIR PLAYER OF THE WEEK - WEEK 17







PRO BOWL TEAM SELECTION 2021

PASS TD

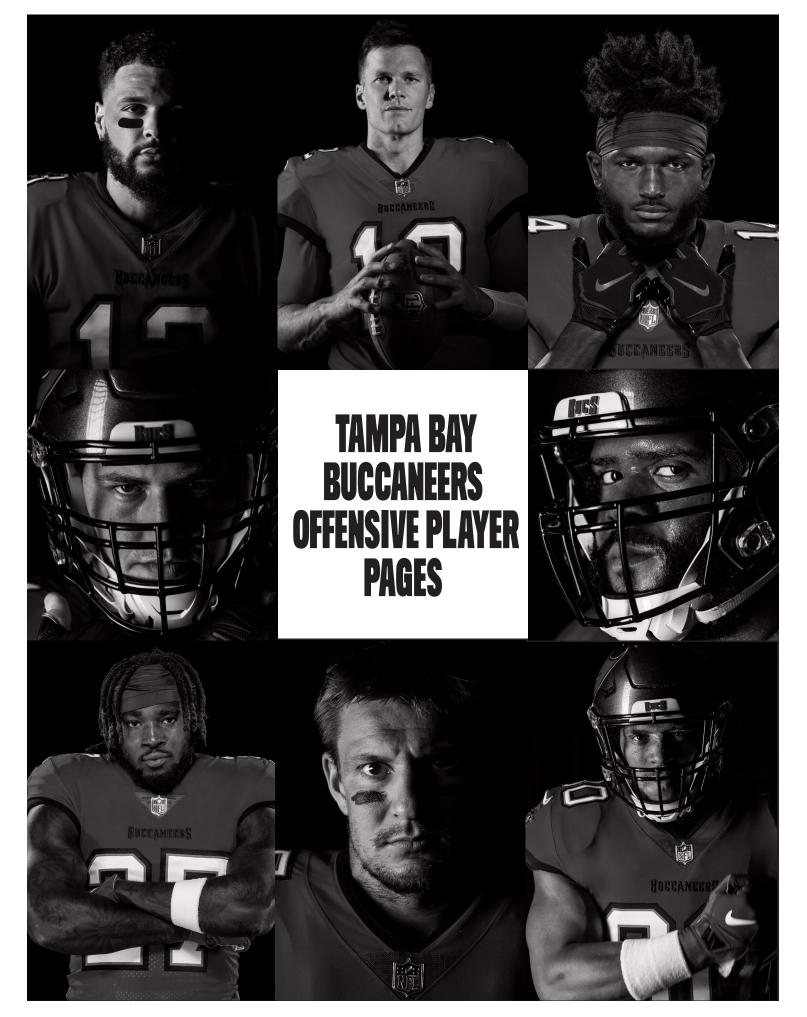












TWO DECADES OF DOMINANCE

BEST WIN % IN SUPER BOWL ERA

(Since 1966, Min. 50 Starts, Regular Season Only)

Quarterback (Team)	W	L	D	Win %
1. Tom Brady (NE/TB)	230	69	0	.769
2. Roger Staubach (DAL)	85	29	0	.746
3. Joe Montana (SF/KC)	117	47	0	.713

BEST WIN % AMONG ACTIVE QBs

(Min. 50 Starts, Regular Season Only)

Quarterback (Team)	W	L	D	Win %
1. Tom Brady (NE/TB)	230	69	0	.769
2. Russell Wilson (SEA)	98	45	1	.684
3. Ben Roethlisberger (PIT)	156	74	1	.677
4. Aaron Rodgers (GB)	126	63	1	.666
5. Jared Goff (LAR)	42	27	0	.609

CAREER WINS BY A STARTING QB

(Includes Postseason)

Quarterback (Team)	Total Wins	Reg.	Post
1. Tom Brady (NE/TB)	261	230	31
2. Peyton Manning (IND/DEN)	200	186	14
3. Brett Favre (ATL/GB/NYJ/MIN)	199	186	13
4. Drew Brees (SD/NO)	181	172	9
5. Ben Roethlisberger (PIT)	169	156	13

ALL-TIME CAREER WINS

Pla	ayer (Years)	Reg. Season Wins
1.	Tom Brady (2000-Present)	230
2.	Adam Vinatieri (1996-2019)	221
З.	George Blanda (1949-75)	209
4.	Gary Anderson (1982-2004)	201
5.	Jerry Rice (1985-2004)	194
MOST QB WINS AFTER TURNING 40		
Ouarterback (Team) Wins		

Qual tel buok (Teani)	
1. Tom Brady (NE/TB)	47
2. Drew Brees (NO)	17
3. Brett Favre (MIN)	13
4. Warren Moon (HOU/MIN/SEA/KC)	11
5. Vinny Testaverde (DAL/NYJ/NE/CAR)	8

GAME-WINNING DRIVES

(Regular Season, 4th Quarter + Overtime)		
Player (Current Team) Game-Winning Drive		
1. Peyton Manning (Retired)	54	
2. Drew Brees (NO)	53	
3. Tom Brady (TB)	48	
4. Dan Marino (Retired)	47	
5. Ben Roethlisberger (PIT)	44	

COMEBACK WINS (10+ POINT DEFICIT)

(Regular Season + Playoffs)		
Player (Current Team) Comeback Wins		
1. Tom Brady (TB)	37	
2. Drew Brees (NO)	27	
3. Peyton Manning (Retired)	26	
4t. Ben Roethlisberger (PIT)	20	
4t. Eli Manning (Retired)	20	



51.

ONLY PLAYER IN NFL HISTORY WITH SIX SUPER BOWL WINS

17 DIVISION TITLES (NFL RECORD)

31 PLAYER OF THE WEEK AWARDS (NFL RECORD)

11 PLAYER OF THE MONTH AWARDS (NFL RECORD)

TAMPA BAY VS. NEW ORLEANS

TOM BRADY



CAREER PASSING YARDS LEADERS

Player (Years)	Passing Yards
1. Drew Brees (2001-Present)	80,358
2. Tom Brady (2000-Present)	79,204
3. Peyton Manning (1998-2015)	71,940
4. Brett Favre (1991-2010)	71,838
5. Philip Rivers (2004-Present)	63,440
CAREER PASSING TD LEADERS	

Player (Years)	Passing TD
1. Tom Brady (2000-Present)	581
2. Drew Brees (2001-Present)	571
3. Peyton Manning (1998-2015)	539
4. Brett Favre (1991-2010)	508
5. Philip Rivers (2004-Present)	421

CAREER PASSING TD/INT RATIO

(Minimum 2,500 Career Passing Attempts)

Player (Current Team)	TD-INT Ratio
1. Aaron Rodgers (GB)	4.63
2. Russell Wilson (SEA)	3.30
3. Tom Brady (TB)	3.04
4. Derek Carr (LV)	2.39
5. Drew Brees (NO)	2.35

LOWEST CAREER INT. PERCENTAGE

(Minimum 2,500 Career Passing Attempts)

Player (Current Team)	INT %
1. Aaron Rodgers (GB)	1.4
2. Tom Brady (TB)	1.8
3. Derek Carr (LV)	1.9
4. Russell Wilson (SEA)	1.9
5. Sam Bradford (Retired)	2.1

CAREER GAMES WITH 3+ TD, 0 INT

Player (Current Team)	3+ TD, 0 INT Games
1. Tom Brady (TB)	62
2t. Drew Brees (NO)	56
2t. Aaron Rodgers (GB)	56
Peyton Manning (Retired)	51
5. Brett Favre (Retired)	36



DIFFERENT CAREER TOUCHDOWN TARGETS

CURRENT BUCS - TD TARGET L	EADERS
Rob Gronkowski	
Mike Evans	
Chris Godwin	7
Antonio Brown	5
Scotty Miller	3
Cameron Brate	2
O.J. Howard	2
Tyler Johnson	2
Ronald Jones II	
Ke'Shawn Vaughn	

SEASONS WITH 30 TD, 10-OR-LESS INT

Player (Current Team)	Total Seasons
1. Aaron Rodgers (GB)	7
2. Tom Brady (TB)	6
3t. Peyton Manning (Retired)	3
3t. Tony Romo (Retired)	3
3t. Russell Wilson (SEA)	3

CAREER 20-TOUCHDOWN SEASONS

Pla	ayer (Current Team)	Total Seasons
1.	Tom Brady (TB)	18
2.	Drew Brees (NO)	17
З.	Peyton Manning (Retired)	16
4t.	Philip Rivers (IND)	15
4t.	Brett Favre (Retired)	15

CAREER 4,000-YARD PASSING SEASONS

Pla	yer (Current Team)	Total Seasons
1.	Peyton Manning (Retired)	14
2t.	Tom Brady (TB)	12
2t.	Drew Brees (NO)	12
2t.	Philip Rivers (IND)	12
5.	Matt Ryan (ATL)	10
	CAREER 300-YARD PASSING GAMES	

Player (Current Team)		Total Games	
1.	Drew Brees (NO)	123	
2.	Tom Brady (TB)	99	
З.	Peyton Manning (Retired)	93	
4.	Philip Rivers (IND)	73	
5.	Matt Ryan (ATL)	69	

CAREER COMPLETIONS

Player (Current Team)		Completions
1.	Drew Brees (NO)	7,142
2.	Tom Brady (TB)	6,778
З.	Brett Favre (Retired)	6,300
4.	Peyton Manning (Retired)	6,125
5.	Philip Rivers (IND)	5,277

NFL PASSING LEADERS - 2020 SEASON

Player (Team)	Yards	TD
1. DeShaun Watson (HOU)	4,823	33
2. Patrick Mahomes (KC)	4,740	38
3. Tom Brady (TB)	4,633	40
4. Matt Ryan (ATL)	4,581	26
5. Josh Allen (BUF)	4,544	37

MIKE EVANS



THE ONLY RECEIVER IN NFL HISTORY WITH 1,000+ Receiving Yards in Each of His First Seven NFL Seasons, Surpassing Hall of Famer Randy Moss (6 Seasons)

MIKE EVANS | RANDY MOSS

	NFL RECEIVING TD LEADERS (2	014-20)
Pla	ayer (Current Team)	TD
1.	Antonio Brown (TB)	64
2.	Davante Adams (GB)	62
3.	Mike Evans (TB)	61
4.	DeAndre Hopkins (ARI)	58
5.	Odell Beckham Jr. (CLE)	51
ľ	NFL RECEIVING YDS LEADERS (2	2014-20)
Pla	ayer (Current Team)	Yards
1.	Julio Jones (ATL)	10,159

- I.	Julio Jones (ATL)	10,159
2.	DeAndre Hopkins (ARI)	9,207
3.	Mike Evans (TB)	8,266
4.	Antonio Brown (TB)	8,185
5.	Travis Kelce (KC)	7,881

CAREER YARDS/RECEPTION

(Active Players - min. 250 receptions)

Pla	ayer (Current Team)	Y/R
1.	DeSean Jackson (PHI)	17.4
2.	Mike Evans (TB)	15.5
З.	T.Y. Hilton (IND)	15.4
4.	Julio Jones (ATL)	15.2
5.	Rob Gronkowski (TB)	15.0





R	ECEIVING YDS - FIRST SEVEN SE	ASONS
Pla	ayer (Seasons)	<u>Yards</u>
1.	Torry Holt (STL, 1999-2005)	9,487
2.	Calvin Johnson (DET, 2007-13)	9,328
З.	Randy Moss (MIN, 1998-2004)	9,142
4.	Jerry Rice (SF, 1985–91)	9,072
5.	Julio Jones (ATL, 2011-17)	9,054
6.	Marvin Harrison (IND, 1996-2002)	8,800
7.	DeAndre Hopkins (HOU, 2013–19)	8,602
8.	Antonio Brown (PIT, 2010-16)	8,377
9.	Chad Johnson (CIN, 2001-07)	8,365
10.	Mike Evans (TB, 2014-Present)	8,266

100-YARD RECEIVING GAMES (2014-20)

Pla	ayer (Current Team)	Games
1.	Julio Jones (ATL)	46
2.	DeAndre Hopkins (ARI)	36
З.	Antonio Brown (TB)	35
4.	Mike Evans (TB)	28
5.	Odell Beckham Jr. (CLE)	26

175-YARD RECEIVING GAMES (2014-20)

Pla	ayer (Current Team)	Games
1.	Antonio Brown (TB)	7
2.	Mike Evans (TB)	6
З.	Julio Jones (ATL)	5
4t.	Amari Cooper (DAL)	4
4t.	A.J. Green (CIN)	4
4t.	T.Y. Hilton (IND)	4

MULTI-RECEIVING TD GAMES (2014-20)

Player (Current Team)	Games
1. Antonio Brown (TB)	16
2. Davante Adams (GB)	13
3t. Mike Evans (TB)	12
3t. Odell Beckham Jr. (CLE)	12
5t. Tyreek Hill (KC)/DeAndre Hopkins (HOU)	10

CLICK FOR INFORMATION ON THE EVANS FAMILY FOUNDATION





YOUNGEST RECEIVER IN NFL HISTORY TO 7,000 CAREER RECEIVING YARDS

BUCCANEERS FRANCHISE RECEPTIONS LEADER

BUCCANEERS FRANCHISE RECEIVING YARDS LEADER

BUCCANEERS FRANCHISE RECEIVING TOUCHDOWNS LEADER



2019 & 2020 TAMPA BAY BUCCANEERS WALTER PAYTON MAN OF THE YEAR



YOUNGEST TO 7,000 RECEIVING VARDS

Player (Current Team) Age at 7,000 Career Yards **Mike Evans (TB) 26 Years, 81 Days** Larry Fitzgerald (ARI) 26 Years, 111 Days

2. DeAndre Hopkins (ARI) З. Randy Moss (MIN)

4.

26 Years, 186 Days 26 Years, 220 Days

MOST RECEIVING YARDS - TEAM HISTORY

Player (Seasons)		Yards
1.	Mike Evans (2014-Present)	8,266
2.	Mark Carrier (1987–92)	5,018
З.	Kevin House (1980-86)	4,928
4.	Vincent Jackson (2012-16)	4,326
5.	Jimmie Giles (1978-86)	4,300

MOST RECEIVING TD - TEAM HISTORY

Player (Seasons)		TD
1.	Mike Evans (2014-Present)	61
2.	Jimmie Giles (1978–86)	34
З.	Kevin House (1980-86)	31
4.	Cameron Brate (2014-Present)	29
5.	Joey Galloway (2004-08)	28

MOST RECEPTIONS - TEAM HISTORY

Player (Seasons)		Receptions
1.	Mike Evans (2014-Present)	532
2.	James Wilder (1981-89)	430
З.	Mark Carrier (1987-92)	321
4.	Warrick Dunn (1997-2008)	306
5.	Mike Alstott (1996–2006)	305

MOST SINGLE-SEASON TOUCHDOWNS

(Team History)	
Player (Season)	Receiving TD
1. Mike Evans (2020)	13
2t. Mike Evans (2014)	12
2t. Mike Evans (2016)	12
4. Mike Williams (2010)	11
5. Joey Galloway (2005)	10

MOST SINGLE-SEASON RECEIVING YARDS

(Team History)	Rec. Yards
1. Mike Evans (2018)	1,524
2. Mark Carrier (1989)	1,422
3. Vincent Jackson (2012)	1,384
4. Chris Godwin (2019)	1,333
5. Mike Evans (2016)	1,321

MOST SINGLE-SEASON RECEPTIONS

(Team History)	
Player (Season)	Receptions
1. Keyshawn Johnson (2001)	106
2. Mike Evans (2016)	96
3t. Chris Godwin (2019)	86
3t. Mike Evans (2018)	86
3t. Mark Carrier (1989)	86



BEST OF THE BUNCH 2014 NFL RECEIVING CLASS



Sammy Watkins Round 1, Pick 4

86 GP 321 Receptions 4.665 Rec. Yards 33 Receiving TD 14 100-Yd Games



Mike Evans Round 1, Pick 7 106 GP 532 Receptions 8,266 Rec. Yards

61 Receiving TD 28 100-Yd Games



Odell Beckham Jr.

82 GP **487** Receptions 6.830 Rec. Yards 51 Receiving TD 26 100-Yd Games



E EVA

Brandin Cooks 103 GP 483 Receptions 6.880 Rec. Yards 40 Receiving TD 18 100-Yd Games



Davante Adams Round 1, Pick 12 Round 1, Pick 20 Round 2, Pick 53 Round 2, Pick 63

> 100 GP 546 Receptions 6.568 Rec. Yards 62 Receiving TD 23 100-Yd Games

Jarvis Landry

111 GP **636 Receptions** 7.028 Rec. Yards 35 Receiving TD 14 100-Yd Games









SINGLE GAME HEROICS

MOST SINGLE-GAME RECEIVING YARDS

(Team History)

Pla	ayer (Opponent, Date)	Rec. Yards
1.	Vincent Jackson (vs. NO, 10/21/12)	216
2.	Mark Carrier (at NO, 12/6/87)	212
3.	Mike Evans (at WAS, 11/16/14)	209
4.	Antoinio Bryant (at CAR, 12/8/08)	200
5.	Mike Evans (at TEN, 10/27/19)	198

MOST SINGLE-GAME TOUCHDOWNS

(Team History)

Player (Opponent, Date)	Receiving TD
1. Jimmie Giles (at MIA, 10/20/85)	4
2t. Breshad Perriman (at DET, 12/15/19)	3
2t. Mike Evans (vs. NYG, 9/22/19)	3
2t. Morris Owens (vs. MIA, 10/24/76)	3
5t. Many Players Tied	2



TAMPA BAY VS. NEW ORLEANS





BREAKOUT SEASON - 2019

MOST SINGLE-SEASON RECEIVING YARDS

Pla	(Team History)	Rec. Yards
1.	Mike Evans (2018)	1,524
2.	Mark Carrier (1989)	1,422
З.	Vincent Jackson (2012)	1,384
4.	Chris Godwin (2019)	1,333
5.	Mike Evans (2016)	1,321

MOST SINGLE-SEASON RECEPTIONS

(Team History)		
Player (Season) Rece	otions	
1. Keyshawn Johnson (2001)	106	
2. Mike Evans (2016)	96	
3t. Chris Godwin (2019)	86	
3t. Mike Evans (2018)	86	
3t. Mark Carrier (1989)	86	
RECEIVING YARDS - 2019 LEADERS	•	

Player (Current Team)	Rec. Yards
1. Michael Thomas (NO)	1,725
2. Julio Jones (ATL)	1,394
3. Chris Godwin (TB)	1,333
4. Travis Kelce (KC)	1,229
5. DeVante Parker (MIA)	1,202

CATCH PERCENTAGE - (2019-20)

(Wide Receivers - Min. 75 Receptions)

Pla	ayer (Current Team)	Catch %
1.	Michael Thomas (NO)	78.8%
2.	Tyler Lockett (SEA)	75.2%
3.	Chris Godwin (TB)	73.7%
4.	Stefon Diggs (BUF)	73.1%
5.	Cooper Kupp (LAR)	72.1%

CLICK FOR INFORMATION ON THE TEAM GODWIN FOUNDATION





RECEIVING YARDS/GAME - SINCE 2019

Pla	ayer (Current Team)	RY/G
1.	Michael Thomas (NO)	94.0
2.	Davante Adams (GB)	91.2
З.	Julio Jones (ATL)	90.2
4.	Stefon Diggs (BUF)	86.0
5.	Travis Kelce (KC)	85.3
6.	Chris Godwin (TB)	83.6
7.	DeAndre Hopkins (ARI)	83.0
8.	Calvin Ridley (ATL)	80.0
9.	Tyreek Hill (KC)	79.1
10.	D.J. Moore (CAR)	78.9



CHRIS GODWIN WAS THE 11TH RECEIVER Taken in the 2017 NFL DRAFT. Here's how he stacks up to his class...

CAREER RECEIVING YARDS

(2017 Wide Receiver Class)

Player (Current Team)		Receiving Yds
1.	JuJu Smith-Schuster (PIT)	3,726
2.	Cooper Kupp (LAR)	3,570
3.	Chris Godwin (TB)	3,540
4.	Kenny Golladay (DET)	3,068
5.	Corey Davis (TEN)	2,851

CAREER 100-YARD GAMES

(2017 Wide Receiver Class)

Player (Current Team)		100-Yard Games
1.	JuJu Smith-Schuster (PIT)	12
2t.	Chris Godwin (TB)	11
2t.	Cooper Kupp (LAR)	11
4.	Kenny Golladay (DET)	10
5.	Corey Davis (TEN)	7

3

ANTONIO BROWN



THE FOURTH-HIGHEST Receiving Yards Per Game Average in NFL History

THE SECOND-MOST Receptions per game in NFL History

	CAREER RECEIVING YARI	DS/GAME	
Pla	ayer (Current Team)	RY/G	
1.	Julio Jones (ATL)	95.5	
2.	Calvin Johnson (Retired)	86.1	
З.	Michael Thomas (NO)	85.0	
4.	Antonio Brown (TB)	84.5	
5.	Odell Beckham Jr. (CLE)	83.3	
	CAREER RECEPTIONS/	GAME	
Pla	ayer (Current Team)	R/G	
1.	Michael Thomas (NO)	7.3	
2.	Antonio Brown (TB)	6.4	
3.	Julio Jones (ATL)	6.3	
4.	Christian McCaffrey (CAR)	6.3	
5.	Keenan Allen (LAC)	6.2	
CAREER RECEPTIONS - ACTIVE PLAYERS			
	CAREER RECEPTIONS - ACTI	VE PLAYERS	
	CAREER RECEPTIONS - ACTI ayer (Current Team)	VE PLAYERS Receptions	
Pla 1.	ayer (Current Team) Larry Fitzgerald (ARI)	Receptions 1,432	
Pl a 1. 2.	ayer (Current Team) Larry Fitzgerald (ARI) Jason Witten (LV)	Receptions 1,432 1,228	
Pla 1. 2. 3.	ayer (Current Team) Larry Fitzgerald (ARI) Jason Witten (LV) Antonio Brown (TB)	Receptions 1,432 1,228 886	
Pla 1. 2. 3. 4.	ayer (Current Team) Larry Fitzgerald (ARI) Jason Witten (LV) Antonio Brown (TB) Julio Jones (ATL)	Receptions 1,432 1,228 886 848	
Pl <i>i</i> 1. 2. 3. 4. 5.	ayer (Current Team) Larry Fitzgerald (ARI) Jason Witten (LV) Antonio Brown (TB) Julio Jones (ATL) DeAndre Hopkins (ARI)	Receptions 1,432 1,228 886 848 747	
Pl <i>i</i> 1. 2. 3. 4. 5.	ayer (Current Team) Larry Fitzgerald (ARI) Jason Witten (LV) Antonio Brown (TB) Julio Jones (ATL)	Receptions 1,432 1,228 886 848 747	
Pl <i>i</i> 1. 2. 3. 4. 5.	ayer (Current Team) Larry Fitzgerald (ARI) Jason Witten (LV) Antonio Brown (TB) Julio Jones (ATL) DeAndre Hopkins (ARI)	Receptions 1,432 1,228 886 848 747	
Pl <i>i</i> 1. 2. 3. 4. 5. 2 4. 5. 2 1 .	ayer (Current Team) Larry Fitzgerald (ARI) Jason Witten (LV) Antonio Brown (TB) Julio Jones (ATL) DeAndre Hopkins (ARI) AREER RECEIVING YDS - ACT ayer (Current Team) Larry Fitzgerald (ARI)	Receptions 1,432 1,228 886 848 747 IVE PLAYERS Yards 17,492	
Pl ⁱ 1. 2. 3. 4. 5. Pl ⁱ 1. 2.	Ayer (Current Team) Larry Fitzgerald (ARI) Jason Witten (LV) Antonio Brown (TB) Julio Jones (ATL) DeAndre Hopkins (ARI) AREER RECEIVING YDS - ACT Ayer (Current Team) Larry Fitzgerald (ARI) Jason Witten (LV)	Receptions 1,432 1,228 886 848 747 IVE PLAYERS Yards 17,492 13,046	
Pl ⁱ 1. 2. 3. 4. 5. Pl ⁱ 1. 2. 3.	Ayer (Current Team) Larry Fitzgerald (ARI) Jason Witten (LV) Antonio Brown (TB) Julio Jones (ATL) DeAndre Hopkins (ARI) AREER RECEIVING YDS - ACT Ayer (Current Team) Larry Fitzgerald (ARI) Jason Witten (LV) Julio Jones (ATL)	Receptions 1,432 1,228 886 848 747 IVE PLAYERS Yards 17,492 13,046 12,896	
Pla 1. 2. 3. 4. 5. Pla 1. 2. 3. 4.	Aver (Current Team) Larry Fitzgerald (ARI) Jason Witten (LV) Antonio Brown (TB) Julio Jones (ATL) DeAndre Hopkins (ARI) AREER RECEIVING YDS - ACT Aver (Current Team) Larry Fitzgerald (ARI) Jason Witten (LV) Julio Jones (ATL) Antonio Brown (TB)	Receptions 1,432 1,228 886 848 747 TVE PLAYERS Yards 17,492 13,046 12,896 11,746	
Pl ⁱ 1. 2. 3. 4. 5. Pl ⁱ 1. 2. 3.	Ayer (Current Team) Larry Fitzgerald (ARI) Jason Witten (LV) Antonio Brown (TB) Julio Jones (ATL) DeAndre Hopkins (ARI) AREER RECEIVING YDS - ACT Ayer (Current Team) Larry Fitzgerald (ARI) Jason Witten (LV) Julio Jones (ATL)	Receptions 1,432 1,228 886 848 747 IVE PLAYERS Yards 17,492 13,046 12,896	

CAREER RECEIVING TD - ACTIVE PLAYERS

Player (Current Team)		Receiving TD
1.	Larry Fitzgerald (ARI)	121
2.	Rob Gronkowski (TB)	86
З.	Jimmy Graham (CHI)	82
4.	Antonio Brown (TB)	79
5.	Dez Bryant (BAL)	75



CAREER 100-CATCH SEASONS

Player Sea		Seasons
1t.	Antonio Brown	4
1t.	Marvin Harrison	4
1t.	Brandon Marshall	4
4t.	Keenan Allen	3
4t.	Jerry Rice	3
100-YARD RECEIVING GAMES - SINCE 2010		

Player (Current Team)	Games
1. Julio Jones (ATL)	58
2. Antonio Brown (TB)	43
3t. Calvin Johnson (Retired)	37
3t. DeAndre Hopkins (ARI)	37
5. Brandon Marshall (Retired)	36

150-YARD RECEIVING GAMES - SINCE 2010

Pla	ayer (Current Team)	Games
1.	Julio Jones (ATL)	16
2.	Antonio Brown (TB)	14
З.	Calvin Johnson (Retired)	13
4.	T.Y. Hilton (IND)	12
5t.	Mike Evans (TB)	10
5t.	A.J. Green (CIN)	10

MULTI-TOUCHDOWN GAMES - SINCE 2010

Player (Current Team)	Games
1. Antonio Brown (TB)	18
2t. Rob Gronkowski (TB)	17
2t. Jimmy Graham (CHI)	17
4t. Dez Bryant (BAL)	15
4t. Calvin Johnson (Retired)	15
4t. Jordy Nelson (Retired)	15









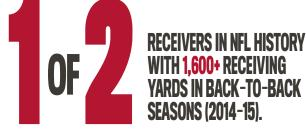


GAMES WITH 5+ REC. & 50+ YDS - SINCE 2010

Player (Current Team)	Games
1t. Antonio Brown (TB)	96
1t. Julio Jones (ATL)	96
3. Larry Fitzgerald (ARI)	87
4. DeAndre Hopkins (ARI)	80
5. Demaryius Thomas (Free Agent)	78

GAMES WITH 10+ RECEPTIONS - SINCE 2010

Player (Current Team)	Games
1. Antonio Brown (TB)	22
2. Julio Jones (ATL)	19
3. Michael Thomas (NO)	18
4. Davante Adams (GB)	14
5t. Keenan Allen (LAC)	13
5t. Calvin Johnson (Retired)	13



ANTONIO BROWN | CALVIN JOHNSON

FIRST DOWN RECEPTIONS - SINCE 2010

Player (Current Team)	Receptions
1. Julio Jones (ATL)	608
2. Antonio Brown (TB)	576
3. Larry Fitzgerald (ARI)	546
4. DeAndre Hopkins (HOU)	527
5. limmy Graham (CHI)	463

20+ YARD RECEPTIONS - SINCE 2010

Player (Current Team)	Rec. 20+
1. Julio Jones (ATL)	209
2. Antonio Brown (TB)	169
3t. Rob Gronkowski (TB)	145
3t. T.Y. Hilton (IMD)	145
5. DeSean Jackson (PHI)	143

YARDS AFTER CATCH - SINCE 2010

Player (Current Team)		YAC
1.	Antonio Brown (TB)	4,267
2.	Golden Tate (NYG)	4,245
З.	Julio Jones (ATL)	4,217
4.	LeSean McCoy (TB)	4,012
5.	Darren Sproles (Retired)	3,781



ALL-TIME RECEIVING YARDS LEADERS NFL HISTORY

15. Henry Ellard	13,777
16. Torry Holt	13,382
17. Andre Reed	
18. Steve Largent	13,089
19. Jason Witten	13,046
20. Julio Jones	12,896
21. Irving Fryar	
22. Art Monk	
23. Brandon Marshall	
24. Jimmy Smith	
25. Hines Ward	12,083
26. Charlie Joiner	12,069
27. Derrick Mason	
28. Michael Irvin	11,904
29. Antonio Gates	
30. Antonio Brown	11,746
31. Calvin Johnson	
32. Mushin Muhammad	11,438
33. Rod Smith	11,389
34. Keenan McCardell	
35. Chad Johnson	





MOST IN THE NFL SINCE ENTERING THE LEAGUE IN 2010

CAREER RECEIVING YARDS/GAME

(NFL History - Tight Ends - min. 75 GP)

Pla	ayer (Current Team)	YPG
1.	Travis Kelce (KC)	71.0
2.	Rob Gronkowski (TB)	64.8
З.	Kellen Winslow (Retired)	61.8
4.	Tony Gonzalez (Retired)	56.0
5.	Zach Ertz (PHI)	51.9

YARDS AFTER CATCH/RECEPTION BY A TE

(NFL History - Tight Ends - min. 200 Receptions)

Player (Current Team)	YAC/R
1. George Kittle (SF)	7.72
2. Brent Celek (Retired)	6.30
3. Travis Kelce (KC)	5.89
4. Rob Gronkowski (TB)	5.88
5. Alge Crumpler (Retired)	5.83

FASTEST TIGHT END IN LEAGUE HISTORY TO ...

- 7,500 RECEIVING YARDS (108 GAMES)* THED WITH TRAVIS KELCE - 75 RECEIVING TOUCHDOWNS (98 GAMES)





BACK LIKE HE NEVER LEFT

RECEIVING TD SINCE 2010		
Player (Current Team) Receiving T		
1.	Rob Gronkowski (TB)	86
2.	Jimmy Graham (CHI)	82
З.	Antonio Brown (TB)	79
4.	Dez Bryant (BAL)	75
5.	Jordy Nelson (Retired)	68
TD FROM SCRIMMAGE SINCE 2010		
Player (Current Team) T		

Pla	ayer (Current Team)	TD
1.	Rob Gronkowski (TB)	87
2.	LeSean McCoy (TB)	85
З.	Adrian Peterson (DET)	83
4.	Jimmy Graham (CHI)	82
5t.	Antonio Brown (TB)	79
5t.	Todd Gurley II (ATL)	79

RECEIVING YARDS BY A TE SINCE 2010

Player (Current Team)		Yards
1.	Rob Gronkowski (TB)	8,484
2.	Jimmy Graham (CHI)	8,339
З.	Travis Kelce (KC)	7,881
4.	Greg Olsen (SEA)	7,106
5.	Jason Witten (LV)	7,081

RECEPTIONS 20+ YDS BY A TE SINCE 2010

Player (Current Team)		20+ Yd-Rec.
1.	Rob Gronkowski (TB)	145
2.	Travis Kelce (KC)	112
З.	Jimmy Graham (CHI)	107
4.	Jared Cook (NO)	100
5.	Vernon Davis (Retired)	96

Y	ARDS AFTER CATCH BY A TE SINCE	2010
Pla	ayer (Current Team)	Yards
1.	Travis Kelce (KC)	3,604
2.	Rob Gronkowski (TB)	3,326
З.	Jimmy Graham (CHI)	3,050
4.	Jason Witten (LV)	2,411
5.	Jared Cook (NO)	2,401

ROB GRONKO **A TICKET TO CANTON**







CAREER RECEIVING ID BY A IE		
	(NFL History)	
Pla	ayer (Current Team)	TD
1.	Antonio Gates (Retired)	116
2.	Tony Gonzalez (Retired)	111
3.	Rob Gronkowski (TB)	86
4.	Jimmy Graham (CHI)	82
5.	Jason Witten (LV)	74
	CAREER 100-YARD GAMES	S BY A TE
	CAREER 100-YARD GAMES (NFL History)	S BY A TE
Pla		S BY A TE Games
Pla 1.	(NFL History)	
Pla 1. 2.	(NFL History) ayer (Current Team)	Games
1. 2.	(NFL History) ayer (Current Team) Tony Gonzalez (Retired)	Games 31
1. 2. 3.	(NFL History) ayer (Current Team) Tony Gonzalez (Retired) Rob Gronkowski (TB)	Games 31 29
1. 2. 3.	(NFL History) ayer (Current Team) Tony Gonzalez (Retired) Rob Gronkowski (TB) Travis Kelce (KC) Kellen Winslow (Retired)	Games 31 29 25

DEOEN/INO TO

CAREER MULTI-TOUCHDOWN GAMES

(NFL History - Tight Ends)

Player (Current Team)	Games
1. Antonio Gates (Retired)	21
Tony Gonzalez (Retired)	18
3t. Rob Gronkowski (TB)	17
3t. Jimmy Graham (CHI)	17
5. Five Players Tied	9



TONY GONZALEZ | ROB GRONKOWSKI **TRAVIS KELCE | JASON WITTEN**

ALL-TIME RECEIVING YARDS LEADERS **TIGHT ENDS - NFL HISTORY**

 Tony Gonzalez Jason Witten Antonio Gates Shannon Sharpe Greg Olsen	
7. Jimmy Graham8. Ozzie Newsome9. Jackie Smith	
10. Travis Kelce	/,001

PLAYOFF RECEPTIONS BY A TE

(NFL History)

Player		Receptions
1.	Rob Gronkowski	81
2.	Dallas Clark	64
Зt.	Shannon Sharpe	62
Зt.	Jay Novacek	62
5.	Brent Jones	60

PLAYOFF RECEIVING YARDS BY A TE (NFL History)

Player		Yards
1.	Rob Gronkowski	1,163
2.	Dallas Clark	847
З.	Keith Jackson	834
4.	Shannon Sharpe	814
5.	Brent Jones	740

PLAYOFF RECEIVING TD BY A TE

(NFL History)

Player		TD
1.	Rob Gronkowski	12
2t.	Dave Casper	7
2t.	Vernon Davis	7
4t.	Travis Kelce	6
4t.	Keith Jackson	6
4t.	Jay Novacek	6

CAMERON BRATE



	MOST RECEIVING TD - TEAM HISTOR	Y
Pla	ayer (Years)	TD
1.	WR Mike Evans (2014-Present)	61
2.	TE Jimmie Giles (1978-86)	34
З.	WR Kevin House (1980-86)	31
4.	TE Cameron Brate (2014-Present)	29
5.	WR Joey Galloway (2004–08)	28

RECEPTIONS BY A TE - TEAM HISTORY

Player (Years)		Receptions
1.	Jimmie Giles (1978-86)	279
2.	Cameron Brate (2014-Present)	223
З.	Kellen Winslow (2009–11)	218
4.	Ron Hall (1987-93)	209
5.	Dave Moore (1992-2001, 2005-06)	184

2016-20 NFL TE TD RECEPTION LEADERS Player (Current Team) TD Travis Kelce (KC) 38 1. 2. Jimmy Graham (CHI) 29 3. Zach Ertz (PHI) 27 4t. Cameron Brate (TB) 26 4t. Kyle Rudolph (MIN) 26 4t. Eric Ebron (PIT) 26





TD RECEPTIONS BY UNDRAFTED TE

(NFL History)

Player (Seasons)		TD
1.	Antonio Gates (2003-18)	116
2.	Paul Coffman (1978-1988)	42
З.	Marcus Pollard (1995–2008)	40
4.	Willie Frazier (1964-75)	36
5.	Cameron Brate (2014-19)	29



MOST SINGLE-SEASON TD BY A TE

(Team History)

Player (Season)	TD
1t. Cameron Brate (2016)	8
1t. Jimmie Giles (1985)	8
3t. Rob Gronkowski (2020)	7
3t. Jimmie Giles (1979)	7
4t. Cameron Brate (2018)	6
4t. Cameron Brate (2017)	6
4t. Jimmie Giles (1981)	6

MOST SINGLE-GAME REC. BY A TE

(Team History)

Player (Date)	<u>Receptions</u>
1t. Cameron Brate (11/17/19 vs. NO)	10
1t. Jackie Harris (11/26/95 at GB)	10
3t. Kellen Winslow (11/20/11 at GB)	9
3t. Kellen Winslow (10/11/09 at PHI)	9
5. Eight Players Tied	8

ROJO FINDING HIS MOJO



RUSH YARDS AFTER CONTACT - 2020				
Player (Current Team) RYAC				
1. Derrick Henry (TEN)	972			
2. Dalvin Cook (MIN)	756			
3. James Robinson (JAC)	615			
4. Aaron Jones (GB)	592			
5. David Montgomery (CHI)	590			
6. Ronald Jones II (TB)	584			
7. Josh Jacobs (LV)	540			
8. Nick Chubb (CLE)	511			
9. Ezekiel Elliott (DAL)	493			
10. Jonathan Taylor (IND)	482			

RUSH YARDS PER ATTEMPT - 2020

(Min. 150 Rushing Attempts)

Pla	ayer (Current Team)	Rush Avg.
1.	Nick Chubb (CLE)	5.62
2.	Aaron Jones (GB)	5.49
З.	Derrick Henry (TEN)	5.36
4.	Miles Sanders (PHI)	5.29
5.	Ronald Jones II (TB)	5.09



RUSHING YARDS PER GAME LEADERS 2020 SEASON

RONALD JONES I

(Min. Eight Games Played)

Player (Team)		RY/G
1.	Derrick Henry (TEN)	126.7
2.	Dalvin Cook (MIN)	111.2
З.	Nick Chubb (CLE)	88.9
4.	Aaron Jones (GB)	78.9
5.	Jonathan Taylor (IND)	77.9
6.	James Robinson (JAC)	76.4
7.	Miles Sanders (PHI)	72.3
8.	David Montgomery (CHI)	71.3
9.	Josh Jacobs (LV)	71.0
10.	Ronald Jones II (TB)	69.9



100-YARD RUSHING GAMES - 2020

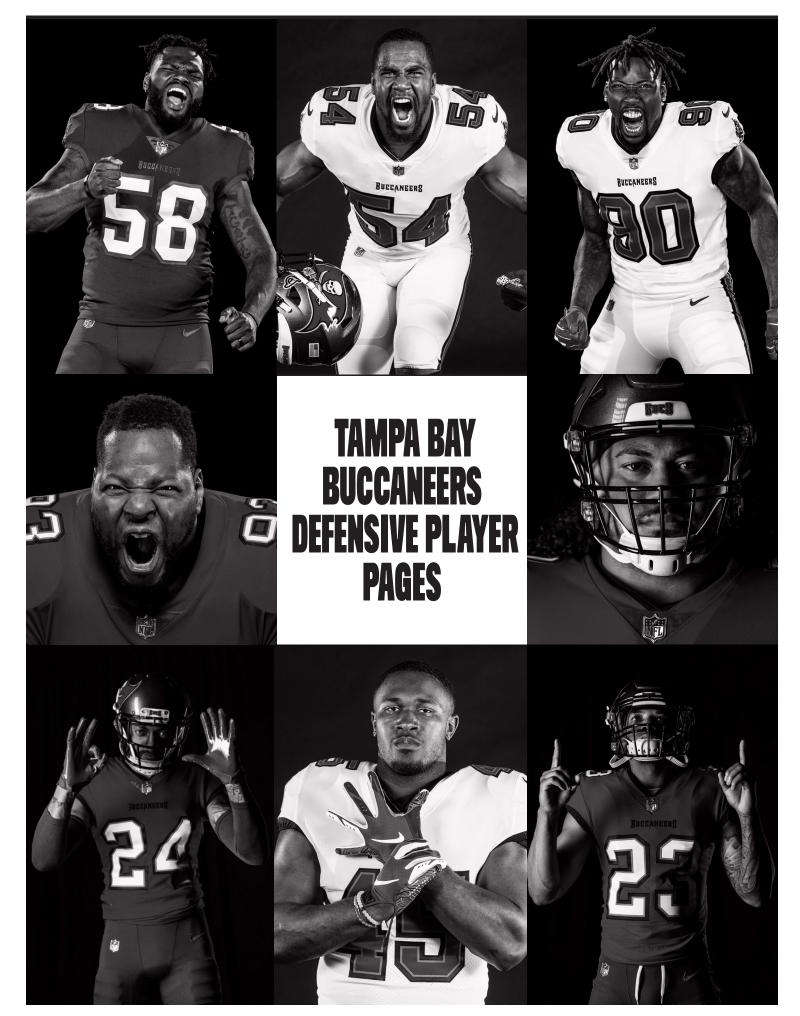
Pla	iyer (Current Team)	Games
1.	Derrick Henry (TEN)	10
2.	Dalvin Cook (MIN)	8
З.	Nick Chubb (CLE)	6
4t.	Ronald Jones II (TB)	4
4t.	James Robinson (JAC)	4

TB SINGLE-GAME RUSH YARDS LEADERS

Pla	iyer (Date, Opponent)	Yards
1.	Doug Martin (11/4/12 @ OAK)	251
2.	Doug Martin (11/22/15 @ PHI)	235
З.	James Wilder (11/6/83 @ MIN)	219
4.	Warrick Dunn (12/3/00 vs. DAL)	210
5t.	Ronald Jones II (11/15/20 vs. CAR)	192
5t.	Errict Rhett (12/4/94 vs. WAS)	192

2018 RB CLASS - YARDS LEADERS

Player (Current Team)		Yards
1.	Nick Chubb (CLE)	3,557
2.	Saquon Barkley (NYG)	2,344
З.	Sony Michel (NE)	2,292
4.	Ronald Jones II (TB)	1,746
5.	Kerryon Johnson (DET)	1,225



SHAQUIL BARRETT



MOST SINGLE-SEASON SACKS BY A BUC		
Player (Season) Sacks		
1.	Shaquil Barrett (2019)	19.5
2.	Warren Sapp (2000)	16.5
З.	Simeon Rice (2002)	15.5
4.	Simeon Rice (2003)	15.0
5.	Simeon Rice (2005)	14.0

NFL SACK LEADERS - (2019-20)		
Sacks		
29.5		
27.5		
26.0		
26.0		
23.0		

SINGLE-SEASON SACKS - L	INDRAFTED	
Player (Season) Sacks		
1. Shaquil Barrett (2019)	19.5	

2t. Greg Brown (1984)	16.0
2t. James Harrison (2008)	16.0
4. John Randle (1997)	15.5
5t. Adewale Ogunleye (2003)	15.0
5t. Cameron Wake (2012)	15.0

BUCCANEERS SACK LEADERS - LBs

Player (Seasons)		Sacks
1.	Shaquil Barrett (2019-Present)	27.5
2.	Broderick Thomas (1989-93)	26.5
З.	Lavonte David (2012-Present)	24.0
4.	Jason Pierre-Paul (2019-Present as LB)	18.0
5.	Chris Washington (1984–88)	17.5



ZIJJ SACKS SECOND-MOST IN THE NFL SINCE 2019 BUCCANEERS FRANCHISE RECORD 19.5 IN 2019



TACKLES FOR LOSS LEADERS - (2019-20)		
Player (Team)	TFL	
1. T.J. Watt (PIT)	36	
2. Aaron Donald (LAR)	34	
3. Joey Bosa (LAC)	33	
4t. Shaquil Barrett (TB)	30	
4t. Maxx Crosby (LV)	30	

19-20)
FF
10
10
8
8
8
8

QB PRESSURES LEADERS - (2019-20)

Player (Team)	Pressures		
1. T.J. Watt (PIT)	114		
2. Joey Bosa (LAC)	94		
3. Aaron Donald (LAR)	93		
4. Shaquil Barrett (TB)	90		
5. Za'Darius Smith (GB)	85		
CLICK FOR INFORMATION ON THE SHAQUIL			

& JORDANNA BARRETT FIFTY50

FOUNDATION

FOUNDATION

MAY I HAVE YOUR ATTENTION, **<u>Please</u>**?

51



NFL TACKLE LEADERS SINCE 2012				
Player (Current Team)	Tackles			
1. Bobby Wagner (SEA)	1,211			
2. Lavonte David (TB)	1,123			
3. Luke Kuechly (Retired)	1,092			
4. Demario Davis (NO)	906			
5. K.J. Wright (SEA)	873			
NFL SOLO TACKLE LEADERS	S SINCE 2012			
Player (Current Team)	Solo Tackles			
1. Lavonte David (TB)	804			
2. Bobby Wagner (SEA)	724			
3. Luke Kuechly (Retired)	690 608			
 Demario Davis (NO) Antoine Bethea (Free Agent) 	582			
NFL TFL LEADERS SIN	NFL TFL LEADERS SINCE 2012			
Player (Current Team)	TFL			
1. J.J. Watt (HOU)	159			
2. Aaron Donald (LAR)	131			
3. Lavonte David (TB)	128 122			
 Cameron Jordan (NO) Calais Campbell (BAL) 	122			
NFL INT LEADERS SINCE	2012 - LBs			
Player (Current Team)	INT			
1. Luke Kuechly (Retired)	18			
2t. Lavonte David (TB) 2t. Alec Ogletree (NYJ)	12 12			
4t. Jamie Collins (DET)	12			
4t. Deion Jones (ATL)	11			
4t. Jordan Hicks (ARI)	11			
PASS DEFENSE LEADERS SIN	CE 2012 - I Be			
Player (Current Team)	PD 66			
 Luke Kuechly (Retired) Alec Ogletree (NYJ) 	66 57			
3. Bobby Wagner (SEA)	55			
4t. Lavonte David (TB)	51			
	=1			



PLAYERS IN NFL HISTORY WITH 1,000+ TACKLES, 20.0 SACKS, AND 10 INT THROUGH EIGHT CAREER SEASONS, JOINING PRO FOOTBALL HALL OF FAMER RAY LEWIS.

LAVONTE DAVID | CAPTAIN



	FUMBLE RECOVERIES SINCE 2012		
Pla	ayer (Current Team)	FR	
1.	Lavonte David (TB)	16	
2.	J.J. Watt (HOU)	14	
Зt.	Justin Houston (IND)	12	
Зt.	Julius Peppers (Retired)	12	
	Fletcher Cox (PHI)	11	
	EODOED ELIMBLES SINCE 2012		

Player (Current Team) FF 1t. Chandler Jones (ARI) 27 1t. Robert Quinn (CHI) 27 3. J.J. Watt (HOU) 25 4. Lavonte David (TB) 24 5t. Khalil Mack (CHI) 23 5t. Von Miller (DEN) 23

TAMPA BAY VS. NEW ORLEANS

4t. K.J. Wright (SEA)











NOTABLE LINEBACKERS - FIRST EIGHT SEASONS

Player (Seasons)	Tackles	Sacks	INT	FF	FR
Zach Thomas (1996-2003)	1,116	11.5	15	10	6
Ray Lewis^* (1996-2003)	1,099	21.0	20	6	8
Luke Kuechly* (2012–19)	1,092	12.5	18	7	8
Bobby Wagner (2012-19)	1,073	19.5	10	5	8
Derrick Brooks [*] (1995-2002)	1,045	6.5	17	15	4
Lavonte David (2012-19)	1,006	22.5	11	21	14
Brian Urlacher^* (2000-07)	969	37.5	15	8	8
Junior Seau^ (1990-97)	965	34.0	10	6	13
Patrick Willis (2007-14)	950	20.5	8	16	5
Lance Briggs (2003-10)	868	10.5	12	9	7



^ Selected to Pro Football Hall of Fame

* Won NFL Defensive Player of the Year in that span.

-TIME BUCCA

1,028

985

FR

16

12

11

11

10

BUCCANEERS ALL-TIME TACKLE LEADERS

Pla	ayer (Seasons)	Tackles
1.	Derrick Brooks (1995–2008)	2,198
2.	Ronde Barber (1997-2012)	1,428
3.	Lavonte David (2012-Present)	1,123
Λ	Hardy Nickorson (1993-99)	1028

- Hardy Nickerson (5. Shelton Quarles (1997-2006)

TAMPA BAY ALL-TIME FUMBLE RECOVERIES

Player (Seasons)

- Lavonte David (2012-Present) 1.
- Ronde Barber (1997-2012) 2.
- 3t. John Cannon (1982-90)
- 3t. Cecil Johnson (1977-85)
- 5. Lee Roy Selmon (1976-84)



INTERCEPTIONS BY A LB - TEAM HISTORY

Player (Se	asons)	INT
1. Derrick	Brooks (1995–2008)	25
2. Lavonte	e David (2012-Present)	12
3. Dave Le	wis (1977-81)	10
4t. Cecil Joł	nson (1977-85)	9
4t. Richard	Wood (1976-84)	9

4t. Richard Wood (1976-84)

CARRER STARTS ... TIED FOR THE FIFTH-MOST STARTS IN FRANCHISE HISTORY



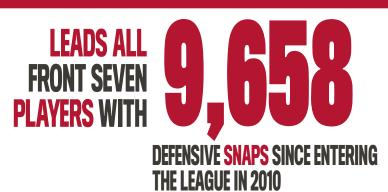


SUHPERMAN

TACKLES FOR LOSS 2010-PRESENT			
Player (Current Team)	TFL		
1. J.J. Watt (HOU)	172		
2. Calais Campbell (BAL)	146		
3. Von Miller (DEN)	135		
4t. Aaron Donald (LAR)	131		
4t. Michael Bennett (Retired)	131		
6. Lavonte David (TB)	128		
7. Cameron Jordan (NO)	124		
8. Ndamukong Suh (TB)	123		
9. Jason Pierre-Paul (TB)	119		
10. Justin Houston (IND)	117		

	DT SACK LEADERS 2010-PRESENT				
Pla	Player (Current Team) Sacks				
1.	Aaron Donald (LAR)	85.5			
2.	Geno Atkins (CIN)	75.5			
3.	Ndamukong Suh (TB)	64.5			
4.	Gerald McCoy (Free Agent)	59.5			
5.	Cameron Heyward (PIT)	58.0			

QB HITS LEADERS 2010-PRESEN	
Player (Current Team)	QBH
1. J.J. Watt (HOU)	281
2. Carlos Dunlap (SEA)	238
3. Von Miller (DEN)	217
4. Cameron Wake (TEN)	215
5t. Ndamukong Suh (TB)	199
5t. Aaron Donald (LAR)	199
7. Calais Campbell (BAL)	196
8. Michael Bennett (Retired)	191
9. Everson Griffen (DAL)	190
10. Cameron Jordan (NO)	184



DEFENSIVE SNAPS SINCE 2010

(Among Front Seven Defensive Players)

Pl	ayer (Current Team)	Snaps
1.	Ndamukong Suh (TB)	9,658
2.	Lavonte David (TB)	9,014

- <mark>2</mark>. 3. Lavonte David (TB) Cameron Jordan (NO)
- Calais Campbell (BAL) 4.
- Jason Pierre-Paul (TB) 5.



CONSECUTIVE STARTS - DL			
Player (Current Team) Consecutive Starts			
147			
145			
64			
48			
48			

NFL LEADERS - CONSECUTIVE STARTS

Player (Current Team)		Consecutive Starts
1.	Philip Rivers (IND)	240
2.	Ndamukong Suh (TB)	147
З.	Cameron Jordan (NO)	145
4.	Russell Wilson (SEA)	144
5.	Malcolm Jenkins (NO)	119

8,989

8,732

8,492

JASON PIERRE-PAUL

4

MOST CONSECUTIVE GAMES WITH A SACK

(Team History - Since Sacks Became Official in 1982)

	-
Player (Dates)	Streak
1t. Simeon Rice (10/20/02-12/1/02)	6
1t. Jason Pierre-Paul (9/16/18-10/28/18)	6
3t. Jason Pierre-Paul (12/21/19-9/27/20)	5
3t. Simeon Rice (12/2/01-12/29/01)	5

4t. 14 Other Streaks Tied

SACKS PER GAME (2018-20)

(Min. 16 GP, Pierre-Paul joined the Buccaneers in 2018)

Player (Current Team)	GP	Sacks	S/G
1. Aaron Donald (LAR)	48	46.5	0.97
2. Danielle Hunter (MIN)	32	29.0	0.91
3. T.J. Watt (PIT)	47	42.5	0.90
4. Chandler Jones (ARI)	37	33.0	0.89
Myles Garrett (CLE)	40	35.5	0.89
6. Cameron Jordan (NO)	48	35.0	0.73
7. Chris Jones (KC)	44	32.0	0.73
8. Jason Pierre-Paul (TB)	42	30.5	0.73
9. Von Miller (DEN)	31	22.5	0.73
10. Za'Darius Smith (GB)	48	34.5	0.72







INTERCEPTION LEADERS (2020)

Player (Current Team)	INT
1. Xavien Howard (MIA)	10
2. J.C. Jackson (NE)	9
3. Tyrann Mathieu (KC)	6
4t. Quandre Diggs (SEA)	5
4t. Justin Simmons (DEN)	5
4t. Harrison Smith (MIN)	5
7t. Carlton Davis III (TB)	4
7t. Eight Others Tied	4

DON'T COME AT CARLTON

LOWEST COMPLETION % WHEN TARGETED

(2019-20, Min. 150 Targets)

0	
Defensive Targets	Comp. %
163	50.9
160	51.3
150	51.3
190	51.6
172	51.7
160	54.4
172	54.7
221	54.8
150	55.3
156	57.1
	163 160 150 190 172 160 172 221 150

PASSES DEFENSED LEADERS (2019-20)

Player (Current Team)	Defensive Snaps	PD
1. Carlton Davis III (TB)	1,829	37
2t. Jaire Alexander (GB)	1,919	30
2t. James Bradberry (NYG)	2,026	30
4t. Denzel Ward (CLE)	1,520	29
4t. Joe Haden (PIT)	1,896	29



<u>Pla</u>

1. 2. 3. 4. 5.

DEVIN WHITE











TACKLES/GAME - 2019 DRAFT CLASS

(Min. 10 Games Played)

ayer (Current Team) Tackles/Ga	
Devin White (TB)	8.3
Devin Bush (PIT)	6.4
Cole Holcomb (WAS)	6.3
Johnathan Abram (LV)	6.0
Dre Greenlaw (SF)	5.9

FUMBLE RECOVERIES - 2019 DRAFT CLASS

Player (Current Team)		Opp. Fumble Rec.
1.	Devin White (TB)	5
2.	Devin Bush (PIT)	4
З.	Jeffery Simmons (TEN)	3
4t.	Mike Edwards (TB)	2
4t.	Seven Others Tied	2

NFL TACKLE LEADERS - 2	2020 SEASO
Player (Current Team)	Tackles
1. Zach Cunningham (HOU)	163
2. Jaylon Smith (DAL)	154
3. Blake Martinez (NYG)	151
4. Joe Schobert (JAC)	141
5. Devin White (TB)	140

	SACKS - 2020 INSIDE	LINEBACKERS
Pla	ayer (Current Team)	Sacks
1.	Devin White (TB)	9.0
2.	Jerome Baker (MIA)	7.0
З.	Deion Jones (ATL)	4.5
4.	Roquan Smith (CHI)	4.0
5.	10 Players Tied	3.0

TACKLES FOR LOSS - 2020 SEASON		
yer (Current Team)	TFL	
T.J. Watt (PIT)	23	
Roquan Smith (CHI)	17	
Devin White (TB)	15	
Joey Bosa (LAC)	15	
Haason Reddick (ARI)	14	
Vince Williams (PIT)	14	
	tyer (Current Team) T.J. Watt (PIT) Roquan Smith (CHI) Devin White (TB) Joey Bosa (LAC) Haason Reddick (ARI)	

PLAYERS WITH 10+ SACKS, 200+ TKLS

(First Two NFL Seasons - Since 1982)

Player (Seasons)	Sacks	Tackles
Devin White (2019-20)	11.5	231
Darius Leonard (2018-19)	12.0	284
Brian Urlacher (2000-01)	14.0	242
Duane Bickett (1985-86)	11.0	285





Tackles	231
Solo Tackles	155
QB Hits	21
Tackles for Loss	19
Sacks	11.5
Passes Defensed	7
Fumble Recoveries	5
Forced Fumbles	4
Defensive Touchdowns	2
Interceptions	1

THE FIRST PLAYER WITH 100+ TACKLES AND 9.0+ SACKS IN A SEASON SINCE 2012.

1 OF 4 PLAYERS WITH 200+ TACKLES AND 10.0+ SACKS IN THEIR FIRST TWO NFL SEASONS DATING BACK TO 1982.



The Tampa Bay Buccaneers and the Glazer Family are deeply committed to giving back to the community. Through financial contributions, we support initiatives and organizations in the Tampa Bay area that uplift our community and drive social change.

WE ARE THE CHANGE: SOCIAL JUSTICE INITIATIVE

Launched in 2018 with a \$1,000,000 Social Justice Fund commitment by the Glazer family and directed by Buccaneers players, the Tampa Bay Buccaneers Social Justice Initiative was created to break down barriers to racial and social equality.

Focusing on youth empowerment, police relations, criminal justice reform and workforce development, the initiative supports year-round player efforts dedicated to achieving social justice through purposeful dialogue and impactful programs that effect meaningful, positive change in the community.





OUR CIVIC DUTY

We are united against racism and the hatred which fuels it. We will not accept racial injustice, which has been responsible for the indefensible murders of George Floyd, Breonna Taylor, Ahmaud Arbery and so many others.

Families should not have to worry about the safety of their children because of the color of their skin. Change for the black community must happen now and we must lead by our collective actions. We remain committed to listening and to effecting meaningful change to end systemic injustice.



PRIORITIZE EQUALITY VISIT BUCCANEERS.COM/COMMUNITY TO LEARN MORE













2020 TAMPA BAY BUCCANEERS UNOFFICIAL DEPTH CHART

		OFFENS	SE	
WR TE LT LG C RG	13 Mike Evans 87 Rob Gronkowski 76 Donovan Smith 74 Ali Marpet 66 Ryan Jensen 65 Alex Cappa	10 Scotty Miller 88 Tanner Hudson 72 Josh Wells 64 Aaron Stinnie	<u>18 Tyler Johnson</u>	85 Jaydon Mickens
RT	78 Tristan Wirfs	73 Joe Haeg		
TE	84 Cameron Brate	82 Antony Auclair	·- · · · · · ·	
WR QB	14 Chris Godwin 12 Tom Brady	81 Antonio Brown 11 Blaine Gabbert	17 Justin Watson 4 Ryan Griffin	
RB	27 Ronald Jones II	28 Leonard Fournette	25 LeSean McCoy	30 Ke'Shawn Vaughn
			,	<u></u>
		DEFENS	26	
DL	93 Ndamukong Suh	94 Khalil Davis	95 Jeremiah Ledbetter	
NT	56 Rakeem Nuñez-Roches	96 Steve McLendon		
DL	92 William Gholston	79 Patrick O'Connor		
OLB	90 Jason Pierre-Paul	98 Anthony Nelson		
ILB	45 Devin White			
ILB OLB	54 Lavonte David 58 Shaquil Barrett	48 Jack Cichy 49 Cam Gill		
CB	24 Carlton Davis III	43 Ross Cockrell		
СВ	35 Jamel Dean	23 Sean Murphy-Bunting	29 Ryan Smith	
S	31 Antoine Winfield Jr.	32 Mike Edwards	- ,	
S	33 Jordan Whitehead	26 Andrew Adams		
		ODECIAL	070	
Р	8 Bradley Pinion	SPECIALI	515	
PK	3 Ryan Succop			
ко	8 Bradley Pinion			
н	8 Bradley Pinion			
LS	97 Zach Triner			
PR	85 Jaydon Mickens	81 Antonio Brown	10 Scotty Miller	
KR	85 Jaydon Mickens	<u>18 Tyler Johnson</u>	31 Antoine Winfield Jr.	

Rookies Underlined

2020 TAMPA BAY BUCCANEERS PRONUNCIATION GUIDE

PLAYERS

- Antony AuclairAnthonJack CichySitch-ILavonte Davidluh-VCLeonard Fournettefour-netWilliam GholstonGOALJoe Haeg*rhymaAli MarpetAlley M
- Anthony Aw-clare Sitch-E luh-VON-tay four-net GOAL-ston *rhymes with vague* Alley Mar-PET
- Steve McLendon Rakeem Nuñez-Roches Benning Potoa'e (PS) Ndamukong Suh Ryan Succop Zach Triner Ke'Shawn Vaughn
- mah-CLEN-don NOON-yez RO-ches po-to-AH-E En-dom-ah-ken Soo Suck-up Trinner KEY-shawn

2020 TAMPA BAY BUCCANEERS NUMERICAL ROSTER

		_							(as of 1/11/21
<u>No.</u> 3	Name Ryan Succop	Pos. K	Ht. 6-2	218	Age 34	NFL Exp. 12	College South Carolina	Hometown Hickory, NC	How Acq. FA-'20
3 4	Ryan Succop Ryan Griffin	QB	6-2 6-5	218	34 31	7	Tulane	Westlake Village, CA	FA-20 W (NO)-'15
8	Bradley Pinion	P	6-5	229	26	6	Clemson	Concord, NC	UFA (SF)-19
10	Scotty Miller	WR	5-9	174	23	2	Bowling Green	Barrington, IL	D6-'19
11	Blaine Gabbert	QB	6-5	235	31	10	Missouri	Ballwin, MO	FA-'19
12	Tom Brady	QB	6-4	225	43	21	Michigan	San Mateo, CA	UFA (NE)-'20
13	Mike Evans	WR	6-5	231	27	7	Texas A&M	Galveston, TX	D1-'14
14	Chris Godwin	WR	6-1	209	24	4	Penn State	Middletown, DE	D3a-'17
17	Justin Watson	WR	6-3	215	24	3	Pennsylvania	Bridgeville, PA	D5-'18
18	Tyler Johnson	WR	6-1	206	22	R	Minnesota	Minneapolis, MN	D5-'20
23	Sean Murphy-Bunting	CB	6-0	195	23	2	Central Michigan	Macomb, MI	D2-'19
24	Carlton Davis III	CB	6-1	206	24	3	Auburn	Miami, FL	D2c-'18
25	LeSean McCoy	RB	5-11	210	32	12	Pittsburgh	Harrisburg, PA	UFA (KC)-'20
26	Andrew Adams	S	5-11	202	28	5	Connecticut	College Park, GA	FA-'19
27	Ronald Jones II	RB	5-11	208	23	3	USC	McKinney, TX	D2a-'18
28	Leonard Fournette	RB	6-0	228	25	4	LSU	New Orleans, LA	FA-'20
29	Ryan Smith	CB	5-11	189	27	5	North Carolina Central	Upper Marlboro, MD	D4-'16
30	Ke'Shawn Vaughn	RB	5-10	214	23	R	Vanderbilt	Nashville, TN	D3-'20
31	Antoine Winfield Jr.	S	5-9	203	22	R	Minnesota	The Woodlands, TX	D2-'20
32	Mike Edwards	S	5-10	205	24	2	Kentucky	Cincinnati, OH	D3b-'19
33	Jordan Whitehead	S	5-10	198	23	3	Pittsburgh	Aliquippa, PA	D4-'18
35	Jamel Dean	CB	6-1	206	24	2	Auburn	Cocoa, FL	D3a-'19
43	Ross Cockrell	CB	6-0	191	29	7	Duke	Hazlet, NJ	FA-'20
45 49	Devin White	ILB ILB	6-0 6-2	237	22 24	2 3	LSU Wisconsin	Springhill, LA	D1-'19
48 49	Jack Cichy Cam Gill	OLB	6-2	238 240	24	3 R	Wisconsin Wagner	Somerset, WI Douglasville, GA	FA-'20 FA-'20
49 54	Lavonte David	ILB	6-3 6-1	240	23 30	к 9	wagner Nebraska	Douglasville, GA Miami, FL	FA-'20 D2-'12
54 56	Rakeem Nuñez-Roches	DL	6-2	233	30 27	9	Southern Miss	Phenix City, AL	D2-12 FA-'18
58	Shaquil Barrett	OLB	6-2	250	28	7	Colorado State	Baltimore, MD	UFA (DEN)-'19
58 64	Aaron Stinnie	G	6-3	312	26	3	James Madison	Charlottesville, VA	W (TEN) - '19
65	Alex Cappa	G	6-6	305	20	3	Humboldt State	Dublin, CA	D3-'18
66	Rvan Jensen	c	6-4	319	29	7	Colorado State-Pueblo	Fort Morgan, CO	UFA (BAL)-'18
72	Josh Wells	Ť	6-6	306	29	6	James Madison	Mechanicsville, VA	FA-'19
73	Joe Haeg	Ť	6-6	298	27	5	North Dakota State	Lake Shore, MN	UFA (IND)-'20
74	Ali Marpet	G	6-4	307	27	6	Hobart	Hastings-on-Hudson, NY	D2b-'15
76	Donovan Smith	T	6-6	338	27	6	Penn State	Owings Mills, MD	D2a-'15
78	Tristan Wirfs	т	6-5	320	21	R	lowa	Mount Vernon, IA	D1-'20
79	Patrick O'Connor	DL	6-4	270	27	2	Eastern Michigan	Chicago, IL	FA-'17
81	Antonio Brown	WR	5-10	185	32	10	Central Michigan	Miami, FL	FA-'20
82	Antony Auclair	TE	6-6	256	27	4	Laval	Montreal, Quebec	FA-'17
84	Cameron Brate	TE	6-5	245	29	6	Harvard	Naperville, IL	FA-'15
85	Jaydon Mickens	WR	5-11	170	26	3	Washington	Los Angeles, CA	FA-'19
87	Rob Gronkowski	TE	6-6	265	31	10	Arizona	Woodland Hills, PA	T (NE)-'20
88	Tanner Hudson	TE	6-5	239	26	2	Southern Arkansas	Camden. TN	FA-'18
90	Jason Pierre-Paul	OLB	6-5	275	32	11	South Florida	Deerfield Beach, FL	T (NYG)-'18
92	William Gholston	DL	6-6	281	29	8	Michigan State	Detroit, MI	D4b-'13
93	Ndamukong Suh	DL	6-4	313	34	11	Nebraska	Portland, OR	UFA (LAR)-'19
94	Khalil Davis	DL	6-1	308	24	R	Nebraska	Blue Springs, MO	D6-'20
95	Jeremiah Ledbetter	DL	6-3	295	26	2	Arkansas	Gainesville, GA	FA-'19
96	Steve McLendon	NT	6-3	310	35	11	Troy	Ozark, AL	T (NYJ)-'20
97	Zach Triner	LS	6-3	245	29	2 2	Assumption	Marshfield, MA	FA-'19
98	Anthony Nelson	OLB	6-7	271	23	2	lowa	Urbandale, IA	D4-'19
						PRACTICE SQI			
No.	Name	Pos.	Ht.	Wt.	Age	NFL Exp.	College	Hometown	How Acq.
1	Greg Joseph	K K	6-0	210	26	2	Florida Atlantic	Delray Beach, FL	FA-'20
6	Drew Stanton	QB	6-3	210	36	13	Michigan State	Okemos, MI	FA-'20
9	Matt Wile	P	6-2	225	28	2	Michigan	San Diego, CA	FA-'20
16	Travis Jonsen	WR	6-4	211	20	R	Montana State	Fullerton, CA	FA-'20
21	C.J. Prosise	RB	6-1	225	26	5	Notre Dame	Petersburg, VA	FA-'20
34	Javon Hagan	S	6-0	215	23	Ř	Ohio	Jacksonville, FL	FA-'20
36	Herb Miller	СВ	6-2	190	23	1	Florida Atlantic	Miramar, FL	FA-'19
41			6-1	211	28	7	Washington State	Oakland, CA	FA-'20
	Deone Bucannon	LB			35	11	Florida State	Tampa, FL	FA-'20
52	Deone Bucannon Garrison Sanborn		6-1	240					
52 57		LB LS OLB		240 253	24	1	Prairie View A&M	Long Beach, CA	FA-'19
	Garrison Sanborn	LS	6-1			1 11	Prairie View A&M North Carolina State	Long Beach, CA Palm Harbor, FL	FA-'19 FA-'20
57	Garrison Sanborn Quinton Bell	LS OLB OL DL	6-1 6-4	253	24				
57 62 71 75	Garrison Sanborn Quinton Bell Ted Larsen Kobe Smith John Molchon	LS OLB OL DL G	6-1 6-4 6-3 6-2 6-5	253 323 300 309	24 33 22 23	11	North Carolina State	Palm Harbor, FL Lawrenceville, GA Las Vegas, NV	FA-'20 FA-'20 FA-'20
57 62 71 75 86	Garrison Sanborn Quinton Bell Ted Larsen Kobe Smith John Molchon Codey McElroy	LS OLB OL DL G TE	6-1 6-4 6-3 6-2 6-5 6-6	253 323 300 309 258	24 33 22 23 28	11 R R 1	North Carolina State South Carolina Boise State Southeastern Oklahoma St.	Palm Harbor, FL Lawrenceville, GA Las Vegas, NV Chattanooga, OK	FA-'20 FA-'20 FA-'20 FA-'19
57 62 71 75 86 89	Garrison Sanborn Quinton Bell Ted Larsen Kobe Smith John Molchon Codey McElroy Josh Pearson	LS OLB DL G TE WR	6-1 6-4 6-3 6-2 6-5 6-6 6-4	253 323 300 309 258 205	24 33 22 23 28 23	11 R R 1 R	North Carolina State South Carolina Boise State Southeastern Oklahoma St. Jacksonville State	Palm Harbor, FL Lawrenceville, GA Las Vegas, NV Chattanooga, OK Decatur, AL	FA-'20 FA-'20 FA-'20 FA-'19 FA-'20
57 62 71 75 86	Garrison Sanborn Quinton Bell Ted Larsen Kobe Smith John Molchon Codey McElroy	LS OLB OL DL G TE	6-1 6-4 6-3 6-2 6-5 6-6	253 323 300 309 258	24 33 22 23 28	11 R R 1	North Carolina State South Carolina Boise State Southeastern Oklahoma St.	Palm Harbor, FL Lawrenceville, GA Las Vegas, NV Chattanooga, OK	FA-'20 FA-'20 FA-'20 FA-'19
57 62 71 75 86 89	Garrison Sanborn Quinton Bell Ted Larsen Kobe Smith John Molchon Codey McElroy Josh Pearson	LS OLB DL G TE WR	6-1 6-4 6-3 6-2 6-5 6-6 6-4	253 323 300 309 258 205	24 33 22 23 28 23 24	11 R R 1 R R	North Carolina State South Carolina Boise State Southeastern Oklahoma St. Jacksonville State Washington	Palm Harbor, FL Lawrenceville, GA Las Vegas, NV Chattanooga, OK Decatur, AL	FA-'20 FA-'20 FA-'20 FA-'19 FA-'20
57 62 71 75 86 89 91	Garrison Sanborn Quinton Bell Ted Larsen Kobe Smith John Molchon Codey McElroy Josh Pearson Benning Potoa'e	LS OLB DL G TE WR DL	6-1 6-4 6-3 6-2 6-5 6-6 6-4 6-3	253 323 300 309 258 205 290	24 33 22 23 28 23 24	11 R R 1 R R ESERVE/COV	North Carolina State South Carolina Boise State Southeastern Oklahoma St. Jacksonville State Washington	Palm Harbor, FL Lawrenceville, GA Las Vegas, NV Chattanooga, OK Decatur, AL DuPont, WA	FA-'20 FA-'20 FA-'20 FA-'19 FA-'20 FA-'20
57 62 71 75 86 89 91 No.	Garrison Sanborn Quinton Bell Ted Larsen Kobe Smith John Molchon Codey McElroy Josh Pearson Benning Potoa'e Name	LS OLB OL DL G TE WR DL Pos.	6-1 6-4 6-3 6-2 6-5 6-6 6-4 6-3 Ht.	253 323 300 309 258 205 290 Wt.	24 33 22 23 28 23 24 F Age	11 R R R R R EESERVE/COV NFL Exp.	North Carolina State South Carolina Boise State Southeastern Oklahoma St. Jacksonville State Washington	Palm Harbor, FL Lawrenceville, GA Las Vegas, NV Chattanooga, OK Decatur, AL DuPont, WA HS Hometown	FA-'20 FA-'20 FA-'20 FA-'20 FA-'20 FA-'20 How Acq.
57 62 71 75 86 89 91	Garrison Sanborn Quinton Bell Ted Larsen Kobe Smith John Molchon Codey McElroy Josh Pearson Benning Potoa'e	LS OLB DL G TE WR DL	6-1 6-4 6-3 6-2 6-5 6-6 6-4 6-3	253 323 300 309 258 205 290	24 33 22 23 28 23 24	11 R R 1 R R ESERVE/COV	North Carolina State South Carolina Boise State Southeastern Oklahoma St. Jacksonville State Washington	Palm Harbor, FL Lawrenceville, GA Las Vegas, NV Chattanooga, OK Decatur, AL DuPont, WA	FA-'20 FA-'20 FA-'20 FA-'19 FA-'20 FA-'20
57 62 71 75 86 89 91 No.	Garrison Sanborn Quinton Bell Ted Larsen Kobe Smith John Molchon Codey McElroy Josh Pearson Benning Potoa'e Name	LS OLB OL DL G TE WR DL Pos.	6-1 6-4 6-3 6-2 6-5 6-6 6-4 6-3 Ht.	253 323 300 309 258 205 290 Wt.	24 33 22 23 28 23 24 8 24 8 8 24 30	11 R R R R EESERVE/COV NFL Exp. 8	North Carolina State South Carolina Boise State Southeastern Oklahoma St. Jacksonville State Washington ID-19 College LSU	Palm Harbor, FL Lawrenceville, GA Las Vegas, NV Chattanooga, OK Decatur, AL DuPont, WA HS Hometown	FA-'20 FA-'20 FA-'20 FA-'20 FA-'20 FA-'20 How Acq.
57 62 71 75 86 89 91 No.	Garrison Sanborn Quinton Bell Ted Larsen Kobe Smith John Molchon Codey McElroy Josh Pearson Benning Potoa'e <u>Name</u> Kevin Minter	LS OLB OL G TE WR DL Pos.	6-1 6-4 6-3 6-2 6-5 6-6 6-4 6-3 Ht. 6-0	253 323 300 258 205 290 Wt. 246	24 33 22 23 28 23 24 R Age 30	11 R R R R R SESERVE/COV NFL EXP. 8 NJURED RESE	North Carolina State South Carolina Boise State Southeastern Oklahoma St. Jacksonville State Washington ID-19 College LSU RVE	Palm Harbor, FL Lawrenceville, GA Las Vegas, NV Chattanooga, OK Decatur, AL DuPont, WA <u>HS Hometown</u> Suwanee, GA	FA-'20 FA-'20 FA-'19 FA-'20 FA-'20 FA-'20 FA-'18
57 62 71 75 86 89 91 No. 51	Garrison Sanborn Quinton Bell Ted Larsen Kobe Smith John Molchon Codey McElroy Josh Pearson Benning Potoa'e <u>Name</u> Kevin Minter	LS OLB OL DL G TE WR DL Pos. ILB	6-1 6-4 6-3 6-2 6-5 6-6 6-4 6-3 Ht. Ht.	253 323 300 258 205 290 Wt. 246 Wt.	24 33 22 23 23 24 <u>Age</u> 30 <u>I</u> Age	11 R R R EESERVE/COV NFL Exp. 8 NJURED RESE NFL Exp.	North Carolina State South Carolina Boise State Southeastern Oklahoma St. Jacksonville State Washington ID-19 College LSU RVE College	Palm Harbor, FL Lawrenceville, GA Las Vegas, NV Chattanooga, OK Decatur, AL DuPont, WA <u>HS Hometown</u> Suwanee, GA HS Hometown	FA-'20 FA-'20 FA-'20 FA-'19 FA-'20 FA-'20 FA-'20 FA-'18 How Acq.
57 62 71 75 86 89 91 <u>No.</u> 51 <u>S</u>	Garrison Sanborn Quinton Bell Ted Larsen Kobe Smith John Molchon Codey McElroy Josh Pearson Benning Potoa'e Name Kevin Minter Name John Franklin III	LS OLB OL DL G TE WR DL ILB ILB WR	6-1 6-4 6-3 6-2 6-5 6-6 6-4 6-3 Ht. 6-0 Ht. 6-1	253 323 300 309 258 205 290 Wt. 246 Wt. 186	24 33 22 23 28 23 24 R Age 30 II Age 26	11 R R R R EESERVE/COV NFL Exp. 8 NFL Exp. 1	North Carolina State South Carolina Boise State Southeastern Oklahoma St. Jacksonville State Washington ID-19 College LSU RVE College Florida Atlantic	Palm Harbor, FL Lawrenceville, GA Las Vegas, NV Chattanooga, OK Decatur, AL DuPont, WA HS Hometown Suwanee, GA HS Hometown Fort Lauderdale, FL	FA-'20 FA-'20 FA-'20 FA-'20 FA-'20 FA-'20 How Acq. FA-'18 How Acq. FA-'19
57 62 71 75 86 89 91 No. 51 No. 5 15	Garrison Sanborn Quinton Bell Ted Larsen Kobe Smith John Molchon Codey McElroy Josh Pearson Benning Potoa'e Name Kevin Minter Name John Franklin III Cyril Grayson	LS OLB OL DL G TE WR DL ILB Pos. WR	6-1 6-4 6-3 6-2 6-5 6-6 6-4 6-3 Ht. 6-0 Ht. 6-1 5-9	253 323 300 258 205 290 Wt. 246 Wt. 186 183	24 33 22 23 28 23 24 R Age 30 I Age 26 27	11 R R T R R R R R R R R R R R R R R R R	North Carolina State South Carolina Boise State Southeastern Oklahoma St. Jacksonville State Washington ID-19 College LSU RVE College Florida Atlantic LSU	Palm Harbor, FL Lawrenceville, GA Las Vegas, NV Chattanooga, OK Decatur, AL DuPont, WA <u>HS Hometown</u> Suwanee, GA <u>HS Hometown</u> Fort Lauderdale, FL Kenner, LA	FA-'20 FA-'20 FA-'20 FA-'20 FA-'20 FA-'20 FA-'20 FA-'20 FA-'19 FA-'19 FA-'19
57 62 71 75 86 89 91 No. 51 No. 5 15 22	Garrison Sanborn Quinton Bell Ted Larsen Kobe Smith John Molchon Codey McElroy Josh Pearson Benning Potoa'e Name Kevin Minter Name John Franklin III Cyril Grayson T.J. Logan	LS OLB OL DL G TE WR DL ILB Pos. WR RB	6-1 6-4 6-3 6-2 6-5 6-6 6-4 6-3 Ht. 6-0 Ht. 6-1 5-9 5-11	253 323 300 258 205 290 <u>Wt.</u> 246 <u>Wt.</u> 186 183 195	24 33 22 23 28 23 24 F <u>Age</u> 30 I <u>Age</u> 26 27 26	11 R R R R R R R R R R R R R R R R R R	North Carolina State South Carolina Boise State Southeastern Oklahoma St. Jacksonville State Washington ID-19 College LSU RVE College Florida Atlantic LSU North Carolina	Palm Harbor, FL Lawrenceville, GA Las Vegas, NV Chattanooga, OK Decatur, AL DuPont, WA HS Hometown Suwanee, GA HS Hometown Fort Lauderdale, FL Kenner, LA Greensboro, NC	FA-'20 FA-'20 FA-'20 FA-'20 FA-'20 FA-'20 FA-'20 FA-'20 FA-'20 FA-'20 FA-'20 FA-'18 FA-'19 FA-'19 W (ARI)-'19
57 62 71 75 86 89 91 51 51 51 5 15 22 44	Garrison Sanborn Quinton Bell Ted Larsen Kobe Smith John Molchon Codey McElroy Josh Pearson Benning Potoa'e Name Kevin Minter Name John Franklin III Cyril Grayson T.J. Logan Kenjon Barner	LS OLB OL DL G TE WR DL ILB WR WR WR RB RB	6-1 6-4 6-3 6-2 6-5 6-6 6-4 6-3 Ht. 6-0 Ht. 5-9 5-11 5-9	253 323 300 309 258 205 290 <u>Wt.</u> 246 <u>Wt.</u> 186 183 195	24 33 22 23 28 23 24 R <u>Age</u> 26 27 26 31	11 R R R EESERVE/COV NFL Exp. 8 NJURED RESE NFL Exp. 1 1 4 7	North Carolina State South Carolina Boise State Southeastern Oklahoma St. Jacksonville State Washington ID-19 College LSU RVE College Florida Atlantic LSU North Carolina Oregon	Palm Harbor, FL Lawrenceville, GA Las Vegas, NV Chattanooga, OK Decatur, AL DuPont, WA <u>HS Hometown</u> Suwanee, GA <u>HS Hometown</u> Fort Lauderdale, FL Kenner, LA Greensboro, NC Lynwood, CA	FA-'20 FA-'20 FA-'20 FA-'19 FA-'20 FA-'20 FA-'20 FA-'18 How Acq. FA-'18 How Acq. FA-'19 W (ARI)-'19 FA-'20
57 62 71 75 86 89 91 89 91 51 51 51 51 522 44 50	Garrison Sanborn Quinton Bell Ted Larsen Kobe Smith John Molchon Codey McElroy Josh Pearson Benning Potoa'e Name Kevin Minter Name John Franklin III Cyril Grayson T.J. Logan Kenjon Barner Vita Vea	LS OLB OL DL G TE WR DL ILB WR WR RB RB NT	6-1 6-4 6-3 6-2 6-5 6-6 6-3 6-3 Ht. 6-0 Ht. 6-1 5-9 5-11 5-9 6-4	253 323 300 309 258 205 290 246 Wt. 186 183 195 347	24 33 22 23 28 23 24 <u>Age</u> 30 II <u>Age</u> 26 27 26 27 26 31 32	11 R R T R R NFL Exp. 8 NFL Exp. 1 NFL Exp. 1 4 7 3	North Carolina State South Carolina Boise State Southeastern Oklahoma St. Jacksonville State Washington ID-19 College LSU RVE College Florida Atlantic LSU North Carolina Oregon Washington	Palm Harbor, FL Lawrenceville, GA Las Vegas, NV Chattanooga, OK Decatur, AL DuPont, WA <u>HS Hometown</u> Suwanee, GA <u>HS Hometown</u> Fort Lauderdale, FL Kenner, LA Greensboro, NC Lynwood, CA Milpitas, CA	FA-'20 FA-'20 FA-'20 FA-'20 FA-'20 FA-'20 FA-'20 FA-'20 FA-'20 FA-'20 FA-'20 FA-'19 FA-'19 FA-'19 FA-'19 FA-'19 FA-'19 FA-'19 FA-'19 FA-'19 FA-'19 FA-'19 FA-'19 FA-'19 FA-'19 FA-'20 FA-'18
57 62 71 75 86 89 91 <u>No.</u> 51 5 15 22 44	Garrison Sanborn Quinton Bell Ted Larsen Kobe Smith John Molchon Codey McElroy Josh Pearson Benning Potoa'e Name Kevin Minter Name John Franklin III Cyril Grayson T.J. Logan Kenjon Barner	LS OLB OL DL G TE WR DL ILB WR WR WR RB RB	6-1 6-4 6-3 6-2 6-5 6-6 6-4 6-3 Ht. 6-0 Ht. 5-9 5-11 5-9	253 323 300 309 258 205 290 <u>Wt.</u> 246 <u>Wt.</u> 186 183 195	24 33 22 23 28 23 24 R <u>Age</u> 26 27 26 31	11 R R R EESERVE/COV NFL Exp. 8 NJURED RESE NFL Exp. 1 1 4 7	North Carolina State South Carolina Boise State Southeastern Oklahoma St. Jacksonville State Washington ID-19 College LSU RVE College Florida Atlantic LSU North Carolina Oregon	Palm Harbor, FL Lawrenceville, GA Las Vegas, NV Chattanooga, OK Decatur, AL DuPont, WA <u>HS Hometown</u> Suwanee, GA <u>HS Hometown</u> Fort Lauderdale, FL Kenner, LA Greensboro, NC Lynwood, CA	FA-'20 FA-'20 FA-'20 FA-'20 FA-'20 FA-'20 FA-'20 FA-'20 FA-'18 How Acq. FA-'19 FA-'19 W (ARI)-'19 FA-'20

Head Coach: Bruce Arians

Assistant Coaches: Harold Goodwin (assistant head coach/run game coordinator); Keith Armstrong (special teams coordinator); Todd Bowles (defensive coordinator); Byron Leftwich (offensive coordinator); Tim Atkins (defensive quality control); Cory Bichey (assistant strength & conditioning); Chris Boniol (specialists); Mike Caldwell (inside linebackers); Mike Chiurco (assistant to the head coach); Clyde Christensen (quarterbacks); Rick Christophel (tight ends); Larry Foote (outside linebackers); Kevin Garver (wide receivers); Joe Gilbert (offensive line); Cody Grimm (defensive/special teams assistant); Maral Javadifar (assistant strength & conditioning); Roger Kingdom (speed & conditioning); Lori Locust (assistant defensive line); Todd McNair (running backs); Anthony Piroli (head strength & conditioning); Roger Kingdom (speed & conditioning); Kevin Ross (cornerbacks); Keith Tandy (assistant special teams); John Van Dam (offensive quality control); Chad Wade (assistant strength & conditioning)

2020 TAMPA BAY BUCCANEERS ALPHABETICAL ROSTER

									(as of 1/11/21
۱o.	Name	Pos.	Ht.	Wt.	Birthdate	NFL Exp.	College	Hometown	2020 GP/GS
26	Adams, Andrew	S	5-11	202	10/28/1992	5	Connecticut	College Park, GA	17/0
82	Auclair, Antony	TE	6-6	256	5/28/1993	4	Laval	Quebec, Canada	8/2
58	Barrett, Shaquil	OLB	6-2	250	11/17/1992	7	Colorado State	Baltimore, MD	16/16
12	Brady, Tom	QB	6-4	225	8/3/1977	21	Michigan	San Mateo, CA	17/17
84	Brate, Cameron	TE	6-5	245	7/3/1991	6	Harvard	Naperville, IL	17/2
81	Brown, Antonio	WR	5-10	185	7/10/1988	10	Central Michigan	Miami, FL	9/4
65	Cappa, Alex	G	6-6	305	1/27/1995	3	Humboldt State	Dublin, CA	17/17
48	Cichy, Jack	ILB	6-2	238	5/5/1996	3	Wisconsin	Somerset, WI	7/0
43	Cockrell, Ross	CB	6-0	191	8/6/1991	7	Duke	Hazlet, NJ	13/2
54	David, Lavonte	ILB	6-1	233	1/23/1990	9	Nebraska	Miami, FL	17/17
24	Davis III, Carlton	CB	6-1	206	12/31/1996	3	Auburn	Miami, FL	15/15
94	Davis, Khalil	DL	6-1	308	8/22/1996	Ř	Nebraska	Blue Springs, MO	3/0
35	Dean, Jamel	CB	6-1	206	10/15/1996	2	Auburn	Cocoa, FL	15/8
32	Edwards, Mike	S	5-10	205	5/18/1996	2	Kentucky	Cincinnati. OH	17/0
13	Evans, Mike	ŴR	6-5	231	8/21/1993	7	Texas A&M	Galveston, TX	17/17
28	Fournette, Leonard	RB	6-0	228	1/18/1995	4	LSU	New Orleans, LA	14/4
11	Gabbert, Blaine	QB	6-5	235	10/15/1989	10	Missouri	Ballwin, MO	5/0
92	Gholston, William	DL	6-6	281	7/31/1991	8	Michigan State	Detroit, MI	17/11
14	Godwin, Chris	WR	6-1	209	2/27/1996	4	Penn State	Middletown, DE	13/13
49	Gill. Cam	OLB	6-3	240	12/14/1997	R	Wagner	Douglasville, GA	13/0
43	Griffin, Ryan	QB	6-5	210	11/17/1989	7	Tulane	Westlake Village, CA	0/0
87	Gronkowski, Rob	TE	6-6	265	5/14/1989	10	Arizona	Woodland Hills, PA	17/17
73	Haeg, Joe	T	6-6	203	3/11/1993	5	North Dakota State	Lake Shore, MN	13/3
73 88	Hudson. Tanner	TE	6-5	298	11/12/1993	2	Southern Arkansas	Camden, TN	13/3
00 66	Jensen, Ryan	C	6-4	239 319	5/27/1994	2	Colorado State-Pueblo	Fort Morgan, CO	17/17
18	Johnson, Tyler	WR	6-1	206	8/25/1998	R	Minnesota	Minneapolis, MN	15/3
27	Jones II. Ronald	RB	5-11	200	8/3/1997	3	USC	McKinney, TX	14/13
95	Ledbetter, Jeremiah	DL	6-3	205	6/2/1994	2	Arkansas	Gainesville, GA	3/0
93 74	Marpet, Ali	G	6-4	307	4/17/1993	6	Hobart	Hastings-on-Hudson, NY	14/14
25	McCoy, LeSean	RB	5-11	210	7/12/1988	12	Pittsburgh	Harrisburg, PA	14/14
23 96	McLendon, Steve	NT	6-3	310	1/3/1986	11	Troy	Ozark, AL	15/6*
90 85	Mickens, Jaydon	WR	5-11	170	4/21/1994	3	Washington	Los Angeles, CA	11/0
05 10		WR	5-9	170	7/31/1994	2	Bowling Green		17/6
	Miller, Scotty							Barrington, IL	
23	Murphy-Bunting, Sean	CB	6-0	195	6/19/1997	2	Central Michigan	Macomb, MI	17/13
98	Nelson, Anthony	OLB	6-7	271	3/4/1997	2	lowa	Urbandale, IA	17/1
56	Nuñez-Roches, Rakeem	DL	6-2	307	7/3/1993	6	Southern Miss	Phenix City, AL	17/11
79	O'Connor, Patrick	DL	6-4	270	11/1/1993	2	Eastern Michigan	Chicago, IL	17/0
90	Pierre-Paul, Jason	OLB	6-5	275	1/1/1989	11	USF	Deerfield Beach, FL	17/17
8	Pinion, Bradley	P	6-5	229	6/1/1994	6	Clemson	Concord, NC	17/0
76	Smith, Donovan	T	6-6	338	6/23/1993	6	Penn State	Owings Mills, MD	16/16
29	Smith, Ryan	CB	5-11	189	9/7/1993	5	North Carolina Central	Upper Marlboro, MD	17/0
64	Stinnie, Aaron	G	6-3	312	2/18/1994	3	James Madison	Charlottesville, VA	6/0
3	Succop, Ryan	K	6-2	218	9/19/1986	12	South Carolina	Hickory, NC	17/0
93	Suh, Ndamukong	DL	6-4	313	1/6/1987	11	Nebraska	Portland, OR	17/17
97	Triner, Zach	LS	6-3	245	1/30/1991	2	Assumption	Marshfield, MA	17/0
30	Vaughn, Ke'Shawn	RB	5-10	214	5/4/1997	R	Vanderbilt	Nashville, TN	11/0
17	Watson, Justin	WR	6-3	215	4/4/1996	3	Pennsylvania	Bridgeville, PA	11/2
72	Wells, Josh	т	6-6	306	2/14/1991	6	James Madison	Mechanicsville, VA	16/1
45	White, Devin	ILB	6-0	237	2/17/1998	2	LSU	Springhill, LA	15/15
33	Whitehead, Jordan	S	5-10	198	3/18/1997	3	Pittsburgh	Aliquippa, PA	17/17
31	Winfield Jr., Antoine	S	5-9	203	8/16/1998	R	Minnesota	The Woodlands, TX	17/17
78		т	6-5	320	1/24/1999	R	lowa	Mount Vernon, IA	17/17

*McLendon started six games with the New York Jets. Prosise played in 10 games with the Houston Texans.

					PRACT	ICE SQUAD			
No.	Name	Pos.	Ht.	Wt.	Birthdate	NFL Exp.	College	Hometown	2020 GP/GS
57	Bell, Quinton	OLB	6-4	253	5/9/1996	1	Prairie View A&M	Long Beach, CA	5/0
41	Bucannon, Deone	LB	6-1	211	8/30/1992	7	Washington State	Oakland, CA	1/0
34	Hagan, Javon	S	6-0	215	2/22/1997	R	Ohio	Jacksonville, FL	0/0
16	Jonsen, Travis	WR	6-4	211	10/16/1996	R	Montana State	Fullerton, CA	0/0
1	Joseph, Greg	К	6-0	210	8/4/1994	2	Florida Atlantic	Delray Beach, FL	0/0
62	Larsen, Ted	OL	6-3	323	6/13/1987	11	North Carolina State	Palm Harbor, FL	1/0
86	McElroy, Codey	TE	6-6	258	12/13/1992	1	Southeastern Oklahoma St.	Frederick, OK	0/0
36	Miller, Herb	CB	6-2	190	11/11/1997	1	Florida Atlantic	Miramar, FL	4/0
75	Molchon, John	G	6-5	309	2/2/1997	R	Boise State	Las Vegas, NV	0/0
89	Pearson, Josh	WR	6-4	205	6/13/1997	R	Jacksonville State	Decatur, AL	0/0
91	Potoa'e, Benning	DL	6-3	290	9/17/1996	R	Washington	DuPont, WA	2/0
21	C.J. Prosise	RB	6-1	225	5/20/1994	5	Notre Dame	Petersburg, VA	10/0*
52	Sanborn, Garrison	LS	6-1	240	7/13/1985	11	Florida State	Tampa, FL	0/0
71	Smith, Kobe	DL	6-2	300	6/23/1998	R	South Carolina	Lawrenceville, GA	0/0
6	Stanton, Drew	QB	6-3	226	5/7/1984	13	Michigan State	Okemos, MI	0/0
9	Wile, Matt	Р	6-2	225	6/20/1992	2	Michigan	San Diego, CA	0/0
					RESER	VE/COVID-19			
No.	Name	Pos.	Ht.	Wt.	Birthdate	NFL Exp.	College	Hometown	2020 GP/GS
51	Minter, Kevin	ILB	6-0	246	12/3/1990	8	LSU	Suwanee, GA	17/1
					INJURE	D RESERVE			
No.	Name	Pos.	Ht.	Wt.	Birthdate	NFL Exp.	College	Hometown	2020 GP/GS
44	Barner, Kenjon	RB	5-9	195	4/28/1989	7	Oregon	Lynwood, CA	5/0
5	Franklin III, John	WR	6-1	186	9/21/1994	1	Florida Atlantic	Fort Lauderdale, FL	0/0
15	Grayson, Cyril	WR	5-9	183	12/5/1993	1	LSU	Kenner, LA	3/0
80	Howard, O.J.	TE	6-6	251	11/18/1994	4	Alabama	Prattville, AL	4/1
22	Logan, T.J.	RB	5-11	195	9/3/1994	4	North Carolina	Greensboro, NC	0/0
62	Shipley, A.Q.	С	6-1	307	5/22/1986	9	Penn State	Coraopolis, PA	5/2
50	Vea, Vita	NT	6-4	347	2/5/1995	3	Washington	Milpitas, CA	5/5

Head Coach: Bruce Arians

Assistant Coaches: Harold Goodwin (assistant head coach/run game coordinator); Keith Armstrong (special teams coordinator); Todd Bowles (defensive coordinator); Byron Leftwich (offensive coordinator); Tim Atkins (defensive quality control); Cory Bichey (assistant strength & conditioning); Chris Boniol (specialists); Mike Caldwell (inside linebackers); Mike Chiurco (assistant to the head coach); Clyde Christensen (quarterbacks); Rick Christophel (tight ends); Larry Foote (outside linebackers); Kevin Garver (wide receivers); Joe Gilbert (offensive line); Cody Grimm (defensive/special teams assistant); Maral Javadifar (assistant strength & conditioning); Rogre Kingdom (speed & conditioning); Locus (assistant defensive line); Todd McNair (running backs); Anthony Piroli (head strength & conditioning); Antwaan Randle El (offensive assistant); Nick Rapone (safeties); Kacy Rodgers (defensive line); Kevin Ross (cornerbacks); Keith Tandy (special teams assistant); John Van Dam (offensive quality control); Chad Wade (assistant strength & conditioning)

2020 TAMPA BAY BUCCANEERS ROSTER BY POSITION

	ZUZU TAMIFA		COANLENS NOS		FUC		
						(as of	1/11/21)
No.	Name	Pos.	College	Ht.	Wt.	Åge	NFL Exp.
			5			5	
			Defensive Linemen (7)				
94	Khalil Davis	DL	Nebraska	6-1	308	24	R
92	William Gholston	DL	Michigan State	6-6	281	29	8
95	Jeremiah Ledbetter	DL	Arkansas	6-3	295	26	2
96	Steve McLendon	NT	Troy	6-3	310	35	11
56	Rakeem Nuñez-Roches	DL	Southern Miss	6-2	307	27	6
79	Patrick O'Connor	DL	Eastern Michigan	6-4	270	27	2
93	Ndamukong Suh	DL	Nebraska	6-4	313	32	11
	· · · · · · · · · · · · · · · · · ·						
			Outside Linebacker (4)				
58	Shaquil Barrett	OLB	Colorado State	6-2	250	28	7
49	Cam Gill	OLB	Wagner	6-3	240	23	R
98	Anthony Nelson	OLB	lowa	6-7	271	23	2
90	Jason Pierre-Paul	OLB	South Florida	6-5	275	32	11
			Inside Linebacker (4)				
48	Jack Cichy	ILB	Wisconsin	6-2	238	24	3
54	Lavonte David	ILB	Nebraska	6-1	233	30	9
51	Kevin Minter	ILB	LSU	6-0	246	30	8
45	Devin White	ILB	LSU	6-0	237	22	2
40	Devin White	ILD	200	0-0	201	~~~	2
			Cornerback (5)				
43	Ross Cockrell	СВ	Duke	6-0	191	29	7
43 24	Carlton Davis III	CB	Auburn	6-1	206	23	3
24 35	Jamel Dean	CB	Auburn	6-1	200	24	2
							2
23	Sean Murphy-Bunting	CB	Central Michigan	6-1	195	23	
29	Ryan Smith	CB	North Carolina Central	5-11	189	27	5
			Onforter (4)				
00	A	0	Safety (4)	E 44	202	00	~
26	Andrew Adams	S	Connecticut	5-11	202	28	5
32	Mike Edwards	S	Kentucky	5-10	205	24	2
33	Jordan Whitehead	S	Pittsburgh	5-10	198	22	3
31	Antoine Winfield Jr.	S	Minnesota	5-9	203	22	R
			Long Snapper (1)				
97	Zach Triner	LS	Assumption	6-3	245	29	2
			Punter (1)				
8	Bradley Pinion	Р	Clemson	6-5	229	26	6
			<u>Kicker (1)</u>				
3	Ryan Succop	К	South Carolina	6-2	218	34	12
		_	Offensive Line (8)				
65	Alex Cappa	G	Humboldt State	6-6	305	25	3
73	Joe Haeg	Т	North Dakota State	6-6	298	27	5
66	Ryan Jensen	С	Colorado State-Pueblo	6-4	319	29	7
74	Ali Marpet	G	Hobart	6-4	307	27	6
76	Donovan Smith	Т	Penn State	6-6	338	27	6
64	Aaron Stinnie	G	James Madison	6-3	312	26	3
72	Josh Wells	Т	James Madison	6-6	306	29	6
78	Tristan Wirfs	Т	Iowa	6-5	320	21	R
			Tight End (4)				
82	Antony Auclair	TE	Laval	6-6	256	27	4
84	Cameron Brate	TE	Harvard	6-5	235	29	6
87	Rob Gronkowski	TE	Arizona	6-6-	265	31	10
88	Tanner Hudson	TE	Southern Arkansas	6-5	239	26	4
			Running Back (4)				
28	Leonard Fournette	RB	LSU	6-0	228	25	4
27	Ronald Jones II	RB	USC	5-11	208	23	3
25	LeSean McCoy	RB	Pittsburgh	5-11	210	32	12
30	Ke'Shawn Vaughn	RB	Vanderbilt	5-10	214	23	R
		=					
			Wide Receiver (7)				
81	Antonio Brown	WR	Central Michigan	5-10	185	32	10
13	Mike Evans	WR	Texas A&M	6-5	231	27	7
12	Chris Godwin	WR	Penn State	6-1	209	24	4
12	Tyler Johnson	WR	Minnesota	6-1	205	24	R
85	Jaydon Mickens	WR	Washington	5-11	170	22	3
85 10	Scotty Miller	WR	Bowling Green	5-11	170	20	2
10	Justin Watson	WR	Pennsylvania	5-9 6-3	215	23 24	2
17	JUSUIT WELSOIT	VVF5	remsylvalla	0-3	210	24	3
			Quartorback (2)				
40	Taux Dua du	00	Quarterback (3)	<u> </u>	005	40	0.1
12	Tom Brady	QB	Michigan	6-4	225	43	21
11	Blaine Gabbert	QB	Missouri	6-5	235	31	10
4	Ryan Griffin	QB	Tulane	6-5	210	31	7

2020 TAMPA BAY BUCCANEERS BY EXPERIENCE

								(as of 1/11/21)
No.	Name	Pos.	Ht.	Wt.	Age NF	L Exp. College	Hometown	How Acq.
21st Y 12	′ear (1) Brady, Tom	QB	6-4	225	43	21 Michigan	San Mateo, CA	UFA (NE)-'20
12th \	(ear (2)							
25	McCoy, LeSean	RB	5-11	210	32	12 Pittsburgh	Harrisburg, PA	UFA (KC)-'20
3	Succop, Ryan	К	6-2	218	34	12 South Carolina	Hickory, NC	FA-'20
	/ear (3)							
90	Pierre-Paul, Jason	OLB	6-5	275	32	11 South Florida	Deerfield Beach, FL	T (NYG)-'18
96 93	McLendon, Steve Suh, Ndamukong	NT DL	6-3 6-4	310 313	35 34	11 Troy 11 Nebraska	Ozark, AL Portland, OR	T(NYJ)-'20 UFA (LAR)-'19
10th \	(ear (3)							
81	Brown, Antonio	WR	5-10	185	32	10 Central Michigan	Miami, FL	FA-'20
11	Gabbert, Blaine	QB	6-5	235	31	10 Missouri	Ballwin, MO	FA-'19
87	Gronkowski, Rob	TE	6-6	265	31	10 Arizona	Woodland Hills, PA	T (NE)-'20
9th Ye			0.4	000	20	0 Materialia	Minut El	D0 140
54	David, Lavonte	ILB	6-1	233	30	9 Nebraska	Miami, FL	D2-'12
8th Ye		D	6.0	004	00	9 Michigan Chata	Detroit M	D46 142
92 51	Gholston, William Minter, Kevin	DL ILB	6-6 6-0	281 246	29 30	8 Michigan State 8 LSU	Detroit, MI McKinney, TX	D4b-'13 FA-'18
	,		0.0	210	00	0 200	Morannoy, TX	
7th Ye 58	Barrett, Shaquil	OLB	6-2	250	28	7 Colorado State	Baltimore, MD	UFA (DEN)-'19
43	Cockrell, Ross	CB	6-0	191	29	7 Duke	Hazlet, NJ	FA-'20
13	Evans, Mike	WR	6-5	231	25	7 Texas A&M	Galveston, TX	D1-'14
4	Griffin, Ryan	QB	6-5	210	31	7 Tulane	Westlake Village, CA	W (NO)-'15
66	Jensen, Ryan	С	6-4	319	29	6 Colorado State-Pueblo	Fort Morgan, CO	UFA (BAL)-'18
6th Ye	ear (6)							
84	Brate, Cameron	TE	6-5	235	29	6 Harvard	Naperville, IL	FA-'15
74	Marpet, Ali	G	6-4	307	27	6 Hobart	Hastings-on-Hudson, NY	D2b-'15
56 8	Nuñez-Roches, Rakeem	DL P	6-2 6-5	307 229	27	6 Southern Miss 6 Clemson	Phenix City, AL	FA-'18
о 76	Pinion, Bradley Smith, Donovan	Р Т	6-6	338	26 27	6 Penn State	Concord, NC Owings Mills, MD	UFA (SF)-'19 D2a-'15
72	Wells, Josh	T	6-6	306	29	6 James Madison	Mechanicsburg, VA	FA-'19
5th Ye	ar (3)							
26	Adams, Andrew	S	5-11	202	28	5 Connecticut	College Park, GA	FA-'19
73	Haeg, Joe	T	6-6	298	27	5 North Dakota State	Lake Shore, MN	UFA (IND)-'20
29	Smith, Ryan	CB	5-11	189	27	5 North Carolina Central	Upper Marlboro, MD	D4-'16
4th Ye	ear (4)							
82	Antony Auclair	TE	6-6	256	27	4 Laval	Quebec, Canada	FA-'17
28	Fournette, Leonard	RB	6-0	228	25	4 LSU	New Orleans, LA	FA-'20
12	Godwin, Chris	WR	6-1	209	24	4 Penn State	Middletown, DE	D3a-'17
	ear (8)		~ ~	0.0				50.40
65		G	6-6	305	25	3 Humboldt State	Dublin, CA	D3-'18
48 24	Cichy, Jack Davis III, Carlton	ILB CB	6-2 6-1	238 206	24 24	3 Wisconsin 3 Auburn	Somerset, WI Miami, FL	FA-'20 D2c-'18
27	Jones II, Ronald	RB	5-11	208	23	3 USC	McKinney, TX	D2a-'18
85	Mickens, Jaydon	WR	5-11	170	25	3 Washington	Los Angeles, CA	FA-'19
64	Stinnie, Aaron	G	6-3	312	26	3 James Madison	Charlottesville, VA	W (TEN)-'19
17 33	Watson, Justin Whitehead, Jordan	WR S	6-3 5-10	215 198	24 23	3 Pennsylvania 3 Pittsburgh	Bridgeville, PA Aliquippa, PA	D5-'18 D4-'18
2nd V	ear (10)					-		
35	Dean, Jamel	СВ	6-1	206	24	2 Auburn	Cocoa, FL	D3a-'19
32	Edwards, Mike	S	5-10	205	24	2 Kentucky	Cincinnati, OH	D3b-'19
88	Hudson, Tanner	TE	6-5	239	26	2 Southern Arkansas	Camden, TN	FA-'18
95	Ledbetter, Jeremiah	DL	6-3	295	26	2 Arkansas	Gainesville, GA	FA-'19
10	Miller, Scotty	WR	5-9	174	23	2 Bowling Green	Barrington, IL	D6-'19
23 98	Murphy-Bunting, Sean Nelson, Anthony	CB OLB	6-0 6-7	195 271	23 23	2 Central Michigan 2 Iowa	Macomb, MI Urbandale, IA	D2-'19 D4-'19
90 79	O'Connor, Patrick	DL	6-4	270	23	2 Eastern Michigan	Chicago, IL	FA-'17
97	Triner, Zach	LS	6-3	245	29	2 Assumption	Marshfield, MA	FA-'19
45	White, Devin	ILB	6-0	237	22	2 LSU	Springhill, LA	D1-'19
	es/1st Year (7)	D'	<u>.</u>	000	0.1	D Nahara I	Dius Onderes 140	DC 100
94 49	Davis, Khalil Gill, Cam	DL OLB	6-1 6-3	308 240	24 23	R Nebraska R Wagner	Blue Springs, MO Douglasville, GA	D6-'20 FA-'20
49 18	Johnson, Tyler	WR	6-3 6-1	240 206	23	R Wagner R Minnesota	Minneapolis, MN	PA-20 D5-'20
30	Vaughn, Ke'Shawn	RB	5-10	200	22	R Vanderbilt	Nashville, TN	D3-'20
31	Winfield Jr., Antoine	S	5-9	203	22	R Minnesota	The Woodlands, TX	D2-'20
78	Wirfs, Tristan	Т	6-5	320	21	R Iowa	Mount Vernon, IA	D1-'20

2020 TAMPA BAY BUCCANEERS - HOW THEY WERE BUILT

	DRAFT	TRADES	WAIVERS	FREE AGENTS
2012	Lavonte David (2)			
2013	William Gholston (4b)			
2014	Mike Evans (1)			
2015	Donovan Smith (2a) Ali Marpet (2b)		Ryan Griffin (NO)	Cameron Brate
2016	Ryan Smith (4)			
2017	Chris Godwin (3a)			Antony Auclair Patrick O'Connor
2018	Ronald Jones II (2a) Carlton Davis III (2c) Alex Cappa (3) Jordan Whitehead (4) Justin Watson (5) Jack Cichy (6)	Jason Pierre-Paul (NYG)		Tanner Hudson Ryan Jensen (BAL) Kevin Minter Rakeem Nuñez-Roches
2019	Devin White (1) Sean Murphy-Bunting (2) Jamel Dean (3a) Mike Edwards (3b) Anthony Nelson (4) Scotty Miller (6)		Aaron Stinnie (TEN)	Andrew Adams Shaquil Barrett (DEN) Blaine Gabbert Jeremiah Ledbetter Bradley Pinion (SF) Ndamukong Suh (LAR) Zach Triner Josh Wells
2020	Tristan Wirfs (1) Antoine Winfield Jr. (2) Ke'Shawn Vaughn (3) Tyler Johnson (5) Khalil Davis (6)	Rob Gronkowski (NE) Steve McLendon (NYJ)		Tom Brady (NE) Antonio Brown Ross Cockrell Leonard Fournette (JAC) Cam Gill (R) Joe Haeg (IND) LeSean McCoy (KC) Jaydon Mickens Ryan Succop (TEN)

	OTHER							J. Haeg	J. Haeg	I										OTHER			J. Dean							J. Dean		R. Cockrell			R. Cockrell		J. Dean
	QB	T. Brady		S	J. Whitehead	J. Whitehead	J. Whitehead	J. Whitehead	J. Whitehead	J. Whitehead	J. Whitehead	J. Whitehead	J. Whitehead	J. Whitehead	J. Whitehead	J. Whitehead	J. Whitehead	J. Whitehead	J. Whitehead	J. Whitehead	J. Whitehead																
	RB	R. Jones	L. Fournette	L. Fournette	L. Fournette	L. Fournette		S	A. Winfield Jr.	A. Winfield Jr.	A. Winfield Jr.	A. Winfield Jr.	A. Winfield Jr.	A. Winfield Jr.	A. Winfield Jr.	A. Winfield Jr.	A. Winfield Jr.	A. Winfield Jr.	A. Winfield Jr.	A. Winfield Jr.	A. Winfield Jr.	A. Winfield Jr.	A. Winfield Jr.	A. Winfield Jr.	A. Winfield Jr.												
	Ξ	R. Gronkowski		CB	S. Murphy-Bunting	S. Murphy-Bunting			S. Murphy-Bunting	S. Murphy-Bunting	S. Murphy-Bunting	J. Dean	J. Dean	S. Murphy-Bunting	J. Dean	S. Murphy-Bunting																					
	WR	C. Godwin	J. Watson	C. Godwin	J. Watson	T. Johnson	C. Godwin	C. Godwin	S. Miller	C. Godwin		CB	C. Davis III	C. Davis III	C. Davis III	C. Davis III	C. Davis III	C. Davis III	C. Davis III		C. Davis III	C. Davis III	C. Davis III	C. Davis III	C. Davis III	C. Davis III	J. Dean	J. Dean	C. Davis III								
OFFENSE	TE/WR	S. Miller	S. Miller	O. Howard	S. Miller	S. Miller	T. Johnson	I	I	A. Auclair	C. Brate	A. Brown	T. Johnson	A. Auclair	A. Brown	A. Brown	A. Brown	C. Brate	DEFENSE	OLB	S. Barrett	S. Barrett	S. Barrett	S. Barrett	S. Barrett	S. Barrett	S. Barrett	S. Barrett	S. Barrett	S. Barrett	S. Barrett	S. Barrett	S. Barrett	S. Barrett	S. Barrett		S. Barrett
OFFE	RT	T. Wirfs	DEFE	ILB	L. David	L. David	L. David	L. David	L. David	L. David	L. David	L. David	L. David	L. David	L. David	L. David	L. David	L. David	L. David	L. David	L. David																
	RG	A. Cappa	A. Cappa							A. Cappa										ILB	D. White	D. White	D. White	D. White			D. White	D. White	D. White	D. White	D. White	D. White	D. White	D. White		K. Minter	K. Minter
	ပ	R. Jensen	A. Shipley	A. Shipley	R. Jensen		OLB	J. Pierre-Paul	J. Pierre-Paul	J. Pierre-Paul	J. Pierre-Paul	J. Pierre-Paul	J. Pierre-Paul	J. Pierre-Paul	J. Pierre-Paul	J. Pierre-Paul	J. Pierre-Paul	J. Pierre-Paul	J. Pierre-Paul	J. Pierre-Paul	J. Pierre-Paul	J. Pierre-Paul	J. Pierre-Paul	J. Pierre-Paul													
	ГG	A. Marpet	J. Haeg	R. Jensen	R. Jensen	A. Marpet		Ъ	W. Gholston	W. Gholston	ł	W. Gholston	W. Gholston	W. Gholston	W. Gholston	W. Gholston	W. Gholston	1	W. Gholston	1	W. Gholston	W. Gholston	!	W. Gholston	I												
	LT	D. Smith	D. Smith		D. Smith		D. Smith	D. Smith	D. Smith	J. Wells	D. Smith	D. Smith	D. Smith		ΝΤ	V. Vea	V. Vea	V. Vea	V. Vea	V. Vea	R. Nunez-Roches	R. Nunez-Roches		R. Nunez-Roches	R. Nunez-Roches	R. Nunez-Roches	R. Nunez-Roches	R. Nunez-Roches	R. Nunez-Roches			R. Nunez-Roches					
	WR	M. Evans	M. Evans			M. Evans		Ы	N. Suh	N. Suh	N. Suh	N. Suh	N. Suh	N. Suh	N. Suh	N. Suh	N. Suh	N. Suh	N. Suh	N. Suh	N. Suh	N. Suh	N. Suh	N. Suh	N. Suh												
	ОРР	ON@	CAR	@DEN	LAC	@CHI	GB	@LVR	@NYG	NO	@CAR	LAR	КC	MIN	@ATL	@DET	ATL	@WAS		ОРР	(ON(@)	CAR	@DEN	LAC	@CHI	GB	@LVR	@NYG	ON	@CAR	LAR	Х О	MIN	@ATL	@DET	ATL	@WAS

2020 GAME-BY-GAME STARTERS

					20	2020 PL	AYTIM	LAYTIME PERCENTAGES - OFFENSE	ENTA	GES - O	FFENS	ш							
OFFENSE	ONØ	CAR	@DEN	LAC	@CHI	GB	@LVR	ØNYG	0 N	@CAR	LAR	КC	NIN	@ATL	@DET	ATL	@WAS F	PLAYS	РСТ
TOTAL PLAYS	70	61	68	76	71	65	72	20	50	80	69	59	51	68	17	67	74	1,148	
QUARTERBACKS																			
Brady	70	61	68	76	71	56	72	70	49	75	69	59	51	68	43	67	74	1,099	96%
Gabbert	DNP	DNP	DNP	DNP	DNP	6	DNP	DNP	1	5	DNP	DNP	DNP	DNP	34	DNP	DNP	49	18%
RUNNING BACKS																			
Jones	33	21	35	49	49	37	31	17	16	47	25	21	34	C-19	C-19	36	DNP	451	49%
Fournette	6	26	25	A	٢	A	40	51	33	29	36	33	Ы	45	25	30	63	446	47%
McCoy	25	11	11	5	Ρ	19	DNP	DNP	DNP	3	DNP	-	16	12	13	A	Ы	116	17%
Vaughn	DNP	0	ΡI	19	18	10	0	0	١A	٩	٩	١A	4	10	35	3	12	111	15%
Barner	N/A	N/A	0	4	R/S	R/S	R/S	R/S	PS	PS	0	PS	0	٢	٢	R	R	9	1%
TIGHT ENDS																			
Gronkowski	54	42	63	65	57	55	55	50	27	65	54	43	39	62	33	45	55	864	75%
Howard	37	34	33	28	IR	IR	IR	IR	IR	IR	IR	IR	IR	IR	IR	IR	IR	132	48%
Brate	7	4	5	16	33	23	12	12	12	29	29	23	24	23	32	34	35	353	31%
Auclair	0	R	R	R	IR	R	R	3	4	25	9	8	14	IA	IA	10	IA	70	14%
Hudson	PS	0	0	8	16	8	2	3	1	7	IA	IA	IA	7	22	IA	9	74	9%
WIDE RECEIVERS																			
Godwin	99	A	55	Ρ	Ρ	40	59	٩	47	72	68	54	44	60	51	59	99	741	85%
Evans	65	53	61	54	60	51	62	63	43	64	61	53	39	55	62	11	62	919	80%
Brown	N/A	N/A	N/A	N/A	N/A	N/A	N/A	R/S	39	39	43	43	25	32	46	56	34	357	%09
Miller	43	42	29	40	45	23	43	53	19	6	15	10	5	13	23	28	8	448	39%
Johnson	IA	ΡI	21	25	56	17	29	35	9	7	7	5	3	11	25	18	12	277	27%
Watson	11	54	IA	56	IA	13	12	5	IA	4	0	1	3	IA	IA	0	IA	159	21%
Grayson	A	18	PS	PS	12	12	A	١A	PS	C-19	PS	PS	PS	PS	PS	PS	PS	42	15%
Mickens	0	0	2	11	8	3	3	44	-	C-19	C-19	C-19	PS	PS	PS	3	3	75	10%
OFFENSIVE LINE																			
Wirfs	70	61	68	76	71	65	72	70	50	80	69	59	51	68	77	67	74	1,148	100%
Jensen	70	61	68	76	71	56	72	70	50	77	69	59	51	68	77	67	74	1,136	66%
Marpet	70	61	68	76	71	65	72	70	A	Ρ	Ρ	59	51	68	52	67	74	924	97%
D. Smith	70	60	68	76	71	56	72	70	50	77	64	59	51	C-19	52	67	74	1,037	96%
Cappa	70	61	68	76	71	65	72	70	50	77	69	59	51	68	77	67	36	1,107	96%
Larsen	N/A	N/A	N/A	N/A	N/A	N/A	N/A	N/A	N/A	N/A	N/A	N/A	N/A	N/A	N/A	N/A	38	38	51%
Shipley	DNP	DNP	DNP	DNP	DNP	6	0	DNP	-	80	67	Ρ	Я	Щ	Я	R	Я	157	47%
Haeg	DNP	DNP	DNP	DNP	0	14	12	14	50	с	-	0	5	6	17	2	14	141	16%
Wells	DNP	-	0	0	0	6	0	0	0	3	5	0	0	68	25	0	0	111	10%
Stinnie	IA	Ρ	A	٩	IA	A	A	IA	DNP	e	2	DNP	0	0	25	0	A	30	7%

KEY DNP= Did Not Play A= Inactive RR= Injured Reserve IR/DR= Injured Reserve/Designated to Return N/A= Not With Team PS= Practice Squad PUP= Reserve/Physically Unable to Perform R/S= Reserve/Suspended List W/__=With Other Team

						2020 PI	ГАУТІІ	PLAYTIME PERCENTAGES - DEFENSE	CENT	AGES -	DEFEN	SE							
DEFENSE	ON@	CAR	@DEN	LAC	@CHI	89	@LVR	ØNYG	ON	@CAR	LAR	КC	NIN	@ATL	@DET	ATL	@WAS I	PLAYS	РСТ
TOTAL PLAYS	68	73	63	53	63	63	65	74	73	48	72	62	62	65	53	72	72	1,135	
DEFENSIVE LINE																			
Suh	56	55	45	45	53	43	43	53	53	42	62	50	54	42	34	56	09	846	75%
Vea	57	41	37	44	44	R	R	R	R	R	R	R	R	R	R	R	R	223	%02
Gholston	34	37	28	24	37	32	45	45	48	31	47	46	45	40	25	42	40	646	57%
Nunez-Roches	25	34	29	14	19	36	35	32	55	17	32	28	38	29	21	38	33	515	45%
McLendon	۲۸۷/w	۲۲N/w	۲۲N/w	۲۲N/w	۲۲N/w	۲۲N/w	25	40	41	18	27	27	43	25	19	C-19	C-19	265	39%
Lebetter	PS	PS	PS	PS	PS	24	PS	PS	PS	PS	PS	PS	IA	18	12	IA	IA	54	30%
K. Davis	IA	IA	١A	IA	IA	IA	١A	IA	IA	ΡI	IA	23	IA	١A	IA	14	18	55	25%
B. Potoa'e	PS	PS	ЪS	PS	PS	ЪS	PS	PS	PS	PS	PS	PS	ЪS	PS	PS	17	4	21	15%
O'Connor	5	-	0	0	-	2	7	4	8	0	2	٢	22	0	4	5	0	62	5%
LINEBACKERS																			
White	68	73	63	53	63	63	65	74	73	48	72	79	79	65	53	C-19	C-19	991	100%
David	68	73	63	51	63	63	65	74	73	48	72	52	62	65	48	72	72	1,128	%66
Pierre-Paul	65	65	49	48	55	58	56	70	58	43	20	20	67	56	47	99	63	1,006	89%
Barrett	60	69	47	49	55	57	50	62	50	44	99	59	52	59	43	C-19	64	886	83%
Nelson	3	11	27	8	14	15	22	24	22	11	9	28	36	14	15	66	15	337	33%
Minter	0	1	0	2	1	0	٢	0	2	1	1	1	3	1	9	72	66	158	14%
Gil	IA	IA	١A	Ρ	0	0	9	-	9	0	0	0	0	0	0	6	0	22	2%
Bell	0	0	0	0	0	IA	A	PS	PS	PS	PS	PS	PS	PS	PS	PS	PS	0	%0
Russell	PS	PS	PS	PS	PS	0	0	0	0	0	0	0	0	0	0	3	N/A	3	%0
Cichy	0	0	0	0	0	R	R	IR	R	IR	R	١A	W/NE	W/NE	w/NE	0	2	2	%0
DEFENSIVE BACKS																			
Winfield Jr.	68	72	63	53	62	59	64	74	71	48	71	78	78	65	39	69	72	1,106	97%
C. Davis	68	72	63	53	63	63	58	74	73	47	72	79	79	40	IA	IA	72	976	97%
Whitehead	62	73	63	53	63	60	56	55	66	34	50	70	55	49	47	62	62	980	86%
Murphy-Bunting	68	72	19	53	62	63	64	38	26	32	58	77	78	65	38	69	72	954	84%
Dean	35	54	55	33	39	45	40	74	71	48	38	ΡI	٩	51	53	72	22	765	78%
Cockrell	N/A	N/A	PS	PS	0	0	0	0	0	1	24	63	38	16	45	50	9	243	21%
Edwards	0	0	42	0	0	10	13	20	7	15	22	6	23	15	5	7	14	202	18%
Miller	PS	PS	PS	PS	PS	PS	PS	PS	PS	PS	PS	2	0	PS	15	0	IA	17	6%
Adams	9	0	0	0	0	0	0	0	0	0	0	0	0	0	14	3	0	23	2%
R. Smith	0	0	0	0	0	0	0	0	0	0	0	0	0	0	0	0	0	0	%0
Motley	Ρ	Ρ	0	0	DNP	N/A	N/A	N/A	N/A	N/A	N/A	N/A	N/A	N/A	N/A	N/A	N/A	0	%0
Wilkins	A	0	N/A	N/A	N/A	N/A	PS	PS	PS	PS	PS	PS	PS	PS	PS	PS	N/A	0	%0

N/A= Not With Team PS= Practice Squad PUP= Reserve/Physically Unable to Perform R/S= Reserve/Suspended List R/CE=Reserve/Commisioner's Exempt List W/__eWith Other Team

TAMPA BAY BUCCANEERS' 2020 PERSONNEL LOG (By Date)

January 7 – Signed OLB Quinton Bell, C Anthony Fabiano, S Deiondre' Hall, DL Jeremiah Ledbetter, TE Jordan Leggett, CB Herb Miller, T Brad Seaton and RB Aca'Cedric Ware to futures contracts.

March 13 – Signed TE Tanner Hudson to exclusive rights contract.

March 16 – Re-signed OLB **Jason Pierre-Paul**. Placed franchise tag on OLB **Shaquil Barrett**. Hired **Keith Tandy** as a Defensive/Special Teams Assistant. Hired **Cory Bichey** as an Assistant Strength & Conditioning Coach.

March 19 - Re-signed TE Antony Auclair and WR Bryant Mitchell.

March 20 - Signed QB Tom Brady and T Joe Haeg.

March 21 - Re-signed ILB Kevin Minter.

March 24 – Re-signed S Andrew Adams and DL Rakeem Nuñez-Roches.

March 26 - Re-signed DL Ndamukong Suh.

March 28 – Re-signed CB Ryan Smith.

April 3 – Re-signed QB Blaine Gabbert.

April 21 – Acquired TE **Rob Gronkowski** and a 2020 seventh-round draft pick from the New England Patriots in exchange for a 2020 fourth-round draft pick.

April 29 – Exercised fifth-year option on TE O.J. Howard.

May 1 – Awarded K Elliott Fry off waivers from the Carolina Panthers.

May 4 – Signed OLB Michael Divinity, OLB Cam Gill, S Javon Hagan, WR John Hurst, WR Travis Jonsen, G Nick Leverett, G John Molchon, CB Parnell Motley, WR Josh Pearson, OLB Nasir Player, DT Benning Potoa'e, C Zach Shackelford and QB Reid Sinnett as college free agents.

May 5 – Re-signed T Josh Wells.

July 15 – Signed OLB Shaquil Barrett to franchise tag tender.

July 28 – Signed RB Raymond Calais, DL Khalil Davis, WR Tyler Johnson, OLB Chapelle Russell, RB Ke'Shawn Vaughn, S Antoine Winfield Jr. and T Tristan Wirfs. Placed S Justin Evans on Active/PUP list. Waived/NFI LB Kendell Beckwith. Placed RB Ke'Shawn Vaughn on the Reserve/COVID-19 list.

July 30 – Waived S Deiondre' Hall and TE Jordan Leggett.

July 31 – Placed RB Raymond Calais and RB Aca'Cedric Ware on the Reserve/COVID-19 list. Waived WR Jaydon Mickens, LB Nasir Player and WR Spencer Schnell.

August 4 – Signed RB LeSean McCoy.

August 6 – Placed T Brad Seaton on the Reserve/Opt-Out list. Activated RB Raymond Calais and RB Aca'Cedric Ware from the Reserve/COVID-19 list. Waived DB M.J. Stewart and RB Aca'Cedric Ware.

August 9 – Signed WR Jaydon Mickens. Activated RB Ke'Shawn Vaughn from the Reserve/COVID-19 list.

August 10 – Waived (injured) WR Travis Jonsen.

August 16 – Signed DL Kyle Love.

August 23 – Placed WR John Franklin III and RB T.J. Logan on Injured Reserve.

August 25 – Signed WR Spencer Schnell.

August 27 – Signed C A.Q. Shipley.

September 1 – Signed K Ryan Succop. Waived K Elliott Fry.

September 3 – Released DL Kyle Love.

September 5 – Released C A.Q. Shipley. Waived G Zack Bailey, RB Raymond Calais, OLB Kahzin Daniels, ILB Noah Dawkins, OLB Michael Divinity, S D'Cota Dixon, C Anthony Fabiano, K Matt Gay, WR Cyril Grayson, S Javon Hagan, TE Tanner Hudson, DL Jeremiah Ledbetter, G Nick Leverett, TE Codey McElroy, CB Herb Miller, WR Bryant Mitchell, RB Dare Ogunbowale, WR Josh Pearson, DL Benning Potoa'e, ILB Chapelle Russell, WR Spencer Schnell, C Zach Shackelford, QB Reid Sinnett and CB Mazzi Wilkins.

September 6 – Signed RB Leonard Fournette and C A.Q. Shipley. Placed WR John Hurst and G John Molchon on Injured Reserve (minor). Signed G Zack Bailey, RB Raymond Calais, S D'Cota Dixon, WR Cyril Grayson, S Javon Hagan, TE Tanner Hudson, DL Jeremiah Ledbetter, G Nick Leverett, CB Herb Miller, WR Josh Pearson, DL Benning Potoa'e, ILB Chapelle Russell, C Zach Shackelford, QB Reid Sinnett and CB Mazzi Wilkins to the practice squad. Calais was signed to the Rams 53-man roster and removed from Tampa Bay's practice squad.

September 8 – Signed K **Greg Joseph** and QB **Josh Rosen** to the practice squad. Released QB **Reid Sinnett** from the practice squad.

September 10 – Signed RB Kenjon Barner to the practice squad.

September 18 – Placed TE Antony Auclair on Injured Reserve (minor designation).

September 19 – Signed CB Mazzi Wilkins from the practice squad.

September 21 - Waived CB Mazzi Wilkins.

September 22 - Released C Zach Shackelford from practice squad.

September 23 – Signed TE **Tanner Hudson** from practice squad. Signed CB **Ross Cockrell** and TE **Daniel Helm** to practice squad. Re-signed C **Zach Shackelford** to practice squad.

September 30 – Signed WR **Isaac Whitney** to the practice squad. TE **Daniel Helm** was signed to the San Francisco 49ers active roster and removed from Tampa Bay's practice squad.

October 5 – Signed WR **Cyril Grayson** from practice squad. Placed TE **O.J. Howard** on Injured Reserve.

October 6 – Placed RB Kenjon Barner on the Reserve/Suspended list.

October 12 – Signed ILB Chapelle Russell from the practice squad. Placed ILB Jack Cichy and DL Vita Vea on Injured Reserve. Waived CB Parnell Motley. Signed WR Travis Jonsen, TE Codey McElroy and RB Aca'Cedric Ware to practice squad. Released C Zach Shackelford from practice squad.

October 13 – Signed CB **Ross Cockrell** to the active roster. Signed OLB **Tegray Scales** to the practice squad.

October 20 – Acquired NT **Steve McLendon** and a 2023 seventh-round pick from the New York Jets in exchange for a 2022 sixth-round selection. Activated WR John Hurst from Injured Reserve. Waived WR John Hurst. Signed DL **Kobe Smith** and CB **Mazzi Wilkins** to the practice squad. Released S **D'Cota Dixon** from the practice squad.

October 22 – Signed WR **John Hurst** to the practice squad. Released WR **Isaac Whitney** from the practice squad.

October 26 - Waived OLB Quinton Bell.

October 27 – Signed WR **Antonio Brown**, who remains on the **Reserve/Suspended** list. Released LB **Tegray Scales** from the practice squad.

October 28 – Signed OLB Quinton Bell to the practice squad.

October 30 - Activated OL John Molchon from the Reserve/Injured list.

October 31 – Activated TE **Antony Auclair** from the Reserve/Injured List. Waived OL **John Molchon**.

November 3 – Activated WR Antonio Brown from the Reserve/Suspended list. Waived WR Cyril Grayson. Signed OL John Molchon to the practice squad. Activated RB Kenjon Barner from the Reserved/Suspended list to the practice squad. Released G Zack Bailey and RB Aca'Cedric Ware from the practice squad.

November 4 - Placed DL William Gholston on the Reserve/COVID-19 list.

November 5 – Signed WR **Cyril Grayson** to the practice squad. Released WR **John Hurst** from the practice squad.

November 7 - Activated DL William Gholston from the Reserve/COVID-19 list.

November 14 – Placed WR **Jaydon Mickens** and WR **Cyril Grayson** (practice squad) on the Reserve/COVID-19 list.

November 19 – Activated WR Cyril Grayson (practice squad) from the Reserve/COVID-19 list.

November 20 – Placed RB T.J. Logan on the Reserve/COVID-19 list.

November 28 – Activated LB **Jack Cichy** from Injured Reserve. Placed C **A.Q. Shipley** on Injured Reserve. Placed DL **Vita Vea** (injured reserve) on the Reserve/COVID-19 list.

November 30 – Activated RB **T.J. Logan** (injured reserve) and WR **Jaydon Mickens** from the Reserve/COVID-19 list. Placed DL **Benning Potoa'e** (practice squad) on the Reserve/COVID-19 list.

December 2 – Signed DL Jeremiah Ledbetter from the practice squad. Waived LB Jack Cichy.

December 5 – Activated DL **Benning Potoa'e** (practice squad) and DL **Vita Vea** (injured reserve) from the Reserve/COVID-19 list.

December 7 – Signed RB Kenjon Barner from the practice squad. Waived WR Jaydon Mickens.

December 8 – Signed OL Ted Larsen to the practice squad.

December 9 – Signed WR Jaydon Mickens to the practice squad.

December 15 – Placed P **Bradley Pinion**, K **Ryan Succop** and LS **Zach Triner** on the Reserve/COVID-19 list.

December 16 - Placed RB Ronald Jones II on the Reserve/COVID-19 list.

December 18 – Placed T **Donovan Smith** on the Reserve/COVID-19 list. Removed P **Bradley Pinion**, K **Ryan Succop** and LS **Zach Triner** from the Reserve/COVID-19 list. Signed P **Dustin Colquitt** and LS **Garrison Sanborn** to the practice squad.

December 21 – Placed practice squad WR **Cyril Grayson** on Injured Reserve. Released WR **Josh Pearson** from the practice squad.

December 22 - Activated T Donovan Smith from the Reserve/COVID-19 list.

December 23 – Waived S **Justin Evans**. Signed WR **Josh Pearson** to the practice squad. QB **Josh Rosen** was signed to the San Francisco 49ers off the Buccaneers' practice squad, while P **Dustin Colquitt** was signed to the Jacksonville Jaguars off Tampa Bay's practice squad.

December 25 – Signed QB Drew Stanton.

December 29 – Activated RB Ronald Jones II from Reserve/COVID-19 list.

December 30 – Signed WR **Jaydon Mickens** from the practice squad to the active roster. Placed RB **Kenjon Barner** on the Reserve/Injured list.

December 31 – Signed P Matt Wile to the practice squad.

January 1 – Placed OLB Shaquil Barrett, DL Steve McLendon and LB Devin White on the Reserve/COVID-19 list.

January 2 – Signed LB Jack Cichy off of the New England Patriots practice squad.

January 5 – Signed RB C.J. Prosise to the practice squad. Released CB Mazzi Wilkins from the practice squad.

January 6 – Activated OLB Shaquil Barrett from the Reserve/COVID-19 list. Signed LB Deone Bucannon to the practice squad. Released G Nick Leverett from the practice squad.

January 8 – Waived LB Chapelle Russell.

January 11 – Activated DT Steve McLendon and LB Devin White from the Reserve/COVID-19 list. Placed LB Kevin Minter on the Reserve/COVID-19 list.

TAMPA BAY BUCCANEERS' 2020 PERSONNEL LOG (By Player and Coach)

Adams, Andrew	
March 24 Auclair, Antony	TE
March 19	Re-signed
Sept. 18	Placed on Injured Reserve (minor)
Oct. 31	Re-signed Placed on Injured Reserve (minor) Activated from Reserve/Injured list
Bailey, Zack	G
Sept. 5	Waived
Sept. 6	Signed to practice squad
Nov. 3	Waived Signed to practice squad Released from practice squad
Barner, Kenion	
Sept. 10	Signed to practice squad Placed on Reserve/Suspended list Activated from Reserve/Suspended list to practice squad Signed to active roster Placed on Reserve/Injured list
Oct. 6	Placed on Reserve/Suspended list
Nov. 3	Activated from Reserve/Suspended list to practice squad
Dec. 7	Signed to active roster
Dec. 30	Placed on Reserve/Injured list
Barrett, Shaquil	OLB
	Given franchise lad
July 15	Signed franchise tag tender Placed on Reserve/COVID-19 list Activated from Reserve/COVID-19 list
Jan. 1	Placed on Reserve/COVID-19 list
Jan. 6	Activated from Reserve/COVID-19 list
Beckwith, Kendell	LB
July 28	Waived/NFI
Bell Quinton	OLB
January 7	Signed to futures contract
Oct. 26	Waived
Oct. 28	Signed to futures contract Waived Signed to practice squad
Bichey, Cory	
March 16	Named Assistant Strength & Conditioning Coach
Brady, Tom March 20 Brown, Antonio	
March 20	Signed contract
Brown, Antonio	Cirred contract
UCL 27	Signed contract Activated from Reserve/Suspended list
NUV. J	
Bucannon, Deone Jan. 6	
Calais Paymond	Signed to practice squad
Calais, Raymond July 28	Signed contract
July 31	Signed contract Placed on Reserve/COVID-19 list
August 6	Activated from Reserve/COVID-19 list
Sept. 5	Waived
Sept. 6	Signed to practice squad
Sept. 6	Removed from Tampa Bay's Practice Squad (Signed by LA Rams)
Cichy, Jack	
-	Placed on Injured Reserve (minor)
Nov. 28	Activated from Injured Reserve (minor)
Dec. 2	Waived
Cockrell, Ross	
	Signed to practice squad
Oct. 13	Signed to active roster
Colquitt, Dustin	
Dec. 18	Signed to practice squad
Dec. 23	Removed from Tampa Bay's Practice Squad (Signed by Jacksonville)
Daniels, Kahzin	
Sept. 5	Waived
Davis, Khalil	
July 28	Signed contract
Dawkins, Noah	
Sept. 5	Waived

Divinity, Michael	OLB
	Signed contract
Sept. 5	Waived
Sept. 5 Dixon, D'Cota Sept. 5	S
Sept. 5	Waived Signed to practice squad
Sept. 6	Signed to practice squad
Oct. 20	Released from practice squad
Evans, Justin	S
July 28	Placed on Active/PUP List
	Waived
Fabiano, Anthony	C
January 7	Signed to futures contract Waived
Sept. 5	Waived
Franklin III, John	WR
	Placed on Injured Reserve
Fry, Elliott	K
May 1	Awarded off waivers from the Carolina Panthers
September 1	
Gabbert, Blaine	
April 3	Re-signed
Gay, Matt	K
Sept. 5	
Gholston, William	DL
	Placed on Reserve/COVID-19 list
	Activated from Reserve/COVID-19 list
Gill, Cam	
Mav 4	Signed contract
May 4 Grayson, Cyril	
Sept. 5	Waived
Sept. 6	Signed to practice squad
Oct. 5	Signed to practice squad Signed to active roster
Nov 3	Waived
Nov. 5	Signed to practice squad Placed on the Reserve/COVID-19 list Activated from the Reserve/COVID-19 list
Nov. 14	Placed on the Reserve/COVID-19 list
Nov. 19	Activated from the Reserve/COVID-19 list
	Placed on Injured Reserve
Gronkowski, Rob	
	Acquired via trade from the New England Patriots, along with a 2020 seventh-round
	pick, in exchange for a 2020 fourth-round pick
Hagan, Javon	
May 4	Signed contract
May 4 Sept. 5	Waived
Sept. 6	Signed to practice squad
Haeg, Joe	
March 20	Signed contract
March 20 Hall, Deiondre'	
	Signed to futures contract
July 30	Waived
Helm, Daniel	
	Signed to practice squad
Sept. 23	Removed from Tampa Bay's Practice Squad (Signed by San Francisco)
Howard, O.J.	Temoveu nom rampa bay's Fractice Squad (Signed by San Francisco)
	Fifth-year option exercised
Oct. 5	Placed on Injured Reserve
Hudson, Tanner	
January 7	Signed exclusive rights contract
Sept. 5	Waived
Sept. 6	Signed to practice squad
Sept. 23	Signed to active roster

Hurst, John WR Signed contract May 4 Oct. 20 Activated from Injured Reserve Oct. 20 Waived Signed to practice squad Oct. 22 Released from practice squad Nov. 5 Johnson, Tyler WR Signed contract July 28 Jonsen, Travis..... WR Signed contract May 4 Waived (injured) August 10 Oct. 12 Signed to practice squad Joseph, Greg..... K Signed contract Sept. 8 Jones II, Ronald RB Dec. 16 Placed on Reserve/COVID-19 list Dec. 29 Activated from Reserve/COVID-19 list Larsen, Ted..... OL Signed to practice squad Dec. 8 Ledbetter, Jeremiah DL January 7 Signed to futures contract Sept. 5 Waived Sept. 6 Signed to practice squad Signed to active roster Dec. 2 Leggett, Jordan TE Signed to futures contract January 7 Waived Julv 30 Leverett, Nick G May 4 Signed contract Sept. 5 Waived Signed to practice squad Sept. 6 Released from practice squad Jan. 6 Logan, T.J. RB Placed on Injured Reserve August 23 Placed on Reserve/COVID-19 list Nov. 20 Love, Kyle DL August 16 Signed contract Sept. 3 Released McCoy, LeSean RB August 4 Signed contract McElroy, Codey TE Sept. 5 Waived Signed to practice squad Oct. 12 McLendon, Steve NT Acquired via trade from the New York Jets, along with a 2023 seventh-round pick, in Oct. 20 exchange for a 2022 sixth-round pick Placed on Reserve/COVID-19 list Jan. 1 Activated from Reserve/COVID-19 list Jan. 11 Mickens, Jaydon WR July 31 Waived Signed contract August 9 Nov. 14 Placed on the Reserve/COVID-19 list Nov. 30 Activated from Reserve/COVID-19 list Dec. 7 Waived Dec. 9 Signed to practice squad Signed to active roster Dec. 30 Miller, Herb DB January 7 Signed to futures contract Sept. 5 Waived Sept. 6 Signed to practice squad

Minter, Kevin LB March 21 **Re-signed** Placed on Reserve/COVID-19 list Jan. 11 Mitchell, Bryant WR March 19 Re-signed Waived Sept. 5 Molchon, John..... G Signed contract May 4 Placed on Reserve/Injured list (minor) Sept. 6 Activated from Reserve/Injured list Oct. 30 Oct. 31 Waived Signed to practice squad Nov. 3 Motley, Parnell..... CB Signed contract May 4 Waived Oct. 12 Nuñez-Roches, Rakeem DL March 24 **Re-signed** Ogunbowale, Dare RB Sept. 5 Waived Pearson, Josh WR May 4 Signed contract Sept. 5 Waived Signed to practice squad Sept. 6 Released from practice squad Dec. 21 Dec. 23 Signed to practice squad Pierre-Paul, Jason......OLB March 16 **Re-signed** Pinion, Bradley.....P Dec. 15 Placed on Reserve/COVID-19 list Dec. 18 Removed from Reserve/COVID-19 list Player, Nasir OLB Signed contract May 4 Waived July 31 Potoa'e, Benning..... DL Signed contract May 4 Sept. 5 Waived Sept. 6 Signed to practice squad Nov. 30 Placed on Reserve/COVID-19 list Activated from Reserve/COVID-19 list (Remains on Practice Squad) Dec. 5 Rosen, Josh..... QB Sept. 8 Signed contract Dec. 23 Removed from Tampa Bay's Practice Squad (Signed by San Francisco) Prosise, C.J. RB Signed to practice squad Jan. 5 Russell, Chapelle OLB Signed contract July 28 Sept. 5 Waived Signed to practice squad Sept. 6 Oct. 12 Signed to active roster Jan. 8 Waived Sanborn, Garrison LS Signed to practice squad Dec. 18 Scales, Tegray.....OLB Oct. 13 Signed to practice squad Oct. 27 Released Seaton, Brad.....T Signed to futures contract January 7 Placed on Reserve/Opt-Out list August 6 Schnell, Spencer WR Waived July 31 Signed contract August 25 Sept. 5 Waived

Shackelford, Zach	C
May 4	Signed contract
Sept. 5	Waived Signed to practice squad Released from practice squad Signed to practice squad
Sept. 6	Signed to practice squad
Sept. 22	Released from practice squad
Sept. 23	Signed to practice squad
Oct. 12	Released from practice squad C
August 27	Cirrued contract
August 27	Signed contract
Sept. 5	Released Signod Contract
Nov 28	Signed Contract Placed on Injured Reserve
Sinnett, Reid	OB
May 4	Signed contract
Sept. 5	Signed contract Waived Signed to practice squad
Sept. 6	Signed to practice squad
Sept. 7	Released from practice squad
Smith, Donovan	T
Dec 18	Placed on Reserve/COVID-19 list
Dec. 22	Activated from Reserve/COVID-19 list
Smith, Kobe	DL
Oct. 20	Signed to practice squad CB
Smith, Ryan	СВ
March 28	
Stanton, Drew	QB
Dec. 25	Signed to practice squad
Stewart, M.J.	DB
August 6	
Succop, Ryan	Signad contract
Dec 15	Signed contract Placed on Reserve/COVID-19 list
Dec. 13	Removed from Reserve/COVID-19 list
Suh, Ndamukong	Nemoved from Reserve/COVID-19 list
March 26	
Tandy, Keith	Coach
March 16	Named Defensive/Special Teams Assistant
Triner, Zach	Named Defensive/Special Teams Assistant LS
Dec. 15	Placed on Reserve/COVID-19 list
Dec. 18	Removed from Reserve/COVID-19 list.
Vaughn, Ke'Shawn	RB
July 28	Signed contract Placed on Reserve/COVID-19 list
July 28	Placed on Reserve/COVID-19 list
August 9	Activated from Reserve/COVID-19 list
	Placed on Injured Reserve
Nov. 28	
Dec. 5	Activated from Reserve/COVID-19 list (Remains on Injured Reserve)
Ware, Aca'Cedric January 7	Signed to futures contract
July 31	Placed on Reserve/COVID-19 list
August 6	Activated from Reserve/COVID-19 list
August 6	Waived
Oct. 12	Signed to practice squad
Nov. 3	Released from practice squad
Wells, Josh	
-	Re-signed
White, Devin	8
Jan. 1	Placed on Reserve/COVID-19 list
	Activated from Reserve/COVID-19 list
Whitney, Isaac	WR
Sept. 30	
Oct. 22	Signed to practice squad Released from practice squad

Wile, Matt	P
Dec. 31	Signed to practice squad
Wilkins, Mazzi	CB
Sept. 5	Waived
Sept. 6	Signed to practice squad
Sept. 19	Signed to active roster
Sept. 21	Waived
Sept. 20	Signed to practice squad
Jan. 5	Released from practice squad
Winfield Jr., Antoine	• S
July 28	Signed contract
Wirfs, Tristan	T
July 28	Signed contract

2020 TAMPA BAY BUCCANEER POSTSEASON STATISTICS

	ECORD		WON: 1	
Jan 9	w	31-23	at Washington	n/a

	BUCCANEERS	OPPONENTS
TOTAL FIRST DOWNS	26	23
Rushing	7	7
Passing	18	15
Penalty	1	1
3rd Down: Made/Att.	6/14 42.9%	7/14 50.0%
4th Down: Made/Att.	0/0 0.0%	0/1 0.0%
POSSESSION AVG.	31:12	28:48
TOTAL NET YARDS	507	375
Avg. Per Game	507.0	375.0
Total Plays	72	69
Avg. Per Play	7.0	5.4
NET YARDS RUSHING	142	86
Avg. Per Game	142.0	86.0
Total Rushes	29	23
NET YARDS PASSING	365	289
Avg. Per Game	365.0	289.0
Sacked/Yards Lost	3/16	2/17
Gross Yards	381	306
Att./Completions	40/22	44/26
Completion Pct.	55.0	59.1
Had Intercepted	0	1
PUNTS/AVERAGE	3/42.3	5/43.8
NET PUNTING AVERAGE	42.3	36.6
PENALTIES/YARDS	3/24	2/25
FUMBLES/FUMBLES LOST	2/1	0/0
TOUCHDOWNS	3	3
Rushing	1	2
Passing	2	1
Returns	0	0

SCORE BY QUARTERS	1	2	3	4	от	TOTAL
BUCCANEERS	9	9	0	13	0	31
OPPONENTS	0	7	9	7	0	23

SCORING	TD	R	Р	Rt	PAT	2P	FG	S	PTS
Succop	0	0	0	0	1-2	0	4-4	0	13
Brown	1	0	1	0	0-0	0	0-0	0	6
Fournette	1	1	0	0	0-0	0	0-0	0	6
Godwin	1	0	1	0	0-0	0	0-0	0	6
BUCCANEERS	3	1	2	0	1-2	0-1	4-4	0	31
OPPONENTS	3	2	1	0	2-2	0-1	1-1	0	23

SACKS: David 1.0, Nelson 1.0. Buccaneers 2.0, Opponents 3.0.

RUSHING			No	Yds	Avg	Lg		TD
Fournette			19	93	4.9	17		
Brown			1	22	22.0	22		
Vaughn			5	21	4.2	6		(
Miller			1	8	8.0	8		
Brady			3	-2	-0.7	0		
BUCCANEERS			29	142	4.9	22		
OPPONENTS			23	86	3.7	13		
RECEIVING			No	Yds	Avg	Lg	-	ГD
Evans			6	119	19.8	35		
Godwin			5	79	15.8	27t		
Brate			4	80	20.0	24		
Fournette			4	39	9.8	22		
Brown			2	49	24.5	36t		
Miller			1	15	15.0	15		
BUCCANEERS			22	381	17.3	36t		
OPPONENTS			26	306	11.8	36		
INTERCEPTIONS			No	Yds	Avg	Lg	-	ГD
			1	0	0.0	0		
Murphy-Bunting								
BUCCANEERS			1	0	0.0	0		
Murphy-Bunting BUCCANEERS OPPONENTS			1 0	0 0	0.0 0.0	0 0		
BUCCANEERS OPPONENTS	No	Vdc	0	0	0.0	0	1.4	в
BUCCANEERS OPPONENTS PUNTING	<u>No</u>	Yds	0 Avg	0 Net	0.0 TB	0 In20	Lg	
BUCCANEERS OPPONENTS PUNTING Pinion	3	127	0 Avg 42.3	0 Net 42.3	0.0 TB 0	0 In20 2	53	B
BUCCANEERS			0 Avg	0 Net	0.0 TB	0 In20		
BUCCANEERS OPPONENTS PUNTING Pinion BUCS OPPONENTS	3 3	127 127	0 <u>Avg</u> 42.3 42.3 43.8	0 Net 42.3 42.3 36.6	0.0 TB 0 1	0 In20 2 1	53 53 52	
BUCCANEERS OPPONENTS PUNTING Pinion BUCS OPPONENTS PUNT RETURNS	3 3	127 127	0 42.3 42.3 43.8 Ret	0 Net 42.3 42.3 36.6 FC	0.0 TB 0 1 Yds	0 In20 2 1 Avg	53 53 52 Lg	
BUCCANEERS OPPONENTS PUNTING PINION BUCS OPPONENTS PUNT RETURNS Mickens	3 3	127 127	0 42.3 42.3 43.8 Ret 2	0 <u>Net</u> 42.3 36.6 FC	0.0 TB 0 1 Yds 16	0 In20 2 1 Avg 8.0	53 53 52 Lg 9	
BUCCANEERS OPPONENTS PUNTING Pinion BUCS OPPONENTS PUNT RETURNS Mickens BUCCANEERS	3 3	127 127	0 42.3 42.3 43.8 Ret	0 Net 42.3 42.3 36.6 FC	0.0 TB 0 1 Yds	0 In20 2 1 Avg	53 53 52 Lg	
BUCCANEERS OPPONENTS PUNTING PINION BUCS OPPONENTS BUCCANEERS OPPONENTS KICKOFF RETURN	3 3 5	127 127	0 <u>Avg</u> 42.3 42.3 43.8 <u>Ret</u> 2 0 <u>Ret</u>	0 <u>Net</u> 42.3 42.3 36.6 <u>FC</u> 1 1 1 Yds	0.0 TB 0 0 1 Yds 16 16 0 Avg	0 In20 2 2 1 Avg 8.0 8.0 0.0 Lg	53 53 52 Lg 9	т
BUCCANEERS OPPONENTS PUNTING PINION BUCS OPPONENTS MICKENS BUCCANEERS OPPONENTS KICKOFF RETURN MICKENS	3 3 5	127 127	0 Avg 42.3 42.3 43.8 Ret 2 0 Ret 2 0	0 <u>Net</u> <u>42.3</u> 42.3 36.6 <u>FC</u> <u>1</u> 1 1 1 Yds 26	0.0 TB 0 0 1 Yds 16 16 0 Avg 13.0	0 1n20 2 2 1 Avg 8.0 8.0 0.0 Lg 18	53 53 52 Lg 9	T
BUCCANEERS OPPONENTS Plinion BUCS OPPONENTS PUNT RETURNS Mickens BUCCANEERS OPPONENTS KICKOFF RETURN Mickens BUCCANEERS	3 3 5	127 127	0 <u>Avg</u> 42.3 42.3 43.8 <u>Ret</u> 2 0 <u>Ret</u>	0 Net 42.3 42.3 36.6 FC 1 1 1 1 Yds <u>Yds</u> 266 266	0.0 TB 0 1 Yds 16 16 0 Avg 13.0 13.0	0 In20 2 2 1 Avg 8.0 8.0 0.0 0.0 Lg 18 18	53 53 52 Lg 9	т
BUCCANEERS OPPONENTS Plinion BUCS OPPONENTS PUNT RETURNS Mickens BUCCANEERS OPPONENTS KICKOFF RETURN Mickens BUCCANEERS	3 3 5	127 127	0 Avg 42.3 42.3 43.8 Ret 2 0 Ret 2 0	0 <u>Net</u> <u>42.3</u> 42.3 36.6 <u>FC</u> <u>1</u> 1 1 1 Yds 26	0.0 TB 0 0 1 Yds 16 16 0 Avg 13.0	0 1n20 2 2 1 Avg 8.0 8.0 0.0 Lg 18	53 53 52 Lg 9	т
BUCCANEERS OPPONENTS PUNTING PINION BUCS OPPONENTS MICKENS BUCCANEERS OPPONENTS KICKOFF RETURN MICKENS BUCCANEERS OPPONENTS FIELD GOALS	3 3 5	127 127 219 1-19	0 Avg 42.3 42.3 43.8 Ret 2 0 Ret 2 1 2 1 20-29	0 <u>Net</u> <u>42.3</u> <u>42.3</u> <u>36.6</u> <u>FC</u> <u>1</u> <u>1</u> <u>1</u> <u>1</u> <u>1</u> <u>1</u> <u>1</u> <u>36.6</u> <u>31</u> 30.39	0.0 TB 0 0 1 Yds 16 16 0 Avg 13.0 13.0 31.0 40-49	0 1n20 2 2 1 Avg 8.0 0.0 Lg 18 18 31 50+	53 53 52 Lg 9	T
BUCCANEERS OPPONENTS PUNTING Pinion BUCS OPPONENTS Mickens BUCCANEERS OPPONENTS Mickens BUCCANEERS OPPONENTS FIELD GOALS Succop	3 3 5	127 127 219 	0 42.3 42.3 42.3 43.8 Ret 2 0 Ret 2 1 2 1 2 2 1	0 Net 42.3 42.3 36.6 FC 1 1 1 1 1 1 1 26 26 31 30-39 2-2	0.0 TB 0 1 Yds 16 16 16 0 Avg 13.0 13.0 31.0 40-49 0-0	0 In20 2 2 1 Avg 8.0 8.0 0.0 Lg 18 18 31 50+ 0-0	53 53 52 Lg 9	T
BUCCANEERS OPPONENTS PUNTING Pinion BUCS	3 3 5	127 127 219 1-19	0 Avg 42.3 42.3 43.8 Ret 2 0 Ret 2 1 2 1 20-29	0 <u>Net</u> <u>42.3</u> <u>42.3</u> <u>36.6</u> <u>FC</u> <u>1</u> <u>1</u> <u>1</u> <u>1</u> <u>1</u> <u>1</u> <u>1</u> <u>36.6</u> <u>31</u> 30.39	0.0 TB 0 0 1 Yds 16 16 0 Avg 13.0 13.0 31.0 40-49	0 1n20 2 2 1 Avg 8.0 0.0 Lg 18 18 31 50+	53 53 52 Lg 9	т

OPPONENTS: (36G)

PASSING	Att	Comp	Yds	Cmp%	Yds/Att	TD	TD%	INT	INT%	Lg	Sack/Lost	Rating
Simms	40	22	381	55.0	9.53	2	5.0	0	0.0	36t	3/16	104.3
BUCCANEERS	40	22	381	55.0	9.53	2	5.0	0	0.0	36t	3/16	104.3
OPPONENTS	44	26	306	59.1	6.95	1	2.3	1	2.3	36	2/17	78.4

2020 BUCCANEERS POSTSEASON DEFENSIVE STATISTICS

	1	Тас	kles		I	Sacks		Ir	nterce	ption	s		Fum	bles	
Player	Solo	Ast. 1	otal	TFL	Sack	Yds	QBH	INT	Yds	TD	PD	FF	FR	Yds	TD
Lavonte David	8	1	9	1	1.0	11.0	1	-	-	-	1	-	-	-	-
Carlton Davis	8	1	9	-	-	-	-	-	-	-	2	-	-	-	-
Jamel Dean	7	0	7	-	-	-	-	-	-	-	-	-	-	-	-
Antoine Winfield, Jr.	6	0	6	2	-	-	-	-	-	-	-	-	-	-	-
Kevin Minter	3	3	6	-	-	-	-	-	-	-	1	-	-	-	-
Mike Edwards	3	1	4	-	-	-	-	-	-	-	1	-	-	-	-
Jason Pierre-Paul	2	1	3	1	-	-	1	-	-	-	1	-	-	-	-
Ndamukong Suh	1	2	3	-	-	-	1	-	-	-	-	-	-	-	-
Sean Murphy-Bunting	1	1	2	-	-	-	-	1	0	0	1	-	-	-	-
Shaquil Barrett	1	1	2	1	-	-	-	-	-	-	-	-	-	-	-
Rakeem Nunez-Roches	0	2	2	-	-	-	1	-	-	-	-	-	-	-	-
Anthony Nelson	1	0	1	1	1.0	6.0	1	-	-	-	-	-	-	-	-
Will Gholston	0	0	0	-	-	-	1	-	-	-	-	-	-	-	-
Jordan Whitehead	0	0	0	-	-	-	-	-	-	-	1	-	-	-	-
Totals	41	13	54	6	2.0	17.0	6	1	0	0	8	0	0	0	0

2020 POSTSEASON SPECIAL TEAMS STATISTICS

Player		ackles Ast. T		Fu FF	TD	
Ryan Smith	1	0	1	-	-	-
Totals	1	0	1	0	0	0

Own Fumbles							
-	Tota	l Lost	OR	OOB			
Cam Brate	1	0	1	0			
Ke'Shawn Vaughn	1	1	0	0			
Totals	2	1	1	0			

Miscellaneous	Tackles/F	Rs	
	Tackles	FF	FR
Cam Brate	0	0	1
Totals	0	0	1

Return Touchdowns

Safeties

(IR - inj. reserve; PS - practice squad; N - not on team)

2020 TAMPA BAY BUCCANEERS REGULAR SEASON STATISTICS

2020 R	ECOP	D			wo	N:	11	10	ST:	5		
Sept 13		23-34				w Orle				n/a		
Sept 20		31-17				OLINA				n/a		
Sept 27		28-10			at De					5,226		
Oct 4		38-31				CHAR	GERS			6,383		
Oct 8		19-20				icago	.,			n/a		
Oct 18 Oct 25		38-10 15-20				EN BA				15,540		
Oct 25						s Vega				n/a		
Nov. 2		25-23				Y. Gia				n/a		
Nov 8		3-38				ORLE	ANS			15,740		
Nov 15		6-23				rolina				5,815		
Nov 23		24-27				RAMS	-			15,730		
Nov 29	L 2	24-27				SAS C				15,950		
D 40						e week				10.001		
Dec 13		26-14				IESOT	А			16,031		
Dec 20		31-27			at Atl					10,703		
Dec 26		7-7			at De					n/a		
Jan 3	W 4	4-27			ATLA	ANTA				16,009		
	<u>,</u>											
OTAL FIRST DO	MNS			BUCC	ANE	ERS 364			OPPON	1ENTS 319		
Rushing						82				78		
Passing						82 238				215		
						230 44				215		
Penalty 3rd Down: Made	/ 4 ++			02/2	191 43				00/00/	20 5 40.0%		
4th Down: Made					/14 57					56.0%		
OSSESSION AV				0		8:54			14/23	31:06		
OTAL NET YARD						0.54 6145				5234		
	13											
Avg. Per Game						84.1 1017				327.1 1023		
Total Plays												
Avg. Per Play						6.0 1519				5.1		
ET YARDS RUSH				1289								
Avg. Per Game			94.9							80.6		
Total Rushes						369		35				
ET YARDS PASS	SING					1626				3945		
Avg. Per Game						89.1				246.6		
Sacked/Yards Lo	ost					/150				48/366		
Gross Yards						1776				4311		
Att./Completions						/410				517/426		
Completion Pct.						65.5				69.0		
Had Intercepted						12				15		
UNTS/AVERAGE						45.2				66/44.8		
ET PUNTING AV						40.2				41.5		
ENALTIES/YARD						/715			9	95/1015		
UMBLES/FUMBL	ES LOST					12/5				20/10		
OUCHDOWNS						59				42		
Rushing						16				10		
Passing						42				29		
Returns						1				3		
CORE BY QUA	RTERS			1	2	3	4	от	1	TOTAL		
PPONENTS				88	157	112	135			492		
				100	117	77	61			355		
	TD	R	P 0	Rt 0		PAT	2P	FG 28-31	<u>S</u>	PTS 126		
CORING				0	5	2-57	0 0		0	136		
CORING	0	0					0	0-0	0	78		
CORING uccop vans	0 13	0	13	0		0-0		~ ~				
CORING uccop vans ones	0 13 8	0 7	13 1	0		0-0	0	0-0	0	48		
CORING uccop vans ones iodwin	0 13 8 7	0 7 0	13 1 7	0 0 0		0-0 0-0	0	0-0	0	42		
CORING uccop vans ones odwin ironkowski	0 13 8 7 7	0 7 0 0	13 1 7 7	0 0 0 0		0-0 0-0 0-0	0 0 0	0-0 0-0	0 0	42 42		
CORING uccop vans ones odwin Gronkowski	0 13 8 7	0 7 0	13 1 7	0 0 0		0-0 0-0	0	0-0	0	42		
CORING uccop vans oones oodwin irronkowski ournette rown	0 13 8 7 7 6 4	0 7 0 0 6 0	13 1 7 7 0 4	0 0 0 0 0		0-0 0-0 0-0 0-0 0-0	0 0 0 0	0-0 0-0 0-0 0-0	0 0 0 0	42 42 36 24		
CORING uccop vans ones odwin ironkowski ournette rown rady	0 13 8 7 7 6 4 3	0 7 0 0 6 0 3	13 1 7 7 0 4 0	0 0 0 0 0 0		0-0 0-0 0-0 0-0 0-0 0-0	0 0 0 0 0	0-0 0-0 0-0 0-0 0-0	0 0 0 0	42 42 36 24 18		
CORING uccop vans ones odwin ironkowski ournette rown rady liller	0 13 8 7 7 6 4 3 3	0 7 0 0 6 0 3 0	13 1 7 0 4 0 3	0 0 0 0 0 0 0		0-0 0-0 0-0 0-0 0-0 0-0 0-0	0 0 0 0	0-0 0-0 0-0 0-0 0-0 0-0	0 0 0 0 0	42 42 36 24 18 18		
CORING uccop vans ones odwin ironkowski ournette rown rady tiller	0 13 8 7 7 6 4 3 3 2	0 7 0 0 6 0 3	13 1 7 0 4 0 3 2	0 0 0 0 0 0 0 0		0-0 0-0 0-0 0-0 0-0 0-0 0-0 0-0 0-0	0 0 0 0 0	0-0 0-0 0-0 0-0 0-0	0 0 0 0 0 0 0	42 42 36 24 18 18 12		
CORING uccop vans ones oodwin ironkowski ournette rown rady tillier rate	0 13 8 7 7 6 4 3 3 2 2	0 7 0 0 6 0 3 0	13 1 7 0 4 0 3	0 0 0 0 0 0 0		0-0 0-0 0-0 0-0 0-0 0-0 0-0	0 0 0 0 0 0	0-0 0-0 0-0 0-0 0-0 0-0	0 0 0 0 0	42 42 36 24 18 18 12		
CORING uccop vans ones sodwin ironkowski ournette rown rady liller rate loward	0 13 8 7 7 6 4 3 3 2	0 7 0 0 6 0 3 0 0	13 1 7 0 4 0 3 2	0 0 0 0 0 0 0 0		0-0 0-0 0-0 0-0 0-0 0-0 0-0 0-0 0-0	0 0 0 0 0 0 0	0-0 0-0 0-0 0-0 0-0 0-0 0-0	0 0 0 0 0 0 0	42 42 36 24 18 18 12 12		
CORING uccop vans oodwin isronkowski ournette rown rady tiiller rate loward ohnson	0 13 8 7 7 6 4 3 3 2 2	0 7 0 6 0 3 0 0 0	13 1 7 7 0 4 0 3 2 2	0 0 0 0 0 0 0 0 0		0-0 0-0 0-0 0-0 0-0 0-0 0-0 0-0 0-0 0-0	0 0 0 0 0 0 0 0 0	0-0 0-0 0-0 0-0 0-0 0-0 0-0 0-0	0 0 0 0 0 0 0 0	42 42 36 24		
CORING uccop vans ones odwin ironkowski ournette rown rady liller rate oward ohnson ean	0 13 8 7 7 6 4 3 3 2 2 2 2	0 7 0 6 0 3 0 0 0 0 0	13 1 7 0 4 0 3 2 2 2	0 0 0 0 0 0 0 0 0 0 0		0-0 0-0 0-0 0-0 0-0 0-0 0-0 0-0 0-0 0-0	0 0 0 0 0 0 0 0 0 0	0-0 0-0 0-0 0-0 0-0 0-0 0-0 0-0 0-0	0 0 0 0 0 0 0 0 0	42 42 36 24 18 18 12 12 12 12 6		
CORING uccop vans ones jodwin ironkowski ournette rown rady tiller rate loward ohnson eaan aughn	0 13 8 7 7 6 4 3 3 2 2 2 2 1	0 7 0 6 0 3 0 0 0 0 0 0	13 1 7 0 4 0 3 2 2 2 2 0	0 0 0 0 0 0 0 0 0 0 0 0 0 1)	0-0 0-0 0-0 0-0 0-0 0-0 0-0 0-0 0-0 0-0	0 0 0 0 0 0 0 0 0 0 0 0	0-0 0-0 0-0 0-0 0-0 0-0 0-0 0-0 0-0 0-0	0 0 0 0 0 0 0 0 0 0 0 0	42 42 36 24 18 12 12 12 6 6		
CORING CUCCOP Vivans ones Sodwin Sronkowski ournette vrown irady iriady iriady iriady liller iriate Ioward ohnson Jean lean tarett UUCCANEERS	0 13 8 7 7 6 4 3 3 2 2 2 2 1 1	0 7 0 6 0 3 0 0 0 0 0 0 0 0	13 1 7 7 0 4 0 3 2 2 2 0 1	0 0 0 0 0 0 0 0 0 0 0 0 0 1		0-0 0-0 0-0 0-0 0-0 0-0 0-0 0-0 0-0 0-0	0 0 0 0 0 0 0 0 0 0 0 0 0	0-0 0-0 0-0 0-0 0-0 0-0 0-0 0-0 0-0 0-0	0 0 0 0 0 0 0 0 0 0 0 0 0 0	42 42 36 24 18 18 12 12 12		

SACKS: Pierre-Paul 9.5, White 9.0, Barrett 8.0, Suh 6.0, Gholston 3.0, Winfield 3.0, Vea 2.0, Whitehead 2.0, David 1.5, Ledbetter 1.0, Nelson 1.0, O'Connor 1.0, Watson 1.0. Buccaneers 48.0, Opponents 22.0.

FUM/LOST: Brady 4/1, Jones 2/2, Edwards 1/1, Vaughn 1/1, Gabbert 1.0, Godwin 1/0, Gronkowski 1.0, Jensen 1/0.

RUSHING			No	Yds	Avg	Lg		TD
Jones			192	978	5.1	98t		7
Fournette			97	367	3.8	46t		6
Vaughn			26	109	4.2	19		0
McCoy			10	31	3.1	14		0
Gabbert			9	16	1.8	16		0
Miller			3	14	4.7	7		0
Brady			30	6	0.2	4		3
Brown			2	-2	-1.0	1		0
BUCCANEERS			369	1519	4.1	98t		16
OPPONENTS			358	1289	3.6	62		10
RECEIVING			No	Yds	Avg	Lg		тр
Evans			70	1006	14.4	50		13
Godwin			65	840	12.9	47		7
Gronkowski			45	623	13.8	48		7
Brown			45	483	10.7	46t		4
Fournette			36	233	6.5	20		0
Miller			33	501	15.2	48t		3
Brate			28	282	10.1	25		2
Jones			28	165	5.9	37t		1
McCoy			15	101	6.7	15		0
Johnson			12	169	14.1	35		2
Howard			11	146	13.3	33		2
Watson			7	94	13.4	36		0
Mickens			7	58	8.3	11		0
Vaughn			5	34	6.8	13		1
Hudson			3	41	13.7	20		0 0
BUCCANEERS			410	4776	11.6	50		42
OPPONENTS			426	4311	10.1	75t		29
INTERCEPTION	15		No	Yds	Avg	Lg		TD
Davis			4	42	10.5	34		0
Edwards			2	67	33.5	37		0
Pierre-Paul			2	15	7.5	15		0
Whitehead			2	2	1.0	2		0
Dean			1	32	32.0	32t		1
Winfield			1	16	16.0	16		0
Miller			1	2	2.0	2		Ő
Murphy-Bunting			1	0	0.0	0		0
David			1	-5	-5.0	-5		Ő
BUCCANEERS OPPONENTS			15 12	171 254	11.4 21.2	37 78t		1 2
PUNTING	No	Yds	Avg	Net	тв	In20	Lg	Bk
Pinion	No 55	Yds 2486	Avg 45.2	40.2	TB	In20 19	Lg 62	Bk 0
			45.2 45.2	40.2 40.2	2	19 19		
Pinion	55	2486	45.2	40.2	2	19	62	0
Pinion BUCS OPPONENTS PUNT RETURN	55 55 66	2486 2486	45.2 45.2 44.8 Ret	40.2 40.2 41.5	2 2 2 Yds	19 19 27 Avg	62 62 67 Lg	0 1 TD
Pinion BUCS OPPONENTS PUNT RETURN Mickens	55 55 66	2486 2486	45.2 45.2 44.8 Ret 16	40.2 40.2 41.5 FC 12	2 2 2 Yds 99	19 19 27 Avg 6.2	62 62 67 Lg 14	0 1 1 TD 0
Pinion BUCS OPPONENTS PUNT RETURN Mickens Barner	55 55 66	2486 2486	45.2 45.2 44.8 Ret 16 13	40.2 40.2 41.5 FC 12 0	2 2 2 Yds 99 75	19 19 27 Avg 6.2 5.8	62 62 67 Lg 14 21	0 0 1 TD 0 0
Pinion BUCS OPPONENTS PUNT RETURN Mickens Barner Brown	55 55 66	2486 2486	45.2 45.2 44.8 Ret 16 13 1	40.2 40.2 41.5 FC 12 0 2	2 2 2 Yds 99 75 2	19 19 27 Avg 6.2 5.8 0.0	62 67 67 Lg 14 21 2	0 1 1 TD 0
Pinion BUCS OPPONENTS PUNT RETURN Mickens Barner	55 55 66	2486 2486	45.2 45.2 44.8 Ret 16 13	40.2 40.2 41.5 FC 12 0	2 2 2 Yds 99 75	19 19 27 Avg 6.2 5.8	62 62 67 Lg 14 21	0 0 1 TD 0 0
Pinion BUCS OPPONENTS PUNT RETURN Mickens Barner Brown BUCCANEERS	55 55 66 S	2486 2486	45.2 45.2 44.8 Ret 16 13 1 30	40.2 40.2 41.5 FC 12 0 2 14 15 Yds	2 2 2 Yds 99 75 2 176	19 19 27 Avg 6.2 5.8 0.0 5.9	62 62 67 Lg 14 21 21	0 0 1 TD 0 0 0 0
Pinion BUCS OPPONENTS PUNT RETURN Mickens Barner Brown BUCCANEERS OPPONENTS	55 55 66 S	2486 2486	45.2 45.2 44.8 16 13 1 30 23	40.2 40.2 41.5 FC 12 0 2 14 15	2 2 2 99 75 2 176 236	19 19 27 6.2 5.8 0.0 5.9 10.3	62 62 67 Lg 14 21 21	0 1 TD 0 0 0 0 1
Pinion BUCS OPPONENTS PUNT RETURN Mickens Barner Brown BUCCANEERS OPPONENTS KICKOFF RETU	55 55 66 S	2486 2486	45.2 45.2 44.8 Ret 16 13 1 30 23 Ret	40.2 40.2 41.5 FC 12 0 2 14 15 Yds	2 2 2 99 75 2 176 236 Avg	19 19 27 6.2 5.8 0.0 5.9 10.3	62 62 67 Lg 14 21 21	0 1 TD 0 0 0 0 1 TD
Pinion BUCS OPPONENTS PUNT RETURN Mickens Barner Brown BUCCANEERS OPPONENTS KICKOFF RETU Mickens	55 55 66 S	2486 2486	45.2 45.2 44.8 16 13 1 30 23 Ret 14	40.2 40.2 41.5 FC 12 0 0 2 14 15 Yds 340	2 2 2 99 75 2 176 236 Avg 24.3	19 19 27 6.2 5.8 0.0 5.9 10.3 Lg 34	62 62 67 Lg 14 21 21	0 0 1 TD 0 0 0 0 1 TD 0 0
Pinion BUCS OPPONENTS PUNT RETURN Mickens Barner Brown BUCCANEERS OPPONENTS KICKOFF RETU Mickens Barner	55 55 66 S	2486 2486	45.2 45.2 44.8 Ret 16 13 1 30 23 Ret 14 7	40.2 40.2 41.5 FC 0 2 0 2 14 15 Yds 340 340	2 2 2 99 75 2 176 236 Avg 24.3 23.9	19 19 27 6.2 5.8 0.0 5.9 10.3 Lg 34 33	62 62 67 Lg 14 21 21	0 0 1 TD 0 0 0 0 1 TD 0 0 0
Pinion BUCS OPPONENTS PUNT RETURN Mickens Barner Brown BUCCANEERS OPPONENTS KICKOFF RETU Mickens Barner Grayson Watson	55 55 66 S	2486 2486	45.2 45.2 44.8 Ret 16 13 1 30 23 Ret 14 7 1	40.2 40.2 41.5 FC 12 0 2 2 14 15 Yds 340 167 20	2 2 2 99 75 2 176 236 Avg 24.3 23.9 20.0 9.5	19 19 27 6.2 5.8 0.0 5.9 10.3 Lg 34 33 20	62 62 67 Lg 14 21 21	0 0 1 TD 0 0 0 1 TD 0 0 0 0 0 0 0 0
Pinion BUCS OPPONENTS PUNT RETURN Mickens Barner Brown BUCCANEERS OPPONENTS KICKOFF RETU Mickens Barner Grayson	55 55 66 S	2486 2486	45.2 45.2 44.8 Ret 16 13 1 30 23 Ret 14 7 1 2	40.2 40.2 41.5 FC 12 0 2 2 14 15 Yds 340 167 20 9 19	2 2 2 99 75 2 176 236 Avg 24.3 23.9 20.0	19 19 27 6.2 5.8 0.0 5.9 10.3 Lg 34 33 20 13	62 62 67 Lg 14 21 21	0 0 1 TD 0 0 0 1 TD 0 0 0 0
Pinion BUCS OPPONENTS PUNT RETURN Mickens Barner Brown BUCCANEERS OPPONENTS KICKOFF RETU Mickens Barner Grayson Watson Edwards	55 55 66 S	2486 2486	45.2 45.2 44.8 Ret 16 13 1 30 23 Ret 14 7 1 2 1	40.2 40.2 41.5 FC 12 0 0 2 14 15 Yds 340 167 20 19 0	2 2 2 99 75 2 176 236 Avg 24.3 23.9 20.0 9.5 0.0	19 19 27 6.2 5.8 0.0 5.9 10.3 Lg 34 33 20 13 3 0	62 62 67 Lg 14 21 21	0 0 1 TD 0 0 0 1 TD 0 0 0 0 0 0 0 0 0
Pinion BUCS OPPONENTS PUNT RETURN Mickens Barner Brown BUCCANEERS OPPONENTS KICKOFF RETU Mickens Barner Grayson Watson Edwards BUCCANEERS OPPONENTS FIELD GOALS	55 55 66 S	2486 2486 2956	45.2 45.2 44.8 Ret 16 13 1 30 23 Ret 14 7 1 2 2 14 25 14 20-29	40.2 40.2 41.5 FC 0 2 14 15 Yds 340 167 20 9 0 19 0 546 471 30-39	2 2 2 99 75 2 176 236 24.3 23.9 20.0 9.5 0.0 21.8 33.6 40-49	19 19 27 6.2 5.8 10.3 Lg 34 33 20 13 0 13 0 98 50+	62 62 67 Lg 14 21 21	0 0 1 TD 0 0 0 0 1 1 TD 0 0 0 0 0 0 0 0 0 0 0 0 0 0 0 0 0 0 0
Pinion BUCS OPPONENTS PUNT RETURN Mickens Barner Brown BUCCANEERS OPPONENTS KICKOFF RETU Mickens Barner Grayson Watson Edwards BUCCANEERS OPPONENTS FIELD GOALS Succop	55 55 66 S	2486 2486 2956 1-19 1-1	45.2 45.2 44.8 Ret 16 13 1 30 23 Ret 14 7 1 2 5 14 20-29 10-10	40.2 40.2 41.5 FC 12 0 0 2 14 15 Yds 340 167 20 19 0 0 546 471 30-39 9-9	2 2 2 99 75 2 176 236 Avg 20.0 9.5 0.0 21.8 33.6 40-49 7-9	19 19 27 Avg 6.2 5.9 10.3 Lg 34 33 20 13 0 34 98 50+ 1-2	62 62 67 Lg 14 21 21	0 0 1 TD 0 0 0 0 1 1 TD 0 0 0 0 0 0 0 0 0 0 0 0 0 0 0 0 0 0 0
Pinion BUCS OPPONENTS PUNT RETURN Mickens Barner Brown BUCCANEERS OPPONENTS KICKOFF RETU Mickens Barner Grayson Watson Edwards BUCCANEERS OPPONENTS FIELD GOALS	55 55 66 S	2486 2486 2956	45.2 45.2 44.8 Ret 16 13 1 30 23 Ret 14 7 1 2 2 14 25 14 20-29	40.2 40.2 41.5 FC 0 2 14 15 Yds 340 167 20 9 0 19 0 546 471 30-39	2 2 2 99 75 2 176 236 24.3 23.9 20.0 9.5 0.0 21.8 33.6 40-49	19 19 27 6.2 5.8 10.3 Lg 34 33 20 13 0 13 0 98 50+	62 62 67 Lg 14 21 21	0 0 1 TD 0 0 0 0 1 1 TD 0 0 0 0 0 0 0 0 0 0 0 0 0 0 0 0 0 0 0

Succop: (54B, 38G) (33G) (43G, 35G) (44WL, 26G) (39G, 35G, 46G, 25G) (50G) (29G) (37G, 40G, 43G, 38G) (48G) (23G, 24G, 21G, 40G) (38G) (26G) (19G, 48G) (27G) (42WL) (29G, 38G, 25G)

OPPONENTS: (29G, 21G) (23G) (56G) (53G, 47WL) (47G, 38G) (39G) (42G, 36G) (33G) (36G) (46G) (38G, 44WR, 40G) (19G, 29G) (36WR, 54WR, 46WR) (32G, 52G) () (22G, 21G)

PASSING	Att	Comp	Yds	Cmp%	Yds/Att	TD	TD%	INT	INT%	Lg	Sack/Lost	Rating
Brady	610	401	4633	65.7	7.60	40	6.6	12	2.0	50	21/143	102.2
Gabbert	16	9	143	56.3	8.94	2	12.5	0	0.0	35	1/7	125.8
BUCCANEERS	626	410	4776	65.5	7.63	42	6.7	12	1.9	50	22/150	102.8
OPPONENTS	617	426	4311	69.0	6.99	29	4.7	15	2.4	75t	48/366	94.3

2020 BUCCANEERS REGULAR SEASON DEFENSIVE STATISTICS

		Тас	kles			Sacks		Ir	nterce	ption	s		Fum	bles	
Player	Solo	Ast.	Total	TFL	Sack	Yds	QBH	INT	Yds	TD	PD	FF	FR	Yds	TD
Devin White	97	43	140	15	9.0	70.0	16	-	-	-	4	1	1	2	0
Lavonte David	82	35	117	12	1.5	15.0	3	1	-5	0	6	3	2	0	0
Antoine Winfield, Jr.	61	30	91	1	3.0	20.0	4	1	16	0	6	2	1	0	0
Jordan Whitehead	53	21	74	9	2.0	19.0	3	2	2	0	4	1	1	0	0
Carlton Davis	52	16	68	3	-	-	-	4	42	0	18	-	-	-	-
Sean Murphy-Bunting	51	15	66	3	-	-	1	1	0	0	3	1	1	3	0
Jamel Dean	48	11	59	2	-	-	-	1	32	1	7	-	-	-	-
Shaquil Barrett	43	14	57	11	8.0	57.0	16	-	-	-	3	2	-	-	-
Jason Pierre-Paul	34	21	55	7	9.5	62.0	14	2	15	0	6	4	2	6	0
Ndamukong Suh	27	17	44	9	6.0	45.0	19	-	-	-	2	1	-	-	-
William Gholston	24	20	44	8	3.0	23.0	20	-	-	-	2	-	1	1	0
Rakeem Nunez-Roches	7	13	20	-	-	-	3	-	-	-	-	-	-	-	-
Steve McLendon	7	10	17	2	-	-	-	-	-	-	-	-	-	-	-
Anthony Nelson	10	6	16	2	1.0	10.0	7	-	-	-	1	-	-	-	-
Kevin Minter	10	3	13	-	-	-	-	-	-	-	1	-	-	-	-
Ross Cockrell	9	2	11	1	-	-	1	-	-	-	1	-	-	-	-
Vita Vea ^{IR}	6	4	10	3	2.0	19.0	3	-	-	-	-	-	-	-	-
Mike Edwards	5	4	9	-	-	-	-	2	67	0	5	-	1	31	0
Herb Miller	3	0	3	-	-	-	-	1	2	0	1	-	-	-	-
Cam Gill	2	1	3	-	-	-	-	-	-	-	-	-	-	-	-
Jeremiah Ledbetter	2	1	3	1	1.0	11.0	2	-	-	-	-	-	-	-	-
Patrick O'Connor	2	1	3	1	1.0	10.0	1	-	-	-	-	-	-	-	-
Khalil Davis	1	1	2	-	-	-	2	-	-	-	-	-	-	-	-
Justin Watson	1	0	1	1	1.0	5.0	1	-	-	-	-	-	-	-	-
Totals	637	289	926	91	48.0	366.0	116	15	171	1	70	15	10	43	0

2020 REGULAR SEASON SPECIAL TEAMS STATISTICS

	т	ackles	5	F	umbles	
Player	Solo	Ast.	Γotal	FF	FR	TD
Ryan Smith	4	0	4	-	-	-
Justin Watson	2	2	4	-	-	-
Jamel Dean	3	0	3	-	-	-
Antoine Winfield	3	0	З	-	-	-
Sean Murphy-Bunting	1	2	3	-	-	-
Cam Gill	2	0	2	-	-	-
Jaydon Mickens	2	0	2	-	-	-
Herb Miller ^{PS}	2	0	2	-	-	-
Zach Triner	2	0	2	-	-	-
Andrew Adams	1	1	2	-	-	-
Jack Cichy	1	1	2	-	-	-
Mike Edwards	1	1	2	-	-	-
Anthony Nelson	1	1	2	-	-	-
Kevin Minter	0	2	2	-	-	-
Kenjon Barner	1	0	1	-	-	-
Patrick O'Connor	1	0	1	-	-	-
Bradley Pinion	1	0	1	-	-	-
Totals	28	10	38	0	0	0

Return Touchdowns

Jamel Dean, 32-yard interception return, vs. Green Bay, 10/18/20

Safeties Shaquil Barrett, at Denver, 9/27/20

(IR - inj. reserve; PS - practice squad; N - not on team)

Blocked Kicks								
	FG	PAT	Punt					
Patrick O'Connor	0	0	1					
Totals	0	0	1					

Own Fu	mble	s		
	Total	Lost	OR	OOB
Tom Brady	3	1	2	0
Mike Edwards	1	1	0	0
Blaine Gabbert	1	0	1	0
Chris Godwin	1	0	1	0
Ryan Jensen	1	0	1	0
Ronald Jones	2	2	0	0
Rob Gronkowski	1	0	1	0
Ke'Shawn Vaughr	1	1	0	0
Totals	11	5	6	0

Miscellaneous	Tackles/F	Rs	
	Tackles	FF	FR
Tom Brady	0	0	3
Antonio Brown	1	0	0
Leonard Fournette	0	0	1
Blaine Gabbert	0	0	1
Chris Godwin	2	0	0
Rob Gronkowski	1	0	0
Ali Marpet	1	0	0
Donovan Smith	1	0	0
Ke'Shawn Vaughn	0	0	1
Tristan Wirfs	1	0	0
Totals	7	0	6

2020 BUCCANEERS PARTICIPATION CHART

	Position Abbreviatio	n Indicat	es Start	(e.g. RC	CB indicates started			P = Playe	Legend	Did Not Play			R = Injured	Reserve	RES = Re	eserve	PS = Practic	e Squad		
	N = Not on Roste	er	PU	P = Res.	./Phys. Unable to P	•		/Non-Footb		•	Reserve/CO	•		serve/Opt O	•		e Squad Ele	•		<u> </u>
	Р	-	-	D	1	2	3	4	5	6	7	8	9	10	11	12	13	14	15	16
Player	O S	G P	G S	N P	I @no A	CAR	@den	LAC	@chi	GB	@lv	@nyg	NO	@car	LAR	KC	MIN	@atl	@det	ATL
Adams, Andrew	S	16	0	0	0 P	Р	Р	Р	Р	Р	Р	Р	Р	Р	Р	Р	Р	Р	Р	Р
Auclair, Antony Bailey, Zack	TE G	8	2	0	2 P 0 PS	IR PS	IR PS	IR PS	IR PS	IR PS	IR PS	P PS	TE	P	P	P	TE	IA	IA N	P
Barner, Kenjon	RB	6	0	0	0 PS	PS	PSE-P	PSE-P	RES	RES	RES	RES	PS	PS	PSE-P	PS	P	P	P	IR
Barrett, Shaquil	OLB	15	15	0	0 OLB	OLB	OLB	OLB	OLB	OLB	OLB	OLB	OLB	OLB	OLB	OLB	OLB	OLB	OLB	COV
Bell, Quinton	OLB	5	0	0	2 P	P	P	P	P	IA	IA	PS	PS	PS	PS	PS	PS	PS	PS	PS
Brady, Tom Brate, Cameron	QB TE	16 16	16 1	0	0 QB 0 P	QB P	QB P	QB P	QB P	QB P	QB P	QB P	QB P	QB TE	QB P	QB P	QB P	QB P	QB P	QB P
Brown, Antonio	WR	8	4	0	0 N	N	N	N	N	N	N	RES	P	P	WR	P	P	WR	WR	WR
Cappa, Alex	G	16	16	0	0 RG	RG	RG	RG	RG	RG	RG	RG	RG	RG	RG	RG	RG	RG	RG	RG
Cichy, Jack Cockrell, Russ	ILB CB	6 12	0	0	1 P 0 N	P N	P PS	P PS	P PSE-P	IR P	IR P	IR P	IR P	IR P	IR P	IA CB	N	N P	N CB	P
Colquitt, Dustin	P	0	0	0	0 N	N	N	N	N	N	N	N	N	N	N	N	N	PS	N	N
David, Lavonte	ILB	16	16	0	0 ILB	ILB	ILB	ILB	ILB	ILB	ILB	ILB	ILB	ILB	ILB	ILB	ILB	ILB	ILB	ILB
Davis, Carlton	CB	14	14	0	2 CB 14 IA	CB	CB	CB IA	CB	CB	CB	CB IA	CB	CB	CB IA	CB	CB	CB	IA IA	IA
Davis, Khalil Dean, Jamel	DT CB	2 14	7	0	14 IA 2 P	P	CB	P	P	P	P	CB	CB	CB	CB	P IA	IA	P	CB	Р СВ
Dixon, D'Cota	S	0	0	0	0 PS	PS	PS	PS	PS	PS	N	N	N	N	N	N	N	N	N	N
Edwards, Mike	s	16	0	0	0 P	P	P	P	P	P	P	P	P	P	P	P	P	P	P	P
Evans, Justin Evans, Mike	S WR	0 16	0 16	0	0 PUP 0 WR	PUP WR	PUP WR	PUP WR	PUP WR	PUP WR	PUP WR	PUP WR	PUP WR	PUP WR	PUP WR	PUP WR	PUP WR	PUP WR	N WR	N WR
Fournette, Leonard	RB	13	3	0	3 P	P	P	IA	P	IA	P	P	P	P	P	P	IA	RB	RB	RB
Franklin, John	CB	0	0	0	0 IR	IR	IR	IR	IR	IR	IR	IR	IR	IR	IR	IR	IR	IR	IR	IR
Gabbert, Blaine Gholston, William	QB DL	4	0 12	12 0	0 DNP 0 DL	DNP DL	DNP P	DNP DL	DNP DL	P DL	DNP DL	DNP DL	P DL	P P	DNP DL	DNP P	DNP DL	DNP DL	P P	DNP DL
Gill, Cam	OLB	12	0	0	4 IA	IA	IA	IA	P	P	P	P	P	P	P	P	P	P	P	P
Godwin, Chris	WR	12	12	0	4 WR	IA	WR	IA	IA	WR	WR	IA	WR	WR	WR	WR	WR	WR	WR	WR
Grayson, Cyril Griffin, Ryan	WR QB	3	0	0	3 PSE-IA 16 IA	PSE-P	PS IA	PS IA	P IA	P IA	IA IA	IA IA	PS IA	COV	PS IA	PS IA	PS IA	PS IA	N IA	N IA
Griffin, Ryan Gronkowski, Rob	QB TE	0 16	0 16	0	16 IA 0 TE	IA TE	IA TE	IA TE	IA TE	IA TE	IA TE	IA TE	IA TE	IA TE	IA TE	IA TE	IA TE	IA TE	IA TE	IA TE
Haeg, Joe	Т	12	3	4	0 DNP	DNP	DNP	DNP	Р	Р	TE	TE	LG	Р	Р	Р	Р	Р	Р	Ρ
Hagan, Javon	s	0	0	0	0 PS	PS	PS	PS	PS	PS	PS	PS	PS	PS	PS	PS	PS	PS	PS	PS
Helm, Daniel Howard, O.J.	TE	0	0	0	0 N 0 P	N	PS TE	N P	N IR	N IR	N IR	N IR	N IR	N IR	N IR	N IR	N	N IR	N IR	N IR
Hudson, Tanner	TE	11	0	0	4 PS	PSE-P	P	P	P	P	P	P	P	P	IA	IA	IA	P	P	IA
Hurst, John	WR	0	0	0	0 IR	IR	IR	IR	IR	IR	PS	PS	N	N	N	N	N	Ν	N	N
Jensen, Ryan Johnson, Tyler	C WR	16 14	16	0	0 C 2 IA	C IA	C	C	C WR	C WR	C	C	C	LG	LG	C WR	C	C	C	C
Jones, Ronald	RB	14	13	0	0 RB	RB	RB	RB	RB	RB	RB	RB	RB	RB	RB	RB	RB	COV	COV	P
Jonsen, Travis	WR	0	0	0	0 N	N	N	N	N	PS	PS	PS	PS	PS	PS	PS	PS	PS	PS	PS
Joseph, Greg	к	0	0	0	1 PS	PS N	PS	PS	PS N	PS	PS	PS	PS	PS	PS	PS	PS	PSE-IA	PS	PS
Larsen, Ted Ledbetter, Jeremiah	G DL	3	0	1	0 N 2 PS	N PS	N PS	N PS	N PS	N PSE-P	N PS	N PS	N PS	N PS	N PS	N PS	PS IA	PSE-DNP P	PS P	PS IA
Leverett, Nick	G	0	0	0	0 PS	PS	PS	PS	PS	PS	PS	PS	PS	PS	PS	PS	PS	PS	PS	PS
Logan, T.J.	RB	0	0	0	0 IR	IR	IR	IR	IR	IR	IR	IR	IR	IR	COV	COV	IR	IR	IR	IR
Marpet, Ali McCoy, LeSean	G RB	13 10	13	0 4	3 LG 2 P	LG P	LG P	LG P	LG IA	LG P	LG DNP	LG DNP	IA DNP	IA P	IA DNP	LG P	LG P	LG P	LG P	LG IA
McElroy, Codey	TE	0	0	4	2 F 0 N	N	N	N	N	PS	PS	PS	PS	PS	PS	PS	PS	PS	PS	PS
McLendon, Steve	DL	9	0	0	0 N	Ν	N	N	N	Ν	Р	Р	Р	Р	Р	Р	Р	Р	Р	COV
Mickens, Jaydon	WR S	10 4	0	0	0 P 0 PS	P PS	P PS	P PS	P PS	P PS	P PS	P PS	P PS	COV PS	COV PS	COV PSE-P	PS PSE-P	PS PS	PS PSE-P	P PSE-P
Miller, Herb Miller, Scotty	WR	4	5	0	0 WR	WR	P	WR	WR	P	P	WR	P	P	P3	PSE-P	PSE-P	P	P3E-P	PSE-P
Minter, Kevin	ILB	16	1	0	0 P	Р	Р	Р	Р	Р	Р	Р	Р	Р	Р	Р	Р	Р	Р	ILB
Molchon, John	G	0	0	0		IR	IR P	IR	IR DNP	IR N	IR N	N N	PS N	PS N	PS	PSE-IA	PS N	PS N	PS N	PS N
Motley, Parnell Murphy-Bunting, Sean	CB CB	2 16	13	0	2 IA 0 CB	IA CB	CB	CB	CB	CB	CB	P	P	CB	P	N CB	CB	CB	CB	CB
Nelson, Anthony	OLB	16	1	0	0 P	P	P	P	P	P	P	Р	Р	P	Р	P	P	P	P	OLB
Nuñez-Roches, Rakeem	DL	16	11	0	0 P	P P	P	P	P	NT	NT	NT	NT	NT	NT	NT	NT P	NT	NT	NT
O'Connor, Patrick Pearson, Josh	DL WR	16 0	0	0	0 P 1 PS	P PS	P PS	P PS	P PSE-IA	P PS	P PS	P PS	P PS	P PS	P PS	P PS	P PS	P PS	P PS	P PS
Pierre-Paul, Jason	OLB	16	16	0	0 OLB	OLB	OLB	OLB	OLB	OLB	OLB	OLB	OLB	OLB	OLB	OLB	OLB	OLB	OLB	OLB
Pinion, Bradley	P	16	0	0	0 P	P	P	P	P	P	P	P	P	P	P	P	P	P	P	P
Potoa'e, Benning Rosen, Josh	DL QB	1	0	0		PS PS	PS PS	PS PS	PS PS	PS PS	PS PS	PS PS	PS PS	PS PS	PS PS	PS PS	PS PS	PS PS	PS N	PSE-P N
Russell, Chapelle	OLB	11	0	0		PS	PS	PS	PS	P	P	P	P	P	P	P	P	P	Р	P
Sanborn, Garrison	LS	0	0	0	0 N	N	N	N	N	N	N	N	N	N	N	N	N	PS	PS	PS
Scales, Tegray Seaton, Brad	LB T	0	0	0	0 N 0 OPT	N OPT	N OPT	N OPT	N OPT	PS OPT	PS OPT	N OPT	N OPT	N OPT	N OPT	N OPT	N OPT	N OPT	N OPT	N OPT
Seaton, Brad Shackelford, Zach	C	0	0	0	0 PS	PS	PS	PS	PS	N	N	N	N	N	N	N	N	N	N	N
Shipley, A.Q.	С	5	2	6	0 DNP	DNP	DNP	DNP	DNP	Р	Р	DNP	Р	с	С	IR	IR	IR	IR	IR
Smith, Donovan	T	15	15	0	0 LT	LT	LT	LT	LT N	LT	LT	LT	LT		LT	LT	LT	COV	LT	LT
Smith, Kobe Smith, Ryan	DL CB	0 16	0	0	0 N 0 P	N P	N P	N P	N P	P	PS P	PS P	PS P	PS P	PS P	PS P	PS P	PS P	PS P	PS P
Stanton, Drew	QB	0	0	0	0 N	N	N	N	N	N	N	N	N	N	N	N	N	N	PS	PS
Stinnie, Aaron	G	6	0	2	8 IA	IA	IA	IA	IA	IA	IA	IA	DNP	P	P	DNP	P	Р	P	P
Succop, Ryan Suh, Ndamukong	K DL	16 16	0 16	0	0 P 0 DL	P DL	P DL	P DL	P DL	P DL	P DL	P DL	P DL	P DL	P DL	P DL	P DL	P DL	P DL	P DL
Triner, Zach	LS	16	0	0	0 P	P	P	P	P	P	P	P	P	P	P	P	P	P	P	P
Vaughn, Ke'Shawn	RB	10	0	1	5 DNP	Р	IA	Р	Р	Р	Р	Р	IA	IA	IA	IA	Р	Р	Р	Р
Vea, Vita Wara, Aca'Codria	DL	5	5	0	0 NT 0 N	NT N	NT N	NT N	NT N	IR PS	IR PS	IR PS	IR N	IR N	IR N	IR N	IR N	IR N	IR N	IR
Ware, Aca'Cedric Watson, Justin	RB WR	0 11	2	0	0 N 5 P	N WR	N IA	N WR	N IA	P	PS P	гъ Р	N IA	P	P	N P	P	IA	N IA	P
Wells, Josh	т	15	1	1	0 DNP	P	P	P	Р	P	P	P	P	P	Р	P	P	LT	Р	P
White, Devin	ILB	15	15	0	0 ILB	ILB	ILB	ILB	ILB	ILB	ILB	ILB	ILB	ILB	ILB	ILB	ILB	ILB	ILB	cov
Whitehead, Jordan Whitney, Isaac	S WR	16 0	16 0	0	0 S 0 N	S N	S N	S PS	S PS	S PS	S N	S N	S N	S N	S N	S N	S N	S N	S N	S N
Wile, Matt	P	0	0	0	0 N	N	N	N	P5 N	N	N	N	N	N	N	N	N	N	N	N PS
Wilkins, Mazzi	CB	1	0	1	0 PSE-DNP		N	N	N	Ν	PS	PS	PS	PS	PS	PS	PS	PS	PS	PS
Winfield, Antoine Jr. Wirfs, Tristan	s T	16	16	0	0 S	S	S	S	S	S	S	S	S	S	S	S	S	S	S	S
	т	16	16	0	0 RT	RT	RT	RT	RT	RT	RT	RT	RT	RT	RT	RT	RT	RT	RT	RT

THE LAST TIME

(Regular Season Only, * Denotes Only Time Accomplished)

--- INDIVIDUAL ---

100 YARDS RUSHING

By Buccaneers	192 by Ronald Jones, at Carolina, 11/15/20
By Opponents	102 by Dalvin Cook, vs. Minnesota, 12/13/20

TWO 100-YARD RUSHERS IN SAME GAME

By Buccaneers	128 by Mike Alstott and 115 by Warrick Dunn, vs. Minnesota, 11/1/98 *
By Opponents	152 by DeAngelo Williams and 110 by Jonathan Stewart, vs. Carolina, 10/18/09

150 YARDS RUSHING

By Buccaneers	192 by Ronald Jones, at Carolina, 11/15/20
By Opponents	159 by Ezekiel Elliott, at Dallas, 12/18/16

200 YARDS RUSHING

By Buccaneers	235 by Doug Martin, at Philadelphia, 11/22/15
By Opponents	215 by Barry Sanders, vs. Detroit, 10/12/97

300 YARDS PASSING

By Buccaneers	399 by Tom Brady, vs. Atlanta, 1/3/21
By Opponents	356 by Matt Ryan, at Atlanta, 12/20/20

400 YARDS PASSING

By Buccaneers	458 by Jameis Winston, at Detroit, 12/15/19
By Opponents	462 by Patrick Mahomes, vs. Kansas City, 11/29/20

100 YARDS RECEIVING

By Buccaneers	138 by Antonio Brown and 133 by Chris Godwin, vs. Atlanta, 1/3/21
By Opponents	163 by Calvin Ridley, at Atlanta, 12/20/20

TWO 100-YARD RECEIVERS IN SAME GAME

By Buccaneers	138 by Antonio Brown and 133 by Chris Godwin, vs. Atlanta, 1/3/21
By Opponents	145 by Cooper Kupp and 130 by Robert Woods, vs. L.A. Rams, 11/23/20

150 YARDS RECEIVING

By Buccaneers	181 by Mike Evans, at Detroit, 12/26/20
By Opponents	269 by Tyreek Hill, vs. Kansas City, 11/29/20

200 YARDS RECEIVING

By Buccaneers	209 by Mike Evans, at Washington, 11/16/14
By Opponents	163 by Calvin Ridley, at Atlanta, 12/20/20

10 OR MORE RECEPTIONS

By Buccaneers	11 by Antonio Brown, vs. Atlanta, 1/3/21
By Opponents	10 by Calvin Ridley, at Atlanta, 12/20/20

FIVE TOUCHDOWN PASSES

By Buccaneers	Tom Brady, vs. L.A. Chargers, 10/4/20
By Opponents	Russell Wilson, at Seattle, 11/3/19

FOUR TOUCHDOWN PASSES

By Buccaneers	Tom Brady, vs. Atlanta, 1/3/21
By Opponents	Drew Brees, vs. New Orleans, 11/8/20

THREE TOUCHDOWN PASSES

By Buccaneers	Tom Brady (4), vs. Atlanta, 1/3/21
By Opponents	Matt Ryan, at Atlanta, 12/20/20

FOUR TOUCHDOWN RECEPTIONS

By Buccaneers	Jimmie Giles, at Miami, 10/20/85 *
By Opponents	Jerry Rice, vs. San Francisco, 11/14/93

THREE TOUCHDOWN RECEPTIONS

By Buccaneers	Breshad Perriman, at Detroit, 12/15/19
By Opponents	Tyreek Hill, vs. Kansas City, 11/29/20

TWO TOUCHDOWN RECEPTIONS

By Buccaneers	Antonio Brown and Chris Godwin, vs. Atlanta, 1/3/21
By Opponents	Tyreek Hill (3), vs. Kansas City, 11/29/20

THREE RUSHING TOUCHDOWNS

By Buccaneers	Doug Martin (4), at Oakland, 11/4/12
By Opponents	Cam Newton, vs. Carolina, 12/4/11

TWO RUSHING TOUCHDOWNS

By Buccaneers	Leonard Fournette, at Atlanta, 12/20/20
By Opponents	Christian McCaffrey, vs. Carolina, 9/20/20

ONE RUSHING TOUCHDOWN AND ONE RECEIVING TOUCHDOWN

By Buccaneers	Doug Martin, vs. Jacksonville, 10/11/15
By Opponents	Alvin Kamara, at New Orleans, 9/13/20

FOUR FIELD GOALS

By Buccaneers	Ryan Succop, at Carolina, 11/15/20
By Opponents	Younghoe Koo (5), vs. Atlanta, 12/29/19

THREE FIELD GOALS

By Buccaneers	Ryan Succop, vs. Atlanta, 1/3/21
By Opponents	Younghoe Koo (5), vs. Atlanta, 12/29/19

TWO INTERCEPTIONS

By Buccaneers	Andrew Adams (3), vs. Carolina, 12/2/18
By Opponents	Jordan Fuller, vs. L.A. Rams, 11/23/20

TWO SACKS

By Buccaneers	Devin White (3), at Atlanta, 12/20/20
By Opponents	Trey Hendrickson, vs. New Orleans, 11/8/20

THREE SACKS

By Buccaneers	Devin White, at Atlanta, 12/20/20
By Opponents	Mario Addison, at Carolina, 11/4/18

RUN OF 25 OR MORE YARDS

By Buccaneers	34 by Ronald Jones, vs. Kansas City, 11/29/20
By Opponents	62 by Brian Hill, vs. Atlanta, 1/3/21

RUN OF 50 OR MORE YARDS

By Buccaneers	98t by Ronald Jones, at Carolina, 11/15/20
By Opponents	62 by Brian Hill, vs. Atlanta, 1/3/21

RECEPTION OF 50 OR MORE YARDS

By Buccaneers	50 by Mike Evans, vs. Carolina, 9/20/20
By Opponents	75t by Tyreek Hill, vs. Kansas City, 11/29/20

RECEPTION OF 75 OR MORE YARDS

By Buccaneers	72t by Jalen Guyton, vs. L.A. Chargers, 10/4/20
By Opponents	75t by Tyreek Hill, vs. Kansas City, 11/29/20

FIELD GOAL OF 50 OR MORE YARDS

By Buccaneers	50 by Ryan Succop, vs. Green Bay, 10/18/20
By Opponents	52 by Younghoe Koo, at Atlanta, 12/20/20

PUNT OF 70 OR MORE YARDS

By Buccaneers	71 by Tom Tupa, at New Orleans, 12/1/02
By Opponents	79 by Britton Colquitt, vs. Cleveland, 10/21/18

KICKOFF RETURNED FOR A TOUCHDOWN

By Buccaneers	89 yards by Micheal Spurlock, at Atlanta, 11/7/10
By Opponents	106 yards by Alvin Kamara, vs. New Orleans, 12/31/17

PUNT RETURNED FOR A TOUCHDOWN

By Buccaneers	77 yards by Micheal Spurlock, at New Orleans, 12/27/09
By Opponents	74 yards by Jamal Agnew, at Detroit, 12/26/20

INTERCEPTION RETURNED FOR A TOUCHDOWN

By Buccaneers	32 yards by Jamel Dean, vs. Green Bay, 10/18/20
By Opponents	78 yards by Michael Davis, vs. L.A. Chargers, 10/4/20

FUMBLE RETURNED FOR A TOUCHDOWN

By Buccaneers	91 yards by Devin White, vs. Atlanta, 12/29/19
By Opponents	69 yards by Jaylon Smith, at Dallas, 12/23/18

BLOCKED PUNT

By Buccaneers	Patrick O'Connor, at Detroit (Sam Martin), 9/27/20
By Opponents	Taysom Hill, vs. New Orleans (Bryan Anger), 12/9/18

BLOCKED PUNT RETURNED FOR A TOUCHDOWN

By Buccaneers	29 yards by Adam Hayward, vs. San Diego, 11/11/12
By Opponents	7 yards by Justin Hardee, at New Orleans, 11/5/17

BLOCKED FIELD GOAL

By Buccaneers	William Gholston, vs. Atlanta, 12/18/17
By Opponents	Margus Hunt, at New Orleans, 9/13/20

BLOCKED FIELD GOAL RETURNED FOR A TOUCHDOWN

By Buccaneers	53 yards by Donnie Abraham, at Minnesota (Gary Anderson kick
	blocked by Warren Sapp), 10/9/00
By Opponents	NONE

BLOCKED PAT

By Buccaneers	Will Gholston, at Carolina, 12/24/17
By Opponents	Bravvion Roy, at Carolina, 11/15/20

MISSED PAT

By Buccaneers	Ryan Succop (2), at Detroit, 12/26/20
By Opponents	Dan Bailey, vs. Minnesota, 12/13/20

TWO-POINT CONVERSION

By Buccaneers	Jameis Winston run, vs. Atlanta, 12/29/19
By Opponents	Kirk Cousins-Justin Jefferson pass, vs. Minnesota, 12/13/20

SAFETY

By Buccaneers	Shaquil Barrett (tackled Jeff Driskel in end zone), at Denver, 9/27/20
By Opponents	Luke Kuechly (tackled Peyton Barber in end zone), at Carolina, 9/12/19

-- TEAM --

SCORED 40 OR MORE POINTS

By Buccaneers ---Tampa Bay 44, Atlanta 27, 1/3/21By Opponents ---Seattle 40, Tampa Bay 34 (OT), 11/3/19

WON BY 20 OR MORE POINTS

By Buccaneers	Tampa Bay 47, Detroit 7, 12/26/20
By Opponents	New Orleans 38, Tampa Bay 3, 11/8/20

WON GAME AFTER TRAILING BY 10 OR MORE POINTS

By Buccaneers	Tampa Bay 31, Atlanta 27 (after down 17-0), 12/20/20
By Opponents	Chicago 20, Tampa Bay 19 (after down 13-0), 10/8/20

WON GAME IN OVERTIME

By Buccaneers	Tampa Bay 26, Cleveland 23 (Catanzaro 59 FG), 10/21/18
By Opponents	Atlanta 28, Tampa Bay 22 (D.Jones 27 interception return), 12/29/19

WON GAME IN LAST MINUTE OF REGULATION

By Buccaneers	Tampa Bay 31, New Orleans 24 (Chris Godwin 39 TD reception,
	0:09 left), 12/31/17
By Opponents	Atlanta 34, Tampa Bay 32 (Matt Bryant 37 FG
	0:00 left), 12/30/18

WON GAME ON NATIONAL TV

By Buccaneers	Tampa Bay 25, N.Y. Giants 23 (ESPN Monday Night), 10/2/20
By Opponents	New Orleans 38, Tampa Bay 3 (NBC Sunday Night), 11/8/20

WON BY SHUTOUT

By Buccaneers	Tampa Bay 21, San Francisco 0, 11/31/10
By Opponents	New Orleans 41, Tampa Bay 0, 12/16/12

500 OR MORE TOTAL NET YARDS OF OFFENSE

By Buccaneers	588, at Detroit, 12/26/20
By Opponents	543, vs. Kansas City, 11/29/20

400 OR MORE TOTAL NET YARDS OF OFFENSE

By Buccaneers	485, vs. Atlanta, 1/3/21
By Opponents	543, vs. Kansas City, 11/29/20

200 OR MORE RUSHING YARDS

By Buccaneers	210, at Carolina, 11/15/20
By Opponents	242, at Baltimore, 12/16/18

150 OR MORE RUSHING YARDS

By Buccaneers	210, at Carolina, 11/15/20
By Opponents	162, vs. Minnesota, 12/13/20

400 OR MORE NET YARDS PASSING

By Buccaneers	477, at Detroit, 12/26/20
By Opponents	456, vs. Kansas City, 11/29/20

300 OR MORE NET YARDS PASSING

 By Buccaneers -- 391, vs. Atlanta, 1/3/21

 By Opponents -- 332, at Atlanta, 12/20/20

OPPONENTS HELD TO LESS THAN 200 YARDS OF NET OFFENSE

By Buccaneers	186, at Detroit, 12/26/20
By Opponents	187, at Carolina, 11/15/20

OPPONENTS HELD TO LESS THAN 100 NET PASSING YARDS

 By Buccaneers -- 77, at Green Bay, 12/3/17

 By Opponents -- 97, vs. New Orleans, 12/28/14

OPPONENTS HELD TO LESS THAN 50 RUSHING YARDS

By Buccaneers	37, at Atlanta, 12/20/20
By Opponents	42, vs. L.A. Rams, 11/23/20

SUCCESSFUL ONSIDE KICK

By Buccaneers	vs. Atlanta (recovered at TB 47 by Russell Shepard), 11/17/13
By Opponents	at Washington (recovered at WR 49 by Trent Robinson), 10/25/15

FORCED FOUR TURNOVERS

By Buccaneers ---vs. Carolina (2 fumbles, 2 interceptions), 9/20/20By Opponents ---vs. Houston (5 - 1 fumble, 4 interceptions), 12/21/19

FORCED FIVE TURNOVERS

By Buccaneers	at Miami (2 fumbles, 3 interceptions), 11/19/17
By Opponents	vs. Houston (1 fumble, 4 interceptions), 12/21/19

FORCED SIX TURNOVERS

By Buccaneers	vs. Washington (4 fumbles, 2 interceptions), 11/25/07
By Opponents	vs. Carolina (7- 2 fumbles, 5 interceptions), 10/13/19

RECOVERED THREE OPPONENT FUMBLES

By Buccaneers	at Atlanta, 11/1/15
By Opponents	at Carolina, 12/24/17

INTERCEPTED THREE PASSES

By Buccaneers	at L.A. Rams, 9/29/19
By Opponents	vs. New Orleans, 11/8/20