



TANDA BAN BOUGGANEERES 2021 WEEKLY GAME RELEASE BUCCANEERES LINK: BUCCANEERES

12-4

WEEK 18 - TAMPA BAY BUCCANEERS VS. CAROLINA PANTHERS





FOX Crew: Jim Nantz (PxP), Tony Romo (Analyst), Tracy Wolfson (Reporter)

Location: Raymond James Stadium (Tampa, FL)

GAMEDAY INFORMATION

Sunday, January 9, 2022 Kickoff: 4:25 p.m. ET

Buccaneers Radio: 98ROCK, Flagship Station Broadcast Crew: Gene Deckerhoff (PxP), Dave Moore (Color), T.J. Rives (Reporter) **Spanish Radio:** 96.1 Caliente, Carlos Bohorquez (PxP), Martin Gramatica (Analyst)



FINDING A WAY TO JUST KEEP WININING



MOST WINS - (2020-21)

| Rank | Team | Wins |
|------|-----------------------------------|------|
| 1. | Green Bay Packers | 26 |
| 2. | Kansas City Chiefs | 25 |
| 3t. | Tampa Bay Buccaneers | 23 |
| Зt. | Buffalo Bills | 23 |
| 5t. | Los Angeles Rams/Tennessee Titans | 22 |

30-10

48-25

38-3

SEPT.

30-17

HOME

WEEK 9 Bye

2021 SC

ONE TEAM ONE CAUSE

THE BUCCANEERS 12 WINS IN 2021 ARE TIED FOR THE MOST IN A SINGLE SEASON IN TEAM HISTORY (2002).

| MOST WINS IN A SEASON - FRANCHISE HISTORY | | |
|---|------------------------|------|
| Rank | Season | Wins |
| 1t. | 2021 Buccaneers | 12 |
| 1t. | 2002 Buccaneers | 12 |
| Зt. | 2020 Buccaneers | 11 |
| Зt. | 2005 Buccaneers | 11 |
| 3t. | 1999 Buccaneers | 11 |

POINT DIFFERENTIAL - (2020-21)

| Rank | Team | Diff |
|------|----------------------|------|
| 1. | Buffalo Bills | +303 |
| 2. | Tampa Bay Buccaneers | +271 |
| 3. | Green Bay Packers | +226 |
| 4. | Kansas City Chiefs | +223 |
| 5. | Indianapolis Colts | +190 |

덠

N-9

5

28-24



THE GREATEST OF ALL TIME

· Tom Brady has now thrown 40+ touchdown passes in each of his first two seasons with Tampa Bay, joining Drew Brees as the only players in NFL history with 40-or-more touchdown passes in back-to-back seasons. **Brady currently ranks** first in the NFL in both



passing touchdowns and passing yards.

2021 PASSING TOUCHDOWN LEADERS

| Player (Team) | | Passing TD |
|---------------|------------------------|------------|
| 1. | Tom Brady (TB) | 40 |
| 2. | Matthew Stafford (LAR) | 38 |
| Зt. | Justin Herbert (LAC) | 35 |
| Зt. | Patrick Mahomes (KC) | 35 |
| Зt. | Aaron Rodgers (GB) | 35 |

2021 PASSING YARDS LEADERS

| Player (Team) | | Passing Yards |
|---------------|------------------------|---------------|
| 1. | Tom Brady (TB) | 4,990 |
| 2. | Matthew Stafford (LAR) | 4,648 |
| З. | Justin Herbert (LAC) | 4,631 |
| 4. | Derek Carr (LV) | 4,618 |
| 5. | Joe Burrow (CIN) | 4,611 |

THE GIFT OF 'GRONK'

 Since returning from injury in Week 11. Gronkowski ranks third among all NFL tight ends with 481 receiving vards. He also ranks sixth among all tight ends in receiving yards/game this season (60.45).

 In Week 17 at the New York Jets, Gronkowski hauled

in seven receptions for 115 yards. It was the 31st 100-yard receiving performance for Gronkowski, tying Tony Gonzalez (31) for the mostsuch games by a tight end in NFL history.

MOST 100-YARD GAMES BY A TE - NFL HISTORY

| Player | Games |
|--------------------|-------|
| 1t. Rob Gronkowski | 31 |
| 1t. Tony Gonzalez | 31 |
| 3. Travis Kelce | 29 |
| 4. Kellen Winslow | 24 |
| 5. Jackie Smith | 22 |

MOST RECEIVING YARDS/GAME BY A TE - 2021 SEASON

| Pla | ayer (Current Team) | YPG |
|-----|----------------------|------|
| 1. | Mark Andrews (BAL) | 79.8 |
| 2. | Travis Kelce (KC) | 72.7 |
| З. | George Kittle (SF) | 69.2 |
| 4. | Darren Waller (LV) | 64.3 |
| 5. | Kyle Pitts (ATL) | 63.6 |
| 6. | Rob Gronkowski (TB) | 60.5 |
| 7. | Dallas Goedert (PHI) | 55.3 |
| 8. | Dalton Schultz (DAL) | 49.2 |
| 9. | T.J. Hockenson (DET) | 48.6 |
| 10. | Mike Gesicki (MIA) | 47.4 |

A LEAGUE OF HIS OWN

• With 1,006 yards in 2020, Mike Evans became the first player in NFL history with 1,000-or-more receiving yards in each of his first seven NFL seasons, surpassing Randy Moss (first six seasons). He stands just 101 yards shy of extending his streak to 8.



TD

56

• Evans also ranks tied for third in the NFL in receiving touchdowns (12).

RECEIVING TOUCHDOWN LEADERS - 2021 SEASON

| Player (Team) | | TD |
|---------------|---------------------|----|
| 1. | Cooper Kupp (LAR) | 15 |
| 2. | Ja'Marr Chase (CIN) | 13 |
| 3t. | Mike Evans (TB) | 12 |
| Зt. | DK Metcalf (SEA) | 12 |
| 5. | Davante Adams (GB) | 11 |

RECEIVING TOUCHDOWN LEADERS - SINCE 2014

Plaver (Team)

| 1 16 | | |
|------|-----------------------|----|
| 1t. | Mike Evans (TB) | 73 |
| 1t. | Davante Adams (GB) | 73 |
| З. | Antonio Brown | 68 |
| 4. | DeAndre Hopkins (ARI) | 66 |

5t. Tyreek Hill (KC)/Travis Kelce (KC)

SOLID UP FRONT

• Since the start of the 2020 season, Tampa Bay ranks first in sacks allowed per pass attempt (3.2%) and leads the NFL in most games without allowing a sack (11).

SACKS ALLOWED PER PASS ATTEMPT - (2020-21)

| Team | | Sacks Allowed % |
|------|----------------------|-----------------|
| 1. | Tampa Bay Buccaneers | 3.2 |
| 2. | Pittsburgh Steelers | 3.8 |
| З. | Kansas City Chiefs | 3.9 |
| 4. | Los Angeles Rams | 4.2 |
| 5. | Buffalo Bills | 4.3 |
| | | |



GAMES WITHOUT ALLOWING A SACK - (2020-21)

| Team | Games |
|-------------------------|-------|
| 1. Tampa Bay Buccaneers | 11 |
| 2t. Buffalo Bills | 7 |
| 2t. Cleveland Browns | 7 |
| 2t. Kansas City Chiefs | 7 |
| 2t. Pittsburgh Steelers | 7 |

DEFENSIVE NOTES

THE BUZZ AROUND BOWLES' DEFENSE





Buccaneers Defensive Coordinator Todd Bowles inherited the league's 27th-ranked defense. Since joining Tampa Bay, Bowles completely transformed the team's defensive unit, finishing as the league's sixth-ranked defense in 2020 and ranking 11th in 2021.

DEFENSIVE YARDS/PLAY RANKINGS - 2021 SEASON

| Team | | Yds/Play |
|------|----------------------|----------|
| 1. | Buffalo Bills | 4.74 |
| 2. | Carolina Panthers | 4.95 |
| З. | Philadelphia Eagles | 5.04 |
| 4. | New Orleans Saints | 5.07 |
| 5. | Cleveland Browns | 5.09 |
| 6. | New England Patriots | 5.13 |
| 7. | Los Angeles Rams | 5.15 |
| 8. | San Francisco 49ers | 5.17 |
| 9. | Tampa Bay Buccaneers | 5.20 |
| 10. | Las Vegas Raiders | 5.21 |

TALLY UP THE TAKEAWAYS



• The Buccaneers defense has been one of the best in the league in creating turnovers since **Todd Bowles** took over as defensive coordinator in 2019. From the start of the 2019 season, Tampa Bay ranks fourth in takeaways and first in points off turnovers.

NFL TEAM TAKEAWAYS (2019-21)

| Team | | ΤΑ |
|------|----------------------|----|
| 1. | New England Patriots | 88 |
| 2. | Pittsburgh Steelers | 84 |
| З. | Indianapolis Colts | 81 |
| 4. | Tampa Bay Buccaneers | 80 |
| 5. | Buffalo Bills | 79 |

POINTS OFF TAKEAWAYS (2019-21)

| Team | | Points |
|------|----------------------|--------|
| 1. | Tampa Bay Buccaneers | 328 |
| 2. | Green Bay Packers | 282 |
| З. | New England Patriots | 267 |
| 4t. | Indianapolis Colts | 266 |
| 4t. | Pittsburgh Steelers | 266 |
| 4t. | Pittsburgh Steelers | 266 |

| lea | am | 55 | |
|----------------------------------|---|-------|--|
| 1. | Arizona Cardinals | 29 | |
| 2. | Tampa Bay Buccaneers | 26 | |
| З. | Pittsburgh Steelers | 22 | |
| 4. | Philadelphia Eagles | 20 | |
| 5t. | Baltimore Ravens/Carolina Panthers/Houston Texans | 19 | |
| TEAM SACK LEADERS - (2019-21) | | | |
| Tea | am | Sacks | |
| 1. | Pittsburgh Steelers | 162.0 | |
| 2. | Los Angeles Rams | 150.0 | |
| 3. | Tampa Bay Buccaneers | 140.0 | |
| 4. | New Orleans Saints | 139.0 | |
| 5. | Washington Football Team | 128.0 | |
| TEAM QB HITS LEADERS - (2019-21) | | | |
| Team | | | |

| | | A DI |
|----|----------------------|------|
| 1. | Tampa Bay Buccaneers | 346 |
| 2. | Pittsburgh Steelers | 336 |
| З. | New Orleans Saints | 318 |
| 4. | Baltimore Ravens | 314 |
| 5. | Philadelphia Eagles | 288 |
| | | |

TACKLES FOR LOSS - (2019-21)

| Team | | TFL |
|------|----------------------|-----|
| 1. | Pittsburgh Steelers | 274 |
| 2. | Arizona Cardinals | 259 |
| 3. | Tampa Bay Buccaneers | 255 |
| 4. | Buffalo Bills | 253 |
| 5. | New Orleans Saints | 252 |

ROUGHING UP THE RUN GAME



• Tampa Bay led the NFL in run defense in 2019 & 2020, becoming the first team to accomplish that feat since the Minnesota Vikings (2006-08).

Since Bowles took over in 2019, the Buccaneers lead the NFL in rushing yards per attempt allowed and rushing yards per game allowed.

NFL RUSHING YARDS PER ATTEMPT ALLOWED (2019-21)

| Rank | Team | Opp. Rush Avg. |
|------|----------------------|----------------|
| 1. | Tampa Bay Buccaneers | 3.71 |
| 2. | New Orleans Saints | 3.91 |
| 3. | Los Angeles Rams | 3.93 |
| 4. | New York Jets | 3.96 |
| 5. | Philadelphia Eagles | 4.06 |

NFL FEWEST RUSH YARDS ALLOWED PER GAME (2019-21)

| Rank | Team | Y/G |
|------|-----------------------|-------|
| 1. | Tampa Bay Buccaneeers | 81.9 |
| 2. | New Orleans Saints | 93.5 |
| 3. | Baltimore Ravens | 95.7 |
| 4. | Indianapolis Colts | 99.3 |
| 5. | Los Angeles Rams | 101.8 |

WEEK 18 VS. CAROLINA

VS. CAROLINA



12/26/2021 AT CAROLINA

2021 REGULAR SEASON COMPARISON

| BUCCA | NEERS | | PANT | HERS |
|-------|--------|--------------------|-------|--------|
| STAT | RANK | | STAT | RANK |
| 405.8 | 1st | TOTAL OFFENSE | 297.8 | 30th |
| 99.2 | 27th | RUSH OFFENSE | 108.3 | 21st |
| 306.6 | 1st | PASS OFFENSE | 189.5 | 29th |
| 332.4 | 14th | TOTAL DEFENSE | 299.5 | 2nd |
| 91.4 | 3rd | RUSH DEFENSE | 115.6 | 20th |
| 240.9 | 22nd | PASS DEFENSE | 183.9 | 2nd |
| 29.4 | 2nd | POINTS SCORED | 17.9 | 29th |
| 21.0 | t-10th | POINTS ALLOWED | 22.7 | 19th |
| 45.0 | 5th | SACKS | 38.0 | t-13th |
| 22.0 | 1st | SACKS ALLOWED | 50.0 | 29th |
| +8 | t-7th | TURNOVER MARGIN | -11 | t-28th |

TEAM LEADERS

| Leonard Fournette (812) RUSHING YARDS | Chuba Hubbard (564) |
|---|--------------------------|
| Leonard Fournette (8) t-9th in the NFL RUSHING TDS | Three Players Tied (5) |
| Tom Brady (100.5) 7th in the NFL PASSER RATING | Sam Darnold (70.2) |
| Tom Brady (4,990) 1st in the NFL PASSING YARDS | Sam Darnold (2,308) |
| Tom Brady (40) 1st in the NFL PASSING TDS | Sam Darnold (7) |
| Chris Godwin (98) 10th in the NFL RECEPTIONS | D.J. Moore (86) |
| Chris Godwin (1,103) 10th in the NFL RECEIVING YARDS | D.J. Moore (1,070) |
| Mike Evans (12) t-3rd in the NFL RECEIVING TDS | R. Anderson/D. Moore (4) |
| Devin White (124) TACKLES | Jeremy Chinn (106) |
| Shaquil Barrett (10.0) SACKS | Haason Reddick (11.0) |
| Mike Edwards (3) INTERCEPTIONS | Three Players Tied (2) |

| Tom Brady needs | 10 PASSING YARDS | to join Drew Brees as the only players in NFL history with multiple 5,000-yard passing seasons. |
|-------------------------|---------------------------|---|
| Tom Brady needs | 119 PASSING YARDS | to break the single season team record for passing yards (J. Winston, 2019, 5,109). |
| Tom Brady needs | 1 TD PASS | to break his single season franchise record for passing touchdowns (40 in 2020) and surpass Josh Freeman (80) for the second- most passing touchdowns in team history. |
| Cameron Brate needs | 1 REC. TOUCHDOWN | to tie Jimmie Giles (34) for the second-most receiving touchdowns in team history. |
| Mike Evans needs | 54 RECEIVING YARDS | to reach eight consecutive seasons with 1,000+ receiving yards - the most-such seasons to begin a career in NFL history. He would also match the third-longest streak overall of consecutive 1,000-yard seasons at any point in a player's career (8). |
| Mike Evans needs | 1 REC. TOUCHDOWN | to tie Torry Holt, Nat Moore and Jason Witten (74) for the 38th-most in NFL history. |
| Mike Evans needs | 1 REC. TOUCHDOWN | to tie his single season franchise record for receiving touchdowns (13 in 2020). |
| Rob Gronkowski needs | 2 REC. TOUCHDOWNS | to tie Antonio Gates (21) for most multi- touchdown games by a TE in NFL history. |

BUCCANEERS OFFENSE

- The Buccaneers have scored **470 points** this season, the second-most in a single season in team history. They need 23 more to pass 2020 (492) for the most points scored in a single season in team history.
- The Buccaneers have scored **58 touchdowns** this season, the second-most in a single season in team history. They need two more to surpass 2020 (59) for the most touchdowns in a single season in team history.
- The Buccaneers have totaled 6,492 net yards this season, the second-most in a single season in team history. They need 157 more to pass 2018 (6,648) for the most yards in a single season in team history.
- The Buccaneers have totaled 4,905 net passing yards this season, the second-most in a single season in team history. They need 221 more to pass 2018 (5,125) for the most net passing yards in a single season in team history.
- The Buccaneers have **383 first downs** this season, the second-most in a single season in team history. They need **six more** to pass 2018 (388) for the most first downs in a single season in team history.

OB TOM BRADY

Tom Brady has 4,990 passing yards this season and needs 95 more for 10th-most. 108 more for ninth-most, 120 more for eighth-most, 140 more for seventh-most, 173 more for sixth-most, 188 more for fifth-most, 219 more for fourth-most, 246 more for third-most (Brady's career high), 487 more for second most and 488 more to set a new NFL record for the most passing yards in a single season in NFL history.

BUCCANEERS TEAM

- The Buccaneers have 45.0 sacks this season, tied for the fourth-most in a single season in team history. They need one more to pass 2004 (45.0) for fourth-most, three more to pass 2019 (47.0) for third-most, four more to pass 2020 (48.0) for second-most and 11.0 more to pass 2000 (55.0) for the most sacks in a single season in team history.
- The Buccaneers have 117 quarterback hits this season, the most quarterback hits in a single season since at least 2006 when guarterback hits became regularly tracked.

CONNECTIONS

COLLEGE CONNECTIONS



TB NT Vita Vea (2014-17) TB OLB Joe Tryon-Shoyinka (2018-20)

CAR CB Keith Taylor Jr. (2017-20) CAR LB Shaq Thompson (2012-14)

TB LB Devin White (2016-18)



CAR CB Donte Jackson (2015-17) CAR WR Terrace Marshall Jr. (2018-20)

TB RB Ronald Jones II (2015-17)

CAR QB Sam Darnold (2015-17)

TB C Ryan Jensen (2009-12)

CAR DE Morgan Fox (2012-15)

FORMER BUCCANEERS

- Panthers Tight Ends Coach **Brian Angelichio** held the same role in Tampa Bay from 2012-13.
- Panthers Defensive Line Coach **Frank Okam** was a defensive tackle for Tampa Bay from 2010-12.
- Panthers CB Rashaan Melvin signed with the Buccaneers as an undrafted free agent back in 2013 and played for the team for two seasons.
- Panthers LB Julian Stanford spent time on the Buccaneers practice squad during the 2015 season.

FORMER PANTHERS

- Buccaneers CB Ross Cockrell spent part of the 2019 season with Carolina, appearing in 14 games (11 starts) and recording two interceptions.
- Buccaneers General Manager **Jason Licht** was a scout for Carolina in 1998.
- Buccaneers Inside Linebackers Coach Mike Caldwell played for the Panthers in 2003.

CAROLINA TIES

- Buccaneers P **Bradley Pinion** is a Concord, NC native and played collegiately at Clemson.
- Buccaneers CB **Ross Cockrell** attended Charlotte Latin (NC) HS and played collegiately at Duke.
- Buccaneers CB **Dee Delaney** is a native of Beaufort, SC.
- Buccaneers G **Nick Leverett** is a native of Salisbury, NC.
- Buccaneers K **Ryan Succop** is a Hickory, NC native and played collegiately at South Carolina.
- Buccaneers Assistant Head Coach/Run Game Coordinator Harold Goodwin is a Columbia, SC native and attended Hopkins (S.C.) Lower Richland HS.

FLORIDA TIES

- Panthers CB **CJ Henderson** is a Miami native and played collegiately at Florida.
- Panthers CB A.J. Bouye played collegiately at UCF.
- Panthers DE **Brian Burns** is a Fort Lauderdale native and played collegiately at Florida State.
- Panthers LB/DE **Marquis Haynes** is a native of Jacksonville.
- Panthers WR **Robby Anderson** attended South Plantation HS.
- Panthers S **Sam Franklin** is a Inverness native and attended Citrus HS.
- Panthers G **Dennis Daley** is a Fort Lauderdale native.
- Panthers G **John Miller** is a Miami native and attended Miami Central HS.
- Panthers T **Cameron Erving** played collegiately at Florida State.
- Panthers CB **Stanley Thomas-Oliver III** is a Punta Gorda native and played collegiately at FIU.
- Panthers Offensive Line Coach **Pat Meyer** served as a strength and conditioning coach at Florida State.

FORMER NFL TEAMMATES

TB QB Tom Brady (2000-19) TB TE Rob Gronkowski (2010-18)

CAR CB Stephon Gilmore (2017-21) CAR CB Rashaan Melvin (2015)

TB CB Ross Cockrell (2014)



CAR CB Stephon Gilmore (2012-16)

TB NT Steve McLendon (2016-20)

CAR WR Robby Anderson (2016-19) CAR S Justin Burris (2016-17) CAR P Lachlan Edwards (2016-19) CAR OL Pat Elflein (2020) CAR LB Frankie Luvu (2018-20) CAR LB Julian Stanford (2016-17)

TB DL Rakeem Nunez-Roches (2015-17)

CAR T Cameron Erving (2017-19)

TB DL Ndamukong Suh (2018)

CAR DE Morgan Fox (2016-20)

TB RB Leonard Fournette (2017-19) TB T Josh Wells (2014-18)

CAR CB A.J. Bouye (2017-19)







CONNECTIONS

PLAYER/COACH CONNECTIONS

- Panthers WR **Robby Anderson** (2016-18), LB **Julian Stanford** (2016-17), S **Juston Burris** (2016-18), LB **Frankie Luvu** (2018-20) and LB **Julian Stanford** (2015-17) played for the New York Jets when Buccaneers Defensive Coordinator **Todd Bowles** was the head coach in New York, Buccaneers Defensive Line Coach **Kacy Rodgers** was the defensive coordinator and Buccaneers Defensive Quality Control Coach **Tim Atkins** served in the same role for the Jets at this time.
- Panthers S Jeremy Chinn (2016-19) played at Southern Illinois when Buccaneers Assistant Tight Ends Coach John Van Dam was the Offensive Coordinator for the Salukis.
- Panthers QB Matt Barkley (2015, 2017) played under Buccaneers Head Coach Bruce Arians and a number of his assistants while with the Arizona Cardinals.
- Panthers OLB Haason Reddick (2017-20) also played for Arians and Buccaneers Outside Linebackers Coach Larry Foote during his time with the Cardinals.





COACHING CONNECTIONS

- Buccaneers Outside Linebackers Coach Larry Foote (2015-18), Wide Receivers Coach Kevin Garver (2017-18) and Offensive Coordinator Byron Leftwich (2017-18) were all on the coaching staff in Arizona when Panthers Defensive Run Game Coordinator AI Holcomb was the defensive coordinator for the Cardinals in 2018.
- Buccaneers Safeties Coach **Nick Rapone** (1999-05) was the secondary coach at Temple University when Panthers Cornerbacks Coach **Evan Cooper** was a defensive back for the Owls.
- Buccaneers Defensive Line Coach **Kacy Rodgers** (2008-14) held the same position with the Miami Dolphins when Panthers Senior Offensive Assistant/Running Backs Coach **Jeff Nixon** (2011-15) was the running backs coach in Miami.
- Panthers Offensive Pass Game Coordinator/Wide Receivers Coach **Frisman Jackson** (2002-06) played under Buccaneers Head Coach **Bruce Arians** (2001-03) in Cleveland, while Arians served as offensive coordinator for the Browns. Buccaneers Defensive Coordinator **Todd Bowles** (2001-04) and Running Backs Coach **Todd McNair** (2001-03) also were a part of the Browns coaching staff during this time.

HC BRUCE ARIANS

CAREER HIGHLIGHTS

- X In addition to leading the Buccaneers to a Super Bowl LV title in 2020, Arians is a two-time Associated Press NFL Coach of the Year, earning the award in 2012 (Indianapolis Colts) and in 2014 (Arizona Cardinals).
- X He is the only coach in NFL history to earn the award multiple times in a three-year span with different teams and is one of only 12 coaches in NFL history to win the award multiple times.
- X Prior to his time with the Colts, Arians spent eight seasons with the Steelers, five as offensive coordinator (2007-11) and three as the wide receivers coach (2004-06). During his tenure as the offensive coordinator, the Steelers had a 55-25 record, tying Green Bay for the secondbest mark in the NFL during that span.
- X Pittsburgh won three AFC North Division titles, two AFC Championships and earned a victory in Super Bowl XLIII over the Cardinals. Arians was also part of the Steelers' Super Bowl XL win as the team's wide receivers coach.

ARIZONA CARDINALS

- X During his time in Arizona, Arians compiled a 49-30-1 regular season record (.619 winning percentage). The Cardinals' 49 wins during that span were the seventh-most in the NFL and the third-most in the NFC. Arians won 50 total games in Arizona (49 regular season, one postseason), finishing as the winningest coach in franchise history. His 49 regular season wins are also the most by any coach in Cardinals history.
- X In 2015, Arians led the Cardinals to a franchise record 13 wins, which also featured the team's first-ever postseason bye and second-ever appearance in the NFC Championship Game.
- X Under Arians, the Cardinals offense set several single-season team records, including points scored (489 in 2015), total touchdowns (59 in 2015), total net yards (6,533 in 2015) and first downs (373 in 2015).





COACHING CAPSULE

28th NFL Season (8th as Head Coach) BUCCANEERS HEAD COACH: 3rd Year REGULAR SEASON RECORD: 87-51-1 (.630)* INDIANAPOLIS COLTS: 9-3 (.750)* ARIZONA CARDINALS: 49-30-1 (.619) TAMPA BAY BUCCANEERS: 30-18 (.025) POSTSEASON RECORD: 5-2 (.714)

*Interim Head Coach



TAMPA BAY BUCCANEERS

- X Bruce Arians was named the 12th head coach in franchise history on Jan 8, 2019.
- X In 2020, Arians led Tampa Bay to 11 wins, tying its second-most in team history. The Buccaneers also clinched their first playoff berth since 2007 and won the franchise's second Super Bowl. Arians' team ranked first in rush defense, third in scoring, fourth in pass offense, sixth in total defense and seventh in total offense.
- X In his first season with the Buccaneers in 2019, Arians led Tampa Bay to a two-win improvement over the previous season, guiding the team to a 5-3 record over the last eight games to finish 7-9. The Buccaneers 5-3 record on the road matched the thirdbest road mark in team history.
- X In 2019, Tampa Bay's offense set franchise records for both points scored (458) and touchdowns (54), while leading the league in passing offense and ranking third in the NFL in total offense. On the defensive side of the ball, the Buccaneers boasted the NFL's best run defense, limiting opponents to 1,181 rushing yards over 16 games (73.8 avg.), the lowest total allowed in a 16-game season in franchise history.

INDIANAPOLIS COLTS

- X Arians went to Arizona after spending the 2012 season with Indianapolis. Hired as the team's offensive coordinator, he also served as the team's interim head coach for 12 games while head coach Chuck Pagano was treated for leukemia. He led the Colts to a 9-3 record and was selected as the 2012 AP NFL Coach of the Year. Indianapolis' nine-win improvement (2-14 to 11-5) matched the third-largest single-season turnaround in NFL history.
- X Arians helped the Colts' offense rank 10th in the NFL in yards (362.4 ypg) and seventh in passing yards (258.0 ypg). Rookie quarterback Andrew Luck - the first overall pick in the 2012 NFL Draft - made the Pro Bowl and set rookie records for passing yards (4,374) and 300-yard passing games (six). He also established the NFL singlegame rookie record for passing yards (433, 11/4 vs. Miami). Luck finished with the then-third-most passing touchdowns by a rookie in NFL history, with 23.

ASSISTANT COACHE

2021 TAMPA BAY BUCCANEERS COACHING STAFF



Assistant Head Coach/Run Game Coordinator Harold Goodwin

Experience: 17th Year NFL, 3rd Year Buccaneers Notes: Leonard Fournette ranks seventh among all running backs in scrimmage yards and ranks third in total first downs among running backs. · Gameday Location: Sideline



Offensive Coordinator Byron Leftwich • Experience: 5th Year NFL, 3rd Year Buccaneers

• Notes: In 2021, the Buccaneers lead the NFL with 306.6 passing yards per game and 40 passing touchdowns. **Gameday Location: Sideline**



Quarterbacks Coach Clyde Christensen

• Experience: 26th Year NFL, 3rd Year Buccaneers • Notes: Tom Brady became one of just two quarterbacks in NFL history (Drew Brees) to record 40-or-more passing touchdowns in consecutive seasons. · Gameday Location: Coaches Booth



Tight Ends Coach Rick Christophel

Experience: 8th Year NFL, 3rd Year Buccaneers Notes: Rob Gronkowski has 13 receiving touchdowns since the start of the 2020 season, tied for the thirdmost by a tight end during that span. · Gameday Location: Sideline



Wide Receivers Coach Kevin Garver Experience: 9th Year NFL, 3rd Year Buccaneers

 Notes: WR Chris Godwin recorded 98 receptions in 2021 before suffering a season-ending injury, the second-most single season receptions in team history. Gameday Location: Sideline



Offensive Line Coach Joe Gilbert Experience: 9th Year NFL, 3rd Year Buccaneers Notes: Since the start of the 2020 season, the Buccaneers offensive line ranks first in the NFL, allowing

sacks on just 3.2 percent of passing attempts. Gameday Location: Coaches Booth



Assistant Wide Receivers Coach Thaddeus Lewis Experience: 2nd Year NFL, 2nd Year Buccaneers Notes: Chris Godwin set a new single-game franchise record with a career high 15 receptions in Tampa Bay's Week 13 win at Atlanta.

· Gameday Location: Coaches Booth



Running Backs Coach Todd McNair

Experience: 6th Year NFL, 3rd Year Buccaneers Notes: Leonard Fournette recorded four total touchdowns in Week 12 at Indianapolis, tying the franchise's single-game touchdown record. · Gameday Location: Sideline



Assistant Coach Tom Moore

• Experience: 42nd Year NFL, 3rd Year Buccaneers

• Notes: Under Moore's guidance, three different

quarterbacks have led the league in passing yards. **Gameday Location:** Sideline



Offensive Assistant A.Q. Shipley

Experience: 1st Year NFL, 1st Year Buccaneers Notes: In the first season of his coaching career after a 12-year NFL career as an offensive lineman. Shipley spent six of his 12 NFL seasons plaving for Bruce Arians. Gameday Location: Sideline



Assistant Tight Ends Coach John Van Dam · Experience: 3rd Year NFL, 3rd Year Buccaneers • Notes: Rob Gronkowski had seven receptions for 123 yards in the Week 12 win over Indianapolis, marking the fifth-most receiving yards by a tight end in team history. · Gameday Location: Coaches Booth







ASSISTANT COACHES

2021 TAMPA BAY BUCCANEERS COACHING STAFF



Defensive Coordinator **Todd Bowles** • **Experience**: 22nd Year NFL, 2nd Year Buccaneers • **Notes**: Tampa Bay currently ranks second in the NFL in QB hits, fourth in sacks, third in rush defense, and ninth in yards per play through Week 17. • **Gameday Location**: Sideline



Defensive Quality Control Coach **Tim Atkins** • **Experience**: 11th Year NFL, 2nd Year Buccaneers • **Notes**: Devin White finished fifth in the NFL with 140 tackles in 2020, in addition to his 9.0 sacks. • **Gameday Location**: Coaches Booth



Inside Linebackers Coach **Mike Caldwell** • **Experience**: 13th Year NFL, 2nd Year Buccaneers • **Notes**: Lavonte David and Devin White were two of just five players in the NFL last season with 100-or-more tackles and at least 10 tackles for loss. • **Gameday Location**: Sideline



Outside Linebackers Coach **Larry Foote** • **Experience**: 6th Year NFL, 2nd Year Buccaneers • **Notes**: Shaquil Barrett ranks third in the NFL with 37.5 sacks since joining the Buccaneers in 2019 and ranks first in strip sacks (11) during that span. • **Gameday Location**: Sideline



Defensive/Special Teams Assistant **Cody Grimm** • **Experience**: 2nd Year NFL, 2nd Year Buccaneers • **Notes**: 10 different Buccaneers players have recorded an interception in 2021, including eight interceptions from the safety room. • **Gameday Location**: Sideline



Assistant Defensive Line Coach **Lori Locust** • **Experience**: 2nd Year NFL, 2nd Year Buccaneers • **Notes**: Ndamukong Suh and Vita Vea each recorded multiple sacks in Tampa Bay's Week 13 win at Atlanta, while Suh ranks t-7th among DT with 6.0 sacks in 2021. • **Gameday Location**: Sideline



Safeties Coach Nick Rapone

• Experience: 7th Year NFL, 2nd Year Buccaneers • Notes: S Mike Edwards became one of just three players in team history to return multiple interceptions for touchdowns in the same game (9/19/21 vs. ATL). • Gameday Location: Coaches Booth



Defensive Line Coach **Kacy Rodgers** • **Experience**: 14th Year NFL, 2nd Year Buccaneers • **Notes**: William Gholston had a career high 2.5 sacks in Week 16 vs. Carolina to go along with three quarterback hits and two tackles for loss. • **Gameday Location**: Sideline



Cornerbacks Coach Kevin Ross

• **Experience**: 14th Year NFL, 2nd Year Buccaneers • **Notes**: CB Carlton Davis III is tied for the NFL lead with 47 passes defensed since Coach Ross joined the Tampa Bay coaching staff in 2019.

· Gameday Location: Sideline

Special Teams Coordinator Keith Armstrong



• **Experience**: 27th Year NFL, 2nd Year Buccaneers • **Notes**: Buccaneers P Bradley Pinion ranks tied for eighth in the NFL in punts pinned inside the 10-yard line, with nine such punts.

· Gameday Location: Sideline

Specialist Coach **Chris Boniol**



• **Experience**: 7th Year NFL, 2nd Year Buccaneers • **Notes**: K Ryan Succop ranks sixth in team history in kicking points (256) and owns the franchise record for field goal percentage (.879). • **Gameday Location**: Sideline



Defensive/Special Teams Assistant Keith Tandy

• **Experience**: 1st Year NFL, 1st Year Buccaneers • **Notes**: Jaelon Darden's 43-yard punt return in Week 7 stands as the eighth-longest punt return by any player during the 2021 NFL season.

· Gameday Location: Booth









The Carolina Panthers announced Matt Rhule as the franchise's fifth head coach on January 8, 2020.

Rhule was hired as Carolina's head coach on January 8, 2020 after three seasons (2017-19) as the head coach at Baylor University. Rhule helped rebuild the Baylor program, guiding the team from a 1-11 finish in his first season to a 7-6 record and a bowl berth in 2018 to an 11-3 record and appearance in the Big 12 Championship and the Sugar Bowl in 2019. In 2019, he was voted the Chuck Neinas Coach of the Year by his peers.

MATT RHULE AT A GLANCE

- In his first season in 2020, the Panthers earned a 5-11 record, with 11 contests decided by eight points or fewer which tied for second-most in the NFL.
- Carolina had 11 rookies record defensive snaps with six starting at least one game. That group accounted for 287 tackles, the most by any first-year group in the NFL and fifth-most by a rookie class since 2000. The Panthers led the NFL with 15 fumble recoveries and tied for the league lead with three fumble recoveries for touchdowns.
- Offensively, Carolina became the fifth team in the Super Bowl era to have four different players (DJ Moore 1,215, Robby Anderson 1,111, Curtis Samuel 1,051 and Mike Davis 1,015) record over 1,000 scrimmage yards. The Panthers also set a franchise record for the fewest punts (45) in a season.
- Rhule went to Baylor after four seasons as head coach at Temple University. He guided the Owls to the school's first backto-back 10-win seasons, a pair of bowl berths (2015-16), and the 2016 American Athletic Conference championship. He helped the Owls improve from a two-win season in his first year at the school in 2013.
- Rhule's first coaching stint in the NFL came under former New York Giants Head Coach Tom Coughlin, where he coached the offensive line alongside Pat Flaherty.
- Prior to his first stint in the NFL, Rhule spent six seasons as an assistant at Temple from 2006-11. He started as defensive line coach in 2006 before switching to the offensive side of the ball in 2007 as quarterbacks coach and recruiting coordinator. Rhule added offensive coordinator duties to his plate from 2008-10. In 2011, he served as tight ends coach.
- From 2002-05, Rhule was an assistant at Western Carolina, serving as assistant head coach during his last three seasons.
- He also was part of the staffs at UCLA (2001), Buffalo (1999-2000) and Albright College (1998).
- A native of New York City, Rhule played linebacker at Penn State from 1994-97. He holds a master's degree from Buffalo.
- Rhule and his wife Julie have three children, Bryant, Vivienne and Leona.

MATT RHULE COACHING CAPSULE

Coaching Years in NFL: 3rd year (2nd as Head Coach) Panthers Head Coach: 2nd year Regular Season Record: 10-22-0 (.313) Postseason Record: 0-0 (---)

CAROLINA PANTHERS ASSISTANT COACHES

| Defensive Coordinator Special Teams Coordinator Tight Ends | Chase Blackburn Brian Angelichio |
|--|-------------------------------------|
| Cornerbacks/Director of Player Evaluation | |
| Defensive Analyst | |
| Defensive Run Game Coordinator | Al Holcomb |
| Offensive Pass Game Coordinator/Wide Receivers | Frisman Jackson |
| Pass Rush Specialist | Don Johnson |
| Assistant Quarterbacks | |
| Offensive Line | Pat Meyer |
| Senior Offensive Assistant/Running Backs | Jeff Nixon |
| Defensive Line | |
| Quarterbacks | Sean Ryan |
| Defensive Pass Game Coordinator/Secondary | |
| Senior Defensive Assistant/Linebackers | Mike Siravo |
| Assistant Offensive Line | Tony Sparano Jr. |











PWFA ALL-ROOKIE SELECTIONS DRAFTED BY LICHT FOR TAMPA BAY CURRENT PRO BOWL BUCCANEERS THAT WERE EITHER DRAFTED OR ACQUIRED BY LICHT

DEVELOPING THROUGH THE DRAFT

NOTABLE DRAFT SELECTIONS

| Mike Evans | 2014 (Round 1, No. 7 Overall) |
|----------------------|---------------------------------|
| Donovan Smith | 2015 (Round 2, No. 34 Overall) |
| Ali Marpet | |
| Chris Godwin | |
| Vita Vea | |
| Ronald Jones II | |
| Carlton Davis III | 2018 (Round 2, No. 63 Overall) |
| Jordan Whitehead | 2018 (Round 4, No. 117 Overall) |
| Devin White | 2019 (Round 1, No. 5 Overall) |
| Sean Murphy-Bunting | |
| Jamel Dean. | |
| Scotty Miller | |
| Tristan Wirfs | |
| Antoine Winfield Jr. | |



MAKING THE MOST OF THE MARKET

NOTABLE FREE AGENT/TRADE ACQUISITIONS



ZO21 DRAFT CLASS

ヽ ヾ゚ヽ ヾ゚/ ^{*} ROUND 1 - OLB JOE TRYON

Draft SelectionRound 1, No. 32 Overall

| College Career: | |
|------------------------|-----|
| Games Played | 25 |
| Games Started | |
| Tackles (For Loss) | |
| Sacks | 9.0 |
| Second Team All-Pac-12 | |

ROUND 2 - QB KYLE TRASK

Draft Selection Round 2, No. 64 Overall

College Career:

| Career Passing Yards (2020) | 7,386 (4,283) |
|---|---------------|
| Career Passing Touchdowns (2020) | |
| Heisman Trophy Finalist | |
| All-America Second Team | |
| FBS Passing (43) & Total TD (46) Leader | |

ROUND 3- OL ROBERT HAINSEY

Draft Selection Round 3, No. 95 Overall

College Career:

| Games Played | 46 |
|---------------------------------------|------|
| Games Started | 34 |
| Senior Class first-team All-America | 2020 |
| Second Team All-ACC | 2020 |
| College Football Playoff Semifinalist | 2020 |

ROUND 4 - WR JAELON DARDEN

Draft Selection Round 4, No. 129 Overall

| College Career: | |
|----------------------------|-----------------------|
| Games Played | |
| Receptions | |
| Receiving Yards | 2,782 (School Record) |
| Receiving Touchdowns | |
| Conference USA Most Valuab | e Player2020 |









ZO21 DRAFT CLASS

ROUND 5 - LB K.J. BRITT

Draft SelectionRound 5, No. 176 Overall

| College Career: | |
|------------------------------|-----|
| Games Played | 42 |
| Tackles (For Loss) | |
| Sacks | 2.5 |
| First Team All-SEC (Coaches) | |
| Second Team All-SEC (AP) | |



ROUND 7 - LB GRANT STUARD

Draft Selection Round 7, No. 259 Overall

| College Career: | |
|--------------------------------|-------|
| Games Played | |
| Tackles | |
| Tackles for Loss | 17 |
| Fumble Recoveries (TD) | 1 (1) |
| First Team Phil Steele All-AAC | |



















BUCCANEERS WITH PRIOR SB EXPERIENCE

| Tom Brady | . 36, 38, 39, 42, 46, 49, |
|--------------------------|---------------------------|
| _ | 51, 52, 53 (All with NE) |
| Shaquil Barrett | |
| Antonio Brown | |
| Rob Gronkowski 46, | 49, 52, 53 (All with NE) |
| Jason Pierre-Paul | |
| Richard Sherman | 48, 49 (SEA), 54 (SF) |
| Ndamukong Suh | |
| | |

PRO BOWL BUCCANEERS



| Tom Brady 2009, | 001, 2004, 2005, 2007, 2010, 2011, 2012, 2013, 2016, 2017, 2018, 2021 |
|--|--|
| Shaquil Barrett Le'Veon Bell Antonio Brown | 2016, 2017, 2018, 2021 |
| Lavonte David Mike Evans Chris Godwin | 2016, 2017, 2018, 2021 2019, 2021 2014, 2016, 2017 2011, 2013, 2014 2015, 2016, 2017, 2018 2016, 2018, 2019 2016, 2018, 2019 2019 |
| Rob Gronkowski Ryan Jensen Ali Marpet | |
| Jason Pierre-Paul Richard Sherman | |
| Ndamukong Suh Tristan Wirfs | |

QUICK FACTS

| Oldest | QB, Tom Brady , 44, Born 8/3/77 |
|------------------|--|
| Youngest | LB K.J. Britt, 22, Born 6/4/99 |
| Tallest | |
| Shortest | WR Jaelon Darden, 5'8 |
| Heaviest | NT Vita Vea , 347 lbs |
| Lightest | WR Jaelon Darden , 174 lbs |
| | erLB Lavonte David , 10 |
| Most NFL Seasons | |

FIRST ROUND PEDIGREE

| Round (Pick) | Player | Team | Year |
|---------------------|--------------------|----------------------|------|
| 1 (2) | Ndamukong Suh | Detroit Lions | 2010 |
| 1 (15) | Jason Pierre-Paul | New York Giants | 2010 |
| 1 (10) | Blaine Gabbert | Jacksonville Jaguars | 2011 |
| 1(7) | Mike Evans | Tampa Bay Buccaneers | 2014 |
| 1(4) | Leonard Fournette | Jacksonville Jaguars | 2017 |
| 1 (19) | O.J. Howard | Tampa Bay Buccaneers | 2017 |
| 1 (12) | Vita Vea | Tampa Bay Buccaneers | 2018 |
| 1 (5) | Devin White | Tampa Bay Buccaneers | 2019 |
| 1 (13) | Tristan Wirfs | Tampa Bay Buccaneers | 2020 |
| 1 (32) | Joe Tryon-Shoyinka | Tampa Bay Buccaneers | 2021 |

| BY COLLEGE | | |
|------------|--------|---|
| LSU | LSU | 4 |
| | Auburn | 3 |

LSU: Fournette, Minter, Robinson, White Auburn: Britt, Davis III, Dean

| BY CONFERENCE | | | |
|---------------|--------|----|--|
| | SEC | 12 | |
| BlG | BigTen | 9 | |
| | ACC | 6 | |
| | PAC-12 | 5 | |
| A | AAC | 4 | |

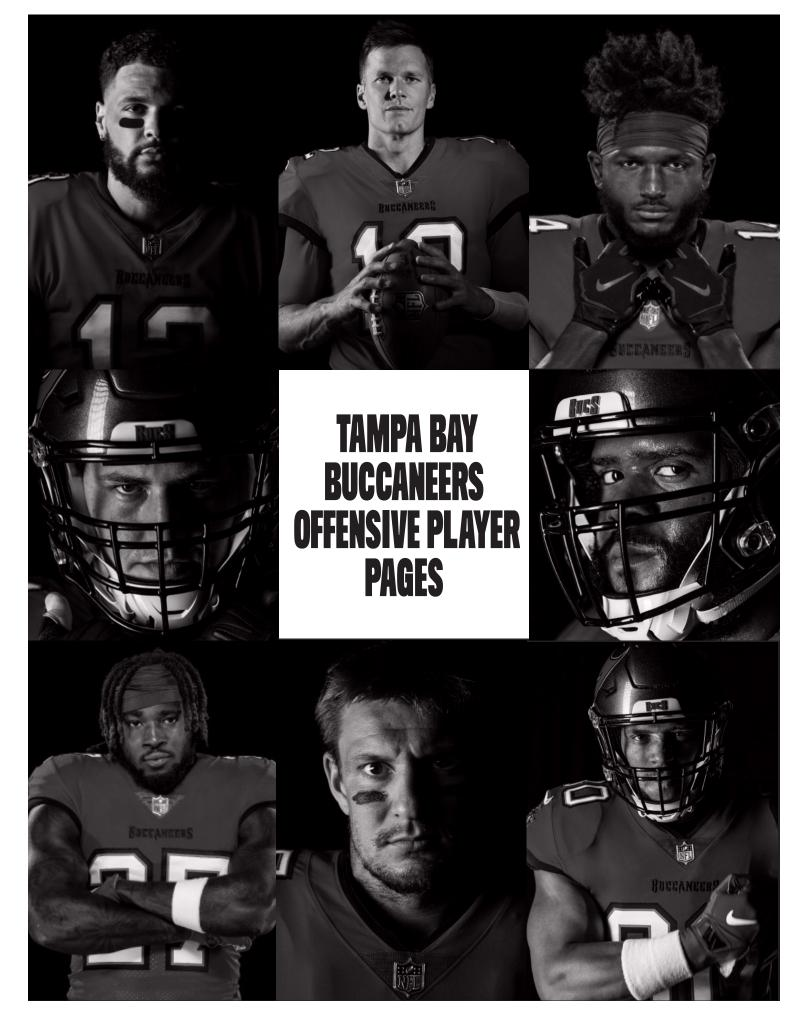
| BY STATE | | | |
|----------|---------|---|--|
| * | Texas | 6 | |
| X | Florida | 5 | |
| <u>.</u> | Georgia | 4 | |

Texas: Darden, Evans, Jones, Stuard, Trask, Winfield Jr. Florida: Brown, Dean, Davis, Pierre-Paul, Robinson

| NON-D1 BUCCANEERS |
|---------------------------|
| Alex Cappa (Humboldt St) |
| Pierre Desir (Lindenwood) |
| Ryan Jensen (CSU-Pueblo) |
| Ali Marpet (Hobart) |
| Zach Triner (Assumption) |



WEEK 18 VS. CAROLINA



TWO DECADES OF DOMINANCE

BEST WIN % IN SUPER BOWL ERA

(Since 1966, Min. 75 Starts, Regular Season Only)

| Quarterback (Team) | W | L | Т | Win % |
|-------------------------|-----|----|---|-------|
| 1. Tom Brady (NE/TB) | 242 | 73 | 0 | .768 |
| 2. Roger Staubach (DAL) | 85 | 29 | 0 | .746 |
| 3. Joe Montana (SF/KC) | 117 | 47 | 0 | .713 |

BEST WIN % AMONG ACTIVE QBs

(Min. 50 Starts, Regular Season Only)

| W | L | Т | Win % |
|-----|--------------------------------|----------------------------------|---|
| 49 | 13 | 0 | .790 |
| 242 | 73 | 0 | .768 |
| 139 | 65 | 1 | .680 |
| 164 | 81 | 1 | .669 |
| 103 | 53 | 1 | .659 |
| | 49 242 139 164 | 49 13 242 73 139 65 | 49 13 0 242 73 0 139 65 1 164 81 1 |

CAREER WINS BY A STARTING QB

(Includes Postseason)

| Quarterback (Team) | Total Wins | Reg. | Post |
|---------------------------------|-------------------|------|------|
| 1. Tom Brady (NE/TB) | 276 | 242 | 34 |
| 2. Peyton Manning (IND/DEN) | 200 | 186 | 14 |
| 3. Brett Favre (ATL/GB/NYJ/MIN) | 199 | 186 | 13 |
| 4. Drew Brees (SD/NO) | 181 | 172 | 9 |
| 5. Ben Roethlisberger (PIT) | 177 | 164 | 13 |

ALL-TIME CAREER WINS

| Player (Years) | | Reg. Season Wins |
|----------------------|----------------------------|-------------------------|
| 1. | Tom Brady (2000-Present) | 242 |
| 2. | Adam Vinatieri (1996-2019) | 221 |
| З. | George Blanda (1949-75) | 209 |
| 4. | Gary Anderson (1982-2004) | 201 |
| 5. | Jerry Rice (1985-2004) | 194 |
| | MOST QB WINS AFTE | R TURNING 40 |
| Quarterback (Team) | | Reg. Season Wins |
| 1. Tom Brady (NE/TB) | | 59 |

| 2. Drew Brees (NO) | 17 |
|--------------------------------------|----|
| 3. Brett Favre (MIN) | 13 |
| 4. Warren Moon (HOU/MIN/SEA/KC) | 11 |
| 5. Vinny Testaverde (DAL/NYJ/NE/CAR) | 8 |
| | |

GAME-WINNING DRIVES

| (Regular Season, 4th Quarter + Overtime) | | | |
|--|----------------------------|--|--|
| Player (Current Team) | Game-Winning Drives | | |
| Peyton Manning (Retired) | 54 | | |
| 2t. Tom Brady (TB) | 53 | | |
| 2t. Drew Brees (Retired) | 53 | | |
| 4. Ben Roethlisberger (PIT) | 52 | | |
| 5. Dan Marino (Retired) | 47 | | |

COMEBACK WINS (10+ POINT DEFICIT)

(Regular Season + Playoffs)Player (Current Team)Comeback Wins1. Tom Brady (TB)392. Drew Brees (Retired)273. Peyton Manning (Retired)264. Ben Roethlisberger (PIT)225. Eli Manning (Retired)20



ONLY PLAYER IN NFL HISTORY WITH Seven super bowl wins

18 DIVISION TITLES (NFL RECORD)

15 PRO BOWL SELECTIONS (NFL RECORD)

11 PLAYER OF THE MONTH AWARDS (NFL RECORD)

WEEK 18 VS. CAROLINA

TON BRADY



| CAREER PASSING YARDS | 5 LEADERS |
|--------------------------------------|---------------|
| Player (Years) | Passing Yards |
| 1. Tom Brady (2000-Present) | 84,194 |
| 2. Drew Brees (2001-2020) | 80,358 |
| 3. Peyton Manning (1998-2015) | 71,940 |
| 4. Brett Favre (1991-2010) | 71,838 |
| 5. Ben Roethlisberger (2004-Present) | 63,844 |
| CAREER PASSING TD L | EADERS |
| Player (Years) | Passing TD |
| 1. Tom Brady (2000-Present) | 621 |
| 2 Drow Broos (2001-2020) | 571 |

| 2. Drew Brees (2001-2020) | 5/1 |
|---------------------------------|-----|
| 3. Peyton Manning (1998-2015) | 539 |
| 4. Brett Favre (1991-2010) | 508 |
| 5. Aaron Rodgers (2005-Present) | 447 |
| | |

CAREER PASSING TD/INT RATIO

(Minimum 2,500 Career Passing Attempts)

| Player (Current Team) | TD-INT Ratio |
|-------------------------|---------------------|
| 1. Aaron Rodgers (GB) | 4.81 |
| 2. Russell Wilson (SEA) | 3.36 |
| 3. Tom Brady (TB) | 3.06 |
| 4. Dak Prescott (DAL) | 2.76 |
| 5. Carson Wentz (IND) | 2.48 |
| | |

LOWEST CAR<u>EER INT. PERCENTAGE</u>

(Minimum 2,500 Career Passing Attempts)

| <u> Player (Current Team)</u> | INT % |
|-------------------------------|-------|
| 1. Aaron Rodgers (GB) | 1.3 |
| 2. Dak Prescott (DAL) | 1.7 |
| 3. Tom Brady (TB) | 1.8 |
| 4. Russell Wilson (SEA) | 1.8 |
| 5. Carson Wentz (IND) | 1.9 |
| | |

CAREER GAMES WITH 3+ TD, 0 INT

| Player (Current Team) | 3+ TD, 0 INT Games |
|-----------------------------|--------------------|
| 1. Tom Brady (TB) | 65 |
| 2. Aaron Rodgers (GB) | 62 |
| 3. Drew Brees (Retired) | 56 |
| 4. Peyton Manning (Retired) | 51 |
| 5. Brett Favre (Retired) | 36 |



| CURRENT BUCS - TD RECEPTION LEA | DERS |
|---|------|
| Rob Gronkowski | |
| Mike Evans | |
| Chris Godwin | 12 |
| Antonio Brown | 9 |
| Cameron Brate | 6 |
| O.J. Howard | 3 |
| Scotty Miller | 3 |
| G. Bernard/L. Fournette/C. Grayson/T. Johnson | |

SEASONS WITH 30 TD, 10-OR-LESS INT

| Player (Current Team) Total Sease | ons |
|-----------------------------------|-----|
| 1. Aaron Rodgers (GB) | 7 |
| 2. Tom Brady (TB) | 6 |
| 3t. Peyton Manning (Retired) | 3 |
| 3t. Tony Romo (Retired) | 3 |
| 3t. Russell Wilson (SEA) | З |
| CAREER 20-TOUCHDOWN SEASONS | |

CAREER 20-TOUCHDOWN SEASONS

| Player (Current Team) | | Total Seasons |
|-----------------------|--------------------------|----------------------|
| 1. | Tom Brady (TB) | 19 |
| 2. | Drew Brees (NO) | 17 |
| З. | Peyton Manning (Retired) | 16 |
| 4t. | Philip Rivers (IND) | 15 |
| 4t. | Brett Favre (Retired) | 15 |

CAREER 4,000-YARD PASSING SEASONS

| Player (Current Team) Total Sea | |
|---------------------------------|----|
| 1. Peyton Manning (Retired) | 14 |
| 2. Tom Brady (TB) | 13 |
| 3t. Drew Brees (Retired) | 12 |
| 3t. Philip Rivers (Retired) | 12 |
| 5. Matt Ryan (ATL) | 10 |
| CAREER 300-YARD PASSING GAMES | |

| Player (Current Team) | Total Games |
|-----------------------------|-------------|
| 1. Drew Brees (Retired) | 123 |
| 2. Tom Brady (TB) | 107 |
| 3. Peyton Manning (Retired) | 93 |
| 4t. Philip Rivers (Retired) | 73 |
| 4t. Matt Ryan (ATL) | 73 |

CAREER COMPLETIONS

| Player (Current Team) | | Completions |
|-----------------------|--------------------------|-------------|
| 1. | Tom Brady (TB) | 7,234 |
| 2. | Drew Brees (Retired) | 7,142 |
| З. | Brett Favre (Retired) | 6,300 |
| 4. | Peyton Manning (Retired) | 6,125 |
| 5. | Ben Roethlisberger (PIT) | 5,410 |

TOM BRADY



| PASSING TD LEADERS - 2021 | | |
|---------------------------|----|--|
| Player (Current Team) | TD | |
| 1. Tom Brady (TB) | 40 | |
| 2. Matthew Stafford (LAR) | 38 | |
| 3t. Justin Herbert (LAC) | 35 | |
| 3t. Patrick Mahomes (KC) | 35 | |
| 3t. Aaron Rodgers (GB) | 35 | |
| - | | |

PASSING YDS LEADERS - 2021

| Player (Current Team) | | Yards |
|-----------------------|------------------------|-------|
| 1. | Tom Brady (TB) | 4,990 |
| 2. | Matthew Stafford (LAR) | 4,648 |
| З. | Justin Herbert (LAC) | 4,631 |
| 4. | Derek Carr (LV) | 4,618 |
| 5. | Joe Burrow (CIN) | 4,611 |

PASSING FIRST DOWN LEADERS - 2021

| Player (Current Team) | | First Downs |
|-----------------------|------------------------|-------------|
| 1. | Tom Brady (TB) | 254 |
| 2. | Patrick Mahomes (KC) | 241 |
| З. | Justin Herbert (LAC) | 236 |
| 4. | Matthew Stafford (LAR) | 221 |
| 5. | Josh Allen (BUF) | 220 |

| PASSER RATING LEADERS - 2 | 021 |
|---------------------------|--------|
| Player (Current Team) | Rating |
| 1. Aaron Rodgers (GB) | 111.1 |
| 2. Joe Burrow (CIN) | 108.3 |
| 3. Matthew Stafford (LAR) | 103.5 |
| 4. Russell Wilson (SEA) | 102.5 |
| 5. Kirk Cousins (MIN) | 101.3 |
| 6. Kyler Murray (ARI) | 100.9 |
| 7. Dak Prescott (DAL) | 100.9 |
| 8. Tom Brady (TB) | 100.5 |
| 9. Jimmy Garoppolo (SF) | 99.6 |
| 10. Justin Herbert (LAC) | 99.5 |

| PASSING YA | NDS LEAD | ERS - (2020-21) |
|------------|-----------------|-----------------|
|------------|-----------------|-----------------|

| Player (Current Team) | | Yards |
|-----------------------|------------------------|-------|
| 1. | Tom Brady (TB) | 9,623 |
| 2. | Patrick Mahomes (KC) | 9,309 |
| З. | Justin Herbert (LAC) | 8,967 |
| 4. | Matthew Stafford (LAR) | 8,732 |
| 5. | Derek Carr (LV) | 8,721 |



PASSING TD LEADERS - (2020-21)

| Pla | ayer (Current Team) | TD |
|-----|----------------------|----|
| 1. | Aaron Rodgers (GB) | 83 |
| 2. | Tom Brady (TB) | 80 |
| З. | Patrick Mahomes (KC) | 73 |
| 4. | Josh Allen (BUF) | 71 |
| 5. | Justin Herbert (LAC) | 66 |



SINGLE-SEASON PASSING TD

Team History

| Player (Season) | | TD |
|-----------------|-------------------------|----|
| 1t. | Tom Brady (2021) | 40 |
| 1t. | Tom Brady (2020) | 40 |
| З. | Jameis Winston (2019) | 33 |
| 4. | Jameis Winston (2016) | 28 |
| 5. | Josh Freeman (2012) | 27 |

SINGLE-SEASON PASSING YARDS

| | leam History | |
|-----------------|-----------------------|-------|
| Player (Season) | | Yards |
| 1. | Jameis Winston (2019) | 5,109 |
| 2. | Tom Brady (2021) | 4,990 |
| 3. | Tom Brady (2020) | 4,633 |
| 4. | Jameis Winston (2016) | 4,090 |
| 5. | Josh Freeman (2012) | 4,065 |
| | | |

ALL-TIME PASSING TD - TEAM HISTORY

| TD |
|-----|
| 121 |
| 80 |
| 80 |
| 77 |
| 73 |
| |

EEVAN



THE ONLY RECEIVER IN HISTORY WITH 1,000+ **RECEIVING YARDS IN EACH OF** HIS FIRST **Seven** NFL SEASONS, Surpassing Hall of Famer Randy Moss (6 Seasons)

MIKE EVANS | RANDY MOSS

| G | NFL RECEIVING TD LEADERS (2014-2 | 21) |
|-----|------------------------------------|-----|
| Pla | iyer (Current Team) | TD |
| 1t. | Mike Evans (TB) | 73 |
| 1t. | Davante Adams (GB) | 73 |
| З. | Antonio Brown (TB) | 68 |
| 4. | DeAndre Hopkins (ARI) | 66 |
| 5. | Tyreek Hill (KC)/Travis Kelce (KC) | 56 |
| | | |
| | | |

| | NFL RECEIVING TDS LEAL | JERS (2014-21) |
|-----|------------------------|----------------|
| Pla | ayer (Current Team) | Yards |
| 1. | Julio Jones (TEN) | 10,535 |
| 2. | DeAndre Hopkins (ARI) | 9,779 |
| 3. | Mike Evans (TB) | 9,212 |
| 4. | Travis Kelce (KC) | 8,972 |
| 5. | Antonio Brown (TB) | 8,730 |

CAREER YARDS/RECEPTION

(Active Players - min. 250 receptions)

| Pla | ayer (Current Team) | Y/R |
|-----|---------------------|------|
| 1. | DeSean Jackson (LV) | 17.6 |
| 2. | Josh Gordon (KC) | 17.0 |
| З. | Kenny Stills (NO) | 15.5 |
| 4. | Mike Evans (TB) | 15.4 |
| 5. | T.Y. Hilton (IND) | 15.3 |





| RECEIVING YDS - FIRST EIGHT SE | ASONS |
|---------------------------------------|--------|
| Player (Seasons) | Yards |
| 1. Julio Jones (ATL, 2011-18) | 10,731 |
| 2. Torry Holt (STL, 1999–2006) | 10,675 |
| 3. Calvin Johnson (DET, 2007-14) | 10,405 |
| 4. Jerry Rice (SF, 1985-92) | 10,273 |
| 5. Randy Moss (MIN, 1998-2005) | 10,147 |
| 6. Marvin Harrison (IND, 1996-2003) | 10,072 |
| 7. DeAndre Hopkins (HOU, 2013-20) | 10,009 |
| 8. Antonio Brown (PIT, 2010-17) | 9,910 |
| 9. Larry Fitzgerald (ARI, 2004-11) | 9,615 |
| 10. Mike Evans (TB, 2014-2021) | 9,212 |
| | |

100-YARD RECEIVING GAMES (2014-21)

| Pla | Player (Current Team) | |
|-----|-----------------------|----|
| 1. | Julio Jones (TEN) | 47 |
| 2. | Antonio Brown (TB) | 38 |
| З. | DeAndre Hopkins (ARI) | 36 |
| 4. | Davante Adams (GB) | 31 |
| 5. | Mike Evans (TB) | 30 |
| | | |

175-YARD RECEIVING GAMES (2014-21)

| Player (Current Team) | |
|--|---|
| 1. Antonio Brown (TB) | 7 |
| 2. Mike Evans (TB) | 6 |
| 3t. Julio Jones (TEN) | 5 |
| 3t. Tyreek Hill (KC) | 5 |
| 5t. Amari Cooper (DAL)/A.J. Green (ARI)/ T.Y. Hilton (IND) | 4 |

MULTI-RECEIVING TD GAMES (2014-21)

| Player (Current Tea | am) | Games |
|----------------------------|-------|-------|
| 1. Antonio Brown (T | B) | 17 |
| 2. Davante Adams (0 | GB) | 16 |
| 3. Mike Evans (TB |) | 15 |
| 4t. Odell Beckham Jr. | (LAR) | 12 |
| 4t. Tyreek Hill (KC) | | 12 |
| 4t. DeAndre Hopkins | (ARI) | 12 |
| | | |

ICK FOR INFORMATION **ON THE** EVANS FAMILY **FOUNDATION**

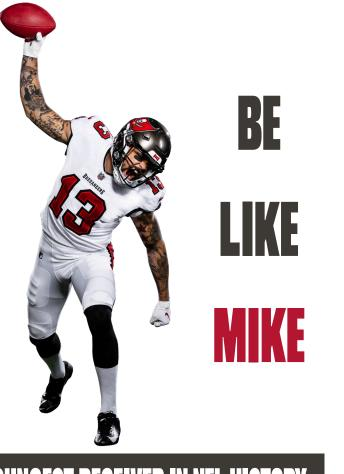


1.

2.

З.

4.



YOUNGEST RECEIVER IN NFL HISTORY **TO 7,000 CAREER RECEIVING YARDS**

BUCCANEERS FRANCHISE RECEPTIONS LEADER

BUCCANEERS FRANCHISE RECEIVING YARDS LEADER

BUCCANEERS FRANCHISE RECEIVING TOUCHDOWNS LEADER



2019, 2020, 2021 TAMPA BAY BUCCANEERS WALTER PAYTON MAN OF THE YEAR



YOUNGEST TO 7.000 RECEIVING VARDS

Player (Current Team) Age at 7,000 Career Yards **Mike Evans (TB) 26 Years, 81 Days** Larry Fitzgerald (ARI) 26 Years, 111 Days DeAndre Hopkins (ARI) 26 Years, 186 Days Randy Moss (MIN) 26 Years, 220 Days

MOST RECEIVING YARDS - TEAM HISTORY

| Player (Seasons) | | Yards |
|------------------|-----------------------------|-------|
| 1. | Mike Evans (2014-Present) | 9,212 |
| 2. | Mark Carrier (1987–92) | 5,018 |
| З. | Kevin House (1980-86) | 4,928 |
| 4. | Chris Godwin (2017-Present) | 4,643 |
| 5. | Vincent Jackson (2012-16) | 4,326 |

MOST RECEIVING TD - TEAM HISTORY

| Player (Seasons) | | TD |
|------------------|------------------------------|----|
| 1. | Mike Evans (2014-Present) | 73 |
| 2. | Jimmie Giles (1978–86) | 34 |
| З. | Cameron Brate (2014-Present) | 33 |
| 4. | Kevin House (1980-86) | 31 |
| 5. | Chris Godwin (2017-Present) | 29 |
| | | |

MOST RECEPTIONS - TEAM HISTORY

| Player (Seasons) | | Receptions |
|------------------|-----------------------------|------------|
| 1. | Mike Evans (2014-Present) | 600 |
| 2. | James Wilder (1981–89) | 430 |
| З. | Chris Godwin (2017-Present) | 342 |
| 4. | Mark Carrier (1987-92) | 321 |
| 5. | Warrick Dunn (1997-2008) | 306 |

MOST SINGLE-SEASON TOUCHDOWNS

| (Team History |) |
|------------------------------|--------------|
| Player (Season) | Receiving TD |
| 1. Mike Evans (2020) | 13 |
| 2t. Mike Evans (2014) | 12 |
| 2t. Mike Evans (2016) | 12 |
| 4t. Mike Evans (2021) | 12 |
| 4t. Mike Williams (2010) | 11 |

MOST SINGLE-SEASON RECEIVING YARDS

| (Team History) | | Rec. Yards |
|----------------|------------------------|------------|
| 1. | Mike Evans (2018) | 1,524 |
| 2. | Mark Carrier (1989) | 1,422 |
| З. | Vincent Jackson (2012) | 1,384 |
| 4. | Chris Godwin (2019) | 1,333 |
| 5. | Mike Evans (2016) | 1,321 |

MOST SINGLE-SEASON RECEPTIONS

| (Team History) | |
|-----------------------------|------------|
| Player (Season) | Receptions |
| 1. Keyshawn Johnson (2001) | 106 |
| 2. Chris Godwin (2021) | 98 |
| 3. Mike Evans (2016) | 96 |
| 4t. Chris Godwin (2019) | 86 |
| 4t. Mike Evans (2018) | 86 |
| 4t. Mark Carrier (1989) | 86 |



BEST OF THE BUNCH **2014 NFL RECEIVING CLASS**



Sammy Watkins Round 1, Pick 4

98 GP 348 Receptions 5.059 Rec. Yards 34 Receiving TD 14 100-Yd Games



Mike Evans Round 1, Pick 7 121 GP 600 Receptions

9.212 Rec. Yards 73 Receiving TD 30 100-Yd Games



Odell Beckham Jr.

95 GP 529 Receptions 7.349 Rec. Yards 56 Receiving TD 26 100-Yd Games



Brandin Cooks Round 1, Pick 12 Round 1, Pick 20 118 GP 570 Receptions 7.891 Rec. Yards 46 Receiving TD 22 100-Yd Games



Davante Adams Round 2, Pick 53 Round 2, Pick 63

115 GP 663 Receptions 8.066 Rec. Yards 73 Receiving TD 31 100-Yd Games



Jarvis Landry

122 GP **682** Receptions 7,523 Rec. Yards 36 Receiving TD 15 100-Yd Games

MIKE EVANS RANKS







SINGLE GAME HEROICS

MOST SINGLE-GAME RECEIVING YARDS

(Team History)

| Player (Opponent, Date) | | Rec. Yards |
|-------------------------|------------------------------------|------------|
| 1. | Vincent Jackson (vs. NO, 10/21/12) | 216 |
| 2. | Mark Carrier (at NO, 12/6/87) | 212 |
| 3. | Mike Evans (at WAS, 11/16/14) | 209 |
| 4. | Antoinio Bryant (at CAR, 12/8/08) | 200 |
| 5. | Mike Evans (at TEN, 10/27/19) | 198 |

MOST SINGLE-GAME REC. TOUCHDOWNS

(Team History)

| Player (Opponent, Date) | Receiving TD |
|--|---------------------|
| 1. Jimmie Giles (at MIA, 10/20/85) | 4 |
| 2t. Mike Evans (vs. CHI, 10/24/21) | 3 |
| 2t. Mike Evans (vs. NYG, 9/22/19) | 3 |
| 2t. Morris Owens (vs. MIA, 10/24/76) | 3 |
| 2t. Breshad Perriman (at DET, 12/15/19) | 3 |







MOST IN THE NFL SINCE rering THE LEAGUE **IN 2010**

CAREER RECEIVING YARDS/GAME

(NFL History - Tight Ends - min. 75 GP)

| Player (Current Team) | | YPG |
|-----------------------|--------------------------|------|
| 1. | Travis Kelce (KC) | 71.2 |
| 2. | Rob Gronkowski (TB) | 64.4 |
| З. | Kellen Winslow (Retired) | 61.8 |
| 4. | Tony Gonzalez (Retired) | 56.0 |
| 5. | Zach Ertz (ARI) | 50.9 |

YARDS AFTER CATCH/RECEPTION BY A TE


(Since 1992 - Tight Ends - min. 200 Receptions)

| Player (Current Team) | YAC/R |
|---------------------------|-------|
| 1. George Kittle (SF) | 7.6 |
| 2. Brent Celek (Retired) | 6.6 |
| 3. Travis Kelce (KC) | 6.1 |
| 4. Rob Gronkowski (TB) | 6.0 |
| 5 Ernie Conwell (Retired) | 5.8 |

FASTEST TIGHT END IN LEAGUE HISTORY TO ...

- 7,500 RECEIVING YARDS (108 GAMES)* - 75 RECEIVING TOUCHDOWNS (98 GAMES)





BACK LIKE HE NEVER LEFT

| RECEIVING TD SINCE 2010 | | |
|---|---------------------|--|
| Player (Current Team) | Receiving TD | |
| 1. Rob Gronkowski (TB) | 92 | |
| 2. Jimmy Graham (CHI) | 85 | |
| 3. Antonio Brown (TB) | 83 | |
| Dez Bryant (Free Agent) | 75 | |
| 5t. Mike Evans (TB)/Davante Adams (GB) | 73 | |
| TD FROM SCRIMMAGE SINC | | |
| Player (Current Team) | TD | |
| 1. Rob Gronkowski (TB) | 93 | |
| 2t. Jimmy Graham (CHI) | 85 | |
| 2t. LeSean McCoy (Retired) | 85 | |
| 2t. Adrian Peterson (SEA) | 85 | |
| 5. Antonio Brown (TB) | 83 | |

RECEIVING YARDS BY A TE SINCE 2010

| Player (Current Team) Yard | |
|----------------------------|---|
| Rob Gronkowski (TB) | 9,149 |
| Travis Kelce (KC) | 8,972 |
| Jimmy Graham (CHI) | 8,490 |
| Greg Olsen (Retired) | 7,106 |
| Jared Cook (LAC) | 7,083 |
| | Rob Gronkowski (TB) Travis Kelce (KC) Jimmy Graham (CHI) Greg Olsen (Retired) |

| R | ECEPTIONS 20+ YDS BY A TE | SINCE 2010 | |
|-----|-----------------------------------|-------------------|--|
| Pla | Player (Current Team) 20+ Yd-Rec. | | |
| 1. | Rob Gronkowski (TB) | 158 | |
| 2. | Travis Kelce (KC) | 126 | |
| З. | Jimmy Graham (CHI) | 109 | |
| | Jared Cook (LAC) | 106 | |
| 5. | Vernon Davis (Retired) | 96 | |

| ΙY | ARDS AFTER CATCH BY A | TE SINCE 2010 |
|-----|-----------------------|---------------|
| Pla | ayer (Current Team) | Yards |
| 1. | Travis Kelce (KC) | 4,197 |
| 2. | Rob Gronkowski (TB) | 3,606 |
| З. | Jimmy Graham (CHI) | 3,105 |
| 4. | Jared Cook (LAC) | 2,627 |
| 5. | George Kittle (SF) | 2,482 |

ROB GRONK(**A TICKET TO CANTON**







| | CAREER RECEIVING ID BY A TE | |
|-----|---|-------|
| | (NFL History) | |
| Pla | ayer (Current Team) | TD |
| 1. | Antonio Gates (Retired) | 116 |
| 2. | Tony Gonzalez (Retired) | 111 |
| 3. | Rob Gronkowski (TB) | 92 |
| 4. | Jimmy Graham (CHI) | 85 |
| 5. | Jason Witten (Retired) | 74 |
| | CAREER 100-YARD GAMES BY A (NFL History) | TE |
| Pla | ayer (Current Team) | Games |
| 1t. | Rob Gronkowski (TB) | 31 |
| 1t. | Tony Gonzalez (Retired) | 31 |
| З. | Travis Kelce (KC) | 29 |
| 4. | Kellen Winslow (Retired) | 24 |
| 5. | Jackie Smith (Retired) | 22 |
| | | |

DEOEN/INO TO

CAREER MULTI-TOUCHDOWN GAMES

(NFL History - Tight Ends)

| Player (Current Team) | Games |
|----------------------------|-------|
| 1. Antonio Gates (Retired) | 21 |
| 2. Rob Gronkowski (TB) | 20 |
| 3. Tony Gonzalez (Retired) | 18 |
| 4. Jimmy Graham (CHI) | 17 |
| 5. Four Players Tied | 9 |



TONY GONZALEZ | ROB GRONKOWSKI **TRAVIS KELCE | JASON WITTEN**

ALL-TIME RECEIVING YARDS LEADERS TIGHT ENDS - NFL HISTORY

| 1. Tony Gonzalez | 15127 |
|-------------------|-------|
| | |
| 2. Jason Witten | |
| 3. Antonio Gates | |
| 4. Shannon Sharpe | |
| 5. Rob Gronkowski | 9,149 |
| 6. Travis Kelce | |
| 7. Greg Olsen | |
| 8. Jimmy Graham | |
| 9. Ozzie Newsome | |
| 10. Jackie Smith | |
| | |

PLAYOFF RECEPTIONS BY A TE

(NFL History)

| Player | | Receptions |
|--------|----------------|------------|
| 1. | Rob Gronkowski | 89 |
| 2. | Travis Kelce | 83 |
| З. | Dallas Clark | 64 |
| 4t. | Shannon Sharpe | 62 |
| 4t. | Jay Novacek | 62 |

PLAYOFF RECEIVING YARDS BY A TE (NFL History)

| Pla | ayer | Yards |
|-----|----------------|-------|
| 1. | Rob Gronkowski | 1,273 |
| 2. | Travis Kelce | 992 |
| З. | Dallas Clark | 847 |
| 4. | Keith Jackson | 834 |
| 5. | Shannon Sharpe | 814 |

PLAYOFF RECEIVING TD BY A TE

(NFL History)

| Player | | TD |
|--------|----------------|----|
| 1. | Rob Gronkowski | 14 |
| 2. | Travis Kelce | 9 |
| Зt. | Dave Casper | 7 |
| Зt. | Vernon Davis | 7 |
| 5t. | Keith Jackson | 6 |
| 5t. | Jay Novacek | 6 |

MERON BRA



| | MOST RECEIVING TD - TEAM HISTOR | Y |
|-----|---------------------------------|----|
| Pla | ayer (Years) | TD |
| 1. | Mike Evans (2014-Present) | 73 |
| 2. | Jimmie Giles (1978-86) | 34 |
| 3. | Cameron Brate (2014-Present) | 33 |
| 4. | Kevin House (1980–86) | 31 |
| 5. | Chris Godwin (2017-Present) | 29 |

RECEPTIONS BY A TE - TEAM HISTORY

| Player (Years) | | Receptions |
|----------------|---------------------------------|------------|
| 1. | Jimmie Giles (1978-86) | 279 |
| 2. | Cameron Brate (2014-Present) | 251 |
| З. | Kellen Winslow (2009–11) | 218 |
| 4. | Ron Hall (1987-93) | 209 |
| 5. | Dave Moore (1992-2001, 2005-06) | 184 |

| 2016-21 NFL TE TD RECEPTI | ON LEADERS |
|---------------------------|------------|
| Player (Current Team) | TD |
| 1. Travis Kelce (KC) | 46 |
| 2t. Zach Ertz (ARI) | 32 |
| 2t. Jimmy Graham (CHI) | 32 |
| 4t. Cameron Brate (TB) | 30 |
| 4t. Hunter Henry (NE) | 30 |
| 6t. Mark Andrews (BAL) | 29 |
| 6t. Jared Cook (LAC) | 29 |
| 8t. Rob Gronkowski (TB) | 27 |
| 8t. Eric Ebron (PIT) | 27 |
| 8t Kulo Budoloh (NVC) | 77 |





TD RECEPTIONS BY UNDRAFTED TE

(NFL History)

| Player (Seasons) | | TD |
|------------------|------------------------------|-----|
| 1. | Antonio Gates (2003-18) | 116 |
| 2. | Paul Coffman (1978-1988) | 42 |
| З. | Marcus Pollard (1995-2008) | 40 |
| 4. | Willie Frazier (1964–75) | 36 |
| 5. | Cameron Brate (2014-Present) | 33 |



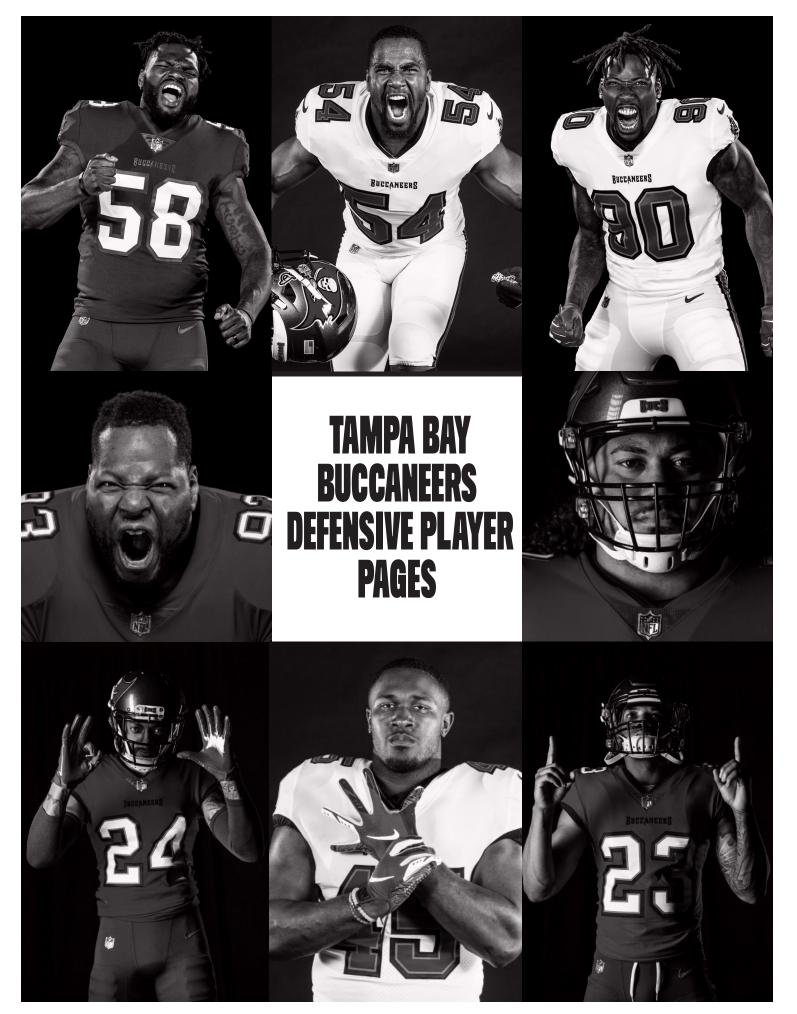
MOST SINGLE-SEASON TD BY A TE

(Team History)

| Player (Season) | |
|------------------------------|---|
| 1t. Cameron Brate (2016) | 8 |
| 1t. Jimmie Giles (1985) | 8 |
| 3t. Rob Gronkowski (2020) | 7 |
| 3t. Jimmie Giles (1979) | 7 |
| 4t. Cameron Brate (2018) | 6 |
| 4t. Cameron Brate (2017) | 6 |
| 4t. Jimmie Giles (1981) | 6 |
| 4t. Rob Gronkowski (2021) | 6 |
| MOST SINGLE-GAME REC. BY A T | E |

(Team History)

| Player (Date) | Receptions |
|--------------------------------------|------------|
| 1t. Cameron Brate (11/17/19 vs. NO) | 10 |
| 1t. Jackie Harris (11/26/95 at GB) | 10 |
| 3t. Kellen Winslow (11/20/11 at GB) | 9 |
| 3t. Kellen Winslow (10/11/09 at PHI) | 9 |
| 5. Nine Players Tied | 8 |



WEEK 18 VS. CAROLINA

SHAQUIL BARRETT



| MOST SINGLE-SEASON SACKS BY A BUC | | | |
|-----------------------------------|------------------------|------|--|
| Pla | Player (Season) Sacks | | |
| 1. | Shaquil Barrett (2019) | 19.5 | |
| 2. | Warren Sapp (2000) | 16.5 | |
| З. | Simeon Rice (2002) | 15.5 | |
| 4. | Simeon Rice (2003) | 15.0 | |
| 5. | Simeon Rice (2005) | 14.0 | |
| | | | |
| | | | |

| | NFL SAOK LEADERS - (2013-21) | | |
|-----|------------------------------|-------|--|
| Pla | ayer (Team) | Sacks | |
| 1. | T.J. Watt (PIT) | 51.0 | |
| 2. | Aaron Donald (LAR) | 38.5 | |
| 3. | Shaquil Barrett (TB) | 37.5 | |
| 4. | Myles Garrett (CLE) | 37.0 | |
| 5. | Cameron Jordan (NO) | 34.5 | |

| SINGLE-SEASON SACKS - UNDRAFTED | | |
|---------------------------------|------|--|
| Player (Season) Sacks | | |
| 1. Shaquil Barrett (2019) | 19.5 | |
| 2t. Greg Brown (1984) | 16.0 | |
| 2t. James Harrison (2008) | 16.0 | |
| 4. John Randle (1997) | 15.5 | |
| 5t. Adewale Ogunleye (2003) | 15.0 | |
| 5t. Cameron Wake (2012) | 15.0 | |

BUCCANEERS SACK LEADERS - LBs

| Player (Seasons) | | Sacks |
|------------------|--|-------|
| 1. | Shaquil Barrett (2019-Present) | 37.5 |
| 2. | Broderick Thomas (1989–93) | 26.5 |
| З. | Lavonte David (2012-Present) | 26.0 |
| 4. | Jason Pierre-Paul (2019-Present as LB) | 20.5 |
| 5. | Chris Washington (1984-88) | 17.5 |



37.5 SACKS THIRD-MOST IN THE NFL SINCE 2019 BUCCANEERS FRANCHISE RECORD 19.5 IN 2019



| TACKLES FOR LOSS LEADERS - (2019-21) | |
|--|-----|
| Player (Team) | TFL |
| 1. T.J. Watt (PIT) | 57 |
| 2. Aaron Donald (LAR) | 52 |
| 3. Shaquil Barrett (TB) | 41 |
| 4. Maxx Crosby (LV) | 40 |
| 5. Joey Bosa (LAC)/Cameron Jordan (NO) | 38 |
| STRIP SACK LEADERS - (2019-21 |) |
| Player (Team) | SS |
| 1t. Shaquil Barrett (TB) | 11 |

| 1t. | Chandler Jones (ARI) | 11 |
|-----|----------------------|----|
| З. | T.J. Watt (PIT) | 10 |
| 4. | Yannick Ngakoue (LV) | 9 |
| 5. | Robert Quinn (CHI) | 8 |

MULTI-SACK GAME LEADERS (2019-21)

| Player (Team) | | Games |
|---------------|----------------------|-------|
| 1. | T.J. Watt (PIT) | 12 |
| 2. | Yannick Ngakoue (LV) | 8 |
| 3t. | Shaquil Barrett (TB) | 7 |
| Зt. | Myles Garrett (CLE) | 7 |
| Зt. | Cameron Jordan (NO) | 7 |





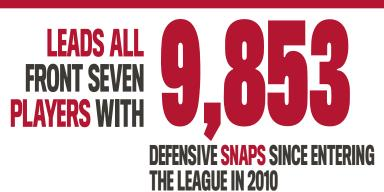


SUHPERMAN

| | TACKLES FOR LOSS 2010-PRESENT | | |
|-----|-------------------------------|-----|--|
| Pla | ayer (Current Team) | TFL | |
| 1. | J.J. Watt (ARI) | 179 | |
| 2. | Von Miller (LAR) | 151 | |
| З. | Calais Campbell (BAL) | 150 | |
| 4. | Aaron Donald (LAR) | 149 | |
| 5. | Cameron Jordan (NO) | 137 | |
| 6. | Lavonte David (TB) | 134 | |
| 7. | Michael Bennett (Retired) | 133 | |
| 8. | Ndamukong Suh (TB) | 130 | |
| 9. | Jason Pierre-Paul (TB) | 125 | |
| 10. | Justin Houston (BAL) | 123 | |

| | DT SACK LEADERS 2010-PRESENT | | |
|-----|------------------------------|-------|--|
| Pla | ayer (Current Team) | Sacks | |
| 1. | Aaron Donald (LAR) | 97.5 | |
| 2. | Geno Atkins (FA) | 75.5 | |
| 3. | Ndamukong Suh (TB) | 70.5 | |
| 4. | Cameron Heyward (PIT) | 67.0 | |
| 5. | Gerald McCoy (LV) | 59.5 | |

| QB HITS LEADERS 2010-PRESENT | | |
|------------------------------|-----|--|
| Player (Current Team) QBH | | |
| 1. J.J. Watt (ARI) | 291 | |
| 2. Carlos Dunlap (SEA) | 250 | |
| 3. Von Miller (LAR) | 231 | |
| 4. Aaron Donald (LAR) | 224 | |
| 5. Ndamukong Suh (TB) | 212 | |
| 6. Cameron Wake (Free Agent) | 211 | |
| 7. Calais Campbell (BAL) | 208 | |
| 8. Cameron Jordan (NO) | 205 | |
| 9. Everson Griffen (MIN) | 201 | |
| 10. Chandler Jones (ARI) | 193 | |



DEFENSIVE SNAPS SINCE 2010

(Among Front Seven Defensive Players)

9,322

9,163

8,8

| Player (Current Team) | | Snaps |
|-----------------------|--------------------|-------|
| 1. | Ndamukong Suh (TB) | 9,853 |
| 2. | Lavonte David (TB) | 9,405 |

- Lavonte David (TB)
 Cameron Jordan (NO)
- 4. Bobby Wagner (SEA)
- 5. Calais Campbell (BAL)



| CONSECUTIVE STARTS - DL | | |
|--|----------------------|-----|
| Player (Current Team) Consecutive Starts | | |
| 1. | Ndamukong Suh (TB) | 163 |
| 2. | DaQuan Jones (CAR) | 64 |
| З. | Jonathan Allen (WAS) | 46 |
| 4. | Grover Stewart (IND) | 45 |
| 5. | Jarran Reed (KC) | 42 |
| | | |

NFL LEADERS - CONSECUTIVE STARTS

| Player (Current Team) | | Consecutive Starts |
|-----------------------|----------------------------|---------------------------|
| 1. | Ndamukong Suh (TB) | 163 |
| 2. | Jake Matthews (ATL) | 126 |
| З. | Jason Kelce (PHI) | 121 |
| 4. | Charles Leno (WAS) | 109 |
| 5. | Alejandro Villanueva (BAL) | 106 |





TACKLE LEADERS - 2019 DRAFT CLASS

Player (Current Team) Devin White (TB)

- 1. 2. Cole Holcomb (WAS)
- З. Bobby Okereke (IND)
- 4. Germaine Pratt (CIN)
- 5. Taylor Rapp (LAR)




Opp. Fumble Rec. 6 5

3

3.0





| Tackles | 355 |
|----------------------|------|
| Solo Tackles | 239 |
| QB Hits | 38 |
| Tackles for Loss | 26 |
| Sacks | 15.0 |
| Passes Defensed | 10 |
| Fumble Recoveries | 6 |
| Forced Fumbles | 4 |
| Defensive Touchdowns | 2 |
| Interceptions | 1 |
| | |

THE FIRST PLAYER WITH **100+ TACKLES AND** 9.0+ SACKS IN A SEASON SINCE 2012.

10F 6 PLAYERS WITH 300+ TACKLES AND 15.0+ SACKS IN THEIR FIRST THREE NFL SEASONS DATING BACK TO 1982.



| and and | FUMBLE RECOVERIES | - 2019 DRAFT CLASS |
|---------------------------------------|-----------------------|-------------------------|
| | Player (Current Team) | Opp. Fumble Rec. |
| A A A A A A A A A A A A A A A A A A A | 1. Devin White (TB) | 6 |
| PICEMERS- | 2 Dovin Duch (DIT) | F |

Devin Bush (PIT)

- 3t. Jeffery Simmons (TEN)
- 3t. Bobby Oke
- 3t. Rashan Ga
- 3t. Byron Mur

| ayer (Current Team) | Tackles |
|--------------------------|------------------------|
| NFL TACKLE LEADER | S - 2020 SEASON |
| | |
| . Byron Murphy (ARI) | 3 |
| . Rashan Gary (GB) | 3 |
| . Bobby Okereke (IND) | 3 |

| Player (Current Team) | | Tackles |
|-----------------------|-----------------------|---------|
| 1. | Zach Cunningham (HOU) | 163 |
| 2. | Jaylon Smith (DAL) | 154 |
| З. | Blake Martinez (NYG) | 151 |
| 4. | Joe Schobert (JAC) | 141 |
| 5. | Devin White (TB) | 140 |

| | SACKS - 2020 INSID | E LINEBACKERS |
|-----|---------------------|----------------------|
| Pla | ayer (Current Team) | Sacks |
| 1. | Devin White (TB) | 9.0 |
| 2. | Jerome Baker (MIA) | 7.0 |
| З. | Deion Jones (ATL) | 4.5 |
| 4. | Roquan Smith (CHI) | 4.0 |

| 4. | Roquan Smith (CHI) | |
|----|--------------------|--|
| 5. | 10 Players Tied | |



| | TACKLES FOR LOSS - 2020 | SEASON |
|-----|-------------------------|--------|
| Pla | yer (Current Team) | TFL |
| 1. | T.J. Watt (PIT) | 23 |
| 2. | Roquan Smith (CHI) | 17 |
| 3t. | Devin White (TB) | 15 |
| Зt. | Joey Bosa (LAC) | 15 |
| 5t. | Haason Reddick (ARI) | 14 |
| 5t. | Vince Williams (PIT) | 14 |

PLAYERS WITH 10+ SACKS, 200+ TKLS

(First Two NFL Seasons - Since 1982)

| Player (Seasons) Devin White (2019-20) | Sacks | Tackles 231 |
|---|--------------|----------------|
| Darius Leonard (2018-19) | 12.0 | 284 |
| Brian Urlacher (2000-01) Duane Bickett (1985-86) | 14.0 11.0 | 242 285 |





THE 22ND DEFENSIVE BACK TAKEN IN THE 2018 NFL DRAFT.

| 2018 DB CLASS - TFL LEA | DERS |
|---|--|
| Player (Current Team) | TFL |
| 1. Jordan Whitehead (TB) | 22 |
| 2. Tracy Walker III (DET) | 14 |
| 3t. Derwin James (LAC) | 13 |
| 3t. Taron Johnson (BUF) | 13 |
| 5. Terrell Edmunds (PIT) | 12 |
| 2018 DB CLASS - RUN STOP | LEADERS |
| | |
| Player (Current Team) | Run Stops |
| Player (Current Team) 1. Jessie Bates (CIN) | Run Stops 194 |
| | |
| 1. Jessie Bates (CIN) | 194 |
| Jessie Bates (CIN) Minkah Fitzpatrick (PIT) | 194 168 |
| Jessie Bates (CIN) Minkah Fitzpatrick (PIT) Terrell Edmunds (PIT) | 194 168 161 |
| Jessie Bates (CIN) Minkah Fitzpatrick (PIT) Terrell Edmunds (PIT) Justin Reid (HOU) Jordan Whitehead (TB) | 194 168 161 145 139 |
| Jessie Bates (CIN) Minkah Fitzpatrick (PIT) Terrell Edmunds (PIT) Justin Reid (HOU) | 194 168 161 145 139 |

| Player (Current Team) | Solo |
|-----------------------------|------|
| 1. Jessie Bates (CIN) | 287 |
| 2. Minkah Fitzpatrick (PIT) | 232 |
| 3. Terrell Edmunds (PIT) | 229 |
| 4. Justin Reid (HOU) | 220 |
| 5. Jordan Whitehead (TB) | 217 |





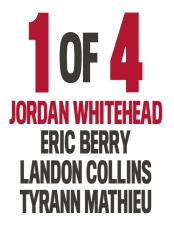
JORDAN WHITEHEAD BUDDA BAKER MALCOLM JENKINS JORDAN POYER



| BUCS TACKLES MADE VS. RUN | N - SINCE '18 |
|----------------------------------|----------------------|
| Buccaneers Player (Position) | Run Stops |

| Bu | ccaneers Player (Position) |
|----|----------------------------|
| 1. | Lavonte David (LB) |
| 2. | Devin White (LB) |

- 3. Jordan Whitehead (S)
- 4. William Gholston (DL)
- 5. Jason Pierre-Paul (OLB)



SAFETIES SINCE 2010 WITH 20+ TACKLES FOR LOSS AND 5+ INTERCEPTIONS THROUGH THEIR FIRST FOUR NFL SEASONS.

205 156

139

107

94



NFC SPECIAL TEAMS PLAYER OF THE WEEK - WEEK 1

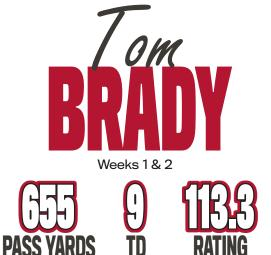






FEDEX AIR PLAYER OF THE WEEK - WEEKS 1 & 2








NFC DEFENSIVE PLAYER OF THE WEEK - WEEK











WEEK 18 VS. CAROLINA

ZO21 HONOR ROLL

2022 PRO BOWL TEAM SELECTION



SACKS ALL. QBH ALL.

SNAPS

PRO BOW

ZO21 HONOR ROLL

2022 PRO BOWL TEAM SELECTION



2021 TAMPA BAY BUCCANEERS UNOFFICIAL DEPTH CHART

| | OFFENSE | | | | |
|----------|---------------------------------------|-----------------------------|---------------------|---------------------|--|
| WR | 13 Mike Evans | 18 Tyler Johnson | 17 Justin Watson | 81 Antonio Brown | |
| TE LT | 87 Rob Gronkowski 76 Donovan Smith | | | | |
| LI | 76 Donovan Smith 74 Ali Marpet | 60 Nick Leverett | | | |
| C | 66 Ryan Jensen | 70 Robert Hainsey | | | |
| RG | 65 Alex Cappa | <u>ro Robert Hailisey</u> | | | |
| RT | 78 Tristan Wirfs | 72 Josh Wells | | | |
| TE | 80 O.J. Howard | 84 Cameron Brate | | | |
| WR | 16 Breshad Perriman | 10 Scotty Miller | 1 Jaelon Darden | | |
| QB | 12 Tom Brady | 11 Blaine Gabbert | <u>2 Kyle Trask</u> | | |
| RB | 27 Ronald Jones II | 21 Ke'Shawn Vaughn | 6 Le'Veon Bell | | |
| | | DEFENS | SE . | | |
| DL | 93 Ndamukong Suh | | | | |
| NT | 50 Vita Vea | 56 Rakeem Nunez-Roches | | | |
| DL | 92 William Gholston | 96 Steve McLendon | | | |
| OLB | 90 Jason Pierre-Paul | 98 Anthony Nelson | 49 Cam Gill | | |
| ILB | 45 Devin White | 48 Grant Stuard | | | |
| ILB | 51 Kevin Minter | 52 K.J. Britt | | | |
| OLB | 58 Shaquil Barrett | <u>9 Joe Tryon-Shoyinka</u> | | | |
| CB | 23 Sean Murphy-Bunting | 5 Richard Sherman | 29 Pierre Desir | 30 Dee Delaney | |
| СВ | 24 Carlton Davis III | 35 Jamel Dean | 43 Ross Cockrell | 28 Rashard Robinson | |
| S | 31 Antoine Winfield Jr. | 26 Andrew Adams | | | |
| S | 33 Jordan Whitehead | 32 Mike Edwards | | | |
| | | SPECIALI | STS | | |
| Р | 8 Bradley Pinion | | | | |
| PK | 3 Ryan Succop | | | | |

| | - , | | | |
|----|------------------------|------------------|------------------|--|
| PK | 3 Ryan Succop | | | |
| ко | 8 Bradley Pinion | | | |
| н | 8 Bradley Pinion | | | |
| LS | 97 Zach Triner | | | |
| PR | <u>1 Jaelon Darden</u> | 38 Kenjon Barner | 10 Scotty Miller | |
| KR | <u>1 Jaelon Darden</u> | 38 Kenjon Barner | - | |
| | | , | 10 Scotty Miller | |

Rookies Underlined

2021 TAMPA BAY BUCCANEERS PRONUNCIATION GUIDE

PLAYERS

- Jose Borregales (PS) bore-AY-gall-ace Rakeem Nuñez-Roches Jaelon Darden jay-len Benning **Potoa'e** (PS) Lavonte David luh-VON-tay Willington **Previlon** (PS) Ndamukong Suh Leonard Fournette four-net William Gholston GOAL-ston Ryan Succop Cyril Grayson (PS) SEAR-uhl Zach Triner Ali Marpet Alley Mar-PET Joe Tryon-Shoyinka Steve McLendon mah-CLEN-don Ke'Shawn Vaughn
- NOON-yez RO-ches po-to-AH-E PREV-ih-lahn En-dom-ah-ken Soo Suck-up Trinner show-yeen-kuh KEY-shawn

2021 TAMPA BAY BUCCANEERS NUMERICAL ROSTER

| No. | Name | Pos. | Ht. | Wt. | Age | NFL Exp. | College | Hometown | (as of 1 /4 How Acg. |
|---|--|--|--|---|--|--|---|---|--|
| 2 | Kyle Trask | QB | 6-5 | 236 | 23 | R | Florida | Manvel, TX | D2-'21 |
| 3 | Ryan Succop | К | 6-2 | 218 | 35 | 13 | South Carolina | Hickory, NC | FA-'20 |
| 5 | Richard Sherman | CB | 6-3 | 205 | 33 | 11 | Stanford | Compton, CA | FA-'21 |
| 6 | Le'Veon Bell | RB | 6-1 | 22 | 29 | 8 | Michigan State | Reynoldsburg, OH | FA-'21 |
| 9 | Joe Tryon-Shoyinka | OLB | 6-5 | 259 | 22 | R | Washington | Renton, WA | D1-'21 |
| 0 | Scotty Miller | WR | 5-9 | 174 | 24 | 3 | Bowling Green | Barrington, IL | D6-'19 |
| 1 | Blaine Gabbert | QB | 6-5 | 235 | 32 | 11 | Missouri | Ballwin, MO | FA-'19 |
| 2 | Tom Brady | QB | 6-4 | 225 | 44 | 22 | Michigan | San Mateo, CA | UFA (NE)-'20 |
| 2 | | WR | 6-5 | 223 | 28 | 8 | Texas A&M | | |
| | Mike Evans | | | | | | | Galveston, TX | D1-'14 |
| 6 | Breshad Perriman | WR | 6-2 | 215 | 28 | 7 | UCF | Lithonia, GA | FA-'21 |
| 7 | Justin Watson | WR | 6-3 | 215 | 25 | 4 | Pennsylvania | Bridgeville, PA | D5-'18 |
| 8 | Tyler Johnson | WR | 6-1 | 206 | 23 | 2 | Minnesota | Minneapolis, MN | D5-'20 |
| 1 | Ke'Shawn Vaughn | RB | 5-10 | 214 | 24 | 2 | Vanderbilt | Nashville, TN | D3-'20 |
| 3 | Sean Murphy-Bunting | CB | 6-0 | 195 | 24 | 3 | Central Michigan | Macomb, MI | D2-'19 |
| 4 | Carlton Davis III | CB | 6-1 | 206 | 25 | 4 | Auburn | Miami, FL | D2c-'18 |
| 6 | Andrew Adams | S | 5-11 | 202 | 28 | 6 | Connecticut | Fayetteville, GA | FA-'21 |
| 7 | Ronald Jones II | RB | 5-11 | 208 | 24 | 4 | USC | McKinney, TX | D2a-'18 |
| 8 | Rashard Robinson | CB | 6-2 | 177 | 26 | 5 | LSU | Pomapno Beach, FL | FA-'21 |
| 9 | Pierre Desir | CB | 6-1 | 192 | 31 | 8 | Lindenwood | Port-au-Prince, Haiti | FA-'21 |
| 0 | Dee Delaney | CB | 5-11 | 200 | 26 | 1 | Miami (FL) | Beaufort, SC | FA-'21 |
| 1 | Antoine Winfield Jr. | S | 5-9 | 203 | 23 | 2 | Minnesota | The Woodlands, TX | D2-'20 |
| | | | | | | | | | |
| 2 | Mike Edwards | S S | 5-10 | 205 | 25 | 3 | Kentucky | Cincinnati, OH | D3b-'19 |
| 3 | Jordan Whitehead | | 5-10 | 198 | 24 | 4 | Pittsburgh | Aliquippa, PA | D4-'18 |
| 5 | Jamel Dean | CB | 6-1 | 206 | 25 | 3 | Auburn | Cocoa, FL | D3a-'19 |
| 3 | Ross Cockrell | CB | 6-0 | 191 | 30 | 8 | Duke | Hazlet, NJ | FA-'20 |
| 5 | Devin White | LB | 6-0 | 237 | 23 | 3 | LSU | Springhill, LA | D1-'19 |
| 3 | Grant Stuard | LB | 5-11 | 230 | 23 | R | Houston | Conroe, TX | D7b-'21 |
| 9 | Cam Gill | OLB | 6-3 | 240 | 24 | 2 | Wagner | Douglasville, GA | FA-'20 |
| С | Vita Vea | NT | 6-4 | 347 | 26 | 4 | Washington | Milpitas, CA | D1-'18 |
| 1 | Kevin Minter | LB | 6-0 | 246 | 31 | 9 | LSU | Suwanee, GA | FA-'18 |
| 2 | K.J. Britt | LB | 6-0 | 235 | 22 | R | Auburn | Oxford, AL | D5-'21 |
| 6 | Rakeem Nuñez-Roches | DL | 6-2 | 307 | 28 | 7 | Southern Miss | Phenix City, AL | FA-'18 |
| B | Shaguil Barrett | OLB | 6-2 | 250 | 29 | 8 | Colorado State | Baltimore, MD | UFA (DEN)-'1 |
| 5 | Nick Leverett | G | 6-4 | 310 | 29 | 1 | Rice | Salisbury, NC | FA-'20 |
| | | | | | | | | | |
| 5 | Alex Cappa | G | 6-6 | 305 | 26 | 4 | Humboldt State | Dublin, CA | D3-'18 |
| 5 | Ryan Jensen | С | 6-4 | 319 | 30 | 8 | Colorado State-Pueblo | Fort Morgan, CO | UFA(BAL)-'18 |
|) | Robert Hainsey | OL | 6-4 | 306 | 23 | R | Notre Dame | Pittsburgh, PA | D3-'21 |
| 2 | Josh Wells | т | 6-6 | 306 | 30 | 7 | James Madison | Mechanicsville, VA | FA-'19 |
| 4 | Ali Marpet | G | 6-4 | 307 | 28 | 7 | Hobart | Hastings-on-Hudson, NY | D2b-15 |
| 6 | Donovan Smith | Т | 6-6 | 338 | 28 | 7 | Penn State | Owings Mills, MD | D2a-15 |
| 8 | Tristan Wirfs | Т | 6-5 | 320 | 22 | 2 | lowa | Mount Vernon, IA | D1-'20 |
| 0 | O.J. Howard | TE | 6-6 | 251 | 27 | 5 | Alabama | Prattville, AL | D1-'17 |
| 1 | Antonio Brown | WR | 5-10 | 185 | 33 | 11 | Central Michigan | Miami, FL | FA-'20 |
| 4 | Cameron Brate | TE | 6-5 | 245 | 30 | 7 | Harvard | Naperville, IL | FA-'15 |
| 7 | Rob Gronkowski | TE | 6-6 | 265 | 32 | 11 | Arizona | Woodland Hills, PA | T(NE)-'20 |
| 0 | Jason Pierre-Paul | OLB | 6-5 | 205 | 33 | 12 | South Florida | Deerfield Beach, FL | T(NYG)-'18 |
| | | | | | | | | | |
| 2 | William Gholston | DL | 6-6 | 281 | 30 | 9 | Michigan State | Detroit, MI | D4b-'13 |
| 3 | Ndamukong Suh | DL | 6-4 | 313 | 34 | 12 | Nebraska | Portland, OR | UFA(LAR)-'19 |
| 6 | Steve McLendon | NT | 6-3 | 310 | 36 | 12 | Troy | Ozark, AL | T(NYJ)-'20 |
| 7 | Zach Triner | LS | 6-3 | 245 | 30 | 3 | Assumption | Marshfield, MA | FA-'19 |
| 8 | Anthony Nelson | OLB | 6-7 | 271 | 24 | 3 | lowa | Urbandale, IA | D4-'19 |
| | | | | | | | | | |
| | | | | | F | RACTICE SQU | AD | | |
|). | Name | Pos. | Ht. | Wt. | Age | NFL Exp. | College | Hometown | How Acq. |
| 4 | Ryan Griffin | QB | 6-4 | 218 | 32 | 8 | Tulane | Westlake Village, CA | W(NO) -'15 |
| 5 | Cvril Gravson | ŴŔ | | | | - | | | |
| | Jose Borregales | | 5-9 | 183 | | 2 | LSU | Kenner, LA | FA-'19 |
| | | | 5-9 5-10 | 183 206 | 28 | 2 R | LSU Miami (FL) | Kenner, LA Miami Fl | FA-'19 FA-'21 |
| | | К | 5-10 | 206 | 28 24 | R | Miami (FL) | Miami, FL | FA-'21 |
| 9 | Sterling Hofrichter | K P | 5-10 5-10 | 206 196 | 28 24 25 | R 2 | Miami (FL) Syracuse | Miami, FL Valrico, FL | FA-'21 FA-'21 |
| 2 | Sterling Hofrichter Troy Warner | K P S | 5-10 5-10 6-1 | 206 196 200 | 28 24 25 23 | R 2 R | Miami (FL) Syracuse BYU | Miami, FL Valrico, FL San Marcos, CA | FA-'21 FA-'21 FA-'21 |
| 9 2 1 | Sterling Hofrichter Troy Warner Darwin Thompson | K P S RB | 5-10 5-10 6-1 5-8 | 206 196 200 200 | 28 24 25 23 24 | R 2 R 3 | Miami (FL) Syracuse BYU Utah State | Miami, FL Valrico, FL San Marcos, CA Tulsa, OK | FA-'21 FA-'21 FA-'21 FA-'21 |
| 9 2 1 5 | Sterling Horrichter Troy Warner Darwin Thompson Blidi Wreh-Wilson | K P S RB CB | 5-10 5-10 6-1 5-8 6-1 | 206 196 200 200 190 | 28 24 25 23 24 32 | R 2 R 3 8 | Miami (FL) Syracuse BYU Utah State Connecticut | Miami, FL Valrico, FL San Marcos, CA Tulsa, OK Malden, MA | FA-'21 FA-'21 FA-'21 FA-'21 FA-'21 |
| 9 2 4 6 8 | Sterling Hofrichter Troy Warner Darwin Thompson Blidi Wreh-Wilson Kenjon Barner | K P S RB CB RB | 5-10 5-10 6-1 5-8 6-1 5-9 | 206 196 200 200 190 195 | 28 24 25 23 24 32 32 | R 2 3 8 8 | Miami (FL) Syracuse BYU Utah State Connecticut Oregon | Miami, FL Valrico, FL San Marcos, CA Tulsa, OK Malden, MA Lynwood, CA | FA-'21 FA-'21 FA-'21 FA-'21 FA-'21 FA-'21 |
| 9 2 1 3 3 | Sterling Horrichter Troy Warner Darwin Thompson Blidi Wreh-Wilson Kenjon Barner Elijah Ponder | K P S RB CB RB OLB | 5-10 5-10 6-1 5-8 6-1 5-9 6-3 | 206 196 200 200 190 195 275 | 28 24 25 23 24 32 32 32 23 | R 2 3 8 8 R | Miami (FL) Syracuse BYU Utah State Connecticut Oregon Cincinnati | Miami, FL Valrico, FL San Marcos, CA Tulsa, OK Malden, MA Lynwood, CA Atlanta, GA | FA-'21 FA-'21 FA-'21 FA-'21 FA-'21 FA-'21 FA-'21 |
| 9 2 4 6 8 | Sterling Hofrichter Troy Warner Darwin Thompson Blidi Wreh-Wilson Kenjon Barner | K P S RB CB RB | 5-10 5-10 6-1 5-8 6-1 5-9 | 206 196 200 200 190 195 | 28 24 25 23 24 32 32 | R 2 3 8 8 | Miami (FL) Syracuse BYU Utah State Connecticut Oregon | Miami, FL Valrico, FL San Marcos, CA Tulsa, OK Malden, MA Lynwood, CA | FA-'21 FA-'21 FA-'21 FA-'21 FA-'21 FA-'21 FA-'21 FA-'20 |
| 9 2 4 6 8 4 1 | Sterling Horrichter Troy Warner Darwin Thompson Blidi Wreh-Wilson Kenjon Barner Elijah Ponder | K P S RB CB RB OLB | 5-10 5-10 6-1 5-8 6-1 5-9 6-3 | 206 196 200 200 190 195 275 | 28 24 25 23 24 32 32 32 23 | R 2 3 8 8 R | Miami (FL) Syracuse BYU Utah State Connecticut Oregon Cincinnati | Miami, FL Valrico, FL San Marcos, CA Tulsa, OK Malden, MA Lynwood, CA Atlanta, GA | FA-'21 FA-'21 FA-'21 FA-'21 FA-'21 FA-'21 FA-'21 |
| 9 2 4 6 8 4 1 3 | Sterling Ho ^T richter Troy Warner Darwin Thompson Blidi Wreh-Wilson Kenjon Barner Elijah Ponder Kobe Smith | K P S RB CB RB OLB DL T | 5-10 5-10 6-1 5-8 6-1 5-9 6-3 6-2 6-5 | 206 196 200 200 190 195 275 300 | 28 24 25 23 24 32 32 23 23 23 | R 2 R 3 8 8 R 1 1 | Miami (FL) Syracuse BYU Utah State Connecticut Oregon Cincinnati South Carolina | Miami, FL Valrico, FL San Marcos, CA Tulsa, OK Malden, MA Lynwood, CA Atlanta, GA Lawrenceville, GA Largo, FL | FA-'21 FA-'21 FA-'21 FA-'21 FA-'21 FA-'21 FA-'21 FA-'20 W(PIT)-'21 |
| 9 2 6 8 4 1 3 5 | Sterling Horrichter Troy Warner Darwin Thompson Blidi Wreh-Wilson Kenjon Barner Elijah Ponder Kobe Smith Brandon Walton John Molchon | K P S CB RB OLB DL T G | 5-10 5-10 6-1 5-8 6-1 5-9 6-3 6-2 6-5 6-5 | 206 196 200 190 195 275 300 300 309 | 28 24 25 23 24 32 32 23 23 23 23 23 24 | R 2 R 3 8 8 R 1 1 2 | Miami (FL) Syracuse BYU Utah State Connecticut Oregon Cincinnati South Carolina Florida Atlantic Boise State | Miami, FL Valrico, FL San Marcos, CA Tulsa, OK Malden, MA Lynwood, CA Atlanta, GA Lawrenceville, GA Largo, FL Las Vegas, NV | FA-'21 FA-'21 FA-'21 FA-'21 FA-'21 FA-'21 FA-'21 FA-'20 W(PIT)-'21 FA-'20 |
| 9 2 4 6 8 4 1 3 5 6 | Sterling Ho ^T richter Troy Warner Darwin Thompson Blidi Wreh-Wilson Kenjon Barner Elijah Ponder Kobe Smith Brandon Walton John Molchon Codey McElroy | K P S RB CB RB OLB DL T G TE | 5-10 5-10 6-1 5-8 6-1 5-9 6-3 6-2 6-5 6-5 6-5 6-6 | 206 196 200 200 190 195 275 300 300 309 258 | 28 24 25 23 24 32 23 23 23 23 23 23 24 29 | R 2 R 3 8 R 1 1 2 1 | Miami (FL) Syracuse BYU Utah State Connecticut Oregon Cincinnati South Carolina Florida Atlantic Boise State Southeastern Oklahoma St. | Miami, FL Valrico, FL San Marcos, CA Tulsa, OK Malden, MA Lynwood, CA Atlanta, GA Lawrenceville, GA Largo, FL Las Vegas, NV Chattanooga, OK | FA-'21 FA-'21 FA-'21 FA-'21 FA-'21 FA-'21 FA-'21 FA-'21 FA-'20 W(PIT)-'21 FA-'20 FA-'19 |
| 924 834 1358 8358 | Sterling Horrichter Troy Warner Darwin Thompson Bildi Wreh-Wilson Kenjon Barner Elijah Ponder Kobe Smith Brandon Walton John Molchon Codey McElroy Darren Fells | K P S RB CB RB OLB DL T G G TE TE | 5-10 5-10 6-1 5-8 6-1 5-9 6-3 6-2 6-5 6-5 6-5 6-5 6-7 | 206 196 200 190 195 275 300 300 309 258 270 | 28 24 25 23 24 32 23 23 23 23 23 23 24 29 35 | R 2 R 3 8 8 R 1 1 2 1 8 | Miami (FL) Syracuse BYU Utah State Connecticut Oregon Cincinnati South Carolina Florida Atlantic Boise State Southeastern Oklahoma St. UC-Irvine | Miami, FL Valrico, FL San Marcos, CA Tulsa, OK Malden, MA Lynwood, CA Atlanta, GA Lawrenceville, GA Largo, FL Las Vegas, NV Chattanooga, OK Fullerton, CA | FA-'21 FA-'21 FA-'21 FA-'21 FA-'21 FA-'21 FA-'21 FA-'20 W(PIT)-'21 FA-'20 FA-'19 FA-'21 |
| 9 2 4 6 8 4 1 3 5 6 8 1 | Sterling Horrichter Troy Warner Darwin Thompson Blidi Wreh-Wilson Kenjon Barner Elijah Ponder Kobe Smith Brandon Walton John Molchon Codey McElroy Darren Fells Benning Potoa'e | K P SB CB RB OLB DL T G TE DL | 5-10 5-10 6-1 5-8 6-1 5-9 6-3 6-2 6-5 6-5 6-5 6-5 6-7 6-3 | 206 196 200 190 195 275 300 300 309 258 270 290 | 28 24 25 23 24 32 23 23 23 23 24 29 35 25 | R 2 8 8 8 1 1 2 1 8 1 | Miami (FL) Syracuse BYU Utah State Connecticut Oregon Cincinnati South Carolina Florida Atlantic Boise State Southeastern Oklahoma St. UC-Irvine Washington | Miami, FL Valrico, FL San Marcos, CA Tulsa, OK Malden, MA Lynwood, CA Atlanta, GA Lawrenceville, GA Largo, FL Las Vegas, NV Chattanooga, OK Fullerton, CA DuPont, WA | FA-'21 FA-'21 FA-'21 FA-'21 FA-'21 FA-'21 FA-'20 W(PIT)-'21 FA-'20 FA-'19 FA-'21 FA-'20 |
| 9 2 4 3 4 1 3 5 5 3 1 | Sterling Horrichter Troy Warner Darwin Thompson Bildi Wreh-Wilson Kenjon Barner Elijah Ponder Kobe Smith Brandon Walton John Molchon Codey McElroy Darren Fells | K P S RB CB RB OLB DL T G G TE TE | 5-10 5-10 6-1 5-8 6-1 5-9 6-3 6-2 6-5 6-5 6-5 6-5 6-7 | 206 196 200 190 195 275 300 300 309 258 270 | 28 24 25 23 24 32 23 23 23 23 23 23 24 29 35 | R 2 R 3 8 8 R 1 1 2 1 8 | Miami (FL) Syracuse BYU Utah State Connecticut Oregon Cincinnati South Carolina Florida Atlantic Boise State Southeastern Oklahoma St. UC-Irvine | Miami, FL Valrico, FL San Marcos, CA Tulsa, OK Malden, MA Lynwood, CA Atlanta, GA Lawrenceville, GA Largo, FL Las Vegas, NV Chattanooga, OK Fullerton, CA | FA-'21 FA-'21 FA-'21 FA-'21 FA-'21 FA-'21 FA-'20 W(PIT)-'21 FA-'20 FA-'20 FA-'20 FA-'21 |
| 9 2 4 6 8 4 1 3 5 6 8 1 | Sterling Horrichter Troy Warner Darwin Thompson Blidi Wreh-Wilson Kenjon Barner Elijah Ponder Kobe Smith Brandon Walton John Molchon Codey McElroy Darren Fells Benning Potoa'e | K P SB CB RB OLB DL T G TE DL | 5-10 5-10 6-1 5-8 6-1 5-9 6-3 6-2 6-5 6-5 6-5 6-5 6-7 6-3 | 206 196 200 190 195 275 300 300 309 258 270 290 | 28 24 25 23 24 32 23 23 23 24 29 35 25 24 | R 2 8 8 8 1 1 2 1 8 1 1 | Miami (FL) Syracuse BYU Utah State Connecticut Oregon Cincinnati South Carolina Florida Atlantic Boise State Southeastern Oklahoma St. UC-Irvine Washington Rutgers | Miami, FL Valrico, FL San Marcos, CA Tulsa, OK Malden, MA Lynwood, CA Atlanta, GA Lawrenceville, GA Largo, FL Las Vegas, NV Chattanooga, OK Fullerton, CA DuPont, WA | FA-'21 FA-'21 FA-'21 FA-'21 FA-'21 FA-'21 FA-'20 W(PIT)-'21 FA-'20 FA-'19 FA-'21 FA-'20 |
| 9246841356814 | Sterling Horrichter Troy Warner Darwin Thompson Bildi Wreh-Wilson Kenjon Barner Elijah Ponder Kobe Smith Brandon Walton John Molchon Codey McElroy Darren Fells Benning Potoa'e Willington Previlon | K P RB CB RB DL T G TE DL DL | 5-10 5-10 6-1 5-8 6-1 5-9 6-3 6-5 6-6 6-7 6-3 6-5 6-6 6-7 6-3 6-5 6-5 6-6 6-7 6-3 6-5 6-5 6-5 6-6 6-7 6-3 6-5 6-6 6-7 6-3 6-5 6-5 6-6 6-7 6-5 6-5 6-6 6-7 6-5 7-5 | 206 196 200 190 195 275 300 300 309 258 270 290 285 | 28 24 25 23 24 32 23 23 23 24 29 35 25 25 24 R | R 2 R 3 8 8 7 1 1 2 1 8 1 1 8 1 1 5 8 8 1 1 5 8 8 1 1 5 8 8 1 1 5 8 8 1 8 8 8 8 | Miami (FL) Syracuse BYU Utah State Connecticut Oregon Cincinnati South Carolina Florida Atlantic Boise State Southeastern Oklahoma St. UC-Irvine Washington Rutgers | Miami, FL Valrico, FL San Marcos, CA Tulsa, OK Malden, MA Lynwood, CA Atlanta, GA Lawrenceville, GA Largo, FL Las Vegas, NV Chattanooga, OK Fullerton, CA DuPont, WA Orange, NJ | FA-'21 FA-'21 FA-'21 FA-'21 FA-'21 FA-'21 FA-'21 FA-'20 W(PIT)-'21 FA-'20 FA-'19 FA-'21 FA-'20 FA-'21 |
| 9246841356814 | Sterling Horrichter Troy Warner Darwin Thompson Blidi Wreh-Wilson Kenjon Barner Elijah Ponder Kobe Smith Brandon Walton John Molchon Codey McElroy Darren Fells Benning Potoa'e Willington Previlon | K P S RB CB DL DL T G TE TE DL DL DL | 5-10 5-10 6-1 5-8 6-1 5-9 6-3 6-2 6-5 6-5 6-5 6-5 6-5 6-5 6-5 4-5 6-5 | 206 196 200 190 195 275 300 309 258 270 290 285 | 28 24 25 23 24 32 23 23 23 23 23 23 24 29 35 25 24 R Age | R 2 R 3 8 8 R 1 1 2 1 1 8 1 1 5 8 8 1 1 1 5 8 8 1 1 5 8 8 1 1 1 5 8 8 1 1 1 5 8 8 8 8 | Miami (FL) Syracuse BYU Utah State Connecticut Oregon Cincinnati South Carolina Florida Atlantic Boise State Southeastern Oklahoma St. UC-Irvine Washington Rutgers -19 College | Miami, FL Valrico, FL San Marcos, CA Tulsa, OK Malden, MA Lynwood, CA Atlanta, GA Lawrenceville, GA Largo, FL Las Vegas, NV Chattanooga, OK Fullerton, CA DuPont, WA Orange, NJ Hometown | FA-'21 FA-'21 FA-'21 FA-'21 FA-'21 FA-'21 FA-'20 W(PIT)-'21 FA-'20 FA-'19 FA-'21 FA-'20 FA-'21 How Acq. |
| 9246841356814 | Sterling Horrichter Troy Warner Darwin Thompson Blidi Wreh-Wilson Kenjon Barner Elijah Ponder Kobe Smith Brandon Walton John Molchon Codey McElroy Darren Fells Benning Potoa'e Willington Previlon | K P S RB CB DL DL T G TE TE DL DL DL Pos. WR | 5-10 5-10 6-1 5-8 6-3 6-2 6-5 6-5 6-6 6-7 6-3 6-5 Ht. 5-8 | 206 196 200 190 195 275 300 300 258 270 290 285 270 290 285 Wt. 174 | 28 24 25 23 24 32 23 23 23 23 23 23 23 23 23 25 25 25 25 25 24 22 R | R 2 R 3 8 8 8 7 1 1 2 1 1 8 1 1 8 1 1 8 1 1 8 1 1 8 1 1 8 7 1 8 7 8 7 | Miami (FL) Syracuse BYU Utah State Connecticut Oregon Cincinnati South Carolina Florida Atlantic Boise State Southeastern Oklahoma St. UC-Irvine Washington Rutgers -19 College North Texas | Miami, FL Valrico, FL San Marcos, CA Tulsa, OK Malden, MA Lynwood, CA Atlanta, GA Lawrenceville, GA Largo, FL Las Vegas, NV Chattanooga, OK Fullerton, CA DuPont, WA Orange, NJ Hometown Houston, TX | FA-'21 FA-'21 FA-'21 FA-'21 FA-'21 FA-'21 FA-'21 FA-'20 W(PIT)-'21 FA-'20 FA-'21 How Acq. D4-'21 |
| 9 2 4 6 8 4 1 3 5 6 8 1 4 | Sterling Horrichter Troy Warner Darwin Thompson Blidi Wreh-Wilson Kenjon Barner Elijah Ponder Kobe Smith Brandon Walton John Molchon Codey McElroy Darren Fells Benning Potoa'e Willington Previlon | K P S RB CB DL DL T G TE TE DL DL DL | 5-10 5-10 6-1 5-8 6-1 5-9 6-3 6-2 6-5 6-5 6-5 6-5 6-5 6-5 6-5 4-5 6-5 | 206 196 200 190 195 275 300 309 258 270 290 285 | 28 24 25 23 24 32 23 23 23 23 23 23 24 29 35 25 24 R Age | R 2 R 3 8 8 R 1 1 2 1 1 8 1 1 5 8 8 1 1 1 5 8 8 1 1 5 8 8 1 1 1 5 8 8 1 1 1 5 8 8 8 8 | Miami (FL) Syracuse BYU Utah State Connecticut Oregon Cincinnati South Carolina Florida Atlantic Boise State Southeastern Oklahoma St. UC-Irvine Washington Rutgers -19 College | Miami, FL Valrico, FL San Marcos, CA Tulsa, OK Malden, MA Lynwood, CA Atlanta, GA Lawrenceville, GA Largo, FL Las Vegas, NV Chattanooga, OK Fullerton, CA DuPont, WA Orange, NJ Hometown | FA-'21 FA-'21 FA-'21 FA-'21 FA-'21 FA-'21 FA-'21 FA-'20 W(PIT)-'21 FA-'20 FA-'21 How Acq. D4-'21 |
| 9 2 4 6 8 4 1 3 5 6 8 1 4 | Sterling Horrichter Troy Warner Darwin Thompson Blidi Wreh-Wilson Kenjon Barner Elijah Ponder Kobe Smith Brandon Walton John Molchon Codey McElroy Darren Fells Benning Potoa'e Willington Previlon | K P S RB CB DL DL T G TE TE DL DL DL Pos. WR | 5-10 5-10 6-1 5-8 6-3 6-2 6-5 6-5 6-6 6-7 6-3 6-5 Ht. 5-8 | 206 196 200 190 195 275 300 300 258 270 290 285 270 290 285 Wt. 174 | 28 24 25 23 24 32 23 23 23 23 24 29 35 25 24 29 25 24 24 22 27 | R 2 R 3 8 8 R 1 1 2 1 2 1 8 8 1 1 8 8 1 1 8 8 7 | Miami (FL) Syracuse BYU Utah State Connecticut Oregon Cincinnati South Carolina Florida Atlantic Boise State Southeastern Oklahoma St. UC-Irvine Washington Rutgers -19 College North Texas Clemson | Miami, FL Valrico, FL San Marcos, CA Tulsa, OK Malden, MA Lynwood, CA Atlanta, GA Lawrenceville, GA Largo, FL Las Vegas, NV Chattanooga, OK Fullerton, CA DuPont, WA Orange, NJ Hometown Houston, TX | FA-'21 FA-'21 FA-'21 FA-'21 FA-'21 FA-'21 FA-'21 FA-'20 W(PIT)-'21 FA-'20 FA-'19 FA-'21 How Acq. D4-'21 |
| 9 2 4 6 8 4 1 3 5 6 8 1 4 | Sterling Horrichter Troy Warner Darwin Thompson Blidi Wreh-Wilson Kenjon Barner Elijah Ponder Kobe Smith Brandon Walton John Molchon Codey McElroy Darren Fells Benning Potoa'e Willington Previlon | K P S RB CB DL T G TE TE DL DL DL Pos. WR P | 5-10 5-10 6-1 5-8 6-1 5-9 6-3 6-2 6-5 6-6 6-7 6-3 6-5 6-5 6-5 -5 6-5 6-5 6-5 6-5 | 206 196 200 190 275 300 309 258 270 290 285 Wt. 174 229 | 28 24 25 23 24 32 23 23 23 23 24 29 35 24 29 35 24 29 35 24 29 35 24 22 27 | R 2 R 3 8 8 8 R 1 1 2 1 1 2 1 1 8 1 1 1 8 1 1 1 8 7 3 JURED RESEF | Miami (FL) Syracuse BYU Utah State Connecticut Oregon Cincinnati South Carolina Florida Atlantic Boise State Southeastern Oklahoma St. UC-Irvine Washington Rutgers P-19 College North Texas Clemson RVE | Miami, FL Valrico, FL San Marcos, CA Tulsa, OK Malden, MA Lynwood, CA Atlanta, GA Lawrenceville, GA Largo, FL Las Vegas, NV Chattanooga, OK Fullerton, CA DuPont, WA Orange, NJ Hometown Houston, TX Concord, NC | FA-'21 FA-'21 FA-'21 FA-'21 FA-'21 FA-'21 FA-'20 W(PIT)-'21 FA-'20 FA-'19 FA-'21 FA-'20 FA-'21 How Acq. D4-'21 UFA (SF) -'19 |
| 9246841356814 <u>5</u> 18 | Sterling Horrichter Troy Warner Darwin Thompson Bildi Wreh-Wilson Kenjon Barner Elijah Ponder Kobe Smith Brandon Walton John Molchon Codey McElroy Darren Fells Benning Potoa'e Willington Previlon Name Jaelon Darden Bradley Pinion | K P S RB CB DL DL T G TE TE DL DL DL WR P SS. | 5-10 5-10 6-1 5-8 6-1 5-9 6-2 6-5 6-5 6-5 6-7 6-3 6-5 Ht. 5-8 6-5 Ht. | 206 196 200 190 195 275 300 300 300 258 270 285 270 285 270 285 270 290 285 270 290 285 270 290 285 270 290 285 275 290 290 290 290 290 290 290 290 290 200 20 | 28 24 23 24 32 23 23 23 23 24 29 35 25 24 R 22 27 I 4 4 29 22 7 21 24 29 25 24 25 24 24 29 25 24 24 29 29 29 20 20 20 20 20 20 20 20 20 20 20 20 20 | R 2 R 3 8 8 8 7 1 1 1 1 8 1 1 1 8 1 1 1 8 1 1 1 8 1 1 7 7 9 JURED RESER NFL Exp. | Miami (FL) Syracuse BYU Utah State Connecticut Oregon Cincinnati South Carolina Florida Atlantic Boise State Southeastern Oklahoma St. UC-Irvine Washington Rutgers D-19 College North Texas Clemson XVE College | Miami, FL Valrico, FL San Marcos, CA Tulsa, OK Malden, MA Lynwood, CA Atlanta, GA Lawrenceville, GA Largo, FL Las Vegas, NV Chattanooga, OK Fullerton, CA DuPont, WA Orange, NJ Hometown Houston, TX Concord, NC | FA-'21 FA-'21 FA-'21 FA-'21 FA-'21 FA-'21 FA-'20 W(PIT)-'21 FA-'20 FA-'20 FA-'21 FA-'20 FA-'21 How Acq. D4-'21 UFA (SF) -'19 |
| 9246841356814 <u>5.</u> 7 | Sterling Horrichter Troy Warner Darwin Thompson Bildi Wreh-Wilson Kenjon Barner Elijah Ponder Kobe Smith Brandon Walton John Molchon Codey McElroy Darren Fells Benning Potoa'e Willington Previlon Name Jaelon Darden Bradley Pinion | K P S RB CB DL T T G TE DL DL DL DL Pos. RB | 5-10 5-10 6-1 5-8 6-3 6-3 6-2 6-5 6-6 6-7 6-5 6-5 Ht. 5-8 6-5 Ht. 6-0 | 206 196 200 200 195 275 300 309 258 270 285 270 285 285 <u>Wt.</u> 174 229 <u>Wt.</u> 228 | 28 24 25 23 24 32 23 23 23 23 24 29 35 25 24 29 35 25 24 22 27 22 27 27 22 27 27 22 27 22 27 22 27 22 27 24 22 23 24 24 25 24 24 25 23 24 24 25 23 24 24 25 23 24 24 25 23 24 24 25 23 24 24 25 23 24 24 25 23 24 24 25 23 24 24 25 23 24 24 25 23 24 24 25 23 24 24 25 25 24 24 25 25 24 26 25 26 26 26 26 26 26 26 27 26 27 26 26 27 26 26 27 26 26 27 26 27 27 26 27 27 27 27 27 27 27 27 27 27 27 27 27 | R 2 8 8 8 1 1 2 1 2 1 8 1 1 5 5 | Miami (FL) Syracuse BYU Utah State Connecticut Oregon Cincinnati South Carolina Florida Atlantic Boise State Southeastern Oklahoma St. UC-Irvine Washington Rutgers D-19 College North Texas Clemson KVE College LSU | Miami, FL Valrico, FL San Marcos, CA Tulsa, OK Malden, MA Lynwood, CA Atlanta, GA Largo, FL Las Vegas, NV Chattanooga, OK Fullerton, CA DuPont, WA Orange, NJ Hometown Houston, TX Concord, NC Hometown New Orleans, LA | FA-'21 FA-'21 FA-'21 FA-'21 FA-'21 FA-'21 FA-'20 W(PIT)-'21 FA-'20 FA-'19 FA-'21 FA-'20 FA-'21 How Acq. FA-'20 How Acq. FA-'20 |
| 9246841356814 <u>5.</u> 74 | Sterling Horrichter Troy Warner Darwin Thompson Blidi Wreh-Wilson Kenjon Barner Elijah Ponder Kobe Smith Brandon Walton John Molchon Codey McEiroy Darren Fells Benning Potoa'e Willington Previlon Name Jaelon Darden Bradley Pinion Name Leonard Fournette Chris Godwin | K P S RB CB DL T G TE TE DL DL Pos. Pos. RB WR | 5-10 5-10 6-1 5-8 6-1 5-8 6-3 6-2 6-5 6-5 6-5 6-5 6-5 Ht. 5-8 6-5 5-8 6-5 6-5 6-5 6-5 6-5 6-1 6-1 6-2 6-2 6-3 6-2 6-5 6-5 6-5 6-5 6-5 6-5 6-5 6-5 | 206 196 200 190 275 300 309 258 270 285 282 270 285 285 270 285 285 270 285 285 270 285 285 270 285 282 29 | 28 24 25 23 24 32 23 23 23 23 24 29 35 24 29 35 24 29 35 24 22 27 R R R R R R R R R R | R 2 R 3 8 8 R 1 1 1 2 1 1 8 1 1 1 5 5 5 | Miami (FL) Syracuse BYU Utah State Connecticut Oregon Cincinnati South Carolina Florida Atlantic Boise State Southeastern Oklahoma St. UC-Irvine Washington Rutgers P19 College North Texas Clemson Clege LSU Penn State | Miami, FL Valrico, FL San Marcos, CA Tulsa, OK Malden, MA Lynwood, CA Atlanta, GA Lawrenceville, GA Largo, FL Las Vegas, NV Chattanooga, OK Fullerton, CA DuPont, WA Orange, NJ Hometown Houston, TX Concord, NC Hometown New Orleans, LA Middletown, DE | FA-'21 FA-'21 FA-'21 FA-'21 FA-'21 FA-'21 FA-'20 FA-'19 FA-'20 FA-'19 FA-'20 FA-'21 UFA (SF) -'19 How Acq. FA-'20 D3a-'17 |
| 9246841356814 0.18 0.745 | Sterling Horrichter Troy Warner Darwin Thompson Blidi Wreh-Wilson Kenjon Barner Elijah Ponder Kobe Smith Brandon Walton John Molchon Codey McErroy Darren Fells Benning Potoa'e Willington Previlon Name Jaelon Darden Bradley Pinion Name Leonard Fournette Chris Godwin Giovani Bernard | K P S RB CB DL T G TE TE DL DL Pos. WR P Pos. RB WR RB | 5-10 5-10 6-1 5-8 6-3 6-2 6-5 6-6 6-7 6-3 6-5 Ht. 5-8 6-5 Ht. 6-0 6-1 5-9 | 206 196 200 190 195 275 300 300 258 270 290 258 270 290 285 Wt. 174 229 Wt. 228 209 Wt. | 28 24 23 23 23 23 23 23 23 24 29 35 25 24 26 27 27 R Age 26 25 30 | R 2 R 3 8 8 8 R 1 1 1 2 1 1 8 1 1 8 1 1 8 1 1 1 8 1 1 7 SJURED RESEF 7 SJURED RESEF 5 5 9 | Miami (FL) Syracuse BYU Utah State Connecticut Oregon Cincinnati South Carolina Florida Atlantic Boise State Southeastern Oklahoma St. UC-Ivrine Washington Rutgers D-19 College North Texas Clemson KVE College LSU Penn State North Carolina | Miami, FL Valrico, FL San Marcos, CA Tulsa, OK Malden, MA Lynwood, CA Atlanta, GA Lawrenceville, GA Largo, FL Las Vegas, NV Chattanooga, OK Fullerton, CA DuPont, WA Orange, NJ Hometown Houston, TX Concord, NC Hometown New Orleans, LA Middletown, DE Davie, FL | FA-'21 FA-'21 FA-'21 FA-'21 FA-'21 FA-'21 FA-'20 W(PIT)-'21 FA-'20 FA-'19 FA-'21 FA-'20 FA-'21 UFA (SF) -'19 How Acq. D4-'21 UFA (SF) -'19 How Acq. |
| 9246841356814 0.18 0.7454 | Sterling Horrichter Troy Warner Darwin Thompson Bildi Wreh-Wilson Kenjon Barner Elijah Ponder Kobe Smith Brandon Walton John Molchon Codey McElroy Darren Fells Benning Potoa'e Willington Previlon Name Jaelon Darden Bradley Pinion Name Leonard Fournette Chris Godwin Giovani Bernard Lavonte David | K P S RB CB DL T G TE DL DL DL DL Pos. P Pos. RB WR RB LB | 5-10 5-10 6-1 5-8 6-3 6-3 6-2 6-5 6-5 6-6 6-7 6-3 6-5 Ht. 5-8 6-5 Ht. 6-0 6-1 5-9 6-1 | 206 196 200 200 195 275 300 309 288 270 285 285 290 285 <u>Wt.</u> 174 229 <u>Wt.</u> 228 209 205 233 | 28 24 25 23 24 23 23 23 24 29 35 25 24 R <u>Age</u> 22 27 I <u>Age</u> 26 25 30 31 | R 2 8 8 8 8 7 1 1 2 1 1 2 1 1 8 1 1 5 7 7 5 5 9 10 | Miami (FL) Syracuse BYU Utah State Connecticut Oregon Cincinnati South Carolina Florida Atlantic Boise State Southeastern Oklahoma St. UC-Irvine Washington Rutgers -19 College North Texas Clemson KVE College LSU Penn State North Carolina Nebraska | Miami, FL Valrico, FL San Marcos, CA Tulsa, OK Malden, MA Lynwood, CA Atlanta, GA Largo, FL Las Vegas, NV Chattanooga, OK Fullerton, CA DuPont, WA Orange, NJ Hometown Houston, TX Concord, NC Hometown New Orleans, LA Middletown, DE Davie, FL Miami, FL | FA-'21 FA-'21 FA-'21 FA-'21 FA-'21 FA-'21 FA-'20 FA-'20 FA-'19 FA-'20 FA-'21 How Acq. D4-'21 UFA (SF) -'19 How Acq. FA-'20 D3a-'17 FA-'21 D2-'12 |
| 9246841356814 0.18 0.74541 | Sterling Horrichter Troy Warner Darwin Thompson Blidi Wreh-Wilson Kenjon Barner Elijah Ponder Kobe Smith Brandon Walton John Molchon Codey McEiroy Darren Fells Benning Potoa'e Willington Previlon Name Jaelon Darden Bradley Pinion Name Leonard Fournette Chris Godwin Giovani Bernard Lavonte David Sadarius Hutcherson | K P S RB CB DL T G TE TE DL DL WR P N RB KR KB G | 5-10 5-10 6-1 5-8 6-1 5-8 6-3 6-2 6-5 6-5 6-5 6-5 Ht. 5-8 6-5 Ht. 6-0 6-1 5-9 6-1 5-9 6-1 6-3 6-5 6-5 6-5 6-5 6-5 6-5 6-5 6-5 | 206 196 200 190 195 275 300 309 258 270 285 270 285 285 270 285 285 270 285 285 270 285 285 209 225 233 321 | 28 24 25 23 24 32 23 23 23 24 29 35 25 24 29 35 25 24 R R R Age 22 27 I I I I 25 24 25 24 25 25 24 25 25 24 30 31 25 25 24 32 32 23 32 23 32 23 24 32 23 23 24 32 23 24 32 25 25 25 24 32 25 25 25 25 24 32 25 25 25 24 32 25 25 25 25 24 32 25 25 25 25 24 32 25 25 25 25 25 25 25 25 25 25 25 25 25 | R 2 R 3 8 8 8 R 1 1 2 1 1 2 1 1 8 8 1 1 1 8 8 1 1 1 8 8 7 7 SURED RESEF NFL Exp. SURED RESEF 5 5 5 5 9 10 R | Miami (FL) Syracuse BYU Utah State Connecticut Oregon Cincinnati South Carolina Florida Atlantic Boise State Southeastern Oklahoma St. UC-Irvine Washington Rutgers P-19 College North Texas Clemson EVE College LSU Penn State Noth Carolina | Miami, FL Valrico, FL San Marcos, CA Tulsa, OK Malden, MA Lynwood, CA Atlanta, GA Lawrenceville, GA Largo, FL Las Vegas, NV Chattanooga, OK Fullerton, CA DuPont, WA Orange, NJ Hometown Houston, TX Concord, NC Hometown New Orleans, LA Middletown, DE Davie, FL Miami, FL Huntingdon, TN | FA-'21 FA-'21 FA-'21 FA-'21 FA-'21 FA-'21 FA-'20 FA-'20 FA-'19 FA-'20 FA-'21 FA-'20 FA-'21 UFA (SF) -'19 How Acq. FA-'20 D3a-'17 FA-'21 D2-'12 FA-'21 |
| 99246841356814 <u>5</u> 7454149 | Sterling Horrichter Troy Warner Darwin Thompson Bildi Wreh-Wilson Kenjon Barner Elijah Ponder Kobe Smith Brandon Walton John Molchon Codey McElroy Darren Fells Benning Potoa'e Willington Previlon Name Jaelon Darden Bradley Pinion Name Leonard Fournette Chris Godwin Giovani Bernard Lavonte David | K P S RB CB DL T G TE DL DL DL DL Pos. P Pos. RB WR RB LB | 5-10 5-10 6-1 5-8 6-3 6-3 6-2 6-5 6-5 6-6 6-7 6-3 6-5 Ht. 5-8 6-5 Ht. 6-0 6-1 5-9 6-1 | 206 196 200 200 195 275 300 309 288 270 285 285 270 285 285 <u>Wt.</u> 174 229 <u>Wt.</u> 228 209 205 233 | 28 24 25 23 24 23 23 23 24 29 35 25 24 R <u>Age</u> 22 27 I <u>Age</u> 26 25 30 31 | R 2 8 8 8 8 7 1 1 2 1 1 2 1 1 8 1 1 5 7 7 5 5 9 10 | Miami (FL) Syracuse BYU Utah State Connecticut Oregon Cincinnati South Carolina Florida Atlantic Boise State Southeastern Oklahoma St. UC-Irvine Washington Rutgers -19 College North Texas Clemson KVE College LSU Penn State North Carolina Nebraska | Miami, FL Valrico, FL San Marcos, CA Tulsa, OK Malden, MA Lynwood, CA Atlanta, GA Largo, FL Las Vegas, NV Chattanooga, OK Fullerton, CA DuPont, WA Orange, NJ Hometown Houston, TX Concord, NC Hometown New Orleans, LA Middletown, DE Davie, FL Miami, FL | FA-'21 FA-'21 FA-'21 FA-'21 FA-'21 FA-'21 FA-'20 FA-'20 FA-'19 FA-'20 FA-'21 How Acq. D4-'21 UFA (SF) -'19 How Acq. FA-'20 D3a-'17 FA-'21 D2-'12 |

Head Coach: Bruce Arians

Head Coach: Bruce Arians Assistant Coaches: Harold Goodwin (assistant head coach/run game coordinator); Keith Armstrong (special teams coordinator); Todd Bowles (defensive coordinator); Byron Leftwich (offensive coordinator); Tim Atkins (defensive quality control); Cory Bichey (assistant strength & conditioning); Chris Boniol (specialists); Mike Caldwell (inside linebackers); Mike Chiurco (assistant to the head coach); Clyde Christensen (quarterbacks); Rick Christophel (tight ends); Larry Foote (outside linebackers); Kevin Garver (wide receivers); Joe Gilbert (offensive line); Cody Grimm (defensive/special teams assistant); Maral Javadifar (assistant strength & conditioning); Roger Kingdom (speed & conditioning); Thaddeus Lewis (assistant wide receivers); Lori Locust (assistant defensive line); Todd McNair (running backs); Tom Moore (assistant coach); Anthony Piroli (head strength & conditioning); Nick Rapone (safeties); Kacy Rodgers (defensive line); Kevin Ross (cornerbacks); A.Q. Shipley (offensive assistant); Keith Tandy (assistant special teams); John Van Dam (assistant tight ends); Chad Wade (assistant strength & conditioning) conditioning)

2021 TAMPA BAY BUCCANEERS ALPHABETICAL ROSTER

| | | 2021 | IANTA | DAI | BUCCAN | EERJ A | LFHADEIICAL | RUSTER | |
|-----|-----------------------|------|-------|-----|------------|----------|-----------------------|------------------------|----------------|
| | | | | | | | | | (as of 1/4/21) |
| No. | Name | Pos. | Ht. | Wt. | Birthdate | NFL Exp. | College | Hometown | 2021 GP/GS |
| 26 | Adams, Andrew | S | 5-11 | 202 | 8/28/1993 | 6 | Connecticut | Fayetteville, GA | 13/3 |
| 58 | Barrett, Shaquil | OLB | 6-2 | 250 | 11/17/1992 | 8 | Colorado State | Baltimore, MD | 15/15 |
| 6 | Bell, Le'Veon | RB | 6-1 | 225 | 2/18/1992 | 8 | Michigan State | Reynoldsburg, OH | 8/0* |
| 12 | Brady, Tom | QB | 6-4 | 225 | 8/3/1977 | 22 | Michigan | San Mateo, CA | 16/16 |
| 84 | Brate, Cameron | TE | 6-5 | 245 | 7/3/1991 | 7 | Harvard | Naperville, IL | 16/3 |
| 52 | Britt, K.J. | LB | 6-0 | 235 | 6/4/1999 | R | Auburn | Oxford, AL | 16/0 |
| 81 | Brown, Antonio | WR | 5-10 | 185 | 7/10/1988 | 11 | Central Michigan | Miami, FL | 7/2 |
| 65 | Cappa, Alex | G | 6-6 | 305 | 1/27/1995 | 4 | Humboldt State | Dublin, CA | 16/16 |
| 43 | Cockrell, Ross | CB | 6-0 | 191 | 8/6/1991 | 8 | Duke | Hazlet, NJ | 16/6 |
| 24 | Davis III, Carlton | CB | 6-1 | 206 | 12/31/1996 | 4 | Auburn | Miami, FL | 9/9 |
| 35 | Dean, Jamel | CB | 6-1 | 206 | 10/15/1996 | 3 | Auburn | Cocoa, FL | 14/12 |
| 30 | Delaney, Dee | CB | 5-11 | 200 | 2/20/1995 | 1 | Miami | Beaufort, SC | 14/2 |
| 29 | Desir, Pierre | CB | 6-1 | 192 | 9/8/1990 | 8 | Lindenwood | Port-au-Prince, Haiti | 11/2 |
| 32 | Edwards, Mike | S | 5-10 | 205 | 5/18/1996 | 3 | Kentucky | Cincinnati, OH | 13/4 |
| 13 | Evans, Mike | WR | 6-5 | 231 | 8/21/1993 | 8 | Texas A&M | Galveston, TX | 15/15 |
| 11 | Gabbert, Blaine | QB | 6-5 | 235 | 10/15/1989 | 11 | Missouri | Ballwin, MO | 5/0 |
| 92 | Gholston, William | DL | 6-6 | 281 | 7/31/1991 | 9 | Michigan State | Detroit, MI | 16/9 |
| 49 | Gill, Cam | OLB | 6-3 | 240 | 12/14/1997 | 2 | Wagner | Douglasville, GA | 12/0 |
| 87 | Gronkowski, Rob | TE | 6-6 | 265 | 5/14/1989 | 11 | Arizona | Woodland Hills, PA | 11/11 |
| 70 | Hainsey, Robert | OL | 6-4 | 306 | 8/12/1998 | R | Notre Dame | Pittsburgh, PA | 8/0 |
| 80 | Howard, O.J. | TE | 6-6 | 251 | 11/18/1994 | 5 | Alabama | Prattville, AL | 16/8 |
| 66 | Jensen, Ryan | С | 6-4 | 319 | 5/27/1991 | 8 | Colorado State-Pueblo | Fort Morgan, CO | 16/16 |
| 18 | Johnson, Tyler | WR | 6-1 | 206 | 8/25/1998 | 2 | Minnesota | Minneapolis, MN | 16/2 |
| 27 | Jones II, Ronald | RB | 5-11 | 208 | 8/3/1997 | 4 | USC | McKinney, TX | 16/3 |
| 60 | Leverett, Nick | G | 6-4 | 310 | 1/11/1997 | 1 | Rice | Salisbury, NC | 3/0 |
| 74 | Marpet, Ali | G | 6-4 | 307 | 4/17/1993 | 7 | Hobart | Hastings-on-Hudson, NY | 15/15 |
| 96 | McLendon, Steve | NT | 6-3 | 310 | 1/3/1986 | 12 | Troy | Ozark, AL | 11/0 |
| 10 | Miller, Scotty | WR | 5-9 | 174 | 7/31/1997 | 3 | Bowling Green | Barrington, IL | 8/0 |
| 51 | Minter, Kevin | LB | 6-0 | 246 | 12/3/1990 | 9 | LSU | Suwanee, GA | 15/3 |
| 23 | Murphy-Bunting, Sean | CB | 6-0 | 195 | 6/19/1997 | 3 | Central Michigan | Macomb, MI | 8/7 |
| 98 | Nelson, Anthony | OLB | 6-7 | 271 | 3/4/1997 | 3 | lowa | Urbandale, IA | 16/1 |
| 56 | Nuñez-Roches, Rakeem | DL | 6-2 | 307 | 7/3/1993 | 7 | Southern Miss | Phenix City, AL | 15/1 |
| 16 | Perriman, Breshad | WR | 6-2 | 215 | 9/10/1993 | 7 | UCF | Lithonia, GA | 5/0 |
| 90 | Pierre-Paul, Jason | OLB | 6-5 | 275 | 1/1/1989 | 12 | USF | Deerfield Beach, FL | 12/12 |
| 28 | Robinson, Rashard | CB | 6-2 | 177 | 7/23/1995 | 5 | LSU | Pompano Beach, FL | 7/0 |
| 5 | Sherman, Richard | CB | 6-3 | 205 | 3/30/1988 | 11 | Stanford | Compton, CA | 5/3 |
| 76 | Smith, Donovan | Т | 6-6 | 338 | 6/23/1993 | 7 | Penn State | Owings Mills, MD | 16/16 |
| 48 | Stuard, Grant | LB | 5-11 | 230 | 10/15/1998 | R | Houston | Conroe, TX | 16/0 |
| 3 | Succop, Rvan | ĸ | 6-2 | 218 | 9/19/1986 | 13 | South Carolina | Hickory, NC | 16/0 |
| 93 | Suh, Ndamukong | DL | 6-4 | 313 | 1/6/1987 | 12 | Nebraska | Portland, OR | 16/16 |
| 2 | Trask, Kyle | QB | 6-5 | 236 | 3/6/1998 | R | Florida | Manvel, TX | 0/0 |
| 97 | Triner, Zach | LS | 6-3 | 245 | 1/30/1991 | 3 | Assumption | Marshfield, MA | 8/0 |
| 9 | Tryon-Shoyinka, Joe | OLB | 6-5 | 259 | 4/30/1999 | R | Washington | Renton, WA | 16/5 |
| 21 | Vaughn, Ke'Shawn | RB | 5-10 | 214 | 5/4/1997 | 2 | Vanderbilt | Nashville, TN | 11/0 |
| 50 | Vea, Vita | NT | 6-4 | 347 | 2/5/1995 | 4 | Washington | Milpitas, CA | 15/15 |
| 17 | Watson, Justin | WR | 6-3 | 215 | 4/4/1996 | 4 | Pennsylvania | Bridgeville, PA | 1/0 |
| 72 | Wells, Josh | т | 6-6 | 306 | 2/14/1991 | 7 | James Madison | Mechanicsville, VA | 16/4 |
| 45 | White, Devin | LB | 6-0 | 237 | 2/17/1998 | 3 | LSU | Springhill, LA | 16/16 |
| 33 | Whitehead, Jordan | S | 5-10 | 198 | 3/18/1997 | 4 | Pittsburgh | Aliquippa, PA | 14/14 |
| 31 | Winfield Jr., Antoine | s | 5-9 | 203 | 8/16/1998 | 2 | Minnesota | The Woodlands, TX | 12/12 |
| | | - | | 320 | 1/24/1999 | 2 | | | 16/16 |

*Le'Veon Bell played in five games with the Baltimore Ravens.

| | | | | | PRACT | ICE SQUAD | | | |
|-----|----------------------|------|------|-----|------------|-------------|---------------------------|----------------------|------------|
| No. | Name | Pos. | Ht. | Wt. | Birthdate | NFL Exp. | College | Hometown | 2021 GP/GS |
| 38 | Barner, Kenjon | RB | 5-9 | 195 | 4/28/1989 | 8 | Oregon | Lynwood, CA | 2/0 |
| 19 | Borregales, Jose | ĸ | 5-10 | 206 | 12/15/1997 | R | Miami | Miami, FL | 0/0 |
| 88 | Fells, Darren | TE | 6-7 | 270 | 4/22/1986 | 8 | UC-Irvine | Fullerton, CA | 1/0 |
| 15 | Grayson, Cyril | WR | 5-9 | 183 | 12/5/1993 | 2 | LSU | Kenner, LA | 4/2 |
| 4 | Griffin, Ryan | QB | 6-4 | 218 | 11/17/1989 | 8 | Tulane | Westlake Village, CA | 0/0 |
| 19 | Hofrichter, Sterling | Р | 5-10 | 196 | 12/5/1996 | 2 | Syracuse | Valrico, FL | 2/0 |
| 86 | McElroy, Codey | TE | 6-6 | 258 | 12/13/1992 | 1 | Southeastern Oklahoma St. | Frederick, OK | 2/0 |
| 75 | Molchon, John | G | 6-5 | 309 | 2/2/1997 | 2 | Boise State | Las Vegas, NV | 0/0 |
| 44 | Ponder, Elijah | OLB | 6-3 | 275 | 1/16/1998 | R | Cincinnati | Atlanta, GA | 0/0 |
| 91 | Potoa'e, Benning | DL | 6-3 | 290 | 9/17/1996 | 1 | Washington | DuPont, WA | 1/0 |
| 94 | Previlon, Willington | DL | 6-5 | 285 | 5/19/1997 | 1 | Rutgers | Orange, NJ | 0/0 |
| 71 | Smith, Kobe | DL | 6-2 | 300 | 6/23/1998 | 1 | South Carolina | Lawrenceville, GA | 0/0 |
| 34 | Thompson, Darwin | RB | 5-8 | 200 | 2/12/1997 | 3 | Utah State | Tulsa, OK | 0/0 |
| 22 | Warner, Troy | S | 6-1 | 200 | 5/9/1998 | R | BYU | San Marcos, CA | 0/0 |
| 73 | Walton, Brandon | т | 6-5 | 300 | 3/18/1998 | 1 | Florida Atlantic | Largo, FL | 0/0 |
| 36 | Wreh-Wilson, Blidi | CB | 6-1 | 190 | 12/5/1989 | 8 | Connecticut | Malden, MA | 1/0 |
| | | | | | RESER | /E/COVID-19 | | | |
| No. | Name | Pos. | Ht. | Wt. | Birthdate | NFL Exp. | College | Hometown | 2021 GP/GS |
| 1 | Darden, Jaelon | WR | 5-8 | 174 | 1/14/1999 | R | North Texas | Houston, TX | 8/0 |
| 8 | Pinion, Bradley | Р | 6-5 | 229 | 6/1/1994 | 7 | Clemson | Concord, NC | 14/0 |
| | | | | | INJURE | D RESERVE | | | |
| No. | Name | Pos. | Ht. | Wt. | Birthdate | NFL Exp. | College | Hometown | 2021 GP/GS |
| 25 | Bernard, Giovani | RB | 5-9 | 205 | 11/22/1991 | 9 | North Carolina | Davie, FL | 12/0 |
| 54 | David, Lavonte | LB | 6-1 | 233 | 1/23/1990 | 10 | Nebraska | Miami, FL | 12/12 |
| 7 | Fournette, Leonard | RB | 6-0 | 228 | 1/18/1995 | 5 | LSU | New Orleans, LA | 14/12 |
| 14 | Godwin, Chris | WR | 6-1 | 209 | 2/27/1996 | 5 | Penn State | Middletown, DE | 14/14 |
| 61 | Hutcherson, Sadarius | G | 6-3 | 321 | 4/22/1998 | R | South Carolina | Huntingdon, TN | 0/0 |
| 79 | O'Connor, Patrick | DL | 6-4 | 270 | 11/1/1993 | 3 | Eastern Michigan | Chicago, IL | 13/0 |
| 64 | Stinnie, Aaron | G | 6-3 | 312 | 2/18/1994 | 4 | James Madison | Charlottesville, VA | 5/1 |

Head Coach: Bruce Arians

Assistant Coaches: Harold Goodwin (assistant head coach/run game coordinator); Keith Armstrong (special teams coordinator); Todd Bowles (defensive coordinator); Byron Leftwich (offensive coordinator); Tim Atkins (defensive quality control); Cory Bichey (assistant strength & conditioning); Chris Boniol (specialists); Mike Caldwell (inside linebackers); Mike Chiurco (assistant to the head coach); Clyde Christensen (quarterbacks); Rick Christophel (tight ends); Larry Foote (outside linebackers); Kevin Garver (wide receivers); Joe Gilbert (offensive receivers); Lori Locust (assistant defensive line); Todd McNair (running backs); Tom Moore (assistant coach); Anthony Piroli (head strength & conditioning); Nick Rapone (safeties); Kacy Rodgers (defensive line); Kevin Ross (cornerbacks); A.Q. Shipley (offensive assistant); Keith Tandy (assistant special teams); John Van Dam (assistant tight ends); Chad Wade (assistant strength & conditioning)

2021 TAMPA BAY BUCCANEERS ROSTER BY POSITION

| | <u>2021 TAMP</u> | <u>a bay</u> | BUCCANEERS RC | <u>DSTER</u> | BY | POSITI | ON | |
|-----|----------------------|--------------|------------------------|--------------|------|------------|------|------------|
| | | | | | | | (26) | of 1/4/21) |
| No | Nama | Dee | College | 1.14 | 14/4 | | | - |
| No. | Name | Pos. | College | Ht. | Wt. | | Age | NFL Exp. |
| | | | | | | | | |
| 00 | | | Defensive Linemen (5) | | 004 | 7/04/4004 | 00 | 0 |
| 92 | William Gholston | DL | Michigan State | 6-6 | 281 | 7/31/1991 | 30 | 9 |
| 96 | Steve McLendon | NT | Troy | 6-3 | 310 | 1/3/1986 | 36 | 12 |
| 56 | Rakeem Nuñez-Roches | DL | Southern Miss | 6-2 | 307 | 7/3/1993 | 28 | 7 |
| 93 | Ndamukong Suh | DL | Nebraska | 6-4 | 313 | 1/6/1987 | 32 | 12 |
| 50 | Vita Vea | DL | Washington | 6-4 | 347 | 2/5/1995 | 26 | 4 |
| | | | - | | | | | |
| | | | Outside Linebacker (5) | | | | | |
| 58 | Shaquil Barrett | OLB | Colorado State | 6-2 | 250 | 11/17/1992 | 29 | 8 |
| 49 | Cam Gill | OLB | Wagner | 6-3 | 240 | 12/14/1997 | 24 | 2 |
| 98 | Anthony Nelson | OLB | lowa | 6-7 | 271 | 3/4/1997 | 24 | 3 |
| 90 | Jason Pierre-Paul | OLB | South Florida | 6-5 | 275 | 1/1/1989 | 33 | 12 |
| 90 | Joe Tryon-Shoyinka | OLB | | 6-5 | 259 | 4/30/1999 | 22 | R |
| 9 | Jue Tryon-Shoyinka | OLB | Washington | 0-5 | 209 | 4/30/1999 | 22 | n |
| | | | lucide Linchester (4) | | | | | |
| | | | Inside Linebacker (4) | | | | ~~ | - |
| 52 | K.J. Britt | LB | Auburn | 6-0 | 235 | 6/4/1999 | 22 | R |
| 51 | Kevin Minter | LB | LSU | 6-0 | 246 | 12/3/1990 | 31 | 9 |
| 48 | Grant Stuard | LB | Houston | 5-11 | 230 | 10/15/1994 | 27 | R |
| 45 | Devin White | LB | LSU | 6-0 | 237 | 2/17/1998 | 23 | 3 |
| | | | | | | | | |
| | | | Cornerback (8) | | | | | |
| 43 | Ross Cockrell | CB | Duke | 6-0 | 191 | 8/6/1991 | 30 | 8 |
| 24 | Carlton Davis III | CB | Auburn | 6-1 | 206 | 12/31/1996 | 25 | 4 |
| 35 | Jamel Dean | CB | Auburn | 6-1 | 206 | 10/15/1996 | 25 | 3 |
| 30 | Dee Delaney | CB | Miami (FL) | 5-11 | 200 | 2/20/1995 | 26 | 1 |
| 29 | Pierre Desir | CB | Lindenwood | 6-1 | 192 | 9/8/1990 | 31 | 8 |
| 29 | | CB | | 6-1 | 192 | 6/19/1997 | 24 | 3 |
| | Sean Murphy-Bunting | | Central Michigan | | | | | |
| 28 | Rashard Robinson | CB | LSU | 6-2 | 177 | 7/23/1995 | 26 | 5 |
| 5 | Richard Sherman | CB | Stanford | 6-3 | 205 | 3/30/1988 | 33 | 11 |
| | | | | | | | | |
| | | | Safety (4) | | | | | |
| 26 | Andrew Adams | S | Connecticut | 5-11 | 202 | 4/28/1993 | 28 | 6 |
| 32 | Mike Edwards | S | Kentucky | 5-10 | 205 | 5/18/1996 | 25 | 3 |
| 33 | Jordan Whitehead | S | Pittsburgh | 5-10 | 198 | 8/16/1998 | 23 | 4 |
| 31 | Antoine Winfield Jr. | S | Minnesota | 5-9 | 203 | 8/16/1998 | 23 | 2 |
| | | | | | | | | |
| | | | Long Snapper (1) | | | | | |
| 97 | Zach Triner | LS | Assumption | 6-3 | 245 | 1/30/1991 | 30 | 3 |
| 01 | | 20 | Abbampaon | 00 | 240 | 1/00/1001 | 00 | Ũ |
| | | | Punter (1) | | | | | |
| • | Des alless Discisus | | | 0.5 | 000 | 0/4/4004 | 07 | 0 |
| 8 | Bradley Pinion | Р | Clemson | 6-5 | 229 | 6/1/1994 | 27 | 6 |
| | | | | | | | | |
| | | | Kicker (1) | | | | | |
| 3 | Ryan Succop | K | South Carolina | 6-2 | 218 | 9/19/1986 | 35 | 12 |
| | | | | | | | | |
| | | | Offensive Line (8) | | | | | |
| 65 | Alex Cappa | G | Humboldt State | 6-6 | 305 | 1/27/1995 | 26 | 4 |
| 70 | Robert Hainsey | OL | Notre Dame | 6-4 | 306 | 8/12/1998 | 23 | R |
| 66 | Ryan Jensen | С | Colorado State-Pueblo | 6-4 | 319 | 5/27/1991 | 30 | 8 |
| 60 | Nick Leverett | G | Rice | 6-4 | 310 | 1/11/1997 | 24 | 1 |
| 74 | Ali Marpet | G | Hobart | 6-4 | 307 | 4/17/1993 | 28 | 7 |
| 76 | Donovan Smith | T | Penn State | 6-6 | 338 | 6/23/1993 | 28 | 7 |
| 72 | Josh Wells | Ť | James Madison | 6-6 | 306 | 2/14/1991 | 30 | 7 |
| 72 | Tristan Wirfs | Ť | lowa | 6-5 | 320 | 1/24/1991 | 22 | 2 |
| 10 | | | 15144 | 0-0 | 520 | 1/2-7/1333 | ~~ | 2 |
| | | | Tight End (2) | | | | | |
| 0.4 | Comoron Broto | TE | Tight End (3) | 6 5 | 22E | 7/2/1001 | 20 | 7 |
| 84 | Cameron Brate | TE | Harvard | 6-5 | 235 | 7/3/1991 | 30 | 7 |
| 87 | Rob Gronkowski | TE | Arizona | 6-6 | 265 | 5/14/1989 | 32 | 11 |
| 80 | O.J. Howard | TE | Alabama | 6-6 | 251 | 11/18/1994 | 27 | 5 |
| | | | | | | | | |
| | | | Running Back (3) | | | | | |
| 6 | Le'Veon Bell | RB | Michigan State | 6-1 | 225 | 2/18/1992 | 29 | 8 |
| 27 | Ronald Jones II | RB | USC | 5-11 | 208 | 8/3/1997 | 24 | 4 |
| 21 | Ke'Shawn Vaughn | RB | Vanderbilt | 5-10 | 214 | 5/4/1997 | 24 | 2 |
| | | | | | | | | |
| | | | Wide Receiver (7) | | | | | |
| 81 | Antonio Brown | WR | Central Michigan | 5-10 | 185 | 7/10/1988 | 33 | 11 |
| 1 | Jaelon Darden | WR | North Texas | 5-8 | 174 | 1/14/1999 | 22 | R |
| 13 | Mike Evans | WR | Texas A&M | 6-5 | 231 | 8/21/1993 | 28 | 8 |
| 18 | Tyler Johnson | WR | Minnesota | 6-1 | 206 | 8/25/1998 | 23 | 2 |
| | | | | | | | | |
| 10 | Scotty Miller | WR | Bowling Green | 5-9 | 174 | 7/31/1997 | 24 | 3 |
| 16 | Breshad Perriman | WR | Louisville | 6-2 | 215 | 9/10/1993 | 28 | 7 |
| 17 | Justin Watson | WR | Pennsylvania | 6-3 | 215 | 4/4/1996 | 25 | 4 |
| | | | • | | | | | |
| | | | Quarterback (3) | | - | | | |
| 12 | Tom Brady | QB | Michigan | 6-4 | 225 | 8/3/1977 | 44 | 22 |
| 11 | Blaine Gabbert | QB | Missouri | 6-5 | 235 | 10/15/1989 | 32 | 11 |
| 2 | Kyle Trask | QB | Florida | 6-5 | 236 | 3/6/1998 | 23 | R |
| | | | | | | | | |

2021 TAMPA BAY BUCCANEERS BY EXPERIENCE

| No. | Name | Pos. | Ht. | Wt. | | Age NF | L Exp. College | Hometown | (as of 1/4/21) How Acq. |
|--------------|---|-----------|-------------|------------|-------------------------|----------|--|-------------------------------------|----------------------------|
| 22nd 12 | Year (1) Brady, Tom | QB | 6-4 | 225 | 8/3/1977 | 44 | 22 Michigan | San Mateo, CA | UFA (NE)-'20 |
| 424h \ | fear (1) | | | | | | | | |
| 3 | Succop, Ryan | к | 6-2 | 218 | 9/19/1986 | 35 | 13 South Carolina | Hickory, NC | FA-'20 |
| 12th Y | rear (3) | | | | | | | | |
| 90 | Pierre-Paul, Jason | OLB | 6-5 | 275 | 1/1/1989 | 33 | 12 South Florida | Deerfield Beach, FL | T (NYG)-'18 |
| 96 | McLendon, Steve | NT | 6-3 | 310 | 1/3/1986 | 36 | 12 Troy | Ozark, AL | T(NYJ)-'20 |
| 93 | Suh, Ndamukong | DL | 6-4 | 313 | 1/6/1987 | 34 | 12 Nebraska | Portland, OR | UFA (LAR)-'19 |
| | fear (4) | | | | | | | | |
| 81 | Brown, Antonio | WR | 5-10 | 185 | 7/10/1988 | 33 | 11 Central Michigan | Miami, FL | FA-'20 |
| 11 | Gabbert, Blaine | QB | 6-5 | 235 | 10/15/1989 | 32 | 11 Missouri | Ballwin, MO | FA-'19 |
| 87 5 | Gronkowski, Rob Sherman, Richard | TE CB | 6-6 6-3 | 265 205 | 5/14/1989 3/30/1988 | 32 33 | 11 Arizona 11 Stanford | Woodland Hills, PA Comptoon, CA | T (NE)-'20 FA-'21 |
| 10th Y | fear (0) | | | | | | | | |
| | | | | | | | | | |
| 9th Ye 92 | ear (2) Gholston, William | DL | 6-6 | 281 | 7/31/1991 | 30 | 9 Michigan State | Detroit, MI | D4b-'13 |
| 51 | Minter, Kevin | ILB | 6-0 | 246 | 12/3/1990 | 31 | 9 LSU | McKinney, TX | FA-'18 |
| 8th Ye | ear (6) | | | | | | | | |
| 58 | Barrett, Shaquil | OLB | 6-2 | 250 | 11/17/1992 | 29 | 8 Colorado State | Baltimore, MD | UFA (DEN)-'19 |
| 6 | Bell, Le'Veon | RB | 6-1 | 225 | 2/18/1992 | 29 | 8 Michigan State | Reynoldsburg, OH | FA-'21 |
| 43 | Cockrell, Ross | CB | 6-0 | 191 | 8/6/1991 | 30 | 8 Duke | Hazlet, NJ | FA-'20 |
| 29 | Desir, Pierre | CB | 6-1 | 192 | 9/8/1990 | 31 | 8 Lindenwood | Port-au-Prince, Haiti | FA-'21 |
| 13 66 | Evans, Mike Jensen, Ryan | WR C | 6-5 6-4 | 231 319 | 8/26/1995 5/27/1991 | 26 30 | 8 Texas A&M 8 Colorado State-Pueblo | Galveston, TX Fort Morgan, CO | D1-'14 UFA (BAL)-'18 |
| 7th Ye | - | | | | | | | U | |
| 84 | Brate, Cameron | TE | 6-5 | 235 | 7/3/1991 | 30 | 7 Harvard | Naperville, IL | FA-'15 |
| 74 | Marpet, Ali | G | 6-4 | 307 | 4/17/1993 | 28 | 7 Hobart | Hastings-on-Hudson, NY | D2b-'15 |
| 56 | Nuñez-Roches, Rakeem | DL | 6-2 | 307 | 7/3/1993 | 28 | 7 Southern Miss | Phenix City, AL | FA-'18 |
| 8 | Pinion, Bradley | P | 6-5 | 229 | 6/1/1994 | 27 | 7 Clemson | Concord, NC | UFA (SF)-'19 |
| 76 | Smith, Donovan | т | 6-6 | 338 | 6/23/1993 | 28 | 7 Penn State | Owings Mills, MD | D2a-'15 |
| 72 | Wells, Josh | т | 6-6 | 306 | 2/14/1991 | 30 | 7 James Madison | Mechanicsburg, VA | FA-'19 |
| 6th Ye 26 | ear (1) Adams, Andrew | S | 5-11 | 202 | 8/28/1993 | 28 | 6 Connecticut | Fayetteville, GA | FA-'21 |
| | | 0 | 5-11 | 202 | 0/20/1333 | 20 | 0 Connecticut | Tayettevine, GA | 17-21 |
| | ear (2) | | | 054 | 44404004 | 07 | 5 AL 1 | | D4 147 |
| 80 28 | Howard, O.J. Robinson, Rashard | TE CB | 6-6 6-2 | 251 177 | 11/18/1994 7/23/1995 | 27 26 | 5 Alabama 5 LSU | Prattville, AL Pompano Beach, FL | D1-'17 FA-'21 |
| | | | | | | | | | |
| 4th Ye 65 | cappa, Alex | G | 6-6 | 305 | 1/27/1995 | 26 | 4 Humboldt State | Dublin, CA | D3-'18 |
| 24 | Davis III, Carlton | СВ | 6-1 | 206 | 12/31/1996 | 25 | 4 Auburn | Miami, FL | D2c-'18 |
| 27 | Jones II, Ronald | RB | 5-11 | 208 | 8/3/1997 | 24 | 4 USC | McKinney, TX | D2a-'18 |
| 50 | Vea, Vita | DL | 6-4 | 347 | 2/5/1995 | 26 | 4 Washington | Milpitas, CA | D1-'18 |
| 17 | Watson, Justin | WR | 6-3 | 215 | 4/4/1996 | 25 | 4 Pennsylvania | Bridgeville, PA | D5-'18 |
| 33 | Whitehead, Jordan | S | 5-10 | 198 | 3/18/1997 | 24 | 3 Pittsburgh | Aliquippa, PA | D4-'18 |
| | ear (8) | | | | | | | | |
| 35 | Dean, Jamel | CB | 6-1 | 206 | 10/15/1996 | 25 | 3 Auburn | Cocoa, FL | D3a-'19 |
| 32 | Edwards, Mike | S | 5-10 | 205 | 5/18/1996 | 25 | 3 Kentucky | Cincinnati, OH | D3b-'19 |
| 10 23 | Miller, Scotty Murphy-Bunting, Sean | WR CB | 5-9 6-0 | 174 195 | 7/31/1997 6/19/1997 | 24 24 | 3 Bowling Green 3 Central Michigan | Barrington, IL Macomb, MI | D6-'19 D2-'19 |
| 98 | Nelson, Anthony | OLB | 6-7 | 271 | 3/4/1997 | 24 | 3 Iowa | Urbandale, IA | D2- 19 D4-'19 |
| 79 | O'Connor, Patrick | DL | 6-4 | 270 | 11/1/1993 | 28 | 3 Eastern Michigan | Chicago, IL | FA-'17 |
| 97 | Triner, Zach | LS | 6-3 | 245 | 1/30/1991 | 30 | 3 Assumption | Marshfield, MA | FA-'19 |
| 45 | White, Devin | ILB | 6-0 | 237 | 2/17/1998 | 23 | 2 LSU | Springhill, LA | D1-'19 |
| | 'ear (5) | | | | | | | | |
| 49 | Gill, Cam | OLB | 6-3 | 240 | 12/14/1997 | 24 | 2 Wagner | Douglasville, GA | FA-'20 |
| 18 | Johnson, Tyler | WR | 6-1 | 206 | 8/25/1998 | 23 | 2 Minnesota | Minneapolis, MN | D5-'20 |
| 21 31 | Vaughn, Ke'Shawn Winfield Jr., Antoine | RB S | 5-10 5-9 | 214 203 | 5/4/1997 8/16/1998 | 24 23 | 2 Vanderbilt 2 Minnesota | Nashville, TN The Woodlands, TX | D3-'20 D2-'20 |
| 78 | Wirfs, Tristan | T | 6-5 | 320 | 1/24/1999 | 23 | 2 Iowa | Mount Vernon, IA | D2-20 D1-'20 |
| Rooki | ies/1st Year (8) | | | | | | | | |
| 52 | Britt, K.J. | LB | 6-0 | 235 | 6/4/1999 | 22 | R Auburn | Oxford, AL | D5-'21 |
| 1 | Darden, Jaelon | WR | 5-8 | 174 | 1/14/1999 | 22 | R North Texas | Houston, TX | D4-'21 |
| 30 | Delaney, Dee | CB | 5-11 | 200 | 2/20/1995 | 26 | 1 Miami (FL) | Beaufort, SC | FA-'21 |
| 70 | Hainsey, Robert | OL | 6-4 | 306 | 8/12/1998 | 23 | R Notre Dame | Pittsburgh, PA | D3-'21 |
| 60 | Leverett, Nick | G | 6-4 | 310 | 1/11/1997 | 24 | 1 Rice | Salisbury, NC | FA-'20 |
| 48 | Stuard, Grant | LB | 5-11 | 230 | 10/15/1998 | 23 | R Houston | Conroe, TX | D7b-'21 |
| 2 9 | Trask, Kyle Tryon-Shoyinka, Joe | QB OLB | 6-5 6-5 | 236 259 | 3/6/1998 4/30/1999 | 23 22 | R Florida R Washington | Manvel, TX Renton, WA | D2-'21 D1-'21 |
| э | n yon-onoyinka, joe | ULD | 0-0 | 209 | 4/30/1999 | 22 | ix washington | Renton, WA | 01-21 |

2021 TAMPA BAY BUCCANEERS - HOW THEY WERE BUILT

| | DRAFT | TRADES | WAIVERS | FREE AGENTS |
|------|---|---|---------------------|---|
| 2012 | Lavonte David (2) | | | |
| 2013 | William Gholston (4b) | | | |
| 2014 | Mike Evans (1) | | | |
| 2015 | Donovan Smith (2a) Ali Marpet (2b) | | | Cameron Brate |
| 2016 | | | | |
| 2017 | O.J. Howard (1) Chris Godwin (3a) | | | Patrick O'Connor |
| 2018 | Vita Vea (1) Ronald Jones II (2a) Carlton Davis III (2c) Alex Cappa (3) Jordan Whitehead (4) | Jason Pierre-Paul (NYG) | | Ryan Jensen (BAL) Kevin Minter Rakeem Nuñez-Roches |
| 2019 | Devin White (1) Sean Murphy-Bunting (2) Jamel Dean (3a) Mike Edwards (3b) Anthony Nelson (4) Scotty Miller (6) | | Aaron Stinnie (TEN) | Shaquil Barrett (DEN) Blaine Gabbert Bradley Pinion (SF) Ndamukong Suh (LAR) Zach Triner Josh Wells |
| 2020 | Tristan Wirfs (1) Antoine Winfield Jr. (2) Ke'Shawn Vaughn (3) Tyler Johnson (5) | Rob Gronkowski (NE) Steve McLendon (NYJ) | | Tom Brady (NE) Antonio Brown Ross Cockrell Leonard Fournette (JAC) Cam Gill Nick Leverett Ryan Succop (TEN) |
| 2021 | Joe Tryon-Shoyinka (1) Kyle Trask (2) Robert Hainsey (3) Jaelon Darden (4) K.J. Britt (5) Grant Stuard (7b) | | | Andrew Adams Le'Veon Bell Giovani Bernard Dee Delaney Pierre Desir Rashard Robinson Richard Sherman |

| 6 |
|----|
| ž |
| ш |
| F |
| Ľ |
| Þ |
| S |
| ш |
| Σ |
| ₹ |
| Ģ |
| ≻ |
| ß |
| ш |
| Σ |
| ◄ |
| U |
| Σ |
| R |
| ลี |
| |

| | OTHER | 1 | 1 | I | J. Wells | 1 | J. Wells | 1 | 1 | 1 | 1 | J. Wells | 1 | 1 | 1 | J. Wells | 1 | | OTHER | J. Tryon-Shoyinka | | R. Cockrell | R. Cockrell | I | R. Cockrell | R. Cockrell | I | M. Edwards | I | I | J. Dean | J. Dean | I | 1 | 1 |
|---------|-------|---------------|---------------|---------------|--------------|--------------|--------------|--------------|---------------|--------------|---------------|---------------|---------------|---------------|---------------|---------------|---------------|---------|-------|-------------------|----------------|-------------------|-------------------|----------------|----------------|----------------|----------------|----------------|-------------------|----------------|----------------|-------------------|----------------|-------------------|-------------------|
| | QB | T. Brady | T. Brady | T. Brady | T. Brady | T. Brady | T. Brady | T. Brady | T. Brady | T. Brady | T. Brady | T. Brady | T. Brady | T. Brady | T. Brady | T. Brady | T. Brady | | S | L | J. Whitehead | J. Whitehead | J. Whitehead | J. Whitehead | J. Whitehead | J. Whitehead | J. Whitehead | J. Whitehead | J. Whitehead | J. Whitehead | A. Adams | A. Adams | J. Whitehead | J. Whitehead | J. Whitehead |
| | RB | L. Fournette | R. Jones | L. Fournette | L. Fournette | L. Fournette | L. Fournette | L. Fournette | L. Fournette | L. Fournette | L. Fournette | L. Fournette | L. Fournette | L. Fournette | L. Fournette | R. Jones | R. Jones | | S | A. Winfield | A. Winfield | A. Winfield | A. Winfield | M. Edwards | M. Edwards | A. Winfield | A. Winfield | A. Winfield | A. Winfield | A. Winfield | A. Winfield | A. Winfield | A. Adams | M. Edwards | A. Winfield |
| | Ħ | R. Gronkowski | R. Gronkowski | R. Gronkowski | C. Brate | O. Howard | O. Howard | O. Howard | R. Gronkowski | O. Howard | R. Gronkowski | | CB | S. Murphy-Bunting | J. Dean | J. Dean | R. Sherman | R. Sherman | R. Sherman | D. Delaney | P. Desir | D. Delaney | S. Murphy-Bunting | | | S. Murphy-Bunting | | | P. Desir |
| | WR | C. Godwin | C. Godwin | C. Godwin | C. Godwin | C. Godwin | C. Godwin | C. Godwin | C. Godwin | C. Godwin | C. Godwin | C. Godwin | C. Godwin | C. Godwin | C. Godwin | C. Grayson | C. Grayson | | CB | C. Davis III | C. Davis III | C. Davis III | C. Davis III | J. Dean | J. Dean | C. Davis III | C. Davis III | C. Davis III | C. Davis III | C. Davis III |
| OFFENSE | TE/WR | A. Brown | O. Howard | O. Howard | ł | A. Brown | 1 | T. Johnson | C. Brate | C. Brate | O. Howard | 1 | O. Howard | T. Johnson | T. Johnson | 1 | O. Howard | DEFENSE | OLB | S. Barrett | S. Barrett | S. Barrett | S. Barrett | S. Barrett | S. Barrett | S. Barrett | S. Barrett | S. Barrett | S. Barrett | S. Barrett | S. Barrett | S. Barrett | S. Barrett | S. Barrett | A. Nelson |
| OFF | RT | T. Wirfs | T. Wirfs | T. Wirfs | T. Wirfs | T. Wirfs | T. Wirfs | T. Wirfs | T. Wirfs | T. Wirfs | T. Wirfs | T. Wirfs | T. Wirfs | T. Wirfs | T. Wirfs | T. Wirfs | T. Wirfs | DEF | ILB | D. White | D. White | D. White | D. White | D. White | D. White | D. White | D. White | D. White | D. White | D. White | D. White | D. White | D. White | D. White | D. White |
| | RG | A. Cappa | A. Cappa | \sim | \sim | A. Cappa | \sim | \sim | | A. Cappa | A. Cappa | \sim | A. Cappa | \sim | \sim | \sim | A. Cappa | | ILB | L. David | L. David | L. David | L. David | L. David | K. Minter | K. Minter | L. David | L. David | L. David | L. David | L. David | L. David | L. David | K. Minter | K. Minter |
| | U | R. Jensen | R. Jensen | R. Jensen | R. Jensen | R. Jensen | R. Jensen | R. Jensen | R. Jensen | R. Jensen | R. Jensen | R. Jensen | R. Jensen | R. Jensen | R. Jensen | R. Jensen | R. Jensen | | OLB | J. Pierre-Paul | J. Pierre-Paul | J. Tryon-Shoyinka | J. Tryon-Shoyinka | J. Pierre-Paul | J. Pierre-Paul | J. Pierre-Paul | J. Pierre-Paul | J. Pierre-Paul | J. Tryon-Shoyinka | J. Tryon-Shoyinka |
| | ГG | A. Marpet | A. Marpet | A. Marpet | A. Marpet | A. Marpet | A. Marpet | A. Marpet | A. Marpet | A. Marpet | A. Marpet | A. Stinnie | A. Marpet | | DL | W. Gholston | W. Gholston | I | I | W. Gholston | I | I | W. Gholston | I | W. Gholston | W. Gholston | I | I | W. Gholston | W. Gholston | W. Gholston |
| | 5 | D. Smith | D. Smith | D. Smith | | D. Smith | | D. Smith | D. Smith | D. Smith | D. Smith | | D. Smith | | D. Smith | D. Smith | D. Smith | | NT | V. Vea | V. Vea | V. Vea | V. Vea | V. Vea | V. Vea | V. Vea | V. Vea | V. Vea | R. Nunez-Roches | V. Vea | V. Vea | V. Vea | V. Vea | V. Vea | V. Vea |
| | WR | M. Evans | M. Evans | M. Evans | | M. Evans | M. Evans | M. Evans | M. Evans | M. Evans | M. Evans | M. Evans | M. Evans | M. Evans | M. Evans | A. Brown | M. Evans | | DL | N. Suh | N. Suh | N. Suh | N. Suh | N. Suh | N. Suh | N. Suh | N. Suh | N. Suh | N. Suh | N. Suh | N. Suh | | N. Suh | N. Suh | N. Suh |
| | ОРР | DAL | ATL | @LAR | @NE | MIA | @PHI | CHI | ON@ | @WAS | NYG | @IND | @ATL | BUF | NO | @CAR | CYN@ | CAR | ОРР | DAL | ATL | @LAR | @NE | MIA | @PHI | CHI | ON@ | @WAS | NΥG | @IND | @ATL | BUF | NO | @CAR | @NYJ CAR |

| | | | | | (N | 2021 PL | AYTIM | E PER(| AYTIME PERCENTAGES |)ES - 0 | - OFFENSE | Ň | | | | | | |
|-------------------|-------|-------|-------------|-------|-------|---------|-------|--------|---------------------------|---------|--------------|-------------|-------|-------|--------|--------------|-----------|------|
| OFFENSE | DAL | ATL | @LAR | @NE | MIA | @PHI | СНІ | ON® | @WAS | NYG | GNI ® | @ATL | BUF | NO | @CAR | rxn @ | CAR PLAYS | РСТ |
| TOTAL PLAYS | 65 | 63 | 73 | 78 | 74 | 75 | 73 | 61 | 48 | 78 | 67 | 70 | 83 | 74 | 67 | 74 | 1,123 | |
| QUARTERBACKS | | | | | | | | | | | | | | | | | | |
| Brady | 65 | 60 | 73 | 78 | 62 | 75 | 65 | 61 | 48 | 69 | 67 | 70 | 83 | 74 | 64 | 74 | 1,088 | 97% |
| Gabbert | DNP | 3 | DNP | DNP | 12 | DNP | 8 | DNP | DNP | 6 | DNP | DNP | DNP | DNP | 3 | DNP | 35 | 10% |
| RUNNING BACKS | | | | | | | | | | | | | | | | | | |
| Fournette | 42 | 31 | 26 | 64 | 46 | 47 | 39 | 37 | | 46 | 54 | 61 | 99 | 33 | R | R | 623 | 63% |
| Bell | w/BAL | w/BAL | w/BAL | w/BAL | w/BAL | w/BAL | w/BAL | w/BAL | W/B | N/A | N/A | N/A | N/A | N/A | 3 | 26 | 29 | 21% |
| Jones II | 9 | 26 | 12 | 13 | 10 | 14 | 14 | 6 | | 15 | 12 | 2 | 80 | 22 | 35 | 20 | 219 | 20% |
| Bernard | 17 | 9 | 33 | ٩ | 17 | 12 | 11 | 13 | | 8 | - | 7 | 7 | R | R | R | 146 | 18% |
| Vaughn | IA | ١A | 0 | 0 | ΙA | 0 | 8 | ١A | 0 | 6 | IA | 0 | 0 | 19 | 24 | 24 | 84 | 7% |
| Barner | N/A | N/A | N/A | N/A | N/A | N/A | N/A | N/A | | N/A | N/A | N/A | N/A | N/A | 0 | 0 | 0 | %0 |
| TIGHT ENDS | | | | | | | | | | | | | | | | | | |
| Gronkowski | 57 | 51 | 45 | IA | IA | IA | ΙA | 9 | IA | 46 | 55 | 58 | 73 | 63 | 60 | 70 | 584 | 77% |
| Brate | 18 | 21 | 33 | 50 | 28 | 44 | 40 | 37 | 30 | 35 | 17 | 13 | 21 | 20 | 31 | 21 | 459 | 41% |
| Howard | 9 | 11 | 14 | 51 | 44 | 49 | 37 | 28 | 28 | 20 | 6 | 9 | 5 | 10 | 24 | 14 | 356 | 32% |
| McElroy | PS | PS | PS | 4 | 12 | PS | PS | PS | PS | PS | PS | PS | PS | PS | PS | PS | 16 | 11% |
| Yelder | PS | PS | 0 | PS | PS | 3 | 11 | PS | N/A | N/A | N/A | N/A | N/A | N/A | N/A | N/A | 14 | 6% |
| Fells | w/DET | w/DET | w/DET | w/DET | w/DET | w/DET | w/DET | N/A | 1 | PS | PS | PS | PS | PS | PS | PS | 1 | 2% |
| WIDE RECEIVERS | | | | | | | | | | | | | | | | | | |
| Godwin | 64 | 56 | 70 | 73 | 51 | 68 | 61 | 59 | | 62 | 65 | 64 | 78 | 16 | IR | IR | 833 | 85% |
| Evans | 61 | 46 | 61 | 69 | 58 | 70 | 56 | 58 | 48 | 64 | 99 | 65 | 77 | 17 | Ρ | 56 | 872 | 83% |
| Brown | 42 | 28 | C-19 | 40 | 42 | 37 | Ρ | A | | A | A | R/S | R/S | R/S | 53 | 26 | 268 | 54% |
| Johnson | 3 | 17 | 34 | 17 | 38 | 12 | 49 | 39 | | 57 | 48 | 6 | 49 | 70 | 36 | 49 | 560 | 50% |
| Grayson | PS | PS | PS | PS | PS | PS | 13 | 8 | | PS | PS | PS | PS | PS | 53 | 47 | 121 | 44% |
| S. Miller | 8 | 12 | 32 | R | R | R | R | R | | R | 4 | 4 | IA | 58 | 3 | 0 | 121 | 22% |
| Perriman | w/CHI | w/CHI | w/CHI | w/CHI | w/CHI | w/CHI | w/CHI | w/CHI | | 18 | PS | 59 | 26 | C-19 | C-19 | 11 | 116 | 18% |
| Darden | IA | Ρ | 3 | IA | IA | IA | 13 | 6 | | | 0 | IA | 3 | 41 | C-19 | C-19 | 81 | 15% |
| Mickens | 0 | 0 | A | с, | 13 | с | PS | R | | | w/JAC | w/JAC | w/JAC | w/JAC | w/JAC | w/JAC | 19 | 5% |
| Watson | R/PUP | R/PUP | R/PUP | R/PUP | R/PUP | R/PUP | R/PUP | R/PUP | R/PUP | | R/PUP | R/PUP | R/PUP | R/PUP | 0 | Ч | 0 | %0 |
| OFFENSIVE LINE | | | | | | | | | | | | | | | | | | |
| Cappa | 65 | 63 | 73 | 78 | 74 | 75 | 73 | 61 | 48 | 78 | 67 | 70 | 83 | 74 | 67 | 74 | 1,123 | 100% |
| Wirfs | 65 | 63 | 73 | 78 | 74 | 75 | 73 | 61 | 48 | 78 | 67 | 20 | 83 | 74 | 67 | 74 | 1,123 | 100% |
| Jensen | 65 | 63 | 73 | 78 | 62 | 75 | 73 | 61 | 48 | 69 | 67 | 20 | 83 | 74 | 64 | 74 | 1,099 | 98% |
| Smith | 65 | 63 | 73 | 78 | 62 | 75 | 70 | 60 | 48 | 69 | 67 | 70 | 83 | 74 | 64 | 74 | 1,095 | 98% |
| Marpet | 65 | 63 | 73 | 78 | 62 | 75 | 70 | 61 | 48 | 25 | A | 70 | 83 | 74 | 64 | 74 | 985 | 93% |
| Leverett | IA | ١A | IA | IA | ΡI | IA | IA | ΙA | IA | IA | 57 | DNP | DNP | DNP | 3 | DNP | 60 | 45% |
| Stinnie | DNP | DNP | DNP | DNP | 12 | DNP | 7 | - | DNP | 53 | 10 | R | R | R | R | R | 83 | 24% |
| Wells | 0 | 8 | 2 | 9 | 23 | 16 | 12 | 2 | 2 | 11 | 4 | 2 | 2 | 1 | 16 | 9 | 113 | 10% |
| Hainsey | DNP | DNP | DNP | DNP | 12 | DNP | DNP | DNP | DNP | 0 | 0 | 0 | 0 | 0 | e C | 0 | 24 | 4% |
| Vea | ~ | 2 | 0 | 0 | 0 | 0 | 0 | 0 | 0 | 0 | 0 | 0 | 0 | 0 | 0 | 0 | с С | %0 |
| | | | | | | | | | | | | | | | | | | |

KEY DNP= Did Not Play A= Inactive R= Injured Reserve IR/DR= Injured Reserve/Designated to Return NA= Not With Team PS= Practice Squad PUP= Reserve/Physically Unable to Perform R/S= Reserve/Suspended List W/__=With Other Team

| | | | | | 2021 | PLAYTIME PERCENTAGES - DEFENSE | IME PI | ERCEN | TAGES | - DEFI | ENSE | | | | | | | | |
|-----------------|-----|-----|-------------|------------|------|--------------------------------|--------|-------|--------|--------|------|-------------|-----|-----|------|------------|-----------|--------|-----|
| DEFENSE | DAL | ATL | @LAR | ©NE | MIA | IHd ® | CHI | © NO | @WAS I | 0 DYG | | @ATL | BUF | ON | 0CAR | LYN | CAR PLAYS | | РСТ |
| TOTAL PLAYS | 84 | 72 | 65 | 59 | 54 | 52 | 58 | 76 | 73 | 58 | 69 | 71 | 78 | 61 | 70 | 61 | 1,061 | 61 | 1 |
| DEFENSIVE LINE | | | | | | | | | | | | | | | | | | | |
| Suh | 53 | 41 | 34 | 43 | 34 | 34 | 33 | 59 | 57 | 30 | 43 | 46 | 52 | 43 | 42 | 42 | 9 | | 5% |
| Vea | 54 | 42 | 33 | 41 | 30 | 27 | 32 | 61 | 39 | A | 30 | 34 | 38 | 40 | 37 | 39 | 5 | | 8% |
| Gholston | 32 | 36 | 24 | 28 | 20 | 17 | 34 | 42 | 30 | 21 | 33 | 33 | 18 | 40 | 34 | 26 | 4 | | 4% |
| Nunez-Roches | 28 | 31 | 32 | 17 | 19 | 12 | 34 | 22 | 36 | 30 | 23 | 35 | 24 | 21 | C-19 | 22 | ¢ | | %6 |
| McLendon | 27 | 20 | 15 | 13 | 15 | 10 | Ч | A | ١A | 28 | 22 | AI | ١A | 18 | 33 | 14 | 2 | 215 3 | %0 |
| Potoa'e | PS | PS | Sd | PS | PS | PS | PS | PS | PS | PS | PS | PS | PS | PS | 6 | PS | | | 3% |
| O'Connor | 0 | 0 | 0 | L. | Ρ | 0 | 11 | 9 | Ł | 2 | ÷ | 15 | 8 | 0 | Я | Я | | | 5% |
| LINEBACKERS | | | | | | | | | | | | | | | | | | | |
| David | 84 | 72 | 65 | 59 | 28 | ΡI | ١A | 76 | 73 | 58 | 69 | 69 | 78 | 56 | Щ | Щ | 2 | | %9 |
| White | 84 | 72 | 65 | 59 | 54 | 52 | 58 | 76 | 73 | 58 | 35 | 71 | 78 | 61 | 57 | 61 | 1,0 | ,014 9 | %9 |
| Barrett | 71 | 52 | 58 | 53 | 43 | 37 | 40 | 99 | 55 | 42 | 55 | 54 | 66 | 43 | 32 | Ч | 2 | | .1% |
| Pierre-Paul | 17 | 61 | ΡI | ١A | 41 | 41 | 39 | 68 | 58 | 44 | 45 | 37 | 54 | 36 | ΡI | Ч | 9 | | .5% |
| Tryon-Shoyinka | 21 | 19 | 51 | 50 | 17 | 19 | 37 | 8 | 19 | 29 | 34 | 28 | 32 | 26 | 52 | 53 | 4 | | .7% |
| Nelson | 7 | 14 | 21 | 15 | 11 | 12 | 23 | 10 | 17 | 15 | 14 | 21 | 14 | 17 | 35 | 58 | 3 | | %6 |
| Minter | 0 | 0 | C-19 | 1 | 26 | 46 | 53 | ٢ | 0 | - | 34 | 4 | 0 | 5 | 49 | 57 | 2 | | 8% |
| Gill | R | R | IR | IR | 0 | 0 | 0 | 0 | 1 | 9 | 3 | 7 | 3 | 3 | 28 | 15 | | | 8% |
| Britt | 0 | 0 | 0 | 0 | 0 | 0 | 8 | 0 | 0 | 0 | 0 | 0 | 0 | 0 | 13 | 0 | | | 2% |
| Stuard | 0 | 0 | 0 | 0 | 0 | 0 | 8 | 0 | 0 | 0 | 0 | 0 | 0 | 0 | 13 | 0 | | | 2% |
| DEFENSIVE BACKS | | | | | | | | | | | | | | | | | | | |
| Winfield Jr. | 84 | 72 | 65 | 46 | ٩ | ΡI | 58 | 75 | 73 | 57 | 69 | 71 | 78 | Ρ | Ч | 61 | 8 | | 8% |
| Davis III | 84 | 70 | 65 | 32 | R | R | IR | IR | R | Я | Я | 70 | 73 | 61 | 57 | 59 | 5 | | 12% |
| Whitehead | Ρ | 57 | 42 | 48 | 49 | 52 | 56 | 65 | 69 | 58 | 68 | IA | IA | 61 | 57 | 61 | 7 | | %0 |
| Murphy-Bunting | 16 | R | IR | IR | R | R | IR | IR | IR | 57 | 68 | 49 | 78 | 61 | 56 | 6 | 3 | | 1% |
| Dean | 76 | 99 | 12 | IA | 54 | 52 | 51 | 76 | 73 | 58 | 5 | 36 | 17 | IA | 43 | 32 | 9 | | %6 |
| Edwards | 69 | 39 | 23 | 24 | 53 | 52 | 8 | 10 | 47 | 41 | 37 | R/S | R/S | R/S | 70 | 39 | 5 | | %0 |
| Cockrell | 46 | 27 | 57 | 35 | 46 | 51 | 52 | 40 | 6 | 3 | 4 | 19 | 66 | 0 | 13 | 1 | 4 | | 4% |
| Sherman | N/A | N/A | N/A | 58 | 53 | 9 | IA | DNP | DNP | Щ | Я | R | 20 | Ρ | 3 | A | + | | -5% |
| Desir | N/A | PS | PS | 26 | 0 | 9 | 22 | 75 | 29 | 0 | 63 | 24 | IA | 22 | A | 22 | 2 | | .2% |
| Adams | 11 | 0 | 0 | 0 | - | 0 | 8 | 0 | ١A | A | A | 58 | 61 | 57 | 13 | 0 | 2 | | 4% |
| Delaney | 0 | - | 53 | 0 | 0 | 46 | 47 | Ρ | 44 | 0 | 4 | 0 | 0 | 0 | 13 | A | 2 | 208 2 | 23% |
| Robinson | N/A | N/A | 0 | 0 | 0 | PS | 14 | 0 | R | ₽ | R | R | R | R | 11 | 0 | | | 6% |
| | | | | | | | | | | | | | | | | | | | |

N/A= Not With Team PS= Practice Squad PUP= Reserve/Physically Unable to Perform RVS= Reserve/Suspended List R/CE=Reserve/Commisioner's Exempt List W/__eWth Other Team

TAMPA BAY BUCCANEERS' 2021 PERSONNEL LOG (By Date)

February 10 – Signed OLB Quinton Bell, WR Cyril Grayson, S Javon Hagan, WR Travis Jonsen, G Nick Leverett, TE Codey McElroy, DB Herb Miller, G John Molchon, WR Josh Pearson, DL Benning Potoa'e and DT Kobe Smith to futures contracts.

February 12 – Signed RB C.J. Prosise, DL Sam Renner and C Donell Stanley.

March 9 – Placed franchise tag on WR Chris Godwin. Signed TE Tanner Hudson, DL Jeremiah Ledbetter, DL Pat O'Connor and LS Zach Triner to exclusive rights contracts.

March 12 - Re-signed Lavonte David. Signed QB Tom Brady to contract extension.

March 17 - Re-signed OLB Shaquil Barrett and G Aaron Stinnie.

March 20 – Re-signed LB Kevin Minter and DL Rakeem Nuñez-Roches.

March 22 – Re-signed TE Rob Gronkowski.

March 25 – Signed T Donovan Smith to contract extension. Re-signed K Ryan Succop.

March 30 - Re-signed T Josh Wells.

March 31 - Re-signed RB Leonard Fournette.

April 5 – Re-signed DL Ndamukong Suh.

April 13 – Re-signed CB Ross Cockrell.

April 14 – Signed RB Giovani Bernard and NT Steve McLendon.

April 20 - Re-signed QB Ryan Griffin.

April 26 - Exercised fifth-year option on DT Vita Vea.

May 5 – Signed S Raven Greene and LB Joseph Jones. Hired Thaddeus Lewis as assistant wide receivers coach and A.Q. Shipley as offensive assistant.

May 6 – Signed CB Nate Brooks. Awarded OLB Ladarius Hamilton off waivers from the Dallas Cowboys.

May 10 – Re-signed QB Blaine Gabbert.

May 13 – Signed LB K.J. Britt, LB Grant Stuard and CB Chris Wilcox. Signed T Calvin Ashley, K Jose Borregales, S Augie Contressa, G Sadarius Hutcherson, CB Cameron Kinley, OLB Elijah Ponder, WR T.J. Simmons Jr. and S Lawrence White IV as college free agents.

May 17 – Signed TE Jerell Adams, CB Antonio Hamilton, RB Troymaine Pope and S Curtis Riley.

May 19 - Signed WR Jaelon Darden.

May 25 – Re-signed WR Antonio Brown. Signed CB Dee Delaney.

May 28 – Promoted **Sean Conley** from scouting assistant to pro scout. Promoted **Mike Greenberg** from director to vice president of football administration. Promoted **Duke Preston** from director to vice president of player engagement. Promoted **Shane Scannell** and **Alex Smith** from pro scouts to assistant directors of pro scouting. Promoted **John Spytek** from director to vice president of player personnel. Promoted **John Van Dam** from offensive quality control coach to assistant wide receivers coach.

June 8 – Signed QB Kyle Trask.

June 22 – Signed OLB Joe Tryon.

July 21 – Signed OL Robert Hainsey.

July 22 – Placed WR John Franklin III and Chris Wilcox on the Active/PUP list. Waived (injured) S Curtis Riley.

July 23 – Placed S Jordan Whitehead on the Reserve/COVID-19 list.

July 24 – Placed TE Cameron Brate and WR Justin Watson on the Active/PUP list. Signed TE De'Quan Hampton.

July 25 – Signed S Chris Cooper.

July 29 – Waived T Calvin Ashley (left team). Signed T Chidi Okeke.

July 30 – Activated S Jordan Whitehead from the Reserve/COVID-19 list. Waived S Augie Contressa.

August 2 – Removed CB Chris Wilcox from the PUP list.

August 9 - Removed TE Cameron Brate from the PUP list.

August 12 – Signed OL Earl Watford. Waived (injured) DL Sam Renner.

August 15 – Waived TE De'Quan Hampton, CB Cameron Kinley and WR Josh Pearson.

August 17 – Signed OL Jake Benzinger. Placed G Sadarius Hutcherson on Injured Reserve. Waived John Franklin III (failed physical) and Donell Stanley (waived/injured).

August 18 – Awarded T **Brandon Walton** off waivers from the Pittsburgh Steelers. Waived (injured) S **Raven Greene**.

August 22 – Waived OLB Quinton Bell, CB Nate Brooks, WR T.J. Simmons Jr. and S Lawrence White IV. Waived (injured) RB Troymaine Pope.

August 23 – Signed T Jonathan Hubbard.

August 24 – Placed K Ryan Succop on the Reserve/COVID-19 list. Waived (injured) T Chidi Okeke.

August 27 – Placed OL Nick Leverett and OL Earl Watford on the Reserve/COVID-19 list.

August 28 – Placed DL Ndamukong Suh on the Reserve/COVID-19 list.

August 31 – Placed WR Justin Watson on the Reserve/Physically Unable to Play list. Released TE Jerell Adams, QB Ryan Griffin, CB Antonio Hamilton, LB Joe Jones, DL Jeremiah Ledbetter, WR Jaydon Mickens and RB C.J. Prosise. Waived T Jake Benzinger, WR Cyril Grayson, S Javon Hagan, OLB Ladarius Hamilton, G Jonathan Hubbard, TE Tanner Hudson, WR Travis Jonsen, CB Herb Miller, TE Codey McElroy, OLB Elijah Ponder, DL Benning Potoa'e, DL Kobe Smith, T Brandon Walton and CB Chris Wilcox. Waived (injured) T Brad Seaton.

September 1 – Signed WR Cyril Grayson, QB Ryan Griffin, G Jonathan Hubbard, WR Travis Jonsen, TE Codey McElroy, CB Herb Miller, DL Benning Potoa'e, DL Kobe Smith, T Brandon Walton and TE Deon Yelder.

September 2 – Activated K Ryan Succop from the Reserve/COVID-19 list. Placed G John Molchon on Injured Reserve. Signed S Andrew Adams, OLB Ladarius Hamilton, WR Jaydon Mickens, RB Darwin Thompson and S Troy Warner to the practice squad.

September 3 – Activated G **Nick Leverett** from the Reserve/COVID-19 list. Placed OLB **Cam Gill** on Injured Reserve.

September 5 – Activated G **Earl Watford** from the Reserve/COVID-19 list and subsequently placed **Watford** on Injured Reserve.

September 6 – Activated DL **Ndamukong Suh** from the Reserve/COVID-19 list. Waived K **Jose Borregales**.

September 8 – Signed K Jose Borregales to the practice squad.

September 10 – Waived S Chris Cooper.

September 11 – Promoted WR Jaydon Mickens to the active roster.

September 13 – Promoted S Andrew Adams to the active roster. Signed LS Carson Tinker. Placed CB Sean Murphy-Bunting and LS Zach Triner on Injured Reserve. Signed S Chris Cooper and CB Pierre Desir to the practice squad.

September 20 – Placed LB **Kevin Minter** and practice squad WR **Travis Jonsen** on the Reserve/COVID-19 list. Signed OLB **Elijah Ponder** to the practice squad. Released CB **Herb Miller** from the practice squad.

September 21 – Signed WR John Hurst and CB Rashard Robinson to the practice squad.

September 22 – Placed WR Antonio Brown on the Reserve/COVID-19 list.

September 27 – Activated LB Kevin Minter from the Reserve/COVID-19 list.

September 29 – Signed CB Richard Sherman. Placed WR Scotty Miller on Injured Reserve.

September 30 – Activated WR **Antonio Brown** and practice squad WR **Travis Jonsen** from the Reserve/COVID-19 list. Released G **Jonathan Hubbard**.

October 2 – Signed CB **Pierre Desir** from the practice squad to the active roster. Waived DL **Khalil Davis**.

October 6 – Signed DL Willington Previlon to the practice squad.

October 7 – Placed CB Carlton Davis III on the Reserve/Injured list.

October 9 - Activated OLB Cam Gill from the Reserve/Injured list.

October 18 – Activated G John Molchon from the Reserve/Injured list. Released WR Jaydon Mickens. Signed CB Blidi Wreh-Wilson to the practice squad. Released OLB Elijah Ponder from the practice squad.

October 19 – Signed CB **Rashad Robinson** from the practice squad to the active roster. Waived G **John Molchon**. Signed WR **Jaydon Mickens** to the practice squad.

October 20 – Signed G **John Molchon** to the practice squad. Released WR **Travis Jonsen** from the practice squad.

November 10 – Signed TE **Darren Fells** and WR **Breshad Perriman** to the practice squad. Released WR **John Hurst** and TE **Deon Yelder** from the practice squad.

November 12 – Placed CB Rashard Robinson on Injured Reserve.

November 17 - Placed CB Richard Sherman on Injured Reserve.

November 22 – Activated CB Sean Murphy-Bunting and LS Zach Triner from Injured Reserve.

November 23 – Activated WR Scotty Miller from Injured Reserve. Waived LS Carson Tinker.

November 24 – Signed WR **John Hurst** to the practice squad after WR **Jaydon Mickens** was signed off of the Tampa Bay practice squad by the Jacksonville Jaguars.

December 1 – Placed G Aaron Stinnie on Injured Reserve.

December 3 – Activated CB **Carlton Davis III** from Injured Reserve. Signed WR **Breshad Perriman** to the active roster.

December 6 - Placed LS Zach Triner on the Reserve/COVID-19 list.

December 7 - Signed LS Garrison Sanborn to practice squad.

December 10 – Activated LS **Zach Triner** from the Reserve/COVID-19 list. Activated CB **Richard Sherman** from Injured Reserve.

December 13 – Released LS Garrison Sanborn from the practice squad.

December 14 – Placed RB **Giovani Bernard** on Injured Reserve. Signed P **Sterling Hofrichter** to the practice squad. Released WR **John Hurst** from the practice squad.

December 15 – Signed RB Kenjon Barner to the team's practice squad.

December 18 - Placed WR Breshad Perriman on the Reserve/COVID-19 list.

December 21 – Placed WR Chris Godwin and DL Pat O'Connor on Injured Reserve.

December 22 - Signed RB Le'Veon Bell.

December 23 – Placed LB **Lavonte David** and RB **Leonard Fournette** on Injured Reserve. Placed WR **Jaelon Darden** and DL **Rakeem Nunez-Roches** on the Reserve/COVID-19 list.

December 24 – Activated CB **Rashard Robinson** from Injured Reserve. Activated WR **Justin Watson** from the Reserve/PUP list.

December 27 – Activated WR **Breshad Perriman** from the Reserve/COVID-19 list. Placed WR **Mike Evans** on the Reserve/COVID-19 list.

December 28 – Placed CB **Jamel Dean** and CB **Sean Murphy-Bunting** on the Reserve/COVID-19 list. Signed OLB **Elijah Ponder** to the practice squad. Released S **Chris Cooper** from the practice squad.

December 30 – Activated DL Rakeem Nunez-Roches from the Reserve/COVID-19 list.

December 31 – Activated WR **Mike Evans** from the Reserve/COVID-19 list. Placed P Bradley **Pinion** on the Reserve/COVID-19 list.

January 1 – Activated CB Jamel Dean and CB Sean Murphy-Bunting from the Reserve/COVID-19 list.

TAMPA BAY BUCCANEERS' 2021 PERSONNEL LOG

(By Player and Coach)

Adams, Andrew.....S Signed to practice squad Sept. 2 Sept. 13 Signed to active roster Adams, Jerell..... TE Signed contract May 17 Released Aug. 31 Ashley, Calvin T Signed contract May 13 July 29 Waived (left team) Barner, Kenjon RB Signed to practice squad Dec. 15 Barrett, Shaquil OLB March 17 **Re-signed** Bell, Le'Veon RB Dec. 22 Signed contract Bell, Quinton...... OLB Signed to futures contract Feb. 10 Waived Aug. 22 Benzinger, Jake..... OL Signed contract Aug. 17 Aug. 31 Waived Bernard, Giovani RB April 14 Signed contract Placed on Injured Reserve Dec. 14 Borregales, Jose K May 13 Signed contract Sept. 6 Waived Signed to practice squad Sept. 8 Brady, Tom QB Signed to contract extension March 12 Brate, Cameron TE Placed on Active/PUP list July 24 Aug. 9 Removed from PUP list Britt, K.J. LB May 13 Signed contract Brooks, Nate..... CB May 6 Signed contract Aug. 22 Waived Brown, Antonio WR May 25 Re-signed Placed on Reserve/COVID-19 list Sept. 22 Sept. 30 Activated from Reserve/COVID-19 list Cockrell, Ross..... CB **Re-signed** April 13 Conley, Sean Personnel Promoted to Pro Scout May 28 Contressa, Augie S Signed contract May 13 Waived July 30 Cooper, Chris S July 25 Signed contract Sept. 10 Waived Signed to practice squad Sept. 13 Dec. 28 Released from practice squad Darden, Jaelon WR Signed contract May 19 Placed on the Reserve/COVID-19 list Dec. 23

| David, Lavonte | LB |
|----------------------------|---|
| March 12 | Re-signed |
| Dec. 23 | Placed on Injured Reserve |
| Davis III, Carlton | СВ |
| Oct. 7 | Placed on Injured Reserve |
| Dec. 3 | Placed on Injured Reserve Activated from Injured Reserve |
| Davis, Khalil | DL |
| Oct. 2 Dean, Jamel | Waived |
| | |
| Dec. 28 | Placed on the Reserve/COVID-19 list |
| Jan. 1 | Activated from the Reserve/COVID-19 list |
| Delaney, Dee | CB |
| May 25 | Signed contract |
| Desir, Pierre | Circulto arrestice enved |
| Sept. 13 | Signed to practice squad |
| Evans Miko | Signed to practice squad Signed to active roster WR |
| | Diaced on the Reserve/COV/ID-10 list |
| Dec. 27 | Placed on the Reserve/COVID-19 list Activated from the Reserve/COVID-19 list |
| Fells, Darren | TF |
| | Signed to practice squad |
| Fournette, Leonard | |
| March 31 | Re-signed |
| Dec. 23 | Re-signed Placed on Injured Reserve |
| Franklin III, John | WR |
| July 22 | Placed on Active/PUP list Waived (failed physical) |
| Aug. 17 | Waived (failed physical) |
| Gabbert, Blaine | |
| May 10 | Re-signed |
| Gill, Cam | |
| Sept. 3 | Placed on Injured Reserve |
| OCI. 9 Codwin Chris | Placed on Injured Reserve Activated from Injured Reserve |
| Marah 0 | Civen frenchise tog |
| March 18 | Signed franchise tag |
| Dec 21 | Placed on Injured Reserve |
| Gravson Cyril | Signed franchise tag Placed on Injured Reserve |
| Feb 10 | Signed to futures contract |
| Aug. 31 | Waived |
| Sept. 1 | Signed to practice squad |
| Greenberg, Mike | Signed to practice squad Personnel |
| May 28 | Promoted to Vice President of Football Administration |
| Greene, Raven | |
| May 5 | Signed contract |
| Aug. 18 | Waived (injured) |
| Griffin, Ryan | |
| April 20 | Re-signed |
| Aug. 31 | Released |
| Sept. 1 Gronkowski, Rob | Signed to practice squad |
| | Re-signed |
| Hagan, Javon | |
| | Signed to futures contract |
| | Waived |
| Hainsey, Robert | |
| | Signed contract |
| Hamilton, Antonio | |
| May 17 | Signed contract |
| Aug. 31 | Released |
| | |

Hamilton, Ladarius...... OLB Awarded off waivers from Dallas May 6 Aug. 31 Waived Sept. 2 Signed to practice squad Hampton, De'Quan..... TE Signed contract July 24 Waived Aug. 15 Hofrichter, Sterling P Signed to practice squad Dec. 14 Hubbard, Jonathan T Signed contract Aug. 23 Aug. 31 Waived Sept. 1 Signed to practice squad Released Sept. 30 Hudson, Tanner..... TE March 9 Signed exclusive rights contract Aug. 31 Waived Hurst, John WR Signed to practice squad Sept. 21 Nov. 10 Released Nov. 24 Signed to practice squad Released from practice squad Dec. 14 Hutcherson, Sadarius G Signed contract May 13 Placed on Injured Reserve Aug. 17 Jones, Joseph LB Signed contract May 5 Released Aug. 31 Jonsen, Travis..... WR Feb. 10 Signed to futures contract Aug. 31 Waived Signed to practice squad Sept. 1 Sept. 20 Placed on Reserve/COVID-19 list Activated from Reserve/COVID-19 list to practice squad Sept. 30 Released from practice squad Oct. 20 Kinley, Cameron..... CB May 13 Signed contract Aug. 15 Waived Ledbetter, Jeremiah DL Signed exclusive rights contract March 9 Aug. 31 Released Leverett, Nick G Signed to futures contract Feb. 10 Placed on the Reserve/COVID-19 list Aug. 27 Activated from the Reserve/COVID-19 list Sept. 3 Lewis, Thaddeus Coach Named Assistant Wide Receivers Coach May 5 McElroy, Codey TE Signed to futures contract Feb. 10 Aug. 31 Waived Sept. 1 Signed to practice squad McLendon, Steve NT April 14 **Re-signed** Mickens, Jaydon WR Aug. 31 Released Signed to practice squad Sept. 2 Signed to active roster Sept. 11 Oct. 18 Released Signed to practice squad Oct. 19 Nov. 24 Signed by the Jacksonville Jaguars

Miller, Herb DB Signed to futures contract Feb. 10 Waived Aug. 31 Sept. 1 Signed to practice squad Sept. 20 Released from practice squad Miller, Scotty..... WR Placed on Injured Reserve Sept. 29 Nov. 23 Activated from Injured Reserve Minter, Kevin LB March 20 **Re-signed** Placed on Reserve/COVID-19 list Sept. 20 Sept. 27 Activated from Reserve/COVID-19 list Molchon, John..... G Signed to futures contract Feb. 10 Placed on Injured Reserve Sept. 1 Oct. 18 Activated from Injured Reserve Oct. 19 Waived Oct. 20 Signed to practice squad Murphy-Bunting, Sean...... CB Placed on Injured Reserve Sept. 13 Nov. 22 Activated from Injured Reserve Placed on the Reserve/COVID-19 list Dec. 28 Activated from the Reserve/COVID-19 list Jan. 1 Nuñez-Roches, Rakeem DL March 20 **Re-signed** Placed on the Reserve/COVID-19 list Dec. 23 Activated from the Reserve/COVID-19 list Dec. 30 O'Connor, Pat.....DL March 9 Signed exclusive rights contract Dec. 21 Placed on Injured Reserve Okeke, Chidi T Signed contract July 29 Waived (injured) Aug. 24 Pearson, JoshWR Signed to futures contract Feb. 10 Waived Aug. 15 Perriman, Breshad WR Nov. 10 Signed to practice squad Signed to active roster Dec. 3 Dec. 18 Placed on Reserve/COVID-19 list Dec. 27 Activated from the Reserve/COVID-19 list Ponder, Elijah OLB Signed contract May 13 Aug. 31 Waived Sept. 20 Signed to practice squad Oct. 18 Released from practice squad Dec. 28 Signed to practice squad Pope, Troymaine RB May 17 Signed contract Aug. 22 Waived (injured) Potoa'e, Benning......DL Signed to futures contract Feb. 10 Waived Aug. 31 Sept. 1 Signed to practice squad Preston, Duke..... Personnel Promoted to Vice President of Player Engagement May 28 Previlon, Willington DL Signed to practice squad Oct. 6 Prosise, C.J. RB Signed contract Feb. 12 Released Aug. 31

Renner, Sam DL Feb. 12 Signed contract Waived (injured) Aua. 12 Riley, Curtis S May 17 Signed contract Waived (injured) July 22 Robinson, Rashard CB Signed to practice squad Sept. 21 Signed to active roster Oct. 19 Nov. 12 Placed on Injured Reserve Activated from Injured Reserve Dec. 24 Sanborn, Garrison LS Dec. 7 Signed to practice squad Released from practice squad Dec. 13 Scannell, Shane Personnel May 28 Promoted to Assistant Director of Pro Scouting Seaton, Brad.....T Aug. 31 Waived (injured) Sherman, Richard. CB Signed contract Sept. 29 Nov. 17 Placed on Injured Reserve Activated from Injured Reserve Dec. 10 Shipley, A.Q..... Coach Named Offensive Assistant May 5 Simmons Jr., T.J. WR Signed contract May 13 Waived Aug. 22 Smith, Alex Personnel May 28 Promoted to Assistant Director of Pro Scouting Smith, Donovan.....T Signed to contract extension March 25 Smith, Kobe DL Signed to futures contract Feb. 10 Waived Aug. 31 Signed to practice squad Sept. 1 Spytek, John..... Personnel May 28 Promoted to Vice President of Player Personnel Stanley, Donell C Feb. 12 Signed contract Waived (injured) Aug. 17 Stinnie, Aaron..... G March 17 Re-signed Dec. 1 Placed on Injured Reserve Stuard, Grant LB Signed contract May 13 Succop, Ryan K March 25 Re-signed Aug. 24 Placed on the Reserve/COVID-19 list Activated from the Reserve/COVID-19 list Sept. 2 Suh, Ndamukong DL April 5 **Re-signed** Placed on the Reserve/COVID-19 list Aug. 28 Activated from the Reserve/COVID-19 list Sept. 6 Thompson, Darwin...... RB Sept. 2 Signed to practice squad Tinker, Carson..... LS Signed contract Sept. 13 Waived Nov. 23 Trask, Kyle..... QB Signed contract June 8

| Triner, Zach | LS |
|--------------------|--|
| March 9 | Signed exclusive rights contract Placed on Injured Reserve Activated from Injured Reserve Placed on Reserve/COVID-19 list |
| Sept. 13 | Placed on Injured Reserve |
| Nov. 22 | Activated from Injured Reserve |
| Dec. 6 | Placed on Reserve/COVID-19 list |
| Dec. 10 | Activated from the Reserve/COVID-19 list |
| Tryon, Joe | OLB |
| June 22 | Signed contract |
| Van Dam, John | Coach |
| May 28 | Promoted to Assistant Wide Receivers Coach |
| Vea. Vita | DT |
| April 26 | Fifth-year option exercised |
| Walton, Brandon | Fifth-year option exercised |
| Aug. 18 | Awarded off waivers from Pittsburgh |
| Aug. 31 | Waived |
| Sept. 1 | Signed to practice squad |
| Warner, Troy | Waived Signed to practice squad S |
| Sept. 2 | Signed to practice squad |
| Watford, Earl | Signed to practice squad OL |
| Aug. 12 | Signed contract Placed on the Reserve/COVID-19 list Activated from the Reserve/COVID-19 list |
| Aug. 27 | Placed on the Reserve/COVID-19 list |
| Sept. 6 | Activated from the Reserve/COVID-19 list |
| Sept. 6 | Placed on Injured Reserve |
| Watson, Justin | Placed on Injured Reserve |
| July 24 | Placed on Active/PUP list |
| Aug. 31 | Transferred to the Reserve/PUP list |
| Dec. 24 | Transferred to the Reserve/PUP list Activated from the Reserve/PUP list |
| Wells, Josh | T |
| March 30 | |
| White IV, Lawrence | S |
| May 13 | Signed contract |
| May 13 Aug. 22 | Waived |
| Whitehead, Jordan | S |
| July 23 | Placed on Reserve/COVID-19 list Activated from the Reserve/COVID-19 list |
| July 30 | Activated from the Reserve/COVID-19 list |
| Wilcox, Chris | CB |
| May 13 | Signed contract Placed on Active/PUP list Activated from Active/PUP list |
| July 22 | Placed on Active/PUP list |
| Aug. 2 | Activated from Active/PUP list |
| Aug. 31 | Waived |
| Wreh-Wilson, Blidi | CB |
| Oct. 18 | Signed to practice squad |
| Yelder, Deon | Signed to practice squad |
| Sept. 1 | Signed to practice squad Released |
| Nov. 10 | Released |

2021 TAMPA BAY BUCCANEERS REGULAR SEASON STATISTICS

| 2021 R | ECORD | | WON: 12 LO | ST: 4 |
|----------------|-------|-------|----------------------------|--------|
| Aug 14 | L | 14-19 | CINCINNATI | 64,866 |
| Aug 21 | L | 3-34 | TENNESSEE | 65,324 |
| Aug 29 | W | 23-16 | at Houston | 70,220 |
| Sept 9 | w | 31-29 | DALLAS | 65,56 |
| Sept 19 | W | 48-25 | ATLANTA | 63,69 |
| Sept 26 | L | 24-34 | at L.A. Rams | 73,20 |
| Oct 3 | W | 19-17 | at New England | 65,87 |
| Oct 10 | W | 45-17 | MIAMI | 65,57 |
| Oct 14 | W | 28-22 | at Philadelphia | 69,79 |
| Oct 24 | W | 38-3 | CHICAGO | 65,63 |
| Oct 31 | L | 27-36 | at New Orleans bye week | 69,17 |
| Nov 14 | L | 19-29 | at Washington | 52,12 |
| Nov 22 | W | 30-10 | N.Y. GIANTS | 65,64 |
| Nov 28 | W | 38-31 | at Indianapolis | 66,14 |
| Dec 5 | W | 30-17 | at Atlanta | 69,36 |
| Dec 12 | W | 33-27 | BUFFALO | 65,65 |
| Dec 19 | L | 0-9 | NEW ORLEANS | 65,74 |
| Dec 26 | W | 32-6 | at Carolina | 71,91 |
| Jan 2 Jan 9 | W | 28-24 | at N.Y. Jets CAROLINA | 72.74 |

| | | | | BUC | CANE | ERS | | | OPF | ONENTS | | | |
|---------------------|-----|---|----------|-----|------|-------|-----|------------|--------|---------|--|--|--|
| TOTAL FIRST DOWNS | 5 | | | | | 383 | | | | 326 | | | |
| Rushing | | | | | | | | 88 | | | | | |
| Passing | | | | | | | 204 | | | | | | |
| Penalty | | | | | | 25 | | | | 34 | | | |
| 3rd Down: Made/Att. | | | | | 10 | 1/212 | | | | 83/212 | | | |
| 3rd Down Pct. | | | | | 4 | 7.6% | | | | 39.2% | | | |
| 4th Down: Made/Att. | | | | | | 8/15 | | | | 11/22 | | | |
| 4th Down Pct. | | | | | 5 | 3.3% | | | | 50.0% | | | |
| POSSESSION AVG. | | | | | : | 30:41 | | | | 29:19 | | | |
| TOTAL NET YARDS | | | | | | 6492 | | | | 5318 | | | |
| Avg. Per Game | | | | | 4 | 405.8 | | | | 332.4 | | | |
| Total Plays | | | | | | 1079 | | | | 1022 | | | |
| Avg. Per Play | | | | | | 6.0 | | | | 5.2 | | | |
| NET YARDS RUSHING | 3 | | | | | 1587 | | | | 1463 | | | |
| Avg. Per Game | | | | | | 99.2 | | | | 91.4 | | | |
| Total Rushes | | | | | | 365 | | | | 340 | | | |
| NET YARDS PASSING | ; | | | | | 4905 | | | | 3855 | | | |
| Avg. Per Game | | | | | : | 306.6 | | | | 240.9 | | | |
| Sacked/Yards Lost | | | | | | 2/152 | | | 45/273 | | | | |
| Gross Yards | | | | | | 5057 | | | | 4128 | | | |
| Att./Completions | | | | | 693 | 2/463 | | | | 637/416 | | | |
| Completion Pct. | | | | | 6 | 6.9% | | | | 65.3% | | | |
| Had Intercepted | | | | | | 12 | | | | 16 | | | |
| PUNTS/AVERAGE | | | | | 59 | /41.9 | | | | 68/44.7 | | | |
| NET PUNTING AVERA | GE | | | | | 38.1 | | | | 40.5 | | | |
| PENALTIES/YARDS | | | | | 9 | 5/864 | | | | 78/625 | | | |
| FUMBLES/FUMBLES I | OST | | | | | 12/7 | | | | 23/11 | | | |
| TOUCHDOWNS | | | | | | 58 | | | | 37 | | | |
| Rushing | | | | | | 16 | | | | 11 | | | |
| Passing | | | | | | 40 | | | | 24 | | | |
| Returns | | | | | | 2 | | | | 2 | | | |
| SCORE BY QUARTI | ERS | | | 1 | 2 | 3 | 4 | 0 1 | | TOTAL | | | |
| BUCCANEERS | | | | 107 | 145 | 107 | 105 | 6 | | 470 | | | |
| OPPONENTS | | | | 63 | 119 | 84 | 70 | 0 | | 336 | | | |
| SCORING | TD | R | Р | Rt | | РАТ | 2P | FG | s | PTS | | | |
| Succop | 0 | 0 | 0 | 0 | Ę | 51/54 | 0 | 23/27 | 0 | 120 | | | |
| Evans | 12 | 0 | 12 0 0-0 | | | 0 | 0-0 | 0 | 72 | | | | |
| Fournette | 10 | 8 | 2 | 0 | | 0-0 | 0 | 0-0 | 0 | 60 | | | |
| Godwin | 6 | 1 | 5 | 0 | | 0-0 | 0 | 0-0 | 0 | 36 | | | |
| Gronkowski | 6 | 0 | 6 | 0 | | 0/0 | 0 | 0/0 | 0 | 36 | | | |

| Gronkowski | 6 | 0 | 6 | 0 | 0/0 | 0 | 0/0 | 0 | 36 |
|------------|----|----|----|---|-------|-----|-------|---|-----|
| Brown | 4 | 0 | 4 | 0 | 0-0 | 0 | 0-0 | 0 | 24 |
| Jones | 4 | 4 | 0 | 0 | 0-0 | 0 | 0-0 | 0 | 24 |
| Bernard | 3 | 0 | 3 | 0 | 0-0 | 0 | 0-0 | 0 | 18 |
| Brate | 4 | 0 | 4 | 0 | 0-0 | 0 | 0-0 | 0 | 24 |
| Brady | 2 | 2 | 0 | 0 | 0-0 | 0 | 0-0 | 0 | 12 |
| Edwards | 2 | 0 | 0 | 2 | 0-0 | 0 | 0-0 | 0 | 12 |
| Grayson | 2 | 0 | 2 | 0 | 0-0 | 0 | 0-0 | 0 | 12 |
| Howard | 1 | 0 | 1 | 0 | 0-0 | 0 | 0-0 | 0 | 6 |
| Perriman | 1 | 0 | 1 | 0 | 0-0 | 0 | 0-0 | 0 | 6 |
| Vaughn | 1 | 1 | 0 | 0 | 0-0 | 0 | 0-0 | 0 | 6 |
| Bell | 0 | 0 | 0 | 0 | 0-0 | 1 | 0-0 | 0 | 2 |
| Pinion | 0 | 0 | 0 | 0 | 0-0 | 0 | 0/1 | 0 | 0 |
| BUCCANEERS | 58 | 16 | 40 | 2 | 51/54 | 1-3 | 23/28 | 0 | 470 |
| OPPONENTS | 37 | 11 | 24 | 2 | 32/34 | 2-3 | 26/30 | 0 | 336 |
| | | | | | | | | | |

SACKS: Barrett 10.0, Suh 6.0, Gholston 4.5, Tryon-Shoyinka 4.0, Nelson 4.0, Vea 4.0, White 3.5, Pierre-Paul 2.5, David 2.0, Gill 1.5, Minter 1.0, Winfield 1.0, McLendon 0.5, O'Connor 0.5. Buccaneers 45.0, Opponents 22.0.

FUM/LOST: Brady 4/3, Godwin 2/2, Jones 2/2, Barrett 1/0, Bernard 1/0, Fournette 1/0. Jensen 1/0.

| Fournette Jones Vaughn Brady Bernard Godwin Grayson Darden Evans Brown | | | No | Yds | Avg | Lg | | TD |
|--|-----------------|--------------------|---|--|--|---|----------|----------------------------|
| Vaughn Brady Bernard Godwin Grayson Darden Evans | | | 180 | 812 | 4.5 | 47t | | 8 |
| Brady Bernard Godwin Grayson Darden Evans | | | 101 | 428 | 4.2 | 30 | | 4 |
| Bernard Godwin Grayson Darden Evans | | | 26 | 151 | 5.8 | 55t | | 1 |
| Godwin Grayson Darden Evans | | | 28 | 81 | 2.9 | 13 | | 2 |
| Grayson Darden Evans | | | 8 | 58 | 7.3 | 24 | | 0 |
| Darden Evans | | | 4 | 21 | 5.3 | 9 | | 1 |
| Evans | | | 1 | 14 | 14.0 | 14 | | 0 |
| | | | 1 | 11 | 11.0 | 11 | | 0 |
| Brown | | | 1 | 10 | 10.0 | 10 | | 0 |
| | | | 1 | 6 | 6.0 | 6 | | 0 |
| Bell | | | 5 | 4 | 0.8 | 2 | | 0 |
| Perriman | | | 1 | -3 | -3.0 | -3 | | 0 |
| Gabbert | | | 8 | -6 | -0.8 | 0 | | 0 |
| BUCCANEERS | | | 365 | 1587 | 4.3 | 55t | | 16 |
| OPPONENTS | | | 340 | 1463 | 4.3 | 55 | | 11 |
| RECEIVING | | | No | Yds | Avg | Lg | | TD |
| Godwin | | | 98 | 1103 | 11.3 | 44 | | 5 |
| Fournette | | | 69 | 454 | 6.6 | 23 | | 2 |
| Evans | | | 68 | 946 | 13.9 | 46 | | 12 |
| Gronkowski | | | 48 | 665 | 13.9 | 35 | | 6 |
| Brown | | | 42 | 545 | 13.0 | 62t | | 4 |
| Johnson | | | 31 | 338 | 10.9 | 31 | | 0 |
| Brate | | | 28 | 233 | 8.3 | 18 | | 4 |
| Bernard | | | 23 | 123 | 5.3 | 32 | | 3 |
| Howard | | | 14 | 135 | 9.6 | 21 | | 1 |
| Grayson | | | 10 | 212 | 21.2 | 62 | | 2 |
| Jones | | | 10 | 64 | 6.4 | 15 | | 0 |
| Perriman | | | 6 | 123 | 20.5 | 58t | | 1 |
| Darden | | | 6 | 43 | 7.2 | 29 | | 0 |
| Miller, S. | | | 4 | 29 | 7.3 | 13 | | ő |
| Bell | | | 3 | 30 | 10.0 | 15 | | 0 |
| Vaughn | | | 2 | 14 | 7.0 | 8 | | 0 |
| Yelder | | | 1 | 0 | 0.0 | 0 | | 0 |
| BUCCANEERS | | | 463 | 5057 | 10.9 | 62t | | 40 |
| OPPONENTS | | | 416 | 4128 | 9.9 | 75t | | 24 |
| | | | | | | | | |
| INTERCEPTIONS Edwards | | | <u>No</u> 3 | Yds 46 | Avg 15.3 | Lg 31t | | TD 2 |
| Winfield | | | 2 | 30 | 15.0 | 30 | | 0 |
| Whitehead | | | 2 | 24 | 12.0 | 17 | | 0 |
| Dean | | | 2 | 6 | 3.0 | 6 | | 0 |
| Desir | | | 2 | 0 | 0.0 | 0 | | 0 |
| | | | 1 | 26 | 26.0 | 26 | | 0 |
| Delaney Davis, C. | | | 1 | 20 | 25.0 | 20 | | 0 |
| Barrett | | | 1 | 25 | 23.0 | 25 | | 0 |
| McLendon | | | 1 | 0 | 0.0 | 0 | | 0 |
| Sherman | | | 1 | 0 | 0.0 | 0 | | 0 |
| BUCCANEERS | | | 16 | 160 | 10.0 | 31t | | 2 |
| OPPONENTS | | | 10 | 201 | 16.8 | 66 | | 2 |
| | | | _ | | | | | |
| PUNTING Pinion | No 53 | Yds 2245 | Avg 42.4 | Net 38.5 | 2 | 1n20 23 | Lg 65 | Bk |
| Hofrichter | 6 | 227 | 37.8 | 33.7 | 0 | 3 | 45 | Ő |
| BUCS | 59 | 2472 | 41.9 | 38.1 | 2 | 26 | 65 | 0 |
| OPPONENTS | 68 | 3039 | 44.7 | 40.5 | 2 | 29 | 63 | 0 |
| PUNT RETURNS | | | Ret | FC | Yds | Avg | Lg | TD |
| Darden | | | 18 | 4 | 138 | 7.7 | 43 | 0 |
| Mickens | | | 8 | 2 | 54 | 6.8 | 14 | 0 |
| Barner | | | 6 | 1 | 47 | 7.8 | 20 | 0 |
| | | | 2 | 2 | 7 | 3.5 | 6 | 0 |
| Bernard | | | 34 | 9 | 246 | 7.2 | 43 | 0 |
| | | | 23 | 19 | 184 | 8.0 | 34 | 0 |
| BUCCANEERS | NS | | Ret | Yds | Avg | Lg | | тD |
| BUCCANEERS OPPONENTS | | | 15 | 284 | 18.9 | 34 | | 0 |
| BUCCANEERS OPPONENTS KICKOFF RETUR | | | | | | | | 0 |
| BUCCANEERS OPPONENTS KICKOFF RETUR Darden | | | 5 | | 25.8 | | | 0 |
| BUCCANEERS OPPONENTS KICKOFF RETUR Darden Mickens | | | 5 | 129 53 | 25.8 17.7 | 41 19 | | 0 |
| BUCCANEERS OPPONENTS KICKOFF RETUR Darden Mickens Bernard | | | 3 | 53 | 17.7 | 19 | | |
| BUCCANEERS OPPONENTS KICKOFF RETUR Darden Mickens Bernard Miller | | | 3 1 | 53 19 | 17.7 19.0 | 19 19 | | 0 |
| BUCCANEERS OPPONENTS KICKOFF RETUR Darden Mickens Bernard Miller Vaughn | | | 3 1 1 | 53 19 15 | 17.7 19.0 15.0 | 19 19 15 | | 0 0 |
| BUCCANEERS OPPONENTS KICKOFF RETUR Darden Mickens Bernard Miller Vaughn Johnson | | | 3 1 | 53 19 | 17.7 19.0 15.0 10.0 | 19 19 | | 0 0 0 |
| BUCCANEERS OPPONENTS KICKOFF RETUR Darden Mickens Bernard Miller Vaughn Johnson Grayson | | | 3 1 1 1 | 53 19 15 10 | 17.7 19.0 15.0 | 19 19 15 10 | | 0 0 0 0 |
| BUCCANEERS OPPONENTS KICKOFF RETURI Darden Mikckens Bernard Miller Vaughn Johnson Grayson BUCCANEERS | | | 3 1 1 1 1 | 53 19 15 10 7 | 17.7 19.0 15.0 10.0 7.0 | 19 19 15 10 7 | | 0 0 0 0 |
| BUCCANEERS OPPONENTS KICKOFF RETUR Darden Mickens Bernard Miller Vaughn Johnson Grayson BUCCANEERS OPPONENTS | | 1-19 | 3 1 1 1 27 21 | 53 19 15 10 7 517 553 | 17.7 19.0 15.0 10.0 7.0 19.1 26.3 | 19 19 15 10 7 41 72 | | 0 0 0 0 0 0 |
| BUCCANEERS OPPONENTS KICKOFF RETURI Darden Mickens Bernard Miller Vaughn Johnson Grayson BUCCANEERS OPPONENTS FIELD GOALS | | 1-19 0-0 | 3 1 1 1 1 27 | 53 19 15 10 7 517 | 17.7 19.0 15.0 10.0 7.0 19.1 | 19 19 15 10 7 41 | | 0 0 0 0 |
| BUCCANEERS OPPONENTS KICKOFF RETURI Darden Mickens Bernard Miller Vaughn Johnson Grayson BUCCANEERS OPPONENTS FIELD GOALS Succop Pinion | | | 3 1 1 1 27 21 20-29 | 53 19 15 10 7 517 553 30-39 | 17.7 19.0 15.0 10.0 7.0 19.1 26.3 40-49 | 19 19 15 10 7 41 72 50+ 0-1 0-1 | | 0 0 0 0 0 |
| Bernard BUCCANEERS OPPONENTS KICKOFF RETUR Darden Milckens Bernard Miller Vaughn Johnson Grayson BUCCANEERS OPPONENTS FIELD GOALS Succop Pinion BUCCANEERS | | 0-0 | 3 1 1 1 27 21 20-29 11-11 | 53 19 15 10 7 517 553 30-39 6-7 | 17.7 19.0 15.0 10.0 7.0 19.1 26.3 40-49 6-8 | 19 19 15 10 7 41 72 50+ 0-1 | | 0 0 0 0 0 |

Succop: (36G) () (55WR, 26G) (29G, 36WR, 44G, 27G, 48G) (42G) () (43WR, 22G) () (25G, 31G) (25G, 30G, 40G) (25G) (31G) (23G, 24G) (45WL) (36G, 43G, 21G, 48G) (39G, 27G)

Pinion: () () () () (60WL) () () () () () () () () () () () () Buccaneers:(36G) () (55WR, 26G) (29G, 36WR, 44G, 27G, 48G) (42G, 60WL) () (43WR, 22G) () (25G, 31G) (25G, 30G, 40G) (25G) (31G) (23G, 24G) (45WL) (36G, (43G, 21G, 48G) (39G, 27G)

OPPONENTS: (31WL, 35G, 60S, 21G, 48G) (36G) (48G, 26G) (27G, 56LU) (23G) (46WR) (28G) (23G, 35G, 23G) (46g, 28G, 29G) (37G) (45) (21G) (21G, 25G) (39G, 35G, 42G) (24G, 29G) (51G)

| PASSING | Att | Comp | Yds | Cmp% | Yds/Att | TD | TD% | INT | INT% | Lg | Sack/Lost | Rating |
|------------|-----|------|------|------|---------|----|-----|-----|------|-----|-----------|--------|
| Brady | 682 | 456 | 4990 | 66.9 | 7.32 | 40 | 5.9 | 12 | 1.8 | 62t | 21/142 | 100.5 |
| Gabbert | 9 | 7 | 67 | 77.8 | 7.44 | 0 | 0.0 | 0 | 0.0 | 23 | 1/10 | 97.7 |
| Fournette | 1 | 0 | 0 | 0.0 | 0.00 | 0 | 0.0 | 0 | 0.0 | 0 | 0/0 | 39.6 |
| BUCCANEERS | 692 | 463 | 5057 | 66.9 | 7.31 | 40 | 5.8 | 12 | 1.7 | 62t | 22/152 | 100.3 |
| OPPONENTS | 637 | 416 | 4128 | 65.3 | 6.48 | 24 | 3.8 | 16 | 2.5 | 75t | 45/273 | 85.6 |

2021 BUCCANEERS REGULAR SEASON DEFENSIVE STATISTICS

| | I | | Sacks | | I | nterce | ptions | Fumbles | | | | | | | |
|-----------------------|------|------|-------|-----|------|--------|--------|---------|-----|----|----|----|----|-----|----|
| Player | Solo | Ast. | Total | TFL | Sack | Yds | QBH | INT | Yds | TD | PD | FF | FR | Yds | TD |
| Devin White | 84 | 40 | 124 | 7 | 3.5 | 22.5 | 17 | - | - | - | 3 | - | 1 | 0 | 0 |
| Lavonte David | 63 | 34 | 97 | 5 | 2.0 | 1.0 | 4 | - | - | - | 3 | 2 | 1 | 12 | 0 |
| Antoine Winfield, Jr. | 56 | 24 | 80 | 3 | 1.0 | 6.0 | 2 | 2 | 30 | 0 | 6 | 2 | 2 | 0 | 0 |
| Jordan Whitehead | 54 | 14 | 68 | 5 | - | - | 1 | 2 | 24 | 0 | 7 | 1 | - | - | - |
| Shaquil Barrett | 37 | 13 | 50 | 9 | 10.0 | 58.5 | 22 | 1 | 3 | 0 | 4 | 3 | 2 | 4 | 0 |
| Jamel Dean | 38 | 8 | 46 | 1 | - | - | - | 2 | 6 | 0 | 9 | - | - | - | - |
| Mike Edwards | 30 | 12 | 42 | 1 | - | - | - | 3 | 46 | 2 | 7 | 1 | - | - | - |
| Sean Murphy-Bunting | 27 | 11 | 38 | 1 | - | - | - | - | - | - | 3 | 1 | - | - | - |
| Carlton Davis | 30 | 6 | 36 | 2 | - | - | - | 1 | 25 | 0 | 10 | - | 1 | 0 | 0 |
| Ross Cockrell | 25 | 10 | 35 | - | - | - | 2 | - | - | - | 7 | 1 | - | - | - |
| Will Gholston | 20 | 15 | 35 | 6 | 4.5 | 33.5 | 11 | - | - | - | - | - | - | - | - |
| Vita Vea | 21 | 10 | 31 | 5 | 4.0 | 32.0 | 12 | - | - | - | 3 | - | 1 | 0 | 0 |
| Jason Pierre-Paul | 20 | 11 | 31 | 3 | 2.5 | 6.0 | 5 | - | - | - | 4 | 1 | - | - | - |
| Kevin Minter | 17 | 9 | 26 | 1 | 1.0 | 7.0 | 3 | - | - | - | - | - | - | - | - |
| Ndamukong Suh | 15 | 11 | 26 | 7 | 6.0 | 38.0 | 13 | - | - | - | - | - | 1 | 0 | 0 |
| Pierre Desir | 24 | 1 | 25 | - | - | - | - | 2 | 0 | 0 | 4 | 1 | - | - | - |
| Joe Tryon-Shoyinka | 17 | 6 | 23 | 5 | 4.0 | 17.0 | 10 | - | - | - | 1 | - | - | - | - |
| Andrew Adams | 14 | 7 | 21 | 1 | - | - | 1 | - | - | - | 3 | - | - | - | - |
| Rakeem Nunez-Roches | 4 | 11 | 15 | 3 | - | - | 1 | - | - | - | - | - | - | - | - |
| Dee Delaney | 11 | 3 | 14 | - | - | - | - | 1 | 26 | 0 | 2 | - | - | - | - |
| Anthony Nelson | 9 | 5 | 14 | 5 | 4.0 | 35.0 | 9 | - | - | - | 1 | - | 1 | 0 | 0 |
| Richard Sherman | 11 | 0 | 11 | - | - | - | - | 1 | 0 | 0 | 1 | - | 1 | 4 | 0 |
| Steve McLendon | 3 | 4 | 7 | 1 | 0.5 | 1.5 | 3 | 1 | 0 | 0 | 1 | 1 | - | - | - |
| Cam Gill | 4 | 1 | 5 | 1 | 1.5 | 11.5 | 2 | - | - | - | - | 1 | - | - | - |
| K.J. Britt | 3 | 1 | 4 | - | - | - | 1 | - | - | - | - | - | - | - | - |
| Patrick O'Connor | 1 | 2 | 3 | 1 | 0.5 | 3.5 | 2 | - | - | - | - | - | - | - | - |
| Grant Stuard | 1 | 2 | 3 | - | - | - | - | - | - | - | - | - | - | - | - |
| Rashard Robinson | 2 | 0 | 2 | - | - | - | - | - | - | - | - | - | - | - | - |
| Benning Potoa'e | 0 | 1 | 1 | - | - | - | - | - | - | - | - | - | - | - | - |
| Totals | 641 | 272 | 913 | 73 | 45.0 | 273.0 | 121 | 16 | 160 | 2 | 79 | 14 | 11 | 20 | 0 |

2021 REGULAR SEASON SPECIAL TEAMS STATISTICS

| | т | ackles | | Fumbles | | | | | |
|---------------------|------|--------|-------|---------|----|----|--|--|--|
| Player | Solo | Ast. | Total | FF | FR | TD | | | |
| Grant Stuard | 8 | 4 | 12 | 1 | - | - | | | |
| Kevin Minter | 4 | 3 | 7 | - | - | - | | | |
| K.J. Britt | 2 | 2 | 4 | - | - | - | | | |
| Cam Gill | 2 | 2 | 4 | - | - | - | | | |
| Ross Cockrell | 2 | 3 | 5 | - | - | - | | | |
| Zach Triner | 3 | 0 | 3 | - | - | - | | | |
| Andrew Adams | 2 | 1 | 3 | - | - | - | | | |
| Joe Tryon-Shoyinka | 2 | 1 | 3 | - | - | - | | | |
| Anthony Nelson | 1 | 2 | 3 | - | - | - | | | |
| Dee Delaney | 1 | 1 | 2 | - | - | - | | | |
| Rashard Robinson | 1 | 1 | 2 | - | - | - | | | |
| Jamel Dean | 1 | 0 | 1 | - | - | - | | | |
| Mike Edwards | 1 | 0 | 1 | - | - | - | | | |
| Sean Murphy-Bunting | 1 | 0 | 1 | - | - | - | | | |
| Patrick O'Connor | 1 | 0 | 1 | - | - | - | | | |
| Pierre Desir | 2 | 0 | 2 | - | - | - | | | |
| Carlton Davis | 1 | 0 | 1 | - | - | - | | | |
| Sterling Hofrichter | 1 | 0 | 1 | - | - | - | | | |
| Totals | 36 | 20 | 56 | 1 | 0 | 0 | | | |

Blocked KicksFGPATPunt000Totals00

| Own Fu | mbles | | | |
|-------------------|-------|------|----|-----|
| | Total | Lost | OR | OOB |
| Shaquil Barrett | 1 | 0 | 1 | 0 |
| Tom Brady | 1 | 1 | 0 | 0 |
| Leonard Fournette | 1 | 0 | 0 | 0 |
| Chris Godwin | 2 | 2 | 0 | 0 |
| Ronald Jones | 2 | 2 | 0 | 0 |
| Totals | 7 | 5 | 1 | 0 |

| Miscellaneous Ta | ckles/FR | 5 | |
|-------------------|----------|----|----|
| | Tackles | FF | FR |
| Giovani Bernard | 2 | 0 | 0 |
| Mike Evans | 1 | 0 | 0 |
| Leonard Fournette | 0 | 1 | 0 |
| Chris Godwin | 1 | 0 | 0 |
| Ryan Jensen | 1 | 0 | 0 |
| Tyler Johnson | 1 | 0 | 0 |
| Ali Marpet | 1 | 1 | 0 |
| Scotty Miller | 2 | 0 | 0 |
| Tristan Wirfs | 1 | 0 | 0 |
| Totals | 10 | 2 | 0 |

Return Touchdowns

31-yard interception return by Mike Edwards, vs. ATL, 9/19 15-yard interception return by Mike Edwards, vs. ATL, 9/19 <u>Safeties</u>

2021 BUCCANEERS PARTICIPATION CHART

| P P P </th <th></th> <th>Position Abbreviation I N = Not on Roster</th> <th></th> <th></th> <th></th> <th></th> <th>tarted at rig e to Perforr</th> <th></th> <th>ack) P I=Res./No</th> <th>= Played on-Football</th> <th>Legend DNP = Die -Injury</th> <th></th> <th>IA = Ina serve/COV</th> <th></th> <th>R = Injured OPT = Re</th> <th>Reserve serve/Opt (</th> <th>RES = F Out P</th> <th>Reserve 'SE = Practi</th> <th></th> <th>ctice Squad Elevated</th> <th>1</th> <th></th> <th></th> | | Position Abbreviation I N = Not on Roster | | | | | tarted at rig e to Perforr | | ack) P I=Res./No | = Played on-Football | Legend DNP = Die -Injury | | IA = Ina serve/COV | | R = Injured OPT = Re | Reserve serve/Opt (| RES = F Out P | Reserve 'SE = Practi | | ctice Squad Elevated | 1 | | |
|---|---|--|----|---------|----|----|-------------------------------|------------|---------------------|-------------------------|--------------------------------|------------|-----------------------|------------|-------------------------|------------------------|------------------|-------------------------|-------------|-------------------------|------------|------------|----------|
| P | | | | | | | WK1 | <u>WK2</u> | WK3 | WK4 | <u>WK5</u> | <u>WK6</u> | WK7 | <u>WK8</u> | <u>WK10</u> | WK11 | <u>WK12</u> | <u>WK13</u> | <u>WK14</u> | WK15 | | | WK18 |
| Tate Tate Tate Tate Ta | | | | | | | | | | | | | | | | | | | | | | | GM17 |
| amebb< | Player | | | | | A | DAL | ATL | @lar | @ne | MIA | @phi | CHI | @no | @was | NYG | @ind | @atl | BUF | NO | @car | @nyj | CAR |
| same downundNo< | Adams, Andrew | | | 3 | 0 | 3 | PSE-P | P | P | P | P | P | P | P | IA | IA N | IA N | S | S | S DSE IA | P | P | |
| Hander, AmpMax </td <td>Barrett, Shaquil</td> <td></td> <td></td> <td>15</td> <td>0</td> <td>1</td> <td>OLB</td> <td>OLB</td> <td>OLB</td> <td>OLB</td> <td>OLB</td> <td>OLB</td> <td></td> <td>OLB</td> <td>OLB</td> <td>OLB</td> <td></td> <td>OLB</td> <td></td> <td></td> <td></td> <td>IA</td> <td></td> | Barrett, Shaquil | | | 15 | 0 | 1 | OLB | OLB | OLB | OLB | OLB | OLB | | OLB | OLB | OLB | | OLB | | | | IA | |
| bornerborne | Bell, Le'Veon | | | 0 | 0 | 0 | N | N | N | | N | N | N | N | N | N | | N | N | | P | P | |
| bitbi | Bernard, Giovani Borregales, Jose | | | 0 | 0 | 1 | P PS | P PS | P PS | | P PS | P PS | P PS | P PS | P PS | P PS | | P PS | P PS | | | | |
| math math <t< td=""><td>Brady, Tom</td><td></td><td></td><td>16</td><td>0</td><td></td><td></td><td>QB</td><td>QB</td><td></td><td>QB</td><td>QB</td><td>QB</td><td></td><td></td><td>QB</td><td>QB</td><td>QB</td><td>QB</td><td>QB</td><td>QB</td><td>QB</td><td></td></t<> | Brady, Tom | | | 16 | 0 | | | QB | QB | | QB | QB | QB | | | QB | QB | QB | QB | QB | QB | QB | |
| base have base have base have base have | Brate, Cameron | | | 3 | 0 | 0 | P | P | P | TE P | P | P | P | TE | TE | P | P | P | P | P | P | P | |
| Conden Conden Conden Conden </td <td>Brown, Antonio</td> <td></td> <td></td> <td>3</td> <td>0</td> <td>5</td> <td>WR</td> <td>P</td> <td>COV</td> <td>P</td> <td>WR</td> <td>P</td> <td>IA</td> <td>IA</td> <td>IA</td> <td>IA</td> <td>IA</td> <td>RES</td> <td>RES</td> <td>RES</td> <td>WR</td> <td>P</td> <td></td> | Brown, Antonio | | | 3 | 0 | 5 | WR | P | COV | P | WR | P | IA | IA | IA | IA | IA | RES | RES | RES | WR | P | |
| Deep Object N N N N </td <td>Cappa, Alex</td> <td></td> <td></td> <td>16</td> <td>0</td> <td>0</td> <td>RG</td> <td>RG</td> <td></td> <td></td> <td>RG</td> <td></td> <td></td> <td>RG</td> <td>RG</td> <td>RG</td> <td>RG</td> <td>RG</td> <td>RG</td> <td>RG</td> <td>RG</td> <td>RG</td> <td></td> | Cappa, Alex | | | 16 | 0 | 0 | RG | RG | | | RG | | | RG | RG | RG | RG | RG | RG | RG | RG | RG | |
| bit b | | | | 4 | 0 | 1 | P IA | P PS | | | PS | | | P PS | P PS | P PS | P PS | P PS | P PS | P PS | P PS | P N | |
| Some is - Som | Darden, Jaelon | WR | | 0 | 0 | - | | | Р | | | IA | Р | Р | Р | Р | Р | IA | Р | Р | | COV | |
| bases bases <t< td=""><td></td><td></td><td></td><td>12</td><td>0</td><td></td><td></td><td></td><td></td><td></td><td></td><td></td><td>IA</td><td></td><td></td><td></td><td></td><td></td><td></td><td></td><td></td><td>IR CB</td><td></td></t<> | | | | 12 | 0 | | | | | | | | IA | | | | | | | | | IR CB | |
| Description Description <thdescription< th=""> <thdescription< th=""></thdescription<></thdescription<> | Davis, Khalil | | - | 0 | 0 | | | | | N | | N | N | | | N | | N | | N | N | | |
| ban ban ban ba | Dean, Jamel | | | 11 | 0 | 2 | P | CB | СВ | IA | СВ | СВ | | | | СВ | СВ | СВ | СВ | IA | P | P | |
| bases bases <t< td=""><td></td><td></td><td></td><td>2</td><td>0</td><td>2</td><td>P N</td><td>P PS</td><td>P PS</td><td>P P</td><td>P</td><td>P P</td><td>P</td><td></td><td>P</td><td>P P</td><td>P P</td><td>P</td><td>P IA</td><td>P</td><td>P IA</td><td></td><td></td></t<> | | | | 2 | 0 | 2 | P N | P PS | P PS | P P | P | P P | P | | P | P P | P P | P | P IA | P | P IA | | |
| Take, base Take Take Take Take | Edwards, Mike | S | 13 | 4 | 0 | | | Р | Р | Р | s | s | Р | Р | s | Р | Р | | RES | | s | Р | |
| Imame Imam Imame Imame <th< td=""><td>Evans, Mike Feller, Darren</td><td></td><td></td><td>15</td><td>0</td><td></td><td></td><td></td><td>WR N</td><td>WR N</td><td></td><td>WR N</td><td>WR N</td><td></td><td></td><td></td><td></td><td></td><td></td><td></td><td></td><td></td><td> </td></th<> | Evans, Mike Feller, Darren | | | 15 | 0 | | | | WR N | WR N | | WR N | WR N | | | | | | | | | | |
| Based Based <t< td=""><td>Fournette, Leonard</td><td></td><td></td><td>13</td><td>0</td><td></td><td></td><td>P</td><td>RB</td><td>RB</td><td></td><td>RB</td><td>RB</td><td></td><td></td><td></td><td></td><td></td><td></td><td></td><td></td><td></td><td></td></t<> | Fournette, Leonard | | | 13 | 0 | | | P | RB | RB | | RB | RB | | | | | | | | | | |
| Dial Dial Col Col< | Gabbert, Blaine | | | 0 | 11 | | | | DNP | DNP | P | DNP | P | | DNP | P | | DNP | DNP | | P | DNP | |
| Diami <th< td=""><td>Gholston, William Gill, Cam</td><td></td><td></td><td>9 N</td><td>0</td><td></td><td></td><td></td><td>Р IR</td><td>Р IR</td><td>DL P</td><td>Р Р</td><td>P</td><td>DL P</td><td>Р Р</td><td>DL P</td><td>DL P</td><td>۲ P</td><td>P</td><td>DL P</td><td>DL P</td><td>UL P</td><td> </td></th<> | Gholston, William Gill, Cam | | | 9 N | 0 | | | | Р IR | Р IR | DL P | Р Р | P | DL P | Р Р | DL P | DL P | ۲ P | P | DL P | DL P | UL P | |
| defingendefingen< | Godwin, Chris | WR | 14 | 14 | 0 | 0 | WR | WR | | WR | | | | | | | | | | | | | 1 |
| Constands, Bo: Fin Fin Fin Fin < | Grayson, Cyril Griffin Ryan | | | 2 | 0 | | | | | | | | | | | | | | | | | | 1 |
| Instructure <br< td=""><td>Gronkowski, Rob</td><td></td><td>•</td><td>11</td><td>0</td><td></td><td></td><td></td><td></td><td></td><td></td><td></td><td></td><td></td><td></td><td></td><td></td><td></td><td></td><td></td><td></td><td></td><td></td></br<> | Gronkowski, Rob | | • | 11 | 0 | | | | | | | | | | | | | | | | | | |
| Internet. P Z 0 0 0 N N N N< | Hainsey, Robert | OL | 8 | 0 | 8 | 0 | DNP | DNP | DNP | DNP | Р | DNP | DNP | | | P | P | P | Р | P | Р | Р | |
| Hausd, C.J.TE< | | | | 0 | 0 | | | N N | N N | N N | N | N N | N N | N N | N N | N N | | N N | N N | N PS | N PSF-P | N PSF-P | |
| Inter. Jonim NR R R R <t< td=""><td>Howard, O.J.</td><td></td><td></td><td>9</td><td>0</td><td></td><td></td><td></td><td>TE</td><td>P</td><td></td><td>TE</td><td>TE</td><td>P</td><td></td><td>TE</td><td></td><td>TE</td><td>P</td><td>P</td><td>P</td><td></td><td></td></t<> | Howard, O.J. | | | 9 | 0 | | | | TE | P | | TE | TE | P | | TE | | TE | P | P | P | | |
| halabases, SadadiaGGGGBBB< | Hubbard, Jonathan | | | 0 | 0 | | | | | N | N | N | N | N | | N | | N | N | N | N | N | <u> </u> |
| Adman. Tyler WR VR V P | Hutst, John Hutcherson, Sadarius | | | 0 | 0 | | | | | | | | | | | | | | | | | | |
| bases. Trans RB RB RB RB RB | Jensen, Ryan | | | 16 | 0 | | - | С | С | с | С | с | С | С | С | С | С | с | с | с | с | с | <u> </u> |
| James Number Num Num Number | | | | 3 | 0 | | | P RB | P | P P | P P | P P | WR P | P | P | P P | · | P P | WR P | WR P | P RB | P RB | |
| Mappel, All G I I G I G G G | Jonsen, Travis | WR | | 0 | 0 | | | | PS-COV | PS | PS | PS | N | N | N | N | | N | N | N | N | N | |
| backbox Te 2 0 0 0 0< | Leverett, Nick | | | 0 | 4 | | | | | | | | | | | | | | | | r | | |
| Matchedon, Some Matchedon | | | | 0 | 0 | | | | | | | | | | | | | | | | | | |
| Mine, SordyNice <td>McLendon, Steve</td> <td></td> <td></td> <td>0</td> <td>0</td> <td>5</td> <td>Р</td> <td>P</td> <td>P</td> <td>P</td> <td>Р</td> <td>P</td> <td></td> <td></td> <td></td> <td>P</td> <td></td> <td>IA</td> <td></td> <td>Р</td> <td>Р</td> <td>Р</td> <td></td> | McLendon, Steve | | | 0 | 0 | 5 | Р | P | P | P | Р | P | | | | P | | IA | | Р | Р | Р | |
| Miler, Sonhy WR 4 0 0 1 P P R < | | | | 0 | 0 | | | P PS | IA N | P N | P N | P N | PS N | PS N | PS N | PS N | N N | N N | N N | N N | N N | N N | |
| Machada, John G O O O O O O O P O O P < | Miller, Scotty | WR | 8 | 0 | 0 | 1 | P | P | P | IR | IR | | | IR | IR | IR | P | P | IA | P | P | P | |
| Marph-Band GB B P 0 0 0 0 0 P <th< td=""><td></td><td></td><td></td><td>4</td><td>0</td><td>0</td><td>P</td><td>P</td><td></td><td>P</td><td>P</td><td></td><td></td><td>P</td><td>P</td><td>P</td><td>P</td><td>P</td><td>P</td><td>P</td><td></td><td></td><td></td></th<> | | | | 4 | 0 | 0 | P | P | | P | P | | | P | P | P | P | P | P | P | | | |
| Number-Speciale DL 15 s 0 0 p< | Murphy-Bunting, Sean | | | 7 | 0 | | | | | | | | | | | | | | | | | P | |
| O'Comore, Parink DL 13 0 0 1 P | Nelson, Anthony | | | 1 | 0 | 0 | P | P | P | P | P | P | P | P | P | P | P | Р | Р | P | P | OLB | |
| Periman, Beahad WR S D D D D D N | O'Connor, Patrick | | | 1 | 0 | 1 | P P | P P | P | P P | P IA | P | P | P | P | NI P | P P | P | P | P | | P IR | |
| Pinon. Bradey P Pinon. State Pinon. Pino | Perriman, Breshad | WR | 5 | 0 | 0 | 0 | N | N | N | N | N | N | N | N | | | | Р | Р | | COV | Р | |
| Ponder, Englañ OLB OL O N N PS | | | | 12 | - | 4 | OLB | OLB | IA P | IA P | OLB | OLB | OLB | OLB | OLB | OLB | OLB | OLB | OLB | OLB | | ~ ~ | |
| Previole, Nillington DL 0 0 0 N N N PS | Ponder, Elijah | | | 0 | 0 | 1 | N | N | PS | PS | PS | PS | N | N | N | N | N | N | N | N | N | IA | |
| Rabinson, Rasmard CB 7 0 0 0 N N PSE-P PSE-P PSE-P PS R </td <td>Potoa'e, Benning</td> <td></td> <td>1</td> <td>0</td> <td>0</td> <td></td> <td></td> <td></td> <td>PS</td> <td>PS</td> <td></td> <td>──</td> | Potoa'e, Benning | | 1 | 0 | 0 | | | | PS | PS | | | | | | | | | | | | | ── |
| Sanborn, Garrison LS O O O N | Robinson, Rashard | | | 0 | 0 | | | | PSE-P | PSE-P | | | P | P | | | | | | | | P | |
| Smith, Donovan T 16 16 0 0 0 0 V | Sanborn, Garrison | LS | 0 | 0 | 0 | | | N | N | N | N | N | | N | N | | | | | N | N | | <u> </u> |
| Smith, Kobe DL 0 0 0 0 0 0 PS | | | | 3 16 | 2 | | | | | | | | | | | | | | P LT | | P LT | | |
| Stuard, Grant LB 16 0 0 P | Smith, Kobe | DL | | 0 | 0 | 0 | PS | PS | PS | PS | | PS | | | PS | | PS | PS | PS | PS | PS | PS | |
| Succop, Ryan K 16 0 < | Stinnie, Aaron Stuard, Grant | | | 1 | 6 | | | | DNP | DNP | P | DNP | P | P | | P | | IR P | | IR P | | IR P | |
| Suh, Ndamukong DL 16 16 0 0 DL | Stuard, Grant Succop, Ryan | | | 0 | 0 | 0 | P | P | P | P | P | P | P | P | P | P | | P | P | P | P | P | L |
| Tinker, Carson LS B 0 0 1 N P | Suh, Ndamukong | DL | 16 | 16 | 0 | | | | | | | | | | | | | | | | | | |
| Trask, Kyle QB 0 0 16 IA | Thompson, Darwin Tinker, Carson | | | 0 | 0 | | | PS P | PS P | PS P | PS P | PS P | PS P | PS P | PS P | | | PS N | | | PS N | PS N | |
| Tryon-Shoyinka, Joe OLB 16 5 0 0 GLB P OLB QL P <t< td=""><td>Trask, Kyle</td><td>QB</td><td>0</td><td>0</td><td>0</td><td>16</td><td>IA</td><td></td><td></td><td></td><td></td><td></td><td></td><td></td><td></td><td></td><td>IA</td><td>IA</td><td></td><td></td><td></td><td>IA</td><td>1</td></t<> | Trask, Kyle | QB | 0 | 0 | 0 | 16 | IA | | | | | | | | | | IA | IA | | | | IA | 1 |
| Vaughn, Ke'Shawn RB 11 0 0 5 A A P P A P P A P P A P P A P P A P P A P P A P P A P P A P P A P P A P P A P P A P | Triner, Zach | | | 0 | 0 | | | | | | IR P | IR P | IR P | IR P | IR | P | P | P | P | P | r | P | |
| Vea, Vita NT 15 15 0 1 NT NT DL DL DL NT NT IA NT NT NT NT NT IA NT NT NT IA NT | Tryon-Shoyinka, Joe Vaughn, Ke'Shawn | | | 5 | 0 | | | | | P | IA | P | P | IA | P | P | IA | P | P | P | | | <u> </u> |
| Warrer, Troy S 0 0 0 PS < | Vea, Vita | NT | 15 | 15 | 0 | 1 | NT | NT | | | NT | | | NT | | IA | NT | | | | | | |
| Watson, Justin OL OL O O O IR N | Walton, Brandon Warner, Troy | | | 0 | 0 | | | | | | | | | | | | | | | | | | |
| Wells, Josh T 16 4 0 0 P P TE P TE P P P TE P P P P P TE P P P P P TE P | Watford, Earl | | | 0 | 0 | | | | N | N | | N | N | | | N | | N | | N | | | 1 |
| White, Devin LB LB LB ILB I | Watson, Justin | WR | 1 | 0 | 0 | | | PUP | PUP | | PUP | | PUP | PUP | PUP | PUP | | PUP | PUP | PUP | P | IA | |
| Whitehead, Jordan S 13 13 0 3 IA S | Wells, Josh White, Devin | | | 4 16 | 0 | | · | P ILB | P ILB | | P ILB | | P ILB | P ILB | P ILB | P ILB | | P ILB | P ILB | P ILB | | P ILB | 1 |
| Wirfs, Tristan T 16 16 0 0 RT | | | 13 | 13 | 0 | | | s | s | s | s | s | s | s | s | s | s | IA | IA | s | s | S | |
| Wreh-Wilson, Bildi CB 1 0 0 0 N N N N N PS | | | | 10 | 0 | 4 | s | s | s | s | IA | IA | S | s | | s | s | s | | | IA | S | |
| | Winfield Jr., Antoine | | | | | | DT | DT | DT | DT | DT | DT | DT | DT | DT | DT | DT | DT | DT | DT | DT | DT | |
| | | т | | | 0 | 0 | | RT N | RT N | RT N | RT N | RT N | | | | | | | | | | | |

THE LAST TIME

(Regular Season Only, * Denotes Only Time Accomplished)

--- INDIVIDUAL ---

100 YARDS RUSHING

| By Buccaneers | 113 by Leonard Fournette, vs. Buffalo, 12/12/21 |
|---------------|---|
| By Opponents | 109 by Josh Allen, vs. Buffalo, 12/12/21 |

TWO 100-YARD RUSHERS IN SAME GAME

| By Buccaneers | 128 by Mike Alstott and 115 by Warrick Dunn, vs. Minnesota, 11/1/98 * |
|---------------|--|
| By Opponents | 152 by DeAngelo Williams and 110 by Jonathan Stewart, vs. Carolina, 10/18/09 |

150 YARDS RUSHING

| By Buccaneers | 192 by Ronald Jones, at Carolina, 11/15/20 |
|---------------|---|
| By Opponents | 159 by Ezekiel Elliott, at Dallas, 12/18/16 |

200 YARDS RUSHING

| By Buccaneers | 235 by Doug Martin, at Philadelphia, 11/22/15 |
|---------------|---|
| By Opponents | 215 by Barry Sanders, vs. Detroit, 10/12/97 |

300 YARDS PASSING

| By Buccaneers | 410 by Tom Brady, at N.Y. Jets, 1/2/22 |
|---------------|--|
| By Opponents | 308 by Josh Allen, vs. Buffalo, 12/12/21 |

400 YARDS PASSING

| By Buccaneers | 410 by Tom Brady, at N.Y. Jets, 1/2/22 |
|---------------|---|
| By Opponents | 403 by Dak Prescott, vs. Dallas, 9/9/21 |

100 YARDS RECEIVING

| By Buccaneers | 115 by Rob Gronkowski, at N.Y. Jets, 1/2/22 |
|---------------|--|
| By Opponents | 112 by Marquez Callaway, vs. New Orleans, 12/19/21 |

TWO 100-YARD RECEIVERS IN SAME GAME

| By Buccaneers | 124 by Antonio Brown and 113 by Mike Evans, vs. Miami, 10/10/21 |
|---------------|---|
| By Opponents | 139 by Amari Cooper and 104 by CeeDee Lamb, vs. Dallas, 9/9/21 |

150 YARDS RECEIVING

| By Buccaneers | 181 by Mike Evans, at Detroit, 12/26/20 |
|---------------|---|
| By Opponents | 269 by Tyreek Hill, vs. Kansas City, 11/29/20 |

200 YARDS RECEIVING

| By Buccaneers | 209 by Mike Evans, at Washington, 11/16/14 |
|---------------|--|
| By Opponents | 163 by Calvin Ridley, at Atlanta, 12/20/20 |

10 OR MORE RECEPTIONS

| By Buccaneers | 10 by Antonio Brown, at Carolina, 12/26/21 |
|---------------|--|
| By Opponents | 11 by Russell Gage, at Atlanta, 12/5/21 |

FIVE TOUCHDOWN PASSES

| By Buccaneers | Tom Brady, vs. Miami, 10/10/21 |
|---------------|-------------------------------------|
| By Opponents | Russell Wilson, at Seattle, 11/3/19 |

FOUR TOUCHDOWN PASSES

| By Buccaneers | Tom Brady, at Atlanta, 12/5/21 |
|---------------|---|
| By Opponents | Matthew Stafford, at L.A. Rams, 9/26/21 |

THREE TOUCHDOWN PASSES

| By Buccaneers | Tom Brady, at N.Y. Jets, 1/2/22 |
|---------------|---|
| By Opponents | Carson Wentz, at Indianapolis, 11/28/21 |

FOUR TOUCHDOWN RECEPTIONS

| By Buccaneers | Jimmie Giles, at Miami, 10/20/85 * |
|---------------|---|
| By Opponents | Jerry Rice, vs. San Francisco, 11/14/93 |

THREE TOUCHDOWN RECEPTIONS

By Buccaneers ---Mike Evans, vs. Chicago, 10/24/21By Opponents ---Tyreek Hill, vs. Kansas City, 11/29/20

TWO TOUCHDOWN RECEPTIONS

| By Buccaneers | Rob Gronkowski, at Atlanta, 12/5/21 |
|---------------|-------------------------------------|
| By Opponents | Myles Gaskin, vs. Miami, 10/10/21 |

THREE RUSHING TOUCHDOWNS

| By Buccaneers | Leonard Fournette, at Indianapolis, 11/28/21 |
|---------------|--|
| By Opponents | Cam Newton, vs. Carolina, 12/4/11 |

TWO RUSHING TOUCHDOWNS

| By Buccaneers | Leonard Fournette (3), at Indianapolis, 11/28/21 |
|---------------|--|
| By Opponents | Antonio Gibson, at Washington, 11/14/21 |

ONE RUSHING TOUCHDOWN AND ONE RECEIVING TOUCHDOWN

| By Buccaneers | Leonard Fournette (3 rushing, 1 receiving), at Indianapolis, 11/28/21 |
|---------------|---|
| By Opponents | Braxton Berrios, at N.Y. Jets, 1/2/22 |

FOUR FIELD GOALS

| By Buccaneers | Ryan Succop, at Carolina, 12/26/21 |
|---------------|---|
| By Opponents | Younghoe Koo (5), vs. Atlanta, 12/29/19 |

THREE FIELD GOALS

| By Buccaneers | Ryan Succop (4), at Carolina, 12/26/21 |
|---------------|--|
| By Opponents | Brett Maher, vs. New Orleans, 12/19/21 |

TWO INTERCEPTIONS

| By Buccaneers | Mike Edwards, vs. Atlanta, 9/19/21 |
|---------------|--|
| By Opponents | Jordan Fuller, vs. L.A. Rams, 11/23/20 |

TWO SACKS

| By Buccaneers | Will Gholston (2.5), at Carolina, 12/26/21 |
|---------------|--|
| By Opponents | Cameron Jordan, vs. New Orleans, 12/19/21 |

THREE SACKS

| By Buccaneers | Devin White, at Atlanta, 12/20/20 |
|---------------|-------------------------------------|
| By Opponents | Mario Addison, at Carolina, 11/4/18 |

RUN OF 25 OR MORE YARDS

| By Buccaneers | 55t by Ke'Shawn Vaughn, at Carolina, 12/26/21 |
|---------------|---|
| By Opponents | 55 by Michael Carter, at N.Y. Jets, 1/2/22 |

RUN OF 50 OR MORE YARDS

| By Buccaneers | 55t by Ke'Shawn Vaughn, at Carolina, 12/26/21 |
|---------------|---|
| By Opponents | 55 by Michael Carter, at N.Y. Jets, 1/2/22 |

RECEPTION OF 50 OR MORE YARDS

| By Buccaneers | 62 by Cyril Grayson, at Carolina, 12/26/21 |
|---------------|--|
| By Opponents | 63 by Shi Smith, at Carolina, 12/26/21 |

RECEPTION OF 75 OR MORE YARDS

| By Buccaneers | 75t by DeSean Jackson, at L.A. Rams, 9/26/21 |
|---------------|---|
| By Opponents | 72t by Jalen Guyton, vs. L.A. Chargers, 10/4/20 |

FIELD GOAL OF 50 OR MORE YARDS

| By Buccaneers | 50 by Ryan Succop, vs. Green Bay, 10/18/20 |
|---------------|--|
| By Opponents | 51 by Eddy Pineiro, at N.Y. Jets, 1/2/22 |

PUNT OF 70 OR MORE YARDS

| By Buccaneers | 71 by Tom Tupa, at New Orleans, 12/1/02 |
|---------------|---|
| By Opponents | 79 by Britton Colquitt, vs. Cleveland, 10/21/18 |

KICKOFF RETURNED FOR A TOUCHDOWN

| By Buccaneers | 89 yards by Micheal Spurlock, at Atlanta, 11/7/10 |
|---------------|--|
| By Opponents | 106 yards by Alvin Kamara, vs. New Orleans, 12/31/17 |

PUNT RETURNED FOR A TOUCHDOWN

| By Buccaneers | 77 yards by Micheal Spurlock, at New Orleans, 12/27/09 |
|---------------|--|
| By Opponents | 74 yards by Jamal Agnew, at Detroit, 12/26/20 |

INTERCEPTION RETURNED FOR A TOUCHDOWN

| By Buccaneers | 31 yards and 15 yards by Mike Edwards, vs. Atlanta, 9/19/21 |
|---------------|---|
| By Opponents | 3 yards by Marlon Davidson, at Atlanta, 12/5/21 |

FUMBLE RETURNED FOR A TOUCHDOWN

| By Buccaneers | 91 yards by Devin White, vs. Atlanta, 12/29/19 |
|---------------|--|
| By Opponents | 69 yards by Jaylon Smith, at Dallas, 12/23/18 |

BLOCKED PUNT

| By Buccaneers | Patrick O'Connor, at Detroit (Sam Martin), 9/27/20 |
|---------------|---|
| By Opponents | Taysom Hill, vs. New Orleans (Bryan Anger), 12/9/18 |

BLOCKED PUNT RETURNED FOR A TOUCHDOWN

| By Buccaneers | 29 yards by Adam Hayward, vs. San Diego, 11/11/12 |
|---------------|---|
| By Opponents | 7 yards by Justin Hardee, at New Orleans, 11/5/17 |

BLOCKED FIELD GOAL

| By Buccaneers | William Gholston, vs. Atlanta, 12/18/17 |
|---------------|---|
| By Opponents | Margus Hunt, at New Orleans, 9/13/20 |

BLOCKED FIELD GOAL RETURNED FOR A TOUCHDOWN

| By Buccaneers | 53 yards by Donnie Abraham, at Minnesota (Gary Anderson kick |
|---------------|--|
| | blocked by Warren Sapp), 10/9/00 |
| By Opponents | NONE |

BLOCKED PAT

| By Buccaneers | Will Gholston, at Carolina, 12/24/17 |
|---------------|--------------------------------------|
| By Opponents | Bravvion Roy, at Carolina, 11/15/20 |

MISSED PAT

| By Buccaneers | Ryan Succop, at Atlanta, 12/5/21 |
|---------------|---|
| By Opponents | Brian Johnson, at New Orleans, 10/31/21 |

TWO-POINT CONVERSION

| By Buccaneers | Jameis Winston run, vs. Atlanta, 12/29/19 |
|---------------|---|
| By Opponents | Le'Veon Bell run, at N.Y. Jets, 1/2/22 |

SAFETY

| By Buccaneers | Shaquil Barrett (tackled Jeff Driskel in end zone), at Denver, 9/27/20 |
|---------------|--|
| By Opponents | Luke Kuechly (tackled Peyton Barber in end zone), at Carolina, 9/12/19 |

-- TEAM --

SCORED 40 OR MORE POINTS

| By Buccaneers | Tampa Bay 45, Miami 17, 10/10/21 |
|---------------|--|
| By Opponents | Seattle 40, Tampa Bay 34 (OT), 11/3/19 |

WON BY 20 OR MORE POINTS

| By Buccaneers | Tampa Bay 32, Carolina 6, 12/26/21 |
|---------------|--------------------------------------|
| By Opponents | New Orleans 38, Tampa Bay 3, 11/8/20 |

WON GAME AFTER TRAILING BY 10 OR MORE POINTS

| By Buccaneers | Tampa Bay 28, N.Y. Jets 24 (after down 24-10), 1/2/22 |
|---------------|---|
| By Opponents | Chicago 20, Tampa Bay 19 (after down 13-0), 10/8/20 |

WON GAME IN OVERTIME

| By Buccaneers | Tampa Bay 33, Buffalo 26 (Perriman 58 TD), 12/12/21 |
|---------------|---|
| By Opponents | Atlanta 28, Tampa Bay 22 (D.Jones 27 interception return), 12/29/19 |

WON GAME IN LAST MINUTE OF REGULATION

| By Buccaneers | Tampa Bay 28, N.Y. Jets 24 (Cyril Grayson 33 rec., |
|---------------|--|
| | 0:15 left), 1/2/22 |
| By Opponents | Atlanta 34, Tampa Bay 32 (Matt Bryant 37 FG |
| | 0:00 left), 12/30/18 |

WON GAME ON NATIONAL TV

| By Buccaneers | Tampa Bay 19, New England 17 (NBC Sunday Night), 10/3/21 |
|---------------|--|
| By Opponents | New Orleans 38, Tampa Bay 3 (NBC Sunday Night), 11/8/20 |

WON BY SHUTOUT

| By Buccaneers | Tampa Bay 21, San Francisco 0, 11/31/10 |
|---------------|---|
| By Opponents | New Orleans 9, Tampa Bay 0, 12/19/21 |

500 OR MORE TOTAL NET YARDS OF OFFENSE

| By Buccaneers | 558, vs. Miami, 10/10/21 |
|---------------|--------------------------------|
| By Opponents | 543, vs. Kansas City, 11/29/20 |

400 OR MORE TOTAL NET YARDS OF OFFENSE

| By Buccaneers | 467, at N.Y. Jets, 1/2/22 |
|---------------|----------------------------|
| By Opponents | 466, vs. Buffalo, 12/12/21 |

200 OR MORE RUSHING YARDS

| By Buccaneers | 210, at Carolina, 11/15/20 |
|---------------|-----------------------------|
| By Opponents | 242, at Baltimore, 12/16/18 |

150 OR MORE RUSHING YARDS

| By Buccaneers | 159, at Carolina, 12/26/21 |
|---------------|----------------------------|
| By Opponents | 150, at N.Y. Jets, 1/2/22 |

400 OR MORE NET YARDS PASSING

| By Buccaneers | 405, at N.Y. Jets, 1/2/22 |
|---------------|--------------------------------|
| By Opponents | 456, vs. Kansas City, 11/29/20 |

300 OR MORE NET YARDS PASSING

| By Buccaneers | 405, at N.Y. Jets, 1/2/22 | |
|---------------|----------------------------|--|
| By Opponents | 331, at L.A. Rams, 9/26/21 | |

OPPONENTS HELD TO LESS THAN 200 YARDS OF NET OFFENSE

| By Buccaneers | 186, at Detroit, 12/26/20 |
|---------------|----------------------------|
| By Opponents | 187, at Carolina, 11/15/20 |

OPPONENTS HELD TO LESS THAN 100 NET PASSING YARDS

| By Buccaneers | 77, at Green Bay, 12/3/17 |
|---------------|-------------------------------|
| By Opponents | 97, vs. New Orleans, 12/28/14 |

OPPONENTS HELD TO LESS THAN 50 RUSHING YARDS

| By Buccaneers | 39, vs. Miami, 10/10/21 |
|---------------|---------------------------|
| By Opponents | 35, at L.A. Rams, 9/26/21 |

SUCCESSFUL ONSIDE KICK

| By Buccaneers | vs. Atlanta (recovered at TB 47 by Russell Shepard), 11/17/13 |
|---------------|--|
| By Opponents | at Washington (recovered at WR 49 by Trent Robinson), 10/25/15 |

FORCED FOUR TURNOVERS

| By Buccaneers | at Indianapolis (5 - 3 fumbles, 2 interceptions), 11/28/21 |
|---------------|--|
| By Opponents | at Dallas (2 fumbles, 2 interceptions), 9/9/21 |

FORCED FIVE TURNOVERS

| By Buccaneers | at Indianapolis (3 fumbles, 2 interceptions), 11/28/21 |
|---------------|--|
| By Opponents | vs. Houston (1 fumble, 4 interceptions), 12/21/19 |

FORCED SIX TURNOVERS

| By Buccaneers | vs. Washington (4 fumbles, 2 interceptions), 11/25/07 |
|---------------|--|
| By Opponents | vs. Carolina (7- 2 fumbles, 5 interceptions), 10/13/19 |

RECOVERED THREE OPPONENT FUMBLES

| By Buccaneers | at Indianapolis, 11/28/21 |
|---------------|---------------------------|
| By Opponents | at Carolina, 12/24/17 |

INTERCEPTED THREE PASSES

| By Buccaneers | vs. Chicago, 10/24/21 |
|---------------|--------------------------|
| By Opponents | vs. New Orleans, 11/8/20 |