



## TAMPA BAY BUCCANEERS 2021-22 SEASON IN REVIEW




RECORD VS. NFC: 8-4 (SOUTH: 4-2, EAST: 3-1, NORTH: 1-0, WEST: 0-Record VS. AFC: 5-0 (EAST: 4-0, South: 1-0) Home Record: 7-1 | Playoffs: 1-1 Road Record: 6-3



# A SEASON TO REMEMBER

## **BUCCANEERS WIN NFC SOUTH DIVISION TITLE, FINISH 14-5**



2021 S

WEEK 9 Bye SEPT. 2

30-17

38-3

## **ONE TEAM ONE CAUSE**

## **13 REGULAR SEASON WINS | MOST IN TEAM HISTORY**

MOS	T CONSECUTIVE 30-POINT PLAYOFF @	AMES
Rank	Team (Dates)	Streak
1.	New Orleans Saints (1/16/10-1/14/12)	6
<b>2t.</b>	Tampa Bay Buccaneers (1/9/21-1/16/22)	5
2t.	Kansas City Chiefs (1/12/19-2/2/20)	5
4t.	New England Patriots (1/14/17-1/13/18)	4
4t.	Pittsburgh Steelers (12/30/78-12/30/79)	4
POIN	IT DIFFERENTIAL AT HOME - 2021 SE	ASON
Rank	Team	Diff.
1.	Tampa Bay Buccaneers	+129

1.	Tampa Bay Buccaneers	+129
2.	Dallas Cowboys	+114
3.	Green Bay Packers	+111
4.	New England Patriots	+106
5.	Buffalo Bills	+88

5

g

N-9

# **PLAYOFF PRESTIGE**



## TOM BRADY

PLAYOFF PASSING TOUCHDOWN LEADERS		
Player (Team if Active) TD		
1. Tom Brady (TB)	86	
2t. Aaron Rodgers (GB)	45	
2t. Joe Montana	45	
4. Brett Favre	44	
5. Peyton Manning	40	

## ALL-TIME PASSING TD LEADERS

	Regular Season + Playoffs	
Pla	Player (Team if Active)	
1.	Tom Brady (TB)	710
2.	Drew Brees	608
З.	Peyton Manning	579
4.	Brett Favre	552
5.	Aaron Rodgers (GB)	494
	-	

MOST SEASONS WITH A PLAYOFF GAME		
Player (Team if Active) Seasons		
1. Tom Brady (TB)	19	
2t. Jerry Rice	16	
2t. Adam Vinatieri	16	
4. Pevton Manning	15	

5. Gary Anderson







10 Starts Most in NFL History Record: 7-3



14

2nd in NFL History Record: 2-3



## THE MOST PLAYOFF WINS IN NFL HISTORY

## **ALL-TIME PLAYOFF WINS LEADERS**

Player (Career Seasons)	
1. Tom Brady (2000-Present)	35
2. Adam Vinatieri (1996-2019)	21
<ol><li>Stephen Gostkowski (2006-Present)</li></ol>	20
4. Bill Romanowski (1988-2003)	18
5t. Rob Gronkowski (2010-Present)	17
5t. Ted Hendricks (1969–83)	17
5t. D.D. Lewis (1968-81)	17
5t. Jerry Rice (1985-2004)	17
5t. Charlie Waters (1970-81)	17

## PLAYOFF PASSING YARDS LEADERS

Player (Team if Active) Yard		
Tom Brady (TB)	13,049	
Peyton Manning	7,339	
Ben Roethlisberger (PIT)	5,972	
Aaron Rodgers (GB)	5,894	
Brett Favre	5,855	
	Tom Brady (TB) Peyton Manning Ben Roethlisberger (PIT) Aaron Rodgers (GB)	

### ALL-TIME PASSING YARDS LEADERS

	Regular Season + Playoffs	
Player (Team if Active)		Yards
1.	Tom Brady (TB)	97,569
2.	Drew Brees	85,724
З.	Peyton Manning	79,279
4.	Brett Favre	77,693
5.	Ben Roethlisberger (PIT)	70,060

### PLAYOFF GAMES PLAYED LEADERS

Player (Career Seasons) Ga		Games Played
1.	Tom Brady (2000-Present)	47
2.	Adam Vinatieri (1996-2019)	32
Зt.	Jerry Rice (1985-2004)	29
Зt.	Stephen Gostkowski (2006-2020)	29
5.	Pevton Manning (1998-2015)	27

## **PLAYOFF GAMES PLAYED LEADERS** AMONG CURRENT BUCCANEERS...

Player (Position)	Plavoff GP
Tom Brady (QB)	47
Rob Gronkowski (TE)	22
Richard Sherman (CB)	15
Ndamukong Suh (DT)	12
Ross Cockrell (CB)	11
Shaquil Barrett (OLB)	10
Jason Pierre-Paul (OLB)	10
Ryan Succop (K)	10

# PRF(



	PLAYOFF RECEIVING YARDS BY A TE		
Pla	ayer	Yards	
1.	Rob Gronkowski	1,389	
2.	Travis Kelce	1,196	
З.	Dallas Clark	847	
4.	Keith Jackson	834	
5.	Shannon Sharpe	814	

PLAYOFF RECEPTIONS BY A TE		
Player (Team if Active) Receptions		
1. Rob Gronkowski (TB)	98	
2. Travis Kelce (KC)	96	
3. Dallas Clark	64	
4t. Shannon Sharpe	62	
4t. Jay Novacek	62	

PLAYOFF RECEIVING YARDS		
Player (Team if Active)	<b>Yards</b>	
1. Jerry Rice	2,245	
2. Julian Edelman	1,442	
3. Rob Gronkowski (TB)	1,389	
4. Michael Irvin	1,315	
5. Cliff Branch	1,289	



## **ROB GRONKO**

PLAYOFF RECEIVING TD BY A TE		
Play	er (Team if Active)	TD
1. R	ob Gronkowski (TB)	15
2. T	ravis Kelce (KC)	11
3t. D	ave Casper	7
3t. V	ernon Davis	7
5t. K	eith Jackson	6
5t. Ja	ay Novacek	6
	PLAYOFF RECEIVING TOUCHDOWNS	

Pla	iyer (Team if Active)	TD	
1.	Jerry Rice	22	
2.	Rob Gronkowski (TB)	15	
З.	John Stallworth	12	
4.	Travis Kelce (KC)	11	
5t.	Fred Biletnikoff/Larry Fitzgerald	10	
5t.	Antonio Freeman/Randy Moss/Hines Ward	10	

ACTIVE PLAYOFF QB HITS LEADERS		
Player (Team)1. Trey Flowers (DET)2. Ndamukong Suh (TB)3. Frank Clark (KC)4. Von Miller (LAR)5. Whitney Mercilus (GB)	<b>QBH</b> 22 <b>18</b> 16 14 13	
ACTIVE PLAYOFF SACK LEAD	ERS	
Player (Team)         1. Frank Clark (KC)         2. Von Miller (LAR)         3t. Ndamukong Suh (TB)         3t. Jerry Hughes (BUF)         3t. Whitney Mercilus (GB)	<b>Sacks</b> 11.0 8.5 <b>7.0</b> 7.0 7.0	
ACTIVE PLAYOFF INT LEADE	RS	
Player (Team)	INT	
<ol> <li>Richard Sherman (TB)</li> <li>Duron Harmon (ATL)</li> <li>Sean Murphy-Bunting (TB)</li> <li>Adrian Amos (GB)</li> <li>Marcus Peters (BAL)</li> </ol>	4 4 3 3 3	





ACTIVE PLAYOFF RECEIVING YARDS		
Pla	ayer (Team)	Yards
1.	Rob Gronkowski (TB)	1,389
2.	Travis Kelce (KC)	1,196
З.	Tyreek Hill (KC)	1,003
4.	Larry Fitzgerald (Free Agent)	942
5.	Antonio Brown (Free Agent)	918

## **2021-22 SEASON IN REVIEW**

## PATH TO THE PLAYOFF

## **MOST GAMES SCORING 30+ POINTS**

2021 Regular Season + Playoffs

Team	Games (Record)
1t. Tampa Bay Buccaneers	11 (11-0)
1t. Buffalo Bills	11 (9–2)
1t. Kansas City Chiefs	11 (9–2)
4t. Arizona Cardinals	9 (8-1)
4t. Los Angeles Rams	9 (9-0)

## **MOST HOME WINS**

2021 Regular Season + Playoffs

Team	<b>Home Wins</b>
1. Kansas City Chiefs	9
<b>2t. Tampa Bay Buccaneers</b>	8
2t. Green Bay Packers	8
4t. Buffalo Bills	7
4t. Tennessee Titans	7
MOST POINTS PER GAME 2021 Regular Season + Playoffs	
Team	PPG
1. Dallas Cowboys	30.4
2. Tampa Bay Buccaneers	30.0
3. Buffalo Bills	29.8
4. Kansas City Chiefs	29.7
5. Los Angeles Chargers	27.9
HIGHEST POINT DIFFERENT	AL

	2021 Regular Season + Playoffs		
Te	am	Differential	
1.	Buffalo Bills	+218	
2.	Tampa Bay Buccaneers	+171	
З.	Dallas Cowboys	+166	
4.	Kansas City Chiefs	+143	
5.	New England Patriots	+129	
	-		

## HIGHEST YARDAGE DIFFERENTIAL

2021 Regular Season + Playoffs - Net Yardage

Team		Differential
1.	Buffalo Bills	+1,903
2.	Tampa Bay Buccaneers	+1,207
З.	San Francisco 49ers	+1,100
4.	Dallas Cowboys	+918
5.	Kansas City Chiefs	+825





### **MOST TEAM TAKEAWAYS**

2021 Regular Season + Playoffs

Team		ΤΑ
1.	Tampa Bay Buccaneers	36
2.	Dallas Cowboys	35
З.	Indianapolis Colts	33
	Buffalo Bills	32
5t.	Kansas City Chiefs/New England Patriots	30

## POINTS OFF TURNOVERS DIFFERENTIAL

2021 Regular Season + Playoffs

Team		POT Diff.
1.	Dallas Cowboys	+84
2.	Green Bay Packers	+76
3.	Tampa Bay Buccaneers	+66
4.	Indianapolis Colts	+52
5.	Arizona Cardinals	+40

### **MOST TEAM QUARTERBACK HITS**

2021 Regular Season + Playoffs

Team		QBH
1.	Tampa Bay Buccaneers	140
2.	Miami Dolphins	121
З.	San Francisco 49ers	116
4t.	Dallas Cowboys	112
4t.	Las Vegas Raiders	112

## **FEWEST SACKS ALLOWED/PASS PLAY**

2021 Regular Season + Playoffs

Te	am	Sacked %
1.	Tampa Bay Buccaneers	3.5
2.	Buffalo Bills	3.9
З.	Kansas City Chiefs	4.2
4.	Los Angeles Chargers	4.4
5.	Minnesota Vikings	4.7

## **MOST YARDS/PLAY - OFFENSE**

2021 Regular Season + Playoffs

Team	Yds/Play
1. Kansas City Chiefs	6.11
2. Los Angeles Rams	6.02
3. San Francisco 49ers	5.98
4. Tampa Bay Buccaneers	5.94
5. Dallas Cowboys	5.91

# SIONAL RO



# 21-30

## LOSS TO THE RAMS - THE BUCCANEERS 24-POINT COMEBACK FELL JUST SHORT AFTER TAMPA BAY TIED IT AT 27

## MOST POSTSEASON SCRIMMAGE YARDS

Buccaneers Franchise Playoff History Player Yards **Leonard Fournette** 555 1. 2. Mike Alstott 502 3. **Mike Evans** 440 4. Warrick Dunn 387 5. Keyshawn Johnson 375

#### POSTSEASON SCRIMMAGE TD MOST

Buccaneers Franchise Playoff History

Pla	Player		
1.	Mike Alstott	7	
2.	Leonard Fournette	6	
3.	Mike Evans	4	
4.	Rob Gronkowski	3	
5t.	Three Players Tied	2	



## **CONSECUTIVE PLAYOFF GAMES WITH TD**

NF	L Playoff History	
Player (Team, Dates)		Streak
1. Thurman Thomas (BUF,	1/17/93-1/2/99)	9
2t. Emmitt Smith (DAL, 1/23	/94-12/28/96)	8
2t. John Stallworth (PIT, 12)		8
4t. Leonard Fournette (J	AC/TB, 1/14/18-F	resent) 7
4t. Marcus Allen (RAIDERS)	1/8/83-1/5/86)	7
4t. Terrell Davis (DEN, 1/4/9	7-1/17/99)	7
4t. David Givens (NE, 1/18/0	4-1/14/06)	7
4t. John Riggins (WAS, 1/15/	83-12/30/84)	7

## **MOST SINGLE-GAME FUMBLE RECOVERIES**

Buccaneers Franchise Playoff History

Opponent, Date	FR
1. vs. LAR, 1/23/22	4
2. vs. SF, 1/12/03	3
3t. at NO, 1/17/21	2
3t. at PHI, 1/19/03	2
5. Many Games Tied	1

#### MOST **POSTSEASON RECEIVING YARDS**

**Buccaneers Franchise Playoff History** Player Yards **Mike Evans** 440 1. 2. Keyshawn Johnson 375 232 **Chris Godwin** 3. **Rob Gronkowski** 226 4.



					<u> </u>			_
DST			10	1 = 1	머ㅋ		1.11	-
								9

**Buccaneers Franchise Playoff History** 

Player		Receptions
1.	Mike Evans	28
2.	Leonard Fournette	27
З.	Warrick Dunn	26
4.	Keyshawn Johnson	23
5.	Mike Alsott	21



**31-15** 

## WIN OVER PHILADELPHIA - EXTENDED THE FRANCHISE'S Longest playoff win streak to five games



## LARGEST PLAYOFF MARGIN OF VICTORY

Buccaneers Playoff History

Opponent, Date	Margin
1. vs. Oakland, 1/26/03	+27
2. vs. San Francisco, 1/12/03	+25
3. vs. Kansas City, 2/7/21	+22
4. at Philadelphia, 1/19/03	+17
5. vs. Philadelphia, 1/16/22	+16

## PLAYOFF SINGLE-GAME RECEPTIONS

Buccaneers Playoff History	
Player, Opponent, Date	Rec.
<b>1t. Mike Evans (vs. PHI, 1/16/22)</b>	9
1t. Leonard Fournette (vs. LAR, 1/23/22)	9
<b>3t. Mike Evans (vs. LAR, 1/23/22)</b>	8
3t. Warrick Dunn (at PHI, 1/12/02)	8
5. Joey Galloway (vs. WAS, 1/7/06)	7
PLAYOFF SINGLE-GAME RECEIVING	YDS
Buccaneers Playoff History	
Player, Opponent, Date	<b>Yards</b>

riayer, opponent, bate	i di us
1t. Mike Evans (vs. LAR, 1/23/22)	119
1t. Mike Evans (at WAS, 1/9/21)	119
<b>3. Mike Evans (vs. PHI, 1/16/22)</b>	117
4. Chris Godwin (at GB, 1/24/21)	110
5. Keyshawn Johnson (at PHI, 12/31/00)	106



## MOST PLAYOFF SINGLE-GAME TAKEAWAYS

Buccaneers Playoff History

Op	Opponent, Date		
1t.	vs. Oakland, 1/26/03	5	
1t.	vs. San Francisco, 1/12/03	5	
3t.	vs. Los Angeles Rams, 1/23/22	4	
Зt.	at New Orleans, 1/17/21	4	
5t.	vs. Philadelphia, 1/16/22 & Two Other Games Tied	3	

## **HIGHEST SINGLE-GAME PASSER RATING**

Buccaneers Playoff History	
Player, Opponent, Date	Rating
1. Tom Brady (vs. KC, 2/7/21)	125.8
2. Tom Brady (vs. PHI, 1/16/22)	115.2
3. Tom Brady (at WAS, 1/9/21)	104.3
4. Tom Brady (at NO, 1/17/21)	92.9
5. Brad Johnson (at PHI, 1/19/03)	82.8

## **MOST PLAYOFF RECEIVING TDS**

Buccaneers Playoff History

Player		Rec. TD
1.	Mike Evans	4
2.	Rob Gronkowski	3
Зt.	Antonio Brown	2
Зt.	Keenan McCardell	2
5.	Many Players Tied	1





### THE GREATEST OF ALL TIME

• Tom Brady joined Drew Brees as the only players in NFL history with 40-or-more touchdown passes in back-to-back seasons and threw for the third-most passing yards in a single season in NFL history (5,316).



Brady also became just the third player in NFL

history to lead the league in yards, touchdowns, completions and attempts in a season.

#### 2021 PASSING TOUCHDOWN LEADERS

Player (Team)	Passing TD
1. Tom Brady (TB)	43
2. Matthew Stafford (LAR)	41
3t. Justin Herbert (LAC)	38
3t. Patrick Mahomes (KC)	37
3t. Dak Prescott (DAL)	37
3t. Aaron Rodgers (GB)	37

#### **2021 PASSING YARDS LEADERS**

Player (Team)		Passing Yards
1.	Tom Brady (TB)	5,316
2.	Justin Herbert (LAC)	5,014
З.	Matthew Stafford (LAR)	4,886
4.	Patrick Mahomes (KC)	4,839
5.	Derek Carr (LV)	4,804

### **THE GIFT OF 'GRONK'**

• Since returning from injury in Week 11, Gronkowski ranks second among all NFL tight ends with 618 receiving yards. He also ranks third among all tight ends in receiving yards/game this season (66.8).

· In Week 18 vs. Carolina, Gronkowski hauled in seven

receptions for 137 yards, the second-most receiving yards by a tight end in a single game in franchise history.

• It was the 32nd 100-yard receiving performance for Gronkowski, surpassing Tony Gonzalez (31) for the most-such games by a tight end in NFL history.

#### MOST 100-YARD GAMES BY A TE - NFL HISTORY

Player	Games
1t. Rob Gronkowski	32
1t. Tony Gonzalez	31
3. Travis Kelce	29
4. Kellen Winslow	24
5. Jackie Smith	22

#### **MOST RECEIVING YARDS/GAME BY A TE - 2021 SEASON**

Player (Current Team)	YPG
1. Mark Andrews (BAL)	80.1
2. Travis Kelce (KC)	70.3
3. Rob Gronkowski (TB)	66.8
4. George Kittle (SF)	65.0
5. Darren Waller (LV)	60.5

### A LEAGUE OF HIS OWN

• With 1,035 yards in 2021, Mike Evans became the first player in NFL history with 1,000-or-more receiving yards in each of his first eight NFL seasons, surpassing Randy Moss (first six seasons). His 8 consecutive 1,000-yard seasons are tied for the third-longest streak in NFL



history at any point in a player's career. Evans also finished second in the NFL in receiving touchdowns (14).

#### **RECEIVING TOUCHDOWN LEADERS - 2021 SEASON**

Player (Team)		TD
1.	Cooper Kupp (LAR)	16
2.	Mike Evans (TB)	14
З.	Ja'Marr Chase (CIN)	13
4.	DK Metcalf (SEA)	12
5.	Davante Adams (GB)	11

#### **RECEIVING TOUCHDOWN LEADERS - TEAM HISTORY**

Player (Seasons)		TD
1.	Mike Evans (2014-Present)	75
2.	Jimmie Giles (1978–86)	34
З.	Cameron Brate (2014-Present)	33
4.	Kevin House (1980-86)	31
5.	Chris Godwin (2017-Present)	29

#### SOLID UP FRONT

 $\cdot$  Since the start of the 2020 season, Tampa Bay ranks first in sacks allowed per pass attempt (3.2%) and leads the NFL in most games without allowing a sack (11).

#### SACKS ALLOWED PER PASS ATTEMPT - (2020-21)

Team		Sacks Allowed %
1.	Tampa Bay Buccaneers	3.2
2.	Pittsburgh Steelers	3.8
З.	Kansas City Chiefs	3.8
4.	Buffalo Bills	4.1
5.	Los Angeles Rams	4.5



#### **GAMES WITHOUT ALLOWING A SACK - (2020-21)**

Team		Games
1.	Tampa Bay Buccaneers	11
2.	Buffalo Bills	8
Зt.	Cleveland Browns	7
Зt.	Kansas City Chiefs	7
Зt.	Pittsburgh Steelers	7
		7

# **DEFENSIVE NOTES**

## THE BUZZ AROUND BOWLES' DEFENSE





Buccaneers Defensive Coordinator Todd Bowles inherited the league's 27th-ranked defense. Since joining Tampa Bay, Bowles completely transformed the team's defensive unit, finishing as the league's sixth-ranked defense in 2020 and ranking ninth overall since 2019.

#### POINTS ALLOWED/GAME RANKINGS - 2021 SEASON

Team		Opp. PPG
1.	Buffalo Bills	17.0
2.	New England Patriots	17.8
З.	Denver Broncos	18.9
4.	New Orleans Saints	19.7
5.	Tampa Bay Buccaneers	20.8
6.	Tennessee Titans	20.8
7.	Dallas Cowboys	21.1
8.	Kansas City Chiefs	21.4
9t.	Indianapolis Colts	21.5
9t.	San Francisco 49ers	21.5

## TALLY UP THE TAKEAWAYS



 The Buccaneers defense has been one of the best in the league in creating turnovers since **Todd Bowles** took over as defensive coordinator in 2019. From the start of the 2019 season, Tampa Bay ranks fourth in takeaways and first in points off turnovers.

### NFL TEAM TAKEAWAYS (2019-21)

Team		ТА
1.	New England Patriots	88
2.	Pittsburgh Steelers	87
3.	Tampa Bay Buccaneers	82
4.	Indianapolis Colts	81
5.	Buffalo Bills	79

#### POINTS OFF TAKEAWAYS (2019-21)

Team		Points
1.	Tampa Bay Buccaneers	331
2.	Green Bay Packers	282
Зt.	Dallas Cowboys	269
Зt.	Pittsburgh Steelers	269
5.	New England Patriots	267

Tea	am	SS
1.	Arizona Cardinals	30
2.	Tampa Bay Buccaneers	26
З.	Pittsburgh Steelers	22
4.	Philadelphia Eagles	20
5.	Four Teams Tied	19
	TEAM SACK LEADERS - (2019-21)	
Tea	am	Sacks
1.	Pittsburgh Steelers	165.0
2.	Los Angeles Rams	153.0

1	Tampa Bay Buggapoore	262	
Te	Team QB		
TEAM QB HITS LEADERS - (2019-21)			
5.	Washington Football Team	131.0	
Зt.	New Orleans Saints	142.0	
3t.	Tampa Bay Buccaneers	142.0	
2.	Los Angeles Rams	153.0	

- No 1	lampa bay buccaneers	332
2.	Pittsburgh Steelers	343
З.	New Orleans Saints	326
4.	Baltimore Ravens	316
5.	Philadelphia Eagles	290

### TACKLES FOR LOSS - (2019-21)

Team		TFL
1.	Pittsburgh Steelers	289
2.	Buffalo Bills	263
3.	Tampa Bay Buccaneers	262
4.	Arizona Cardinals	260
5.	San Francisco 49ers	257

## ROUGHING UP THE RUN GAME



• Tampa Bay led the NFL in run defense in 2019 & 2020, becoming the first team to accomplish that feat since the Minnesota Vikings (2006-08).

Since Bowles took over in 2019, the Buccaneers lead the NFL in rushing yards per attempt allowed and rushing yards per game allowed.

### NFL RUSHING YARDS PER ATTEMPT ALLOWED (2019-21)

Rank	Team	Opp. Rush Avg.
1.	Tampa Bay Buccaneers	3.72
2.	New Orleans Saints	3.92
3.	Los Angeles Rams	3.94
4.	New York Jets	3.99
5.	Indianapolis Colts	4.08

#### NFL FEWEST RUSH YARDS ALLOWED PER GAME (2019-21)

Rank	Team	Y/G
1.	Tampa Bay Buccaneeers	82.5
2.	New Orleans Saints	92.9
3.	Baltimore Ravens	95.3
4.	Indianapolis Colts	99.4
5.	Los Angeles Rams	102.5

|--|

BUCCAN	EERS RA	NKINGS
CATEGORY	STAT	RANK
TOTAL OFFENSE	405.9	2nd
RUSH OFFENSE	98.4	26th
PASS OFFENSE	307.6	1st
TOTAL DEFENSE	331.5	13th
RUSH DEFENSE	92.5	3rd
PASS DEFENSE	238.9	21st
POINTS SCORED	30.1	2nd
POINTS ALLOWED	20.8	5th
SACKS	47.0	7th
SACKS ALLOWED	23.0	1st
TURNOVER MARGIN	+10	6th

BUCCANEERS



N	FC RANK	NFL RANK
<b>SHAQUIL BARRETT</b> Strip Sacks (3) Fumble Recoveries (2) Quarterback Hits (22) Sacks (10.0) Forced Fumbles (3)	t-3rd t-5th t-7th 9th t-9th	t-5th t-8th t-14th 15th t-13th
<b>TOM BRADY</b> Passing Yards (5,316) Passing Touchdowns (43) Completions (485) Passing First Downs (269) Completions of 20+ Yards (75) Completions of 25+ Yards (42) 300-Yard Passing Games (9) 400-Yard Passing Games (3) Passing TD Percentage (6.0) Pass TD-INT Ratio (3.58) Completion Percentage (67.5) Passer Rating (102.1) Yards Per Pass Attempt (7.39)		1st 1st 1st 1st 1st t-1st t-1st 5th 6th 9th 7th 12th
<b>MIKE EVANS</b> Receiving Touchdowns (14) Receiving First Downs Receptions of 20+ Yards (20) Receptions of 25+ Yards (11)	2nd 5th t-5th t-7th	2nd t-12th t-6th t-9th

RUSHING YARDS	Leonard Fournette (812)
RUSHING TDS	Leonard Fournette (8)
PASSER RATING	Tom Brady (102.1)
PASSING YARDS	Tom Brady (5,316)
PASSING TDS	Tom Brady (43)
RECEPTIONS	Chris Godwin (98)
<b>RECEIVING YARDS</b>	Chris Godwin (1,103)

LEADERS

TEAM

2021 REGULAR SEAS

. .



----

Mike Evans (14)

Devin White (128)

Shaquil Barrett (10.0)

Mike Edwards (3)

### LEONARD FOURNETTE \_ .

**RECEIVING TDS** 

TACKLES

SACKS

INTERCEPTIONS

Rushing Touchdowns (8) Scrimmage First Downs (75) Rushing Yards (812) Rush Yards After Contact (649) Scrimmage Yards (1,266) Scrimmage Touchdowns (10) Yards Per Rush (4.51)	t-4th 5th 8th 9th 9th t-9th 10th	t-10th t-9th 19th 19th 17th t-14th 19th
<b>CHRIS GODWIN</b> Yards After Catch (586) Receptions (98) Receiving First Downs (55) Receiving Yards (1,103)	4th 4th 6th 7th	6th 11th 14th 15th
<b>RYAN SUCCOP</b> Extra Points Made (56) FG Made of 40+ Yards (7) Kicking Points (131) Field Goals Made (25)	1st t-4th 5th t-9th	1st t-13th 10th t-18th
<b>DEVIN WHITE</b> Solo Tackles (87)	t-6th	t-10th
<b>ANTOINE WINFIELD JR.</b> Fumble Recoveries (3)	t-1st	t-1st

# RECORDS & MILESTONES

## **TOM BRADY**

- 15 Pro Bowl Selections, the most in NFL history.
- 84,52 career passing yards, the most by a player in NFL history.
- 7,263 career completions, the most by a player in NFL history.
- 485 completions, the most in a single season in NFL history.
- $\cdot$  5,316 passing yards, the third-most in a single season in NFL history.

## **MIKE EVANS**

 Eight-straight seasons with 1,000-or-more receiving yards to begin his career, the longest-such streak in NFL history.







## **ROB GRONKOWSKI**

- 32 career 100-yard receiving performances, the most by a tight end in NFL history.
- 36 career 100-yard receiving performances including the postseason, tied for the most by a tight end in NFL history.
- 9,286 receiving yards, the fifth-most by a tight end in NFL history.
- 20 games with multiple touchdown receptions, the second-most by a tight end in NFL history.

## **TEAM SINGLE-SEASON FRANCHISE RECORDS**

## **BUCCANEERS TEAM**

- 13 regular season wins in 2021, the most wins in a single season in team history.
- · .765 winpercentage, the highest in franchise history.
- 7 home wins in 2021, tied for the most in a single season in team history.
- 5 wins vs. AFC opponents, the most in team history.
- 511 points scored, the most in franchise history.
- 63 total touchdowns, the most in franchise history.
- +158 point differential, the largest in team history.



## **BUCCANEERS OFFENSE**

- 61 offensive touchdowns, the most in team history.
- 43 passing touchdowns, the most in franchise history.
- 18 rushing touchdowns, tied for the second-most in team history.
- 6,901 total yards, the most in franchise history.
- 5,229 net passing yards, the most in team history.
- 7.15 yards per passing play, the highest mark in franchise history.
- 6.06 yards per play, the highest mark in team history.
- 404 first downs, the most in franchise history.
- 273 passing first downs, the most in team history.
- 47.1 third-down conversion percentage, the best mark in franchise history.
- 731 passing attempts, the most in team history.
- 492 completions, the most in franchise history.
- 67.3 completion percentage, the best mark in team history.

## **BUCCANEERS DEFENSE**

• 47.0 sacks, tied for the third-most in a single season in franchise history.

## **INDIVIDUAL SINGLE-SEASON BUCS RECORDS**

## **TOM BRADY**

- 5,397 combined passing and rushing yards, the most in franchise history.
- 5,316 passing yards, the most in team history.
- 43 passing touchdowns, the most in franchise history.
- 485 completions, the most in team history.
- 67.5 completion percentage, the second-highest in franchise history.
- 102.1 passer rating, the second-best mark in team history.
- 1.67 interception percentage, the fifth-lowest in franchise history.
- 228 consecutive passes without an interception, the longest streak in team history (9/9/21-10/14/21).
- 10 300-yard passing games, the second-most in franchise history.
- 18 consecutive completions (10/31/21), the longest streak in team history.
- 105 pass attempts without being sacked, the thirdlongest streak in franchise history.

## **MIKE EDWARDS**

• 2 defensive touchdowns, tied for the most in franchise history.



## **MIKE EVANS**

- 14 total touchdowns, the most in franchise history.
- 14 receiving touchdowns, the most in team history.

## **CHRIS GODWIN**

• Six-straight games with a touchdown (12/20/20-9/26/21), tied for the longest streak in team history.

## **RYAN SUCCOP**

- 131 points scored, tied for the second-most in team history.
- 56 extra points made, the most in franchise history.

## **TEAM SINGLE-GAME FRANCHISE RECORDS**

## TEAM SINGLE-GAME RECORDS

- 48 points scored vs. Atlanta (9/19), tied for the secondmost in franchise history.
- 6 offensive touchdowns vs. Miami (10/10), tied for the second-most in team history.
- 4 rushing touchdowns vs. Indianapolis (11/28), tied for the most in franchise history.
- 5 passing touchdowns vs. Atlanta (9/19), tied for the second-most in team history.
- 5 passing touchdowns vs. Miami (10/10), tied for the second-most in franchise history.
- +35 point differential vs. Chicago, tied for the fourthlargest win in team history.
- 558 total yards vs. Miami (10/10), the fourth-most in franchise history.
- 33 first downs vs. Miami (10/10), the second-most in team history.
- 26 passing first downs vs. Miami (10/10), the most in franchise history.
- 24 passing first downs at LA Rams (9/26), tied for the second-most in team history.



## **TEAM SINGLE-GAME RECORDS**

- 41 completions at LA Rams (9/26), the most in franchise history. 38 completions at Atlanta (12/5), tied for the third-most in team history.
- -1 rushing yard allowed at New England (10/3), the fewest rushing yards allowed in franchise history.
- -0.13 opponent rush average at New England (10/3), the lowest mark allowed in team history.
- 7.0 sacks at Carolina (12/26), tied for the fourth-most in franchise history.

## **INDIVIDUAL SINGLE-GAME BUCS RECORDS**

## TOM BRADY

- $\cdot$  432 passing yards at LA Rams (9/26), the fifth-most in franchise history.
- 41 completions at LA Rams (9/26), the most in team history.
- 38 completions at Atlanta (12/5), tied for the third-most in franchise history.
- 5 touchdown passes vs. Atlanta (9/19), tied for the most in team history.
- 5 touchdown passes vs. Miami (10/10), tied for the most in franchise history.

## LEONARD FOURNETTE

- 24 points scored at Indianapolis (11/28), tied for the most in franchise history.
- 4 touchdowns at Indianapolis (11/28), tied for the most in team history.
- 3 rushing touchdowns at Indianapolis (11/28), tied for the second-most in franchise history.



## **CHRIS GODWIN**

 15 receptions at Atlanta (12/5), the most in franchise history.

## MIKE EDWARDS

• 2 defensive touchdowns vs. Atlanta (9/19), tied for the most in team history.

## SINGLE POSTSEASON FRANCHISE RECORDS

## **BUCCANEERS OFFENSE**

- 58 points scored, the third-most in franchise history.
- 29.0 points per game, the third-highest mark in team history.
- 708 total net yards, the third-most in team history.
- 551 net passing yards, the third-most in franchise history.
- 59 completions, the second-most in team history.
- 64.8 completion percentage, the second-best mark in franchise history.
- 43 first downs, the third-most in team history.
- 28 passing first downs, the third-most in franchise history.
- $\cdot \quad$  7 touchdowns, the third-most in franchise history.
- 4 rushing touchdowns, tied for the most in team history.
- 3 passing touchdowns, the third-most in franchise history.

## **BUCCANEERS DEFENSE**

- 84.0 rushing yards allowed per game, the third-fewest in franchise history.
- 7 total takeaways, the third-most in team history.
- 5 opponent fumble recoveries, the most in franchise history.
- 4 fumbles forced, tied for the second-most in team history.



## SINGLE POSTSEASON INDIVIDUAL RECORDS

## TOM BRADY

- 59 completions, the second-most in franchise history.
- 600 passing yards, the third-most in team history.
  3 passing touchdowns, the third-most in franchise
- S passing touchdowns, the third-most in tranchise history.
   64.8 completion percentage the second history.
- 64.8 completion percentage, the second-highest in team history.
- 90.0 passer rating, the second-best mark in franchise history.
- · 28 passing first downs, the third-most in team history.

## LEONARD FOURNETTE

• 2 rushing touchdowns, tied for the third-most in franchise history.

## **RYAN SUCCOP**

- 16 points scored, tied for the fifth-most in franchise history.
- $\cdot$  3 field goals made, tied for the third-most in team history.
- 7 extra points made, the third-most in franchise history.



## **MIKE EVANS**

- 236 receiving yards, the most in franchise history.
- 118.0 receiving yards per game, the most in team history.
- 17 receptions, the second-most in franchise history.
- 2 receiving touchdowns, tied for the most in team history.
- 10 receiving first downs, tied for the second-most in franchise history.
- 236 scrimmage yards, the fourth-most in team history.

## **SINGLE GAME POSTSEASON RECORDS**

## **BUCCANEERS TEAM**

- 31 points scored vs. Philadelphia (1/16), tied for the second-most in team history.
- +16 point differential vs. Philadelphia (1/16), the fifthbest mark in franchise history.
- 4 touchdowns vs. Philadelphia (1/16), tied for the second-most in team history.
- 359 net yards vs. LA Rams (1/23), the third-most in franchise history.
- 308 net passing yards vs. LA Rams (1/23), the secondmost in team history.
- 2 rushing touchdowns vs. Philadelphia (1/16), tied for the most in franchise history.
- 2 rushing touchdowns vs. LA Rams (1/23), tied for the most in team history.
- 4 takeaways vs. LA Rams (1/23), tied for the third-most in franchise history.
- 3 takeaways vs. Philadelphia (1/16), tied for the fifthmost in team history.



## **SINGLE GAME POSTSEASON RECORDS**

## **TOM BRADY**

- $\cdot$   $\,$  30 completions vs. LA Rams (1/23), the most in team history.
- 29 completions vs. Philadelphia (1/16), the most in franchise history.
- 329 passing yards vs. LA Rams (1/23), the secondmost in team history.

## LAVONTE DAVID

• 11 tackles vs. LA Rams (1/23), tied for the fourth-most in franchise history.

## **MIKE EVANS**

- 119 receiving yards vs. LA Rams (1/23), tied for the most in team history.
- 117 receiving yards vs. Philadelphia (1/16), the thirdmost in franchise history.
- 9 receptions vs. Philadelphia (1/16), tied for the most in team history.
- 8 receptions vs. LA Rams (1/23), tied for the third-most in franchise history.

## LEONARD FOURNETTE

- 12 points scored vs. LA Rams (1/23), tied for the second-most in team history.
- 2 rushing touchdowns vs. LA Rams (1/23), tied for the most in franchise history.
- 2 total touchdowns vs. LA Rams (1/23), tied for the most in team history.
- $\cdot$  9 receptions vs. LA Rams (1/23), tied for the most in franchise history.



## **BRADLEY PINION**

- 53.0 gross punting average vs. LA Rams (1/23), the best mark in team history.
- 48.7 gross punting average vs. Philadelphia (1/16), the second-best mark in franchise history.
- 43.7 net punting average vs. Philadelphia (1/16), the best mark in team history.
- 61-yard punt vs. Philadelphia (1/16), the longest punt in franchise playoff history.

## **BRUCE ARIANS POSTSEASON NOTABLES**



## BUCCANEERS HEAD COACH PLAYOFF HISTORY

<u>Coach</u>	Record	Winning %		
Bruce Arians	5-1	.833		
Jon Gruden	3-2	.600		
Tony Dungy	2-4	.333		
John McKay	1-3	.250		

## PLAYOFF WIN PERCENTAGE BY A HEAD COACH

ACTIVE HEAD COACHES - MINIMUM 5 PLAYOFF GAMES

Coach	Record	Winning %
1. Kyle Shanahan	4-1	.800
2. Bill Belichick	31-13	.705
3. Bruce Arians	6-3	.667
4. Sean McVay	5-3	.625
5. John Harbaugh	11-8	.579

# HC BRUCE ARIANS

## CAREER HIGHLIGHTS

- X In addition to leading the Buccaneers to a Super Bowl LV title in 2020, Arians is a two-time Associated Press NFL Coach of the Year, earning the award in 2012 (Indianapolis Colts) and in 2014 (Arizona Cardinals).
- X He is the only coach in NFL history to earn the award multiple times in a three-year span with different teams and is one of only 12 coaches in NFL history to win the award multiple times.
- X Prior to his time with the Colts, Arians spent eight seasons with the Steelers, five as offensive coordinator (2007-11) and three as the wide receivers coach (2004-06). During his tenure as the offensive coordinator, the Steelers had a 55-25 record, tying Green Bay for the secondbest mark in the NFL during that span.
- X Pittsburgh won three AFC North Division titles, two AFC Championships and earned a victory in Super Bowl XLIII over the Cardinals. Arians was also part of the Steelers' Super Bowl XL win as the team's wide receivers coach.

## ARIZONA CARDINALS

- X During his time in Arizona, Arians compiled a 49-30-1 regular season record (.619 winning percentage). The Cardinals' 49 wins during that span were the seventh-most in the NFL and the third-most in the NFC. Arians won 50 total games in Arizona (49 regular season, one postseason), finishing as the winningest coach in franchise history. His 49 regular season wins are also the most by any coach in Cardinals history.
- X In 2015, Arians led the Cardinals to a franchise record 13 wins, which also featured the team's first-ever postseason bye and second-ever appearance in the NFC Championship Game.
- X Under Arians, the Cardinals offense set several single-season team records, including points scored (489 in 2015), total touchdowns (59 in 2015), total net yards (6,533 in 2015) and first downs (373 in 2015).





## **COACHING CAPSULE**

28th NFL Season (8th as Head Coach) BUCCANEERS HEAD COACH: 3rd Year REGULAR SEASON RECORD: 88-51-1 (.632)\* INDIANAPOLIS COLTS: 9-3 (.750)\* ARIZONA CARDINALS: 49-30-1 (.619) TAMPA BAY BUCCANEERS: 31-18 (.633) POSTSEASON RECORD: 6-3 (.667)

\*Interim Head Coach

among all active head coaches in playoff win percentage (min. 5 games).

## TAMPA BAY BUCCANEERS

- X Bruce Arians was named the 12th head coach in franchise history on Jan 8, 2019.
- X The Buccaneers set a franchise record with 13 wins in 2021, while clinching the organization's first NFC South Divisional title since 2007. Tampa Bay finished with the league's second-best yardage differential and fourth-best point differential for the 2021 regular season. The Buccaneers led the NFL in passing yards per game and ranked second in the league in both total yards per game and points scored per game.
- X In 2020, Arians led Tampa Bay to 11 wins, tying its third-most in team history. The Buccaneers also clinched their first playoff berth since 2007 and won the franchise's second Super Bowl. Arians' team ranked first in rush defense, third in scoring, fourth in pass offense, sixth in total defense and seventh in total offense.
- X In his first season with the Buccaneers in 2019, Arians led Tampa Bay to a two-win improvement over the previous season, guiding the team to a 5-3 record over the last eight games to finish 7-9. The Buccaneers 5-3 record on the road matched the thirdbest road mark in team history.

## **INDIANAPOLIS COLTS**

- X Arians went to Arizona after spending the 2012 season with Indianapolis. Hired as the team's offensive coordinator, he also served as the team's interim head coach for 12 games while head coach Chuck Pagano was treated for leukemia. He led the Colts to a 9-3 record and was selected as the 2012 AP NFL Coach of the Year. Indianapolis' nine-win improvement (2-14 to 11-5) matched the third-largest single-season turnaround in NFL history.
- X Arians helped the Colts' offense rank 10th in the NFL in yards (362.4 ypg) and seventh in passing yards (258.0 ypg). Rookie quarterback Andrew Luck - the first overall pick in the 2012 NFL Draft – made the Pro Bowl and set rookie records for passing yards (4,374) and 300-yard passing games (six). He also established the NFL singlegame rookie record for passing yards (433, 11/4 vs. Miami). Luck finished with the then-third-most passing touchdowns by a rookie in NFL history, with 23.

# ASSISTANT COACHES

## 2021 TAMPA BAY BUCCANEERS COACHING STAFF



Assistant Head Coach/Run Game Coordinator **Harold** Goodwin

• Experience: 17th Year NFL, 3rd Year Buccaneers • Notes: Leonard Fournette finished 10th among all running backs in scrimmage yards and fifth in total first downs among running backs.

Gameday Location: Sideline



Offensive Coordinator Byron Leftwich

• **Experience**: 5th Year NFL, 3rd Year Buccaneers • **Notes**: In 2021, the Buccaneers lead the NFL with 307.6 passing yards per game and 43 passing touchdowns. • **Gameday Location**: Sideline



Quarterbacks Coach **Clyde Christensen** 

• Experience: 26th Year NFL, 3rd Year Buccaneers • Notes: In 2021, Tom Brady became just the third player in NFL history to lead the league in passing yards, touchdowns, completions and attempts.

Gameday Location: Coaches Booth



Tight Ends Coach **Rick Christophel** • **Experience**: 8th Year NFL, 3rd Year Buccaneers

• Notes: Rob Gronkowski recorded 66.8 receiving yards per game in 2021, which ranked as the third-best mark by a tight end this season. • Gameday Location: Sideline



Wide Receivers Coach **Kevin Garver** • **Experience**: 9th Year NFL, 3rd Year Buccaneers

 Notes: WR Chris Godwin recorded 98 receptions in 2021 before suffering a season-ending injury, the second-most single-season receptions in team history.
 Gameday Location: Sideline



Offensive Line Coach **Joe Gilbert** • **Experience**: 9th Year NFL, 3rd Year Buccaneers • **Notes**: Since the start of the 2020 season, the Buccaneers offensive line ranks first in the NFL, allowing sacks on just 3.2 percent of passing attempts.

Gameday Location: Coaches Booth



#### Assistant Wide Receivers Coach **Thaddeus Lewis** • **Experience**: 2nd Year NFL, 2nd Year Buccaneers • **Notes**: Chris Godwin set a new single-game franchise record with a career high 15 receptions in Tampa Bay's Week 13 win at Atlanta.

· Gameday Location: Coaches Booth



Running Backs Coach **Todd McNair** • **Experience**: 6th Year NFL, 3rd Year Buccaneers

• Notes: Leonard Fournette recorded four total touchdowns in Week 12 at Indianapolis, tying the franchise's single-game touchdown record.



#### Assistant Coach **Tom Moore**

• Experience: 42nd Year NFL, 3rd Year Buccaneers

- Notes: Under Moore's guidance, four different
- quarterbacks have led the league in passing yards. Gameday Location: Sideline



### Offensive Assistant **A.Q. Shipley**

• Experience: 1st Year NFL, 1st Year Buccaneers • Notes: Finished his first season of his coaching career after a 12-year NFL career as an offensive lineman. Shipley spent six of his 12 NFL seasons playing for Bruce Arians. • Gameday Location: Sideline



Assistant Tight Ends Coach **John Van Dam** • **Experience**: 3rd Year NFL, 3rd Year Buccaneers • **Notes**: Rob Gronkowski had seven receptions for 137 yards in the Week 18 win over Carolina, marking the second-most receiving yards by a tight end in team history. • **Gameday Location**: Coaches Booth





# ASSISTANT COACHES

## 2021 TAMPA BAY BUCCANEERS COACHING STAFF



Defensive Coordinator **Todd Bowles** 

• **Experience**: 22nd Year NFL, 2nd Year Buccaneers • **Notes**: Tampa Bay finished first in the NFL in QB hits, third in rush defense, fifth in points/game allowed, tied for fifth in takeaways and seventh in sacks in 2021. • **Gameday Location**: Sideline



Defensive Quality Control Coach **Tim Atkins** • **Experience**: 11th Year NFL, 2nd Year Buccaneers • **Notes**: Devin White is 1-of-6 players since 1982 with 300+ tackles and 15.0+ sacks through three seasons. • **Gameday Location**: Coaches Booth



Inside Linebackers Coach **Mike Caldwell** • **Experience**: 13th Year NFL, 2nd Year Buccaneers • **Notes**: Devin White is the only player in the NFL to have 100-or-more tackles and 15-or-more QBH in each of the past two seasons (2020-21). • **Gameday Location**: Sideline



Outside Linebackers Coach **Larry Foote** • **Experience**: 6th Year NFL, 2nd Year Buccaneers • **Notes**: Shaquil Barrett ranks third in the NFL with 37.5 sacks since joining the Buccaneers in 2019 and ranks first in strip sacks (11) during that span. • **Gameday Location**: Sideline



Defensive/Special Teams Assistant **Cody Grimm** • **Experience**: 2nd Year NFL, 2nd Year Buccaneers • **Notes**: 11 different Buccaneers players have recorded an interception in 2021, including nine interceptions from the safety room. • **Gameday Location**: Sideline



Assistant Defensive Line Coach **Lori Locust** • **Experience**: 2nd Year NFL, 2nd Year Buccaneers • **Notes**: Ndamukong Suh and Vita Vea each recorded multiple sacks in Tampa Bay's Week 13 win at Atlanta, while Suh ranks t-7th among DT with 6.0 sacks in 2021. • **Gameday Location**: Sideline



## Safeties Coach Nick Rapone

• **Experience**: 7th Year NFL, 2nd Year Buccaneers • **Notes**: S Mike Edwards became one of just three players in team history to return multiple interceptions for touchdowns in the same game (9/19/21 vs. ATL). • **Gameday Location**: Coaches Booth



Defensive Line Coach Kacy Rodgers

• **Experience**: 14th Year NFL, 2nd Year Buccaneers • **Notes**: William Gholston had a career high 2.5 sacks in Week 16 vs. Carolina to go along with three quarterback hits and two tackles for loss. • **Gameday Location**: Sideline



#### Cornerbacks Coach Kevin Ross

• **Experience**: 14th Year NFL, 2nd Year Buccaneers • **Notes**: CB Carlton Davis III leads the NFL with 48 passes defensed since Coach Ross joined the Tampa Bay coaching staff in 2019.

· Gameday Location: Sideline

Special Teams Coordinator **Keith Armstrong** • **Experience**: 27th Year NFL, 2nd Year Buccaneers • **Notes**: Buccaneers P Bradley Pinion finished tied for 10th in the NFL in punts pinned inside the 10-yard line, with nine such punts.

· Gameday Location: Sideline

### Specialist Coach Chris Boniol



• **Experience**: 7th Year NFL, 2nd Year Buccaneers • **Notes**: K Ryan Succop ranks sixth in team history in kicking points (267) and owns the franchise record for field goal percentage (.869). • **Gameday Location**: Sideline



Defensive/Special Teams Assistant Keith Tandy

• **Experience**: 1st Year NFL, 1st Year Buccaneers • **Notes**: Jaelon Darden's 43-yard punt return in Week 7 was the eighth-longest punt return by any player during the 2021 NFL season.

· Gameday Location: Booth











## **DEVELOPING THROUGH THE DRAFT**

## NOTABLE DRAFT SELECTIONS

Mike Evans	2014 (Round 1, No. 7 Overall)
Donovan Smith	
Ali Marpet	2015 (Round 2 , No. 61 Overall)
Chris Godwin	
Vita Vea	
Ronald Jones II	
Carlton Davis III	2018 (Round 2, No. 63 Overall)
Jordan Whitehead	2018 (Round 4, No. 117 Overall)
Devin White	2019 (Round 1, No. 5 Overall)
Sean Murphy-Bunting	2019 (Round 2, No. 39 Overall)
Jamel Dean.	
Scotty Miller	. 2019 (Round 6, No. 208 Overall)
Tristan Wirfs	
Antoine Winfield Jr	



## **MAKING THE MOST OF THE MARKET**

## **NOTABLE FREE AGENT/TRADE ACQUISITIONS**

Jason Pierre-Paul	
Ryan Jensen	
Shaquil Barrett	
Ndamukong Suh	
Tom Brady	
Rob Gronkowski	
Leonard Fournette	
Giovani Bernard	



# **ZO21 DRAFT CLASS**

## ヽ ヾ゚ヽ ヾ゚/ <sup>\*</sup> ROUND 1 - OLB JOE TRYON

Draft Selection ......Round 1, No. 32 Overall

College Career:	
Games Played	25
Games Started	
Tackles (For Loss)	61 (14.5)
Sacks	9.0
Second Team All-Pac-12	2019

## **ROUND 2 - QB KYLE TRASK**

Draft Selection ...... Round 2, No. 64 Overall

## College Career:

Career Passing Yards (2020)	7,386 (4,283)
Career Passing Touchdowns (2020)	
Heisman Trophy Finalist	
All-America Second Team	
FBS Passing (43) & Total TD (46) Leader	

## ROUND 3- OL ROBERT HAINSEY

Draft Selection ...... Round 3, No. 95 Overall

College Career:

Games Played	46
Games Started	34
Senior Class first-team All-America	2020
Second Team All-ACC	
College Football Playoff Semifinalist	2020

## ROUND 4 - WR JAELON DARDEN

Draft Selection ...... Round 4, No. 129 Overall

College Career:	
Games Played	
Receptions	
Receiving Yards	2,782 (School Record)
Receiving Touchdowns	
Conference USA Most Valuable	e Player2020









# **2021 DRAFT CLASS**

## ROUND 5 - LB K.J. BRITT

Draft Selection ......Round 5, No. 176 Overall

College Career:	
Games Played	42
Tackles (For Loss)	
Sacks	2.5
First Team All-SEC (Coaches)	
Second Team All-SEC (AP)	



## ROUND 7 - LB GRANT STUARD

Draft Selection ...... Round 7, No. 259 Overall

College Career:	
Games Played	
Tackles	
Tackles for Loss	17
Fumble Recoveries (TD)	1 (1)
First Team Phil Steele All-AAC	





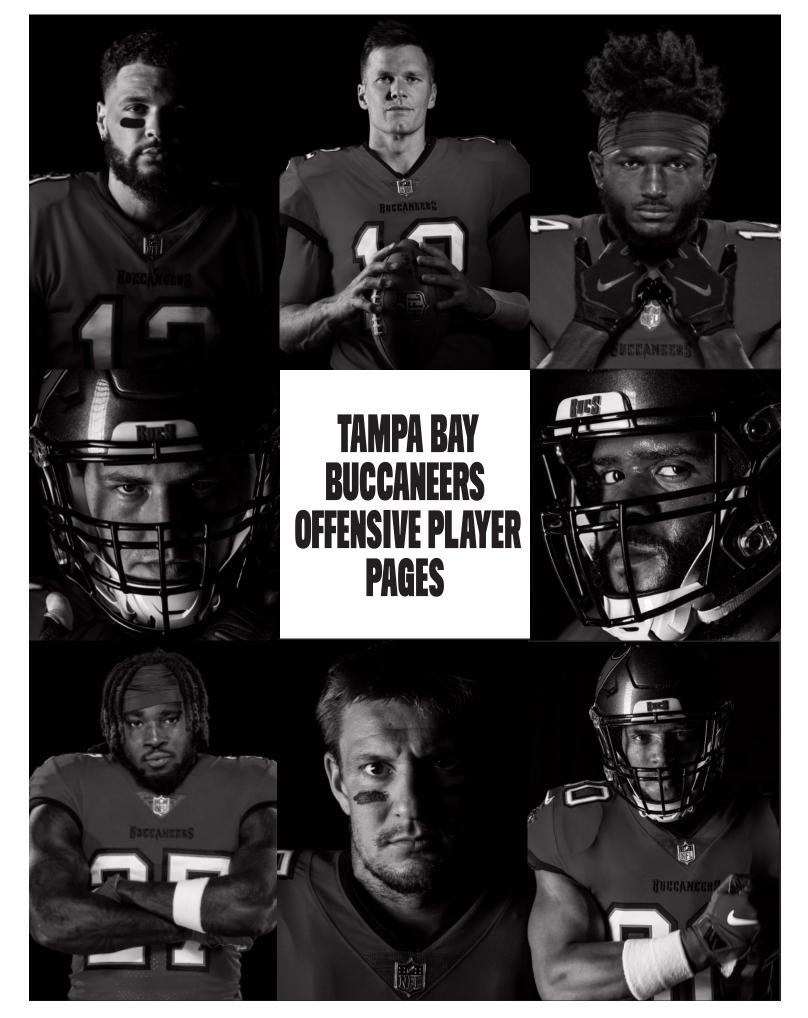












## TWO DECADES OF DOMINANCE

## **BEST WIN % IN SUPER BOWL ERA**

(Since 1966, Min. 75 QB Starts, Regular Season Only)

Quarterback (Team)	W	L	Т	Win %
1. Tom Brady (NE/TB)	243	73	0	.769
2. Roger Staubach (DAL)	85	29	0	.746
3. Joe Montana (SF/KC)	117	47	0	.713

## **BEST WIN % AMONG ACTIVE QBs**

(Min. 50 Starts, Regular Season Only)

Quarterback (Team)	W	L	Т	Win %
1. Patrick Mahomes (KC)	50	13	0	.794
2. Tom Brady (NE/TB)	243	73	0	.769
3. Aaron Rodgers (GB)	139	66	1	.677
4. Ben Roethlisberger (PIT)	165	81	1	.670
5. Russell Wilson (SEA)	104	53	1	.661

## CAREER WINS BY A STARTING QB

### (Includes Postseason)

Quarterback (Team)	<b>Total Wins</b>	Reg.	Post
<b>1. Tom Brady (NE/TB)</b>	278	243	35
2. Peyton Manning (IND/DEN)	200	186	14
3. Brett Favre (ATL/GB/NYJ/MIN)	199	186	13
4. Drew Brees (SD/NO)	181	172	9
5. Ben Roethlisberger (PIT)	178	165	13

## ALL-TIME CAREER WINS

Player (Years)		<b>Reg. Season Wins</b>
1.	Tom Brady (2000-Present)	243
2.	Adam Vinatieri (1996-2019)	221
З.	George Blanda (1949-75)	209
4.	Gary Anderson (1982–2004)	201
5.	Jerry Rice (1985-2004)	194
	<b>MOST QB WINS AFTE</b>	R TURNING 40
Qu	iarterback (Team)	Reg. Season Wins
<b>1. Tom Brady (NE/TB)</b>		60

2. Drew Brees (NO)	17
3. Brett Favre (MIN)	13
4. Warren Moon (HOU/MIN/SEA/KC)	11
5. Vinny Testaverde (DAL/NYJ/NE/CAR)	8

## **GAME-WINNING DRIVES**

(Regular Season, 4th Quarter + Overtime)		
Player (Current Team)	Game-Winning Drives	
1. Peyton Manning (Retired)	54	
<b>2t. Tom Brady (TB)</b>	53	
2t. Drew Brees (Retired)	53	
4. Ben Roethlisberger (PIT)	52	
5. Dan Marino (Retired)	47	

## COMEBACK WINS (10+ POINT DEFICIT)

#### (Regular Season + Playoffs)

Player (Current Team)	<b>Comeback Wins</b>
1. Tom Brady (TB)	39
2. Drew Brees (Retired)	27
3. Peyton Manning (Retired)	26
4. Ben Roethlisberger (PIT)	22
5. Eli Manning (Retired)	20



517

## ONLY PLAYER IN NFL HISTORY WITH SEVEN SUPER BOWL WINS

18 DIVISION TITLES (NFL RECORD)

## 15 PRO BOWL SELECTIONS (NFL RECORD)







TD RECEPTION LEADERS FROM BRADY		
Rob Gronkowski		
Randy Moss		
Julian Edelman		
Wes Welker	34	
Mike Evans	26	
James White	24	
Deion Branch		

## **SEASONS WITH 30 TD, 10-OR-LESS INT**

Player (Current Team) Total Seas	ons
1. Aaron Rodgers (GB)	8
2. Tom Brady (TB)	6
3t. Peyton Manning (Retired)	3
3t. Tony Romo (Retired)	3
3t. Russell Wilson (SEA)	3

## **CAREER 20-TOUCHDOWN SEASONS**

Player (Current Team)		<b>Total Seasons</b>
1.	Tom Brady (TB)	19
2.	Drew Brees (NO)	17
З.	Peyton Manning (Retired)	16
4t.	Philip Rivers (IND)	15
4t.	Brett Favre (Retired)	15

## CAREER 4,000-YARD PASSING SEASONS

Player (Current Team)	<b>Total Seasons</b>
1. Peyton Manning (Retired)	14
2. Tom Brady (TB)	13
3t. Drew Brees (Retired)	12
3t. Philip Rivers (Retired)	12
5t. Aaron Rodgers (GB)/Matt Ryan (ATL)	10

## CAREER 300-YARD PASSING GAMES

Player (Current Team)	Total Games
1. Drew Brees (Retired)	123
2. Tom Brady (TB)	108
3. Peyton Manning (Retired)	93
4t. Philip Rivers (Retired)	73
4t. Matt Ryan (ATL)	73

## CAREER COMPLETIONS

Player (Current Team)		Completions
1.	Tom Brady (TB)	7,263
2.	Drew Brees (Retired)	7,142
З.	Brett Favre (Retired)	6,300
4.	Peyton Manning (Retired)	6,125
5.	Ben Roethlisberger (PIT)	5,440

## SINGLE SEASON COMPLETIONS

Player (Team, Season)		Completions
1.	Tom Brady (TB, 2021)	485
2.	Drew Brees (NO, 2016)	471
З.	Drew Brees (NO, 2011)	468
4.	Drew Brees (NO, 2014)	456
5.	Ben Roethlisberger (PIT, 2018)	452

## CAREER PASSING YARDS LEADERS

Player	<b>Passing Yards</b>
1. Tom Brady	84,520
2. Drew Brees	80,358
3. Peyton Manning	71,940
4. Brett Favre	71,838
5. Ben Roethlisberger	64,088
CAREER PASSING TD LE	ADERS

Player	Passing TD
1. Tom Brady	624
2. Drew Brees	571
3. Peyton Manning	539
4. Brett Favre	508
5. Aaron Rodgers	449

## **CAREER PASSING TD/INT RATIO**

(Minimum 2,500 Career Passing Attempts)

Player (Current Team)	<b>TD-INT Ratio</b>
1. Aaron Rodgers (GB)	4.83
2. Russell Wilson (SEA)	3.36
3. Tom Brady (TB)	3.07
4. Dak Prescott (DAL)	2.86
5. Carson Wentz (IND)	2.46

## LOWEST CAREER INT. PERCENTAGE

(Minimum 2,500 Career Passing Attempts)

1.3
1.7
1.8
1.8
1.9

## CAREER GAMES WITH 3+ TD, 0 INT

Player (Current Team)	3+ TD, 0 INT Games
1. Tom Brady (TB)	66
2. Aaron Rodgers (GB)	62
3. Drew Brees (Retired)	56
4. Peyton Manning (Retired)	51
5. Brett Favre (Retired)	36



## **PASSING TOUCHDOWN LEADERS - 2021**

Pla	ayer (Current Team)	TD
1.	Tom Brady (TB)	43
2.	Matthew Stafford (LAR)	41
З.	Justin Herbert (LAC)	38
4t.	Patrick Mahomes (KC)	37
4t.	Aaron Rodgers (GB)	37
4t.	Dak Prescott (DAL)	37

#### PASSING YARDS LEADERS - 2021 **Player (Current Team)** Yards Tom Brady (TB) 5,316 1. 5 01/ 2 Justin Herbert (LAC)

2.	Justin Herbert (LAC)	5,014
З.	Matthew Stafford (LAR)	4,886
4.	Patrick Mahomes (KC)	4,839
5.	Derek Carr (LV)	4,804

## **PASSING FIRST DOWN LEADERS - 2021**

Pla	ayer (Current Team)	First Downs
1.	Tom Brady (TB)	269
2.	Patrick Mahomes (KC)	260
З.	Justin Herbert (LAC)	256
4.	Josh Allen (BUF)	234
5.	Matthew Stafford (LAR)	233

#### **PASSER RATING LEADERS - 2021** Rati<u>ng</u> **Player (Current Team)** 1. Aaron Rodgers (GB) 111.9 108.3 2. Joe Burrow (CIN) З. Dak Prescott (DAL) 104.2 Kirk Cousins (MIN) 103.1 4. 103.1 5. Russell Wilson (SEA) Matthew Stafford (LAR) 102.9 6. 7. **Tom Brady (TB)** 102.1 100.6 8. Kyler Murray (ARI) 9. Jimmy Garoppolo (SF) 98.7 98.5 10. Patrick Mahomes (KC)

## PASSING YARDS LEADERS - (2020-21)

Player (Current Team)		Yards
1.	Tom Brady (TB)	9,949
2.	Patrick Mahomes (KC)	9,579
З.	Justin Herbert (LAC)	9,350
4.	Matthew Stafford (LAR)	8,970
5.	Josh Allen (BUF)	8,951



## PASSING TD LEADERS - (2020-21)

Pla	ayer (Current Team)	TD
1.	Aaron Rodgers (GB)	85
2.	Tom Brady (TB)	83
З.	Patrick Mahomes (KC)	75
4.	Josh Allen (BUF)	73
5.	Justin Herbert (LAC)	69



## SINGLE-SEASON PASSING TD

Team History

Pla	Player (Season)	
1t.	Tom Brady (2021)	43
1t.	Tom Brady (2020)	40
З.	Jameis Winston (2019)	33
4.	Jameis Winston (2016)	28
5.	Josh Freeman (2012)	27

SINGLE-SEASON PASSING YARDS

	Team Histo	ory
Pla	ayer (Season)	Yards
1.	Tom Brady (2021)	5,316
2.	Jameis Winston (2019)	5,109
3.	<b>Tom Brady (2020)</b>	4,633
4.	Jameis Winston (2016)	4,090
5.	Josh Freeman (2012)	4,065
1		

## **ALL-TIME PASSING TD - TEAM HISTORY**

Pla	ayer (Seasons)	TD
1.	Jameis Winston (2015-19)	121
2.	Tom Brady (2000-Present)	83
З.	Josh Freeman (2009-13)	80
4.	Vinny Testaverde (1987-92)	77
5.	Doug Williams (1978-82)	73

## 

Α	LL-TIME SINGLE SEASON PASSII	NG YDS	
Player (Team, Season) Yards			
1.	Peyton Manning (DEN, 2013)	5,477	
2.	Drew Brees (NO, 2011)	5,476	
3.	Tom Brady (TB, 2021)	5,316	
4.	Tom Brady (NE, 2011)	5,235	
5.	Drew Brees (NO, 2016)	5,208	
	2021-22 SEASON IN	REVIEW	

# MIKE EVANS



THE ONLY RECEIVER IN NFL HISTORY WITH 1,000+ Receiving Yards in Each of His First Eight NFL Seasons, Surpassing Hall of Famer Randy Moss (6 Seasons)

## MIKE EVANS | RANDY MOSS

	NFL RECEIVING TD LEADERS (2	2014-21)		
Pla	Player (Current Team) TD			
1.	Mike Evans (TB)	75		
1t.	Davante Adams (GB)	73		
З.	Antonio Brown (Free Agent)	68		
4.	DeAndre Hopkins (ARI)	66		
5.	Travis Kelce (KC)	57		
ľ	NFL RECEIVING YDS LEADERS (2	2014-21)		
_				

Pla	ayer (Current Team)	Yards
1.	Julio Jones (TEN)	10,593
2.	DeAndre Hopkins (ARI)	9,779
3.	Mike Evans (TB)	9,301
4.	Travis Kelce (KC)	9,006
5.	Antonio Brown (Free Agent)	8,730

## **CAREER YARDS/RECEPTION**

(Active Players - min. 250 receptions)

Pla	ayer (Current Team)	Y/R
1.	DeSean Jackson (LV)	17.6
2.	Josh Gordon (KC)	17.0
З.	Kenny Stills (NO)	15.5
4.	T.Y. Hilton (IND)	15.4
5.	Mike Evans (TB)	15.3





<b>RECEIVING YDS - FIRST EIGH</b>	<b>SEASONS</b>
Player (Seasons)	Yards
1. Julio Jones (ATL, 2011-18)	10,731
2. Torry Holt (STL, 1999-2006)	10,675
3. Calvin Johnson (DET, 2007-14)	10,405
4. Jerry Rice (SF, 1985-92)	10,273
5. Randy Moss (MIN, 1998-2005)	10,147
6. Marvin Harrison (IND, 1996-2003)	10,072
7. DeAndre Hopkins (HOU, 2013-20)	10,009
8. Antonio Brown (PIT, 2010–17)	9,910
9. Larry Fitzgerald (ARI, 2004-11)	9,615
<b>10. Mike Evans (TB, 2014-2021)</b>	9,301

**100-YARD RECEIVING GAMES (2014-21)** 

Player (Current Team)		Games
1.	Julio Jones (TEN)	47
2.	Antonio Brown (Free Agent)	38
З.	DeAndre Hopkins (ARI)	36
4.	Davante Adams (GB)	31
5.	Mike Evans (TB)	30

175-YARD RECEIVING GAMES (2014-21)

Pla	ayer (Current Team)	<b>Games</b>
1.	Antonio Brown (Free Agent)	7
2.	Mike Evans (TB)	6
Зt.	Julio Jones (TEN)	5
Зt.	Tyreek Hill (KC)	5
5t.	Amari Cooper (DAL)/A.J. Green (ARI)/ T.Y. Hilton (IND)	4

### MULTI-RECEIVING TD GAMES (2014-21)

Player (Current Team)		Games
1. Antonio Brown (Free A	(gent)	17
<b>2t. Mike Evans (TB)</b>		16
2t. Davante Adams (GB)		16
4t. Odell Beckham Jr. (LA	R)	12
4t. Tyreek Hill (KC)		12
4t. DeAndre Hopkins (AR	)	12

CLICK FOR INFORMATION ON THE EVANS FAMILY FOUNDATION



З.

4.



#### Age at 7,000 Career Yards **Player (Current Team) Mike Evans (TB) 26 Years, 81 Days** Larry Fitzgerald (ARI) 26 Years, 111 Days 2. DeAndre Hopkins (ARI) 26 Years, 186 Days Randy Moss (MIN) 26 Years, 220 Days

## **MOST RECEIVING YARDS - TEAM HISTORY**

Player (Seasons)		Yards
1.	Mike Evans (2014-Present)	9,301
2.	Mark Carrier (1987–92)	5,018
З.	Kevin House (1980-86)	4,928
4.	Chris Godwin (2017-Present)	4,643
5.	Vincent Jackson (2012-16)	4,326

## **MOST RECEIVING TD - TEAM HISTORY**

Player (Seasons)		TD
1.	Mike Evans (2014-Present)	75
2.	Jimmie Giles (1978–86)	34
З.	Cameron Brate (2014-Present)	33
4.	Kevin House (1980-86)	31
5.	Chris Godwin (2017-Present)	29

## MOST RECEPTIONS - TEAM HISTORY

Player (Seasons)		Receptions
1.	Mike Evans (2014-Present)	606
2.	James Wilder (1981-89)	430
З.	Chris Godwin (2017-Present)	342
4.	Mark Carrier (1987-92)	321
5.	Warrick Dunn (1997-2008)	306

## MOST SINGLE-SEASON TOUCHDOWNS

(Team History)	
Player (Season)	Receiving TD
<b>1. Mike Evans (2021)</b>	14
<b>2. Mike Evans (2020)</b>	13
<b>3t. Mike Evans (2014)</b>	12
<b>3t. Mike Evans (2016)</b>	12
5. Mike Williams (2010)	11

MOST SINGLE-SEASON RECEIVING YARDS

(Team History)	Rec. Yards
<b>1. Mike Evans (2018)</b>	1,524
2. Mark Carrier (1989)	1,422
3. Vincent Jackson (2012)	1,384
4. Chris Godwin (2019)	1,333
5. Mike Evans (2016)	1,321

## MOST SINGLE-SEASON RECEPTIONS

(Team History)	
Player (Season)	<b>Receptions</b>
1. Keyshawn Johnson (2001)	106
2. Chris Godwin (2021)	98
<b>3. Mike Evans (2016)</b>	96
4t. Chris Godwin (2019)	86
4t. Mike Evans (2018)	86
4t. Mark Carrier (1989)	86



## YOUNGEST RECEIVER IN NFL HISTORY **TO 7,000 CAREER RECEIVING YARDS**

## **BUCCANEERS FRANCHISE RECEPTIONS LEADER**

## **BUCCANEERS FRANCHISE RECEIVING YARDS LEADER**

## **BUCCANEERS FRANCHISE RECEIVING TOUCHDOWNS LEADER**

2019, 2020, 2021 TAMPA BAY BUCCANEERS WALTER PAYTON MAN OF THE YEAR





## **BEST OF THE BUNCH 2014 NFL RECEIVING CLASS**



**Sammy Watkins Round 1, Pick 4** 

99 GP 348 Receptions 5.059 Rec. Yards 34 Receiving TD 14 100-Yd Games



**Mike Evans Round 1, Pick 7** 122 GP 606 Receptions **9.301 Rec. Yards** 

**75 Receiving TD** 30 100-Yd Games



**Odell Beckham Jr.** 

96 GP 537 Receptions 7.367 Rec. Yards 56 Receiving TD 26 100-Yd Games



**Brandin Cooks** Round 1, Pick 12 Round 1, Pick 20 119 GP 573 Receptions 7.917 Rec. Yards 46 Receiving TD 22 100-Yd Games



**Davante Adams** Round 2, Pick 53 Round 2, Pick 63

116 GP 669 Receptions 8,121 Rec. Yards 73 Receiving TD 31 100-Yd Games



**Jarvis Landry** 

123 GP **688 Receptions** 7,598 Rec. Yards **37 Receiving TD** 15 100-Yd Games

## **MIKE EVANS** RANKS ....







## **SINGLE GAME HEROICS**

## **MOST SINGLE-GAME RECEIVING YARDS**

#### (Team History)

Player (Opponent, Date)		Rec. Yards
1.	Vincent Jackson (vs. NO, 10/21/12)	216
2.	Mark Carrier (at NO, 12/6/87)	212
3.	Mike Evans (at WAS, 11/16/14)	209
4.	Antoinio Bryant (at CAR, 12/8/08)	200
5.	Mike Evans (at TEN, 10/27/19)	198

## **MOST SINGLE-GAME REC. TOUCHDOWNS**

(Team History)

Player (Opponent, Date)	Receiving TD
1. Jimmie Giles (at MIA, 10/20/85)	4
<b>2t. Mike Evans (vs. CHI, 10/24/21)</b>	3
<b>2t. Mike Evans (vs. NYG, 9/22/19)</b>	3
2t. Morris Owens (vs. MIA, 10/24/76)	3
2t. Breshad Perriman (at DET, 12/15/19)	3



# CHRIS GODWIN



## **CATCH PERCENTAGE - (2019-21)**

(Wide Receivers - Min. 200 Receptions)

Player (Current Team)	Catch %
1. Hunter Renfrow (LV)	75.4%
2. Chris Godwin (TB)	<b>75.2%</b>
3. Cooper Kupp (LAR)	73.7%
<ol><li>Tyler Lockett (SEA)</li></ol>	73.1%
5. Davante Adams (GB)	72.1%

## YARDS AFTER CATCH - (2019-21)

(Wide Receivers - Since 2019)

Pla	ayer (Current Team)	YAC
1.	Cooper Kupp (LAR)	1,907
2.	Deebo Samuel (SF)	1,643
З.	Davante Adams (GB)	1,598
4.	Chris Godwin (TB)	1,443
5.	Robert Woods (LAR)	1.268

<b>RECEPTIONS OF 25+ YARDS - (2019-21)</b>	
Player (Current Team)	Rec.
1. Cooper Kupp (LAR)	40
2. Davante Adams (GB)	36
3t. Justin Jefferson (MIN)	34
3t. DK Metcalf (SEA)	34
5. Chris Godwin (TB)	33

## RECEPTIONS OF 20+ YARDS - (2019-21)

Pla	ayer (Current Team)	Rec.
1.	Cooper Kupp (LAR)	63
2.	Mike Evans (TB)	57
3.	Chris Godwin (TB)	53
4.	Stefon Diggs (BUF)	52
5.	Justin Jefferson (MIN)	50

## **3RD-MOST RECEPTIONS OF** 20+ YARDS SINCE 2019

CLICK FOR INFORMATION ON THE TEAM GODWIN FOUNDATION





## **RECEIVING YARDS/GAME - SINCE 2019**

Pla	ayer (Current Team)	RY/G
1.	Davante Adams (GB)	93.4
2.	Justin Jefferson (MIN)	91.4
З.	Cooper Kupp (LAR)	85.0
4.	Chris Godwin (TB)	81.9
5.	Stefon Diggs (BUF)	81.0
6.	Travis Kelce (KC)	80.2
7.	Tyreek Hill (KC)	76.7
8.	DeAndre Hopkins (ARI)	76.7
9.	Julio Jones (TEN)	76.4
10.	Calvin Ridley (ATL)	76.4



## CHRIS GODWIN WAS THE 11TH RECEIVER TAKEN IN THE 2017 NFL DRAFT. HERE'S HOW HE STACKS UP TO HIS CLASS...

### **CAREER RECEIVING YARDS**

(2017 Wide Receiver Class) Player (Current Team) **Receiving Yds** Cooper Kupp (LAR) 5.517 1. **Chris Godwin (TB)** 2. 4,643 З. JuJu Smith-Schuster (PIT) 3.855 4. Mike Williams (LAC) 3,662 5. Kenny Golladay (NYG) 3,589

## CAREER RECEIVING TOUCHDOWNS

(2017 Wide Receiver Class)

Player (Current Team)	<b>Receiving TD</b>
1. Cooper Kupp (LAR)	40
2. Chris Godwin (TB)	29
3t. JuJu Smith-Schuster (PIT)	26
3t. Mike Williams (LAC)	26
5. Kenny Golladay (NYG)	21

## **CHRIS GODWIN**



	MOST 100-YARD GAMES - TEAM HISTORY	
Pla	ayer (Seasons)	Games
1.	Mike Evans (2014-Present)	30
2.	Chris Godwin (2017-Present)	16
З.	Mark Carrier (1987-92)	15
4.	Kevin House (1980-86)	14
5.	Vincent Jackson (2012-16)	13

### **MOST RECEIVING TD - TEAM HISTORY**

Player (Seasons)		TD
1.	Mike Evans (2014-Present)	75
2.	Jimmie Giles (1978–86)	34
З.	Cameron Brate (2014-Present)	33
4.	Kevin House (1980–86)	31
5.	Chris Godwin (2017-Present)	29

## **MOST RECEIVING YARDS - TEAM HISTORY**

Player (Seasons)	
1. Mike Evans (2014-Present)	9,301
2. Mark Carrier (1987–92)	5,018
3. Kevin House (1980-86)	4,928
4. Chris Godwin (2017-Present)	4,643
5. Vincent Jackson (2012-16)	4,326

#### **MOST RECEPTIONS - TEAM HISTORY Player (Seasons)** Receptions Mike Evans (2014-Present) 606 1. 2. James Wilder (1981-89) 430 342 3. Chris Godwin (2017-Present) Mark Carrier (1987-92) 321 4. 5. Warrick Dunn (1997-2001, 2008) 306 MOST REC. FIRST DOWNS - TEAM HISTORY Player (Seasons) 1D 1. Mike Evans (2014-Present) 479

2.	Chris Godwin (2017-Present)	236
З.	Vincent Jackson (2012-16)	207
4.	Keyshawn Johnson (2000–03)	202
5.	Joey Galloway (2004-08)	169

## **RECEPTIONS/GAME - 2021 SEASON**

Player (Team)		R/G
1.	Cooper Kupp (LAR)	8.5
2.	Davante Adams (GB)	7,7
3.	Chris Godwin (TB)	7.0
4.	Diontae Johnson (PIT)	6.7
5.	Keenan Allen (LAC)	6.6

## RECEIVING YARDS/GAME - 2021 SEASON

Player (Team)	Yds/G
1. Cooper Kupp (LAR)	114.5
2. Davante Adams (GB)	97.1
3. Justin Jefferson (MIN)	95.1
4. Deebo Samuel (SF)	87.8
5. Ja'Marr Chase (CIN)	85.6
6. Mark Andrews (BAL)	80.1
7. Chris Godwin (TB)	78.8
8. Tee Higgins (CIN)	77.9
9. Tyler Lockett (SEA)	73.4
10. Tyreek Hill (KC)	72.9



## **BREAKOUT SEASON - 2019**

## MOST SINGLE-SEASON RECEIVING YARDS

Pla	(Team History)	Rec. Yards
1.	Mike Evans (2018)	1,524
2.	Mark Carrier (1989)	1,422
З.	Vincent Jackson (2012)	1,384
4.	Chris Godwin (2019)	1,333
5.	Mike Evans (2016)	1,321

## MOST SINGLE-SEASON RECEPTIONS

	(Team History)	
Pla	iyer (Season)	Receptions
1.	Keyshawn Johnson (2001)	106
2.	Mike Evans (2016)	96
3t.	Chris Godwin (2019)	86
Зt.	Mike Evans (2018)	86
Зt.	Mark Carrier (1989)	86

## **RECEIVING YARDS - 2019 LEADERS**

Player (Current Team)	Rec. Yards
1. Michael Thomas (NO)	1,725
2. Julio Jones (TEN)	1,394
3. Chris Godwin (TB)	1,333
4. Travis Kelce (KC)	1,229
5. DeVante Parker (MIA)	1,202





## MOST IN THE NFL SINCE ENTERING THE LEAGUE IN 2010

## CAREER RECEIVING YARDS/GAME

(NFL History - Tight Ends - min. 75 GP)

Player (Current Team)		YPG
1.	Travis Kelce (KC)	70.9
2.	Rob Gronkowski (TB)	64.9
З.	Kellen Winslow (Retired)	61.8
4.	Tony Gonzalez (Retired)	56.0
5.	Zach Ertz (ARI)	51.1

## YARDS AFTER CATCH/RECEPTION BY A TE


(Since 1992 - Tight Ends - min. 200 Receptions)

Player (Current Team)		YAC/R
1.	George Kittle (SF)	7.5
2.	Brent Celek (Retired)	6.6
З.	Travis Kelce (KC)	6.1
4.	Rob Gronkowski (TB)	6.1
5.	Ernie Conwell (Retired)	5.8

## FASTEST TIGHT END IN LEAGUE HISTORY TO ...

- 7,500 RECEIVING YARDS (108 GAMES)\* THED WITH TRAVIS KELCE - 75 RECEIVING TOUCHDOWNS (98 GAMES)





## **BACK LIKE HE NEVER LEFT**

RECEIVING TD SINCE 2010		
Player (Current Team) Receiving 1		
1. Rob Gronkowski (TB)	92	
2. Jimmy Graham (CHI)	85	
3. Antonio Brown (Free Agent)	83	
<b>4t. Mike Evans (TB)</b>	75	
4t. Dez Bryant (Free Agent)	75	
TD FROM SCRIMMAGE SINCE 2010		
Diever (Current Team)	ТП	

Player (Current Team)	
1. Rob Gronkowski (TB)	93
2t. Jimmy Graham (CHI)	85
2t. LeSean McCoy (Retired)	85
2t. Adrian Peterson (SEA)	85
5. Antonio Brown (Free Agent)	83

## **RECEIVING YARDS BY A TE SINCE 2010**

Player (Current Team)		Yards
1.	Rob Gronkowski (TB)	9,286
2.	Travis Kelce (KC)	9,006
З.	Jimmy Graham (CHI)	8,506
4.	Jared Cook (LAC)	7,163
5.	Greg Olsen (Retired)	7,106

<b>RECEPTIONS 20+ YDS BY A TE SINCE 2010</b>		
Pla	ayer (Current Team)	20+ Yd-Rec.
1.	Rob Gronkowski (TB)	161
2.	Travis Kelce (KC)	126
З.	Jimmy Graham (CHI)	109
4.	Jared Cook (LAC)	107
5.	Vernon Davis (Retired)	96

Y	ARDS AFTER CATCH BY A TE S	<b>SINCE 2010</b>
Pla	ayer (Current Team)	Yards
1.	Travis Kelce (KC)	4,207
2.	Rob Gronkowski (TB)	3,668
З.	Jimmy Graham (CHI)	3,109
4.	Jared Cook (LAC)	2,651
5.	George Kittle (SF)	2,490

## ROB GRONK **A TICKET TO CANTON**







	CAREER RECEIVING ID BY A IE		
	(NFL History)		
Pla	ayer (Current Team)	TD	
1.	Antonio Gates (Retired)	116	
2.	Tony Gonzalez (Retired)	111	
3.	Rob Gronkowski (TB)	92	
4.	Jimmy Graham (CHI)	85	
5.	Jason Witten (Retired)	74	
	CAREER 100-YARD GAMES BY A (NFL History)	TE	
Pla	ayer (Current Team)	Games	
1.	Rob Gronkowski (TB)	32	
2.	Tony Gonzalez (Retired)	31	
З.	Travis Kelce (KC)	29	
4.	Kellen Winslow (Retired)	24	
5.	Jackie Smith (Retired)	22	

CADEED DECEIVING TO BY A

### CAREER MULTI-TOUCHDOWN GAMES

(NFL History - Tight Ends)

Player (Current Team)	Games
1. Antonio Gates (Retired)	21
2. Rob Gronkowski (TB)	20
<ol><li>Tony Gonzalez (Retired)</li></ol>	18
4. Jimmy Graham (CHI)	17
5. Four Players Tied	9



## TONY GONZALEZ | ROB GRONKOWSKI **TRAVIS KELCE | JASON WITTEN**

## **ALL-TIME RECEIVING YARDS LEADERS TIGHT ENDS - NFL HISTORY**

1. Tony Gonzalez	
2. Jason Witten	
3. Antonio Gates	
4. Shannon Sharpe	
5. Rob Gronkowski	
6. Travis Kelce	
7. Greg Olsen	
8. Jimmy Graham	
9. Ozzie Newsome	
10. Jackie Smith	

### PLAYOFF RECEPTIONS BY A TE

(NFL History)

Player		Receptions
1.	Rob Gronkowski	98
2.	Travis Kelce	96
З.	Dallas Clark	64
4t.	Shannon Sharpe	62
4t.	Jay Novacek	62

### **PLAYOFF RECEIVING YARDS BY A TE** (NFL History)

Player		Yards
1.	Rob Gronkowski	1,389
2.	Travis Kelce	1,196
З.	Dallas Clark	847
4.	Keith Jackson	834
5.	Shannon Sharpe	814

## PLAYOFF RECEIVING TD BY A TE

(NFL History)

Pla	Player	
1.	Rob Gronkowski	15
2.	Travis Kelce	11
Зt.	Dave Casper	7
Зt.	Vernon Davis	7
5t.	Keith Jackson	6
5t.	Jay Novacek	6

# CAMERON BRATE



	MOST RECEIVING TD - TEAM HISTOP	RY
Pla	ayer (Years)	TD
1.	Mike Evans (2014-Present)	75
2.	Jimmie Giles (1978-86)	34
3.	Cameron Brate (2014-Present)	33
4.	Kevin House (1980–86)	31
5.	Chris Godwin (2017-Present)	29

## **RECEPTIONS BY A TE - TEAM HISTORY**

Player (Years)	Receptions
1. Jimmie Giles (1978–86)	279
2. Cameron Brate (2014-Present)	253
3. Kellen Winslow (2009-11)	218
4. Ron Hall (1987-93)	209
5. Dave Moore (1992-2001, 2005-06)	184

2016-21 NFL TE TD RECEPTION LEADERS		
Player (Current Team)	TD	
1. Travis Kelce (KC)	47	
2t. Zach Ertz (ARI)	32	
2t. Jimmy Graham (CHI)	32	
<b>4t. Cameron Brate (TB)</b>	30	
4t. Hunter Henry (NE)	30	
6t. Mark Andrews (BAL)	29	
6t. Jared Cook (LAC)	29	
8t. Rob Gronkowski (TB)	27	
8t. Eric Ebron (PIT)	27	
8t Kulo Pudoloh (NVG)	77	





## **TD RECEPTIONS BY UNDRAFTED TE**

(NFL History)

Player (Seasons)		TD
1.	Antonio Gates (2003-18)	116
2.	Paul Coffman (1978-1988)	42
З.	Marcus Pollard (1995-2008)	40
4.	Willie Frazier (1964-75)	36
5.	Cameron Brate (2014-Present)	33



## **MOST SINGLE-SEASON TD BY A TE**

(Team History)

Player (Season)	TD
1t. Cameron Brate (2016)	8
1t. Jimmie Giles (1985)	8
3t. Rob Gronkowski (2020)	7
3t. Jimmie Giles (1979)	7
<b>4t. Cameron Brate (2018)</b>	6
4t. Cameron Brate (2017)	6
4t. Jimmie Giles (1981)	6
4t. Rob Gronkowski (2021)	6
MOST SINGLE-GAME REC. BY A TE	

(Team History)

Player (Date)	Receptions
1t. Cameron Brate (11/17/19 vs. NO)	10
1t. Jackie Harris (11/26/95 at GB)	10
3t. Kellen Winslow (11/20/11 at GB)	9
3t. Kellen Winslow (10/11/09 at PHI)	9
5. Nine Players Tied	8





## THE MOST SCRIMMAGE YARDS IN A SINGLE POSTSEASON IN BUCCCANEERS HISTORY

THE SECOND-MOST PLAYOFF RUSHING YARDS SINCE FOURNETTE ENTERED THE LEAGUE IN 2017

PLAYOFF RUSHING YARDS SINCE 2017		
Player (Current Team) 1. Derrick Henry (TEN)	<b>Yards</b> 732	
<ol> <li>Leonard Fournette (TB)</li> <li>Sony Michel (LAR)</li> <li>Josh Allen (BUF)</li> <li>Lamar Jackson (BAL)</li> </ol>	<b>593</b> 459 371 367	
FIRST DOWNS/GAME - 2021 SEASON,		
Player (Current Team)	1D/G	
<ol> <li>Jonathan Taylor (IND)</li> <li>David Montgomery (CHI)</li> </ol>	7.0 5.6	
1. Jonathan Taylor (IND)	7.0	

SY/G
27.7
06.4
02.9
02.4
98.1
97.4
94.9
0.4
88.5
83.2





## MOST SCRIMMAGE YARDS

Buccaneers Franchise Playoff History - All-Time

Pla	ayer	Yards
1.	Leonard Fournette	555
2.	Mike Alstott	502
З.	Mike Evans	440
4.	Warrick Dunn	387
5.	Keyshawn Johnson	375



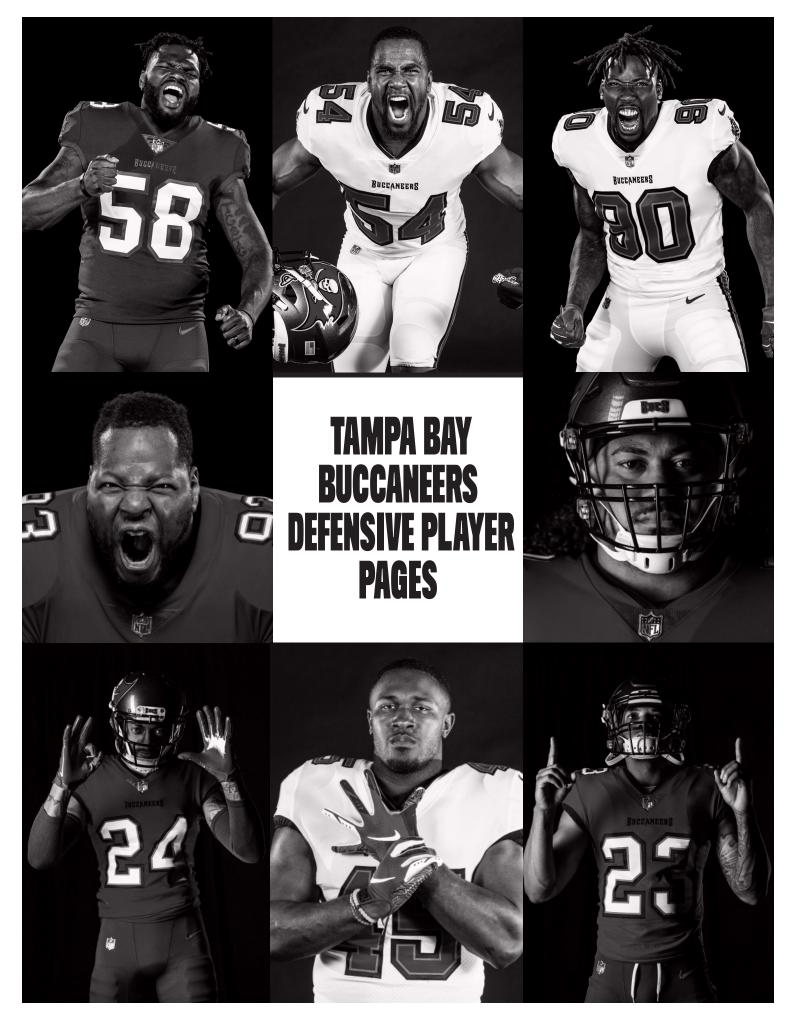
## SINGLE POSTSEASON RUSHING YARDS

Buccaneers Franchise Playoff History

Player (Season)		Yards
1.	Leonard Fournette (2020)	300
2.	Ricky Bell (1979)	201
З.	Michael Pittman (2002)	182
4.	Ronald Jones II (2020)	139
5.	Warrick Dunn (1997)	136



#### SINGLE POSTSEASON - SCRIMMAGE YDS Player (Team, Season) Yards John Riggins (WAS, 1982) 625 1. Terrell Davis (DEN, 1997) 619 2. 3. Marcus Allen (Raiders, 1983) 584 Larry Fitzgerald (ARI, 2008) 546 4. 5. Thurman Thomas (BUF, 1990) 544 Terrell Davis (DEN, 1998) 537 6. 7. Eddie George (TEN, 1999) 521 8. Derrick Henry (TEN, 2019) 467 448 Leonard Fournette (TB, 2020) 9. 10. Hakeem Nicks (NYG, 2011) 444



# **SHAQUIL BARRETT**



MOST SINGLE-SEASON SACKS BY A BUC		
Player (Season) Sacks		
1.	Shaquil Barrett (2019)	19.5
2.	Warren Sapp (2000)	16.5
З.	Simeon Rice (2002)	15.5
4.	Simeon Rice (2003)	15.0
5.	Simeon Rice (2005)	14.0
NEL CACK LEADEDC $-(2010-21)$		

NFL SAGK LEADERS - (2019-21)			
Player (Team) Sacks			
1.	T.J. Watt (PIT)	52.0	
2.	Aaron Donald (LAR)	38.5	
З.	Myles Garrett (CLE)	38.0	
4.	Shaquil Barrett (TB)	37.5	
5.	Cameron Jordan (NO)	35.5	

SINGLE-SEASON SACKS - UNDRAFTED		
Player (Season) Sacks		
1. Shaquil Barrett (2019)	19.5	
2t. Greg Brown (1984)	16.0	
2t. James Harrison (2008)	16.0	
4. John Randle (1997)	15.5	
5t. Adewale Ogunleye (2003)	15.0	
5t. Cameron Wake (2012)	15.0	

## **BUCCANEERS SACK LEADERS - LBs**

Player (Seasons)		Sacks
1.	Shaquil Barrett (2019-Present)	37.5
2.	Broderick Thomas (1989-93)	26.5
З.	Lavonte David (2012-Present)	26.0
4.	Jason Pierre-Paul (2019-Present as LB)	20.5
5.	Chris Washington (1984–88)	17.5



## **37.5 SACKS** FOURTH-MOST IN THE NFL SINCE 2019 BUCCANEERS FRANCHISE RECORD 19.5 IN 2019



TACKLES FOR LOSS LEADERS - (2019-21)			
Player (Team)	TFL		
1. T.J. Watt (PIT)	58		
2. Aaron Donald (LAR)	53		
3. Maxx Crosby (LV)	43		
4. Shaquil Barrett (TB)	41		
5. Cameron Jordan (NO)	39		
STRIP SACK LEADERS - (2019-21)			

Pla	ayer (Team)	SS
1.	Chandler Jones (ARI)	12
2.	Shaquil Barrett (TB)	11
З.	T.J. Watt (PIT)	10
4.	Yannick Ngakoue (LV)	9
5t.	Joey Bosa (LAC)/Robert Quinn (CHI)	8

## MULTI-SACK GAME LEADERS (2019-21)

Player (Team)		Games
1.	T.J. Watt (PIT)	12
2.	Yannick Ngakoue (LV)	8
3t.	Shaquil Barrett (TB)	7
Зt.	Myles Garrett (CLE)	7
Зt.	Cameron Jordan (NO)	7



# MAY I HAVE YOUR ATTENTION, <u>Please</u>?



NFL TACKLE LEADERS SINCE 2	2012
Player (Current Team)         1. Bobby Wagner (SEA)         2. Lavonte David (TB)         3. Luke Kuechly (Retired)         4. Demario Davis (NO)         5. K.J. Wright (LV)         NFL SOLO TACKLE LEADERS SINCE	Tackles           1,377           1,220           1,092           1,011           924
Player (Current Team)Sc1.Lavonte David (TB)2.Bobby Wagner (SEA)3.Luke Kuechly (Retired)4.Demario Davis (NO)5.Harrison Smith (MIN)	blo Tackles 867 817 690 678 635
NFL TFL LEADERS SINCE 20	12
Player (Current Team)1.J.J. Watt (ARI)2.Aaron Donald (LAR)3.Cameron Jordan (NO)4.Von Miller (LAR)5.Lavonte David (TB)	<b>TFL</b> 166 150 136 135 <b>134</b>
NFL INT LEADERS SINCE 2012	- LBs
Player (Current Team)1. Luke Kuechly (Retired)2t. Lavonte David (TB)2t. Jamie Collins (DET)2t. Alec Ogletree (CHI)5. Four Players Tied	<b>INT</b> 18 12 12 12 12 11
PASS DEFENSE LEADERS SINCE 201	<b>12 - LB</b> s
Player (Current Team)1.Luke Kuechly (Retired)2.Alec Ogletree (CHI)3.Bobby Wagner (SEA)4.Lavonte David (TB)5.K.J. Wright (LV)	PD 66 61 60 <b>54</b> 51



**PLAYERS IN NFL HISTORY** WITH 1,000+ TACKLES, 20.0 SACKS, AND 10 INT THROUGH T CAREER SEASONS, **IG PRO FOOTBALL HALL RAY LEWIS** 

# **LAVONTE DAVID | CAPTAIN**



	FUMBLE RECOVERIES SINCE 2012		
Pla	ayer (Current Team)	FR	
1.	Lavonte David (TB)	17	
2.	J.J. Watt (ARI)	14	
З.	Justin Houston (BAL)	13	
4t.	Julius Peppers (Retired)	12	
	Fletcher Cox (PHI)	12	
	EABAED ELIMPLES SINCE 2012		

# CED FUMBLES SINCE 2012

Player (Current Team)		
1.	Chandler Jones (ARI)	33
2.	Robert Quinn (CHI)	31
3t.	Lavonte David (TB)	26
Зt.	J.J. Watt (ARI)	26
5.	Von Miller (LAR)	24











# HALL OF FAME CALIBER

**NOTABLE LINEBACKERS - FIRST 10 SEASONS** 

Player (Seasons)	<b>Tackles</b>	Sacks	INT	FF	FR
Zach Thomas (1996-2005)	1,422	15.5	16	14	7
Ray Lewis^* (1996-2005)	1,294	23.0	21	7	11
Bobby Wagner (2012-21)	1,381	23.5	11	6	9
Derrick Brooks <sup>*</sup> (1995-2004)	1,286	10.5	20	20	4
Lavonte David (2012-20)	1,220	26.0	12	26	17
Junior Seau^ (1990-99)	1,178	41.0	11	8	16
Luke Kuechly*- (2012-19)	1,092	12.5	18	7	8
Lance Briggs (2003-12)	1,073	12.0	15	16	7
Brian Urlacher^* (2000-09)	1,062	37.5	17	8	9
Patrick Willis- (2007-14)	950	20.5	8	16	5

^ Selected to Pro Football Hall of Fame

\* Won NFL Defensive Player of the Year in that span.

- Retired after eight seasons.

# **AN ALL-TIME BUCCANEER**

**Tackles** 

2,198

1,428

1,220

1.028

985

FR

17

12

11

11

10

CAREER STARTS ... THE 4TH-MOST Starts in Franchise History.

# **BUCCANEERS ALL-TIME TACKLE LEADERS**

Pla	yer	(Seas	ons	)

- 1. Derrick Brooks (1995-2008)
- 2. Ronde Barber (1997-2012)
- 3. Lavonte David (2012-Present)
- 4. Hardy Nickerson (1993-99)
- 5. Shelton Quarles (1997-2006)

TAMPA BAY ALL-TIME FUMBLE RECOVE	<b>RIES</b>
----------------------------------	-------------

#### <u> Player (Seasons)</u>

- 1. Lavonte David (2012-Present)
- 2. Ronde Barber (1997-2012)
- 3t. John Cannon (1982-90)
- 3t. Cecil Johnson (1977-85)
- 5. Lee Roy Selmon (1976-84)



# **INTERCEPTIONS BY A LB - TEAM HISTORY**

Player (Seasons)	INT
1. Derrick Brooks (1995-2008)	25
2. Lavonte David (2012-Present)	12
3. Dave Lewis (1977-81)	10
4t. Cecil Johnson (1977-85)	9

4t. Richard Wood (1976-84)

9



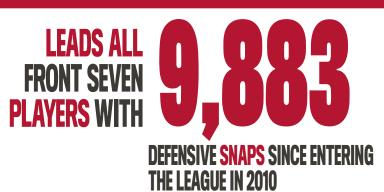


# SUHPERMAN

	TACKLES FOR LOSS 2010-PRESEN	Т
Pla	ayer (Current Team)	TFL
1.	J.J. Watt (ARI)	179
2.	Von Miller (LAR)	154
З.	Calais Campbell (BAL)	151
4.	Aaron Donald (LAR)	150
5.	Cameron Jordan (NO)	138
6.	Lavonte David (TB)	134
7.	Michael Bennett (Retired)	133
8.	Ndamukong Suh (TB)	130
9.	Jason Pierre-Paul (TB)	125
10.	Justin Houston (BAL)	123

	DT SACK LEADERS 2010-PRESENT		
Pla	ayer (Current Team)	Sacks	
1.	Aaron Donald (LAR)	98.0	
2.	Geno Atkins (FA)	75.5	
3.	Ndamukong Suh (TB)	70.5	
4.	Cameron Heyward (PIT)	68.0	
5.	Gerald McCoy (LV)	59.5	

ENT
QBH
291
253
233
225
212
211
208
206
201
195



# **DEFENSIVE SNAPS SINCE 2010**

(Among Front Seven Defensive Players)

9,357

9,163

8,921

Player (Current Team)		Snaps
1.	Ndamukong Suh (TB)	9,853
2.	Lavonte David (TB)	9,405

- Lavonte David (TB)
   Cameron Jordan (NO)
- 4. Bobby Wagner (SEA)
- 5. Calais Campbell (BAL)



CONSECUTIVE STARTS - DL		
Player (Current Team) Consecutive Starts		
1.	Ndamukong Suh (TB)	164
2.	DaQuan Jones (CAR)	65
З.	Jonathan Allen (WAS)	47
4.	Grover Stewart (IND)	46
5.	Jarran Reed (KC)	43

# NFL LEADERS - CONSECUTIVE STARTS

Player (Current Team)		<b>Consecutive Starts</b>
1.	Ndamukong Suh (TB)	164
2.	Jake Matthews (ATL)	127
З.	Jason Kelce (PHI)	122
4.	Charles Leno (WAS)	110
5.	Alejandro Villanueva (BAL)	107



# DEVIN WHITE



## **TACKLE LEADERS - 2019 DRAFT CLASS**

#### Player (Current Team) 1. Devin White (TB)

- 2. Cole Holcomb (WAS)
- 3. Bobby Okereke (IND)
- 4. Germaine Pratt (CIN)
- 5. Taylor Rapp (LAR)

**Tackles** 

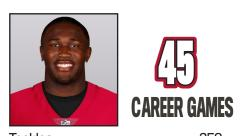
309 308

302

268

262





Tackles	359
Solo Tackles	242
QB Hits	39
Tackles for Loss	27
Sacks	15.0
Passes Defensed	10
Fumble Recoveries	6
Forced Fumbles	4
Defensive Touchdowns	2
Interceptions	1

# THE FIRST PLAYER WITH 100+ TACKLES AND 9.0+ SACKS IN A SEASON SINCE 2012.

1 OF 6 PLAYERS WITH 300+ TACKLES AND 15.0+ SACKS IN THEIR FIRST THREE NFL SEASONS DATING BACK TO 1982.



FUMBLE RECOVERIES	
Player (Current Team)	Opp. Fumble Rec.

**Player (Current Team)** 

Foye Oluokun (ATL)

Roquan Smith (CHI)

**Devin White (TB)** 

5. Fred Warner (SF)

Bobby Wagner (SEA)

1.

2. 3.

4.

Player (Current Team) Opp. Fumble Rec		
	Devin White (TB)	6
2.	Devin Bush (PIT)	5
Зt.	Zach Allen (ARI)	3
Зt.	Rashan Gary (GB)	3
Зt.	Byron Murphy (ARI)	3
Зt.	Bobby Okereke (IND)	3
Зt.	Jeffery Simmons (TEN)	3

NFL TACKLE LEADERS - (2020-21)

-	Te .		1
-		-	0
100.0			



INSIDE LB SACKS - (202)	0-21)
Player (Current Team)	Sacks
1t. Devin White (TB)	12.5
1t. Jerome Baker (MIA)	12.5
3t. Demario Davis (NO)	7.0
3t. Roquan Smith (CHI)	7.0
5. Deion Jones (ATL)	6.5



	<b>INSIDE LB QB HITS</b>	- (2020-21)
Ρ	layer (Current Team)	QBH
1.	Devin White (TB)	34
2.	Jerome Baker (MIA)	26
З.	. Demario Davis (NO)	22
4.	. Foyesade Oluokun (ATL)	16
5t	t. Deion Jones (ATL)	14
5t	t. Bobby Wagner (SEA)	14

# PLAYERS WITH 15+ SACKS, 300+ TKLS

(First Three NFL Seasons - Since 1982)


Player (Seasons)	Sacks	<b>Tackles</b>
Darius Leonard (2018-19)	15.0	416
Duane Bickett (1985-86)	19.0	398
Brian Urlacher (2000–01)	18.5	395
Devin White (2019-21)	15.0	359
Daryl Washington (2010–12)	15.0	319
Bryan Cox (1991-93)	21.0	310





# THE 22ND DEFENSIVE BACK TAKEN IN THE 2018 NFL DRAFT.

2018 DB CLASS - TFL LEADER	S
Player (Current Team)1. Jordan Whitehead (TB)2t. Derwin James (LAC)2t. Tracy Walker III (DET)4. Taron Johnson (BUF)5. Terrell Edmunds (PIT)	<b>TFL</b> 22 14 14 13 12
2018 DB CLASS - RUN STOP LEA	DERS
Player (Current Team)R1. Jessie Bates (CIN)2. Minkah Fitzpatrick (PIT)3. Terrell Edmunds (PIT)4t. Justin Reid (HOU)4t. Tracy Walker III (DET)6. Jordan Whitehead (TB)7. Derwin James (LAC)8. Ronnie Harrison (CLE)9. Taron Johnson (BUF)10. Donte Jackson (CAR)	tun Stops 194 168 161 145 145 145 135 99 93 70
2018 DB CLASS - SOLO TACKLE LE	ADERS
Player (Current Team)         1. Jessie Bates (CIN)         2. Minkah Fitzpatrick (PIT)         3. Terrell Edmunds (PIT)         4. Tracy Walker III (DET)         5. Jordan Whitehead (TB)	Solo 287 237 232 222 <b>221</b>



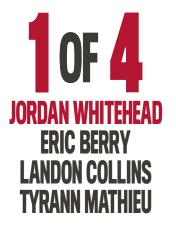
# **JORDAN WHITEHEAD** BUDDA BAKER MALCOLM JENKINS JORDAN POYER



<b>BUCS TACKLES MADE VS. RUN</b> ·	- SINCE <b>'18</b>
Buccaneers Player (Position)	Run Stops

Bu	ccaneers Player (Position)
1.	Lavonte David (LB)
2.	Devin White (LB)
3.	Jordan Whitehead (S)

- 4. William Gholston (DL)
- 5. Jason Pierre-Paul (OLB)



# SAFETIES SINCE 2010 WITH 20+ TACKLES FOR LOSS AND 5+ INTERCEPTIONS THROUGH THEIR FIRST FOUR NFL SEASONS.

205 157 **140** 

109

94



# NFC SPECIAL TEAMS PLAYER OF THE WEEK - WEEK 1

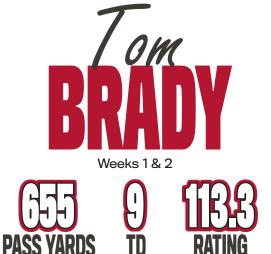






FEDEX AIR PLAYER OF THE WEEK - WEEKS 1 & 2

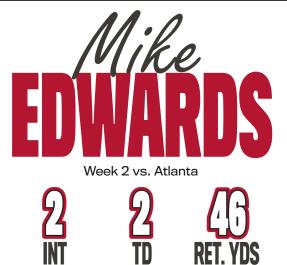






**NFC DEFENSIVE PLAYER OF THE WEEK - WEEK** 







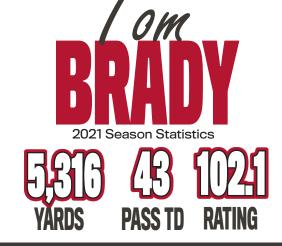




# **ZO21 HONOR ROLL**

2022 PRO BOWL & SECOND-TEAM AP ALL-PRO SELECTION







**2022 PRO BOWL TEAM SELECTION** 








2022 PRO BOWL TEAM SELECTION





**SNAPS** 



# **ZO21 HONOR ROLL**

# **2022 PRO BOWL TEAM SELECTION**



# **ZO21 HONOR ROLL**

# **2022 PRO BOWL TEAM SELECTION**



# 2021 TAMPA BAY BUCCANEERS UNOFFICIAL DEPTH CHART

## OFFENSE

WR TE	13 Mike Evans 87 Rob Gronkowski	18 Tyler Johnson		
LT	76 Donovan Smith			
LG	74 Ali Marpet	60 Nick Leverett		
С	66 Ryan Jensen	70 Robert Hainsey		
RG	65 Alex Cappa	64 Aaron Stinnie		
RT	78 Tristan Wirfs	72 Josh Wells		
TE	80 O.J. Howard	84 Cameron Brate		
WR	15 Cyril Grayson	16 Breshad Perriman	10 Scotty Miller	<u>1 Jaelon Darden</u>
QB	12 Tom Brady	11 Blaine Gabbert	<u>2 Kyle Trask</u>	
RB	7 Leonard Fournette	27 Ronald Jones II	25 Giovani Bernard	21 Ke'Shawn Vaughn
		DEFEN	ISF	
DL	93 Ndamukong Suh			
NT	50 Vita Vea	56 Rakeem Nunez-Roches		
DL	92 William Gholston	96 Steve McLendon		
OLB	90 Jason Pierre-Paul	98 Anthony Nelson	49 Cam Gill	
ILB	45 Devin White	52 K.J. Britt		
ILB	54 Lavonte David	51 Kevin Minter	48 Grant Stuard	
OLB	58 Shaquil Barrett	9 Joe Tryon-Shoyinka		
СВ	23 Sean Murphy-Bunting	43 Ross Cockrell	29 Pierre Desir	
СВ	24 Carlton Davis III	35 Jamel Dean	30 Dee Delaney	
S	31 Antoine Winfield Jr.	26 Andrew Adams	2	
S	33 Jordan Whitehead	32 Mike Edwards		
-				
		SPECIAI	ISTS	

Р	8 Bradley Pinion	
PK	3 Ryan Succop	
ко	8 Bradley Pinion	
н	8 Bradley Pinion	
LS	97 Zach Triner	
PR	<u>1 Jaelon Darden</u>	10 Scotty Miller
KR	<u>1 Jaelon Darden</u>	25 Giovani Bernard

**Rookies Underlined** 

## 2021 TAMPA BAY BUCCANEERS PRONUNCIATION GUIDE

## PLAYERS

- Kenjon Barner (PS) ken-yon Rakeem Nuñez-Roches Jose Borregales (PS) bore-AY-gall-ace Benning **Potoa'e** (PS) Jaelon Darden Willington **Previlon** (PS) jay-len Ndamukong Suh Lavonte David luh-VON-tay Leonard Fournette Ryan Succop four-net William Gholston GOAL-ston Zach Triner Joe Tryon-Shoyinka Cyril Grayson SEAR-uhl Ali Marpet Alley Mar-PET Ke'Shawn Vaughn Steve McLendon mah-CLEN-don
- s NOON-yez RO-ches po-to-AH-E ) PREV-ih-lahn En-dom-ah-ken Soo Suck-up Trinner show-yeen-kuh KEY-shawn

### **2021 TAMPA BAY BUCCANEERS NUMERICAL ROSTER**

No.	Name	Pos.	Ht.	Wt.	Age	NFL Exp.	College	Hometown	(as of 1/22/22 How Acq.
1	Jaelon Darden	WR	5-8	174	23	R	North Texas	Houston, TX	D4-'21
2	Kyle Trask	QB	6-5	236	23	R	Florida	Manvel, TX	D2-'21
3	Ryan Succop	к	6-2	218	35	13	South Carolina	Hickory, NC	FA-'20
7	Leonard Fournette	RB	6-0	228	27	5	LSU	New Orleans, LA	FA-'20
8	Bradley Pinion	Р	6-5	229	27	7	Clemson	Concord, NC	UFA (SF) -'19
9	Joe Tryon-Shoyinka	OLB	6-5	259	22	R	Washington	Renton, WA	D1-'21
10	Scotty Miller	WR	5-9	174	24	3	Bowling Green	Barrington, IL	D6-'19
11	Blaine Gabbert	QB	6-5	235	32	11	Missouri	Ballwin, MO	FA-'19
12	Tom Brady	QB	6-4	225	44	22	Michigan	San Mateo, CA	UFA (NE)-'20
13	Mike Evans	WR	6-5	231	28	8	Texas A&M	Galveston, TX	D1-'14
15	Cyril Grayson	WR	5-9	183	28	2	LSU	Kenner, LA	FA-'19
16	Breshad Perriman	WR	6-2	215	28	7 2	UCF	Lithonia, GA Minneapolis, MN	FA-'21
18 21	Tyler Johnson Ke'Shawn Vaughn	WR RB	6-1 5-10	206 214	23 24	2	Minnesota Vanderbilt	Nashville, TN	D5-'20 D3-'20
23	Sean Murphy-Bunting	CB	6-0	195	24	2	Central Michigan	Macomb, MI	D3-20 D2-'19
23	Carlton Davis III	CB	6-1	206	24	4	Auburn	Miami, FL	D2- 19 D2c-'18
25	Giovani Bernard	RB	5-9	205	30	9	North Carolina	Davie, FL	FA-'21
26	Andrew Adams	S	5-11	203	28	6	Connecticut	Fayetteville, GA	FA-'21
27	Ronald Jones II	RB	5-11	202	20	4	USC	McKinney, TX	D2a-'18
29	Pierre Desir	CB	6-1	192	31	8	Lindenwood	Port-au-Prince, Haiti	FA-'21
30	Dee Delaney	CB	5-11	200	26	1	Miami (FL)	Beaufort, SC	FA-'21
31	Antoine Winfield Jr.	S	5-9	200	23	2	Minnesota	The Woodlands, TX	D2-'20
32	Mike Edwards	S	5-10	205	25	3	Kentucky	Cincinnati, OH	D3b-'19
33	Jordan Whitehead	S	5-10	198	24	4	Pittsburgh	Aliquippa, PA	D4-'18
35	Jamel Dean	СВ	6-1	206	25	3	Auburn	Cocoa, FL	D3a-'19
43	Ross Cockrell	CB	6-0	191	30	8	Duke	Hazlet, NJ	FA-'20
45	Devin White	LB	6-0	237	23	3	LSU	Springhill, LA	D1-'19
48	Grant Stuard	LB	5-11	230	23	R	Houston	Conroe, TX	D7b-'21
49	Cam Gill	OLB	6-3	240	24	2	Wagner	Douglasville, GA	FA-'20
50	Vita Vea	NT	6-4	347	26	4	Washington	Milpitas, CA	D1-'18
51	Kevin Minter	LB	6-0	246	31	9	LSU	Suwanee, GA	FA-'18
52	K.J. Britt	LB	6-0	235	22	R	Auburn	Oxford, AL	D5-'21
54	Lavonte David	LB	6-1	233	32	10	Nebraska	Miami, FL	D2-'12
56	Rakeem Nuñez-Roches	DL	6-2	307	28	7	Southern Miss	Phenix City, AL	FA-'18
58	Shaquil Barrett	OLB	6-2	250	29	8	Colorado State	Baltimore, MD	UFA (DEN)-'19
60	Nick Leverett	G	6-4	310	25	1	Rice	Salisbury, NC	FA-'20
64	Aaron Stinnie	G	6-3	312	27	4	James Madison	Charlottesville, VA	W(TEN)-'19
65	Alex Cappa	G	6-6	305	27	4	Humboldt State	Dublin, CA	D3-'18
66	Ryan Jensen	С	6-4	319	30	8	Colorado State-Pueblo	Fort Morgan, CO	UFA(BAL)-'18
70	Robert Hainsey	OL	6-4	306	23	R	Notre Dame	Pittsburgh, PA	D3-'21
72	Josh Wells	Т	6-6	306	30	7	James Madison	Mechanicsville, VA	FA-'19
74	Ali Marpet	G	6-4	307	28	7	Hobart	Hastings-on-Hudson, NY	D2b-15
76	Donovan Smith	T	6-6	338	28	7	Penn State	Owings Mills, MD	D2a-15
78	Tristan Wirfs	T	6-5	320	23	2	lowa	Mount Vernon, IA	D1-'20
80 84	O.J. Howard Cameron Brate	TE TE	6-6 6-5	251 245	27 30	5	Alabama Harvard	Prattville, AL Naperville, IL	D1-'17 FA-'15
87	Rob Gronkowski	TE	6-6	245	30	11	Arizona	Woodland Hills, PA	T(NE)-'20
90	Jason Pierre-Paul	OLB	6-5	205	32	12	South Florida	Deerfield Beach, FL	T(NYG)-'18
90 92	William Gholston	DL	6-6	281	30	9	Michigan State	Detroit, MI	D4b-'13
92 93	Ndamukong Suh	DL	6-4	313	35	12	Nebraska	Portland, OR	UFA(LAR)-'19
96	Steve McLendon	NT	6-3	310	36	12	Troy	Ozark, AL	T(NYJ)-'20
97	Zach Triner	LS	6-3	245	30	3	Assumption	Marshfield, MA	FA-'19
98	Anthony Nelson	OLB	6-7	271	24	3	lowa	Urbandale, IA	D4-'19
00		OLD	0.1	2/1	24	0	10114	orbandalo, #	D4 10
						PRACTICE SQL	JAD		
No.	Name	Pos.	Ht.	Wt.	Age	NFL Exp.	College	Hometown	How Acq.
4	Ryan Griffin	QB	6-4	218	32	8	Tulane	Westlake Village, CA	W(NO) -'15
17	Justin Watson	WR	6-3	215	25	4	Pennsylvania	Bridgeville, PA	D5-'18
19	Jose Borregales	к	5-10	206	24	R	Miami (FL)	Miami, FL	FA-'21
22	Troy Warner	S	6-1	200	23	R	BYU Ć	San Marcos, CA	FA-'21
28	Rashard Robinson	CB	6-2	177	26	5	LSU	Pomapno Beach, FL	FA-'21
38	Kenjon Barner	RB	5-9	195	32	8	Oregon	Lynwood, CA	FA-'21
44	Elijah Ponder	OLB	6-3	275	24	R	Cincinnati	Atlanta, GA	FA-'21
71	Kobe Smith	DL	6-2	300	23	1	South Carolina	Lawrenceville, GA	FA-'20
73	Brandon Walton	т	6-5	300	23	1	Florida Atlantic	Largo, FL	W(PIT)-'21
75	John Molchon	G	6-5	309	24	2	Boise State	Las Vegas, NV	FA-'20
83	John Hurst	WR	6-2	190	25	2	West Georgia	Milton, GA	FA-'21
86	Codey McElroy	TE	6-6	258	29	1	Southeastern Oklahoma St.	Chattanooga, OK	FA-'19
88	Darren Fells	TE	6-7	270	35	8	UC-Irvine	Fullerton, CA	FA-'21
89	John Brown	WR	5-11	178	31	8	Pittsburg State	Homestead, FL	FA-'21
91	Benning Potoa'e	DL	6-3	290	25	1	Washington	DuPont, WA	FA-'20
94	Willington Previlon	DL	6-5	285	24	1	Rutgers	Orange, NJ	FA-'21
					F	RESERVE/COVI	D-19		
No.	Name	Pos.	Ht.	Wt.	Age	NFL Exp.	College	Hometown	How Acq.
					•				•
					1	NJURED RESE	RVE		
No.	Name	Pos.	Ht.	Wt.	Age	NFL Exp.	College	Hometown	How Acq.
5	Richard Sherman	CB	6-3	205	33	11	Stanford	Compton, CA	FA-'21
	Chris Godwin	WR	6-1	209	25	5	Penn State	Middletown, DE	D3a-'17
14	Chins Gouwin								
14 61	Sadarius Hutcherson	G DL	6-3	321	23	R 3	South Carolina	Huntingdon, TN	FA-'21

Head Coach: Bruce Arians

Assistant Coaches: Harold Goodwin (assistant head coach/run game coordinator); Keith Armstrong (special teams coordinator); Todd Bowles (defensive coordinator); Byron Leftwich (offensive coordinator); Tim Atkins (defensive quality control); Cory Bichey (assistant strength & conditioning); Chris Boniol (specialists); Mike Caldwell (inside linebackers); Mike Chiurco (assistant to the head coach); Clyde Christensen (quarterbacks); Rick Christophel (tight ends); Larry Foote (outside linebackers); Kevin Garver (wide receivers); Joe Gilbert (offensive line); Cody Grimm (defensive/special teams assistant); Maral Javadifar (assistant strength & conditioning); Ringdom (speed & conditioning); Thaddeus Lewis (assistant wide receivers); Lori Locust (assistant defensive line); Todd McNair (running backs); Tom Moore (assistant coach); Anthony Piroli (head strength & conditioning); Kick Rapone (safeties); Kacy Rodgers (defensive line); Kevin Ross (cornerbacks); A.Q. Shipley (offensive assistant); Keith Tandy (assistant special teams); John Van Dam (assistant tight ends); Chad Wade (assistant strength & conditioning)

#### **2021 TAMPA BAY BUCCANEERS ALPHABETICAL ROSTER**

									(as of 1/22/22)
No.	Name	Pos.	Ht.	Wt.	Birthdate	NFL Exp.	College	Hometown	2021 GP/GS
26	Adams, Andrew	S	5-11	202	8/28/1993	6	Connecticut	Fayetteville, GA	16/3
58	Barrett, Shaquil	OLB	6-2	250	11/17/1992	8	Colorado State	Baltimore, MD	17/17
25	Bernard, Giovani	RB	5-9	205	11/22/1991	9	North Carolina	Davie, FL	14/0
12	Brady, Tom	QB	6-4	225	8/3/1977	22	Michigan	San Mateo, CA	19/19
84	Brate, Cameron	TE	6-5	245	7/3/1991	7	Harvard	Naperville, IL	19/4
52	Britt, K.J.	LB	6-0	235	6/4/1999	R	Auburn	Oxford, AL	19/0
65	Cappa, Alex	G	6-6	305	1/27/1995	4	Humboldt State	Dublin, CA	19/19
43	Cockrell, Ross	CB	6-0	191	8/6/1991	8	Duke	Hazlet, NJ	19/6
1	Darden, Jaelon	WR	5-8	174	1/14/1999	R	North Texas	Houston, TX	11/0
54	David, Lavonte	LB	6-1	233	1/23/1990	10	Nebraska	Miami, FL	14/14
24	Davis III, Carlton	CB	6-1	206	12/31/1996	4	Auburn	Miami, FL	12/12
35	Dean, Jamel	CB	6-1	206	10/15/1996	3	Auburn	Cocoa, FL	17/14
30	Delaney, Dee	CB	5-11	200	2/20/1995	1	Miami	Beaufort, SC	17/2
29	Desir, Pierre	CB	6-1	192	9/8/1990	8	Lindenwood	Port-au-Prince, Haiti	13/2
32	Edwards, Mike	S	5-10	205	5/18/1996	3	Kentucky	Cincinnati, OH	16/5
13	Evans, Mike	WR	6-5	231	8/21/1993	8	Texas A&M	Galveston, TX	18/18
7	Fournette, Leonard	RB	6-0	228	1/18/1995	5	LSU	New Orleans, LA	15/13
11	Gabbert, Blaine	QB	6-5	235	10/15/1989	11	Missouri	Ballwin, MO	6/0
92	Gholston, William	DL	6-6	281	7/31/1991	9	Michigan State	Detroit, MI	19/11
49	Gill, Cam	OLB	6-3	240	12/14/1997	2	Wagner	Douglasville, GA	15/0
15	Grayson, Cyril	WR	5-9	183	12/5/1993	2	LSU	Kenner, LA	5/3
87	Gronkowski, Rob	TE	6-6	265	5/14/1989	11	Arizona	Woodland Hills, PA	14/14
70	Hainsey, Robert	OL	6-4	306	8/12/1998	R	Notre Dame	Pittsburgh, PA	11/0
80	Howard, O.J.	TE	6-6	251	11/18/1994	5	Alabama	Prattville, AL	19/9
66	Jensen, Ryan	С	6-4	319	5/27/1991	8	Colorado State-Pueblo	Fort Morgan, CO	19/19
18	Johnson, Tyler	WR	6-1	206	8/25/1998	2	Minnesota	Minneapolis, MN	19/3
27	Jones II, Ronald	RB	5-11	208	8/3/1997	4	USC	McKinney, TX	16/3
60	Leverett, Nick	G	6-4	310	1/11/1997	1	Rice	Salisbury, NC	4/0
74	Marpet, Ali	G	6-4	307	4/17/1993	7	Hobart	Hastings-on-Hudson, NY	18/18
96	McLendon, Steve	NT	6-3	310	1/3/1986	12	Troy	Ozark, AL	14/0
10	Miller, Scotty	WR	5-9	174	7/31/1997	3	Bowling Green	Barrington, IL	11/0
51	Minter, Kevin	LB	6-0	246	12/3/1990	9	LSU	Suwanee, GA	18/4
23	Murphy-Bunting, Sean	CB	6-0	195	6/19/1997	3	Central Michigan	Macomb, MI	10/8
98	Nelson, Anthony	OLB	6-7	271	3/4/1997	3	lowa	Urbandale, IA	19/2
56	Nuñez-Roches, Rakeem	DL	6-2	307	7/3/1993	7	Southern Miss	Phenix City, AL	18/1
16	Perriman, Breshad	WR	6-2	215	9/10/1993	7	UCF	Lithonia, GA	7/1
90	Pierre-Paul, Jason	OLB P	6-5	275	1/1/1989	12	USF	Deerfield Beach, FL	14/14
8	Pinion, Bradley		6-5	229	6/1/1994	7	Clemson	Concord, NC	17/0
76	Smith, Donovan	Т	6-6	338	6/23/1993	7	Penn State	Owings Mills, MD	19/19
64	Stinnie, Aaron	G LB	6-3 5-11	312	2/18/1994	4 R	James Madison	Charlottesville, VA	<u>8/1</u> 19/0
48	Stuard, Grant			230	10/15/1998		Houston South Carolina	Conroe, TX	19/0
3	Succop, Ryan	K	6-2	218	9/19/1986	13		Hickory, NC	
93 2	Suh, Ndamukong	DL QB	6-4 6-5	313 236	1/6/1987 3/6/1998	12 R	Nebraska Florida	Portland, OR Manvel, TX	19/19 0/0
2 97	Trask, Kyle Triner, Zach	LS	6-3	230 245	1/30/1998	к 3		Marshfield, MA	11/0
97	Tryon-Shoyinka, Joe	OLB	6-5	245	4/30/1991	R	Assumption Washington	Renton, WA	19/6
9 21	Vaughn, Ke'Shawn	RB	6-5 5-10	259 214	5/4/1999 5/4/1997	к 2	Vanderbilt	Nashville, TN	19/6
21 50	Vaugnn, Ke Snawn Vea, Vita	кв NT	5-10 6-4	214 347	2/5/1997	4	Washington	Milpitas, CA	14/2
72	Wells, Josh	T	6-6	347	2/14/1991	4	James Madison	Mechanicsville, VA	19/6
45	White, Devin	LB	6-0	306 237	2/17/1991	3	LSU	Springhill, LA	19/6
33	Whitehead, Jordan	S	5-10	198	3/18/1997	4	Pittsburgh	Aliquippa, PA	17/17
33	Winfield Jr., Antoine	S	5-10	203	8/16/1998	2	Minnesota	The Woodlands, TX	15/15
78	Wirfs, Tristan	T	6-5	320	1/24/1999	2	lowa	Mount Vernon, IA	18/18
10	wino, motan		0-0	520	1/2-1/1333	2	10114	mount venion, iA	10/10

\*Le'Veon Bell played in five games with the Baltimore Ravens.

					PRACT	ICE SQUAD			
No.	Name	Pos.	Ht.	Wt.	Birthdate	NFL Exp.	College	Hometown	2021 GP/GS
38	Barner, Kenjon	RB	5-9	195	4/28/1989	8	Oregon	Lynwood, CA	3/0
19	Borregales, Jose	K	5-10	206	12/15/1997	R	Miami	Miami, FL	0/0
89	Brown, John	WR	5-11	178	4/3/1990	8	Pittsburg State	Homestead, FL	1/0
88	Fells, Darren	TE	6-7	270	4/22/1986	8	UC-Irvine	Fullerton, CA	2/0
4	Griffin, Ryan	QB	6-4	218	11/17/1989	8	Tulane	Westlake Village, CA	0/0
83	Hurst, John	WR	6-2	190	11/2/1996	2	West Georgia	Milton, GA	0/0
86	McElroy, Codey	TE	6-6	258	12/13/1992	1	Southeastern Oklahoma St.	Frederick, OK	2/0
75	Molchon, John	G	6-5	309	2/2/1997	2	Boise State	Las Vegas, NV	0/0
44	Ponder, Elijah	OLB	6-3	275	1/16/1998	R	Cincinnati	Atlanta, GA	0/0
91	Potoa'e, Benning	DL	6-3	290	9/17/1996	1	Washington	DuPont, WA	1/0
94	Previlon, Willington	DL	6-5	285	5/19/1997	1	Rutgers	Orange, NJ	0/0
28	Robinson, Rashard	CB	6-2	177	7/23/1995	5	LSU	Pompano Beach, FL	7/0
71	Smith, Kobe	DL	6-2	300	6/23/1998	1	South Carolina	Lawrenceville, GA	0/0
22	Warner, Troy	S	6-1	200	5/9/1998	R	BYU	San Marcos, CA	0/0
73	Walton, Brandon	т	6-5	300	3/18/1998	1	Florida Atlantic	Largo, FL	0/0
17	Watson, Justin	WR	6-3	215	4/4/1996	4	Pennsylvania	Bridgeville, PA	1/0
					RESER	VE/COVID-19			
No.	Name	Pos.	Ht.	Wt.	Birthdate	NFL Exp.	College	Hometown	2021 GP/GS
					INJURE	D RESERVE			
No.	Name	Pos.	Ht.	Wt.	Birthdate	NFL Exp.	College	Hometown	2021 GP/GS
14	Godwin, Chris	WR	6-1	209	2/27/1996	5	Penn State	Middletown, DE	14/14
61	Hutcherson, Sadarius	G	6-3	321	4/22/1998	R	South Carolina	Huntingdon, TN	0/0
79	O'Connor, Patrick	DL	6-4	270	11/1/1993	3	Eastern Michigan	Chicago, IL	13/0
5	Sherman, Richard	CB	6-3	205	3/30/1988	11	Stanford	Compton, CA	5/3

Head Coach: Bruce Arians

Assistant Coaches: Harold Goodwin (assistant head coach/run game coordinator); Keith Armstrong (special teams coordinator); Todd Bowles (defensive coordinator); Byron Leftwich (offensive coordinator); Tim Atkins (defensive quality control); Cory Bichey (assistant strength & conditioning); Chris Boniol (specialists); Mike Caldwell (inside linebackers); Mike Chiurco (assistant to the head coach); Clyde Christensen (quarterbacks); Rick Christophel (tight ends); Larry Foote (outside linebackers); Kevin Garver (wide receivers); Joe Gilbert (offensive line); Cody Grimm (defensive/special teams assistant); Maral Javadifar (assistant strength & conditioning); Roger Kingdom (speed & conditioning); Thadeus Lewis (assistant wide receivers); Lori Locust (assistant defensive line); Todd McNair (running backs); Tom Moore (assistant coach); Anthony Piroli (head strength & conditioning); Nick Rapone (safeties); Kacy Rodgers (defensive line); Kevin Ross (cornerbacks); A.Q. Shipley (offensive assistant); Keith Tandy (assistant special teams); John Van Dam (assistant tight ends); Chad Wade (assistant strength & conditioning)

# **2021 TAMPA BAY BUCCANEERS ROSTER BY POSITION**

		_				•	f 1/22/22)
No.	Name	Pos.	College	Ht.	Wt.	Age	NFL Exp.
			Defensive Linemon (E)				
92	William Gholston	DL	Defensive Linemen (5) Michigan State	6-6	281	30	9
92 96	Steve McLendon	NT	Troy	6-3	310	36	9 12
56	Rakeem Nuñez-Roches	DL	Southern Miss	6-2	307	28	7
93	Ndamukong Suh	DL	Nebraska	6-4	313	32	12
50	Vita Vea	DL	Washington	6-4	347	26	4
			5				
			Outside Linebacker (5)				
58	Shaquil Barrett	OLB	Colorado State	6-2	250	29	8
49	Cam Gill	OLB	Wagner	6-3	240	24	2
98	Anthony Nelson	OLB	Iowa	6-7	271	24	3
90	Jason Pierre-Paul	OLB	South Florida	6-5	275	33	12
9	Joe Tryon-Shoyinka	OLB	Washington	6-5	259	22	R
			Incide Linchecker (E)				
52	K.J. Britt	LB	Inside Linebacker (5) Auburn	6-0	235	22	R
52 54	Lavonte David	LB	Nebraska	6-1	233	32	10
51	Kevin Minter	LB	LSU	6-0	246	31	9
48	Grant Stuard	LB	Houston	5-11	230	27	R
45	Devin White	LB	LSU	6-0	237	23	3
			Cornerback (6)				
43	Ross Cockrell	CB	Duke	6-0	191	30	8
24	Carlton Davis III	CB	Auburn	6-1	206	25	4
35	Jamel Dean	CB	Auburn	6-1	206	25	3
30	Dee Delaney	CB	Miami (FL)	5-11	200	26	1
29	Pierre Desir	CB	Lindenwood	6-1	192	31	8
23	Sean Murphy-Bunting	CB	Central Michigan	6-1	195	24	3
			0-6-6-6				
00		0	Safety (4)		000		0
26	Andrew Adams Mike Edwards	S S	Connecticut	5-11	202	28 25	6 3
32 33	Jordan Whitehead	S	Kentucky Pittsburgh	5-10 5-10	205 198	25	3 4
31	Antoine Winfield Jr.	S	Minnesota	5-9	203	23	2
51	Antoine Winield 31.	5	Mininesota	5-5	205	25	2
			Long Snapper (1)				
97	Zach Triner	LS	Assumption	6-3	245	30	3
			Punter (1)				
8	Bradley Pinion	Р	Clemson	6-5	229	27	6
			Kicker (1)				
3	Ryan Succop	K	South Carolina	6-2	218	35	12
			0((				
05	Ale Commo	0	Offensive Line (9)	<u> </u>	205	07	4
65 70	Alex Cappa Robert Heinsov	G OL	Humboldt State	6-6	305 306	27 23	4 R
66	Robert Hainsey Ryan Jensen	C	Notre Dame Colorado State-Pueblo	6-4 6-4	308	23 30	8
60	Nick Leverett	G	Rice	6-4	310	25	1
74	Ali Marpet	G	Hobart	6-4	307	28	7
76	Donovan Smith	T	Penn State	6-6	338	28	7
64	Aaron Stinnie	G	James Madison	6-3	312	27	4
72	Josh Wells	Т	James Madison	6-6	306	30	7
78	Tristan Wirfs	Т	lowa	6-5	320	23	2
	_		Tight End (3)				
84	Cameron Brate	TE	Harvard	6-5	235	30	7
87	Rob Gronkowski	TE	Arizona	6-6	265	32	11
80	O.J. Howard	TE	Alabama	6-6	251	27	5
			Running Back (4)				
7	Leonard Fournette	RB	LSU	6-0	228	27	5
25	Giovani Bernard	RB	North Carolina	5-9	205	30	9
27	Ronald Jones II	RB	USC	5-11	208	24	4
21	Ke'Shawn Vaughn	RB	Vanderbilt	5-10	214	24	2
				0.0	<b>.</b>		-
			Wide Receiver (7)				
1	Jaelon Darden	WR	North Texas	5-8	174	23	R
13	Mike Evans	WR	Texas A&M	6-5	231	28	8
15	Cyril Grayson	WR	LSU	5-9	183	28	2
18	Tyler Johnson	WR	Minnesota	6-1	206	23	2
10	Scotty Miller	WR	Bowling Green	5-9	174	24	3
16	Breshad Perriman	WR	Louisville	6-2	215	28	7
			Quarterback (3)				
12	Tom Brady	QB	<u>Quarterback (3)</u> Michigan	6-4	225	44	22
12	Blaine Gabbert	QB QB	Missouri	6-4 6-5	225 235	44 32	22 11
2	Kyle Trask	QB QB	Florida	6-5 6-5	235 236	32 23	R
2				0-0	200	20	

### **2021 TAMPA BAY BUCCANEERS BY EXPERIENCE**

<b>22nd Ye</b> 12 <b>13th Ye</b> 3 <b>12th Ye</b> 90 96 93 <b>11th Ye</b> 11 87	Brady, Tom	Pos. QB	Ht. 6-4	Wt. 225	Age NF 44	L Exp. College	Hometown San Mateo, CA	(as of 1/22/22) How Acq.
12 <b>13th Ye</b> 3 <b>12th Ye</b> 90 93 <b>11th Ye</b> 11 87	Brady, Tom <b>ar (1)</b>	QB	6-4	225	44	22 Michigan	San Matao CA	
<b>13th</b> Ye 3 <b>12th</b> Ye 90 96 93 <b>11th</b> Ye 11 87	ar (1)	QD	0-4					UFA (NE)-'20
3 12th Ye 90 96 93 11th Ye 11 87					44		Sall Maleo, CA	0FA (NE)-20
<b>12th Ye</b> 90 96 93 <b>11th Ye</b> 11 87	Succop, Ryan	K	<u> </u>	218	35	13 South Carolina	History NO	EA 100
90 96 93 <b>11th Ye</b> 11 87		К	6-2	210	30	13 South Carolina	Hickory, NC	FA-'20
96 93 <b>11th Ye</b> 11 87								
93 <b>11th Ye</b> 11 87	Pierre-Paul, Jason	OLB NT	6-5 6-3	275 310	33 36	12 South Florida 12 Troy	Deerfield Beach, FL	T (NYG)-'18
<b>11th Ye</b> 11 87	McLendon, Steve Suh, Ndamukong	DL	6-3 6-4	313	35	12 Nebraska	Ozark, AL Portland, OR	T(NYJ)-'20 UFA (LAR)-'19
11 87								
87		QB	6-5	225	22	11 Missouri	Ballwin, MO	EA 140
	Gabbert, Blaine Gronkowski, Rob	TE	6-6	235 265	32 32	11 Arizona	Woodland Hills, PA	FA-'19 T (NE)-'20
							,	. () 20
10th Ye				000	00			Do Ho
54	David, Lavonte	ILB	6-1	233	32	10 Nebraska	Miami, FL	D2-'12
9th Yea	r (3)							
25	Bernard, Giovani	RB	5-9	205	30	9 North Carolina	Davie, FL	FA-'21
92 51	Gholston, William Minter, Kevin	DL ILB	6-6 6-0	281 246	30 31	9 Michigan State 9 LSU	Detroit, MI McKinney, TX	D4b-'13 FA-'18
01		ieb	00	240	01	0 200	mortanicy, 17	177 10
8th Yea								
58 43	Barrett, Shaquil Cockrell, Ross	OLB CB	6-2 6-0	250 191	29 30	8 Colorado State 8 Duke	Baltimore, MD Hazlet, NJ	UFA (DEN)-'19 FA-'20
43 29	Desir, Pierre	CB	6-1	191	30	8 Lindenwood	Port-au-Prince, Haiti	FA-20 FA-'21
13	Evans, Mike	WR	6-5	231	26	8 Texas A&M	Galveston, TX	D1-'14
66	Jensen, Ryan	С	6-4	319	30	8 Colorado State-Pueblo	Fort Morgan, CO	UFA (BAL)-'18
7th Yea	r (7)							
84	Brate, Cameron	TE	6-5	235	30	7 Harvard	Naperville, IL	FA-'15
74	Marpet, Ali	G	6-4	307	28	7 Hobart	Hastings-on-Hudson, NY	D2b-'15
56 16	Nuñez-Roches, Rakeem Perriman, Breshad	DL WR	6-2 6-2	307 215	28 28	7 Southern Miss 7 Louisville	Phenix City, AL Lithonia, GA	FA-'18 FA-'21
8	Pinion, Bradley	P	6-5	229	27	7 Clemson	Concord, NC	UFA (SF)-'19
76	Smith, Donovan	T	6-6	338	28	7 Penn State	Owings Mills, MD	D2a-'15
72	Wells, Josh	Т	6-6	306	30	7 James Madison	Mechanicsburg, VA	FA-'19
6th Yea	r (1)							
26	Adams, Andrew	S	5-11	202	28	6 Connecticut	Fayetteville, GA	FA-'21
5th Yea	r (2)							
7	Fournette, Leonard	RB	6-0	228	27	5 LSU	New Orleans, LA	FA-'20
80	Howard, O.J.	TE	6-6	251	27	5 Alabama	Prattville, AL	D1-'17
4th Yea	r (6)							
65	Cappa, Alex	G	6-6	305	27	4 Humboldt State	Dublin, CA	D3-'18
24	Davis III, Carlton	CB	6-1	206	25	4 Auburn	Miami, FL	D2c-'18
27 64	Jones II, Ronald Stinnie, Aaron	RB G	5-11 6-3	208 312	24 27	4 USC 4 James Madison	McKinney, TX Charlottesville, VA	D2a-'18 W(TEN)-'19
50	Vea, Vita	DL	6-4	347	26	4 Washington	Milpitas, CA	D1-'18
33	Whitehead, Jordan	S	5-10	198	24	3 Pittsburgh	Aliquippa, PA	D4-'18
3rd Yea	- (9)							
35	Dean, Jamel	СВ	6-1	206	25	3 Auburn	Cocoa, FL	D3a-'19
32	Edwards, Mike	S	5-10	205	25	3 Kentucky	Cincinnati, OH	D3b-'19
10	Miller, Scotty	WR	5-9	174	24	3 Bowling Green	Barrington, IL	D6-'19
23 98	Murphy-Bunting, Sean Nelson, Anthony	CB OLB	6-0 6-7	195 271	24 24	3 Central Michigan 3 Iowa	Macomb, MI Urbandale, IA	D2-'19 D4-'19
79	O'Connor, Patrick	DL	6-4	270	28	3 Eastern Michigan	Chicago, IL	FA-'17
97	Triner, Zach	LS	6-3	245	30	3 Assumption	Marshfield, MA	FA-'19
45	White, Devin	ILB	6-0	237	23	2 LSU	Springhill, LA	D1-'19
2nd Yea	ar (6)							
49	Gill, Cam	OLB	6-3	240	24	2 Wagner	Douglasville, GA	FA-'20
15 18	Grayson, Cyril Johnson, Tyler	WR WR	5-9 6-1	183 206	28 23	2 LSU 2 Minnesota	Kenner, LA Minneapolis, MN	FA-'19 D5-'20
21	Vaughn, Ke'Shawn	RB	5-10	200	23	2 Vanderbilt	Nashville, TN	D3-'20
31	Winfield Jr., Antoine	S	5-9	203	23	2 Minnesota	The Woodlands, TX	D2-'20
78	Wirfs, Tristan	Т	6-5	320	23	2 Iowa	Mount Vernon, IA	D1-'20
Rookie	s/1st Year (8)							
52	Britt, K.J.	LB	6-0	235	22	R Auburn	Oxford, AL	D5-'21
1	Darden, Jaelon	WR	5-8	174	23	R North Texas	Houston, TX	D4-'21
30 70	Delaney, Dee Hainsey, Robert	CB OL	5-11 6-4	200 306	26 23	1 Miami (FL) R Notre Dame	Beaufort, SC Pittsburgh, PA	FA-'21 D3-'21
60	Leverett, Nick	G	6-4	310	25	1 Rice	Salisbury, NC	FA-'20
48	Stuard, Grant	LB	5-11	230	23	R Houston	Conroe, TX	D7b-'21
2 9	Trask, Kyle Tryon-Shoyinka, Joe	QB OLB	6-5 6-5	236 259	23 22	R Florida R Washington	Manvel, TX Renton, WA	D2-'21 D1-'21
3	nyon-onoyinka, Jue	OLD	0-0	200	22	A Washington	Kenton, WA	01-21

# 2021 TAMPA BAY BUCCANEERS - HOW THEY WERE BUILT

	DRAFT	TRADES	WAIVERS	FREE AGENTS
2012	Lavonte David (2)			
2013	William Gholston (4b)			
2014	Mike Evans (1)			
2015	Donovan Smith (2a) Ali Marpet (2b)			Cameron Brate
2016				
2017	O.J. Howard (1) Chris Godwin (3a)			Patrick O'Connor
2018	Vita Vea (1) Ronald Jones II (2a) Carlton Davis III (2c) Alex Cappa (3) Jordan Whitehead (4)	Jason Pierre-Paul (NYG)		Ryan Jensen (BAL) Kevin Minter Rakeem Nuñez-Roches
2019	Devin White (1) Sean Murphy-Bunting (2) Jamel Dean (3a) Mike Edwards (3b) Anthony Nelson (4) Scotty Miller (6)		Aaron Stinnie (TEN)	Shaquil Barrett (DEN) Blaine Gabbert Cyril Grayson Bradley Pinion (SF) Ndamukong Suh (LAR) Zach Triner Josh Wells
2020	Tristan Wirfs (1) Antoine Winfield Jr. (2) Ke'Shawn Vaughn (3) Tyler Johnson (5)	Rob Gronkowski (NE) Steve McLendon (NYJ)		Tom Brady (NE) Ross Cockrell Leonard Fournette (JAC) Cam Gill Nick Leverett Ryan Succop (TEN)
2021	Joe Tryon-Shoyinka (1) Kyle Trask (2) Robert Hainsey (3) Jaelon Darden (4) K.J. Britt (5) Grant Stuard (7b)			Andrew Adams Giovani Bernard Dee Delaney Pierre Desir Richard Sherman

52
ШШ
E
Ľ
₹.
5
S
Ē
2
A U
Y
ė
ш
Σ
Ā
Ü
Σ
8
Ñ

	R				S		s					S				S		s		<u>e</u>		¢	oyinka	•	rell	rell		rell	rell		rds			L	ч					spu	
	OTHER	1	1	1	J. Wells	1	J. Wells	1	1	1	1	J. Wells			1	J. Wells	1	J. Wells	1	C. Brate		OTHER	J. Tryon-Shoyinka	1	R. Cockrel	R. Cockrel	1	R. Cockrell	R. Cockrell	I	M. Edwards	1	1	J. Dean	J. Dean	1	1	1	1	M. Edwards	
	QB	T. Brady	T. Brady	T. Brady	T. Brady	T. Brady	T. Brady	T. Brady	T. Brady	T. Brady	T. Brady	T. Brady	T. Brady	T. Brady	T. Brady	T. Brady	T. Brady	T. Brady	T. Brady	T. Brady		S	1	J. Whitehead	J. Whitehead	J. Whitehead	J. Whitehead	J. Whitehead	J. Whitehead	J. Whitehead	J. Whitehead	J. Whitehead	J. Whitehead	A. Adams	A. Adams	J. Whitehead	J. Whitehead	J. Whitehead	J. Whitehead	J. Whitehead	
	RB	L. Fournette	R. Jones	L. Fournette	L. Fournette	L. Fournette	L. Fournette	L. Fournette	L. Fournette	L. Fournette	L. Fournette	L. Fournette	L. Fournette	L. Fournette	L. Fournette	R. Jones	R. Jones	K. Vaughn	K. Vaughn	L. Fournette		S	A. Winfield	A. Winfield	A. Winfield	A. Winfield	M. Edwards	M. Edwards	A. Winfield	A. Winfield	A. Winfield	A. Winfield	A. Winfield	A. Winfield	A. Winfield	A. Adams	M. Edwards	A. Winfield	A. Winfield	A. Winfield	
	TE	R. Gronkowski	R. Gronkowski	R. Gronkowski	C. Brate	O. Howard	O. Howard	O. Howard	R. Gronkowski	O. Howard	R. Gronkowski			CB	S. Murphy-Bunting	J. Dean	J. Dean	R. Sherman	R. Sherman	R. Sherman	D. Delaney	P. Desir	D. Delaney	S. Murphy-Bunting		S. Murphy-Bunting		S. Murphy-Bunting	S. Murphy-Bunting	P. Desir	S. Murphy-Bunting	J. Dean									
	WR	C. Godwin	C. Godwin	C. Godwin	C. Godwin	C. Godwin	C. Godwin	C. Godwin	C. Godwin	C. Godwin	C. Godwin	C. Godwin	C. Godwin	C. Godwin	C. Godwin	C. Grayson	C. Grayson	C. Grayson	B. Perriman	I		CB	C. Davis III	C. Davis III	C. Davis III	C. Davis III	J. Dean	J. Dean	C. Davis III	C. Davis III	C. Davis III	C. Davis III	C. Davis III	C. Davis III							
OFFENSE	TE/WR	A. Brown	O. Howard	O. Howard	ł	A. Brown	ł	T. Johnson	C. Brate	C. Brate	O. Howard	ł	O. Howard	T. Johnson	T. Johnson	ł	O. Howard	ł	T. Johnson	O. Howard	DEFENSE	OLB	S. Barrett	S. Barrett	S. Barrett	S. Barrett	S. Barrett		S. Barrett	S. Barrett	S. Barrett	S. Barrett	S. Barrett	S. Barrett	S. Barrett	S. Barrett	S. Barrett	A. Nelson	A. Nelson		+01100 U
OF	RT	T. Wirfs	T. Wirfs	T. Wirfs	T. Wirfs	T. Wirfs	T. Wirfs	T. Wirfs	T. Wirfs	T. Wirfs	T. Wirfs	T. Wirfs	T. Wirfs	T. Wirfs	T. Wirfs	T. Wirfs	T. Wirfs	T. Wirfs	T. Wirfs	J. Wells	DEF	ILB	D. White	D. White	D. White	D. White	D. White	D. White	D. White	D. White	D. White	D. White	D. White	D. White	D. White	D. White	D. White	D. White	D. White	D. White	
	RG	A. Cappa	A. Cappa	A. Cappa	A. Cappa	A. Cappa	A. Cappa	A. Cappa	A. Cappa	A. Cappa	A. Cappa	A. Cappa	A. Cappa	A. Cappa	A. Cappa	A. Cappa	A. Cappa	A. Cappa	A. Cappa	A. Cappa		ILB	L. David	L. David	L. David	L. David	L. David	~	K. Minter	L. David	L. David	L. David	L. David	L. David	L. David	L. David	K. Minter	K. Minter	K. Minter	L. David	
	c	R. Jensen	R. Jensen	R. Jensen	R. Jensen	R. Jensen	R. Jensen	R. Jensen	R. Jensen	R. Jensen	R. Jensen	R. Jensen	R. Jensen	R. Jensen	R. Jensen	R. Jensen	R. Jensen	R. Jensen	R. Jensen	R. Jensen		OLB	J. Pierre-Paul	J. Pierre-Paul	J. Tryon-Shoyinka	J. Tryon-Shoyinka	J. Pierre-Paul	J. Pierre-Paul	J. Pierre-Paul	J. Pierre-Paul	J. Pierre-Paul	J. Tryon-Shoyinka	J. Tryon-Shoyinka	J. Tryon-Shoyinka	J. Pierre-Paul						
	ГG	A. Marpet	A. Marpet	A. Marpet	A. Marpet	A. Marpet	A. Marpet	A. Marpet	A. Marpet	A. Marpet	A. Marpet	A. Stinnie	A. Marpet	A. Marpet		Ъ	W. Gholston	W. Gholston	1	1	W. Gholston	I	I	W. Gholston	I		W. Gholston	I	I	W. Gholston	W. Gholston	W. Gholston	W. Gholston								
	LT	D. Smith	D. Smith	D. Smith	D. Smith	D. Smith	D. Smith	D. Smith	D. Smith	D. Smith	D. Smith			D. Smith	D. Smith		ΝŢ	V. Vea	V. Vea	V. Vea	V. Vea	V. Vea	V. Vea	V. Vea	V. Vea	V. Vea	R. Nunez-Roches	V. Vea	V. Vea	V. Vea	V. Vea	V. Vea	V. Vea	V. Vea	V. Vea	V V00					
	WR	M. Evans	M. Evans	M. Evans	M. Evans	M. Evans	M. Evans	M. Evans	M. Evans	M. Evans	M. Evans	M. Evans	M. Evans	M. Evans	M. Evans	A. Brown	M. Evans	M. Evans	M. Evans	M. Evans		ЪГ	N. Suh	N. Suh		N. Suh	N. Suh	N. Suh	N. Suh	N. Suh	N. Suh	N. Suh	N. Suh	N. Suh	N. Suh	N. Suh	N. Suh		N. Suh	N. Suh	
	ОРР	DAL	ATL	@LAR	@NE	MIA	@PHI	CHI	@NO	@WAS	NYG	@IND	@ATL	BUF	NO	@CAR	(YN)	CAR	IHd	LAR		ОРР	DAL	ATL	@LAR	@NE	MIA	@PHI	CHI	ON@	@WAS	NYG	@IND	@ATL	BUF	ON	@CAR	ΓλN@	CAR	IHI	->0

						2021	_	<b>YTIME</b>	PLAYTIME PERCENTAGES - OFFENSE	ENTAG	)ES - 0	FFENS	ш								
OFFENSE	DAL	АТL	<b>@LAR</b>	@NE	MIA	@PHI	СНІ		@WAS	NYG	QND	@ATL	BUF		@CAR @	<b>UYJ</b>	CAR	IHI	LAR PL	PLAYS	РСТ
TOTAL PLAYS	65	63	73	78	74	75	73	61	48	78	67	20	83	74	67	74	60	73	72	1,328	
QUARTERBACKS				Î		;	ļ	ė	4	4	ł	Î		i	č	i	i	¢ 1			) 0 1 0
Brady	65	60	73	78	62	75	65	61	48	69	67	70	83	74	64	74	51	73	72	1,284	97%
Gabbert	DNP	ς	DNP	DNP	12	DNP	8	DNP	DNP	6	DNP	DNP		DNP	e	DNP	6	DNP		44	10%
RUNNING BACKS																					
Fournette	42	31	26	64	46			37	31	46	54	61	99	33	Я	Щ	Я	Я	62	685	65%
Bernard	17	9	33	A	17			13	14	8	<b>.</b>	7	7	Щ	Я	≌	Щ	36	6	191	20%
Bell	w/BAL	w/BAL	w/BAL	w/BAL	w/BAL	w/BAL		w/BAL	w/BAL	N/A	N/A	N/A	N/A	N/A	3	26	23	DNP	N/A	52	19%
Jones II	9	26	12	13	10	14		6	1	15	12	2	8	22	35	20	٩	A	Ч	219	18%
Vaughn Barner	A/A	A/A	0 N/A	0 N/A	A/A		8 N/A	A/A	0 N/A	9 N/A	A/A	0 N/A	0 N/A	19 N/A	24	24	27 9	36 IA	0 Sd	147 9	11% 3%
Gronkowski	22	51	45	٩	ΔI	٩	٩	y	٩	46	55	58	73	63	60	70	50	67	70	774	80%
Brate	18		33	50	28		40	37	30	35	17	13	21	20	3	21	10	26	40	535	40%
Howard	9		14	51			37	28	28	20	6	9	5	10	24	14	6	21	11	397	30%
McElroy	PS		PS	4			Sd	RS	PS	PS	PS	PS	PS	PS	PS	PS	PS	A	PS	16	7%
Fells	w/DET	[/M	w/DET	w/DET		w/DET	w/DET	N/A	+	PS	PS	PS	PS	PS	PS	PS	8	PS	PS	6	5%
Yelder	Sd		0	PS	PS		11	PS	N/A	N/A	N/A	N/A	N/A	N/A	N/A	N/A	N/A	N/A	N/A	14	5%
WIDE RECEIVERS																					
Evans	61	46	61	69	58	70	56	58	48	64	66	65	77	17	A	56	43	59	64	1,038	82%
Godwin	64	56	70	73	51		61	59	46	62	65	64	78	16	≌	≌	≌	≌	≌	833	29%
Johnson	3	17	34	17	38		49	39	33	57	48	6	49	20	36	49	52	56	40	708	53%
Brown	42	28	C-19	40	42		A	A	٩	A	A	R/S	R/S	R/S	53	26	N/A	N/A	N/A	268	47%
Grayson	PS	PS	PS	PS	PS	PS	13	8	PS	PS	PS	PS	PS	PS	53	47	9	A	A	127	31%
Miller	8	12	32	R	R		IR	IR	R	IR	4	4	A	58	3	0	14	19	54	208	27%
Perriman	w/CHI	w/CHI	w/CHI		w/CHI		w/CHI	w/CHI	2	18	PS	59	26	C-19	C-19	11	37	36	A	189	22%
Darden	IA	ΙA	3	A	٩		13	6											-	92	12%
Mickens	0	0	Ρ		13	3		PS		PS	w/JAC	w/JAC	w/JAC w	w/JAC v	w/JAC v	w/JAC w		w/JAC \	w/JAC	19	4%
Watson	R/PUP	R/PUP	R/PUP	R/PUP	R/PUP			R/PUP	R/PUP							A	Ā		PS	0	%0
OFFENSIVE LINE																					
Cappa	65	63	73	78	74	75	73	61	48	78	67	70		74	67	74	60	73		1,328	100%
Jensen	65	63	73	78	62	75	73	61	48	69	67	70		74	64	74	53	73		1,297	98%
Smith	65	63	73	78	62	75	70	60	48	69	67	70	83	74	64	74	53	73	72	1,293	97%
Marpet	65	63	73	78	62	75	70	61	48	25	IA	70		74	64	74	53	73		1,183	94%
Wirfs	65	63	73	78	74	75	73	61	48	78	67	70		74	67	74	60	8		1,191	%06
Leverett	A	A	Ы	A	Ρ	IA	A	Ρ	١A	Ρ	57	DNP		DNP	3	DNP	A	A		69	33%
Wells	0	8	2	9	23	16	12	2	2	11	4	2	2	-	16	9	11	65		252	19%
Stinnie	DNP	DNP	DNP	DNP	12	DNP	7	-	DNP	53	10	≌	Щ	≌	≌	≌	7	7		101	18%
Hainsey	DNP	DNP	DNP	DNP	12	DNP	DNP	DNP	DNP	6	0	0	0	0	3	0	7	0	0	31	4%
Vea	-	2	0	0	0	0	0	0	0	0	0	0	0	0	0	0	0	0		з	%0

KEY DNP= Did Not Play A= Inactive R= Injured Reserve IR= Injured Reserve/Designated to Return N/A= Not With Team PS= Practice Squad PUP= Reserve/Stysically Unable to Perform R/S= Reserve/Suspended List W/\_\_=With Other Team

						2021	РLAYT	IME PE	PLAYTIME PERCENTAGES - DEFENSE	AGES	DEFE	NSE									
DEFENSE	DAL	ATL	@LAR	<b>©NE</b>	MIA	<b>IHd</b> ®	CHI	© NO	@WAS	NYG @	@IND @	@ATL	BUF	© NO	@CAR @	0 rAn@	CAR	PHI	LAR PLAYS	YS	РСТ
TOTAL PLAYS	84	72	65	59	54	52	58	76	73	58	69	71	78	61	70	61	72	99	72 1	1,271	
DEFENSIVE LINE																					
Suh	53	41	34	43	34	34	33	59	57	30	43	46	52	43	42	42	31	32	48	797	63%
Vea	54	42	33	41	30	27	32	61	39	IA	30	34	38	40	37	39	30	28	34	669	55%
Gholston	32	36	24	28	20	17	34	42	30	21	33	33	18	40	34	26	39	21	21	549	43%
Nunez-Roches	28	31	32	17	19	12	34	22	36	30	23	35	24	21	C-19	22	29	29	33	477	40%
McLendon	27	20	15	13	15	10	١A	IA	IA	28	22	١A	IA	18	33	14	38	26	18	297	32%
Potoa'e	PS	PS	PS	PS	PS	PS	PS	PS	PS	PS	PS	PS	PS	PS	6	PS	PS	PS	PS	6	13%
O'Connor	0	0	0	-	٩	0	11	9	-	2	-	15	8	0	Я	R	R	R	R	45	5%
LINEBACKERS																					
White	84	72	65	59	54	52	58	76	73	58	35	71	78	61	57	61	65	66	72 1	217	96%
David	84	72	65	59	28	IA	١A	76	73	58	69	69	78	56	IR	IR	IR	59	68	914	95%
Barrett	71	52	58	53	43	37	40	66	55	42	55	54	66	43	32	IA	IA	31	62	860	76%
Pierre-Paul	77	61	١A	IA	41	41	39	68	58	44	45	37	54	36	A	A	IA	36	62	669	74%
Tryon-Shoyinka	21	19	51	50	17	19	37	8	19	29	34	28	32	26	52	53	65	34	14	608	48%
Nelson	7	14	21	15	11	12	23	10	17	15	14	21	14	17	35	58	54	30	10	398	31%
Minter	0	0	C-19	1	26	46	53	1	0	1	34	4	0	5	49	57	54	4	0	335	28%
Gill	IR	R	R	R	0	0	0	0	1	9	3	7	3	3	28	15	34	6	0	109	11%
Britt	0	0	0	0	0	0	8	0	0	0	0	0	0	0	13	0	7	0	0	28	2%
Stuard	0	0	0	0	0	0	8	0	0	0	0	0	0	0	13	0	5	0	0	26	2%
DEFENSIVE BACKS																					
Winfield Jr.	84	72	65	46	٩	٩	58	75	73	57	69	71	78	A	A	61	67	66	-	,014	98%
Davis III	84	70	65	32	R	IR	R	R	IR	R	R	70	73	61	57	59	67	66	68	772	93%
Whitehead	١A	57	42	48	49	52	56	65	69	58	68	IA	IA	61	57	61	53	66	60	922	89%
Murphy-Bunting	16	R	R	R	Я	IR	Я	Я	R	57	68	49	78	61	56	6	67	IA	62	523	75%
Dean	76	66	12	IA	54	52	51	76	73	58	5	36	17	A	43	32	34	66	72	823	72%
Edwards	69	39	23	24	53	52	8	10	47	41	37	R/S	R/S	R/S	70	39	19	52	16	599	56%
Sherman	N/A	N/A	N/A	58	53	9	١A	DNP	DNP	R	R	R	20	A	3	IA	IA	R	R	140	45%
Cockrell	46	27	57	35	46	51	52	40	6	3	4	19	66	0	13	1	5	2	0	476	37%
Desir	N/A	PS	PS	26	0	9	22	75	29	0	63	24	A	22	A	22	19	0	A	308	34%
Adams	11	0	0	0	-	0	8	0	Ρ	٩	A	58	61	57	13	0	5	3	0	217	20%
Delaney	0	1	53	0	0	46	47	Α	44	0	4	0	0	0	13	A	5	0	0	213	19%
Robinson	N/A	N/A	0	0	0	PS	14	0	R	Я	R	R	R	Я	11	0	A	N/A	PS	25	6%

N/A= Not With Team PS= Practice Squad PUP= Reserve/Physically Unable to Perform RVS= Reserve/Suspended List RVCE=Reserve/Commisioner's Exempt List W/\_\_eWith Other Team

# TAMPA BAY BUCCANEERS' 2021 PERSONNEL LOG (By Date)

February 10 – Signed OLB Quinton Bell, WR Cyril Grayson, S Javon Hagan, WR Travis Jonsen, G Nick Leverett, TE Codey McElroy, DB Herb Miller, G John Molchon, WR Josh Pearson, DL Benning Potoa'e and DT Kobe Smith to futures contracts.

February 12 – Signed RB C.J. Prosise, DL Sam Renner and C Donell Stanley.

March 9 – Placed franchise tag on WR Chris Godwin. Signed TE Tanner Hudson, DL Jeremiah Ledbetter, DL Pat O'Connor and LS Zach Triner to exclusive rights contracts.

March 12 - Re-signed Lavonte David. Signed QB Tom Brady to contract extension.

March 17 – Re-signed OLB Shaquil Barrett and G Aaron Stinnie.

March 20 – Re-signed LB Kevin Minter and DL Rakeem Nuñez-Roches.

March 22 – Re-signed TE Rob Gronkowski.

March 25 – Signed T Donovan Smith to contract extension. Re-signed K Ryan Succop.

March 30 - Re-signed T Josh Wells.

March 31 - Re-signed RB Leonard Fournette.

April 5 – Re-signed DL Ndamukong Suh.

April 13 – Re-signed CB Ross Cockrell.

April 14 – Signed RB Giovani Bernard and NT Steve McLendon.

April 20 – Re-signed QB Ryan Griffin.

April 26 - Exercised fifth-year option on DT Vita Vea.

May 5 – Signed S Raven Greene and LB Joseph Jones. Hired Thaddeus Lewis as assistant wide receivers coach and A.Q. Shipley as offensive assistant.

May 6 – Signed CB Nate Brooks. Awarded OLB Ladarius Hamilton off waivers from the Dallas Cowboys.

May 10 – Re-signed QB Blaine Gabbert.

May 13 – Signed LB K.J. Britt, LB Grant Stuard and CB Chris Wilcox. Signed T Calvin Ashley, K Jose Borregales, S Augie Contressa, G Sadarius Hutcherson, CB Cameron Kinley, OLB Elijah Ponder, WR T.J. Simmons Jr. and S Lawrence White IV as college free agents.

May 17 – Signed TE Jerell Adams, CB Antonio Hamilton, RB Troymaine Pope and S Curtis Riley.

May 19 – Signed WR Jaelon Darden.

May 25 – Re-signed WR Antonio Brown. Signed CB Dee Delaney.

**May 28** – Promoted **Sean Conley** from scouting assistant to pro scout. Promoted **Mike Greenberg** from director to vice president of football administration. Promoted **Duke Preston** from director to vice president of player engagement. Promoted **Shane Scannell** and **Alex Smith** from pro scouts to assistant directors of pro scouting. Promoted **John Spytek** from director to vice president of player personnel. Promoted **John Van Dam** from offensive quality control coach to assistant wide receivers coach.

June 8 – Signed QB Kyle Trask.

June 22 – Signed OLB Joe Tryon.

July 21 – Signed OL Robert Hainsey.

July 22 – Placed WR John Franklin III and Chris Wilcox on the Active/PUP list. Waived (injured) S Curtis Riley.

July 23 - Placed S Jordan Whitehead on the Reserve/COVID-19 list.

July 24 – Placed TE Cameron Brate and WR Justin Watson on the Active/PUP list. Signed TE De'Quan Hampton.

July 25 – Signed S Chris Cooper.

July 29 – Waived T Calvin Ashley (left team). Signed T Chidi Okeke.

July 30 – Activated S Jordan Whitehead from the Reserve/COVID-19 list. Waived S Augie Contressa.

August 2 – Removed CB Chris Wilcox from the PUP list.

August 9 – Removed TE Cameron Brate from the PUP list.

August 12 – Signed OL Earl Watford. Waived (injured) DL Sam Renner.

August 15 – Waived TE De'Quan Hampton, CB Cameron Kinley and WR Josh Pearson.

August 17 – Signed OL Jake Benzinger. Placed G Sadarius Hutcherson on Injured Reserve. Waived John Franklin III (failed physical) and Donell Stanley (waived/injured).

**August 18** – Awarded T **Brandon Walton** off waivers from the Pittsburgh Steelers. Waived (injured) S **Raven Greene**.

August 22 – Waived OLB Quinton Bell, CB Nate Brooks, WR T.J. Simmons Jr. and S Lawrence White IV. Waived (injured) RB Troymaine Pope.

August 23 – Signed T Jonathan Hubbard.

August 24 – Placed K Ryan Succop on the Reserve/COVID-19 list. Waived (injured) T Chidi Okeke.

August 27 - Placed OL Nick Leverett and OL Earl Watford on the Reserve/COVID-19 list.

August 28 - Placed DL Ndamukong Suh on the Reserve/COVID-19 list.

August 31 – Placed WR Justin Watson on the Reserve/Physically Unable to Play list. Released TE Jerell Adams, QB Ryan Griffin, CB Antonio Hamilton, LB Joe Jones, DL Jeremiah Ledbetter, WR Jaydon Mickens and RB C.J. Prosise. Waived T Jake Benzinger, WR Cyril Grayson, S Javon Hagan, OLB Ladarius Hamilton, G Jonathan Hubbard, TE Tanner Hudson, WR Travis Jonsen, CB Herb Miller, TE Codey McElroy, OLB Elijah Ponder, DL Benning Potoa'e, DL Kobe Smith, T Brandon Walton and CB Chris Wilcox. Waived (injured) T Brad Seaton.

September 1 – Signed WR Cyril Grayson, QB Ryan Griffin, G Jonathan Hubbard, WR Travis Jonsen, TE Codey McElroy, CB Herb Miller, DL Benning Potoa'e, DL Kobe Smith, T Brandon Walton and TE Deon Yelder.

September 2 – Activated K Ryan Succop from the Reserve/COVID-19 list. Placed G John Molchon on Injured Reserve. Signed S Andrew Adams, OLB Ladarius Hamilton, WR Jaydon Mickens, RB Darwin Thompson and S Troy Warner to the practice squad.

**September 3** – Activated G **Nick Leverett** from the Reserve/COVID-19 list. Placed OLB **Cam Gill** on Injured Reserve.

**September 5** – Activated G **Earl Watford** from the Reserve/COVID-19 list and subsequently placed **Watford** on Injured Reserve.

**September 6** – Activated DL **Ndamukong Suh** from the Reserve/COVID-19 list. Waived K **Jose Borregales**.

September 8 – Signed K Jose Borregales to the practice squad.

September 10 – Waived S Chris Cooper.

September 11 – Promoted WR Jaydon Mickens to the active roster.

September 13 – Promoted S Andrew Adams to the active roster. Signed LS Carson Tinker. Placed CB Sean Murphy-Bunting and LS Zach Triner on Injured Reserve. Signed S Chris Cooper and CB Pierre Desir to the practice squad.

September 20 – Placed LB Kevin Minter and practice squad WR Travis Jonsen on the Reserve/COVID-19 list. Signed OLB Elijah Ponder to the practice squad. Released CB Herb Miller from the practice squad.

September 21 – Signed WR John Hurst and CB Rashard Robinson to the practice squad.

September 22 - Placed WR Antonio Brown on the Reserve/COVID-19 list.

September 27 - Activated LB Kevin Minter from the Reserve/COVID-19 list.

September 29 – Signed CB Richard Sherman. Placed WR Scotty Miller on Injured Reserve.

**September 30** – Activated WR **Antonio Brown** and practice squad WR **Travis Jonsen** from the Reserve/COVID-19 list. Released G **Jonathan Hubbard**.

**October 2** – Signed CB **Pierre Desir** from the practice squad to the active roster. Waived DL **Khalil Davis**.

October 6 – Signed DL Willington Previlon to the practice squad.

October 7 – Placed CB Carlton Davis III on the Reserve/Injured list.

October 9 - Activated OLB Cam Gill from the Reserve/Injured list.

**October 18** – Activated G **John Molchon** from the Reserve/Injured list. Released WR **Jaydon Mickens**. Signed CB **Blidi Wreh-Wilson** to the practice squad. Released OLB **Elijah Ponder** from the practice squad.

**October 19** – Signed CB **Rashad Robinson** from the practice squad to the active roster. Waived G **John Molchon**. Signed WR **Jaydon Mickens** to the practice squad.

**October 20** – Signed G **John Molchon** to the practice squad. Released WR **Travis Jonsen** from the practice squad.

**November 10** – Signed TE **Darren Fells** and WR **Breshad Perriman** to the practice squad. Released WR **John Hurst** and TE **Deon Yelder** from the practice squad.

November 12 – Placed CB Rashard Robinson on Injured Reserve.

November 17 – Placed CB Richard Sherman on Injured Reserve.

November 22 – Activated CB Sean Murphy-Bunting and LS Zach Triner from Injured Reserve.

November 23 – Activated WR Scotty Miller from Injured Reserve. Waived LS Carson Tinker.

**November 24** – Signed WR **John Hurst** to the practice squad after WR **Jaydon Mickens** was signed off of the Tampa Bay practice squad by the Jacksonville Jaguars.

December 1 – Placed G Aaron Stinnie on Injured Reserve.

**December 3** – Activated CB **Carlton Davis III** from Injured Reserve. Signed WR **Breshad Perriman** to the active roster.

December 6 - Placed LS Zach Triner on the Reserve/COVID-19 list.

December 7 – Signed LS Garrison Sanborn to practice squad.

**December 10** – Activated LS **Zach Triner** from the Reserve/COVID-19 list. Activated CB **Richard Sherman** from Injured Reserve.

December 13 – Released LS Garrison Sanborn from the practice squad.

**December 14** – Placed RB **Giovani Bernard** on Injured Reserve. Signed P **Sterling Hofrichter** to the practice squad. Released WR **John Hurst** from the practice squad.

December 15 – Signed RB Kenjon Barner to the team's practice squad.

December 18 - Placed WR Breshad Perriman on the Reserve/COVID-19 list.

December 21 – Placed WR Chris Godwin and DL Pat O'Connor on Injured Reserve.

December 22 - Signed RB Le'Veon Bell.

**December 23** – Placed LB **Lavonte David** and RB **Leonard Fournette** on Injured Reserve. Placed WR **Jaelon Darden** and DL **Rakeem Nunez-Roches** on the Reserve/COVID-19 list.

**December 24** – Activated CB **Rashard Robinson** from Injured Reserve. Activated WR **Justin Watson** from the Reserve/PUP list.

**December 27** – Activated WR **Breshad Perriman** from the Reserve/COVID-19 list. Placed WR **Mike Evans** on the Reserve/COVID-19 list.

**December 28** – Placed CB **Jamel Dean** and CB **Sean Murphy-Bunting** on the Reserve/COVID-19 list. Signed OLB **Elijah Ponder** to the practice squad. Released S **Chris Cooper** from the practice squad.

December 30 – Activated DL Rakeem Nunez-Roches from the Reserve/COVID-19 list.

**December 31** – Activated WR **Mike Evans** from the Reserve/COVID-19 list. Placed P Bradley **Pinion** on the Reserve/COVID-19 list.

January 1 – Activated CB Jamel Dean and CB Sean Murphy-Bunting from the Reserve/COVID-19 list.

January 4 - Activated WR Jaelon Darden from the Reserve/COVID-19 list.

January 5 – Activated P Bradley Pinion from the Reserve/COVID-19 list.

January 6 – Waived WR Antonio Brown. Placed K Jose Borregales on the Reserve/COVID-19 list.

January 7 - Placed OLB Shaquil Barrett on the Reserve/COVID-19 list.

January 8 – Signed WR Cyril Grayson to the active roster from the practice squad. Activated G Aaron Stinnie.

**January 11** – Activated OLB **Shaquil Barrett** and practice squad K **Jose Borregales** from the Reserve/COVID-19 list. Placed CB **Richard Sherman** on Injured Reserve. Signed WR **John Hurst** to the practice squad.

**January 13** – Signed WR **John Brown** to the practice squad. Released RB **Darwin Thompson** from the practice squad.

January 15 – Activated RB Giovani Bernard and LB Lavonte David. Waived CB Rashard Robinson and WR Justin Watson.

January 18 – Signed WR Justin Watson to practice squad. Released P Sterling Hofricther and CB Blidi Wreh-Wilson from practice squad.

January 19 – Signed CB Rashard Robinson to practice squad.

January 22 – Activated RB Leonard Fournette from Injured Reserve. Waived RB Le'Veon Bell.

# TAMPA BAY BUCCANEERS' 2021 PERSONNEL LOG (By Player and Coach)

Adams, Andrew	S
Sept. 2	Signed to practice squad Signed to active roster <b>TE</b>
Sept. 13	Signed to active roster
Adams, Jerell	TE
May 17	Signed contract
May 17 Aug. 31 Ashley, Calvin	Released
Ashley, Calvin	T
May 13	Signed contract
May 13 July 29 Barner, Kenjon	Waived (left team)
Barner, Kenjon	
	Signed to practice squad
Barrett, Shaquil	OLB
March 17	Re-signed
Jan. 7	Re-signed Placed on the Reserve/COVID-19 list Activated from the Reserve/COVID-19 list
Jan. 11	Activated from the Reserve/COVID-19 list
Bell, Le'Veon	
Dec. 22	Signed contract Waived
Bell, Quinton	OLB
Feb. 10	Signed to futures contract
Aug. 22	Signed to futures contract Waived <b>OL</b>
Benzinger, Jake	OL
Aug. 17	Signed contract Waived
Aug. 31 Bernard, Giovani	Waived
Bernard, Giovani	
April 14	Signed contract Placed on Injured Reserve Activated from Injured Reserve
Dec. 14	Placed on Injured Reserve
Jan. 15	Activated from Injured Reserve
Borregales, Jose	K
May 13	Signed contract
Sept. 6	Waived Signed to practice squad Placed on the Reserve/COVID-19 list
Sept. 8	Signed to practice squad
Jan. 6	Placed on the Reserve/COVID-19 list
	Activated from the Reserve/COVID-19 list
Brady, Tom	Circad to contract outeroism
	Signed to contract extension <b>TE</b>
Brate, Cameron	IE Disasid an Astiva/DUD list
July 24	Placed on Active/PUP list
Aug. 9	Removed from PUP list <b>LB</b>
Drill, <b>N.J.</b>	Signed contract
Brooks, Nate	Signed contract
-	Signed contract
May 6 Aug. 22	Waived
Brown, Antonio	
	Re-signed
Sept. 22	Placed on Reserve/COVID-19 list
	Activated from Reserve/COVID-19 list
	Waived
Brown, John	
	Signed to practice squad
Cockrell, Ross	
April 13	Re-signed
	Promoted to Pro Scout
Contressa, Augie	
May 13	Signed contract
July 30	Waived

Cooper, Chris	S
July 25	Signed contract Waived Signed to practice squad Released from practice squad
Sept. 10	Waived
Sept. 13	Signed to practice squad
Dec. 28	Released from practice squad
Darden, Jaelon	WR
May 19	Signed contract Placed on the Reserve/COVID-19 list Activated from Reserve/COVID-19 list LB
Dec. 23	Placed on the Reserve/COVID-19 list
Jan. 4	Activated from Reserve/COVID-19 list
David, Lavonte	De signed
	Re-signed Placed on Injured Peserve
Dec. 25 Jan. 15	Re-signed Placed on Injured Reserve Activated from Injured Reserve
Davis III, Carlton	CB
Oct. 7	Placed on Injured Reserve
Dec. 3	Activated from Injured Reserve
Davis, Khalil	Placed on Injured Reserve Activated from Injured Reserve <b>DL</b>
Oct. 2 Dean, Jamel	Waived
Dean, Jamel	СВ
Dec. 28	Placed on the Reserve/COVID-19 list Activated from the Reserve/COVID-19 list
Jan. 1	Activated from the Reserve/COVID-19 list
Delaney, Dee	CB
May 25 Desir, Pierre	Signed contract
Desir, Pierre	Signed to practice equad
Oct 2	Signed to active roster
Evans Mike	Signed to practice squad Signed to active roster <b>WR</b>
Dec 27	Placed on the Reserve/COVID-19 list
Dec. 31	Activated from the Reserve/COVID-19 list
Fells, Darren	TE
Ńov. 10	Signed to practice squad
Fournette, Leonard	RB
March 31	Re-signed Placed on Injured Reserve Activated from Injured Reserve
Dec. 23	Placed on Injured Reserve
Jan. 22	Activated from Injured Reserve
Franklin III, John	
July 22	Placed on Active/PUP list Waived (failed physical)
Gabbert, Blaine	
May 10	
Gill, Cam	OIB
Sept. 3	Placed on Injured Reserve
Oct. 9	Placed on Injured Reserve Activated from Injured Reserve
Godwin, Chris	
March 9	Given franchise tag
March 18	Signed franchise tag
	Placed on Injured Reserve
Grayson, Cyril	WR
Feb. 10	Signed to futures contract
Aug. 31 Sept. 1	Waived Signed to practice squad
Jan. 8	Signed to active roster
May 28	Promoted to Vice President of Football Administration
Greene, Raven	
May 5	Signed contract
Aug. 18	Waived (injured)
Griffin, Ryan	
April 20	Re-signed
Aug. 31	Released
Sept. 1	Signed to practice squad

Gronkowski, Rob ..... TE March 22 **Re-signed** Hagan, Javon.....S Feb. 10 Signed to futures contract Aug. 31 Waived Hainsey, Robert..... OL Signed contract July 21 Hamilton, Antonio ..... CB Signed contract May 17 Released Aug. 31 Hamilton, Ladarius...... OLB May 6 Awarded off waivers from Dallas Aug. 31 Waived Signed to practice squad Sept. 2 Hampton, De'Quan..... TE July 24 Signed contract Aug. 15 Waived Hofrichter, Sterling ......P Signed to practice squad Dec. 14 Jan. 18 Released from practice squad Hubbard, Jonathan ..... T Signed contract Aug. 23 Aug. 31 Waived Signed to practice squad Sept. 1 Sept. 30 Released Hudson, Tanner..... TE Signed exclusive rights contract March 9 Waived Aug. 31 Hurst, John ..... WR Signed to practice squad Sept. 21 Nov. 10 Released Signed to practice squad Nov. 24 Released from practice squad Dec. 14 Signed to practice squad Jan. 11 Hutcherson, Sadarius ...... G Signed contract May 13 Aug. 17 Placed on Injured Reserve Jones, Joseph ..... LB Signed contract May 5 Released Aug. 31 Jonsen, Travis..... WR Feb. 10 Signed to futures contract Aug. 31 Waived Signed to practice squad Sept. 1 Placed on Reserve/COVID-19 list Sept. 20 Sept. 30 Activated from Reserve/COVID-19 list to practice squad Oct. 20 Released from practice squad Kinley, Cameron..... CB May 13 Signed contract Aug. 15 Waived Ledbetter, Jeremiah ..... DL Signed exclusive rights contract March 9 Released Aug. 31 Leverett, Nick ..... G Feb. 10 Signed to futures contract Placed on the Reserve/COVID-19 list Aug. 27 Activated from the Reserve/COVID-19 list Sept. 3 Lewis, Thaddeus ..... Coach Named Assistant Wide Receivers Coach May 5

McElroy, Codey ..... TE Signed to futures contract Feb. 10 Aug. 31 Waived Sept. 1 Signed to practice squad McLendon, Steve ..... NT April 14 Re-signed Mickens, Jaydon ..... WR Released Aug. 31 Signed to practice squad Sept. 2 Signed to active roster Sept. 11 Released Oct. 18 Oct. 19 Signed to practice squad Signed by the Jacksonville Jaguars Nov. 24 Miller, Herb ..... DB Signed to futures contract Feb. 10 Aug. 31 Waived Sept. 1 Signed to practice squad Released from practice squad Sept. 20 Miller, Scotty..... WR Placed on Injured Reserve Sept. 29 Nov. 23 Activated from Injured Reserve Minter, Kevin ..... LB Re-signed March 20 Placed on Reserve/COVID-19 list Sept. 20 Sept. 27 Activated from Reserve/COVID-19 list Molchon, John..... G Signed to futures contract Feb. 10 Placed on Injured Reserve Sept. 1 Oct. 18 Activated from Injured Reserve Oct. 19 Waived Signed to practice squad Oct. 20 Murphy-Bunting, Sean...... CB Placed on Injured Reserve Sept. 13 Activated from Injured Reserve Nov. 22 Placed on the Reserve/COVID-19 list Dec. 28 Activated from the Reserve/COVID-19 list Jan. 1 Nuñez-Roches, Rakeem ...... DL March 20 **Re-signed** Placed on the Reserve/COVID-19 list Dec. 23 Activated from the Reserve/COVID-19 list Dec. 30 O'Connor, Pat..... DL March 9 Signed exclusive rights contract Placed on Injured Reserve Dec. 21 Okeke, Chidi ..... T Signed contract July 29 Aug. 24 Waived (injured) Pearson, Josh ..... WR Signed to futures contract Feb. 10 Waived Aug. 15 Perriman, Breshad ..... WR Signed to practice squad Nov. 10 Signed to active roster Dec. 3 Dec. 18 Placed on Reserve/COVID-19 list Dec. 27 Activated from the Reserve/COVID-19 list Pinion, Bradley.....P Placed on the Reserve/COVID-19 list Dec. 31 Activated from the Reserve/COVID-19 list Jan. 5

Ponder, Elijah ..... OLB Signed contract May 13 Waived Aug. 31 Sept. 20 Signed to practice squad Oct. 18 Released from practice squad Signed to practice squad Dec. 28 Pope, Troymaine ..... RB Signed contract May 17 Waived (injured) Aug. 22 Potoa'e, Benning..... DL Signed to futures contract Feb. 10 Aug. 31 Waived Sept. 1 Signed to practice squad Preston, Duke..... Personnel Promoted to Vice President of Player Engagement May 28 Previlon, Willington ...... DL Oct. 6 Signed to practice squad Prosise, C.J. ..... RB Feb. 12 Signed contract Aug. 31 Released Renner, Sam ..... DL Signed contract Feb. 12 Aug. 12 Waived (injured) Riley, Curtis ......S May 17 Signed contract July 22 Waived (injured) Robinson, Rashard ..... CB Signed to practice squad Sept. 21 Oct. 19 Signed to active roster Nov. 12 Placed on Injured Reserve Dec. 24 Activated from Injured Reserve Jan. 15 Waived Signed to practice squad Jan. 19 Sanborn, Garrison ..... LS Signed to practice squad Dec. 7 Released from practice squad Dec. 13 Scannell, Shane ..... Personnel May 28 Promoted to Assistant Director of Pro Scouting Seaton, Brad.....T Waived (injured) Aug. 31 Sherman, Richard, ..... CB Sept. 29 Signed contract Placed on Injured Reserve Nov. 17 Activated from Injured Reserve Dec. 10 Placed on Injured Reserve Jan. 11 Shipley, A.Q..... Coach Named Offensive Assistant May 5 Simmons Jr., T.J. ..... WR May 13 Signed contract Aug. 22 Waived Smith, Alex ..... Personnel Mav 28 Promoted to Assistant Director of Pro Scouting Smith, Donovan.....T March 25 Signed to contract extension Smith, Kobe ..... DL Signed to futures contract Feb. 10 Aug. 31 Waived Signed to practice squad Sept. 1 Spytek, John..... Personnel Promoted to Vice President of Player Personnel May 28

Stanley, Donell	C
Feb. 12 Aug. 17 Stinnie, Aaron	Signed contract
Aug. 17	Waived (injured)
Stinnie, Aaron	G
March 17	Re-signed
Dec. 1	Placed on Injured Reserve
Jan. 8	Re-signed Placed on Injured Reserve Activated from Injured Reserve LB
Stuard, Grant	LB
May 13	
Succop, Ryan	K
March 25	Re-signed
Aug. 24	Re-signed Placed on the Reserve/COVID-19 list Activated from the Reserve/COVID-19 list
Sept. 2	Activated from the Reserve/COVID-19 list
Suh, Ndamukong	
	Re-signed Placed on the Reserve/COVID-19 list
Aug. 20 Sont 6	Activated from the Reserve/COVID-19 list
Thompson, Darwin	
Sopt 2	Signed to practice squad
Jop 12	Signed to practice squad Released from practice squad
Tinker, Carson	
Sont 13	Signed contract
Sept. 13 Nov. 23	Waived
Trask, Kyle	OB
lune 8	Signed contract
June 8 Triner, Zach	
March 9	Signed exclusive rights contract Placed on Injured Reserve Activated from Injured Reserve Placed on Reserve/COVID-19 list
Sept. 13	Placed on Injured Reserve
Nov. 22	Activated from Injured Reserve
Dec. 6	Placed on Reserve/COVID-19 list
Dec. 10	Activated from the Reserve/COVID-19 list
Trvon. Joe	OLB
Tryon, Joe	Signed contract
Tryon, Joe June 22 Van Dam. John	Signed contract
Tryon, Joe June 22 Van Dam, John May 28	Signed contract <b>Coach</b> Promoted to Assistant Wide Receivers Coach
Tryon, Joe June 22 Van Dam, John May 28 Vea, Vita	<b>OLB</b> Signed contract <b>Coach</b> Promoted to Assistant Wide Receivers Coach <b>DT</b>
Tryon, Joe June 22 Van Dam, John May 28 Vea, Vita April 26	
Tryon, Joe June 22 Van Dam, John May 28 Vea, Vita April 26 Walton, Brandon	
Tryon, Joe June 22 Van Dam, John May 28 Vea, Vita April 26 Walton, Brandon Aug. 18	
Tryon, Joe June 22 Van Dam, John May 28 Vea, Vita April 26 Walton, Brandon Aug. 18	
Tryon, Joe June 22 Van Dam, John May 28 Vea, Vita April 26 Walton, Brandon Aug. 18 Aug. 31 Sept. 1	OLB Signed contract Coach Promoted to Assistant Wide Receivers Coach DT Fifth-year option exercised T Awarded off waivers from Pittsburgh Waived Signed to practice squad
Tryon, Joe June 22 Van Dam, John May 28 Vea, Vita April 26 Walton, Brandon Aug. 18 Aug. 31 Sept. 1 Warner, Troy	OLB Signed contract Coach Promoted to Assistant Wide Receivers Coach DT Fifth-year option exercised T Awarded off waivers from Pittsburgh Waived Signed to practice squad
Tryon, Joe June 22 Van Dam, John May 28 Vea, Vita April 26 Walton, Brandon Aug. 18 Aug. 31 Sept. 1 Warner, Troy Sept. 2	OLB Signed contract Coach Promoted to Assistant Wide Receivers Coach DT Fifth-year option exercised T Awarded off waivers from Pittsburgh Waived Signed to practice squad Signed to practice squad
Tryon, Joe June 22 Van Dam, John May 28 Vea, Vita April 26 Walton, Brandon Aug. 18 Aug. 31 Sept. 1 Warner, Troy Sept. 2 Watford, Earl	OLB Signed contract Coach Promoted to Assistant Wide Receivers Coach DT Fifth-year option exercised T Awarded off waivers from Pittsburgh Waived Signed to practice squad Signed to practice squad OL
Tryon, Joe June 22 Van Dam, John May 28 Vea, Vita April 26 Walton, Brandon Aug. 18 Aug. 31 Sept. 1 Warner, Troy Sept. 2 Watford, Earl Aug. 12	OLB Signed contract 
Tryon, Joe June 22 Van Dam, John May 28 Vea, Vita April 26 Walton, Brandon Aug. 18 Aug. 31 Sept. 1 Warner, Troy Sept. 2 Watford, Earl Aug. 12 Aug. 27	OLB Signed contract Coach Promoted to Assistant Wide Receivers Coach DT Fifth-year option exercised T Awarded off waivers from Pittsburgh Waived Signed to practice squad Signed to practice squad OL Signed contract Placed on the Reserve/COVID-19 list
Tryon, Joe June 22 Van Dam, John May 28 Vea, Vita April 26 Walton, Brandon Aug. 18 Aug. 31 Sept. 1 Warner, Troy Sept. 2 Watford, Earl Aug. 12 Aug. 27 Sept. 6	OLB Signed contract Coach Promoted to Assistant Wide Receivers Coach DT Fifth-year option exercised T Awarded off waivers from Pittsburgh Waived Signed to practice squad Signed to practice squad OL Signed contract Placed on the Reserve/COVID-19 list Activated from the Reserve/COVID-19 list
Tryon, Joe June 22 Van Dam, John May 28 Vea, Vita April 26 Walton, Brandon Aug. 18 Aug. 31 Sept. 1 Warner, Troy Sept. 2 Watford, Earl Aug. 12 Aug. 27 Sept. 6 Sept. 6	OLB Signed contract Coach Promoted to Assistant Wide Receivers Coach DT Fifth-year option exercised T Awarded off waivers from Pittsburgh Waived Signed to practice squad Signed to practice squad OL Signed contract Placed on the Reserve/COVID-19 list Activated from the Reserve
Tryon, Joe June 22 Van Dam, John May 28 Vea, Vita April 26 Walton, Brandon Aug. 18 Aug. 31 Sept. 1 Warner, Troy Sept. 2 Watford, Earl Aug. 12 Aug. 27 Sept. 6 Sept. 6 Sept. 6 Watson, Justin	OLB Signed contract Coach Promoted to Assistant Wide Receivers Coach DT Fifth-year option exercised T Awarded off waivers from Pittsburgh Waived Signed to practice squad Signed to practice squad OL Signed contract Placed on the Reserve/COVID-19 list Activated from the Reserve WR
Tryon, Joe June 22 Van Dam, John May 28 Vea, Vita April 26 Walton, Brandon Aug. 18 Aug. 31 Sept. 1 Warner, Troy Sept. 2 Watford, Earl Aug. 12 Aug. 27 Sept. 6 Sept. 6 Sept. 6 Watson, Justin July 24	OLB Signed contract Coach Promoted to Assistant Wide Receivers Coach DT Fifth-year option exercised T Awarded off waivers from Pittsburgh Waived Signed to practice squad Signed to practice squad OL Signed contract Placed on the Reserve/COVID-19 list Activated from the Reserve/COVID-19 list Placed on Injured Reserve WR Placed on Active/PUP list
Tryon, Joe June 22 Van Dam, John May 28 Vea, Vita April 26 Walton, Brandon Aug. 18 Aug. 31 Sept. 1 Warner, Troy Sept. 2 Watford, Earl Aug. 12 Aug. 27 Sept. 6 Sept. 6 Sept. 6 Watson, Justin July 24 Aug. 31	OLB Signed contract Coach Promoted to Assistant Wide Receivers Coach DT Fifth-year option exercised T Awarded off waivers from Pittsburgh Waived Signed to practice squad Signed to practice squad OL Signed contract Placed on the Reserve/COVID-19 list Activated from the Reserve/COVID-19 list Placed on Injured Reserve WR Placed on Active/PUP list Transferred to the Reserve/PUP list
Tryon, Joe June 22 Van Dam, John May 28 Vea, Vita April 26 Walton, Brandon Aug. 18 Aug. 31 Sept. 1 Warner, Troy Sept. 2 Watford, Earl Aug. 12 Aug. 27 Sept. 6 Sept. 6 Sept. 6 Watson, Justin July 24	OLB Signed contract Coach Promoted to Assistant Wide Receivers Coach DT Fifth-year option exercised T Awarded off waivers from Pittsburgh Waived Signed to practice squad Signed to practice squad OL Signed contract Placed on the Reserve/COVID-19 list Activated from the Reserve/COVID-19 list Placed on Injured Reserve WR Placed on Active/PUP list
Tryon, Joe June 22 Van Dam, John May 28 Vea, Vita April 26 Walton, Brandon Aug. 18 Aug. 31 Sept. 1 Warner, Troy Sept. 2 Watford, Earl Aug. 12 Aug. 27 Sept. 6 Sept. 6 Sept. 6 Watson, Justin July 24 Aug. 31 Dec. 24 Jan. 15	OLB Signed contract Coach Promoted to Assistant Wide Receivers Coach DT Fifth-year option exercised T Awarded off waivers from Pittsburgh Waived Signed to practice squad Signed to practice squad OL Signed contract Placed on the Reserve/COVID-19 list Activated from the Reserve/COVID-19 list Placed on Injured Reserve WR Placed on Active/PUP list Transferred to the Reserve/PUP list Activated from the Reserve/PUP list Maived
Tryon, Joe June 22 Van Dam, John May 28 Vea, Vita April 26 Walton, Brandon Aug. 18 Aug. 31 Sept. 1 Warner, Troy Sept. 2 Watford, Earl Aug. 12 Aug. 27 Sept. 6 Sept. 6 Sept. 6 Watson, Justin July 24 Aug. 31 Dec. 24 Jan. 15 Jan. 18	OLB Signed contract Coach Promoted to Assistant Wide Receivers Coach DT Fifth-year option exercised T Awarded off waivers from Pittsburgh Waived Signed to practice squad Signed to practice squad OL Signed contract Placed on the Reserve/COVID-19 list Activated from the Reserve/COVID-19 list Placed on Injured Reserve WR Placed on Active/PUP list Transferred to the Reserve/PUP list Activated from the Reserve/PUP list Maived Signed to practice squad
Tryon, Joe June 22 Van Dam, John May 28 Vea, Vita April 26 Walton, Brandon Aug. 18 Aug. 31 Sept. 1 Warner, Troy Sept. 2 Watford, Earl Aug. 12 Aug. 27 Sept. 6 Sept. 6 Sept. 6 Watson, Justin July 24 Aug. 31 Dec. 24 Jan. 15	OLB Signed contract Coach Promoted to Assistant Wide Receivers Coach DT Fifth-year option exercised T Awarded off waivers from Pittsburgh Waived Signed to practice squad Signed to practice squad OL Signed contract Placed on the Reserve/COVID-19 list Activated from the Reserve/COVID-19 list Placed on Injured Reserve WR Placed on Active/PUP list Transferred to the Reserve/PUP list Activated from the Reserve/PUP list Maived Signed to practice squad
Tryon, Joe June 22 Van Dam, John May 28 Vea, Vita April 26 Walton, Brandon Aug. 18 Aug. 31 Sept. 1 Warner, Troy Sept. 2 Watford, Earl Aug. 12 Aug. 27 Sept. 6 Sept. 6 Sept. 6 Watson, Justin July 24 Aug. 31 Dec. 24 Jan. 15 Jan. 18 Wells, Josh	OLB Signed contract Coach Promoted to Assistant Wide Receivers Coach DT Fifth-year option exercised T Awarded off waivers from Pittsburgh Waived Signed to practice squad Signed to practice squad OL Signed contract Placed on the Reserve/COVID-19 list Activated from the Reserve/COVID-19 list Placed on Injured Reserve WR Placed on Active/PUP list Transferred to the Reserve/PUP list Activated from the Reserve/PUP list Activated from the Reserve/PUP list Activated from the Reserve/PUP list Maived Signed to practice squad 
Tryon, Joe June 22 Van Dam, John May 28 Vea, Vita April 26 Walton, Brandon Aug. 18 Aug. 31 Sept. 1 Warner, Troy Sept. 2 Watford, Earl Aug. 12 Aug. 27 Sept. 6 Sept. 6 Sept. 6 Watson, Justin July 24 Aug. 31 Dec. 24 Jan. 15 Jan. 18 Wells, Josh March 30	OLB Signed contract Coach Promoted to Assistant Wide Receivers Coach DT Fifth-year option exercised T Awarded off waivers from Pittsburgh Waived Signed to practice squad Signed to practice squad OL Signed contract Placed on the Reserve/COVID-19 list Activated from the Reserve/COVID-19 list Placed on Injured Reserve WR Placed on Active/PUP list Transferred to the Reserve/PUP list Activated from the Reserve/PUP list Activated from the Reserve/PUP list Activated from the Reserve/PUP list Maived Signed to practice squad 
Tryon, Joe June 22 Van Dam, John May 28 Vea, Vita April 26 Walton, Brandon Aug. 18 Aug. 31 Sept. 1 Warner, Troy Sept. 2 Watford, Earl Aug. 12 Aug. 27 Sept. 6 Sept. 6 Sept. 6 Watson, Justin July 24 Aug. 31 Dec. 24 Jan. 15 Jan. 18 Wells, Josh March 30 White IV, Lawrence .	OLB Signed contract Coach Promoted to Assistant Wide Receivers Coach DT Fifth-year option exercised T Awarded off waivers from Pittsburgh Waived Signed to practice squad Signed to practice squad OL Signed contract Placed on the Reserve/COVID-19 list Activated from the Reserve/COVID-19 list Placed on Injured Reserve WR Placed on Active/PUP list Transferred to the Reserve/PUP list Activated from the Reserve/PUP list Signed to practice squad 
Tryon, Joe June 22 Van Dam, John May 28 Vea, Vita April 26 Walton, Brandon Aug. 18 Aug. 31 Sept. 1 Warner, Troy Sept. 2 Watford, Earl Aug. 12 Aug. 27 Sept. 6 Sept. 6 Sept. 6 Watson, Justin July 24 Aug. 31 Dec. 24 Jan. 15 Jan. 18 Wells, Josh March 30 White IV, Lawrence . May 13	OLB Signed contract Coach Promoted to Assistant Wide Receivers Coach DT Fifth-year option exercised T Awarded off waivers from Pittsburgh Waived Signed to practice squad Signed to practice squad OL Signed contract Placed on the Reserve/COVID-19 list Activated from the Reserve/COVID-19 list Placed on Injured Reserve WR Placed on Active/PUP list Transferred to the Reserve/PUP list Activated from the Reserve/PUP list Signed to practice squad Signed to practice squad Signed contract Waived
Tryon, Joe June 22 Van Dam, John May 28 Vea, Vita April 26 Walton, Brandon Aug. 18 Aug. 31 Sept. 1 Warner, Troy Sept. 2 Watford, Earl Aug. 12 Aug. 27 Sept. 6 Sept. 6 Watson, Justin July 24 Aug. 31 Dec. 24 Jan. 15 Jan. 18 Wells, Josh March 30 White IV, Lawrence . May 13 Aug. 22	OLB Signed contract Coach Promoted to Assistant Wide Receivers Coach DT Fifth-year option exercised T Awarded off waivers from Pittsburgh Waived Signed to practice squad Signed to practice squad OL Signed contract Placed on the Reserve/COVID-19 list Activated from the Reserve/COVID-19 list Placed on Injured Reserve WR Placed on Active/PUP list Transferred to the Reserve/PUP list Activated from the Reserve/PUP list Signed to practice squad Signed to practice squad Signed contract Waived

СВ
Signed contract
Placed on Active/PUP list
Activated from Active/PUP list
Waived
СВ
Signed to practice squad
Released from practice squad
TE
Signed to practice squad Released

#### **2021 TAMPA BAY BUCCANEERS REGULAR SEASON STATISTICS**

2021 F	RECORE	)	WON: 13 LO	ST: 4
Aug 14	L	14-19	CINCINNATI	64,866
Aug 21	L	3-34	TENNESSEE	65,324
Aug 29	w	23-16	at Houston	70,220
Sept 9	w	31-29	DALLAS	65,566
Sept 19	W	48-25	ATLANTA	63,694
Sept 26	L	24-34	at L.A. Rams	73,205
Oct 3	W	19-17	at New England	65,878
Oct 10	W	45-17	MIAMI	65,570
Oct 14	W	28-22	at Philadelphia	69,796
Oct 24	W	38-3	CHICAGO	65,635
Oct 31	L	27-36	at New Orleans bye week	69,170
Nov 14	L	19-29	at Washington	52,128
Nov 22	W	30-10	N.Y. GIANTS	65,643
Nov 28	W	38-31	at Indianapolis	66,140
Dec 5	W	30-17	at Atlanta	69,366
Dec 12	W	33-27	BUFFALO	65,655
Dec 19	L	0-9	NEW ORLEANS	65,744
Dec 26	W	32-6	at Carolina	71,918
Jan 2	W	28-24	at N.Y. Jets	72.74
Jan 9	W	41-17	CAROLINA	65,473

				BUC	CAN	EERS			OPP	ONENTS				
TOTAL FIRST DOW	'NS					404				344				
Rushing						106				94				
Passing						273				214				
Penalty						25				36				
3rd Down: Made/A	Att.				105/223 87/2									
3rd Down Pct.			47.1% 38.5							38.5%				
4th Down: Made/A	Att.					9/16	13/2							
4th Down Pct.						56.3%			46.4%					
POSSESSION AVG						30:21				29:39				
TOTAL NET YARDS						6901				5635				
Avg. Per Game						405.9				331.5				
Total Plays						1139				1093				
Avg. Per Play						6.1				5.2				
NET YARDS RUSHI	NG					1672				1573				
Avg. Per Game						98.4				92.5				
Total Rushes						385				366				
NET YARDS PASSI	NC					5229				4062				
Avg. Per Game	NG					307.6				238.9				
Sacked/Yards Los						23/154				47/285				
Gross Yards	51					23/154 5383				47/265				
					-	5363 31/492				4347 680/445				
Att./Completions														
Completion Pct.						67.3%				65.4%				
Had Intercepted						12				17				
PUNTS/AVERAGE					6	2/42.0				70/44.6				
NET PUNTING AVE						38.4				40.5				
PENALTIES/YARDS					5	97/874				79/635				
FUMBLES/FUMBLE	S LOST					12/7			24/12					
TOUCHDOWNS						63				39				
Rushing						18		11						
Passing						43				26				
Returns						2				2				
SCORE BY QUAR	RTERS			1	2	3	4	ОТ		TOTAL				
BUCCANEERS				107	155	114	129	6		511				
OPPONENTS				70	119	87	77	0		353				
SCORING	TD	R	Р	Rt		PAT	2P	FG	s	PTS				
Succop	0	0	0	0		56/59	0	25/30	0	131				
Evans	14	0	14	0		0-0	0	0-0	0	84				
Fournette	10	8	2	0		0-0	0	0-0	0	60				
Godwin	6	1	5	0		0-0	0	0-0	0	36				
Gronkowski	6	0	6	0		0/0	0	0/0	0	36				
Brate	4	0	4	0		0-0	0	0-0	0	24				
Brown	4	0	4	0		0-0	0	0-0	0	24				
Jones	4	4	0	0		0-0	0	0-0	0	24				
Bernard	3	0	3	0		0-0	0	0-0	0	18				
Brady	2	2	0	0		0-0	0	0-0	0	12				
Edwards	2	0	0	2		0-0	0	0-0	0	12				
Grayson	2	0	2	0		0-0	0	0-0	0	12				
Vaughn	2	2	0	0		0-0	0	0-0	0	12				
Bell	1	0	1	0		0-0	1	0-0	0	8				
Howard	1	0	1	0		0-0	0	0-0	0	6				
Miller	1	1	0	Ő		0-0	0	0-0	Ő	6				
Perriman	1	0 0	1	ő		0-0	Ő	0-0	ő	6				
Pinion	0	õ	0	Ő		0-0	Ő	0/1	ő	0				
BUCCANEERS	63	18	43	2		56/59	1-3	25/31	0	511				

SACKS: Barrett 10.0, Suh 6.0, Nelson 5.0, Gholston 4.5, Tryon-Shoyinka 4.0, Vea 4.0, White 3.5, Pierre-Paul 2.5, David 2.0, Winfield 2.0, Gill 1.5, Minter 1.0, McLendon 0.5, O'Connor 0.5. Buccaneers 47.0, Opponents 23.0.

34/36 2-3 27/31

0

353

39 11 26 2

OPPONENTS

FUM/LOST: Brady 4/3, Godwin 2/2, Jones 2/2, Barrett 1/0, Bernard 1/0, Fournette 1/0. Jensen 1/0.

RUSHING			No	Yds	Avg	Lg		т
Fournette			180	812	4.5	47t		
Jones			101	428	4.2	30		
Vaughn			36	180	5.0	55t		
Brady			28	81	2.9	13		
Bernard			8	58	7.3	24		
Miller			2	43	21.5	33t		
Godwin			4	21	5.3	9		
Bell			8	18	2.3	7		
Grayson			1	14	14.0	14		
Darden			1	11	11.0	11		
Evans			1	10	10.0	10		
Brown			1	6	6.0	6		
Barner			4	0	0.0	1		
Perriman			1	-3	-3.0	-3		
Gabbert			9	-7	-0.8	0		
BUCCANEERS			385	1672	4.3	55t		
OPPONENTS			366	1573	4.3	55		
RECEIVING			No	Yds	Avg	Lg		т
Godwin			98	1103	11.3	44		
Evans			74	1035	14.0	46		
Fournette			69	454	6.6	23		
Gronkowski			55	802	14.6	42		
Brown			42	545	13.0	62t		
Johnson			36	360	10.0	31		
Brate			30	245	8.2	18		
Bernard			23	123	5.3	32		
Howard			14	135	9.6	21		
Perriman			11	167	15.2	58t		
Grayson			10	212	21.2	62		
Jones			10	64	6.4	15		
Darden			6	43	0.4 7.2	29		
Jarden Viller, S.			6 5	43 38	7.2	29 13		
Bell			4	31	7.8	15		
Vaughn			4	26	6.5	8		
Yelder BUCCANEERS			1 492	0	0.0	0 62t		
OPPONENTS			492 445	5383 4347	10.9 9.8	62t 75t		1
	_				_			_
INTERCEPTIONS Edwards	<b>`</b>		<b>No</b> 3	<b>Yds</b> 46	Avg 15.3	Lg 31t		Т
Winfield			2	30	15.0	30		
Whitehead			2	24	12.0	17		
Dean			2	6	3.0	6		
Desir			2	0	0.0	0		
			2	26	26.0	26		
Delaney								
Davis, C.			1	25	25.0	25		
Adams			1	17	17.0	17		
Barrett			1	3	3.0	3		
McLendon			1	0	0.0	0		
Sherman			1	0	0.0	0		
BUCCANEERS OPPONENTS			17	177	10.4	31t		
OFFONEIN13			10	201	16.0	66		
			12	201	16.8	66		
	<b>No</b>	<b>Yds</b>	Avg	Net	тв	In20	<b>Lg</b>	E
Pinion	56	2378	<b>Avg</b> 42.5	<b>Net</b> 38.5	<b>TB</b> 2	<b>In20</b> 23	65	E
Pinion Hofrichter	56 6	2378 227	<b>Avg</b> 42.5 37.8	Net 38.5 33.7	<b>TB</b> 2 0	<b>In20</b> 23 3	65 45	E
Pinion Hofrichter BUCS	56	2378	<b>Avg</b> 42.5	<b>Net</b> 38.5	<b>TB</b> 2	<b>In20</b> 23	65	E
Pinion Hofrichter BUCS DPPONENTS	56 6 62 70	2378 227 2605	Avg 42.5 37.8 42.0 44.6	Net 38.5 33.7 38.4 40.5	<b>TB</b> 2 0 2 2 2	<b>In20</b> 23 3 26 31	65 45 65 63	
Pinion Hofrichter BUCS OPPONENTS PUNT RETURNS	56 6 62 70	2378 227 2605	Avg 42.5 37.8 42.0	Net 38.5 33.7 38.4	<b>TB</b> 2 0 2	<b>In20</b> 23 3 26	65 45 65	
Pinion Hofrichter BUCS DPPONENTS PUNT RETURNS Darden	56 6 62 70	2378 227 2605	Avg 42.5 37.8 42.0 44.6 <b>Ret</b>	Net 38.5 33.7 38.4 40.5 FC	TB           2           0           2           2           Yds	In20 23 3 26 31 Avg	65 45 65 63 Lg	
Pinion Hofrichter BUCS DPPONENTS PUNT RETURNS Darden Mickens	56 6 62 70	2378 227 2605	Avg 42.5 37.8 42.0 44.6 <b>Ret</b> 19	Net 38.5 33.7 38.4 40.5 FC 5	<b>TB</b> 2 0 2 2 2 <b>Yds</b> 142	In20 23 3 26 31 <b>Avg</b> 7.5	65 45 65 63 <b>Lg</b> 43	
Pinion Hofrichter BUCS OPPONENTS <b>PUNT RETURNS</b> Darden Mickens Barner	56 6 62 70	2378 227 2605	Avg 42.5 37.8 42.0 44.6 <b>Ret</b> 19 8	Net 38.5 33.7 38.4 40.5 <b>FC</b> 5 2	TB           2           0           2           2           4           142           54	In20 23 3 26 31 <b>Avg</b> 7.5 6.8	65 45 63 <b>Lg</b> 43 14	
Pinion Hofrichter BUCS DPPONENTS PUNT RETURNS Darden Mickens Barner Bernard	56 6 62 70	2378 227 2605	Avg 42.5 37.8 42.0 44.6 <b>Ret</b> 19 8 6	Net 38.5 33.7 38.4 40.5 <b>FC</b> 5 2 1	TB           2           0           2           2           4	In20 23 3 26 31 <b>Avg</b> 7.5 6.8 7.8	65 45 63 <b>Lg</b> 43 14	
Pinion Hofrichter BBUCS DPPONENTS Darden Mickens Barner Bernard BUCCANEERS	56 6 62 70	2378 227 2605	Avg 42.5 37.8 42.0 44.6 <b>Ret</b> 19 8 6 2	Net 38.5 33.7 38.4 40.5 <b>FC</b> 5 2 1 2 1 2	TB           2           0           2           2           4           7	In20 23 3 26 31 <b>Avg</b> 7.5 6.8 7.8 3.5	65 45 63 43 14 20 6	
PUNTING Pinion Hofrichter BUCS OPPONENTS Darden Mickens Barner Bemard BUCCANEERS OPPONENTS KICKOFF RETUR	56 6 62 70	2378 227 2605	Avg 42.5 37.8 42.0 44.6 <b>Ret</b> 19 8 6 2 35 23	Net           38.5         33.7           38.4         40.5           FC         5           2         1           2         1           2         10           21         21	TB           2           2           2           Yds           142           54           47           7           250           184	In20 23 3 26 31 <b>Avg</b> 7.5 6.8 7.8 3.5 7.1 8.0	65 45 63 43 14 20 6 43	1
Pinion Hofrichter BBUCS DPPONENTS Darden Wickens Barner BBUCCANEERS DPPONENTS KICKOFF RETUF	56 6 62 70	2378 227 2605	Avg 42.5 37.8 42.0 44.6 <b>Ret</b> 19 8 6 2 35	Net 38.5 33.7 38.4 40.5 <b>FC</b> 5 2 1 1 2 10	<b>TB</b> 2 0 2 2 <b>Yds</b> 142 54 47 7 250	In20 23 3 26 31 <b>Avg</b> 7.5 6.8 7.8 3.5 7.1	65 45 63 43 14 20 6 43	1
Pinion Hofrichter BUCS DPPONENTS Darden Mickens Bamer Bemard BUCCANEERS DPPONENTS KICKOFF RETUF Darden	56 6 62 70	2378 227 2605	Avg 42.5 37.8 42.0 44.6 <b>Ret</b> 19 8 6 2 35 23 <b>Ret</b>	Net           38.5           33.7           38.4           40.5           FC           5           2           1           21           Yds	TB           2           0           2           Yds           142           54           47           7           250           184           Avg	In20 23 3 26 31 Avg 7.5 6.8 7.8 3.5 7.1 8.0 Lg	65 45 63 43 14 20 6 43	т
Pinion Hofrichter BUCS DPPONENTS Darden Mickens Bamer Bernard BUCCANEERS DPPONENTS KICKOFF RETUF Darden Mickens	56 6 62 70	2378 227 2605	Avg 42.5 37.8 42.0 44.6 19 8 6 2 2 35 23 <b>Ret</b> 18	Net           38.5           33.7           38.4           40.5           FC           5           2           1           2           10           21           Yds           359	TB           2           0           2           2           Yds           142           54           47           7           250           184           Avg           19.9	In20 23 3 26 31 Avg 7.5 6.8 7.8 3.5 7.1 8.0 Lg 34	65 45 63 43 14 20 6 43	1
Pinion Hofrichter BUCS DPPONENTS Darden Wickens Barmer Buccaneers DPPONENTS KICKOFF RETUF Darden Wickens Bernard	56 6 62 70	2378 227 2605	Avg 425 37.8 42.0 44.6 <b>Ret</b> 19 8 6 2 2 35 23 23 <b>Ret</b> 18 5	Net           38.5           33.7           38.4           40.5           5           2           1           2           10           21           Yds           359           53           53	TB           2           0           2           2           Yds           142           54           47           7           250           184           Page           19.9           25.8           17.7	In20 23 3 26 31 7.5 6.8 7.5 6.8 3.5 7.1 8.0 Lg 34 41 19	65 45 63 43 14 20 6 43	1
Pinion Hofrichter BUCS DPPONENTS Darden Mickens Bamer Bemard BUCCANEERS DPPONENTS KICKOFF RETUF Darden Wickens Bernard Willer	56 6 62 70	2378 227 2605	Avg 42.5 37.8 42.0 44.6 <b>Ret</b> 19 8 6 2 2 35 23 <b>Ret</b> 18 5 3 3 1	Net           38.5           33.7           38.4           40.5           FC           2           1           2           10           21           Yds           359           129           53	TB           2           0           2           2           Yds           142           54           47           7           250           184           Avg           19.9           25.8           17.7           19.0	In20 23 3 26 31 7.5 6.8 7.5 6.8 7.5 6.8 7.5 7.1 8.0 7.1 8.0 34 411 19	65 45 63 43 14 20 6 43	1
Pinion Hofrichter BUCS DPPONENTS Darden Mickens Barner Bernard BUCCANEERS DPPONENTS KICKOFF RETUF Darden Mickens Bernard Willer Vaughn	56 6 62 70	2378 227 2605	Avg 42.5 37.8 42.0 44.6 8 6 2 35 23 <b>Ret</b> 18 5 3 1 1	Net           38.5           33.7           38.4           40.5           2           1           2           10           21           Yds           359           359           369           129           53           19	TB           2           0           2           Yds           142           54           47           7           250           184           19.9           25.8           17.7           19.0           15.0	in20 23 3 26 31 7.5 68 7.8 3.5 7.1 8.0 8.0 <b>Lg</b> 34 41 19 9 15	65 45 63 43 14 20 6 43	1
Pinion Hofrichter BUCS DPPONENTS DPUNT RETURNS Darden Wickens Barmer Bemard BUCCANEERS DPPONENTS KICKOFF RETUF Darden Wickens Bernard Wilkens Bernard Vaughn Johnson	56 6 62 70	2378 227 2605	Avg 42.5 37.8 42.0 44.6 <b>Ret</b> 9 8 6 6 2 35 23 <b>Ret</b> 18 5 3 3 1 1 1 1	Net           38.5           33.7           38.4           40.5           5           2           1           2           10           21           Yds           359           129           109           129           101           Yds           359           129           101           Yds           359           109           105           10	TB           2           0           2           Yds           142           54           47           7           250           184           Avg           19.9           25.8           17.7           19.0           15.0           10.0	In20 23 3 26 31 7.5 6.8 7.5 6.8 7.5 6.8 7.5 6.8 7.1 8.0 <b>Lg</b> 34 41 19 19 19 10	65 45 63 43 14 20 6 43	1
Pinion Hofrichter BUCS DPPONENTS Darden Mickens Bamer Bemard BUCCANEERS DPPONENTS KICKOFF RETUF Darden Wickens Bemard Willer Vaughn Johnson Grayson	56 6 62 70	2378 227 2605	Avg 42.5 37.8 42.0 44.6 2 35 23 35 23 8 <b>Ret</b> 18 5 3 3 1 1 1 1 1	Net           38.5         33.7           38.4         40.5           40.5         2           1         2           10         21           Yds         359           129         53           19         15           10         75           10         75	TB           2           0           2           Yds           142           54           47           7           250           189           25.8           17.7           19.9           25.8           17.7           19.0           15.0           10.0	In20 23 3 26 31 7.5 6.8 7.8 3.5 7.1 8.0 Lg 34 41 19 15 10 7	65 45 63 43 14 20 6 43	1
Pinion Hofrichter BUCS DPPONENTS Darden Mickens Bamer Bemard BUCCANEERS KICKOFF RETUF Darden Mickens Bemard Willer Vaughn Johnson Grayson BUCCANEERS	56 6 62 70	2378 227 2605	Avg 42.5 37.8 42.0 44.6 <b>Ret</b> 9 8 6 6 2 35 23 <b>Ret</b> 18 5 3 3 1 1 1 1	Net           38.5           33.7           38.4           40.5           5           2           1           2           10           21           Yds           359           129           109           129           101           Yds           359           129           101           Yds           359           109           105           10	TB           2           0           2           Yds           142           54           47           7           250           184           Avg           19.9           25.8           17.7           19.0           15.0           10.0	In20 23 3 26 31 7.5 6.8 7.5 6.8 7.5 6.8 7.5 6.8 7.1 8.0 <b>Lg</b> 34 41 19 19 19 10	65 45 63 43 14 20 6 43	1
Pinion Hofrichter BUCS DPPONENTS Darden Mickens Bamer Bemard BUCCANEERS DPPONENTS KICKOFF RETUF Darden Wickens Bemard Willer Vaughn Johnson Grayson BUCCANEERS DPPONENTS	56 6 62 70	2378 227 2605 3124	Avg 42.5 37.8 42.0 44.0 44.0 8 6 6 2 35 23 35 23 8 <b>Ret</b> 18 5 3 3 1 1 1 1 1 30 25	Net           38.5         33.7           38.4         40.5           40.5         2           1         1           2         10           21         2           10         21           38.9         359           53         19           15         10           7         592           669         369	TB           2           0           2           Yds           142           54           7           250           184           Pyg           184           19.9           25.8           17.7           19.0           15.0           10.0           7.0           19.7           26.8	<b>In20</b> 23 3 26 31 7.5 6.8 7.5 6.8 7.5 7.1 8.0 <b>Lg</b> 19 15 10 7 7 41 72	65 45 63 43 14 20 6 43	1
Pinion Hofrichter BUCS DPPONENTS Darden Mickens Barner Bernard BUCCANEERS DPPONENTS KICKOFF RETUF Darden Mickens Bernard Willer Vaughn Johnson Grayson BUCCANEERS DPPONENTS FIELD GOALS	56 6 62 70	2378 227 2605 3124 <b>1-19</b>	Avg 42.5 37.8 42.0 44.6 7 8 6 6 2 35 23 8 <b>Ret</b> 18 5 3 3 1 1 1 1 1 1 1 30 25 <b>20-29</b>	Net           38.5           33.7           38.4           40.5           2           1           2           10           21           Yds           359           53           19           55           669           30-39	TB           2           0           2           Yds           142           54           47           7           250           184           19.9           25.8           17.7           19.0           15.0           10.0           7.0           19.7           26.8           40-49	In20 23 3 26 7.5 6.8 7.5 6.8 7.5 6.8 7.5 7.1 8.0 <b>Lg</b> 19 19 15 10 7 7 7 41 72 50+	65 45 63 43 14 20 6 43	1
Pinion -Iofrichter BBUCS DPPONENTS Darden Mickens Barner Bemard BBUCCANEERS DPPONENTS KICKOFF RETUF Darden Mickens Bernard Willer Vaughn Johnson Grayson BUCCANEERS DPPONENTS FIELD GOALS Succop	56 6 62 70	2378 227 2605 3124 1-19 0-0	Avg 42.5 37.8 42.0 44.6 8 6 2 35 23 <b>Ret</b> 18 5 3 3 1 1 1 1 1 1 25 <b>20-29</b> 11-11	Net           38.5           33.7           38.4           40.5           2           10           21           Yds           359           53           953           19           10           7           532           669           30-39           7-8	TB           2           0           2           Yds           142           54           47           250           184           Avg           19.9           25.8           17.7           19.0           15.6           40-49           7-10	In20 23 3 26 31 7.5 6.8 7.5 6.8 7.5 6.8 7.1 8.0 <b>Lg</b> 34 41 19 19 15 10 7 7 41 172 50+ 0-1	65 45 63 43 14 20 6 43	1
Pinion Hofrichter BUCS OPPONENTS Darden Mickens Barner Bernard BUCCANEERS	56 6 62 70	2378 227 2605 3124 <b>1-19</b>	Avg 42.5 37.8 42.0 44.6 7 8 6 6 2 35 23 8 <b>Ret</b> 18 5 3 3 1 1 1 1 1 1 1 30 25 <b>20-29</b>	Net           38.5           33.7           38.4           40.5           2           1           2           10           21           Yds           359           53           19           53           10           7592           669           30-39	TB           2           0           2           Yds           142           54           47           7           250           184           19.9           25.8           17.7           19.0           15.0           10.0           7.0           19.7           26.8           40-49	In20 23 3 26 7.5 6.8 7.5 6.8 7.5 6.8 7.5 7.1 8.0 <b>Lg</b> 19 19 15 10 7 7 7 41 72 50+	65 45 63 43 14 20 6 43	

Buccaneers:(36G) ( ) (55WR, 26G) (29G, 36WR, 44G, 27G, 48G) (42G, 60WL) ( ) (43WR, 22G) ( ) (25G, 31G) (25G, 30G, 40G) (25G) (31G) (23G, 24G) (45WL) (36G,

(43G, 21G, 48G) (39G, 27G) (39G, 40G, 46S) OPPONENTS: (31WL, 35G, 60S, 21G, 48G) (36G) (48G, 26G) (27G, 56LU) (23G) (46WR) (28G) (23G, 35G, 23G) (46g, 28G, 29G) (37G) (45) (21G) (21G, 25G) (39G, 35G, 42G)

(24G, 29G) (51G) (35G)

PASSING	Att	Comp	Yds	Cmp%	Yds/Att	TD	TD%	INT	INT%	Lg	Sack/Lost	Rating
Brady	719	485	5316	67.5	7.39	43	6.0	12	1.7	62t	22/144	102.1
Gabbert	11	7	67	63.6	6.09	0	0.0	0	0.0	23	1/10	80.5
Fournette	1	0	0	0.0	0.00	0	0.0	0	0.0	0	0/0	39.6
BUCCANEERS	731	492	5383	67.3	7.36	43	5.9	12	1.6	62t	23/154	101.6
OPPONENTS	680	445	4347	65.4	6.39	26	3.8	17	2.5	75t	27/285	85.6

## 2021 TAMPA BAY BUCCANEER POSTSEASON STATISTICS

2021	RECORD		WON: 1	LOST: 1
Jan 16	w	31-15	Philadelphia	65,077
Jan 23	L	27-30	L.A. Rams	65,597

	BUCCANEERS	OPPONENTS
TOTAL FIRST DOWNS	43	38
Rushing	13	8
Passing	28	27
Penalty	2	3
3rd Down: Made/Att.	7/27 25.9%	9/25 36.0%
4th Down: Made/Att.	2/5 40.0%	1/3 33.3%
POSSESSION AVG.	29:28	30:33
TOTAL NET YARDS	708	767
Avg. Per Game	354.0	383.5
Total Plays	143	132
Avg. Per Play	5.0	5.8
NET YARDS RUSHING	157	168
Avg. Per Game	78.5	84.0
Total Rushes	45	47
NET YARDS PASSING	551	599
Avg. Per Game	275.5	299.5
Sacked/Yards Lost	7/49	4/25
Gross Yards	600	624
Att./Completions	91/59	81/51
Completion Pct.	64.8	63.0
Had Intercepted	1	2
PUNTS/AVERAGE	11/50.3	10/44.7
NET PUNTING AVERAGE	39.8	40.7
PENALTIES/YARDS	8/96	8/90
FUMBLES/FUMBLES LOST	1/1	7/5
TOUCHDOWNS	7	5
Rushing	4	2
Passing	3	3
Returns	0	0

SCORE BY QUARTERS	1	2	3	4 C	т	TOTAL
BUCCANEERS	17	3	24	14	0	58
OPPONENTS	10	10	7	18	0	45

SCORING	TD	R	Р	Rt	PAT	2P	FG	S	PTS
Succop	0	0	0	0	7-7	0	3-4	0	16
Evans	2	0	2	0	0-0	0	0-0	0	12
Fournette	2	2	0	0	0-0	0	0-0	0	12
Bernard	1	1	0	0	0-0	0	0-0	0	6
Gronkowski	1	0	1	0	0-0	0	0-0	0	6
Vaughn	1	1	0	0	0-0	0	0-0	0	6
BUCCANEERS	7	4	3	0	7-7	0-0	3-4	0	58
OPPONENTS	5	2	3	0	4-4	1-1	3-4	0	45

SACKS: McLendon 1.0, Vea 1.0, Winfield 1.0, Pierre-Paul 0.5, Suh 0.5. Buccaneers 4.0, Opponents 7.0.

RUSHING			No	Yds	Avg	Lg	т	D
Vaughn			17	53	3.1	17		1
Fournette			13	51	3.9	11		2
Bernard			13	44	3.4	8		1
Miller			1	9	9.0	9		C
Brady			1	0	0.0	0		C
BUCCANEERS			45	157	3.5	17		4
OPPONENTS			47	168	3.6	34t		2
RECEIVING			No	Yds	Avg	Lg	т	
Evans Gronkowski			17 9	236 116	13.9 12.9	55t 42		2
				56	6.2	42 19		
Fournette Miller			9 5	56 46	6.2 9.2	19		0
Johnson			5	40	9.2	19		(
Bernard			5	45 39	9.0 7.8	22		(
Brate			4	39	9.5	16		(
Howard			2	10	5.0	7		0
Vaughn			2	.0	4.5	5		(
Perriman			1	5	5.0	5		(
BUCCANEERS			59	600	10.2	55t		3
OPPONENTS			51	624	12.2	70t		3
INTERCEPTIONS			No	Yds	Avg	Lg	т	D
Barrett			1	17	17.0	17		- (
Edwards			1	0	0.0	0		(
BUCCANEERS			2	17	8.5	17		0
OPPONENTS			1	0	0.0	0		C
PUNTING	No	Yds	Avg	Net	тв	In20	Lg	Bk
Pinion	11	553	50.3	39.8	1	3	61	C
BUCS	11	553	50.3	39.8	1	3	61	0
OPPONENTS	10	447	44.7	40.7	1	3	58	(
PUNT RETURNS			Ret	FC	Yds	Avg	Lg	тс
Darden			5	1	18	3.6	8	0
Bernard			1	0	2	2.0	2	(
BUCCANEERS OPPONENTS			6 8	1 1	20 95	3.3 11.9	8 33	(
KICKOFF RETUR	NS		Ret	Yds	Avg	Lg		то
Darden			5	78	15.6	24		0
			5 4	78 76	15.6 19.0	24 24		0
BUCCANEERS			-					
BUCCANEERS OPPONENTS		1-19	20-29	30-39	40-49	50+		Lç
BUCCANEERS OPPONENTS FIELD GOALS Succop		<b>1-19</b> 0-0		<b>30-39</b> 2-2	<b>40-49</b> 1-2	<b>50+</b> 0-0		<b>Lg</b> 45
BUCCANEERS OPPONENTS FIELD GOALS Succop BUCCANEERS			<b>20-29</b> 0-0 0-0					45
BUCCANEERS OPPONENTS FIELD GOALS		0-0	<b>20-29</b> 0-0	2-2	1-2	0-0		45

Succop: (34G) (45G, 48WR, 31)

OPPONENTS: ( ) (26G, 40G, 47SH, 30G)

PASSING	Att	Comp	Yds	Cmp%	Yds/Att	TD	TD%	INT	INT%	Lg	Sack/Lost	Rating
Brady	91	59	600	64.8	6.59	3	3.3	1	1.1	55t	7/49	90.0
BUCCANEERS	91	59	600	64.8	6.59	3	3.3	1	1.1	55t	7/49	90.0
OPPONENTS	81	51	624	63.0	7.70	3	3.7	2	2.5	70t	4/25	88.7

# 2021 BUCCANEERS REGULAR SEASON DEFENSIVE STATISTICS

			kles			Sacks			nterce				Fum		
Player	Solo	Ast.	Total	TFL	Sack	Yds	QBH	INT	Yds	TD	PD	FF	FR	Yds	TD
Devin White	87	41	128	8	3.5	22.5	18	-	-	-	3	-	1	0	0
Lavonte David	63	34	97	5	2.0	1.0	4	-	-	-	3	2	1	12	0
Antoine Winfield, Jr.	62	26	88	4	2.0	8.0	3	2	30	0	6	2	3	9	0
Jordan Whitehead	58	16	74	5	-	-	1	2	24	0	8	1	-	-	-
Jamel Dean	43	9	52	2	-	-	-	2	6	0	9	-	-	-	-
Shaquil Barrett	37	13	50	9	10.0	58.5	22	1	3	0	4	3	2	4	0
Mike Edwards	33	12	45	1	-	-	-	3	46	2	7	1	-	-	-
Sean Murphy-Bunting	29	13	42	1	-	-	-	-	-	-	3	1	-	-	-
Carlton Davis	32	6	38	2	-	-	-	1	25	0	11	-	1	0	0
Will Gholston	21	16	37	6	4.5	33.5	11	-	-	-	-	-	-	-	-
Ross Cockrell	25	10	35	-	-	-	2	-	-	-	7	1	-	-	-
Kevin Minter	22	11	33	2	1.0	7.0	3	-	-	-	-	-	-	-	-
Vita Vea	22	11	33	5	4.0	32.0	12	-	-	-	3	-	1	0	0
Jason Pierre-Paul	20	11	31	3	2.5	6.0	5	-	-	-	4	1	-	-	-
Ndamukong Suh	15	12	27	7	6.0	38.0	13	-	-	-	-	-	1	0	0
Pierre Desir	24	2	26	-	-	-	-	2	0	0	4	1	-	-	-
Joe Tryon-Shoyinka	19	7	26	5	4.0	17.0	10	-	-	-	3	-	-	-	-
Andrew Adams	14	7	21	1	-	-	1	1	17	-	4	-	-	-	-
Anthony Nelson	12	7	19	7	5.0	45.0	10	-	-	-	1	-	1	0	0
Rakeem Nunez-Roches	5	12	17	3	-	-	1	-	-	-	-	1	-	-	-
Dee Delaney	11	3	14	-	-	-	-	1	26	0	2	-	-	-	-
Richard Sherman	11	0	11	-	-	-	-	1	0	0	1	-	1	4	0
Steve McLendon	7	4	11	1	0.5	1.5	5	1	0	0	1	1	-	-	-
K.J. Britt	5	2	7	1	-	-	1	-	-	-	1	-	-	-	-
Cam Gill	5	1	6	1	1.5	11.5	3	-	-	-	-	1	-	-	-
Grant Stuard	1	3	4	-	-	-	-	-	-	-	-	-	-	-	-
Patrick O'Connor	1	2	3	1	0.5	3.5	2	-	-	-	-	-	-	-	-
Rashard Robinson	2	0	2	-	-	-	-	-	-	-	-	-	-	-	-
Benning Potoa'e	0	1	1	-	-	-	-	-	-	-	-	-	-	-	-
Totals	686	292	978	80	47.0	285.0	127	17	177	2	85	15	12	29	0

# 2021 REGULAR SEASON SPECIAL TEAMS STATISTICS

	Т	ackles		Fu	mbles	
Player	Solo	Ast.	Total	FF	FR	TD
Grant Stuard	8	4	12	1	-	-
Ross Cockrell	4	4	8	-	-	-
Kevin Minter	4	3	7	-	-	-
K.J. Britt	2	3	5	-	-	-
Cam Gill	2	2	4	-	-	-
Zach Triner	3	0	3	-	-	-
Andrew Adams	2	1	3	-	-	-
Dee Delaney	2	1	3	-	-	-
Joe Tryon-Shoyinka	2	1	3	-	-	-
Anthony Nelson	1	2	3	-	-	-
Pierre Desir	2	0	2	-	-	-
Rashard Robinson	1	1	2	-	-	-
Carlton Davis	1	0	1	-	-	-
Jamel Dean	1	0	1	-	-	-
Mike Edwards	1	0	1	-	-	-
Sterling Hofrichter	1	0	1	-	-	-
Sean Murphy-Bunting	1	0	1	-	-	-
Patrick O'Connor	1	0	1	-	-	-
Totals	39	22	61	1	0	0

## **Return Touchdowns**

31-yard interception return by Mike Edwards, vs. ATL, 9/19 15-yard interception return by Mike Edwards, vs. ATL, 9/19 **Safeties** 

Blocked	Kicks		
	FG	PAT	Punt
	0	0	0
Totals	0	0	0

Own Fu	mbles			
	Total	Lost	OR	OOB
Shaquil Barrett	1	0	1	0
Tom Brady	1	1	0	0
Leonard Fournette	1	0	0	0
Chris Godwin	2	2	0	0
Ronald Jones	2	2	0	0
Totals	7	5	1	0

Miscellaneous T	ackles/FR	5	
	Tackles	FF	FR
Giovani Bernard	2	0	0
Mike Evans	1	0	0
Leonard Fournette	0	1	0
Chris Godwin	1	0	0
Ryan Jensen	1	0	0
Tyler Johnson	1	0	0
Ali Marpet	1	1	0
Scotty Miller	2	0	0
Tristan Wirfs	1	0	0
Totals	10	2	0

(IR - inj. reserve; PS - practice squad; N - not on team)

# **2021 BUCCANEERS POSTSEASON DEFENSIVE STATISTICS**

		Тас	kles			Sacks		Ir	nterce	ption	s		Fum	bles	ļ
Player	Solo	Ast.	Total	TFL	Sack	Yds	QBH	INT	Yds	TD	PD	FF	FR	Yds	TD
Jamel Dean	11	3	14	-	-	-	-	-	-	-	1	1	-	-	-
Antoine Winfield, Jr.	11	3	14	1	1.0	5.0	2	-	-	-	-	1	1	0	0
Jordan Whitehead	10	3	13	2	-	-	-	-	-	-	-	-	-	-	-
Lavonte David	9	4	13	1	-	-	-	-	-	-	-	-	1	0	0
Devin White	7	6	13	2	-	-	4	-	-	-	2	-	-	-	-
Mike Edwards	10	0	10	1	-	-	-	1	0	0	1	-	-	-	-
Ndamukong Suh	4	4	8	-	0.5	0.5	4	-	-	-	-	1	-	-	-
Carlton Davis	5	2	7	-	-	-	-	-	-	-	1	-	-	-	-
Sean Murphy-Bunting	2	2	4	-	-	-	-	-	-	-	-	-	1	10	0
Rakeem Nunez-Roches	2	2	4	2	-	-	2	-	-	-	-	-	-	-	-
Vita Vea	2	2	4	1	1.0	10.0	2	-	-	-	-	-	-	-	-
Shaquil Barrett	2	1	3	-	-	-	-	1	17	0	1	-	-	-	-
Will Gholston	2	0	2	1	-	-	-	-	-	-	1	-	-	-	-
Jason Pierre-Paul	1	1	2	-	0.5	0.5	2	-	-	-	-	-	1	0	0
Steve McLendon	1	0	1	-	1.0	9.0	-	-	-	-	1	1	-	-	-
Joe Tryon-Shoyinka	1	0	1	1	-	-	-	-	-	-	1	-	-	-	-
Kevin Minter	0	1	1	-	-	-	-	-	-	-	-	-	-	-	-
Anthony Nelson	0	1	1	-	-	-	2	-	-	-	-	-	-	-	-
Andrew Adams	0	0	0	-	-	-	-	-	-	-	1	-	-	-	-
Totals	80	35	115	12	4.0	25.0	18	2	17	0	10	4	4	10	0

# **2021 POSTSEASON SPECIAL TEAMS STATISTICS**

Player	-	ackles Ast. 1		Fu FF	mbles FR	TD
Cam Gill	3	0	3	-	-	-
Grant Stuard	2	1	3	_	-	-
K.J. Britt	1	0	1	-	-	-
Jamel Dean	1	0	1	-	-	-
Dee Delaney	1	0	1	-	-	-
Kevin Minter	1	0	1	-	-	-
Anthony Nelson	1	0	1	-	-	-
Ross Cockrell	0	1	1	-	1	0
Mike Edwards	0	1	1	-	-	-
Totals	10	3	13	0	1	0

Own Fumbles
Total Lost

Totals

Own I	Fumble	S		
	Total	Lost	OR	OOB
Tom Brady	1	1	0	0
Totals	1	1	0	0

0

**Blocked Kicks** 

FG PAT Punt

0

0

Tackles/F	Rs	
Tackles	FF	FR
		Tackles/FRs Tackles FF

# <u>Return Touchdowns</u>

<u>Safeties</u>

### 2021 BUCCANEERS PARTICIPATION CHART

								ites started			Legend         Legend           ack)         P = Played         DNP = Did Not Play         IA = Inactive         IR = Injured Reserve         RES = Reserve         PS = Practice Squad           1 = Res.Non-robabil-Injury         COV = Reserve/COVID-19         OPT = Reserve/Copt Out         PSE = Practice Squad Elevated															
		IN - I	1				1	Î.	1			1			1 1		1 1				1 1 1		1 1 1		Postsocon	
		P	<u>P</u>	eguiai o		<u>iny</u>																				
Adder         Adder         A         A         B        B        B         B </td <td>Disus</td> <td></td> <td>G</td> <td></td> <td></td> <td>1</td> <td>DAL</td> <td>ATL</td> <td>@lar</td> <td>@ne</td> <td>MIA</td> <td>@phi</td> <td>СНІ</td> <td>@no</td> <td>@was</td> <td>NYG</td> <td>@ind</td> <td>@atl</td> <td>BUF</td> <td>NO</td> <td>@car</td> <td>@nyj</td> <td>CAR</td> <td>PHI</td> <td></td>	Disus		G			1	DAL	ATL	@lar	@ne	MIA	@phi	СНІ	@no	@was	NYG	@ind	@atl	BUF	NO	@car	@nyj	CAR	PHI		
bard         bard </td <td></td> <td></td> <td>P 14</td> <td>3</td> <td>F 0</td> <td>A 3</td> <td>B PSE-P</td> <td>Р</td> <td>Р</td> <td>P</td> <td>P</td> <td>P</td> <td>P</td> <td>P</td> <td>IA</td> <td>IA</td> <td>IA</td> <td>s</td> <td>s</td> <td>s</td> <td>Р</td> <td>Р</td> <td>Р</td> <td>Р</td> <td>P</td>			P 14	3	F 0	A 3	B PSE-P	Р	Р	P	P	P	P	P	IA	IA	IA	s	s	s	Р	Р	Р	Р	P	
BALMOM         HI         H        H         H         H <td></td> <td></td> <td>-</td> <td>0</td> <td>0</td> <td>1</td> <td>N</td> <td>N</td> <td>N</td> <td></td> <td>N</td> <td>N</td> <td></td> <td></td> <td></td> <td></td> <td>N</td> <td></td> <td>N</td> <td></td> <td></td> <td>PSE-P</td> <td></td> <td></td> <td></td>			-	0	0	1	N	N	N		N	N					N		N			PSE-P				
base base base base base base base base			15		0	1		OLB	OLB	OLB	OLB	OLB	OLB	OLB	OLB		OLB		OLB	OLB	OLB	IA P	COV		OLB	
nomnomnomnomnomnomno			12		0	1	P	P	P	IA	P	P	P	P	P	P	P	P	P	IR	IR	IR	' IR	P	P	
bakb			v	v	0																					
math A         math A        math A        math A </td <td></td> <td></td> <td></td> <td></td> <td>0</td> <td></td> <td>QB DP</td> <td>QB P</td> <td>QB P</td> <td></td> <td>QB P</td> <td>QB P</td> <td>QB P</td> <td></td> <td></td> <td>QB P</td> <td>QB P</td> <td></td> <td>QB P</td> <td>QB P</td> <td>QB P</td> <td>QB P</td> <td>QB P</td> <td>QB P</td> <td></td>					0		QB DP	QB P	QB P		QB P	QB P	QB P			QB P	QB P		QB P	QB P	QB P	QB P	QB P	QB P		
band         band        band        band					0	0	) P	P	P	P	P	P	P	P	P	P	P	P	P	P	P	P	P	P	P	
Comp. And         <			7		0	5		Р	COV			P					IA			RES	WR	P	N			
conder         cond         cond        cond        cond <thc< td=""><td></td><td></td><td>0 17</td><td>-</td><td>0</td><td></td><td></td><td>N RG</td><td>N RG</td><td></td><td></td><td>N RG</td><td></td><td></td><td></td><td></td><td>N RG</td><td></td><td></td><td>N RG</td><td>N RG</td><td>N RG</td><td>N RG</td><td></td><td></td></thc<>			0 17	-	0			N RG	N RG			N RG					N RG			N RG	N RG	N RG	N RG			
Dom         Desc         Desc        Desc        D					0	0	P	P			P			P	P	P	P	P	P	P	P	P	P	P	P	
Date         Date        Date        Date        Da			0	0	0	1	IA	PS	PS	PS	PS	PS	PS	PS	PS	PS	PS		PS	PS			N	N	N	
Debi         Debi         Col         Col </td <td></td> <td></td> <td>12</td> <td>12</td> <td>0</td> <td>2</td> <td>2 ILB</td> <td>IA</td> <td>P ILB</td> <td>ia ILB</td> <td>ia ILB</td> <td>IA</td> <td>P IA</td> <td>P ILB</td> <td>P ILB</td> <td>P ILB</td> <td>P ILB</td> <td></td> <td>P ILB</td> <td>P ILB</td> <td></td> <td></td> <td>Р IR</td> <td>P ILB</td> <td>P ILB</td>			12	12	0	2	2 ILB	IA	P ILB	ia ILB	ia ILB	IA	P IA	P ILB	P ILB	P ILB	P ILB		P ILB	P ILB			Р IR	P ILB	P ILB	
Date, forme         Dist, forme																										
Date         Cal         Cal <td></td> <td></td> <td>0</td> <td>-</td> <td>0</td> <td>3</td> <td>3 IA</td> <td>IA</td> <td>IA</td> <td>N</td>			0	-	0	3	3 IA	IA	IA	N	N	N	N	N	N	N	N	N	N	N	N	N	N	N	N	
Dest         Dest        Dest        Dest        De					0	2	P	CB P	Р	IA P	Р	CB CB				P	CB CB	CB P	CB P	IA P	P	P IA	P	CB P	CB P	
Desc         Desc <thdesc< th="">         Desc        Desc         D</thdesc<>		CB	12	2	0	2	N		PS	Р	Р	Р	Р		P	Р	Р	Р	IA	Р	IA		Р	Р	IA	
indi						0		r i	P	-	-	S	ľ		-	P	r				-	P	P	S	·	
			16		0	1 c	N N	WR N	VVR N	wr N	WR N	WR N	vvR N	vvr N												
Catale         Cir         Cir        Cir </td <td></td> <td>RB</td> <td>14</td> <td>0</td> <td>0</td> <td>0</td> <td></td> <td>Ρ</td> <td></td> <td></td> <td>RB</td> <td></td> <td>RB</td> <td></td> <td>RB</td> <td></td> <td>RB</td> <td>RB</td> <td>RB</td> <td>RB</td> <td></td> <td>IR</td> <td></td> <td>IR</td> <td>RB</td>		RB	14	0	0	0		Ρ			RB		RB		RB		RB	RB	RB	RB		IR		IR	RB	
GL Cam.         OLD         N         N         N         N         P        P         P         P<					11	0		P	DNP	DNP	P	DNP	P		DNP	P		DNP	DNP		P		P	DNP	DNP	
Cohe         Cohe        Cohe        Cohe        Co					0	0		IR	r' IR	r' IR	DL P	۲ P	۲ P	DL P	r P	P	P	۲ P	۲ P	P	DL P	P	P	۲ P	P	
Condensity         Condens	Godwin, Chris	WR		-	0	c	WR	WR	WR	WR		WR												IR	IR	
Generation         C        C         C         C			5	3	0	0																		IA	IA	
issue, fielder         Qu         Qu        Qu        Qu        Qu        Qu        Qu        Qu        Qu        Qu        Qu        Qu       Qu        Qu       Qu <td></td> <td></td> <td>12</td> <td>-</td> <td>0</td> <td></td> <td></td> <td></td> <td></td> <td></td> <td>PS IA</td> <td></td>			12	-	0						PS IA															
Halders         Pic         V         V         N        N         N         N<	Hainsey, Robert	OL	9	0	8	c	DNP			DNP	•					Р	Р	Р	Р	Р	Р	Р	Р	Р	Р	
Headed Act         Head			0		0	0		N	N			N	N	N	N		N		N	N	N	N	N	N	N	
International internatinterational international international international	-		17	Ŭ	0		) P	TE									P		N P	PS	PSE-P P		PS P	PS P	TE	
bichetescondamina         G         N		Т	0	0	0	C	PS	PS							N				N	N	N	N	N			
Jamon, Figuri         C         <			0	-	0	0														N	N		N			
jahes         jahes <th< td=""><td></td><td></td><td>17</td><td>v</td><td>0</td><td></td><td></td><td></td><td>C</td><td>C</td><td></td><td>C</td><td>C</td><td></td><td></td><td></td><td></td><td></td><td>C</td><td>C</td><td>C</td><td>C</td><td>C</td><td></td><td>C</td></th<>			17	v	0				C	C		C	C						C	C	C	C	C		C	
Jener, Friedrig         With         G         0         0         0         0         0         0         0         N        N	-				0	C	P	Р	Р	Р	Р	Р	WR	Р	Р	Р	Р	Р	WR	WR	Р	Р	Р	WR	Р	
Lawer, Maki         O         P       P         P         P					0	1	I P		P PS COV	P	P	P	P	P	P	P	P	P	P	P			IA	IA	IA	
Intelling         Tet         S <th< td=""><td></td><td></td><td>2</td><td>-</td><td>4</td><td></td><td></td><td></td><td></td><td></td><td></td><td></td><td></td><td></td><td></td><td></td><td>P</td><td></td><td>DNP</td><td></td><td>P</td><td></td><td>IA</td><td></td><td>P</td></th<>			2	-	4												P		DNP		P		IA		P	
Matchess, Joyde         Mat         Mat        Mat         Mat        <			16		0	1											IA									
Matcher, Anyand         With         S         O         S         S         P			12		0	0	) PS	PS P	PS P	PSE-P	PSE-P	PS P				PS P	PS P			PS P	PS P	PS P	PS P	PSE-IA	PS P	
Mater, Sondy         MR         G         N         P         <			5	0	0	1	I PSE-P	P	IA	P	P	P				PS	N	N	N	N	N	N	N	N	N	
Metery form         GB         16         0         <			0		0	C	PS	PS									N	N		N	N	N	N	N	N	
Matchan, Ann         G         0         0         0         0         0         0         R <t< td=""><td></td><td></td><td>9</td><td>0</td><td>0</td><td>1</td><td>I P</td><td>P</td><td></td><td>IR P</td><td>IR P</td><td></td><td></td><td>IR P</td><td>IR P</td><td>IR P</td><td>P</td><td>P</td><td>IA P</td><td>P</td><td>P II B</td><td>P II B</td><td>P II B</td><td>P</td><td>P</td></t<>			9	0	0	1	I P	P		IR P	IR P			IR P	IR P	IR P	P	P	IA P	P	P II B	P II B	P II B	P	P	
Neton         Q.B         17         2         0<				0	0	0	IR	IR		IR	IR			PS	PS	PS	PS	PS	PS	PS				PS	PS	
Induce-Sches, Fieldament         DL         16         1         0         0         p<         p<         p<         p<         p<         p<         p<         p<			9	8	0	C	СВ	IR	IR	IR	IR	IR	IR	IR	IR	СВ	СВ	СВ	СВ	СВ	СВ	Р		IA	Р	
O'Concer, batick         DL         L1         0         0         0         0         0         0         N				2	0		P	P	P	P P	P P	P	P P	P P	P	P NT	P	P P	P P	P P	P COV	OLB P	OLB P	P P	P P	
Perre-Paul, Jason         OLB         DL         To         Solution         CLB         DLB         OLB	OlO Datial		13	0	0	1	P	P	P	P	IA	P	P	P	P	P	P	P	P	P	IR	IR	IR	IR	IR	
Pinot. Biadley         P        <			v	v	0			N	N		N	N	N	N				P	P			P	P		IA	
proder, Euglin         Q. E.         V         V         N					0	5		P	P	IA P	P	P	P	DLR D	DLB P	P	P	P	P	P			IA P	P	P	
Providen, Numingron         DL         0         0         0         0         0         N         N         N         N         PS	Ponder, Elijah	OLB	0	0	0	1	I N	N					N	N	N	N	N		N	N	N	PSE-IA				
Rebinor, Ramed         CB         7         0         0         1         N         PSE-P         PSE-PSE-PSE-PSE-PSE-PSE-PSE-PSE-PSE-PSE-			1	-	0			PS N	PS																	
Sanborn Carrison         LS         0         0         0         0         N			0		0	1		N	PSE-P				P	P							P	P		rə N		
Smith, Gonovan         T         17	Sanborn, Garrison	LS	0	-	0	C	N		N	N	N	N			N	N	N	N		N	N		N		N	
Smith, Kobe         DL         0         0         0         PS         PS <td></td> <td></td> <td>5</td> <td>-</td> <td>2</td> <td>4</td> <td></td> <td>P</td> <td></td> <td>P</td> <td></td> <td></td> <td></td> <td></td>			5	-	2	4													P		P					
Stinnle, Aaron         G         6         0         DNP         DNP         PN         DNP         P			17		0																					
Succop, Ryan         K         17         0         0         0         P         <	Stinnie, Aaron	G		1	6	0	DNP				Р		Р			Р		IR					Р	Р	Р	
Suh, Ndamukong       DL       17       17       0       0       DL       DL <thdl< th="">       DL       DL</thdl<>					0	· ·		P	P	P	P	P	P	P	P	P	P		P	P	P	P	P	P	P	
Thompson, Dawin         RB         0         0         0         PS								P DL	P DL	P DL	P DL	P DL	P DL	P DL		·	r	-	P DL	P DL	P DL	P DL	P DL	P DL	P DL	
Trask, Kyle       QB       0       0       0       17       IA	Thompson, Darwin	RB																PS						N		
Triner, Zach       LS       9       0       0       P       IR			-			1		P	P	P	P	P	P	P							N		N			
Tryon-Shoriyinka, Joe         OLB         I         O         OLB         P         OLB         P<			0	0	0	17	P IA									IA P	IA P		IA P	IA P	IA P	IA P	IA P	IA P	IA P	
Vagen, Ke'Shawn       RB       12       1       0       5       A       IA       P			17	6	0	0	OLB				P	P	P	P		P	P		P	P	OLB	OLB	OLB	P	P	
Watton, Brandon       T       0       0       0       PS	Vaughn, Ke'Shawn	RB	12	1	0		5 IA		Р	Р		P	P			P			Р	P	Р	Р	RB		P	
Warrer, Troy       S       0       0       0       PS					-	1						DL PS				IA PS										
Waterod, Earl         OL         O         O         O         O         R         N																										
Wells, Josh       T       17       5       0       0       P       P       FE       P       FE       P       P       P       FE       P       P       P       FE       FE <td>Watford, Earl</td> <td>OL</td> <td>0</td> <td>0</td> <td>0</td> <td>C</td> <td>IR</td> <td>N</td>	Watford, Earl	OL	0	0	0	C	IR	N	N	N	N	N	N	N	N	N	N	N	N	N	N	N	N	N	N	
White, Devin         LB         17         17         0         0         LB			1					PUP	PUP		PUP		PUP	PUP	PUP	PUP		PUP	PUP	PUP		IA P		N		
Whitehead, Jordan         S         14         14         0         3         A         S								ILB	ilb		ILB		ilb	ILB	ILB	r ILB		ILB	ILB	ILB		ill B		ILB		
Wirfs, Tristan         T         17         0         0         RT	Whitehead, Jordan	S	14	14	0		B IA		s	s	s	s	s	s	s	S	s	IA	IA	S	S	s	s	s	S	
Wreh-Wilson, Bildi CB 1 0 0 N N N N N PS					0	4		S	0					0	-	-	•		•			•	0	S	S	
		-	17		0																				N	
			3		0				PSE-P			PSE-P					N			N	N					