

MPA BAY BUCCANEERS

Buccaneers Media Website LINKS: WeeklyInformationMaterials <u>Credential Request Form</u>



GAMEDAY INFORMATION



Sunday, November 26, 2023

Kickoff: 1:00 p.m. ET

Location: Lucas Oil Stadium (Indianapolis, IN)



CBS Crew: Spero Dedes (PxP), Adam Archuleta

(Analyst), Amanda Renner (Reporter)



Buccaneers Radio: 98ROCK, Flagship Station Broadcast Crew: Gene Deckerhoff (PxP), Dave

Moore (Color), T.J. Rives (Reporter)

Spanish Radio: 96.1 Caliente, Carlos Bohorquez

(PxP), Martín Gramática (Analyst)

STEERING THE SHIP

ROOKIES LEAVING THEIR MARK



Buccaneers rookies Yaya Diaby and Calijah Kancey have combined for 13 tackles for loss, 12 quarterback hits, 6.0 sacks and 35 pressures this season. The duo has combined for 10 tackles for loss in the past three games alone.

ROOKIE TACKLE FOR LOSS LEADERS

| Player (Team) | TFL |
|---|-----|
| 1. Tuli Tuipulotu (LAC) | 8 |
| 2t. Yaya Diaby (TB) | 7 |
| 2t. Brian Branch (DET) | 7 |
| 4. Calijah Kancey (TB) | 6 |
| 5t. Will Anderson Jr. (HOU)/Jalen Carter (PHI)/Dante Stills (ARI) | 5 |

ROOKIE SACK LEADERS

| Player (Team) | | Sacks |
|---------------|----------------------|-------|
| 1. | Byron Young (LAR) | 5.0 |
| 2t. | Yaya Diaby (TB) | 4.0 |
| 2t. | Jalen Carter (PHI) | 4.0 |
| 2t. | B.J. Ojulari (ARI) | 4.0 |
| 2t. | Tuli Tuipulotu (LAC) | 4.0 |

| ROURIE PRESSURE LEADERS | | | |
|-------------------------|-----------|-------------------------|-----------|
| | Pla | yer (Team) | Pressures |
| | 1. | Will Anderson Jr. (HOU) | 43 |
| | 2. | Byron Young (LAR) | 39 |
| | 3. | Jalen Carter (PHI) | 34 |
| | 4. | Tuli Tuipulotu (LAC) | 32 |
| | 5. | Calijah Kancey (TB) | 21 |









OFFENSIVE NOTES

A CONSISTENTLY-DOMINANT DUO

· Mike Evans (1,124) and Chris Godwin (1,023) each surpassed the 1,000-yard receiving mark last season, marking the fourth time in franchise history that multiple Buccaneers surpassed the 1,000-yard mark in the same season (2014, 2019, 2021, 2022). Evans and Godwin have accounted for the past three such occasions.



 \cdot Evans and Godwin were 1-of-5 sets of teammates last season to go over 1,000 yards each.

1,000-YARD RECEIVING DUOS - 2022 SEASON

| yers (Team) | Comb. RYds |
|------------------------------------|--|
| Tyreek Hill & Jaylen Waddle (MIA) | 3,066 |
| A.J. Brown & Devonta Smith (PHI) | 2,692 |
| Mike Evans & Chris Godwin (TB) | 2,147 |
| D.K. Metcalf & Tyler Lockett (SEA) | 2,081 |
| Ja'Marr Chase & Tee Higgins (CIN) | 2,075 |
| | A.J. Brown & Devonta Smith (PHI) Mike Evans & Chris Godwin (TB) D.K. Metcalf & Tyler Lockett (SEA) |

• Evans reached the 1,000-yard mark for the ninth consecutive season - the longest-such streak to begin a career and tied for the second-longest streak overall in league history.

LONGEST STREAKS OF 1,000-YARD SEASONS

| yer (Seasons) | Streak |
|------------------------------|---|
| Jerry Rice (1986-1996)* | 11 |
| Mike Evans (2014-Present) | 9 |
| Tim Brown (1993-2001)* | 9 |
| Cris Carter (1993-2000)* | 8 |
| Marvin Harrison (1999-2006)* | 8 |
| Torry Holt (2000-2007) | 8 |
| | Jerry Rice (1986-1996)* Mike Evans (2014-Present) Tim Brown (1993-2001)* Cris Carter (1993-2000)* Marvin Harrison (1999-2006)* |

 \cdot Evans's nine total 1,000-yard seasons are tied for the third-most in NFL history.

MOST CAREER 1,000-YARD SEASONS

| <u>Player</u> | Seasons |
|----------------------|--|
| 1. Jerry Rice* | 14 |
| 2. Randy Moss* | 10 |
| 3t. Mike Evans | 9 |
| 3t. Larry Fitzgerald | 9 |
| 3t. Terrell Owens* | 9 |
| 3t. Jimmy Smith | 9 |
| • | *Member of the Pro Football Hall of Fame |

This season, Evans and Godwin are 1-of-2 sets of wide receiver teammates to have each recorded 45+ receptions and 550+ receiving yards.

WR DUOS WITH 45+ REC., 550+ YARDS EACH - 2023 SEASON

| Pla | yers (Team) | Receptions | RYds |
|-----|----------------------------------|------------|-------|
| 1. | A.J. Brown & DeVonta Smith (PHI) | 116 | 1,645 |
| 2. | Mike Evans & Chris Godwin (TE | 3) 98 | 1,259 |

RECEIVING TOUCHDOWN LEADERS - 2023 SEASON

| Pla | ıyer (Team) | Rec. TD |
|-----|------------------------|---------|
| 1. | Tyreek Hill (MIA) | 9 |
| 2. | Courtland Sutton (DEN) | 8 |
| 3t. | Mike Evans (TB) | 7 |
| Зt. | Four Others Tied | 7 |
| 2 | | |

RELYING ON RACHAAD

- · Through Week 11, Rachaad White ranks second in the NFL in receiving yards by a running back (354), trailing only Christian McCaffrey (364).
- · White also ranks third among running backs in receptions with 41.
- · He has four touchdowns over his last three games.



RECEIVING YARDS LEADERS AMONG RBs

| Player (Team) | | Rec. Yds |
|---------------|--------------------------|----------|
| 1. | Christian McCaffrey (SF) | 364 |
| 2. | Rachaad White (TB) | 354 |
| 3. | Samaje Perine (DEN) | 326 |
| 4. | Brian Robinson (WAS) | 314 |
| 5. | Alvin Kamara (NO) | 305 |

RECEPTION LEADERS AMONG RBs

| Players (Team) | | Rec. |
|----------------|--------------------------|------|
| 1. | Alvin Kamara (NO) | 50 |
| 2. | Christian McCaffrey (SF) | 43 |
| 3. | Rachaad White (TB) | 41 |
| 4. | Jahmyr Gibbs (DET) | 37 |
| 5 | lavlen Warren (PIT) | 34 |

YOU CAN COUNT ON CHRIS

- · Through Week 11, Chris Godwin is tied with Carolina Panthers wide receiver Adam Thielen for the best hands grade in the NFL (90.5), per Pro Football Focus metrics.
- · Godwin is 1-of-3 receivers with 50-or-more targets this season to have not recorded a drop this season.



PFF HANDS GRADES - 2023 SEASON

(Minimum 50 Targets)

| Player (Team) | | Grade | |
|---------------|-----------------------|-------|--|
| 1t. | Chris Godwin (TB) | 90.5 | |
| 1t. | Adam Thielen (CAR) | 90.5 | |
| 3. | CeeDee Lamb (DAL) | 90.4 | |
| 4t. | A.J. Brown (PHI) | 90.3 | |
| 4t. | Josh Downs (IND) | 90.3 | |
| 4t | Michael Pittman (IND) | 90.3 | |

MOST FIRST DOWN RECEPTIONS ON THIRD DOWN

(Wide Receivers - 2023 Season)

| Players (Team) | Rec. |
|-----------------------|------|
| 1. Keenan Allen (LAC) | 19 |
| 2. Adam Thielen (CAR) | 18 |
| 3t. D.J. Moore (CHI) | 16 |
| 3t. Puka Nacua (LAR) | 16 |
| 5. Chris Godwin (TB) | 15 |

WEEK 12 VS. INDIANAPOLIS



OFFENSIVE NOTES

PROFICIENCY IN PASS PROTECTION

· Since the arrival of All-Pro tackle Tristan Wirfs in 2020, Tampa Bay ranks first in sacks allowed per pass attempt (3.4%) and leads the NFL in most games without allowing a sack (17). So far in 2023, the Buccaneers have allowed 20 sacks through Week 11.

SACKS ALLOWED - 2023 SEASON

| Team | Sacks Allowed |
|--|---------------|
| Kansas City Chiefs | 13 |
| 2. Buffalo Bills | 14 |
| 3. Miami Dolphins | 16 |
| 4. Detroit Lions | 18 |
| 5t. Tampa Bay Buccaneers | 20 |
| 5t. San Francisco 49ers | 20 |



GAMES WITHOUT ALLOWING A SACK - (2020-23)

| Games |
|-------|
| 17 |
| 13 |
| 13 |
| 12 |
| 12 |
| |

NEW POSITION, SAME PRODUCTION

· After making the switch from right tackle to left tackle this offseason, Tristan Wirfs has allowed just one sack through Week 11 and has allowed just three QB hits in 422 pass-blocking snaps, according to Pro Football Focus.



 \cdot The Buccaneers and Vikings are the only two teams with both of their qualified tackles graded inside the top 10 by PFF this season.

PFF PASS BLOCKING GRADES AMONG TACKLES

(Minimum 300 Pass-Blocking Snaps)

| Player (Team) | PBLK |
|-----------------------------|------|
| 1t. Tristan Wirfs (TB) | 84.5 |
| 1t. Kolton Miller (LV) | 84.5 |
| 3. Christian Darrisaw (MIN) | 84.3 |
| 4t. Garrett Bolles (DEN) | 82.8 |
| 4t. Rashawn Slater (LAC) | 82.8 |

PFF BLOCKING GRADES AMONG TACKLES

(Minimum 500 Offensive Snaps)

| Player (Team) | BLK |
|-----------------------------|------|
| 1. Christian Darrisaw (MIN) | 86.1 |
| 2. Penei Sewell (DET) | 85.8 |
| 3. Jordan Mailata (PHI) | 83.1 |
| 4. Zach Tom (GB) | 78.8 |
| 5. Tristan Wirfs (TB) | 78.6 |
| 6. Dion Dawkins (BUF) | 77.6 |
| 7. Brian O'Neill (MIN) | 75.0 |
| 8. Luke Goedeke (TB) | 74.4 |
| 9. Garrett Bolles (DEN) | 74.1 |
| 10. Rashawn Slater (LAC) | 73.3 |

THE PRESSURE IS OFF



- The Buccaneers offensive line is tied for fifth in the league lead in fewest sacks allowed this season (20), and tied for seventh in fewest quarterback hits allowed this season (49) and ranks fifth in fewest sacks allowed per pass attempt (5.4%).
- When Baker Mayfield has faced pressure, he ranks fourth among all QBs this season in passer rating, second in passing yards and tied for third in passing touchdowns.

PASSING TOUCHDOWNS WHEN PRESSURED

| Player (Team) | Pass TD |
|--------------------------|---------|
| 1t. Jalen Hurts (PHI) | 6 |
| 1t. Josh Allen (BUF) | 6 |
| 3t. Baker Mayfield (TB) | 5 |
| 3t. Justin Herbert (LAC) | 5 |

PASSER RATING WHEN PRESSURED

| Player (Team) | | Pass Rtg. |
|---------------|-----------------------|-----------|
| 1. | Russell Wilson (DEN) | 90.7 |
| 2. | C.J. Stroud (HOU) | 87.8 |
| 3. | Jalen Hurts (PHI) | 87.6 |
| 4. | Baker Mayfield (TB) | 87.4 |
| 5. | Gardner Minshew (IND) | 87.1 |

PASING YARDS WHEN PRESSURED

| Player (Team) Ya | | |
|------------------|---------------------|-------|
| 1. | Sam Howell (WAS) | 1,001 |
| 2. | Baker Mayfield (TB) | 745 |
| 3. | C.J. Stroud (HOU) | 686 |
| 4. | Jalen Hurts (PHI) | 595 |
| 5. | Kirk Cousins (MIN) | 592 |



DEFENSIVE NOTES

NO SIGNS OF AGING HERE: LAVONTE DAVID IS PLAYING AT AN ALL-PRO LEVEL IN YEAR 12



- \cdot In Week 11, Lavonte David surpassed Rondé Barber (1,428) for the second-most tackles in franchise history.
- · Since Week 6 when Tampa Bay returned from its Bye Week, Lavonte David has four more tackles for loss (11) than any other player. He also ranks third in the NFL during that span in tackles (62).

A DO-IT-ALL SAFETY



Player (Team)

1t. Antoine Winfield Jr. (TB)

- · Antoine Winfield Jr. is tied for first in the league with three fumble recoveries this season, matching his singleseason career high. He is the only player in the league with three-or-more forced fumbles and three-or-more fumble recoveries.
- · Winfield Jr. and Steelers edge rusher T.J. Watt are

FR

the only players this season with multiple forced fumbles, multiple fumble recoveries and multiple sacks.

2023 FUMBLE RECOVERY LEADERS

| 1t. Seven Others Tied | 3 |
|-------------------------------|----|
| 2023 FORCED FUMBLE LEADERS | |
| Player (Team) | FF |
| Trent McDuffie (KC) | 5 |
| 2t. Bradley Chubb (MIA) | 4 |
| 2t. Myles Garrett (CLE) | 4 |
| 2t. Khalil Mack (LAC) | 4 |
| 2t. Bobby Okereke (NYG) | 4 |
| 6t. Antoine Winfield Jr. (TB) | 3 |
| 6t. Seven Others Tied | 3 |

MOST FORCED FUMBLES + FUMBLE RECOVERIES - SINCE 2020

| Player (Team) | FF + FR |
|-------------------------------|---------|
| 1. Haason Reddick (PHI) | 18 |
| 2t. Shaquille Leonard (IND) | 16 |
| 2t. T.J. Watt (PIT) | 16 |
| 4t. Antoine Winfield Jr. (TB) | 15 |
| 4t. Myles Garrett (CLE) | 15 |
| | |

TACKLE FOR LOSS LEADERS

| Pla | ayer (Team) | TFL |
|-----|---|-----|
| 1. | Danielle Hunter (MIN) | 16 |
| 2t. | Lavonte David (TB) | 14 |
| 2t. | Maxx Crosby (LV) | 14 |
| 4t. | Aaron Donald (LAR) | 12 |
| 4t. | Jeremiah Owusu-Koramoah (CLE) | 12 |
| 4t. | Micah Parsons (DAL) | 12 |
| | ALL-TIME TACKLE FOR LOSS LEADERS (Since TFLs Became Regularly Tracked in 2006) | |
| Pla | ayer | TFL |
| 1. | J.J. Watt | 195 |
| 2. | Aaron Donald | 172 |
| 3. | Calais Campbell | 168 |
| 4. | Von Miller | 164 |
| 5. | Lavonte David | 157 |

MOST TFLs IN A 6-GAME SPAN AMONG OFF-BALL LBs (Since 2010)

 Player (Season)
 TFL

 1t. Lavonte David (2014)
 12

 1t. Vince Williams (2020)
 12

 3. Lavonte David (2023)
 1

CONTROLLING THE RUN



- · Through Week 11, the Buccaneers rank fifth in the NFL in fewest rushing yards per attempt (3.7) and sixth in total run defense (90.0 rush yards allowed/game).
- · Tampa Bay has also limited opponents to just four rushing touchdowns on the season - tied for

the second-fewest in the NFL this season.

FEWEST OPPONENT RUSHING YARDS PER ATTEMPT

| Te | am | Opp. Yds/Rush | |
|-----------|----------------------|---------------|--|
| 1. | Chicago Bears | 3.4 | |
| 2. | New England Patriots | 3.4 | |
| 3. | Houston Texans | 3.7 | |
| 4. | Minnesota Vikings | 3.7 | |
| 5. | Tampa Bay Buccaneers | 3.7 | |

FEWEST OPPONENT RUSHING YARDS PER GAME

| Team | | Opp. RY/G |
|------|----------------------|-----------|
| 1. | Philadelphia Eagles | 76.5 |
| 2. | Chicago Bears | 79.6 |
| 3. | San Francisco 49ers | 81.4 |
| 4. | Jacksonville Jaguars | 87.0 |
| 5. | Detroit Lions | 89.5 |
| 6. | Tampa Bay Buccaneers | 90.0 |
| 7. | Minnesota Vikings | 94.0 |

FEWEST OPPONENT RUSHING TOUCHDOWNS

| Team | Opp. Rush TD |
|--------------------------------------|--------------|
| 1. Philadelphia Eagles | 3 |
| 2t. Tampa Bay Buccaneers | 4 |
| 2t. Atlanta Falcons/Baltimore Ravens | 4 |

4



2023 YARDS PER PUNT LEADERS

| Player (Team) | | Yds/Punt |
|-------------------------|-----------------------|----------|
| 1. | Ryan Stonehouse (TEN) | 52.8 |
| 2. | A.J. Cole (LV) | 51.9 |
| 3. | Bryan Anger (DAL) | 50.8 |
| 4. Blake Gillikin (ARI) | | 50.6 |
| 5. | Jake Camarda (TB) | 50.1 |
| | | |

2023 MOST PUNTS OF 60+ YARDS

| Player (Team) | | 60+ Punts |
|---------------|-----------------------|-----------|
| 1. | Ryan Stonehouse (TEN) | 12 |
| 2. | A.J. Cole (LV) | 11 |
| 3t. | Jake Camarda (TB) | 10 |
| Зt. | Corey Bojorquez (CLE) | 10 |
| 5. | Michael Dickson (SEA) | 9 |

ALL-TIME YARDS PER PUNT LEADERS

(Minimum 100 Career Punts)

| Player | | Yds/Punt |
|--------|-----------------|----------|
| 1. | Ryan Stonehouse | 53.0 |
| 2. | Jake Camarda | 49.3 |
| 3. | Jack Fox | 48.4 |
| 4. | A.J. Cole | 48.1 |
| 5. | Michael Dickson | 47.8 |

FIELD GOAL PERCENTAGE FROM 50+ YARDS - SINCE 2018 (Minimum 15 Field Goal Attempts of 50+ Yards)

| Player (Team) | | FG% |
|---------------|-----------------------|-------|
| 1. | Younghoe Koo (ATL) | 82.1% |
| 2. | Chris Boswell (PIT) | 81.5% |
| 3. | Chase McLaughlin (TB) | 80.8% |
| 4. | Graham Gano (NYG) | 78.8% |
| 5. | Daniel Carlson (LV) | 78.1% |

2023 SPECIAL TEAMS TACKLE LEADERS

| Player (Team) | ST Tackles |
|--------------------------|------------|
| 1. Brenden Schooler (NE) | 11 |
| 2. George Odum (SF) | 10 |
| 3t. Josh Hayes (TB) | 9 |
| 3t. Ameer Abdullah (LV) | 9 |
| 3t. Jerrick Reed (SEA) | 9 |
| 6t. K.J. Britt (TB) | 8 |
| 6t. Five Others Tied | 8 |



TURKEY TIME WITH 0-LINE

- · On Tuesday, November 21 at 4:00 p.m., the Tampa Bay Buccaneers offensive line and Publix Super Markets will team up once again for the 17th Annual Turkey Time with the O-Line, supported by Publix. Buccaneers offensive linemen will distribute over 1,000 full Thanksgiving meals funded by the offensive linemen and Assistant Head Coach/Run Game Coordinator Harold Goodwin and Offensive Line Coach Joe Gilbert.
- · At the start of Tuesday's event, the Tampa Bay Buccaneers Foundation Social Justice Fund will present a check, matching the players and coaches' contribution of \$43,500 to the nonprofit organization Feeding Tampa Bay, serving as the sixth-consecutive year the two parties will collaborate for this event. The matching donation will be utilized through school pantries, mobile pantries and with Feeding Tampa Bay's more than 550 agency pantries to help provide meals to community members in need this holiday season.
- · Families who have been pre-selected by United Way Suncoast, Hillsborough County Public Schools and local nonprofit organizations will receive a full meal purchased by the Buccaneers' offensive line, with contributions from Publix and TECO Peoples Gas.
- ·Tuesday's event is carrying on the tradition launched in 2007 as a way to make a major impact in the Tampa Bay community during the holidays. Following this year's distribution, the annual effort will have provided more than 13,500 underserved families with Thanksgiving meals.









TACKLES

SOLO

11/28/2021 VS. INDIANAPOLIS

LAST MEETING: NOV. 28, 2021 - TB 38, IND 31

LAST FOUR MEETINGS: TB LEADS 3-1

ALL-TIME IN INDIANAPOLIS: IND LEADS 5-3

ALL-TIME SERIES: INDIANAPOLIS LEADS 8-7

| BUCCA | NEERS | | CO | LTS |
|-------|--------|--------------------|-------|--------|
| STAT | RANK | | STAT | RANK |
| 304.7 | 22nd | TOTAL OFFENSE | 336.1 | 14th |
| 76.9 | 32nd | RUSH OFFENSE | 118.0 | 10th |
| 227.8 | 19th | PASS OFFENSE | 218.1 | 16th |
| 360.7 | 26th | TOTAL DEFENSE | 358.5 | 25th |
| 90.0 | 6th | RUSH DEFENSE | 129.7 | 25th |
| 270.7 | 31st | PASS DEFENSE | 228.8 | t-18th |
| 19.2 | 23rd | POINTS SCORED | 24.2 | 9th |
| 20.0 | 9th | POINTS ALLOWED | 24.8 | 26th |
| 29.0 | t-13th | SACKS | 30.0 | 12th |
| 20.0 | t-5th | SACKS ALLOWED | 22.0 | t-8th |
| +6 | t-5th | TURNOVER MARGIN | +1 | t-13th |

TEAM LEADERS

| Rachaad White (459) | RUSHING YARDS | Zack Moss (617) 9th in the NFL |
|------------------------------------|-----------------|--|
| Rachaad White (4) | RUSHING TDS | Zack Moss (5) |
| Baker Mayfield (91.5) | PASSER RATING | Gardner Minshew (83.8) |
| Baker Mayfield (2,389) | PASSING YARDS | Gardner Minshew (1,721) |
| Baker Mayfield (15) | PASSING TDS | Gardner Minshew (8) |
| Chris Godwin (50) | RECEPTIONS | Michael Pittman (66) |
| Mike Evans (780) | RECEIVING YARDS | Michael Pittman (677) |
| Mike Evans (7) t-3rd in the NFL | RECEIVING TDS | Michael Pittman (3) |
| Lavonte David (90) | TACKLES | Zaire Franklin (117) 3rd in the NFL |
| Vita Vea (5.5) | SACKS | Dayo Odeyingbo (6.0) |
| D. Delaney/C. Izien (2) | INTERCEPTIONS | J. Blackmon/K. Moore (3) t-6th in the NFL |
| | - | |

WHAT TO WATCH FOR



LAVONTE DAVID

- Needs **10 tackles** to mark his 10th career season with 100-or-more tackles, joining London Fletcher (14) and Bobby Wagner (11) as the only players to accomplish that feat since 2000.
- Needs 1 tackle for loss to tie himself (2014), Gerald McCoy (2014) and Jason Pierre-Paul (2018) for the longest streak of games with at least one tackle for loss within a season by a Buccaneers player since tackles for loss became an official statistic in 2006.



MIKE EVANS

- Needs 1 total touchdown to tie Leroy Kelly and Charley Taylor (90) for the 38th-most total touchdowns in NFL history.
- Needs 2 total touchdowns to tie Davante Adams (active), Isaac Bruce, Tony Dorsett, Edgerrin James, Bobby Mitchell and Ricky Watters (91) for the 32nd-most total touchdowns in NFL history.
- Needs **3 receiving touchdowns** to tie Davante Adams (active) and Isaac Bruce (91) for the 13th-most touchdown receptions in NFL history.
- Needs 59 receiving yards to surpass DeSean Jackson (11,263) for the 37th-most receiving yards in NFL history.
- Needs 169 receiving yards to surpass Keenan McCardell (11,373) for the 36th-most receiving yards in NFL history.

ADDITIONAL NOTES

- OLB Yaya Diaby needs 2.0 sacks to tie Gaines Adams (6.0 in 2007) for the third-most sacks by a rookie in team history.
- WR Chris Godwin needs 1 receiving touchdown to tie Jimmie Giles (34) and surpass Cameron Brate (33) for the second-most touchdown receptions in team history.
- WR Chris Godwin needs 1 touchdown to surpass Jimmie Giles (34) for the fourth-most touchdowns from scrimmage in franchise history.
- WR Chris Godwin needs 4 receptions to join Mike Evans as the only players in franchise history with 500+ receptions for Tampa Bay.





PRO BOWL BUCCANEERS

| Mike Evans (4) | 2016, 2018, 2019, 2021 |
|--------------------------|------------------------|
| Shaquil Barrett (2) | 2019, 2021 |
| Tristan Wirfs (2) | 2021, 2022 |
| Lavonte David (1) | 2015 |
| Chris Godwin (1) | 2019 |
| Ryan Jensen (1) | 2021 |
| Vita Vea (1) | 2021 |
| Devin White (1) | 2021 |
| Antoine Winfield Jr. (1) | 2021 |



| QUICK F | ACTS | |
|---------------------------------------|---------------------------------------|--|
| Oldest LB, Lav | conte David , 33, Born 1/23/90 | |
| YoungestRB Se | an Tucker , 21, Born 10/25/01 | |
| Tallest | OLB Anthony Nelson , 6'7 | |
| Shortest | WR Deven Thompkins , 5'8 | |
| Heaviest | DL Vita Vea , 347 lbs | |
| LightestWF | R Deven Thompkins , 155 lbs | |
| Most Seasons as a Buccaneer | | |
| LB | Lavonte David , 12th season | |
| Most NFL SeasonsLB | Lavonte David , 12th season | |
| Most Games Played | LB Lavonte David , 176 | |
| Most Games Started | LB Lavonte David , 176 | |
| Total Rookies | 13 | |
| Players with 5+ Years of Experience | ce18 | |
| Players with 10+ Years of Experience4 | | |

| BY COLLEGE | | | |
|------------------|------------|---|--|
| W | Washington | 4 | |
| | Auburn | 3 | |
| @ | lowa | 3 | |
| 5 Schools Tied 2 | | | |

| BY CONFERENCE | | |
|-------------------|----|--|
| BIG BigTen | 13 | |
| | 9 | |
| ACC ACC | 5 | |
| PAC-12 | 5 | |

| FIRST ROUND PEDIGREE | | | |
|----------------------|--------------------|----------------------|------|
| Round (Pi | ck) Player | Team | Year |
| 1(7) | Mike Evans | Tampa Bay Buccaneers | 2014 |
| 1 (1) | Baker Mayfield | Tampa Bay Buccaneers | 2018 |
| 1 (12) | Vita Vea | Tampa Bay Buccaneers | 2018 |
| 1 (5) | Devin White | Tampa Bay Buccaneers | 2019 |
| 1 (13) | Tristan Wirfs | Tampa Bay Buccaneers | 2020 |
| 1 (32) | Joe Tryon-Shoyinka | Tampa Bay Buccaneers | 2021 |
| 1 (19) | Calijah Kancev | Tampa Bay Buccabeers | 2022 |

| BY STATE | | |
|----------|---------|---|
| - | Florida | 7 |
| * | Texas | 7 |
| <u>.</u> | Georgia | 4 |



CAREER HIGHLIGHTS

- X Named 2014 Assistant Coach of the Year by the Pro Football Writers Association and the Associated Press.
- X The architect of Tampa Bay's Super Bowl LV-winning defense during the 2020 NFL
- X Bowles' defenses have finished inside the top five in fewest yards per play five times (2013, 2015, 2019, 2020, 2021).
- X Placing a heavy emphasis on stopping the run, Bowles' defenses have led the NFL in fewest rushing yards allowed per game three times (2014, 2019, 2020).
- X 24 different players have earned Pro Bowl selections with Bowles as their position coach, defensive coordinator or head coach.
- X Enjoyed an eight-year career as an NFL defensive back, playing for Washington (1986-1990, 1992-93) and the San Francisco 49ers.
- X Started 12 games and contributed four interceptions for a Washington team that won Super Bowl XXII.



24th NFL Season (6th as Head Coach) Buccaneers Head Coach: 2nd Year

Regular Season Record: 38-56 (.404) Miami Dolpins: 2-1 (.667)* New York Jets: 24-40 (.375)

Postseason Record: 0-1

Interim Head Coach

AMPA BAY BUCCANEERS

- X Spent three seasons as Tampa Bay's defensive coordinator (2019-21) prior to being promoted to head coach on March 30, 2022.
- X Joined Jon Gruden as the only coaches in franchise history to win a division title in their first year as head coach.
- X Executed a historic defensive performance in Super Bowl LV, in which the Buccaneers held the Kansas City Chiefs to just nine points and without a touchdown.
- X Bowles has coached six different Buccaneers to Pro Bowl selections: Shaquil Barrett (2019, 2021), Jason Pierre-Paul (2020), Vita Vea (2021), Devin White (2021), Antoine Winfield Jr. (2021) and Tristan Wirfs (2022).
- X Led the NFL's top run defense in back-toback seasons from 2019-20.
- X In his three seasons as defensive coordinator, Tampa Bay ranked first in fewest rushing yards allowed per game (82.5), first in fewest rushing vards per attempt (3.72), first in quarterback hits (352), first in fumble recoveries (37), first in passes defensed (241), second in strip sacks (26), third in tackles for loss (262), third in takeaways (82), third in sacks (142), fourth in forced fumbles (52), tied for fourth in defensive touchdowns (nine), fifth in fewest yards per play allowed (5.13) and fifth in passing yards per attempt allowed (6.78).

TODD BOWLES AT A GLANCE

2019-21

Head Coach

Defensive Coordinator

2015-18

Head Coach

2013-14

Defensive Coordinator

Asst. Head Coach/Secondary

2012

Secondary/Interim

2008-11

Defensive Coordinator Interim Head Coach

2005-07

Defensive Backs

2004 2001-03 Secondary Nickel Package



2000

Defensive Backs



1998-99

Defensive Coordinator/DBs



1997

Defensive Coordinator/Secondary



1995-96

College Scouting Assistant

1992-93

Player



1991

Player



1986-90

Player



1982-85

Player



COACHING STAFF

COORDINATORS



Harold Goodwin Assistant HC/Run Game Coordinator



Keith ArmstrongSpecial Teams
Coordinator



Dave CanalesOffensive
Coordinator



Larry FootePass Game Coord./
Inside Linebackers



Kacy RodgersRun Game Coord./
Defensive Line

ASSISTANT COACHES



Tim AtkinsAssistant
Secondary



Mike ChiurcoDefensive
Assistant



George EdwardsOutside
Linebackers



Sarah EvansSenior Manager of
Coaching Operations



Joey FitzgeraldDefensive Quality
Control



Joe Gilbert Offensive Line



Brad IdzikWide Receivers



Rashad Johnson
Assistant
Secondary



Jeff KastlOffensive Quality
Control



Thaddeus LewisQuarterbacks



Tom Moore Senior Offensive Assistant



Skip Peete Running Backs



David Raih Senior Offensive Analyst



Nick Rapone Safeties



Kevin Ross Cornerbacks



Jordan Somerville Assistant Quarterbacks



Keith TandyAssistant
Special Teams



John Van Dam Tight Ends

GAMEDAY LOCATION KEY

S - SIDELINE

B - COACHES BOOTH

57) (RESTANT SHANE STEICHEN



Shane Steichen was hired as head coach of the Indianapolis Colts on February 14, 2023. He has 13 years of coaching experience, including the last 12 seasons in the NFL.

Steichen served as the offensive coordinator of the Philadelphia Eagles the last two seasons and helped the team reach Super Bowl LVII in 2022.

During his two seasons as offensive coordinator, Steichen coordinated an offense that ranked first in the NFL in rushing yards per game (153.6), rushing

yards (5,224) and rushing touchdowns (57) over that time frame. Philadelphia also ranked tied for first in fewest interceptions (19) and third in fourth down conversion percentage (58.92 percent).

SHANE STEICHEN AT A GLANCE

- · In 2022, he guided a Philadelphia offense that finished in the top 10 in numerous categories, including yards per game (389.1 third), points per game (28.1 third), rushing yards per game (147.6 fifth), passing yards per game (241.5 ninth), fewest turnovers (19 tied-fifth), first downs per game (22.6 third), third down percentage (franchise-record 45.95 percent fourth), fourth down percentage (68.75 percent fourth), red zone percentage (67.80 percent third), goal to go percentage (82.35 percent fifth), points scored on their first offensive possession (62 first) and plays of 10+ yards (253 second). The Eagles were one of just two teams to finish in the top 10 in rushing yards per game and passing yards per game.
- Steichen worked with quarterback Jalen Hurts, who set single-season career highs in every passing category, including completions (306), passing yards (3,701), passing touchdowns (22), completion percentage (66.5) and passer rating (101.5). Hurts also had a team high and single-season career-high 13 rushing touchdowns. He finished fourth in the NFL in passer rating and 10th in passing yards.
- Prior to Philadelphia, Steichen spent seven seasons (2014-20) with the Los Angeles/San Diego Chargers where he served as offensive coordinator (2020), interim offensive coordinator (2019), quarterbacks coach (2016-19) and offensive quality control/wide receivers (2014-15). The Chargers offense finished in the top 10 in passing yards per game in each of his seven years on the offensive staff, including the league's best in 2017.
- Steichen began his NFL career as a defensive assistant with the Chargers (2011-12) after spending one season as a full-time offensive assistant at Louisville (2010). He also served as an offensive graduate assistant (2008-09) and student graduate assistant (2007) at his alma mater, UNLV.
- As a four-year letterman (2003-06) at quarterback for the Rebels, Steichen left as the school's 12th all-time leading passer with 2,755 yards and 22 touchdowns.
- A native of Sacramento, Calif., Steichen earned his degree in journalism and media studies from UNLV. He attended Oak Ridge High School in El Dorado Hills, Calif., and earned area MVP honors from the Sacramento Bee after leading his squad to a conference sectional title in 2002.
- Steichen and his wife, Nina, have a son, Hudson, and a daughter,
 Stella. Steichen's older brother, Sean, was a punter at Boise State.

SHANE STEICHEN COACHING CAPSULE

Coaching Years in NFL: 13th year (1st as Head Coach)
Colts Head Coach: 1st year
Regular Season Record: 5-5 (.500)
Postseason Record: 0-0 (---)

INDIANAPOLIS COLTS ASSISTANT COACHES

| Special Teams Coordinator Brian Masor | n |
|---|------|
| Offensive Quality Control/Wide ReceiversBrian Bratton | |
| Assistant Special TeamsJoe Hasting | |
| Assistant to the Head CoachTJ Ingel | |
| Defensive Quality Control Brent Jackosi | |
| Assistant LinebackersCato June | е |
| Tight Ends | g |
| Defensive AssistantPayton McCollun | n |
| Defensive BacksRon Milus | IS |
| Assistant Defensive Backs Mike Mitch | nell |
| Defensive LineNate Ollie | ie |
| Assistant Defensive LineMatt Raicl | :h |
| Running BacksDeAndre Smith | :h |
| Linebackers/Run Game CoordinatorRichard Smith | :h |
| Offensive Line Tony Sparano Jr | r. |
| Quarterbacks | er |
| Assistant Offensive LineChris Wat | tt |
| Wide ReceiversReggie Wayne | e |

COACHING RECORDS

O-ORECORD VS. TAMPA BAY

O-O
RECORD VS. TODD BOWLES

Z-1TODD BOWLES VS. INDIANAPOLIS



GM JASON LICHT



10

PWFA ALL-ROOKIE SELECTIONS DRAFTED BY LICHT FOR TAMPA BAY

CURRENT PRO BOWL BUCCANEERS THAT WER EITHER DRAFTED OR ACQUIRED BY LICHT

DEVELOPING THROUGH THE DRAFT

NOTABLE DRAFT SELECTIONS

| Mike Evans | 2014 (Round 1, No. 7 Overall) |
|---------------------|---------------------------------|
| Ali Marpet | 2015 (Round 2 , No. 61 Overall) |
| | 2018 (Round 1, No. 12 Overall) |
| Carlton Davis III | 2018 (Round 2, No. 63 Overall) |
| Devin White | 2019 (Round 1, No. 5 Overall) |
| Tristan Wirfs | 2020 (Round 1, No. 13 Overall) |
| Antoine Winfield Jr | 2020 (Round 2, No. 45 Overall) |

Mastering the Mid-Rounds

| Jamel Dean | |
|----------------|--------------------------------|
| Chris Godwin | 2017 (Round 3, No. 84 Overall) |
| Robert Hainsey | |
| Cade Otton | |
| Anthony Nelson | |
| Rachaad White | 2021 (Round 3, No. 91 Overall) |
| | |



MAKING THE MOST OF THE MARKET

NOTABLE FREE AGENT/TRADE ACQUISITIONS

| Jason Pierre-Paul | 2018 (Trade) |
|-------------------|-------------------|
| Ryan Jensen | 2018 (Free Agent) |
| Shaquil Barrett | 2019 (Free Agent) |
| Ndamukong Suh | 2019 (Free Agent) |
| Tom Brady | 2020 (Free Agent) |
| Rob Gronkowski | 2020 (Trade) |
| Leonard Fournette | 2020 (Free Agent) |
| Baker Mayfield | 2023 (Free Agent) |





THE NFL'S LONGEST-TENURED TRADITIONAL GMS

| General Manager (Team) | Seasons |
|-------------------------|---------|
| 1. Mickey Loomis (NO) | 22 |
| 2. John Schneider (SEA) | 14 |
| 3. Howie Roseman (PHI) | 14 |
| 4. Les Snead (LAR) | 12 |
| 5. Tom Telesco (LAC) | 11 |
| 6. Jason Licht (TB) | 10 |

| MOST TOTAL WINS SINCE 2020 | | |
|----------------------------|------|--|
| Team | Wins | |
| 1. Kansas City Chiefs | 54 | |
| 2. Buffalo Bills | 47 | |
| 3. Tampa Bay Buccaneers | 41 | |
| 4. San Francisco 49ers | 40 | |
| 5. Green Bay Packers | 39 | |

| MOST REGULAR SEASON WINS SINCE 2020 | |
|--|------|
| Team | Wins |
| 1. Kansas City Chiefs | 47 |
| 2. Buffalo Bills | 43 |
| 3. Green Bay Packers | 38 |
| 4t. Baltimore Ravens | 37 |
| 4t. Dallas Cowboys | 37 |
| 6t. Tampa Bay Buccaneers & 2 Teams Tied | 36 |

2023 - HIGHEST PERCENTAGE OF HOMEGROWN TALENT

| Team | Homegrown % |
|-------------------------|--------------|
| 1. Dallas Cowboys | 80.0% |
| 2. Los Angeles Rams | 79.6% |
| 3. Tampa Bay Buccaneers | 72.7% |
| 4. Baltimore Ravens | 71.7% |
| 5. Green Bay Packers | 71.4% |
| | |

2023 - MOST SNAPS PLAYED BY ROOKIES

| Team | Rookie Snaps |
|-------------------------|--------------|
| 1. Chicago Bears | 3,380 |
| 2. Seattle Seahawks | 3,284 |
| 3. Arizona Cardinals | 3,198 |
| 4. Tampa Bay Buccaneers | 3,164 |
| 5 Green Bay Packers | 3 099 |

DATING BACK TO WEEK 4 OF THE 2021

8-OF-11 DEFENSIVE STARTERS AND 12 TOTAL

25 OF TAMPA BAY'S 30 TOTAL STARTERS SO FAR IN 2023 HAVE BEEN HOMEGROWN PLAYERS



Since 2014, when Jason Licht took over as general manager, the Buccaneers lead the NFL in most snaps played and games started by a team's own 1st-5th round draft picks during that span.

MOST TOTAL SNAPS PLAYED BY A TEAM'S OWN 1ST-5TH ROUND PICKS SINCE 2014

| Team | Snaps |
|-------------------------|---------|
| 1. Tampa Bay Buccaneers | 107,069 |
| 2. Dallas Cowboys | 101,539 |
| 3. Atlanta Falcons | 100.134 |

NOST TOTAL GAMES STARTED BY A TEAM'S OWN 1ST-5TH ROUND PICKS SINCE 20

| Team | Games Started |
|-------------------------|---------------|
| 1. Tampa Bay Buccaneers | 1,486 |
| 2. Dallas Cowboys | 1,457 |
| 3. Atlanta Falcons | 1,404 |



Key Draft Picks (Year, Round)

Mike Evans (2014, 1)

Donovan Smith (2015, 2)

Ali Marpet (2015, 2)

Chris Godwin (2017, 3)

Vita Vea (2018, 1)

Ronald Jones II (2018, 2)

Carlton Davis III (2018, 2)

Alex Cappa (2018, 3)

Jordan Whitehead (2018, 4)

Devin White (2019, 1)

Sean Murphy-Bunting (2019, 2) Jamel Dean (2019, 3)

Mike Edwards (2019, 3) Anthony Nelson (2019, 4) Scotty Miller (2019, 6)

Tristan Wirfs (2020, 1)

Antoine Winfield Jr. (2020, 2)

Joe Tryon-Shoyinka (2021, 1)

Robert Hainsey (2021, 3) Logan Hall (2022, 2)

Luke Goedeke (2022, 2)

Rachaad White (2022, 3)

Cade Otton (2022, 4)

Jake Camarda (2022, 4)

Key Acquistions (Year)

Ryan Jensen (2018)

Jason Pierre-Paul (2018) **Shaquil Barrett (2019)**

Ndamukong Suh (2019)

RED – ON 2023 ROSTER

Tom Brady (2020) Antonio Brown (2020) Rob Gronkowski (2020)

Ryan Succop (2020)

BOLD – PRO BOWL PLAYER

Draft Selection......Round 1, No. 19 Overall

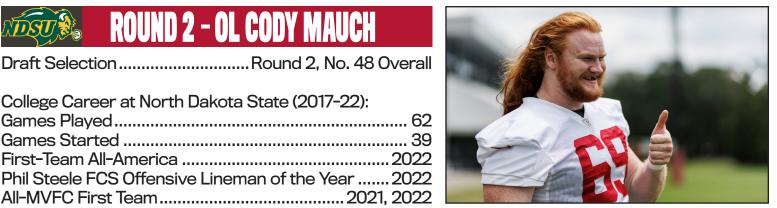
College Career at Pittsburgh (2019-22): Games Played.......37 ACC Defensive Player of the Year......2022



ROUND 2 - OL CODY MAUCH

Draft SelectionRound 2, No. 48 Overall

College Career at North Dakota State (2017-22): Phil Steele FCS Offensive Lineman of the Year 2022



Draft Selection.....Round 3, No. 82 Overall

College Career at Louisville (2020-22): Total Tackles.......94 Sacks.......10.5 Previous School Georgia Military College (2018-19)



Draft Selection Round 5, No. 153 Overall

| College Career at Pittsburgh (2019-22): | |
|---|------|
| Games Played | 42 |
| Total Tackles | 233 |
| Tackles for Loss | 36 |
| Sacks | 15 |
| First-Team All-ACC | 2022 |



Draft Selection...... Round 5, No. 171 Overall

College Career at Purdue (2018-22)

| College Career at rail and (2010 22). | |
|---------------------------------------|-------|
| Games Played | 45 |
| Receptions | 126 |
| Receiving Yards | 1,275 |
| Receiving Touchdowns | 21 |
| All-Big Ten Second Team | 2022 |
| | |



Draft Selection......Round 6, No. 181 Overall

College Career at Kansas State (2022), North Dakota Ctota (2017 22) 0 \/irainia (2021).

| State (2017-22) & Virginia (2021): | |
|------------------------------------|----|
| Games Played | 68 |
| Passes Defensed | 21 |
| Interceptions | 2 |
| All-MVFC Second Team | |
| | |



Draft Selection Round 6, No. 191 Overall

College Career at Nebraska (2022):

| 71 |
|-----|
|)43 |
| 9 |
|)22 |
| SU |
| |



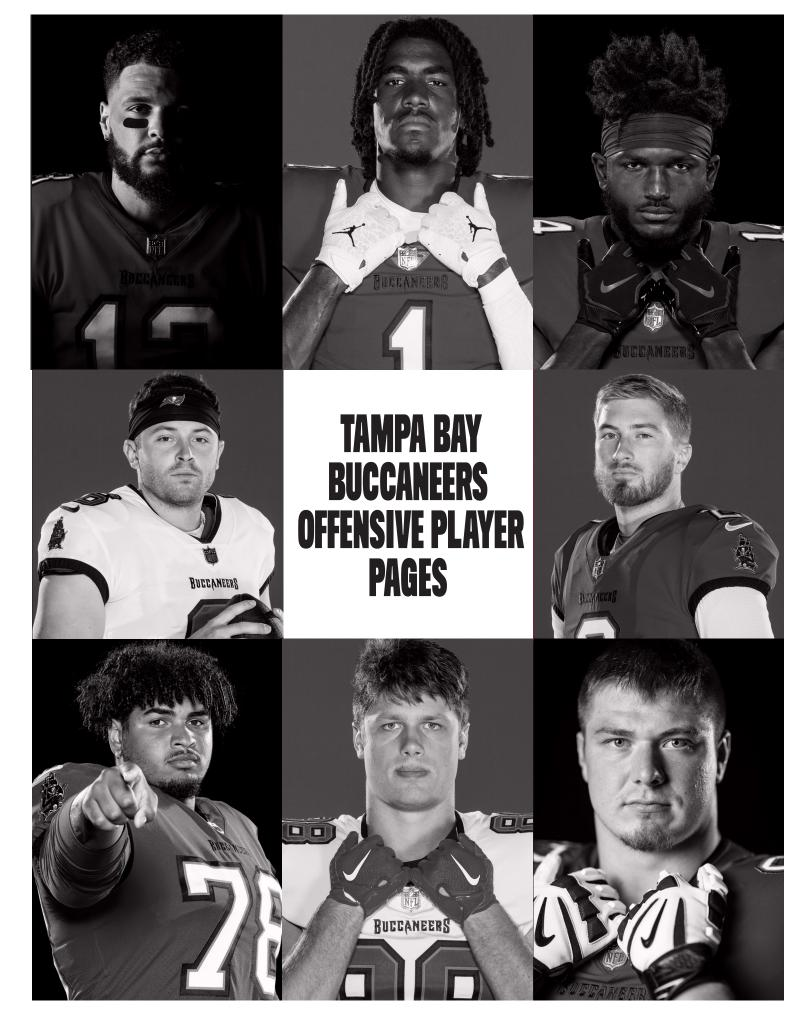
<u>round 6 - Olb Jose Ramirez</u>

Draft Selection...... Round 6, No. 196 Overall

College Career at Fastern Michigan (2019-22)

| College Calleer at Laster IT Michigan (2019-22). | |
|--|------|
| Games Played | 36 |
| Sacks (2nd in Program History) | 20.5 |
| Tackles for Loss (5th in Program History) | 34 |
| First-Team All-MAC | 2022 |
| MAC Defensive MVP | 2022 |







MIKE EVANS



THE ONLY RECEIVER IN
NFL HISTORY WITH 1,000+
RECEIVING YARDS IN EACH
OF HIS FIRST NINE SEASONS,
SURPASSING HALL OF FAMER
RANDY MOSS (6 SEASONS)

MIKE EVANS | RANDY MOSS



CAREER REC. TD LEADERS - ACTIVE

| Pla | ayer (Current Team) | TD |
|-----|-----------------------|----|
| 1. | Davante Adams (LV) | 91 |
| 2. | Mike Evans (TB) | 88 |
| 3. | Jimmy Graham (NO) | 86 |
| 4. | DeAndre Hopkins (TEN) | 75 |
| 5. | Travis Kelce (KC) | 74 |

CAREER REC. YARDS LEADERS - ACTIVE

| Player (Current Team) Yard | | |
|----------------------------|-----------------------|--------|
| 1. | Julio Jones (PHI) | 13,645 |
| 2. | DeAndre Hopkins (TEN) | 11,948 |
| 3. | Mike Evans (TB) | 11,205 |
| 4. | Travis Kelce (KC) | 10,985 |
| 5. | Davante Adams (LV) | 10.378 |

CAREER YARDS/RECEPTION

(Active Players - min. 300 receptions)

| Player (Current Team) | | Y/R |
|-----------------------|------------------------|------|
| 1. | A.J. Brown (PHI) | 16.2 |
| 2. | Mike Williams (LAC) | 15.6 |
| 3. | Mike Evans (TB) | 15.3 |
| 4. | Julio Jones (PHI) | 15.1 |
| 5. | Justin Jefferson (MIN) | 15.0 |

RECEIVING TD - FIRST 10 SEASONS

| Player (Seasons) | Rec. TD |
|---------------------------------------|--|
| 1. Jerry Rice (SF, 1985-94) | 131 |
| 2. Randy Moss (MIN/OAK/NE, 1998-2007) | 124 |
| 3. Marvin Harrison (IND, 1996-2005) | 110 |
| 4. Terrell Owens (SF/PHI, 1996-2005) | 101 |
| 5. Davante Adams (GB/LV, 2014-23) | 91 |
| 6. Mike Evans (TB, 2014-23) | 88 |
| 7. Larry Fitzgerald (ARI, 2004-13) | 87 |
| 8t. Antonio Gates (SD, 2003-12) | 83 |
| 8t. Calvin Johnson (DET, 2007-15)* | 83 |
| 10. Mark Clayton (MIA, 1983-92) | 81 |
| *Played less than 10 career seasons | |
| | Jerry Rice (SF, 1985-94) Randy Moss (MIN/OAK/NE, 1998-2007) Marvin Harrison (IND, 1996-2005) Terrell Owens (SF/PHI, 1996-2005) Davante Adams (GB/LV, 2014-23) Mike Evans (TB, 2014-23) Larry Fitzgerald (ARI, 2004-13) Antonio Gates (SD, 2003-12) Calvin Johnson (DET, 2007-15)* Mark Clayton (MIA, 1983-92) |

RECEIVING YDS - FIRST 10 SEASONS

| Player (Seasons) | Yards |
|--|--------|
| 1. Jerry Rice (SF, 1985-94) | 13,275 |
| 2. Julio Jones (ATL, 2011-20) | 12,896 |
| 3. Torry Holt (STL, 1999-2007) | 12,660 |
| 4. Marvin Harrison (IND, 1996-2005) | 12,331 |
| 5. Randy Moss (MIN/OAK/NE, 1998-2007) | 12,193 |
| 6. Calvin Johnson (DET, 2007-15)* | 11,619 |
| 7. Larry Fitzgerald (ARI, 2004-13) | 11,367 |
| 8. DeAndre Hopkins (HOU/ARI, 2013-22) | 11,298 |
| 9. Brandon Marshall (DEN/MIA/CHI/NYJ, 2006-15) | 11,273 |
| 10. Antonio Brown (PIT/NE, 2010-19) | 11,263 |
| 11. Andre Johnson (HOU, 2003-12) | 11,254 |
| 12. Mike Fyans (TR. 2014-23) | 11.205 |

^{*}Played less than 10 career seasons

150-YARD RECEIVING GAMES - ACTIVE

| Player (Team) | | Games |
|---------------|-------------------|-------|
| 1. | Julio Jones (PHI) | 16 |
| 2. | Tyreek Hill (MIA) | 15 |
| 2 | Mike Evens (TD) | 10 |

100-YARD RECEIVING GAMES - ACTIVE

| Player (Team) | Games |
|--------------------------|-------|
| 1. Julio Jones (PHI) | 59 |
| 2. DeAndre Hopkins (TEN) | 41 |
| 3. Davante Adams (LV) | 40 |
| 4t. Travis Kelce (KC) | 37 |
| 4t. Keenan Allen (LAC) | 37 |
| 6. Stefon Diggs (BUF) | 36 |
| 7 Mike Evens (TD) | 25 |

MULTI-RECEIVING TD GAMES - ACTIVE

| Pla | ayer (Team) | | Games |
|-----|---|---|-------|
| 1. | Davante Adams (LV) | | 22 |
| 2. | Mike Evans (TB) | | 18 |
| 3. | Jimmy Graham (NO) | | 17 |
| 4. | Tyreek Hill (MIA) | | 14 |
| 5t. | DeAndre Hopkins (TEN)/Julio Jones (PHI) |) | 13 |

CLICK FOR INFORMATION ON THE EVANS FAMILY FOUNDATION





MIKE EVANS



BE LIKE MIKE

MOST CONSECUTIVE 1,000-YARD SEASONS TO BEGIN CAREER

BUCCANEERS FRANCHISE RECEPTIONS LEADER

BUCCANEERS FRANCHISE RECEIVING YARDS LEADER

BUCCANEERS FRANCHISE RECEIVING TOUCHDOWNS LEADER



2019, 2020, 2021 TAMPA BAY BUCCANEERS WALTER PAYTON MAN OF THE YEAR



YOUNGEST TO 7.000 RECEIVING YARDS

| Player | | Age at 7,000 Career Yards | |
|--------|------------------|---------------------------|--|
| 1. | Mike Evans | 26 Years, 81 Days | |
| 2. | Larry Fitzgerald | 26 Years, 111 Days | |
| 3. | DeAndre Hopkins | 26 Years, 186 Days | |
| 4. | Randy Moss | 26 Years, 220 Days | |

MOST RECEIVING YARDS - TEAM HISTORY

| Player (Seasons) | | Yards |
|------------------|-----------------------------|--------|
| 1. | Mike Evans (2014-Present) | 11,205 |
| 2. | Chris Godwin (2017-Present) | 6,227 |
| 3. | Mark Carrier (1987-92) | 5,018 |
| 4. | Kevin House (1980-86) | 4,928 |
| 5. | Vincent Jackson (2012-16) | 4,326 |

MOST RECEIVING TD - TEAM HISTORY

| Player (Seasons) | TD |
|---------------------------------|----|
| 1. Mike Evans (2014-Present) | 88 |
| 2. Jimmie Giles (1978-86) | 34 |
| 3t. Cameron Brate (2014-22) | 33 |
| 3t. Chris Godwin (2017-Present) | 33 |
| 5. Kevin House (1980-86) | 31 |

MOST RECEPTIONS - TEAM HISTORY

| Player (Seasons) | | Receptions |
|------------------|-----------------------------|------------|
| 1. | Mike Evans (2014-Present) | 731 |
| 2. | Chris Godwin (2017-Present) | 496 |
| 3. | James Wilder (1981-89) | 430 |
| 4. | Mark Carrier (1987-92) | 321 |
| 5. | Warrick Dunn (1997-2008) | 306 |

MOST SINGLE-SEASON TOUCHDOWNS

| | (Team History) | |
|------------------------------|----------------|--------------|
| Player (Season) | | Receiving TD |
| 1. Mike Evans (2021) | | 14 |
| 2. Mike Evans (2020) | | 13 |
| 3t. Mike Evans (2014) | | 12 |
| 3t. Mike Evans (2016) | | 12 |
| 5. Mike Williams (2010) | | 11 |

MOST SINGLE-SEASON RECEIVING YARDS

| Player (Season) (Team History) | | Rec. Yards |
|--------------------------------|------------------------|------------|
| 1. | Mike Evans (2018) | 1,524 |
| 2. | Mark Carrier (1989) | 1,422 |
| 3. | Vincent Jackson (2012) | 1,384 |
| 4. | Chris Godwin (2019) | 1,333 |
| 5. | Mike Evans (2016) | 1,321 |

MOST SINGLE-SEASON RECEPTIONS

| | (Team History) | |
|-----|-------------------------|------------|
| Pla | ayer (Season) | Receptions |
| 1. | Keyshawn Johnson (2001) | 106 |
| 2. | Chris Godwin (2022) | 104 |
| 3. | Chris Godwin (2021) | 98 |
| 4. | Mike Evans (2016) | 96 |
| 5t. | Chris Godwin (2019) | 86 |
| 5t. | Mike Evans (2018) | 86 |
| 5t. | Mark Carrier (1989) | 86 |



MIKE EVANS

BEST OF THE BUNCH

2014 NFL RECEIVING CLASS

CAREER RECEIVING YARDS

(2014 Wide Receiver Class)

| Player (Current Team) | | Receiving Yds |
|-----------------------|-------------------------|---------------|
| 1. | Mike Evans (TB) | 11,205 |
| 2. | Davante Adams (LV) | 10,378 |
| 3. | Brandin Cooks (DAL) | 8,996 |
| 4. | Jarvis Landry | 7,870 |
| 5. | Odell Beckham Jr. (BAL) | 7,741 |
| | | |

CAREER RECEIVING TOUCHDOWNS

(2014 Wide Receiver Class)

| Player (Current Team) | | Receiving TD |
|-----------------------|-------------------------|--------------|
| 1. | Davante Adams (LV) | 91 |
| 2. | Mike Evans (TB) | 88 |
| 3. | Odell Beckham Jr. (BAL) | 58 |
| 4. | Brandin Cooks (DAL) | 52 |
| 5. | Allen Robinson (PIT) | 43 |

100-YARD RECEIVING GAMES

(2014 Wide Receiver Class)

| Player (Current Team) | | Games |
|-----------------------|------------------------------------|-------|
| 1. | Davante Adams (LV) | 40 |
| 2. | Mike Evans (TB) | 35 |
| 3. | Odell Beckham Jr. (BAL) | 27 |
| 4. | Brandin Cooks (DAL) | 24 |
| 5. | Jarvis Landry/Allen Robinson (PIT) | 16 |



PLAYERS WITH 10,000+ RECEIVING YARDS AND 80+ TOUCHDOWNS THROUGH FIRST NINE SEASONS

| Player | Yards | Touchdowns | |
|-----------------|--------|------------|--|
| Mike Evans | 10,425 | 81 | |
| Marvin Harrison | 11,185 | 98 | |
| Calvin Johnson | 11,619 | 83 | |
| Randy Moss | 10,700 | 101 | |
| Jerry Rice | 11,776 | 118 | |

SINGLE-GAME HEROICS

MOST SINGLE-GAME RECEIVING YARDS

(Team History)

| Player (Opponent, Date) | | Rec. Yards |
|-------------------------|------------------------------------|------------|
| 1. | Vincent Jackson (vs. NO, 10/21/12) | 216 |
| 2. | Mark Carrier (at NO, 12/6/87) | 212 |
| 3. | Mike Evans (at WAS, 11/16/14) | 209 |
| 4. | Mike Evans (vs. CAR, 1/1/23) | 207 |
| 5. | Antonio Bryant (at CAR, 12/8/08) | 200 |

MOST SINGLE-GAME REC. TOUCHDOWNS

(Team History)

| Player (Opponent, Date) | Receiving TD |
|---|--------------|
| 1. Jimmie Giles (at MIA, 10/20/85) | 4 |
| 2t. Mike Evans (vs. CAR, 1/1/23) | 3 |
| 2t. Mike Evans (vs. CHI, 10/24/21) | 3 |
| 2t. Mike Evans (vs. NYG, 9/22/19) | 3 |
| 2t. Morris Owens (vs. MIA, 10/24/76) | 3 |
| 2t. Breshad Perriman (at DET, 12/15/19) | 3 |





CHRIS GODWIN



CATCH PERCENTAGE - (2019-23)

(Wide Receivers - Min. 300 Receptions)

| Player (Team) | | Catch % |
|---------------|---------------------|---------|
| 1. | Chris Godwin (TB) | 73.4% |
| 2. | Cooper Kupp (LAR) | 72.5% |
| 3. | Tyler Lockett (SEA) | 72.2% |
| 4. | Keenan Allen (LAC) | 70.1% |
| 5. | Adam Thielen (CAR) | 69.7% |
| | | |

YAC PER GAME LEADERS (2019-23)

(Wide Receivers Since 2019 - Min. 36 Games Played)

| Player (Team) | | YAC/Game |
|---------------|---------------------|----------|
| 1. | Deebo Samuel (SF) | 39.8 |
| 2. | Cooper Kupp (LAR) | 38.8 |
| 3. | Ja'Marr Chase (CIN) | 37.4 |
| 4. | Chris Godwin (TB) | 33.0 |
| 5. | Davante Adams (LV) | 32.6 |

YARDS AFTER CATCH/REC. - (2019-23)

(Wide Receivers Since 2019 - Min. 250 Receptions)

| Player (Team) | | YAC/R |
|---------------|---------------------|-------|
| 1. | Deebo Samuel (SF) | 9.39 |
| 2. | A.J. Brown (PHI) | 5.86 |
| 3. | Cooper Kupp (LAR) | 5.69 |
| 4. | Chris Godwin (TB) | 5.32 |
| 5. | Hunter Renfrow (LV) | 5.08 |

CAREER RECEIVING YARDS

(2017 Wide Receiver Class)

| Player (Current Team) | Receiving Yds |
|-----------------------------|---------------|
| 1. Cooper Kupp (LAR) | 6,704 |
| 2. Chris Godwin (TB) | 6,227 |
| 3. JuJu Smith-Schuster (NE) | 4,937 |
| 4. Mike Williams (LAC) | 4,806 |
| 5. Corey Davis (NYJ) | 3,879 |
| | |

CONSECUTIVE GAMES OF 5+ RECEPTIONS

(Buccaneers Franchise History)

| Player (Dates) | | Streak |
|----------------|--------------------------------------|--------|
| 1. | Chris Godwin (10/2/22-9/17/23) | 16 |
| 2. | Keyshawn Johnson (12/18/00-12/16/01) | 15 |
| 3. | Keenan McCardell (10/26/03-12/20/03) | 9 |
| 4t. | Mike Evans (12/18/17-9/30/18) | 7 |
| 4t. | Joey Galloway (9/25/05-11/13/05) | 7 |

12TH IN THE NFL WITH RECEIVING YARDS/GAME SINCE 2019

RECEIVING YARDS/GAME - SINCE 2019

(Min. 36 Games Played)

| Pla | ayer (Team) | RY/G |
|-----|------------------------|------|
| 1. | Justin Jefferson (MIN) | 98.1 |
| 2. | Tyreek Hill (MIA) | 88.8 |
| 3. | Davante Adams (LV) | 88.3 |
| 4. | Ja'Marr Chase (CIN) | 85.5 |
| 5. | Cooper Kupp (LAR) | 83.6 |
| 6. | Stefon Diggs (BUF) | 82.9 |
| 7. | Travis Kelce (KC) | 79.2 |
| 8. | A.J. Brown (PHI) | 78.6 |
| 9. | Michael Thomas (NO) | 77.3 |
| 10. | Keenan Allen (LAC) | 77.2 |
| 11. | DeAndre Hopkins (TEN) | 75.2 |
| 12. | Chris Godwin (TB) | 74.8 |
| 13. | CeeDee Lamb (DAL) | 74.7 |
| 14. | Mike Evans (TB) | 72.9 |



CHRIS GODWIN WAS THE 11TH RECEIVER
TAKEN IN THE 2017 NFL DRAFT.
HERE'S HOW HE STACKS UP TO HIS CLASS...

CAREER RECEIVING TOUCHDOWNS

(2017 Wide Receiver Class)

| | (2017 Wide Neceiver Class) | |
|----|----------------------------|--------------|
| Pl | ayer (Current Team) | Receiving TD |
| 1. | Cooper Kupp (LAR) | 47 |
| 2. | Chris Godwin (TB) | 33 |
| 3. | Mike Williams (LAC) | 31 |
| 4. | JuJu Smith-Schuster (NE) | 30 |
| 5. | Kenny Golladay | 22 |

CLICK FOR INFORMATION ON THE TEAM GODWIN FOUNDATION





CHRIS GODWIN



MOST 100-YARD GAMES - TEAM HISTORY

| Player (Seasons) | Games |
|--------------------------------|-------|
| 1. Mike Evans (2014-Present) | 35 |
| 2. Chris Godwin (2017-Present) | 19 |
| 3. Mark Carrier (1987-92) | 15 |
| 4. Kevin House (1980-86) | 14 |
| 5. Vincent Jackson (2012-16) | 13 |

MOST RECEIVING TD - TEAM HISTORY

| Player (Seasons) | TD |
|---------------------------------|----|
| 1. Mike Evans (2014-Present) | 88 |
| 2. Jimmie Giles (1978-86) | 34 |
| 3t. Cameron Brate (2014-2022) | 33 |
| 3t. Chris Godwin (2017-Present) | 33 |
| 5. Kevin House (1980-86) | 31 |

MOST RECEIVING YARDS - TEAM HISTORY

| Player (Seas | sons) | Yards |
|-------------------------------|---------------------|--------|
| Mike Evan | s (2014-Present) | 11,205 |
| 2. Chris Go | dwin (2017-Present) | 6,227 |
| 3. Mark Carr | ier (1987-92) | 5,018 |
| 4. Kevin Hous | se (1980-86) | 4,928 |
| Vincent Ja | ckson (2012-16) | 4,326 |

MOST RECEPTIONS - TEAM HISTORY

| Player (Seasons) | | Receptions |
|------------------|--------------------------------|------------|
| 1. | Mike Evans (2014-Present) | 731 |
| 2. | Chris Godwin (2017-Present) | 496 |
| 3. | James Wilder (1981-89) | 430 |
| 4. | Mark Carrier (1987-92) | 321 |
| 5. | Warrick Dunn (1997-2001, 2008) | 306 |

RECEPTIONS/GAME - 2022 SEASON

| Player (Team) | R/G |
|---------------------------|-----|
| 1. Cooper Kupp (LAR) | 8.3 |
| 2. Justin Jefferson (MIN) | 7.5 |
| 3. Ja'Marr Chase (CIN) | 7.3 |
| 4. DeAndre Hopkins (ARI) | 7.1 |
| 5. Tyreek Hill (MIA) | 7.0 |
| 6. Chris Godwin (TB) | 6.9 |
| 7. Stefon Diggs (BUF) | 6.8 |

RECEPTIONS/GAME - 2021 SEASON

| Player (Team) | | R/G |
|-----------------------|--------------------|-----|
| 1. Coc | per Kupp (LAR) | 8.5 |
| Dav | ante Adams (GB) | 7.7 |
| 3. Chi | ris Godwin (TB) | 7.0 |
| 4. Dio | ntae Johnson (PIT) | 6.7 |
| 5. Kee | nan Allen (LAC) | 6.6 |

RECEIVING YARDS/GAME - 2021 SEASON

| Pla | ayer (Team) | Yds/G |
|-----|------------------------|-------|
| 1. | Cooper Kupp (LAR) | 114.5 |
| 2. | Davante Adams (GB) | 97.1 |
| 3. | Justin Jefferson (MIN) | 95.1 |
| 4. | Deebo Samuel (SF) | 87.8 |
| 5. | Ja'Marr Chase (CIN) | 85.6 |
| 6. | Mark Andrews (BAL) | 80.1 |
| 7. | Chris Godwin (TB) | 78.8 |
| 8. | Tee Higgins (CIN) | 77.9 |
| 9. | Tyler Lockett (SEA) | 73.4 |
| 10. | Tyreek Hill (KC) | 72.9 |



BREAKOUT SEASON - 2019

MOST SINGLE-SEASON RECEIVING YARDS

| Pla | (leam History) | Rec. Yards |
|-----|------------------------|------------|
| 1. | Mike Evans (2018) | 1,524 |
| 2. | Mark Carrier (1989) | 1,422 |
| 3. | Vincent Jackson (2012) | 1,384 |
| 4. | Chris Godwin (2019) | 1,333 |
| 5. | Mike Evans (2016) | 1,321 |

MOST SINGLE-SEASON RECEPTIONS

(Team History)

| (Team History) | |
|--|------------|
| Player (Season) | Receptions |
| 1. Keyshawn Johnson (2001) | 106 |
| 2t. Chris Godwin (2022) | 104 |
| 2t. Chris Godwin (2021) | 98 |
| 4. Mike Evans (2016) | 96 |
| 5t. Chris Godwin (2019) | 86 |
| 5t. Mike Evans (2018)/ Mark Carrier (1989) | 86 |

RECEIVING YARDS - 2019 LEADERS

| Player (Team) | | Rec. Yards |
|---------------|----------------------|------------|
| 1. | Michael Thomas (NO) | 1,725 |
| 2. | Julio Jones (ATL) | 1,394 |
| 3. | Chris Godwin (TB) | 1,333 |
| 4. | Travis Kelce (KC) | 1,229 |
| 5. | DeVante Parker (MIA) | 1,202 |





TOUCHDOWN-TO-INT RATIO

(2023 Season - Among Qualified Passers)

| | (,,,,,,, _ | |
|-----|----------------------|--------|
| Pla | ayer (Team) | TD/INT |
| 1. | Russell Wilson (DEN) | 4.8 |
| 2. | Justin Herbert (LAC) | 3.8 |
| 3. | Kirk Cousins (MIN) | 3.6 |
| 4. | Brock Purdy (SF) | 3.6 |
| 5. | C.J. Stroud (HOU) | 3.4 |
| 6. | Dak Prescott (DAL) | 3.2 |
| 7. | Tua Tagovailoa (MIA) | 2.6 |
| 8t. | Baker Mayfield (TB) | 2.5 |
| 8t. | Joe Burrow (CIN) | 2.5 |
| 8t. | Derek Carr (NO) | 2.5 |



FOURTH QUARTER PASSING YARDS

(2023 Season - Among Qualified Passers)

| Player (Team) | Yards |
|------------------------|-------|
| 1. Sam Howell (WAS) | 893 |
| 2. C.J. Stroud (HOU) | 792 |
| 3. Baker Mayfield (TB) | 766 |
| 4. Joshua Dobbs (MIN) | 722 |
| 5. Jordan Love (GB) | 713 |

NO. 1 SINCE 2018

FOR COMPLETION PERCENTAGE IN TIGHT WINDOWNS (37.6%), PER TRUMEDIA

COMPLETION % IN TIGHT WINDOWS

(Since 2018, Min. 2,000 Pass Attempts, <1 Yard of Separation)

| Player (leam <i>)</i> | | Comp /o |
|------------------------|----------------------|---------------|
| 1. | Baker Mayfield (TB) | 37.6 % |
| 2. | Ryan Tannehill (TEN) | 37.5% |
| 3. | Justin Herbert (LAC) | 36.9% |
| 4. | Dak Prescott (DAL) | 36.1% |
| 5. | Kirk Cousins (MIN) | 35.7% |

COMPLETIONS IN TIGHT WINDOWS

(Since 2018, <1 Yard of Separation)

| Player (Team) | | Comp. |
|---------------|---------------------|-------|
| 1. | Dak Prescott (DAL) | 167 |
| 2. | Kirk Cousins (MIN) | 159 |
| 3. | Tom Brady | 155 |
| 4. | Baker Mayfield (TB) | 153 |
| 5. | Matt Ryan | 148 |

2023 PASSER RATING WHEN PRESSURED

(2023 Season - Among Qualified Passers)

| Player (Team) | | Rtg. |
|---------------|-----------------------|------|
| 1. | Russell Wilson (DEN) | 90.7 |
| 2. | C.J. Stroud (HOU) | 87.8 |
| 3. | Jalen Hurts (PHI) | 87.6 |
| 4. | Baker Mayfield (TB) | 87.4 |
| 5. | Gardner Minshew (IND) | 87.1 |

PASSING TDs WHEN PRESSURED

(2023 Season - Among Qualified Passers)

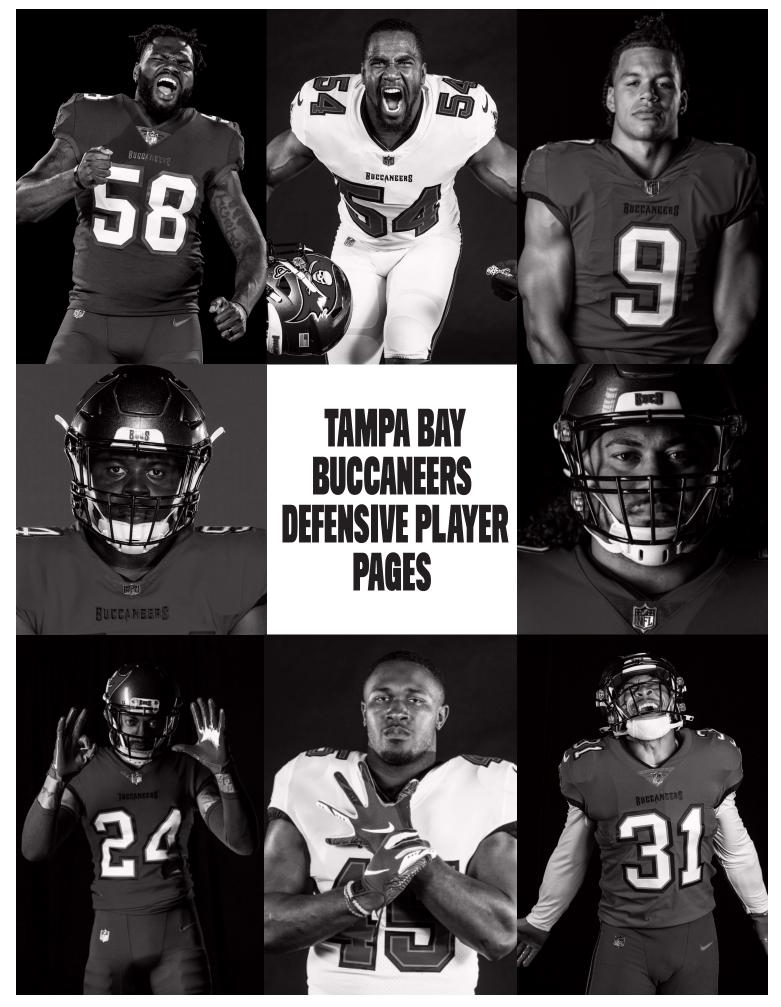
| Player (Team) | Pass TD |
|---------------------------|---------|
| 1t. Josh Allen (BUF) | 6 |
| 1t. Jalen Hurts (PHI) | 6 |
| 3t. Baker Mayfield (TB) | 5 |
| 3t. Justin Herbert (LAC) | 5 |
| 5. Five Quarterbacks Tied | 4 |

PASSING YARDS WHEN PRESSURED

(2023 Season - Among Qualified Passers)

| | (2020 Codoon 7 mong Quamou 1 docord) | |
|----|--------------------------------------|-------|
| PI | ayer (Team) | Yards |
| 1. | Sam Howell (WAS) | 1,001 |
| 2. | Baker Mayfield (TB) | 745 |
| 3. | C.J. Stroud (HOU) | 686 |
| 4. | Jalen Hurts (PHI) | 595 |
| 5. | Kirk Cousins (MIN) | 592 |

PLAYERS WITH 3,500+ PASSING YARDS 20+ PASSING TOUCHDOWNS IN EACH OF THEIR FIRST THREE SEASONS (J. HERBERT, A. LUCK, P. MANNING, K. MURRAY)





SHAQUIL BARRETT



SACK LEADERS - SINCE 2019 Player (Team) Sacks T.J. Watt (PIT) 69.0 Myles Garrett (CLE) 67.0 Trey Hendrickson (CIN) 49.5 4t. Aaron Donald (LAR) 49.0 4t. Haason Reddick (PHI) 49.0 6t. Nick Bosa (SF) 48.5 6t. Chris Jones (KC) 48.5 8. Maxx Crosby (LV) 48.0 9. Matt Judon (NE) 47.5 10. Cameron Jordan (NO) 46.0 11. Shaquil Barrett (TB) 44.5

| STRIP SACKS - SINCE 2019 | |
|--------------------------|----|
| Player (Team) | SS |
| 1. Shaquil Barrett (TB) | 14 |
| 2t. Myles Garrett (CLE) | 13 |
| 2t. Haason Reddick (PHI) | 13 |
| 4t. Chandler Jones | 12 |
| 4t. T.J. Watt (PIT) | 12 |

43.0

12. Danielle Hunter (MIN)

PRESSURES PER GAME - SINCE 2019

| (Minimum 50 Games Played) | | |
|---------------------------|------------------------|----------|
| Pla | ayer (Team) | Press./G |
| 1. | Myles Garrett (CLE) | 4.33 |
| 2. | Nick Bosa (SF) | 4.26 |
| 3. | Aaron Donald (LAR) | 4.00 |
| 4. | Trey Hendrickson (CIN) | 3.84 |
| 5. | T.J. Watt (PIT) | 3.70 |
| 6. | Shaquil Barrett (TB) | 3.66 |
| 7. | Za'Darius Smith (CLE) | 3.63 |
| 8. | Josh Allen (JAC) | 3.54 |
| 9. | Danielle Hunter (MIN) | 3.45 |
| 10. | Maxx Crosby (LV) | 3.40 |

| 40+ SACKS AND 10+ FF SINCE 2019 | | |
|---------------------------------|-------|----|
| Player (Team) | Sacks | FF |
| Shaquil Barrett (TB) | 44.5 | 14 |
| Aaron Donald (LAR) | 49.0 | 11 |
| Myles Garrett (CLE) | 67.0 | 13 |
| Trey Hendrickson (CIN) | 49.5 | 10 |
| Khalil Mack (LAC) | 42.5 | 14 |
| Haason Reddick (PHI) | 49.0 | 14 |
| T.J. Watt (PIT) | 69.0 | 18 |

NO. 9 SINCE 2019 IN SACKS PER GAME

SACKS PER GAME - SINCE 2019

(Minimum 50 Games Played)

| Player (Team) | Sacks/G |
|--|---------|
| 1. T.J. Watt (PIT) | 1.05 |
| Myles Garrett (CLE) | 1.00 |
| 3. Danielle Hunter (MIN) | 0.84 |
| 4. Nick Bosa (SF) | 0.80 |
| Trey Hendrickson (CIN) | 0.72 |
| 6. Chris Jones (KC) | 0.71 |
| 7. Aaron Donald (LAR) | 0.70 |
| 8. Matt Judon (NE) | 0.70 |
| 9. Shaquil Barrett (TB) | 0.70 |
| 10. Chandler Jones | 0.69 |
| | |



MOST SINGLE-SEASON SACKS

(Team History)

| Player (Season) | | Sacks |
|-----------------|------------------------|-------|
| 1. | Shaquil Barrett (2019) | 19.5 |
| 2. | Warren Sapp (2000) | 16.5 |
| 3. | Simeon Rice (2002) | 15.5 |
| 4. | Simeon Rice (2003) | 15.0 |
| 5. | Simeon Rice (2005) | 14.0 |

SINGLE-SEASON SACKS - UNDRAFTED

(NFL History)

| Player (Team, Season) | | Sacks | |
|-----------------------|------------------------------|-------|--|
| 1. | Shaquil Barrett (TB, 2019) | 19.5 | |
| 2t. | Greg Brown (PHI, 1984) | 16.0 | |
| 2t. | James Harrison (PIT, 2008) | 16.0 | |
| 4. | John Randle (MIN, 1997) | 15.5 | |
| 5t. | Adewale Ogunleye (MIA, 2003) | 15.0 | |
| 5t. | Cameron Wake (MIA, 2012) | 15.0 | |

TAMPA BAY ALL-TIME SACK LEADERS

| Player (Seasons) | | Sacks |
|------------------|--------------------------------|-------|
| 1. | LeeRoy Selmon (1976-84) | 78.5 |
| 2. | Warren Sapp (1995-2003) | 77.0 |
| 3. | Simeon Rice (2001-06) | 69.5 |
| 4. | Gerald McCoy (2010-18) | 54.5 |
| 5. | Shaquil Barrett (2019-Present) | 44.5 |



LAVONTE DAVID

MAY I HAVE YOUR ATTENTION, **PLEASE**?



NFL ACTIVE TACKLE LEADERS

| Player (Current Team) | Tackles |
|-------------------------|---------|
| 1. Bobby Wagner (SEA) | 1,622 |
| 2. Lavonte David (TB) | 1,434 |
| 3. Demario Davis (NO) | 1,193 |
| 4. C.J. Mosley (NYJ) | 1,010 |
| 5. Harrison Smith (MIN) | 1,008 |

NFL ACTIVE SOLO TACKLE LEADERS

| Player (Current Team) | | Solo Tackles |
|-----------------------|----------------------|--------------|
| 1. | Lavonte David (TB) | 1,005 |
| 2. | Bobby Wagner (SEA) | 954 |
| 3. | Demario Davis (NO) | 777 |
| 4. | Harrison Smith (MIN) | 746 |
| 5. | Kareem Jackson (DEN) | 733 |

NFL ACTIVE TACKLE FOR LOSS LEADERS

| Pla | ayer (Current Team) | TFL |
|-----|-----------------------|-----|
| 1. | Aaron Donald (LAR) | 172 |
| 2. | Calais Campbell (ATL) | 168 |
| 3. | Von Miller (BUF) | 164 |
| 4. | Lavonte David (TB) | 157 |
| 5. | Cameron Jordan (NO) | 152 |

NFL ACTIVE INT LEADERS - LBs

| Player (Current Team) | INT |
|---|-----|
| 1t. Jordan Hicks (MIN) | 13 |
| 1t. Deion Jones (CAR) | 13 |
| 1t. Bobby Wagner (SEA) | 13 |
| 4t. Lavonte David (TB) | 12 |
| 4t. Shaquille Leonard (IND)/C.J. Mosley (NYJ) | 12 |

ACTIVE PASSES DEFENSED LEADERS - LBs

| Player (Current Team) | PD |
|--|----|
| 1. Bobby Wagner (SEA) | 68 |
| 2. Lavonte David (TB) | 62 |
| 3. Eric Kendricks (LAC) | 54 |
| 4. C.J. Mosley (NYJ) | 51 |
| 5t. Demario Davis (NO)/Deion Jones (CAR) | 50 |



PLAYERS IN NFL HISTORY WITH 1,300+ TACKLES, 25.0+ SACKS, AND 10+ INT THROUGH 11 CAREER SEASONS, JOINING LONDON FLETCHER, RAY LEWIS, BOBBY WAGNER AND JUNIOR SEAU (PER PFR)

LAVONTE DAVID | CAPTAIN

DAVID HAS BEEN NAMED A TEAM CAPTAIN FOR TAMPA BAY IN 10 CONSECUTIVE SEASONS AND IS THE LONGEST-TENURED PLAYER ON THE BUCCANEERS ROSTER.



ACTIVE FUMBLE RECOVERY LEADERS

| Player (Current Team) | | FR |
|-----------------------|-----------------------|----|
| 1. | Lavonte David (TB) | 18 |
| 2t. | Justin Houston (CAR) | 14 |
| 2t. | Fletcher Cox (PHI) | 14 |
| 4. | Calais Campbell (ATL) | 13 |
| 5 | Khalil Mack (LAC) | 12 |

ACTIVE FORCED FUMBLE LEADERS

| Player (Current Team) | | FI |
|-----------------------|--------------------|----|
| 1t. | Lavonte David (TB) | 28 |
| 1t. | Khalil Mack (LAC) | 28 |
| 3. | Von Miller (BUF) | 2 |
| 4. | T.J. Watt (PIT) | 25 |
| 5. | Aaron Donald (LAR) | 24 |



LAVONTE DAVID







HALL OF FAME CALIBER

NOTABLE LINEBACKERS - FIRST 11 SEASONS

| Player (Seasons) | Tackles | Sacks | INT | FF | FR |
|---|---------|-------|-----------|-----------|----|
| Zach Thomas [^] (1996-2006) | 1,588 | 18.5 | 17 | 16 | 7 |
| Ray Lewis^* (1996-2006) | 1,395 | 28.0 | 23 | 8 | 12 |
| Bobby Wagner (2012-22) | 1,517 | 29.5 | 13 | 6 | 9 |
| Derrick Brooks [*] (1995-2004) | 1,410 | 13.5 | 21 | 20 | 4 |
| Lavonte David (2012-22) | 1,344 | 29.0 | 12 | 27 | 18 |
| Junior Seau^ (1990-2000) | 1,301 | 44.5 | 13 | 9 | 16 |
| Brian Urlacher^* (2000-09) | 1,191 | 41.5 | 18 | 9 | 12 |
| Lance Briggs (2003-12) | 1,147 | 15.0 | 15 | 15 | 7 |
| Luke Kuechly*- (2012-19) | 1,092 | 12.5 | 18 | 7 | 8 |
| Patrick Willis- (2007-14) | 950 | 20.5 | 8 | 16 | 5 |



- ^ Selected to Pro Football Hall of Fame
- * Won NFL Defensive Player of the Year in that span.
- Retired after eight seasons.

AN ALL-TIME BUCCANEER

BUCCANEERS ALL-TIME TACKLE LEADERS

| Pla | ayer (Seasons) | Tackles |
|-----|------------------------------|---------|
| 1. | Derrick Brooks (1995-2008) | 2,198 |
| 2. | Lavonte David (2012-Present) | 1,434 |
| 3. | Ronde Barber (1997-2012) | 1,428 |
| 4. | Hardy Nickerson (1993-99) | 1,028 |
| 5. | Shelton Quarles (1997-2006) | 985 |

TAMPA BAY ALL-TIME FUMBLE RECOVERIES

| Player (Seasons) | FR |
|---------------------------------|----|
| 1. Lavonte David (2012-Present) | 18 |
| 2. Ronde Barber (1997-2012) | 12 |
| 3t. John Cannon (1982-90) | 11 |
| 3t. Cecil Johnson (1977-85) | 11 |
| 5. Lee Roy Selmon (1976-84) | 10 |
| | |

176

CAREER GAMES ... THE 5TH-MOST GAMES PLAYED IN FRANCHISE HISTORY.

1 OF 4

PLAYERS IN BUCCANEERS HISTORY WITH 1,000+ CAREER TACKLES.

INTERCEPTIONS BY A LB - TEAM HISTORY

| Player (Seasons) | | INT |
|------------------|------------------------------|-----|
| 1. | Derrick Brooks (1995-2008) | 25 |
| 2. | Lavonte David (2012-Present) | 12 |
| 3. | Dave Lewis (1977-81) | 10 |
| 4t. | Cecil Johnson (1977-85) | 9 |
| 4t. | Richard Wood (1976-84) | 9 |

176

CAREER STARTS ... THE 4TH-MOST STARTS IN FRANCHISE HISTORY



DEVIN WHITE

NO. 1 IN THE NFL SINCE 2019 INSIDE LINEBACKER SACKS & QB HITS

INSIDE LB OB HITS - SINCE 2019

| Player (Team) | QB Hits |
|------------------------|---------|
| 1. Devin White (TB) | 60 |
| 2. Demario Davis (NO) | 46 |
| 3. Patrick Queen (BAL) | 32 |
| 4t. Bobby Wagner (SEA) | 31 |
| 4t. Foye Oluokun (JAC) | 31 |

INSIDE LB SACKS - SINCE 2019

| Pla | ayer (Team) | <u>Sacks</u> | |
|-----|---------------------|--------------|--|
| 1. | Devin White (TB) | 22.5 | |
| 2. | Demario Davis (NO) | 21.5 | |
| 3. | Bobby Wagner (SEA) | 15.5 | |
| 4. | Roquan Smith (BAL) | 15.0 | |
| 5. | Patrick Queen (BAL) | 13.5 | |

TOTAL TACKLES - SINCE 2019

| Pla | Player (Team) | | | | | |
|-----|-------------------------|-----|--|--|--|--|
| 1. | Bobby Wagner (LAR) | 712 | | | | |
| 2. | Roquan Smith (BAL) | 689 | | | | |
| 3. | Foye Oluokon (JAC) | 656 | | | | |
| 4t. | Jordan Hicks (MIN) | 600 | | | | |
| 4t. | Fred Warner (SF) | 600 | | | | |
| 6. | Eric Kendricks (LAC) | 556 | | | | |
| 7t. | Lavonte David (TB) | 550 | | | | |
| 7t. | Devin White (TB) | 545 | | | | |
| 9. | De'Vondre Campbell (GB) | 521 | | | | |
| 10. | Demario Davis (NO) | 517 | | | | |

FUMBLE RECOVERIES - SINCE 2019

| Player (Team) | FR |
|-----------------------|----|
| 1. T.J. Watt (PIT) | 10 |
| 2t. Devin White (TB) | 9 |
| 2t. Vonn Bell (CAR) | 9 |
| 4. Chandler Jones | 8 |
| 5. Three Players Tied | 7 |





GET 45 LIVE 45

THE ONLY PLAYER WITH 100+ TACKLES AND 9.0+ SACKS IN A SEASON SINCE 2012. (2020).

1 OF 2 PLAYERS WITH 500+ TACKLES, 20.0+ SACKS AND 10+ TAKEAWAYS IN THEIR FIRST FIVE NFL SEASONS DATING BACK TO 2000 (BRIAN URLACHER).

WHITE'S 18 TACKLES VS.
WAS ON 11/14/21 WERE
THE SECOND-MOST BY A
PLAYER WITH MULTIPLE
SACKS IN A GAME DATING
BACK TO 1994.



11 O SACKS

THE MOST BY A SAFETY IN FRANCHISE HISTORY

DB SACK LEADERS - SINCE 2020

| Pla | Sacks | |
|-----|--|------|
| 1. | Antoine Winfield Jr. (TB) | 11.0 |
| 2. | Jamal Adams (SEA) | 9.5 |
| 3. | Donovan Wilson (DAL) | 8.5 |
| 4. | Brandon Jones (MIA) | 8.0 |
| 5. | Harrison Smith (MIN)/L'Tarius Sneed (KC) | 6.5 |

DB FF LEADERS - SINCE 2020

| Player (Team) | | | | |
|-------------------------------|----|--|--|--|
| 1. Marlon Humphrey (BAL) | 10 | | | |
| 2t. Antoine Winfield Jr. (TB) | 8 | | | |
| 2t. Josh Norman (BUF) | 8 | | | |
| 2t. Vonn Bell (CAR) | 8 | | | |
| 5. Terrance Mitchell (SF) | 7 | | | |

DB QB HIT LEADERS - SINCE 2020

| эц |
|-----------|
| 3П |
| 18 |
| 17 |
| 15 |
| 14 |
| 13 |
| |

TACKLE LEADERS - 2020 DB CLASS

| Player (Team) | Tackles |
|------------------------------|---------|
| 1. Kamren Curl (WAS) | 357 |
| 2. Antoine Winfield Jr. (TB) | 330 |
| 3. Jeremy Chinn (CAR) | 314 |
| 4. Kyle Dugger (NE) | 277 |
| 5. L'Jarius Sneed (KC) | 269 |

LOWEST OPP. RECEPTION % - SAFETIES

(Min. 250 Coverage Snaps, per PFF)

| Player (Team) | Opp. Rec. % |
|------------------------------|---------------|
| 1. Tashaun Gipson Sr. (SF) | 23.5% |
| 2. Rudy Ford (GB) | 47.4% |
| 3. Kerby Joseph (DET) | 51.6% |
| 4. Antoine Winfield Jr. (TB) | 52.4 % |
| 5. Justin Reid (KC) | 53.1% |

1 OF 4 DEFENSIVE BACKS WITH 5.0+ SACKS, 10+ TAKEAWAYS AND 300+ TACKLES SINCE THE START OF THE 2020 SEASON.

DB SACK LEADERS - 2022 SEASON

| Pla | ayer (Team) | Sacks |
|-----|---------------------------|-------|
| 1. | Donovan Wilson (DAL) | 5.0 |
| 2t. | Antoine Winfield Jr. (TB) | 4.0 |
| 2t. | Jaquan Brisker (CHI) | 4.0 |
| 2t. | Derwin James (LAC) | 4.0 |
| _ | Harius Speed (KC) | 2.5 |

DB TFL LEADERS - 2022 SEASON

| P | layer (Team) | TFL |
|-----|------------------------------|-----|
| 1. | Desmond King (HOU) | 10 |
| 2. | Rodney McLeod (CLE) | 8 |
| 31 | t. Antoine Winfield Jr. (TB) | 7 |
| Зt | . Adrian Amos (NYJ) | 7 |
| Зt | . Jayron Kearse (DAL) | 7 |
| :3t | Donovan Wilson (DAL) | 7 |



FORCED INCOMPLETIONS - SAFETIES

| | _ |
|-------------------------------|----|
| Player (Team) | FI |
| 1t. Reed Blankenship (PHI) | 8 |
| 1t. Camryn Bynum (MIN) | 8 |
| 3t. Antoine Winfield Jr. (TB) | 5 |
| 3t. Three Others Tied | 5 |

THE LONE DEFENSIVE BACK WITH 10+ SACKS, 5+ FORCED FUMBLES AND 5+ FUMBLE RECOVERIES THROUGH THEIR FIRST FOUR SEASONS (SINCE AT LEAST 2000)

WEEK 12 VS. INDIANAPOLIS

2023 TAMPA BAY BUCCANEERS UNOFFICIAL DEPTH CHART

OFFENSE

| WR | 13 Mike Evans | 10 Trey Palmer | 18 Rakim Jarrett |
|----|---------------|----------------|------------------|
| | | | |

WR 14 Chris Godwin 83 Deven Thompkins LT 78 Tristan Wirfs 77 Justin Skule LG 71 Matt Feiler 64 Aaron Stinnie

С 70 Robert Hainsey

RG 60 Nick Leverett 69 Cody Mauch RT 67 Luke Goedeke 73 Brandon Walton 88 Cade Otton 89 David Wells TE TE 41 Ko Kieft 87 Payne Durham

6 Baker Mayfield 11 John Wolford QB 2 Kyle Trask

RB 1 Rachaad White 22 Chase Edmonds 21 Ke'Shawn Vaughn 44 Sean Tucker

DEFENSE

DL 94 Calijah Kancey 91 Mike Greene 50 Vita Vea NT 96 Greg Gaines DL 90 Logan Hall 92 William Gholston

OLB 9 Joe Tryon-Shoyinka 0 Yaya Diaby 58 Markees Watts ILB 45 Devin White 52 K.J. Britt

ILB 54 Lavonte David 8 SirVocea Dennis

7 Shaquil Barrett 98 Anthony Nelson 49 Cam Gill OLB

СВ 35 Jamel Dean 27 Zyon McCollum

СВ 24 Carlton Davis III 30 Dee Delaney 32 Josh Hayes

KEEFT

31 Antoine Winfield Jr. s 26 Kaevon Merriweather S

23 Ryan Neal 29 Christian Izien

SPECIALISTS

Ρ 5 Jake Camarda 4 Chase McLaughlin PΚ KO

5 Jake Camarda Н 5 Jake Camarda LS 97 Zach Triner

PR 83 Deven Thompkins 10 Trey Palmer 83 Deven Thompkins 1 Rachaad White KR

Rookies Underlined

2023 TAMPA BAY BUCCANEERS PRONUNCIATION GUIDE

PLAYERS

Ko Kieft

Jake Camarda kuh-MARD-uh Cody Mauch m(OW)k luh-VAWN-tay mick-LOFF-lin Lavonte David Chase McLaughlin SirVocea Dennis sir-VAH-see-ay Kaevon Merriweather kay-vawn Derrek Pitts (PS) duh-REEK Yaya Diaby dee-AW-bee Silas **Dzansi** (PS) JAN-zee Justin Skule SCHOOL Matt Feiler FILE-er Tanner Taula (PS) t(OW)la William Gholston GOAL-ston Zach Triner TRINN-er Luke Goedeke GED-uh-kee Joe Tryon-Shoyinka try-on shoh-YEEN-kuh Christian Izien Ke'Shawn Vaughn iz-EE-en KEY-shawn **Rakim** Jarrett rah-KIMM VEET-uh VAY-uh Vita Vea Calijah Kancey John Wolford WOHL-ferd KAN-see

2023 TAMPA BAY BUCCANEERS NUMERICAL ROSTER

| | | <u> 20</u> | ZJ IAI | | ii bot | JOANLL | NO NOMERICAL NO | JOTEK | (|
|----------|-------------------------------------|------------|------------|------------|----------|-------------|--------------------------------------|-----------------------------------|------------------------------|
| No. | Name | Pos. | Ht. | Wt. | Age | NFL Exp. | College | Hometown | (as of 11/20/23) How Acq. |
| 0 | Yaya Diaby | OLB | 6-4 | 270 | 24 | R R | Louisville | Atlanta, GA | D3-'23 |
| 1 | Rachaad White | RB | 6-0 | 214 | 24 | 2 | Arizona State | Kansas City, MO | D3-'22 |
| 2 | Kyle Trask | QB | 6-5 | 236 | 25 | 3 | Florida | Manvel, TX | D2-'21 |
| 4 | Chase McLaughlin | K | 6-0 | 190 | 27 | 5 | Illinois | Cypress, TX | UFA (IND)-'23 |
| 5 | Jake Camarda | P | 6-1 | 193 | 24 | 2 | Georgia | Norcross, GA | D4b-'22 |
| 6 | Baker Mayfield | QB | 6-1 | 215 | 28 | 6 | Oklahoma | Austin, TX | UFA (LAR)-'23 |
| 7 | Shaquil Barrett | OLB | 6-2 | 250 | 31 | 10 | Colorado State | Baltimore, MD | UFA (DEN)-'19 |
| 8 | SirVocea Dennis | LB | 6-1 | 230 | 23 | R | Pittsburgh | Syracuse, NY | D5a-'23 |
| 9 | Joe Tryon-Shoyinka | OLB | 6-5 | 259 | 24 | 3 | Washington | Renton, WA | D1-'21 |
| 10 | Trey Palmer | WR | 6-1 | 190 | 22 | R | Nebraska | Kentwood, LA | D6b-'23 |
| 11 | John Wolford | QB | 6-1 | 218 | 28 | 4 | Wake Forest | Jacksonville, FL | UFA (LAR)-'23 |
| 13 | Mike Evans | WR | 6-5 | 231 | 30 | 10 | Texas A&M | Galveston, TX | D1-'14 |
| 14 | Chris Godwin | WR | 6-1 | 209 | 27 | 7 | Penn State | Middletown, DE | D3a-'17 |
| 18 | Rakim Jarrett | WR | 6-0 | 192 | 22 | R | Maryland | Palmer Park, MD | FA-'23 |
| 21 | Ke'Shawn Vaughn | RB | 5-10 | 214 | 26 | 4 | Vanderbilt | Nashville, TN | D3-'20 |
| 22 | Chase Edmonds | RB | 5-9 | 201 | 27 | 6 | Fordham | Harrisburg, PA | UFA (DEN)-'23 |
| 23 | Ryan Neal | S | 6-3 | 200 | 27 | 4 | Southern Illinois | Merrillville, IN | UFA (SEA)-'23 |
| 24 | Carlton Davis III | СВ | 6-1 | 206 | 26 | 6 | Aubum | Miami, FL | D2c-'18 |
| 26 | Kaevon Merriweather | S | 6-0 | 212 | 23 | R | Iowa | Belleville, MI | FA-'23 |
| 27 | Zyon McCollum | СВ | 6-2 | 199 | 24 | 2 | Sam Houston State | Galveston, TX | D5-'22 |
| 29 | Christian Izien | S | 5-10 | 200 | 23 | R | Rutgers | Far Rockaway, NY | FA-'23 |
| 30 | Dee Delaney | DB | 5-11 | 200 | 28 | 3 | Miami (FL) | Beaufort, SC | FA-'21 |
| 31 | Antoine Winfield Jr. | S | 5-9 | 203 | 25 | 4 | Minnesota | The Woodlands, TX | D2-'20 |
| 32 | Josh Hayes | DB | 6-0 | 190 | 24 | R | Kansas State | Lakeland, FL | D6a-'23 |
| 35 | Jamel Dean | CB | 6-1 | 206 | 27 | 5 | Aubum | Cocoa, FL | D3a-'19 |
| 41 | Ko Kieft | TE | 6-5 | 265 | 25 | 2 | Minnesota | Sioux Center, IA | D6-'22 |
| 44 | Sean Tucker | RB | 5-10 | 205 | 22 | R | Syracuse | Owings Mills, MD | FA-'23 |
| 45 | Devin White | LB | 6-0 | 237 | 25 | 5 | LSU | Springhill, LA | D1-'19 |
| 49 | Cam Gill | OLB | 6-3 | 240 | 25 | 4 | Wagner | Douglasville, GA | FA-'20 |
| 50 | Vita Vea | NT | 6-4 | 347 | 28 | 6 | Washington | Milpitas, CA | D1-'18 |
| 52 | K.J. Britt | LB | 6-0 | 235 | 24 | 3 | Aubum | Oxford, AL | D5-'21 |
| 54 | Lavonte David | LB | 6-1 | 233 | 33 | 12 | Nebraska | Miami, FL | D2-'12 |
| 58 | Markees Watts | OLB | 6-1 | 240 | 23 | R | Charlotte | Lancaster, SC | FA-'23 |
| 60 | Nick Leverett | OL | 6-4 | 310 | 26 | 3 | Rice | Salisbury, NC | FA-'20 |
| 64 | Aaron Stinnie | G | 6-3 | 312 | 29 | 6 | James Madison | Charlottesville, VA | W(TEN)-'19 |
| 67 | Luke Goedeke | Т | 6-5 | 312 | 25 | 2 | Central Michigan | Whitelaw, WI | D2b-'22 |
| 69 | Cody Mauch | G | 6-6 | 303 | 24 | R | North Dakota State | Hankinson, ND | D2-'23 |
| 70 | Robert Hainsey | С | 6-4 | 306 | 25 | 3 | Notre Dame | Pittsburgh, PA | D3-'21 |
| 71 | Matt Feiler | G | 6-6 | 330 | 31 | 7 | Bloomsburg | Strasburg, PA | FA-'23 |
| 73 | Brandon Walton | OL | 6-5 | 300 | 25 | 2 | Florida Atlantic | Largo, FL | W(PIT)-'21 |
| 77 | Justin Skule | Ţ | 6-6 | 315 | 26 | 4 | Vanderbilt | Clifton, VA | FA-'22 |
| 78 | Tristan Wirfs | Т | 6-5 | 320 | 24 | 4 | lowa | Mount Vernon, IA | D1-'20 |
| 83 | Deven Thompkins | WR | 5-8 | 155 | 23 | 2 | Utah State | Fort Myers, FL | FA-'22 |
| 87 | Payne Durham | TE | 6-5 | 255 | 23 | R | Purdue | Suwanee, GA | D5b-'23 |
| 88 89 | Cade Otton David Wells | TE TE | 6-5 6-6 | 247 260 | 24 28 | 3 | Washington San Diego State | Tumwater, WA Clovis, CA | D4a-'22 FA-'22 |
| 90 | Logan Hall | DL | 6-6 | 283 | 23 | 2 | Houston | Belton, TX | D2a-'22 |
| 91 | Mike Greene | DL | 6-3 | 293 | 24 | 1 | James Madison | Richmond, VA | FA-'22 |
| 92 | William Gholston | DL | 6-6 | 281 | 32 | 11 | Michigan State | Detroit, MI | D4b-'13 |
| 94 | Calijah Kancey | DL | 6-0 | 280 | 22 | R | Pittsburgh | Miami, FL | D1-'23 |
| 96 | Greg Gaines | DL | 6-1 | 312 | 27 | 5 | Washington | La Habra, CA | UFA (LAR)-'23 |
| 97 | Zach Triner | LS | 6-3 | 245 | 32 | 5 | Assumption | Marshfield, MA | FA-'19 |
| 98 | Anthony Nelson | OLB | 6-7 | 271 | 26 | 5 | Iowa | Urbandale, IA | D4-'19 |
| | | | | | | | | | |
| | | | | | | PRACTICE SQ | | | |
| No. | Name | Pos. | Ht. | Wt. | Age | NFL Exp. | College | Hometown | How Acq. |
| 15 | Richard LeCounte III | S | 5-11 | 196 | 24 | 2 | Georgia | Riceboro, GA | FA-'23 |
| 16 | Keenan Isaac | CB | 6-3 | 190 | 23 | R | Alabama State | Midfield, AL | FA-'23 |
| 19 | David Moore | WR | 6-0 | 219 | 28 | 5 4 | East Central | Gainesville, TX | FA-'23 |
| 25 28 | Patrick Laird Cephus Johnson III | RB WR | 6-1 6-5 | 205 220 | 28 23 | 4 R | California Southeastern Louisiana | San Luis Obispo, CA Mobile, AL | FA-'22 FA-'23 |
| 33 | Jose Ramirez | OLB | 6-2 | 252 | 23 24 | R | Eastem Michigan | Lake Alfred. FL | D6c-'23 |
| 34 | Jaquan Johnson | S | 5-10 | 191 | 28 | 5 | Miami (FL) | Miami, FL | FA-'23 |
| 36 | Don Gardner | СВ | 6-1 | 180 | 25 | 1 | South Dakota State | Chicago, IL | FA-'22 |
| 38 | Derrek Pitts Jr. | CB | 6-1 | 193 | 25 | Ŕ | North Carolina State | Dunbar, WV | FA-'23 |
| 51 | J.J. Russell | LB | 6-1 | 225 | 25 | 2 | Memphis | Grenada, MS | FA-'22 |
| 56 | Deadrin Senat | DT | 6-1 | 305 | 29 | 5 | USF | Immokalee, FL | FA-'22 |
| 72 | Luke Haggard | OL | 6-7 | 305 | 23 | R | Indiana | Petaluma, CA | FA-'23 |
| 74 | Logan Stenberg | OL | 6-6 | 315 | 26 | 4 | Kentucky | Madison, AL | FA'-23 |
| 79 | Patrick O'Connor | DL | 6-4 | 270 | 30 | 5 | Eastern Michigan | Chicago, IL | FA-'17 |
| 81 | Ryan Miller | WR | 6-2 | 221 | 23 | R | Furman | Jackson, TN | FA-'23 |
| 84 | Tanner Taula | TE | 6-6 | 255 | 24 | R | Illinois State | Blue Springs, MO | FA-'23 |
| | | | | | | | | . 5-7 | |
| | | | | | 1 | NJURED RESI | ERVE | | |
| No. | Name | Pos. | Ht. | Wt. | Age | NFL Exp. | College | Hometown | How Acq. |
| 3 | Russell Gage Jr. | WR | 6-0 | 184 | 27 | 6 | LSU | Baton Rouge, LA | UFA (ATL)-'22 |
| 66 | Ryan Jensen | С | 6-4 | 319 | 32 | 10 | Colorado State-Pueblo | Fort Morgan, CO | UFA (BAL)-'18 |
| | | | | | | | | | |

Assistant Coaches: Harold Goodwin (assistant head coach/run game coordinator); Keith Armstrong (special teams coordinator); Dave Canales (offensive coordinator); Larry Foote (inside linebackers/pass game coordinator); Kacy Rodgers (defensive line/run game coordinator); Tim Atkins (assistant secondary); Cory Bichey (assistant strength & conditioning); Mike Chiurco (defensive assistant); George Edwards (outside linebackers); Sarah Evans (senior manager of coaching operations); Joey Fitzgerald (defensive quality control); Joe Gilbert (offensive line); Brad Idzik (wide receivers); Maral Javadifar (director of rehabilitation/performance coach); Rashad Johnson (assistant secondary); Jeff Kastl (offensive quality control); Thaddeus Lewis (quarterbacks); Tom Moore (Senior Offensive Assistant); Skip Peete (running backs); Anthony Piroli (head strength & conditioning); Nick Rapone (safeties); David Raih (offensive analyst); Kevin Ross (cornerbacks); Jordan Somerville (assistant quarterbacks); Keith Tandy (defensive/special teams assistant); John Van Dam (tight ends); Chad Wade (assistant strength & conditioning); DeAndre Ward (assistant strength & conditionina)

| | N | _ | 120 | 10% | B | NEI - | 0.11 | | (as of 11/20/23 |
|---------|------------------------------------|-------------|------------|------------------|--------------------|-----------------------|--------------------------|------------------------|---------------------|
| lo. | Name Damett Channil | Pos. OLB | Ht. 6-2 | Wt. | Birthdate | NFL Exp. | College | Hometown Baltimore, MD | 2023 GP/GS 10/10 |
| 7 52 | Barrett, Shaquil Britt, K.J. | LB | 6-2 6-0 | 250 235 | 11/17/92 6/4/99 | 10 3 | Colorado State Auburn | Oxford, AL | 10/10 |
| 5 | Camarda, Jake | P | 6-1 | 193 | 4/20/99 | 2 | Georgia | Norcross, GA | 10/0 |
| 54 | David, Lavonte | LB | 6-1 | 233 | 1/23/90 | 12 | Nebraska | Miami, FL | 10/10 |
| 24 | Davis III, Carlton | CB | 6-1 | 206 | 12/31/96 | 6 | Auburn | Miami, FL | 7/7 |
| 35 | Davis III, Califori Dean, Jamel | CB | 6-1 | 206 | 10/15/96 | 5 | Auburn | Cocoa. FL | 9/9 |
| 30 | Delaney, Dee | DB | 5-11 | 200 | 2/20/95 | 3 | Miami | Beaufort, SC | 10/0 |
| 8 | Dennis, SirVocea | LB | 6-1 | 230 | 3/9/00 | R | Pittsburgh | Syracuse, NY | 7/0 |
| 0 | Diaby, Yaya | OLB | 6-4 | 270 | 5/30/99 | R | Louisville | Atlanta, GA | 10/0 |
| 87 | Durham, Payne | TE | 6-5 | 255 | 6/15/00 | R | Purdue | Suwanee, GA | 6/1 |
| 22 | Edmonds, Chase | RB | 5-9 | 201 | 4/13/96 | 6 | Fordham | Harrisburg, PA | 6/0 |
| 13 | Evans, Mike | WR | 6-5 | 231 | 8/21/93 | 10 | Texas A&M | Galveston, TX | 10/10 |
| 71 | Feiler, Matt | G | 6-6 | 330 | 7/7/92 | 7 | Bloomsburg | Strasburg, PA | 6/6 |
| 96 | Gaines, Greg | DL | 6-1 | 312 | 5/6/96 | 5 | Washington | La Habra, CA | 10/1 |
| 92 | Gholston, William | DL | 6-6 | 281 | 7/31/91 | 11 | Michigan State | Detroit, MI | 10/1 |
| 49 | Gill. Cam | OLB | 6-3 | 240 | 12/14/97 | 4 | Wagner | Douglasville, GA | 9/0 |
| 14 | Godwin, Chris | WR | 6-1 | 209 | 2/27/96 | 7 | Penn State | Middletown, DE | 10/10 |
| 37 | Goedeke, Luke | T | 6-5 | 312 | 11/21/98 | 2 | Central Michigan | Whitelaw, WI | 10/10 |
| 91 | Greene, Mike | DL | 6-3 | 293 | 5/3/99 | 1 | James Madison | Richmond, VA | 10/2 |
| 70 | Hainsey, Robert | С | 6-4 | 306 | 8/12/98 | 3 | Notre Dame | Pittsburgh, PA | 10/10 |
| 90 | Hall, Logan | DL | 6-6 | 283 | 4/22/00 | 2 | Houston | Belton, Texas | 9/8 |
| 32 | Hayes, Josh | DB | 6-0 | 190 | 4/24/99 | Ř | Kansas State | Lakeland, FL | 9/0 |
| 29 | Izien, Christian | S | 5-10 | 200 | 6/8/00 | R | Rutgers | Far Rockaway, NY | 10/2 |
| 18 | Jarrett, Rakim | WR | 6-0 | 192 | 1/24/01 | R | Maryland | Palmer Park, MD | 10/0 |
| 94 | Kancey, Calijah | DL | 6-0 | 280 | 3/1/01 | R | Pittsburgh | Miami, FL | 7/7 |
| 11 | Kieft, Ko | TE | 6-5 | 265 | 1/20/98 | 2 | Minnesota | Sioux Center, IA | 10/6 |
| 30 | Leverett, Nick | OL | 6-4 | 310 | 1/11/97 | 3 | Rice | Salisbury, NC | 2/0 |
| 39 | Mauch, Cody | G | 6-6 | 303 | 1/15/99 | R | North Dakota State | Hankinson, ND | 10/10 |
| 6 | Mayfield, Baker | QB | 6-1 | 215 | 2/24/95 | 6 | Oklahoma | Austin, TX | 10/10 |
| 27 | McCollum, Zyon | CB | 6-2 | 199 | 5/3/99 | 2 | Sam Houston State | Galveston, TX | 10/4 |
| 4 | McLaughlin, Chase | K | 6-0 | 190 | 4/9/96 | 5 | Illinois | Cypress, TX | 10/0 |
| 26 | Merriweather, Kaevon | S | 6-0 | 212 | 12/20/99 | R | lowa | Belleville, MI | 9/1 |
| 3 | Neal, Ryan | S | 6-3 | 200 | 12/24/95 | 4 | Southern Illinois | Merrillville, IN | 9/9 |
| 98 | Nelson, Anthony | OLB | 6-7 | 271 | 3/4/97 | 5 | lowa | Urbandale, IA | 9/0 |
| 38 | Otton, Cade | TE | 6-5 | 247 | 4/15/99 | 2 | Washington | Tumwater, WA | 10/10 |
| 10 | Palmer, Trey | WR | 6-1 | 190 | 4/2/01 | R | Nebraska | Kentwood, LA | 10/2 |
| 77 | Skule, Justin | T | 6-6 | 315 | 11/23/96 | 4 | Vanderbilt | Clifton, VA | 10/0 |
| 64 | Stinnie, Aaron | G | 6-3 | 312 | 2/18/94 | 6 | James Madison | Charlottesville, VA | 6/4 |
| 83 | Thompkins, Deven | WR | 5-8 | 155 | 12/23/99 | 2 | Utah State | Fort Myers, FL | 10/1 |
| 2 | Trask, Kyle | QB | 6-5 | 236 | 3/6/98 | 3 | Florida | Manvel, TX | 1/0 |
| 97 | Triner, Zach | LS | 6-3 | 245 | 1/30/91 | 5 | Assumption | Marshfield, MA | 10/0 |
| 9 | Tryon-Shoyinka, Joe | OLB | 6-5 | 259 | 4/30/99 | 3 | Washington | Renton, WA | 10/10 |
| 44 | Tucker, Sean | RB | 5-10 | 205 | 10/25/01 | R | Syracuse | Owings Mills, MD | 8/0 |
| 21 | Vaughn, Ke'Shawn | RB | 5-10 | 214 | 5/4/97 | 4 | Vanderbilt | Nashville, TN | 6/0 |
| 50 | Vea, Vita | NT | 6-4 | 347 | 2/5/95 | 6 | Washington | Milpitas, CA | 9/9 |
| 73 | Walton, Brandon | OL | 6-5 | 300 | 3/18/98 | 2 | Florida Atlantic | Largo, FL | 4/0 |
| 58 | Watts, Markees | OLB | 6-1 | 240 | 12/7/99 | R | Charlotte | Lancaster, SC | 2/0 |
| 39 | Wells, David | TE | 6-6 | 260 | 5/2/95 | 3 | San Diego State | Clovis, CA | 5/0 |
| 45 | White, Devin | LB | 6-0 | 237 | 2/17/98 | 5 | LSU | Springhill, LA | 10/10 |
| 1 | White, Rachaad | RB | 6-0 | 214 | 1/12/99 | 2 | Arizona State | Kansas City, MO | 10/10 |
| 31 | Winfield Jr., Antoine | S | 5-9 | 203 | 8/16/98 | 4 | Minnesota | The Woodlands, TX | 10/10 |
| 78 | Wirfs, Tristan | T | 6-5 | 320 | 1/24/99 | 4 | Iowa | Mount Vernon, IA | 10/10 |
| 11 | Wolford, John | QB | 6-1 | 218 | 10/16/95 | 4 | Wake Forest | Jacksonville, FL | - |
| | , | | | | | | | | |
| o. | Name | Pos. | Ht. | Wt. | PRACT Birthdate | ICE SQUAD NFL Exp. | College | Hometown | 2023 GP/GS |
| 36 | Gardner, Don | CB | 6-1 | 180 | 12/9/97 | 1 | South Dakota State | Chicago, IL | - |
| 72 | Haggard, Luke | OL | 6-7 | 305 | 1/3/00 | R | Indiana | Petaluma, CA | |
| 16 | Isaac, Keenan | CB | 6-3 | 190 | 2/17/00 | R | Alabama State | Midfield, AL | 2/0 |
| | | | | | | _ | | | 210 |
| 28 | Johnson III, Cephus | WR | 6-5 | 220 | 9/21/99 | R | Southeastern Louisiana | Mobile, AL | - |
| 34 | Johnson, Jaquan | S | 5-10 | 191 | 11/13/95 | 5 | Miami (FL) | Miami, FL | - |
| 25 | Laird, Patrick | RB | 6-1 | 205 | 8/17/95 | 4 | California | San Luis Obispo, CA | - |
| 15 | LeCounte III, Richard | S | 5-11 | 196 | 9/11/98 | 2 | Georgia | Riceboro, GA | 1/0 |
| 31 | Miller, Ryan | WR | 6-2 | 221 | 2/20/00 | R | Furman | Jackson, TN | - |
| 9 | Moore, David | WR | 6-0 | 219 | 1/15/95 | 5 | East Central | Gainesville, TX | - |
| 9 | O'Connor, Patrick | DL | 6-4 | 270 | 11/1/93 | 4 | Eastern Michigan | Chicago, IL | 4/0 |
| 88 | Pitts Jr., Derrek | CB | 6-1 | 193 | 8/8/98 | R | North Carolina State | Dunbar, WV | 2/0 |
| 3 | Ramirez, Jose | OLB | 6-2 | 252 | 5/9/99 | R | Eastern Michigan | Lake Alfred, FL | - |
| 51 | Russell, J.J. | LB | 6-1 | 225 | 10/12/98 | 2 | Memphis | Grenada, MS | 3/0 |
| 56 | Senat, Deadrin | DT | 6-1 | 305 | 7/22/94 | 5 | USF | Immokalee, FL | 1/0 |
| 74 | Stenberg, Logan | OL | 6-6 | 315 | 3/18/97 | 4 | Kentucky | Madison, AL | - |
| 34 | Taula, Tanner | TE | 6-6 | 255 | 12/6/98 | R R | Illinois State | Blue Springs, MO | - |
| , , | . adia, Tallilol | | 5-0 | 200 | 12/0/30 | 13 | 1010 01010 | Side opiniga, MO | = |
| | | _ | | | | D RESERVE | | | |
| | Nama | Pos | Ht | \A/ + | Rirthdata | NEI Evn | College | Homotown | 2022 CD/CS |

Jensen, Ryan **Head Coach: Todd Bowles**

Gage Jr., Russell

Name

66

Pos

WR C

6-0 6-4

184 319

Assistant Coaches: Harold Goodwin (assistant head coach/run game coordinator); Keith Armstrong (special teams coordinator); Dave Canales (offensive coordinator); Larry Foote (inside linebackers/pass game coordinator); Kacy Rodgers (defensive line/run game coordinator); Tim Atkins (assistant secondary); Cory Bichey (assistant strength & conditioning); Mike Chiurco Idefensive assistant); George Edwards (outside linebackers); Sarah Evans (senior manager of coaching operations); Joey Fitzgerald (defensive quality control); Joe Gilbert (offensive line); Brad Idzik (wide receivers); Maral Javadifar (director of rehabilitation/performance coach); Rashad Johnson (assistant secondary); Jeff Kastl (offensive quality control); Thaddeus Lewis (quarterbacks); Tom Moore (Senior Offensive Assistant); Skip Peete (running backs); Anthony Piroli (head strength & conditioning); Nick Rapone (safeties); David Raih (offensive analyst); Kevin Ross (cornerbacks); Jordan Somerville (assistant quarterbacks); Keith Tandy (defensive/special teams assistant); John Van Dam (tight ends); Chad Wade (assistant strength & conditioning); DeAndre Ward (assistant strength & conditioning)

NFL Exp

10

College

Colorado State-Pueblo

LSU

Hometown

Baton Rouge, LA

Fort Morgan, CO

2023 GP/GS

Birthdate

1/22/96

5/27/91

2023 TAMPA BAY BUCCANEERS ROSTER BY POSITION

| | ZUZJ I AMI | ADAI | BOCCANLENS N | OSILKBII | 0311 | 1011 | |
|----------|---------------------------------|----------|---------------------------------|------------|------------|----------|-----------|
| | | | | | | (as of | 11/20/23) |
| No. | Name | Pos. | College | Ht. | Wt. | Age | NFL Exp. |
| | | | | | | | |
| | | ъ. | <u>Defensive Linemen (6)</u> | | 0.40 | | _ |
| 96 | Greg Gaines William Gholston | DL | Washington | 6-1 | 312 | 27 | 5 |
| 92 91 | Mike Greene | DL DL | Michigan State James Madison | 6-6 6-3 | 281 293 | 32 24 | 11 1 |
| 90 | | DL | Houston | 6-6 | 283 | 23 | 2 |
| 90 | Logan Hall | DL | Pittsburgh | 6-0 | 280 | 23 | R |
| 50 | Calijah Kancey Vita Vea | NT | | 6-4 | 347 | 28 | 6 |
| 50 | vila vea | INI | Washington | 0-4 | 347 | 20 | O |
| | | | Outside Linebacker (6) | | | | |
| 7 | Shaquil Barrett | OLB | Colorado State | 6-2 | 250 | 31 | 10 |
| 0 | Yaya Diaby | OLB | Louisville | 6-4 | 270 | 24 | R |
| 49 | Cam Gill | OLB | Wagner | 6-3 | 240 | 25 | 4 |
| 98 | Anthony Nelson | OLB | Iowa | 6-7 | 271 | 26 | 5 |
| 9 | Joe Tryon-Shoyinka | OLB | Washington | 6-5 | 259 | 24 | 3 |
| 58 | Markees Watts | OLB | Charlotte | 6-1 | 240 | 23 | R |
| | | | | | | | |
| | | | Inside Linebacker (4) | | | | |
| 52 | K.J. Britt | LB | Aubum | 6-0 | 235 | 24 | 3 |
| 54 | Lavonte David | LB | Nebraska | 6-1 | 233 | 33 | 12 |
| 8 | SirVocea Dennis | LB | Pittsburgh | 6-1 | 230 | 23 | R |
| 45 | Devin White | LB | LSU | 6-0 | 237 | 25 | 5 |
| | | | Companie als (E) | | | | |
| 24 | Carlton Davis III | СВ | <u>Cornerback (5)</u> Aubum | 6-1 | 206 | 26 | 6 |
| 35 | Jamel Dean | CB | Aubum | 6-1 | 206 | 27 | 5 |
| 30 | Dee Delaney | CB | Miami (FL) | 5-11 | 200 | 28 | 3 |
| 32 | Josh Hayes | CB | Kansas State | 6-0 | 190 | 24 | R |
| 27 | Zyon McCollum | CB | Sam Houston State | 6-2 | 199 | 24 | 2 |
| 21 | Zyon wccollam | СБ | Salli Houston State | 0-2 | 199 | 24 | 2 |
| | | | Safety (4) | | | | |
| 29 | Christian Izien | s | Rutgers | 5-10 | 200 | 23 | R |
| 26 | Kaevon Merriweather | S | lowa | 6-0 | 212 | 23 | R |
| 23 | Ryan Neal | S | Southern Illinois | 6-3 | 200 | 27 | 4 |
| 31 | Antoine Winfield Jr. | S | Minnesota | 5-9 | 203 | 25 | 4 |
| ٠. | , uncome runnera cu | · · | | | | | • |
| | | | Long Snapper (1) | | | | |
| 97 | Zach Triner | LS | Assumption | 6-3 | 245 | 32 | 5 |
| | | | , , , , | | | | |
| | | | Punter (1) | | | | |
| 5 | Jake Camarda | Р | Georgia | 6-1 | 193 | 24 | 2 |
| | | | | | | | |
| | | ., | Kicker (1) | | 400 | | _ |
| 4 | Chase McLaughlin | K | Illinois | 6-0 | 190 | 27 | 5 |
| | | | Offensive Line (9) | | | | |
| 71 | Mott Foiler | 0 | Offensive Line (9) | 6.6 | 220 | 21 | 7 |
| 71 67 | Matt Feiler Luke Goedeke | G T | Bloomsburg | 6-6 6-5 | 330 312 | 31 25 | 7 2 |
| 70 | Robert Hainsey | C | Central Michigan Notre Dame | 6-3 6-4 | 306 | 25 25 | 3 |
| 60 | Nick Leverett | OL. | Rice | 6-4 | 310 | 26 | 3 |
| | | _ | North Dakota State | | | | _ |
| 69 77 | Cody Mauch Justin Skule | G T | Vanderbilt | 6-6 6-6 | 303 315 | 24 26 | R 4 |
| 64 | Aaron Stinnie | G | James Madison | 6-6 | 315 | 26 | 6 |
| 73 | Brandon Walton | OL | Florida Atlantic | 6-5 | 300 | 25 | 2 |
| 78 | Tristan Wirfs | T | lowa | 6-5 | 320 | 24 | 4 |
| | ::::= | • | | 5 5 | | | • |
| | | | Tight End (4) | | | | |
| 87 | Payne Durham | TE | Purdue | 6-5 | 255 | 23 | R |
| 41 | Ko Kieft | TE | Minnesota | 6-5 | 265 | 25 | 2 |
| 88 | Cade Otton | TE | Washington | 605 | 247 | 24 | 2 |
| 89 | David Wells | TE | San Diego State | 6-6 | 260 | 28 | 3 |
| | | | | | | | |
| 00 | 0. 5. | | Running Back (4) | 5.0 | 004 | 0.7 | |
| 22 | Chase Edmonds | RB | Fordham | 5-9 | 201 | 27 | 6 |
| 44 | Sean Tucker | RB | Syracuse | 5-10 | 205 | 22 | R |
| 21 | Ke'Shawn Vaughn | RB | Vanderbilt | 5-10 | 214 | 26 | 4 |
| 1 | Rachaad White | RB | Arizona State | 6-0 | 214 | 24 | 2 |
| | | | Wide Receiver (5) | | | | |
| 13 | Mike Evans | WR | Texas A&M | 6-5 | 231 | 30 | 10 |
| 14 | Chris Godwin | WR | Penn State | 6-1 | 209 | 30 27 | 7 |
| 18 | Rakim Jarrett | WR | Maryland | 6-0 | 209 192 | 22 | r R |
| 10 | Trey Palmer | WR | Nebraska | | 192 | | R |
| | • | | | 6-1 | | 22 | |
| 83 | Deven Thompkins | WR | Utah State | 5-8 | 155 | 23 | 2 |
| | | | Quarterback (3) | | | | |
| 6 | Baker Mayfield | QB | Oklahoma | 6-1 | 215 | 28 | 6 |
| 2 | Kyle Trask | | Florida | 6-5 | 236 | 26 25 | 2 |
| 11 | John Wolford | QB QB | Wake Forest | 6-5 6-1 | 236 | 25 28 | 4 |
| 1.1 | JOHN WOHOIG | QD | vvane FUIESL | 0-1 | ۷10 | 20 | 4 |

2023 TAMPA BAY BUCCANEERS BY EXPERIENCE

(as of 11/20/23)

| | | | | | | (as of 11/20/23) |
|--------|----------------------|------|-----------|-----|----------|--------------------|
| No. | Name | Pos. | Birthdate | Age | NFL Exp. | College |
| | | | | | | |
| 12th V | 'ear (1) | | | | | |
| 54 | Lavonte David | LB | 1/23/90 | 33 | 12 | Nebraska |
| 34 | Lavonte David | LD | 1/23/90 | 33 | 12 | Nebiaska |
| 440.3 | | | | | | |
| | 'ear (1) | | | | | |
| 92 | William Gholston | DL | 7/31/91 | 32 | 11 | Michigan State |
| | | | | | | |
| 10th Y | 'ear (2) | | | | | |
| 7 | Shaquil Barrett | OLB | 11/17/92 | 31 | 10 | Colorado State |
| 13 | Mike Evans | WR | 8/21/93 | 30 | 9 | Texas A&M |
| 10 | WINC EVAILS | VVIX | 0/21/00 | 00 | 3 | TCXGG / IGIVI |
| 7th Ye | or (2) | | | | | |
| | . , | 0 | 7/7/00 | 24 | 7 | Disamohum |
| 71 | Matt Feiler | G | 7/7/92 | 31 | 7 | Bloomsburg |
| 14 | Chris Godwin | WR | 2/27/96 | 27 | 7 | Penn State |
| | | | | | | |
| 6th Ye | ear (5) | | | | | |
| 24 | Carlton Davis III | CB | 12/31/96 | 26 | 6 | Auburn |
| 22 | Chase Edmonds | RB | 4/13/96 | 27 | 6 | Fordham |
| 6 | Baker Mayfield | QB | 2/14/95 | 28 | 6 | Oklahoma |
| | | | | | | |
| 64 | Aaron Stinnie | G | 2/18/94 | 29 | 6 | James Madison |
| 50 | Vita Vea | NT | 2/5/95 | 28 | 6 | Washington |
| | | | | | | |
| 5th Ye | ear (6) | | | | | |
| 35 | Jamel Dean | CB | 10/15/96 | 27 | 5 | Auburn |
| 96 | Greg Gaines | DL | 5/6/96 | 27 | 5 | Washington |
| 4 | Chase McLaughlin | K | 4/9/96 | 27 | 5 | Illinois |
| | · · | | | | | |
| 98 | Anthony Nelson | OLB | 3/4/97 | 26 | 5 | lowa |
| 97 | Zach Triner | LS | 1/30/91 | 32 | 5 | Assumption |
| 45 | Devin White | LB | 2/17/98 | 25 | 5 | LSU |
| | | | | | | |
| 4th Ye | ear (7) | | | | | |
| 49 | Cam Gill | OLB | 12/14/97 | 25 | 4 | Wagner |
| 23 | Ryan Neal | S | 12/24/95 | 27 | 4 | Southern Illinois |
| | - | | | | | |
| 77 | Justin Skule | T | 11/23/96 | 26 | 4 | Vanderbilt |
| 21 | Ke'Shawn Vaughn | RB | 5/4/97 | 26 | 4 | Vanderbilt |
| 31 | Antoine Winfield Jr. | S | 8/16/98 | 25 | 4 | Minnesota |
| 78 | Tristan Wirfs | Т | 1/24/99 | 24 | 4 | Iowa |
| 11 | John Wolford | QB | 10/16/95 | 28 | 4 | Wake Forest |
| | | | | | | |
| 3rd Ye | ear (7) | | | | | |
| 52 | K.J. Britt | LB | 6/4/99 | 24 | 3 | Aubum |
| | | | | | | |
| 30 | Dee Delaney | DB | 2/20/95 | 28 | 3 | Miami (FL) |
| 70 | Robert Hainsey | С | 8/12/98 | 25 | 3 | Notre Dame |
| 60 | Nick Leverett | OL | 1/11/97 | 26 | 3 | Rice |
| 2 | Kyle Trask | QB | 3/6/98 | 25 | 3 | Florida |
| 9 | Joe Tryon-Shoyinka | OLB | 4/30/99 | 24 | 3 | Washington |
| 89 | David Wells | TE | 5/2/95 | 28 | 3 | San Diego State |
| 09 | David Wells | 16 | 3/2/93 | 20 | 3 | Sall Diego State |
| 01.1/ | (0) | | | | | |
| | ear (9) | _ | | | _ | |
| 5 | Jake Camarda | Р | 4/20/99 | 24 | 2 | Georgia |
| 67 | Luke Goedeke | Т | 11/21/98 | 25 | 2 | Central Michigan |
| 90 | Logan Hall | DL | 4/22/00 | 23 | 2 | Houston |
| 41 | Ko Kieft | TE | 1/20/98 | 25 | 2 | Minnesota |
| 27 | Zyon McCollum | CB | 5/3/99 | 24 | 2 | Sam Houston State |
| 88 | Cade Otton | TE | 4/15/99 | 24 | 2 | Washington |
| | Deven Thompkins | WR | | 23 | 2 | 3 |
| 83 | • | | 12/23/99 | | | Utah State |
| 73 | Brandon Walton | OL | 3/18/98 | 25 | 2 | Florida Atlantic |
| 1 | Rachaad White | RB | 1/12/99 | 24 | 2 | Arizona State |
| | | | | | | |
| Rooki | es/1st Year (13) | | | | | |
| 8 | SirVocea Dennis | LB | 3/9/00 | 23 | R | Pittsburgh |
| 0 | Yaya Diaby | OLB | 5/30/99 | 24 | R | Louisville |
| 87 | Payne Durham | TE | 6/15/00 | 23 | R | Purdue |
| 91 | • | DL | | 24 | 1 | James Madison |
| | Mike Greene | | 5/3/99 | | | |
| 32 | Josh Hayes | DB | 4/24/99 | 24 | R | Kansas State |
| 29 | Christian Izien | S | 6/8/00 | 23 | R | Rutgers |
| 18 | Rakim Jarrett | WR | 1/24/01 | 22 | R | Maryland |
| 94 | Calijah Kancey | DL | 3/1/01 | 22 | R | Pittsburgh |
| 69 | Cody Mauch | G | 11/15/99 | 24 | R | North Dakota State |
| 26 | Kaevon Merriweather | S | 12/20/99 | 23 | R | lowa |
| | | | | | | |
| 10 | Trey Palmer | WR | 4/2/01 | 22 | R | Nebraska |
| 44 | Sean Tucker | RB | 10/25/01 | 22 | R | Syracuse |
| 58 | Markees Watts | OLB | 12/7/99 | 23 | R | Charlotte |
| | | | | | | |

2023 TAMPA BAY BUCCANEERS - HOW THEY WERE BUILT

| | <u>DRAFT</u> | TRADES | WAIVERS | FREE AGENTS |
|------|--|---------------|----------------------|---|
| 2012 | Lavonte David (2) | | | |
| 2013 | William Gholston (4b) | | | |
| 2014 | Mike Evans (1) | | | |
| 2015 | | | | |
| 2016 | | | | |
| 2017 | Chris Godwin (3a) | | | |
| 2018 | Vita Vea (1) Carlton Davis III (2c) | | | Ryan Jensen (BAL) |
| 2019 | Devin White (1) Jamel Dean (3a) Anthony Nelson (4) | | Aaron Stinnie (TEN) | Shaquil Barrett (DEN) Zach Triner |
| 2020 | Tristan Wirfs (1) Antoine Winfield Jr. (2) Ke'Shawn Vaughn (3) | | | Cam Gill Nick Leverett |
| 2021 | Joe Tryon-Shoyinka (1) Kyle Trask (2) Robert Hainsey (3) K.J. Britt (5) | | Brandon Walton (PIT) | Dee Delaney |
| 2022 | Logan Hall (2a) Luke Goedeke (2b) Rachaad White (3) Cade Otton (4a) Jake Camarda (4b) Zyon McCollum (5) Ko Kieft (6) | | | Russell Gage Jr. (ATL) Mike Greene Justin Skule Deven Thompkins David Wells |
| 2023 | Calijah Kancey (1) Cody Mauch (2) Yaya Diaby (3) SirVocea Dennis (5a) Payne Durham (5b) Josh Hayes (6a) Trey Palmer (6b) | | | Chase Edmonds (DEN) Matt Feiler Greg Gaines (LAR) Christian Izien Rakim Jarrett Baker Mayfield (LAR) Chase McLaughlin (IND) Kaevon Merriweather Ryan Neal (SEA) Sean Tucker Markees Watts John Wolford (LAR) |

2023 GAME-BY-GAME STARTERS

| | ĺ | | | | | | | | | | | | | 1 | | | | | | | | | |
|---------|-------|-------------|--------------------------------|-------------|-------------|-------------|-------------|-------------|-------------|-------------|--|---------|----------|-------------------|-------------------|-------------------|-------------------|-------------------|-------------------|-------------------|-------------------|---------------------------------------|--|
| | OTHER | | 1 | ! | ! | 1 | 1 | 1 | ! | ! | I | | OTHER | 1 | ! | ! | C. Izien | ! | ! | C. Izien | ! | ı | I |
| | QB | B. Mayfield | B. Mayfield | B. Mayfield | | S | R. Neal | K. Merriweather |
| | RB | R. White | R. White | R. White | R. White | R. White | R. White | R. White | R. White | R. White | R. White | | S | A. Winfield | A. Winfield | A. Winfield |
| | Щ | C. Otton | C. Otton | C. Otton | C. Otton | C. Otton | C. Otton | C. Otton | C. Otton | C. Otton | C. Otton | | 8 | J. Dean | J. Dean | J. Dean | Z. McCollum | J. Dean | J. Dean |
| | WR | C. Godwin | C. Godwin | C. Godwin | C. Godwin | C. Godwin | C. Godwin | C. Godwin | C. Godwin | C. Godwin | C. Godwin | | CB | C. Davis III | Z. McCollum | Z. McCollum | C. Davis III | Z. McCollum | C. Davis III |
| NSE | TE/WR | K. Kieft | D. Thompkins | K. Kieft | K. Kieft | K. Kieft | K. Kieft | T. Palmer | T. Palmer | P. Dumam | K. Kieft | SE | OLB | S. Barrett | S. Barrett | | S. Barrett | S. Barrett |
| OFFENSE | RT | L. Goedeke | L. Goedeke | L. Goedeke | L. Goedeke | L. Goedeke | L. Goedeke | L. Goedeke | L. Goedeke | L. Goedeke | L. Goedeke | DEFENSE | <u>8</u> | L. David | L. David |
| | RG | C. Mauch | C. Mauch | C. Mauch | C. Mauch | C. Mauch | C. Mauch | C. Mauch | C. Mauch | C. Mauch | C. Mauch | | 9 | D. White | D. White |
| | ပ | R. Hainsey | R. Hainsey | R. Hainsey | R. Hainsey | R. Hainsey | R. Hainsey | R. Hainsey | R. Hainsey | R. Hainsey | R. Hainsey | | OLB | J. Tryon-Shoyinka | J. Tryon-Shoyinka | J. Tryon-Shoyinka |
| | PC | M. Feiler | M. Feiler | M. Feiler | M. Feiler | M. Feiler | M. Feiler | A. Stinnie | A. Stinnie | A. Stinnie | A. Stinnie | | 占 | C. Kancey | M. Greene | M. Greene | ! | C. Kancey | C. Kancey |
| | 5 | T. Wirfs | T. Wirfs | T. Wirfs | T. Wirfs | T. Wirfs | T. Wirfs | T. Wirfs | T. Wirfs | T. Wirfs | T. Wirfs | | ¥ | V. Vea | G. Gaines | V. Vea | V. Vea | V. Vea |
| | WR | M. Evans | M. Evans | M. Evans | M. Evans | M. Evans | M. Evans | M. Evans | M. Evans | M. Evans | M. Evans | | Ы | L. Hall | ı | W. Gholston | L. Hall | L. Hall |
| | ОРР | @MIN | ᇹ | HH | @NO | DET | ATL | @BUF | @H00 | TEN | @SF @IND CAR @ATL @GB JAC NO | | OPP | @MIN | 딩 | 표 | @NO | DET | ATL | @BUF | @H00 | TEN | @SF @IND CAR @ATL @GB JAC NO |

| OFFENSE |
|------------|
| - |
| ERCENTAGES |
| ਛ |
| ATIME |
| |
| 7 |
| 2023 |

| | | | | | - 4 | 2023 PL | AYTIM! | 2023 PLAYTIME PERCENTAGES - OFFENSE | ENTAG | ES - OF | FENSE | | | | | | | | |
|----------------|------|-----|-----|-----|-----|---------|--------|-------------------------------------|-------|---------|-------|-----|------|-------------|-----|---|------|-------|------|
| OFFENSE | NIW@ | H | Ħ | ON@ | DET | ATL | @BUF | ∩oH® | TEN | @SF | @ IND | CAR | @ATL | @ CB | JAC | 9 | @CAR | PLAYS | PCT |
| TOTAL PLAYS | 89 | 11 | 47 | 11 | 26 | 73 | 89 | 99 | 65 | 7.1 | | | | | | | | 929 | |
| QUARTERBACKS | | | | | | | | | | | | | | | | | | | |
| Mayfield | 89 | 7.1 | 47 | 71 | 26 | 73 | 68 | 99 | 64 | 71 | | | | | | | | 655 | 100% |
| Trask | DNP | DNP | DNP | DNP | DNP | DNP | DNP | DNP | - | DNP | | | | | | | | 1 | 2% |
| RUNNING BACKS | | | | | | | | | | | | | | | | | | | |
| R. White | 54 | 51 | 43 | 20 | 44 | 55 | 26 | 53 | 46 | 22 | | | | | | | | 209 | 78% |
| K. Vaughn | ĕ | ¥ | 0 | 21 | 12 | 18 | 4 | 5 | ⊻ | Υ | | | | | | | | 09 | 16% |
| C. Edmonds | 80 | 3 | 꼰 | 꼰 | 꼰 | 꼰 | 8 | 8 | 18 | 15 | | | | | | | | 09 | 15% |
| S. Tucker | 10 | 17 | 4 | 0 | 0 | 0 | ΙV | Ν | 1 | 0 | | | | | | | | 32 | %9 |
| TIGHT ENDS | | | | | | | | | | | | | | | | | | | |
| Otton | 99 | 69 | 43 | 7.1 | 54 | 70 | 99 | 99 | 62 | 89 | | | | | | | | 635 | %26 |
| Kieft | 32 | 18 | 10 | 15 | 14 | 12 | 9 | 10 | 7 | 6 | | | | | | | | 133 | 20% |
| Durham | ΙV | IA | IA | IA | 9 | 15 | 8 | 10 | 11 | 12 | | | | | | | | 62 | 16% |
| Wells | 8 | 18 | 2 | 8 | ΙA | ΑI | Υ | ΑI | Υ | ΙA | | | | | | | | 39 | 15% |
| WIDE RECEIVERS | | | | | | | | | | | | | | | | | | | |
| Godwin | 28 | 53 | 41 | 53 | 47 | 51 | 58 | 58 | 20 | 22 | | | | | | | | 526 | %08 |
| Evans | 22 | 43 | 38 | 26 | 45 | 22 | 58 | 22 | 47 | 26 | | | | | | | | 482 | 73% |
| Palmer | 23 | 35 | 34 | 53 | 37 | 47 | 22 | 48 | 54 | 51 | | | | | | | | 437 | %29 |
| Thompkins | 18 | 32 | 10 | 45 | 14 | 19 | 11 | 6 | 15 | 16 | | | | | | | | 189 | 29% |
| Jarrett | 9 | 16 | 9 | 13 | 7 | 21 | 10 | 8 | 14 | 14 | | | | | | | | 115 | 18% |
| OFFENSIVE LINE | | | | | | | | | | | | | | | | | | | |
| Hainsey | 89 | 71 | 47 | 71 | 26 | 73 | 89 | 99 | 65 | 71 | | | | | | | | 929 | 100% |
| Mauch | 89 | 71 | 47 | 71 | 26 | 73 | 68 | 99 | 65 | 71 | | | | | | | | 929 | 100% |
| Goedeke | 89 | 71 | 47 | 71 | 26 | 73 | 68 | 99 | 65 | 71 | | | | | | | | 929 | 100% |
| Wirfs | 89 | 71 | 47 | 71 | 26 | 73 | 68 | 99 | 65 | 69 | | | | | | | | 654 | 100% |
| Feiler | 89 | 71 | 47 | 71 | 26 | 73 | IA | Ι | M | ΙA | | | | | | | | 386 | 100% |
| Stinnie | DNP | DNP | - | DNP | DNP | 0 | 68 | 99 | 65 | 71 | | | | | | | | 271 | %69 |
| | | | | | | | | | | | | | | | | | | | |

KEY

DNP= Did Not Play

IA= Inactive

IR= Injured Reserve
IR/DR= Injured Reserve/Designated to Return
N/R= Not With Team
PS= Practice Squad
PUP= Reserve/Physically Unable to Perform
R/S= Reserve/Suspended List
W/__=With Other Team

| ENSE: |
|-------------|
| 3 - DEF |
| TAGES |
| ERCEN |
| TIME P |
| PLAY |
| 2023 |

| | | | | | 2023 | PLAYT | IME PE | 23 PLAYTIME PERCENTAGES - DEFENSE | AGES - | DEFER | SE | | | | | | | | |
|-----------------|------|-----|-----|-----|------|--------|---------|-----------------------------------|--------|-------|-------|-------|------|-------------|-----|-------|----------|-------|-----|
| DEFENSE | NIW@ | 푱 | E | ON® | DET | ATL @E | @BUF @F | ©HOU | TEN | @SF @ | © IND | CAR @ | @ATL | @ GB | JAC | NO @C | @CAR PL/ | PLAYS | PCT |
| TOTAL PLAYS | 64 | 53 | 80 | 65 | 20 | 65 | 69 | 72 | 63 | 09 | | | | | | | | 661 | |
| DEFENSIVE LINE | | | | | | | | | | | | | | | | | | | |
| Vea | 38 | 34 | 43 | 44 | 44 | 36 | ¥ | 50 | 39 | 38 | | | | | | | | | 62% |
| Kancey | 11 | ⊻ | ¥ | ⊻ | 40 | 40 | 41 | 59 | 46 | 32 | | | | | | | | | 28% |
| Hall | 40 | 34 | 49 | 41 | 33 | 43 | 18 | ¥ | 31 | 40 | | | | | | | | | %99 |
| Gaines | 26 | 19 | 42 | 25 | 24 | 31 | 48 | 23 | 24 | 23 | | | | | | | | 285 | 43% |
| Gholston | 11 | 7 | 36 | 14 | 15 | 15 | 18 | 29 | 12 | 19 | | | | | | | | | 27% |
| Greene | 30 | 25 | 33 | 24 | 16 | 9 | 10 | 6 | 9 | 6 | | | | | | | | | 25% |
| O'Connor | PS | 0 | 2 | 0 | ΙA | ΙA | ΙV | 2 | PS | PS | | | | | | | | | 3% |
| LINEBACKERS | | | | | | | | | | | | | | | | | | | |
| D. White | 63 | 53 | 9/ | 65 | 20 | | 69 | 72 | 62 | 09 | | | | | | | | 655 | %66 |
| David | 61 | 53 | 80 | 65 | 70 | | | 71 | 63 | 43 | | | | | | | | | %26 |
| Barrett | 39 | 28 | 46 | 43 | 45 | 43 | 45 | 26 | 31 | 39 | | | | | | | | | 63% |
| Tryon-Shoyinka | 39 | 28 | 20 | 43 | 51 | | | 48 | 24 | 34 | | | | | | | | | 61% |
| Nelson | 25 | 24 | 33 | 21 | | | | 24 | 23 | 23 | | | | | | | | | 37% |
| Diaby | 26 | 23 | 25 | 21 | | | | 17 | 27 | 21 | | | | | | | | | 35% |
| Watts | DNP | DNP | DNP | DNP | DNP | | | DNP | 11 | 3 | | | | | | | | | 11% |
| Gill | 0 | 3 | 0 | 2 | 16 | 1 | 5 | 0 | 4 | M | | | | | | | | | 2% |
| Dennis | 3 | Ι | IA | Ι | 0 | 1 | 0 | 1 | 0 | 17 | | | | | | | | | 2% |
| Britt | 2 | 0 | 4 | 0 | 0 | 0 | 0 | 1 | 1 | 0 | | | | | | | | | 1% |
| DEFENSIVE BACKS | | | | | | | | | | | | | | | | | | | |
| Winfield Jr. | 63 | 53 | 80 | 65 | 70 | 64 | 69 | 72 | 63 | 09 | | | | | | | | , | %00 |
| Davis III | 64 | ΙA | IA | 65 | 70 | 65 | 69 | 72 | Ι | 45 | | | | | | | | | %26 |
| Dean | 63 | 52 | 38 | Ι | 70 | 64 | 69 | 10 | 63 | 35 | | | | | | | | | %82 |
| Neal | 64 | 53 | 79 | 2 | 29 | 09 | 69 | 20 | 21 | ۷ | | | | | | | | | 72% |
| Izien | 36 | 40 | 39 | 47 | 37 | 23 | 63 | 46 | 42 | 21 | | | | | | | | | %09 |
| McCollum | 0 | 53 | 80 | 65 | 2 | 6 | 0 | 62 | 63 | 29 | | | | | | | | | 22% |
| Delaney | 0 | _ | 24 | 63 | 0 | 0 | 0 | 48 | 37 | 20 | | | | | | | | | 29% |
| Pitts | ΑI | 0 | 18 | ΑI | Ι | Ι | N/A | PS | PS | PS | | | | | | | | 18 | 14% |
| Merriweather | 0 | 0 | 0 | 0 | 0 | 0 | IA | 0 | 0 | 34 | | | | | | | | | %9 |
| Hayes | 0 | 0 | 0 | 0 | 0 | 0 | 0 | 0 | Υ | 15 | | | | | | | | | 3% |
| | | | | | | | | | | | | | | | | | | | |

N/A= Not With Team
PS= Practice Squad
PUP= Reserve/Physically Unable to Perform
R/S= Reserve/Suspended List
R/CE=Reserve/Commisioner's Exempt List
W/__=With Other Team

TAMPA BAY BUCCANEERS' 2023 PERSONNEL LOG

(By Date)

January 17 – Signed T Dylan Cook, DB Don Gardner, WR Kaylon Geiger Sr., DL Mike Greene, T Grant Hermanns, RB Patrick Laird, DB Duron Lowe, DL Willington Previlon, OLB Hamilcar Rashed Jr., T Justin Skule, OLB Charles Snowden, S Nolan Turner and TE David Wells to future contracts.

January 18 – Signed OL Michael Niese and LB J.J. Russell to future contracts.

January 19 – Parted ways with Offensive Coordinator Byron Leftwich, Specialists Coach Chris Boniol, Wide Receivers Coach Kevin Garver, Assistant Defensive Line Coach Lori Locust and Running Backs Coach Todd McNair. Announced the retirement of Quarterbacks Coach Clyde Christensen, Senior Offensive Assistant Rick Christophel and Outside Linebackers Coach Bob Sanders.

January 23 – Signed TE Dominique Dafney to a future contract.

January 25 – Signed K Jake Verity to a future contract.

February 16 – Named **Dave Canales** as offensive coordinator.

February 27 – Named **George Edwards** as outside linebackers coach, **Brad Idzik** as wide receivers coach, **Skip Peete** as running backs coach. Promoted **Thaddeus Lewis** to quarterbacks coach.

March 7 – Released T Donovan Smith.

March 15 – Re-signed CB **Jamel Dean**. Traded G **Shaq Mason** and a 2023 seventh-round draft pick to Houston for a 2023 sixth-round draft pick. Re-signed G **Aaron Stinnie**.

March 16 - Re-signed OLB Anthony Nelson.

March 17 – Signed QB Baker Mayfield. Released TE Cameron Brate and RB Leonard Fournette.

March 20 - Re-signed OLB Cam Gill and DL Patrick O'Connor. Signed RB Chase Edmonds.

March 23 – Re-signed LB Lavonte David. Signed DL Greg Gaines. Released K Ryan Succop.

March 28 – Re-signed DL Deadrin Senat.

March 30 - Signed K Chase McLaughlin.

April 5 – Named **David Raih** as offensive analyst and **Jordan Somerville** as assistant quarterbacks coach.

April 6 - Signed S Ryan Neal.

April 17 - Signed OL Matt Feiler.

April 26 – Exercised the fifth-year contract option on T **Tristan Wirfs**.

May 9 – Signed QB John Wolford.

May 12 – Signed LB Jeremy Banks, WR Taye Barber, LB Brandon Bouyer-Randle, RB Ronnie Brown Jr., LS Evan Deckers, OL Silas Dzansi, OL Luke Haggard, CB Keenan Isaac, S Christian Izien, WR Rakim Jarrett, OLB Nelson Mbanasor, S Kaevon Merriweather, WR Ryan Miller, OL Chris Murray, OL Raiqwon O'Neal, CB Derrek Pitts Jr., TE Tanner Taula and WR Kade Warner.

May 13 – Signed RB Sean Tucker.

May 15 – Signed WR David Moore, OLB Markees Watts and S Kedrick Whitehead Jr. Waived T Dylan Cook and OLB Nelson Mbanasor.

May 16 – Signed DL C.J. Brewer.

June 8 – Signed LB SirVocea Dennis, TE Payne Durham, DB Josh Hayes, WR Trey Palmer and OLB Jose Ramirez. Waived K Jake Verity.

June 14 – Signed DL Calijah Kancey and OLB Yaya Diaby.

June 15 – Signed K Rodrigo Blankenship.

June 29 – Promoted **Mike Greenberg** and **John Spytek** to assistant general managers. Promoted **Jackie Davidson** to Vice President of Football Research. Promoted **Shane Scannell** to Director of Pro Scouting.

July 24 - Signed G Cody Mauch. Waived LB Jeremy Banks.

July 25 – Re-Signed DL William Gholston.

August 8 – Signed S Avery Young. Waived T Grant Hermanns.

August 13 – Signed WR Cephus Johnson. Waived DB Duron Lowe.

August 20 – Claimed CB **Rodarius Williams** off waivers from the N.Y. Giants. Placed WR **Russell Gage** on Injured Reserve.

August 21 – Waived K Rodrigo Blankenship.

August 22 - Signed S Richard LeCounte III.

August 29 – Placed C Ryan Jensen on Injured Reserve. Waived WR Taye Barber, LB Brandon Bouyer-Randle, DL C.J. Brewer, RB Ronnie Brown, LS Evan Deckers, OL Silas Dzansi, WR Kaylon Geiger Sr., OL Luke Haggard, CB Keenan Isaac, WR Cephus Johnson III, S Richard Lecounte III, WR Ryan Miller, OL John Molchon, OL Michael Niese, OL Raiqwon O'Neal, DL Willington Previlon, OLB Jose Ramirez, OLB Hamilcar Rashed Jr., LB J.J. Russell, OLB Charles Snowden, TE Tanner Taula, S Nolan Turner, WR Kade Warner, CB Rodarius Williams and S Avery Young. Waived (Injured) TE Dominique Dafney, Don Gardner and Kedrick Whitehead Jr. Released CB Anthony Chesley, LB Ulysees Gilbert III, RB Patrick Laird, WR David Moore, DL Patrick O'Connor, DL Deadrin Senat and QB John Wolford. Waived (Failure to Disclose Physical Condition) OL Chris Murray.

August 30 – Signed LB Brandon Bouyer-Randle, DL C.J. Brewer, OL Silas Dzansi, OL Luke Haggard, CB Keenan Isaac, WR Cephus Johnson III, S Richard Lecounte III, WR Ryan Miller, WR David Moore, OL Raiqwon O'Neal, OLB Jose Ramirez, LB J.J. Russell, TE Tanner Taula and QB John Wolford to the practice squad.

August 31 – Signed RB **Patrick Laird** and DL **Patrick O'Connor** to the practice squad.

September 13 – Signed OL **John Molchon** to the practice squad after OL **Raiqwon O'Neal** was signed from Tampa Bay's practice squad by the Seattle Seahawks.

September 18 – Released OL **John Molchon** from the practice squad.

September 20 – Placed RB **Chase Edmonds** on Injured Reserve. Promoted DL **Pat O'Connor** from the practice squad to the active roster. Signed DT **Deadrin Senat** and OL **Logan Stenberg** to the practice squad.

October 25 – Waived CB Derrek Pitts Jr. Activated RB Chase Edmonds from Injured Reserve.

October 30 – Released LB Brandon Bouyer-Randle from the practice squad. Signed CB Derrek Pitts Jr. to the practice squad.

October 31 – Signed QB John Wolford to the active roster from the practice squad. Released DL Patrick O'Connor.

November 1 – Signed DL Patrick O'Connor to the practice squad.

November 8 – Placed OL **Silas Dzansi** on practice squad Injured Reserve. Signed CB **Don Gardner** to the practice squad.

November 15 – Released DL **C.J. Brewer** from the practice squad. Signed S **Jaquan Johnson** to the practice squad.

TAMPA BAY BUCCANEERS' 2023 PERSONNEL LOG (By Player and Coach)

| Banks, Jeremy | |
|---------------------|--|
| May 12 July 24 | Signed contract |
| July 24 | Waived |
| Barber, Taye | WR |
| May 12 Aug. 29 | Signed contract |
| Aug. 29 | Waived |
| Blankenship, Rodrig | oK |
| June 15 | Signed contract |
| June 15 Aug. 21 | Waived |
| Boniol, Chris | Coach |
| Jan. 19 | Relieved of duties |
| Bouyer-Randle, Bran | ndonLB |
| May 12 | Signed contract Waived Signed to practice squad Released from practice squad |
| Aug. 29 | Waived |
| Aug. 30 | Signed to practice squad |
| Oct. 30 | Released from practice squad |
| Brate, Cameron | TE |
| March 17 | Released |
| Brewer, C.J | DL |
| May 16 | Signed contract Waived Signed to practice squad Released from practice squad |
| Aug. 29 | Waived |
| Aug. 30 | Signed to practice squad |
| Nov. 15 | Released from practice squad |
| Brown Jr., Ronnie | RB |
| May 12 | Signed contract |
| Aug. 29 | Signed contract Waived |
| Canales, Dave | Coach |
| Feb. 16 | Named Offensive Coordinator |
| Chesley, Anthony | Named Offensive CoordinatorCB |
| Aug. 29 | Released |
| Christensen, Clyde | Coach |
| Jan. 19 | Retired |
| Christophel, Rick | Coach |
| Jan. 19 | Retired |
| Cook, Dylan | T |
| | |
| May 15 | Signed to future contract Waived |
| Dafney, Dominique | TE |
| Jan. 23 | Signed to future contract |
| Aug. 29 | Waived (Injured) |
| David, Lavonte | Signed to future contract Waived (Injured)LB |
| March 23 | Re-signed |
| Davidson, Jackie | Personnel |
| June 29 | Promoted to Vice President of Football Research |
| Dean, Jamel | CB |
| March 15 | Re-signed |
| Deckers, Evan | LS |
| May 12 | Signed contract |
| Aug. 29 | Waived |
| Dennis, SirVocea | |
| June 8 | Signed contract |
| Diaby, Yaya | |
| June 14 | Signed contract |
| Durham, Payne | |
| June 8 | Signed contract |
| | |

| Dzansi, Silas | OL |
|---|---|
| May 12 | Signed contract Waived |
| Aug. 29 | Waived |
| Aug. 30 | Signed to practice squad |
| Nov. 8 | Placed on practice squad Injured Reserve |
| Edmonds, Chase | Signed to practice squad Placed on practice squad Injured ReserveRB |
| March 20 | Signed contract |
| Sept. 20 | Placed on Injured Reserve |
| Oct. 25 | Activated from Injured Reserve |
| Edwards, George | Placed on Injured Reserve Activated from Injured ReserveCoach |
| Feb. 27 | Named Outside Linebackers Coach |
| Feiler, Matt | |
| April 17 | Signed contract |
| Fournette, Leonard. | |
| | |
| March 17 Gage, Russell | WR |
| Aug. 20 | Placed on Injured Reserve |
| Gaines, Greg | |
| March 23 | Signed contract |
| March 23 Gardner, Don | CB |
| .lan 17 | Signed to future contract |
| Aug. 29 | Waived (Injured) |
| Nov. 8 | Signed to practice squad |
| Garver, Kevin | Waived (Injured) Signed to practice squadCoach |
| Jan. 19 | Relieved of duties |
| Geiger Sr., Kaylon | WR |
| Jan. 17 | Signed to future contract Waived |
| Aug. 29 | Waived |
| Gholston, William | |
| July 25 | Re-signed |
| Cilbart III I IIIvaaaa | I D |
| Gilbert III, Ulysees | LB |
| Aug. 29 | Released |
| Aug. 29 Gill, Cam | Released OLB |
| Aug. 29 Gill, Cam | Released OLB |
| Aug. 29 Gill, Cam March 20 Greenberg, Mike | Released OLB Re-signed Personnel |
| Aug. 29 Gill, Cam March 20 Greenberg, Mike June 29 | ReleasedOLB Re-signedPersonnel Promoted to Assistant General Manager |
| Aug. 29 Gill, Cam March 20 Greenberg, Mike June 29 Greene, Mike | ReleasedOLB Re-signedPersonnel Promoted to Assistant General ManagerDL |
| Aug. 29 Gill, Cam March 20 Greenberg, Mike June 29 Greene, Mike Jan. 17 | ReleasedOLB Re-signedPersonnel Promoted to Assistant General ManagerDL Signed to future contract |
| Aug. 29 Gill, Cam March 20 Greenberg, Mike June 29 Greene, Mike Jan. 17 Haggard, Luke | ReleasedOLB Re-signedPersonnel Promoted to Assistant General ManagerDL Signed to future contractOL |
| Aug. 29 Gill, Cam March 20 Greenberg, Mike June 29 Greene, Mike Jan. 17 Haggard, Luke | ReleasedOLB Re-signedPersonnel Promoted to Assistant General ManagerDL Signed to future contractOL |
| Aug. 29 Gill, Cam March 20 Greenberg, Mike June 29 Greene, Mike Jan. 17 Haggard, Luke | ReleasedOLB Re-signedPersonnel Promoted to Assistant General ManagerDL Signed to future contractOL |
| Aug. 29 Gill, Cam | ReleasedOLB Re-signedPersonnel Promoted to Assistant General ManagerDL Signed to future contractOL Signed contract Waived Signed to practice squad |
| Aug. 29 Gill, Cam | ReleasedOLB Re-signedDL Promoted to Assistant General ManagerDL Signed to future contractOL Signed contract Waived Signed to practice squadDB |
| Aug. 29 Gill, Cam | ReleasedOLB Re-signedPersonnel Promoted to Assistant General ManagerDL Signed to future contractOL Signed contract Waived Signed to practice squadDB Signed contract |
| Aug. 29 Gill, Cam | ReleasedOLB Re-signedDL Promoted to Assistant General ManagerDL Signed to future contractOL Signed contract Waived Signed to practice squadDB Signed contract |
| Aug. 29 Gill, Cam | ReleasedOLB Re-signedDL Promoted to Assistant General ManagerDL Signed to future contractOL Signed contract Waived Signed to practice squadDB Signed contract |
| Aug. 29 Gill, Cam | ReleasedOLB Re-signedDL Promoted to Assistant General ManagerOL Signed to future contractOL Signed contract Waived Signed to practice squadDB Signed contract |
| Aug. 29 Gill, Cam | ReleasedOLB Re-signedDL Promoted to Assistant General ManagerOL Signed to future contractOL Signed contract Waived Signed to practice squadDB Signed contractT Signed to future contract WaivedT Coach |
| Aug. 29 Gill, Cam | ReleasedOLB Re-signedDL Promoted to Assistant General ManagerOL Signed to future contractOL Signed contract Waived Signed to practice squadDB Signed contractT Signed to future contract WaivedT Signed to future contract Waived |
| Aug. 29 Gill, Cam | ReleasedOLB Re-signedDL Promoted to Assistant General ManagerDL Signed to future contractOL Signed contract Waived Signed to practice squadDB Signed contractT Signed to future contract WaivedT Signed to future contract Waived |
| Aug. 29 Gill, Cam | ReleasedOLB Re-signedDL Promoted to Assistant General ManagerOL Signed to future contractOL Signed contract Waived Signed to practice squadDB Signed contractT Signed to future contract WaivedT Signed to future contract WaivedT Signed to future contract Waived |
| Aug. 29 Gill, Cam | Released |
| Aug. 29 Gill, Cam | ReleasedOLB Re-signedDL Promoted to Assistant General ManagerOL Signed to future contractOL Signed contract Waived Signed to practice squadDB Signed contractT Signed to future contract WaivedT Signed to future contract Waived |
| Aug. 29 Gill, Cam | ReleasedOLB Re-signedPersonnel Promoted to Assistant General Manager |
| Aug. 29 Gill, Cam | Released |

| Johnson III, Cephus | WD |
|----------------------------------|--|
| Aug 12 | Signed contract |
| Aug. 13 | Weissed |
| Aug. 29 | Cigned to practice equad |
| Aug. 30 | Signed contract Waived Signed to practice squadDL |
| hancey, Canjan | Circuit acuturat |
| June 14 Laird, Patrick | Signed contract |
| Laird, Patrick | RB |
| Jan. 17 | Signed to future contract |
| Aug. 29 | |
| Aug. 31 | Signed to practice squad |
| LeCounte III, Richard | dS |
| Aug. 22 | Signed |
| Aug. 22 Aug. 29 | Waived |
| Aug. 30 | Signed to practice squad |
| Leftwich, Byron | Signed to practice squad Coach |
| Jan. 19 | Relieved of duties |
| Lewis, Thaddeus | Coach |
| Feb. 27 | Promoted to Quarterbacks Coach |
| Locust, Lori | Promoted to Quarterbacks Coach |
| Jan. 19 | Relieved of duties |
| Lowe, Duron | CB |
| Jan 17 | Signed to future contract |
| Διια 13 | Signed to future contract Waived |
| Mason, Shaq | G |
| March 15 | Traded to Houston |
| March 15 Mauch, Cody | G |
| July 24 | Signed contract |
| Mayfield, Baker | OB |
| | |
| March 17 Mbanasor, Nelson | Signed contract |
| | |
| May 12 | Signed contract Waived |
| | |
| McLaughlin, Chase. | K |
| March 30 | Signed contract |
| McNair, Todd | |
| | Relieved of duties |
| Merriweather, Kaevo | |
| May 12 | Signed contract |
| Miller, Ryan | WR |
| May 12 Aug. 29 | Signed contract |
| Aug. 29 | Waived |
| Aug. 30 | Signed to practice squad |
| Molchon John | Öl |
| Sept. 13 | Signed to the practice squad Released from the practice squad |
| Sept. 18 | Released from the practice squad |
| Moore, David | WR |
| | |
| Aug. 29 | Signed contract Released |
| Aug. 29 Aug. 30 | Signed to practice squad |
| Murray, Chris | |
| Mov 12 | Signed contract |
| IVIAY IZ | Signed contract Waived (Failure to Disclose Physical Condition) |
| Aug. 29 | vvalved (Failure to Disclose Physical Condition) |
| Neal, Ryan | S |
| April 6 Nelson, Anthony | Signed contract |
| Nelson, Anthony | OLB |
| | Re-signed |
| Niese, Michael | OL |
| Jan. 18 | Signed to future contract Waived |
| Aug. 29 | Waived |
| | |

| O'Connor, Pat | DL |
|-------------------------|--|
| March 20 | Re-signed |
| Aug. 29 | Released |
| Aug. 31 | Signed to practice squad |
| Sept. 20 | Promoted to active roster |
| Oct. 31 | Released Signed to practice squad Promoted to active roster Released |
| Nov. 1 | Signed to practice squad |
| O'Neal Raigwon | OI |
| May 12 Aug. 29 | Signed contract |
| Aug. 29 | Waived |
| Aug. 30 | Signed to practice squad |
| Sept. 13 | Signed to the active roster by the Seattle Seahawks WR |
| Palmer, Trey | WR |
| June 8 | Signed contract |
| Peete, Skip | Coach |
| Feb. 27 | Named Running Backs Coach CB |
| Pitts Jr., Derrek | CB |
| May 12 Oct. 25 | Signed contract |
| Oct. 25 | Waived |
| OCI. 30 | Signed to practice squad |
| | |
| Jan. 17 Aug. 29 | Signed to future contract |
| Aug. 29 | Waived |
| Rain. David | Coacn |
| April 5 | Named Senior Offensive Analyst |
| Ramirez, Jose | OLB |
| June 8 Aug. 29 | Signed contract |
| Aug. 29 | Waived |
| | Signed to practice squad |
| Rashed Jr., Hamilca | |
| Jan. 1/ | Signed to future contract |
| Aug. 29 | Waived |
| Russell, J.J | LB |
| Jan. 18 | Signed to future contract Waived |
| Aug. 29 | VValved |
| Aug. 30 | Signed to practice squad |
| Sanders, Bob Jan. 19 | Retired |
| Scannell, Shane | |
| June 29 | Promoted to Director of Pro Scouting |
| Senat, Deadrin | nt |
| March 28 | |
| | Released |
| Sept. 20 | Signed to practice squad |
| Skule, Justin | |
| | Signed to future contract |
| Smith, Donovan | |
| March 7 | Released |
| Snowden, Charles | OLB |
| | Signed to future contract |
| Aug. 29 | Waived |
| Somerville, Jordan | |
| April 5 | Named Assistant Quarterbacks Coach |
| Spytek, John | |
| | Promoted to Assistant General Manager |
| Stenberg, Logan | OL |
| | Signed to practice squad |
| Stinnie. Aaron | G |
| March 15 | Re-signed |
| Succop, Ryan | K |
| | Released |
| | |

| Taula, Tanner | TE |
|---------------------------|--|
| May 12 Aug. 29 | Signed contract |
| Aug. 29 | Waived |
| Aug. 30 | Signed to practice squad |
| Tucker, Sean | |
| May 13 | Signed contract |
| Turner, Nolan | |
| Jan. 17 | Signed to future contract |
| Aug. 29 | Waived |
| Verity, Jake | K |
| Jan. 25 | Signed to future contract |
| June 8 | Waived |
| Warner, Kade | |
| May 12 | Signed contract |
| Aug. 29 Watts, Markees | vvaived |
| watts, warkees | ULB |
| May 15 | Signed contract |
| Wells, David | |
| Jan. 17 | Signed to future contract |
| Whitehead Jr., Kedri | |
| May 15 Williams, Rodarius | Signed contract |
| Aug 20 | Claimed off waivers from NVC |
| Mirfe Trietan | Claimed off waivers from NYG |
| April 26 | Exercised fifth-year contract option |
| Wolford, John | |
| | Signed contract |
| Aug. 29 | Released |
| • | Signed to practice squad |
| Oct. 31 | Signed to practice squad Signed to active roster |
| Young, Avery | |
| | Signed contract |
| | |

2023 TAMPA BAY BUCCANEERS REGULAR SEASON STATISTICS

| 2023 I Aug 11 Aug 19 Aug 26 | RECORD L 17-27 W 13-6 W 26-20 | WON: 4 LOS PITTSBURGH at N.Y. Jets BÄLTIMORE | T: 6 63,829 71,023 64,225 |
|--|---|---|--------------------------------------|
| Sept 10 Sept 17 Sept 25 Oct 1 | W 20-17 W 27-17 L 11-25 W 26-9 | at Minnesota CHICAGO PHILADELPHIA at New Orleans bye week | 66,741 62,976 65,426 70,003 |
| Oct 15 Oct 22 Oct 26 | L 6-20 L 13-16 L 18-24 L 37-39 | DETROIT ATLANTA at Buffalo at Houston | 65,854 62,620 70,416 70,785 |
| Nov 12 Nov 19 Nov 26 | W 20-6 L 14-27 | TENNESSEE at San Francisco at Indianapolis | 62,725 71,607 |
| Dec 3 Dec 10 Dec 17 Dec 24 | | CAROLINA at Atlanta at Green Bay JACKSONVILLE | |
| Dec 24 Dec 31 Jan 6-7 | | NEW ORLEANS at Carolina | |

| | BUCCANEERS | OPPONENTS |
|----------------------|-------------|-----------|
| TOTAL FIRST DOWNS | 181 | 201 |
| Rushing | 44 | 54 |
| Passing | 113 | 133 |
| Penalty | 24 | 14 |
| 3rd Down: Made/Att. | 56/138 | 63/135 |
| 3rd Down Pct. | 40.6% | 46.7% |
| 4th Down: Made/Att. | 7/11 | 4/10 |
| 4th Down Pct. | 63.6% | 40.0% |
| POSSESSION AVG. | 29:15 | 30:45 |
| TOTAL NET YARDS | 3047 | 3607 |
| Avg. Per Game | 304.7 | 360.7 |
| Total Plays | 619 | 634 |
| Avg. Per Play | 4.9 | 5.7 |
| NET YARDS RUSHING | 769 | 900 |
| Avg. Per Game | 76.9 | 90.0 |
| Total Rushes | 248 | 241 |
| NET YARDS PASSING | 2278 | 2707 |
| Avg. Per Game | 227.8 | 270.7 |
| Sacked/Yards Lost | 20/111 | 29/194 |
| Gross Yards | 2389 | 2901 |
| Att./Completions | 351/226 | 364/246 |
| Completion Pct. | 64.4% | 67.6% |
| Had Intercepted | 6 | 8 |
| PUNTS/AVERAGE | 45/50.0 | 36/48.3 |
| NET PUNTING AVERAGE | 42.3 | 42.5 |
| PENALTIES/YARDS | 69/516 | 65/548 |
| FUMBLES/FUMBLES LOST | 13/4 | 12/8 |
| TOUCHDOWNS | 20 | 20 |
| Rushing | 4 | 4 |
| Passing | 15 | 16 |
| Returns | 1 | 0 |
| SCORE BY QUARTERS | 1 2 3 4 | OT TOTAL |
| BUCCANEERS | 23 71 33 65 | 0 192 |

| DOCCMITELIA | | | | 20 | 11 3 | , 0 | , , | | 132 |
|-------------|----|---|----|----|-------|------|-------|---|-----|
| OPPONENTS | | | | 43 | 56 5 | 5 46 | 6 0 | | 200 |
| SCORING | TD | R | P | Rt | PAT | 2P | FG | s | PTS |
| McLaughlin | 0 | 0 | 0 | 0 | 17/17 | 0 | 17/19 | 0 | 68 |
| Evans | 7 | 0 | 7 | 0 | 0/0 | 0 | 0/0 | 0 | 42 |
| White, R. | 5 | 4 | 1 | 0 | 0/0 | 0 | 0/0 | 0 | 30 |
| Otton | 3 | 0 | 3 | 0 | 0/0 | 1 | 0/0 | 0 | 20 |
| Palmer | 2 | 0 | 2 | 0 | 0/0 | 0 | 0/0 | 0 | 12 |
| Godwin | 1 | 0 | 1 | 0 | 0/0 | 1 | 0/0 | 0 | 8 |
| Barrett | 1 | 0 | 0 | 1 | 0/0 | 0 | 0/0 | 0 | 6 |
| Thompkins | 1 | 0 | 1 | 0 | 0/0 | 0 | 0/0 | 0 | 6 |
| BUCCANEERS | 20 | 4 | 15 | 1 | 17/17 | 2-3 | 17/19 | 0 | 192 |
| OPPONENTS | 20 | 4 | 16 | 0 | 16/16 | 1-4 | 20/22 | 0 | 200 |

SACKS: Vea 5.5, Barrett 4.0, Diaby 4.0, David 3.0, Tryon-Shoyinka 3.0, Kancey 2.0, Nelson 2.0, White 2.0, Winfield 2.0, Gill 1.0, Hall 0.5. Buccaneers 29.0, Opponents 20.0.

FUM/LOST: Mayfield 5/1, Thompkins 3/1, Camarda 1/0, Otton 1/1, Palmer 1/0, Wells 1/0, R. White 1/1.

| RUSHING | No | Yds | Avg | Lg | TD |
|------------|-----|-----|------|----|----|
| White, R. | 141 | 459 | 3.3 | 16 | 4 |
| Mayfield | 41 | 139 | 3.4 | 31 | 0 |
| Thompkins | 5 | 50 | 10.0 | 17 | 0 |
| Vaughn | 24 | 42 | 1.8 | 9 | 0 |
| Edmonds | 18 | 37 | 2.1 | 14 | 0 |
| Tucker | 15 | 23 | 1.5 | 7 | 0 |
| Godwin | 1 | 14 | 14.0 | 14 | 0 |
| Palmer | 1 | 6 | 6.0 | 6 | 0 |
| Jarrett | 1 | 0 | 0.0 | 0 | 0 |
| Trask | 1 | -1 | -1.0 | -1 | 0 |
| BUCCANEERS | 248 | 769 | 3.1 | 31 | 4 |
| OPPONENTS | 241 | 900 | 3.7 | 29 | 4 |

| RECEIVING | No | Yds | Avg | Lg | TD |
|------------|-----|------|------|-----|----|
| Godwin | 50 | 561 | 11.2 | 42 | 1 |
| Evans | 48 | 780 | 16.3 | 70 | 7 |
| White, R. | 41 | 354 | 8.6 | 43t | 1 |
| Otton | 34 | 303 | 8.9 | 27 | 3 |
| Palmer | 21 | 210 | 10.0 | 26 | 2 |
| Thompkins | 14 | 78 | 5.6 | 26 | 1 |
| Edmonds | 5 | 24 | 4.8 | 11 | 0 |
| Jarrett | 4 | 60 | 15.0 | 41 | 0 |
| Durham | 3 | 21 | 7.0 | 8 | 0 |
| Tucker | 2 | 9 | 4.5 | 6 | 0 |
| Vaughn | 2 | 2 | 1.0 | 3 | 0 |
| Wells | 2 | -10 | -5.0 | 1 | 0 |
| Hainsey | 0 | -3 | 0.0 | -3 | 0 |
| BUCCANEERS | 226 | 2389 | 10.6 | 70 | 15 |
| OPPONENTS | 246 | 2901 | 11.8 | 76t | 16 |

| INTERCEPTIONS | No | Yds | Avg | Lg | TD |
|---------------|----|-----|------|----|----|
| Izien | 2 | 18 | 9.0 | 14 | 0 |
| Delaney | 2 | 4 | 2.0 | 4 | 0 |
| Winfield | 1 | 28 | 28.0 | 28 | 0 |
| White, D. | 1 | 26 | 26.0 | 26 | 0 |
| Barrett | 1 | 4 | 4.0 | 4 | 1 |
| Gholston | 1 | 0 | 0.0 | 0 | 0 |
| BUCCANEERS | 8 | 80 | 10.0 | 28 | 1 |
| OPPONENTS | 6 | 22 | 3.7 | 18 | 0 |

| PUNTING | No | Yds | Avg | Net | ТВ | In20 | Lg | Bk |
|-----------|----|------|------|------|----|------|----|----|
| Camarda | 45 | 2249 | 50.0 | 42.3 | 4 | 19 | 74 | 0 |
| BUCS | 45 | 2249 | 50.0 | 42.3 | 4 | 19 | 74 | 0 |
| ODDONENTS | 26 | 1737 | 18.3 | 12.5 | 2 | 12 | 62 | 0 |

| PUNT RETURNS | Ret | FC | Yds | Avg | Lg | TD |
|--------------|-----|----|-----|------|----|----|
| Thompkins | 16 | 8 | 147 | 9.2 | 51 | 0 |
| BUCCANEERS | 16 | 8 | 147 | 9.2 | 51 | 0 |
| OPPONENTS | 22 | 6 | 267 | 12.1 | 52 | 0 |

| KICKOFF RETURNS | Ret | Yds | Avg | Lg | TD |
|-----------------|-----|-----|------|----|----|
| Thompkins | 14 | 281 | 20.1 | 32 | 0 |
| BUCCANEERS | 14 | 281 | 20.1 | 32 | 0 |
| OPPONENTS | 15 | 277 | 18.5 | 30 | 0 |

| FIELD GOALS | 1-19 | 20-29 | 30-39 | 40-49 | 50+ | Lg |
|-------------|------|-------|-------|-------|-----|----|
| McLaughlin | 0/0 | 5/5 | 7/7 | 1/2 | 4/5 | 57 |
| BUCCANEERS | 0/0 | 5/5 | 7/7 | 1/2 | 4/5 | 57 |
| OPPONENTS | 0/0 | 6/6 | Q/Q | 2/2 | 3/5 | 52 |

 $\label{eq:mcLaughlin: (36G, 57G) (26G, 40B, 25G) (33G) (51G, 28G) (33G, 36G) (24G, 36G) (50B, 57G) (35G, 49G, 55G) (25G, 35G) ()$

OPPONENTS: (25G) (52G) (36G, 38G, 26G) (37G, 32G, 44G) (30G, 52WR, 36G) (24G, 41G, 51G) (37G) (50G, 29G) (38G, 51WR, 27G) (37G, 28G)

| PASSING | Att | Comp | Yds | Cmp% | Yds/Att | TD | TD% | INT | INT% | Lg | Sack/Lost | Rating |
|------------|-----|------|------|------|---------|----|-----|-----|------|-----|-----------|--------|
| Mayfield | 350 | 226 | 2389 | 64.6 | 6.83 | 15 | 4.3 | 6 | 1.7 | 70 | 20/111 | 91.5 |
| Godwin | 1 | 0 | 0 | 0.0 | 0.00 | 0 | 0.0 | 0 | 0.0 | 0 | 0/0 | 39.6 |
| BUCCANEERS | 351 | 226 | 2389 | 64.4 | 6.81 | 15 | 4.3 | 6 | 1.7 | 70 | 20/111 | 91.2 |
| OPPONENTS | 364 | 246 | 2901 | 67.6 | 7.97 | 16 | 4.4 | 8 | 2.2 | 76t | 29/194 | 97.1 |

2023 BUCCANEERS REGULAR SEASON DEFENSIVE STATISTICS

| Player | Solo | | kles Total | TFL | Sack | Sacks Yds | овн | Ir INT | iterce Yds | ption TD | s PD | FF | Fum FR | | TD |
|----------------------|------|------------------|---------------|-----|-----------|--------------|----------|-------------|---------------|-------------|----------|--------------|-----------|---|----|
| Lavonte David | 58 | 32 | 90 | 14 | 3.0 | 25.0 | 3 | - | <u> </u> | - | 3 | 1 | <u> </u> | | |
| Antoine Winfield Jr. | 39 | 32 | 71 | 2 | 2.0 | 14.0 | 4 | 1 | 28 | 0 | 7 | 3 | 3 | 0 | 0 |
| Devin White | 35 | 27 | 62 | 3 | 2.0 | 13.0 | 5 | 1 | 26 | 0 | 3 | _ | _ | - | - |
| Ryan Neal | 39 | <u>2</u> 7 21 | 60 | 2 | <u>2.</u> | +5.0 | <u>.</u> | | <u></u> | <u>ٽ</u> | <u>.</u> | - | ····· | | - |
| Jamel Dean | 36 | 12 | 48 | - | _ | _ | _ | _ | _ | _ | 3 | _ | 1 | 7 | 0 |
| Shaquil Barrett | 26 | 11 | 37 | 3 | 4.0 | 22.0 | 8 | 1 | 4 | 1 | 2 | 2 | - | - | _ |
| Christian Izien | 24 | 10 | 34 | | <u></u> - | | 1 | | 18 | | | . | - | - | |
| Vita Vea | 23 | 8 | 31 | 8 | 5.5 | 31.5 | 9 | _ | - | - | - | 2 | _ | _ | _ |
| Carlton Davis | 21 | 6 | 27 | - | - | - | - | _ | _ | _ | 4 | - | _ | _ | _ |
| Zyon McCollum | 20 | 7 | 27 | - | - | - | - | - | - | - | 3 | - | - | - | - |
| Joe Tryon-Shoyinka | 19 | 6 | 25 | 6 | 3.0 | 21.0 | 5 | _ | _ | _ | 1 | _ | 1 | 0 | 0 |
| Anthony Nelson | 10 | 8 | 18 | 3 | 2.0 | 16.0 | 5 | _ | _ | _ | _ | _ | _ | _ | _ |
| Greg Gaines | 5 | 12 | 17 | | - | - | 4 | - | - | - | 2 | - | - | - | - |
| Yaya Diaby | 11 | 4 | 15 | 7 | 4.0 | 25.0 | 5 | _ | _ | _ | _ | _ | 1 | 0 | 0 |
| Will Gholston | 7 | 5 | 12 | _ | _ | _ | _ | 1 | 0 | 0 | 2 | - | - | _ | - |
| Calijah Kancey | 8 | 3 | 11 | 6 | 2.0 | 18.0 | 7 | - | - | - | - | - | - | - | - |
| Dee Delaney | 7 | 2 | 9 | - | - | - | - | 2 | 4 | 0 | 3 | - | - | - | - |
| Logan Hall | 5 | 4 | 9 | 1 | 0.5 | 1.5 | 1 | - | - | - | 1 | - | 1 | 0 | 0 |
| Mike Greene | 2 | 4 | 6 | - | - | - | - | - | - | - | - | - | - | - | - |
| Cam Gill | 2 | 2 | 4 | - | 1.0 | 7.0 | 1 | - | - | - | - | 1 | - | - | - |
| Kaevon Merriweather | 2 | 2 | 4 | - | - | - | - | - | - | - | - | - | - | - | - |
| Josh Hayes | 1 | 2 | 3 | - | - | - | - | - | - | - | - | - | - | - | - |
| SirVocea Dennis | 1 | 1 | 2 | - | - | - | - | - | - | - | - | - | - | - | - |
| Derrek Pitts | 1 | 0 | 1 | - | - | - | - | - | - | - | - | - | - | - | - |
| Deadrin Senat | 1 | 0 | 1 | - | - | - | - | - | - | - | - | - | - | - | - |
| Markees Watts | 1 | 0 | 1 | - | - | - | 1 | - | - | - | - | - | - | - | - |
| Totals | 404 | 221 | 625 | 57 | 29.0 | ### | 59 | 8 | 80 | 1 | 36 | 9 | 7 | 7 | 0 |

2023 REGULAR SEASON SPECIAL TEAMS STATISTICS

| | т | ackles | 5 | Fu | mbles | |
|---------------------|------|--------|-------|----|-------|----|
| Player | Solo | Ast. | Total | FF | FR | TD |
| Josh Hayes | 6 | 3 | 9 | - | - | |
| K.J. Britt | 7 | 1 | 8 | - | - | - |
| Kaevon Merriweather | 4 | 1 | 5 | - | - | - |
| Ko Kieft | 2 | 2 | 4 | - | - | - |
| SirVocea Dennis | 3 | 0 | 3 | - | - | - |
| Cam Gill | 1 | 2 | 3 | - | - | - |
| Zyon McCollum | 2 | 0 | 2 | - | - | - |
| Christian Izien | 1 | 1 | 2 | - | - | - |
| Zach Triner | 1 | 1 | 2 | - | - | - |
| Rakim Jarrett | 1 | 0 | 1 | - | - | - |
| Ryan Neal | 1 | 0 | 1 | - | - | - |
| Derrek Pitts | 1 | 0 | 1 | - | - | - |
| Sean Tucker | 1 | 0 | 1 | - | - | - |
| Chase Edmonds | 0 | 1 | 1 | - | - | - |
| Anthony Nelson | 0 | 1 | 1 | - | - | - |
| J.J. Russell | 0 | 1 | 1 | - | - | - |
| | | | | | | |
| | | | | | | |
| Totals | 31 | 14 | 45 | 0 | 0 | 0 |

Return Touchdowns

4-yard interception return by Shaquil Barrett, vs. Chicago, 9/17/23

Safeties

| | Blocked | Kick | (S | |
|--------|---------|------|-----|------|
| | | FG | PAT | Punt |
| | | 0 | 0 | 0 |
| Totals | | 0 | 0 | 0 |

| Own Fumbles | | | | | | | | | | | |
|-----------------|---------|------|----|-----|--|--|--|--|--|--|--|
| | Total L | .ost | OR | ООВ | | | | | | | |
| Jake Camarda | 1 | 0 | 1 | 0 | | | | | | | |
| Baker Mayfield | 5 | 1 | 4 | 0 | | | | | | | |
| Cade Otton | 1 | 1 | 0 | 0 | | | | | | | |
| Trey Palmer | 1 | 0 | 1 | 0 | | | | | | | |
| Deven Thompkins | 3 | 1 | 1 | 1 | | | | | | | |
| David Wells | 1 | 0 | 1 | 0 | | | | | | | |
| Rachaad White | 1 | 1 | 0 | 0 | | | | | | | |
| Totals | 13 | 4 | 8 | 1 | | | | | | | |

| Miscellaneous Tackles/FRs | | | | | | | | | | | | |
|---------------------------|------|-----|----|----|--|--|--|--|--|--|--|--|
| | SOLO | AST | FF | FR | | | | | | | | |
| Jake Camarda | 0 | 0 | 0 | 1 | | | | | | | | |
| Mike Evans | 0 | 0 | 0 | 1 | | | | | | | | |
| Matt Feiler | 1 | 0 | 0 | 0 | | | | | | | | |
| Chris Godwin | 1 | 1 | 0 | 0 | | | | | | | | |
| Robert Hainsey | 0 | 0 | 0 | 1 | | | | | | | | |
| Baker Mayfield | 0 | 0 | 0 | 3 | | | | | | | | |
| Deven Thompkins | s 1 | 1 | 0 | 0 | | | | | | | | |
| Rachaad White | 1 | 0 | 0 | 0 | | | | | | | | |
| Tristan Wirfs | 1 | 0 | 0 | 1 | | | | | | | | |
| Totals | 5 | 2 | 0 | 7 | | | | | | | | |
| | | | | | | | | | | | | |

2023 BUCCANEERS PARTICIPATION CHART

| N = Not on Roster | | Izes/h | iys. Ui | | Perforn | 1 1 | 2 | 3 | 4 | 5 5 | 6 | 7 | 8 | 9 | 10 | 11 | | 13 | 14 | 15 | 16 | 1 |
|--|-------------|----------|---------|--------------|---------|-----------|-----------|-----------|-----------|-----------|-----------|-----------|----------|-----------|-----------|------|-----------|------|--|-----|----|-----------|
| | P O S | G | G | D N P | I | 0min | CHI | PHI | 4 @no | DET | ATL | / @buf | hou | 9 TEN | 10 @sf | 0ind | 12 CAR | @atl | 14 @gb | JAX | NO | 17 @ca |
| Player | | <u> </u> | S | 1 | A | | OLD. | OLD. | OLD. | OLD. | OLD. | OLD. | OLD. | OL D | OLD. | | | | | | | |
| Barrett, Shaquil Bouyer-Randle, Brandon | OLB LB | 10 | | | | OLB PS | OLB N | OLB N | OLB N | | | | | | | |
| Brewer, C.J. | DL | | | | | PS | PS | PS | N | | | | | | | |
| Britt, K.J. | LB | 10 | _ | _ | _ | P | P | P | P | P | P | P | P | P | P | | | | | | | |
| Camarda, Jake | Р | 10 | | 0 | 0 | Р | Р | Р | Р | Р | Р | Р | Р | Р | Р | | | | | | | |
| David, Lavonte | LB | 10 | 10 | 0 | 0 | LB | LB | LB | LB | | | | | | | |
| Davis, Carlton | CB | 7 | | 7 0 | | СВ | IA | IA | СВ | СВ | СВ | СВ | СВ | IA | СВ | | | | | | | |
| Dean, Jamel | CB | 9 | | | | СВ | СВ | СВ | IA | СВ | СВ | СВ | СВ | CB | СВ | | | | | | | |
| Delaney, Dee | CB | 10 | | 1 | _ | P | Р | Р | Р | P P | P | P | P | P P | P | | | | | | | |
| Dennis, Sirvocea | LB OLB | 10 | | | | P P | IA D | IA D | IA D | P | P | P D | P | P | P | | | | | | | |
| Diaby, Yaya Durham, Payne | TE | 6 | | | | IA | IA | IA | IA | P | P | P | P | TE | P | | | | | | | |
| Ozansi, Silas | T | | _ | ' | _ | PS | PS | PS-IR | PS-IR | | | | | | | |
| Edmonds, Chase | RB | 6 | | | | P | P | IR | IR | IR | IR | P | P | P | P | | | | | | | |
| Evans, Mike | WR | 10 | 10 | 0 | 0 | WR | WR | WR | WR | | | | | | | |
| eiler, Matt | G | 6 | 6 | 6 0 | 4 | LG | LG | LG | LG | LG | LG | IA | IA | IA | IA | | | | | | | |
| Gage, Russell | WR | C | | 0 | | IR | IR | IR | IR | | | | | | | |
| Gaines, Greg | DL | 10 | _ | 1 0 | _ | Р | Р | Р | Р | Р | Р | NT | Р | Р | Р | | | | | | | |
| Gardner, Don | СВ | (| | | | N | N | N | N | N | N | N | N | PS | PS-IR | | | | | | | |
| Gholston, Will | DL | 10 | | 0 | | P D | P | P | P | P | P | P | DL D | P | P | | | | | | | |
| Gill, Cam Godwin, Chris | OLB WR | 10 | 1 | 1 | | P WR | P WR | P WR | IA WR | | | | | | | |
| Godwin, Chris Goedeke, Luke | T | 10 | | | | RT | | RT | RT | | | | | | | |
| Greene, Mike | DL | 10 | | | | P | DL | DL | P | P | P | P | P | P | P | | | | | | | |
| Haggard, Luke | G | (| | _ | _ | PS | PS . | PS | PS | | | | | | | |
| Hainsey, Robert | С | 10 | | | | С | С | С | С | С | С | С | С | С | С | | | | | | | |
| Hall, Logan | DL | ٤ | | | 1 | DL | DL | DL | DL | DL | DL | Р | IA | DL | DL | | | | | | | |
| Hayes, Josh | CB | 9 | 0 | 0 | 1 | Р | Р | Р | Р | Р | Р | Р | Р | IA | Р | | | | | | | |
| saac, Keenan | CB | 2 | | | | PS | PS | PS | PSE-P | PS | PS | PS | PS | PSE-P | PS | | | | | | | |
| zien, Christian | S | 10 | _ | 1 | _ | Р | Р | Р | S | Р | Р | S | Р | P | Р | | | | | | | |
| Jarrett, Rakim | WR | 10 | | | | P | P | P | P | P | P | P | P | P | P | | | | | | | |
| Jensen, Ryan | C WR | 0 | | | | IR PS | IR PS | IR PS | IR PS | | | | | | | |
| Johnson, Cephus Johnson, Jaquan | S | | _ | _ | _ | N | N | N | N | N | N | N | N | N | PS | | | | | | | |
| Kancey, Calijah | DL | 7 | | | | DL | IA | IA | IA | DL | DL | DL | | DL | DL | | | | | | | |
| Kieft, Ko | TE | 10 | | _ | | TE | P | TE | TE | TE | TE | P | P | P | TE | | | | | | | |
| _aird, Patrick | RB | (|) (| 0 | | PS | PS | PS | PS | | | | | | | |
| _eCounte, Richard | S | 1 | (|) 1 | 0 | PS | PS | PS | PS | PS | PS | PSE-DI | PS | PS | PSE-P | | | | | | | |
| _everett, Nick | G | 2 | 2 (| 4 - | _ | DNP | DNP | DNP | DNP | DNP | Р | Р | DNP | DNP | DNP | | | | | | | |
| Mauch, Cody | G | 10 | | | | RG | RG | RG | RG | | | | | | | |
| Mayfield, Baker | QB | 10 | | | | QB | QB | QB | QB | | | | | | | |
| McCollum, Zyon | CB | 10 | _ | ÷ | 1 | P | СВ | CB P | СВ | Р | Р | P | Р | СВ | P | | | | | | | |
| McLaughlin, Chase Merriweather, Kaevon | K S | 10 | | | | P P | P D | P | P D | P D | P D | IA | P D | P D | S | | | | | | | |
| Willer, Ryan | WR | 0 | | | | PS | PS | PS | PS | | | | | | | |
| Wolchon, John | G | | _ | 4 - | | N | PS | N | N | N | N | N | | N | N | | | | | | | |
| Moore, David | WR | | | | | PS | PS | PS | PS | | | | | | | |
| Neal, Ryan | S | 9 | 9 | 9 0 | 1 | s | S | S | s | S | S | S | S | s | IA | | | | | | | |
| Nelson, Anthony | OLB | 9 |) (| 0 | 1 | Р | Р | Р | Р | IA | Р | Р | Р | Р | Р | | | | | | | |
| O'Connor, Patrick | OLB | 4 | | 0 | | PS | PSE-P | Р | Р | IA | IA | IA | PSE-P | PS | PS | | | | | | | |
| O'Neal, Raiqwon | T | C | _ | | | PS | N | N | N | N | N | N | N | N | N | | | | <u> </u> | | | |
| Otton, Cade | TE | 10 | | | | TE | TE | TE | TE | TE | TE - | TE | TE | TE | TE | | | | | | | |
| Palmer, Trey | WR | 10 | | | | P | P | l D | la In | P | P | WR | WR | P | P | | | | | | | |
| Pitts, Derrek Ramirez, Jose | CB OLB | (| _ | 1 | _ | IA PS | P PS | P PS | IA PS | IA PS | IA PS | N PS | PS PS | PS PS | PS PS | | | | | | | |
| Ramirez, Jose Russell, J.J. | LB | 3 | | | | PS PS | PSE-P | | PSE-P | PS PS | PS PS | PS PS | | PS PS | PS PS | | | | | | | |
| Russell, J.J. Senat, Deadrin | DL | 1 | | | | N | N | PSE-IA | | PS | PS | PSE-P | PS | PS PS | PS | | | | | | | |
| Skule, Justin | T | 10 | _ | _ | _ | P | Р | P | P | P | P | P | P | P | P | | | | | | | |
| Stenberg, Logan | G | | | | | N | N | PS | PS | PS | PS | PS | PS . | PS | PS | | | | | | | |
| Stinnie, Aaron | G | 6 | 5 4 | 4 | 0 | DNP | DNP | Р | DNP | DNP | Р | LG | LG | LG | LG | | | | | | | |
| Taula, Tanner | TE | C |) (| 0 | 0 | PS | PS | PS | PS | | | | | | | |
| Thompkins, Deven | WR | 10 | 1 | 0 | | Р | WR | Р | Р | Р | Р | Р | Р | Р | Р | | | | | | | |
| Trask, Kyle | QB | 1 | _ | 1 - | _ | DNP | DNP | Р | DNP | | | | | | | <u> </u> |
| Triner, Zach | LS | 10 | | | | P | P | P | P oı - | P ou = | P | P | P | P oı - | P | | | | | | | |
| Tryon-Shoyinka, Joe | OLB | 10 | | | | OLB | | OLB | OLB | | | | | | | |
| Tucker, Sean | RB RB | 8 | | | _ | P IA | P IA | г Б | <u>г</u> | Р | P P | IA P | IA P | IA | IA | | | | | | | \vdash |
| √aughn, Ke'Shawn √ea, Vita | NT | 6 | | | | NT | NT | NT | NT | NT | NT | IA | | NT | NT | | | | | | | |
| vea, viia Walton, Brandon | T | 4 | | | | IA | IA | IA | IA | IA | IA | "` Р | P | P | P | | | | | | | |
| Watts, Markees | OLB | 2 | _ | 1 | _ | IA | IA | IA | IA | DNP | IA | IA | IA | Р | Р | | | | 1 | | | |
| Wells, David | TE | 4 | | | | P | Р | Р | Р | IA | IA | IA | IA | IA | IA | | | | | | | |
| White, Devin | LB | 10 | | | | LB | LB | LB | LB | | | L | L | | L | L |
| White, Rachaad | RB | 10 | | + | _ | | RB | RB | RB | RB | RB | RB | RB | RB | RB | | | | | | | |
| Winfield, Antoine Jr. | S | 10 | 10 | 0 | 0 | s | S | s | s | s | s | s | S | s | s | | | | | | | |
| Wirfs, Tristan | T | 10 | 10 | 0 | 0 | LT PS | LT PS | LT PS | LT PS | LT PS | LT PS | LT | LT IA | LT IA | LT | | | | | | | <u> </u> |
| | QB | (| | | | | | | | | | PS | | | IA | | | | | | | |

THE LAST TIME

(Regular Season Only, * Denotes Only Time Accomplished)

--- INDIVIDUAL ---

100 YARDS RUSHING

By Buccaneers --- 105 by Rachaad White, vs. Seattle, 11/13/22 By Opponents --- 130 by D'Andre Swift, vs. Philadelphia, 9/25/23

TWO 100-YARD RUSHERS IN SAME GAME

By Buccaneers --- 128 by Mike Alstott and 115 by Warrick Dunn, vs. Minnesota, 11/1/98 *

By Opponents --- 152 by DeAngelo Williams and 110 by Jonathan Stewart, vs. Carolina, 10/18/09

150 YARDS RUSHING

By Buccaneers --- 192 by Ronald Jones, at Carolina, 11/15/20 By Opponents --- 159 by Ezekiel Elliott, at Dallas, 12/18/16

200 YARDS RUSHING

By Buccaneers --- 235 by Doug Martin, at Philadelphia, 11/22/15 By Opponents --- 215 by Barry Sanders, vs. Detroit, 10/12/97

300 YARDS PASSING

By Buccaneers --- 317 by Baker Mayfield, vs. Chicago, 9/17/23 By Opponents --- 333 by Brock Purdy, at San Francisco, 11/19/23

400 YARDS PASSING

By Buccaneers --- 423 by Tom Brady, vs. Carolina, 1/1/23 By Opponents --- 470 by C.J. Stroud, at Houston, 11/5/23

100 YARDS RECEIVING

By Buccaneers --- 143 by Mike Evans, vs. Tennessee, 11/12/23
By Opponents --- 156 by Brandon Aiyuk, at San Francisco, 11/19/23

TWO 100-YARD RECEIVERS IN SAME GAME

By Buccaneers --- 207 by Mike Evans and 120 by Chris Godwin, vs. Carolina, 1/1/23

By Opponents --- 153 by Noah Brown, 130 by Dalton Schultz and 114 by Tank Dell, at Houston, 11/5/23

150 YARDS RECEIVING

By Buccaneers --- 171 by Mike Evans, vs. Chicago, 9/17/23

By Opponents --- 156 by Brandon Aiyuk, at San Francisco, 11/19/23

200 YARDS RECEIVING

By Buccaneers --- 207 by Mike Evans, vs. Carolina, 1/1/23 By Opponents --- 163 by Calvin Ridley, at Atlanta, 12/20/20

10 OR MORE RECEPTIONS

By Buccaneers --- 10 by Mike Evans, vs. Carolina, 1/1/23 By Opponents --- 10 by Dalton Schultz, at Houston, 11/5/23

FIVE TOUCHDOWN PASSES

By Buccaneers --- Tom Brady, vs. Miami, 10/10/21 By Opponents --- C.J. Stroud, at Houston, 11/5/23

FOUR TOUCHDOWN PASSES

By Buccaneers --- Tom Brady, at Atlanta, 12/5/21
By Opponents --- C.J. Stroud (5), at Houston, 11/5/23

THREE TOUCHDOWN PASSES

By Buccaneers --- Baker Mayfield, at New Orleans, 10/1/23 By Opponents --- Brock Purdy, at San Francisco, 11/19/23

FOUR TOUCHDOWN RECEPTIONS

By Buccaneers --- Jimmie Giles, at Miami, 10/20/85 *
By Opponents --- Jerry Rice, vs. San Francisco, 11/14/93

THREE TOUCHDOWN RECEPTIONS

By Buccaneers --- Mike Evans, vs. Carolina, 1/1/23
By Opponents --- Tyreek Hill, vs. Kansas City, 11/29/20

TWO TOUCHDOWN RECEPTIONS

By Buccaneers --- Cade Otton, at Houston, 11/5/23
By Opponents --- Tank Dell, at Houston, 11/5/23

THREE RUSHING TOUCHDOWNS

By Buccaneers --- Leonard Fournette, at Indianapolis, 11/28/21

By Opponents --- Cam Newton, vs. Carolina, 12/4/11

TWO RUSHING TOUCHDOWNS

By Buccaneers --- Rachaad White, at Houston, 11/5/23
By Opponents --- Antonio Gibson, at Washington, 11/14/21

ONE RUSHING TOUCHDOWN AND ONE RECEIVING TOUCHDOWN

By Buccaneers --- Leonard Fournette, vs. Atlanta, 10/9/22

By Opponents --- Christian McCaffrey, at San Francisco, 12/11/22

FOUR FIELD GOALS

By Buccaneers --- Ryan Succop, at Arizona, 12/25/22

By Opponents --- Younghoe Koo (5), vs. Atlanta, 12/29/19

THREE FIELD GOALS

By Buccaneers --- Chase McLaughlin, at Houston, 11/5/23 By Opponents --- Younghoe Koo, vs. Atlanta, 10/22/23

TWO INTERCEPTIONS

By Buccaneers --- Jamel Dean, at New Orleans, 9/18/22 By Opponents --- Marco Wilson, at Arizona, 12/25/22

TWO SACKS

By Buccaneers --- Yaya Diaby, at San Francisco, 11/19/23 By Opponents --- Justin Houston, vs. Baltimore, 10/27/23

THREE SACKS

By Buccaneers --- Devin White, at Atlanta, 12/20/20 By Opponents --- Mario Addison, at Carolina, 11/4/18

RUN OF 25 OR MORE YARDS

By Buccaneers --- 31 by Baker Mayfield, vs. Atlanta, 10/22/23

By Opponents --- 29 and 26 by D'Andre Swift, vs. Philadelphia, 9/25/23

RUN OF 50 OR MORE YARDS

By Buccaneers --- 55t by Ke'Shawn Vaughn, at Carolina, 12/26/21 By Opponents --- 60 by D'Onta Foreman, at Carolina, 10/23/22

RECEPTION OF 50 OR MORE YARDS

By Buccaneers --- 53 by Mike Evans, at Houston, 11/5/23

By Opponents --- 76t by Brandon Aiyuk, at San Francisco, 11/19/23

RECEPTION OF 75 OR MORE YARDS

By Buccaneers --- 75t by DeSean Jackson, at L.A. Rams, 9/26/21 By Opponents --- 76t by Brandon Aiyuk, at San Francisco, 11/19/23

FIELD GOAL OF 50 OR MORE YARDS

By Buccaneers --- 55 by Chase McLaughlin, at Houston, 11/5/23 By Opponents --- 50 by Ka'imi Fairbairn, at Houston, 11/5/23

PUNT OF 70 OR MORE YARDS

By Buccaneers --- 73 by Jake Camarda, vs. Philadelphia, 9/25/23 By Opponents --- 79 by Britton Colquitt, vs. Cleveland, 10/21/18

KICKOFF RETURNED FOR A TOUCHDOWN

By Buccaneers --- 89 yards by Micheal Spurlock, at Atlanta, 11/7/10 By Opponents --- 106 yards by Alvin Kamara, vs. New Orleans, 12/31/17

PUNT RETURNED FOR A TOUCHDOWN

By Buccaneers --- 77 yards by Micheal Spurlock, at New Orleans, 12/27/09

By Opponents --- 74 yards by Jamal Agnew, at Detroit, 12/26/20

INTERCEPTION RETURNED FOR A TOUCHDOWN

By Buccaneers --- 4 yards by Shaquil Barrett, vs. Chicago, 9/17/23 By Opponents --- 3 yards by Marlon Davidson, at Atlanta, 12/5/21

FUMBLE RETURNED FOR A TOUCHDOWN

By Buccaneers --- 91 yards by Devin White, vs. Atlanta, 12/29/19 By Opponents --- 69 yards by Jaylon Smith, at Dallas, 12/23/18

BLOCKED PUNT

By Buccaneers --- Patrick O'Connor, at Detroit (Sam Martin), 9/27/20
By Opponents --- Taysom Hill, vs. New Orleans (Bryan Anger), 12/9/18

BLOCKED PUNT RETURNED FOR A TOUCHDOWN

By Buccaneers --- 29 yards by Adam Hayward, vs. San Diego, 11/11/12 By Opponents --- 7 yards by Justin Hardee, at New Orleans, 11/5/17

BLOCKED FIELD GOAL

By Buccaneers --- Patrick O'Connor, vs. Baltimore, 10/27/23

By Opponents --- Shaq Lawson, at Buffalo, 10/26/23

BLOCKED FIELD GOAL RETURNED FOR A TOUCHDOWN

By Buccaneers --- 53 yards by Donnie Abraham, at Minnesota (Gary Anderson kick

blocked by Warren Sapp), 10/9/00

By Opponents --- NONE

BLOCKED PAT

By Buccaneers --- Will Gholston, at Carolina, 12/24/17 By Opponents --- Bravvion Roy, at Carolina, 11/15/20

MISSED PAT

By Buccaneers --- Ryan Succop, vs. Carolina, 1/1/23

By Opponents --- Brian Johnson, at New Orleans, 10/31/21

TWO-POINT CONVERSION

By Buccaneers --- Baker-Mayfield-Cade Otton pass, at Buffalo, 10/26/23

By Opponents --- C.J. Stroud run, at Houston, 11/5/23

SAFETY

By Buccaneers --- Shaquil Barrett (tackled Jeff Driskel in end zone), at Denver, 9/27/20

By Opponents --- Nicholas Morrow (tackle Rachaad White in end zone), vs. Philadelphia, 9/25/23

-- TEAM --

SCORED 40 OR MORE POINTS

By Buccaneers --- Tampa Bay 41, Carolina 17, 1/9/22
By Opponents --- Kansas City 41, Tampa Bay 31, 10/2/22

WON BY 20 OR MORE POINTS

By Buccaneers --- Tampa Bay 41, Carolina 17, 1/9/22

By Opponents --- San Francisco 35, Tampa Bay 7, 12/11/22

WON GAME AFTER TRAILING BY 10 OR MORE POINTS

By Buccaneers --- Tampa Bay 30, Carolina 24 (after down 14-0), 1/1/23 By Opponents --- Houston 39, Tampa Bay 37 (after down 20-10), 11/5/23

WON GAME IN OVERTIME

By Buccaneers --- Tampa Bay 19, Arizona 16 (Succop 40 FG), 12/25/22

By Opponents --- Cleveland 23, Tampa Bay 17 (N.Chubb 3 run), 11/27/22

WON GAME IN LAST MINUTE OF REGULATION

By Buccaneers --- Tampa Bay 16, L.A. Rams 13 (Cade Otton 1 rec.,

0:09 left), 11/6/22

By Opponents --- Houston 39, Tampa Bay 37 (Tank Dell 15 rec.

0:06 left), 11/5/23

WON GAME ON NATIONAL TV

By Buccaneers --- Tampa Bay 19, Arizona 16 (NBC Sunday Night), 12/25/22

By Opponents --- Philadelphia 25, Tampa Bay 11 (ESPN Monday Night), 9/25/23

WON BY SHUTOUT

By Buccaneers --- Tampa Bay 21, San Francisco 0, 11/31/10

By Opponents --- New Orleans 9, Tampa Bay 0, 12/19/21

500 OR MORE TOTAL NET YARDS OF OFFENSE

By Buccaneers --- 558, vs. Miami, 10/10/21

By Opponents --- 543, vs. Kansas City, 11/29/20

400 OR MORE TOTAL NET YARDS OF OFFENSE

By Buccaneers --- 437, vs. Chicago, 9/17/23

By Opponents --- 420, at San Francisco, 11/19/23

200 OR MORE RUSHING YARDS

By Buccaneers --- 210, at Carolina, 11/15/20

By Opponents --- 201, vs. Philadelphia, 9/25/23

150 OR MORE RUSHING YARDS

By Buccaneers --- 161, vs. Seattle, 11/13/22

By Opponents --- 156, vs. Atlanta, 10/22/23

400 OR MORE NET YARDS PASSING

By Buccaneers --- 411, vs. Carolina, 1/1/23 By Opponents --- 443, at Houston, 11/5/23

300 OR MORE NET YARDS PASSING

By Buccaneers --- 317, vs. Chicago, 9/17/23

By Opponents --- 305, at San Francisco, 11/19/23

OPPONENTS HELD TO LESS THAN 200 YARDS OF NET OFFENSE

By Buccaneers --- 197, at New Orleans, 10/1/23 By Opponents --- 187, at Carolina, 11/15/20

OPPONENTS HELD TO LESS THAN 100 NET PASSING YARDS

By Buccaneers --- 77, at Green Bay, 12/3/17 By Opponents --- 97, vs. New Orleans, 12/28/14

OPPONENTS HELD TO LESS THAN 50 RUSHING YARDS

By Buccaneers --- 42, vs. Tennessee, 11/12/23 By Opponents --- 46, vs. Detroit, 10/15/23

SUCCESSFUL ONSIDE KICK

By Buccaneers --- vs. Atlanta (recovered at TB 47 by Russell Shepard), 11/17/13 By Opponents --- at Washington (recovered at WR 49 by Trent Robinson), 10/25/15

FORCED FOUR TURNOVERS

By Buccaneers --- at New Orleans - 5 (2 fumbles, 3 interceptions, 9/18/22

By Opponents --- at Dallas (2 fumbles, 2 interceptions), 9/9/21

FORCED FIVE TURNOVERS

By Buccaneers --- at New Orleans (2 fumbles, 3 interceptions), 9/18/22 By Opponents --- vs. Cincinnati (2 fumbles, 2 interceptions), 12/18/22

FORCED SIX TURNOVERS

By Buccaneers --- vs. Washington (4 fumbles, 2 interceptions), 11/25/07 By Opponents --- vs. Carolina (7- 2 fumbles, 5 interceptions), 10/13/19

RECOVERED THREE OPPONENT FUMBLES

By Buccaneers --- vs. Atlanta, 10/22/23 By Opponents --- at Carolina, 12/24/17

INTERCEPTED THREE PASSES

By Buccaneers --- at New Orleans, 9/18/22 By Opponents --- vs. New Orleans, 11/8/20