ANDREW ADAMS

SAFFTY HT: 5-11 WT: 204 DOB: 10/28/92 NFL: 3RD YEAR ACO: FA. 2018 COLLEGE: CONNECTICUT

ACQUIRED BY BUCS:

X Signed by Tampa Bay as a free agent on September 26, 2018,

ORIGINALLY ENTERED NFL:

x Originally entered the league as a college free agent with the New York Giants on May 6, 2016.

CAREER HIGHLIGHTS:

- x Spent time with the New York Giants from 2016-17
- x Has played in 43 games, with 21 starts, totaling 109 tackles, five interceptions 16 passes defensed, one forced fumble, one fumble recovery, while adding seven special teams tackles.
- x Tied a Buccaneers record with three interceptions in a win vs. Carolina (12/2/18). Became the third Tampa Bay player (four times) to record three interceptions in one game and only the second NFL player in seven seasons to do so.
- x Notched first career forced fumble at San Francisco (11/12/17).
- x Tallied career-highs in tackles (nine) and passes defensed (two) vs. Philadelphia (11/6/16), while also recording his first career interception.
- x Recovered first career fumble against Baltimore (10/16/16).
- x Made first career start at Minnesota (10/3/16).
- x Made NFL debut against Washington (9/25/16).

2018 HIGHLIGHTS:

- x Played in 13 games, with four starts.
- x Led team with four interceptions, tied for seventhmost in the league, and nine passes defensed
- x Added 36 tackles.
- x Made Buccaneers debut at Chicago (9/30).

- X Played on a reserve role on defense and made one tackle on special teams at Atlanta (10/15).
- X Played in a reserve role in win vs. Cleveland (10/21).
- x Recorded three tackles and a pass defensed at Cincinnati (10/28).
- x Posted one tackle in reserve role at Carolina (11/4).
- x Saw most extensive action on defense vs. Washington (11/18), playing 23 snaps at the Dime position, recording four tackles and one pass defensed, while adding one special teams tackle.
- x Tallied three tackles at New York Giants (11/18).
- x Notched one tackle and a pass defensed in win vs. San Francisco (11/25).
- x Tied a Buccaneers record with three interceptions in a win vs. Carolina (12/2/18). Became the third Tampa Bay player (four times) to record three interceptions in one game and only the second NFL player in last seven seasons to do so.
- x Made first start as a Buccaneers vs. New Orleans (12/9) and collected five tackles.
- x Started at Baltimore (12/16) and collected seven tackles and one pass defensed.
- x Started at Dallas (12/23) and tied for team lead with seven tackles.
- x Intercepted Matt Ryan and added four tackles in start vs. Atlanta (12//30)

COLLEGE/PERSONAL:

- x Played in 44 games with 33 starts at Connecticut, totaling 263 tackles, 15 passes defensed and nine interceptions.
- x A native of Fayetteville, Georgia, he played at Woodward Academy in College Park, Georgia.

ADAMS' CAREER STATISTICS

| TACKLES YEAR TEAM OP OS TOT SOLO ASST SK YDS | | | | | | | | | | TERCEP | TIONS | | | F | UMBL | ES | T. | ST Ackli | ES |
|--|-------------|----|----|-----|------|------|-----|-----|----|--------|-------|----|----|----|------|-----|----|-------------|----|
| YEAR | TEAM | GP | GS | TOT | SOLO | ASST | SK | YDS | NO | YDS | LG | TD | PD | FF | FR | YDS | T | S | A |
| 2016 | N.Y. Giants | 14 | 13 | 45 | 31 | 14 | 0.0 | 0.0 | 1 | 19 | 19 | 0 | 5 | 1 | 0 | 0 | 1 | 0 | 1 |
| 2017 | N.Y. Giants | 16 | 4 | 28 | 28 | 0 | 0.0 | 0.0 | 0 | 0 | 0 | 0 | 0 | 0 | 0 | 0 | 6 | 6 | 0 |
| 2018 | Tampa Bay | 13 | 4 | 36 | 28 | 8 | 0.0 | 0.0 | 4 | 34 | 16 | 0 | 10 | 0 | 0 | 0 | 2 | 2 | 0 |
| NFL To | tals | 43 | 21 | 109 | 87 | 22 | 0.0 | 0.0 | 5 | 53 | 21 | 0 | 15 | 1 | 0 | 0 | 9 | 8 | 1 |

ADAMS' GAME-BY-GAME STATISTICS

| 2018 | | | | | | | | | | | | | | | | | | ST | |
|----------|------|----------|------|----------|-----|-----|-----|----|---------|-----|--------|----|----|----|-------|-----|----|-------|----|
| | | - 1 | ACKL | :5 | | | | | | | CEPTIO | | | | FUMBL | | | ACKLI | :5 |
| DATE | OPP | <u> </u> | S | <u> </u> | TFL | SK | YDS | QH | NO | YDS | LG | TD | PD | FF | FR | YDS | T_ | S | A_ |
| Sept. 9 | @N0 | 0 | 0 | 0 | 0 | 0.0 | 0.0 | 0 | 0 | 0 | 0 | 0 | 0 | 0 | 0 | 0 | 0 | 0 | 0 |
| Sept. 16 | PHI | 1 | 1 | 0 | 0 | 0.0 | 0.0 | 1 | 0 | 0 | 0 | 0 | 0 | 0 | 0 | 0 | 0 | 0 | 0 |
| Sept. 24 | PIT | | | | | | | | Inactiv | е | | | | | | | | | |
| Sept. 30 | @CHI | | | | | | | | Inactiv | е | | | | | | | | | |
| Oct. 14 | @ATL | 1 | 1 | 0 | 0 | 0.0 | 0.0 | 0 | 0 | 0 | 0 | 0 | 0 | 0 | 0 | 0 | 0 | 0 | 0 |
| Oct. 21 | CLE | 2 | 2 | 0 | 1 | 0.0 | 0.0 | 0 | 0 | 0 | 0 | 0 | 0 | 0 | 0 | 0 | 0 | 0 | 0 |
| Oct. 28 | @CIN | 2 | 2 | 0 | 0 | 0.0 | 0.0 | 0 | 0 | 0 | 0 | 0 | 0 | 0 | 0 | 0 | 0 | 0 | 0 |
| Nov. 4 | @CAR | 1 | 0 | 1 | 0 | 0.0 | 0.0 | 1 | 0 | 0 | 0 | 0 | 0 | 0 | 0 | 0 | 0 | 0 | 0 |
| Nov. 11 | WAS | 3 | 3 | 0 | 1 | 0.0 | 0.0 | 0 | 0 | 0 | 0 | 0 | 0 | 0 | 0 | 0 | 0 | 0 | 0 |
| Nov. 18 | @NYG | 2 | 1 | 1 | 0 | 0.0 | 0.0 | 0 | 0 | 0 | 0 | 0 | 0 | 0 | 0 | 0 | 0 | 0 | 0 |
| Nov. 25 | SF | 1 | 0 | 1 | 0 | 0.0 | 0.0 | 0 | 0 | 0 | 0 | 0 | 1 | 0 | 0 | 0 | 0 | 0 | 0 |
| Dec. 2 | CAR | 1 | 1 | 0 | 0 | 0.0 | 0.0 | 0 | 3 | 21 | 16 | 0 | 3 | 0 | 0 | 0 | 0 | 0 | 0 |
| Dec. 9 | NO | 5 | 4 | 1 | 0 | 0.0 | 0.0 | 0 | 0 | 0 | 0 | 0 | 0 | 0 | 0 | 0 | 0 | 0 | 0 |
| Dec. 16 | @BAL | 7 | 6 | 1 | 0 | 0.0 | 0.0 | 0 | 0 | 0 | 0 | 0 | 1 | 0 | 0 | 0 | 0 | 0 | 0 |
| Dec. 23 | @DAL | 7 | 5 | 2 | 0 | 0.0 | 0.0 | 1 | 0 | 0 | 0 | 0 | 1 | 0 | 0 | 0 | 0 | 0 | 0 |
| Dec. 30 | ATL | 4 | 3 | 1 | 0 | 0.0 | 0.0 | 0 | 1 | 13 | 13 | 0 | 2 | 0 | 0 | 0 | 0 | 0 | 0 |
| TOTALS | | 36 | 28 | 8 | 1 | 0.0 | 0.0 | 1 | 4 | 34 | 16 | 0 | 10 | 0 | 0 | 0 | 2 | 2 | 0 |



X Selected in the fourth round (124th overall) of the 2015 NFL Draft by the Buccaneers.

AWARDS & ACCOLADES:

- x NFC Defensive Player of the Week (Week 8, 2015).
- x 2x Pepsi Rookie of the Week (Weeks 3 & 8, 2015).
- x 2015 PFWA All-Rookie Team Selection.

CAREER HIGHLIGHTS:

- X Has started all 46 games he has played, totaling 380 tackles, 31 for loss, 22 passes defensed, 7.0 sacks, six interceptions (one returned for touchdown), six forced fumbles and two fumble recoveries.
- X Since entering the league in 2015, is the only NFL player to record 300+ tackles. 7+ sacks and 6+ interceptions.
- x Scored first career touchdown on a 38-yard interception return vs. Los Angeles (9/25/16).
- X Posted a career-high 17 tackles at Atlanta (9/11/16). the most by a Buccaneers player since the 2009 season (Barrett Ruud).
- x As a rookie in 2015, led all rookies with 93 tackles.
- x Notched first career sack vs. Jacksonville (10/11/15).
- x Registered first career interception at Houston (9/27/15).

2018 HIGHLIGHTS:

- x Elected by teammates as a defensive captain.
- x In win at New Orleans (9/9), tied for team lead with nine tackles, including one for loss, and forced one fumble, which was recovered by Buccaneers.
- x Among his seven tackles in win vs. Philadelphia (9/16) was a sack-fumble that was recovered by the Buccaneers. It was one his three tackles for loss on the day and the second consecutive game in which he caused a fumble that was recovered by the
- x Posted eight tackles vs. Pittsburgh (9/24).
- x Led team with 12 tackles, including two for loss, at Atlanta (10/14).
- x Recorded seven tackles and a pass defensed before leaving the game with a knee injury in win vs. Cleveland (10/21)

X Placed on Injured Reserve on October 22 with a torn ACL.

COLLEGE:

- Started 23-of-32 career games played at LSU (2012-14).
- X Declared for the NFL Draft following his junior season.
- x Started all 12 games he played as a junior (2014), tallying 90 tackles, with 7.5 tackles for loss, two forced fumbles, 1.5 sacks and one pass defensed.
- x Earned first-team All-SEC honors from ESPN.com and second-team All-SEC recognition from the Associated Press.
- x Part of a defense that ranked third in the NCAA in passing defense (164.2 yards per game) and ninth in the nation in total defense (316.8 yards per game), both of which led the SEC. The defense also tied for the fourth-fewest points allowed per game (17.5 per game), a figure that stood as the second-best mark in the SEC.
- x Notched first career sack against Alabama (11/8/14).
- x As a sophomore (2013), started 9-of-13 games. totaling 65 tackles, with 6.5 tackles for loss and four passes defensed.
- x Played in seven games, with two starts as a freshman (2012), finishing the year with 11 tackles, two fumble recoveries, one tackle for loss, one pass defensed and one forced fumble.
- x Made first career start at Florida (10/6/12).
- x Made LSU debut in 2012 season opener against North Texas (9/1/12), registering a pair of tackles and a fumble recovery.
- x Majored in sport administration.

PERSONAL:

- x Attended Oxford High School (Oxford, Alabama).
- x Played in the Under Armour All-American Game.
- x Chosen as a finalist for the High School Butkus Award, given annually to the nation's top linebacker.
- x Named to the 2011 ESPN All-Alabama Football Team and earned Class 6A All-State honorable mention.
- x A top recruit, ranking 19th on Scout.com's Final Southeast Top 150, 29th in the ESPNU 150, 45th in the Press-Register Super Southeast 120 and was listed in MaxPreps' Top 100.

- x Earned four-star recruit honors from ESPN.com, Rivals.com and Scout.com.
- X Son of Peaches and Broderick Taylor.
- X Born Kwon Alexander on August 3, 1994 in Oxford, Alabama.

COMMUNITY:

- x In October 2016, joined teammates and the entire Buccaneers business operations staff for the team's "Hometown Huddle", helping to refurbish the Sulphur Springs K-8 School and Community Center and interact with students.
- x In June 2016, hosted a youth football camp for children in his hometown of Anniston, AL while promoting the importance of nonviolence.
- x In May 2016, helped dedicate a Buccaneers Academy at Bevis Elementary School, which was awarded a Fitness Zone and also presented with a special assembly and P.E. equipment for winning the 2016 Play 60 Challenge.

- x In November 2015, congratulated students at Pinellas Park Middle School for winning the Fuel Up To Play 60 "Defend Your Turf Challenge" through a special assembly and P.E. class.
- x In October 2015, participated in games, arts and crafts, and activities with children at Metropolitan Ministries annual Fall Festival.
- x In September 2015, served lunch to more than 250 hungry and homeless men and women at Trinity Café.
- x In July 2015, went bowling with rookie or first-year firefighters and paramedics.
- x In May 2015, visited wounded warriors recovering from injury and illness at James A. Haley Veterans' Hospital in Tampa.
- x In May 2015, toured MacDill Air Force Base to greet military servicemen and servicewomen and learn about the important role that the base plays in the Tampa community.

ALEXANDER'S CAREER STATISTICS

| | | | | | | | | | | | | | | | | | | ST | |
|--------|-----------|----|----|-----|---------|------|-----|------|-----|--------|--------|----|----|----|------|-----|----|------|----|
| | | | | | TACKLES | 3 | | | IN. | TERCEP | PTIONS | | | F | UMBL | ES | T. | ACKL | ES |
| YEAR | TEAM | GP | GS | TOT | SOLO | ASST | SK | YDS | NO | YDS | LG | TD | PD | FF | FR | YDS | T | S | A |
| 2015 | Tampa Bay | 12 | 12 | 93 | 59 | 34 | 3.0 | 21.5 | 2 | 15 | 15 | 0 | 9 | 2 | 1 | 20 | 0 | 0 | 0 |
| 2016 | Tampa Bay | 16 | 16 | 146 | 108 | 37 | 3.0 | 8.0 | 1 | 38 | 38t | 1 | 7 | 1 | 1 | 4 | 0 | 0 | 0 |
| 2017 | Tampa Bay | 12 | 12 | 97 | 70 | 27 | 0.0 | 0.0 | 3 | 70 | 28 | 0 | 4 | 1 | 0 | 0 | 0 | 0 | 0 |
| 2018 | Tampa Bay | 6 | 6 | 45 | 34 | 11 | 1.0 | 0.0 | 0 | 0 | 0 | 0 | 2 | 2 | 0 | 0 | 0 | 0 | 0 |
| NFL To | tals | 46 | 46 | 381 | 271 | 109 | 7.0 | 29.5 | 6 | 123 | 38t | 1 | 22 | 6 | 2 | 24 | 0 | 0 | 0 |

SINGLE-GAME HIGHS

Tackles: 21, at Dallas, 12/18/16
Sacks: 70, is times, last vs. Philadelphia, 9/16/18
Interceptions: 1, five times, last at Miami, 11/19/17
Passes Defensed: 2, three times, last at New Orleans, 12/24/15
Forced Fumbles: 1, six times, last vs. Philadelphia, 9/16/18
Fumble Recoveries: 1, twice, last vs. Chicago, 11/13/16
Def. Touchdowns: 1, vs. Los Angeles, 9/25/16 (INT-TD)

ALEXANDER'S GAME-BY-GAME STATISTICS

| 2018 | | т | ACKL | FS | | | | | | INTERO | :FPTIN | NS | | | FUMBL | FS | т | ST ACKLI | FS |
|----------|------|----|------|----|-----|-----|-----|------|---------|--------|--------|----|----|----|-------|-----|----|-------------|----|
| DATE | OPP | T | S | A | TFL | SK | YDS | QH | NO | YDS | LG | TD | PD | FF | FR | YDS | Τ. | S | A |
| Sept. 9 | @N0 | 9 | 5 | 4 | 1 | 0.0 | 0.0 | 0 | 0 | 0 | 0 | 0 | 0 | 1 | 0 | 0 | 0 | 0 | 0 |
| Sept. 16 | PHI | 7 | 6 | 1 | 3 | 1.0 | 0.0 | 1 | 0 | 0 | 0 | 0 | 0 | 1 | 0 | 0 | 0 | 0 | 0 |
| Sept. 24 | PIT | 8 | 5 | 3 | 0 | 0.0 | 0.0 | 0 | 0 | 0 | 0 | 0 | 0 | 0 | 0 | 0 | 0 | 0 | 0 |
| Sept. 30 | @CHI | 2 | 2 | 0 | 0 | 0.0 | 0.0 | 0 | 0 | 0 | 0 | 0 | 1 | 0 | 0 | 0 | 0 | 0 | 0 |
| Oct. 14 | @ATL | 12 | 11 | 1 | 2 | 0.0 | 0.0 | 0 | 0 | 0 | 0 | 0 | 0 | 0 | 0 | 0 | 0 | 0 | 0 |
| Oct. 21 | CLE | 7 | 5 | 2 | 0 | 0.0 | 0.0 | 0 | 0 | 0 | 0 | 0 | 1 | 0 | 0 | 0 | 0 | 0 | 0 |
| Oct. 28 | @CIN | | | | | | | Inju | red Res | serve | | | | | | | | | |
| Nov. 4 | @CAR | | | | | | | Inju | red Res | serve | | | | | | | | | |
| Nov. 11 | WAS | | | | | | | Inju | red Res | serve | | | | | | | | | |
| Nov. 18 | @NYG | | | | | | | Inju | red Res | serve | | | | | | | | | |
| Nov. 25 | SF | | | | | | | Inju | red Res | serve | | | | | | | | | |
| Dec. 2 | CAR | | | | | | | Inju | red Res | serve | | | | | | | | | |
| Dec. 9 | NO | | | | | | | Inju | red Res | serve | | | | | | | | | |
| Dec. 16 | @BAL | | | | | | | Inju | red Res | serve | | | | | | | | | |
| Dec. 23 | @DAL | | | | | | | Inju | red Res | serve | | | | | | | | | |
| Dec. 30 | ATL | | | | | | | Inju | red Res | serve | | | | | | | | | |
| TOTALS | | 45 | 34 | 11 | 6 | 1.0 | 0.0 | 1 | 0 | 0 | 0 | 0 | 2 | 2 | 0 | 0 | 0 | 0 | 0 |

| 2017 | | | ACKLI | | | | | | | INTER | CEPTIO | NC. | | | FIIMDI | re . | | ST ACKLI | |
|----------|------|-----|----------|----|-----|-----|-----|-----|---------|-------|--------|-----|-----|----|--------|------|----------|-------------|----|
| DATE | 000 | - " | | | 751 | CV | VDC | 011 | | | | | DD. | | FUMBL | | | | |
| DATE | OPP | | <u>s</u> | Α | TFL | SK | YDS | QH | NO | YDS | LG | TD | PD | FF | FR | YDS | <u> </u> | S | A_ |
| Sept. 17 | CHI | 1 | 1 | 0 | 0 | 0.0 | 0.0 | 0 | 1 | 22 | 22 | 0 | 1 | 0 | 0 | 0 | 0 | 0 | 0 |
| Sept. 24 | @MIN | | | | | | | | Inactiv | е | | | | | | | | | |
| Oct. 1 | NYG | | | | | | | | Inactiv | е | | | | | | | | | |
| Oct. 5 | NE | | | | | | | | Inactiv | е | | | | | | | | | |
| Oct. 15 | @ARI | | | | | | | | Inactiv | е | | | | | | | | | |
| Oct. 22 | @BUF | 9 | 6 | 3 | 1 | 0.0 | 0.0 | 0 | 0 | 0 | 0 | 0 | 0 | 0 | 0 | 0 | 0 | 0 | 0 |
| Oct. 29 | CAR | 10 | 6 | 4 | 2 | 0.0 | 0.0 | 0 | 0 | 0 | 0 | 0 | 0 | 0 | 0 | 0 | 0 | 0 | 0 |
| Nov. 5 | @N0 | 7 | 4 | 3 | 0 | 0.0 | 0.0 | 1 | 0 | 0 | 0 | 0 | 0 | 0 | 0 | 0 | 0 | 0 | 0 |
| Nov. 12 | NYJ | 4 | 3 | 1 | 0 | 0.0 | 0.0 | 2 | 0 | 0 | 0 | 0 | 1 | 1 | 0 | 0 | 0 | 0 | 0 |
| Nov. 19 | @MIA | 8 | 6 | 2 | 1 | 0.0 | 0.0 | 0 | 1 | 20 | 20 | 0 | 1 | 0 | 0 | 0 | 0 | 0 | 0 |
| Nov. 26 | @ATL | 8 | 8 | 0 | 1 | 0.0 | 0.0 | 0 | 0 | 0 | 0 | 0 | 0 | 0 | 0 | 0 | 0 | 0 | 0 |
| Dec. 3 | @GB | 6 | 2 | 4 | 0 | 0.0 | 0.0 | 0 | 0 | 0 | 0 | 0 | 0 | 0 | 0 | 0 | 0 | 0 | 0 |
| Dec. 10 | DET | 12 | 7 | 5 | 2 | 0.0 | 0.0 | 0 | 0 | 0 | 0 | 0 | 0 | 0 | 0 | 0 | 0 | 0 | 0 |
| Dec. 18 | ATL | 13 | 13 | 0 | 0 | 0.0 | 0.0 | 0 | 0 | 0 | 0 | 0 | 0 | 0 | 0 | 0 | 0 | 0 | 0 |
| Dec. 24 | @CAR | 8 | 4 | 4 | 0 | 0.0 | 0.0 | 0 | 1 | 28 | 28 | 0 | 1 | 0 | 0 | 0 | 0 | 0 | 0 |
| Dec. 31 | NO | | | | | | | | | | | | | | | | | | |
| TOTALS | | 86 | 60 | 26 | 7 | 0.0 | 0.0 | 3 | 3 | 70 | 28 | 0 | 4 | 1 | 0 | 0 | 0 | 0 | 0 |

| 2016 | | | | | | | | | | | | | | | | | | ST | • |
|----------|------|-----|------|----|-----|-----|-----|----|----|-------|--------|----|----|----|-------|-----|----|-------|----|
| | | T | ACKL | ES | | | | | | INTER | CEPTIO | NS | | | FUMBL | ES | T. | ACKLE | S |
| DATE | OPP | T | S | Α | TFL | SK | YDS | QH | NO | YDS | LG | TD | PD | FF | FR | YDS | T | S | Α_ |
| Sept. 11 | @ATL | 17 | 15 | 2 | 2 | 1.0 | 2.0 | 2 | 0 | 0 | 0 | 0 | 0 | 0 | 0 | 0 | 0 | 0 | 0 |
| Sept. 18 | @ARI | 7 | 6 | 1 | 1 | 0.0 | 0.0 | 0 | 0 | 0 | 0 | 0 | 0 | 0 | 0 | 0 | 0 | 0 | 0 |
| Sept. 25 | LA | 7 | 6 | 1 | 1 | 0.0 | 0.0 | 0 | 1 | 38 | 38t | 1 | 1 | 0 | 0 | 0 | 0 | 0 | 0 |
| Oct. 2 | DEN | 7 | 7 | 0 | 1 | 1.0 | 0.0 | 2 | 0 | 0 | 0 | 0 | 0 | 0 | 0 | 0 | 0 | 0 | 0 |
| Oct. 10 | @CAR | 5 | 3 | 2 | 0 | 0.0 | 0.0 | 0 | 0 | 0 | 0 | 0 | 1 | 0 | 0 | 0 | 0 | 0 | 0 |
| Oct. 23 | @SF | 9 | 7 | 2 | 0 | 0.0 | 0.0 | 2 | 0 | 0 | 0 | 0 | 0 | 0 | 0 | 0 | 0 | 0 | 0 |
| Oct. 30 | OAK | 14 | 14 | 0 | 1 | 0.0 | 0.0 | 0 | 0 | 0 | 0 | 0 | 1 | 0 | 0 | 0 | 0 | 0 | 0 |
| Nov. 3 | ATL | 6 | 3 | 3 | 0 | 0.0 | 0.0 | 0 | 0 | 0 | 0 | 0 | 0 | 0 | 0 | 0 | 0 | 0 | 0 |
| Nov. 13 | CHI | 5 | 4 | 1 | 0 | 0.0 | 0.0 | 0 | 0 | 0 | 0 | 0 | 0 | 0 | 1 | 4 | 0 | 0 | 0 |
| Nov. 20 | @KC | 7 | 6 | 1 | 0 | 0.0 | 0.0 | 0 | 0 | 0 | 0 | 0 | 0 | 0 | 0 | 0 | 0 | 0 | 0 |
| Nov. 27 | SEA | 6 | 4 | 2 | 1 | 1.0 | 6.0 | 1 | 0 | 0 | 0 | 0 | 0 | 0 | 0 | 0 | 0 | 0 | 0 |
| Dec. 4 | @SD | 7 | 5 | 2 | 1 | 0.0 | 0.0 | 0 | 0 | 0 | 0 | 0 | 0 | 0 | 0 | 0 | 0 | 0 | 0 |
| Dec. 11 | NO | 7 | 6 | 1 | 1 | 0.0 | 0.0 | 0 | 0 | 0 | 0 | 0 | 1 | 0 | 0 | 0 | 0 | 0 | 0 |
| Dec. 18 | @DAL | 21 | 11 | 10 | 2 | 0.0 | 0.0 | 0 | 0 | 0 | 0 | 0 | 0 | 1 | 0 | 0 | 0 | 0 | 0 |
| Dec. 24 | @N0 | 10 | 5 | 5 | 0 | 0.0 | 0.0 | 0 | 0 | 0 | 0 | 0 | 2 | 0 | 0 | 0 | 0 | 0 | 0 |
| Jan. 1 | CAR | 10 | 6 | 4 | 1 | 0.0 | 0.0 | 0 | 0 | 0 | 0 | 0 | 1 | 0 | 0 | 0 | 0 | 0 | 0_ |
| TOTALS | | 145 | 108 | 37 | 12 | 3.0 | 8.0 | 7 | 1 | 38 | 38t | 1 | 7 | 1 | 1 | 4 | 0 | 0 | 0 |
| | | | | | | | | | | | | | | | | | | | |

| 2015 | | | | | | | | | | ween | | | | | | | | ST | |
|----------|------|----------|----------|----------|-----|-----|------|------|---------|---------|----|----|----|----|-------|-----|----------|-------|----------|
| | | L | ACKL | ES | | | | | | INTERC | | | | | FUMBL | | - 1 | ACKLE | |
| DATE | OPP | <u> </u> | <u> </u> | <u> </u> | TFL | SK | YDS | QH | NO | YDS | LG | TD | PD | FF | FR | YDS | <u> </u> | | <u> </u> |
| Sept. 13 | TEN | 5 | 3 | 2 | 1 | 0.0 | 0.0 | 0 | 0 | 0 | 0 | 0 | 1 | 0 | 0 | 0 | 0 | 0 | 0 |
| Sept. 20 | @N0 | 8 | 4 | 4 | 0 | 0.0 | 0.0 | 0 | 0 | 0 | 0 | 0 | 1 | 0 | 0 | 0 | 0 | 0 | 0 |
| Sept. 27 | @H0U | 10 | 5 | 5 | 1 | 0.0 | 0.0 | 0 | 1 | 0 | 0 | 0 | 2 | 0 | 0 | 0 | 0 | 0 | 0 |
| Oct. 4 | CAR | 4 | 3 | 1 | 0 | 0.0 | 0.0 | 0 | 0 | 0 | 0 | 0 | 0 | 0 | 0 | 0 | 0 | 0 | 0 |
| Oct. 11 | JAC | 5 | 3 | 2 | 0 | 1.0 | 5.5 | 2 | 0 | 0 | 0 | 0 | 2 | 0 | 0 | 0 | 0 | 0 | 0 |
| Oct. 25 | @WAS | 6 | 5 | 1 | 0 | 0.0 | 0.0 | 0 | 0 | 0 | 0 | 0 | 0 | 0 | 0 | 0 | 0 | 0 | 0 |
| Nov. 1 | @ATL | 11 | 6 | 5 | 0 | 0.0 | 0.0 | 0 | 1 | 15 | 15 | 0 | 1 | 1 | 1 | 20 | 0 | 0 | 0 |
| Nov. 8 | NYG | 10 | 5 | 5 | 2 | 0.0 | 0.0 | 0 | 0 | 0 | 0 | 0 | 0 | 0 | 0 | 0 | 0 | 0 | 0 |
| Nov. 15 | DAL | 4 | 4 | 0 | 1 | 1.0 | 8.0 | 1 | 0 | 0 | 0 | 0 | 0 | 0 | 0 | 0 | 0 | 0 | 0 |
| Nov. 22 | @PHI | 10 | 8 | 2 | 0 | 0.0 | 0.0 | 0 | 0 | 0 | 0 | 0 | 0 | 0 | 0 | 0 | 0 | 0 | 0 |
| Nov. 29 | @IND | 10 | 7 | 3 | 1 | 0.0 | 0.0 | 0 | 0 | 0 | 0 | 0 | 1 | 0 | 0 | 0 | 0 | 0 | 0 |
| Dec. 6 | ATL | 10 | 6 | 4 | 0 | 1.0 | 8.0 | 2 | 0 | 0 | 0 | 0 | 1 | 1 | 0 | 0 | 0 | 0 | 0 |
| Dec. 13 | NO | | | | | | | Resi | erve/Su | spended | | | | | | | | | |
| Dec. 17 | @STL | | | | | | | Resi | erve/Su | spended | | | | | | | | | |
| Dec. 27 | CHI | | | | | | | Resi | erve/Su | spended | | | | | | | | | |
| lan. 3 | @CAR | | | | | | | Resi | erve/Su | spended | | | | | | | | | |
| TOTALS | | 93 | 59 | 34 | 6 | 3.0 | 21.5 | 5 | 2 | 15 | 15 | 0 | 9 | 2 | 1 | 20 | 0 | 0 | 0 |



x Signed by Tampa Bay on March 15, 2018 as an unrestricted free agent from the Philadelphia Eagles.

ORIGINALLY ENTERED NFL:

x Originally entered the NFL as a seventh-round pick (224th overall) of the Philadelphia Eagles in the 2014 NFL Draft

CAREER HIGHLIGHTS:

- x Has played in 77 career regular season games, with 16 starts, totaling 107 tackles, 12 tackles for loss, 2.0 sacks, two passes defensed and one fumble recovery.
- x Played in three career postseason contests, registering three tackles.
- x Recorded first career full sack at L.A. Chargers (10/1/17), bringing down QB Philip Rivers for a fiveyard loss. Tallied first career half-sack at Houston (11/2/14).
- x Recovered first career fumble against Minnesota (10/23/16), returning it 10 yards.

- x Notched a career-best six tackles at N.Y. Giants (1/3/16).
- Registered first career pass defensed at Washington (10/4/15).
- x Made postseason debut against Atlanta (1/13/18).
- x Made first career start against Washington (12/26/15).
- x Made NFL debut against Jacksonville (9/7/14).

2018 HIGHLIGHTS:

- x Played in 14 games, with eight starts, recording 20 tackles, including two for loss.
- x Started in Buccaneers debut in win at New Orleans (9/9).
- x Served as captain in win vs. Philadelphia (9/16) and recorded one tackle and one quarterback hit.
- x Inactive Weeks 3-4 with a foot injury.
- × Returned to starting lineup, recording one tackle and helping limit Atlanta (10/14) to 3.2 yards per rush.
- Logged two tackles, including one for loss, in win vs.
 Cleveland (10/22)

- x Posted two tackles in start at Cincinnati (10/28).
- x Registered one tackle and one quarterback hit at Carolina (11/4).
- x Notched three tackles, including one for loss, vs. Washington (11/11).
- x Recorded two tackles at New York Giants (11/18).
- x Posted two tackles in win vs. San Francisco (11/25).
- x Played in a reserve role in win vs. Carolina (12/2).
- x Registered one tackle vs. New Orleans (12/9).
- x Started at Baltimore (12/16) and collected seven tackles and one pass defensed.
- x Notched two tackles at Dallas (12/23)
- x Added two tackles vs. Atlanta (12/30).

COLLEGE/PERSONAL:

- x Played four seasons at Wisconsin (2010-13), setting a school record with 54 games played, while recording 94 tackles, 15 for loss, 8.0 sacks, two blocked kicks and a fumble recovery for a touchdown after a blocked punt.
- x A three-time Academic All-Big Ten selection (2011-13) and a consensus All-Big Ten honorable mention (2012-13).
- x Majored in management.
- x Named an Associated Press all-state selection as a senior at Minnetonka High School (Minnetonka, Minnesota).
- x Also played hockey, lacrosse and participated in track and field.
- x Son of Matt and Susie Allen
- x Born Beau Allen in St. Louis Park, Minnesota on November 14, 1991.

ALLEN'S CARFFR STATISTICS

| | | | | | TACKLES | ; | | | INT | ERCEP | TIONS | | F | UMBLE | S | |
|---------|--------------|----|----|-----|---------|------|-----|------|-----|-------|-------|----|----|-------|-------|-----|
| YEAR | TEAM | GP | GS | TOT | SOLO | ASST | SK | YDS | NO | YDS | LG | TD | PD | FF | FR | YDS |
| 2014 | Philadelphia | 16 | 0 | 10 | 7 | 3 | 0.5 | 4.0 | 0 | 0 | 0 | 0 | 0 | 0 | 0 | 0 |
| 2015 | Philadelphia | 16 | 2 | 28 | 18 | 10 | 0.0 | 0.0 | 0 | 0 | 0 | 0 | 2 | 0 | 0 | 0 |
| 2016 | Philadelphia | 16 | 3 | 29 | 15 | 14 | 0.5 | 3.5 | 0 | 0 | 0 | 0 | 0 | 0 | 1 | 10 |
| 2017 | Philadelphia | 15 | 3 | 20 | 13 | 7 | 1.0 | 5.0 | 0 | 0 | 0 | 0 | 0 | 0 | 0 | 0 |
| 2018 | Tampa Bay | 14 | 8 | 20 | 15 | 5 | 0.0 | 0.0 | 0 | 0 | 0 | 0 | 0 | 0 | 0 | 0 |
| NFL Tot | als | 77 | 16 | 107 | 68 | 39 | 2.0 | 12.5 | 0 | 0 | 0 | 0 | 2 | 0 | 1 | 10 |
| PLAYOF | FS | | | | | | | | | | | | | | | |
| | | | | | TACKLES | ; | | | INT | ERCEP | TIONS | | | F | UMBLE | :S |
| YEAR | TEAM | GP | GS | TOT | SOLO | ASST | SK | YDS | NO | YDS | LG | TD | PD | FF | FR | YDS |
| 2017 | Philadelphia | 3 | 0 | 3 | 1 | 2 | 0.0 | 0.0 | 0 | 0 | 0 | 0 | 0 | 0 | 0 | 0 |
| Postsea | ason | 3 | 0 | 3 | 1 | 2 | 0.0 | 0.0 | 0 | 0 | n | 0 | 0 | 0 | 0 | 0 |

SINGLE-GAME HIGHS

Tackles: 6. at N.Y. Giants. 1/3/2016 (w/Philadelphia) Sacks: 1.0, at L.A. Chargers, 10/1/17 (w/Philadelphia) Passes Defensed: 1. twice, last vs. Washington, 12/26/15 (w/Philadelphia) Fumble Recoveries: 1, three times, last vs. New England, 11/15/15 (w/Philadelphia)

ALLEN'S GAME-BY-GAME STATISTICS

| 2018 | | T. | ACKLI | S | | | | | | INTER | CEPTIO | NS | | | FUMBL | .ES | T. | ST ACKLE | ES |
|----------|------|----|-------|---|-----|-----|-----|----|---------|-------|--------|----|----|----|-------|-----|----|-------------|----|
| DATE | OPP | T | S | A | TFL | SK | YDS | QH | NO | YDS | LG | TD | PD | FF | FR | YDS | T | S | A |
| Sept. 9 | @N0 | 0 | 0 | 0 | 0 | 0.0 | 0.0 | 0 | 0 | 0 | 0 | 0 | 0 | 0 | 0 | 0 | 0 | 0 | 0 |
| Sept. 16 | PHI | 1 | 1 | 0 | 0 | 0.0 | 0.0 | 1 | 0 | 0 | 0 | 0 | 0 | 0 | 0 | 0 | 0 | 0 | 0 |
| Sept. 24 | PIT | | | | | | | | Inactiv | е | | | | | | | | | |
| Sept. 30 | @CHI | | | | | | | | Inactiv | е | | | | | | | | | |
| Oct. 14 | @ATL | 1 | 1 | 0 | 0 | 0.0 | 0.0 | 0 | 0 | 0 | 0 | 0 | 0 | 0 | 0 | 0 | 0 | 0 | 0 |
| Oct. 21 | CLE | 2 | 2 | 0 | 1 | 0.0 | 0.0 | 0 | 0 | 0 | 0 | 0 | 0 | 0 | 0 | 0 | 0 | 0 | 0 |
| Oct. 28 | @CIN | 2 | 2 | 0 | 0 | 0.0 | 0.0 | 0 | 0 | 0 | 0 | 0 | 0 | 0 | 0 | 0 | 0 | 0 | 0 |
| Nov. 4 | @CAR | 1 | 0 | 1 | 0 | 0.0 | 0.0 | 1 | 0 | 0 | 0 | 0 | 0 | 0 | 0 | 0 | 0 | 0 | 0 |
| Nov. 11 | WAS | 3 | 3 | 0 | 1 | 0.0 | 0.0 | 0 | 0 | 0 | 0 | 0 | 0 | 0 | 0 | 0 | 0 | 0 | 0 |
| Nov. 18 | @NYG | 2 | 1 | 1 | 0 | 0.0 | 0.0 | 0 | 0 | 0 | 0 | 0 | 0 | 0 | 0 | 0 | 0 | 0 | 0 |
| Nov. 25 | SF | 2 | 2 | 0 | 0 | 0.0 | 0.0 | 0 | 0 | 0 | 0 | 0 | 0 | 0 | 0 | 0 | 0 | 0 | 0 |
| Dec. 2 | CAR | 0 | 0 | 0 | 0 | 0.0 | 0.0 | 0 | 0 | 0 | 0 | 0 | 0 | 0 | 0 | 0 | 0 | 0 | 0 |
| Dec. 9 | NO | 1 | 1 | 0 | 0 | 0.0 | 0.0 | 0 | 0 | 0 | 0 | 0 | 0 | 0 | 0 | 0 | 0 | 0 | 0 |
| Dec. 16 | @BAL | 1 | 0 | 1 | 1 | 0.0 | 0.0 | 0 | 0 | 0 | 0 | 0 | 0 | 0 | 0 | 0 | 0 | 0 | 0 |
| Dec. 23 | @DAL | 2 | 1 | 1 | 0 | 0.0 | 0.0 | 0 | 0 | 0 | 0 | 0 | 0 | 0 | 0 | 0 | 0 | 0 | 0 |
| Dec. 30 | ATL | 2 | 1 | 1 | 0 | 0.0 | 0.0 | 0 | 0 | 0 | 0 | 0 | 0 | 0 | 0 | 0 | 0 | 0 | 0 |
| TOTALS | | 20 | 15 | 5 | 3 | 0.0 | 0.0 | 2 | 0 | 0 | 0 | 0 | 0 | 0 | 0 | 0 | 0 | 0 | 0 |

| 2017 (W/F | PHILADELPI | | | | | | | | | | | | | | | | | ST | |
|------------------|------------|----|----------|---|-----|-----|-----|----|----|--------|----|----|----|----|-------|-----|---|-------|---|
| | | | ACKL | | | | | | | INTERO | | | | | FUMBL | | | ACKLE | |
| DATE | OPP | | <u>s</u> | A | TFL | SK | YDS | QH | NO | YDS | LG | TD | PD | FF | FR | YDS | T | S | A |
| Sept. 10 | @WAS | 0 | 0 | 0 | 0 | 0.0 | 0.0 | 0 | 0 | 0 | 0 | 0 | 0 | 0 | 0 | 0 | 0 | 0 | 0 |
| Sept. 17 | @KC | 1 | 1 | 0 | 0 | 0.0 | 0.0 | 1 | 0 | 0 | 0 | 0 | 0 | 0 | 0 | 0 | 0 | 0 | 0 |
| Sept. 24 | NYG | 0 | 0 | 0 | 0 | 0.0 | 0.0 | 0 | 0 | 0 | 0 | 0 | 0 | 0 | 0 | 0 | 0 | 0 | 0 |
| Oct. 1 | @LAC | 2 | 2 | 0 | 2 | 1.0 | 5.0 | 1 | 0 | 0 | 0 | 0 | 0 | 0 | 0 | 0 | 0 | 0 | 0 |
| Oct. 8 | ARI | 0 | 0 | 0 | 0 | 0.0 | 0.0 | 1 | 0 | 0 | 0 | 0 | 0 | 0 | 0 | 0 | 0 | 0 | 0 |
| Oct. 12 | @CAR | 4 | 1 | 3 | 0 | 0.0 | 0.0 | 0 | 0 | 0 | 0 | 0 | 0 | 0 | 0 | 0 | 0 | 0 | 0 |
| Oct. 23 | WAS | 3 | 2 | 1 | 0 | 0.0 | 0.0 | 0 | 0 | 0 | 0 | 0 | 0 | 0 | 0 | 0 | 0 | 0 | 0 |
| Oct. 29 | SF | 0 | 0 | 0 | 0 | 0.0 | 0.0 | 0 | 0 | 0 | 0 | 0 | 0 | 0 | 0 | 0 | 0 | 0 | 0 |
| Nov. 5 | DEN | 1 | 1 | 0 | 1 | 0.0 | 0.0 | 1 | 0 | 0 | 0 | 0 | 0 | 0 | 0 | 0 | 0 | 0 | 0 |
| Nov. 19 | @DAL | 2 | 1 | 1 | 0 | 0.0 | 0.0 | 0 | 0 | 0 | 0 | 0 | 0 | 0 | 0 | 0 | 0 | 0 | 0 |
| Nov. 26 | CHI | | | | | | | | | | | | | | | | | | |
| Dec. 3 | @SEA | 0 | 0 | 0 | 0 | 0.0 | 0.0 | 0 | 0 | 0 | 0 | 0 | 0 | 0 | 0 | 0 | 0 | 0 | 0 |
| Dec. 10 | LAR | 2 | 2 | 0 | 1 | 0.0 | 0.0 | 0 | 0 | 0 | 0 | 0 | 0 | 0 | 0 | 0 | 0 | 0 | 0 |
| Dec. 17 | @NYG | 1 | 1 | 0 | 0 | 0.0 | 0.0 | 0 | 0 | 0 | 0 | 0 | 0 | 0 | 0 | 0 | 0 | 0 | 0 |
| Dec. 25 | OAK | 2 | 1 | 1 | 0 | 0.0 | 0.0 | 0 | 0 | 0 | 0 | 0 | 0 | 0 | 0 | 0 | 0 | 0 | 0 |
| Dec. 31 | DAL | 2 | 1 | 1 | 0 | 0.0 | 0.0 | 0 | 0 | 0 | 0 | 0 | 0 | 0 | 0 | 0 | 0 | 0 | 0 |
| TOTALS | | 20 | 13 | 7 | 4 | 1.0 | 5.0 | 4 | 0 | 0 | 0 | 0 | 0 | 0 | 0 | 0 | 0 | 0 | 0 |
| PLAYOFFS | | | | | | | | | | | | | | | | | | | |
| Jan. 13 | ATL | 0 | 0 | 0 | 0 | 0.0 | 0.0 | 1 | 0 | 0 | 0 | 0 | 0 | 0 | 0 | 0 | 0 | 0 | 0 |
| Jan. 21 | MIN | 1 | 0 | 1 | 0 | 0.0 | 0.0 | 0 | 0 | 0 | 0 | 0 | 0 | 0 | 0 | 0 | 0 | 0 | 0 |
| Feb. 4 | NE | 2 | 1 | 1 | 0 | 0.0 | 0.0 | 0 | 0 | 0 | 0 | 0 | 0 | 0 | 0 | 0 | 0 | 0 | 0 |
| TOTALS | | 3 | 1 | 2 | 0 | 0.0 | 0.0 | 1 | 0 | 0 | 0 | 0 | 0 | 0 | 0 | 0 | 0 | 0 | 0 |

| 2016 (W/ | PHILADELPI | | | | | | | | | | | | | | | | | ST | |
|----------|------------|----------|------|----|-----|-----|-----|----|----|--------|----|----|----|----|-------|-----|----|-------|----------|
| | | T | ACKL | ES | | | | | | INTERO | | NS | | | FUMBL | | T. | ACKLE | :S |
| DATE | OPP | <u>T</u> | S | A | TFL | SK | YDS | QH | NO | YDS | LG | TD | PD | FF | FR | YDS | T_ | S | <u>A</u> |
| Sept. 11 | CLE | 1 | 0 | 1 | 0 | 0.0 | 0.0 | 0 | 0 | 0 | 0 | 0 | 0 | 0 | 0 | 0 | 0 | 0 | 0 |
| Sept. 19 | @CHI | 2 | 2 | 0 | 0 | 0.0 | 0.0 | 0 | 0 | 0 | 0 | 0 | 0 | 0 | 0 | 0 | 0 | 0 | 0 |
| Sept. 25 | PIT | 0 | 0 | 0 | 0 | 0.0 | 0.0 | 0 | 0 | 0 | 0 | 0 | 0 | 0 | 0 | 0 | 0 | 0 | 0 |
| Oct. 9 | @DET | 0 | 0 | 0 | 0 | 0.0 | 0.0 | 0 | 0 | 0 | 0 | 0 | 0 | 0 | 0 | 0 | 0 | 0 | 0 |
| Oct. 16 | @WAS | 3 | 1 | 2 | 1 | 0.0 | 0.0 | 0 | 0 | 0 | 0 | 0 | 0 | 0 | 0 | 0 | 0 | 0 | 0 |
| Oct. 23 | MIN | 3 | 2 | 1 | 0 | 0.0 | 0.0 | 1 | 0 | 0 | 0 | 0 | 0 | 0 | 1 | 10 | 0 | 0 | 0 |
| Oct. 30 | @DAL | 0 | 0 | 0 | 0 | 0.0 | 0.0 | 0 | 0 | 0 | 0 | 0 | 0 | 0 | 0 | 0 | 0 | 0 | 0 |
| Nov. 6 | @NYG | 5 | 3 | 2 | 1 | 0.0 | 0.0 | 0 | 0 | 0 | 0 | 0 | 0 | 0 | 0 | 0 | 0 | 0 | 0 |
| Nov. 13 | ATL | 0 | 0 | 0 | 0 | 0.0 | 0.0 | 0 | 0 | 0 | 0 | 0 | 0 | 0 | 0 | 0 | 0 | 0 | 0 |
| Nov. 20 | @SEA | 1 | 0 | 1 | 0 | 0.0 | 0.0 | 0 | 0 | 0 | 0 | 0 | 0 | 0 | 0 | 0 | 0 | 0 | 0 |
| Nov. 28 | GB | 1 | 0 | 1 | 0 | 0.0 | 0.0 | 0 | 0 | 0 | 0 | 0 | 0 | 0 | 0 | 0 | 0 | 0 | 0 |
| Dec. 4 | @CIN | 2 | 0 | 2 | 0 | 0.0 | 0.0 | 0 | 0 | 0 | 0 | 0 | 0 | 0 | 0 | 0 | 0 | 0 | 0 |
| Dec. 11 | WAS | 2 | 1 | 1 | 1 | 0.0 | 0.0 | 0 | 0 | 0 | 0 | 0 | 0 | 0 | 0 | 0 | 0 | 0 | 0 |
| Dec. 18 | @BAL | 4 | 2 | 2 | 0 | 0.5 | 3.5 | 1 | 0 | 0 | 0 | 0 | 0 | 0 | 0 | 0 | 0 | 0 | 0 |
| Dec. 22 | NYG | 3 | 2 | 1 | 1 | 0.0 | 0.0 | 2 | 0 | 0 | 0 | 0 | 0 | 0 | 0 | 0 | 0 | 0 | 0 |
| Jan. 1 | DAL | 2 | 2 | 0 | 1 | 0.0 | 0.0 | 1 | 0 | 0 | 0 | 0 | 0 | 0 | 0 | 0 | 0 | 0 | 0_ |
| TOTALS | | 29 | 15 | 14 | 5 | 0.5 | 3.5 | 5 | 0 | 0 | 0 | 0 | 0 | 0 | 1 | 10 | 0 | 0 | 0 |

| | | T | ACKLI | ES | | | | | | INTERC | EPTIO | NS | | | FUMBL | ES | T. | ACKLE | ES |
|----------|------|----|-------|----|-----|-----|-----|----|----|--------|-------|----|----|----|-------|-----|----|-------|----|
| ATE | OPP | T | S | A | TFL | SK | YDS | QH | NO | YDS | LG | TD | PD | FF | FR | YDS | T | S | A |
| Sept. 14 | @ATL | 1 | 1 | 0 | 0 | 0.0 | 0.0 | 0 | 0 | 0 | 0 | 0 | 0 | 0 | 0 | 0 | 0 | 0 | 0 |
| Sept. 20 | DAL | 1 | 0 | 1 | 0 | 0.0 | 0.0 | 0 | 0 | 0 | 0 | 0 | 0 | 0 | 0 | 0 | 0 | 0 | 0 |
| Sept. 27 | @NYJ | 1 | 0 | 1 | 0 | 0.0 | 0.0 | 0 | 0 | 0 | 0 | 0 | 0 | 0 | 0 | 0 | 0 | 0 | 0 |
| ot. 4 | @WAS | 5 | 1 | 4 | 0 | 0.0 | 0.0 | 0 | 0 | 0 | 0 | 0 | 1 | 0 | 0 | 0 | 0 | 0 | 0 |
| ct. 11 | NO | 2 | 2 | 0 | 0 | 0.0 | 0.0 | 0 | 0 | 0 | 0 | 0 | 0 | 0 | 0 | 0 | 0 | 0 | 0 |
| ct. 19 | NYG | 1 | 1 | 0 | 0 | 0.0 | 0.0 | 0 | 0 | 0 | 0 | 0 | 0 | 0 | 0 | 0 | 0 | 0 | 0 |
| ct. 25 | @CAR | 0 | 0 | 0 | 0 | 0.0 | 0.0 | 0 | 0 | 0 | 0 | 0 | 0 | 0 | 0 | 0 | 0 | 0 | 0 |
| lov. 8 | @DAL | 3 | 3 | 0 | 0 | 0.0 | 0.0 | 0 | 0 | 0 | 0 | 0 | 0 | 0 | 0 | 0 | 0 | 0 | 0 |
| lov. 15 | MIA | 0 | 0 | 0 | 0 | 0.0 | 0.0 | 0 | 0 | 0 | 0 | 0 | 0 | 0 | 0 | 0 | 0 | 0 | 0 |
| lov. 22 | TB | 0 | 0 | 0 | 0 | 0.0 | 0.0 | 0 | 0 | 0 | 0 | 0 | 0 | 0 | 0 | 0 | 0 | 0 | 0 |
| lov. 26 | @DET | 1 | 1 | 0 | 0 | 0.0 | 0.0 | 0 | 0 | 0 | 0 | 0 | 0 | 0 | 0 | 0 | 0 | 0 | 0 |
| ec. 6 | @NE | 1 | 0 | 1 | 0 | 0.0 | 0.0 | 0 | 0 | 0 | 0 | 0 | 0 | 0 | 0 | 0 | 0 | 0 | 0 |
| ec. 13 | BUF | 1 | 1 | 0 | 0 | 0.0 | 0.0 | 0 | 0 | 0 | 0 | 0 | 0 | 0 | 0 | 0 | 0 | 0 | 0 |
| ec. 20 | ARI | 0 | 0 | 0 | 0 | 0.0 | 0.0 | 0 | 0 | 0 | 0 | 0 | 0 | 0 | 0 | 0 | 0 | 0 | 0 |
| ec. 26 | WAS | 5 | 4 | 1 | 1 | 0.0 | 0.0 | 0 | 0 | 0 | 0 | 0 | 1 | 0 | 0 | 0 | 0 | 0 | 0 |
| an. 3 | @NYG | 6 | 4 | 2 | 0 | 0.0 | 0.0 | 0 | 0 | 0 | 0 | 0 | 0 | 0 | 0 | 0 | 0 | 0 | 0 |
| OTALS | | 28 | 18 | 10 | 1 | 0.0 | 0.0 | 0 | 0 | 0 | 0 | 0 | 2 | 0 | 0 | 0 | 0 | 0 | 0 |

| | PHILADELPI | | ACKL | ES | | | | | | INTERO | EPTIO | NS | | | FUMBL | ES | T. | ACKLE | ES |
|----------|------------|----|------|----|-----|-----|-----|----|----|--------|-------|----|----|----|-------|-----|----|-------|----|
| DATE | OPP | T | S | Α | TFL | SK | YDS | QH | NO | YDS | LG | TD | PD | FF | FR | YDS | T | S | A |
| Sept. 7 | JAC | 1 | 1 | 0 | 0 | 0.0 | 0.0 | 0 | 0 | 0 | 0 | 0 | 0 | 0 | 0 | 0 | 0 | 0 | 0 |
| Sept. 15 | @IND | 0 | 0 | 0 | 0 | 0.0 | 0.0 | 0 | 0 | 0 | 0 | 0 | 0 | 0 | 0 | 0 | 0 | 0 | 0 |
| Sept. 21 | WAS | 1 | 1 | 0 | 0 | 0.0 | 0.0 | 0 | 0 | 0 | 0 | 0 | 0 | 0 | 0 | 0 | 0 | 0 | 0 |
| Sept. 28 | @SF | 1 | 1 | 0 | 0 | 0.0 | 0.0 | 0 | 0 | 0 | 0 | 0 | 0 | 0 | 0 | 0 | 0 | 0 | 0 |
| Oct. 5 | STL | 0 | 0 | 0 | 0 | 0.0 | 0.0 | 1 | 0 | 0 | 0 | 0 | 0 | 0 | 0 | 0 | 0 | 0 | 0 |
| Oct. 12 | NYG | 0 | 0 | 0 | 0 | 0.0 | 0.0 | 0 | 0 | 0 | 0 | 0 | 0 | 0 | 0 | 0 | 0 | 0 | 0 |
| Oct. 26 | @ARI | 0 | 0 | 0 | 0 | 0.0 | 0.0 | 0 | 0 | 0 | 0 | 0 | 0 | 0 | 0 | 0 | 0 | 0 | 0 |
| Nov. 2 | @H0U | 2 | 1 | 1 | 0 | 0.5 | 4.0 | 1 | 0 | 0 | 0 | 0 | 0 | 0 | 0 | 0 | 0 | 0 | 0 |
| Nov. 10 | CAR | 1 | 1 | 0 | 0 | 0.0 | 0.0 | 0 | 0 | 0 | 0 | 0 | 0 | 0 | 0 | 0 | 0 | 0 | 0 |
| Nov. 16 | @GB | 3 | 2 | 1 | 0 | 0.0 | 0.0 | 0 | 0 | 0 | 0 | 0 | 0 | 0 | 0 | 0 | 0 | 0 | 0 |
| Nov. 23 | TEN | 0 | 0 | 0 | 0 | 0.0 | 0.0 | 0 | 0 | 0 | 0 | 0 | 0 | 0 | 0 | 0 | 0 | 0 | 0 |
| Nov. 27 | @DAL | 0 | 0 | 0 | 0 | 0.0 | 0.0 | 0 | 0 | 0 | 0 | 0 | 0 | 0 | 0 | 0 | 0 | 0 | 0 |
| Dec. 7 | SEA | 0 | 0 | 0 | 0 | 0.0 | 0.0 | 0 | 0 | 0 | 0 | 0 | 0 | 0 | 0 | 0 | 0 | 0 | 0 |
| Dec. 14 | DAL | 0 | 0 | 0 | 0 | 0.0 | 0.0 | 0 | 0 | 0 | 0 | 0 | 0 | 0 | 0 | 0 | 0 | 0 | 0 |
| Dec. 20 | @WAS | 1 | 0 | 1 | 0 | 0.0 | 0.0 | 0 | 0 | 0 | 0 | 0 | 0 | 0 | 0 | 0 | 0 | 0 | 0 |
| Dec. 28 | @NYG | 0 | 0 | 0 | 0 | 0.0 | 0.0 | 0 | 0 | 0 | 0 | 0 | 0 | 0 | 0 | 0 | 0 | 0 | 0 |
| TOTALS | | 10 | 7 | 3 | 0 | 0.5 | 4.0 | 2 | 0 | 0 | 0 | 0 | 0 | 0 | 0 | 0 | 0 | 0 | 0 |



x Signed by Tampa Bay on March 23, 2016 as an unrestricted free agent from Jacksonville.

ORIGINALLY ENTERED NFL:

x Originally entered the NFL as a third-round pick (70th overall) of the Jacksonville Jaguars in the 2012 NFL Draft.

AWARDS & ACCOLADES:

- x NFC Special Teams Player of the Week (Week 17, 2016).
- × 2012 All-Rookie Team (CBS Sports, ESPN, Pro Football Weekly and the Pro Football Writers of America).

CAREER HIGHLIGHTS:

- x Spent four seasons with Jacksonville (2012-15) before signing with Tampa Bay as an unrestricted free agent on March 23, 2016.
- x Has played in 112 career regular season games, with 552 punts (five blocked) for 25,494 yards (46.2 avg.) with 41 touchbacks, 189 punts inside the 20 and a net average of 40.2 yards.
- x Has also kicked off five times, completed one pass for 19 yards, rushed once for zero yards and notched nine special teams tackles.
- x His 40.2 net yards per punt average ranks eighth in NFL history and his 46.2 career gross punting average is the eighth-highest in NFL history (min. 250 punts).
- x Since entering the league in 2012, his 189 punts inside the 20 are the seventh-most in the league during that span.
- x Set Buccaneers franchise single-season records in 2016 with a 45.9 gross punting average, a 42.7 net punting average, and 37 punts inside the 20-yard line.
- Named NFC Special Teams Player of the Week for Week 17 of 2016 after dropping all five of his punts vs. Carolina (1/1/17) inside the 20-yard line, allowing zero punt return yards, for a net average of 45.8.
- x Tied a franchise record (min. four punts) with a 49.8 net average on four punts, including two inside the 20 in win vs. New York Giants (10/1/17).
- x Holds Jaguars career records for gross punting average (46.8) and net punting average (40.5).

- x Set NFL rookie records in gross punt average (47.8) and net punt average (40.8) in 2012, both of which were single-season highs for Jacksonville.
- x Against Baltimore (12/14/14), completed a pass for 19-yards on 4th-and-three, extending Jacksonville's drive.
- x Dropped a career-best six punts inside the 20 against Arizona (11/17/13).
- x Posted career highs in punts (11) and punting yards (556) against Kansas City (9/8/13).
- x Had a career-high 56.3 punting average against New England (12/23/12).
- x Registered a career-long 73-yard punt against Detroit (11/4/12) and finished the day with a careerbest 50.5 net punting average.
- x Made NFL debut at Minnesota (9/9/12).

2018 HIGHLIGHTS:

- x His 38.9 net punting average was the fourth-best singleseason mark in franchise history, while his 45.0 gross punting average was the fifth-highest in team annals.
- Yeunted one time for 42 yards (42.0 net) in win at New Orleans (9/9).
- x Posted a net average of 41.2, placed two of his six punts inside the 20, and recorded a special teams tackle in win vs. Philadelphia (9/16).
- X Boomed a season-long 64-yard punt vs. Pittsburgh (9/24).
- x Recorded a net average of 40.0 on five punts at Chicago (9/30).
- × Punted two times at Atlanta (10/14), landing one inside the 20.
- x Following a safety, kicked off 73 yards to the Cleveland (10/21) seven-yard line, which was returned 12 yards to the 19.
- Posted a net average of 43.8 on five punts, including two inside the 20, at Carolina (11/4).
- × Punted one time for 44 yards and a net of 39 yards at New York Giants (11/18).
- x Registered a net of 44.8 on five punts, including two inside the 20 and a long of 56, in win vs. San Francisco (11/25).

- x Averaged a net of 40.2 yards on six punts, including two inside the 20, and added a tackle in win vs. Carolina (12/2).
- x Averaged 45.0 on five punts, including a long of 62. vs. New Orleans (12/9).
- x Averaged 50.5 yards on four punts, including a net of 43.5, vs. Atlanta (12/30).

COLLEGE/PERSONAL:

- x Played in 51 games at California (2007-11), punting 255 times for 11,094 yards (43.5 avg.) and a 38.2 net average, with 90 punts downed inside the 20.
- x Finished his career ranking second in school history and sixth in Pac-12 conference history in gross punting average.

- x Graduated with a degree in integrative biology.
- X Attended Camarillo High School (Camarillo, California).
- x Named first-team All-America by EA Sports and USA Today as a senior, while being listed as the secondbest punter in the nation by Rivals.com.
- x In August 2016, helped host athletes from Special Olympics Florida at training camp, encouraging the athletes and running Play 60 drills.
- x Son of Jean and Mike Anger.
- x Brother, Michael Jr., played football at San Diego and Soccer at UC Irvine
- x Born Bryan Corey Anger on October 6, 1988 in Camarillo, California.

ANGER'S CAREER STATISTICS

| | | | | PU | NTING | | | | | | | |
|------------|--------------|-----|-----|--------|-------|-----|-------|------|----|-------|----|-----|
| | | | | | | OPP | | | | | | |
| YEAR | TEAM | GP | NO | YDS | AVG | RET | YDS | NET | TB | IN 20 | LG | BLK |
| 2012 | Jacksonville | 16 | 91 | 4,353 | 47.8 | 40 | 495 | 40.8 | 5 | 31 | 73 | 1 |
| 2013 | Jacksonville | 16 | 95 | 4,338 | 45.7 | 47 | 330 | 40.5 | 8 | 31 | 61 | 0 |
| 2014 | Jacksonville | 16 | 94 | 4,464 | 47.5 | 52 | 464 | 39.6 | 10 | 25 | 69 | 2 |
| 2015 | Jacksonville | 16 | 80 | 3,700 | 46.3 | 45 | 462 | 39.0 | 4 | 26 | 63 | 1 |
| 2016 | Tampa Bay | 16 | 70 | 3,215 | 45.9 | 24 | 128 | 42.7 | 5 | 37 | 59 | 0 |
| 2017 | Tampa Bay | 16 | 65 | 2,857 | 44.0 | 27 | 153 | 39.5 | 5 | 24 | 62 | 1 |
| 2018 | Tampa Bay | 16 | 57 | 2,567 | 45.0 | 27 | 231 | 38.9 | 4 | 15 | 64 | 1 |
| NFL Totals | | 112 | 552 | 25.494 | 46.2 | 262 | 2.263 | 40.2 | 41 | 189 | 73 | |

SINGLE-GAME HIGHS

Punts: 11, vs. Kansas City, 9/8/13 (w/Jacksonville) Gross Yards: 556, vs. Kansas City, 9/8/13 (w/Jacksonville) Gross Average (min. 4 att): 56.3, vs. New England, 12/23/12 (w/Jacksonville) Touchbacks: 2, twice, last vs. Cleveland, 10/19/14 (w/Jacksonville) Net Average (min. 4 att): 50.5, vs. Detroit, 11/4/12 (w/Jacksonville) Punts Inside the 20: 6, vs. Arizona, 11/17/13 (w/Jacksonville) Longest Punt: 73, vs. Detroit, 11/4/12 (w/Jacksonville) ST Tackles: 10 - 1 in 2017; 2 in 2016; 2 in 2015; 2 in 2013; 3 in 2012

ANGER'S GAME-BY-GAME STATISTICS

| 2018 | | | | | | PUNTING | | | | | |
|----------|------|----|-------|------|-----|---------|------|----|-------|----|-----|
| DATE | OPP | NO | YDS | AVG | RET | YDS | NET | TB | IN 20 | LG | BLK |
| Sept. 9 | @N0 | 1 | 42 | 42.0 | 1 | 0 | 42.0 | 0 | 0 | 42 | 0 |
| Sept. 16 | PHI | 6 | 260 | 43.3 | 3 | 13 | 41.2 | 0 | 2 | 53 | 0 |
| Sept. 24 | PIT | 3 | 126 | 42.0 | 1 | 16 | 36.7 | 0 | 1 | 64 | 0 |
| Sept. 30 | @CHI | 5 | 214 | 42.8 | 3 | 14 | 40.0 | 0 | 1 | 51 | 0 |
| Oct. 14 | @ATL | 2 | 81 | 40.5 | 2 | 14 | 33.5 | 0 | 1 | 44 | 0 |
| Oct. 21 | CLE | 4 | 187 | 46.8 | 2 | 46 | 30.3 | 1 | 1 | 55 | 0 |
| Oct. 28 | @CIN | 3 | 149 | 49.7 | 2 | 29 | 40.0 | 0 | 0 | 61 | 0 |
| Nov. 4 | @CAR | 5 | 231 | 46.2 | 1 | 12 | 43.8 | 0 | 2 | 52 | 0 |
| Nov. 11 | WAS | 1 | 44 | 44.0 | 0 | 0 | 24.0 | 1 | 0 | 44 | 0 |
| Nov. 18 | @NYG | 1 | 44 | 44.0 | 1 | 5 | 39.0 | 0 | 0 | 44 | 0 |
| Nov. 25 | SF | 5 | 230 | 46.0 | 2 | 6 | 44.8 | 0 | 2 | 56 | 0 |
| Dec. 2 | CAR | 6 | 267 | 44.5 | 3 | 6 | 40.2 | 1 | 2 | 55 | 0 |
| Dec. 9 | NO | 5 | 225 | 45.0 | 2 | 29 | 32.7 | 0 | 1 | 62 | 1 |
| Dec. 16 | @BAL | 4 | 163 | 40.8 | 1 | 0 | 35.8 | 1 | 1 | 48 | 0 |
| Dec. 23 | @DAL | 2 | 102 | 51.0 | 1 | 13 | 44.5 | 0 | 0 | 57 | 0 |
| Dec. 30 | ATL | 4 | 202 | 50.5 | 2 | 28 | 43.5 | 0 | 1 | 59 | 0 |
| TOTALS | | 57 | 2,567 | 45.0 | 27 | 231 | 38.9 | 4 | 15 | 64 | 1 |

| 2017 | | | | | | PUNTING | | | | | |
|----------|------|----|-------|------|-----|---------|------|----|-------|----|-----|
| DATE | OPP | NO | YDS | AVG | RET | YDS | NET | TB | IN 20 | LG | BLK |
| Sept. 17 | CHI | 3 | 146 | 48.7 | 2 | 10 | 45.3 | 0 | 1 | 54 | 0 |
| Sept. 24 | @MIN | 4 | 163 | 40.8 | 0 | 0 | 40.8 | 0 | 0 | 47 | 0 |
| Oct. 1 | NYG | 4 | 199 | 49.8 | 0 | 0 | 49.8 | 0 | 2 | 62 | 0 |
| Oct. 5 | NE | 6 | 271 | 45.2 | 3 | 51 | 36.7 | 0 | 3 | 57 | 0 |
| Oct. 15 | @ARI | 4 | 154 | 38.5 | 1 | 0 | 38.5 | 0 | 3 | 45 | 0 |
| Oct. 22 | @BUF | 2 | 77 | 38.5 | 0 | 0 | 18.5 | 2 | 0 | 40 | 0 |
| Oct. 29 | CAR | 6 | 274 | 45.7 | 3 | 22 | 42.0 | 0 | 3 | 56 | 0 |
| Nov. 5 | @N0 | 6 | 239 | 39.8 | 3 | -5 | 34.9 | 0 | 3 | 48 | 1 |
| Nov. 12 | NYJ | 6 | 260 | 43.3 | 1 | -2 | 37.0 | 2 | 1 | 59 | 0 |
| Nov. 19 | @MIA | 6 | 249 | 41.5 | 3 | 20 | 38.2 | 0 | 2 | 62 | 0 |
| Nov. 26 | @ATL | 3 | 160 | 53.3 | 2 | 26 | 44.7 | 0 | 0 | 59 | 0 |
| Dec. 3 | @GB | 5 | 176 | 35.2 | 2 | 2 | 34.8 | 0 | 2 | 56 | 0 |
| Dec. 10 | DET | 3 | 148 | 49.3 | 3 | 16 | 44.0 | 0 | 0 | 56 | 0 |
| Dec. 18 | ATL | 4 | 191 | 47.8 | 2 | 17 | 38.5 | 1 | 2 | 57 | 0 |
| Dec. 24 | @CAR | 1 | 50 | 50.0 | 1 | 3 | 47.0 | 0 | 0 | 50 | 0 |
| Dec. 31 | NO | 2 | 100 | 50.0 | 1 | -7 | 53.5 | 0 | 2 | 54 | 0 |
| TOTALS | | 65 | 2,857 | 44.0 | 27 | 153 | 39.5 | 5 | 24 | 62 | 1 |
| | | | | | | | | | | | |

| 2016 | | | | | | PUNTING | | | | | |
|----------|------|----|-------|------|-----|---------|------|----|-------|----|-----|
| DATE | OPP | NO | YDS | AVG | RET | YDS | NET | TB | IN 20 | LG | BLK |
| Sept. 11 | @ATL | 5 | 247 | 49.4 | 2 | 22 | 45.0 | 0 | 2 | 57 | 0 |
| Sept. 18 | @ARI | 6 | 282 | 47.0 | 1 | 7 | 42.5 | 1 | 3 | 59 | 0 |
| Sept. 25 | LA | 4 | 191 | 47.8 | 2 | 12 | 44.8 | 0 | 1 | 55 | 0 |
| Oct. 2 | DEN | 7 | 326 | 46.6 | 2 | 12 | 42.0 | 1 | 3 | 59 | 0 |
| Oct. 10 | @CAR | 5 | 225 | 45.0 | 2 | 6 | 43.8 | 0 | 2 | 51 | 0 |
| Oct. 23 | @SF | 3 | 117 | 39.0 | 1 | 0 | 39.0 | 0 | 2 | 42 | 0 |
| Oct. 30 | OAK | 8 | 384 | 48.0 | 4 | 33 | 41.4 | 1 | 3 | 55 | 0 |
| Nov. 3 | ATL | 3 | 143 | 47.7 | 2 | 1 | 47.3 | 0 | 3 | 53 | 0 |
| Nov. 13 | CHI | 5 | 214 | 42.8 | 2 | -3 | 43.4 | 0 | 2 | 54 | 0 |
| Nov. 20 | @KC | 2 | 80 | 40.0 | 1 | 20 | 20.0 | 1 | 0 | 44 | 0 |
| Nov. 27 | SEA | 4 | 160 | 40.0 | 1 | 0 | 40.0 | 0 | 4 | 56 | 0 |
| Dec. 4 | @SD | 2 | 108 | 54.0 | 1 | 12 | 48.0 | 0 | 1 | 54 | 0 |
| Dec. 11 | NO | 4 | 185 | 46.3 | 1 | 6 | 39.8 | 1 | 2 | 57 | 0 |
| Dec. 18 | @DAL | 4 | 171 | 42.8 | 1 | 0 | 42.8 | 0 | 1 | 53 | 0 |
| Dec. 24 | @N0 | 3 | 153 | 51.0 | 0 | 0 | 51.0 | 0 | 3 | 55 | 0 |
| Jan. 1 | CAR | 5 | 229 | 45.8 | 1 | 0 | 45.8 | 0 | 5 | 53 | 0 |
| TOTALS | | 70 | 3,215 | 45.9 | 24 | 128 | 42.7 | 5 | 37 | 59 | 0 |

| 2015 (W/ | JACKSONVILL | E) | | | | PUNTING | | | | | |
|----------|-------------|----|-------|------|-----|---------|------|----|-------|----|-----|
| DATE | OPP | NO | YDS | AVG | RET | YDS | NET | TB | IN 20 | LG | BLK |
| Sept. 13 | CAR | 5 | 231 | 46.2 | 3 | 46 | 37.0 | 0 | 2 | 56 | 0 |
| Sept. 20 | MIA | 7 | 317 | 45.3 | 3 | 25 | 38.9 | 1 | 1 | 56 | 0 |
| Sept. 27 | @NE | 4 | 195 | 48.8 | 3 | 26 | 42.3 | 0 | 1 | 57 | 0 |
| Oct. 4 | @IND | 8 | 307 | 38.4 | 2 | 16 | 36.4 | 0 | 5 | 47 | 0 |
| Oct. 11 | @TB | 4 | 221 | 55.3 | 3 | 85 | 34.0 | 0 | 1 | 63 | 0 |
| Oct. 18 | HOU | 5 | 234 | 46.8 | 2 | 25 | 37.8 | 1 | 2 | 55 | 0 |
| Oct. 25 | BUF | 6 | 269 | 44.8 | 2 | 37 | 38.7 | 0 | 0 | 56 | 0 |
| Nov. 8 | @NYJ | 5 | 203 | 40.6 | 4 | 42 | 32.2 | 0 | 3 | 50 | 0 |
| Nov. 15 | @BAL | 7 | 364 | 52.0 | 4 | 54 | 41.4 | 1 | 0 | 56 | 0 |
| Nov. 19 | TEN | 4 | 192 | 48.0 | 3 | 15 | 44.3 | 0 | 3 | 59 | 0 |
| Nov. 29 | SD | 3 | 124 | 41.3 | 2 | 33 | 30.3 | 0 | 1 | 51 | 0 |
| Dec. 6 | @TEN | 3 | 160 | 53.3 | 2 | 11 | 43.0 | 1 | 0 | 58 | 0 |
| Dec. 13 | IND | 5 | 228 | 45.6 | 3 | 7 | 44.2 | 0 | 1 | 53 | 0 |
| Dec. 20 | ATL | 6 | 254 | 42.3 | 4 | 21 | 38.8 | 0 | 1 | 60 | 0 |
| Dec. 27 | @N0 | 3 | 150 | 50.0 | 1 | 1 | 49.7 | 0 | 2 | 53 | 0 |
| Jan. 3 | @H0U | 5 | 251 | 50.2 | 4 | 18 | 46.6 | 0 | 3 | 60 | 0 |
| TOTALS | | 80 | 3,700 | 46.3 | 45 | 462 | 39.5 | 4 | 26 | 63 | 0 |

| 2014 (w/. | JACKSONVILL | E) | | | | PUNTING | | | | | |
|------------------|-------------|----|-------|------|-----|---------|------|----|-------|----|-----|
| DATE | OPP | NO | YDS | AVG | RET | YDS | NET | TB | IN 20 | LG | BLK |
| Sept. 7 | @PHI | 8 | 372 | 46.5 | 4 | 62 | 38.8 | 0 | 2 | 61 | 0 |
| Sept. 14 | @WAS | 8 | 383 | 47.9 | 7 | 59 | 40.5 | 0 | 2 | 55 | 0 |
| Sept. 21 | IND | 5 | 232 | 46.4 | 0 | 0 | 42.4 | 1 | 1 | 61 | 0 |
| Sept. 28 | @SD | 2 | 111 | 55.5 | 1 | 2 | 44.5 | 1 | 0 | 63 | 0 |
| Oct. 5 | PIT | 5 | 225 | 45.0 | 4 | 20 | 41.0 | 0 | 1 | 47 | 0 |
| Oct. 12 | @TEN | 6 | 286 | 47.7 | 4 | 16 | 41.7 | 1 | 1 | 64 | 0 |
| Oct. 19 | CLE | 8 | 345 | 43.1 | 2 | 6 | 37.4 | 2 | 3 | 56 | 0 |
| Oct. 26 | MIA | 4 | 187 | 46.8 | 2 | 10 | 44.3 | 0 | 2 | 54 | 0 |
| Nov. 2 | @CIN | 6 | 250 | 41.7 | 5 | 60 | 27.1 | 0 | 1 | 51 | 1 |
| Nov. 9 | DAL | 6 | 283 | 47.2 | 3 | 24 | 39.8 | 1 | 1 | 60 | 0 |
| Nov. 23 | @IND | 7 | 346 | 49.4 | 5 | 48 | 42.6 | 0 | 3 | 64 | 0 |
| Nov. 30 | NYG | 7 | 367 | 52.4 | 5 | 48 | 45.6 | 0 | 2 | 66 | 0 |
| Dec. 7 | HOU | 4 | 193 | 48.3 | 1 | 21 | 38.0 | 1 | 2 | 57 | 0 |
| Dec. 14 | @BAL | 5 | 267 | 53.4 | 3 | 49 | 33.0 | 1 | 1 | 69 | 1 |
| Dec. 18 | TEN | 7 | 321 | 45.9 | 4 | 27 | 39.1 | 1 | 1 | 61 | 0 |
| Dec. 28 | @H0U | 6 | 296 | 49.3 | 2 | 12 | 44.0 | 1 | 2 | 61 | 0 |
| TOTALS | | 94 | 4,464 | 47.5 | 52 | 464 | 39.6 | 10 | 25 | 69 | 2 |

| 2013 (w/ | JACKSONVILL | E) | | | | PUNTING | | | | | |
|-----------------|-------------|----|-------|------|-----|---------|------|----|-------|----|-----|
| DATE | OPP | NO | YDS | AVG | RET | YDS | NET | TB | IN 20 | LG | BLK |
| Sept. 8 | KC | 11 | 556 | 50.5 | 7 | 80 | 41.5 | 1 | 2 | 58 | 0 |
| Sept. 15 | @0AK | 8 | 349 | 43.6 | 4 | 33 | 39.5 | 0 | 3 | 57 | 0 |
| Sept. 22 | @SEA | 7 | 299 | 42.7 | 4 | 33 | 38.0 | 0 | 2 | 48 | 0 |
| Sept. 29 | IND | 6 | 290 | 48.3 | 5 | 19 | 45.2 | 0 | 1 | 61 | 0 |
| Oct. 6 | @STL | 5 | 241 | 48.2 | 4 | 15 | 45.2 | 0 | 1 | 54 | 0 |
| Oct. 13 | @DEN | 3 | 135 | 45.0 | 1 | 1 | 44.7 | 0 | 2 | 48 | 0 |
| Oct. 20 | SD | 3 | 150 | 50.0 | 1 | 11 | 39.7 | 1 | 1 | 54 | 0 |
| Oct. 27 | SF | 4 | 178 | 44.5 | 2 | 4 | 38.5 | 1 | 0 | 51 | 0 |
| Nov. 10 | @TEN | 7 | 304 | 43.4 | 2 | 15 | 38.4 | 1 | 3 | 53 | 0 |
| Nov. 17 | ARI | 8 | 382 | 47.8 | 4 | 22 | 45.0 | 0 | 6 | 58 | 0 |
| Nov. 24 | @H0U | 6 | 259 | 43.2 | 3 | 19 | 33.3 | 2 | 2 | 59 | 0 |
| Dec. 1 | @CLE | 7 | 306 | 43.7 | 3 | 49 | 33.9 | 1 | 4 | 58 | 0 |
| Dec. 5 | HOU | 8 | 341 | 42.6 | 3 | 21 | 37.5 | 1 | 1 | 57 | 0 |
| Dec. 15 | BUF | 3 | 136 | 45.3 | 2 | 4 | 44.0 | 0 | 1 | 48 | 0 |
| Dec. 22 | TEN | 4 | 182 | 45.5 | 1 | -1 | 45.8 | 0 | 2 | 56 | 0 |
| Dec. 29 | @IND | 5 | 230 | 46.0 | 1 | 5 | 45.0 | 0 | 0 | 49 | 0 |
| TOTALS | | 95 | 4,338 | 45.7 | 47 | 330 | 40.5 | 8 | 31 | 61 | 0 |

| 2012 (w/ | JACKSONVILL | E) | | | | PUNTING | | | | | |
|-----------------|-------------|----|-------|------|-----|---------|------|----|-------|----|-----|
| DATE | OPP | NO | YDS | AVG | RET | YDS | NET | TB | IN 20 | LG | BLK |
| Sept. 9 | @MIN | 4 | 214 | 53.5 | 2 | 22 | 43.0 | 1 | 1 | 57 | 0 |
| Sept. 16 | HOU | 9 | 470 | 52.2 | 6 | 77 | 43.7 | 0 | 3 | 60 | 0 |
| Sept. 23 | @IND | 6 | 321 | 53.5 | 4 | 29 | 45.3 | 1 | 1 | 66 | 0 |
| Sept. 30 | CIN | 6 | 295 | 49.2 | 3 | 33 | 40.3 | 1 | 0 | 61 | 0 |
| Oct. 7 | CHI | 6 | 291 | 48.5 | 4 | 8 | 47.2 | 0 | 2 | 65 | 0 |
| Oct. 21 | @0AK | 9 | 379 | 42.1 | 5 | 6 | 39.2 | 1 | 2 | 55 | 0 |
| Oct. 28 | @GB | 5 | 203 | 40.6 | 1 | 0 | 30.5 | 1 | 0 | 57 | 1 |
| Nov. 4 | DET | 4 | 202 | 50.5 | 0 | 0 | 50.5 | 0 | 3 | 73 | 0 |
| Nov. 8 | IND | 5 | 236 | 47.2 | 1 | 12 | 44.8 | 0 | 1 | 57 | 0 |
| Nov. 18 | @H0U | 5 | 242 | 48.4 | 2 | 76 | 33.2 | 0 | 1 | 62 | 0 |
| Nov. 25 | TEN | 5 | 235 | 47.0 | 1 | 0 | 47.0 | 0 | 4 | 65 | 0 |
| Dec. 2 | @BUF | 5 | 208 | 41.6 | 3 | 12 | 39.2 | 0 | 3 | 52 | 0 |
| Dec. 9 | NYJ | 8 | 363 | 45.4 | 2 | 18 | 43.1 | 0 | 5 | 55 | 0 |
| Dec. 16 | @MIA | 5 | 237 | 47.4 | 0 | 0 | 47.4 | 0 | 2 | 53 | 0 |
| Dec. 23 | NE | 4 | 225 | 56.3 | 3 | 42 | 45.8 | 0 | 2 | 65 | 0 |
| Dec. 30 | @TEN | 5 | 232 | 46.4 | 3 | 160 | 14.4 | 0 | 1 | 54 | 0 |
| TOTALS | | 91 | 4,353 | 47.8 | 40 | 495 | 40.8 | 5 | 31 | 73 | 1 |



X Signed by Tampa Bay as a college free agent on May 1, 2017.

CAREER HIGHLIGHTS:

- X Has played in 24 career games, with 13 starts, catching nine passes for 73 yards.
- \mathbf{x} Caught first career pass at Green Bay (12/3/17).
- x Made first career start at Atlanta (11/26/17)
- x Made NFL debut on Thursday Night Football against New England (10/5/17).

2018 HIGHLIGHTS:

- x Started 10-of-16 games on the season, catching seven passes for 48 yards.
- x Played in a reserve role in wins at New Orleans (9/9) and against Philadelphia (9/16).
- x Started on Monday Night Football against Pittsburgh (9/24).

- x Caught an eight-yard pass at Chicago (9/30).
- x Started at Atlanta (10/14), catching one pass for five vards.
- x Forced a fumble on punt coverage in overtime that the Buccaneers recovered to set up the gamewinning field goal against Cleveland (10/21). Also had a career-high three catches for 15 yards.
- x Started at Cincinnati (10/28).
- x Played in a reserve role Weeks 9-11.
- x Started against San Francisco (11/25) and caught one pass for eight yards.
- x Started against Carolina (12/2).
- Started against New Orleans (12/9), catching a 12yard pass.
- x Started Weeks 15-17.

COLLEGE:

- x Played in 32 games at Laval (2013-16), recording 55 receptions, 769 yards receiving and four touchdowns.
- Named Équipe D'Étoiles Offensive in back-to-back seasons (2015-16) by RSEQ.
- x Notched 17 receptions for 229 yards and two touchdowns in eight games played in his final season (2016).
- x Registered 15 receptions for 185 yards as a junior (2015).
- x Hauled in 20 catches for 336 yards receiving and one touchdown as a sophomore (2014).
- x Contributed three receptions for 19 yards and one touchdown in his debut season (2013).
- x Majored in sports intervention.

PERSONAL:

x Attended Champlain Regional College-Lennoxville (Sherbrooke, Quebec).

x Born Antony Auclair on May 28, 1993 in Notre-Damedes-Pins, Quebec.

COMMUNITY:

- x In December 2017, visited Lopez Elementary School in Seffner to present a \$10,000 Fuel Up to Play 60 Hometown Grant, an initiative developed by the NFL to provide grants to support physical activity and nutrition programs in school districts.
- x In December 2017, visited patients battling illness at All Children's Hospital in St. Petersburg to raise their spirits during the holidays.
- x In June 2017, toured MacDill Air Force Base to greet military servicemen and servicewomen and learn about the important role that the base plays in the Tampa community and beyond.
- x In June 2017, went go-karting with first-year members from Tampa Fire Rescue.

AUCLAIR'S CAREER STATISTICS

| | | | | | RECEIVING | G | | | | RUSHING | | | |
|------------|-----------|----|----|----|-----------|------|----|----|-----|---------|-----|----|----|
| YEAR | TEAM | GP | GS | NO | YDS | AVG | LG | TD | ATT | YDS | AVG | LG | TD |
| 2017 | Tampa Bay | 8 | 3 | 2 | 25 | 12.5 | 14 | 0 | 0 | 0 | - | - | 0 |
| 2018 | Tampa Bay | 16 | 10 | 7 | 48 | 6.9 | 12 | 0 | 0 | 0 | - | - | 0 |
| NFL Totals | | 24 | 13 | 9 | 73 | 8.1 | 14 | 0 | 0 | 0 | - | - | |

ADDITIONAL STATS

ST Tackles: 3 - 1 in 2018: 2 in 2017 Forced Fumbles: 1-1 in 2018

AUCLAIR'S GAME-BY-GAME STATISTICS

| 2018 | | | | RECEIVING | | | | | RUSHING | | |
|----------|------|----|-----|-----------|----|----|-----|-----|---------|----|----|
| DATE | OPP | NO | YDS | AVG | LG | TD | ATT | YDS | AVG | LG | TD |
| Sept. 9 | @N0 | 0 | 0 | - | - | 0 | 0 | 0 | - | - | 0 |
| Sept. 16 | PHI | 0 | 0 | - | - | 0 | 0 | 0 | - | - | 0 |
| Sept. 24 | PIT | 0 | 0 | - | - | 0 | 0 | 0 | - | - | 0 |
| Sept. 30 | @CHI | 1 | 8 | 8.0 | 8 | 0 | 0 | 0 | - | - | 0 |
| Oct. 14 | @ATL | 1 | 5 | 5.0 | 5 | 0 | 0 | 0 | - | - | 0 |
| Oct. 21 | CLE | 3 | 15 | 5.0 | 6 | 0 | 0 | 0 | - | - | 0 |
| Oct. 28 | @CIN | 0 | 0 | - | - | 0 | 0 | 0 | - | - | 0 |
| Nov. 4 | @CAR | 0 | 0 | - | - | 0 | 0 | 0 | - | - | 0 |
| Nov. 11 | WAS | 0 | 0 | - | - | 0 | 0 | 0 | - | - | 0 |
| Nov. 18 | @NYG | 0 | 0 | - | - | 0 | 0 | 0 | - | - | 0 |
| Nov. 25 | SF | 1 | 8 | 8.0 | 8 | 0 | 0 | 0 | - | - | 0 |
| Dec. 2 | CAR | 0 | 0 | - | - | 0 | 0 | 0 | - | - | 0 |
| Dec. 9 | NO | 1 | 12 | 12.0 | 12 | 0 | 0 | 0 | - | - | 0 |
| Dec. 16 | @BAL | 0 | 0 | - | - | 0 | 0 | 0 | - | - | 0 |
| Dec. 23 | @DAL | 0 | 0 | - | - | 0 | 0 | 0 | - | - | 0 |
| Dec. 30 | ATL | 0 | 0 | - | - | 0 | 0 | 0 | - | - | 0 |
| TOTALS | | 7 | 48 | 6.9 | 12 | 0 | 0 | 0 | - | - | 0 |

| 2017 | | | | RECEIVING | | | | | RUSHING | | |
|----------|------|----|-----|-----------|----|----------|-----|-----|---------|----|----|
| DATE | OPP | NO | YDS | AVG | LG | TD | ATT | YDS | AVG | LG | TD |
| Sept. 17 | CHI | | | | | Inactive | | | | | |
| Sept. 24 | @MIN | | | | | Inactive | | | | | |
| Oct. 1 | NYG | | | | | Inactive | | | | | |
| Oct. 5 | NE | 0 | 0 | - | - | 0 | 0 | 0 | - | - | 0 |
| Oct. 15 | @ARI | | | | | Inactive | | | | | |
| Oct. 22 | @BUF | | | | | Inactive | | | | | |
| Oct. 29 | CAR | | | | | Inactive | | | | | |
| Nov. 5 | @N0 | | | | | Inactive | | | | | |
| Nov. 12 | NYJ | | | | | Inactive | | | | | |
| Nov. 19 | @MIA | 0 | 0 | - | - | 0 | 0 | 0 | - | - | 0 |
| Nov. 26 | @ATL | 0 | 0 | - | - | 0 | 0 | 0 | - | - | 0 |
| Dec. 3 | @GB | 1 | 11 | 11.0 | 11 | 0 | 0 | 0 | - | - | 0 |
| Dec. 10 | DET | 0 | 0 | - | - | 0 | 0 | 0 | - | - | 0 |
| Dec. 18 | ATL | 1 | 14 | 14.0 | 14 | 0 | 0 | 0 | - | - | 0 |
| Dec. 24 | @CAR | 0 | 0 | - | - | 0 | 0 | 0 | - | - | 0 |
| Dec. 31 | NO | 0 | 0 | - | - | 0 | 0 | 0 | - | - | 0 |
| TOTALS | | 2 | 25 | 12.5 | 14 | 0 | 0 | 0 | - | - | 0 |
| | | | | | | | | | | | |



Signed by Tampa Bay as a college free agent on April 30, 2018.

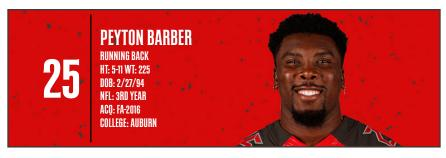
COLLEGE:

- x In his two seasons, and 25 games played at Eastern Michigan, racked up 1,746 receiving yards with 114 receptions and 16 touchdowns.
- x Played 12 games his senior year, recording 54 receptions for a career high 878 yards and nine touchdowns.
- x Named to the Biletnikoff Award preseason watch list and selected Third Team Preseason All-MAC by Athlon Sports.

- × Played in 13 games his junior year (2016) leading all receivers with 60 receptions for 868 yards and seven touchdowns.
- x Named Third Team All-MAC in 2016.
- x Transferred to Eastern Michigan from Grossmont after his sophomore season.

PERSONAL:

- x Was named team offensive MVP his senior and junior years at Olympian High School in Chula Vista, California.
- x Son of Lavonne Morris
- x Born Sergio Bailey II in San Diego, California



x Signed by Tampa Bay as a college free agent on May 2, 2016.

CAREER HIGHLIGHTS:

- x Has played in 47 games, with 21 starts, rushing 397 times for 1.517 yards and nine touchdowns, with 41 receptions for 234 yards and a touchdown.
- x Recorded a team-leading 871 rushing yards in 2018. the third-most by an undrafted player in franchise history.
- x Rushed for five touchdowns in 2018, tied for the third-most in by an undrafted player in team history.
- x Tallied a career-high 106 rushing vards at N.Y. Giants (11/18/18).
- x Caught first career touchdown at Atlanta (10/14/18).
- x Registered first career 100-vard rushing game at Green Bay (12/3/17).
- x Recorded first career start against Atlanta (11/3/16).
- x Notched first career rushing touchdown at San Francisco (10/23/16).
- X Made NFL debut at Atlanta (9/11/16).

2018 HIGHLIGHTS:

- x Led the team in rushing, with 871 yards on the season, the third-most by an undrafted player in a season in team history. His five rushing touchdowns are also the most on the team and tie for the thirdmost in a season by an undrafted Buccaneers player.
- X Played 10 snaps on offense and 15 on special teams in a win at New Orleans (9/9).
- x Had eight carries for 33 yards (4.1 avg.) on Monday Night Football against Pittsburgh (9/24).
- x At Chicago (9/30), rushed seven times for 24 yards.
- x Totaled 106 yards of offense at Atlanta (10/14), rushing 13 times for 82 yards (6.3 avg.), while catching four passes for 24 yards and his first career touchdown reception.
- x Rushed for 30 vards in an overtime win against Cleveland (10/21).
- x At Cincinnati (10/28), had 85 rushing yards and a touchdown on 19 carries (4.5 avg.).

- x Had 31 rushing yards at Carolina (11/4).
- Rushed for 61 yards on 13 carries (4.7 avg.) in Week 10 against Washington (11/11).
- x Notched a career-high 106 rushing vards on 18 carries (5.9 avg.) and a touchdown at N.Y. Giants (11/18), his second career 100-yard rushing game.
- x Against San Francisco (11/25), rushed 18 times for 47 yards and one touchdown, to go with two catches for 16 yards.
- x Rushed for 45 yards and a touchdown against Carolina (12/2), marking his third consecutive game with a rushing touchdown, the longest streak by a Buccaneers player since 2015 (Doug Martin).
- X Had 14 carries for 42 yards against New Orleans (12/9).
- x At Baltimore (12/16), rushed 19 times for 85 yards and a touchdown.
- x Rushed for 43 yards at Dallas (12/23), adding 13 receiving yards.
- x Against Atlanta (12/30), rushed 15 times for 66 vards.

COLLEGE.

- x Started 13-of-19 games played at Auburn (2013-15), totaling 1.071 vards on 248 carries and 13 touchdowns.
- x Elected to forego his redshirt junior season and declare for the NFL Draft.
- x Started all 13 games as a redshirt sophomore (2015), totaling 1,017 yards on 238 carries and 13 touchdowns.
- x Totaled 120 yards and four touchdowns, including three in overtime, at Arkansas (10/24/15).
- x Rushed for 147 yards vs. San Jose State (10/3/15), totaling five touchdowns, the most scores by an Auburn player in a single game since 2003.
- x Appeared in six games as a redshirt freshman (2014), recording 54 yards on 10 carries.
- X Named to the SEC Academic Honor Roll and received Academic Top Tiger honors.
- x Majored in interdisciplinary studies.

PERSONAL:

- x Attended Milton High School (Milton, Georgia).
- x Ranked as the No. 48 prospect and No. 32 running back in the state of Georgia by 247Sports.
- x Son of Ken and Lori Barber.
- x Born Peyton Barber on February 27, 1994.

COMMUNITY:

- x In December 2016, visited patients battling illness at All Children's Hospital in St. Petersburg to raise their spirits during the holidays.
- x In December 2016, congratulated Pizzo Elementary students and teachers for winning the Florida Dairy

- Council Defend Your Turf Challenge, hosting Play 60 drills and sharing the importance of a healthy diet.
- x In September 2016, visited Moffitt Cancer Center in Tampa to visit with families battling cancer and run Play 60 drills for the children of patients and staff.
- x In June 2016, hosted a Play 60 event for children from the Jackson Heights NFL Y.E.T. Center.
- x In June 2016, toured MacDill Air Force Base to greet military servicemen and servicewomen and learn about the important role that the base plays in the Tampa community and beyond.
- x In May 2016, went bowling with rookie or first-year firefighters and paramedics from the City of Tampa.

| | | | BARI | BER'S | CARE | ER ST/ | ATIST | ICS | | | | | |
|------------|-----------|----|------|-------|---------|--------|-------|-----|-----|-----------|-----|----|----|
| | | | | | RUSHING | | | | | RECEIVING | ì | | |
| YEAR | TEAM | GP | GS | ATT | YDS | AVG | LG | TD | NO. | YDS | AVG | LG | TD |
| 2016 | Tampa Bay | 15 | 1 | 55 | 223 | 4.1 | 44t | 1 | 5 | 28 | 5.6 | 11 | 0 |
| 2017 | Tampa Bay | 16 | 4 | 108 | 423 | 3.9 | 34 | 3 | 16 | 114 | 7.1 | 34 | 0 |
| 2018 | Tampa Bay | 16 | 16 | 234 | 871 | 3.7 | 28 | 5 | 20 | 92 | 4.6 | 10 | 1 |
| NFL Totals | | 47 | 21 | 397 | 1,517 | 3.8 | 44t | 9 | 41 | 234 | 5.7 | 34 | 1 |

ADDITIONAL STATS

 $\begin{tabular}{ll} \textbf{Fumbles-Lost:} & 3-2-1-1 \ \ in \ 2018; \ 2-1 \ \ in \ 2017 \\ \textbf{ST Tackles:} & 6-4 \ \ in \ 2017; \ 2 \ \ in \ 2016 \\ \textbf{Misc. Tackles:} & 5-2 \ \ in \ 2018; \ 2 \ \ in \ 2017; \ 1 \ \ in \ 2016 \\ \end{tabular}$

BARBER'S GAME-BY-GAME STATISTICS

| 2018 | | | | RUSHING | | | | | RECEIVING | | |
|----------|------|-----|-----|---------|----|----|----|-----|-----------|----|----|
| DATE | OPP | ATT | YDS | AVG | LG | TD | NO | YDS | AVG | LG | TD |
| Sept. 9 | @N0 | 19 | 69 | 3.6 | 23 | 0 | 0 | 0 | - | - | 0 |
| Sept. 16 | PHI | 16 | 22 | 1.4 | 9 | 0 | 1 | 7 | 7.0 | 7 | 0 |
| Sept. 24 | PIT | 8 | 33 | 4.1 | 18 | 0 | 0 | 0 | - | - | 0 |
| Sept. 30 | @CHI | 7 | 24 | 3.4 | 12 | 0 | 1 | 6 | 6.0 | 6 | 0 |
| Oct. 14 | @ATL | 13 | 82 | 6.3 | 28 | 0 | 4 | 24 | 6.0 | 9 | 1 |
| Oct. 21 | CLE | 11 | 30 | 2.7 | 12 | 0 | 0 | 0 | - | - | 0 |
| Oct. 28 | @CIN | 19 | 85 | 4.5 | 16 | 1 | 0 | 0 | - | - | 0 |
| Nov. 4 | @CAR | 11 | 31 | 2.8 | 18 | 0 | 2 | 9 | 4.5 | 10 | 0 |
| Nov. 11 | WAS | 13 | 61 | 4.7 | 14 | 0 | 1 | 5 | 5.0 | 5 | 0 |
| Nov. 18 | @NYG | 18 | 106 | 5.9 | 28 | 1 | 2 | 4 | 2.0 | 3 | 0 |
| Nov. 25 | SF | 18 | 47 | 2.6 | 14 | 1 | 2 | 16 | 8.0 | 9 | 0 |
| Dec. 2 | CAR | 16 | 45 | 2.8 | 17 | 1 | 0 | 0 | - | - | 0 |
| Dec. 9 | NO | 14 | 42 | 3.0 | 13 | 0 | 1 | 2 | 2.0 | 2 | 0 |
| Dec. 16 | @BAL | 19 | 85 | 4.5 | 15 | 1 | 2 | 4 | 2.0 | 3 | 0 |
| Dec. 23 | @DAL | 17 | 43 | 2.5 | 8 | 0 | 3 | 13 | 4.3 | 6 | 0 |
| Dec. 30 | ATL | | | | | | | | | | |
| TOTALS | | 219 | 805 | 3.7 | 28 | 5 | 19 | 90 | 4.7 | 10 | 1 |

| 2017 | | | | RUSHING | | | | | RECEIVING | | |
|----------|------|-----|-----|---------|----|----|----|-----|-----------|----|----|
| DATE | OPP | ATT | YDS | AVG | LG | TD | NO | YDS | AVG | LG | TD |
| Sept. 17 | CHI | 10 | 47 | 4.7 | 14 | 0 | 0 | 0 | - | - | 0 |
| Sept. 24 | @MIN | 0 | 0 | - | - | 0 | 0 | 0 | - | - | 0 |
| Oct. 1 | NYG | 2 | 2 | 1.0 | 2 | 0 | 0 | 0 | - | - | 0 |
| Oct. 5 | NE | 0 | 0 | - | - | 0 | 0 | 0 | - | - | 0 |
| Oct. 15 | @ARI | 0 | 0 | - | - | 0 | 0 | 0 | - | - | 0 |
| Oct. 22 | @BUF | 0 | 0 | - | - | 0 | 0 | 0 | - | - | 0 |
| Oct. 29 | CAR | 0 | 0 | - | - | 0 | 0 | 0 | - | - | 0 |
| Nov. 5 | @N0 | 11 | 34 | 3.1 | 9 | 0 | 2 | 20 | 10.0 | 11 | 0 |
| Nov. 12 | NYJ | 2 | -2 | -1.0 | -1 | 0 | 0 | 0 | - | - | 0 |
| Nov. 19 | @MIA | 0 | 0 | - | - | 0 | 2 | 11 | 5.5 | 6 | 0 |
| Nov. 26 | @ATL | 5 | 7 | 1.4 | 3 | 2 | 0 | 0 | - | - | 0 |
| Dec. 3 | @GB | 23 | 102 | 4.4 | 19 | 0 | 4 | 41 | 10.3 | 34 | 0 |
| Dec. 10 | DET | 12 | 58 | 4.8 | 16 | 0 | 1 | 5 | 5.0 | 5 | 0 |
| Dec. 18 | ATL | 13 | 53 | 4.1 | 9 | 0 | 3 | 15 | 5.0 | 7 | 0 |
| Dec. 24 | @CAR | 13 | 51 | 3.9 | 34 | 0 | 2 | 4 | 2.0 | 3 | 0 |
| Dec. 31 | NO | 17 | 71 | 4.2 | 8 | 1 | 2 | 18 | 9.0 | 9 | 0 |
| TOTALS | | 108 | 423 | 3.9 | 34 | 3 | 16 | 114 | 7.1 | 34 | 0 |

| 2016 | | | | RUSHING | | | | | RECEIVING | | |
|----------|------|-----|-----|---------|-----|----------|----|-----|-----------|----|----|
| DATE | OPP | ATT | YDS | AVG | LG | TD | NO | YDS | AVG | LG | TD |
| Sept. 11 | @ATL | 0 | 0 | - | - | 0 | 0 | 0 | - | - | 0 |
| Sept. 18 | @ARI | | | | | Inactive | | | | | |
| Sept. 25 | LA | 0 | 0 | - | - | 0 | 0 | 0 | - | - | 0 |
| Oct. 2 | DEN | 0 | 0 | - | - | 0 | 0 | 0 | - | - | 0 |
| Oct. 10 | @CAR | 3 | 6 | 2.0 | 3 | 0 | 0 | 0 | - | - | 0 |
| Oct. 23 | @SF | 12 | 84 | 7.0 | 44t | 1 | 0 | 0 | - | - | 0 |
| Oct. 30 | OAK | 1 | 1 | 1.0 | 1 | 0 | 0 | 0 | - | - | 0 |
| Nov. 3 | ATL | 11 | 31 | 2.8 | 8 | 0 | 4 | 24 | 6.0 | 11 | 0 |
| Nov. 13 | CHI | 12 | 38 | 3.2 | 7 | 0 | 0 | 0 | - | - | 0 |
| Nov. 20 | @KC | 4 | 22 | 5.5 | 7 | 0 | 0 | 0 | - | - | 0 |
| Nov. 27 | SEA | 5 | 16 | 3.2 | 7 | 0 | 1 | 4 | 4.0 | 4 | 0 |
| Dec. 4 | @SD | 2 | 6 | 3.0 | 4 | 0 | 0 | 0 | - | - | 0 |
| Dec. 11 | NO | 0 | 0 | - | - | 0 | 0 | 0 | - | - | 0 |
| Dec. 18 | @DAL | 0 | 0 | - | - | 0 | 0 | 0 | - | - | 0 |
| Dec. 24 | @N0 | 0 | 0 | - | - | 0 | 0 | 0 | - | - | 0 |
| Jan. 1 | CAR | 5 | 19 | 3.8 | 10 | 0 | 0 | 0 | - | - | 0 |
| TOTALS | | 55 | 223 | 4.1 | 44t | 1 | 5 | 28 | 5.6 | 11 | 0 |

CALEB BENENOCH OFFENSIVE LINE HT: 6-5 WT: 305 DOB: 8/8/94 NFI: 3RD YEAR ACQ: D5-16 COLLEGE: UCLA

ACQUIRED BY BUCS:

× Selected in the fifth round (148th overall) of the 2016 NFL Draft by the Buccaneers.

CAREER HIGHLIGHTS:

- x Has played in 34 career games, with 22 starts.
- x In 2018, was part of an offensive line that helped block for an offense that led the NFL in passing yards per game (320.3), while ranking third in total yards per game (415.5) and fourth in yards per play (6.30). Tampa Bay's offense set team records in net yards (6,648), passing yards (5,125), points scored (396) and first downs (388). The team's 5,125 passing yards are the fourth-most in a season in NFL history.
- x Started at guard in NFL debut against Chicago (11/13/16).

2018 HIGHLIGHTS:

- x Started all 16 games at right guard for the Buccaneers.
- x Part of an offensive line that helped block for an offense that led the NFL in passing yards per game (320.3), while ranking third in total yards per game (415.5) and fourth in yards per play (6.30). Tampa Bay's offense set team records in net yards (6,648), passing yards (5,125), points scored (396) and first downs (388). The team's 5,125 passing yards are the fourth-most in a season in NFL history.
- x Started at right guard against New Orleans and was part of an offense that totaled 529 yards, the secondmost in a game in team history, and 48 points, tied for the most in a game in team history.
- X Against Philadelphia (9/16), started at right guard, helping the team total 436 yards of offense.
- x Started at right guard on Monday Night Football against Pittsburgh (9/24) and was part of an offense that totaled 455 yards from scrimmage.
- x At Chicago (9/30), started at right guard.
- x Started at right guard against Atlanta (10/14), helping the team total 512 yards of offense, including 123 rushing yards (6.2 avg.) and a teamrecord-tying 30 first downs.
- x Helped the Buccaneers record a team-record 34 first downs (31 in regulation) and total 456 yards of

- offense, including 114 rushing yards, in an overtime win against Cleveland (10/21).
- x Started at right guard at Cincinnati (10/28), helping the team record a franchise record 576 yards of offense, including 126 rushing yards.
- x At Carolina (11/4), started at right guard.
- x Part of an offensive line that helped the team record 501 yards of offense in Week 10 against Washington (11/11).
- x Started at right guard at N.Y. Giants (11/18), helping the team total 510 yards of offense — tied for the eighth-most in team history — along with a seasonhigh 151 rushing yards. The team also had 31 first downs, the second-most in a game in team history and tied for the most in regulation.
- x Against San Francisco (11/25), started at right guard, helping the team total 412 yards, including 108 rushing yards.
- x Started at right guard Weeks 13-15.
- X Helped the team total 383 yards at Dallas (12/23).
- x Against Atlanta (12/30), helped the team total 433 yards.

COLLEGE:

- In three seasons at UCLA (2013-15), started the final 35 games he played in, seeing time at both tackle and guard.
- X Declared for the NFL Draft following his junior season (2015), when he started all 13 games, with nine starts at tackle and four at guard.
- x Part of an offensive line that surrendered just 14 sacks, the second-lowest total in school history.
- x Named honorable mention All-Pac-12 as a sophomore (2014), after starting all 13 games at right tackle and helping block for Paul Perkins, who led the Pac-12 in rushing and recorded the secondhighest single-season rushing total in UCLA history.
- x Started the final nine games of the season as a true freshman (2013), all at right tackle.
- x Named second-team Freshman All-American by 247Sports and was presented the John Boncheff, Jr. Award for Rookie of the Year on offense at the team banquet.
- x Majored in political science.

PERSONAL/COMMUNITY:

- x Attended Seven Lakes High School (Katy, Texas).
- x A four-star recruit according to both Scout.com and Rivals.com.
- x Rated as the No. 12 offensive guard in the nation and the No. 2 guard in the Midlands Region by Scout.com.
- X Son of David and Esther Benenoch.
- X Has one brother, Joshua, and two sisters, Pamela and Hadassah.
- X Born Caleb Orobosa Benenoch on August 8, 1994 in Lagos. Nigeria.
- X Helped sponsor the 2016 & 2017 "Turkey Time with the O-Line" event, a Thanksgiving program

- carried out by the offensive line which has provided thousands of meals for local families in need.
- x In December 2016, visited patients battling illness at All Children's Hospital in St. Petersburg to raise their spirits during the holidays.
- x In December 2016, congratulated Pizzo Elementary students and teachers for winning the Florida Dairy Council Defend Your Turf Challenge, hosting Play 60 drills and sharing the importance of a healthy diet.
- x In September 2016, visited Moffitt Cancer Center in Tampa to visit with families battling cancer and run Play 60 drills for the children of patients and staff.
- x In June 2016, hosted a Play 60 event for children from the Jackson Heights NFL Y.E.T. Center.

BENENOCH'S CAREER STATISTICS

Games/Starts: TB: 2016: 5/1: 2017: 13/5: 2018: 16/16 Career Totals: 34/22 Miscellaneous Tackles: 1-1 in 2017 Fumble Recoveries: 1-1 in 2017



ACQUIRED BY BUCS.

x Selected in the sixth round (183rd overall) of the 2016 NFL Draft by the Buccaneers.

CAREER HIGHLIGHTS:

- x Originally drafted by the Buccaneers in the sixth round (No. 183 overall) of the 2016 NFL Draft
- x Spent rookie season in Injured Reserve.
- x In 2017, played in 14 games, with two starts, and recorded four tackles on defense and a team-leading 10 on special teams.

2018 HIGHLIGHTS:

- x Played in 11 games, with four starts, and recorded 19 tackles on defense, while adding three on special teams.
- x Made season debut in an overtime win against Cleveland (10/21), recording a special teams tackle.
- x At Cincinnati (10/28) recorded two tackles on defense and one on special teams.
- X Served as primary SAM linebacker at Carolina (11/4) and logged four tackles.
- X Started vs. Washington (11/11).

- x Started at New York Giants (11/18) and recorded two tackles.
- x Started in win vs. San Francisco (11/25) and recorded five tackles and a quarterback hit.
- x Led team with 20 special teams snaps in win vs. Carolina (12/2).
- x Registered one tackle vs. New Orleans (12/9).
- x Tallied three tackles on defense and one on special teams at Baltimore (12/26).
- x Recorded one tackle in start at Dallas (12/23).

COLLEGE:

- x Spent two seasons at Oklahoma (2014-15), playing in 21 games, with eight starts, 72 tackles, 11 tackles for loss, 3.0 sacks, two passes defensed, one forced fumble and one fumble recovery, to go along with two blocked kicks.
- x Played in nine games, with five starts, in 2015, recording 43 tackles, seven tackles for loss, two passes defensed, one forced fumble and one fumble recovery.
- x Started in the Orange Bowl against Clemson (12/31/15), notching six tackles, one sack and a pass defensed.
- x At Tennessee (9/12/15), tallied five tackles, a careerhigh 2.0 sacks and one forced fumble.
- x In 2014, played in 12 games, making three starts, racking up 29 tackles and four tackles for loss.
- Prior to playing at Oklahoma, attended Sierra Community College (Rocklin, California) for two seasons, where he

- recorded 77 tackles, 27.0 tackles for loss, four passes defensed and three fumble recoveries.
- x A three-star JUCO recruit by Scout.com, Rivals.com and ESPN.com.

PERSONAL:

- x Attended Foothills High School (Sacramento, California).
- x Son of Crystal Betts.
- x Born Devante Bond on July 3, 1993 in Sacramento, California.

COMMUNITY:

- x In December 2016, visited patients battling illness at All Children's Hospital in St. Petersburg to raise their spirits during the holidays.
- x In December 2016, congratulated Pizzo Elementary students and teachers for winning the Florida Dairy Council Defend Your Turf Challenge, hosting Play 60 drills and sharing the importance of a healthy diet.
- In June 2016, hosted a Play 60 event for children from the Jackson Heights NFL Y.E.T. Center.
- x In June 2016, toured MacDill Air Force Base to greet military servicemen and servicewomen and learn about the important role that the base plays in the Tampa community and beyond.
- x In May 2016, went bowling with rookie or first-year firefighters and paramedics from the City of Tampa.

BOND'S CAREER STATISTICS

| | | | | | TACKLES | ; | | | INT | ERCEP | TIONS | | | F | UMBL | ES | T | ST ACKLI | ES |
|---------|-----------|----|----|-----|---------|------|-----|-----|-----|-------|-------|----|----|----|------|-----|----|-------------|-----------|
| YEAR | TEAM | GP | GS | TOT | SOLO | ASST | SK | YDS | NO | YDS | LG | TD | PD | FF | FR | YDS | T | S | Α |
| 2017 | Tampa Bay | 14 | 2 | 4 | 3 | 1 | 0.0 | 0.0 | 0 | 0 | 0 | 0 | 0 | 0 | 0 | 0 | 10 | 9 | 1 |
| 2018 | Tampa Bay | 11 | 4 | 19 | 14 | 5 | 0.0 | 0.0 | 0 | 0 | 0 | 0 | 0 | 0 | 0 | 0 | 3 | 2 | 1 |
| NFL Tot | tals | 25 | 6 | 23 | 17 | 6 | 0 | 0 | 0 | 0 | 0 | 0 | 0 | 0 | 0 | 0 | 13 | 11 | 2 |

BOND'S GAME-BY-GAME STATISTICS

| 2018 | | т | ACKLI | 25 | | | | | | INTERO | FPTIN | NC | | | FUMBL | FÇ | т | ST Ackle | 20 |
|----------|------|----|-------|----|-----|-----|-----|----|----------|--------|-------|----|----|----|-------|-----|----|-------------|----|
| DATE | OPP | T | S | A | TFL | SK | YDS | QH | NO | YDS | LG | TD | PD | FF | FR | YDS | т" | S | A |
| Sept. 9 | @N0 | | | | | | | No | t With T | eam | | | | | | | | | |
| Sept. 16 | PHI | | | | | | | No | t With T | eam | | | | | | | | | |
| Sept. 24 | PIT | | | | | | | No | t With T | eam | | | | | | | | | |
| Sept. 30 | @CHI | | | | | | | No | t With T | eam | | | | | | | | | |
| Oct. 14 | @ATL | | | | | | | No | t With T | eam | | | | | | | | | |
| Oct. 21 | CLE | 1 | 1 | 0 | 0 | 0.0 | 0.0 | 0 | 0 | 0 | 0 | 0 | 0 | 0 | 0 | 0 | 1 | 1 | 0 |
| Oct. 28 | @CIN | 2 | 2 | 0 | 0 | 0.0 | 0.0 | 0 | 0 | 0 | 0 | 0 | 0 | 0 | 0 | 0 | 1 | 0 | 1 |
| Nov. 4 | @CAR | 4 | 2 | 2 | 0 | 0.0 | 0.0 | 0 | 0 | 0 | 0 | 0 | 0 | 0 | 0 | 0 | 0 | 0 | 0 |
| Nov. 11 | WAS | 0 | 0 | 0 | 0 | 0.0 | 0.0 | 0 | 0 | 0 | 0 | 0 | 0 | 0 | 0 | 0 | 0 | 0 | 0 |
| Nov. 18 | @NYG | 2 | 1 | 1 | 0 | 0.0 | 0.0 | 0 | 0 | 0 | 0 | 0 | 0 | 0 | 0 | 0 | 0 | 0 | 0 |
| Nov. 25 | SF | 5 | 5 | 0 | 0 | 0.0 | 0.0 | 1 | 0 | 0 | 0 | 0 | 0 | 0 | 0 | 0 | 0 | 0 | 0 |
| Dec. 2 | CAR | 0 | 0 | 0 | 0 | 0.0 | 0.0 | 0 | 0 | 0 | 0 | 0 | 0 | 0 | 0 | 0 | 0 | 0 | 0 |
| Dec. 9 | NO | 1 | 1 | 0 | 0 | 0.0 | 0.0 | 0 | 0 | 0 | 0 | 0 | 0 | 0 | 0 | 0 | 0 | 0 | 0 |
| Dec. 16 | @BAL | 3 | 2 | 1 | 0 | 0.0 | 0.0 | 0 | 0 | 0 | 0 | 0 | 0 | 0 | 0 | 0 | 1 | 1 | 0 |
| Dec. 23 | @DAL | 1 | 0 | 1 | 0 | 0.0 | 0.0 | 0 | 0 | 0 | 0 | 0 | 0 | 0 | 0 | 0 | 0 | 0 | 0 |
| Dec. 30 | ATL | 0 | 0 | 0 | 0 | 0.0 | 0.0 | 0 | 0 | 0 | 0 | 0 | 0 | 0 | 0 | 0 | 0 | 0 | 0 |
| TOTALS | | 19 | 14 | 5 | 0 | 0.0 | 0.0 | 1 | 0 | 0 | 0 | 0 | 0 | 0 | 0 | 0 | 3 | 2 | 1 |

| 2017 | | Т | ACKLI | ES | | | | | | INTERO | EPTIO | INS | | | FUMBL | ES | T | ST Ackle | ES |
|----------|------|---|-------|----|-----|-----|-----|----|---------|--------|-------|-----|----|----|-------|-----|----|-------------|----|
| DATE | OPP | T | S | Α | TFL | SK | YDS | QH | NO | YDS | LG | TD | PD | FF | FR | YDS | T | S | A |
| Sept. 17 | CHI | | | | | | | | Inactiv | е | | | | | | | | | |
| Sept. 24 | @MIN | 0 | 0 | 0 | 0 | 0.0 | 0.0 | 0 | 0 | 0 | 0 | 0 | 0 | 0 | 0 | 0 | 0 | 0 | 0 |
| Oct. 1 | NYG | 0 | 0 | 0 | 0 | 0.0 | 0.0 | 0 | 0 | 0 | 0 | 0 | 0 | 0 | 0 | 0 | 0 | 0 | 0 |
| Oct. 5 | NE | 2 | 1 | 1 | 0 | 0.0 | 0.0 | 0 | 0 | 0 | 0 | 0 | 0 | 0 | 0 | 0 | 0 | 0 | 0 |
| Oct. 15 | @ARI | 0 | 0 | 0 | 0 | 0.0 | 0.0 | 0 | 0 | 0 | 0 | 0 | 0 | 0 | 0 | 0 | 0 | 0 | 0 |
| Oct. 22 | @BUF | 0 | 0 | 0 | 0 | 0.0 | 0.0 | 0 | 0 | 0 | 0 | 0 | 0 | 0 | 0 | 0 | 0 | 0 | 0 |
| Oct. 29 | CAR | 0 | 0 | 0 | 0 | 0.0 | 0.0 | 0 | 0 | 0 | 0 | 0 | 0 | 0 | 0 | 0 | 1 | 1 | 0 |
| Nov. 5 | @N0 | 0 | 0 | 0 | 0 | 0.0 | 0.0 | 0 | 0 | 0 | 0 | 0 | 0 | 0 | 0 | 0 | 2 | 2 | 0 |
| Nov. 12 | NYJ | 0 | 0 | 0 | 0 | 0.0 | 0.0 | 0 | 0 | 0 | 0 | 0 | 0 | 0 | 0 | 0 | 0 | 0 | 0 |
| Nov. 19 | @MIA | 0 | 0 | 0 | 0 | 0.0 | 0.0 | 0 | 0 | 0 | 0 | 0 | 0 | 0 | 0 | 0 | 1 | 1 | 0 |
| Nov. 26 | @ATL | 0 | 0 | 0 | 0 | 0.0 | 0.0 | 1 | 0 | 0 | 0 | 0 | 0 | 0 | 0 | 0 | 2 | 1 | 1 |
| Dec. 3 | @GB | 0 | 0 | 0 | 0 | 0.0 | 0.0 | 0 | 0 | 0 | 0 | 0 | 0 | 0 | 0 | 0 | 1 | 1 | 0 |
| Dec. 10 | DET | 1 | 1 | 0 | 0 | 0.0 | 0.0 | 0 | 0 | 0 | 0 | 0 | 0 | 0 | 0 | 0 | 1 | 1 | 0 |
| Dec. 18 | ATL | 1 | 1 | 0 | 0 | 0.0 | 0.0 | 0 | 0 | 0 | 0 | 0 | 0 | 0 | 0 | 0 | 1 | 1 | 0 |
| Dec. 24 | @CAR | 0 | 0 | 0 | 0 | 0.0 | 0.0 | 0 | 0 | 0 | 0 | 0 | 0 | 0 | 0 | 0 | 1 | 1 | 0 |
| Dec. 31 | NO | | | | | | | | Inactiv | е | | | | | | | | | |
| TOTALS | | 4 | 3 | 1 | 0 | 0.0 | 0.0 | 1 | 0 | 0 | 0 | 0 | 0 | 0 | 0 | 0 | 10 | 9 | 1 |

CAMERON BRATE TIGHT END HT: 6-5 WT: 245 DOB: 7/3/1991 NFL: 4TH YEAR ACQ: FA-2014 COLLEGE: HARVARD

ACQUIRED BY BUCS:

Signed by Tampa Bay on September 23, 2015 from the New Orleans Saints' practice squad.

CAREER HIGHLIGHTS:

- x Signed to Tampa Bay's active roster on September 23, 2015 following stints on the New Orleans Saints practice squad (Week 2 of 2015) and Buccaneers practice squad (Week 1 of 2015).
- X Has played in 66 games, with 22 starts, catching 159 passes for 1,45 yards and 23 touchdowns.
- x Tied for the eighth-most touchdown receptions in Buccaneers history.
- x Has the fifth-most receptions, ranks fourth in receiving yards and third in receiving touchdowns all-time among Buccaneers tight ends.
- × Since the start of the 2016 season, has 20 touchdown receptions, tied for the second-most in the NFL among tight ends in that timeframe and tied for the 10th-most overall during that span.
- x Among undrafted Buccaneers players, ranks second in receptions, second in receiving yards and holds the record for touchdown catches
- x Since recording his first touchdown in 2015, ranks third in the NFL in total touchdowns among undrafted players.
- x Caught a pass from QB Ryan Fitzpatrick at Arizona (10/15/17), the first time two Harvard players have done so in the NFL.
- x Registered first career multi-touchdown game vs. Los Angeles (9/25/16).
- x Recorded first career touchdown reception at Atlanta (11/1/2015), a 20-yard scoring catch.
- x Recorded first NFL action at Houston on 9/27/2015 and first NFL start vs. Jacksonville on 10/11/2015.

2018 HIGHLIGHTS:

- x Played in all 16 games for the Buccaneers, catching 30 passes for 289 yards and six touchdowns.
- X Tied for the fourth-most touchdown receptions in the NFL among tight ends and tied for the fourth-highest single season mark by a Buccaneers tight end.

- x Played in a reserve role in wins at New Orleans (9/9) and against Philadelphia (9/16).
- x Caught three passes for 34 yards and one touchdown on Monday Night Football against Pittsburgh (9/24). The touchdown catch was the 18th of his career, giving him the 10th-most touchdown receptions in franchise history.
- x At Chicago (9/30), caught three passes for 34 yards and one touchdown.
- x Caught a 15-yard touchdown at Atlanta (10/14), the 20th touchdown reception of his career, tying Vincent Jackson for the ninth-most in franchise history.
- x In an overtime win against Cleveland (10/21), had three catches for 23 yards.
- x Had one catch for 13 yards at Cincinnati (10/28).
- X At Carolina (11/4), caught three passes for 15 yards.
- x Caught a 14-yard pass against Washington (11/11).
- x Had two catches for 16 yards at N.Y. Giants (11/18).
- x Against San Francisco (11/25), caught three passes for 26 yards and a touchdown. The touchdown reception was the 21st of his career, surpassing Vincent Jackson for the ninth-most receiving touchdowns in franchise history.
- x Caught three passes for 36 yards against Carolina (12/2), including an 18-yard reception on thirdand-17.
- x Against New Orleans (12/9), registered his third career multi-touchdown game, catching two scores.
- x His totals against New Orleans gave him 23 career touchdown catches, tying Bruce Hill for the eighthmost in franchise history.
- x Caught a nine-yard pass at Baltimore (12/16).
- x At Dallas (12/23), caught two passes for eight yards.
- x Caught two passes for 39 yards against Atlanta (12/30).

COLLEGE:

- x Ranks fourth in school history with 18 touchdown receptions.
- x Earned second straight unanimous All-lvy League first team selection after finishing senior season (2013), starting eight games with 25 receptions for 403 yards, and five touchdowns.

- x Member of the NCAA Football Championship Subdivision Academic All-Star Team.
- X Unanimous first-team All-lyv League selection after iunior season (2012), compiling 41 receptions for 592 yards and six touchdowns in 10 starts.
- X Named to first team Capital One All-America.
- x Voted second-team All-lvy League after sophomore season (2011), recording 25 catches for 386 yards and seven touchdowns in 10 starts.
- x Was a member of the junior varsity team as a freshman in 2010

PERSONAL:

- x Attended Naperville Central High School (Naperville, Illinois).
- x Played football, basketball and baseball.
- X Named captain of football team as a senior.
- x Earned All-State special mention by the Chicago Tribune.
- x Born Cameron Brate on July 3, 1991.

COMMUNITY:

- x In December 2017, helped distribute food and toys donated by fans and collected by Raymond James to benefit Feeding Tampa Bay, Metropolitan Ministries and Toys for Tots.
- x In November 2017, visited MacDill Air Force Base to kick off the team's Salute to Service Week participating in a meet and greet, teleconference with service members and tours of their facilities.
- X Hosted a Play 60 celebration for students at Buccaneers Academy Bing Elementary School in May 2017.
- x In October 2016, joined teammates and the entire Buccaneers business operations staff for the

- team's "Hometown Huddle", helping to refurbish the Sulphur Springs K-8 School and Community Center and interact with students.
- x In September 2016, represented the Buccaneers at the opening of "Glazer Family Field" at the Jackson Heights NFL YET Center.
- x In August 2016, helped host athletes from Special Olympics Florida at training camp, encouraging the athletes and running Play 60 drills.
- x In May 2016, helped dedicate a Buccaneers Academy at Bevis Elementary School, which was awarded a Fitness Zone and also presented with a special assembly and P.E. equipment for winning the 2016 Play 60 Challenge.
- x In December 2014, visited patients battling illness during the holidays at All Children's Hospital in St. Petersburg.
- x In November 2014, congratulated students at Pinellas Park Middle School for winning the Fuel Up to PLAY 60 "Defend Your Turf Challenge" and led students in fitness drills
- x In September 2014, participated in a Buccaneers Academy ribbon-cutting ceremony and helped build an outdoor class at Sheehy Elementary in Tampa.
- x In September 2014, along with UnitedHealthcare employees and teammates, helped construct 35 Learning Garden boxes/kits to be delivered to schools around Tampa Bay.
- x In June 2014, visited MacDill Air Force Base to greet service members and learn about U.S. military operations headquartered in Tampa.
- x In May 2014, participated in the Buccaneers Academy Fitness Zone ribbon cutting at Graham Elementary and helped lead students through PLAY 60 football drills.

BRATE'S CAREER STATISTICS

| | | | | | RECEIVING | i | | | | RUSHING | | | |
|------------|-----------|----|----|-----|-----------|------|----|----|-----|---------|-----|----|----|
| YEAR | TEAM | GP | GS | NO | YDS | AVG | LG | TD | ATT | YDS | AVG | LG | TD |
| 2014 | Tampa Bay | 5 | 1 | 1 | 17 | 17.0 | 17 | 0 | 0 | 0 | - | - | 0 |
| 2015 | Tampa Bay | 14 | 4 | 23 | 288 | 12.5 | 46 | 3 | 0 | 0 | - | - | 0 |
| 2016 | Tampa Bay | 15 | 10 | 57 | 660 | 11.6 | 38 | 8 | 0 | 0 | - | - | 0 |
| 2017 | Tampa Bay | 16 | 5 | 48 | 591 | 12.3 | 35 | 6 | 0 | 0 | - | - | 0 |
| 2018 | Tampa Bay | 16 | 2 | 30 | 289 | 9.6 | 21 | 6 | 0 | 0 | - | - | 0 |
| NFL Totals | | 66 | 22 | 159 | 1,845 | 11.6 | 46 | 23 | 0 | 0 | - | - | 0 |

SINGLE-GAME HIGHS

Receptions: 7, vs. Chicago, 11/13/16 Receiving Yards: 86, at San Diego, 12/4/16

Receiving TDs: 2, three time, last vs. New Orleans, 12/9/18

ADDITIONAL STATS

ST Tackles: 2 - 2 in 2016

Misc. Tackles: 5 - 1 in 2018; 2 in 2017; 1 in 2016;

1 in 2015

Fumbles-Lost: 3-1 - 1-1 in 2018; 1-0 in 2017; 1-0

in 2016

BRATE'S GAME-BY-GAME STATISTICS

| 2018 | | | | RECEIVING | | | | | RUSHING | | |
|----------|------|----|-----|-----------|-----|----|-----|-----|---------|----|----|
| DATE | OPP | NO | YDS | AVG | LG | TD | ATT | YDS | AVG | LG | TD |
| Sept. 9 | @N0 | 0 | 0 | - | - | 0 | 0 | 0 | - | - | 0 |
| Sept. 16 | PHI | 0 | 0 | - | - | 0 | 0 | 0 | - | - | 0 |
| Sept. 24 | PIT | 3 | 34 | 11.3 | 21 | 1 | 0 | 0 | - | - | 0 |
| Sept. 30 | @CHI | 3 | 29 | 9.7 | 16t | 1 | 0 | 0 | - | - | 0 |
| Oct. 14 | @ATL | 1 | 15 | 15.0 | 15t | 1 | 0 | 0 | - | - | 0 |
| Oct. 21 | CLE | 3 | 23 | 7.7 | 11 | 0 | 0 | 0 | - | - | 0 |
| Oct. 28 | @CIN | 1 | 13 | 13.0 | 13 | 0 | 0 | 0 | - | - | 0 |
| Nov. 4 | @CAR | 3 | 15 | 5.0 | 9 | 0 | 0 | 0 | - | - | 0 |
| Nov. 11 | WAS | 1 | 14 | 14.0 | 14 | 0 | 0 | 0 | - | - | 0 |
| Nov. 18 | @NYG | 2 | 16 | 8.0 | 10 | 0 | 0 | 0 | - | - | 0 |
| Nov. 25 | SF | 3 | 26 | 8.7 | 11 | 1 | 0 | 0 | - | - | 0 |
| Dec. 2 | CAR | 3 | 36 | 12.0 | 18 | 0 | 0 | 0 | - | - | 0 |
| Dec. 9 | NO | 2 | 12 | 6.0 | 11t | 2 | 0 | 0 | - | - | 0 |
| Dec. 16 | @BAL | 1 | 9 | 9.0 | 9 | 0 | 0 | 0 | - | - | 0 |
| Dec. 23 | @DAL | 2 | 8 | 4.0 | 4 | 0 | 0 | 0 | - | - | 0 |
| Dec. 30 | ATL | 2 | 39 | 19.5 | 21 | 0 | 0 | 0 | - | - | 0 |
| TOTALS | | 30 | 289 | 9.6 | 21 | 6 | 0 | 0 | - | - | 0 |

| 2017 | | | | RECEIVING | | | | | RUSHING | | |
|----------|------|----|-----|-----------|-----|----|-----|-----|---------|----|----|
| DATE | OPP | NO | YDS | AVG | LG | TD | ATT | YDS | AVG | LG | TD |
| Sept. 17 | CHI | 2 | 24 | 12.0 | 13 | 0 | 0 | 0 | - | - | 0 |
| Sept. 24 | @MIN | 4 | 33 | 8.3 | 18 | 1 | 0 | 0 | - | - | 0 |
| Oct. 1 | NYG | 4 | 80 | 20.0 | 35 | 1 | 0 | 0 | - | - | 0 |
| Oct. 5 | NE | 5 | 68 | 13.6 | 18t | 1 | 0 | 0 | - | - | 0 |
| Oct. 15 | @ARI | 6 | 76 | 12.7 | 21 | 1 | 0 | 0 | - | - | 0 |
| Oct. 22 | @BUF | 6 | 60 | 10.0 | 14 | 0 | 0 | 0 | - | - | 0 |
| Oct. 29 | CAR | 4 | 64 | 16.0 | 23 | 0 | 0 | 0 | - | - | 0 |
| Nov. 5 | @N0 | 1 | 9 | 9.0 | 9 | 0 | 0 | 0 | - | - | 0 |
| Nov. 12 | NYJ | 1 | 10 | 10.0 | 10 | 0 | 0 | 0 | - | - | 1 |
| Nov. 19 | @MIA | 1 | 12 | 12.0 | 12 | 0 | 0 | 0 | - | - | 0 |
| Nov. 26 | @ATL | 1 | 6 | 6.0 | 6 | 0 | 0 | 0 | - | - | 0 |
| Dec. 3 | @GB | 2 | 39 | 19.5 | 28t | 2 | 0 | 0 | - | - | 0 |
| Dec. 10 | DET | 1 | 11 | 11.0 | 11 | 0 | 0 | 0 | - | - | 0 |
| Dec. 18 | ATL | 4 | 49 | 12.3 | 13 | 0 | 0 | 0 | - | - | 0 |
| Dec. 24 | @CAR | 3 | 13 | 4.3 | 8 | 0 | 0 | 0 | - | - | 0 |
| Dec. 31 | NO | 3 | 37 | 12.3 | 37 | 0 | 0 | 0 | - | - | 0 |
| TOTALS | | 48 | 591 | 12.3 | 37 | 6 | 0 | 0 | - | - | 0 |

| 2016 | | | | RECEIVING | | | | | RUSHING | | |
|----------|------|----|-----|-----------|-----|-------------|-----|-----|---------|----|----|
| DATE | OPP | NO | YDS | AVG | LG | TD | ATT | YDS | AVG | LG | TD |
| Sept. 11 | @ATL | 3 | 30 | 10.0 | 17 | 0 | 0 | 0 | - | - | 0 |
| Sept. 18 | @ARI | 3 | 16 | 5.3 | 15 | 0 | 0 | 0 | - | - | 0 |
| Sept. 25 | LA | 5 | 46 | 9.2 | 20 | 2 | 0 | 0 | - | - | 0 |
| Oct. 2 | DEN | 5 | 67 | 13.4 | 19 | 0 | 0 | 0 | - | - | 0 |
| Oct. 10 | @CAR | 1 | 38 | 38.0 | 38 | 0 | 0 | 0 | - | - | 0 |
| Oct. 23 | @SF | 3 | 29 | 9.7 | 17 | 0 | 0 | 0 | - | - | 0 |
| Oct. 30 | OAK | 3 | 22 | 7.3 | 17 | 1 | 0 | 0 | - | - | 0 |
| Nov. 3 | ATL | 5 | 43 | 8.6 | 17 | 1 | 0 | 0 | - | - | 0 |
| Nov. 13 | CHI | 7 | 84 | 12.0 | 16 | 1 | 0 | 0 | - | - | 0 |
| Nov. 20 | @KC | 2 | 18 | 9.0 | 10 | 0 | 0 | 0 | - | - | 0 |
| Nov. 27 | SEA | 4 | 49 | 12.3 | 27 | 0 | 0 | 0 | - | - | 0 |
| Dec. 4 | @SD | 6 | 86 | 14.3 | 38 | 1 | 0 | 0 | - | - | 0 |
| Dec. 11 | NO | 4 | 47 | 11.8 | 18 | 0 | 0 | 0 | - | - | 0 |
| Dec. 18 | @DAL | 5 | 73 | 14.6 | 22 | 1 | 0 | 0 | - | - | 0 |
| Dec. 24 | @N0 | 1 | 12 | 12.0 | 12t | 1 | 0 | 0 | - | - | 0 |
| Jan. 1 | CAR | | | | In | jured Reser | ve | | | | |
| TOTALS | | 57 | 660 | 11.6 | 38 | 8 | 0 | 0 | - | - | 0 |
| | | | | | | | | | | | |

| 2015 | | | | RECEIVING | | | | | RUSHING | | |
|----------|------|----|-----|-----------|-----|-------------|-----|-----|---------|----|----|
| DATE | OPP | NO | YDS | AVG | LG | TD | ATT | YDS | AVG | LG | TD |
| Sept. 13 | TEN | | | | TB | Practice Sq | uad | | | | |
| Sept. 20 | @N0 | | | | NO | Practice Sq | uad | | | | |
| Sept. 27 | @H0U | 0 | 0 | - | - | 0 | 0 | 0 | - | - | 0 |
| Oct. 4 | CAR | 1 | 7 | 7.0 | 7 | 0 | 0 | 0 | - | - | 0 |
| Oct. 11 | JAC | 0 | 0 | - | - | 0 | 0 | 0 | - | - | 0 |
| Oct. 25 | @WAS | 1 | 6 | 6.0 | 6 | 0 | 0 | 0 | - | - | 0 |
| Nov. 1 | @ATL | 2 | 48 | 24.0 | 28 | 1 | 0 | 0 | - | - | 0 |
| Nov. 8 | NYG | 1 | 17 | 17.0 | 17 | 0 | 0 | 0 | - | - | 0 |
| Nov. 15 | DAL | 1 | 6 | 6.0 | 6 | 0 | 0 | 0 | - | - | 0 |
| Nov. 22 | @PHI | 3 | 47 | 15.7 | 23 | 1 | 0 | 0 | - | - | 0 |
| Nov. 29 | @IND | 5 | 53 | 10.6 | 20t | 1 | 0 | 0 | - | - | 0 |
| Dec. 6 | ATL | 2 | 12 | 6.0 | 7 | 0 | 0 | 0 | - | - | 0 |
| Dec. 13 | NO | 2 | 16 | 8.0 | 11 | 0 | 0 | 0 | - | - | 0 |
| Dec. 17 | @STL | 3 | 20 | 6.7 | 8 | 0 | 0 | 0 | - | - | 0 |
| Dec. 27 | CHI | 1 | 46 | 46.0 | 46 | 0 | 0 | 0 | - | - | 0 |
| Jan. 3 | @CAR | 1 | 10 | 10.0 | 10 | 0 | 0 | 0 | - | - | 0 |
| TOTALS | | 23 | 288 | 12.5 | 46 | 3 | 0 | 0 | - | - | 0 |

| 2016 | | | | RECEIVING | | | | | RUSHING | | |
|----------|------|----|-----|-----------|-----|-------------|-----|-----|---------|----|----|
| DATE | OPP | NO | YDS | AVG | LG | TD | ATT | YDS | AVG | LG | TD |
| Sept. 11 | @ATL | 3 | 30 | 10.0 | 17 | 0 | 0 | 0 | - | - | 0 |
| Sept. 18 | @ARI | 3 | 16 | 5.3 | 15 | 0 | 0 | 0 | - | - | 0 |
| Sept. 25 | LA | 5 | 46 | 9.2 | 20 | 2 | 0 | 0 | - | - | 0 |
| Oct. 2 | DEN | 5 | 67 | 13.4 | 19 | 0 | 0 | 0 | - | - | 0 |
| Oct. 10 | @CAR | 1 | 38 | 38.0 | 38 | 0 | 0 | 0 | - | - | 0 |
| Oct. 23 | @SF | 3 | 29 | 9.7 | 17 | 0 | 0 | 0 | - | - | 0 |
| Oct. 30 | OAK | 3 | 22 | 7.3 | 17 | 1 | 0 | 0 | - | - | 0 |
| Nov. 3 | ATL | 5 | 43 | 8.6 | 17 | 1 | 0 | 0 | - | - | 0 |
| Nov. 13 | CHI | 7 | 84 | 12.0 | 16 | 1 | 0 | 0 | - | - | 0 |
| Nov. 20 | @KC | 2 | 18 | 9.0 | 10 | 0 | 0 | 0 | - | - | 0 |
| Nov. 27 | SEA | 4 | 49 | 12.3 | 27 | 0 | 0 | 0 | - | - | 0 |
| Dec. 4 | @SD | 6 | 86 | 14.3 | 38 | 1 | 0 | 0 | - | - | 0 |
| Dec. 11 | NO | 4 | 47 | 11.8 | 18 | 0 | 0 | 0 | - | - | 0 |
| Dec. 18 | @DAL | 5 | 73 | 14.6 | 22 | 1 | 0 | 0 | - | - | 0 |
| Dec. 24 | @N0 | 1 | 12 | 12.0 | 12t | 1 | 0 | 0 | - | - | 0 |
| Jan. 1 | CAR | | | | In | jured Reser | ve | | | | |
| TOTALS | | 57 | 660 | 11.6 | 38 | 8 | 0 | 0 | - | - | 0 |



X Signed by Tampa Bay as a college free agent on May 1, 2017.

CAREER HIGHLIGHTS:

x In 2017, played in season's final three games after being elevated from the team's practice squad and contributed one tackle on defense and one on special teams.

2018 HIGHLIGHTS:

- x Played in nine games, with three starts, recording 13 tackles, including one for loss, and one pass defensed.
- Made season debut at Cincinnati (10/28) and recorded one special teams tackle.
- X Played in a reserve role at Carolina (11/4) and vs. Washington (11/11).
- x Made first career start at New York Giants (11/18) and recorded two tackles.
- x Started in win vs. San Francisco (11/25) and recorded three tackles.
- Played 17 special teams snaps in win vs. Carolina (12/2).
- x Inactive vs. New Orleans (12/9).
- x Started at Baltimore (12/16) and collected a careerhigh eight tackles, including one for loss, and a pass defensed.

X Played on special teams at Dallas (12/23) and vs. Atlanta (12/30).

PERSONAL:

- x Attended St. Francis High School (Traverse City, Michigan).
- X Played linebacker, quarterback and safety at St. Francis.
- x Led his team to a state title as a sophomore and earned team offensive MVP honors for his efforts.
- X Son of Shane and LeeAnn Bullough.
- x Born Riley Bullough on November 23, 1993 in Traverse City, Michigan.

COMMUNITY:

- x In December 2017, visited Lopez Elementary School in Seffner to present a \$10,000 Fuel Up to Play 60 Hometown Grant, an initiative developed by the NFL to provide grants to support physical activity and nutrition programs in school districts.
- x In December 2017, visited patients battling illness at All Children's Hospital in St. Petersburg to raise their spirits during the holidays.
- x In June 2017, toured MacDill Air Force Base to greet military servicemen and servicewomen and learn about the important role that the base plays in the Tampa community and beyond.
- x In June 2017, went go-karting with first-year members from Tampa Fire Rescue.

BULLOUGH'S CAREER STATISTICS

| | | | | | TACKLES | ; | | | IN | ERCEP | TIONS | | | F | UMBL | ES | T | ST ACKL | ES |
|---------|-----------|----|----|-----|---------|------|-----|-----|----|-------|-------|----|----|----|------|-----|---|------------|----|
| YEAR | TEAM | GP | GS | TOT | SOLO | ASST | SK | YDS | NO | YDS | LG | TD | PD | FF | FR | YDS | T | S | Α |
| 2017 | Tampa Bay | 3 | 0 | 1 | 1 | 0 | 0.0 | 0.0 | 0 | 0 | 0 | 0 | 0 | 0 | 0 | 0 | 2 | 1 | 1 |
| 2018 | Tampa Bay | 9 | 3 | 13 | 8 | 5 | 0.0 | 0.0 | 0 | 0 | 0 | 0 | 1 | 0 | 0 | 0 | 1 | 1 | 0 |
| NFL Tot | als | 12 | 3 | 14 | 9 | 5 | 0.0 | 0.0 | 0 | 0 | 0 | 0 | 1 | 0 | 0 | 0 | 3 | 2 | 1 |

BULLOUGH'S GAME-BY-GAME STATISTICS

| 2018 | | | ACKLI | | | | | | | INTERO | יבסדוח | NC | | | FUMBL | Ee | | ST ACKLI | ce |
|----------|------|----|-------|---|-----|-----|-----|----|----------|--------|--------|----|----|----|-------|-----|----|-------------|----|
| DATE | OPP | T, | S | A | TFL | SK | YDS | QH | NO | YDS | LG | TD | PD | FF | FR | YDS | т, | S | A |
| Sept. 9 | @N0 | | | | | | | No | t With T | eam | | | | | | | | | |
| Sept. 16 | PHI | | | | | | | No | t With T | eam | | | | | | | | | |
| Sept. 24 | PIT | | | | | | | No | t With T | eam | | | | | | | | | |
| Sept. 30 | @CHI | | | | | | | No | t With T | eam | | | | | | | | | |
| Oct. 14 | @ATL | | | | | | | No | t With T | eam | | | | | | | | | |
| Oct. 21 | CLE | | | | | | | No | t With T | eam | | | | | | | | | |
| Oct. 28 | @CIN | 0 | 0 | 0 | 0 | 0.0 | 0.0 | 0 | 0 | 0 | 0 | 0 | 0 | 0 | 0 | 0 | 1 | 1 | 0 |
| Nov. 4 | @CAR | 0 | 0 | 0 | 0 | 0.0 | 0.0 | 0 | 0 | 0 | 0 | 0 | 0 | 0 | 0 | 0 | 0 | 0 | 0 |
| Nov. 11 | WAS | 0 | 0 | 0 | 0 | 0.0 | 0.0 | 0 | 0 | 0 | 0 | 0 | 0 | 0 | 0 | 0 | 0 | 0 | 0 |
| Nov. 18 | @NYG | 2 | 2 | 0 | 0 | 0.0 | 0.0 | 0 | 0 | 0 | 0 | 0 | 0 | 0 | 0 | 0 | 0 | 0 | 0 |
| Nov. 25 | SF | 3 | 2 | 1 | 0 | 0.0 | 0.0 | 0 | 0 | 0 | 0 | 0 | 0 | 0 | 0 | 0 | 0 | 0 | 0 |
| Dec. 2 | CAR | 0 | 0 | 0 | 0 | 0.0 | 0.0 | 0 | 0 | 0 | 0 | 0 | 0 | 0 | 0 | 0 | 0 | 0 | 0 |
| Dec. 9 | NO | | | | | | | | Inactiv | e | | | | | | | | | |
| Dec. 16 | @BAL | 8 | 4 | 4 | 1 | 0.0 | 0.0 | 0 | 0 | 0 | 0 | 0 | 1 | 0 | 0 | 0 | 0 | 0 | 0 |
| Dec. 23 | @DAL | 0 | 0 | 0 | 0 | 0.0 | 0.0 | 0 | 0 | 0 | 0 | 0 | 0 | 0 | 0 | 0 | 0 | 0 | 0 |
| Dec. 30 | ATL | 0 | 0 | 0 | 0 | 0.0 | 0.0 | 0 | 0 | 0 | 0 | 0 | 0 | 0 | 0 | 0 | 0 | 0 | 0 |
| TOTALS | | 13 | 8 | 5 | 1 | 0.0 | 0.0 | 0 | 0 | 0 | 0 | 0 | 1 | 0 | 0 | 0 | 1 | 1 | 0 |



ACQUIRED BY BUCS:

x Selected in the third round (94th overall) of the 2018 NFL Draft by the Buccaneers.

2018 HIGHLIGHTS:

- x Inactive Games 1-10.
- x Made NFL debut against San Francisco (11/25), seeing reserve action at right guard.
- x Played in a reserve role Weeks 13-17.

COLLEGE/PERSONAL:

- x Played in 43 games at Humboldt State (2013-17), earning Great Northwest Athletic Conference Offensive Lineman of the Year all four years he played.
- x As a senior in 2017, was a unanimous first-team All-GNAC selection and was a national finalist for the Gene Upshaw Award, given annually to the best lineman - offensive or defensive - in Division II football.
- x Played in 11 games as a junior (2016), earning first-team All-GNAC honors, being named Division

II Conference Commissioners Association first-team All-Region, American Football Coaches Association and Hero Sports first-team All-American, as well as being selected as a representative on the Associated Press Little All-America Second Team.

- x Named a D2CCA second-team All-American as a sophomore (2015), while earning Don Hansen Honorable Mention All-American honors and being selected to the D2CCA All-Region Team and the Don Hansen All-Super Region First Team. Was a unanimous first-team All-GNAC selection.
- x As a redshirt freshman (2014), played in 10 games and earned unanimous first-team All-GNAC honors.
- x Redshirted in 2013.
- x Attended Dublin High School (Dublin, California).
- x Received first-team All-Diablo Foothill Athletic League honors as a defensive lineman in 2011, before moving to offensive line in 2012 and earning first-team all-league honors.
- x Son of James and Loretta Cappa.

CAPPA'S CAREER STATISTICS

Games/Starts: TB: 2018: 6/0 Career Totals: 6/0



ACQUIRED BY BUCS:

x Selected in the sixth round (202nd overall) of the 2018 NFL Draft by the Buccaneers.

2018 HIGHLIGHTS:

- x Tied for team lead with three special teams tackles.
- x Made NFL debut in season-opening win at New Orleans (9/9) and led team with two special teams tackles.
- × Played on special teams in win vs. Philadelphia (9/16).
- x Played on special teams vs. Pittsburgh (9/24).
- × Saw first action on defense at Chicago (9/30) and recorded one tackle on special teams.
- X Played on special teams at Atlanta (10/14).
- X Placed on Injured Reserve on 10/22.

COLLEGE:

- x Played in 24 games, with 11 starts, at Wisconsin (2013-17), totaling 121 tackles (15 for loss), 6.5 sacks, six passes defensed and two forced fumbles.
- x Missed the 2017 season due to injury.
- x In 2016, started all seven games he played at linebacker, registering 60 tackles (seven for loss), two passes defensed, two forced fumbles and 1.5 sacks.

- x Earned Big Ten Player of the Week honors after recording a career-high 15 tackles and a career-best 3.5 tackles for loss against Ohio State.
- x As a redshirt sophomore in 2015, played in all 13 games, making four starts, finishing the year with 60 tackles (eight for loss), 5.0 sacks and four passes defensed.
- x Named Defensive MVP of the Holiday Bowl after recording a team-high nine tackles, to go along with 3.0 sacks — all in the second half — against USC. All three sacks cane con consecutive plays.
- x Redshirted in 2014.
- x Played in four games as a true freshman (2013).
- x Graduated with a degree in economics.

PERSONAL:

- x Attended Hill Murray High School (Somerset, Wisconsin).
- Named all-conference as a senior and was honorable mention all-state.
- x Sister, Tessa, played basketball at Wisconsin.
- x Son of Lisa and Steve Cichy.
- x Father played football at Notre Dame and in the Canadian Football league, while his mother played basketball at Marquette.

CICHY'S CAREER STATISTICS

| | | | | | TACKLES | ; | | | IN | TERCEP | TIONS | | | F | UMBLI | ES | T. | ST Ackli | ES |
|--------|-----------|----|----|-----|---------|------|-----|-----|----|--------|-------|----|----|----|-------|-----|----|-------------|----|
| YEAR | TEAM | GP | GS | TOT | SOLO | ASST | SK | YDS | NO | YDS | LG | TD | PD | FF | FR | YDS | T | S | Α |
| 2018 | Tampa Bay | 6 | 0 | 1 | 1 | 0 | 0.0 | 0.0 | 0 | 0 | 0 | 0 | 0 | 0 | 0 | 0 | 3 | 2 | 1 |
| NFL To | tals | 6 | 0 | 1 | 1 | 0 | 0.0 | 0.0 | 0 | 0 | 0 | 0 | 0 | 0 | 0 | 0 | 3 | 2 | 1 |

CICHY'S GAME-BY-GAME STATISTICS

| 2018 | | | | | | | | | | | | | | | | | | ST | • |
|----------|------|---|------|----|-----|-----|-----|------|---------|-------|--------|----|----|----|-------|-----|---|-------|----------|
| | | T | ACKL | ES | | | | | | INTER | CEPTIC | NS | | | FUMBL | ES | 1 | ACKLI | S |
| DATE | OPP | T | S | Α | TFL | SK | YDS | QH | NO | YDS | LG | TD | PD | FF | FR | YDS | T | S | <u>A</u> |
| Sept. 9 | @N0 | 0 | 0 | 0 | 0 | 0.0 | 0.0 | 0 | 0 | 0 | 0 | 0 | 0 | 0 | 0 | 0 | 2 | 2 | 0 |
| Sept. 16 | PHI | 0 | 0 | 0 | 0 | 0.0 | 0.0 | 0 | 0 | 0 | 0 | 0 | 0 | 0 | 0 | 0 | 0 | 0 | 0 |
| Sept. 24 | PIT | 0 | 0 | 0 | 0 | 0.0 | 0.0 | 0 | 0 | 0 | 0 | 0 | 0 | 0 | 0 | 0 | 0 | 0 | 0 |
| Sept. 30 | @CHI | 0 | 0 | 0 | 0 | 0.0 | 0.0 | 0 | 0 | 0 | 0 | 0 | 0 | 0 | 0 | 0 | 1 | 0 | 1 |
| Oct. 14 | @ATL | 0 | 0 | 0 | 0 | 0.0 | 0.0 | 0 | 0 | 0 | 0 | 0 | 0 | 0 | 0 | 0 | 0 | 0 | 0 |
| Oct. 21 | CLE | 1 | 1 | 0 | 0 | 0.0 | 0.0 | 0 | 0 | 0 | 0 | 0 | 0 | 0 | 0 | 0 | 0 | 0 | 0 |
| Oct. 28 | @CIN | | | | | | | Inju | ired Re | serve | | | | | | | | | |
| Nov. 4 | @CAR | | | | | | | Inju | ired Re | serve | | | | | | | | | |
| Nov. 11 | WAS | | | | | | | Inju | ired Re | serve | | | | | | | | | |
| Nov. 18 | @NYG | | | | | | | | ired Re | | | | | | | | | | |
| Nov. 25 | SF | | | | | | | Inju | ired Re | serve | | | | | | | | | |
| Dec. 2 | CAR | | | | | | | | ired Re | | | | | | | | | | |
| Dec. 9 | NO | | | | | | | | ired Re | | | | | | | | | | |
| Dec. 16 | @BAL | | | | | | | | ired Re | | | | | | | | | | |
| Dec. 23 | @DAL | | | | | | | | ired Re | | | | | | | | | | |
| Dec. 30 | ATL | | | | | | | Inju | ired Re | serve | | | | | | | | | |
| TOTALS | | 1 | 1 | 0 | 0 | 0.0 | 0.0 | 0 | 0 | 0 | 0 | 0 | 0 | 0 | 0 | 0 | 3 | 2 | 1 |
| | | | | | | | | | | | | | | | | | | | |



ACQUIRED BY BUCS:

X Signed by Tampa Bay on March 12, 2015 as an unrestricted free agent from Chicago.

ORIGINALLY ENTERED NFL:

x Originally entered the NFL as a third-round pick, (93rd overall) of the Chicago Bears in the 2011 NFL Draft

CAREER HIGHLIGHTS:

- x Started 93-of-104 career games played, totaling 457 tackles, 40 passes defensed, 14 interceptions (returned 195 yards, 1 TD), six forced fumbles and two fumble recoveries.
- x Scored first NFL touchdown when he returned a Jay Cutler interception 20 yards vs. Chicago (11/13/16).
- x Made first career interception against Tampa Bay in London (10/23/11).
- x Started first career game in a win over Minnesota (10/16/11).
- x Made NFL debut in the 2011 season opener against Atlanta (9/11/11).

2018 HIGHLIGHTS:

- X Started season-opening win at New Orleans (9/9) and recorded seven tackles.
- x Posted seven tackles in win vs. Philadelphia (9/16).
- x Started vs. Pittsburgh (9/24) before leaving the game with a knee injury.
- × Placed on Injured Reserve

2017 HIGHLIGHTS:

- x Started 14-of-16 games, recording 76 tackles, one interception, three forced fumbles and eight passes defensed.
- x Registered seven tackles and a pass defensed in Buccaneers 29-7 season-opening win vs. Chicago (9/17)
- x Posted six tackles in start at Minnesota (9/24).
- x Recorded seven tackles, one pass defensed and one forced fumble in win vs. New York Giants (10/1).
- x Logged four tackles vs. New England (10/5).
- x Posted four tackles and a pass defensed at Arizona (10/15).

- x Tallied three tackles at Buffalo (10/22).
- Intercepted a Cam Newton pass to go along with nine tackles vs. Carolina (10/29).
- x Registered four tackles at New Orleans (11/5).
- x Recorded one tackle and one pass defensed in win vs. New York Jets (11/12).
- Notched three tackles and a forced fumble in win at Miami (11/19).
- x Recorded one tackle in reserve role at Atlanta (11/26).
- x Collected three tackles at Green Bay (12/3).
- x Logged six tackles vs. Detroit (12/10).
- x Collected six tackles, two passes defensed and one forced fumble vs. Atlanta (12/18).
- x Registered nine tackles and a pass defensed at Carolina (12/24).
- x Posted three tackles in win vs. New Orleans (12/31).

COMMUNITY:

- x Hosted a Play 60 celebration for students at Buccaneers Academy Bing Elementary School in May 2017.
- x In December 2016, visited patients receiving treatment at Moffitt Cancer Center.

- x In October 2016, visited Buccaneers Academy Sheehy Elementary School to present NFL Flag kits and run students through football drills.
- x In June 2015, had his head shaved by children battling cancer as part of the Buccaneers Cut for a Cure to raise funds and awareness for the Pediatric Cancer Foundation.

COLLEGE/PERSONAL:

- x Played in 50 games at Cal (2007-10), making 17 starts, appearing as both a corner and safety, totaling 157 tackles, four tackles for loss, 11 passes defensed, two interceptions, one forced fumble and one fumble recovery. Also blocked a punt that he returned for a touchdown.
- x Earned first-team All-Pac 10 honors as a senior (2010), starting all 12 games registering 72 tackles, three passes defensed and one interception, along with blocking a punt and returning it for a touchdown.
- x Attended Loyola High School (Los Angeles, California).
- X Helped team to CIF Division I title as a junior.
- x Grandson of actor Richard Conte.
- x Born Chris Conte on February 23, 1989 in Los Angeles, California.

CONTE'S CAREER STATISTICS

| | | | | | TACKLES | 3 | | | IN | TERCEP | TIONS | | | F | UMBL | ES | T | ST ACKLE | ES |
|--------|-----------|-----|----|-----|---------|------|-----|-----|----|--------|-------|----|----|----|------|-----|----|-------------|----|
| YEAR | TEAM | GP | GS | TOT | SOLO | ASST | SK | YDS | NO | YDS | LG | TD | PD | FF | FR | YDS | T | S | A |
| 2011 | Chicago | 14 | 9 | 29 | 22 | 7 | 0.0 | 0.0 | 1 | 0 | 0 | 0 | 2 | 0 | 0 | 0 | 1 | 1 | 0 |
| 2012 | Chicago | 15 | 15 | 67 | 51 | 16 | 0.0 | 0.0 | 2 | 70 | 35 | 0 | 9 | 0 | 1 | 0 | 1 | 1 | 0 |
| 2013 | Chicago | 16 | 16 | 89 | 72 | 17 | 0.0 | 0.0 | 3 | 48 | 35 | 0 | 7 | 1 | 0 | 0 | 0 | 0 | 0 |
| 2014 | Chicago | 12 | 12 | 40 | 30 | 10 | 0.0 | 0.0 | 3 | 6 | 5 | 0 | 3 | 0 | 0 | 0 | 3 | 2 | 1 |
| 2015 | Tampa Bay | 14 | 13 | 78 | 58 | 20 | 0.0 | 0.0 | 2 | -4 | -2 | 0 | 6 | 2 | 0 | 0 | 1 | 1 | 0 |
| 2016 | Tampa Bay | 14 | 11 | 64 | 54 | 10 | 0.0 | 0.0 | 2 | 73 | 53 | 1 | 5 | 0 | 1 | 10 | 5 | 5 | 0 |
| 2017 | Tampa Bay | 16 | 14 | 76 | 61 | 15 | 0.0 | 0.0 | 1 | 0 | 0 | 0 | 8 | 3 | 0 | 0 | 1 | 1 | 0 |
| 2018 | Tampa Bay | 3 | 3 | 14 | 10 | 4 | 0.0 | 0.0 | 0 | 0 | 0 | 0 | 0 | 0 | 0 | 0 | 0 | 0 | 0 |
| NFL To | tals | 104 | 93 | 457 | 358 | 99 | 0.0 | 0.0 | 14 | 193 | 53 | 1 | 40 | 6 | 2 | 10 | 12 | 11 | 1 |

SINGLE-GAME HIGHS

Tackles: 11 at Dallas, 10/1/12 (w/Chicago)
Interceptions: 1, 14 times, last vs. Carolina, 10/29/17

INT-TD: 1, vs. Chicago, 11/13/16

Passes Defensed: 3, twice, last vs. Detroit, 11/10/13 (w/Chicago)
Forced Fumbles: 1, five times, last at Miami, 11/19/17
Fumble Recoveries: 1, twice, last vs. San Diego, 9/25/16

CONTE'S GAME-BY-GAME STATISTICS

| | | T. | ACKL | ES | | | | | | INTERO | CEPTIO | NS | | | FUMBL | ES | T | ACKLE | ES |
|----------|------|---|------|----|-----|-----|-----|------|--------|--------|--------|----|----|----|-------|-----|---|-------|----|
| DATE | OPP | T | S | Α | TFL | SK | YDS | QH | NO | YDS | LG | TD | PD | FF | FR | YDS | T | S | A |
| Sept. 9 | @N0 | 7 | 5 | 2 | 0 | 0.0 | 0.0 | 0 | 0 | 0 | 0 | 0 | 0 | 0 | 0 | 0 | 0 | 0 | 0 |
| Sept. 16 | PHI | 7 | 5 | 2 | 0 | 0.0 | 0.0 | 0 | 0 | 0 | 0 | 0 | 0 | 0 | 0 | 0 | 0 | 0 | 0 |
| Sept. 24 | PIT | 0 | 0 | 0 | 0 | 0.0 | 0.0 | 0 | 0 | 0 | 0 | 0 | 0 | 0 | 0 | 0 | 0 | 0 | 0 |
| Sept. 30 | @CHI | | | | | | | Inju | red Re | serve | | | | | | | | | |
| Oct. 14 | @ATL | | | | | | | Inju | red Re | serve | | | | | | | | | |
| Oct. 21 | CLE | @ATL Injured Reserve CLE Injured Reserve | | | | | | | | | | | | | | | | | |
| Oct. 28 | @CIN | | | | | | | Inju | red Re | serve | | | | | | | | | |
| Nov. 4 | @CAR | | | | | | | Inju | red Re | serve | | | | | | | | | |
| Nov. 11 | WAS | | | | | | | Inju | red Re | serve | | | | | | | | | |
| Nov. 18 | @NYG | | | | | | | Inju | red Re | serve | | | | | | | | | |
| Nov. 25 | SF | | | | | | | Inju | red Re | serve | | | | | | | | | |
| Dec. 2 | CAR | | | | | | | Inju | red Re | serve | | | | | | | | | |
| Dec. 9 | NO | | | | | | | Inju | red Re | serve | | | | | | | | | |
| Dec. 16 | @BAL | | | | | | | Inju | red Re | serve | | | | | | | | | |
| Dec. 23 | @DAL | | | | | | | Inju | red Re | serve | | | | | | | | | |
| Dec. 30 | ATL | | | | | | | Inju | red Re | serve | | | | | | | | | |
| TOTALS | | 14 | 10 | 4 | 0 | 0.0 | 0.0 | 0 | 0 | 0 | 0 | 0 | 0 | 0 | 0 | 0 | 0 | 0 | 0 |

| 2017 | | | ACKLI | re e | | | | | | INTERO | EDTIN | NC | | | FUMBL | EC | | ST ACKLE | re . |
|----------|------|----|-------|------|-----|-----|-----|----|----|--------|-------|----|----|----|-------|-----|----|-------------|------|
| DATE | OPP | т. | S | A | TFL | SK | YDS | QH | NO | YDS | LG | TD | PD | FF | FR | YDS | т" | S | A |
| Sept. 17 | CHI | 7 | 6 | 1 | 0 | 0.0 | 0.0 | 0 | 0 | 0 | 0 | 0 | 1 | 0 | 0 | 0 | 0 | 0 | 0 |
| Sept. 24 | @MIN | 6 | 4 | 2 | 0 | 0.0 | 0.0 | 0 | 0 | 0 | 0 | 0 | 0 | 0 | 0 | 0 | 0 | 0 | 0 |
| Oct. 1 | NYG | 7 | 7 | 0 | 0 | 0.0 | 0.0 | 0 | 0 | 0 | 0 | 0 | 1 | 1 | 0 | 0 | 0 | 0 | 0 |
| Oct. 5 | NE | 4 | 4 | 0 | 0 | 0.0 | 0.0 | 0 | 0 | 0 | 0 | 0 | 0 | 0 | 0 | 0 | 0 | 0 | 0 |
| Oct. 15 | @ARI | 4 | 3 | 1 | 0 | 0.0 | 0.0 | 0 | 0 | 0 | 0 | 0 | 1 | 0 | 0 | 0 | 0 | 0 | 0 |
| Oct. 22 | @BUF | 3 | 3 | 0 | 0 | 0.0 | 0.0 | 0 | 0 | 0 | 0 | 0 | 0 | 0 | 0 | 0 | 0 | 0 | 0 |
| Oct. 29 | CAR | 9 | 8 | 1 | 0 | 0.0 | 0.0 | 0 | 1 | 0 | 0 | 0 | 1 | 0 | 0 | 0 | 0 | 0 | 0 |
| Nov. 5 | @N0 | 4 | 1 | 3 | 0 | 0.0 | 0.0 | 0 | 0 | 0 | 0 | 0 | 0 | 0 | 0 | 0 | 0 | 0 | 0 |
| Nov. 12 | NYJ | 1 | 0 | 1 | 0 | 0.0 | 0.0 | 0 | 0 | 0 | 0 | 0 | 1 | 0 | 0 | 0 | 0 | 0 | 0 |
| Nov. 19 | @MIA | 3 | 2 | 1 | 0 | 0.0 | 0.0 | 0 | 0 | 0 | 0 | 0 | 0 | 1 | 0 | 0 | 0 | 0 | 0 |
| Nov. 26 | @ATL | 1 | 1 | 0 | 0 | 0.0 | 0.0 | 0 | 0 | 0 | 0 | 0 | 0 | 0 | 0 | 0 | 0 | 0 | 0 |
| Dec. 3 | @GB | 3 | 2 | 1 | 0 | 0.0 | 0.0 | 0 | 0 | 0 | 0 | 0 | 0 | 0 | 0 | 0 | 0 | 0 | 0 |
| Dec. 10 | DET | 6 | 6 | 0 | 0 | 0.0 | 0.0 | 0 | 0 | 0 | 0 | 0 | 0 | 0 | 0 | 0 | 0 | 0 | 0 |
| Dec. 18 | ATL | 6 | 4 | 2 | 0 | 0.0 | 0.0 | 0 | 0 | 0 | 0 | 0 | 2 | 1 | 0 | 0 | 1 | 1 | 0 |
| Dec. 24 | @CAR | 9 | 8 | 1 | 0 | 0.0 | 0.0 | 0 | 0 | 0 | 0 | 0 | 1 | 0 | 0 | 0 | 0 | 0 | 0 |
| Dec. 31 | NO | 3 | 2 | 1 | 0 | 0.0 | 0.0 | 0 | 0 | 0 | 0 | 0 | 0 | 0 | 0 | 0 | 0 | 0 | 0 |
| TOTALS | | 76 | 61 | 15 | 0 | 0.0 | 0.0 | 0 | 1 | 0 | 0 | 0 | 8 | 3 | 0 | 0 | 1 | 1 | 0 |

| 2016 | | | | | | | | | | | | | | | | | | ST | |
|----------|------|----|-------|----|-----|-----|-----|----|----------|-------|--------|----|----|----|-------|-----|---|-------|----------|
| | | T. | ACKLE | S | | | | | | INTER | CEPTIO | NS | | | FUMBL | ES | T | ACKLI | ES |
| DATE | OPP | T | S | Α | TFL | SK | YDS | QH | NO | YDS | LG | TD | PD | FF | FR | YDS | T | S | <u>A</u> |
| Sept. 11 | @ATL | 10 | 6 | 4 | 0 | 0.0 | 0.0 | 0 | 0 | 0 | 0 | 0 | 0 | 0 | 0 | 0 | 1 | 1 | 0 |
| Sept. 18 | @ARI | 7 | 7 | 0 | 0 | 0.0 | 0.0 | 0 | 0 | 0 | 0 | 0 | 0 | 0 | 0 | 0 | 0 | 0 | 0 |
| Sept. 25 | LA | 8 | 6 | 2 | 0 | 0.0 | 0.0 | 0 | 0 | 0 | 0 | 0 | 0 | 0 | 1 | 10 | 0 | 0 | 0 |
| Oct. 2 | DEN | 4 | 4 | 0 | 0 | 0.0 | 0.0 | 0 | 0 | 0 | 0 | 0 | 0 | 0 | 0 | 0 | 0 | 0 | 0 |
| Oct. 10 | @CAR | 4 | 3 | 1 | 0 | 0.0 | 0.0 | 0 | 0 | 0 | 0 | 0 | 0 | 0 | 0 | 0 | 0 | 0 | 0 |
| Oct. 23 | @SF | 2 | 1 | 1 | 0 | 0.0 | 0.0 | 0 | 0 | 0 | 0 | 0 | 0 | 0 | 0 | 0 | 0 | 0 | 0 |
| Oct. 30 | OAK | 4 | 4 | 0 | 0 | 0.0 | 0.0 | 0 | 0 | 0 | 0 | 0 | 1 | 0 | 0 | 0 | 0 | 0 | 0 |
| Nov. 3 | ATL | 4 | 4 | 0 | 0 | 0.0 | 0.0 | 0 | 0 | 0 | 0 | 0 | 1 | 0 | 0 | 0 | 0 | 0 | 0 |
| Nov. 13 | CHI | 7 | 5 | 2 | 0 | 0.0 | 0.0 | 0 | 1 | 20 | 20t | 1 | 1 | 0 | 0 | 0 | 0 | 0 | 0 |
| Nov. 20 | @KC | 6 | 6 | 0 | 0 | 0.0 | 0.0 | 0 | 1 | 53 | 53 | 0 | 1 | 0 | 0 | 0 | 1 | 1 | 0 |
| Nov. 27 | SEA | 7 | 7 | 0 | 0 | 0.0 | 0.0 | 0 | 0 | 0 | 0 | 0 | 0 | 0 | 0 | 0 | 0 | 0 | 0 |
| Dec. 4 | @SD | | | | | | | | Inactive | е | | | | | | | | | |
| Dec. 11 | NO | | | | | | | | Inactive | е | | | | | | | | | |
| Dec. 18 | @DAL | 0 | 0 | 0 | 0 | 0.0 | 0.0 | 0 | 0 | 0 | 0 | 0 | 0 | 0 | 0 | 0 | 1 | 1 | 0 |
| Dec. 24 | @N0 | 1 | 1 | 0 | 1 | 0.0 | 0.0 | 0 | 0 | 0 | 0 | 0 | 0 | 0 | 0 | 0 | 0 | 0 | 0 |
| Jan. 1 | CAR | 0 | 0 | 0 | 0 | 0.0 | 0.0 | 0 | 0 | 0 | 0 | 0 | 1 | 0 | 0 | 0 | 2 | 2 | 0 |
| TOTALS | | 64 | 54 | 10 | 1 | 0.0 | 0.0 | 0 | 2 | 73 | 53 | 1 | 5 | 0 | 1 | 10 | 5 | 5 | 0 |
| | | | | | | | | | | | | | | | | | | | |


| 2015 | | | | | | | | | | | | | | | | | | ST | ` |
|----------|------|----|-------|----|-----|-----|-----|------|---------|-------|--------|----|----|----|-------|-----|---|-------|----------|
| | | T. | ACKLI | ES | | | | | | INTER | CEPTIO | NS | | | FUMBL | .ES | T | ACKLI | ES |
| DATE | OPP | T | S | Α | TFL | SK | YDS | QH | NO | YDS | LG | TD | PD | FF | FR | YDS | T | S | <u>A</u> |
| Sept. 13 | TEN | 5 | 5 | 0 | 0 | 0.0 | 0.0 | 0 | 0 | 0 | 0 | 0 | 0 | 0 | 0 | 0 | 0 | 0 | 0 |
| Sept. 20 | @N0 | 4 | 4 | 0 | 1 | 0.0 | 0.0 | 0 | 1 | -2 | -2 | 0 | 1 | 1 | 0 | 0 | 1 | 1 | 0 |
| Sept. 27 | @H0U | 7 | 5 | 2 | 1 | 0.0 | 0.0 | 0 | 0 | 0 | 0 | 0 | 0 | 0 | 0 | 0 | 0 | 0 | 0 |
| Oct. 4 | CAR | 8 | 7 | 1 | 1 | 0.0 | 0.0 | 0 | 0 | 0 | 0 | 0 | 1 | 1 | 0 | 0 | 0 | 0 | 0 |
| Oct. 11 | JAC | 3 | 2 | 1 | 0 | 0.0 | 0.0 | 0 | 0 | 0 | 0 | 0 | 0 | 0 | 0 | 0 | 0 | 0 | 0 |
| Oct. 25 | @WAS | 5 | 5 | 0 | 1 | 0.0 | 0.0 | 0 | 0 | 0 | 0 | 0 | 2 | 0 | 0 | 0 | 0 | 0 | 0 |
| Nov. 1 | @ATL | 9 | 5 | 4 | 0 | 0.0 | 0.0 | 0 | 0 | 0 | 0 | 0 | 0 | 0 | 0 | 0 | 0 | 0 | 0 |
| Nov. 8 | NYG | 8 | 5 | 3 | 0 | 0.0 | 0.0 | 0 | 0 | 0 | 0 | 0 | 1 | 0 | 0 | 0 | 0 | 0 | 0 |
| Nov. 15 | DAL | 5 | 4 | 1 | 1 | 0.0 | 0.0 | 0 | 0 | 0 | 0 | 0 | 0 | 0 | 0 | 0 | 0 | 0 | 0 |
| Nov. 22 | @PHI | 10 | 7 | 3 | 1 | 0.0 | 0.0 | 0 | 1 | -2 | -2 | 0 | 1 | 0 | 0 | 0 | 0 | 0 | 0 |
| Nov. 29 | @IND | 1 | 0 | 1 | 0 | 0.0 | 0.0 | 0 | 0 | 0 | 0 | 0 | 0 | 0 | 0 | 0 | 0 | 0 | 0 |
| Dec. 6 | ATL | 4 | 3 | 1 | 0 | 0.0 | 0.0 | 0 | 0 | 0 | 0 | 0 | 0 | 0 | 0 | 0 | 0 | 0 | 0 |
| Dec. 13 | NO | 5 | 4 | 1 | 0 | 0.0 | 0.0 | 0 | 0 | 0 | 0 | 0 | 0 | 0 | 0 | 0 | 0 | 0 | 0 |
| Dec. 17 | @STL | 4 | 2 | 2 | 0 | 0.0 | 0.0 | 0 | 0 | 0 | 0 | 0 | 0 | 0 | 0 | 0 | 0 | 0 | 0 |
| Dec. 27 | CHI | | | | | | | | Inactiv | е | | | | | | | | | |
| Jan. 3 | @CAR | | | | | | | Inju | red Re | serve | | | | | | | | | |
| TOTALS | | 78 | 58 | 20 | 6 | 0.0 | 0.0 | 0 | 2 | -4 | -2 | 0 | 6 | 2 | 0 | 0 | 1 | 1 | 0 |
| | | | | | | | | | | | | | | | | | | | |

| 2014 (w/ | CHICAGO) | | | | | | | | | | | | | | | | | ST | - |
|-----------------|----------|----------|------|-----------|-----|-----|-----|----|----------|--------|----|----|----|----|-------|-----|---|-------|----|
| | | _ ! | ACKL | | | | | | | INTERO | | | | | FUMBL | | | ACKLE | |
| DATE | OPP | <u> </u> | S | <u> A</u> | TFL | SK | YDS | QH | NO | YDS | LG | TD | PD | FF | FR | YDS | T | S | A_ |
| Sept. 7 | BUF | 6 | 5 | 1 | 0 | 0.0 | 0.0 | 0 | 1 | 5 | 5 | 0 | 1 | 0 | 0 | 0 | 1 | 0 | 1 |
| Sept. 14 | @SF | 2 | 1 | 1 | 0 | 0.0 | 0.0 | 0 | 1 | 1 | 1 | 0 | 1 | 0 | 0 | 0 | 0 | 0 | 0 |
| Sept. 22 | @NYJ | 4 | 2 | 2 | 0 | 0.0 | 0.0 | 0 | 0 | 0 | 0 | 0 | 0 | 0 | 0 | 0 | 0 | 0 | 0 |
| Sept. 28 | GB | 3 | 2 | 1 | 0 | 0.0 | 0.0 | 0 | 0 | 0 | 0 | 0 | 0 | 0 | 0 | 0 | 0 | 0 | 0 |
| Oct. 5 | @CAR | 0 | 0 | 0 | 0 | 0.0 | 0.0 | 0 | 0 | 0 | 0 | 0 | 0 | 0 | 0 | 0 | 0 | 0 | 0 |
| Oct. 12 | @ATL | 3 | 3 | 0 | 0 | 0.0 | 0.0 | 0 | 0 | 0 | 0 | 0 | 0 | 0 | 0 | 0 | 0 | 0 | 0 |
| Oct. 19 | MIA | | | | | | | | Inactive | | | | | | | | | | |
| Oct. 26 | @NE | 8 | 5 | 3 | 0 | 0.0 | 0.0 | 0 | 0 | 0 | 0 | 0 | 0 | 0 | 0 | 0 | 0 | 0 | 0 |
| Nov. 9 | @GB | 4 | 4 | 0 | 0 | 0.0 | 0.0 | 0 | 0 | 0 | 0 | 0 | 0 | 0 | 0 | 0 | 0 | 0 | 0 |
| Nov. 16 | MIN | 2 | 2 | 0 | 0 | 0.0 | 0.0 | 0 | 0 | 0 | 0 | 0 | 0 | 0 | 0 | 0 | 2 | 2 | 0 |
| Nov. 23 | TB | 4 | 4 | 0 | 0 | 0.0 | 0.0 | 0 | 1 | 0 | 0 | 0 | 1 | 0 | 0 | 0 | 0 | 0 | 0 |
| Nov. 27 | @DET | 2 | 1 | 1 | 0 | 0.0 | 0.0 | 0 | 0 | 0 | 0 | 0 | 0 | 0 | 0 | 0 | 0 | 0 | 0 |
| Dec. 4 | DAL | 2 | 1 | 1 | 0 | 0.0 | 0.0 | 0 | 0 | 0 | 0 | 0 | 0 | 0 | 0 | 0 | 0 | 0 | 0 |
| Dec. 15 | NO | | | | | | | | Inactive | | | | | | | | | | |
| Dec. 21 | DET | | | | | | | | Inactive | | | | | | | | | | |
| Dec. 28 | @MIN | | | | | | | | Inactive | | | | | | | | | | |
| TOTALS | | 40 | 30 | 10 | 0 | 0.0 | 0.0 | 0 | 3 | 6 | 5 | 0 | 3 | 0 | 0 | 0 | 3 | 2 | 1 |

| 2013 (W/ | CHICAGO) | | | | | | | | | | | | | | | | | ST | |
|----------|----------|----------|----------|----|-----|-----|-----|----|----|--------|----|----|----|----|-------|-----|----------|-------|----------|
| | | | ACKLI | | | | | | | INTERO | | | | | FUMBL | | | ACKLE | |
| DATE | OPP | <u> </u> | <u>s</u> | A_ | TFL | SK | YDS | QH | NO | YDS | LG | TD | PD | FF | FR | YDS | <u> </u> | | <u> </u> |
| Sept. 8 | CIN | 1 | 1 | 0 | 0 | 0.0 | 0.0 | 0 | 0 | 0 | 0 | 0 | 0 | 0 | 0 | 0 | 0 | 0 | 0 |
| Sept. 15 | MIN | 3 | 3 | 0 | 0 | 0.0 | 0.0 | 0 | 0 | 0 | 0 | 0 | 0 | 0 | 0 | 0 | 0 | 0 | 0 |
| Sept. 23 | @PIT | 8 | 6 | 2 | 0 | 0.0 | 0.0 | 0 | 1 | 13 | 13 | 0 | 2 | 0 | 0 | 0 | 0 | 0 | 0 |
| Sept. 29 | @DET | 6 | 6 | 0 | 0 | 0.0 | 0.0 | 0 | 0 | 0 | 0 | 0 | 0 | 0 | 0 | 0 | 0 | 0 | 0 |
| Oct. 6 | NO | 7 | 6 | 1 | 0 | 0.0 | 0.0 | 0 | 0 | 0 | 0 | 0 | 0 | 0 | 0 | 0 | 0 | 0 | 0 |
| Oct. 10 | NYG | 7 | 6 | 1 | 0 | 0.0 | 0.0 | 0 | 0 | 0 | 0 | 0 | 0 | 0 | 0 | 0 | 0 | 0 | 0 |
| Oct. 20 | @WAS | 8 | 4 | 4 | 0 | 0.0 | 0.0 | 0 | 0 | 0 | 0 | 0 | 0 | 0 | 0 | 0 | 0 | 0 | 0 |
| Nov. 4 | @GB | 2 | 2 | 0 | 0 | 0.0 | 0.0 | 0 | 0 | 0 | 0 | 0 | 0 | 1 | 0 | 0 | 0 | 0 | 0 |
| Nov. 10 | DET | 3 | 2 | 1 | 0 | 0.0 | 0.0 | 0 | 1 | 35 | 35 | 0 | 3 | 0 | 0 | 0 | 0 | 0 | 0 |
| Nov. 17 | BAL | 5 | 4 | 1 | 1 | 0.0 | 0.0 | 0 | 0 | 0 | 0 | 0 | 0 | 0 | 0 | 0 | 0 | 0 | 0 |
| Nov. 24 | @STL | 5 | 5 | 0 | 0 | 0.0 | 0.0 | 0 | 0 | 0 | 0 | 0 | 0 | 0 | 0 | 0 | 0 | 0 | 0 |
| Dec. 1 | '@MIN | 9 | 8 | 1 | 0 | 0.0 | 0.0 | 0 | 0 | 0 | 0 | 0 | 0 | 0 | 0 | 0 | 0 | 0 | 0 |
| Dec. 8 | DAL | 8 | 6 | 2 | 0 | 0.0 | 0.0 | 0 | 0 | 0 | 0 | 0 | 0 | 0 | 0 | 0 | 0 | 0 | 0 |
| Dec. 15 | @CLE | 4 | 2 | 2 | 0 | 0.0 | 0.0 | 0 | 0 | 0 | 0 | 0 | 1 | 0 | 0 | 0 | 0 | 0 | 0 |
| Dec. 22 | @PHI | 9 | 7 | 2 | 0 | 0.0 | 0.0 | 0 | 0 | 0 | 0 | 0 | 0 | 0 | 0 | 0 | 0 | 0 | 0 |
| Dec. 29 | GB | 4 | 4 | 0 | 0 | 0.0 | 0.0 | 0 | 1 | 0 | 0 | 0 | 1 | 0 | 0 | 0 | 0 | 0 | 0 |
| TOTALS | | 89 | 72 | 17 | 1 | 0.0 | 0.0 | 0 | 3 | 48 | 35 | 0 | 7 | 1 | 0 | 0 | 0 | 0 | 0 |

| 2012 (w/ | | | INTERCEPTIONS | | | | | FUMBL | EC | ST Tackles | | | | | | | | | | |
|-----------------|------|----|---------------|----|-----|-----|-----|-------|---------|---------------|----|----|----|----|----|-----|----|---|----|--|
| TACKLES | | | | | | | | | | | | | | | | | | | | |
| DATE | OPP | I_ | <u> </u> | A | TFL | SK | YDS | QH | NO | YDS | LG | TD | PD | FF | FR | YDS | T_ | | A_ | |
| Sept. 9 | IND | 4 | 3 | 1 | 0 | 0.0 | 0.0 | 0 | 1 | 35 | 35 | 0 | 2 | 0 | 0 | 0 | 0 | 0 | 0 | |
| Sept. 13 | @GB | 4 | 2 | 2 | 0 | 0.0 | 0.0 | 0 | 0 | 0 | 0 | 0 | 0 | 0 | 0 | 0 | 0 | 0 | 0 | |
| Sept. 23 | STL | 3 | 3 | 0 | 0 | 0.0 | 0.0 | 0 | 0 | 0 | 0 | 0 | 0 | 0 | 0 | 0 | 0 | 0 | 0 | |
| Oct. 1 | @DAL | 11 | 8 | 3 | 1 | 0.0 | 0.0 | 0 | 0 | 0 | 0 | 0 | 0 | 0 | 0 | 0 | 0 | 0 | 0 | |
| Oct. 7 | @JAC | 4 | 4 | 0 | 1 | 0.0 | 0.0 | 0 | 0 | 0 | 0 | 0 | 0 | 0 | 0 | 0 | 0 | 0 | 0 | |
| Oct. 22 | DET | 6 | 6 | 0 | 0 | 0.0 | 0.0 | 0 | 0 | 0 | 0 | 0 | 1 | 0 | 0 | 0 | 0 | 0 | 0 | |
| Oct. 28 | CAR | 8 | 5 | 3 | 0 | 0.0 | 0.0 | 0 | 0 | 0 | 0 | 0 | 0 | 0 | 0 | 0 | 0 | 0 | 0 | |
| Nov. 4 | @TEN | 0 | 0 | 0 | 0 | 0.0 | 0.0 | 0 | 0 | 0 | 0 | 0 | 3 | 0 | 1 | 0 | 0 | 0 | 0 | |
| Nov. 11 | HOU | 4 | 3 | 1 | 0 | 0.0 | 0.0 | 0 | 0 | 0 | 0 | 0 | 0 | 0 | 0 | 0 | 0 | 0 | 0 | |
| Nov. 19 | @SF | 5 | 5 | 0 | 0 | 0.0 | 0.0 | 0 | 0 | 0 | 0 | 0 | 0 | 0 | 0 | 0 | 0 | 0 | 0 | |
| Nov. 25 | MIN | 4 | 3 | 1 | 0 | 0.0 | 0.0 | 0 | 1 | 35 | 35 | 0 | 2 | 0 | 0 | 0 | 0 | 0 | 0 | |
| Dec. 2 | SEA | 1 | 1 | 0 | 0 | 0.0 | 0.0 | 0 | 0 | 0 | 0 | 0 | 0 | 0 | 0 | 0 | 0 | 0 | 0 | |
| Dec. 9 | @MIN | 5 | 3 | 2 | 0 | 0.0 | 0.0 | 0 | 0 | 0 | 0 | 0 | 0 | 0 | 0 | 0 | 1 | 1 | 0 | |
| Dec. 16 | GB | 7 | 5 | 2 | 0 | 0.0 | 0.0 | 0 | 0 | 0 | 0 | 0 | 0 | 0 | 0 | 0 | 0 | 0 | 0 | |
| Dec. 23 | @ARI | 1 | 0 | 1 | 0 | 0.0 | 0.0 | 0 | 0 | 0 | 0 | 0 | 1 | 0 | 0 | 0 | 0 | 0 | 0 | |
| Dec. 30 | @DET | | | | | | | | Inactiv | e | | | | | | | | | | |
| TOTALS | | 67 | 51 | 16 | 2 | 0.0 | 0.0 | 0 | 2 | 70 | 35 | 0 | 9 | 0 | 1 | 0 | 1 | 1 | 0 | |

| | CHICAGO) | T | TACKLES | | | | | | INTERCEPTIONS | | | | | | FUMBLES | | | TACKLES | | |
|----------|----------|-----------------|---------|---|-----|-----|-----|-----|---------------|-----|----|----|----|----|---------|-----|---|---------|---|--|
| DATE | OPP | T | S | Α | TFL | SK | YDS | QBP | NO | YDS | LG | TD | PD | FF | FR | YDS | T | S | A | |
| Sept. 11 | ATL | 0 | 0 | 0 | 0 | 0.0 | 0.0 | 0 | 0 | 0 | 0 | 0 | 0 | 0 | 0 | 0 | 0 | 0 | 0 | |
| Sept. 18 | @N0 | 1 | 1 | 0 | 0 | 0.0 | 0.0 | 0 | 0 | 0 | 0 | 0 | 0 | 0 | 0 | 0 | 0 | 0 | 0 | |
| Sept. 25 | GB | 0 | 0 | 0 | 0 | 0.0 | 0.0 | 0 | 0 | 0 | 0 | 0 | 0 | 0 | 0 | 0 | 0 | 0 | 0 | |
| Oct. 2 | CAR | 0 | 0 | 0 | 0 | 0.0 | 0.0 | 0 | 0 | 0 | 0 | 0 | 0 | 0 | 0 | 0 | 0 | 0 | 0 | |
| Oct. 10 | @DET | 0 | 0 | 0 | 0 | 0.0 | 0.0 | 0 | 0 | 0 | 0 | 0 | 0 | 0 | 0 | 0 | 1 | 1 | 0 | |
| Oct. 16 | MIN | 6 | 3 | 3 | 0 | 0.0 | 0.0 | 0 | 0 | 0 | 0 | 0 | 0 | 0 | 0 | 0 | 0 | 0 | 0 | |
| Oct. 23 | @TB | 1 | 1 | 0 | 0 | 0.0 | 0.0 | 0 | 1 | 0 | 0 | 0 | 2 | 0 | 0 | 0 | 0 | 0 | 0 | |
| Nov. 7 | @PHI | 4 | 4 | 0 | 0 | 0.0 | 0.0 | 0 | 0 | 0 | 0 | 0 | 0 | 0 | 0 | 0 | 0 | 0 | 0 | |
| Nov. 13 | DET | 2 | 2 | 0 | 0 | 0.0 | 0.0 | 0 | 0 | 0 | 0 | 0 | 0 | 0 | 0 | 0 | 0 | 0 | 0 | |
| Nov. 20 | SD | 4 | 2 | 2 | 0 | 0.0 | 0.0 | 0 | 0 | 0 | 0 | 0 | 0 | 0 | 0 | 0 | 0 | 0 | 0 | |
| Nov. 27 | @0AK | 5 | 3 | 2 | 0 | 0.0 | 0.0 | 0 | 0 | 0 | 0 | 0 | 0 | 0 | 0 | 0 | 0 | 0 | 0 | |
| Dec. 4 | KC | 2 | 2 | 0 | 0 | 0.0 | 0.0 | 0 | 0 | 0 | 0 | 0 | 0 | 0 | 0 | 0 | 0 | 0 | 0 | |
| Dec. 11 | @DEN | 2 | 2 | 0 | 0 | 0.0 | 0.0 | 0 | 0 | 0 | 0 | 0 | 0 | 0 | 0 | 0 | 0 | 0 | 0 | |
| Dec. 18 | SEA | 2 | 2 | 0 | 1 | 0.0 | 0.0 | 0 | 0 | 0 | 0 | 0 | 0 | 0 | 0 | 0 | 0 | 0 | 0 | |
| Dec. 25 | @GB | Injured Reserve | | | | | | | | | | | | | | | | | | |
| Jan. 1 | @MIN | Injured Reserve | | | | | | | | | | | | | | | | | | |
| TOTALS | | 29 | 22 | 7 | 1 | 0.0 | 0.0 | 0 | 1 | 0 | 0 | 0 | 2 | 0 | 0 | 0 | 1 | 1 | 0 | |



x Signed by Tampa Bay as a college free agent on May 2, 2016.

CAREER HIGHLIGHTS:

x Has played in 36 games, with seven starts, catching 13 passes for 105 vards and one touchdown.

2018 HIGHLIGHTS:

- x Played in a reserve role Games 1-5.
- x Against Cleveland (10/21), made his first catch of the season with the Buccaneers facing fourthand-one, a six-yard reception that extended a drive leading to a touchdown.
- x Started at Cincinnati (10/28).
- x Played in a reserve role at Carolina (11/4) and vs. Washington (11/11).
- x Registered two tackles on special teams at N.Y. Giants (11/18).
- X Played in a reserve role against San Francisco (11/25).
- x Caught a three-yard pass against Carolina (12/2).
- x Played in a reserve role against New Orleans (12/9), notching a special teams tackle.
- x Started at Baltimore (12/16), before leaving with a shoulder injury.
- x Placed on Injured Reserve on 12/18.

2017 HIGHLIGHTS:

- x Caught one pass for six yards against Chicago (9/17).
- Made first career start at Minnesota (9/24), catching one pass for five yards.
- \times Saw playing time in a win against N.Y. Giants (10/1).
- Started at Green Bay (12/3), catching a career-long 13-yard pass on Tampa Bay's opening drive.
- x Started against Detroit (12/10).
- x Had a career-long 23-yard catch on Monday Night Football against Atlanta (12/18).
- X Caught an 11-yard pass on third-and-one to keep a Buccaneers touchdown drive alive in a Week 17 win against New Orleans (12/31).

COLLEGE:

- x Started 42-of-49 games at Memphis (2012-15), recording 90 receptions for 1,050 yards and 14 touchdowns, as well as one rushing touchdown.
- x Recipient of the Zach Curlin Award as the Athletic Department's Top Male Student-Athlete in 2016.
- x His 14 receiving touchdowns ranked as the most by a tight end in Memphis history.
- x Started 12-of-13 games as a senior (2015), totaling 25 receptions for 229 yards and three touchdowns.
- x Included on the Mackey Award watch list, awarded annually to college football's most outstanding tight end.
- X Served as one of the team's two team captains for each game of the 2015 season.
- x Named to Athlon Sports' Preseason American Athletic Conference (AAC) first team ahead of the 2015 season.
- x Started 11-of-13 games as a junior (2014), tallying 28 catches for 373 yards and four touchdown receptions.
- x Received AAC All-Academic First Team honors.
- X Started 10-of-11 games played as a sophomore (2013), recording 14 receptions for 147 yards and two touchdowns.
- x Was a 2013 preseason All-AAC selection by Athlon Sports.
- x Started 10-of-12 games as a freshman (2012), totaling 23 receptions for 301 yards and a team-high five touchdown receptions.
- x Selected to the Conference USA All-Conference team in 2012.
- x Graduated with a degree in chemistry.

COMMUNITY:

- x In December 2017, helped distribute food and toys donated by fans and collected by Raymond James to benefit Feeding Tampa Bay, Metropolitan Ministries and Toys for Tots.
- x In December 2017, partnered with United Healthcare to build a playground along the historic Clarence Fort Freedom Trail in Tampa.
- x In November 2017, visited MacDill Air Force Base to kick off the team's Salute to Service Week participating in a meet and greet, teleconference with service members and tours of their facilities.

- x Visited Lockhart Elementary in September 2017 as they welcomed over 350 new students and teachers to spend the reminder of the year with them as they recovered from a recent school fire. Spoke to students about overcoming adversity and encouraging them to rally around their new classmates.
- X Participated in the Chasco Fiesta Boat Parade in April 2017.
- x In December 2016, visited pediatric and rehabilitation patients at Florida Hospital.
- x In December 2016, visited patients battling illness at All Children's Hospital in St. Petersburg to raise their spirits during the holidays.
- x In December 2016, congratulated Pizzo Elementary students and teachers for winning the Florida Dairy Council Defend Your Turf Challenge, hosting Play 60 drills and sharing the importance of a healthy diet.
- x In October and November 2016, visited Buccaneers Academies Foster Elementary School, Winthrop Charter School and Davis Elementary School to present NFL Flag kits and run students through football drills.

- x In September 2016, visited Moffitt Cancer Center in Tampa to visit with families battling cancer and run Play 60 drills for the children of patients and staff.
- x In June 2016, hosted a Play 60 event for children from the Jackson Heights NFL Y.E.T. Center.
- x In June 2016, toured MacDill Air Force Base to greet military servicemen and servicewomen and learn about the important role that the base plays in the Tampa community and beyond.
- x In June 2016, had his head shaved by pediatric cancer patients for the annual "Cut for a Cure" to benefit the National Pediatric Cancer Foundation
- x In May 2016, went bowling with rookie or first-year firefighters and paramedics from the City of Tampa.

PERSONAL:

- x Attended Millington High School (Millington, Tennessee).
- X Selected to participate in the AutoZone Liberty Bowl High School All-Star Game.
- x Also played baseball and basketball.
- X Son of Brad Cross.
- x Born Alan Cross on May 2, 1993 in Memphis, Tennessee

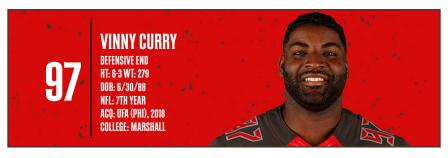
| | | | CRO | ISS ' (| CAREE | R STAT | ISTIC | 35 | | | | | |
|------------|-----------|----|-----|----------------|------------------|--------|-------|----|-----|----------------|-----|----|----|
| YEAR | TEAM | GP | GS | NO | RECEIVING YDS | AVG | LG | TD | ATT | RUSHING YDS | AVG | LG | TD |
| 2016 | Tampa Bay | 14 | 0 | 6 | 38 | 6.3 | 10 | 1 | 0 | 0 | - | - | 0 |
| 2017 | Tampa Bay | 8 | 4 | 5 | 58 | 11.6 | 23 | 0 | 0 | 0 | - | - | 0 |
| 2018 | Tampa Bay | 14 | 3 | 2 | 9 | 4.5 | 6 | 0 | 0 | 0 | - | - | 0 |
| NFL Totals | | 36 | 7 | 13 | 105 | 8.1 | 23 | 1 | 0 | 0 | - | - | 0 |

CROSS' GAME-BY-GAME STATISTICS

| 2018 | | | | RECEIVING | | | | | RUSHING | | |
|----------|------|----|-----|-----------|-------------|----|-----|-----|---------|----|----|
| DATE | OPP | NO | YDS | AVG | LG | TD | ATT | YDS | AVG | LG | TD |
| Sept. 9 | @N0 | 0 | 0 | - | - | 0 | 0 | 0 | - | - | 0 |
| Sept. 16 | PHI | 0 | 0 | - | - | 0 | 0 | 0 | - | - | 0 |
| Sept. 24 | PIT | 0 | 0 | - | - | 0 | 0 | 0 | - | - | 0 |
| Sept. 30 | @CHI | 0 | 0 | - | - | 0 | 0 | 0 | - | - | 0 |
| Oct. 14 | @ATL | 0 | 0 | - | - | 0 | 0 | 0 | - | - | 0 |
| Oct. 21 | CLE | 1 | 6 | 6.0 | 6 | 0 | 0 | 0 | - | - | 0 |
| Oct. 28 | @CIN | 0 | 0 | - | - | 0 | 0 | 0 | - | - | 0 |
| Nov. 4 | @CAR | 0 | 0 | - | - | 0 | 0 | 0 | - | - | 0 |
| Nov. 11 | WAS | 0 | 0 | - | - | 0 | 0 | 0 | - | - | 0 |
| Nov. 18 | @NYG | 0 | 0 | - | - | 0 | 0 | 0 | - | - | 0 |
| Nov. 25 | SF | 0 | 0 | - | - | 0 | 0 | 0 | - | - | 0 |
| Dec. 2 | CAR | 1 | 3 | 3.0 | 3 | 0 | 0 | 0 | - | - | 0 |
| Dec. 9 | NO | 0 | 0 | - | - | 0 | 0 | 0 | - | - | 0 |
| Dec. 16 | @BAL | 0 | 0 | - | - | 0 | 0 | 0 | - | - | 0 |
| Dec. 23 | @DAL | | | | jured Resen | | | | | | |
| Dec. 30 | ATL | | | In | jured Resen | ve | | | | | |
| TOTALS | | 2 | 9 | 4.5 | 6 | 0 | 0 | 0 | - | - | 0 |

| 2017 | | | | RECEIVING | | | | | RUSHING | | |
|----------|------|----|-----|-----------|----|---------------|-----|-----|---------|----|----|
| DATE | OPP | NO | YDS | AVG | LG | TD | ATT | YDS | AVG | LG | TD |
| Sept. 17 | CHI | 1 | 6 | 6.0 | 6 | 0 | 0 | 0 | - | - | 0 |
| Sept. 24 | @MIN | 1 | 5 | 5.0 | 5 | 0 | 0 | 0 | - | - | 0 |
| Oct. 1 | NYG | 0 | 0 | - | - | 0 | 0 | 0 | - | - | 0 |
| Oct. 5 | NE | | | | | Practice Squa | nd | | | | |
| Oct. 15 | @ARI | | | | | Practice Squa | nd | | | | |
| Oct. 22 | @BUF | | | | | Practice Squa | nd | | | | |
| Oct. 29 | CAR | | | | | Practice Squa | nd | | | | |
| Nov. 5 | @N0 | | | | | Practice Squa | nd | | | | |
| Nov. 12 | NYJ | | | | | Practice Squa | nd | | | | |
| Nov. 19 | @MIA | | | | | Practice Squa | nd | | | | |
| Nov. 26 | @ATL | | | | | Practice Squa | nd | | | | |
| Dec. 3 | @GB | 1 | 13 | 13.0 | 13 | 0 | 0 | 0 | - | - | 0 |
| Dec. 10 | DET | 0 | 0 | - | - | 0 | 0 | 0 | - | - | 0 |
| Dec. 18 | ATL | 1 | 23 | 23.0 | 23 | 0 | 0 | 0 | - | - | 0 |
| Dec. 24 | @CAR | 0 | 0 | - | - | 0 | 0 | 0 | - | - | 0 |
| Dec. 31 | NO | 1 | 11 | 11.0 | 11 | 0 | 0 | 0 | - | - | 0 |
| TOTALS | | 5 | 58 | 11.6 | 23 | 0 | 0 | 0 | - | - | 0 |

| 2016 | | | | RECEIVING | | | | | RUSHING | | |
|----------|------|----|-----|-----------|----|---------------|-----|-----|---------|----|----|
| DATE | OPP | NO | YDS | AVG | LG | TD | ATT | YDS | AVG | LG | TD |
| Sept. 11 | @ATL | | | | | Not With Tear | m | | | | |
| Sept. 18 | @ARI | | | | 1 | Practice Squa | ad | | | | |
| Sept. 25 | LA | 0 | 0 | - | - | 0 | 0 | 0 | - | - | 0 |
| Oct. 2 | DEN | 0 | 0 | - | - | 0 | 0 | 0 | - | - | 0 |
| Oct. 10 | @CAR | 1 | 5 | 5.0 | - | 0 | 0 | 0 | - | - | 0 |
| Oct. 23 | @SF | 0 | 0 | - | - | 0 | 0 | 0 | - | - | 0 |
| Oct. 30 | OAK | 0 | 0 | - | - | 0 | 0 | 0 | - | - | 0 |
| Nov. 3 | ATL | 0 | 0 | - | - | 0 | 0 | 0 | - | - | 0 |
| Nov. 13 | CHI | 0 | 0 | - | - | 0 | 0 | 0 | - | - | 0 |
| Nov. 20 | @KC | 1 | 3 | 3.0 | 3t | 1 | 0 | 0 | - | - | 0 |
| Nov. 27 | SEA | 1 | 10 | 10.0 | 10 | 0 | 0 | 0 | - | - | 0 |
| Dec. 4 | @SD | 1 | 8 | 8.0 | 8 | 0 | 0 | 0 | - | - | 0 |
| Dec. 11 | NO | 0 | 0 | - | - | 0 | 0 | 0 | - | - | 0 |
| Dec. 18 | @DAL | 1 | 7 | 7.0 | 7 | 0 | 0 | 0 | - | - | 0 |
| Dec. 24 | @N0 | 1 | 5 | 5.0 | 5 | 0 | 0 | 0 | - | - | 0 |
| Jan. 1 | CAR | 0 | 0 | - | - | 0 | 0 | 0 | - | - | 0 |
| TOTALS | | 6 | 38 | 6.3 | 10 | 1 | 0 | 0 | - | - | 0 |



X Signed by Tampa Bay as a free agent on March 17. 2018.

ORIGINALLY ENTERED NFL:

X Originally entered the NFL as a second-round pick (59th overall) of the Philadelphia Eagles in the 2012 NFI Draft

CAREER HIGHLIGHTS:

- x Has played in 96 career regular season games, with 23 starts, totaling 151 tackles, 38 tackles for loss, 24.5 sacks, five forced fumbles, two passes defensed and one fumble recovery.
- x Played in four career postseason contests, with three starts, registering 10 tackles.
- x Tallied a career-best 2.0 sacks against N.Y. Giants (10/12/14), which was matched at Detroit (11/26/15).
- x Recovered first career fumble against Carolina (11/10/14).
- x Recorded first career forced fumble against St. Louis (10/5/14). Has four other career contests with a forced fumble.
- x Notched first career pass defensed at Tampa Bay (10/13/13).
- x Registered first career sack against Kansas City (9/19/13).
- x Made first career start at Washington (9/10/17).
- x Made NFL debut against Carolina (11/26/12), tallying five tackles, which is tied for his career high.

2018 HIGHLIGHTS:

- x Played in 12 games, with seven starts, recording 21 tackles, including five for loss, and 2.5 sacks.
- x Started in Buccaneers debut, a season-opening win at New Orleans (9/9), and recorded a sack.
- X Served as captain in win vs. Philadelphia (9/16).
- x Posted a half-sack and three tackles vs. Pittsburgh (9/24).
- x Recorded four tackles, included one for loss, at Chicago (9/30).
- x Registered three tackles, including one for loss, and one quarterback hit at Atlanta (10/14).

- x Missed Weeks 7-8 with an ankle injury.
- Returned to starting lineup at Carolina (11/4) and recorded one tackle.
- X Inactive Weeks 10-11 with an ankle injury.
- x Played in reserve role in win vs. San Francisco (11/25), recording four tackles and a quarterback hit.
- x Recorded a sack of Cam Newton in win vs. Carolina (12/2).
- x Contributed two tackles, one of which stopped Mark Ingram for no gain on 3rd-and-1, vs. New Orleans (12/9).
- x Registered one tackle at Baltimore (12/16).
- x Played in a reserve role at Dallas (12/23).
- x Recorded two tackles against Atlanta (12/30).

COLLEGE/PERSONAL:

- x Played in 45 games at Marshall (2007-11), appearing in 48 games, including starting the final 38 he played in.
- x Named Conference USA Defensive Player of the Year as a redshirt senior (2011) after tallying 22.0 tackles for loss, tied for the third-most in the country; 11.0 sacks, tied for the sixth-most in the nation; and seven forced fumbles, which ranked second in the NCAA. He also had three blocked kicks, which tied for the sixth-most in the country.
- x As a redshirt junior (2010), had a career-high 12.0 sacks, the sixth-highest mark in the NCAA, while his 18.0 tackles for loss were the second-highest mark in Conference USA
- x Started all 13 games as a redshirt sophomore (2009), tallying 8.5 tackles for loss and 3.5 sacks.
- x Played in seven games in 2008, after spending the 2007 season redshirting.
- x Majored in education.
- x Earned first-team all-state, all-shore, all-county and all-conference honors at Neptune High School (Neptune, New Jersev).
- x Has five siblings Shawanda Johnson, Thomas Jackson, Amanda Johnson, Jillisa Curry and Renea Unverzaght.
- x Son of Vincent Curry.
- X Born Vinny Curry in Neptune, New Jersey on June 30, 1988

CURRY'S CAREER STATISTICS

| | | | | | TACKLES | 3 | | | INT | ERCEP | TIONS | | F | UMBLE | S | |
|---------|--------------|----|----|-----|---------|------|------|-------|-----|-------|-------|----|----|-------|-------|-----|
| YEAR | TEAM | GP | GS | TOT | SOLO | ASST | SK | YDS | NO | YDS | LG | TD | PD | FF | FR | YDS |
| 2012 | Philadelphia | 6 | 0 | 9 | 8 | 1 | 0.0 | 0.0 | 0 | 0 | 0 | 0 | 0 | 0 | 0 | 0 |
| 2013 | Philadelphia | 14 | 0 | 22 | 17 | 5 | 4.0 | 40.0 | 0 | 0 | 0 | 0 | 2 | 0 | 0 | 0 |
| 2014 | Philadelphia | 16 | 0 | 19 | 17 | 2 | 9.0 | 53.0 | 0 | 0 | 0 | 0 | 0 | 4 | 1 | 0 |
| 2015 | Philadelphia | 16 | 0 | 12 | 9 | 3 | 3.5 | 28.5 | 0 | 0 | 0 | 0 | 0 | 0 | 0 | 0 |
| 2016 | Philadelphia | 16 | 0 | 26 | 18 | 8 | 2.5 | 15.0 | 0 | 0 | 0 | 0 | 0 | 0 | 0 | 0 |
| 2017 | Philadelphia | 16 | 16 | 42 | 25 | 17 | 3.0 | 25.0 | 0 | 0 | 0 | 0 | 0 | 1 | 0 | 0 |
| 2018 | Tampa Bay | 12 | 7 | 21 | 15 | 6 | 2.5 | 17.0 | 0 | 0 | 0 | 0 | 0 | 0 | 0 | 0 |
| NFL Tot | | 96 | 23 | 151 | 109 | 42 | 24.5 | 178.5 | 0 | 0 | 0 | 0 | 2 | 5 | 1 | 0 |
| PLAYOF | FS | | | | | | | | | | | | | _ | | _ |
| | | | | | TACKLES | | | | | ERCEP | | | | - | UMBLE | - |
| YEAR | TEAM | GP | GS | TOT | SOLO | ASST | SK | YDS | NO | YDS | LG | TD | PD | FF | FR | YDS |
| 2013 | Philadelphia | 1 | 0 | 1 | 1 | 0 | 0.0 | 0.0 | 0 | 0 | 0 | 0 | 0 | 0 | 0 | 0 |
| 2017 | Philadelphia | 3 | 3 | 9 | 5 | 4 | 0.0 | 0.0 | 0 | 0 | 0 | 0 | 0 | 0 | 0 | 0 |
| Postse | ason | 4 | 3 | 10 | 6 | 4 | 0.0 | 0.0 | 0 | 0 | 0 | 0 | 0 | 0 | 0 | 0 |

SINGLE-GAME HIGHS

Tackles: 5, three times, last vs. San Francisco, 10/29/2017 (w/Philadelphia)
Sacks: 2.0, twice, last at Detroit, 11/26/15 (w/Philadelphia)
Passes Defensed: 1, twice, last at Green Bay, 11/10/13 (w/Philadelphia)
Forced Fumbles: 1, five times, last vs. Oakland, 12/25/17 (w/Philadelphia)
Fumble Recoveries: 1, vs. Carolina, 11/10/14 (w/Philadelphia)

CURRY'S GAME-BY-GAME STATISTICS

| 2018 | | | | | | | | | | | | | | | | | | ST | ` |
|----------|------|----|------|----|-----|-----|------|----|----------|-------|--------|-----|----|----|-------|-----|----|-------|----|
| | | T | ACKL | ES | | | | | | INTER | CEPTIO | INS | | | FUMBL | ES | T. | ACKLE | S |
| DATE | OPP | T | S | Α | TFL | SK | YDS | QH | NO | YDS | LG | TD | PD | FF | FR | YDS | T | S | Α_ |
| Sept. 9 | @N0 | 1 | 1 | 0 | 1 | 1.0 | 7.0 | 2 | 0 | 0 | 0 | 0 | 0 | 0 | 0 | 0 | 0 | 0 | 0 |
| Sept. 16 | PHI | 0 | 0 | 0 | 0 | 0.0 | 0.0 | 0 | 0 | 0 | 0 | 0 | 0 | 0 | 0 | 0 | 0 | 0 | 0 |
| Sept. 24 | PIT | 3 | 1 | 2 | 0 | 0.5 | 5.0 | 1 | 0 | 0 | 0 | 0 | 0 | 0 | 0 | 0 | 0 | 0 | 0 |
| Sept. 30 | @CHI | 3 | 2 | 1 | 1 | 0.0 | 0.0 | 0 | 0 | 0 | 0 | 0 | 0 | 0 | 0 | 0 | 0 | 0 | 0 |
| Oct. 14 | @ATL | 3 | 3 | 0 | 1 | 0.0 | 0.0 | 1 | 0 | 0 | 0 | 0 | 0 | 0 | 0 | 0 | 0 | 0 | 0 |
| Oct. 21 | CLE | | | | | | | | Inactive | е | | | | | | | | | |
| Oct. 28 | @CIN | | | | | | | | Inactive | е | | | | | | | | | |
| Nov. 4 | @CAR | 1 | 0 | 1 | 0 | 0.0 | 0.0 | 0 | 0 | 0 | 0 | 0 | 0 | 0 | 0 | 0 | 0 | 0 | 0 |
| Nov. 11 | WAS | | | | | | | | Inactiv | е | | | | | | | | | |
| Nov. 18 | @NYG | | | | | | | | Inactive | е | | | | | | | | | |
| Nov. 25 | SF | 4 | 3 | 1 | 0 | 0.0 | 0.0 | 1 | 0 | 0 | 0 | 0 | 0 | 0 | 0 | 0 | 0 | 0 | 0 |
| Dec. 2 | CAR | 1 | 1 | 0 | 1 | 1.0 | 5.0 | 1 | 0 | 0 | 0 | 0 | 0 | 0 | 0 | 0 | 0 | 0 | 0 |
| Dec. 9 | NO | 2 | 2 | 0 | 0 | 0.0 | 0.0 | 1 | 0 | 0 | 0 | 0 | 0 | 0 | 0 | 0 | 0 | 0 | 0 |
| Dec. 16 | @BAL | 1 | 0 | 1 | 0 | 0.0 | 0.0 | 0 | 0 | 0 | 0 | 0 | 0 | 0 | 0 | 0 | 0 | 0 | 0 |
| Dec. 23 | @DAL | 0 | 0 | 0 | 0 | 0.0 | 0.0 | 0 | 0 | 0 | 0 | 0 | 0 | 0 | 0 | 0 | 0 | 0 | 0 |
| Dec. 30 | ATL | 2 | 2 | 0 | 1 | 0.0 | 0.0 | 0 | 0 | 0 | 0 | 0 | 0 | 0 | 0 | 0 | 0 | 0 | 0_ |
| TOTALS | | 21 | 15 | 6 | 5 | 2.5 | 17.0 | 7 | 0 | 0 | 0 | 0 | 0 | 0 | 0 | 0 | 0 | 0 | 0 |
| | | | | | | | | | | | | | | | | | | | |

| 2017 (W/F | HILADELPH | HA) | | | | | | | | | | | | | | | | ST | |
|------------------|-----------|-----|-------|----|-----|-----|------|----|----|--------|-------|----|----|----|-------|-----|---|-------|----|
| | | | ACKLI | ES | | | | | | INTERO | EPTIO | NS | | | FUMBL | ES | T | ACKLI | ES |
| DATE | OPP | T | S | Α | TFL | SK | YDS | QH | NO | YDS | LG | TD | PD | FF | FR | YDS | T | S | A_ |
| Sept. 10 | @WAS | 1 | 0 | 1 | 0 | 0.0 | 0.0 | 2 | 0 | 0 | 0 | 0 | 0 | 0 | 0 | 0 | 0 | 0 | 0 |
| Sept. 17 | @KC | 4 | 4 | 0 | 1 | 0.0 | 0.0 | 1 | 0 | 0 | 0 | 0 | 0 | 0 | 0 | 0 | 0 | 0 | 0 |
| Sept. 24 | NYG | 3 | 0 | 3 | 0 | 0.0 | 0.0 | 1 | 0 | 0 | 0 | 0 | 0 | 0 | 0 | 0 | 0 | 0 | 0 |
| Oct. 1 | @LAC | 1 | 0 | 1 | 0 | 0.0 | 0.0 | 0 | 0 | 0 | 0 | 0 | 0 | 0 | 0 | 0 | 0 | 0 | 0 |
| Oct. 8 | ARI | 4 | 4 | 0 | 1 | 1.0 | 8.0 | 2 | 0 | 0 | 0 | 0 | 0 | 0 | 0 | 0 | 0 | 0 | 0 |
| Oct. 12 | @CAR | 4 | 2 | 2 | 0 | 0.0 | 0.0 | 0 | 0 | 0 | 0 | 0 | 0 | 0 | 0 | 0 | 0 | 0 | 0 |
| Oct. 23 | WAS | 2 | 1 | 1 | 1 | 0.0 | 0.0 | 0 | 0 | 0 | 0 | 0 | 0 | 0 | 0 | 0 | 0 | 0 | 0 |
| Oct. 29 | SF | 5 | 5 | 0 | 2 | 1.0 | 9.0 | 3 | 0 | 0 | 0 | 0 | 0 | 0 | 0 | 0 | 0 | 0 | 0 |
| Nov. 5 | DEN | 2 | 2 | 0 | 2 | 1.0 | 8.0 | 1 | 0 | 0 | 0 | 0 | 0 | 0 | 0 | 0 | 0 | 0 | 0 |
| Nov. 19 | @DAL | 4 | 1 | 3 | 1 | 0.0 | 0.0 | 0 | 0 | 0 | 0 | 0 | 0 | 0 | 0 | 0 | 0 | 0 | 0 |
| Nov. 26 | CHI | 2 | 2 | 0 | 1 | 0.0 | 0.0 | 0 | 0 | 0 | 0 | 0 | 0 | 0 | 0 | 0 | 0 | 0 | 0 |
| Dec. 3 | @SEA | 1 | 0 | 1 | 0 | 0.0 | 0.0 | 2 | 0 | 0 | 0 | 0 | 0 | 0 | 0 | 0 | 0 | 0 | 0 |
| Dec. 10 | LAR | 0 | 0 | 0 | 0 | 0.0 | 0.0 | 2 | 0 | 0 | 0 | 0 | 0 | 0 | 0 | 0 | 0 | 0 | 0 |
| Dec. 17 | @NYG | 3 | 1 | 2 | 0 | 0.0 | 0.0 | 1 | 0 | 0 | 0 | 0 | 0 | 0 | 0 | 0 | 0 | 0 | 0 |
| Dec. 25 | OAK | 4 | 3 | 1 | 1 | 0.0 | 0.0 | 2 | 0 | 0 | 0 | 0 | 0 | 1 | 0 | 0 | 0 | 0 | 0 |
| Dec. 31 | DAL | 2 | 0 | 2 | 0 | 0.0 | 0.0 | 1 | 0 | 0 | 0 | 0 | 0 | 0 | 0 | 0 | 0 | 0 | 0 |
| TOTALS | | 42 | 25 | 17 | 10 | 3.0 | 25.0 | 18 | 0 | 0 | 0 | 0 | 0 | 1 | 0 | 0 | 0 | 0 | 0 |
| PLAYOFFS | | | | | | | | | | | | | | | | | | | |
| Jan. 13 | ATL | 3 | 2 | 1 | 0 | 0.0 | 0.0 | 2 | 0 | 0 | 0 | 0 | 0 | 0 | 0 | 0 | 0 | 0 | 0 |
| Jan. 21 | MIN | 2 | 1 | 1 | 0 | 0.0 | 0.0 | 2 | 0 | 0 | 0 | 0 | 0 | 0 | 0 | 0 | 0 | 0 | 0 |
| Feb. 4 | NE | 4 | 2 | 2 | 0 | 0.0 | 0.0 | 0 | 0 | 0 | 0 | 0 | 0 | 0 | 0 | 0 | 0 | 0 | 0_ |
| TOTALS | | 9 | 5 | 4 | 0 | 0.0 | 0.0 | 4 | 0 | 0 | 0 | 0 | 0 | 0 | 0 | 0 | 0 | 0 | 0 |

| -010 (11) | PHILADELPI | | ACKLI | ES | | | | | | INTERO | EPTIO | NS | | | FUMBL | ES | Т | ST Ackle | S |
|-----------|------------|----|-------|----|-----|-----|------|----|----|--------|-------|----|----|----|-------|-----|---|-------------|---|
| DATE | OPP | T | S | A | TFL | SK | YDS | QH | NO | YDS | LG | TD | PD | FF | FR | YDS | T | S | A |
| Sept. 11 | CLE | 0 | 0 | 0 | 0 | 0.0 | 0.0 | 0 | 0 | 0 | 0 | 0 | 0 | 0 | 0 | 0 | 0 | 0 | 0 |
| Sept. 19 | @CHI | 2 | 2 | 0 | 0 | 0.0 | 0.0 | 1 | 0 | 0 | 0 | 0 | 0 | 0 | 0 | 0 | 0 | 0 | 0 |
| Sept. 25 | PIT | 0 | 0 | 0 | 0 | 0.0 | 0.0 | 1 | 0 | 0 | 0 | 0 | 0 | 0 | 0 | 0 | 0 | 0 | 0 |
| Oct. 9 | @DET | 4 | 2 | 2 | 1 | 1.0 | 9.0 | 2 | 0 | 0 | 0 | 0 | 0 | 0 | 0 | 0 | 0 | 0 | 0 |
| Oct. 16 | @WAS | 2 | 1 | 1 | 0 | 0.0 | 0.0 | 0 | 0 | 0 | 0 | 0 | 0 | 0 | 0 | 0 | 0 | 0 | 0 |
| Oct. 23 | MIN | 0 | 0 | 0 | 0 | 0.0 | 0.0 | 1 | 0 | 0 | 0 | 0 | 0 | 0 | 0 | 0 | 0 | 0 | 0 |
| ot. 30 | @DAL | 0 | 0 | 0 | 0 | 0.0 | 0.0 | 0 | 0 | 0 | 0 | 0 | 0 | 0 | 0 | 0 | 0 | 0 | 0 |
| Nov. 6 | @NYG | 3 | 2 | 1 | 1 | 0.0 | 0.0 | 0 | 0 | 0 | 0 | 0 | 0 | 0 | 0 | 0 | 0 | 0 | 0 |
| lov. 13 | ATL | 1 | 1 | 0 | 1 | 0.0 | 0.0 | 1 | 0 | 0 | 0 | 0 | 0 | 0 | 0 | 0 | 0 | 0 | 0 |
| lov. 20 | @SEA | 2 | 1 | 1 | 0 | 0.5 | 0.0 | 2 | 0 | 0 | 0 | 0 | 0 | 0 | 0 | 0 | 0 | 0 | 0 |
| lov. 28 | GB | 5 | 4 | 1 | 1 | 0.0 | 0.0 | 0 | 0 | 0 | 0 | 0 | 0 | 0 | 0 | 0 | 0 | 0 | 0 |
| ec. 4 | @CIN | 1 | 0 | 1 | 0 | 0.0 | 0.0 | 0 | 0 | 0 | 0 | 0 | 0 | 0 | 0 | 0 | 0 | 0 | 0 |
| ec. 11 | WAS | 1 | 0 | 1 | 0 | 0.0 | 0.0 | 0 | 0 | 0 | 0 | 0 | 0 | 0 | 0 | 0 | 0 | 0 | 0 |
| ec. 18 | @BAL | 2 | 2 | 0 | 1 | 0.0 | 0.0 | 0 | 0 | 0 | 0 | 0 | 0 | 0 | 0 | 0 | 0 | 0 | 0 |
| ec. 22 | NYG | 1 | 1 | 0 | 0 | 0.0 | 0.0 | 3 | 0 | 0 | 0 | 0 | 0 | 0 | 0 | 0 | 0 | 0 | 0 |
| an. 1 | DAL | 2 | 2 | 0 | 1 | 1.0 | 6.0 | 1 | 0 | 0 | 0 | 0 | 0 | 0 | 0 | 0 | 0 | 0 | 0 |
| OTALS | | 26 | 18 | 8 | 6 | 2.5 | 15.0 | 12 | 0 | 0 | 0 | 0 | 0 | 0 | 0 | 0 | 0 | 0 | 0 |

| 2015 (W/ | PHILADELPI | | | | | | | | | | | | | | | | | ST | |
|----------|------------|----|------|----|-----|-----|------|----|----|--------|--------|----|----|----|-------|-----|----|-------|----|
| | | T. | ACKL | ES | | | | | | INTERO | CEPTIO | NS | | | FUMBL | | T. | ACKLE | S |
| DATE | OPP | T | S | A | TFL | SK | YDS | QH | NO | YDS | LG | TD | PD | FF | FR | YDS | T_ | S | A_ |
| Sept. 14 | @ATL | 1 | 1 | 0 | 0 | 0.0 | 0.0 | 0 | 0 | 0 | 0 | 0 | 0 | 0 | 0 | 0 | 0 | 0 | 0 |
| Sept. 20 | DAL | 0 | 0 | 0 | 0 | 0.0 | 0.0 | 0 | 0 | 0 | 0 | 0 | 0 | 0 | 0 | 0 | 0 | 0 | 0 |
| Sept. 27 | @NYJ | 1 | 1 | 0 | 1 | 0.0 | 0.0 | 1 | 0 | 0 | 0 | 0 | 0 | 0 | 0 | 0 | 0 | 0 | 0 |
| Oct. 4 | @WAS | 1 | 0 | 1 | 0 | 0.0 | 0.0 | 1 | 0 | 0 | 0 | 0 | 0 | 0 | 0 | 0 | 0 | 0 | 0 |
| Oct. 11 | NO | 0 | 0 | 0 | 0 | 0.0 | 0.0 | 0 | 0 | 0 | 0 | 0 | 0 | 0 | 0 | 0 | 0 | 0 | 0 |
| Oct. 19 | NYG | 1 | 1 | 0 | 1 | 1.0 | 9.0 | 2 | 0 | 0 | 0 | 0 | 0 | 0 | 0 | 0 | 0 | 0 | 0 |
| Oct. 25 | @CAR | 0 | 0 | 0 | 0 | 0.0 | 0.0 | 0 | 0 | 0 | 0 | 0 | 0 | 0 | 0 | 0 | 0 | 0 | 0 |
| Nov. 8 | @DAL | 0 | 0 | 0 | 0 | 0.0 | 0.0 | 1 | 0 | 0 | 0 | 0 | 0 | 0 | 0 | 0 | 0 | 0 | 0 |
| Nov. 15 | MIA | 2 | 1 | 1 | 0 | 0.5 | 4.5 | 1 | 0 | 0 | 0 | 0 | 0 | 0 | 0 | 0 | 0 | 0 | 0 |
| Nov. 22 | TB | 0 | 0 | 0 | 0 | 0.0 | 0.0 | 0 | 0 | 0 | 0 | 0 | 0 | 0 | 0 | 0 | 0 | 0 | 0 |
| Nov. 26 | @DET | 2 | 2 | 0 | 2 | 2.0 | 15.0 | 2 | 0 | 0 | 0 | 0 | 0 | 0 | 0 | 0 | 0 | 0 | 0 |
| Dec. 6 | @NE | 1 | 1 | 0 | 0 | 0.0 | 0.0 | 3 | 0 | 0 | 0 | 0 | 0 | 0 | 0 | 0 | 0 | 0 | 0 |
| Dec. 13 | BUF | 0 | 0 | 0 | 0 | 0.0 | 0.0 | 2 | 0 | 0 | 0 | 0 | 0 | 0 | 0 | 0 | 0 | 0 | 0 |
| Dec. 20 | ARI | 1 | 1 | 0 | 0 | 0.0 | 0.0 | 0 | 0 | 0 | 0 | 0 | 0 | 0 | 0 | 0 | 0 | 0 | 0 |
| Dec. 26 | WAS | 0 | 0 | 0 | 0 | 0.0 | 0.0 | 1 | 0 | 0 | 0 | 0 | 0 | 0 | 0 | 0 | 0 | 0 | 0 |
| Jan. 3 | @NYG | 2 | 1 | 1 | 0 | 0.0 | 0.0 | 1 | 0 | 0 | 0 | 0 | 0 | 0 | 0 | 0 | 0 | 0 | 0 |
| TOTALS | | 12 | 9 | 3 | 4 | 3.5 | 28.5 | 15 | 0 | 0 | 0 | 0 | 0 | 0 | 0 | 0 | 0 | 0 | 0 |

| 2014 (W/F | PHILADELPH | HA) | | | | | | | | | | | | | | | | ST | ` |
|-----------|------------|-----|------|----|-----|-----|------|----|----|-------|--------|----|----|----|-------|-----|----|-------|----|
| | | T. | ACKL | ES | | | | | | INTER | CEPTIO | NS | | | FUMBL | ES | T. | ACKLE | S |
| DATE | OPP | T | S | Α | TFL | SK | YDS | QH | NO | YDS | LG | TD | PD | FF | FR | YDS | T | S | Α_ |
| Sept. 7 | JAC | 3 | 2 | 1 | 0 | 0.0 | 0.0 | 0 | 0 | 0 | 0 | 0 | 0 | 0 | 0 | 0 | 0 | 0 | 0 |
| Sept. 15 | @IND | 0 | 0 | 0 | 0 | 0.0 | 0.0 | 1 | 0 | 0 | 0 | 0 | 0 | 0 | 0 | 0 | 0 | 0 | 0 |
| Sept. 21 | WAS | 0 | 0 | 0 | 0 | 0.0 | 0.0 | 0 | 0 | 0 | 0 | 0 | 0 | 0 | 0 | 0 | 0 | 0 | 0 |
| Sept. 28 | @SF | 1 | 1 | 0 | 1 | 1.0 | 4.0 | 1 | 0 | 0 | 0 | 0 | 0 | 0 | 0 | 0 | 0 | 0 | 0 |
| Oct. 5 | STL | 3 | 3 | 0 | 0 | 1.0 | 11.0 | 1 | 0 | 0 | 0 | 0 | 0 | 1 | 0 | 0 | 0 | 0 | 0 |
| Oct. 12 | NYG | 2 | 2 | 0 | 2 | 2.0 | 4.0 | 2 | 0 | 0 | 0 | 0 | 0 | 0 | 0 | 0 | 0 | 0 | 0 |
| Oct. 26 | @ARI | 0 | 0 | 0 | 0 | 0.0 | 0.0 | 0 | 0 | 0 | 0 | 0 | 0 | 0 | 0 | 0 | 0 | 0 | 0 |
| Nov. 2 | @H0U | 0 | 0 | 0 | 0 | 0.0 | 0.0 | 1 | 0 | 0 | 0 | 0 | 0 | 0 | 0 | 0 | 0 | 0 | 0 |
| Nov. 10 | CAR | 2 | 2 | 0 | 0 | 1.0 | 13.0 | 0 | 0 | 0 | 0 | 0 | 0 | 1 | 1 | 0 | 0 | 0 | 0 |
| Nov. 16 | @GB | 2 | 1 | 1 | 0 | 1.0 | 2.0 | 1 | 0 | 0 | 0 | 0 | 0 | 1 | 0 | 0 | 0 | 0 | 0 |
| Nov. 23 | TEN | 1 | 1 | 0 | 1 | 0.0 | 0.0 | 0 | 0 | 0 | 0 | 0 | 0 | 0 | 0 | 0 | 0 | 0 | 0 |
| Nov. 27 | @DAL | 1 | 1 | 0 | 1 | 1.0 | 8.0 | 1 | 0 | 0 | 0 | 0 | 0 | 0 | 0 | 0 | 0 | 0 | 0 |
| Dec. 7 | SEA | 2 | 2 | 0 | 2 | 1.0 | 7.0 | 1 | 0 | 0 | 0 | 0 | 0 | 0 | 0 | 0 | 0 | 0 | 0 |
| Dec. 14 | DAL | 1 | 1 | 0 | 0 | 1.0 | 4.0 | 0 | 0 | 0 | 0 | 0 | 0 | 1 | 0 | 0 | 0 | 0 | 0 |
| Dec. 20 | @WAS | 0 | 0 | 0 | 0 | 0.0 | 0.0 | 2 | 0 | 0 | 0 | 0 | 0 | 0 | 0 | 0 | 0 | 0 | 0 |
| Dec. 28 | @NYG | 1 | 1 | 0 | 0 | 0.0 | 0.0 | 0 | 0 | 0 | 0 | 0 | 0 | 0 | 0 | 0 | 0 | 0 | 0_ |
| TOTALS | | 19 | 17 | 2 | 7 | 9.0 | 53.0 | 11 | 0 | 0 | 0 | 0 | 0 | 4 | 1 | 0 | 0 | 0 | 0 |

| 2013 (W/I | PHILADELPH | | | | | | | | | | | | | | | | | ST | |
|-----------|------------|----|------|----|-----|-----|------|----|---------|-------|----|----|----|----|-------|-----|----|-------|----|
| | | | ACKL | | | | | | | INTER | | | | | FUMBL | | | ACKLE | |
| DATE | OPP | T | S | Α_ | TFL | SK | YDS | QH | NO | YDS | LG | TD | PD | FF | FR | YDS | T_ | S | A_ |
| Sept. 9 | @WAS | | | | | | | | Inactiv | е | | | | | | | | | |
| Sept. 15 | SD | | | | | | | | Inactiv | е | | | | | | | | | |
| Sept. 19 | KC | 1 | 1 | 0 | 1 | 1.0 | 6.0 | 1 | 0 | 0 | 0 | 0 | 0 | 0 | 0 | 0 | 0 | 0 | 0 |
| Sept. 29 | @DEN | 2 | 2 | 0 | 0 | 0.0 | 0.0 | 0 | 0 | 0 | 0 | 0 | 0 | 0 | 0 | 0 | 0 | 0 | 0 |
| Oct. 6 | @NYG | 1 | 1 | 0 | 0 | 0.0 | 0.0 | 1 | 0 | 0 | 0 | 0 | 0 | 0 | 0 | 0 | 0 | 0 | 0 |
| Oct. 13 | @TB | 0 | 0 | 0 | 0 | 0.0 | 0.0 | 0 | 0 | 0 | 0 | 0 | 1 | 0 | 0 | 0 | 0 | 0 | 0 |
| Oct. 20 | DAL | 1 | 1 | 0 | 1 | 1.0 | 10.0 | 1 | 0 | 0 | 0 | 0 | 0 | 0 | 0 | 0 | 0 | 0 | 0 |
| Oct. 27 | NYG | 0 | 0 | 0 | 0 | 0.0 | 0.0 | 0 | 0 | 0 | 0 | 0 | 0 | 0 | 0 | 0 | 0 | 0 | 0 |
| Nov. 3 | @OAK | 3 | 2 | 1 | 1 | 1.0 | 16.0 | 1 | 0 | 0 | 0 | 0 | 0 | 0 | 0 | 0 | 0 | 0 | 0 |
| Nov. 10 | @GB | 4 | 3 | 1 | 1 | 1.0 | 8.0 | 1 | 0 | 0 | 0 | 0 | 1 | 0 | 0 | 0 | 0 | 0 | 0 |
| Nov. 17 | WAS | 1 | 1 | 0 | 0 | 0.0 | 0.0 | 0 | 0 | 0 | 0 | 0 | 0 | 0 | 0 | 0 | 0 | 0 | 0 |
| Dec. 1 | ARI | 0 | 0 | 0 | 0 | 0.0 | 0.0 | 1 | 0 | 0 | 0 | 0 | 0 | 0 | 0 | 0 | 0 | 0 | 0 |
| Dec. 8 | DET | 3 | 2 | 1 | 0 | 0.0 | 0.0 | 0 | 0 | 0 | 0 | 0 | 0 | 0 | 0 | 0 | 0 | 0 | 0 |
| Dec. 15 | @MIN | 2 | 1 | 1 | 0 | 0.0 | 0.0 | 0 | 0 | 0 | 0 | 0 | 0 | 0 | 0 | 0 | 0 | 0 | 0 |
| Dec. 22 | CHI | 4 | 3 | 1 | 1 | 0.0 | 0.0 | 0 | 0 | 0 | 0 | 0 | 0 | 0 | 0 | 0 | 0 | 0 | 0 |
| Dec. 29 | @DAL | 0 | 0 | 0 | 0 | 0.0 | 0.0 | 1 | 0 | 0 | 0 | 0 | 0 | 0 | 0 | 0 | 0 | 0 | 0_ |
| TOTALS | | 22 | 17 | 5 | 5 | 4.0 | 40.0 | 7 | 0 | 0 | 0 | 0 | 2 | 0 | 0 | 0 | 0 | 0 | 0 |
| PLAYOFFS | | | | | | | | | | | | | | | | | | | |
| Jan. 4 | NO | 1 | 1 | 0 | 0 | 0.0 | 0.0 | 0 | 0 | 0 | 0 | 0 | 0 | 0 | 0 | 0 | 0 | 0 | 0_ |
| TOTALS | | 1 | 1 | 0 | 0 | 0.0 | 0.0 | 0 | 0 | 0 | 0 | 0 | 0 | 0 | 0 | 0 | 0 | 0 | 0 |

| 2012 (W/ | PHILADELPI | | ACVII | re | | | | | | INTER | CEPTIO | NC. | | | FUMBL | re . | | ST ACKLE | |
|----------|------------|----|------------|---------|-----|-----|-----|-------|----------|-------|--------|----------|----|----|-------|------|----|-------------|---|
| DATE | OPP | т' | ACKLI S | ES A | TFL | SK | YDS | QH | NO | YDS | LG | MS TD | PD | FF | FR | YDS | т" | AUNLI S | A |
| | | | | | | JI | 103 | - QII | | 100 | Lu | 10 | 10 | | - 1 1 | 100 | | | |
| Sept. 9 | @CLE | | | | | | | | Inactive | | | | | | | | | | |
| Sept. 16 | BAL | | | | | | | | Inactive | | | | | | | | | | |
| Sept. 23 | @ARI | | | | | | | | Inactive | | | | | | | | | | |
| Sept. 30 | NYG | | | | | | | | Inactive | | | | | | | | | | |
| Oct. 7 | @PIT | | | | | | | | Inactive | | | | | | | | | | |
| Oct. 14 | DET | | | | | | | | Inactive | | | | | | | | | | |
| Oct. 28 | ATL | | | | | | | | Inactive | | | | | | | | | | |
| Nov. 5 | @N0 | | | | | | | | Inactive | | | | | | | | | | |
| Nov. 11 | DAL | | | | | | | | Inactive | | | | | | | | | | |
| Nov. 18 | @WAS | | | | | | | | Inactive | | | | | | | | | | |
| Nov. 26 | CAR | 5 | 5 | 0 | 0 | 0.0 | 0.0 | 0 | 0 | 0 | 0 | 0 | 0 | 0 | 0 | 0 | 0 | 0 | 0 |
| Dec. 2 | @DAL | 1 | 1 | 0 | 0 | 0.0 | 0.0 | 0 | 0 | 0 | 0 | 0 | 0 | 0 | 0 | 0 | 0 | 0 | 0 |
| Dec. 9 | @TB | 2 | 1 | 1 | 1 | 0.0 | 0.0 | 0 | 0 | 0 | 0 | 0 | 0 | 0 | 0 | 0 | 0 | 0 | 0 |
| Dec. 13 | CIN | 1 | 1 | 0 | 0 | 0.0 | 0.0 | 0 | 0 | 0 | 0 | 0 | 0 | 0 | 0 | 0 | 0 | 0 | 0 |
| Dec. 23 | WAS | 0 | 0 | 0 | 0 | 0.0 | 0.0 | 0 | 0 | 0 | 0 | 0 | 0 | 0 | 0 | 0 | 0 | 0 | 0 |
| Dec. 30 | @NYG | 0 | 0 | 0 | 0 | 0.0 | 0.0 | 0 | 0 | 0 | 0 | 0 | 0 | 0 | 0 | 0 | 0 | 0 | 0 |
| TOTALS | | 9 | 8 | 1 | 1 | 0.0 | 0.0 | 0 | Ō | Ō | 0 | 0 | Ō | Ō | 0 | Ō | Ō | 0 | Ō |





× Selected by Tampa Bay in the second round (58th overall) of the 2012 NFL Draft.

AWARDS & ACCOLADES:

- x 2015 Pro Bowl Selection.
- x 2013 AP All-Pro First-Team Selection.
- x 2016 AP AII-Pro Second-Team Selection
- x NFC Defensive Player of the Week (Week 12, 2013).
- X NFC Defensive Player of the Week (Week 10, 2015).
- x USA Today All-Joe Team (2012, 2013).
- x 2012 PFW/PFWA AII-Rookie Team.
- x NFC Defensive Rookie Of The Month (November 2012).

CAREER HIGHLIGHTS:

- x Has started all 105 games that he has played, totaling 884 tackles, including 106 for loss, 38 passes defensed, 21.5 sacks, 10 interceptions (2 return TDs), 18 forced fumbles, 13 fumble recoveries (1 return TD) and one safety.
- x One of two players in NFL history (Brian Urlacher) to record 800+ tackles, 20+ sacks and 10+ interceptions in first seven seasons.
- X Has served as Buccaneers Captain from 2014-18.
- x Ranks first the NFL in solo tackles (641), third in total tackles (884), and tied for second in tackles for loss (106) among all NFL players since entering the league in 2012.
- X Only NFL player with 20+ sacks and 10+ interceptions since start of 2012 season.
- x Since 2012, ranks third among NFL linebackers in interceptions with 10 and tied for fifth among linebackers with two interceptions returned for touchdowns. Also during that span, ranks tied for sixth among all players with 18 forced fumbles and first with 13 opponent fumble recoveries.
- x Has scored 20 points (3 TDs, 1 safety) since entering the league in 2012, the sixth-most among all front-

- seven players. Since start of 2015 season, is tied for seventh among all defensive players in return touchdowns with three.
- x Since start of 2015 season, only NFL player to record 400+ tackles, 10+ sacks and 4+ interceptions, while leading the NFL with 11 opponent fumble recoveries and ranking fourth with 12 forced fumbles.
- x Leads all NFL players in forced fumbles since 2014 (16).
- x Leads all NFL players in fumble recoveries since 2012 (13), 2013 (13), 2014 (12), 2015 (11), 2016 (9), and 2017 (7).
- x His 13 career fumble recoveries are a Buccaneers franchise record.
- x His five fumble recoveries in 2017 are a Buccaneers single-season franchise record.
- x Recorded first fumble recovery return touchdown when he stripped Larry Fitzgerald, scooped the football and continued 21 yards for the score, at Arizona (10/15/17)
- x In 2016, tied for NFL lead, and most among linebackers, with 17 tackles for loss.
- X Garnered Associated Press Second-Team All-Pro honors following the 2016 season.
- x Named to first Pro Bowl following the 2015 season when he ranked third in the league in tackles (147) and added three sacks, three interceptions, two forced fumbles, two fumble recoveries and 13 passes defensed (most among NFL linebackers).
- Named Associated Press All-Pro First-Team following 2013 season when he ranked fifth in the NFL in both tackles (143) tackles and interceptions (5). Added a safety, two forced fumbles, one fumble recovery, and 10 passes defensed,
- x Tied for league lead with 14.5 run stuffs in 2013, according to STATS, Inc., and ranked third in the NFL in tackles for loss (20), behind Robert Quinn and J.J. Watt.
- x Ranked by Pro Football Focus as the No. 1 run stuffing outside linebacker and finished with the

- third-most quarterback pressures (sacks, QB hits, hurries) at the position.
- x Only NFL player with 125+ tackles and 6+ sacks in 2013.
- x One of only two players since 1982 to record at least 7.0 sacks and five interceptions in the same season (S Dave Duerson).
- x Earned NFC Defensive Player of the Week for Week 12 of 2013.
- x In 2012, led the Buccaneers in tackles as a rookie, posting 139 tackles, tied for the seventh-most in the NFL. Also posted 112 solo tackles, the second-most in the league.
- X Named to USA Today's All-Joe Team in both 2012 & 2013
- X Selected to PFW/PFWA All-Rookie Team in 2012.
- X Earned NFL Defensive Rookie of the Month in November 2012.
- X Only linebacker in Buccaneers history with two multiple-interception games.
- x Scored first career touchdown on a 20-yard interception return (Mark Sanchez) in win at Philadelphia (11/22/15).
- x Registered his first career interception (Peyton Manning) at Denver (12/2/12).
- Notched his first career sack vs. Philadelphia (12/9/12).
- x Started in his NFL debut against Carolina (9/9/12).

2018 HIGHLIGHTS:

- x Elected defensive captain by teammates for the fifth consecutive season.
- x Started all 14 games that he played.
- x Led team with 120 tackles, including 13 for loss, while adding 3.5 sacks, one forced fumble, two fumble recoveries, and two passes defensed.
- x One of six NFL players with 120+ tackles and 3+ sacks
- X Led team with nine tackles and season-opening win at New Orleans (9/9).
- x Led team with nine tackles, while recording a pass defensed and recovering a fumble, which gave him 12 for his career, tying a Buccaneers all-time record.
- x Led team with nine tackles, including three for loss, vs. Pittsburgh (9/27).
- x Notched six tackles, including one for loss, at Chicago (9/30).
- x Logged six tackles, including one for loss, and a quarterback hit at Atlanta (10/14).
- x Led team with eight tackles, including two for loss, and forced a fumble out of bounds on fourth down, ending a drive, in win vs. Cleveland (10/21).

- x Led team with eight tackles, including two for loss, at Cincinnati (10/28).
- x Posted eight tackles and a half-sack at Carolina (11/4).
- x Recorded seven tackles vs. Washington (11/11).
- x Inactive at New York Giants (11/18) and vs. San Francisco (11/25) with a knee injury.
- x Returned to action in win vs. Carolina (12/2), leading team with 12 tackles and posting a sack and pass defensed. His pass breakup was intercepted by teammate Andrew Adams.
- x Led team with 10 tackles vs. New Orleans (12/9).
- x Led team with 12 tackles, while matching a career high with two sacks and adding a fumble recovery, at Baltimore (12/16).
- x Collected five tackles, including to for loss, at Dallas (12/23).
- x Led team with 10 tackles vs. Atlanta (12/30).

COLLEGE:

- x Started all 27 games he played in at Nebraska (2010-11), recording 285 tackles, 28 tackles for loss, 11.5 sacks, two interceptions, 12 passes defensed, three forced fumbles and two fumbles recovered.
- x In 2011, earned first-team All-American honors from the American Football Coaches Association, CBS and ESPN.
- x Also earned first-team All-Big Ten accolades (coaches, media, ESPN.com, Yahoo.com, Phil Steele).
- x Was a finalist for the Butkus Award (Top Linebacker), semifinalist for the Chuck Bednarik Award (Top Defensive Player) and semifinalist for the Lott Trophy (Top Defensive IMPACT Player) in 2011.
- x Named the 2011 Butkus-Fitzgerald Big Ten Linebacker of the Year and Nebraska team MVP.
- x 2011 Guy Chamberlin Award Winner for his play and contributions to the betterment of the University of Nebraska football team.
- x As a senior, led Nebraska with 133 tackles and ranked third in the Big Ten in tackles per game.
- x Also led Nebraska in tackles for loss (13.0), sacks (5.5), interceptions (2), forced fumbles (2) and fumble recoveries (2) in 2011.
- x In 2010, set a school record with 152 tackles.
- x His 285 career tackles rank fourth in school history, and most by a two-year player.
- x Recorded a career-high 19 tackles in one game against South Dakota State, the seventh-most in school history.
- x Was named first-team All-American (Rivals.com and CBS), unanimous first-team Big 12 and Big 12 Newcomer of the Year, as selected by the coaches, in 2010.
- x Prior to his time at Nebraska, led Fort Scott Community College (Fort Scott, Kansas) to the Junior College

- National Championship Game, while ranking among the conference's leaders in tackles and tackles for loss.
- x Was named Defensive MVP of the JUCO National Championship Game.
- x Two-time first-team All-Jayhawk Conference selection and a Region VI All-American in 2009.
- x During his first season at Fort Scott, led the Jayhawk Conference with 93 tackles.
- x Majored in criminology and criminal justice.

COMMUNITY:

- x In October 2016, joined teammates and the entire Buccaneers business operations staff for the team's "Hometown Huddle", helping to refurbish the Sulphur Springs K-8 School and Community Center and interact with students.
- x In June 2016, was named a national ambassador and BIG Champion for Big Brothers Big Sisters of America, with the mission of creating more matches between children and caring, adult mentors across the United States.
- x In May 2016, helped dedicate a Buccaneers Academy at Bevis Elementary School, which was awarded a Fitness Zone and also presented with a special assembly and P.E. equipment for winning the 2016 Play 60 Challenge.
- x In November 2015 and 2016, hosted a bowling event to benefit Big Brothers Big Sisters of Tampa Bay.
- x In July 2015, hosted his inaugural free backpack and school supply donation to youth in his hometown of Miami, FL.
- x In June 2015, had his head shaved by children battling cancer as part of the Buccaneers Cut for a

- Cure to raise funds and awareness for the Pediatric Cancer Foundation.
- x Paired up with United Way volunteers and students to install a "Learning Garden" at Edison Elementary in October 2013 and at Davis Elementary in September 2015.
- x Led students through football drills and promoted the importance of health and fitness for the opening of Buccaneers Academy Fitness Zones at Foster Elementary in September 2012 and Sulphur Springs Elementary in December 2012.
- x As a member of the Buccaneers Rookie Club in 2012, visited youth at All Children's Hospital in St. Petersburg and sang holiday carols to residents at Westminster Palms retirement home, visited MacDill Air Force Base to thank civilian workers and active duty military for their service, helped host a lunch for service members at Coast Guard Air Station Clearwater and visited veterans recovering from injury and illness at Bay Pines VA Hospital, hosted an educational scavenger hunt for children from the Boys & Girls Clubs of Tampa Bay at Busch Gardens Tampa, and greeted patients at St. Joseph's Children's Hospital in May 2012.
- X Volunteered time while at Nebraska with team hospital visits and the Husker Heroes program.

PERSONAL:

- x Attended Northwestern High School (Miami, Florida).
- x Won back-to-back Florida state titles in 2006 and 2007, while finishing with undefeated records both vears.
- X Son of the late Lynette David.
- X Born Layonte David on January 23, 1990, in Miami. Florida.

DAVID'S CAREER STATISTICS

| | | | | | TACKLES | ; | | | IN | TERCEP | TIONS | | | F | UMBL | ES | T | ST ACKLI | S |
|---------|-----------|-----|-----|-----|---------|------|------|-------|----|--------|-------|----|----|----|------|-----|---|-------------|---|
| YEAR | TEAM | GP | GS | TOT | SOLO | ASST | SK | YDS | NO | YDS | LG | TD | PD | FF | FR | YDS | T | S | Α |
| 2012 | Tampa Bay | 16 | 16 | 139 | 112 | 27 | 2.0 | 14.0 | 1 | 27 | 27 | 0 | 5 | 0 | 0 | 0 | 0 | 0 | 0 |
| 2013 | Tampa Bay | 16 | 16 | 144 | 106 | 38 | 7.0 | 52.5 | 5 | 87 | 32 | 0 | 9 | 2 | 1 | 0 | 1 | 1 | 0 |
| 2014 | Tampa Bay | 14 | 14 | 146 | 101 | 45 | 1.0 | 4.0 | 0 | 0 | 0 | 0 | 4 | 4 | 1 | 0 | 0 | 0 | 0 |
| 2015 | Tampa Bay | 16 | 16 | 147 | 85 | 62 | 3.0 | 17.0 | 3 | 19 | 20 | 1 | 13 | 2 | 2 | 0 | 0 | 0 | 0 |
| 2016 | Tampa Bay | 16 | 16 | 87 | 67 | 20 | 5.0 | 39.0 | 1 | 15 | 15t | 1 | 4 | 4 | 2 | 53 | 0 | 0 | 0 |
| 2017 | Tampa Bay | 13 | 13 | 95 | 76 | 25 | 0.0 | 0.0 | 0 | 0 | 0 | 0 | 1 | 5 | 5 | 21 | 0 | 0 | 0 |
| 2018 | Tampa Bay | 14 | 14 | 120 | 96 | 24 | 3.5 | 14.5 | 0 | 0 | 0 | 0 | 2 | 1 | 2 | 0 | 0 | 0 | 0 |
| NFL Tot | als | 105 | 105 | 878 | 643 | 241 | 21.5 | 141.0 | 10 | 148 | 32 | 2 | 38 | 18 | 13 | 74 | 1 | 1 | 0 |

SINGLE-GAME HIGHS

Tackles: 16, at Oakland, 11/4/12
Sacks: 2.0, twice, last vs. Carolina, 1/1/17
Interceptions: 2, twice, last at Philadelphia, 11/22/15
INT-TD: 1, twice, last at San Diego, 12/4/16
Passes Defensed: 2, seven times, last at San Diego, 12/4/16
Safeties: 1, vs. Miami, 11/11/13
Forced Fumbles: 2, at Arizona, 10/15/17
Fumble Recoveries: 2, at Carolina, 1/3/16
FR-TD: 1, at Arizona, 10/15/17

DAVID'S GAME-BY-GAME STATISTICS

| 2018 | | | | | | | | | | | | | | | | | | ST | |
|----------|------|-----|-------|----|-----|-----|------|----|---------|-------|--------|----|----|----|-------|-----|---|-------|----|
| | | T. | ACKLI | ES | | | | | | INTER | CEPTIO | NS | | | FUMBL | ES | T | ACKLE | ES |
| DATE | OPP | T | S | Α | TFL | SK | YDS | QH | NO | YDS | LG | TD | PD | FF | FR | YDS | T | S | A_ |
| Sept. 9 | @N0 | 9 | 6 | 3 | 0 | 0.0 | 0.0 | 0 | 0 | 0 | 0 | 0 | 0 | 0 | 0 | 0 | 0 | 0 | 0 |
| Sept. 16 | PHI | 9 | 6 | 3 | 0 | 0.0 | 0.0 | 0 | 0 | 0 | 0 | 0 | 1 | 0 | 1 | 0 | 0 | 0 | 0 |
| Sept. 24 | PIT | 9 | 8 | 1 | 3 | 0.0 | 0.0 | 0 | 0 | 0 | 0 | 0 | 0 | 0 | 0 | 0 | 0 | 0 | 0 |
| Sept. 30 | @CHI | 7 | 7 | 0 | 1 | 0.0 | 0.0 | 1 | 0 | 0 | 0 | 0 | 0 | 0 | 0 | 0 | 0 | 0 | 0 |
| Oct. 14 | @ATL | 6 | 6 | 0 | 1 | 0.0 | 0.0 | 1 | 0 | 0 | 0 | 0 | 0 | 0 | 0 | 0 | 0 | 0 | 0 |
| Oct. 21 | CLE | 8 | 7 | 1 | 2 | 0.0 | 0.0 | 0 | 0 | 0 | 0 | 0 | 0 | 1 | 0 | 0 | 0 | 0 | 0 |
| Oct. 28 | @CIN | 8 | 5 | 3 | 2 | 0.0 | 0.0 | 0 | 0 | 0 | 0 | 0 | 0 | 0 | 0 | 0 | 0 | 0 | 0 |
| Nov. 4 | @CAR | 8 | 6 | 2 | 0 | 0.5 | 4.5 | 1 | 0 | 0 | 0 | 0 | 0 | 0 | 0 | 0 | 0 | 0 | 0 |
| Nov. 11 | WAS | 7 | 7 | 0 | 0 | 0.0 | 0.0 | 0 | 0 | 0 | 0 | 0 | 0 | 0 | 0 | 0 | 0 | 0 | 0 |
| Nov. 18 | @NYG | | | | | | | | Inactiv | е | | | | | | | | | |
| Nov. 25 | SF | | | | | | | | Inactiv | е | | | | | | | | | |
| Dec. 2 | CAR | 12 | 9 | 3 | 1 | 1.0 | 7.0 | 1 | 0 | 0 | 0 | 0 | 1 | 0 | 0 | 0 | 0 | 0 | 0 |
| Dec. 9 | NO | 10 | 9 | 1 | 0 | 0.0 | 0.0 | 0 | 0 | 0 | 0 | 0 | 0 | 0 | 0 | 0 | 0 | 0 | 0 |
| Dec. 16 | @BAL | 12 | 10 | 2 | 1 | 2.0 | 3.0 | 3 | 0 | 0 | 0 | 0 | 0 | 0 | 1 | 0 | 0 | 0 | 0 |
| Dec. 23 | @DAL | 5 | 3 | 2 | 2 | 0.0 | 0.0 | 0 | 0 | 0 | 0 | 0 | 0 | 0 | 0 | 0 | 0 | 0 | 0 |
| Dec. 30 | ATL | 10 | 7 | 3 | 0 | 0.0 | 0.0 | 0 | 0 | 0 | 0 | 0 | 0 | 0 | 0 | 0 | 0 | 0 | 0_ |
| TOTALS | | 120 | 96 | 24 | 13 | 3.5 | 14.5 | 7 | 0 | 0 | 0 | 0 | 2 | 1 | 2 | 0 | 0 | 0 | 0 |

| 2017 | | | | | | | | | | | | | | | | | | ST | |
|----------|------|-----|-------|----|-----|-----|-----|----|---------|-------|--------|-----|----|----|-------|-----|---|------|----|
| | | T. | ACKLI | ES | | | | | | INTER | CEPTIO | INS | | | FUMBL | .ES | T | ACKL | ES |
| DATE | OPP | T | S | Α | TFL | SK | YDS | QH | NO | YDS | LG | TD | PD | FF | FR | YDS | T | S | A_ |
| Sept. 17 | CHI | 9 | 8 | 1 | 1 | 0.0 | 0.0 | 0 | 0 | 0 | 0 | 0 | 0 | 0 | 1 | 0 | 0 | 0 | 0 |
| Sept. 24 | @MIN | 7 | 4 | 3 | 1 | 0.0 | 0.0 | 1 | 0 | 0 | 0 | 0 | 0 | 0 | 0 | 0 | 0 | 0 | 0 |
| Oct. 1 | NYG | | | | | | | | Inactiv | е | | | | | | | | | |
| Oct. 5 | NE | | | | | | | | Inactiv | е | | | | | | | | | |
| Oct. 15 | @ARI | 3 | 3 | 0 | 1 | 0.0 | 0.0 | 0 | 0 | 0 | 0 | 0 | 0 | 2 | 1 | 21 | 0 | 0 | 0 |
| Oct. 22 | @BUF | 14 | 12 | 2 | 0 | 0.0 | 0.0 | 0 | 0 | 0 | 0 | 0 | 0 | 1 | 1 | 0 | 0 | 0 | 0 |
| Oct. 29 | CAR | 3 | 3 | 0 | 0 | 0.0 | 0.0 | 0 | 0 | 0 | 0 | 0 | 0 | 0 | 0 | 0 | 0 | 0 | 0 |
| Nov. 5 | @N0 | 7 | 6 | 1 | 1 | 0.0 | 0.0 | 0 | 0 | 0 | 0 | 0 | 1 | 1 | 0 | 0 | 0 | 0 | 0 |
| Nov. 12 | NYJ | 8 | 7 | 1 | 2 | 0.0 | 0.0 | 0 | 0 | 0 | 0 | 0 | 0 | 0 | 1 | 0 | 0 | 0 | 0 |
| Nov. 19 | @MIA | 7 | 4 | 3 | 0 | 0.0 | 0.0 | 1 | 0 | 0 | 0 | 0 | 0 | 0 | 0 | 0 | 0 | 0 | 0 |
| Nov. 26 | @ATL | 6 | 4 | 2 | 1 | 0.0 | 0.0 | 1 | 0 | 0 | 0 | 0 | 0 | 0 | 0 | 0 | 0 | 0 | 0 |
| Dec. 3 | @GB | 7 | 5 | 2 | 0 | 0.0 | 0.0 | 0 | 0 | 0 | 0 | 0 | 0 | 0 | 0 | 0 | 0 | 0 | 0 |
| Dec. 10 | DET | 13 | 12 | 1 | 0 | 0.0 | 0.0 | 0 | 0 | 0 | 0 | 0 | 0 | 1 | 1 | 0 | 0 | 0 | 0 |
| Dec. 18 | ATL | | | | | | | | Inactiv | е | | | | | | | | | |
| Dec. 24 | @CAR | 11 | 3 | 8 | 0 | 0.0 | 0.0 | 0 | 0 | 0 | 0 | 0 | 0 | 0 | 0 | 0 | 0 | 0 | 0 |
| Dec. 31 | NO | 6 | 5 | 1 | 1 | 0.0 | 0.0 | 0 | 0 | 0 | 0 | 0 | 0 | 0 | 0 | 0 | 0 | 0 | 0 |
| TOTALS | | 101 | 76 | 25 | 8 | 0.0 | 0.0 | 3 | 0 | 0 | 0 | 0 | 1 | 5 | 5 | 21 | 0 | 0 | 0 |
| | | | | | | | | | | | | | | | | | | | |

| 2016 | | | | | | | | | | | | | | | | | | ST | ` |
|----------|------|----|------|----|-----|-----|------|----|----|-------|--------|----|----|----|-------|-----|----|-------|----------|
| | | T | ACKL | ES | | | | | | INTER | CEPTIO | NS | | | FUMBL | ES | T. | ACKLE | ES |
| DATE | OPP | T | S | Α | TFL | SK | YDS | QH | NO | YDS | LG | TD | PD | FF | FR | YDS | T | S | <u>A</u> |
| Sept. 11 | @ATL | 8 | 6 | 2 | 3 | 0.0 | 0.0 | 0 | 0 | 0 | 0 | 0 | 0 | 0 | 0 | 0 | 0 | 0 | 0 |
| Sept. 18 | @ARI | 0 | 0 | 0 | 0 | 0.0 | 0.0 | 2 | 0 | 0 | 0 | 0 | 0 | 0 | 0 | 0 | 0 | 0 | 0 |
| Sept. 25 | LA | 8 | 7 | 1 | 2 | 1.0 | 7.0 | 1 | 0 | 0 | 0 | 0 | 1 | 1 | 0 | 0 | 0 | 0 | 0 |
| Oct. 2 | DEN | 5 | 4 | 1 | 0 | 0.0 | 0.0 | 0 | 0 | 0 | 0 | 0 | 0 | 0 | 0 | 0 | 0 | 0 | 0 |
| Oct. 10 | @CAR | 5 | 1 | 4 | 0 | 0.0 | 0.0 | 0 | 0 | 0 | 0 | 0 | 0 | 0 | 0 | 0 | 0 | 0 | 0 |
| Oct. 23 | @SF | 8 | 7 | 1 | 1 | 0.0 | 0.0 | 0 | 0 | 0 | 0 | 0 | 1 | 1 | 0 | 0 | 0 | 0 | 0 |
| Oct. 30 | OAK | 6 | 6 | 0 | 1 | 0.0 | 0.0 | 0 | 0 | 0 | 0 | 0 | 0 | 0 | 0 | 0 | 0 | 0 | 0 |
| Nov. 3 | ATL | 4 | 4 | 0 | 3 | 0.0 | 0.0 | 0 | 0 | 0 | 0 | 0 | 0 | 0 | 0 | 0 | 0 | 0 | 0 |
| Nov. 13 | CHI | 2 | 1 | 1 | 1 | 0.0 | 0.0 | 0 | 0 | 0 | 0 | 0 | 0 | 0 | 0 | 0 | 0 | 0 | 0 |
| Nov. 20 | @KC | 4 | 3 | 1 | 0 | 0.0 | 0.0 | 0 | 0 | 0 | 0 | 0 | 0 | 1 | 0 | 0 | 0 | 0 | 0 |
| Nov. 27 | SEA | 7 | 5 | 2 | 0 | 0.0 | 0.0 | 0 | 0 | 0 | 0 | 0 | 0 | 1 | 1 | 53 | 0 | 0 | 0 |
| Dec. 4 | @SD | 3 | 2 | 1 | 0 | 0.0 | 0.0 | 0 | 1 | 15 | 15t | 1 | 2 | 0 | 0 | 0 | 0 | 0 | 0 |
| Dec. 11 | NO | 5 | 5 | 0 | 1 | 0.0 | 0.0 | 0 | 0 | 0 | 0 | 0 | 0 | 0 | 0 | 0 | 0 | 0 | 0 |
| Dec. 18 | @DAL | 9 | 5 | 4 | 1 | 1.0 | 6.0 | 1 | 0 | 0 | 0 | 0 | 0 | 0 | 1 | 0 | 0 | 0 | 0 |
| Dec. 24 | @N0 | 7 | 6 | 1 | 1 | 1.0 | 4.0 | 1 | 0 | 0 | 0 | 0 | 0 | 0 | 0 | 0 | 0 | 0 | 0 |
| Jan. 1 | CAR | 6 | 5 | 1 | 3 | 2.0 | 22.0 | 2 | 0 | 0 | 0 | 0 | 0 | 0 | 0 | 0 | 0 | 0 | 0 |
| TOTALS | | 87 | 67 | 20 | 17 | 5.0 | 39.0 | 7 | 1 | 15 | 15t | 1 | 4 | 4 | 2 | 53 | 0 | 0 | 0 |
| | | | | | | | | | | | | | | | | | | | |

| PP 1 EN 5 ENO 8 EHOU 1 AR 6 C 1 | 5 | 3 4 3 | 2 4 | TFL 0 0 | SK | YDS | QH | NO | INTERO YDS | EPTIO LG | NS TD | DD. | FF F | UMBL FR | | T/ T | ACKLE | |
|--|---|---|---|--|--|---|--|---------------------------|-------------------------------|---------------------------------|-------------------------------------|---------------------------------------|--|---|---|---|---|---|
| EN 5 PNO 8 PHOU 1 AR 6 | 5 | 3 4 | 2 4 | 0 | | | QH | NO | YDS | 16 | TD | DD. | CC | FD | VDC | т | | |
| NO 8 HOU 1 AR 6 | 5 | 4 | 4 | - | 0.0 | 0.0 | | | | Lu | עו | PD | rr | rk_ | YDS | | S | _A_ |
| HOU 1 | 5 | | | Λ | | 0.0 | 0 | 0 | 0 | 0 | 0 | 0 | 1 | 0 | 0 | 0 | 0 | 0 |
| AR 6 | | 3 | 10 | U | 0.0 | 0.0 | 0 | 0 | 0 | 0 | 0 | 2 | 0 | 0 | 0 | 0 | 0 | 0 |
| | | | 12 | 1 | 0.0 | 0.0 | 0 | 0 | 0 | 0 | 0 | 0 | 0 | 0 | 0 | 0 | 0 | 0 |
| <u>ر</u> 1 | | 3 | 3 | 0 | 0.0 | 0.0 | 0 | 0 | 0 | 0 | 0 | 1 | 0 | 0 | 0 | 0 | 0 | 0 |
| |) | 8 | 2 | 1 | 1.0 | 4.0 | 1 | 0 | 0 | 0 | 0 | 1 | 0 | 0 | 0 | 0 | 0 | 0 |
| WAS 9 | | 6 | 3 | 0 | 0.0 | 0.0 | 0 | 0 | 0 | 0 | 0 | 0 | 0 | 0 | 0 | 0 | 0 | 0 |
| ATL 5 | | 3 | 2 | 1 | 0.0 | 0.0 | 0 | 0 | 0 | 0 | 0 | 1 | 0 | 0 | 0 | 0 | 0 | 0 |
| /G 1 | 1 | 6 | 5 | 0 | 0.0 | 0.0 | 0 | 0 | 0 | 0 | 0 | 0 | 0 | 0 | 0 | 0 | 0 | 0 |
| AL 1 | 2 | 5 | 7 | 1 | 1.0 | 3.0 | 1 | 0 | 0 | 0 | 0 | 1 | 0 | 0 | 0 | 0 | 0 | 0 |
| PHI 6 | | 6 | 0 | 0 | 0.0 | 0.0 | 0 | 2 | 24 | 20 | 1 | 2 | 0 | 0 | 0 | 0 | 0 | 0 |
| IND 7 | | 4 | 3 | 0 | 0.0 | 0.0 | 1 | 0 | 0 | 0 | 0 | 1 | 0 | 0 | 0 | 0 | 0 | 0 |
| L 1 | 1 | 6 | 5 | 2 | 0.0 | 0.0 | 0 | 1 | -5 | -5 | 0 | 1 | 0 | 0 | 0 | 0 | 0 | 0 |
|) 1 | 3 : | 10 | 3 | 1 | 0.0 | 0.0 | 0 | 0 | 0 | 0 | 0 | 2 | 0 | 0 | 0 | 0 | 0 | 0 |
| STL 8 | | 6 | 2 | 1 | 0.0 | 0.0 | 1 | 0 | 0 | 0 | 0 | 0 | 0 | 0 | 0 | 0 | 0 | 0 |
| H 9 | | 8 | 1 | 1 | 0.0 | 0.0 | 0 | 0 | 0 | 0 | 0 | 1 | 0 | 0 | 0 | 0 | 0 | 0 |
| CAR 1 | 2 | 4 | 8 | 1 | 1.0 | 10.0 | 1 | 0 | 0 | 0 | 0 | 0 | 1 | 2 | 0 | 0 | 0 | 0_ |
| 14 | 7 8 | 85 | 62 | 10 | 3.0 | 17.0 | 5 | 3 | 19 | 20 | 1 | 13 | 2 | 2 | 0 | 0 | 0 | 0 |
| WAY CALPIN LOSIN | VAS 9 TTL 5 TTL 5 TTL 5 TTL 6 TTL 6 TTL 6 TTL 8 TTL 8 TTL 8 TTL 8 TTL 8 | VAS 9 TIL 5 G 11 - 12 HI 6 ND 7 - 11 - 13 TIL 8 - 9 | VAS 9 6 TIL 5 3 G 11 6 - 12 5 - HI 6 6 ND 7 4 - 11 6 - 13 10 TIL 8 6 - 9 8 EAR 12 4 | VAS 9 6 3 TL 5 3 2 TL 6 5 7 HI 6 6 6 0 ND 7 4 3 11 6 5 13 10 3 TL 8 6 2 9 8 1 VAR 12 4 8 | VAS 9 6 3 0 TL 5 3 2 1 G 11 6 5 0 L 12 5 7 1 HI 6 6 6 0 0 ND 7 4 3 0 HI 6 5 2 HI 6 5 2 HI 6 6 6 1 HI 6 6 2 1 HI 6 7 2 HI 7 2 HI 6 | VAS 9 6 3 0 0.0 TL 5 3 2 1 0.0 S 11 6 5 0 0.0 L 12 5 7 1 1.0 HI 6 6 6 0 0 0.0 ND 7 4 3 0 0.0 11 6 5 2 0.0 13 10 3 1 0.0 TL 8 6 2 1 0.0 9 8 1 1 0.0 VAR 12 4 8 1 1.0 | WAS 9 6 3 0 0.0 0.0 0.0 TL 5 3 2 1 0.0 0.0 0.0 S. 11 6 5 0 0.0 0.0 0.0 0.0 0.0 0.0 0.0 0.0 0.0 | VAS 9 6 3 0 0.0 0.0 0 0 1 | VAS 9 6 3 0 0.0 0.0 0.0 0 0 1 | VAS 9 6 3 0 0.0 0.0 0 0 0 0 0 1 | VAS 9 6 3 0 0.0 0.0 0.0 0 0 0 0 0 1 | VAS 9 6 3 0 0.0 0.0 0.0 0 0 0 0 0 0 1 | VAS 9 6 3 0 0.0 0.0 0.0 0 0 0 0 0 0 0 1 TL 5 3 2 1 0.0 0.0 0 0 0 0 0 0 0 1 S 11 6 5 0 0.0 0.0 0 0 0 0 0 0 0 1 S 11 6 5 0 0.0 0.0 0 0 0 0 0 0 0 1 S 11 6 6 5 0 0 0.0 0.0 0 0 0 0 0 0 0 1 HI 6 6 6 0 0 0 0.0 0.0 0 0 2 24 20 1 2 ND 7 4 3 0 0.0 0.0 1 0 0 0 0 0 1 11 6 5 2 0.0 0.0 0 1 1 -5 -5 0 1 13 10 3 1 0.0 0.0 0 0 0 0 0 0 0 2 TL 8 6 2 1 0.0 0.0 1 0 0 0 0 0 2 4AR 12 4 8 1 1.0 0.0 0.0 0 0 0 0 0 0 0 0 0 0 0 0 0 | VAS 9 6 3 0 0.0 0.0 0.0 0 0 0 0 0 0 0 0 0 0 0 0 | VAS 9 6 3 0 0.0 0.0 0 0 0 0 0 0 0 0 0 0 0 0 0 0 | VAS 9 6 3 0 0.0 0.0 0.0 0 0 0 0 0 0 0 0 0 0 0 0 | VAS 9 6 3 0 0.0 0.0 0.0 0 0 0 0 0 0 0 0 0 0 0 0 | VAS 9 6 3 0 0.0 0.0 0.0 0 0 0 0 0 0 0 0 0 0 0 0 |

| 2014 | | | | | | | | | | | | | | | | | | ST | |
|----------|------|-----|------|----|-----|-----|-----|----|---------|-------|--------|-----|----|----|-------|-----|---|------|----|
| | | T | ACKL | ES | | | | | | INTER | CEPTIO | INS | | | FUMBL | .ES | T | ACKL | ES |
| DATE | OPP | T | S | Α | TFL | SK | YDS | QH | NO | YDS | LG | TD | PD | FF | FR | YDS | T | S | A_ |
| Sept. 7 | CAR | 10 | 9 | 1 | 2 | 0.0 | 0.0 | 1 | 0 | 0 | 0 | 0 | 0 | 0 | 0 | 0 | 0 | 0 | 0 |
| Sept. 14 | STL | 7 | 5 | 2 | 2 | 0.0 | 0.0 | 0 | 0 | 0 | 0 | 0 | 0 | 0 | 0 | 0 | 0 | 0 | 0 |
| Sept. 18 | @ATL | 9 | 7 | 2 | 1 | 0.0 | 0.0 | 0 | 0 | 0 | 0 | 0 | 1 | 1 | 1 | 0 | 0 | 0 | 0 |
| Sept. 28 | @PIT | 12 | 10 | 2 | 3 | 0.0 | 0.0 | 0 | 0 | 0 | 0 | 0 | 0 | 1 | 0 | 0 | 0 | 0 | 0 |
| Oct. 5 | @N0 | 14 | 10 | 4 | 2 | 0.0 | 0.0 | 0 | 0 | 0 | 0 | 0 | 1 | 0 | 0 | 0 | 0 | 0 | 0 |
| Oct. 12 | BAL | 14 | 10 | 4 | 1 | 0.0 | 0.0 | 0 | 0 | 0 | 0 | 0 | 0 | 0 | 0 | 0 | 0 | 0 | 0 |
| Oct. 26 | MIN | 14 | 9 | 5 | 3 | 0.0 | 0.0 | 0 | 0 | 0 | 0 | 0 | 0 | 0 | 0 | 0 | 0 | 0 | 0 |
| Nov. 2 | @CLE | 9 | 3 | 6 | 0 | 0.0 | 0.0 | 0 | 0 | 0 | 0 | 0 | 0 | 0 | 0 | 0 | 0 | 0 | 0 |
| Nov. 9 | ATL | 14 | 10 | 4 | 0 | 0.0 | 0.0 | 0 | 0 | 0 | 0 | 0 | 0 | 0 | 0 | 0 | 0 | 0 | 0 |
| Nov. 16 | @WAS | 13 | 8 | 5 | 0 | 0.0 | 0.0 | 1 | 0 | 0 | 0 | 0 | 0 | 0 | 0 | 0 | 0 | 0 | 0 |
| Nov. 23 | @CHI | | | | | | | | Inactiv | е | | | | | | | | | |
| Nov. 30 | CIN | | | | | | | | Inactiv | е | | | | | | | | | |
| Dec. 7 | @DET | 5 | 4 | 1 | 0 | 0.0 | 0.0 | 0 | 0 | 0 | 0 | 0 | 1 | 0 | 0 | 0 | 0 | 0 | 0 |
| Dec. 14 | @CAR | 12 | 6 | 6 | 2 | 1.0 | 4.0 | 1 | 0 | 0 | 0 | 0 | 1 | 1 | 0 | 0 | 0 | 0 | 0 |
| Dec. 21 | GB | 8 | 7 | 1 | 1 | 0.0 | 0.0 | 0 | 0 | 0 | 0 | 0 | 0 | 0 | 0 | 0 | 0 | 0 | 0 |
| Dec. 28 | NO | 5 | 3 | 2 | 0 | 0.0 | 0.0 | 0 | 0 | 0 | 0 | 0 | 0 | 1 | 0 | 0 | 0 | 0 | 0_ |
| TOTALS | | 146 | 101 | 45 | 17 | 1.0 | 4.0 | 3 | 0 | 0 | 0 | 0 | 4 | 4 | 1 | 0 | 0 | 0 | 0 |
| | | | | | | | | | | | | | | | | | | | |

| 2013 | | | | | | | | | | | | | | | | | | ST | Ì |
|----------|------|-----|-------|----|-----|-----|------|----|----|-------|--------|----|----|----|-------|-----|---|-------|----|
| | | T | ACKLI | ES | | | | | | INTER | CEPTIO | NS | | | FUMBL | .ES | T | ACKLE | S |
| DATE | OPP | T | S | Α | TFL | SK | YDS | QH | NO | YDS | LG | TD | PD | FF | FR | YDS | T | S | Α |
| Sept. 8 | @NYJ | 9 | 4 | 5 | 2 | 2.0 | 7.0 | 1 | 1 | 7 | 7 | 0 | 2 | 0 | 0 | 0 | 0 | 0 | 0 |
| Sept. 15 | NO | 6 | 4 | 2 | 1 | 1.5 | 10.0 | 3 | 0 | 0 | 0 | 0 | 1 | 0 | 0 | 0 | 0 | 0 | 0 |
| Sept. 22 | @NE | 9 | 8 | 1 | 2 | 0.5 | 4.5 | 1 | 0 | 0 | 0 | 0 | 0 | 0 | 0 | 0 | 0 | 0 | 0 |
| Sept. 29 | ARI | 5 | 3 | 2 | 0 | 0.0 | 0.0 | 0 | 0 | 0 | 0 | 0 | 1 | 0 | 0 | 0 | 1 | 1 | 0 |
| Oct. 13 | PHI | 9 | 9 | 0 | 1 | 1.0 | 9.0 | 2 | 0 | 0 | 0 | 0 | 0 | 0 | 0 | 0 | 0 | 0 | 0 |
| Oct. 20 | @ATL | 10 | 10 | 0 | 3 | 0.0 | 0.0 | 0 | 0 | 0 | 0 | 0 | 1 | 0 | 0 | 0 | 0 | 0 | 0 |
| Oct. 24 | CAR | 12 | 9 | 3 | 2 | 1.0 | 12.0 | 1 | 0 | 0 | 0 | 0 | 0 | 0 | 0 | 0 | 0 | 0 | 0 |
| Nov. 3 | @SEA | 11 | 5 | 6 | 0 | 0.0 | 0.0 | 0 | 0 | 0 | 0 | 0 | 0 | 0 | 0 | 0 | 0 | 0 | 0 |
| Nov. 11 | MIA | 7 | 4 | 3 | 2 | 0.0 | 0.0 | 1 | 0 | 0 | 0 | 0 | 0 | 0 | 0 | 0 | 0 | 0 | 0 |
| Nov. 17 | ATL | 9 | 5 | 4 | 1 | 0.0 | 0.0 | 0 | 0 | 0 | 0 | 0 | 0 | 0 | 0 | 0 | 0 | 0 | 0 |
| Nov. 24 | @DET | 12 | 9 | 3 | 0 | 0.0 | 0.0 | 0 | 1 | 7 | 7 | 0 | 1 | 1 | 0 | 0 | 0 | 0 | 0 |
| Dec. 1 | @CAR | 8 | 4 | 4 | 1 | 0.0 | 0.0 | 0 | 1 | 16 | 16 | 0 | 1 | 0 | 0 | 0 | 0 | 0 | 0 |
| Dec. 8 | BUF | 9 | 8 | 1 | 2 | 1.0 | 10.0 | 2 | 2 | 57 | 32 | 0 | 2 | 0 | 0 | 0 | 0 | 0 | 0 |
| Dec. 15 | SF | 10 | 9 | 1 | 0 | 0.0 | 0.0 | 0 | 0 | 0 | 0 | 0 | 0 | 1 | 0 | 0 | 0 | 0 | 0 |
| Dec. 22 | @STL | 11 | 10 | 1 | 2 | 0.0 | 0.0 | 1 | 0 | 0 | 0 | 0 | 0 | 0 | 1 | 0 | 0 | 0 | 0 |
| Dec. 29 | @N0 | 7 | 5 | 2 | 1 | 0.0 | 0.0 | 0 | 0 | 0 | 0 | 0 | 0 | 0 | 0 | 0 | 0 | 0 | 0_ |
| TOTALS | | 144 | 106 | 38 | 20 | 7.0 | 52.5 | 12 | 5 | 87 | 32 | 0 | 9 | 2 | 1 | 0 | 1 | 1 | 0 |
| | | | | | | | | | | | | | | | | | | | |

| 2012 | | | | | | | | | | | | | | | | | | ST | |
|----------|------|-----|------|----|-----|-----|------|----|----|--------|--------|----|----|----|-------|-----|----|-------|----------|
| | | T | ACKL | ES | | | | | | INTERO | CEPTIO | NS | | | FUMBL | | T. | ACKLE | S |
| DATE | OPP | T_ | S | Α | TFL | SK | YDS | QH | NO | YDS | LG | TD | PD | FF | FR | YDS | T | S | <u>A</u> |
| Sept. 9 | CAR | 6 | 4 | 2 | 0 | 0.0 | 0.0 | 0 | 0 | 0 | 0 | 0 | 0 | 0 | 0 | 0 | 0 | 0 | 0 |
| Sept. 16 | @NYG | 8 | 7 | 1 | 2 | 0.0 | 0.0 | 0 | 0 | 0 | 0 | 0 | 0 | 0 | 0 | 0 | 0 | 0 | 0 |
| Sept. 23 | @DAL | 5 | 5 | 0 | 1 | 0.0 | 0.0 | 0 | 0 | 0 | 0 | 0 | 0 | 0 | 0 | 0 | 0 | 0 | 0 |
| Sept. 30 | WAS | 14 | 12 | 2 | 3 | 0.0 | 0.0 | 0 | 0 | 0 | 0 | 0 | 0 | 0 | 0 | 0 | 0 | 0 | 0 |
| Oct. 14 | KC | 8 | 5 | 3 | 1 | 0.0 | 0.0 | 0 | 0 | 0 | 0 | 0 | 0 | 0 | 0 | 0 | 0 | 0 | 0 |
| Oct. 21 | NO | 8 | 6 | 1 | 2 | 0.0 | 0.0 | 0 | 0 | 0 | 0 | 0 | 1 | 0 | 0 | 0 | 0 | 0 | 0 |
| Oct. 25 | @MIN | 2 | 1 | 1 | 0 | 0.0 | 0.0 | 0 | 0 | 0 | 0 | 0 | 0 | 0 | 0 | 0 | 0 | 0 | 0 |
| Nov. 4 | @0AK | 16 | 14 | 2 | 2 | 0.0 | 0.0 | 0 | 0 | 0 | 0 | 0 | 0 | 0 | 0 | 0 | 0 | 0 | 0 |
| Nov. 11 | SD | 14 | 13 | 1 | 1 | 0.0 | 0.0 | 0 | 0 | 0 | 0 | 0 | 0 | 0 | 0 | 0 | 0 | 0 | 0 |
| Nov. 18 | @CAR | 9 | 6 | 3 | 1 | 0.0 | 0.0 | 0 | 0 | 0 | 0 | 0 | 0 | 0 | 0 | 0 | 0 | 0 | 0 |
| Nov. 25 | ATL | 8 | 7 | 1 | 1 | 0.0 | 0.0 | 0 | 0 | 0 | 0 | 0 | 0 | 0 | 0 | 0 | 0 | 0 | 0 |
| Dec. 2 | @DEN | 10 | 7 | 3 | 3 | 0.0 | 0.0 | 0 | 1 | 27 | 27 | 0 | 2 | 0 | 0 | 0 | 0 | 0 | 0 |
| Dec. 9 | PHI | 9 | 7 | 2 | 0 | 1.0 | 0.0 | 2 | 0 | 0 | 0 | 0 | 0 | 0 | 0 | 0 | 0 | 0 | 0 |
| Dec. 16 | @N0 | 7 | 4 | 3 | 1 | 0.0 | 0.0 | 0 | 0 | 0 | 0 | 0 | 0 | 0 | 0 | 0 | 0 | 0 | 0 |
| Dec. 23 | STL | 9 | 9 | 0 | 1 | 0.0 | 0.0 | 0 | 0 | 0 | 0 | 0 | 1 | 0 | 0 | 0 | 0 | 0 | 0 |
| Dec. 30 | @ATL | 6 | 5 | 1 | 1 | 1.0 | 14.0 | 2 | 0 | 0 | 0 | 0 | 1 | 0 | 0 | 0 | 0 | 0 | 0_ |
| TOTALS | | 139 | 112 | 27 | 20 | 2.0 | 14.0 | 4 | 1 | 27 | 27 | 0 | 5 | 0 | 0 | 0 | 0 | 0 | 0 |



× Selected in the second round (63rd overall) of the 2018 NFL Draft by the Buccaneers.

2018 HIGHLIGHTS:

- x Started 12-of-13 games he played, recording 40 tackles, including one for loss, four passes defensed, one forced fumble and one fumble recovery.
- x Started in NFL debut, at New Orleans (9/9), and recorded nine tackles.
- x Started in win vs. Philadelphia (9/16), recording six tackles, one pass defensed and his first career fumble recovery.
- x Credited with three tackles in start vs. Pittsburgh (9/24).
- x Started at Chicago (9/3).
- x Inactive with a groin injury at Atlanta (10/14).
- x Posted two tackles and a pass defensed in win vs. Cleveland (10/21).
- x Logged two tackles and a pass defensed at Cincinnati (10/28).
- x Recorded five tackles at Carolina (11/4).
- x Notched five tackles, including one for loss, vs. Washington (11/11).
- x Tallied three tackles at New York Giants (11/18).
- x Started in win vs. San Francisco (11/25) and recorded one tackle.
- x Inactive vs. Carolina (12/2) and vs. New Orleans (12/9) with knee injury.
- x Notched two tackles in a reserve role at Baltimore (12/16).
- x Recorded two tackles and a forced fumble at Dallas (12/23).

× Posted two tackles and a pass defensed vs. Atlanta (12/30).

COLLEGE:

- x Started 32-of-38 career games, totaling 138 tackles (4.5 for loss), 33 passes defensed, four interceptions, three forced fumbles and four fumble recoveries.
- x Declared for the NFL Draft following his junior season (2017), when he earned first-team All-American honors from Sports Illustrated, as well as first-team all-Southeastern Conference from the league's coaches, while also earning second-team All-American distinction from the Associated Press, American Football Coaches Association and Walter Camp and secondteam All-SEC honors from AP and Phil Steele.
- x Started all 13 games as a junior, recording 36 tackles, 12 passes defensed, one interception, one forced fumble and one fumble recovery.
- x As a sophomore (2016), started 10-of-12 games, tallying 46 tackles (two tackles for loss), 10 passes defensed and a forced fumble, earning third-team All-SEC selection from Athlon.
- x Named 24/7 Sports Freshman All-American and SEC All-Freshman team as a true freshman (2015) after playing in 13 games with nine starts, registering 56 tackles (two for loss), 11 passes defensed, three interceptions and one forced fumble.
- x Studied in the College of Business.

PERSONAL:

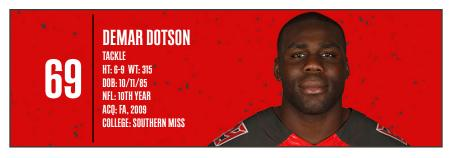
- x Attended Miami Norland High School (Miami, Florida).
- x Played in the Semper Fidelis All-American Bowl and was named Class 6A all-state and first-team All-Dade County.
- x Son of Sonia Mannings. and Carlton Davis II.

DAVIS' CAREER STATISTICS

| | | | | | TACKLES | ; | | | IN [.] | TERCEP | TIONS | | | F | UMBL | ES | ī | ST ACKL | ES |
|--------|-----------|----|----|-----|---------|------|-----|-----|-----------------|--------|-------|----|----|----|------|-----|---|------------|----|
| YEAR | TEAM | GP | GS | TOT | SOLO | ASST | SK | YDS | NO | YDS | LG | TD | PD | FF | FR | YDS | T | S | Α |
| 2018 | Tampa Bay | 13 | 12 | 40 | 36 | 4 | 0.0 | 0.0 | 0 | 0 | 0 | 0 | 4 | 1 | 1 | 0 | 0 | 0 | 0 |
| NFL To | als | 13 | 12 | 40 | 36 | 4 | 0.0 | 0.0 | 0 | 0 | 0 | 0 | 4 | 1 | 1 | 0 | 0 | 0 | 0 |

DAVIS' GAME-BY-GAME STATISTICS

| 2018 | | Т | ACKLE | S | | | | | | INTERO | EPTIO | NS | | | FUMBL | ES | Т | ST ACKLE | ES |
|----------|------|----|-------|---|-----|-----|-----|----|----------|--------|-------|----|----|----|-------|-----|---|-------------|----|
| DATE | OPP | T | S | A | TFL | SK | YDS | QH | NO | YDS | LG | TD | PD | FF | FR | YDS | T | S | A |
| Sept. 9 | @N0 | 4 | 3 | 1 | 0 | 0.0 | 0.0 | 0 | 0 | 0 | 0 | 0 | 0 | 0 | 0 | 0 | 0 | 0 | 0 |
| Sept. 16 | PHI | 6 | 6 | 0 | 0 | 0.0 | 0.0 | 0 | 0 | 0 | 0 | 0 | 1 | 0 | 1 | 0 | 0 | 0 | 0 |
| Sept. 24 | PIT | 3 | 3 | 0 | 0 | 0.0 | 0.0 | 0 | 0 | 0 | 0 | 0 | 0 | 0 | 0 | 0 | 0 | 0 | 0 |
| Sept. 30 | @CHI | 3 | 3 | 0 | 0 | 0.0 | 0.0 | 0 | 0 | 0 | 0 | 0 | 0 | 0 | 0 | 0 | 0 | 0 | 0 |
| Oct. 14 | @ATL | | | | | | | | Inactiv | 9 | | | | | | | | | |
| Oct. 21 | CLE | 2 | 2 | 0 | 0 | 0.0 | 0.0 | 0 | 0 | 0 | 0 | 0 | 1 | 0 | 0 | 0 | 0 | 0 | 0 |
| Oct. 28 | @CIN | 2 | 2 | 0 | 0 | 0.0 | 0.0 | 0 | 0 | 0 | 0 | 0 | 1 | 0 | 0 | 0 | 0 | 0 | 0 |
| Nov. 4 | @CAR | 5 | 4 | 1 | 0 | 0.0 | 0.0 | 0 | 0 | 0 | 0 | 0 | 0 | 0 | 0 | 0 | 0 | 0 | 0 |
| Nov. 11 | WAS | 5 | 3 | 2 | 1 | 0.0 | 0.0 | 0 | 0 | 0 | 0 | 0 | 0 | 0 | 0 | 0 | 0 | 0 | 0 |
| Nov. 18 | @NYG | 3 | 3 | 0 | 0 | 0.0 | 0.0 | 0 | 0 | 0 | 0 | 0 | 0 | 0 | 0 | 0 | 0 | 0 | 0 |
| Nov. 25 | SF | 1 | 1 | 0 | 0 | 0.0 | 0.0 | 0 | 0 | 0 | 0 | 0 | 0 | 0 | 0 | 0 | 0 | 0 | 0 |
| Dec. 2 | CAR | | | | | | | | Inactive | 9 | | | | | | | | | |
| Dec. 9 | NO | | | | | | | | Inactiv | 9 | | | | | | | | | |
| Dec. 16 | @BAL | 2 | 2 | 0 | 0 | 0.0 | 0.0 | 0 | 0 | 0 | 0 | 0 | 0 | 0 | 0 | 0 | 0 | 0 | 0 |
| Dec. 23 | @DAL | 2 | 2 | 0 | 0 | 0.0 | 0.0 | 0 | 0 | 0 | 0 | 0 | 0 | 1 | 0 | 0 | 0 | 0 | 0 |
| Dec. 30 | ATL | 2 | 2 | 0 | 0 | 0.0 | 0.0 | 0 | 0 | 0 | 0 | 0 | 1 | 0 | 0 | 0 | 0 | 0 | 0 |
| TOTALS | | 40 | 36 | 4 | 1 | 0.0 | 0.0 | 0 | 0 | 0 | 0 | 0 | 4 | 1 | 1 | 0 | 0 | 0 | 0 |



x Signed by Tampa Bay on May 4, 2009, as a college free agent.

CAREER HIGHLIGHTS:

- x Has played in 115 career games, with 91 starts, all with the Buccaneers.
- x In 2018, was part of an offensive line that helped block for an offense that led the NFL in passing yards per game (320.3), while ranking third in total yards per game (415.5) and fourth in yards per play (6.30). Tampa Bay's offense set team records in net vards (6,648), passing yards (5,125), points scored (396) and first downs (388). The team's 5,125 passing yards are the fourth-most in a season in NFL history.
- x In 2015, helped block for an offense that finished the season ranked fifth in the league in total offense (375.9 ypg) and fifth in rushing (134.9 ypg), while tying for the league lead in rushing average (4.8).
- x Also in 2015, was part of a unit that helped the offense to a franchise-record 6,014 net yards on the year, while also recording 2,162 rushing yards for the second-most in a single season in team history.
- x Part of an offensive line that allowed only 27 sacks in 2015, the third-fewest by a Buccaneers team since 1983 when sacks became an official statistic.
- X Helped block for Doug Martin's 251-vard rushing game against Oakland (11/4/12), the highest-total in team history and tied for the 10th-most in NFL history.
- x Recorded first career start vs. New Orleans (11/6/11).
- x Made NFL debut against Green Bay (11/8/09), playing on special teams.

2018 HIGHLIGHTS:

- x Started 15 games at right tackle.
- x Part of an offensive line that helped block for an offense that led the NFL in passing yards per game (320.3), while ranking third in total yards per game (415.5) and fourth in yards per play (6.30). Tampa Bay's offense set team records in net yards (6,648), passing yards (5,125), points scored (396) and first downs (388). The team's 5,125 passing yards are the fourth-most in a season in NFL history.

- X Started at right tackle against New Orleans and was part of an offense that totaled 529 yards, the secondmost in a game in team history, and 48 points, tied for the most in a game in team history.
- x Against Philadelphia (9/16), started at right tackle, helping the team total 436 yards of offense.
- x Started at right tackle on Monday Night Football against Pittsburgh (9/24) and was part of an offense that totaled 455 yards from scrimmage.
- x At Chicago (9/30), started at right tackle.
- x Started at right tackle against Atlanta (10/14), helping the team total 512 yards of offense, including 123 rushing yards (6.2 avg.) and a teamrecord-tying 30 first downs.
- x Helped the Buccaneers record a team-record 34 first downs (31 in regulation) and total 456 yards of offense, including 114 rushing yards, in an overtime win against Cleveland (10/21).
- x Started at right tackle at Cincinnati (10/28), helping the team record a franchise record 576 yards of offense, including 126 rushing yards.
- x Part of an offensive line that helped the team record 501 yards of offense in Week 10 against Washington (11/11).
- x Started at right tackle at N.Y. Giants (11/18), helping the team total 510 yards of offense - tied for the eighth-most in team history - along with a seasonhigh 151 rushing yards. The team also had 31 first downs, the second-most in a game in team history and tied for the most in regulation.
- x Against San Francisco (11/25), started at right tackle, before exiting the game with an injury.
- x Inactive with knee and hamstring injuries against Carolina (12/2).
- x Returned to action against New Orleans (12/9), starting at right tackle.
- x Started at right tackle Baltimore (12/16).
- X Helped the team total 383 yards at Dallas (12/23).
- x Against Atlanta (12/30), helped the team total 433 yards.

COLLEGE:

- x Played first season of football in 2008 after spending the previous two seasons (2006-07) as a member of the Southern Miss basketball team.
- x Appeared in six games on the defensive line and started in the season finale against SMU.
- x Saw action in 29 games for Golden Eagles basketball team in 2007, making nine starts.
- x Majored in coaching and sports administration.

PERSONAL/COMMUNITY:

- x Father to Demar Dotson, Jr., and Saraiah Dotson.
- x Born Demar Dotson on October 11, 1985 in Alexandria. Louisiana.
- x Helps sponsor "Turkey Time with the O-Line," a Thanksgiving program carried out by the offensive line, which has provided more than 5,000 meals for local families in need.
- x Sponsors "Dotson's Do-Gooders" Front Row Fans section to provide a special gameday experience to those who would otherwise not have a chance to attend Buccaneers home games.
- x In May 2015, visited Tampa Bay Buccaneers Field in Clearwater to present a \$10,000 PLAY 60 grant and lead children through football drills.

- x In October 2013, helped host the Buccaneers' Halloween Celebration for youths from the Boys & Girls Clubs of Tampa.
- x In January 2013, visited Potter Elementary and West Tampa Elementary schools to present new eyeglasses to students through the Glazer Family Foundation Vision Program.
- x Traveled to Costa Rice on a mission trip in March 2012 to promote the game of football and lend support to underprivileged communities.
- x Helped surprise 30 families with tickets, gift cards and a shopping spree for the team's 4th and 5th annual Day of Giving events in December 2010 and 2011.
- x In honor of the NFL's Play 60 initiative and Hispanic Heritage Month, taught football drills and spoke on the importance of living healthy at West Tampa Elementary School in September 2011.
- x Visited Metropolitan Ministries to entertain children at the after-school program and volunteer for its family support services in November 2009.
- x Born Demar Dotson on October 11, 1985 in Alexandria, Louisiana.

DOTSON'S CAREER STATISTICS

Games/Starts: TB: 2009: 9/0; 2010: Injured Reserve; 2011: 13/2; 2012: 16/15; 2013: 16/16; 2014: 16/16; 2015: 6/3; 2016: 13/13; 2017: 11/11; 2018: 15/15 Career Totals: 11/5/9

 $\textbf{Fumble Recoveries} : 2-vs. \ \text{Kansas City } (10/14/12); \ \text{at Washington } (11/16/14)$



x Signed by Tampa Bay as a college free agent on May 26, 2016.

CAREER HIGHLIGHTS:

- x Originally joined the Buccaneers as a college free agent in 2016.
- x Has played in 36 games, with seven starts, recording 39 tackles including four for loss, two passes defensed and one interception (returned 50 yards).
- x Recorded first career interception (Cam Newton), which he returned 50 yards, in win vs. Carolina (12/2/18).
- x Made first career start in 2016 season finale vs. Carolina (1/1/17).
- x Made NFL debut in win at San Diego (12/4/16).

2018 HIGHLIGHTS:

- x Played in 15 games, with five starts, recording 24 tackles and one interception (returned 50 yards).
- X Has played in 14 games, with four starts, recording 19 tackles and one interception (returned 50 yards).
- X Played on special teams in season-opening win at New Orleans (9/9).
- x Played in a reserve role in win vs. Philadelphia (9/16).
- x Played on special teams vs. Pittsburgh (9/24) and at Chicago (9/30).
- \times Logged one tackle in a reserve role at Atlanta (10/14).
- x Played on special teams in win vs. Cleveland (10/21).
- x Started at nickelback at Carolina (11/4), recording
- x Recorded two tackles, including one for loss, vs. Washington (11/11).
- x Collected four tackles, including one for loss, at New York Giants (11/18).
- x Played in reserve role in win vs. San Francisco (11/25).

- x Recorded first career interception (Cam Newton) and returned it 50 yards to set up Buccaneers touchdown in win vs. Carolina (12/2).
- x Started at nickelback vs. New Orleans (12/9) and recorded two tackles.
- x Started at nickelback at Baltimore (12/16) and registered two tackles.
- x Posted two tackles at Dallas (12/23).
- x Started at nickelback vs. Atlanta (12/30), recording five tackles and one quarterback hit.

COLLEGE:

- x Appeared in 12 games as a senior (2015), starting six, recording 37 tackles, 4.0 tackles for loss, four passes defensed, two forced fumbles, one sack and one interception.
- x Nominated for the Burlsworth Trophy, awarded to the nation's top player that began his career as a walk-on.
- x Joined Florida State's football team as a walk-on in the spring of 2014.

PERSONAL/COMMUNITY:

- x Attended Rutherford City High School (Panama City,
- x In December 2016, visited patients battling illness at All Children's Hospital in St. Petersburg to raise their spirits during the holidays.
- x In December 2016, congratulated Pizzo Elementary students and teachers for winning the Florida Dairy Council Defend Your Turf Challenge, hosting Play 60 drills and sharing the importance of a healthy diet.
- x In June 2016, hosted a Play 60 event for children from the Jackson Heights NFL Y.E.T. Center.
- x In May 2016, went bowling with rookie or first-year firefighters and paramedics from the City of Tampa.
- X Born Javien Elliott on July 18, 1993.

ELLIOTT'S CAREER STATISTICS

| | | | | INT | ERCEP | TIONS | | | F | UMBL | ES | T. | ACKLI | ES | | | | | |
|---------|-----------|----|----|-----|-------|-------|-----|-----|----|------|----|----|-------|----|----|-----|---|---|----|
| YEAR | TEAM | GP | GS | TOT | SOLO | ASST | SK | YDS | NO | YDS | LG | TD | PD | FF | FR | YDS | T | S | A |
| 2016 | Tampa Bay | 6 | 1 | 10 | 8 | 2 | 0.0 | 0.0 | 0 | 0 | 0 | 0 | 1 | 0 | 0 | 0 | 0 | 0 | 0 |
| 2017 | Tampa Bay | 15 | 1 | 5 | 5 | 0 | 0.0 | 0.0 | 0 | 0 | 0 | 0 | 0 | 0 | 0 | 0 | 0 | 0 | 0 |
| 2018 | Tampa Bay | 15 | 5 | 24 | 22 | 2 | 0.0 | 0.0 | 1 | 50 | 50 | 0 | 1 | 0 | 0 | 0 | 0 | 0 | 0 |
| NFL Tot | als | 36 | 7 | 39 | 35 | 4 | 0 | 0 | 1 | 50 | 50 | 0 | 2 | 0 | 0 | 0 | 0 | 0 | _0 |

ELLIOTT'S GAME-BY-GAME STATISTICS

| 2018 | | | ACKLI | | | | | | | INTERO | PEDTIO | NC. | | | FUMBL | re | | ST Ackle | |
|----------|------|----|----------|---|-----|-----|-----|-----|--------|--------|--------|-----|----|----|-------|-----|----------|-------------|-----------|
| | | | | | | | | | | | | | | | | | | | |
| DATE | OPP | T_ | <u> </u> | A | TFL | SK | YDS | QH | NO | YDS | LG | TD | PD | FF | FR | YDS | <u> </u> | <u> </u> | <u> A</u> |
| Sept. 9 | @N0 | 0 | 0 | 0 | 0 | 0 | 0 | 0 | 0 | 0 | 0 | 0 | 0 | 0 | 0 | 0 | 0 | 0 | 0 |
| Sept. 16 | PHI | 0 | 0 | 0 | 0 | 0 | 0 | 0 | 0 | 0 | 0 | 0 | 0 | 0 | 0 | 0 | 0 | 0 | 0 |
| Sept. 24 | PIT | 0 | 0 | 0 | 0 | 0 | 0 | 0 | 0 | 0 | 0 | 0 | 0 | 0 | 0 | 0 | 0 | 0 | 0 |
| Sept. 30 | @CHI | 0 | 0 | 0 | 0 | 0 | 0 | 0 | 0 | 0 | 0 | 0 | 0 | 0 | 0 | 0 | 0 | 0 | 0 |
| Oct. 14 | @ATL | 1 | 1 | 0 | 0 | 0 | 0 | 0 | 0 | 0 | 0 | 0 | 0 | 0 | 0 | 0 | 0 | 0 | 0 |
| Oct. 21 | CLE | 0 | 0 | 0 | 0 | 0 | 0 | 0 | 0 | 0 | 0 | 0 | 0 | 0 | 0 | 0 | 0 | 0 | 0 |
| Oct. 28 | @CIN | | | | | | | Not | With T | eam | | | | | | | | | |
| Nov. 4 | @CAR | 1 | 1 | 0 | 0 | 0 | 0 | 0 | 0 | 0 | 0 | 0 | 0 | 0 | 0 | 0 | 0 | 0 | 0 |
| Nov. 11 | WAS | 2 | 2 | 0 | 1 | 0 | 0 | 0 | 0 | 0 | 0 | 0 | 0 | 0 | 0 | 0 | 0 | 0 | 0 |
| Nov. 18 | @NYG | 4 | 4 | 0 | 1 | 0 | 0 | 0 | 0 | 0 | 0 | 0 | 0 | 0 | 0 | 0 | 0 | 0 | 0 |
| Nov. 25 | SF | 0 | 0 | 0 | 0 | 0 | 0 | 0 | 0 | 0 | 0 | 0 | 0 | 0 | 0 | 0 | 0 | 0 | 0 |
| Dec. 2 | CAR | 5 | 5 | 0 | 1 | 0.0 | 0.0 | 0 | 1 | 50 | 50 | 0 | 1 | 0 | 0 | 0 | 0 | 0 | 0 |
| Dec. 9 | NO | 2 | 2 | 0 | 0 | 0.0 | 0.0 | 0 | 0 | 0 | 0 | 0 | 0 | 0 | 0 | 0 | 0 | 0 | 0 |
| Dec. 16 | @BAL | 2 | 1 | 1 | 0 | 0.0 | 0.0 | 0 | 0 | 0 | 0 | 0 | 0 | 0 | 0 | 0 | 0 | 0 | 0 |
| Dec. 23 | @DAL | 2 | 1 | 1 | 0 | 0.0 | 0.0 | 0 | 0 | 0 | 0 | 0 | 0 | 0 | 0 | 0 | 0 | 0 | 0 |
| Dec. 30 | ATL | 5 | 5 | 0 | 0 | 0.0 | 0.0 | 1 | 0 | 0 | 0 | 0 | 0 | 0 | 0 | 0 | 0 | 0 | 0_ |
| TOTALS | | 24 | 22 | 2 | 3 | 0.0 | 0.0 | 1 | 1 | 50 | 50 | 0 | 1 | 0 | 0 | 0 | 0 | 0 | 0 |

| 2017 | | | ACKLI | re e | | | | | | INTERO | EDTIN | NC | | | FUMBL | EC | т | ST Ackle | e e |
|----------------------|------|----|------------|------|-----|-----|-----|----|---------|--------|-------|----------|----|----|-------|-----|----|-------------|-----|
| DATE | OPP | т' | AUNLI S | A | TFL | SK | YDS | QH | NO | YDS | LG | ms TD | PD | FF | FR | YDS | т" | HUNLI S | A |
| Sept. 17 | CHI | | | | | | | | Inactiv | | | | | | | | | | |
| Sept. 17 Sept. 24 | @MIN | 0 | 0 | 0 | 0 | 0.0 | 0.0 | 0 | 0 | 0 | 0 | 0 | 0 | 0 | 0 | 0 | 0 | 0 | 0 |
| Oct. 1 | NYG | 0 | 0 | 0 | 0 | 0.0 | 0.0 | 0 | 0 | 0 | 0 | 0 | 0 | 0 | 0 | 0 | 0 | 0 | 0 |
| Oct. 5 | NE | 0 | 0 | 0 | 0 | 0.0 | 0.0 | 0 | 0 | 0 | 0 | 0 | 0 | 0 | 0 | 0 | 0 | 0 | 0 |
| Oct. 15 | @ARI | 0 | 0 | 0 | 0 | 0.0 | 0.0 | 0 | 0 | 0 | 0 | 0 | 0 | 0 | 0 | 0 | 0 | 0 | 0 |
| Oct. 22 | @BUF | 0 | 0 | 0 | 0 | 0.0 | 0.0 | 0 | 0 | 0 | 0 | 0 | 0 | 0 | 0 | 0 | 0 | 0 | 0 |
| Oct. 22 | CAR | 2 | 2 | 0 | 0 | 0.0 | 0.0 | 0 | 0 | 0 | 0 | 0 | 0 | 0 | 0 | 0 | 0 | 0 | 0 |
| Nov. 5 | @NO | 0 | 2 | 0 | 0 | 0.0 | 0.0 | 0 | 0 | 0 | 0 | 0 | 0 | 0 | 0 | 0 | 0 | 0 | 0 |
| Nov. 12 | NYJ | 1 | 1 | 0 | - | | | 0 | 0 | 0 | 0 | 0 | 0 | 0 | 0 | 0 | 0 | 0 | |
| | | 1 | 1 | - | 0 | 0.0 | 0.0 | - | - | - | - | - | - | - | - | - | - | - | 0 |
| Nov. 19 | @MIA | 0 | 0 | 0 | 0 | 0.0 | 0.0 | 0 | 0 | 0 | 0 | 0 | 0 | 0 | 0 | 0 | 0 | 0 | 0 |
| Nov. 26 | @ATL | 0 | 0 | 0 | 0 | 0.0 | 0.0 | 0 | 0 | 0 | 0 | 0 | 0 | 0 | 0 | 0 | 0 | 0 | 0 |
| Dec. 3 | @GB | 0 | 0 | 0 | 0 | 0.0 | 0.0 | 0 | 0 | 0 | 0 | 0 | 0 | 0 | 0 | 0 | 0 | 0 | 0 |
| Dec. 10 | DET | 1 | 1 | 0 | 0 | 0.0 | 0.0 | 0 | 0 | 0 | 0 | 0 | 0 | 0 | 0 | 0 | 0 | 0 | 0 |
| Dec. 18 | ATL | 0 | 0 | 0 | 0 | 0.0 | 0.0 | 0 | 0 | 0 | 0 | 0 | 0 | 0 | 0 | 0 | 0 | 0 | 0 |
| Dec. 24 | @CAR | 1 | 1 | 0 | 0 | 0.0 | 0.0 | 0 | 0 | 0 | 0 | 0 | 0 | 0 | 0 | 0 | 0 | 0 | 0 |
| Dec. 31 | NO | 0 | 0 | 0 | 0 | 0.0 | 0.0 | 0 | 0 | 0 | 0 | 0 | 0 | 0 | 0 | 0 | 0 | 0 | 0 |
| TOTALS | | 5 | 5 | 0 | 0 | 0.0 | 0.0 | 0 | 0 | 0 | 0 | 0 | 0 | 0 | 0 | 0 | 0 | 0 | 0 |

| 2016 | | | | | | | | | | | | | | | | | _ | ST | |
|----------|------|----------|----------|---|-----|-----|-----|-----|---------|--------|----|----|----|----|-------|-----|---|----------|----------|
| | | L | ACKL | | | | | | | INTERO | | | | | FUMBL | | | ACKL | cS |
| DATE | OPP | <u> </u> | <u> </u> | A | TFL | SK | YDS | QH | NO | YDS | LG | TD | PD | FF | FR | YDS | T | <u> </u> | <u> </u> |
| Sept. 11 | @ATL | | | | | | | Pra | ctice S | quad | | | | | | | | | |
| Sept. 18 | @ARI | | | | | | | Pra | ctice S | quad | | | | | | | | | |
| Sept. 25 | LA | | | | | | | Pra | ctice S | quad | | | | | | | | | |
| Oct. 2 | DEN | | | | | | | Pra | ctice S | quad | | | | | | | | | |
| Oct. 10 | @CAR | | | | | | | Pra | ctice S | quad | | | | | | | | | |
| Oct. 23 | @SF | | | | | | | Pra | ctice S | quad | | | | | | | | | |
| Oct. 30 | OAK | | | | | | | Pra | ctice S | quad | | | | | | | | | |
| Nov. 3 | ATL | | | | | | | Pra | ctice S | quad | | | | | | | | | |
| Nov. 13 | CHI | | | | | | | Pra | ctice S | quad | | | | | | | | | |
| Nov. 20 | @KC | | | | | | | Pra | ctice S | quad | | | | | | | | | |
| Nov. 27 | SEA | 0 | 0 | 0 | 0 | 0.0 | 0.0 | 0 | 0 | 0 | 0 | 0 | 0 | 0 | 0 | 0 | 0 | 0 | 0 |
| Dec. 4 | @SD | 0 | 0 | 0 | 0 | 0.0 | 0.0 | 0 | 0 | 0 | 0 | 0 | 0 | 0 | 0 | 0 | 0 | 0 | 0 |
| Dec. 11 | NO | 4 | 4 | 0 | 0 | 0.0 | 0.0 | 0 | 1 | 0 | 0 | 0 | 1 | 0 | 0 | 0 | 0 | 0 | 0 |
| Dec. 18 | @DAL | 4 | 2 | 2 | 1 | 0.0 | 0.0 | 0 | 0 | 0 | 0 | 0 | 0 | 0 | 0 | 0 | 0 | 0 | 0 |
| Dec. 24 | @N0 | 1 | 1 | 0 | 0 | 0.0 | 0.0 | 0 | 0 | 0 | 0 | 0 | 0 | 0 | 0 | 0 | 0 | 0 | 0 |
| Jan. 1 | CAR | 1 | 1 | 0 | 0 | 0.0 | 0.0 | 0 | 0 | 0 | 0 | 0 | 1 | 0 | 0 | 0 | 0 | 0 | 0 |
| TOTALS | | 10 | 8 | 2 | 1 | 0.0 | 0.0 | 0 | 0 | 0 | 0 | 0 | 1 | 0 | 0 | 0 | 0 | 0 | 0 |
| | | | | | | | | | | | | | | | | | | | |



x Signed by Tampa Bay as a college free agent on April 30. 2018.

2018 HIGHLIGHTS:

- x Spent three weeks on Tampa Bay's practice squad.
- x Made NFL debut at Dallas (12/23).
- x Played in a reserve role against Atlanta (12/30).

COLLEGE:

- x Played 51 games, starting in 39, and recorded a total of 45 receptions for 528 yards and five touchdowns.
- x As a senior (2017), recorded career high 34 receptions for 394 yards and four touchdowns.
- x Named Second Team All-MAC offense, Phil Steel Third Team All-MAC and played in the NFLPA Collegiate Bowl.

- x In 2016, the junior tallied nine catches for 112 yards and a touchdown.
- x Named Third-team All-MAC after his junior season.
- x During his sophomore year (2015), started every game at tight end, catching two passes for 22 yards.
- x As a freshman (2014), appeared in 12 games at fullback.

PERSONAL:

- x Was a two-way starter at linebacker and running back at Lakeview High School (Battle Creek, Michigan).
- x Rushed for 730 yards and 11 touchdowns and tallied 103 tackles with 19 for a loss during his high school career.
- x Son of Lonnie and Kara Ernsberger.
- x Born Donnie Ernsberger on October 13, 1996 in Battle Creek, Michigan,

JUSTIN EVANS SAFETY HT: 6-0 WT: 199 DOB: 8/26/1995 NFI: 2ND YEAR ACQ: D2-17 COLLEGE: TEXAS AGM

ACQUIRED BY BUCS:

x Selected in the second round (50th overall) of the 2017 NFL Draft by the Buccaneers.

CAREER HIGHLIGHTS:

- x Has started 21-of-24 games he played, recording 126 tackles, including three for loss, four interceptions, eight passes defensed, and one fumble recovery (returned 34 yards for touchdown, at New Orleans (9/9/18).
- X His three interceptions in 2017 tied for the fourthmost among all NFL rookies.
- x Recorded one special teams tackle in NFL debut vs. Chicago (9/17/17).
- x Against New England on Thursday Night Football (10/5/17), made first career start, recording nine tackles and his first career interception. He was the first rookie to intercept New England QB Tom Brady since 2014 (NY) CB Marcus Williams).
- x Led team with career-high eight tackles, including one for loss, at Atlanta (11/26/17).

2018 HIGHLIGHTS:

- x Started all 10 games he played, recording 59 tackles, including one for loss, one interception, two passes defensed, and one fumble recovery that he returned 34 yards for a touchdown.
- x Posted five tackles and first career fumble recovery, which he returned 34 yards for a touchdown, in season-opening win at New Orleans (9/9).
- x Served as captain in win vs. Philadelphia (9/16), recording six tackles and one pass defensed, which ended an Eagles drive in Buccaneers territory.
- x Intercepted Ben Roethlisberger and posted six tackles vs. Pittsburgh (9/24).
- x Recorded four tackles at Chicago (9/30).
- Logged four tackles, including one for loss, at Atlanta (10/14).
- x Tied for team lead with eight tackles in win vs. Cleveland (10/21).
- X Tied for team lead with eight tackles vs. Cincinnati (10/28).
- x Registered seven tackles at Carolina (11/4).
- x Led team with nine tackles vs. Washington (11/11).

- x Inactive at New York Giants (11/18) and vs. San Francisco (11/25) with a toe injury.
- x Recorded two tackles in win vs. Carolina (12/2) before leaving game with toe injury.
- x Inactive Weeks 13-14 with toe injury.
- × Placed on Injured Reserve on 12/18.

COLLEGE:

- x Spent two seasons at Texas A&M (2015-16), totaling 165 tackles (six for loss), 14 passes defensed and five interceptions, while returning 17 kickoffs for 474 yards (27.9 average).
- x As a senior (2016), was a second-team All-SEC selection and a semifinalist for the Thorpe Award (given annually to the best defensive back in the nation) after registering 87 tackles (five for loss), 10 passes defensed and a team-leading four interceptions.
- X Also served as the Texas A&M's primary kick returner, with 15 kickoff returns for 428 yards (28.5), including a 90-yard return.
- X Had two interceptions against UCLA (9/3/16), including one to end a potential game-winning drive for the Bruins.
- x In his first season with the Aggies, tallied 78 tackles (one for loss), four passes defensed and one interception.
- x Prior to his time at Texas A&M, spent two seasons at Mississippi Gulf Coast Community College (Perkinston, Mississippi).
- x As a sophomore (2014), earned second-team allconference honors after posting 39 tackles and six passes defensed, along with an interception.
- x Made an immediate impact as a freshman (2013), registering 47 tackles, seven passes defensed and five interceptions, including two returned for touchdowns.
- x Majored in recreation, park and tourism sciences.

PERSONAL:

- x Attended Stone High School (Wiggins, Mississippi).
- X Son of Kenya and Reginald Robinson.
- x Born Justin Evans on August 26, 1995.

COMMUNITY:

x In December 2017, visited Lopez Elementary School in Seffner to present a \$10,000 Fuel Up to Play 60 Hometown Grant, an initiative developed by the NFL to provide grants to support physical activity and nutrition programs in school districts.

- x In December 2017, visited patients battling illness at All Children's Hospital in St. Petersburg to raise their spirits during the holidays.
- x In June 2017, toured MacDill Air Force Base to greet military servicemen and servicewomen and learn about the important role that the base plays in the Tampa community and beyond.
- x In June 2017, went go-karting with first-year members from Tampa Fire Rescue.

EVANS' CAREER STATISTICS

| | | | | | TACKLES | ; | | | IN | ERCEP | TIONS | | | F | UMBL | ES | ī | ST ACKL | ES |
|--------|-----------|----|----|-----|---------|------|-----|-----|----|-------|-------|----|----|----|------|-----|---|------------|----|
| YEAR | TEAM | GP | GS | TOT | SOLO | ASST | SK | YDS | NO | YDS | LG | TD | PD | FF | FR | YDS | T | S | Α |
| 2017 | Tampa Bay | 14 | 11 | 65 | 49 | 16 | 0.0 | 0.0 | 3 | 28 | 15 | 0 | 6 | 0 | 0 | 0 | 1 | 1 | 0 |
| 2018 | Tampa Bay | 10 | 10 | 59 | 43 | 16 | 0.0 | 0.0 | 1 | 0 | 0 | 0 | 2 | 0 | 1 | 34 | 0 | 0 | 0 |
| NFL To | tals | 24 | 21 | 124 | 92 | 32 | 0.0 | 0.0 | 4 | 28 | 15 | 0 | 8 | 0 | 1 | 34 | 1 | 1 | 0 |

SINGLE-GAME HIGHS

Tackles: 9, twice, last vs. Washington, 11/11/18 Interceptions: 1, four times, last vs. Pittsburgh, 9/24/18 Passes Defensed: 2, vs. New England, 10/5/17 Fumble Recoveries: 1, at New Orleans, 9/9/17 (returned for TD

EVANS' GAME-BY-GAME STATISTICS

| 2018 | | | | | | | | | | | | | | | | | | ST | |
|----------|------|----|------|----|-----|-----|-----|-----|----------|--------|--------|-----|----|----|-------|-----|---|-------|----------|
| | | T | ACKL | ES | | | | | | INTERO | CEPTIO | INS | | | FUMBL | ES | T | ACKLE | ES |
| DATE | OPP | T | S | Α | TFL | SK | YDS | QH | NO | YDS | LG | TD | PD | FF | FR | YDS | T | S | <u>A</u> |
| Sept. 9 | @N0 | 5 | 4 | 1 | 0 | 0.0 | 0.0 | 0 | 0 | 0 | 0 | 0 | 0 | 0 | 1 | 34 | 0 | 0 | 0 |
| Sept. 16 | PHI | 6 | 5 | 1 | 0 | 0.0 | 0.0 | 0 | 0 | 0 | 0 | 0 | 1 | 0 | 0 | 0 | 0 | 0 | 0 |
| Sept. 24 | PIT | 6 | 5 | 1 | 0 | 0.0 | 0.0 | 0 | 1 | 0 | 0 | 0 | 1 | 0 | 0 | 0 | 0 | 0 | 0 |
| Sept. 30 | @CHI | 4 | 3 | 1 | 0 | 0.0 | 0.0 | 0 | 0 | 0 | 0 | 0 | 0 | 0 | 0 | 0 | 0 | 0 | 0 |
| Oct. 14 | @ATL | 4 | 4 | 0 | 1 | 0.0 | 0.0 | 0 | 0 | 0 | 0 | 0 | 0 | 0 | 0 | 0 | 0 | 0 | 0 |
| Oct. 21 | CLE | 8 | 5 | 3 | 0 | 0.0 | 0.0 | 0 | 0 | 0 | 0 | 0 | 0 | 0 | 0 | 0 | 0 | 0 | 0 |
| Oct. 28 | @CIN | 8 | 6 | 2 | 0 | 0.0 | 0.0 | 0 | 0 | 0 | 0 | 0 | 0 | 0 | 0 | 0 | 0 | 0 | 0 |
| Nov. 4 | @CAR | 7 | 5 | 2 | 0 | 0.0 | 0.0 | 0 | 0 | 0 | 0 | 0 | 0 | 0 | 0 | 0 | 0 | 0 | 0 |
| Nov. 11 | WAS | 9 | 4 | 5 | 0 | 0.0 | 0.0 | 0 | 0 | 0 | 0 | 0 | 0 | 0 | 0 | 0 | 0 | 0 | 0 |
| Nov. 18 | @NYG | | | | | | | | Inactiv | е | | | | | | | | | |
| Nov. 25 | SF | | | | | | | | Inactiv | е | | | | | | | | | |
| Dec. 2 | CAR | 2 | 2 | 0 | 0 | 0.0 | 0.0 | 0 | 0 | 0 | 0 | 0 | 0 | 0 | 0 | 0 | 0 | 0 | 0 |
| Dec. 9 | NO | | | | | | | | Inactiv | | | | | | | | | | |
| Dec. 16 | @BAL | | | | | | | | Inactiv | е | | | | | | | | | |
| Dec. 23 | @DAL | | | | | | | lnj | ured Res | serve | | | | | | | | | |
| Dec. 30 | ATL | | | | | | | lnj | ured Res | serve | | | | | | | | | |
| TOTALS | | 59 | 43 | 16 | 1 | 0.0 | 0.0 | 0 | 1 | 0 | 0 | 0 | 2 | 0 | 1 | 34 | 0 | 0 | 0 |
| | | | | | | | | | | | | | | | | | | | |

| 2017 | | | | | | | | | | | | | | | | | | ST | |
|----------|------|----|-------|----|-----|-----|-----|------|--------|-------|--------|----|----|----|-------|-----|---|-------|----|
| | | T. | ACKLI | ES | | | | | | INTER | CEPTIO | NS | | | FUMBL | ES | T | ACKLI | ES |
| DATE | OPP | T | S | Α | TFL | SK | YDS | QH | NO | YDS | LG | TD | PD | FF | FR | YDS | T | S | A_ |
| Sept. 17 | CHI | 0 | 0 | 0 | 0 | 0.0 | 0.0 | 0 | 0 | 0 | 0 | 0 | 0 | 0 | 0 | 0 | 1 | 1 | 0 |
| Sept. 24 | @MIN | 0 | 0 | 0 | 0 | 0.0 | 0.0 | 0 | 0 | 0 | 0 | 0 | 0 | 0 | 0 | 0 | 0 | 0 | 0 |
| Oct. 1 | NYG | 3 | 3 | 0 | 0 | 0.0 | 0.0 | 0 | 0 | 0 | 0 | 0 | 0 | 0 | 0 | 0 | 0 | 0 | 0 |
| Oct. 5 | NE | 9 | 8 | 1 | 0 | 0.0 | 0.0 | 0 | 1 | 2 | 2 | 0 | 2 | 0 | 0 | 0 | 0 | 0 | 0 |
| Oct. 15 | @ARI | 7 | 6 | 1 | 1 | 0.0 | 0.0 | 0 | 0 | 0 | 0 | 0 | 1 | 0 | 0 | 0 | 0 | 0 | 0 |
| Oct. 22 | @BUF | 6 | 2 | 4 | 0 | 0.0 | 0.0 | 0 | 0 | 0 | 0 | 0 | 0 | 0 | 0 | 0 | 0 | 0 | 0 |
| Oct. 29 | CAR | 1 | 1 | 0 | 0 | 0.0 | 0.0 | 0 | 0 | 0 | 0 | 0 | 1 | 0 | 0 | 0 | 0 | 0 | 0 |
| Nov. 5 | @N0 | 6 | 3 | 3 | 0 | 0.0 | 0.0 | 0 | 0 | 0 | 0 | 0 | 0 | 0 | 0 | 0 | 0 | 0 | 0 |
| Nov. 12 | NYJ | 7 | 6 | 1 | 0 | 0.0 | 0.0 | 0 | 0 | 0 | 0 | 0 | 0 | 0 | 0 | 0 | 0 | 0 | 0 |
| Nov. 19 | @MIA | 4 | 4 | 0 | 0 | 0.0 | 0.0 | 0 | 1 | 11 | 11 | 0 | 1 | 0 | 0 | 0 | 0 | 0 | 0 |
| Nov. 26 | @ATL | 8 | 7 | 1 | 1 | 0.0 | 0.0 | 0 | 0 | 0 | 0 | 0 | 0 | 0 | 0 | 0 | 0 | 0 | 0 |
| Dec. 3 | @GB | 6 | 4 | 2 | 0 | 0.0 | 0.0 | 0 | 1 | 15 | 15 | 0 | 1 | 0 | 0 | 0 | 0 | 0 | 0 |
| Dec. 10 | DET | 2 | 1 | 1 | 0 | 0.0 | 0.0 | 0 | 0 | 0 | 0 | 0 | 0 | 0 | 0 | 0 | 0 | 0 | 0 |
| Dec. 18 | ATL | 6 | 4 | 2 | 0 | 0.0 | 0.0 | 0 | 0 | 0 | 0 | 0 | 0 | 0 | 0 | 0 | 0 | 0 | 0 |
| Dec. 24 | @CAR | | | | | | | Inju | red Re | serve | | | | | | | | | |
| Dec. 31 | NO | | | | | | | Inju | red Re | serve | | | | | | | | | |
| TOTALS | | 65 | 49 | 16 | 2 | 0.0 | 0.0 | 0 | 3 | 28 | 15 | 0 | 6 | 0 | 0 | 0 | 1 | 1 | 0 |
| | | | | | | | | | | | | | | | | | | | |







x Selected in the first round (seventh overall) of the 2014 NFL Draft by the Buccaneers.

AWARDS & ACCOLADES:

- x 2x Pro Bowl Selection (2016 & 2018).
- x 2016 AP All-Pro Second-Team Selection
- x NFC Offensive Player of the Week (Week 11, 2014).
- x 2012 PFWA All-Rookie Team Selection.

CAREER HIGHLIGHTS:

- x Has started 76-of-77 career games, catching 395 passes for 6,103 yards and 40 touchdowns.
- × Since entering the NFL in 2014, ranks fifth in receiving yards, fourth in touchdown receptions and 10th in receptions, while his 15.5 yards per reception are the second-most among receivers with at least 300 catches.

- X Has most touchdown receptions (40) and receiving yards (6,103) in franchise history, while ranking second in receptions (395).
- x Has recorded 21 100-yard receiving games in his career, the most in franchise history. His 21 100-yard receiving games since entering the league in 2014 are the sixth-most in the NFL.
- x Has seven games with multiple touchdown receptions, the most such games in team history. His seven games with multiple touchdown catches are tied for the fifth-most in the NFL since 2014.
- x Topped 1,000 receiving yards in each of his five seasons, becoming one of only three players in NFL history to post 1,000 or more receiving yards in each of their first five seasons (also A.J. Green and Randy Moss).
- x In 2017, Evans became the first player in team history to have four total 1,000-yard receiving seasons. All four of his came in his first four seasons, establishing a new franchise record for consecutive

- 1,000-yard seasons as well. He extended his records in 2018.
- x In his first five seasons, has totaled 6.103 receiving vards, the sixth-most in any players' first five seasons in NFL history.
- x Evans recorded 27 touchdown receptions through his first three seasons, the 10th-most in a players' first three seasons.
- x Owns three of the top 10 receiving seasons in franchise history, establishing a franchise record in 2018 (1,524), fourth in 2016 (1,256) and ninth in 2015 (1.206).
- x Reached 6,000 receiving yards at 25 years, 131 days old, becoming the youngest player to reach the mark in NFL history.
- x Caught at least three passes in 37 consecutive games (9/27/15-10/29/17), the longest streak in team history.
- x Has three career two point conversions, tying Mike Alstott for the most in franchise history.
- x Finished his rookie season ranking second amongst rookies and 19th in the NFL with 1,051 receiving yards, which also marked the ninth-most receiving yards by a rookie since the 1970 NFL/AFL merger.
- x With 12 touchdown receptions as a rookie, tied for first among rookies and tied for fourth in the NFL in receiving touchdowns, while setting a new franchise rookie record.
- x Recorded at least four receptions in nine consecutive games in 2014, the longest streak by a rookie and tied with Keenan McCardell for the third-longest streak in team history.
- x Had a record-setting day at Washington (11/16/2014). finishing with seven receptions for 209 yards and two touchdowns, posting the third-best yardage total in franchise history and joining Antonio Bryant as the only other player in team history with at least 200 yards and two touchdowns in a single game, while becoming the first rookie in the NFL with at least 200 yards and two touchdowns since Anguan Boldin (217 vards in 2003).
- x Made NFL debut in start vs. Carolina on 9/7/14.

2018 HIGHLIGHTS:

- x Started all 16 games for Tampa Bay, catching 86 passes for 1,524 yards (17.7 avg.) and eight touchdowns.
- x Ranked third in the NFL in receiving yards, with 1,524, the most in a single season in franchise history. His 17.7 yards per reception ranked third-highest mark in the NFL among qualified receivers and the highest among receivers with at least 50 catches. He also led the team in receiving touchdowns, with eight, tied for the ninth-most in a single season in team history.

- x Evans totaled eight 100-yard receiving games in 2018, the second-most in a single season in franchise history and tied for the third-most in the NFL this season
- x In a victory at New Orleans (9/9), caught seven passes for 147 yards and a touchdown. It marks his 14th career 100-yard receiving game, tying Kevin House for the second-most in franchise history.
- x Against Philadelphia (9/16), registered a teamleading 10 receptions for 83 yards and one touchdown.
- x His touchdown catch against Philadelphia brought his career total to 34, tying Jimmie Giles for the most touchdown catches in team history. He also passed Mark Carrier for the second-most receptions in team
- × On Monday Night Football against Pittsburgh (9/24), caught six passes for 137 yards and a touchdown. The touchdown reception was the 35th of his career, establishing a new franchise record.
- x Evans now has 15 career 100-yard receiving games, tied with Mark Carrier for the most such games in team history.
- x With his totals against Pittsburgh, Evans passed Kevin House for the second-most receiving yards in team history.
- x Evans (367 yards, three touchdowns) and DeSean Jackson (312 yards, three touchdowns) became the first teammates in NFL history to each record at least 300 receiving yards and three touchdown catches through their team's first three games of a season.
- x At Chicago (9/30) in Week 4, caught six passes for 59 vards.
- x Caught four passes for 58 yards at Atlanta (10/14). With his totals at Atlanta, he surpasses Mark Carrier for the most receiving yards in franchise history.
- x Against Cleveland (10/21), caught seven passes for 107 yards. It marked his 16th career game with at least 100 receiving yards, establishing a new franchise record.
- x Caught six passes for 179 vards, including a careerlong 72-yard touchdown catch, at Cincinnati (10/28). His 179 receiving yards are the fifth-most in a single game in franchise history.
- x Against Washington (11/11), caught three passes for 51 vards.
- x Caught six passes for 120 yards and a touchdown at N.Y. Giants (11/18), marking his fifth 100-yard receiving game of the season, tied for the thirdmost in a single season in franchise history. He also recovered a fumble in the end zone for a touchdown, the first offensive fumble recovery for a touchdown in franchise history, per Elias Sports Bureau.
- x Against San Francisco (11/25), had six catches for 116 yards, his sixth 100-yard receiving game this

- season, tying Antonio Bryant (2008) for the secondmost in a single season in team history.
- x Evans' totals against San Francisco brought him over 1,000 receiving yards on the season, joining A.J. Green (2011-15) and Randy Moss (1998-2002) as the only players in NFL history to record 1,000 or more receiving yards in each of their first five seasons. He also extended his team records for total 1,000-yard seasons and consecutive 1,000-yard seasons.
- x Caught four passes for 48 yards against Carolina (12/2).
- x Against New Orleans (12/9), caught four passes for 86 yards.
- x Recorded his seventh 100-yard game of the season at Baltimore (12/16), catching four passes for 121 yards (30.3 avg.), including a 64-yard reception, the third-longest catch of his career. His seven 100-yard games this season are the second-most in a single season in team history.
- x At Dallas (12/23), caught six passes for 90 yards and a touchdown.
- x Caught six passes for 106 yards and two touchdowns against Atlanta (12/30), his eighth 100-yard game of the season, the second-most in a single season in team history. He and teammate Chris Godwin (114 yards, two touchdowns) are the first teammates in Buccaneers history to record at least 100 receiving yards and two receiving touchdowns in the same game.

COLLEGE:

- x Started all 26 games in his collegiate career, finishing with 151 receptions for 2,499 yards and 17 touchdowns.
- x Registered eight career 100-yard receiving games.
- X Owns the two highest single-game receiving marks in school history 287 yards vs. Auburn (10/19/13) and 279 yards vs. Alabama (9/14/13).
- x One of only three players in SEC history to average at least 90 receiving yards per game for their career (Jabar Gaffney, Florida; Josh Reed, LSU).
- x Ranks fourth in receiving yards (2,499), fifth in receptions (151) and fifth in touchdown receptions (17) in Texas A&M history, despite playing only two seasons.
- X As a redshirt sophomore (2013), played in all 13 games, setting a school record with 1,394 receiving yards on 69 catches. Also tied a school-record with 12 receiving touchdowns, which led the SEC and were the 10th-most in the nation.
- x Earned first-team All-American honors from The NFL Draft Report and the Associated Press.
- x A unanimous first-team All-SEC selection
- X A finalist for the Biletnikoff Award (nation's top receiver), and a semifinalist for the Maxwell Award and the Walter Camp Player of the Year Award.

- x Had an average of 20.2 yards per catch, the highest in that nation for any college player with at least 45 receptions.
- x Grabbed 17 receptions of at least 30 yards, the most in the country.
- x Notched five 100-yard performances on the year.
- x Caught seven passes for a then-career-high 279 yards against Alabama, including a career-long 95yard touchdown. His 279 receiving yards were the most ever allowed against the Crimson Tide.
- x Had a career day against Auburn, catching 11 passes for 287 yards and four touchdowns. His four receiving touchdowns are tied for the second-most in a single game in school history.
- x As a redshirt freshman (2012), started all 13 games, catching 82 passes, the second-most in school history and the most ever by a freshman. Gained 1,105 yards, then the third-highest mark in school history, adding five receiving touchdowns.
- Posted three 100-yard receiving games on the season.
- x Redshirted in 2011.
- x Majored in sports management.

PERSONAL:

- x Attended Ball High School (Galveston, Texas).
- x Lettered in football as a senior, his lone season.
- x Earned second-team District 24-4A honors after catching 25 passes for 648 yards and seven touchdowns.
- x Added two interceptions on defense.
- x Prep Star All-Region grid choice.
- x A standout basketball player, averaging 18.3 points, 8.4 rebounds and 5.2 assists as a senior.
- x An avid Harry Potter fan.
- x Married to the former Ashli Dotson,
- x Has two daughters, Mackenzie and Ariah.
- x Born Michael Lynn Evans on August 21, 1993 in Galveston, Texas.

COMMUNITY:

- x Sponsors "Evans' End Zone Club" Front Row Fans section to provide a special gameday experience to local charities who would otherwise not have a chance to attend Buccaneers home games.
- x In December 2015, provided holiday gifts to children of a local family whose parents were tragically killed in a car accident.
- x In December 2014, visited patients battling illness during the holidays at All Children's Hospital in St. Petersburg.
- x In November 2014, congratulated students at Pinellas Park Middle School for winning the Fuel Up

- to PLAY 60 "Defend Your Turf Challenge" and led students in fitness drills.
- x In September 2014, participated in a Buccaneers Academy ribbon-cutting ceremony and helped build an outdoor class at Sheehy Elementary in Tampa.
- x In September 2014, along with UnitedHealthcare employees and teammates, helped construct 35 Learning Garden boxes/kits to be delivered to schools around Tampa Bay.
- x In June 2014, visited MacDill Air Force Base to greet service members and learn about U.S. military operations headquartered in Tampa.

EVANS' CAREER STATISTICS

| | | | | | RECEIVING | i | | | | RUSHING | | | |
|------------|-----------|----|----|-----|-----------|------|-----|----|-----|---------|-----|----|----|
| YEAR | TEAM | GP | GS | NO | YDS | AVG | LG | TD | ATT | YDS | AVG | LG | TD |
| 2014 | Tampa Bay | 15 | 15 | 68 | 1,051 | 15.5 | 56t | 12 | 0 | 0 | - | - | 0 |
| 2015 | Tampa Bay | 15 | 14 | 74 | 1,206 | 16.3 | 68 | 3 | 0 | 0 | - | - | 0 |
| 2016 | Tampa Bay | 16 | 16 | 96 | 1,321 | 13.8 | 45t | 12 | 0 | 0 | - | - | 0 |
| 2017 | Tampa Bay | 15 | 15 | 71 | 1,001 | 14.1 | 42t | 5 | 0 | 0 | - | - | 0 |
| 2018 | Tampa Bay | 16 | 16 | 86 | 1,524 | 17.7 | 72t | 8 | 0 | 0 | - | - | 0 |
| NFL Totals | | 77 | 76 | 395 | 6,103 | 15.5 | 72t | 40 | 0 | 0 | - | - | |

SINGLE-GAME HIGHS

Receptions: 11, vs. Atlanta, 11/3/16

Receiving Yards: 209, at Washington, 11/16/14 Receiving TDs: 2, six times, last vs. Seattle, 11/27/16 Long Reception: 72t, at Cincinnati, 10/28/18

20 100-Yard Receiving Games

ADDITIONAL STATS

 $\textbf{Misc. Tackles} \colon 16-3 \text{ in } 2018; \ 3 \text{ in } 2017; \ 1 \text{ in } 2016; \ 5$

in 2015; 4 in 2014

Fumbles-Lost: 4-2 — 2-1 in 2018; 1-0 in 2017; 1-1 in 2015

Fumble Recoveries: 3-2 in 2018 (1 for TD); 1 in

EVANS' GAME-BY-GAME STATISTICS

| 2018 | | | | RECEIVING | | | | | RUSHING | | |
|----------|------|----|-------|-----------|-----|----|-----|-----|---------|----|----|
| DATE | OPP | NO | YDS | AVG | LG | TD | ATT | YDS | AVG | LG | TD |
| Sept. 9 | @N0 | 7 | 147 | 21.0 | 50t | 1 | 0 | 0 | - | - | 0 |
| Sept. 16 | PHI | 10 | 83 | 8.3 | 16 | 1 | 0 | 0 | - | - | 0 |
| Sept. 24 | PIT | 6 | 137 | 22.8 | 51 | 1 | 0 | 0 | - | - | 0 |
| Sept. 30 | @CHI | 6 | 59 | 9.8 | 17 | 0 | 0 | 0 | - | - | 0 |
| Oct. 14 | @ATL | 4 | 58 | 14.5 | 19 | 0 | 0 | 0 | - | - | 0 |
| Oct. 21 | CLE | 7 | 107 | 15.3 | 29 | 0 | 0 | 0 | - | - | 0 |
| Oct. 28 | @CIN | 6 | 179 | 29.8 | 72t | 1 | 0 | 0 | - | - | 0 |
| Nov. 4 | @CAR | 1 | 16 | 16.0 | 16 | 0 | 0 | 0 | - | - | 0 |
| Nov. 11 | WAS | 3 | 51 | 17.0 | 23 | 0 | 0 | 0 | - | - | 0 |
| Nov. 18 | @NYG | 6 | 120 | 20.0 | 41t | 1 | 0 | 0 | - | - | 0 |
| Nov. 25 | SF | 6 | 116 | 19.3 | 42 | 0 | 0 | 0 | - | - | 0 |
| Dec. 2 | CAR | 4 | 48 | 12.0 | 20 | 0 | 0 | 0 | - | - | 0 |
| Dec. 9 | NO | 4 | 86 | 21.5 | 36 | 0 | 0 | 0 | - | - | 0 |
| Dec. 16 | @BAL | 4 | 121 | 30.3 | 64 | 0 | 0 | 0 | - | - | 0 |
| Dec. 23 | @DAL | 6 | 90 | 15.0 | 38 | 1 | 0 | 0 | - | - | 0 |
| Dec. 30 | ATL | 6 | 106 | 17.7 | 33 | 2 | 0 | 0 | - | - | 0 |
| TOTALS | | 86 | 1,524 | 17.7 | 72t | 8 | 0 | 0 | - | - | 0 |

| 2017 | | | | | | | | | | | |
|----------|------|----|-------|-----------|-----|-------------|------|-----|---------|----|----|
| | | | | RECEIVING | | | | | RUSHING | | |
| DATE | OPP | NO | YDS | AVG | LG | TD | ATT | YDS | AVG | LG | TD |
| Sept. 17 | CHI | 7 | 93 | 13.3 | 18 | 1 | 0 | 0 | - | - | 0 |
| Sept. 24 | @MIN | 7 | 67 | 9.6 | 17 | 0 | 0 | 0 | - | - | 0 |
| Oct. 1 | NYG | 5 | 67 | 13.4 | 31 | 1 | 0 | 0 | - | - | 0 |
| Oct. 5 | NE | 5 | 49 | 9.8 | 15 | 0 | 0 | 0 | - | - | 0 |
| Oct. 15 | @ARI | 3 | 95 | 31.7 | 41 | 1 | 0 | 0 | - | - | 0 |
| Oct. 22 | @BUF | 7 | 88 | 12.6 | 23 | 1 | 0 | 0 | - | - | 0 |
| Oct. 29 | CAR | 5 | 60 | 12.0 | 18 | 0 | 0 | 0 | - | - | 0 |
| Nov. 5 | @N0 | 1 | 13 | 13.0 | 13 | 0 | 0 | 0 | - | - | 0 |
| Nov. 12 | NYJ | | | | Res | erve/Susper | nded | | | | |
| Nov. 19 | @MIA | 5 | 92 | 18.4 | 29 | 0 | 0 | 0 | - | - | 0 |
| Nov. 26 | @ATL | 6 | 78 | 13.0 | 20 | 0 | 0 | 0 | - | - | 0 |
| Dec. 3 | @GB | 2 | 33 | 16.5 | 17 | 0 | 0 | 0 | - | - | 0 |
| Dec. 10 | DET | 2 | 25 | 12.5 | 13 | 0 | 0 | 0 | - | - | 0 |
| Dec. 18 | ATL | 5 | 79 | 15.8 | 42t | 1 | 0 | 0 | - | - | 0 |
| Dec. 24 | @CAR | 6 | 107 | 17.8 | 30 | 0 | 0 | 0 | - | - | 0 |
| Dec. 31 | NO | 5 | 55 | 11.0 | 16 | 0 | 0 | 0 | - | - | 0 |
| TOTALS | | 71 | 1,001 | 14.1 | 42t | 5 | 0 | 0 | - | - | 0 |

| 2016 | | | | RECEIVING | | | | | RUSHING | | |
|----------|------|----|-------|-----------|-----|----|-----|-----|---------|----|----|
| DATE | OPP | NO | YDS | AVG | LG | TD | ATT | YDS | AVG | LG | TD |
| Sept. 11 | @ATL | 5 | 99 | 19.8 | 45t | 1 | 0 | 0 | - | - | 0 |
| Sept. 18 | @ARI | 6 | 70 | 11.7 | 19t | 1 | 0 | 0 | - | - | 0 |
| Sept. 25 | LA | 10 | 132 | 13.2 | 19 | 1 | 0 | 0 | - | - | 0 |
| Oct. 2 | DEN | 5 | 59 | 11.8 | 25 | 0 | 0 | 0 | - | - | 0 |
| Oct. 10 | @CAR | 6 | 89 | 14.8 | 26t | 1 | 0 | 0 | - | - | 0 |
| Oct. 23 | @SF | 8 | 96 | 12.0 | 31 | 2 | 0 | 0 | - | - | 0 |
| Oct. 30 | OAK | 4 | 50 | 12.5 | 18 | 0 | 0 | 0 | - | - | 0 |
| Nov. 3 | ATL | 11 | 150 | 13.6 | 28 | 2 | 0 | 0 | - | - | 0 |
| Nov. 13 | CHI | 4 | 66 | 16.5 | 39 | 0 | 0 | 0 | - | - | 0 |
| Nov. 20 | @KC | 6 | 105 | 17.5 | 31 | 0 | 0 | 0 | - | - | 0 |
| Nov. 27 | SEA | 8 | 104 | 13.0 | 26 | 2 | 0 | 0 | - | - | 0 |
| Dec. 4 | @SD | 3 | 38 | 12.7 | 22 | 0 | 0 | 0 | - | - | 0 |
| Dec. 11 | NO | 4 | 42 | 10.5 | 13 | 0 | 0 | 0 | - | - | 0 |
| Dec. 18 | @DAL | 4 | 59 | 14.8 | 18 | 0 | 0 | 0 | - | - | 0 |
| Dec. 24 | @N0 | 7 | 97 | 13.9 | 34t | 1 | 0 | 0 | - | - | 0 |
| Jan. 1 | CAR | 5 | 65 | 13.0 | 22 | 1 | 0 | 0 | - | - | 0 |
| TOTALS | | 96 | 1,321 | 13.8 | 45t | 12 | 0 | 0 | - | - | 0 |

| 2015 | | | | RECEIVING | | | | | RUSHING | | |
|----------|------|----|-------|-----------|-----|----------|-----|-----|---------|----|----|
| DATE | OPP | NO | YDS | AVG | LG | TD | ATT | YDS | AVG | LG | TD |
| Sept. 13 | TEN | | | | | Inactive | | | | | |
| Sept. 20 | @N0 | 0 | 0 | - | - | 0 | 0 | 0 | - | - | 0 |
| Sept. 27 | @H0U | 7 | 101 | 14.4 | 20 | 0 | 0 | 0 | - | - | 0 |
| Oct. 4 | CAR | 3 | 32 | 10.7 | 21 | 0 | 0 | 0 | - | - | 0 |
| Oct. 11 | JAC | 3 | 41 | 13.7 | 17 | 0 | 0 | 0 | - | - | 0 |
| Oct. 25 | @WAS | 8 | 164 | 20.5 | 40t | 1 | 0 | 0 | - | - | 0 |
| Nov. 1 | @ATL | 3 | 48 | 16.0 | 21 | 0 | 0 | 0 | - | - | 0 |
| Nov. 8 | NYG | 8 | 150 | 18.8 | 68 | 0 | 0 | 0 | - | - | 0 |
| Nov. 15 | DAL | 8 | 126 | 15.8 | 26 | 0 | 0 | 0 | - | - | 0 |
| Nov. 22 | @PHI | 4 | 63 | 15.8 | 25 | 1 | 0 | 0 | - | - | 0 |
| Nov. 29 | @IND | 5 | 64 | 12.8 | 17 | 0 | 0 | 0 | - | - | 0 |
| Dec. 6 | ATL | 5 | 61 | 12.2 | 16 | 1 | 0 | 0 | - | - | 0 |
| Dec. 13 | NO | 3 | 39 | 13.0 | 14 | 0 | 0 | 0 | - | - | 0 |
| Dec. 17 | @STL | 9 | 157 | 17.4 | 30 | 0 | 0 | 0 | - | - | 0 |
| Dec. 27 | CHI | 4 | 61 | 15.3 | 16 | 0 | 0 | 0 | - | - | 0 |
| Jan. 3 | @CAR | 4 | 99 | 24.8 | 30 | 0 | 0 | 0 | - | - | 0 |
| TOTALS | | 74 | 1,206 | 16.3 | 68 | 3 | 0 | 0 | - | - | 0 |

| 2014 | | | | RECEIVING | 3 | | | | RUSHING | | |
|----------|------|----|-------|-----------|----------|----|-----|-----|---------|----|----|
| DATE | OPP | NO | YDS | AVG | LG | TD | ATT | YDS | AVG | LG | TD |
| Sept. 7 | CAR | 5 | 37 | 7.4 | 11 | 0 | 0 | 0 | - | - | 0 |
| Sept. 14 | STL | 4 | 49 | 12.3 | 29 | 0 | 0 | 0 | - | - | 0 |
| Sept. 21 | @ATL | 4 | 52 | 13.0 | 36 | 0 | 0 | 0 | - | - | 0 |
| Sept. 28 | @PIT | 4 | 65 | 16.3 | 40 | 1 | 0 | 0 | - | - | 0 |
| Oct. 5 | @N0 | | | | Inactive | | | | | | |
| Oct. 19 | BAL | 4 | 55 | 13.8 | 25 | 1 | 0 | 0 | - | - | 0 |
| Oct. 27 | MIN | 4 | 78 | 19.5 | 40 | 0 | 0 | 0 | - | - | 0 |
| Nov. 2 | @CLE | 7 | 124 | 17.7 | 31 | 2 | 0 | 0 | - | - | 0 |
| Nov. 9 | ATL | 7 | 125 | 17.9 | 34 | 1 | 0 | 0 | - | - | 0 |
| Nov. 16 | @WAS | 7 | 209 | 29.9 | 56t | 2 | 0 | 0 | - | - | 0 |
| Nov. 23 | @CHI | 3 | 47 | 15.7 | 19 | 1 | 0 | 0 | - | - | 0 |
| Nov. 27 | CIN | 4 | 49 | 12.3 | 23 | 0 | 0 | 0 | - | - | 0 |
| Dec. 7 | @DET | 4 | 45 | 11.3 | 26 | 2 | 0 | 0 | - | - | 0 |
| Dec. 14 | @CAR | 2 | 13 | 6.5 | 8 | 1 | 0 | 0 | - | - | 0 |
| Dec. 21 | GB | 4 | 49 | 12.3 | 22 | 0 | 0 | 0 | - | - | 0 |
| Dec. 28 | NO | 5 | 54 | 10.8 | 18 | 1 | 0 | 0 | - | - | 0 |
| TOTALS | | 68 | 1,051 | 15.5 | 56t | 12 | 0 | 0 | - | - | 0 |



x Signed by Tampa Bay on May 19, 2017 as an unrestricted free agent from N.Y. Jets.

AWARDS & ACCOLADES:

- x AFC Offensive Player of the Month (September 2011).
- x 4x AFC Offensive Player of the Week (Week 2, 2016: Weeks 14 & 16, 2015; Week 13, 2014).
- x 3x NFC Offensive Player of the Week (Weeks 1 & 2, 2018: Week 12, 2005).

ORIGINALLY ENTERED NFL:

x Originally entered the NFL as a seventh-round pick (250th overall) of the St. Louis Rams in the 2005 NFL Draft.

CAREER HIGHLIGHTS:

- x Has played for St. Louis (2005-06), Cincinnati (2007-08), Buffalo (2009-12), Tennessee (2013), Houston (2014) and N.Y. Jets (2015-16).
- x Has started 126-of-141 career regular season games, completing 2.575-of-4.285 passes (60.1 pct.), for 29,357 yards with 190 touchdowns and

- 148 interceptions for an 81.1 passer rating. Has also rushed 489 times for 2,229 yards and 15 touchdowns.
- x In Weeks 1-3 of the 2018 season, threw for over 400 yards in each game, becoming the first player in NFL history to post three consecutive games with at least 400 yards passing.
- X Threw a pass to TE Cam Brate at Arizona (10/15/17), the first time two Harvard players have done so in the NFL.
- x One of only four players in NFL history to throw a touchdown for seven different franchises, joining Chris Chandler, Gus Frerotte and Vinny Testaverde.
- x In 2015, recorded the second-most passing vards in Jets history (3.905) while throwing for a Jets franchise record 31 touchdowns – both career highs. That team totaled 5,896 yards of offense, the highest mark in Jets franchise history.
- x Named the Jets' 2015 Ed Block Courage Award recipient.
- x The only quarterback in NFL history to throw four touchdown passes in a game with five different franchises (Buffalo, Houston, N.Y. Jets, Tampa Bay & Tennessee).
- X His 181 touchdown passes are the most ever by a former lvy League quarterback, surpassing Sid Luckman (137).

- x Completed 27-of-33 passes against Philadelphia (9/16/18), setting a career-high in completion percentage, 81.1 pct.
- x Threw for 417 yards at New Orleans (9/9/18), a career best.
- x Threw a career-high six touchdowns against Tennessee (11/30/14), while also posting a careerbest 147.5 passer rating.
- x Rushed for a career-high 74 yards against N.Y. Jets (10/3/10).
- X Started first career game at Washington (12/4/05), recording his first career rushing touchdown.
- x Made NFL debut as a member of the St. Louis Rams at Houston (11/27/05), throwing for 310 yards and three touchdowns, becoming only the fifth quarterback in NFL history to throw for at least 300 yards in their debut.

2018 HIGHLIGHTS:

- x Led all NFL qualified passers in yards per attempt (9.6), while ranking fourth in passing yards per game (295.8) and ninth in passer rating (100.4).
- x His 1,221 passing yards were the second-most through a team's first three games in NFL history, trailing only Tom Brady (1,327 yards in 2011). His 11 touchdown passes were tied for the third-most through three games in NFL history, tied with Tom Brady (11 in 2011), trailing only Peyton Manning (12 in 2013) and Patrick Mahomes (13 in 2018).
- x Recorded four touchdown passes of 50 or more yards through the first three games, tying Joe Namath (1972) for the most touchdown passes of 50 or more yards through the first three games of the season in NFL history.
- x At New Orleans (9/9), went 21-of-28 (75.0 pct.) for 417 yards (14.89 yards per attempt) with four touchdowns and no interceptions, compiling a passer rating of 156.2. He also added 36 rushing yards and a rushing touchdown.
- x He joins Washington's Mark Rypien (11/10/91) as the only quarterbacks in NFL history to pass for at least 400 yards, four touchdowns and zero interceptions and rush for a touchdown in a single game.
- x His 156.2 passer rating is a career-high and the second-highest single-game mark in team history (highest: Craig Erickson, 158.3 vs. IND).
- X His 14.89 yards per attempt are a career high and a new single-game franchise record.
- x His 417 passing yards are a career high and the fourth-most in a game in team history. His 453 combined rushing and passing yards are the thirdmost in a game in team history.
- x Fitzpatrick completed 27-of-33 passes (81.8 pct.) for 402 yards (12.18 yards per attempt), with four touchdowns and one interception, compiling a passer rating of 144.4. against Philadelphia (9/16).

- x The third player in NFL history to throw four touchdowns in each of his team's first two games (Patrick Mahomes, 2018; Drew Bledsoe, 1997).
- x Third player in NFL history to throw for at least 400 yards in each of the first two games of the season (Tom Brady & Cam Newton, 2011).
- x First NFL quarterback to post consecutive 400-yard passing games since Philip Rivers in 2013.
- x Only the third player since the 1970 NFL/AFL merger to throw for at least 400 yards and four touchdowns in consecutive games, joining Dan Marino and Billy Volek. He is the first to do so in the first two games of the season.
- x He is the first player in Buccaneers history to post consecutive games with a passer rating of 140 or higher and the first Buccaneers player to do so since 2015 (Russel Wilson).
- x Threw two 75-yard touchdown passes against Philadelphia, becoming the first player in franchise history to record multiple touchdown passes of 75 yards or more in the same game and the first player in the NFL to do so since Week 1 of 2017 (Alex Smith).
- x Fitzpatrick's 402 passing yards against Philadelphia marked just the seventh 400-yard passing game in team history. He is the only player in franchise history to do so more than once.
- x His 144.4 passer rating against Philadelphia is the seventh-highest mark in a game in team history.
- x His 81.8 completion percentage against Philadelphia is a career best and the fifth-highest mark in a single game in team history (minimum 20 attempts).
- x His 12.18 yards per attempt are the seventh-highest single game mark in team history (minimum 20 attempts).
- x On Monday Night Football against Pittsburgh (9/24), completed 30-of-50 passes (60.0 pct.) for 411 yards, with three touchdowns and three interceptions, for a passer rating of 81.3.
- x Became the first player in NFL history to throw for over 400 yards in three consecutive games.
- x His 411 passing yards are the fifth-most in team history.
- x Started in Week 4 at Chicago (9/30), playing in the first half, completing nine-of-18 passes for 126 yards.
- x Did not play at Atlanta (10/14) or against Cleveland (10/21).
- x At Cincinnati (10/28), came on in relief of starting quarterback Jameis Winston, completing 11-of-15 passes for 194 yards (12.9 avg.) and two touchdowns, with a passer rating of 154.9. Also threw a two-point conversion to wide receiver Chris Godwin.
- x Threw for four touchdowns at Carolina (11/4), marking his third game this season with at least four touchdowns – the most such games in a single season in team history.

- x In Week 10 against Washington (11/11), threw for 406 yards, the seventh-highest single-game mark in team history.
- x Fitzpatrick now has four games of 400 or more passing yards this season, tied for the most in a single season in NFL history (also Petyon Manning, 2013; Dan Marino, 1984).
- x Threw for 167 yards and rushed for one touchdown at N.Y. Giants (11/18), before exiting the game.
- x Active but did not play Weeks 12-15.
- x Inactive at Dallas (12/23) and against Atlanta (12/30).

COLLEGE/PERSONAL:

x Attended Harvard and finished collegiate career second in school history with 384 completions, 39

- touchdown passes, 5,234 passing yards and a 59.9 completions percentage, while rushing 365 times for 1,487 yards and 16 touchdowns.
- x Earned the Asa S. Bushnell Award, Ivy League Player of the Year in 2004 after throwing for 1,986 yards with 13 touchdowns, leading Harvard to a 10-0 record and an lvy League championship.
- x Graduated with a degree in economics.
- x Attended Highland High School (Gilbert, Arizona).
- x Married to Liza, the couple has five children: sons Brady and Tate and daughters Lucky, Maizy and Zoey.
- x Born Ryan Joseph Fitzpatrick on November 24, 1982 in Gilbert, Arizona.

FITZPATRICK'S CAREER STATISTICS

| | | | | | PASSING | i | | | | | | | YDS | |
|---------|------------|-----|-----|-------|---------|------|--------|---------|-----|-----|-----|-----|-------|--------|
| YEAR | TEAM | GP | GS | ATT | CMP | PCT | YDS | YDS/ATT | TD | INT | LG | SK | LST | RATING |
| 2005 | St. Louis | 4 | 3 | 135 | 76 | 56.3 | 777 | 5.8 | 4 | 8 | 56t | 9 | 49 | 58.2 |
| 2006 | St. Louis | 1 | 0 | 0 | 0 | - | 0 | - | 0 | 0 | - | 0 | 0 | - |
| 2007 | Cincinnati | 1 | 0 | 0 | 0 | - | 0 | - | 0 | 0 | - | 0 | 0 | - |
| 2008 | Cincinnati | 13 | 12 | 372 | 221 | 59.4 | 1,905 | 5.1 | 8 | 9 | 79 | 38 | 193 | 70.0 |
| 2009 | Buffalo | 10 | 8 | 227 | 127 | 55.9 | 1,422 | 6.3 | 9 | 10 | 98t | 21 | 127 | 69.7 |
| 2010 | Buffalo | 13 | 13 | 441 | 255 | 57.8 | 3,000 | 6.8 | 23 | 15 | 65t | 24 | 145 | 81.8 |
| 2011 | Buffalo | 16 | 16 | 569 | 353 | 62.0 | 3,832 | 6.7 | 24 | 23 | 60t | 22 | 148 | 79.1 |
| 2012 | Buffalo | 16 | 16 | 505 | 306 | 60.6 | 3,400 | 6.7 | 24 | 16 | 68t | 30 | 161 | 83.3 |
| 2013 | Tennessee | 11 | 9 | 350 | 217 | 62.0 | 2,454 | 7.0 | 14 | 12 | 77t | 21 | 109 | 82.0 |
| 2014 | Houston | 12 | 12 | 312 | 197 | 63.1 | 2,483 | 8.0 | 17 | 8 | 76t | 21 | 83 | 95.3 |
| 2015 | N.Y. Jets | 16 | 16 | 562 | 335 | 59.6 | 3,905 | 6.9 | 31 | 15 | 69t | 19 | 94 | 88.0 |
| 2016 | N.Y. Jets | 14 | 11 | 403 | 228 | 56.6 | 2,710 | 6.7 | 12 | 17 | 57 | 19 | 81 | 69.6 |
| 2017 | Tampa Bay | 6 | 3 | 163 | 96 | 58.9 | 1,103 | 6.8 | 7 | 3 | 41 | 7 | 34 | 86.0 |
| 2018 | Tampa Bay | 8 | 7 | 246 | 164 | 66.7 | 2,366 | 9.6 | 17 | 12 | 75t | 14 | 76 | 100.4 |
| NFL Tot | als | 141 | 126 | 4,285 | 2,575 | 60.1 | 29,357 | 6.9 | 190 | 148 | 98t | 245 | 1,300 | 81.1 |

RUSHING

| YEAR | TEAM | ATT | YDS | AVG | LG | TD |
|--------|------------|-----|-------|-----|-----|----|
| 2005 | St. Louis | 14 | 64 | 4.6 | 14t | 2 |
| 2006 | St. Louis | 3 | 0 | 0.0 | 2 | 0 |
| 2007 | Cincinnati | 0 | 0 | - | - | 0 |
| 2008 | Cincinnati | 60 | 304 | 5.1 | 22 | 2 |
| 2009 | Buffalo | 31 | 141 | 4.5 | 31t | 1 |
| 2010 | Buffalo | 40 | 269 | 6.7 | 22 | 0 |
| 2011 | Buffalo | 56 | 215 | 3.8 | 18 | 0 |
| 2012 | Buffalo | 48 | 197 | 4.1 | 20 | 1 |
| 2013 | Tennessee | 43 | 225 | 5.2 | 26 | 3 |
| 2014 | Houston | 50 | 184 | 3.7 | 16 | 2 |
| 2015 | N.Y. Jets | 60 | 270 | 4.5 | 19 | 2 |
| 2016 | N.Y. Jets | 33 | 130 | 3.9 | 14 | 0 |
| 2017 | Tampa Bay | 15 | 78 | 5.2 | 15 | 0 |
| 2018 | Tampa Bay | 36 | 152 | 4.2 | 18 | 2 |
| Totals | | 489 | 2.229 | 4.6 | 26 | 15 |

ADDITIONAL STATS

Fumbles-Lost: 72-28 - 4-1 in 2018; 9-1 in 2016, 5-2 in 2015, 5-1 in 2014, 9-2 in 2013, 8-6 in 2012, 7-2 in 2011, 8-5 in 2010, 3-2 in 2009, 11-5 in 2008, 3-1 in 2005 Misc. Tackles: 7 - 1 in 2015, 2 in 2012, 1 in 2011, 2 in 2010. 1 in 2008

SINGLE-GAME HIGHS

Pass Attempts: 58, twice, last vs. Philadelphia, 9/27/15 (w/N.Y. Jets) Pass Completions: 36, twice, last at N.Y. Giants, 12/6/15 (w/N.Y. Jets) Completion Percentage: 81.8 (27-of-33), vs. Philadelphia, 9/16/18 Passing Yards: 417, at New Orleans, 9/9/18 Touchdowns: 6, vs. Tennessee, 11/30/14 (w/Houston) Quarterback Rating: 156.3, at New Orleans, 9/9/18

Long Pass: 98t, at Jacksonville, 11/22/09 (w/Buffalo)

FITZPATRICK'S GAME-BY-GAME STATISTICS

| 2018 | | | | | PAS | SING | | | | | |
|----------|------|-----|-----|------|-------|--------------|----|-----|-----|--------|--------|
| DATE | OPP | ATT | CMP | PCT | YDS | YDS/ATT | TD | INT | LG | SK-YDS | RATING |
| Sept. 9 | @N0 | 28 | 21 | 75.0 | 417 | 14.9 | 4 | 0 | 58t | 0-0 | 156.3 |
| Sept. 16 | PHI | 33 | 27 | 81.8 | 402 | 12.2 | 4 | 1 | 75t | 2-9 | 144.4 |
| Sept. 24 | PIT | 50 | 30 | 60.0 | 411 | 8.2 | 3 | 3 | 51 | 3-19 | 81.3 |
| Sept. 30 | @CHI | 18 | 9 | 50.0 | 126 | 7.0 | 0 | 1 | 48 | 2-9 | 49.8 |
| Oct. 14 | @ATL | | | | | Did Not Play | | | | | |
| Oct. 21 | CLE | | | | | Did Not Play | | | | | |
| Oct. 28 | @CIN | 15 | 11 | 73.3 | 194 | 12.9 | 2 | 0 | 72t | 1-0 | 154.9 |
| Nov. 4 | @CAR | 40 | 24 | 60.0 | 243 | 6.1 | 4 | 2 | 31 | 3-24 | 89.9 |
| Nov. 11 | WAS | 41 | 29 | 70.7 | 406 | 9.9 | 0 | 2 | 29 | 2-8 | 82.0 |
| Nov. 18 | @NYG | 21 | 13 | 61.9 | 167 | 8.0 | 0 | 3 | 39 | 1-7 | 47.2 |
| Nov. 25 | SF | | | | | Did Not Play | | | | | |
| Dec. 2 | CAR | | | | | Did Not Play | | | | | |
| Dec. 9 | NO | | | | | Did Not Play | | | | | |
| Dec. 16 | @BAL | | | | | Did Not Play | | | | | |
| Dec. 23 | @DAL | | | | | Inactive | | | | | |
| Dec. 30 | ATL | | | | | Inactive | | | | | |
| TOTALS | | 246 | 164 | 66.7 | 2,366 | 9.6 | 17 | 12 | 75t | 14-76 | 100.4 |

| 2017 | | | | | PAS | SING | | | | | |
|----------|------|-----|-----|------|-------|--------------|----|-----|----|--------|--------|
| DATE | OPP | ATT | CMP | PCT | YDS | YDS/ATT | TD | INT | LG | SK-YDS | RATING |
| Sept. 17 | CHI | 1 | 0 | 0.0 | 0 | 0.0 | 0 | 0 | 0 | 0-0 | 39.6 |
| Sept. 24 | @MIN | | | | | Did Not Play | | | | | |
| Oct. 1 | NYG | | | | | Did Not Play | | | | | |
| Oct. 5 | NE | | | | | Did Not Play | | | | | |
| Oct. 15 | @ARI | 32 | 22 | 68.8 | 290 | 9.1 | 3 | 2 | 41 | 2-7 | 102.3 |
| Oct. 22 | @BUF | | | | | Did Not Play | | | | | |
| Oct. 29 | CAR | | | | | Did Not Play | | | | | |
| Nov. 5 | @N0 | 15 | 8 | 53.3 | 68 | 4.5 | 1 | 0 | 15 | 2-10 | 87.6 |
| Nov. 12 | NYJ | 34 | 17 | 50.0 | 187 | 5.5 | 1 | 1 | 22 | 1-6 | 64.2 |
| Nov. 19 | @MIA | 37 | 22 | 59.5 | 275 | 7.4 | 2 | 0 | 29 | 1-7 | 100.6 |
| Nov. 26 | @ATL | 44 | 27 | 61.4 | 283 | 6.4 | 0 | 0 | 29 | 1-4 | 80.0 |
| Dec. 3 | @GB | | | | | Did Not Play | | | | | |
| Dec. 10 | DET | | | | | Did Not Play | | | | | |
| Dec. 18 | ATL | | | | | Did Not Play | | | | | |
| Dec. 24 | @CAR | | | | | Did Not Play | | | | | |
| Dec. 31 | NO | | | | | Did Not Play | | | | | |
| TOTALS | | 163 | 96 | 58.9 | 1,103 | 6.8 | 7 | 3 | 0 | 7-34 | 86.0 |

| 2016 (W/ | N.Y. JETS) | | | | PASS | ING | | | | | |
|----------|------------|-----|-----|------|-------|--------------|----|-----|----|--------|--------|
| DATE | OPP | ATT | CMP | PCT | YDS | YDS/ATT | TD | INT | LG | SK-YDS | RATING |
| Sept. 11 | CIN | 35 | 19 | 54.3 | 189 | 5.4 | 2 | 1 | 24 | 1-1 | 77.0 |
| Sept. 15 | @BUF | 34 | 24 | 70.6 | 374 | 11.0 | 1 | 0 | 37 | 1-4 | 116.5 |
| Sept. 25 | @KC | 44 | 20 | 45.5 | 188 | 4.3 | 0 | 6 | 31 | 0-0 | 18.2 |
| Oct. 2 | SEA | 41 | 23 | 56.1 | 261 | 6.4 | 1 | 3 | 41 | 4-14 | 53.0 |
| Oct. 9 | @PIT | 38 | 25 | 65.8 | 255 | 6.7 | 1 | 0 | 19 | 3-11 | 93.6 |
| Oct. 17 | @ARI | 31 | 16 | 51.6 | 174 | 5.6 | 0 | 1 | 36 | 0-0 | 55.0 |
| Oct. 23 | BAL | 14 | 9 | 64.3 | 120 | 8.6 | 1 | 0 | 31 | 3-15 | 115.2 |
| Oct. 30 | @CLE | 34 | 16 | 47.1 | 228 | 6.7 | 1 | 0 | 57 | 2-6 | 79.0 |
| Nov. 6 | @MIA | 27 | 16 | 59.3 | 194 | 7.2 | 1 | 2 | 27 | 3-22 | 62.9 |
| Nov. 13 | LA | | | | | Did Not Play | | | | | |
| Nov. 27 | NE | 32 | 22 | 68.8 | 269 | 8.4 | 2 | 0 | 40 | 1-0 | 115.2 |
| Dec. 5 | IND | 12 | 5 | 41.7 | 81 | 6.8 | 0 | 1 | 40 | 0-0 | 30.2 |
| Dec. 11 | @SF | | | | | Did Not Play | | | | | |
| Dec. 17 | MIA | 10 | 5 | 50.0 | 31 | 3.1 | 0 | 1 | 13 | 0-0 | 17.1 |
| Dec. 24 | @NE | 21 | 8 | 38.1 | 136 | 6.5 | 0 | 2 | 30 | 0-0 | 21.2 |
| Jan. 1 | BUF | 30 | 20 | 66.7 | 210 | 7.0 | 2 | 0 | 51 | 1-8 | 109.0 |
| TOTALS | | 403 | 228 | 56.6 | 2,710 | 6.7 | 12 | 17 | 57 | 19-81 | 69.6 |

| 2015 (W/ | N.Y. JETS) | | | | PASS | ING | | | | | |
|----------|------------|-----|-----|------|-------|---------|----|-----|-----|--------|--------|
| DATE | OPP | ATT | CMP | PCT | YDS | YDS/ATT | TD | INT | LG | SK-YDS | RATING |
| Sept. 13 | CLE | 24 | 15 | 62.5 | 179 | 7.5 | 2 | 1 | 43 | 0-0 | 95.7 |
| Sept. 21 | @IND | 34 | 22 | 64.7 | 244 | 7.2 | 2 | 1 | 42 | 1-1 | 93.3 |
| Sept. 27 | PHI | 58 | 35 | 60.3 | 283 | 4.9 | 2 | 3 | 26 | 1-7 | 62.6 |
| Oct. 4 | @MIA | 29 | 16 | 55.2 | 218 | 7.5 | 1 | 1 | 58 | 0-0 | 76.5 |
| Oct. 18 | WAS | 26 | 19 | 73.1 | 253 | 9.7 | 2 | 1 | 35t | 0-0 | 113.1 |
| Oct. 25 | @NE | 39 | 22 | 56.4 | 295 | 7.6 | 2 | 0 | 29 | 2-12 | 97.7 |
| Nov. 1 | @OAK | 5 | 4 | 80.0 | 46 | 9.2 | 0 | 0 | 25 | 0-0 | 105.0 |
| Nov. 8 | JAX | 34 | 21 | 61.8 | 272 | 8.0 | 2 | 0 | 44 | 2-11 | 106.5 |
| Nov. 12 | BUF | 34 | 15 | 44.1 | 193 | 5.7 | 2 | 2 | 36 | 1-3 | 57.6 |
| Nov. 22 | @H0U | 39 | 19 | 48.7 | 216 | 5.5 | 1 | 2 | 25 | 3-19 | 52.9 |
| Nov. 29 | MIA | 37 | 22 | 59.5 | 277 | 7.5 | 4 | 0 | 47 | 1-3 | 118.9 |
| Dec. 6 | @NYG | 50 | 36 | 72.0 | 390 | 7.8 | 2 | 0 | 28 | 3-17 | 107.9 |
| Dec. 13 | TEN | 36 | 21 | 58.3 | 263 | 7.3 | 3 | 0 | 69t | 1-7 | 108.9 |
| Dec. 19 | @DAL | 39 | 26 | 66.7 | 299 | 7.7 | 1 | 1 | 43 | 2-0 | 87.4 |
| Dec. 27 | NE | 41 | 26 | 63.4 | 296 | 7.2 | 3 | 0 | 48 | 1-11 | 109.4 |
| Jan. 3 | @BUF | 37 | 16 | 43.2 | 181 | 4.9 | 2 | 3 | 41 | 1-3 | 42.7 |
| TOTALS | | 562 | 335 | 59.6 | 3,905 | 6.9 | 31 | 15 | 69t | 19-94 | 88.0 |

| 2014 (w/ | HOUSTON) | | | | PASS | SING | | | | | |
|----------|----------|-----|-----|------|-------|---------------|----|-----|-----|--------|--------|
| DATE | OPP | ATT | CMP | PCT | YDS | YDS/ATT | TD | INT | LG | SK-YDS | RATING |
| Sept. 7 | WAS | 22 | 14 | 63.6 | 206 | 9.4 | 1 | 0 | 76t | 0-0 | 109.3 |
| Sept. 14 | @0AK | 19 | 14 | 73.7 | 139 | 7.3 | 2 | 0 | 26 | 0-0 | 129.1 |
| Sept. 21 | NYG | 34 | 20 | 58.8 | 289 | 8.5 | 1 | 3 | 49 | 2-7 | 59.6 |
| Sept. 28 | BUF | 37 | 25 | 67.6 | 268 | 7.2 | 1 | 2 | 35t | 3-4 | 75.1 |
| Oct. 5 | @DAL | 25 | 16 | 64.0 | 154 | 6.2 | 0 | 1 | 20 | 0-0 | 64.4 |
| Oct. 9 | IND | 23 | 15 | 65.2 | 212 | 9.2 | 1 | 0 | 40 | 5-16 | 109.3 |
| Oct. 20 | @PIT | 32 | 21 | 65.6 | 262 | 8.2 | 2 | 1 | 32 | 1-1 | 98.7 |
| Oct. 26 | @TEN | 35 | 19 | 54.3 | 227 | 6.5 | 1 | 0 | 23 | 5-34 | 83.9 |
| Nov. 2 | PHI | 27 | 13 | 48.1 | 203 | 7.5 | 2 | 1 | 56t | 4-21 | 82.8 |
| Nov. 16 | @CLE | | | | | Did Not Play | | | | | |
| Nov. 23 | CIN | | | | | Did Not Play | | | | | |
| Nov. 30 | TEN | 33 | 24 | 72.7 | 358 | 10.8 | 6 | 0 | 58t | 0-0 | 147.5 |
| Dec. 7 | @JAX | 19 | 13 | 68.4 | 135 | 7.1 | 0 | 0 | 28 | 1-0 | 88.7 |
| Dec. 14 | @IND | 6 | 3 | 50.0 | 30 | 5.0 | 0 | 0 | 16 | 0-0 | 64.6 |
| Dec. 21 | BAL | | | | - 1 | njured Reserv | е | | | | |
| Dec. 28 | JAX | | | | - 1 | njured Reserv | е | | | | |
| TOTALS | | 312 | 197 | 63.1 | 2,483 | 8.0 | 17 | 8 | 76t | 21-83 | 95.3 |

| 2013 (W/ | TENNESSEE) | | | | PASS | SING | | | | | |
|----------|------------|-----|-----|------|-------|--------------|----|-----|-----|--------|--------|
| DATE | OPP | ATT | CMP | PCT | YDS | YDS/ATT | TD | INT | LG | SK-YDS | RATING |
| Sept. 8 | @PIT | | | | | Did Not Play | | | | | |
| Sept. 15 | @H0U | | | | | Did Not Play | | | | | |
| Sept. 22 | SD | | | | | Did Not Play | | | | | |
| Sept. 29 | NYJ | 8 | 3 | 37.5 | 108 | 13.5 | 1 | 0 | 77t | 0-0 | 125.0 |
| Oct. 6 | KC | 41 | 21 | 51.2 | 247 | 6.0 | 1 | 2 | 49t | 3-13 | 57.7 |
| Oct. 13 | @SEA | 29 | 17 | 58.6 | 171 | 5.9 | 0 | 2 | 32 | 3-14 | 46.8 |
| Oct. 20 | SF | | | | | Did Not Play | | | | | |
| Nov. 3 | @STL | | | | | Did Not Play | | | | | |
| Nov. 10 | JAX | 33 | 22 | 66.7 | 264 | 8.0 | 2 | 0 | 40 | 1-9 | 111.2 |
| Nov. 14 | IND | 28 | 22 | 78.6 | 222 | 7.9 | 1 | 0 | 42 | 2-4 | 111.6 |
| Nov. 24 | @0AK | 42 | 30 | 71.4 | 320 | 7.6 | 2 | 0 | 54t | 2-8 | 109.2 |
| Dec. 1 | @IND | 37 | 21 | 56.8 | 201 | 5.4 | 1 | 3 | 35 | 1-16 | 47.2 |
| Dec. 8 | @DEN | 24 | 13 | 54.2 | 172 | 7.2 | 1 | 1 | 57 | 2-14 | 73.6 |
| Dec. 15 | ARI | 58 | 36 | 62.1 | 402 | 6.9 | 4 | 2 | 33 | 3-8 | 91.3 |
| Dec. 22 | @JAX | 26 | 17 | 65.4 | 181 | 7.0 | 1 | 1 | 30t | 3-17 | 82.4 |
| Dec. 29 | HOU | 24 | 15 | 62.5 | 166 | 6.9 | 0 | 1 | 34 | 1-6 | 65.6 |
| TOTALS | | 350 | 217 | 62.0 | 2,454 | 7.0 | 14 | 12 | 77t | 21-109 | 82.0 |

| 2012 (W/ | BUFFALO) | | | | PASS | ING | | | | | |
|----------|----------|-----|-----|------|-------|---------|----|-----|-----|--------|--------|
| DATE | OPP | ATT | CMP | PCT | YDS | YDS/ATT | TD | INT | LG | SK-YDS | RATING |
| Sept. 9 | @NYJ | 32 | 18 | 56.3 | 195 | 6.1 | 3 | 3 | 30 | 0-0 | 66.5 |
| Sept. 16 | KC | 19 | 10 | 52.6 | 178 | 9.4 | 2 | 0 | 49t | 0-0 | 120.1 |
| Sept. 23 | @CLE | 35 | 22 | 62.9 | 208 | 5.9 | 3 | 0 | 32t | 1-2 | 107.8 |
| Sept. 30 | NE | 39 | 22 | 56.4 | 350 | 9.0 | 4 | 4 | 68t | 3-10 | 81.1 |
| Oct. 7 | @SF | 26 | 16 | 61.5 | 126 | 4.8 | 0 | 1 | 20 | 1-11 | 57.5 |
| Oct. 14 | @ARI | 32 | 18 | 56.3 | 153 | 4.8 | 0 | 0 | 23 | 2-12 | 68.9 |
| Oct. 21 | TEN | 35 | 27 | 77.1 | 225 | 6.4 | 3 | 1 | 27t | 1-9 | 109.8 |
| Nov. 4 | @H0U | 38 | 25 | 65.8 | 239 | 6.3 | 0 | 0 | 28 | 4-9 | 83.1 |
| Nov. 11 | @NE | 40 | 27 | 67.5 | 337 | 8.4 | 2 | 1 | 25 | 3-18 | 99.7 |
| Nov. 15 | MIA | 27 | 17 | 63.0 | 168 | 6.2 | 0 | 0 | 24 | 3-7 | 80.5 |
| Nov. 25 | @IND | 33 | 17 | 51.5 | 180 | 5.5 | 1 | 1 | 63 | 2-11 | 65.2 |
| Dec. 2 | JAC | 17 | 9 | 52.9 | 112 | 6.6 | 2 | 1 | 51 | 0-0 | 88.4 |
| Dec. 9 | STL | 33 | 25 | 75.8 | 247 | 7.5 | 1 | 1 | 34 | 5-27 | 93.9 |
| Dec. 16 | SEA | 38 | 21 | 55.3 | 217 | 5.7 | 1 | 2 | 25 | 3-32 | 58.8 |
| Dec. 23 | @MIA | 35 | 20 | 57.1 | 240 | 6.9 | 1 | 1 | 41 | 2-13 | 75.9 |
| Dec. 30 | NYJ | 26 | 12 | 46.2 | 225 | 8.7 | 1 | 0 | 66t | 0-0 | 89.4 |
| TOTALS | | 505 | 306 | 60.6 | 3,400 | 6.7 | 24 | 16 | 68t | 30-161 | 83.3 |
| | | | | | | | | | | | |

| 2011 (w/ | BUFFALO) | | | | PASS | ING | | | | | |
|----------|----------|-----|-----|------|-------|---------|----|-----|-----|--------|--------|
| DATE | OPP | ATT | CMP | PCT | YDS | YDS/ATT | TD | INT | LG | SK-YDS | RATING |
| Sept. 11 | @KC | 25 | 17 | 68.0 | 208 | 8.3 | 4 | 0 | 35 | 1-7 | 133.0 |
| Sept. 18 | OAK | 46 | 28 | 60.9 | 264 | 5.7 | 3 | 1 | 19 | 0-0 | 89.4 |
| Sept. 25 | NE | 40 | 27 | 67.5 | 369 | 9.2 | 2 | 2 | 48 | 0-0 | 92.6 |
| Oct. 2 | @CIN | 34 | 20 | 58.8 | 199 | 5.9 | 0 | 0 | 44 | 1-9 | 75.5 |
| Oct. 9 | PHI | 27 | 21 | 77.8 | 193 | 7.1 | 1 | 1 | 49 | 1-5 | 93.4 |
| Oct. 16 | @NYG | 30 | 21 | 70.0 | 244 | 8.1 | 2 | 2 | 60t | 3-25 | 88.8 |
| Oct. 30 | WAS | 27 | 21 | 77.8 | 262 | 9.7 | 2 | 1 | 46 | 2-10 | 116.4 |
| Nov. 6 | NYJ | 31 | 15 | 48.4 | 191 | 6.2 | 1 | 2 | 52 | 0-0 | 51.9 |
| Nov. 13 | @DAL | 31 | 20 | 64.5 | 146 | 4.7 | 1 | 3 | 21 | 1-10 | 46.6 |
| Nov. 20 | @MIA | 39 | 20 | 51.3 | 209 | 5.4 | 0 | 2 | 31 | 2-11 | 45.8 |
| Nov. 27 | @NYJ | 39 | 26 | 66.7 | 264 | 6.8 | 3 | 0 | 36t | 3-14 | 111.5 |
| Dec. 4 | TEN | 46 | 29 | 63.0 | 288 | 6.3 | 1 | 0 | 29 | 1-6 | 88.0 |
| Dec. 11 | @SD | 34 | 13 | 38.2 | 176 | 5.2 | 0 | 2 | 53 | 1-10 | 31.0 |
| Dec. 18 | MIA | 47 | 31 | 66.0 | 316 | 6.7 | 2 | 3 | 28 | 3-25 | 72.7 |
| Dec. 24 | DEN | 27 | 15 | 55.6 | 196 | 7.3 | 0 | 0 | 55 | 1-5 | 78.6 |
| Jan. 1 | @NE | 46 | 29 | 63.0 | 307 | 6.7 | 2 | 4 | 29 | 2-11 | 60.7 |
| TOTALS | | 569 | 353 | 62.0 | 3,832 | 6.7 | 24 | 23 | 60t | 22-148 | 79.1 |

| 2010 (W/I | BUFFALO) | | | | PASS | SING | | | | | |
|-----------|----------|-----|-----|------|-------|--------------|----|-----|-----|--------|--------|
| DATE | OPP | ATT | CMP | PCT | YDS | YDS/ATT | TD | INT | LG | SK-YDS | RATING |
| Sept. 12 | MIA | | | | | Did Not Play | | | | | |
| Sept. 19 | @GB | | | | | Did Not Play | | | | | |
| Sept. 26 | @NE | 28 | 20 | 71.4 | 247 | 8.8 | 2 | 2 | 37t | 1-7 | 92.4 |
| Oct. 3 | NYJ | 27 | 12 | 44.4 | 128 | 4.7 | 2 | 0 | 37 | 3-19 | 83.6 |
| Oct. 10 | JAC | 30 | 20 | 66.7 | 220 | 7.3 | 3 | 0 | 45t | 3-24 | 121.5 |
| Oct. 24 | @BAL | 43 | 29 | 67.4 | 382 | 8.9 | 4 | 2 | 43 | 1-0 | 106.9 |
| Oct. 31 | @KC | 48 | 24 | 50.0 | 223 | 4.6 | 1 | 1 | 37 | 3-32 | 61.4 |
| Nov. 7 | CHI | 51 | 31 | 60.8 | 299 | 5.9 | 1 | 2 | 45 | 1-5 | 67.4 |
| Nov. 14 | DET | 24 | 12 | 50.0 | 146 | 6.1 | 1 | 0 | 43 | 1-7 | 83.0 |
| Nov. 21 | @CIN | 34 | 21 | 61.8 | 316 | 9.3 | 4 | 2 | 54 | 1-8 | 107.0 |
| Nov. 28 | PIT | 45 | 23 | 51.1 | 265 | 5.9 | 1 | 1 | 65t | 2-10 | 67.4 |
| Dec. 5 | @MIN | 25 | 15 | 60.0 | 158 | 6.3 | 1 | 1 | 28 | 1-3 | 75.1 |
| Dec. 12 | CLE | 23 | 14 | 60.9 | 142 | 6.2 | 1 | 0 | 35 | 2-11 | 93.0 |
| Dec. 19 | @MIA | 26 | 16 | 61.5 | 223 | 8.6 | 2 | 1 | 29 | 2-12 | 98.7 |
| Dec. 26 | NE | 37 | 18 | 48.6 | 251 | 6.8 | 0 | 3 | 41 | 3-7 | 37.1 |
| Jan. 2 | @NYJ | | | | | Inactive | | | | | |
| TOTALS | | 441 | 255 | 57.8 | 3,000 | 6.8 | 23 | 15 | 65t | 22-148 | 81.8 |

| 2009 (w/l | BUFFALO) | | | | PASS | ING | | | | | |
|------------------|----------|-----|-----|------|-------|--------------|----|-----|-----|--------|--------|
| DATE | OPP | ATT | CMP | PCT | YDS | YDS/ATT | TD | INT | LG | SK-YDS | RATING |
| Sept. 14 | @NE | | | | | Did Not Play | | | | | |
| Sept. 20 | TB | | | | | Did Not Play | | | | | |
| Sept. 27 | NO | | | | | Did Not Play | | | | | |
| Oct. 4 | @MIA | | | | | Did Not Play | | | | | |
| Oct. 11 | CLE | | | | | Did Not Play | | | | | |
| Oct. 18 | @NYJ | 25 | 10 | 40.0 | 116 | 4.6 | 1 | 1 | 37t | 0-0 | 51.4 |
| Oct. 25 | @CAR | 22 | 11 | 50.0 | 123 | 5.6 | 1 | 0 | 50 | 2-9 | 82.2 |
| Nov. 1 | HOU | 23 | 15 | 65.2 | 117 | 5.1 | 0 | 2 | 24 | 2-10 | 41.4 |
| Nov. 15 | @TEN | 7 | 2 | 28.6 | 6 | 0.9 | 0 | 1 | 5 | 0-0 | 0.0 |
| Nov. 22 | @JAC | 31 | 18 | 58.1 | 297 | 9.6 | 1 | 2 | 98t | 2-7 | 74.3 |
| Nov. 29 | MIA | 26 | 17 | 65.4 | 246 | 9.5 | 1 | 1 | 51t | 6-39 | 92.8 |
| Dec. 3 | NYJ | 23 | 9 | 39.1 | 98 | 4.3 | 0 | 1 | 38 | 3-27 | 34.3 |
| Dec. 13 | @KC | 20 | 12 | 60.0 | 86 | 4.3 | 1 | 1 | 17 | 2-13 | 65.8 |
| Dec. 20 | NE | 25 | 17 | 68.0 | 178 | 7.1 | 1 | 1 | 29 | 4-22 | 85.1 |
| Dec. 27 | @ATL | | | | | Inactive | | | | | |
| Jan. 3 | IND | 25 | 16 | 64.0 | 155 | 6.2 | 3 | 0 | 41t | 0-0 | 120.8 |
| TOTALS | | 227 | 127 | 55.9 | 1,422 | 6.3 | 9 | 10 | 98t | 21-127 | 69.7 |

| 2008 (w/ | CINCINNATI) | | | | PASS | SING | | | | | |
|----------|-------------|-----|-----|------|-------|--------------|----|-----|-----|--------|--------|
| DATE | OPP | ATT | CMP | PCT | YDS | YDS/ATT | TD | INT | LG | SK-YDS | RATING |
| Sept. 7 | @BAL | | | | | Did Not Play | | | | | |
| Sept. 14 | TEN | 0 | 0 | - | 0 | - ' | 0 | 0 | - | 0-0 | - |
| Sept. 21 | @NYG | | | | | Did Not Play | | | | | |
| Sept. 28 | CLE | 35 | 21 | 60.0 | 156 | 4.5 | 1 | 3 | 22 | 3-14 | 44.5 |
| Oct. 5 | @DAL | | | | | Did Not Play | | | | | |
| Oct. 12 | @NYJ | 33 | 20 | 60.6 | 152 | 4.6 | 0 | 0 | 16 | 5-24 | 71.8 |
| Oct. 19 | PIT | 35 | 21 | 60.0 | 164 | 4.7 | 1 | 0 | 19 | 7-47 | 81.1 |
| Oct. 26 | @H0U | 32 | 20 | 62.5 | 155 | 4.8 | 0 | 2 | 14 | 2-7 | 48.3 |
| Nov. 2 | JAC | 31 | 21 | 67.7 | 162 | 5.2 | 2 | 1 | 22 | 2-9 | 88.4 |
| Nov. 16 | PHI | 44 | 29 | 65.9 | 261 | 5.9 | 1 | 0 | 26t | 8-35 | 89.3 |
| Nov. 20 | @PIT | 37 | 20 | 54.1 | 168 | 4.5 | 1 | 1 | 31 | 1-3 | 63.8 |
| Nov. 30 | BAL | 31 | 12 | 38.7 | 124 | 4.0 | 0 | 0 | 46 | 3-22 | 51.0 |
| Dec. 7 | @IND | 26 | 18 | 69.2 | 170 | 6.5 | 0 | 2 | 26 | 4-23 | 55.0 |
| Dec. 14 | WAS | 29 | 16 | 55.2 | 209 | 7.2 | 1 | 0 | 79 | 2-5 | 89.6 |
| Dec. 21 | @CLE | 9 | 5 | 55.6 | 55 | 6.1 | 1 | 0 | 20t | 0-0 | 110.9 |
| Dec. 28 | KC | 30 | 18 | 60.0 | 129 | 4.3 | 0 | 0 | 16 | 1-4 | 70.0 |
| TOTALS | | 372 | 221 | 59.4 | 1,905 | 5.1 | 8 | 9 | 79 | 38-193 | 70.0 |

WILLIAM GHOLSTON DEFENSIVE END HT. 6-6 WT. 281 DOB: 7/31/91 NFL: 6TH YEAR ACQ: D4B, 2013 COLLEGE: MICHIGAN STATE

ACQUIRED BY BUCS:

x Selected in the fourth round (126th overall) of the 2013 NFL Draft by the Buccaneers.

CAREER HIGHLIGHTS:

- x Has played in 87 career games, including 48 starts, totaling 234 tackles, 11.0 sacks, eight passes defensed, two forced fumbles, one fumble recovery, and four blocked kicks.
- X His four blocked kicks since 2014 are tied for third in the NFL during that span.
- x Registered first career forced fumble in win at Philadelphia (11/22/15).
- x Recorded first career partial sack on Monday Night Football against Miami (11/11/13).
- x Made first career start at St. Louis (12/22/13).
- x Made NFL debut at New England (9/22/13).
- x Registered first career blocked field goal vs. Baltimore (10/12/14).
- X Blocked extra point at New Orleans (9/20/15).
- Posted first career multi-sack game with two in win vs. Atlanta (12/6).

2018 HIGHLIGHTS:

- x Played in 16 games, with two starts, recording 10 tackles, one sack, one forced fumble, and one pass defensed.
- x Played in a reserve role in season-opening win at New Orleans (9/9).
- x Recorded one tackle and two quarterback hits in win vs. Philadelphia (9/16).
- x Started at defensive tackle vs. Pittsburgh (9/24), recording two tackles and two quarterback hits.
- x Started at defensive tackle at Chicago (9/30) and registered one tackle.
- Posted one sack (Baker Mayfield) in win vs. Cleveland (10/21).
- x Registered one tackle at Cincinnati (10/28).
- x Played in reserve role at Carolina (11/4).
- x Logged two tackles vs. Washington (11/11).
- x Recorded one tackle at New York Giants (11/18).

- x Played in reserve role in win vs. San Francisco (11/25) and recorded one quarterback hit.
- x Registered one tackle and one quarterback hit in reserve role in win vs. Carolina (12/2).

COLLEGE:

- x Started 24-of-36 games he played at Michigan State (2010-12), totaling 142 tackles, 13 passes defensed, 10.0 sacks, two forced fumbles, one fumble recovery and 30.0 tackles for loss.
- x Entered the NFL Draft after his junior season
- x Finished his Michigan State career ranked 10th in school history in tackles for loss (30.0).
- x Recorded 10 passes defensed in 2012, the most by a defensive lineman in Spartans history and the most amongst FBS defensive linemen.
- x Two-time winner of the Danziger Award for defense (most outstanding Detroit-area player).
- x Led the Spartans in sacks (4.5) and tackles for loss (13.0) as a junior.
- x Earned second-team All-Big Ten honors from the media, while earning honorable mention from the league's coaches in 2012. Earned second-team All-Big Ten Honors from Phil Steele.
- X Named a quarterfinalist for the Lombardi Award (college lineman of the year) in 2012.
- Chosen as Defensive Player of the Game in the 2012 Buffalo Wild Wings Bowl.
- x Tallied 16.0 tackles for loss as a sophomore, tied for the seventh-most in Michigan State single-season history.
- x Recorded 5.0 tackles for loss in the 2012 Outback Bowl, the third-most in Michigan State history and the most ever in a bowl game, earning a spot on the ESPN.com and Yahoo! Sports All-Bowl teams.
- x Named All-Big Ten second team by coaches and media, while also being selected for the second-team All-Big Ten by Yahoo! Sports as a sophomore.
- x Selected to the CollegeFootballNews.com's secondteam All-Sophomore team in 2011.
- X Led the team in tackles for loss (16.0), the seventhmost in Michigan State history.
- x Majored in human development and family studies.

PERSONAL:

- x Attended Southeastern High School (Detroit, Michigan).
- X Chosen as an All-American by EA Sports, MaxPreps. SuperPrep and PrepStar (Dream Team).
- x Ranked as a Top 60 recruit by Tom Lemming (No. 12), Rivals.com (No. 21), Lindy's (No. 21), Athlon Sports (No. 24), Scout.com (No. 29), ESPNU (No. 42) and Sporting News (No. 60).
- x Ranked as one of the top defensive ends in the country by Tom Lemming (No. 3), Rivals.com (No. 3, strongside), Scouts, Inc. (No. 3), Scout.com (No. 4), Lindy's (No. 5) and Athlon Sports (No. 5).
- x Rated as the top player in the state of Michigan by the Detroit News, Detroit Free Press, Rivals.com, Scout.com and Lansing State Journal.
- x Recorded 115 tackles as a senior, including 44.0 for loss, 27.0 sacks, 10 forced fumbles, two blocked punts and an interception returned for a touchdown.
- x Led the Public School League in tackles (101) and sacks (15.0) as a junior, while also tallying 37.0 tackles for loss.
- x Transferred from Mumford High School (Detroit, Michigan) following his sophomore season.
- X During his two seasons at Mumford, Gholston played both ways, recording 183 tackles, 28.0 sacks and two interceptions to go along with 55 catches for 970 yards and 14 touchdowns.
- X Cousin Vernon Gholston was a first-round selection of the New York Jets in the 2008 NFL Draft.
- X Born William Gholston on July 31, 1991, in Detroit, Michigan.

COMMUNITY:

- x In December 2017, partnered with United Healthcare to build a playground along the historic Clarence Fort Freedom Trail in Tampa.
- x Served as an honorary starter with his mother, Dawn Ward, a breast cancer survivor at the Buccaneers annual Treasure Chest 5K, 10K, Fun Run & Corporate Challenge in October 2017.
- x In November 2015, helped deliver canned goods and toys to Metropolitan Ministries for the annual Raymond James "Sack Hunger Stack Toys" program.

- x Along with the defensive line, purchased toys and hosted a surprise shopping spree for underprivileged families in the "D-Line Does Christmas" event in December 2013-17.
- x Helped hand out candy to trick-or-treaters from Buccaneers Academy schools attending Lowry Park Zoo's ZooBoo KIDS Halloween event in October 2015.
- x Paired up with United Way volunteers and students to install a "Learning Garden" at Davis Elementary in September 2015.
- x Had his head shaved by children battling cancer for the Buccaneers Cut for a Cure in 2014, 2015 and 2016 to raise funds and awareness for the National Pediatric Cancer Foundation.
- x In October 2014, visited Metropolitan Ministries to play games with children for the Ministries' annual Fall Festival.
- x In September 2014, participated in a Buccaneers Academy ribbon-cutting ceremony and helped build an outdoor class at Sheehy Elementary in Tampa.
- x In September 2014, interacted with military members stationed overseas through a Pro vs. GI Joe event at the Buccaneers-sponsored USO Welcome Center at Tampa International Airport.
- x In February 2014 presented students at Pizzo Elementary with \$2,000-worth of PE equipment for winning the Buccaneers PLAY 60 Challenge.
- x As part of the 2013 Buccaneers Rookie Club, took part in a variety of community service events, including: visiting patients at St. Joseph's Children's Hospital in Tampa; hosting an ice cream social for military veterans at James Haley VA Hospital; participating in a team-building scavenger hunt with the Boys & Girls Clubs of Tampa at Busch Gardens; hosting a bowling outing with Big Brothers/Big Sisters of Tampa Bay; challenging youths from the Central City YMCA in games at a local arcade; visiting local servicemen and servicewomen at MacDill Air Force Base; hosting a "Salute to Service" Barbecue with USAA at U.S. Coast Guard Sector St. Petersburg; greeting veterans at Bay Pines VA Hospital; visiting young patients over the holidays at All Children's Hospital; and singing Christmas carols to residents at Westminster Palms Retirement Home

GHOLSTON'S CAREER STATISTICS

| | | | | | | | | | | | | | | | | | | ST | |
|------------|-----------|----|----|---------------|------|------|------|------|----|---------|----|----|---------|----|----|-----|---|----|---|
| | | | | INTERCEPTIONS | | | | | | FUMBLES | | | TACKLES | | | | | | |
| YEAR | TEAM | GP | GS | TOT | SOLO | ASST | SK | YDS | NO | YDS | LG | TD | PD | FF | FR | YDS | T | S | Α |
| 2013 | Tampa Bay | 12 | 2 | 31 | 15 | 16 | 2.0 | 14.0 | 0 | 0 | 0 | 0 | 3 | 0 | 0 | 0 | 0 | 0 | 0 |
| 2014 | Tampa Bay | 15 | 9 | 42 | 28 | 14 | 2.0 | 13.0 | 0 | 0 | 0 | 0 | 3 | 0 | 0 | 0 | 0 | 0 | 0 |
| 2015 | Tampa Bay | 16 | 11 | 67 | 47 | 20 | 3.0 | 7.0 | 0 | 0 | 0 | 0 | 2 | 1 | 0 | 0 | 0 | 0 | 0 |
| 2016 | Tampa Bay | 14 | 14 | 49 | 37 | 12 | 3.0 | 24.0 | 0 | 0 | 0 | 0 | 0 | 1 | 1 | 0 | 0 | 0 | 0 |
| 2017 | Tampa Bay | 14 | 14 | 36 | 21 | 15 | 0.0 | 0.0 | 0 | 0 | 0 | 0 | 0 | 0 | 0 | 0 | 0 | 0 | 0 |
| 2018 | Tampa Bay | 16 | 2 | 10 | 7 | 3 | 1.0 | 5.0 | 0 | 0 | 0 | 0 | 0 | 0 | 0 | 0 | 0 | 0 | 0 |
| NFL Totals | | 87 | 52 | 234 | 154 | 80 | 11.0 | 63.0 | 0 | 0 | 0 | 0 | 8 | 2 | 1 | 0 | 0 | 0 | 0 |

SINGLE-GAME HIGHS

Tackles: 11, at St. Louis, 12/17/15
Sacks: 2.0, vs. Atlanta, 12/6/13
Passes Defensed: 2, vs. San Francisco, 12/15/13
Fumble Recovery: 1, at Carolina, 10/10/16
Forced Fumble: 1, vs. Baltimore, 10/12/14
Blocked FG: 1, twice, last vs. Atlanta, 12/18/17
Blocked XP: 2, last at Carolina, 12/24/17

GHOLSTON'S GAME-BY-GAME STATISTICS

| | | Τ/ | | | | | | | | | | | | | | | | ST | | | | |
|----------|-------|---------|---|---|-----|-----|-----|----|----|---------------|----|----|----|----|----|---------|---|----|----------|--|--|--|
| | | TACKLES | | | | | | | | INTERCEPTIONS | | | | | | FUMBLES | | | TACKLES | | | |
| DATE | OPP | T | S | Α | TFL | SK | YDS | QH | NO | YDS | LG | TD | PD | FF | FR | YDS | T | S | <u>A</u> | | | |
| Sept. 9 | @N0 | 0 | 0 | 0 | 0 | 0 | 0 | 0 | 0 | 0 | 0 | 0 | 0 | 0 | 0 | 0 | 0 | 0 | 0 | | | |
| Sept. 16 | PHI | 1 | 1 | 0 | 0 | 0.0 | 0.0 | 2 | 0 | 0 | 0 | 0 | 0 | 0 | 0 | 0 | 0 | 0 | 0 | | | |
| Sept. 24 | PIT | 2 | 1 | 1 | 0 | 0.0 | 0.0 | 2 | 0 | 0 | 0 | 0 | 0 | 0 | 0 | 0 | 0 | 0 | 0 | | | |
| Sept. 30 | @CHI | 1 | 1 | 0 | 0 | 0.0 | 0.0 | 0 | 0 | 0 | 0 | 0 | 0 | 0 | 0 | 0 | 0 | 0 | 0 | | | |
| Oct. 14 | @ATL | 0 | 0 | 0 | 0 | 0.0 | 0.0 | 0 | 0 | 0 | 0 | 0 | 0 | 0 | 0 | 0 | 0 | 0 | 0 | | | |
| Oct. 21 | CLE | 1 | 1 | 0 | 1 | 1.0 | 5.0 | 1 | 0 | 0 | 0 | 0 | 0 | 0 | 0 | 0 | 0 | 0 | 0 | | | |
| Oct. 28 | @CIN | 1 | 0 | 1 | 0 | 0.0 | 0.0 | 0 | 0 | 0 | 0 | 0 | 0 | 0 | 0 | 0 | 0 | 0 | 0 | | | |
| Nov. 4 | @CAR | 0 | 0 | 0 | 0 | 0.0 | 0.0 | 0 | 0 | 0 | 0 | 0 | 0 | 0 | 0 | 0 | 0 | 0 | 0 | | | |
| Nov. 11 | WAS | 2 | 1 | 1 | 0 | 0.0 | 0.0 | 0 | 0 | 0 | 0 | 0 | 0 | 0 | 0 | 0 | 0 | 0 | 0 | | | |
| Nov. 18 | @NYG | 1 | 1 | 0 | 0 | 0.0 | 0.0 | 0 | 0 | 0 | 0 | 0 | 0 | 0 | 0 | 0 | 0 | 0 | 0 | | | |
| Nov. 25 | SF | 0 | 0 | 0 | 0 | 0.0 | 0.0 | 1 | 0 | 0 | 0 | 0 | 0 | 0 | 0 | 0 | 0 | 0 | 0 | | | |
| Dec. 2 | CAR | 1 | 1 | 0 | 0 | 0.0 | 0.0 | 1 | 0 | 0 | 0 | 0 | 0 | 0 | 0 | 0 | 0 | 0 | 0 | | | |
| Dec. 9 | NO NO | 0 | 0 | 0 | 0 | 0.0 | 0.0 | 0 | 0 | 0 | 0 | 0 | 0 | 0 | 0 | 0 | 0 | 0 | 0 | | | |
| Dec. 16 | @BAL | 0 | 0 | 0 | 0 | 0.0 | 0.0 | 0 | 0 | 0 | 0 | 0 | 0 | 0 | 0 | 0 | 0 | 0 | 0 | | | |
| Dec. 23 | @DAL | 0 | 0 | 0 | 0 | 0.0 | 0.0 | 0 | 0 | 0 | 0 | 0 | 0 | 0 | 0 | 0 | 0 | 0 | 0 | | | |
| Dec. 30 | ATL | 0 | 0 | 0 | 0 | 0.0 | 0.0 | 0 | 0 | 0 | 0 | 0 | 0 | 0 | 0 | 0 | 0 | 0 | 0 | | | |
| TOTALS | | 10 | 7 | 3 | 1 | 1.0 | 5.0 | 7 | 0 | 0 | 0 | 0 | 0 | 0 | 0 | 0 | 0 | 0 | 0 | | | |

| 2017 | | | | | | | | | | | | | | | | | | ST | |
|----------|------|----|-------|----|-----|-----|-----|----|----------|-------|--------|----|----|----|-------|-----|---|------|----|
| | | T. | ACKLI | ES | | | | | | INTER | CEPTIO | NS | | | FUMBL | .ES | T | ACKL | ES |
| DATE | OPP | T | S | Α | TFL | SK | YDS | QH | NO | YDS | LG | TD | PD | FF | FR | YDS | T | S | A_ |
| Sept. 17 | CHI | 5 | 2 | 3 | 1 | 0.0 | 0.0 | 0 | 0 | 0 | 0 | 0 | 0 | 0 | 0 | 0 | 0 | 0 | 0 |
| Sept. 24 | @MIN | 8 | 3 | 5 | 1 | 0.0 | 0.0 | 0 | 0 | 0 | 0 | 0 | 0 | 0 | 0 | 0 | 0 | 0 | 0 |
| Oct. 1 | NYG | 0 | 0 | 0 | 0 | 0.0 | 0.0 | 0 | 0 | 0 | 0 | 0 | 0 | 0 | 0 | 0 | 0 | 0 | 0 |
| Oct. 5 | NE | 3 | 1 | 2 | 0 | 0.0 | 0.0 | 0 | 0 | 0 | 0 | 0 | 0 | 0 | 0 | 0 | 0 | 0 | 0 |
| Oct. 15 | @ARI | 1 | 1 | 0 | 0 | 0.0 | 0.0 | 0 | 0 | 0 | 0 | 0 | 0 | 0 | 0 | 0 | 0 | 0 | 0 |
| Oct. 22 | @BUF | 2 | 2 | 0 | 0 | 0.0 | 0.0 | 0 | 0 | 0 | 0 | 0 | 0 | 0 | 0 | 0 | 0 | 0 | 0 |
| Oct. 29 | CAR | 3 | 2 | 1 | 0 | 0.0 | 0.0 | 0 | 0 | 0 | 0 | 0 | 0 | 0 | 0 | 0 | 0 | 0 | 0 |
| Nov. 5 | @N0 | 2 | 1 | 1 | 0 | 0.0 | 0.0 | 0 | 0 | 0 | 0 | 0 | 0 | 0 | 0 | 0 | 0 | 0 | 0 |
| Nov. 12 | NYJ | | | | | | | | Inactiv | е | | | | | | | | | |
| Nov. 19 | @MIA | | | | | | | | Inactive | е | | | | | | | | | |
| Nov. 26 | @ATL | 3 | 3 | 0 | 1 | 0.0 | 0.0 | 0 | 0 | 0 | 0 | 0 | 0 | 0 | 0 | 0 | 0 | 0 | 0 |
| Dec. 3 | @GB | 0 | 0 | 0 | 0 | 0.0 | 0.0 | 1 | 0 | 0 | 0 | 0 | 0 | 0 | 0 | 0 | 0 | 0 | 0 |
| Dec. 10 | DET | 0 | 0 | 0 | 0 | 0.0 | 0.0 | 0 | 0 | 0 | 0 | 0 | 0 | 0 | 0 | 0 | 0 | 0 | 0 |
| Dec. 18 | ATL | 4 | 4 | 0 | 1 | 0.0 | 0.0 | 0 | 0 | 0 | 0 | 0 | 0 | 0 | 0 | 0 | 0 | 0 | 0 |
| Dec. 24 | @CAR | 1 | 0 | 1 | 0 | 0.0 | 0.0 | 0 | 0 | 0 | 0 | 0 | 0 | 0 | 0 | 0 | 0 | 0 | 0 |
| Dec. 31 | NO | 4 | 2 | 2 | 0 | 0.0 | 0.0 | 0 | 0 | 0 | 0 | 0 | 0 | 0 | 0 | 0 | 0 | 0 | 0 |
| TOTALS | | 36 | 21 | 15 | 4 | 0.0 | 0.0 | 1 | 0 | 0 | 0 | 0 | 0 | 0 | 0 | 0 | 0 | 0 | 0 |
| | | | | | | | | | | | | | | | | | | | |

| 2016 | | | | | | | | | | | | | | | | | | ST | ` |
|----------|------|----|------|----|-----|-----|------|----|---------|-------|--------|----|----|----|-------|-----|---|-------|----|
| | | T | ACKL | ES | | | | | | INTER | CEPTIO | NS | | | FUMBL | ES | T | ACKLI | ES |
| DATE | OPP | T | S | Α | TFL | SK | YDS | QH | NO | YDS | LG | TD | PD | FF | FR | YDS | T | S | Α_ |
| Sept. 11 | @ATL | 0 | 0 | 0 | 0 | 0.0 | 0.0 | 0 | 0 | 0 | 0 | 0 | 0 | 0 | 0 | 0 | 0 | 0 | 0 |
| Sept. 18 | @ARI | 3 | 2 | 1 | 0 | 0.0 | 0.0 | 0 | 0 | 0 | 0 | 0 | 0 | 0 | 0 | 0 | 0 | 0 | 0 |
| Sept. 25 | LA | 6 | 6 | 0 | 0 | 0.0 | 0.0 | 0 | 0 | 0 | 0 | 0 | 0 | 0 | 0 | 0 | 0 | 0 | 0 |
| Oct. 2 | DEN | 3 | 2 | 1 | 1 | 0.5 | 5.5 | 2 | 0 | 0 | 0 | 0 | 0 | 0 | 0 | 0 | 0 | 0 | 0 |
| Oct. 10 | @CAR | 5 | 2 | 3 | 0 | 0.0 | 0.0 | 0 | 0 | 0 | 0 | 0 | 0 | 0 | 1 | 0 | 0 | 0 | 0 |
| Oct. 23 | @SF | 7 | 5 | 2 | 1 | 1.0 | 8.0 | 1 | 0 | 0 | 0 | 0 | 0 | 0 | 0 | 0 | 0 | 0 | 0 |
| Oct. 30 | OAK | 4 | 3 | 1 | 2 | 0.0 | 0.0 | 0 | 0 | 0 | 0 | 0 | 0 | 0 | 0 | 0 | 0 | 0 | 0 |
| Nov. 3 | ATL | 4 | 3 | 1 | 2 | 1.0 | 10.0 | 3 | 0 | 0 | 0 | 0 | 0 | 0 | 0 | 0 | 0 | 0 | 0 |
| Nov. 13 | CHI | 4 | 4 | 0 | 0 | 0.0 | 0.0 | 0 | 0 | 0 | 0 | 0 | 0 | 1 | 0 | 0 | 0 | 0 | 0 |
| Nov. 20 | @KC | 2 | 2 | 0 | 1 | 0.0 | 0.0 | 1 | 0 | 0 | 0 | 0 | 0 | 0 | 0 | 0 | 0 | 0 | 0 |
| Nov. 27 | SEA | 1 | 1 | 0 | 0 | 0.0 | 0.0 | 0 | 0 | 0 | 0 | 0 | 0 | 0 | 0 | 0 | 0 | 0 | 0 |
| Dec. 4 | @SD | 6 | 5 | 1 | 1 | 0.0 | 0.0 | 0 | 0 | 0 | 0 | 0 | 0 | 0 | 0 | 0 | 0 | 0 | 0 |
| Dec. 11 | NO | 1 | 0 | 1 | 0 | 0.0 | 0.0 | 0 | 0 | 0 | 0 | 0 | 0 | 0 | 0 | 0 | 0 | 0 | 0 |
| Dec. 18 | @DAL | 4 | 2 | 2 | 1 | 1.0 | 6.0 | 1 | 0 | 0 | 0 | 0 | 0 | 0 | 0 | 0 | 0 | 0 | 0 |
| Dec. 24 | @N0 | | | | | | | | Inactiv | 9 | | | | | | | | | |
| Jan. 1 | CAR | | | | | | | | Inactiv | 9 | | | | | | | | | |
| TOTALS | | 49 | 37 | 12 | 9 | 3.0 | 24.0 | 7 | 0 | 0 | 0 | 0 | 0 | 1 | 1 | 0 | 0 | 0 | 0 |
| | | | | | | | | | | | | | | | | | | | |

| 2015 | | | | | | | | | | | | | | | | | | ST | |
|----------|------|----|------|----|-----|-----|-----|----|----|--------|-------|----|----|-----|-------|-----|----|-------|----|
| | | T | ACKL | ES | | | | | | INTERO | EPTIO | NS | | - 1 | FUMBL | ES | T. | ACKLE | S |
| DATE | OPP | T | S | Α | TFL | SK | YDS | QH | NO | YDS | LG | TD | PD | FF | FR | YDS | T | S | A_ |
| Sept. 13 | TEN | 1 | 1 | 0 | 0 | 0.0 | 0.0 | 0 | 0 | 0 | 0 | 0 | 0 | 0 | 0 | 0 | 0 | 0 | 0 |
| Sept. 20 | @N0 | 6 | 3 | 3 | 0 | 0.0 | 0.0 | 0 | 0 | 0 | 0 | 0 | 0 | 0 | 0 | 0 | 0 | 0 | 0 |
| Sept. 27 | @H0U | 4 | 2 | 2 | 2 | 0.0 | 0.0 | 1 | 0 | 0 | 0 | 0 | 0 | 0 | 0 | 0 | 0 | 0 | 0 |
| Oct. 4 | CAR | 4 | 3 | 1 | 1 | 0.0 | 0.0 | 0 | 0 | 0 | 0 | 0 | 1 | 0 | 0 | 0 | 0 | 0 | 0 |
| Oct. 11 | JAC | 0 | 0 | 0 | 0 | 0.0 | 0.0 | 0 | 0 | 0 | 0 | 0 | 0 | 0 | 0 | 0 | 0 | 0 | 0 |
| Oct. 25 | @WAS | 2 | 2 | 0 | 1 | 0.0 | 0.0 | 0 | 0 | 0 | 0 | 0 | 0 | 0 | 0 | 0 | 0 | 0 | 0 |
| Nov. 1 | @ATL | 5 | 3 | 2 | 0 | 0.0 | 0.0 | 0 | 0 | 0 | 0 | 0 | 0 | 0 | 0 | 0 | 0 | 0 | 0 |
| Nov. 8 | NYG | 7 | 3 | 4 | 0 | 0.0 | 0.0 | 0 | 0 | 0 | 0 | 0 | 0 | 0 | 0 | 0 | 0 | 0 | 0 |
| Nov. 15 | DAL | 2 | 2 | 0 | 1 | 1.0 | 1.0 | 1 | 0 | 0 | 0 | 0 | 0 | 0 | 0 | 0 | 0 | 0 | 0 |
| Nov. 22 | @PHI | 5 | 5 | 0 | 0 | 0.0 | 0.0 | 1 | 0 | 0 | 0 | 0 | 0 | 1 | 0 | 0 | 0 | 0 | 0 |
| Nov. 29 | @IND | 4 | 3 | 1 | 0 | 0.0 | 0.0 | 2 | 0 | 0 | 0 | 0 | 1 | 0 | 0 | 0 | 0 | 0 | 0 |
| Dec. 6 | ATL | 3 | 2 | 1 | 2 | 2.0 | 6.0 | 3 | 0 | 0 | 0 | 0 | 0 | 0 | 0 | 0 | 0 | 0 | 0 |
| Dec. 13 | NO | 5 | 5 | 0 | 0 | 0.0 | 0.0 | 0 | 0 | 0 | 0 | 0 | 0 | 0 | 0 | 0 | 0 | 0 | 0 |
| Dec. 17 | @STL | 11 | 7 | 4 | 1 | 0.0 | 0.0 | 0 | 0 | 0 | 0 | 0 | 0 | 0 | 0 | 0 | 0 | 0 | 0 |
| Dec. 27 | CHI | 5 | 3 | 2 | 0 | 0.0 | 0.0 | 0 | 0 | 0 | 0 | 0 | 0 | 0 | 0 | 0 | 0 | 0 | 0 |
| Jan. 3 | @CAR | 3 | 3 | 0 | 0 | 0.0 | 0.0 | 0 | 0 | 0 | 0 | 0 | 0 | 0 | 0 | 0 | 0 | 0 | 0_ |
| TOTALS | | 67 | 47 | 20 | 8 | 3.0 | 7.0 | 8 | 0 | 0 | 0 | 0 | 2 | 1 | 0 | 0 | 0 | 0 | 0 |

| 2014 | | | | | | | | | | | | | | | | | | ST | |
|----------|------|----|------|----|-----|-----|------|----|---------|-------|--------|-----|----|-----|-------|-----|----|-------|----|
| | | T | ACKL | ES | | | | | | INTER | CEPTIO | INS | | - 1 | FUMBL | .ES | T. | ACKLE | ES |
| DATE | OPP | T | S | Α | TFL | SK | YDS | QH | NO | YDS | LG | TD | PD | FF | FR | YDS | T | S | A_ |
| Sept. 7 | CAR | | | | | | | | Inactiv | е | | | | | | | | | |
| Sept. 14 | STL | 7 | 5 | 2 | 1 | 1.0 | 5.0 | 1 | 0 | 0 | 0 | 0 | 0 | 0 | 0 | 0 | 0 | 0 | 0 |
| Sept. 18 | @ATL | 2 | 2 | 0 | 1 | 0.0 | 0.0 | 0 | 0 | 0 | 0 | 0 | 0 | 0 | 0 | 0 | 0 | 0 | 0 |
| Sept. 28 | @PIT | 4 | 2 | 2 | 0 | 0.0 | 0.0 | 0 | 0 | 0 | 0 | 0 | 0 | 0 | 0 | 0 | 0 | 0 | 0 |
| Oct. 5 | @N0 | 5 | 3 | 2 | 1 | 0.0 | 0.0 | 1 | 0 | 0 | 0 | 0 | 1 | 0 | 0 | 0 | 0 | 0 | 0 |
| Oct. 12 | BAL | 4 | 2 | 2 | 0 | 0.0 | 0.0 | 0 | 0 | 0 | 0 | 0 | 0 | 0 | 0 | 0 | 0 | 0 | 0 |
| Oct. 26 | MIN | 3 | 3 | 0 | 0 | 0.0 | 0.0 | 2 | 0 | 0 | 0 | 0 | 1 | 0 | 0 | 0 | 0 | 0 | 0 |
| Nov. 2 | @CLE | 6 | 3 | 3 | 2 | 0.0 | 0.0 | 1 | 0 | 0 | 0 | 0 | 0 | 0 | 0 | 0 | 0 | 0 | 0 |
| Nov. 9 | ATL | 1 | 0 | 1 | 0 | 0.0 | 0.0 | 0 | 0 | 0 | 0 | 0 | 0 | 0 | 0 | 0 | 0 | 0 | 0 |
| Nov. 16 | @WAS | 2 | 2 | 0 | 1 | 0.0 | 0.0 | 0 | 0 | 0 | 0 | 0 | 0 | 0 | 0 | 0 | 0 | 0 | 0 |
| Nov. 23 | @CHI | 1 | 1 | 0 | 0 | 0.0 | 0.0 | 0 | 0 | 0 | 0 | 0 | 0 | 0 | 0 | 0 | 0 | 0 | 0 |
| Nov. 30 | CIN | 0 | 0 | 0 | 0 | 0.0 | 0.0 | 0 | 0 | 0 | 0 | 0 | 1 | 0 | 0 | 0 | 0 | 0 | 0 |
| Dec. 7 | @DET | 5 | 3 | 2 | 1 | 1.0 | 8.0 | 1 | 0 | 0 | 0 | 0 | 0 | 0 | 0 | 0 | 0 | 0 | 0 |
| Dec. 14 | @CAR | 0 | 0 | 0 | 0 | 0.0 | 0.0 | 0 | 0 | 0 | 0 | 0 | 0 | 0 | 0 | 0 | 0 | 0 | 0 |
| Dec. 21 | GB | 0 | 0 | 0 | 0 | 0.0 | 0.0 | 0 | 0 | 0 | 0 | 0 | 0 | 0 | 0 | 0 | 0 | 0 | 0 |
| Dec. 28 | NO | 2 | 2 | 0 | 2 | 0.0 | 0.0 | 0 | 0 | 0 | 0 | 0 | 0 | 0 | 0 | 0 | 0 | 0 | 0_ |
| TOTALS | | 42 | 28 | 14 | 9 | 2.0 | 13.0 | 6 | 0 | 0 | 0 | 0 | 3 | 0 | 0 | 0 | 0 | 0 | 0 |
| | | | | | | | | | | | | | | | | | | | |

| 2013 | | т | ACKLI | 22 | | | | | | INTERO | FPTIN | NC | | | FUMBL | FS | т | ST ACKLE | 2 |
|----------|------|----|-------|----|-----|-----|------|----|----------|--------|-------|----|----|----|-------|-----|----|-------------|---|
| DATE | OPP | т. | S | A | TFL | SK | YDS | QH | NO | YDS | LG | TD | PD | FF | FR | YDS | т" | S | A |
| Sept. 8 | @NYJ | | | | | | | | Inactiv | e | | | | | | | | | |
| Sept. 15 | NO | | | | | | | | Inactiv | | | | | | | | | | |
| Sept. 22 | @NE | 1 | 0 | 1 | 0 | 0.0 | 0.0 | 0 | 0 | 0 | 0 | 0 | 0 | 0 | 0 | 0 | 0 | 0 | 0 |
| Sept. 29 | ARI | | | | | | | D | id Not P | lav | | | | | | | | | |
| Oct. 13 | PHI | | | | | | | _ | Inactiv | | | | | | | | | | |
| Oct. 20 | @ATL | 1 | 0 | 1 | 0 | 0.0 | 0.0 | 0 | 0 | 0 | 0 | 0 | 0 | 0 | 0 | 0 | 0 | 0 | 0 |
| Oct. 24 | CAR | 0 | 0 | 0 | 0 | 0.0 | 0.0 | 0 | 0 | 0 | 0 | 0 | 0 | 0 | 0 | 0 | 0 | 0 | 0 |
| Nov. 3 | @SEA | 2 | 1 | 1 | 0 | 0.0 | 0.0 | 0 | 0 | 0 | 0 | 0 | 0 | 0 | 0 | 0 | 0 | 0 | 0 |
| Nov. 11 | MIA | 1 | 0 | 1 | 0 | 0.5 | 4.0 | 1 | 0 | 0 | 0 | 0 | 0 | 0 | 0 | 0 | 0 | 0 | 0 |
| Nov. 17 | ATL | 2 | 1 | i | 0 | 0.0 | 0.0 | Ô | 0 | 0 | 0 | 0 | 0 | 0 | 0 | 0 | 0 | 0 | 0 |
| Nov. 24 | @DET | 1 | 1 | 0 | 0 | 0.0 | 0.0 | 1 | 0 | 0 | 0 | 0 | 0 | 0 | 0 | 0 | 0 | 0 | 0 |
| Dec. 1 | @CAR | 3 | 1 | 2 | 0 | 0.0 | 0.0 | 0 | 0 | 0 | 0 | 0 | 0 | 0 | 0 | 0 | 0 | 0 | 0 |
| Dec. 8 | BUF | 4 | 2 | 2 | 1 | 1.5 | 10.0 | 2 | 0 | 0 | 0 | 0 | 1 | 0 | 0 | 0 | 0 | 0 | 0 |
| Dec. 15 | SF | 8 | 5 | 3 | 1 | 0.0 | 0.0 | 0 | 0 | 0 | 0 | 0 | 2 | 0 | 0 | 0 | 0 | 0 | 0 |
| Dec. 22 | @STL | 6 | 3 | 3 | i | 0.0 | 0.0 | 0 | 0 | 0 | 0 | 0 | 0 | 0 | 0 | 0 | 0 | 0 | 0 |
| Dec. 29 | @N0 | 1 | 0 | 1 | 0 | 0.0 | 0.0 | 0 | 0 | 0 | 0 | 0 | 0 | 0 | 0 | 0 | 0 | 0 | 0 |
| TOTALS | | 30 | 14 | 16 | 3 | 2.0 | 14.0 | 4 | 0 | Ō | 0 | 0 | 3 | 0 | 0 | Ō | Ō | n | Ō |

CHRIS GODWIN WIDE RECEIVER NFL: 2ND YEAR ACO: D3A-2017 **COLLEGE: PENN STATE**

ACQUIRED BY BUCS:

X Selected in the third round (84th overall) of the 2017 NFL Draft by the Buccaneers.

AWARDS & ACCOLADES:

x NFC Offensive Player of the Week, Week 17, 2017.

CAREER HIGHLIGHTS:

- x Has played in 32 games, with seven starts, totaling 93 receptions for 1,367 yards (14.7 avg.) with eight receiving touchdowns.
- x Earned NFC Offensive Player of the Week against the New Orleans Saints (12/31/17), after catching seven passes for 111 yards and the game-winning touchdown with under a minute to play. It marked a career high in receptions, as well has his first career touchdown and first career 100-yard game.
- x Has four career 100-yard games (three in 2018, one in 2017).
- x Caught a touchdown in four straight games (Week 17, 2017-Week 3, 2018), tying the franchise record for most consecutive games with a touchdown catch.
- x Had a career-long 70-yard reception at Carolina (12/24/17).
- Made first career start against N.Y. Jets (11/12/17).
- x Caught first career pass against Minnesota, an 18yard reception (9/24/17).
- x Made NFL debut against Chicago (9/17/17).

2018 HIGHLIGHTS:

- x Played in all 16 games, with five starts, catching 59 passes for 842 yards (14.3 avg.) and seven touchdowns. Ranked second on the team in receiving vards and receiving touchdowns.
- x Caught three passes for 41 yards and one touchdown at New Orleans (9/9).
- x Against Philadelphia (9/16), recorded five catches for 56 yards and a touchdown.
- x On Monday Night Football against Pittsburgh (9/24), caught five passes for 74 yards and a touchdown.
- X Caught a touchdown in four straight games (Week 17, 2017-Week 3, 2018), tying the franchise record for most consecutive games with a touchdown catch.

- x At Chicago in Week 4 (9/30), caught two passes for 22 yards.
- x Had a team-leading six receptions for 56 yards and one touchdown at Atlanta (10/14).
- x Caught five passes for 59 yards in an overtime win against Cleveland (10/21).
- x At Cincinnati (10/28), had two catches for 32 yards and caught a two-point conversion to tie the game in the fourth quarter.
- X Had two catches for 40 yards at Carolina (11/4).
- x Registered second career 100-vard game in Week 10 against Washington (11/11), catching seven passes for 103 yards.
- x At N.Y. Giants (11/18), caught three passes for 50
- x Caught four passes for 42 yards against San Francisco (11/25).
- x Started against Carolina (12/2), catching five passes for 101 vards and a touchdown.
- x Against New Orleans (12/9), started and caught a 13-yard pass.
- x Started at Baltimore (12/16).
- x Caught three passes for 39 yards in a start at Dallas (12/23).
- x Against Atlanta (12/30), recorded first career game with multiple touchdown receptions, catching six passes for 114 yards and two touchdowns. He and teammate Mike Evans (106 yards, two touchdowns) are the first teammates in Buccaneers history to record at least 100 receiving yards and two receiving touchdowns in the same game.

COLLEGE:

- x Played in 40 games, with 28 starts, catching 153 passes for 2,404 yards (15.7 avg.) and 18 touchdowns
- x Ranks fourth in Penn State history in touchdown receptions (18) and receiving yards (2,404), while standing at seventh on the all-time reception list (153).
- x Recorded nine 100-vard receiving games (three in 2016. five in 2015 and against Boston College in the 2014 New Era Pinstripe Bowl) and five games with multiple touchdown catches (four in 2016, one in 2015).

- x Started all 14 games as a true junior (2016), catching 59 passes for 982 yards and 11 touchdowns. His 11 touchdown receptions were the second-most in a single season in Penn State history.
- x Earned All-Bowl team honors from NCAA.com, Sports Illustrated, Athlon Sports (second team) and Associated Press (honorable mention), while also being named to the ESPN.com Big Ten All-Bowl Team.
- x Named All-Big Ten by Pro Football Focus (second team) Phil Steele and Athlon Sports (third team) and the league's coaches (honorable mention).
- x In the Rose Bowl against USC, recorded a career-high and Penn State bowl record 187 receiving yards, the fourth-most in Rose Bowl history, while adding two touchdown catches, which tied the school's bowl game record.
- X During his sophomore season (2015), started 11-of-13 games caught 69 passes for 1,101 yards and five touchdowns. He became one of only three Penn State receivers to eclipse 1,000 receiving yards in a season (also Bobby Engram & Allen Robinson) and his 1,101 yards are the second-most in a single season in school history.
- × Named All-Big ten by the Big Ten media (second team) and coaches (third team), while earning second-team All-Big Ten honors from the Associated Press.
- x As a true freshman (2014), was named to the BTN. com Big Ten All-Freshman Team after playing in 13 games with three starts, catching 26 passes for 338 yards and two touchdowns.
- x Earned ESPN.com All-Bowl Team honors after catching seven passes for 140 yards and one

touchdown against Boston College in the New Era Pinstripe Bowl.

PERSONAL:

- x Attended Middletown High School (Middletown, Delaware)
- x As a senior, set a Delaware prep record with 18 receiving touchdowns and was named Delaware Gatorade Player of the Year, as well as being named first-team all-state and first-team All-Blue Hen Conference.
- X Selected to play in the Under Armour All-American Game.
- X Son of Rod Sr. and Lisa Godwin.
- x Has a brother, Marcus, and two sisters, Sharhonda and Rian
- x Born Rod Christopher Godwin on February 27, 1996 in Philadelphia, Pennsylvania.

COMMUNITY:

- x In December 2017, visited Lopez Elementary School in Seffner to present a \$10,000 Fuel Up to Play 60 Hometown Grant, an initiative developed by the NFL to provide grants to support physical activity and nutrition programs in school districts.
- x In December 2017, visited patients battling illness at All Children's Hospital in St. Petersburg to raise their spirits during the holidays.
- x In June 2017, toured MacDill Air Force Base to greet military servicemen and servicewomen and learn about the important role that the base plays in the Tampa community and beyond.
- x In June 2017, went go-karting with first-year members from Tampa Fire Rescue.

GODWIN'S CAREER STATISTICS

| | | | | | RECEIVING | ì | | | | RUSHING | | | |
|------------|-----------|----|----|----|-----------|------|----|----|-----|---------|-----|----|----|
| YEAR | TEAM | GP | GS | NO | YDS | AVG | LG | TD | ATT | YDS | AVG | LG | TD |
| 2017 | Tampa Bay | 16 | 2 | 34 | 525 | 15.4 | 70 | 1 | 0 | 0 | - | - | 0 |
| 2018 | Tampa Bay | 16 | 5 | 59 | 842 | 14.3 | 48 | 7 | 0 | 0 | - | - | 0 |
| NFL Totals | | 31 | 6 | 87 | 1.253 | 14.4 | 70 | 6 | 0 | 0 | - | - | |

SINGLE-GAME HIGHS

Receptions: 7, twice, last vs. Washington, 11/11/18 Receiving Yards: 114, vs. Atlanta, 12/30/18 Receiving TDs: 2, vs. Atlanta, 12/30/18 Long Reception: 70, at Carolina, 12/24/17 Four 100-Yard Receiving Games

ADDITIONAL STATS

ST Tackles: 7-1 in 2018; 6 in 2017 ST Fumble Recoveries: 1-1 in 2017 Fumbles-Lost: 4-1-4-1 in 2018 Misc. Tackles: 5-4 in 2018: 1 in 2017

GODWIN'S GAME-BY-GAME STATISTICS

| 2018 | | | | RECEIVING | | | | | RUSHING | | |
|----------|------|----|-----|-----------|-----|----|-----|-----|---------|----|----|
| DATE | OPP | NO | YDS | AVG | LG | TD | ATT | YDS | AVG | LG | TD |
| Sept. 9 | @N0 | 3 | 41 | 13.7 | 16 | 1 | 0 | 0 | - | - | 0 |
| Sept. 16 | PHI | 5 | 56 | 11.2 | 17 | 1 | 0 | 0 | - | - | 0 |
| Sept. 24 | PIT | 5 | 74 | 14.8 | 20 | 1 | 0 | 0 | - | - | 0 |
| Sept. 30 | @CHI | 2 | 22 | 11.0 | 11 | 0 | 0 | 0 | - | - | 0 |
| Oct. 14 | @ATL | 6 | 56 | 9.3 | 14 | 1 | 0 | 0 | - | - | 0 |
| Oct. 21 | CLE | 5 | 59 | 11.8 | 23 | 0 | 0 | 0 | - | - | 0 |
| Oct. 28 | @CIN | 2 | 32 | 16.0 | 20 | 0 | 0 | 0 | - | - | 0 |
| Nov. 4 | @CAR | 2 | 40 | 20.0 | 25 | 0 | 0 | 0 | - | - | 0 |
| Nov. 11 | WAS | 7 | 103 | 14.7 | 20 | 0 | 0 | 0 | - | - | 0 |
| Nov. 18 | @NYG | 3 | 50 | 16.7 | 19 | 0 | 0 | 0 | - | - | 0 |
| Nov. 25 | SF | 4 | 42 | 10.5 | 15 | 0 | 0 | 0 | - | - | 0 |
| Dec. 2 | CAR | 5 | 101 | 20.2 | 48 | 1 | 0 | 0 | - | - | 0 |
| Dec. 9 | NO | 1 | 13 | 13.0 | 13 | 0 | 0 | 0 | - | - | 0 |
| Dec. 16 | @BAL | 0 | 0 | - | - | 0 | 0 | 0 | - | - | 0 |
| Dec. 23 | @DAL | 3 | 39 | 13.0 | 20 | 0 | 0 | 0 | - | - | 0 |
| Dec. 30 | ATL | 6 | 114 | 19.0 | 30t | 2 | 0 | 0 | - | - | 0 |
| TOTALS | | 59 | 842 | 14.3 | 48 | 7 | 0 | 0 | - | - | 0 |

| 2017 | | | | RECEIVING | | | | | RUSHING | | |
|----------|------|----|-----|-----------|-----|----|-----|-----|---------|----|----|
| DATE | OPP | NO | YDS | AVG | LG | TD | ATT | YDS | AVG | LG | TD |
| Sept. 17 | CHI | 0 | 0 | - | - | 0 | 0 | 0 | - | - | 0 |
| Sept. 24 | @MIN | 3 | 44 | 14.7 | 18 | 0 | 0 | 0 | - | - | 0 |
| Oct. 1 | NYG | 0 | 0 | - | - | 0 | 0 | 0 | - | - | 0 |
| Oct. 5 | NE | 1 | 8 | 8.0 | 8 | 0 | 0 | 0 | - | - | 0 |
| Oct. 15 | @ARI | 1 | 9 | 9.0 | 9 | 0 | 0 | 0 | - | - | 0 |
| Oct. 22 | @BUF | 1 | 5 | 5.0 | 5 | 0 | 0 | 0 | - | - | 0 |
| Oct. 29 | CAR | 1 | 8 | 8.0 | 8 | 0 | 0 | 0 | - | - | 0 |
| Nov. 5 | @N0 | 1 | 9 | 9.0 | 9 | 0 | 0 | 0 | - | - | 0 |
| Nov. 12 | NYJ | 5 | 68 | 13.6 | 20 | 0 | 0 | 0 | - | - | 0 |
| Nov. 19 | @MIA | 2 | 38 | 19.0 | 24 | 0 | 0 | 0 | - | - | 0 |
| Nov. 26 | @ATL | 1 | 17 | 17.0 | 17 | 0 | 0 | 0 | - | - | 0 |
| Dec. 3 | @GB | 2 | 24 | 12.0 | 17 | 0 | 0 | 0 | - | - | 0 |
| Dec. 10 | DET | 5 | 68 | 13.6 | 19 | 0 | 0 | 0 | - | - | 0 |
| Dec. 18 | ATL | 1 | 18 | 18.0 | 18 | 0 | 0 | 0 | - | - | 0 |
| Dec. 24 | @CAR | 3 | 98 | 32.7 | 70 | 0 | 0 | 0 | - | - | 0 |
| Dec. 31 | NO | 7 | 111 | 15.9 | 39t | 1 | 0 | 0 | - | - | 0 |
| TOTALS | | 34 | 525 | 15.4 | 70 | 1 | 0 | 0 | - | - | 0 |



X Claimed by Tampa Bay off waivers from the New Orleans Saints on September 6, 2015.

ORIGINALLY ENTERED NFL:

x Originally entered the league as a college free agent with the New Orleans Saints on April 28, 2013.

TRANSACTIONS

- X Signed by New Orleans on April 28, 2013. Waived on August 31, 2013.
- x Signed to New Orleans' practice squad on September 1, 2013. Promoted to active roster on October 22, 2013. Waived on September 3, 2014.
- x Re-signed to New Orleans' practice squad on September 4, 2014. Promoted to active roster on December 27, 2014. Waived on September 5, 2015.

2018 HIGHLIGHTS:

- x Active, but did not play, Weeks 1-3, Week 16-17.
- x Inactive Week 4, Weeks 6-15.

COLLEGE:

- X A four-year starter at Tulane (2009-12), completed 836-of-1,396 (59.9 pct.) for 9,026 yards with 56 touchdowns and 35 interceptions. Also caught one pass for 15 yards and scored one rushing touchdown.
- X Set school records in pass attempts, completions and completion percentage, while ranking second in passing yards and 300-yard passing game (10) and fourth in touchdown passes.
- x Named honorable mention All-Conference USA as a senior (2012), going 245-of-394 (62.2 pct.), for 2,771 yards with 20 touchdowns and 11 interceptions.
- x Established a school record 466 passing yards against UAB (10/27/12) with a career-best five touchdown passes, while being named C-USA and Louisiana Player of the Week as well as College Sports Madness C-USA Offensive Player of the Week.
- x Surpassed his own record against Rice (11/3/12), throwing for 476 yards and four touchdowns.

- x Started 13 games as a junior (2011), completing 227-of-408 passes (55.6 pct.) for 2,502 yards with 13 touchdowns and 10 interceptions.
- x As a sophomore (2010), started all 11 games he played, completing 223-of-372 passes (59.9 pct.) for 2,371 yards, with 14 touchdowns and eight interceptions.
- × Played in nine games as a redshirt freshman (2009), starting the final six games of the year, establishing school freshman records in pass completions (141), attempts (222), completion percentage (63.5), passing yards (1,382) and touchdown passes (nine).
- x Redshirted as a true freshman (2008).
- x Graduated with a degree in business management.

PERSONAL/COMMUNITY:

- x Attended Chaminade College Prep (Westlake Village, California)
- x Earned Mission League MVP and first-team All-League honors as a senior.
- x In November 2017, visited MacDill Air Force Base to kick off the team's Salute to Service Week participating in a meet and greet, teleconference with service members and tours of their facilities.
- x In December 2016, along with the Buccaneers quarterbacks, surprised the NFL Y.E.T. Center Flag Football Team with brand new equipment and led the team in football drills.
- x In October 2016, joined teammates and the entire Buccaneers business operations staff for the team's "Hometown Huddle", helping to refurbish the Sulphur Springs K-8 School and Community Center and interact with students.
- x In November 2016, visited Buccaneers Academies Cleveland Elementary and Kenly Elementary School to present NFL Flag kits and run students through football drills.
- x Has two brothers, Charlie and Mac, and one sister, Molly.
- x Son of David and Kelly Griffin.
- x Born Ryan Walsh Griffin on November 17, 1989 in Santa Monica, California.











x Signed by Tampa Bay as a free agent on March 11, 2016.

ORIGINALLY ENTERED NEL:

x Originally entered the NFL as a college free agent with Atlanta on May 16, 2006.

AWARDS & ACCOLADES:

- x Four-time Pro Bowl selection (2010, 2013-15).
- x 2014 Second-team Associated Press All-Pro.
- x 2011 NFL Alumni Defensive Back of the Year.
- x AFC Defensive Player of the Week, Week 9, 2014.
- x NFC Defensive Player of the Week, Week 15, 2010.

CARFFR HIGHLIGHTS:

- x Spent six seasons with Atlanta (2007-12) and three with Miami (2013-15), before joining Tampa Bay.
- x Has started 132-of-148 career regular-season games, totaling 620 tackles, 140 passes defensed, 33 interceptions (461 return yards, three touchdowns), four forced fumbles and two fumble recoveries.
- x Started one-of-two postseason contests, recording seven tackles and one fumble recovery.
- x Since 2013, Grimes' 20 interceptions are tied for the third-most in the NFL.
- x His 84 passes defensed over the past six seasons (2013-present) are the third-most in the NFL
- x His 32 interceptions since 2009 are tied for the most in the NFL during that span (Richard Sherman, 32). His 134 passes defensed during that span lead the league.
- x Led NFL with 24 passes defensed in 2016.
- x Has two career multi-interception games: at N.Y. Jets (two INT, 12/20/09) and vs. San Diego (two INT, 11/2/14).
- x Set a career-high with six passes defensed at Tampa Bay (12/5/10).

- x Registered first career interception returned for a touchdown against Cincinnati (10/31/13).
- x Tallied first career forced fumble against Green Bay (10/9/11).
- x Logged a career-high 12 tackles at Philadelphia (10/17/10).
- x Recorded only career fumble recovery at Dallas (10/25/09).
- x Notched first career interception against Kansas City (9/21/08).
- x Made first career start against Detroit (9/7/08).
- x Made NFL debut at Arizona (12/23/07).

2018 HIGHLIGHTS:

- x Started all 13 games that he played, recording 48 tackles, six passes defensed and one forced fumble.
- x Missed Weeks 1-2 with a groin injury.
- x Returned to starting lineup vs. Pittsburgh (9/24) and recorded six tackles.
- x Posted four tackles at Chicago (9/30).
- X Logged five tackles at Atlanta (10/14).
- x Recorded three tackles and a pass defensed vs. Cleveland (10/21).
- x Registered five tackles and one pass defensed at Cincinnati (10/28).
- X Posted three tackles, one forced fumble and one pass defensed at Carolina (11/4).
- x Notched three tackles vs. Washington (11/11).
- x Collected three tackles in win vs. San Francisco (11/25)
- x Inactive vs. Carolina (12/2) with knee injury.
- x Returned to starting lineup vs. New Orleans (12/9) and collected four tackles
- x Tallied four tackles at Baltimore (12/16).
- x Posted three tackles at Dallas (12/23).
- x Recorded a season-high three passes defensed and added five tackles vs. Atlanta (12/30).

COLLEGE/PERSONAL:

- x Played in 43 games at Shippensburg (2002-05), recording 140 tackles and setting school records in both passes defensed (38) and interceptions (27). His interception total also set a conference record.
- x Named first-team All-American as both a senior and junior, while earning second-team honors as a sophomore.
- x Holds Shippensburg all-time record with 82 punt returns for 1,126 yards.
- x Majored in sociology.
- x Attended Northeast High School (Philadelphia, Pennsylvania).
- x Born Brent Omar Grimes on July 19, 1983 in Philadelphia, Pennsylvania.

GRIMES' CAREER STATISTICS

| | | | | | TACKLES | ; | | | IN | TERCEP | TIONS | | | F | UMBL | ES | T | ST ACKLE | S |
|---------|-----------|-----|-----|-----|---------|-------|------|-----|----|--------|--------|----|-----|----|------|-----|----|-------------|---|
| YEAR | TEAM | GP | GS | TOT | SOLO | ASST. | SK | YDS | NO | YDS | LG | TD | PD | FF | FR | YDS | T | S | A |
| 2007 | Atlanta | 2 | 0 | 11 | 10 | 1 | 0.0 | 0.0 | 0 | 0 | 0 | 0 | 0 | 0 | 0 | 0 | 1 | 1 | 0 |
| 2008 | Atlanta | 12 | 6 | 31 | 28 | 3 | 0.0 | 0.0 | 1 | 25 | 25 | 0 | 6 | 0 | 0 | 0 | 2 | 2 | 0 |
| 2009 | Atlanta | 16 | 8 | 60 | 56 | 4 | 0.0 | 0.0 | 6 | 17 | 11 | 0 | 13 | 0 | 1 | 0 | 6 | 6 | 0 |
| 2010 | Atlanta | 16 | 16 | 81 | 70 | 11 | 0.0 | 0.0 | 5 | 84 | 36 | 0 | 23 | 0 | 0 | 0 | 6 | 6 | 0 |
| 2011 | Atlanta | 12 | 12 | 46 | 35 | 11 | 0.0 | 0.0 | 1 | 29 | 29 | 0 | 14 | 1 | 0 | 0 | 3 | 2 | 1 |
| 2012 | Atlanta | 1 | 1 | 6 | 6 | 0 | 0.0 | 0.0 | 0 | 0 | 0 | 0 | 0 | 0 | 0 | 0 | 0 | 0 | 0 |
| 2013 | Miami | 16 | 16 | 60 | 52 | 8 | 0.0 | 0.0 | 4 | 102 | 94t | 1 | 17 | 0 | 0 | 0 | 0 | 0 | 0 |
| 2014 | Miami | 16 | 16 | 57 | 47 | 10 | 0.0 | 0.0 | 5 | 80 | 32 | 1 | 12 | 1 | 0 | 0 | 0 | 0 | 0 |
| 2015 | Miami | 15 | 15 | 49 | 42 | 7 | 0.0 | 0.0 | 4 | 20 | 17 | 0 | 14 | 0 | 0 | 0 | 0 | 0 | 0 |
| 2016 | Tampa Bay | 16 | 16 | 57 | 51 | 6 | 0.0 | 0.0 | 4 | 37 | 31t | 1 | 24 | 1 | 0 | 0 | 0 | 0 | 0 |
| 2017 | Tampa Bay | 13 | 13 | 49 | 44 | 5 | 0.0 | 0.0 | 3 | 67 | 39 | 0 | 11 | 0 | 1 | 37 | 0 | 0 | 0 |
| 2018 | Tampa Bay | 13 | 13 | 48 | 42 | 6 | 0.0 | 0.0 | 0 | 0 | 0 | 0 | 6 | 1 | 0 | 0 | 0 | 0 | 0 |
| NFL Tot | tals | 148 | 132 | 555 | 483 | 72 | 0.0 | 0.0 | 33 | 461 | 94t | 3 | 140 | 4 | 2 | 37 | 18 | 17 | 1 |
| PLAYOR | FFS | | | | | | | | | | | | | | | | | ST | |
| | | | | | TACKLES | ; | | | IN | TERCEP | PTIONS | | | F | UMBL | ES | T. | ACKLE | S |
| YEAR | TEAM | GP | GS | TOT | SOLO | ASST | SK | YDS | NO | YDS | LG | TD | PD | FF | FR | YDS | T | S | A |
| 2008 | Atlanta | 1 | 0 | 0 | 0 | 0 | 0.0 | 0.0 | 0 | 0 | 0 | 0 | 0 | 0 | 0 | 0 | 0 | 0 | 0 |
| 2010 | Atlanta | 1 | 1 | 7 | 7 | 0 | 0.0 | 0.0 | 0 | 0 | 0 | 0 | 0 | 0 | 1 | -2 | 0 | 0 | 0 |
| Postse | ason | 2 | 1 | 7 | 7 | 0 | 0.0. | 0.0 | 0 | 0 | 0 | 0 | 0 | 0 | 1 | -2 | 0 | 0 | 0 |

SINGLE-GAME HIGHS

Tackles: 12, at Philadelphia, 10/17/10 (w/Atlanta)
Interceptions: 2, twice, last vs. San Diego, 11/2/14 (w/Miami)
INT-TD: 1, twice, last at Jacksonville, 10/26/14 (w/Miami)
Passes Defensed: 6, at Tampa Bay, 12/5/10 (w/Atlanta)
Proced Fumbles: 1, twice, last vs. Kansas City, 9/21/14 (w/Miami)
Fumble Recoveries: 1. three times, last at Atlanta. 11/26/17

GRIMES' GAME-BY-GAME STATISTICS

| 2018 | | т | ACKLI | FS | | | | | | INTER | EPTIO | NS | | | FUMBL | FS | т | ST ACKL | FS |
|----------|------|----|-------|----|-----|-----|-----|----|---------|-------|-------|----|----|----|-------|-----|----|------------|----|
| DATE | OPP | Τ. | S | A | TFL | SK | YDS | QH | NO | YDS | LG | TD | PD | FF | FR | YDS | Τ. | S | A |
| Sept. 9 | @N0 | | | | | | | | Inactiv | e | | | | | | | | | |
| Sept. 16 | PHI | | | | | | | | Inactiv | е | | | | | | | | | |
| Sept. 24 | PIT | 6 | 6 | 0 | 0 | 0.0 | 0.0 | 0 | 0 | 0 | 0 | 0 | 0 | 0 | 0 | 0 | 0 | 0 | 0 |
| Sept. 30 | @CHI | 4 | 4 | 0 | 0 | 0.0 | 0.0 | 0 | 0 | 0 | 0 | 0 | 0 | 0 | 0 | 0 | 0 | 0 | 0 |
| Oct. 14 | @ATL | 5 | 5 | 0 | 0 | 0.0 | 0.0 | 0 | 0 | 0 | 0 | 0 | 0 | 0 | 0 | 0 | 0 | 0 | 0 |
| Oct. 21 | CLE | 3 | 2 | 1 | 0 | 0.0 | 0.0 | 0 | 0 | 0 | 0 | 0 | 1 | 0 | 0 | 0 | 0 | 0 | 0 |
| Oct. 28 | @CIN | 5 | 3 | 2 | 0 | 0.0 | 0.0 | 0 | 0 | 0 | 0 | 0 | 1 | 0 | 0 | 0 | 0 | 0 | 0 |
| Nov. 4 | @CAR | 3 | 3 | 0 | 0 | 0.0 | 0.0 | 0 | 0 | 0 | 0 | 0 | 1 | 1 | 0 | 0 | 0 | 0 | 0 |
| Nov. 11 | WAS | 3 | 3 | 0 | 0 | 0.0 | 0.0 | 0 | 0 | 0 | 0 | 0 | 0 | 0 | 0 | 0 | 0 | 0 | 0 |
| Nov. 18 | @NYG | 0 | 0 | 0 | 0 | 0.0 | 0.0 | 0 | 0 | 0 | 0 | 0 | 0 | 0 | 0 | 0 | 0 | 0 | 0 |
| Nov. 25 | SF | 3 | 3 | 0 | 0 | 0.0 | 0.0 | 0 | 0 | 0 | 0 | 0 | 0 | 0 | 0 | 0 | 0 | 0 | 0 |
| Dec. 2 | CAR | | | | | | | | Inactiv | е | | | | | | | | | |
| Dec. 9 | NO | 4 | 3 | 1 | 0 | 0.0 | 0.0 | 0 | 0 | 0 | 0 | 0 | 0 | 0 | 0 | 0 | 0 | 0 | 0 |
| Dec. 16 | @BAL | 4 | 2 | 2 | 0 | 0.0 | 0.0 | 0 | 0 | 0 | 0 | 0 | 0 | 0 | 0 | 0 | 0 | 0 | 0 |
| Dec. 23 | @DAL | 3 | 3 | 0 | 0 | 0.0 | 0.0 | 0 | 0 | 0 | 0 | 0 | 0 | 0 | 0 | 0 | 0 | 0 | 0 |
| Dec. 30 | ATL | 5 | 5 | 0 | 0 | 0.0 | 0.0 | 0 | 0 | 0 | 0 | 0 | 3 | 0 | 0 | 0 | 0 | 0 | 0 |
| TOTALS | | 48 | 42 | 6 | 0 | 0.0 | 0.0 | 0 | 0 | 0 | 0 | 0 | 6 | 1 | 0 | 0 | 0 | 0 | 0 |

| 2017 | | | | | | | | | | | | | | | | | | ST | ` |
|----------|------|----|------|----|-----|-----|-----|----|---------|-------|--------|-----|----|----|-------|-----|----|-------|----|
| | | T | ACKL | ES | | | | | | INTER | CEPTIO | INS | | | FUMBL | ES | T. | ACKLI | ES |
| DATE | OPP | T | S | Α | TFL | SK | YDS | QH | NO | YDS | LG | TD | PD | FF | FR | YDS | T | S | Α_ |
| Sept. 17 | CHI | 6 | 6 | 0 | 0 | 0.0 | 0.0 | 0 | 0 | 0 | 0 | 0 | 0 | 0 | 0 | 0 | 0 | 0 | 0 |
| Sept. 24 | @MIN | | | | | | | | Inactiv | е | | | | | | | | | |
| Oct. 1 | NYG | 5 | 5 | 0 | 0 | 0.0 | 0.0 | 0 | 0 | 0 | 0 | 0 | 3 | 0 | 0 | 0 | 0 | 0 | 0 |
| Oct. 5 | NE | 1 | 1 | 0 | 0 | 0.0 | 0.0 | 0 | 0 | 0 | 0 | 0 | 0 | 0 | 0 | 0 | 0 | 0 | 0 |
| Oct. 15 | @ARI | 8 | 7 | 1 | 1 | 0.0 | 0.0 | 0 | 1 | 39 | 39 | 0 | 2 | 0 | 0 | 0 | 0 | 0 | 0 |
| Oct. 22 | @BUF | 4 | 4 | 0 | 0 | 0.0 | 0.0 | 0 | 0 | 0 | 0 | 0 | 0 | 0 | 0 | 0 | 0 | 0 | 0 |
| Oct. 29 | CAR | | | | | | | | Inactiv | е | | | | | | | | | |
| Nov. 5 | @N0 | | | | | | | | Inactiv | е | | | | | | | | | |
| Nov. 12 | NYJ | 3 | 3 | 0 | 0 | 0.0 | 0.0 | 0 | 1 | 28 | 28 | 0 | 1 | 0 | 0 | 0 | 0 | 0 | 0 |
| Nov. 19 | @MIA | 2 | 1 | 1 | 0 | 0.0 | 0.0 | 0 | 0 | 0 | 0 | 0 | 1 | 0 | 0 | 0 | 0 | 0 | 0 |
| Nov. 26 | @ATL | 4 | 4 | 0 | 0 | 0.0 | 0.0 | 0 | 0 | 0 | 0 | 0 | 0 | 0 | 1 | 37 | 0 | 0 | 0 |
| Dec. 3 | @GB | 5 | 5 | 0 | 0 | 0.0 | 0.0 | 0 | 0 | 0 | 0 | 0 | 0 | 0 | 0 | 0 | 0 | 0 | 0 |
| Dec. 10 | DET | 3 | 2 | 1 | 0 | 0.0 | 0.0 | 0 | 1 | 0 | 0 | 0 | 1 | 0 | 0 | 0 | 0 | 0 | 0 |
| Dec. 18 | ATL | 3 | 3 | 0 | 0 | 0.0 | 0.0 | 0 | 0 | 0 | 0 | 0 | 1 | 0 | 0 | 0 | 0 | 0 | 0 |
| Dec. 24 | @CAR | 1 | 1 | 0 | 1 | 0.0 | 0.0 | 0 | 0 | 0 | 0 | 0 | 1 | 0 | 0 | 0 | 0 | 0 | 0 |
| Dec. 31 | NO | 4 | 2 | 2 | 0 | 0.0 | 0.0 | 0 | 0 | 0 | 0 | 0 | 1 | 0 | 0 | 0 | 0 | 0 | 0_ |
| TOTALS | | 49 | 44 | 5 | 2 | 0.0 | 0.0 | 0 | 3 | 67 | 39 | 0 | 11 | 0 | 1 | 37 | 0 | 0 | 0 |
| | | | | | | | | | | | | | | | | | | | |

| 2016 | | | | | | | | | | | | | | | | | | ST | ` |
|----------|------|----|------|----|-----|-----|-----|----|----|-------|--------|----|----|----|-------|-----|---|-------|----|
| | | T | ACKL | ES | | | | | | INTER | CEPTIO | NS | | | FUMBL | ES | T | ACKLE | S |
| DATE | OPP | T | S | Α | TFL | SK | YDS | QH | NO | YDS | LG | TD | PD | FF | FR | YDS | T | S | Α_ |
| Sept. 11 | @ATL | 0 | 0 | 0 | 0 | 0.0 | 0.0 | 0 | 0 | 0 | 0 | 0 | 2 | 0 | 0 | 0 | 0 | 0 | 0 |
| Sept. 18 | @ARI | 7 | 7 | 0 | 0 | 0.0 | 0.0 | 0 | 0 | 0 | 0 | 0 | 0 | 0 | 0 | 0 | 0 | 0 | 0 |
| Sept. 25 | LA | 1 | 1 | 0 | 0 | 0.0 | 0.0 | 0 | 0 | 0 | 0 | 0 | 0 | 0 | 0 | 0 | 0 | 0 | 0 |
| Oct. 2 | DEN | 5 | 4 | 1 | 0 | 0.0 | 0.0 | 0 | 0 | 0 | 0 | 0 | 3 | 0 | 0 | 0 | 0 | 0 | 0 |
| Oct. 10 | @CAR | 4 | 2 | 2 | 0 | 0.0 | 0.0 | 0 | 1 | 0 | 0 | 0 | 2 | 0 | 0 | 0 | 0 | 0 | 0 |
| Oct. 23 | @SF | 1 | 1 | 0 | 0 | 0.0 | 0.0 | 0 | 0 | 0 | 0 | 0 | 2 | 0 | 0 | 0 | 0 | 0 | 0 |
| Oct. 30 | OAK | 4 | 4 | 0 | 0 | 0.0 | 0.0 | 0 | 0 | 0 | 0 | 0 | 2 | 0 | 0 | 0 | 0 | 0 | 0 |
| Nov. 3 | ATL | 3 | 3 | 0 | 0 | 0.0 | 0.0 | 0 | 0 | 0 | 0 | 0 | 1 | 0 | 0 | 0 | 0 | 0 | 0 |
| Nov. 13 | CHI | 2 | 2 | 0 | 0 | 0.0 | 0.0 | 0 | 1 | 1 | 0 | 0 | 2 | 0 | 0 | 0 | 0 | 0 | 0 |
| Nov. 20 | @KC | 2 | 2 | 0 | 0 | 0.0 | 0.0 | 0 | 0 | 0 | 0 | 0 | 0 | 1 | 0 | 0 | 0 | 0 | 0 |
| Nov. 27 | SEA | 5 | 5 | 0 | 0 | 0.0 | 0.0 | 0 | 0 | 0 | 0 | 0 | 1 | 0 | 0 | 0 | 0 | 0 | 0 |
| Dec. 4 | @SD | 2 | 1 | 1 | 0 | 0.0 | 0.0 | 0 | 0 | 0 | 0 | 0 | 1 | 0 | 0 | 0 | 0 | 0 | 0 |
| Dec. 11 | NO | 2 | 2 | 0 | 0 | 0.0 | 0.0 | 0 | 1 | 5 | 5 | 0 | 1 | 0 | 0 | 0 | 0 | 0 | 0 |
| Dec. 18 | @DAL | 6 | 5 | 1 | 0 | 0.0 | 0.0 | 0 | 0 | 0 | 0 | 0 | 2 | 0 | 0 | 0 | 0 | 0 | 0 |
| Dec. 24 | @N0 | 9 | 9 | 0 | 0 | 0.0 | 0.0 | 0 | 0 | 0 | 0 | 0 | 1 | 0 | 0 | 0 | 0 | 0 | 0 |
| Jan. 1 | CAR | 4 | 3 | 1 | 0 | 0.0 | 0.0 | 0 | 1 | 31 | 31t | 1 | 4 | 0 | 0 | 0 | 0 | 0 | 0 |
| TOTALS | | 57 | 51 | 6 | 0 | 0.0 | 0.0 | 0 | 4 | 37 | 31t | 1 | 24 | 1 | 0 | 0 | 0 | 0 | 0 |
| | | | | | | | | | | | | | | | | | | | |

| 2015 (W/I | MIAMI) | | | | | | | | | | | | | | | | | ST | |
|-----------|--------|----|------|----|-----|-----|-----|----|---------|--------|--------|-----|----|----|-------|-----|----|-------|----|
| | | T. | ACKL | ES | | | | | | INTERO | CEPTIO | INS | | | FUMBL | ES | T. | ACKLI | ES |
| DATE | OPP | T | S | Α | TFL | SK | YDS | QH | NO | YDS | LG | TD | PD | FF | FR | YDS | T | S | A_ |
| Sept. 13 | @WAS | 2 | 1 | 1 | 0 | 0.0 | 0.0 | 0 | 1 | 2 | 2 | 0 | 1 | 0 | 0 | 0 | 0 | 0 | 0 |
| Sept. 20 | @JAX | 6 | 5 | 1 | 0 | 0.0 | 0.0 | 0 | 0 | 0 | 0 | 0 | 2 | 0 | 0 | 0 | 0 | 0 | 0 |
| Sept. 27 | BUF | 2 | 2 | 0 | 0 | 0.0 | 0.0 | 0 | 0 | 0 | 0 | 0 | 0 | 0 | 0 | 0 | 0 | 0 | 0 |
| Oct. 4 | NYJ | 2 | 2 | 0 | 0 | 0.0 | 0.0 | 0 | 0 | 0 | 0 | 0 | 0 | 0 | 0 | 0 | 0 | 0 | 0 |
| Oct. 18 | @TEN | 2 | 1 | 1 | 0 | 0.0 | 0.0 | 0 | 1 | 0 | 0 | 0 | 4 | 0 | 0 | 0 | 0 | 0 | 0 |
| Oct. 25 | HOU | 3 | 2 | 1 | 0 | 0.0 | 0.0 | 0 | 0 | 0 | 0 | 0 | 2 | 0 | 0 | 0 | 0 | 0 | 0 |
| Oct. 29 | @NE | 2 | 2 | 0 | 0 | 0.0 | 0.0 | 0 | 0 | 0 | 0 | 0 | 0 | 0 | 0 | 0 | 0 | 0 | 0 |
| Nov. 8 | @BUF | 7 | 7 | 0 | 1 | 0.0 | 0.0 | 0 | 0 | 0 | 0 | 0 | 0 | 0 | 0 | 0 | 0 | 0 | 0 |
| Nov. 15 | @PHI | | | | | | | | Inactiv | е | | | | | | | | | |
| Nov. 22 | DAL | 5 | 4 | 1 | 0 | 0.0 | 0.0 | 0 | 1 | 17 | 17 | 0 | 1 | 0 | 0 | 0 | 0 | 0 | 0 |
| Nov. 29 | @NYJ | 5 | 5 | 0 | 0 | 0.0 | 0.0 | 0 | 0 | 0 | 0 | 0 | 1 | 0 | 0 | 0 | 0 | 0 | 0 |
| Dec. 6 | BAL | 4 | 3 | 1 | 0 | 0.0 | 0.0 | 0 | 0 | 0 | 0 | 0 | 1 | 0 | 0 | 0 | 0 | 0 | 0 |
| Dec. 14 | NYG | 3 | 3 | 0 | 0 | 0.0 | 0.0 | 0 | 0 | 0 | 0 | 0 | 0 | 0 | 0 | 0 | 0 | 0 | 0 |
| Dec. 20 | @SD | 3 | 2 | 1 | 0 | 0.0 | 0.0 | 0 | 1 | 1 | 1 | 0 | 2 | 0 | 0 | 0 | 0 | 0 | 0 |
| Dec. 27 | IND | 2 | 2 | 0 | 0 | 0.0 | 0.0 | 0 | 0 | 0 | 0 | 0 | 0 | 0 | 0 | 0 | 0 | 0 | 0 |
| Jan. 3 | NE | 1 | 1 | 0 | 0 | 0.0 | 0.0 | 0 | 0 | 0 | 0 | 0 | 0 | 0 | 0 | 0 | 0 | 0 | 0_ |
| TOTALS | | 49 | 42 | 7 | 1 | 0.0 | 0.0 | 0 | 4 | 20 | 17 | 0 | 14 | 0 | 0 | 0 | 0 | 0 | 0 |
| | | | | | | | | | | | | | | | | | | | |

| 2014 (W/ | MIAMI) | | | | | | | | | | | | | | | | | ST | |
|----------|--------|----|------|----|-----|-----|-----|----|----|-------|--------|----|----|----|-------|-----|----|-------|----|
| | | T | ACKL | ES | | | | | | INTER | CEPTIO | NS | | | FUMBL | .ES | T. | ACKLE | ES |
| DATE | OPP | T | S | Α | TFL | SK | YDS | QH | NO | YDS | LG | TD | PD | FF | FR | YDS | T | S | Α |
| Sept. 7 | NE | 4 | 3 | 1 | 0 | 0.0 | 0.0 | 0 | 0 | 0 | 0 | 0 | 0 | 0 | 0 | 0 | 0 | 0 | 0 |
| Sept. 14 | @BUF | 4 | 2 | 2 | 0 | 0.0 | 0.0 | 0 | 0 | 0 | 0 | 0 | 3 | 0 | 0 | 0 | 0 | 0 | 0 |
| Sept. 21 | KC | 6 | 6 | 0 | 0 | 0.0 | 0.0 | 0 | 0 | 0 | 0 | 0 | 0 | 1 | 0 | 0 | 0 | 0 | 0 |
| Sept. 28 | @0AK | 5 | 5 | 0 | 0 | 0.0 | 0.0 | 0 | 1 | 32 | 32 | 0 | 2 | 0 | 0 | 0 | 0 | 0 | 0 |
| Oct. 12 | GB | 7 | 7 | 0 | 0 | 0.0 | 0.0 | 0 | 0 | 0 | 0 | 0 | 1 | 0 | 0 | 0 | 0 | 0 | 0 |
| Oct. 19 | @CHI | 4 | 4 | 0 | 0 | 0.0 | 0.0 | 0 | 0 | 0 | 0 | 0 | 0 | 0 | 0 | 0 | 0 | 0 | 0 |
| Oct. 26 | @JAX | 3 | 2 | 1 | 0 | 0.0 | 0.0 | 0 | 1 | 22 | 22 | 1 | 1 | 0 | 0 | 0 | 0 | 0 | 0 |
| Nov. 2 | SD | 3 | 3 | 0 | 1 | 0.0 | 0.0 | 0 | 2 | 26 | 26 | 0 | 2 | 0 | 0 | 0 | 0 | 0 | 0 |
| Nov. 9 | @DET | 2 | 1 | 1 | 0 | 0.0 | 0.0 | 0 | 1 | 0 | 0 | 0 | 2 | 0 | 0 | 0 | 0 | 0 | 0 |
| Nov. 13 | BUF | 3 | 3 | 0 | 0 | 0.0 | 0.0 | 0 | 0 | 0 | 0 | 0 | 0 | 0 | 0 | 0 | 0 | 0 | 0 |
| Nov. 23 | @DEN | 2 | 2 | 0 | 0 | 0.0 | 0.0 | 0 | 0 | 0 | 0 | 0 | 0 | 0 | 0 | 0 | 0 | 0 | 0 |
| Dec. 1 | @NYJ | 5 | 3 | 2 | 0 | 0.0 | 0.0 | 0 | 0 | 0 | 0 | 0 | 0 | 0 | 0 | 0 | 0 | 0 | 0 |
| Dec. 7 | BAL | 3 | 2 | 1 | 0 | 0.0 | 0.0 | 0 | 0 | 0 | 0 | 0 | 1 | 0 | 0 | 0 | 0 | 0 | 0 |
| Dec. 14 | @NE | 2 | 0 | 2 | 0 | 0.0 | 0.0 | 0 | 0 | 0 | 0 | 0 | 0 | 0 | 0 | 0 | 0 | 0 | 0 |
| Dec. 21 | MIN | 3 | 3 | 0 | 0 | 0.0 | 0.0 | 0 | 0 | 0 | 0 | 0 | 0 | 0 | 0 | 0 | 0 | 0 | 0 |
| Dec. 28 | NYJ | 1 | 1 | 0 | 0 | 0.0 | 0.0 | 0 | 0 | 0 | 0 | 0 | 0 | 0 | 0 | 0 | 0 | 0 | 0 |
| TOTALS | | 57 | 47 | 10 | 1 | 0.0 | 0.0 | 0 | 5 | 80 | 32 | 1 | 12 | 1 | 0 | 0 | 0 | 0 | 0 |
| | | | | | | | | | | | | | | | | | | | |

| 2013 (W/ | MIAMI) | | | | | | | | | | | | | | | | | ST | |
|----------|--------|----|------|----|-----|-----|-----|----|----|--------|-------|----|----|----|-------|-----|----|-------|----|
| | | T | ACKL | ES | | | | | | INTERO | EPTIO | NS | | | FUMBL | ES | T. | ACKLE | ES |
| DATE | OPP | T | S | Α | TFL | SK | YDS | QH | NO | YDS | LG | TD | PD | FF | FR | YDS | T | S | A |
| Sept. 8 | @CLE | 2 | 2 | 0 | 0 | 0.0 | 0.0 | 0 | 0 | 0 | 0 | 0 | 1 | 0 | 0 | 0 | 0 | 0 | 0 |
| Sept. 15 | @IND | 5 | 4 | 1 | 0 | 0.0 | 0.0 | 0 | 1 | 0 | 0 | 0 | 3 | 0 | 0 | 0 | 0 | 0 | 0 |
| Sept. 22 | ATL | 3 | 3 | 0 | 0 | 0.0 | 0.0 | 0 | 0 | 0 | 0 | 0 | 1 | 0 | 0 | 0 | 0 | 0 | 0 |
| Sept. 30 | @N0 | 3 | 3 | 0 | 0 | 0.0 | 0.0 | 0 | 0 | 0 | 0 | 0 | 0 | 0 | 0 | 0 | 0 | 0 | 0 |
| Oct. 6 | BAL | 5 | 5 | 0 | 0 | 0.0 | 0.0 | 0 | 0 | 0 | 0 | 0 | 1 | 0 | 0 | 0 | 0 | 0 | 0 |
| Oct. 20 | BUF | 3 | 2 | 1 | 0 | 0.0 | 0.0 | 0 | 0 | 0 | 0 | 0 | 0 | 0 | 0 | 0 | 0 | 0 | 0 |
| Oct. 27 | @NE | 3 | 1 | 2 | 0 | 0.0 | 0.0 | 0 | 0 | 0 | 0 | 0 | 0 | 0 | 0 | 0 | 0 | 0 | 0 |
| Oct. 31 | CIN | 5 | 5 | 0 | 0 | 0.0 | 0.0 | 0 | 1 | 94 | 94 | 1 | 1 | 0 | 0 | 0 | 0 | 0 | 0 |
| Nov. 11 | @TB | 1 | 1 | 0 | 0 | 0.0 | 0.0 | 0 | 0 | 0 | 0 | 0 | 3 | 0 | 0 | 0 | 0 | 0 | 0 |
| Nov. 17 | SD | 5 | 4 | 1 | 0 | 0.0 | 0.0 | 0 | 1 | 8 | 8 | 0 | 2 | 0 | 0 | 0 | 0 | 0 | 0 |
| Nov. 24 | CAR | 4 | 4 | 0 | 1 | 0.0 | 0.0 | 0 | 0 | 0 | 0 | 0 | 0 | 0 | 0 | 0 | 0 | 0 | 0 |
| Dec. 1 | @NYJ | 2 | 1 | 1 | 0 | 0.0 | 0.0 | 0 | 1 | 0 | 0 | 0 | 2 | 0 | 0 | 0 | 0 | 0 | 0 |
| Dec. 8 | @PIT | 3 | 2 | 1 | 0 | 0.0 | 0.0 | 1 | 0 | 0 | 0 | 0 | 1 | 0 | 0 | 0 | 0 | 0 | 0 |
| Dec. 15 | NE | 5 | 5 | 0 | 0 | 0.0 | 0.0 | 0 | 0 | 0 | 0 | 0 | 0 | 0 | 0 | 0 | 0 | 0 | 0 |
| Dec. 22 | @BUF | 6 | 5 | 1 | 0 | 0.0 | 0.0 | 0 | 0 | 0 | 0 | 0 | 0 | 0 | 0 | 0 | 0 | 0 | 0 |
| Dec. 29 | NYJ | 5 | 5 | 0 | 0 | 0.0 | 0.0 | 0 | 0 | 0 | 0 | 0 | 2 | 0 | 0 | 0 | 0 | 0 | 0 |
| TOTALS | | 60 | 52 | 8 | 1 | 0.0 | 0.0 | 1 | 4 | 102 | 94 | 1 | 17 | 0 | 0 | 0 | 0 | 0 | 0 |

| 2011 (w/ | ATLANTA) | | | | | | | | | | | | | | | | | ST | |
|-----------------|----------|----------|----------|----|-----|-----|-----|-----|----------|-------|----|----|----|----|-------|-----|----|-------|----|
| | | T | ACKL | ES | | | | | | INTER | | | | | FUMBL | | T. | ACKLE | S |
| DATE | OPP | <u> </u> | <u>s</u> | A | TFL | SK | YDS | QBP | NO | YDS | LG | TD | PD | FF | FR | YDS | T_ | | A_ |
| Sept. 11 | @CHI | 2 | 2 | 0 | 0 | 0.0 | 0.0 | 0 | 0 | 0 | 0 | 0 | 3 | 0 | 0 | 0 | 0 | 0 | 0 |
| Sept. 18 | PHI | 6 | 5 | 1 | 0 | 0.0 | 0.0 | 0 | 0 | 0 | 0 | 0 | 0 | 0 | 0 | 0 | 0 | 0 | 0 |
| Sept. 25 | @TB | 5 | 5 | 0 | 0 | 0.0 | 0.0 | 0 | 0 | 0 | 0 | 0 | 0 | 0 | 0 | 0 | 0 | 0 | 0 |
| Oct. 2 | @SEA | 5 | 2 | 3 | 0 | 0.0 | 0.0 | 0 | 0 | 0 | 0 | 0 | 1 | 0 | 0 | 0 | 0 | 0 | 0 |
| Oct. 9 | GB | 7 | 6 | 1 | 0 | 0.0 | 0.0 | 0 | 0 | 0 | 0 | 0 | 2 | 1 | 0 | 0 | 0 | 0 | 0 |
| Oct. 16 | CAR | 4 | 3 | 1 | 0 | 0.0 | 0.0 | 0 | 1 | 29 | 29 | 0 | 1 | 0 | 0 | 0 | 0 | 0 | 0 |
| Oct. 23 | @DET | 4 | 3 | 1 | 0 | 0.0 | 0.0 | 0 | 0 | 0 | 0 | 0 | 2 | 0 | 0 | 0 | 1 | 1 | 0 |
| Nov. 6 | @IND | 1 | 1 | 0 | 0 | 0.0 | 0.0 | 0 | 0 | 0 | 0 | 0 | 0 | 0 | 0 | 0 | 1 | 0 | 1 |
| Nov. 13 | NO | 4 | 2 | 2 | 0 | 0.0 | 0.0 | 0 | 0 | 0 | 0 | 0 | 1 | 0 | 0 | 0 | 0 | 0 | 0 |
| Nov. 20 | TEN | 1 | 1 | 0 | 0 | 0.0 | 0.0 | 0 | 0 | 0 | 0 | 0 | 2 | 0 | 0 | 0 | 1 | 1 | 0 |
| Nov. 27 | MIN | 0 | 0 | 0 | 0 | 0.0 | 0.0 | 0 | 0 | 0 | 0 | 0 | 0 | 0 | 0 | 0 | 0 | 0 | 0 |
| Dec. 4 | @H0U | | | | | | | | Inactive | | | | | | | | | | |
| Dec. 11 | @CAR | | | | | | | | Inactive | | | | | | | | | | |
| Dec. 15 | JAC | | | | | | | | Inactive | | | | | | | | | | |
| Dec. 26 | @N0 | 7 | 5 | 2 | 0 | 0.0 | 0.0 | 0 | 0 | 0 | 0 | 0 | 2 | 0 | 0 | 0 | 0 | 0 | 0 |
| Jan. 1 | TB | | | | | | | | Inactive | | | | | | | | | | |
| TOTALS | | 46 | 35 | 11 | 0 | 0.0 | 0.0 | 0 | 1 | 29 | 29 | 0 | 14 | 1 | 0 | 0 | 3 | 2 | 1 |

| 2010 (W/A | TLANTA) | | | | | | | | | | | | | | | | | ST | |
|-----------|---------|----|------|----|-----|-----|-----|----|----|-------|--------|----|----|----|------|-----|----|-------|----|
| | | T. | ACKL | ES | | | | | | INTER | CEPTIO | NS | | | UMBL | ES | T. | ACKLE | ES |
| DATE | OPP | T | S | Α | TFL | SK | YDS | QH | NO | YDS | LG | TD | PD | FF | FR | YDS | T | S | Α_ |
| Sept. 12 | @PIT | 3 | 1 | 2 | 0 | 0.0 | 0.0 | 0 | 0 | 0 | 0 | 0 | 0 | 0 | 0 | 0 | 0 | 0 | 0 |
| Sept. 19 | ARI | 2 | 2 | 0 | 0 | 0.0 | 0.0 | 0 | 0 | 0 | 0 | 0 | 1 | 0 | 0 | 0 | 0 | 0 | 0 |
| Sept. 26 | @N0 | 5 | 4 | 1 | 0 | 0.0 | 0.0 | 0 | 1 | 36 | 36 | 0 | 1 | 0 | 0 | 0 | 0 | 0 | 0 |
| Oct. 3 | SF | 2 | 2 | 0 | 0 | 0.0 | 0.0 | 0 | 0 | 0 | 0 | 0 | 2 | 0 | 0 | 0 | 0 | 0 | 0 |
| Oct. 10 | @CLE | 6 | 4 | 2 | 1 | 0.0 | 0.0 | 0 | 0 | 0 | 0 | 0 | 0 | 0 | 0 | 0 | 2 | 2 | 0 |
| Oct. 17 | @PHI | 12 | 10 | 2 | 1 | 0.0 | 0.0 | 0 | 0 | 0 | 0 | 0 | 1 | 0 | 0 | 0 | 0 | 0 | 0 |
| Oct. 24 | CIN | 4 | 4 | 0 | 0 | 0.0 | 0.0 | 0 | 0 | 0 | 0 | 0 | 1 | 0 | 0 | 0 | 1 | 1 | 0 |
| Nov. 7 | TB | 5 | 5 | 0 | 0 | 0.0 | 0.0 | 0 | 1 | 4 | 4 | 0 | 1 | 0 | 0 | 0 | 1 | 1 | 0 |
| Nov. 11 | BAL | 6 | 6 | 0 | 0 | 0.0 | 0.0 | 0 | 1 | 0 | 0 | 0 | 1 | 0 | 0 | 0 | 0 | 0 | 0 |
| Nov. 21 | @STL | 4 | 4 | 0 | 0 | 0.0 | 0.0 | 0 | 0 | 0 | 0 | 0 | 3 | 0 | 0 | 0 | 0 | 0 | 0 |
| Nov. 28 | GB | 6 | 6 | 0 | 0 | 0.0 | 0.0 | 0 | 0 | 0 | 0 | 0 | 0 | 0 | 0 | 0 | 1 | 1 | 0 |
| Dec. 5 | @TB | 7 | 6 | 1 | 0 | 0.0 | 0.0 | 0 | 1 | 33 | 33 | 0 | 6 | 0 | 0 | 0 | 0 | 0 | 0 |
| Dec. 12 | @CAR | 4 | 3 | 1 | 0 | 0.0 | 0.0 | 0 | 0 | 0 | 0 | 0 | 0 | 0 | 0 | 0 | 0 | 0 | 0 |
| Dec. 19 | @SEA | 3 | 3 | 0 | 0 | 0.0 | 0.0 | 0 | 1 | 11 | 11 | 0 | 5 | 0 | 0 | 0 | 0 | 0 | 0 |
| Dec. 27 | NO | 5 | 5 | 0 | 0 | 0.0 | 0.0 | 0 | 0 | 0 | 0 | 0 | 0 | 0 | 0 | 0 | 1 | 1 | 0 |
| Jan. 2 | CAR | 7 | 5 | 2 | 0 | 0.0 | 0.0 | 0 | 0 | 0 | 0 | 0 | 1 | 0 | 0 | 0 | 0 | 0 | 0 |
| TOTALS | | 81 | 70 | 11 | 2 | 0.0 | 0.0 | 0 | 5 | 84 | 36 | 0 | 23 | 0 | 0 | 0 | 6 | 6 | 0 |
| PLAYOFFS | | | | | | | | | | | | | | | | | | | |
| Jan. 15 | GB | 7 | 7 | 0 | 0 | 0.0 | 0.0 | 0 | 0 | 0 | 0 | 0 | 0 | 0 | 1 | -2 | 0 | 0 | 0 |
| TOTALS | | 7 | 7 | 0 | 0 | 0.0 | 0.0 | 0 | 0 | 0 | 0 | 0 | 0 | 0 | 1 | -2 | 0 | 0 | 0 |

| 2009 (w/ | (ATLANTA) | | ACKLI | :e | | | | | | INTERO | יבסדוח | NC | | | FUMBL | EG | т. | ST Ackle | e |
|----------|-----------|----|-------|----|-----|-----|-----|-----|----|--------|--------|----|----|----|-------|-----|----|-------------|---|
| DATE | OPP | т. | S | A | TFL | SK | YDS | QBP | NO | YDS | LG | TD | PD | FF | FR | YDS | т" | S | A |
| Sept. 13 | MIA | 3 | 3 | 0 | 0 | 0.0 | 0.0 | 0 | 0 | 0 | 0 | 0 | 0 | 0 | 0 | 0 | 0 | 0 | 0 |
| Sept. 20 | CAR | 1 | 0 | 1 | 0 | 0.0 | 0.0 | 0 | 0 | 0 | 0 | 0 | 1 | 0 | 0 | 0 | 0 | 0 | 0 |
| Sept. 27 | @NE | 1 | 1 | 0 | 0 | 0.0 | 0.0 | 0 | 0 | 0 | 0 | 0 | 0 | 0 | 0 | 0 | 0 | 0 | 0 |
| Oct. 11 | @SF | 2 | 2 | 0 | 0 | 0.0 | 0.0 | 0 | 0 | 0 | 0 | 0 | 1 | 0 | 0 | 0 | 0 | 0 | 0 |
| Oct. 18 | CHI | 4 | 3 | 1 | 0 | 0.0 | 0.0 | 0 | 0 | 0 | 0 | 0 | 0 | 0 | 0 | 0 | 0 | 0 | 0 |
| Oct. 25 | @DAL | 3 | 3 | 0 | 0 | 0.0 | 0.0 | 0 | 0 | 0 | 0 | 0 | 1 | 0 | 1 | 0 | 0 | 0 | 0 |
| Nov. 2 | @N0 | 7 | 7 | 0 | 0 | 0.0 | 0.0 | 0 | 1 | 0 | 0 | 0 | 2 | 0 | 0 | 0 | 1 | 1 | 0 |
| Nov. 8 | WAS | 1 | 1 | 0 | 0 | 0.0 | 0.0 | 0 | 0 | 0 | 0 | 0 | 0 | 0 | 0 | 0 | 0 | 0 | 0 |
| Nov. 15 | @CAR | 5 | 5 | 0 | 0 | 0.0 | 0.0 | 0 | 0 | 0 | 0 | 0 | 0 | 0 | 0 | 0 | 0 | 0 | 0 |
| Nov. 22 | @NYG | 7 | 5 | 2 | 0 | 0.0 | 0.0 | 0 | 1 | 9 | 9 | 0 | 2 | 0 | 0 | 0 | 3 | 3 | 0 |
| Nov. 29 | TB | 1 | 1 | 0 | 0 | 0.0 | 0.0 | 0 | 0 | 0 | 0 | 0 | 0 | 0 | 0 | 0 | 0 | 0 | 0 |
| Dec. 6 | PHI | 2 | 2 | 0 | 0 | 0.0 | 0.0 | 0 | 0 | 0 | 0 | 0 | 0 | 0 | 0 | 0 | 1 | 1 | 0 |
| Dec. 13 | NO | 7 | 7 | 0 | 0 | 0.0 | 0.0 | 0 | 0 | 0 | 0 | 0 | 0 | 0 | 0 | 0 | 0 | 0 | 0 |
| Dec. 20 | @NYJ | 5 | 5 | 0 | 1 | 0.0 | 0.0 | 0 | 2 | -3 | 1 | 0 | 2 | 0 | 0 | 0 | 1 | 1 | 0 |
| Dec. 27 | BUF | 9 | 9 | 0 | 0 | 0.0 | 0.0 | 0 | 1 | 11 | 11 | 0 | 1 | 0 | 0 | 0 | 0 | 0 | 0 |
| Jan. 3 | @TB | 2 | 2 | 0 | 0 | 0.0 | 0.0 | 0 | 1 | 0 | 0 | 0 | 3 | 0 | 0 | 0 | 0 | 0 | 0 |
| TOTALS | | 60 | 56 | 4 | 1 | 0.0 | 0.0 | 0 | 6 | 17 | 11 | 0 | 13 | 0 | 1 | 0 | 6 | 6 | 0 |

| 2008 (W/AT | TLANTA) | | | | | | | | | | | | | | | | | ST | |
|------------|---------|----|-------|---|-----|-----|-----|----|---------|-------|--------|-----|----|----|-------|-----|---|------|----|
| | | T. | ACKLI | S | | | | | | INTER | CEPTIO | INS | | 1 | FUMBL | LES | T | ACKL | ES |
| DATE | OPP | T | S | Α | TFL | SK | YDS | QH | NO | YDS | LG | TD | PD | FF | FR | YDS | T | S | A_ |
| Sept. 7 | DET | 6 | 6 | 0 | 1 | 0.0 | 0 | 0 | 0 | 0 | 0 | 0 | 0 | 0 | 0 | 0 | 0 | 0 | 0 |
| Sept. 14 | @TB | 3 | 2 | 1 | 0 | 0.0 | 0.0 | 0 | 0 | 0 | 0 | 0 | 1 | 0 | 0 | 0 | 1 | 1 | 0 |
| Sept. 21 | KC | 1 | 1 | 0 | 0 | 0.0 | 0.0 | 0 | 1 | 25 | 0 | 0 | 2 | 0 | 0 | 0 | 0 | 0 | 0 |
| Sept. 28 | @CAR | 10 | 9 | 1 | 1 | 0.0 | 0.0 | 0 | 0 | 0 | 0 | 0 | 1 | 0 | 0 | 0 | 0 | 0 | 0 |
| Oct. 5 | @GB | 5 | 5 | 0 | 1 | 0.0 | 0.0 | 0 | 0 | 0 | 0 | 0 | 0 | 0 | 0 | 0 | 0 | 0 | 0 |
| Oct. 12 | CHI | 5 | 5 | 0 | 0 | 0.0 | 0.0 | 0 | 0 | 0 | 0 | 0 | 2 | 0 | 0 | 0 | 0 | 0 | 0 |
| Oct. 26 | @PHI | 0 | 0 | 0 | 0 | 0.0 | 0.0 | 0 | 0 | 0 | 0 | 0 | 0 | 0 | 0 | 0 | 1 | 1 | 0 |
| Nov. 2 | @0AK | 0 | 0 | 0 | 0 | 0.0 | 0.0 | 0 | 0 | 0 | 0 | 0 | 0 | 0 | 0 | 0 | 0 | 0 | 0 |
| Nov. 9 | NO | 0 | 0 | 0 | 0 | 0.0 | 0.0 | 0 | 0 | 0 | 0 | 0 | 0 | 0 | 0 | 0 | 0 | 0 | 0 |
| Nov. 16 | DEN | | | | | | | | Inactiv | е | | | | | | | | | |
| Nov. 23 | CAR | 1 | 0 | 1 | 0 | 0.0 | 0.0 | 0 | 0 | 0 | 0 | 0 | 0 | 0 | 0 | 0 | 0 | 0 | 0 |
| Nov. 30 | @SD | | | | | | | | Inactiv | е | | | | | | | | | |
| Dec. 7 | @N0 | | | | | | | | Inactiv | е | | | | | | | | | |
| Dec. 14 | TB | | | | | | | | Inactiv | е | | | | | | | | | |
| Dec. 21 | @MIN | 0 | 0 | 0 | 0 | 0.0 | 0.0 | 0 | 0 | 0 | 0 | 0 | 0 | 0 | 0 | 0 | 0 | 0 | 0 |
| Dec. 28 | STL | 0 | 0 | 0 | 0 | 0.0 | 0.0 | 0 | 0 | 0 | 0 | 0 | 0 | 0 | 0 | 0 | 0 | 0 | 0 |
| TOTALS | | 31 | 28 | 3 | 3 | 0.0 | 0.0 | 0 | 1 | 25 | 0 | 0 | 6 | 0 | 0 | 0 | 2 | 2 | 0 |
| PLAYOFFS | | | | | | | | | | | | | | | | | | | |
| Jan. 15 | GB | 0 | 0 | 0 | 0 | 0.0 | 0.0 | 0 | 0 | 0 | 0 | 0 | 0 | 0 | 0 | 0 | 0 | 0 | 0 |
| TOTALS | | 0 | 0 | 0 | 0 | 0.0 | 0.0 | 0 | 0 | 0 | 0 | 0 | 0 | 0 | 0 | 0 | 0 | 0 | 0 |

| | | T. | ACKLE | S | | | | | | INTER | CEPTIO | INS | | | FUMBL | ES | T. | ACKLE | ES |
|----------|------|----|-------|---|-----|-----|-----|------|---------|----------|--------|-----|----|----|-------|-----|----|-------|----|
| DATE | OPP | T | S | Α | TFL | SK | YDS | QBP | NO | YDS | LG | TD | PD | FF | FR | YDS | T | S | A |
| Sept. 9 | @MIN | | | | | | | Atla | nta Pra | ctice So | uad | | | | | | | | |
| Sept. 16 | @JAC | | | | | | | Atla | nta Pra | ctice So | uad | | | | | | | | |
| Sept. 23 | CAR | | | | | | | Atla | nta Pra | ctice So | uad | | | | | | | | |
| Sept. 30 | HOU | | | | | | | Atla | nta Pra | ctice Sq | uad | | | | | | | | |
| Oct. 7 | @TEN | | | | | | | Atla | nta Pra | ctice Sq | uad | | | | | | | | |
| Oct. 15 | NYG | | | | | | | Atla | nta Pra | ctice Sq | uad | | | | | | | | |
| Oct. 21 | @N0 | | | | | | | Atla | nta Pra | ctice Sq | uad | | | | | | | | |
| Nov. 4 | SF | | | | | | | Atla | nta Pra | ctice Sq | uad | | | | | | | | |
| Nov. 11 | @CAR | | | | | | | Atla | nta Pra | ctice Sq | uad | | | | | | | | |
| Nov. 18 | TB | | | | | | | Atla | nta Pra | ctice Sq | uad | | | | | | | | |
| Nov. 22 | IND | | | | | | | Atla | nta Pra | ctice Sq | luad | | | | | | | | |
| Dec. 2 | @STL | | | | | | | Atla | nta Pra | ctice Sq | uad | | | | | | | | |
| Dec. 10 | NO | | | | | | | Atla | nta Pra | ctice Sq | uad | | | | | | | | |
| Dec. 16 | @TB | | | | | | | Atla | nta Pra | ctice Sq | uad | | | | | | | | |
| Dec. 23 | @ARI | 11 | 10 | 1 | 0 | 0.0 | 0.0 | 0 | 0 | 0 | 0 | 0 | 0 | 0 | 0 | 0 | 0 | 0 | 0 |
| Dec. 30 | SEA | 0 | 0 | 0 | 0 | 0.0 | 0.0 | 0 | 0 | 0 | 0 | 0 | 0 | 0 | 0 | 0 | 1 | 1 | 0 |
| TOTALS | | 11 | 10 | 1 | 0 | 0.0 | 0.0 | 0 | 0 | 0 | 0 | 0 | 0 | 0 | 0 | 0 | 1 | 1 | 0 |



x Selected in the first round (11th overall) of the 2016 NFL Draft by the Buccaneers.

AWARDS & ACCOLADES:

x 2016 PFWA All-Rookie Team Selection.

CAREER HIGHLIGHTS:

- X Has started 25-of-26 games that he has played, totaling 118 tackles, including four for loss, one interception, two forced fumbles and 15 passes defensed.
- x Named to 2016 PFWA All-Rookie Team
- X Started his NFL debut and recorded two tackles in season-opening win at Atlanta (9/11/16).
- x Recorded four tackles and one pass defensed in win at Carolina (10/10/16). Deflected a pass, intended for the Panthers' Kelvin Benjamin, which was intercepted by Daryl Smith.
- x Tied for team lead with seven tackles in win at San Diego (12/4/16). With Buccaneers trailing 14-10 with 4:32 to go in the third quarter, deflected a Philip Rivers pass, which was intercepted by Lavonte David and returned 15 yards for a touchdown.
- x Logged a career-high nine tackles and a pass defensed in win vs. New York Giants (10/1/17).

2018 HIGHLIGHTS:

x Recorded seven tackles and a forced fumble, which was recovered by the Buccaneers and returned for a touchdown, in season-opening win at New Orleans (9/9).

COLLEGE:

- x Started 35-of-37 career games played at Florida (2013-15), totaling 121 tackles, three tackles for loss, 28 passes defensed, nine interceptions (returned 191 yards), two fumble recoveries and one forced fumble
- x Declared for the NFL Draft following his junior season.
- x Named first-team All-Southeastern Conference (SEC) all three years, including unanimous selection following both his junior and sophomore campaigns.
- x A semifinalist for the Chuck Bednarik Award in both 2014 and 2015, presented annually to the best defensive player in the country.

- x Farned unanimous All-American status in 2015 after starting 13 games, registering 33 tackles, one tackle for loss, eight passes defensed, four interceptions (returned 152 yards) and one forced fumble.
- X One of three finalists for the Jim Thorpe Award in 2015, given annually to the nation's best defensive back.
- x In 2014, started 12 games, recording 50 tackles, two tackles for loss, 16 passes defensed, two interceptions and two fumble recoveries, earning All-American honors from TSN, CBS and ESPN,
- x His 1.33 passes defensed per game were the thirdmost in the SEC
- x As a freshman, was named third-team All-American by the Associated Press (AP), National Defensive Freshman of the Year by College Football News, firstteam Freshman All-American by College Football News, Sporting News, Football Writers Association of America (FWAA), 247sports.com and Athlon Sports.
- x Played in 12 games, starting the final 10, tallying 38 tackles, 14 passes defensed and three interceptions (returned 39 vards), earning SEC Newcomer of the Year honors from Athlon Sports to go along with first-team All-SEC selection from the AP, the league's coaches, Athlon Sports and Sporting News, while being named to the Freshman All-SEC team.

PERSONAL:

- x Attended Paul R. Wharton High School (Tampa, Florida) for his final three years, where he was coached by David Mitchell.
- x Played in the Under Armour All-America game, earning MVP honors.
- x Earned the National Defensive Player of the Year at the 58th Touchdown Club of Columbus Awards.
- x Named All-Western Conference, All-Hillsborough, All-Suncoast, All-State, Class 8A Defensive Player of the Year and the Guy Toph Award winner as Hillsborough County's top senior football player, following his senior season.
- x A finalist for the 2012 Florida Dairy Farmers Mr. Football Awards.
- x Chosen as the Tampa Bay Times' All-Hillsborough Defensive Player of the Year and a USA Today firstteam All-American.

- x His father, Vernon Hargreaves, Jr. is the linebackers coach at Arkansas.
- x Born Vernon Hargreaves III on June 3, 1995 in Hartford, Connecticut.

COMMUNITY:

- x In December 2016, visited patients battling illness at All Children's Hospital in St. Petersburg to raise their spirits during the holidays.
- x In December 2016, congratulated Pizzo Elementary students and teachers for winning the Florida Dairy Council Defend Your Turf Challenge, hosting Play 60 drills and sharing the importance of a healthy diet.

- x In September 2016, visited Moffitt Cancer Center in Tampa to visit with families battling cancer and run Play 60 drills for the children of patients and staff.
- x In June 2016, hosted a Play 60 event for children from the Jackson Heights NFL Y.E.T. Center.
- x In June 2016, toured MacDill Air Force Base to greet military servicemen and servicewomen and learn about the important role that the base plays in the Tampa community and beyond.
- x In May 2016, went bowling with rookie or first-year firefighters and paramedics from the City of Tampa.

HARGREAVES' CAREER STATISTICS

| | | | | | TACKLES | ; | | | IN | TERCEP | TIONS | | | F | UMBL | ES | T | ST Ackli | ES |
|---------|-----------|----|----|-----|---------|------|-----|-----|----|--------|-------|----|----|----|------|-----|---|-------------|----|
| YEAR | TEAM | GP | GS | TOT | SOLO | ASST | SK | YDS | NO | YDS | LG | TD | PD | FF | FR | YDS | T | S | A |
| 2016 | Tampa Bay | 16 | 16 | 76 | 68 | 8 | 0.0 | 0.0 | 1 | 0 | 0 | 0 | 10 | 1 | 0 | 0 | 0 | 0 | 0 |
| 2017 | Tampa Bay | 9 | 8 | 42 | 37 | 5 | 0.0 | 0.0 | 0 | 0 | 0 | 0 | 5 | 0 | 0 | 0 | 0 | 0 | 0 |
| 2018 | Tampa Bay | 1 | 1 | 7 | 6 | 1 | 0.0 | 0.0 | 0 | 0 | 0 | 0 | 1 | 1 | 0 | 0 | 0 | 0 | 0 |
| NFL Tot | als | 26 | 25 | 125 | 111 | 14 | 0 | 0 | 1 | 0 | 0 | 0 | 16 | 2 | 0 | 0 | 0 | 0 | 0 |

HARGREAVES' GAME-BY-GAME STATISTICS

| 2018 | | | | | | | | | | | | | | | | | | ST | |
|----------|------|---|------|----|-----|-----|-----|------|----------|-------|--------|-----|----|----|-------|-----|---|-------|---|
| | | T | ACKL | ES | | | | | | INTER | CEPTIC | INS | | | FUMBL | ES | 1 | ACKLI | S |
| DATE | OPP | T | S | Α | TFL | SK | YDS | QH | NO | YDS | LG | TD | PD | FF | FR | YDS | T | S | A |
| Sept. 9 | @N0 | 7 | 6 | 1 | 0 | 0.0 | 0.0 | 0 | 0 | 0 | 0 | 0 | 1 | 1 | 0 | 0 | 0 | 0 | 0 |
| Sept. 16 | PHI | | | | | | | Inju | red Re | serve | | | | | | | | | |
| Sept. 24 | PIT | | | | | | | Inju | ired Res | serve | | | | | | | | | |
| Sept. 30 | @CHI | | | | | | | Inju | ired Res | serve | | | | | | | | | |
| Oct. 14 | @ATL | | | | | | | Inju | red Re | serve | | | | | | | | | |
| Oct. 21 | CLE | | | | | | | Inju | red Re | serve | | | | | | | | | |
| Oct. 28 | @CIN | | | | | | | Inju | ired Res | serve | | | | | | | | | |
| Nov. 4 | @CAR | | | | | | | Inju | ired Res | serve | | | | | | | | | |
| Nov. 11 | WAS | | | | | | | Inju | ired Re | serve | | | | | | | | | |
| Nov. 18 | @NYG | | | | | | | Inju | ired Res | serve | | | | | | | | | |
| Nov. 25 | SF | | | | | | | Inju | ired Res | serve | | | | | | | | | |
| Dec. 2 | CAR | | | | | | | Inju | ired Re | serve | | | | | | | | | |
| Dec. 9 | NO | | | | | | | Inju | ired Re | serve | | | | | | | | | |
| Dec. 16 | @BAL | | | | | | | Inju | ired Re | serve | | | | | | | | | |
| Dec. 23 | @DAL | | | | | | | Inju | ired Re | serve | | | | | | | | | |
| Dec. 30 | ATL | | | | | | | Inju | ired Re | serve | | | | | | | | | |
| TOTALS | | 7 | 6 | 1 | 0 | 0.0 | 0.0 | 0 | 0 | 0 | 0 | 0 | 1 | 1 | 0 | 0 | 0 | 0 | 0 |

| 2017 | | | | | | | | | | | | | | | | | | ST | |
|----------|------|----|------|----|-----|-----|-----|------|----------|--------|--------|-----|----|----|-------|-----|---|-------|----|
| | | T | ACKL | ES | | | | | | INTERO | CEPTIO | INS | | | FUMBL | | T | ACKLE | S. |
| DATE | OPP | T_ | S | A | TFL | SK | YDS | QH | NO | YDS | LG | TD | PD | FF | FR | YDS | T | S | A_ |
| Sept. 17 | CHI | 4 | 4 | 0 | 0 | 0.0 | 0.0 | 0 | 0 | 0 | 0 | 0 | 0 | 0 | 0 | 0 | 0 | 0 | 0 |
| Sept. 24 | @MIN | 5 | 4 | 1 | 0 | 0.0 | 0.0 | 0 | 0 | 0 | 0 | 0 | 0 | 0 | 0 | 0 | 0 | 0 | 0 |
| Oct. 1 | NYG | 9 | 9 | 0 | 0 | 0.0 | 0.0 | 0 | 0 | 0 | 0 | 0 | 1 | 0 | 0 | 0 | 0 | 0 | 0 |
| Oct. 5 | NE | 6 | 6 | 0 | 1 | 0.0 | 0.0 | 0 | 0 | 0 | 0 | 0 | 0 | 0 | 0 | 0 | 0 | 0 | 0 |
| Oct. 15 | @ARI | 6 | 5 | 1 | 0 | 0.0 | 0.0 | 0 | 0 | 0 | 0 | 0 | 0 | 0 | 0 | 0 | 0 | 0 | 0 |
| Oct. 22 | @BUF | 1 | 0 | 1 | 0 | 0.0 | 0.0 | 0 | 0 | 0 | 0 | 0 | 2 | 0 | 0 | 0 | 0 | 0 | 0 |
| Oct. 29 | CAR | 6 | 5 | 1 | 0 | 0.0 | 0.0 | 0 | 0 | 0 | 0 | 0 | 2 | 0 | 0 | 0 | 0 | 0 | 0 |
| Nov. 5 | @N0 | 2 | 2 | 0 | 0 | 0.0 | 0.0 | 0 | 0 | 0 | 0 | 0 | 0 | 0 | 0 | 0 | 0 | 0 | 0 |
| Nov. 12 | NYJ | 3 | 2 | 1 | 0 | 0.0 | 0.0 | 0 | 0 | 0 | 0 | 0 | 0 | 0 | 0 | 0 | 0 | 0 | 0 |
| Nov. 19 | @MIA | | | | | | | | Inactiv | е | | | | | | | | | |
| Nov. 26 | @ATL | | | | | | | | Inactiv | е | | | | | | | | | |
| Dec. 3 | @GB | | | | | | | | Inactiv | е | | | | | | | | | |
| Dec. 10 | DET | | | | | | | | Inactiv | е | | | | | | | | | |
| Dec. 18 | ATL | | | | | | | | Inactiv | е | | | | | | | | | |
| Dec. 24 | @CAR | | | | | | | Inji | ired Res | serve | | | | | | | | | |
| Dec. 31 | NO | | | | | | | Inji | ired Res | serve | | | | | | | | | |
| TOTALS | | 42 | 37 | 5 | 1 | 0.0 | 0.0 | 0 | 0 | 0 | 0 | 0 | 5 | 0 | 0 | 0 | 0 | 0 | 0 |

| 2016 | | т | ACKLI | S | | | | | | INTERO | FPTIN | NS | | | FUMBL | FS | т | ST Ackle | FS |
|----------|------|----|-------|---|-----|-----|-----|----|----|--------|-------|----|----|----|-------|-----|----|-------------|----|
| DATE | OPP | T | S | A | TFL | SK | YDS | QH | NO | YDS | LG | TD | PD | FF | FR | YDS | Τ. | S | A |
| Sept. 11 | @ATL | 2 | 1 | 1 | 0 | 0.0 | 0.0 | 0 | 0 | 0 | 0 | 0 | 0 | 0 | 0 | 0 | 0 | 0 | 0 |
| Sept. 18 | @ARI | 5 | 5 | 0 | 1 | 0.0 | 0.0 | 0 | 0 | 0 | 0 | 0 | 0 | 0 | 0 | 0 | 0 | 0 | 0 |
| Sept. 25 | LA | 5 | 5 | 0 | 0 | 0.0 | 0.0 | 0 | 0 | 0 | 0 | 0 | 1 | 0 | 0 | 0 | 0 | 0 | 0 |
| Oct. 2 | DEN | 7 | 6 | 1 | 0 | 0.0 | 0.0 | 0 | 0 | 0 | 0 | 0 | 0 | 0 | 0 | 0 | 0 | 0 | 0 |
| Oct. 10 | @CAR | 4 | 2 | 2 | 0 | 0.0 | 0.0 | 0 | 0 | 0 | 0 | 0 | 1 | 0 | 0 | 0 | 0 | 0 | 0 |
| Oct. 23 | @SF | 4 | 4 | 0 | 1 | 0.0 | 0.0 | 0 | 0 | 0 | 0 | 0 | 1 | 0 | 0 | 0 | 0 | 0 | 0 |
| Oct. 30 | OAK | 8 | 8 | 0 | 0 | 0.0 | 0.0 | 0 | 0 | 0 | 0 | 0 | 2 | 0 | 0 | 0 | 0 | 0 | 0 |
| Nov. 3 | ATL | 6 | 5 | 1 | 0 | 0.0 | 0.0 | 0 | 0 | 0 | 0 | 0 | 1 | 0 | 0 | 0 | 0 | 0 | 0 |
| Nov. 13 | CHI | 1 | 1 | 0 | 0 | 0.0 | 0.0 | 0 | 0 | 0 | 0 | 0 | 0 | 0 | 0 | 0 | 0 | 0 | 0 |
| Nov. 20 | @KC | 5 | 5 | 0 | 0 | 0.0 | 0.0 | 0 | 0 | 0 | 0 | 0 | 0 | 0 | 0 | 0 | 0 | 0 | 0 |
| Nov. 27 | SEA | 5 | 4 | 1 | 1 | 0.0 | 0.0 | 0 | 0 | 0 | 0 | 0 | 0 | 0 | 0 | 0 | 0 | 0 | 0 |
| Dec. 4 | @SD | 7 | 6 | 1 | 0 | 0.0 | 0.0 | 0 | 0 | 0 | 0 | 0 | 1 | 0 | 0 | 0 | 0 | 0 | 0 |
| Dec. 11 | NO | 3 | 3 | 0 | 0 | 0.0 | 0.0 | 0 | 1 | 0 | 0 | 0 | 1 | 0 | 0 | 0 | 0 | 0 | 0 |
| Dec. 18 | @DAL | 3 | 3 | 0 | 0 | 0.0 | 0.0 | 0 | 0 | 0 | 0 | 0 | 0 | 0 | 0 | 0 | 0 | 0 | 0 |
| Dec. 24 | @N0 | 6 | 6 | 0 | 0 | 0.0 | 0.0 | 0 | 0 | 0 | 0 | 0 | 2 | 1 | 0 | 0 | 0 | 0 | 0 |
| lan. 1 | CAR | 5 | 4 | 1 | 0 | 0.0 | 0.0 | 0 | 0 | 0 | 0 | 0 | 0 | 0 | 0 | 0 | 0 | 0 | 0 |
| TOTALS | | 76 | 68 | 8 | 3 | 0.0 | 0.0 | 0 | 1 | 0 | 0 | 0 | 10 | 1 | 0 | 0 | 0 | 0 | 0 |

22

DE'VANTE HARRIS

CORNERBACK
HT: 5-11 WT: 190
DOB: 6/30/94
NFL: 3RD YEAR
ACQ: W (NO), 2018
COLLEGE: TEXAS AGM

ACQUIRED BY BUCS:

X Claimed by Tampa Bay off of waivers from the New Orleans Saint on August 12, 2018.

ORIGINALLY ENTERED NFL:

x Originally entered the league as a college free agent with the New Orleans Saints on May 2, 2016.

CAREER HIGHLIGHTS:

- x Played two seasons for New Orleans (2016-17), playing in 21 games, with one start, registering 24 tackles, three passes defensed, one fumble recovery and six special teams tackles.
- x Registered a career-high four tackles against New England (9/17/17).
- x Notched first career pass defensed at Atlanta (1/1/17).
- x At N.Y. Giants (9/18/16), recovered first career fumble.
- x Made NFL debut against Oakland (9/11/16), recording three tackles

2018 HIGHLIGHTS:

- x Played in 10 games, with one start, recording six tackles, including one for loss, three passes defensed, and four special teams tackles.
- x Made Buccaneers and season debut at Cincinnati (10/28), recording two tackles, including one for loss, on defense and one on special teams.

- X Played in a reserve role vs. Washington (11/11).
- x Recorded special teams tackle at New York Giants (11/18).
- x Registered one special teams tackle in win vs. San Francisco (11/25).
- x Made first start as a Buccaneer in win vs. Carolina (12/2), recording three tackles and three passes defensed.
- x Played 15 special teams snaps vs. New Orleans (12/9).
- x Played on special teams at Baltimore (12/16).
- x Posted one tackle on defense and one on special teams at Dallas (12/23).
- x Played in a reserve role vs. Atlanta (12/30).

COLLEGE/PERSONAL:

- x Played in 45 games at Texas A&M (2012-15), totaling 173 tackles (7.5 for loss), 24 passes defensed and four interceptions.
- x As a senior (2015), recorded 31 tackles (one for loss), 10 passes defensed and two interceptions, with one returned for a touchdown.
- x A two-time academic All-Big Ten selection, graduated with a degree in biology.
- x Attended Mesquite Horn High School (Mesquite, Texas).
- Named District 11-5A Most Valuable Player following his senior season.

HARRIS' CAREER STATISTICS

| | | | | | TACKLES | ; | | | IN | TERCEP | TIONS | | | F | UMBL | ES | T | ST ACKLI | ES |
|---------|-------------|----|----|-----|---------|------|-----|-----|----|--------|-------|----|----|----|------|-----|----|-------------|----|
| YEAR | TEAM | GP | GS | TOT | SOLO | ASST | SK | YDS | NO | YDS | LG | TD | PD | FF | FR | YDS | T | S | Α |
| 2016 | New Orleans | 10 | 0 | 9 | 8 | 1 | 0.0 | 0.0 | 0 | 0 | 0 | 0 | 1 | 0 | 1 | 0 | 3 | 2 | 1 |
| 2017 | New Orleans | 11 | 1 | 15 | 13 | 2 | 0.0 | 0.0 | 0 | 0 | 0 | 0 | 2 | 0 | 0 | 0 | 3 | 2 | 1 |
| 2018 | Tampa Bay | 10 | 1 | 6 | 6 | 0 | 0.0 | 0.0 | 0 | 0 | 0 | 0 | 3 | 0 | 0 | 0 | 4 | 3 | 1 |
| NFL Tot | tals | 31 | 2 | 30 | 27 | 3 | 0.0 | 0.0 | 0 | 0 | 0 | 0 | 6 | 0 | 1 | 0 | 10 | 7 | 3 |

O.J. HOWARD TIGHT END HT: 6-6 WT: 251 DOB: 11/19/1994-NFL: 2ND YEAR ACO: D1-2017 **COLLEGE: ALABAMA**

ACQUIRED BY BUCS:

X Selected in the first round (19th overall) of the 2017 NFL Draft by the Buccaneers.

CAREER HIGHLIGHTS:

- x Has started 22-of-24 career games, catching 60 passes for 1.000 yards (16.7 avg.) and 11 touchdowns.
- x Howard's 16.62 yards per reception is the fourthhighest mark in the NFL over the past two seasons (min. 60 receptions).
- x Since entering the league in 2017, is tied for the seventh-most touchdown receptions among tight ends (11) and ranks ninth in the NFL in receiving yards per game (41.5) by a tight end during that time.
- x Recorded a career-long 75-yard touchdown catch against Philadelphia (9/16/18), the fourth-longest catch by a tight end in team history.
- x Caught six touchdowns as a rookie, tied for the second-most among rookies and the fourth-most ever by a Buccaneers rookie.
- x Had career highs in receptions (six), receiving yards (98) and receiving touchdowns (two) at Buffalo (10/22/17)
- x Recorded a 58-yard touchdown catch against N.Y. Giants (10/1/17), the longest touchdown reception by a rookie since 2012 (Doug Martin, 64 yards at Minnesota, 10/25/12) and then the then fourth-longest touchdown reception by a tight end in team history.
- x Made first career start NFL debut against Chicago (9/17/17).

2018 HIGHLIGHTS:

- x Started eight-of-10 games played, catching 34 passes for 565 yards (16.6 avg.) and five touchdowns.
- X Averaged 56.5 receiving yards per game, the fifthmost in the NFL among tight ends, while tying for the seventh-most touchdown catches among tight ends. His 16.6 yards per reception ranked ninth in the NFL among qualified receivers and led all tight ends.
- x Caught two passes for 54 yards (27.0 avg.) at New Orleans (9/9).
- x Against Philadelphia (9/16), had 96 yards on three catches (32.0 avg.), including a career-long 75-yard touchdown reception.

- X His 75-vard touchdown catch was the fourth-longest catch by a tight end in franchise history and the longest reception by a tight end since Week 1 of 2017 (Atlanta's Austin Hooper, 88-vard touchdown reception vs. Chicago. 9/10/17).
- x On Monday Night Football against Pittsburgh (9/24), caught six passes for 72 yards.
- X Started in Week 4 at Chicago (9/30), but left with a knee injury in the first half.
- x At Atlanta (10/14), caught four passes for 62 yards.
- x Caught five passes for 67 yards (13.4 avg.) in an overtime win against Cleveland (10/21).
- x Had four catches for 68 yards (17.0 avg.) and a touchdown at Cincinnati (10/28).
- x Registered his second career multi-touchdown game at Carolina (11/4), catching four passes for 53 yards and two touchdowns.
- x Howard and teammate Adam Humphries each caught two touchdowns at Carolina, becoming the first Buccaneers teammates to have multiple touchdown catches in the same game since 2010 (Mike Williams & Kellen Winslow, 12/26/10 vs. Seattle).
- x Had a 15-yard reception against Washington in Week 10 (11/11).
- x At N.Y. Giants (11/18), caught five passes for 78
- x Placed on Injured Reserve on November 20.

COLLEGE:

- x Played in 57 games, with 37 starts, including 28 of the final 30 of his collegiate career.
- x Finished his career with 114 receptions for 1.726 yards and seven touchdowns.
- x In two College Football Playoff National Championship Games against Clemson, totaled nine receptions for 314 vards and three touchdowns.
- x A first-team All-American selection by Pro Football Focus and a third-team selection by the Associated Press, as a senior (2016), Howard started 13-of-15 games, recording 45 catches for 595 yards and three touchdowns
- x Earned second-team All-SEC honors from both the league's coaches and the AP

- Was one of three finalists for the John Mackey Award, given annually to the nation's best tight end.
- x Started all 15 games as a junior (2015), catching 38 passes for 602 yards (15.8 avg.).
- x Named MVP of the National Championship Game against Clemson (1/11/16) after catching five passes for 208 yards and two touchdowns. His 208 receiving yards were the most in a bowl game by any player in Alabama history and the most by any player in a National Championship Game.
- x Played in 14 games, with three starts, as a sophomore (2014), catching 17 passes for 260 yards.
- x As a true freshman (2013), played in 13 games, with six starts, totaling 269 yards and two touchdowns on just 14 catches, averaging a team-leading 19.2 yards per catch.

PERSONAL:

- x Attended Autauga Academy (Prattville, Alabama)
- × Participated in the 2013 Under Armour All-America Game.
- X Top tight end prospect in the country, rated as a fivestar prospect and the No. 7 prospect nationally in the Rivals 100.

X Born O'Terrius Jabari Howard on November 19, 1994.

COMMUNITY:

- x In December 2017, visited Lopez Elementary School in Seffner to present a \$10,000 Fuel Up to Play 60 Hometown Grant, an initiative developed by the NFL to provide grants to support physical activity and nutrition programs in school districts.
- x In December 2017, visited patients battling illness at All Children's Hospital in St. Petersburg to raise their spirits during the holidays.
- x In June 2017, toured MacDill Air Force Base to greet military servicemen and servicewomen and learn about the important role that the base plays in the Tampa community and beyond.
- x Served as a special guest at the annual "Sneaker Soiree" fundraiser for the Tampa Bay Sports Commission in June 2017.
- x In June 2017, went go-karting with first-year members from Tampa Fire Rescue.

HOWARD'S CAREER STATISTICS

| | | | | | RECEIVING | ì | | | | RUSHING | | | |
|------------|-----------|----|----|----|-----------|------|-----|----|-----|---------|-----|----|----|
| YEAR | TEAM | GP | GS | NO | YDS | AVG | LG | TD | ATT | YDS | AVG | LG | TD |
| 2017 | Tampa Bay | 14 | 14 | 26 | 435 | 16.7 | 58t | 6 | 0 | 0 | - | - | |
| 2018 | Tampa Bay | 10 | 8 | 34 | 565 | 16.6 | 75t | 5 | 0 | 0 | - | - | 0 |
| NFL Totals | | 24 | 22 | 60 | 1,000 | 16.7 | 75t | 11 | 0 | 0 | - | - | |

SINGLE-GAME HIGHS

Receptions: 6, twice, last vs. Pittsburgh, 9/24/18 Receiving Yards: 98, at Buffalo, 10/22/17 Receiving TDs: 2, twice, last at Carolina, 11/4/18 Long Reception: 75t, vs. Philadelphia, 9/16/18

ADDITIONAL STATS

Fumbles-Lost: 3-2 - 2-1 in 2017 Fumble Recoveries: 1 - 1 in 2017 Misc. Tackles: 3 - 2 in 2018: 1 in 2017

HOWARD'S GAME-BY-GAME STATISTICS

| 2018 | | | | RECEIVING | | | | | RUSHING | | |
|----------|------|----|-----|-----------|--------------|----|-----|-----|---------|----|----|
| DATE | OPP | NO | YDS | AVG | LG | TD | ATT | YDS | AVG | LG | TD |
| Sept. 9 | @N0 | 2 | 54 | 27.0 | 35 | 0 | 0 | 0 | - | - | 0 |
| Sept. 16 | PHI | 3 | 96 | 32.0 | 75t | 1 | 0 | 0 | - | - | 0 |
| Sept. 24 | PIT | 6 | 72 | 12.0 | 21 | 0 | 0 | 0 | - | - | 0 |
| Sept. 30 | @CHI | 0 | 0 | - | - | 0 | 0 | 0 | - | - | 0 |
| Oct. 14 | @ATL | 4 | 62 | 15.5 | 21 | 1 | 0 | 0 | - | - | 0 |
| Oct. 21 | CLE | 5 | 67 | 13.4 | 24 | 0 | 0 | 0 | - | - | 0 |
| Oct. 28 | @CIN | 4 | 68 | 17.0 | 20 | 1 | 0 | 0 | - | - | 0 |
| Nov. 4 | @CAR | 4 | 53 | 13.3 | 31 | 2 | 0 | 0 | - | - | 0 |
| Nov. 11 | WAS | 1 | 15 | 15.0 | 15 | 0 | 0 | 0 | - | - | 0 |
| Nov. 18 | @NYG | 5 | 78 | 15.6 | 24 | 0 | 0 | 0 | - | - | 0 |
| Nov. 25 | SF | | | Ir | jured Reserv | re | | | | | |
| Dec. 2 | CAR | | | Ir | jured Reserv | re | | | | | |
| Dec. 9 | NO | | | Ir | jured Reserv | re | | | | | |
| Dec. 16 | @BAL | | | Ir | jured Reserv | re | | | | | |
| Dec. 23 | @DAL | | | Ir | jured Reserv | re | | | | | |
| Dec. 30 | ATL | | | Ir | jured Reserv | re | | | | | |
| TOTALS | | 34 | 565 | 16.6 | 75t | 5 | 0 | 0 | - | - | 0 |

| 2017 | | | | RECEIVING | | | | | RUSHING | | |
|----------|------|----|-----|-----------|--------------|----|-----|-----|---------|----|----|
| DATE | OPP | NO | YDS | AVG | LG | TD | ATT | YDS | AVG | LG | TD |
| Sept. 17 | CHI | 1 | 17 | 17.0 | 17 | 0 | 0 | 0 | - | - | 0 |
| Sept. 24 | @MIN | 1 | 12 | 12.0 | 12 | 0 | 0 | 0 | - | - | 0 |
| Oct. 1 | NYG | 2 | 66 | 33.0 | 58t | 1 | 0 | 0 | - | - | 0 |
| Oct. 5 | NE | 0 | 0 | - | - | 0 | 0 | 0 | - | - | 0 |
| Oct. 15 | @ARI | 1 | 15 | 15.0 | 15 | 0 | 0 | 0 | - | - | 0 |
| Oct. 22 | @BUF | 6 | 98 | 16.3 | 33t | 2 | 0 | 0 | - | - | 0 |
| Oct. 29 | CAR | 2 | 16 | 8.0 | 10 | 0 | 0 | 0 | - | - | 0 |
| Nov. 5 | @N0 | 1 | 6 | 6.0 | 6 | 0 | 0 | 0 | - | - | 0 |
| Nov. 12 | NYJ | 0 | 0 | - | - | 0 | 0 | 0 | - | - | 0 |
| Nov. 19 | @MIA | 3 | 52 | 17.3 | 24 | 1 | 0 | 0 | - | - | 0 |
| Nov. 26 | @ATL | 3 | 52 | 17.3 | 29 | 0 | 0 | 0 | - | - | 0 |
| Dec. 3 | @GB | 1 | 17 | 17.0 | 17 | 0 | 0 | 0 | - | - | 0 |
| Dec. 10 | DET | 4 | 54 | 13.5 | 21 | 1 | 0 | 0 | - | - | 0 |
| Dec. 18 | ATL | 1 | 30 | 30.0 | 30t | 1 | 0 | 0 | - | - | 0 |
| Dec. 24 | @CAR | | | In | jured Reserv | /e | | | | | |
| Dec. 31 | NO | | | In | jured Reserv | /e | | | | | |
| TOTALS | | 26 | 435 | 16.7 | 58t | 6 | 0 | 0 | - | - | 0 |



x Signed by Tampa Bay as a college free agent on April 30, 2018.

2018 HIGHLIGHTS:

- x Spent Weeks 1-14 on the team's practice squad.
- x Inactive Weeks 15-17.

COLLEGE:

- × Played in 43 career games, recording 2,231 total yards of offense with 143 receptions and 26 touchdowns.
- x Played in 11 games during his senior year (2017), leading the team in receiving yards with 624. He ranked second on the team and led all Great American Conference tight ends in receptions with 43 and receiving touchdowns with six, earning first-team All-GAC selection and second-team Division II All-American honors by both the

- American Football Coaches Association and the Division II Conference Commissioners Association.
- x His junior year was his most productive (2016), recording career-highs in all categories with 763 receiving yards on 48 receptions and nine touchdowns in his 12 games played.
- × Played in 11 his sophomore year (2015), connecting on 44 passes for 697 yards and eight touchdowns.
- x Transferred from Memphis to Southern Arkansas following his freshman season.
- x Recorded eight receptions for 68 yards and two touchdowns in nine games played his freshman year (2014).
- x Played quarterback and punter in high school.
- x Son of Danny and Karen Hudson.
- x Born Tanner Hudson on November 12, 1994 in Paris, Tennessee.



x Signed by Tampa Bay as a college free agent on May 11.2015

CAREER HIGHLIGHTS:

- x Has played in 60 career games, with 17 starts, catching 219 passes for 2.329 yards and nine touchdowns, while returning 51 punts for 425 vards.
- x Has the most receptions and receiving yards by an undrafted player in Buccaneers history.
- x In 2018, established franchise records in receiving yards (816) and receptions (76) by an undrafted player.
- Notched a career-high 102 receiving vards against New Orleans (12/31/17).
- x Had a career-high 10 receptions against Carolina (1/1/17).
- x Registered first 100-yard receiving game against Los Angeles (9/25/16).
- x Started first career game at Atlanta (9/11/16)
- x Recorded first career touchdown reception vs. New Orleans (12/13/15).
- Saw first NFL action vs. Tennessee (9/13/15), recording his first receptions.

2018 HIGHLIGHTS:

- x Played in all 16 games, with 10 starts, catching 76 passes for 816 yards and five touchdowns. His 76 reception and 816 receiving yards are each a career-high and each establish new single-season franchise records for an undrafted player.
- x In a win at New Orleans (9/9), caught three passes for 27 yards and returned two punts for 17 yards.
- x Caught an eight-yard pass against Philadelphia (9/16), while returning three punts for 18 yards.
- x On Monday Night Football against Pittsburgh (9/24), caught three passes for 30 yards.
- x Started in Week 4 at Chicago (9/30), catching six passes for 36 yards.
- x Led the team in receiving yards (82) at Atlanta (10/14), including a career-long 51-yard catch.

- X Had four catches for 37 yards and four punt returns for 20 yards in an overtime win against Cleveland (10/21).
- x At Cincinnati (10/28), caught a team-high seven passes for 76 vards.
- x Led the team in receptions (eight) and receiving vards (82) at Carolina (11/4), while recording his first career multi-touchdown day, catching two scores.
- x Humphries and teammate O.J. Howard each caught two touchdowns at Carolina, becoming the first Buccaneers teammates to have multiple touchdown catches in the same game since 2010 (Mike Williams) & Kellen Winslow, 12/26/10 vs. Seattle).
- x Against Washington in Week 10 (11/11), caught two passes for 53 yards (26.5 avg.).
- x Had three catches for 60 yards including a 39yard reception on first-and-30 - to go along with a touchdown catch at N.Y. Giants (11/18).
- x Against San Francisco (11/25), caught six passes for 54 yards, including a 28-yard touchdown in the fourth quarter.
- x Started against Carolina (12/2), catching a teamhigh seven passes for 61 yards and a touchdown.
- x Caught four passes for 42 yards in a start against New Orleans (12/9).
- X Humphries has five touchdown catches over the past six weeks, tied for the fourth-most in the NFL during that span.
- x At Baltimore (12/16), caught four passes for 23 yards.
- x Tied a career high with 10 receptions at Dallas (12/23), for 79 yards.
- x Caught five passes for 66 yards against Atlanta (12/30).

COLLEGE/PERSONAL:

- X Played in 53 games at Clemson (2011-14), with 27 starts, totaling 127 receptions for 1,097 yards (8.6 avg.) and three touchdowns, 10 carries for 24 yards and one touchdown and 69 punt returns for 476 yards (6.9 avg.) and one touchdown.
- x Tied for the fourth-most games played in school history.

- x Named a permanent co-captain as a senior (2014), recording 30 receptions for 204 yards, five carries for five yards and one touchdown and 31 punt returns for 178 yards and one touchdown.
- Notched his first career rushing touchdown against South Carolina State (9/6/14)
- x Named national punt returner-of-the-week by the College Football Performance Awards and ACC Specialist of the Week after scoring on a 72-yard punt return against Louisville (10/11/14), his first career punt return touchdown.
- x Caught 41 passes for 483 yards (11.8 avg.) and two touchdowns as junior (2013), while returning 20 punts for 212 yards (10.6 avg.) over 13 games, with 10 starts.
- x Had a career game against Syracuse (10/5/13), catching three passes for 118 yards (39.3 avg.) and two touchdowns, while adding 40 yards on four punt returns, earning special teams player of the game honors.
- × An ACC Academic Honor Roll member as a sophomore (2012), finishing the season with 41 receptions for 280 yards and one touchdown, adding 12 rushing yards on three carries and 18 punt returns for 86 yards.
- X Caught his first career touchdown against Maryland (11/10/12).
- x As a true freshman (2011), caught 15 passes for 130 yards and rushed twice for seven yards.
- x Graduated with a degree in parks, recreation and tourism management.
- x Attended Dorman High School (Roebuck, South Carolina).
- x Played in the Shrine Bowl following his senior season, when he helped his team to a 14-1 record and an appearance in the state championship game.

- x No. 19 player in South Carolina by Super Prep and the Hometown News Player of the Year.
- x Also played on high school basketball team.
- x Born Adam Humphries on June 24, 1993 in Spartanburg, South Carolina.

COMMUNITY:

- x In September 2016, represented the Buccaneers at the opening of "Glazer Family Field" at the Jackson Heights NFL YET Center.
- x In September 2016, visited Buccaneers Academy Tampa Bay Boulevard Elementary School to present NFL Flag kits and run students through football drills.
- x In December 2015, visited patients battling injury and illness at All Children's Hospital in St. Petersburg.
- x In November 2015, congratulated students at Pinellas Park Middle School for winning the Fuel Up To Play 60 "Defend Your Turf Challenge" through a special assembly and P.E. class.
- x In September 2015, served lunch to more than 250 hungry and homeless men and women at Trinity Café.
- x In July 2015, went bowling with rookie or first-year firefighters and paramedics.
- x In May 2015, toured MacDill Air Force Base to greet military servicemen and servicewomen and learn about the important role that the base plays in the Tampa community.
- x In May 2015, visited wounded warriors recovering from injury and illness at James A. Haley Veterans' Hospital in Tampa.

HUMPHRIES' CAREER STATISTICS

| | | | | | RECEIVING | i | | | | RUSHING | | | |
|------------|-----------|----|----|-----|-----------|------|-----|----|-----|---------|-----|----|----|
| YEAR | TEAM | GP | GS | NO | YDS | AVG | LG | TD | ATT | YDS | AVG | LG | TD |
| 2015 | Tampa Bay | 13 | 0 | 27 | 260 | 9.6 | 27 | 1 | 0 | 0 | - | - | |
| 2016 | Tampa Bay | 15 | 4 | 55 | 622 | 11.3 | 42t | 2 | 5 | 18 | 3.6 | 7 | 0 |
| 2017 | Tampa Bay | 16 | 3 | 61 | 63 | 10.3 | 43 | 1 | 1 | 6 | 6.0 | 6 | 0 |
| 2018 | Tampa Bay | 16 | 10 | 76 | 816 | 10.7 | 51 | 5 | 2 | 11 | 5.5 | 7 | 0 |
| NFL Totals | | 60 | 17 | 219 | 2,329 | 10.6 | 51 | 9 | 8 | 35 | 4.4 | 7 | 0 |

KICKOFF RETURNS **PUNT RETURNS** YEAR TFΔM NO NO FC AVG LG TD YDS AVG LG TD YDS 2016 Tampa Bay 47 12.7 17 0 24 22 237 9.9 25 0 2017 Tampa Bay n 0 0 7 49 8 2 19 0 Tampa Bay 17 8.5 13 19 2018 2 0 14 130 6.8 16 0 Totals 10.7 0 416 8.5

SINGLE-GAME HIGHS

Receptions: 10, vs. Carolina, 1/1/17
Receiving Yards: 102, vs. New Orleans, 12/31/17
Receiving TDs: 2, at Carolina, 11/4/18
Long Reception: 51, at Atlanta, 10/14/18
Two 100-Yard Receiving Games

ADDITIONAL STATS

 $\textbf{Fumbles-Lost} \hbox{:}\ 6\text{-}1-2\text{-}0\ \hbox{in}\ 2018;\ 1\text{-}1\ \hbox{in}\ 2017;\ 3\text{-}0$

in 2016

Forced Fumbles: 1-1 in 2017

Misc. Tackles: 8-2 in 2018, 5 in 2017, 1 in 2015 Special Teams Tackles: 1-1 in 2015

HUMPHRIES' GAME-BY-GAME STATISTICS

| 2018 | | | | RECEIVING | | | | | RUSHING | | |
|----------|------|----|-----|-----------|-----|----|-----|-----|---------|----|----|
| DATE | OPP | NO | YDS | AVG | LG | TD | ATT | YDS | AVG | LG | TD |
| Sept. 9 | @N0 | 3 | 27 | 9.0 | 20 | 0 | 0 | 0 | - | - | 0 |
| Sept. 16 | PHI | 1 | 8 | 8.0 | 8 | 0 | 0 | 0 | - | - | 0 |
| Sept. 24 | PIT | 3 | 30 | 10.0 | 16 | 0 | 1 | 4 | 4.0 | 4 | 0 |
| Sept. 30 | @CHI | 6 | 36 | 6.0 | 11 | 0 | 0 | 0 | - | - | 0 |
| Oct. 14 | @ATL | 3 | 82 | 27.3 | 51 | 0 | 0 | 0 | - | - | 0 |
| Oct. 21 | CLE | 4 | 37 | 9.3 | 12 | 0 | 0 | 0 | - | - | 0 |
| Oct. 28 | @CIN | 7 | 76 | 10.9 | 17 | 0 | 0 | 0 | - | - | 0 |
| Nov. 4 | @CAR | 8 | 82 | 10.3 | 30t | 2 | 1 | 7 | 7.0 | 7 | 0 |
| Nov. 11 | WAS | 2 | 53 | 26.5 | 29 | 0 | 0 | 0 | - | - | 0 |
| Nov. 18 | @NYG | 3 | 60 | 20.0 | 39 | 1 | 0 | 0 | - | - | 0 |
| Nov. 25 | SF | 6 | 54 | 9.0 | 28t | 1 | 0 | 0 | - | - | 0 |
| Dec. 2 | CAR | 7 | 61 | 8.7 | 13 | 1 | 0 | 0 | - | - | 0 |
| Dec. 9 | NO | 4 | 42 | 10.5 | 15 | 0 | 0 | 0 | - | - | 0 |
| Dec. 16 | @BAL | 4 | 23 | 5.8 | 8 | 0 | 0 | 0 | - | - | 0 |
| Dec. 23 | @DAL | 10 | 79 | 7.9 | 16 | 0 | 0 | 0 | - | - | 0 |
| Dec. 30 | ATL | 5 | 66 | 13.2 | 19 | 0 | 0 | 0 | - | - | 0 |
| TOTALS | | 71 | 750 | 10.6 | 51 | 5 | 2 | 11 | 5.5 | 7 | 0 |

| 2017 | | | | RECEIVING | | | | | RUSHING | | |
|----------|------|----|-----|-----------|-----|----|-----|-----|---------|----|----|
| DATE | OPP | NO | YDS | AVG | LG | TD | ATT | YDS | AVG | LG | TD |
| Sept. 17 | CHI | 2 | 18 | 9.0 | 9 | 0 | 0 | 0 | - | - | 0 |
| Sept. 24 | @MIN | 6 | 68 | 11.3 | 17 | 0 | 0 | 0 | - | - | 0 |
| Oct. 1 | NYG | 6 | 70 | 11.7 | 38 | 0 | 0 | 0 | - | - | 0 |
| Oct. 5 | NE | 3 | 51 | 17.0 | 20 | 0 | 0 | 0 | - | - | 0 |
| Oct. 15 | @ARI | 6 | 51 | 8.5 | 27 | 0 | 0 | 0 | - | - | 0 |
| Oct. 22 | @BUF | 2 | 13 | 6.5 | 8 | 0 | 0 | 0 | - | - | 0 |
| Oct. 29 | CAR | 4 | 26 | 6.5 | 11 | 0 | 0 | 0 | - | - | 0 |
| Nov. 5 | @N0 | 2 | 14 | 7.0 | 9 | 0 | 0 | 0 | - | - | 0 |
| Nov. 12 | NYJ | 2 | 17 | 8.5 | 13 | 0 | 0 | 0 | - | - | 0 |
| Nov. 19 | @MIA | 2 | 11 | 5.5 | 8 | 0 | 0 | 0 | - | - | 0 |
| Nov. 26 | @ATL | 4 | 38 | 9.5 | 19 | 0 | 0 | 0 | - | - | 0 |
| Dec. 3 | @GB | 4 | 33 | 8.3 | 12 | 0 | 0 | 0 | - | - | 0 |
| Dec. 10 | DET | 3 | 25 | 8.3 | 10 | 0 | 0 | 0 | - | - | 0 |
| Dec. 18 | ATL | 5 | 43 | 8.6 | 16t | 1 | 1 | 6 | 6.0 | 6 | 0 |
| Dec. 24 | @CAR | 3 | 51 | 17.0 | 36 | 0 | 0 | 0 | - | - | 0 |
| Dec. 31 | NO | 7 | 102 | 14.6 | 43 | 0 | 0 | 0 | - | - | |
| TOTALS | | 61 | 631 | 10.3 | 43 | 1 | 1 | 6 | 6.0 | 23 | 0 |

| 2016 | | | | RECEIVING | | | | | RUSHING | | |
|----------|------|----|-----|-----------|-----|----------|-----|-----|---------|----|----|
| DATE | OPP | NO | YDS | AVG | LG | TD | ATT | YDS | AVG | LG | TD |
| Sept. 11 | @ATL | 3 | 34 | 11.3 | 26 | 0 | 1 | 7 | 7.0 | 7 | 0 |
| Sept. 18 | @ARI | 6 | 67 | 11.2 | 24 | 0 | 0 | 0 | - | - | 0 |
| Sept. 25 | LA | 9 | 100 | 11.1 | 31 | 0 | 0 | 0 | - | - | 0 |
| Oct. 2 | DEN | 1 | 4 | 4.0 | 4 | 0 | 0 | 0 | - | - | 0 |
| Oct. 10 | @CAR | 1 | 11 | 11.0 | 11 | 0 | 0 | 0 | - | - | 0 |
| Oct. 23 | @SF | 2 | 17 | 8.5 | 11 | 0 | 1 | 6 | 6.0 | 6 | 0 |
| Oct. 30 | OAK | 3 | 58 | 19.3 | 42 | 0 | 0 | 0 | - | - | 0 |
| Nov. 3 | ATL | 5 | 46 | 9.2 | 12 | 1 | 0 | 0 | - | - | 0 |
| Nov. 13 | CHI | 5 | 46 | 9.2 | 14 | 0 | 1 | 2 | 2.0 | 2 | 0 |
| Nov. 20 | @KC | 4 | 47 | 11.8 | 18 | 0 | 0 | 0 | - | - | 0 |
| Nov. 27 | SEA | 1 | 18 | 18.0 | 18 | 0 | 2 | 3 | 1.5 | 8 | 0 |
| Dec. 4 | @SD | 2 | 19 | 9.5 | 12 | 0 | 0 | 0 | - | - | 0 |
| Dec. 11 | NO | | | | | Inactive | | | | | |
| Dec. 18 | @DAL | 2 | 49 | 24.5 | 42t | 1 | 0 | 0 | - | - | 0 |
| Dec. 24 | @N0 | 1 | 12 | 12.0 | 12 | 0 | 0 | 0 | - | - | 0 |
| Jan. 1 | CAR | 10 | 94 | 9.4 | 28 | 0 | 0 | 0 | - | - | 0 |
| TOTALS | | 55 | 622 | 11.3 | 42t | 2 | 5 | 18 | 3.6 | 7 | 0 |
| | | | | | | | | | | | |

| 2016 | | | KIC | KOFF RETUI | RNS | | | | PUNT RI | ETURNS | | |
|----------|------|----|-----|------------|-----|----------|----|----|---------|--------|----|----|
| DATE | OPP | NO | YDS | AVG | LG | TD | NO | FC | YDS | AVG | LG | TD |
| Sept. 11 | @ATL | 1 | 12 | 12.0 | 12 | 0 | 0 | 4 | 0 | - | - | 0 |
| Sept. 18 | @ARI | 0 | 0 | - | - | 0 | 5 | 1 | 43 | 8.6 | 25 | 0 |
| Sept. 25 | LA | 0 | 0 | - | - | 1 | 2 | 1 | 26 | 13.0 | 13 | 0 |
| Oct. 2 | DEN | 0 | 0 | - | - | 0 | 3 | 2 | 37 | 12.3 | 15 | 0 |
| Oct. 10 | @CAR | 0 | 0 | - | - | 0 | 1 | 1 | 12 | 12.0 | 12 | 0 |
| Oct. 23 | @SF | 1 | 17 | 17.0 | 17 | 0 | 2 | 3 | 15 | 7.5 | 15 | 0 |
| Oct. 30 | OAK | 0 | 0 | - | - | 0 | 1 | 1 | 0 | 0.0 | 0 | 0 |
| Nov. 3 | ATL | 0 | 0 | - | - | 0 | 0 | 0 | 0 | - | - | 0 |
| Nov. 13 | CHI | 0 | 0 | - | - | 0 | 1 | 3 | 5 | 5.0 | 5 | 0 |
| Nov. 20 | @KC | 1 | 9 | 9.0 | 9 | 0 | 1 | 1 | 13 | 13.0 | 13 | 0 |
| Nov. 27 | SEA | 0 | 0 | - | - | 0 | 3 | 1 | 48 | 16.0 | 24 | 0 |
| Dec. 4 | @SD | 0 | 0 | - | - | 0 | 1 | 0 | 7 | 7.0 | 7 | 0 |
| Dec. 11 | NO | | | | | Inactive | | | | | | |
| Dec. 18 | @DAL | 0 | 0 | - | - | 0 | 0 | 2 | 0 | - | - | 0 |
| Dec. 24 | @N0 | 0 | 0 | - | - | 0 | 2 | 1 | 24 | 12.0 | 18 | 0 |
| Jan. 1 | CAR | 0 | 0 | - | - | 0 | 2 | 1 | 7 | 3.5 | 7 | 0 |
| TOTALS | | 3 | 38 | 12.7 | 17 | 0 | 24 | 22 | 237 | 9.9 | 25 | 0 |

| 2015 | | | | RECEIVING | | | | | RUSHING | | |
|--------------------|-------------|----|-----|-----------|----|--------------------------------|-----|-----|---------|----|----|
| DATE | OPP | NO | YDS | AVG | LG | TD | ATT | YDS | AVG | LG | TD |
| Sept. 13 | TEN | 2 | 14 | 7.0 | 12 | 0 | 0 | 0 | - | - | 0 |
| Sept. 20 | @N0 | 0 | 0 | - | - | 0 | 0 | 0 | - | - | 0 |
| Sept. 27 | @H0U | | | | | Inactive | | | | | |
| Oct. 4 | CAR | 0 | 0 | - | - | 0 | 0 | 0 | - | - | 0 |
| Oct. 11 Oct. 25 | JAC @WAS | | | | | Practice Squa Practice Squa | | | | | |
| Nov. 1 | @ATL | 3 | 14 | 4.7 | 6 | 0 | 0 | 0 | - | - | 0 |
| Nov. 8 | NYG | 5 | 55 | 11.0 | 16 | 0 | 0 | 0 | - | - | 0 |
| Nov. 15 | DAL | 2 | 25 | 12.5 | 19 | 0 | 0 | 0 | - | - | 0 |
| Nov. 22 | @PHI | 4 | 50 | 12.5 | 27 | 0 | 0 | 0 | - | - | 0 |
| Nov. 29 | @IND | 2 | 20 | 10.0 | 11 | 0 | 0 | 0 | - | - | 0 |
| Dec. 6 | ATL | 1 | 6 | 6.0 | 6 | 0 | 0 | 0 | - | - | 0 |
| Dec. 13 | NO | 1 | 6 | 6.0 | 6t | 1 | 0 | 0 | - | - | 0 |
| Dec. 17 | @STL | 6 | 60 | 10.0 | 14 | 0 | 0 | 0 | - | - | 0 |
| Dec. 27 | CHI | 1 | 10 | 10.0 | 10 | 0 | 0 | 0 | - | - | 0 |
| Jan. 3 | @CAR | 0 | 0 | - | - | 0 | 0 | 0 | - | - | 0 |
| TOTALS | | 27 | 260 | 9.6 | 27 | 1 | 0 | 0 | - | - | 0 |









x Signed by Tampa Bay on March 9, 2017 as an unrestricted free agent from the Washington Redskins.

ORIGINALLY ENTERED NFL:

x Originally entered the NFL as a second-round pick (49th overall) of the Philadelphia Eagles in the 2008 NFL Draft.

AWARDS & ACCOLADES:

- x 3x Pro Bowl Selection (2009, 2010, 2013)
- X Sporting News First-Team All-Pro (2009)
- x Associated Press Second-Team All-Pro (2009)
- X Offensive Player of the Week (Week 5 2013, Week 14 2010. Week 7 2009)
- x Special Teams Player of the Week (Week 14 2009, Week 1 2009)
- x 2x Offensive Player of the Month (September 2009, December 2009)

CAREER HIGHLIGHTS:

- x Has started 146-of-152 career games played, catching 589 passes for 10,261 yards (17.4 avg.) and 53 touchdowns, while rushing 70 times for 447 yards and four touchdowns. Also has 139 punt returns for 1,313 yards and four touchdowns.
- x Started all seven career postseason games he has played in, catching 21 passes for 338 yards and two touchdowns.
- x In 2009, became the first player in NFL history to earn a Pro Bowl berth at two positions (wide receiver & punt returner).
- x Became one of only two players in NFL history to have recorded a rushing touchdown, receiving touchdown and a punt return touchdown in each of his first three seasons, joining Dick Todd (1939-41).
- x Has led the NFL in receiving average three times (2010, 2014 and 2016).

- x His 10,261 receiving yards are the sixth-most among active receivers.
- x Has posted five 1,000-yard receiving seasons, recording 1.156 in 2009, 1.056 in 2010, 1.332 in 2013. 1.169 in 2014 and 1.005 in 2016.
- x Has 36 career 100-yard receiving games, the fifthmost among active receivers.
- X Has scored 24 career touchdowns of 60 or more yards - the most in NFL history.
- x Has scored 29 touchdowns of 50 or more yards tied for the second-most in NFL history.
- x Recorded a career-high 10 catches at Minnesota (12/15/13).
- x Caught two touchdown passes at Tampa Bay (10/13/13), a career-high.
- x Had a career-best 210 receiving yards at Dallas (12/12/10), highlighted by a career-long reception of 91 yards for a touchdown.
- x Rushed for a 67-yard touchdown at Washington (10/26/09), a career-long rush.
- x Had a regular season career-high 106 punt return yards at Carolina (9/13/09), including an 85-yard return for a touchdown that stands as a career-long.
- x Started in postseason debut, at Minnesota (1/4/09), registering a career-best 109 punt return yards, while adding 34 receiving yards.
- x Scored first career punt return touchdown against Washington (10/5/08).
- x Caught first career touchdown at Chicago (9/28/08).
- x Started in NFL debut against St. Louis (9/7/08), catching six passes for 106 yards.

2018 HIGHLIGHTS:

- x Started 10-of-12 games on the season, catching 41 passes for 774 yards (18.9 avg.) and four touchdowns.
- x Led all NFL qualified receivers in yards per catch (18.9 avg.), the highest mark by a qualified receiver since 2015 (Torrey Smith, 20.1 avg.).

- x At New Orleans (9/9), caught five passes for 146 yards (29.2 avg.) and two touchdowns.
- x His first touchdown at New Orleans went for 58 yards, his 27th career touchdown of 50+ yards, tying Pro Football Hall of Famers Lance Alworth and Terrell Owens for the third-most 50+-yard touchdowns in NFL history.
- x Against Philadelphia (9/16), caught four passes for 126 yards (32.3 avg.) and one touchdown.
- x On the opening play of the game, Jackson caught a 75-yard touchdown, the longest opening play from scrimmage in franchise history. It also marked his 23rd career touchdown of 60 or more yards, tying Jerry Rice for the most-such touchdowns in NFL history.
- x Jackson also now has 28 career touchdowns of 50 or more yards, trailing only Randy Moss (29) and Jerry Rice (36) for the most such touchdowns in NFL history.
- x Jackson is one of only four players in team history to record consecutive games with at least 120 receiving yards, joining Mark Carrier, Mike Evans (twice) and Keyshawn Johnson. Jackson is the only one to do so in the first two games of the season.
- x It marked his 35th career 100-yard game, the fifthmost among active players.
- X Jackson (312 yards, three touchdowns) and Mike Evans (367 yards, three touchdowns) are the first teammates in NFL history to each record at least 300 receiving yards and three touchdown catches through their team's first three games of a season.
- x At Chicago (9/30), caught five passes for a teamleading 112 yards.
- x Had four catches for 77 yards, a seven-yard rush and a nine-yard punt return at Atlanta (10/14).
- x Caught two passes for 25 yards and scored a 14yard rushing touchdown in an overtime win against Cleveland (10/21).
- X At Cincinnati (10/28), caught three passes for 68 yards, including a 60-yard touchdown.
- X Jackson's 60-yard touchdown catch was his 24th career touchdown of at least 60 yards, passing Hall of Famer Jerry Rice for the most such touchdowns in NFL history. He now has 29 career touchdowns of at least 50 yards, tying Hall of Famer Randy Moss for the second-most such games in NFL history.
- x At Carolina (11/4), caught two passes for 32 yards,
- x Had five catches for 67 yards in Week 10 against Washington (11/11).
- x At N.Y. Giants (11/18), had four catches for 38 yards.
- x Caught three passes for 19 yards and had a six-yard rush against San Francisco (11/25).

- x Inactive against Weeks 13-15 with a thumb injury.
- x Returned to action at Dallas (12/23), catching a 24vard pass and rushing once for four yards.
- x Inactive Week 17.

COLLEGE/PERSONAL:

- x Started 34-of-36 games at California (2005-07), catching 162 passes for 2,423 yards (15.0 avg.) with 22 touchdowns, while rushing 24 times for 199 yards and one touchdown. Also returned 38 career punts for 633 yards (16.7 avg.) and six touchdowns.
- x As a junior (2007), caught 65 passes for 762 yards (11.7 avg.) and six touchdowns, earning first-team AFCA All-American honors and second-team All-Pac-10 honors at both receiver and punt returner.
- x Earned the inaugural Randy Moss Award as the top returner in the country as a sophomore in 2006, leading the NCAA with an 18.2 return average and setting both school and league records with four touchdowns on 25 punt returns for a school-record 455 yards.
- x Named first-team All-Pac-10 at receiver and punt returner after starting all 13 games, catching 59 passes for 1,060 yards (18.0 avg.) and nine touchdowns.
- X As a true freshman in 2005, started 10-of-11 games, catching 38 passes for 601 yards (15.8 avg.) and seven touchdowns.
- x Majored in social welfare.
- Attended Long Beach Polytechnic High School (Long Beach, California).
- x Earned the 2004 Glenn Davis Award from the Los Angeles Times as Southern California's Player of the Year.
- x Named U.S. Army All-American Bowl MVP.
- x In December 2017, hosted 'DeSean Jackson Shop with a Jock' event gifting 50 youth from the Boys and Girls Clubs of Tampa Bay each a \$100 shopping spree at Walmart to fulfill their holiday wish list.
- x In November 2017, visited MacDill Air Force Base to kick off the team's Salute to Service Week participating in a meet and greet, teleconference with service members and tours of their facilities.
- x Created the DeSean Jackson Foundations for Pancreatic Cancer in honor of his father Bill, who passes away from pancreatic cancer in 2009. The foundations raises money and awareness and also works to improve the quality of life for patients and their immediate family members.
- x Founder and CEO of Jaccpot Records.
- x Has four older brothers that played football in college - Byron (San Jose State), Derrick (Idaho State), Travis (Utah State) and Jay (Santa Monica Junior College). Also has an older sister, Adreea.
- x Born DeSean Jackson on December 1, 1986.

JACKSON'S CAREER STATISTICS

| | | | | | RECEIVING | | | | | RUSHING | | | |
|------------|--------------|-----|-----|-----|-----------|------|-----|----|-----|---------|------|-----|----|
| YEAR | TEAM | GP | GS | NO | YDS | AVG | LG | TD | ATT | YDS | AVG | LG | TD |
| 2008 | Philadelphia | 16 | 15 | 62 | 912 | 14.7 | 60 | 2 | 17 | 96 | 5.6 | 21 | 1 |
| 2009 | Philadelphia | 15 | 15 | 62 | 1,156 | 18.6 | 71t | 9 | 11 | 137 | 12.5 | 67t | 1 |
| 2010 | Philadelphia | 14 | 14 | 47 | 1,056 | 22.5 | 91t | 6 | 16 | 104 | 6.5 | 31t | 1 |
| 2011 | Philadelphia | 15 | 15 | 58 | 961 | 16.6 | 62t | 4 | 7 | 41 | 5.9 | 18 | 0 |
| 2012 | Philadelphia | 11 | 11 | 45 | 700 | 15.6 | 77t | 2 | 3 | -7 | -2.3 | 5 | 0 |
| 2013 | Philadelphia | 16 | 16 | 82 | 1,332 | 16.2 | 61t | 9 | 3 | 2 | 0.7 | 8 | 0 |
| 2014 | Washington | 15 | 13 | 56 | 1,169 | 20.9 | 81t | 6 | 4 | 7 | 1.8 | 9 | 0 |
| 2015 | Washington | 9 | 9 | 30 | 528 | 17.6 | 77t | 4 | 0 | 0 | - | - | 0 |
| 2016 | Washington | 15 | 15 | 56 | 1,005 | 17.9 | 80t | 4 | 0 | 0 | - | - | 0 |
| 2017 | Tampa Bay | 14 | 13 | 50 | 668 | 13.4 | 41 | 3 | 3 | 38 | 12.7 | 23 | 0 |
| 2018 | Tampa Bay | 12 | 10 | 41 | 774 | 18.9 | 75t | 4 | 6 | 29 | 4.8 | 14t | 1 |
| NFL Totals | | 152 | 146 | 589 | 10.261 | 17.4 | 91t | 53 | 70 | 447 | 6.4 | 67t | 4 |

| | | | KIC | KOFF RETU | RNS | | | PI | JNT RETUR | NS | | |
|--------|--------------|----|-----|-----------|-----|----|-----|----|-----------|------|-----|----|
| YEAR | TEAM | NO | YDS | AVG | LG | TD | NO | FC | YDS | AVG | LG | TD |
| 2008 | Philadelphia | 1 | 12 | 12.0 | 12 | 0 | 50 | 16 | 440 | 8.8 | 68t | 1 |
| 2009 | Philadelphia | 1 | 0 | 0.0 | 0 | 0 | 29 | 15 | 441 | 15.2 | 85t | 2 |
| 2010 | Philadelphia | 0 | 0 | - | - | 0 | 20 | 8 | 231 | 11.6 | 65t | 1 |
| 2011 | Philadelphia | 1 | 7 | 7.0 | 7 | 0 | 17 | 12 | 114 | 6.7 | 51 | 0 |
| 2012 | Philadelphia | 0 | 0 | - | - | 0 | 1 | 0 | -3 | -3.0 | -3 | 0 |
| 2013 | Philadelphia | 1 | 10 | 10.0 | 10 | 0 | 14 | 8 | 71 | 5.1 | 32 | 0 |
| 2014 | Washington | 0 | 0 | - | - | 0 | 1 | 2 | 0 | 0.0 | 0 | 0 |
| 2015 | Washington | 1 | 8 | 8.0 | 8 | 0 | 2 | 1 | -5 | -2.5 | 2 | 0 |
| 2018 | Tampa Bay | 0 | 0 | - | - | 0 | 5 | 0 | 24 | 4.8 | 11 | 0 |
| Totals | | 5 | 37 | 7.4 | 12 | 0 | 139 | 62 | 1313 | 9.4 | 85t | 4 |

SINGLE-GAME HIGHS

Receptions: 10, at Minnesota, 12/15/13 (w/Philadelphia) Receiving Yards: 210 at Dallas, 12/12/10 (w/Philadelphia) Receiving TDs: 2, twice ,last at New Orleans, 9/9/18 Long Reception: 91t, at Dallas, 12/12/10 (w/Philadelphia) 36 100-Yard Receiving Games (three with Tampa Bay) Punt Return Yards: 109, at Minnesota, 1/4/09* (w/Philadelphia) Punt Return TD: 1, four times, last at N.Y. Giants, 12/19/10 (w/Philadelphia)

ADDITIONAL STATS

Fumbles-Lost: 16-7 – 1-1 in 2015, 1-0 in 2013, 1-0 in 2012. 1-1 in 2011. 4-1 in 2010. 3-1 in 2009. 5-3 in 2008 Misc. Tackles: 21 - 3 in 2018; 1 in 2016, 2 in 2014, 1 in 2013, 1 in 2012, 5 in 2011, 1 in 2010, 3 in 2009, 4 in 2008*^).

Special Teams Tackles: 2-1 in 2015, 1 in 2011 Forced Fumbles: 1-1 in 2008*

*2008 NFC Divisional Round Game (w/PHI) ^2008 NFC Championship Game (w/PHI)

JACKSON'S GAME-BY-GAME STATISTICS

| 2018 | | | | RECEIVIN | G | | | | RUSHING | | |
|----------|------|----|-----|----------|----------|----|-----|-----|---------|-----|----|
| DATE | OPP | NO | YDS | AVG | LG | TD | ATT | YDS | AVG | LG | TD |
| Sept. 9 | @N0 | 5 | 146 | 29.2 | 58t | 2 | 0 | 0 | - | - | 0 |
| Sept. 16 | PHI | 4 | 129 | 32.3 | 75t | 1 | 0 | 0 | - | - | 0 |
| Sept. 24 | PIT | 3 | 37 | 12.3 | 17 | 0 | 0 | 0 | - | - | 0 |
| Sept. 30 | @CHI | 5 | 112 | 22.4 | 48 | 0 | 0 | 0 | - | - | 0 |
| Oct. 14 | @ATL | 4 | 77 | 19.3 | 21 | 0 | 1 | 7 | 7.0 | 7 | 0 |
| Oct. 21 | CLE | 2 | 25 | 12.5 | 14 | 0 | 2 | 8 | 4.0 | 14t | 1 |
| Oct. 28 | @CIN | 3 | 68 | 22.7 | 60t | 1 | 1 | 4 | 4.0 | 4 | 0 |
| Nov. 4 | @CAR | 2 | 32 | 16.0 | 20 | 0 | 0 | 0 | - | - | 0 |
| Nov. 11 | WAS | 5 | 67 | 13.4 | 24 | 0 | 0 | 0 | - | - | 0 |
| Nov. 18 | @NYG | 4 | 38 | 9.5 | 20 | 0 | 0 | 0 | - | - | 0 |
| Nov. 25 | SF | 3 | 19 | 6.3 | 14 | 0 | 1 | 6 | 6.0 | 6 | 0 |
| Dec. 2 | CAR | | | | Inactive | | | | | | |
| Dec. 9 | NO | | | | Inactive | | | | | | |
| Dec. 16 | @BAL | | | | Inactive | | | | | | |
| Dec. 23 | @DAL | 1 | 24 | 24.0 | 24 | 0 | 1 | 4 | 4.0 | 4 | 0 |
| Dec. 30 | ATL | | | | Inactive | | | | | | |
| TOTALS | | 41 | 774 | 18.9 | 75t | 4 | 6 | 29 | 4.8 | 14t | 1 |

| 2017 | | | | RECEIVIN | G | | | | RUSHING | | |
|----------|------|----|-----|----------|----------|----|-----|-----|---------|----|----|
| DATE | OPP | NO | YDS | AVG | LG | TD | ATT | YDS | AVG | LG | TD |
| Sept. 17 | CHI | 3 | 39 | 13.0 | 21 | 0 | 0 | 0 | - | - | 0 |
| Sept. 24 | @MIN | 4 | 84 | 21.0 | 32 | 1 | 0 | 0 | - | - | 0 |
| Oct. 1 | NYG | 2 | 20 | 10.0 | 11 | 0 | 0 | 0 | - | - | 0 |
| Oct. 5 | NE | 5 | 106 | 21.2 | 41 | 0 | 0 | 0 | - | - | 0 |
| Oct. 15 | @ARI | 3 | 38 | 12.7 | 27 | 1 | 0 | 0 | - | - | 0 |
| Oct. 22 | @BUF | 5 | 73 | 14.6 | 20 | 0 | 0 | 0 | - | - | 0 |
| Oct. 29 | CAR | 3 | 37 | 12.3 | 19 | 0 | 0 | 0 | - | - | 0 |
| Nov. 5 | @N0 | 2 | 25 | 12.5 | 14 | 0 | 1 | 8 | 8.0 | 8 | 0 |
| Nov. 12 | NYJ | 6 | 82 | 13.7 | 22 | 0 | 0 | 0 | - | - | 0 |
| Nov. 19 | @MIA | 2 | 28 | 14.0 | 24 | 1 | 0 | 0 | - | - | 0 |
| Nov. 26 | @ATL | 8 | 60 | 7.5 | 15 | 0 | 0 | 0 | - | - | 0 |
| Dec. 3 | @GB | 2 | 24 | 12.0 | 19 | 0 | 0 | 0 | - | - | 0 |
| Dec. 10 | DET | 4 | 41 | 10.3 | 16 | 0 | 1 | 23 | 23.0 | 23 | 0 |
| Dec. 18 | ATL | 1 | 11 | 11.0 | 11 | 0 | 1 | 7 | 7.0 | 7 | 0 |
| Dec. 24 | @CAR | | | | Inactive | | | | | | |
| Dec. 31 | NO | | | | Inactive | | | | | | |
| TOTALS | | 50 | 668 | 13.4 | 41 | 3 | 3 | 38 | 12.7 | 23 | 0 |

| 2016 (W/W | /ASHINGTON) | | | RECEIVING | | | | | RUSHING | | |
|-----------|-------------|----|-------|-----------|-----|----------|-----|-----|---------|----|----|
| DATE | OPP | NO | YDS | AVG | LG | TD | ATT | YDS | AVG | LG | TD |
| Sept. 12 | PIT | 6 | 102 | 17.0 | 33 | 0 | 0 | 0 | - | - | 0 |
| Sept. 18 | DAL | 3 | 40 | 13.3 | 28 | 0 | 0 | 0 | - | - | 0 |
| Sept. 25 | @NYG | 5 | 96 | 19.2 | 44t | 1 | 0 | 0 | - | - | 0 |
| Oct. 2 | CLE | 1 | 5 | 5.0 | 5 | 0 | 0 | 0 | - | - | 0 |
| Oct. 9 | @BAL | 3 | 35 | 11.7 | 27 | 0 | 0 | 0 | - | - | 0 |
| Oct. 16 | PHI | 4 | 55 | 13.8 | 35 | 0 | 0 | 0 | - | - | 0 |
| Oct. 23 | @DET | 5 | 35 | 7.0 | 12 | 0 | 0 | 0 | - | - | 0 |
| Oct. 30 | @CIN | 3 | 48 | 16.0 | 38 | 0 | 0 | 0 | - | - | 0 |
| Nov. 13 | MIN | | | | | Inactive | | | | | |
| Nov. 20 | GB | 4 | 51 | 12.8 | 17t | 1 | 0 | 0 | - | - | 0 |
| Nov. 24 | @DAL | 4 | 118 | 29.5 | 67t | 1 | 0 | 0 | - | - | 0 |
| Dec. 4 | @ARI | 1 | 59 | 59.0 | 59 | 0 | 0 | 0 | - | - | 0 |
| Dec. 11 | @PHI | 3 | 102 | 34.0 | 80t | 1 | 0 | 0 | - | - | 0 |
| Dec. 19 | CAR | 7 | 111 | 15.9 | 23 | 0 | 0 | 0 | - | - | 0 |
| Dec. 24 | @CHI | 5 | 114 | 22.8 | 57 | 0 | 0 | 0 | - | - | 0 |
| Jan. 1 | NYG | 2 | 34 | 17.0 | 23 | 0 | 0 | 0 | - | - | 0 |
| TOTALS | | 56 | 1,005 | 17.9 | 62t | 4 | 0 | 0 | - | - | 0 |

| 2015 (w/wa | | | | RECEIVING | | | | | RUSHING | | |
|------------|------|----|-----|-----------|-----|----------|-----|-----|---------|----|----|
| DATE | OPP | NO | YDS | AVG | LG | TD | ATT | YDS | AVG | LG | TD |
| Sept. 13 | MIA | 0 | 0 | - | - | 0 | 0 | 0 | - | - | 0 |
| Sept. 20 | STL | | | | | Inactive | | | | | |
| Sept. 24 | @NYG | | | | | Inactive | | | | | |
| Oct. 4 | PHI | | | | | Inactive | | | | | |
| Oct. 11 | @ATL | | | | | Inactive | | | | | |
| Oct. 18 | @NYJ | | | | | Inactive | | | | | |
| Oct. 25 | TB | | | | | Inactive | | | | | |
| Nov. 8 | @NE | 3 | 15 | 5.0 | 9 | 0 | 0 | 0 | - | - | 0 |
| Nov. 15 | NO | 2 | 44 | 22.0 | 42 | 0 | 0 | 0 | - | - | 0 |
| Nov. 22 | @CAR | 5 | 87 | 17.4 | 56t | 1 | 0 | 0 | - | - | 0 |
| Nov. 29 | NYG | 2 | 66 | 33.0 | 63t | 1 | 0 | 0 | - | - | 0 |
| Dec. 7 | DAL | 6 | 80 | 13.3 | 28t | 1 | 0 | 0 | - | - | 0 |
| Dec. 13 | @CHI | 2 | 43 | 21.5 | 29 | 0 | 0 | 0 | - | - | 0 |
| Dec. 20 | BUF | 6 | 153 | 25.5 | 77t | 1 | 0 | 0 | - | - | 0 |
| Dec. 26 | @PHI | 4 | 40 | 10.0 | 22 | 0 | 0 | 0 | - | - | 0 |
| Jan. 3 | @DAL | | | | | Inactive | | | | | |
| TOTALS | | 30 | 528 | 17.6 | 77t | 4 | 0 | 0 | - | - | 0 |
| PLAYOFFS | | | | | | | | | | | |
| Jan. 10 | GB | 2 | 17 | 8.5 | 14 | 0 | 0 | 0 | - | - | 0 |
| TOTALS | | 2 | 17 | 8.5 | 14 | 0 | 0 | 0 | - | - | 0 |

| 2014 (W/W | (ASHINGTON) | | | RECEIVING | | | | | RUSHING | | |
|-----------|-------------|----|-------|-----------|-----|----------|-----|-----|---------|----|----|
| DATE | OPP | NO | YDS | AVG | LG | TD | ATT | YDS | AVG | LG | TD |
| Sept. 7 | @H0U | 8 | 62 | 7.8 | 17 | 0 | 1 | -9 | -9.0 | -9 | 0 |
| Sept. 14 | JAX | 1 | 19 | 19.0 | 19 | 0 | 0 | 0 | - | - | 0 |
| Sept. 21 | @PHI | 5 | 117 | 23.4 | 81t | 1 | 0 | 0 | - | - | 0 |
| Sept. 25 | NYG | 1 | 9 | 9.0 | 9 | 0 | 0 | 0 | - | - | 0 |
| Oct. 6 | SEA | 5 | 157 | 31.4 | 60t | 1 | 0 | 0 | - | - | 0 |
| Oct. 12 | @ARI | 3 | 115 | 38.3 | 64t | 1 | 1 | 5 | 5.0 | 5 | 0 |
| Oct. 19 | TEN | 3 | 49 | 16.3 | 37 | 0 | 0 | 0 | - | - | 0 |
| Oct. 27 | @DAL | 6 | 136 | 22.7 | 49 | 0 | 0 | 0 | - | - | 0 |
| Nov. 2 | @MIN | 4 | 120 | 30.0 | 56 | 1 | 0 | 0 | - | - | 0 |
| Nov. 16 | TB | 4 | 35 | 8.8 | 15 | 0 | 1 | 2 | 2.0 | 2 | 0 |
| Nov. 23 | @SF | 2 | 39 | 19.5 | 32 | 0 | 0 | 0 | - | - | 0 |
| Nov. 30 | @IND | 5 | 84 | 16.8 | 42t | 1 | 0 | 0 | - | - | 0 |
| Dec. 7 | STL | | | | | Inactive | | | | | |
| Dec. 14 | @NYG | 3 | 15 | 5.0 | 6 | 0 | 1 | 9 | 9.0 | 9 | 0 |
| Dec. 20 | PHI | 4 | 126 | 31.5 | 55 | 0 | 0 | 0 | - | - | 0 |
| Dec. 28 | DAL | 2 | 86 | 43.0 | 69t | 1 | 0 | 0 | - | - | 0 |
| TOTALS | | 56 | 1,169 | 20.9 | 81t | 6 | 4 | 7 | 1.8 | 9 | 0 |

| 2013 (W/PH | IILADELPHIA) | | | RECEIVING | | | | | RUSHING | | |
|------------|--------------|----|-----|-----------|-----|----|-----|-----|---------|-----|----|
| DATE | OPP | NO | YDS | AVG | LG | TD | ATT | YDS | AVG | LG | TD |
| Sept. 9 | @WAS | 7 | 104 | 14.9 | 26 | 1 | 0 | 0 | - | - | 0 |
| Sept. 15 | SD | 9 | 193 | 21.4 | 61t | 1 | 0 | 0 | - | - | 0 |
| Sept. 19 | KC | 3 | 62 | 20.7 | 40 | 0 | 0 | 0 | - | - | 0 |
| Sept. 29 | @NED | 2 | 34 | 17.0 | 20 | 0 | 0 | 0 | - | - | 0 |
| Oct. 6 | @NYG | 7 | 132 | 18.9 | 56 | 1 | 0 | 0 | - | - | 0 |
| Oct. 13 | @TB | 6 | 64 | 10.7 | 36t | 2 | 0 | 0 | - | - | 0 |
| Oct. 20 | DAL | 3 | 21 | 7.0 | 16 | 0 | 0 | 0 | - | - | 0 |
| Oct. 27 | NYG | 8 | 63 | 7.9 | 13 | 0 | 0 | 0 | - | - | 0 |
| Nov. 3 | @OAK | 5 | 150 | 30.0 | 59 | 1 | 0 | 0 | - | - | 0 |
| Nov. 10 | @GB | 4 | 80 | 20.0 | 55t | 1 | 0 | 0 | - | - | 0 |
| Nov. 17 | WAS | 4 | 82 | 20.5 | 26 | 0 | 0 | 0 | - | - | 0 |
| Dec. 1 | ARI | 3 | 36 | 12.0 | 25 | 0 | 0 | 0 | - | - | 0 |
| Dec. 8 | DET | 4 | 59 | 14.8 | 19t | 1 | 1 | -10 | -10.0 | -10 | 0 |
| Dec. 15 | @MIN | 10 | 195 | 19.5 | 51 | 1 | 0 | 0 | - | - | 0 |
| Dec. 22 | CHI | 4 | 29 | 7.3 | 10 | 0 | 2 | 12 | 6.0 | 8 | 0 |
| Dec. 29 | @DAL | 3 | 28 | 9.3 | 20 | 0 | 0 | 0 | - | - | 0 |
| TOTALS | | 30 | 528 | 17.6 | 77t | 4 | 0 | 0 | - | - | 0 |
| PLAYOFFS | | | | | | | | | | | |
| Jan. 4 | NO | 3 | 53 | 17.7 | 40 | 0 | 0 | 0 | - | - | 0 |
| TOTALS | | 3 | 53 | 17.7 | 40 | 0 | 0 | 0 | - | - | 0 |

| 2012 (W/P | HILADELPHIA) | | | RECEIVING | | | | | RUSHING | | |
|-----------|--------------|----|-----|-----------|-----|---------------|-----|-----|---------|-----|----|
| DATE | OPP | NO | YDS | AVG | LG | TD | ATT | YDS | AVG | LG | TD |
| Sept. 9 | @CLE | 4 | 77 | 19.3 | 35 | 0 | 1 | 5 | 5.0 | 5 | 0 |
| Sept. 16 | BAL | 7 | 114 | 16.3 | 49 | 0 | 0 | 0 | - | - | 0 |
| Sept. 23 | @ARI | 3 | 43 | 14.3 | 16 | 0 | 0 | 0 | - | - | 0 |
| Sept. 30 | NYG | 6 | 99 | 16.5 | 32 | 1 | 0 | 0 | - | - | 0 |
| Oct. 7 | @PIT | 4 | 58 | 14.5 | 24 | 0 | 0 | 0 | - | - | 0 |
| Oct. 14 | DET | 5 | 74 | 14.8 | 30 | 0 | 1 | -14 | -14.0 | -14 | 0 |
| Oct. 28 | ATL | 5 | 59 | 11.8 | 32 | 0 | 0 | 0 | - | - | 0 |
| Nov. 5 | @N0 | 3 | 100 | 33.3 | 77t | 1 | 0 | 0 | - | - | 0 |
| Nov. 11 | DAL | 5 | 62 | 12.4 | 31 | 0 | 0 | 0 | - | - | 0 |
| Nov. 18 | @WAS | 2 | 5 | 2.5 | 8 | 0 | 0 | 0 | - | - | 0 |
| Nov. 26 | CAR | 1 | 9 | 9.0 | 9 | 0 | 1 | 2 | 2.0 | 2 | 0 |
| Dec. 2 | @DAL | | | | | Injured Reser | ve | | | | |
| Dec. 9 | @TB | | | | | Injured Reser | ve | | | | |
| Dec. 13 | CIN | | | | | Injured Reser | ve | | | | |
| Dec. 23 | WAS | | | | | Injured Reser | ve | | | | |
| Dec. 30 | @NYG | | | | | Injured Reser | ve | | | | |
| TOTALS | | 45 | 700 | 15.6 | 77t | 2 | 3 | -7 | -2.3 | 5 | 0 |

| 2011 (W/P | HILADELPHIA) | | | RECEIVING | | | | | RUSHING | | |
|-----------|--------------|----|-----|-----------|-----|----------|-----|-----|---------|----|----|
| DATE | OPP | NO | YDS | AVG | LG | TD | ATT | YDS | AVG | LG | TD |
| Sept. 11 | @STL | 6 | 102 | 17.0 | 41 | 1 | 0 | 0 | - | - | 0 |
| Sept. 18 | @ATL | 2 | 21 | 10.5 | 11 | 0 | 1 | 0 | 0.0 | 0 | 0 |
| Sept. 25 | NYG | 2 | 30 | 15.0 | 17 | 0 | 1 | 3 | 3.0 | 3 | 0 |
| Oct. 2 | SF | 6 | 171 | 28.5 | 61 | 0 | 0 | 0 | - | - | 0 |
| Oct. 9 | @BUF | 5 | 86 | 17.2 | 31t | 1 | 1 | -4 | -4.0 | -4 | 0 |
| Oct. 16 | @WAS | 3 | 46 | 15.3 | 23 | 0 | 0 | 0 | - | - | 0 |
| Oct. 30 | DAL | 3 | 31 | 10.3 | 14 | 0 | 0 | 0 | - | - | 0 |
| Nov. 7 | CHI | 2 | 16 | 8.0 | 10 | 0 | 1 | 10 | 10.0 | 10 | 0 |
| Nov. 13 | ARI | | | | | Inactive | | | | | |
| Nov. 20 | @NYG | 6 | 88 | 14.7 | 32 | 0 | 0 | 0 | - | - | 0 |
| Nov. 27 | NE | 4 | 73 | 18.3 | 44 | 0 | 0 | 0 | - | - | 0 |
| Dec. 1 | @SEA | 4 | 34 | 8.5 | 20 | 0 | 1 | 5 | 5.0 | 5 | 0 |
| Dec. 11 | @MIA | 4 | 59 | 14.8 | 34t | 1 | 0 | 0 | - | - | 0 |
| Dec. 18 | NYJ | 2 | 28 | 14.0 | 16 | 0 | 0 | 0 | - | - | 0 |
| Dec. 24 | @DAL | 5 | 90 | 18.0 | 33 | 0 | 2 | 27 | 13.5 | 18 | 0 |
| Jan. 1 | WAS | 4 | 86 | 21.5 | 62t | 1 | 0 | 0 | - | - | 0 |
| TOTALS | | 58 | 961 | 16.6 | 62t | 4 | 7 | 41 | 5.9 | 18 | 0 |

| 2011 (W/P | HILADELPHIA) | | KIC | KOFF RETU | RNS | | | | PUNT RI | ETURNS | | |
|------------------|--------------|----|-----|-----------|-----|----------|----|----|---------|--------|----|----|
| DATE | OPP | NO | YDS | AVG | LG | TD | NO | FC | YDS | AVG | LG | TD |
| Sept. 11 | @STL | 0 | 0 | - | - | 0 | 0 | 1 | 0 | - | - | 0 |
| Sept. 18 | @ATL | 0 | 0 | - | - | 0 | 3 | 1 | 6 | 2.0 | 8 | 0 |
| Sept. 25 | NYG | 0 | 0 | - | - | 0 | 1 | 1 | 13 | 13.0 | 13 | 0 |
| Oct. 2 | SF | 0 | 0 | - | - | 0 | 1 | 0 | -1 | -1.0 | -1 | 0 |
| Oct. 9 | @BUF | 0 | 0 | - | - | 0 | 2 | 0 | 27 | 13.5 | 20 | 0 |
| Oct. 16 | @WAS | 0 | 0 | - | - | 0 | 0 | 2 | 0 | - | - | 0 |
| Oct. 30 | DAL | 0 | 0 | - | - | 0 | 1 | 2 | -3 | -3.0 | -3 | |
| Nov. 7 | CHI | 0 | 0 | - | - | 0 | 1 | 1 | -9 | -9.0 | -9 | 0 |
| Nov. 13 | ARI | | | | | Inactive | | | | | | |
| Nov. 20 | @NYG | 0 | 0 | - | - | 0 | 3 | 0 | 54 | 18.0 | 51 | 0 |
| Nov. 27 | NE | 0 | 0 | - | - | 0 | 0 | 1 | 0 | - | - | 0 |
| Dec. 1 | @SEA | 0 | 0 | - | - | 0 | 0 | 2 | 0 | - | - | 0 |
| Dec. 11 | @MIA | 1 | 7 | 7.0 | 7 | 0 | 5 | 0 | 27 | 5.4 | 15 | 0 |
| Dec. 18 | NYJ | 0 | 0 | - | - | 0 | 0 | 1 | 0 | - | - | 0 |
| Dec. 24 | @DAL | 0 | 0 | - | - | 0 | 0 | 0 | 0 | - | - | 0 |
| Jan. 1 | WAS | 0 | 0 | - | - | 0 | 0 | 0 | 0 | - | - | 0 |
| TOTALS | | 1 | 7 | 7.0 | 7 | 0 | 17 | 12 | 114 | 6.7 | 51 | 0 |

| 2010 (W/PF | III ANEI DUIA) | | | RECEIVING | | | | | RUSHING | | |
|-------------------|----------------|----|-------|-----------|-----|----------|-----|-----|---------|-----|----|
| DATE | OPP | NO | YDS | AVG | LG | TD | ATT | YDS | AVG | LG | TD |
| Sept. 12 | GB | 4 | 30 | 7.5 | 6 | 0 | 0 | 0 | - | - | 0 |
| Sept. 19 | @DET | 4 | 135 | 33.8 | 53 | 1 | 1 | 5 | 5.0 | 5 | 0 |
| Sept. 26 | @JAC | 5 | 153 | 30.6 | 61t | 1 | 1 | 8 | 8.0 | 8 | 0 |
| Oct. 3 | WAS | 3 | 19 | 6.3 | 9 | 0 | 1 | 2 | 2.0 | 2 | 0 |
| Oct. 10 | @SF | 2 | 24 | 12.0 | 0 | 0 | 1 | 8 | 8.0 | 8 | 0 |
| Oct. 17 | ATL | 1 | 34 | 34.0 | 34t | 1 | 2 | 44 | 22.0 | 31t | 1 |
| Oct. 24 | @TEN | | | | | Inactive | | | | | |
| Nov. 7 | IND | 7 | 109 | 15.6 | 58 | 1 | 3 | 20 | 6.7 | 11 | 0 |
| Nov. 15 | @WAS | 2 | 98 | 49.0 | 88t | 1 | 1 | 5 | 5.0 | 5 | 0 |
| Nov. 21 | NYG | 5 | 50 | 10.0 | 23 | 0 | 1 | 3 | 3.0 | 3 | 0 |
| Nov. 28 | @CHI | 2 | 26 | 13.0 | 21 | 0 | 1 | 3 | 3.0 | 3 | 0 |
| Dec. 2 | HOU | 3 | 84 | 28.0 | 33 | 0 | 1 | 0 | 0.0 | 0 | 0 |
| Dec. 12 | @DAL | 4 | 210 | 52.5 | 91t | 1 | 2 | 6 | 3.0 | 4 | 0 |
| Dec. 19 | @NYG | 3 | 52 | 17.3 | 30 | 0 | 0 | 0 | - | - | 0 |
| Dec. 28 | MIN | 2 | 32 | 16.0 | 21 | 0 | 1 | 0 | 0.0 | 0 | 0 |
| Jan. 2 | DAL | | | | | Inactive | | | | | |
| TOTALS | | 47 | 1,056 | 22.5 | 91t | 6 | 16 | 104 | 6.5 | 31t | 1 |
| PLAYOFFS | | | | | | | | | | | |
| Jan. 9 | GB | 2 | 47 | 23.5 | 28 | 0 | 0 | 0 | - | - | 0 |
| TOTALS | | 2 | 47 | 23.5 | 28 | 0 | 0 | 0 | - | - | 0 |

| 2010 (W/PI | HILADELPHIA) | | KIC | KOFF RETU | RNS | | | | PUNT RI | ETURNS | | |
|-------------------|--------------|----|-----|-----------|-----|----------|----|----|---------|--------|-----|----|
| DATE | OPP | NO | YDS | AVG | LG | TD | NO | FC | YDS | AVG | LG | TD |
| Sept. 12 | GB | 0 | 0 | - | - | 0 | 2 | 2 | 14 | 7.0 | 10 | 0 |
| Sept. 19 | @DET | 0 | 0 | - | - | 0 | 3 | 1 | 15 | 5.0 | 13 | 0 |
| Sept. 26 | @JAC | 0 | 0 | - | - | 0 | 0 | 1 | 0 | - | - | 0 |
| Oct. 3 | WAS | 0 | 0 | - | - | 0 | 2 | 0 | 20 | 10.0 | 12 | 0 |
| Oct. 10 | @SF | 0 | 0 | - | - | 0 | 2 | 0 | 23 | 11.5 | 22 | 0 |
| Oct. 17 | ATL | 0 | 0 | - | - | 0 | 1 | 0 | 4 | 4.0 | 4 | 0 |
| Oct. 24 | @TEN | | | | | Inactive | | | | | | |
| Nov. 7 | IND | 0 | 0 | - | - | 0 | 1 | 0 | 6 | 6.0 | 6 | 0 |
| Nov. 15 | @WAS | 0 | 0 | - | - | 0 | 1 | 0 | 12 | 12.0 | 12 | 0 |
| Nov. 21 | NYG | 0 | 0 | - | - | 0 | 1 | 0 | 9 | 9.0 | 9 | 0 |
| Nov. 28 | @CHI | 0 | 0 | - | - | 0 | 2 | 2 | 36 | 18.0 | 35 | 0 |
| Dec. 2 | HOU | 0 | 0 | - | - | 0 | 0 | 1 | 0 | - | - | 0 |
| Dec. 12 | @DAL | 0 | 0 | - | - | 0 | 4 | 1 | 27 | 6.8 | 14 | 0 |
| Dec. 19 | @NYG | 0 | 0 | - | - | 0 | 1 | 0 | 65 | 65.0 | 65t | 1 |
| Dec. 28 | MIN | 0 | 0 | - | - | 0 | 0 | 0 | 0 | - | - | 0 |
| Jan. 2 | DAL | | | | | Inactive | | | | | | |
| TOTALS | | 0 | 0 | - | - | 0 | 20 | 8 | 231 | 11.6 | 65T | 1 |
| PLAYOFFS | | | | | | | | | | | | |
| Jan. 9 | GB | 0 | 0 | - | - | 0 | 1 | 1 | 14 | 14.0 | 14 | 0 |
| TOTALS | | 0 | 0 | - | - | 0 | 1 | 1 | 14 | 14.0 | 14 | 0 |

| 2009 (W/PI | HILADELPHIA) | | | RECEIVING | | | | | RUSHING | | |
|------------|--------------|----|-------|-----------|-----|----------|-----|-----|---------|-----|----|
| DATE | OPP | NO | YDS | AVG | LG | TD | ATT | YDS | AVG | LG | TD |
| Sept. 13 | @CAR | 2 | 9 | 4.5 | 6 | 0 | 2 | 33 | 16.5 | 25 | 0 |
| Sept. 20 | NO | 4 | 101 | 25.3 | 71t | 1 | 3 | 15 | 5.0 | 6 | 0 |
| Sept. 27 | KC | 6 | 149 | 24.8 | 64t | 0 | 0 | - | - | 0 | 0 |
| Oct. 11 | TB | 1 | 1 | 1.0 | 1 | 0 | 1 | 0 | 0.0 | 0 | 0 |
| Oct. 18 | @0AK | 6 | 94 | 15.7 | 0 | 0 | - | - | 0 | 8 | 0 |
| Oct. 26 | @WAS | 2 | 69 | 34.5 | 57t | 1 | 1 | 67 | 67.0 | 67t | 1 |
| Nov. 1 | NYG | 3 | 78 | 26.0 | 54t | 1 | 0 | 0 | - | - | 0 |
| Nov. 8 | DAL | 2 | 29 | 14.5 | 20 | 0 | 0 | 0 | - | - | 0 |
| Nov. 15 | @SD | 8 | 91 | 11.4 | 22 | 0 | 0 | 0 | - | - | 0 |
| Nov. 22 | @CHI | 8 | 107 | 13.4 | 48t | 1 | 1 | 10 | 10.0 | 10 | 0 |
| Nov. 29 | WAS | 2 | 41 | 20.5 | 35t | 1 | 0 | 0 | - | - | 0 |
| Dec. 6 | @ATL | | | | | Inactive | | | | | |
| Dec. 13 | @NYG | 6 | 178 | 29.7 | 60t | 1 | 0 | 0 | - | - | 0 |
| Dec. 20 | SF | 6 | 140 | 23.3 | 59 | 1 | 1 | 9 | 9.0 | 9 | 0 |
| Dec. 27 | DEN | 4 | 33 | 8.3 | 11 | 1 | 1 | -3 | -3.0 | -3 | 0 |
| Jan. 3 | @DAL | 3 | 14 | 4.7 | 6 | 0 | 1 | 6 | 6.0 | 6 | 0 |
| TOTALS | | 63 | 1,134 | 18.0 | 71t | 8 | 11 | 137 | 12.5 | 67t | 1 |
| PLAYOFFS | | | | | | | | | | | |
| Jan. 9 | GB | 3 | 14 | 4.7 | 6 | 1 | 0 | 0 | - | - | 0 |
| TOTALS | | 3 | 14 | 4.7 | 6 | 1 | 0 | 0 | - | - | 0 |

| 2009 (W/PI | HILADELPHIA) | | KIC | KOFF RETU | RNS | | PUNT RETURNS | | | | | | | | | | |
|------------|--------------|----|-----|-----------|-----|----------|--------------|----|-----|------|-----|----|--|--|--|--|--|
| DATE | OPP | NO | YDS | AVG | LG | TD | NO | FC | YDS | AVG | LG | TD | | | | | |
| Sept. 13 | @CAR | 0 | 0 | - | - | 0 | 2 | 0 | 106 | 53.0 | 85t | 1 | | | | | |
| Sept. 20 | NO | 0 | 0 | - | - | 0 | 2 | 1 | 5 | 2.5 | 4 | 0 | | | | | |
| Sept. 27 | KC | 0 | 0 | - | - | 0 | 1 | 3 | 0 | 0.0 | 0 | 0 | | | | | |
| Oct. 11 | TB | 1 | 0 | 0.0 | 0 | 0 | 1 | 1 | 4 | 4.0 | 4 | 0 | | | | | |
| Oct. 18 | @0AK | 0 | 0 | - | - | 0 | 4 | 1 | 43 | 10.8 | 14 | 0 | | | | | |
| Oct. 26 | @WAS | 0 | 0 | - | - | 0 | 3 | 0 | 31 | 10.3 | 29 | 0 | | | | | |
| Nov. 1 | NYG | 0 | 0 | - | - | 0 | 1 | 0 | 30 | 30.0 | 30 | 0 | | | | | |
| Nov. 8 | DAL | 0 | 0 | - | - | 0 | 1 | 2 | 9 | 9.0 | 9 | 0 | | | | | |
| Nov. 15 | @SD | 0 | 0 | - | - | 0 | 3 | 0 | 13 | - | 7 | 0 | | | | | |
| Nov. 22 | @CHI | 0 | 0 | - | - | 0 | 2 | 2 | 56 | 28.0 | 53 | 0 | | | | | |
| Nov. 29 | WAS | 0 | 0 | - | - | 0 | 1 | 1 | 29 | 29.0 | 29 | 0 | | | | | |
| Dec. 6 | @ATL | | | | | Inactive | | | | | | | | | | | |
| Dec. 13 | @NYG | 0 | 0 | - | - | 0 | 2 | 1 | 83 | 41.5 | 72t | 1 | | | | | |
| Dec. 20 | SF | 0 | 0 | - | - | 0 | 1 | 1 | 6 | 6.0 | 6 | 0 | | | | | |
| Dec. 27 | DEN | 0 | 0 | - | - | 0 | 3 | 2 | 17 | 5.7 | 10 | 0 | | | | | |
| Jan. 3 | @DAL | 0 | 0 | - | - | 0 | 2 | 0 | 9 | 4.5 | 9 | 0 | | | | | |
| TOTALS | | 1 | 0 | 0.0 | 0 | 0 | 29 | 15 | 441 | 15.2 | 85T | 2 | | | | | |
| PLAYOFFS | | | | | | | | | | | | | | | | | |
| lan. 9 | @DAL | 0 | 0 | - | - | 0 | 2 | 2 | 9 | 4.5 | 8 | 0 | | | | | |
| TOTALS | | 0 | 0 | - | - | 0 | 2 | 2 | 9 | 4.5 | 8 | 0 | | | | | |

| 2008 (W/PI | HILADELPHIA) | | | RECEIVING | | | | | RUSHING | | |
|------------|--------------|----|-------|-----------|-----|----|-----|-----|---------|-----|----|
| DATE | OPP | NO | YDS | AVG | LG | TD | ATT | YDS | AVG | LG | TD |
| Sept. 7 | STL | 6 | 106 | 17.7 | 47 | 0 | 0 | 0 | - | - | 0 |
| Sept. 15 | @DAL | 6 | 110 | 18.3 | 60 | 0 | 0 | 0 | - | - | 0 |
| Sept. 21 | PIT | 5 | 40 | 8.0 | 18 | 0 | 1 | 1 | 1.0 | 1 | 0 |
| Sept. 28 | @CHI | 5 | 71 | 14.2 | 23 | 1 | 2 | 35 | 17.5 | 21 | 0 |
| Oct. 5 | WAS | 1 | 8 | 8.0 | 8 | 0 | 2 | 13 | 6.5 | 8 | 0 |
| Oct. 12 | @SF | 6 | 98 | 16.3 | 27 | 0 | 1 | 1 | 1.0 | 1 | 0 |
| Oct. 26 | ATL | 3 | 72 | 24.0 | 30 | 0 | 0 | 0 | - | - | 0 |
| Nov. 2 | @SEA | 2 | 20 | 10.0 | 14 | 0 | 1 | 3 | 3.0 | 3 | 0 |
| Nov. 9 | NYG | 4 | 61 | 15.3 | 32 | 0 | 3 | 24 | 8.0 | 11 | 1 |
| Nov. 16 | @CIN | 4 | 66 | 16.5 | 25 | 0 | 2 | 3 | 1.5 | 4 | 0 |
| Nov. 23 | @BAL | 5 | 47 | 9.4 | 15 | 0 | 1 | 12 | 12.0 | 12 | 0 |
| Nov. 27 | ARI | 6 | 76 | 12.7 | 24 | 1 | 1 | 6 | 6.0 | 6 | 0 |
| Dec. 7 | @NYG | 0 | 0 | - | - | 0 | 2 | -9 | -4.5 | -2 | 0 |
| Dec. 15 | CLE | 5 | 77 | 15.4 | 25 | 0 | 0 | 0 | - | - | 0 |
| Dec. 21 | @WAS | 2 | 14 | 7.0 | 8 | 0 | 1 | 7 | 7.0 | 7 | 0 |
| Dec. 28 | DAL | 2 | 46 | 23.0 | 34 | 0 | 0 | 0 | - | - | 0 |
| TOTALS | | 47 | 1,056 | 22.5 | 91t | 6 | 16 | 104 | 6.5 | 31t | 1 |
| PLAYOFFS | | | | | | | | | | | |
| Jan. 4 | @MIN | 1 | 34 | 34.0 | 34 | 0 | 1 | 2 | 2.0 | 2 | 0 |
| Jan. 11 | @NYG | 4 | 81 | 20.3 | 48 | 0 | 0 | 0 | - | - | 0 |
| Jan. 18 | @ARI | 6 | 92 | 15.3 | 62t | 1 | 0 | 0 | - | - | 0 |
| TOTALS | | 11 | 207 | 18.8 | 62t | 1 | 0 | 0 | - | - | 0 |

| 2008 (W/PI | HILADELPHIA) | | KIC | KOFF RETU | RNS | | | | PUNT RI | ETURNS | | |
|-------------------|--------------|----|-----|-----------|-----|----|----|----|---------|--------|-----|----|
| DATE | OPP | NO | YDS | AVG | LG | TD | NO | FC | YDS | AVG | LG | TD |
| Sept. 7 | STL | 0 | 0 | - | - | 0 | 8 | 0 | 97 | 12.1 | 60 | 0 |
| Sept. 15 | @DAL | 0 | 0 | - | - | 0 | 2 | 0 | 12 | 6.0 | 11 | 0 |
| Sept. 21 | PIT | 1 | 12 | 12.0 | 12 | 0 | 2 | 3 | 11 | 5.5 | 9 | 0 |
| Sept. 28 | @CHI | 0 | 0 | - | - | 0 | 4 | 2 | 37 | 9.3 | 17 | 0 |
| Oct. 5 | WAS | 0 | 0 | - | - | 0 | 1 | 2 | 68 | 68.0 | 68t | 1 |
| Oct. 12 | @SF | 0 | 0 | - | - | 0 | 2 | 0 | 28 | 14.0 | 19 | 0 |
| Oct. 26 | ATL | 0 | 0 | - | - | 0 | 3 | 1 | -5 | -1.7 | 5 | 0 |
| Nov. 2 | @SEA | 0 | 0 | - | - | 0 | 5 | 1 | 50 | 10.0 | 14 | 0 |
| Nov. 9 | NYG | 0 | 0 | - | - | 0 | 0 | 0 | 0 | - | - | 0 |
| Nov. 16 | @CIN | 0 | 0 | - | - | 0 | 6 | 2 | 43 | 7.2 | 16 | 0 |
| Nov. 23 | @BAL | 0 | 0 | - | - | 0 | 5 | 1 | 30 | 6.0 | 15 | 0 |
| Nov. 27 | ARI | 0 | 0 | - | - | 0 | 3 | 0 | 11 | 3.7 | 9 | 0 |
| Dec. 7 | @NYG | 0 | 0 | - | - | 0 | 3 | 1 | 24 | 8.0 | 15 | 0 |
| Dec. 15 | CLE | 0 | 0 | - | - | 0 | 3 | 0 | 3 | 1.0 | 3 | 0 |
| Dec. 21 | @WAS | 0 | 0 | - | - | 0 | 1 | 2 | 7 | 7.0 | 7 | 0 |
| Dec. 28 | DAL | 0 | 0 | - | - | 0 | 2 | 1 | 24 | 12.0 | 21 | 0 |
| TOTALS | | 1 | 12 | 12.0 | 12 | 0 | 50 | 16 | 440 | 8.8 | 68T | 1 |
| PLAYOFFS | | | | | | | | | | | | |
| Jan. 4 | @MIN | 0 | 0 | - | - | 0 | 5 | 0 | 109 | 21.8 | 62 | 0 |
| Jan. 11 | @NYG | 0 | 0 | - | - | 0 | 1 | 0 | 0 | 0.0 | 0 | 0 |
| Jan. 18 | @ARI | 0 | 0 | - | - | 0 | 1 | 2 | 13 | 13.0 | 13 | 0 |
| TOTALS | | 0 | 0 | - | - | 0 | 7 | 2 | 122 | 17.4 | 62 | 0 |



x Signed by Tampa Bay on March 16, 2018 as an unrestricted free agent from the Baltimore Ravens.

ORIGINALLY ENTERED NFL:

X Originally entered the NFL as a sixth-round pick (203rd) overall) of the Baltimore Ravens in the 2013 NFL Draft.

CAREER HIGHLIGHTS:

- X Played with the Baltimore Ravens (2013-17) before joining Tampa Bay.
- X Has played in 51 career regular season games, with 41 starts. Also played in one postseason contest.
- x In 2018, was part of an offensive line that helped block for an offense that led the NFL in passing yards per game (320.3), while ranking third in total vards per game (415.5) and fourth in yards per play (6.30). Tampa Bay's offense set team records in net yards (6,648), passing yards (5,125), points scored (396) and first downs (388). The team's 5,125 passing vards are the fourth-most in a season in NFL history.
- x Played in first career postseason game in Wild Card round at Pittsburgh (1/3/15).
- x Started first career game vs. St. Louis (11/22/15).
- Made NFL debut in Week 17 of the 2014 season, vs. Cleveland (12/28/14).

2018 HIGHLIGHTS:

- x Started all 16 games at right tackle.
- x Part of an offensive line that helped block for an offense that led the NFL in passing yards per game (320.3), while ranking third in total yards per game (415.5) and fourth in yards per play (6.30). Tampa Bay's offense set team records in net yards (6.648). passing yards (5,125), points scored (396) and first downs (388). The team's 5,125 passing yards are the fourth-most in a season in NFL history.
- X Started at center against New Orleans and was part of an offense that totaled 529 vards, the secondmost in a game in team history, and 48 points, tied for the most in a game in team history.
- x Against Philadelphia (9/16), started at center. helping the team total 436 yards of offense.

- X Started at center on Monday Night Football against Pittsburgh (9/24) and was part of an offense that totaled 455 yards from scrimmage.
- x At Chicago in Week 4 (9/30), started at center.
- x Started at center against Atlanta (10/14), helping the team total 512 yards of offense, including 123 rushing vards (6.2 avg.) and a team-record-tving 30 first downs.
- X Helped the Buccaneers record a team-record 34 first downs (31 in regulation) and total 456 yards of offense, including 114 rushing yards, in an overtime win against Cleveland (10/21).
- x Started at center at Cincinnati (10/28), helping the team record a franchise record 576 yards of offense, including 126 rushing yards.
- x At Carolina (11/4), started at center.
- Part of an offensive line that helped the team record 501 yards of offense in Week 10 against Washington (11/11),.
- x Started at center at N.Y. Giants (11/18), helping the team total 510 yards of offense - tied for the eighthmost in team history - along with a season-high 151 rushing yards. The team also had 31 first downs, the second-most in a game in team history and tied for the most in regulation.
- x Against San Francisco (11/25), started at center, helping the team total 412 yards, including 108 rushing yards.
- x Started at center Weeks 13-15.
- X Helped the team total 383 yards at Dallas (12/23).
- X Against Atlanta (12/30), helped the team total 433 yards.

COLLEGE/PERSONAL:

- x Started 44-of-46 career games played at Colorado State-Pueblo (2009-12).
- X As a junior (2011), earned second-team Division II All-American and first-team All-Super Region 3 honors from Don Hansen's Football Gazette, while also being named first-team All-Rocky Mountain Athletic Conference (RMAC). He was also nominated for the Gene Upshaw Award (Best Division II lineman).

- x Earned second-team All-RMAC honors and was named second-team All-Colorado by the National Football Foundation as a sophomore in 2010.
- x Attended Fort Morgan High School (Fort Morgan, Colorado), earning first-team all-state honors as a senior.
- x Married the former Stephanie Dufford in the spring of 2016.
- X Older brother. Seth. played college football at Nebraska.
- X Born Ryan Jensen on May 27, 1991 in Rangely, Colorado.

JENSEN'S CAREER STATISTICS

Games/Starts: BAL: 2014: 1/0 (P:1/0); 2015: 11/6; 2016: 7/3; 2017: 16/16; 2018: 16/16 Career Totals: 51/41 (P: 1/0)



ACQUIRED BY BUCS:

 Signed by Tampa Bay as a college free agent on May 2, 2016.

CAREER HIGHLIGHTS:

- x Spent the entire 2017 season on either the Buccaneers' active roster or practice squad.
- x Has played in 18 career games, with four starts, totaling 45 tackles, one interception and two passes defensed on defense, eight special teams tackles and two fumble recoveries (one for touchdown) on special teams.
- x Recorded first career interception against San Francisco (11/25/18).
- x Made NFL debut and recorded two special teams tackles vs. New England (10/5/17).
- w With the Buccaneers trailing 17-13 New Orleans (12/31/17) in the fourth quarter, recovered a fumble on a punt return and returned it seven yards for first career touchdown. Also added a special teams tackle.

2018 HIGHLIGHTS:

- x Played in 15 games, with four starts, recording 45 tackles and one interception on defense, and three tackles and one fumble recovery on special teams.
- x Tied for team lead with 24 special teams snaps in season-opening win at New Orleans (9/9).
- x Played in a reserve role in win vs. Philadelphia (9/16).
- x Played in reserve role vs. Pittsburgh (9/24).
- x Made first five career tackles on defense, at Chicago (9/30).
- x Played on special teams at Atlanta (10/14).
- X Started at safety vs. Cleveland (10/21) and recorded three tackles. Also recovered a fumble on special teams in overtime in Browns territory to set up gamewinning field goal.
- x Logged two tackles on defense and two on special teams at Cincinnati (10/28).
- X Played in a reserve role at Carolina (11/4).
- x Posted four tackles vs. Washington (11/11).

- x Recorded career-high 10 tackles at New York Giants
- x Started in win vs. San Francisco (11/25), recording six tackles and his first career interception.
- x Collected four tackles in win vs. Carolina (12/2) before leaving game with injury.
- x Inactive in Week 14.
- x Tallied four tackles at Baltimore (12/16).
- x Posted four tackles at Dallas (12/23).
- x Registered three tackles and one pass defensed on defense and added one special teams tackle vs. Atlanta (12/30).

COLLEGE:

- x Started all 36 Division I games in which he appeared (2013-15), recording 222 tackles and seven interceptions.
- x Started all 12 games as a senior at South Carolina (2015), recording 74 tackles, three passes defensed, 1.5 tackles for loss and one interception.
- x Named one of six permanent team captains.
- x Transferred to South Carolina in 2015 after graduating from Kansas with a degree in sociology.
- x Started 12 games as a redshirt junior at Kansas (2014), tallying 75 tackles, two passes defensed and one interception.
- x Earned Midseason All-Big 12 second team honors from Phil Steele Magazine.
- x Started 12-of-12 games played as a sophomore (2013), recording 73 tackles, five interceptions and 3.0 tackles for loss

- x Received All-Big 12 honorable mention honors and was named 2013 Big 12 Defensive Newcomer of the Year as voted on by the conference coaches.
- x Played at Iowa Western Community College as a freshman (2012), recording 41 tackles and eight interceptions, helping to lead lowa Western to a NJCAA National Championship.
- x Named to the first team All-Midwest Football Conference and earned honorable mention All-America recognition.
- x Majored in communication studies.

PERSONAL:

- x Attended Panther Creek High School (Cary, North Carolina).
- X Named second-team All-Conference as a senior.
- x Also competed in basketball.
- x Born Isaiah Johnson on October 14, 1992 in Cary, North Carolina.
- x In December 2017, visited Lopez Elementary School in Seffner to present a \$10,000 Fuel Up to Play 60 Hometown Grant, an initiative developed by the NFL to provide grants to support physical activity and nutrition programs in school districts.
- x In December 2017, visited patients battling illness at All Children's Hospital in St. Petersburg to raise their spirits during the holidays.

JOHNSON'S CAREER STATISTICS

| | | | | | TACKLES | 3 | | | IN. | TERCEP | TIONS | ; | | F | UMBL | ES | T | ST ACKLI | ES |
|--------|-----------|----|----|-----|---------|------|-----|-----|-----|--------|-------|----|----|----|------|-----|---|-------------|----|
| YEAR | TEAM | GP | GS | TOT | SOLO | ASST | SK | YDS | NO | YDS | LG | TD | PD | FF | FR | YDS | T | S | Α |
| 2017 | Tampa Bay | 3 | 0 | 0 | 0 | 0 | 0.0 | 0.0 | 0 | 0 | 0 | 0 | 0 | 0 | 0 | 0 | 5 | 5 | 0 |
| 2018 | Tampa Bay | 15 | 4 | 45 | 40 | 5 | 0.0 | 0.0 | 1 | 6 | 6 | 0 | 2 | 0 | 1 | 0 | 3 | 1 | 2 |
| NFL To | tals | 18 | 4 | 45 | 40 | 5 | 0.0 | 0.0 | 1 | 6 | 6 | 0 | 2 | 0 | 1 | 0 | 6 | 4 | 2 |

ADDITIONAL STATS

FR-TD: 1, vs. New Orleans, 12/31/18

JOHNSON'S GAME-BY-GAME STATISTICS

| 2018 | | | | | | | | | | | | | | | | | | ST | | |
|----------|---------|----|----|---|-----|-----|-----|----|---------|--------|--------|----|----|----|-------|-----|---------|----|----|--|
| | TACKLES | | | | | | | | | INTERO | CEPTIO | NS | | | FUMBL | | TACKLES | | | |
| DATE | OPP | T_ | S | Α | TFL | SK | YDS | QH | NO | YDS | LG | TD | PD | FF | FR | YDS | T | S | A_ | |
| Sept. 9 | @N0 | 0 | 0 | 0 | 0 | 0.0 | 0.0 | 0 | 0 | 0 | 0 | 0 | 0 | 0 | 0 | 0 | 0 | 0 | 0 | |
| Sept. 16 | PHI | 0 | 0 | 0 | 0 | 0.0 | 0.0 | 0 | 0 | 0 | 0 | 0 | 0 | 0 | 0 | 0 | 0 | 0 | 0 | |
| Sept. 24 | PIT | 0 | 0 | 0 | 0 | 0.0 | 0.0 | 0 | 0 | 0 | 0 | 0 | 0 | 0 | 0 | 0 | 0 | 0 | 0 | |
| Sept. 30 | @CHI | 5 | 5 | 0 | 0 | 0.0 | 0.0 | 0 | 0 | 0 | 0 | 0 | 0 | 0 | 0 | 0 | 0 | 0 | 0 | |
| Oct. 14 | @ATL | 0 | 0 | 0 | 0 | 0.0 | 0.0 | 0 | 0 | 0 | 0 | 0 | 0 | 0 | 0 | 0 | 0 | 0 | 0 | |
| Oct. 21 | CLE | 3 | 3 | 0 | 0 | 0.0 | 0.0 | 0 | 0 | 0 | 0 | 0 | 0 | 0 | 1 | 0 | 0 | 0 | 0 | |
| Oct. 28 | @CIN | 2 | 2 | 0 | 0 | 0.0 | 0.0 | 0 | 0 | 0 | 0 | 0 | 0 | 0 | 0 | 0 | 2 | 0 | 2 | |
| Nov. 4 | @CAR | 0 | 0 | 0 | 0 | 0.0 | 0.0 | 0 | 0 | 0 | 0 | 0 | 0 | 0 | 0 | 0 | 0 | 0 | 0 | |
| Nov. 11 | WAS | 4 | 4 | 0 | 0 | 0.0 | 0.0 | 0 | 0 | 0 | 0 | 0 | 0 | 0 | 0 | 0 | 0 | 0 | 0 | |
| Nov. 18 | @NYG | 10 | 7 | 3 | 0 | 0.0 | 0.0 | 0 | 0 | 0 | 0 | 0 | 0 | 0 | 0 | 0 | 0 | 0 | 0 | |
| Nov. 25 | SF | 6 | 6 | 0 | 0 | 0.0 | 0.0 | 0 | 1 | 6 | 6 | 0 | 1 | 0 | 0 | 0 | 0 | 0 | 0 | |
| Dec. 2 | CAR | 4 | 4 | 0 | 0 | 0.0 | 0.0 | 0 | 0 | 0 | 0 | 0 | 0 | 0 | 0 | 0 | 0 | 0 | 0 | |
| Dec. 9 | NO | | | | | | | | Inactiv | е | | | | | | | | | | |
| Dec. 16 | @BAL | 4 | 2 | 2 | 0 | 0.0 | 0.0 | 0 | 0 | 0 | 0 | 0 | 0 | 0 | 0 | 0 | 0 | 0 | 0 | |
| Dec. 23 | @DAL | 4 | 4 | 0 | 0 | 0.0 | 0.0 | 0 | 0 | 0 | 0 | 0 | 0 | 0 | 0 | 0 | 0 | 0 | 0 | |
| Dec. 30 | ATL | 3 | 3 | 0 | 0 | 0.0 | 0.0 | 0 | 0 | 0 | 0 | 0 | 1 | 0 | 0 | 0 | 1 | 1 | 0 | |
| TOTALS | | 45 | 40 | 5 | 0 | 0.0 | 0.0 | 0 | 1 | 6 | 6 | 0 | 2 | 0 | 1 | 0 | 3 | 1 | 2 | |



ACQUIRED BY BUCS:

x Selected in the second round (38th overall) of the 2018 NFL Draft by the Buccaneers.

2018 HIGHLIGHTS:

- x Inactive Weeks 1-3.
- Made NFL debut in Week 4 at Chicago (9/30), rushing 10 times for 29 yards.
- x Caught three passes for 16 yards and had a three-yard rush at Atlanta (10/14).
- x Recorded his first career rushing touchdown against Cleveland (10/21), finishing the day with 28 total yards (13 rushing, 15 receiving).
- x Inactive with hamstring injury games 8-11.
- x Returned to action against Carolina (12/2).
- x Saw playing time against New Orleans (12/9), tallying a special teams tackle.

COLLEGE:

x In three seasons with USC (2015-17), played in 40 games, with 19 starts, rushing 591 times for 3,619 yards (6.1 avg.), while catching 32 passes for 301 yards and three touchdowns.

- x Finished his collegiate career ranked fifth in school history in rushing yards.
- As a junior (2017), started all 13 games he played in, rushing 261 times for 1,550 yards (5.9 avg.) with 19 touchdowns, along with 14 catches for 187 yards and one touchdown. His 1,550 rushing yards were the eighth-most in a single season in school history. His 19 rushing touchdowns were the fifth-most in the NCAA and the second-most in the Pac-12, while his 20 total touchdowns were the sixth-most in the country and the second-most in the conference.
- x In his junior season, he was named first-team All-American by Pro Football Focus, second-team All-American by Sports on Earth, third-team All-American by the Associated Press and CollegeSportMadness. com, fourth-team All-American by Phil Steele and honorable mention All-American honors from CollegeFootballNews.com. He was a first-team All-Pac-12 selection by the league's coaches, the Associated press, Athlon, Phil Steele, College FootballNews.com and Pro Football Focus.
- x Led the team in rushing as a sophomore (2016), despite only starting the final six games of the season. Finished the year with 1,082 rushing yards

- on 177 carries (6.1 avg.), with 12 touchdowns, to go along with 11 catches for 76 yards and one touchdown.
- x Earned second-team All-Pac 12 honors from the league's coaches and Phil Steele
- x Played in 14 games as a freshman in 2015, leading the team with 987 rushing yards on 153 carries (6.5 avg.), with eight touchdowns, while contributing seven catches for 39 yards and one touchdown.
- x Joined LenDale White as the only true freshmen to lead USC in rushing and his 987 rushing yards broke Heisman Trophy winner Charles White's USC freshman season rushing record.

- x Named All-Pac-12 honorable mention by the league's coaches and third-team All-Pac-12 by Phil Steele.
- x Majored in communication.

PERSONAL:

- x Attended McKinney North High School (McKinney, Texas).
- x Named to the 2014 Prep Star All-American Dream Team and USA Today All-Texas as a senior.
- x Also sprinted for McKinney North's track team, winning district championships in 2015.

JONES' CAREER STATISTICS RUSHING RECEIVING YEAR GP GS ATT YDS AVG NO. LG TD YDS AVG LG TD 2018 9 0 Tampa Bay 9 0 23 44 1.9 33 4.7 15 44 9 **NFL Totals** 23 1.9 15 0

JONES' GAME-BY-GAME STATISTICS

| 2018 | | | | RUSHING | | | | | RECEIVING | | |
|----------|------|-----|-----|---------|----|----------|----|-----|-----------|----|----|
| DATE | OPP | ATT | YDS | AVG | LG | TD | NO | YDS | AVG | LG | TD |
| Sept. 9 | @N0 | | | | | Inactive | | | | | |
| Sept. 16 | PHI | | | | | Inactive | | | | | |
| Sept. 24 | PIT | | | | | Inactive | | | | | |
| Sept. 30 | @CHI | 10 | 29 | 2.9 | 7 | 0 | 1 | -1 | -1.0 | -1 | 0 |
| Oct. 14 | @ATL | 1 | 3 | 3.0 | 3 | 0 | 3 | 16 | 5.3 | 10 | 0 |
| Oct. 21 | CLE | 6 | 13 | 2.2 | 9 | 1 | 1 | 15 | 15.0 | 15 | 0 |
| Oct. 28 | @CIN | 2 | -3 | -1.5 | 1 | 0 | 1 | 4 | 4.0 | 4 | 0 |
| Nov. 4 | @CAR | | | | | Inactive | | | | | |
| Nov. 11 | WAS | | | | | Inactive | | | | | |
| Nov. 18 | @NYG | | | | | Inactive | | | | | |
| Nov. 25 | SF | | | | | Inactive | | | | | |
| Dec. 2 | CAR | 4 | 2 | 0.5 | 3 | 0 | 0 | 0 | - | - | 0 |
| Dec. 9 | NO | 0 | 0 | - | - | 0 | 0 | 0 | - | - | 0 |
| Dec. 16 | @BAL | 0 | 0 | - | - | 0 | 1 | -1 | -1.0 | -1 | 0 |
| Dec. 23 | @DAL | 0 | 0 | - | - | 0 | 0 | 0 | - | - | 0 |
| Dec. 30 | ATL | 0 | 0 | - | - | 0 | 0 | 0 | - | - | 0 |
| TOTALS | | 23 | 44 | 1.9 | 9 | 1 | 6 | 34 | 5.7 | 15 | 0 |



x Signed by Tampa Bay on a futures contract on January 2, 2017.

TRANSACTIONS:

- x Signed by Miami Dolphins as a college free agent on May 8, 2015. Waived on September 5, 2015.
- x Signed to Miami's practice squad on September 28, 2015. Released on October 6, 2015.
- x Signed to Kansas City Chiefs' practice squad on October 13, 2015. Signed to a futures contract on January 18, 2016. Waived on May 9, 2016.
- x Signed by New York Jets on June 3, 2016. Waived on September 3, 2016.
- x Signed to Cleveland Browns' practice squad on October 5, 2016. Waived on October 25, 2016.
- x Signed to Tampa Bay Buccaneers' practice squad on November 22, 2016. Signed a futures contract on January 2, 2017. Waived on September 2, 2017.
- x Signed to Tampa Bay Buccaneers' practice squad on September 3, 2017. Promoted to the active roster on December 2, 2017.

2018 HIGHLIGHTS:

- x Inactive Games 1-7.
- x Made season debut at Carolina (11/4).
- x Played in a reserve role Weeks 10-17.

COLLEGE/PERSONAL:

- × Played in 42 games at Illinois State (2011-14) on the offensive line.
- Named honorable mention All-MVFC as a senior (2014), starting 15 games at left tackle.
- x Helped Marshaun Coprich to 14, 100-yard rushing games along with 2,274 yards rushing and 27 touchdowns, which led the FCS in 2014.
- x Started 11 games at left guard as a junior (2013).
- x Carved a path for the Redbird rushing attack to run for 134 yards per game during his sophomore year (2012).
- x After redshirting in 2010 at Western Michigan, saw action during three games as a redshirt freshman at Illinois State in 2011.
- x Attended Woodstock High School (Woodstock, Illinois).
- x Named all-area and all-state as a senior.
- x In addition to football, competed in wrestling and track and field during high school.
- x Son of Michael and Carolyn Liedtke.
- X Born Michael Liedtke on January 15, 1992.

LIEDTKE'S CAREER STATISTICS

Games/Starts: TB: 2017: 1/0; 2018: 9/0 Career Totals: 10/0



x Signed to Tampa Bay's practice squad on September 13, 2016. Promoted to the active roster on October 9, 2016.

ORIGINALLY ENTERED NEL-

x Originally entered the NFL as a college free agent with the St. Louis Rams on May 7, 2015.

CAREER HIGHLIGHTS:

- x Has played in 58 career games, with four tackles on defense, 16 special teams tackles and one fumble recovery on special teams.
- X Has also spent times with the Rams (2015 & 2017).
- x Made NFL debut against Seattle (9/13/15).

2018 HIGHLIGHTS:

- X Has played in all 16 games and ranks fourth on the team with four special teams tackles.
- x Played on special teams in season-opening win at New Orleans (9/9).
- x Played on special teams in win vs. Philadelphia (9/16).
- x Played in reserve role at Chicago (9/30).
- X Played on special teams at Atlanta (10/14).
- x Played in a reserve role in win vs. Cleveland (10/21).
- X Played on special teams at Cincinnati (10/28).
- x Played in a reserve role at Carolina (11/4).
- x Played in a reserve role vs. Washington (11/11).
- x Recorded special teams tackle at New York Giants (11/18).
- X Notched one special teams tackles in win vs. San Francisco (11/25).
- x Posted special teams tackle for third consecutive game, in win vs. Carolina (12/2).
- x Recorded one special teams tackle vs. New Orleans (12/9).
- X Played on special teams at Baltimore (12/16).
- x Played on special teams at Dallas (12/23).

COLLEGE/PERSONAL:

- x Played in 50 games over four years with Syracuse (2011-14)
- x Earned third-team All-Atlantic Coast Conference (ACC) honors as a senior.
- x Majored in economics.
- X Attended Brookwood High School (Snellville, Georgia).
- x Earned 2010 5A first team All-State and All-County honors
- x Named 2010 Atlanta Journal Constituion & Gwinnett Daily Post 5A Defensive Player of the Year.
- x Part of the 2010 5A state championship team.
- x Son of Sean Lynch and Rhonda Hanley and has one sister.
- x Born Cameron Ellis Lynch in Lawrenceville, Georiga on August 4, 1993.

COMMUNITY:

- x Hosted a Play 60 celebration for students at Bing Elementary School in Tampa in May 2017.
- x Represented the Buccaneers in the Gasparilla Children's Parade in January 2017.
- x In January 2017, visited Buccaneers Academies Lanier Elementary School and Egypt Lake Elementary to present NFL Flag kits and run students through football drills.
- x In December 2016, visited Buccaneers Academy Miles Elementary School to present NFL Flag kits and run students through football drills.

LYNCH'S CAREER STATISTICS

| | | | | | TACKLES | ; | | | IN | TERCEP | TIONS | | | F | UMBL | ES | T | ST ACKLE | S |
|---------|-----------|----|----|-----|---------|------|-----|-----|----|--------|-------|----|----|----|------|-----|----|-------------|---|
| YEAR | TEAM | GP | GS | TOT | SOLO | ASST | SK | YDS | NO | YDS | LG | TD | PD | FF | FR | YDS | T | S | Α |
| 2015 | St. Louis | 16 | 0 | 0 | 0 | 0 | 0.0 | 0.0 | 0 | 0 | 0 | 0 | 0 | 0 | 0 | 0 | 4 | 4 | 0 |
| 2016 | Tampa Bay | 12 | 0 | 1 | 0 | 1 | 0.0 | 0.0 | 0 | 0 | 0 | 0 | 0 | 0 | 0 | 0 | 2 | 2 | 0 |
| 2017 | TB/LAR | 14 | 0 | 2 | 2 | 0 | 0.0 | 0.0 | 0 | 0 | 0 | 0 | 0 | 0 | 1 | 0 | 6 | 5 | 1 |
| 2018 | Tampa Bay | 16 | 0 | 0 | 0 | 0 | 0.0 | 0.0 | 0 | 0 | 0 | 0 | 0 | 0 | 0 | 0 | 4 | 4 | 0 |
| NFI Tot | als | 58 | n | 3 | 2 | 1 | 0.0 | 0.0 | n | n | n | n | n | n | 1 | n | 16 | 15 | 1 |

ADDITIONAL STATS

ST Fumble Recoveries: $1-1\ \text{in}\ 2017$

LYNCH'S GAME-BY-GAME STATISTICS

| 2018 | | | | | | | | | | | | | | | | | | ST | |
|----------|------|---|------|----|-----|-----|-----|----|----|--------|-------|-----|----|-----|-------|-----|----|-------|-----|
| | | T | ACKL | ES | | | | | | INTERO | EPTIO | INS | | - 1 | FUMBL | ES | T. | ACKLE | S |
| DATE | OPP | T | S | Α | TFL | SK | YDS | QH | NO | YDS | LG | TD | PD | FF | FR | YDS | T | S | _A_ |
| Sept. 9 | @N0 | 0 | 0 | 0 | 0 | 0.0 | 0.0 | 0 | 0 | 0 | 0 | 0 | 0 | 0 | 0 | 0 | 0 | 0 | 0 |
| Sept. 16 | PHI | 0 | 0 | 0 | 0 | 0.0 | 0.0 | 0 | 0 | 0 | 0 | 0 | 0 | 0 | 0 | 0 | 0 | 0 | 0 |
| Sept. 24 | PIT | 0 | 0 | 0 | 0 | 0.0 | 0.0 | 0 | 0 | 0 | 0 | 0 | 0 | 0 | 0 | 0 | 0 | 0 | 0 |
| Sept. 30 | @CHI | 0 | 0 | 0 | 0 | 0.0 | 0.0 | 0 | 0 | 0 | 0 | 0 | 0 | 0 | 0 | 0 | 0 | 0 | 0 |
| Oct. 14 | @ATL | 0 | 0 | 0 | 0 | 0.0 | 0.0 | 0 | 0 | 0 | 0 | 0 | 0 | 0 | 0 | 0 | 0 | 0 | 0 |
| Oct. 21 | CLE | 0 | 0 | 0 | 0 | 0.0 | 0.0 | 0 | 0 | 0 | 0 | 0 | 0 | 0 | 0 | 0 | 0 | 0 | 0 |
| Oct. 28 | @CIN | 0 | 0 | 0 | 0 | 0.0 | 0.0 | 0 | 0 | 0 | 0 | 0 | 0 | 0 | 0 | 0 | 0 | 0 | 0 |
| Nov. 4 | @CAR | 0 | 0 | 0 | 0 | 0.0 | 0.0 | 0 | 0 | 0 | 0 | 0 | 0 | 0 | 0 | 0 | 0 | 0 | 0 |
| Nov. 11 | WAS | 0 | 0 | 0 | 0 | 0.0 | 0.0 | 0 | 0 | 0 | 0 | 0 | 0 | 0 | 0 | 0 | 0 | 0 | 0 |
| Nov. 18 | @NYG | 0 | 0 | 0 | 0 | 0.0 | 0.0 | 0 | 0 | 0 | 0 | 0 | 0 | 0 | 0 | 0 | 1 | 1 | 0 |
| Nov. 25 | SF | 0 | 0 | 0 | 0 | 0.0 | 0.0 | 0 | 0 | 0 | 0 | 0 | 0 | 0 | 0 | 0 | 1 | 1 | 0 |
| Dec. 2 | CAR | 0 | 0 | 0 | 0 | 0.0 | 0.0 | 0 | 0 | 0 | 0 | 0 | 0 | 0 | 0 | 0 | 1 | 1 | 0 |
| Dec. 9 | NO | 0 | 0 | 0 | 0 | 0.0 | 0.0 | 0 | 0 | 0 | 0 | 0 | 0 | 0 | 0 | 0 | 1 | 1 | 0 |
| Dec. 16 | @BAL | 0 | 0 | 0 | 0 | 0.0 | 0.0 | 0 | 0 | 0 | 0 | 0 | 0 | 0 | 0 | 0 | 0 | 0 | 0 |
| Dec. 23 | @DAL | 0 | 0 | 0 | 0 | 0.0 | 0.0 | 0 | 0 | 0 | 0 | 0 | 0 | 0 | 0 | 0 | 0 | 0 | 0 |
| Dec. 30 | ATL | 0 | 0 | 0 | 0 | 0.0 | 0.0 | 0 | 0 | 0 | 0 | 0 | 0 | 0 | 0 | 0 | 0 | 0 | 0_ |
| TOTALS | | 0 | 0 | 0 | 0 | 0.0 | 0.0 | 0 | 0 | 0 | 0 | 0 | 0 | 0 | 0 | 0 | 4 | 4 | 0 |



× Selected in the second round (61st overall) of the 2015 NFL Draft by the Buccaneers.

AWARDS & ACCOLADES:

x 2015 PFWA All-Rookie Team Selection.

CAREER HIGHLIGHTS:

- x Has started all 56 career games he has played in.
- x Since becoming a starter in 2015, has been part of a Buccaneers offensive line that has helped block for an offense that ranks third in third-down conversion rate (43.7), while recording the fifth-most yards per game in the NFL (375.3), sixth-most passing yards per game (269.8) and seventh-highest yards per play (5.76) in that span.
- x In 2018, was part of an offensive line that helped block for an offense that led the NFL in passing yards per game (320.3), while ranking third in total yards per game (415.5) and fourth in yards per play (6.30). Tampa Bay's offense set team records in net yards (6,648), passing yards (5,125), points scored (396) and first downs (388). The team's 5,125 passing yards are the fourth-most in a season in NFL history.
- x Made NFL and Buccaneers debut vs. Tennessee (9/13/2015), starting at right guard.
- x In 2015, helped block for an offense that finished the season ranked fifth in the league in total offense (375.9 ypg) and fifth in rushing (134.9 ypg), while tying for the league lead in rushing average (4.8).
- x Also in 2015, was part of a unit that helped the offense to a franchise-record 6,014 net yards on the year, while also recording 2,162 rushing yards for the second-most in a single season in team history.
- x Part of an offensive line that allowed only 27 sacks in 2015, the third-fewest by a Buccaneers team since 1983 when sacks became an official statistic.

2018 HIGHLIGHTS:

- x Started all 16 games at left guard.
- x Part of an offensive line that helped block for an offense that led the NFL in passing yards per game (320.3), while ranking third in total yards per game (415.5) and fourth in yards per play (6.30). Tampa Bay's offense set team records in net yards (6,648),

- passing yards (5,125), points scored (396) and first downs (388). The team's 5,125 passing yards are the fourth-most in a season in NFL history.
- x Started at left guard against New Orleans and was part of an offense that totaled 529 yards, the secondmost in a game in team history, and 48 points, tied for the most in a game in team history.
- x Against Philadelphia (9/16), started at left guard, helping the team total 436 yards of offense.
- x Started at left guard on Monday Night Football against Pittsburgh (9/24) and was part of an offense that totaled 455 yards from scrimmage.
- x At Chicago in Week 4 (9/30), started at left guard.
- x Started at left guard against Atlanta (10/14), helping the team total 512 yards of offense, including 123 rushing yards (6.2 avg.) and a team-record-tying 30 first downs
- X Helped the Buccaneers record a team-record 34 first downs (31 in regulation) and total 456 yards of offense, including 114 rushing yards, in an overtime win against Cleveland (10/21).
- x Started at left guard at Cincinnati (10/28), helping the team record a franchise record 576 yards of offense, including 126 rushing yards.
- x At Carolina (11/4), started at left guard.
- × Part of an offensive line that helped the team record 501 yards of offense in Week 10 against Washington (11/11).
- x Started at center at N.Y. Giants (11/18), helping the team total 510 yards of offense — tied for the eighthmost in team history — along with a season-high 151 rushing yards. The team also had 31 first downs, the second-most in a game in team history and tied for the most in regulation.
- x Against San Francisco (11/25), started at left guard, helping the team total 412 yards, including 108 rushing yards.
- x Started at left guard Weeks 13-15.
- x Helped the team total 383 yards at Dallas (12/23).
- x Against Atlanta (12/30), helped the team total 433 yards.

COLLEGE:

- x Played in 43 games at Hobart (2011-14).
- X Played in the 2015 Senior Bowl.
- x A two-time captain.
- x Started 13 games as a senior (2014).
- X Highly decorated as a senior, being named American Football Coaches Association (AFCA) All-American, D3football.com first-team All-American, secondteam AP Little All-America, Jewish Sports Review All-American, D3football.com first-team All-East, firstteam Eastern Collegiate Athletic Conference (ECAC) North All-Star and unanimous first-team All-Liberty League selection.
- x Named Liberty League Co-Offensive Player of the Year, becoming the first offensive lineman in league history to earn the distinction.
- x Earned the Bill Middleton Memorial Football Award, given annually to the member of the football team whose offensive performance has been most valuable to the team.
- X Did not allow a sack all season.
- x Started the 11 games he played in as a junior (2013)
- x Selected as a Jewish Sports Review All-American, while being named D3football.com second-team All-East, ECAC North second-team All-Star, first-team All-Liberty League and Liberty League All-Academic.
- x Earned the Tryon Football Award, given annually to the outstanding lineman of the Hobart football team whose sportsmanship, team play and performance have contributed significantly to the team.
- x As a sophomore (2012), started 13 games.
- x Named second-team D3football.com All-East and first-team All-Liberty League.
- x Part of an offensive line that allowed the fewest sacks in the Liberty League.
- x Appeared in six games as a freshman (2011).

PERSONAL:

- x Majored in Sport & Exercise Science.
- x Attended Hastings High School (Hastings-on-Hudson, New York).

- x Played offensive tackle and defensive end.
- x Named second-team All-State and earned allsection honors.
- X Also played basketball at Hastings, earning allleague selection two times.
- x Son of Joy Rose and Bill Marpet.
- x Has three siblings: brothers Brody and Blaze, and sister Zena.
- x Loves animals.
- x Born Ali Marpet on April 17, 1993 in Hastings-on-Hudson, New York.

COMMUNITY:

- x Had his head shaved by children battling cancer for the Buccaneers 2015-17 Cut for a Cure to raise funds and awareness for the Pediatric Cancer Foundation.
- x Helps sponsor "Turkey Time with the O-Line," a Thanksgiving program carried out by the offensive line, which has provided more than 5,000 meals for local families in need.
- x In May 2016, supported the Johns Hopkins Medicine All Children's Hospital 5K fundraiser and presented awards to the participants.
- x In December 2015, visited patients battling injury and illness at All Children's Hospital in St. Petersburg.
- x In October 2015, participated in games, arts and crafts, and activities with children at Metropolitan Ministries annual Fall Festival.
- x In September 2015, served lunch to more than 250 hungry and homeless men and women at Trinity Café.
- x In July 2015, went bowling with rookie or first-year firefighters and paramedics.
- x In May 2015, visited wounded warriors recovering from injury and illness at James A. Haley Veterans' Hospital in Tampa.
- x In May 2015, toured MacDill Air Force Base to greet military servicemen and servicewomen and learn about the important role that the base plays in the Tampa community.

MARPET'S CAREER STATISTICS

Games/Starts: TB: 2015: 13/13; 2016: 16/16; 2017: 11/11; 2018: 16/16

Miscellaneous Tackles: 7 - 1 in 2018: 1 in 2017: 3 in 2016: 2 in 2015

GERALD McCOY DEFENSIVE TACKLE HT: 6-4 WT: 300 DDB: 2/25/88 NFL: 9TH YFAR ACQ: DI, 2010 COLLEGE: OKLAHOMA













ACQUIRED BY BUCS:

× Selected by Tampa Bay in the first round (3rd overall) of the 2010 NFL Draft.

AWARDS & ACCOLADES:

- x 6x Pro Bowl Selection (2012-17).
- x 2013 AP All-Pro First Team Selection.
- x 2x AP All-Pro Second Team Selection (2014 & 2016).
- x 2x Sporting News First Team All-Pro Selection (2013-14).
- x 2x PFWA AII-NFL Team Selection (2012-13).
- x 2014 PFWA AII-NFC Team Selection.

CAREER HIGHLIGHTS:

- X Was selected to six consecutive Pro Bowls from 2012-17.
- x One of only five players in franchise history to earn at least six consecutive Pro Bowl berths (also: Mike Alstott, Derrick Brooks, Warren Sapp, Lee Roy Selmon).
- x Named All-Pro by Associated Press (first team 2013; second team 2014, 2016), Sporting News (first team 2013, 2014), and PFWA (first team 2013; All-NFC 2014).
- X Served as a Buccaneers defensive captain from 2012-17.
- x Has 54.5 career sacks, the fourth-most in franchise history, trailing Hall of Famers Lee Roy Selmon and Warren Sapp. and Simeon Rice.
- x Ranks third among all NFL defensive tackles in sacks since 2013 with 45.5. Also ranks tied for second with 15 passes defensed, fifth with 60 tackles for loss, and second with 110 quarterback hits, among defensive tackles in that time span.
- x His career-high 9.5 sacks in 2013 were the fourthmost in the NFL by a defensive tackles and the fifthmost ever by a Buccaneers defensive tackle.
- x In 2013, he was Pro Football Focus' highest-rated defensive tackle and recorded the second-highest grade they have ever given (2008-present). According to the website, McCoy's 79.5 combined sacks, quarterback hits and pressures led the NFL.

- x His 15 tackles for loss in 2013, ranked seventh in the NFL and first among defensive tackles.
- x Posted career-high three sacks vs. Atlanta (11/17/13), which tied for the most sacks in a single game by a Buccaneers defensive tackle.
- x In 2012, anchored NFL's No. 1-ranked rushing defense, which allowed a franchise-record 82.5 yards per game. Also ranked second on team with five sacks and added 30 tackles, two passes defensed, one forced fumble and one fumble recovery.
- x Became just the fifth defensive rookie to start for the Buccaneers on opening day since 1995 when he started vs. Cleveland (9/12/10)
- x In 2010, ranked tied for third on the team with 3.0 sacks, tied for fourth on the team with 6.0 tackles for loss and ranked second with 17 quarterback pressures during his rookie season, despite missing the final three games.
- x Registered first career sack at San Francisco (11/21/10).
- x Posted first career multi-sack game at Baltimore (11/28/10).
- x Matched then-career high with 2.0 sacks at Dallas (9/23/12). Also recorded four tackles, including two for loss, and a forced fumble.
- x Recovered first fumble of career vs. Atlanta (11/25/12).
- × Saw first career offensive snaps vs. Chicago (11/13/16) when he lined up as a goal-line fullback on three plays, the last of which was a one-yard touchdown run by Doug Martin.

2018 HIGHLIGHTS:

- x Started all 14 games that he played, recording 28 tackles, six sacks, 21 quarterback hits and one pass defensed.
- x Tied for 11th among NFL defensive tackles in sacks (6) and fourth in quarterback hits (21).

- x Served as captain in season-opening win at New Orleans (9/9) and recorded three tackles, including one for loss, and two quarterback hits.
- x Recorded three tackles, including one for loss, one sack and two quarterback hits in win vs. Philadelphia (9/16).
- x Recorded a half-sack, a tackle for loss and a quarterback hit vs. Pittsburgh (9/24).
- x Notched two tackles and a quarterback hit at Chicago (9/30).
- x Recorded one quarterback hit before leaving the game with a calf injury at Atlanta (10/14).
- x Missed Weeks 7-8 with a calf injury.
- x Returned to action at Carolina (11/4) and notched a half-sack and two tackles.
- x Notched one sack and three quarterback hits vs. Washington (11/11).
- x Tallied five tackles, including three for loss, and two sacks at New York Giants (11/18).
- x Registered a sack for the third consecutive game in win vs. San Francisco (11/25).
- x Posted two quarterback hits in win vs. Carolina (12/2), both of which occurred on plays that resulted in Buccaneers interceptions.
- x Recorded one tackle vs. New Orleans (12/9).
- x Collected three tackles and one pass defensed at Baltimore (12/16).

COLLEGE:

- x The highest-drafted interior lineman by the Buccaneers since Warren Sapp was selected 12th overall in 1995.
- x Third player from University of Oklahoma to be selected by the Buccaneers in the first round joining DE Lee Roy Selmon (1st overall in 1976) and G Davin Joseph (23rd overall in 2006).
- x Was the second of three Oklahoma Sooners drafted in the first four picks of 2010 NFL Draft marking the first time in NFL history that one college has had three players selected among the first four picks.
- x Two-time team captain that started all 40 games during his Oklahoma career (2007-09), playing the three-technique right defensive tackle position.
- x His 40 consecutive starts led the team and is a school record for defensive linemen.
- x Finished career with 83 tackles, including 14.5 sacks, 33 tackles for loss and 21 quarterback pressures.
- x Also recorded two forced fumbles and two fumble recoveries, one interception and had four passes defensed.
- x Led Oklahoma with 12 quarterback pressures, and was second on the team with 15.5 tackles for loss as a senior.

- x Earned All-American first-team honors from Walter Camp, Football Writers Association and Sporting News. Lombardi Trophy Finalist and consensus All-Big 12 first-team.
- x Honorable mention Big 12 Defensive Player of the Year and Defensive Lineman of the Year by the coaches.
- x Earned Sporting News first-team All-American and AP second-team All-American honors.
- x Consensus All-Big 12 first-team and Big 12 Defensive Player of the Year by the Dallas Morning News.
- x First career interception came in the BCS title game against Florida in 2008.
- x Named Big 12 Defensive Freshman of the Year while also earning freshman All-American honors by Rivals, The Sporting News and CollegeFootballNews. com.
- x Majored in human relations.

PERSONAL:

- x Son of Gerald and the late Patricia McCoy.
- x Married to Ebony McCoy, the couple have four children: son Marcellus Crutchfield, daughter Nevaeh McCoy and twins Gerald and Germany McCoy.
- x Born Gerald McCoy on February 25, 1988, in Oklahoma City, Oklahoma.

COMMUNITY:

- x Is committed to making a difference in the lives of children from single-parent families, annually hosting holiday events and charitable efforts in the Tampa area.
- x In June 2016 and 2017, hosted the Gerald McCoy Youth Football Clinic at One Buccaneer Place to teach football fundamentals to youths, with a portion of children coming from single-parent households.
- x Each December, along with his wife and family, surprises single-parent and underprivileged families from the Bay area with toys and gift cards for the "McCoy Family Christmas" event.
- x A major supporter of the National Pediatric Cancer Foundation, has annually served as a spokesperson and participated in the Buccaneers Cut for a Cure, also donating tens of thousands of dollars towards the team's fundraising efforts. Also serves as a celebrity escort to children fighting cancer in the charity's Fashion Funds the Cure fashion show.
- x Spokesperson for the Glazer Family Foundation's Vision Program, promoting the importance of healthy eyesight and wearing glasses for Title I students throughout Tampa Bay.
- x Is active in the Buccaneers' annual "Special Olympics Day" at Training Camp, leading the athletes through football drills and activities.

- X Served as Grand Marshal for the 2016 Firestone Grand Prix of St. Petersburg.
- x Was presented with the 2012 Pop Warner Little Scholars "Inspiration to Youth" Award at Pop Warner's annual All-American Scholastic Banquet in Orlando, Florida in May 2012.
- X Sponsors the "Gerald's Little Giants" Front Row Fans section to provide a special gameday experience at Raymond James Stadium for local charities.
- x Along with the defensive line, purchased toys and hosted a surprise shopping spree for underprivileged families in the "D-Line Delivers Christmas" events in December 2012-17
- x Following home games in 2012 and 2013, shared inspirational words about his faith to thousands of fans as part of the team's "Faith and Football" celebration events at Raymond James Stadium.
- x Helped present a \$100,000 grant in September 2012 to build Tampa Bay Buccaneers Field in Clearwater's North Greenwood community, where McCoy and teammates also led local youths through football
- X Supported the Buccaneers "Wall of Hope" celebration in September 2012 by hosting pediatric cancer patients at One Buccaneer Place for a ceremonial event to raise awareness for the Pediatric Cancer
- x In June 2012, visited the Carrollwood Cardinals youth football program to lead children through football

- drills and help present thousands of dollars in new sporting equipment that vandals had stolen from the league.
- x An avid comic book fan and movie buff, sponsored a special screening of Marvel's The Avengers for more than 400 Buccaneers fans in May 2012 and again
- x Helped surprise 30 families with tickets, gift cards, a shopping spree and more for the fifth annual Day of Giving event in December 2011.
- x Signed autographs and greeted fans at the Buccaneers' Official Season Kickoff Party in September 2010 and 2011.
- x Along with teammates and general manager Mark Dominik, greeted soldiers recovering from injury and illness at James A. Haley VA Hospital in November 2010 and 2011 in honor of Veterans Day.
- x Greeted hospital patients and sang Christmas carols to retirement home residents in December 2010.
- x As part of the Buccaneers Rookie Club in 2010 visited Metropolitan Ministries to prepare food and spend time with kids in the Ministries' after school program; participated in arts and crafts, a costume contest and haunted houses with underprivileged youths at the Buccaneers' Halloween Celebration; and hosted a bowling outing for foster children and accompanied the Boys & Girls Club of Orlando to a theme park.

McCOY'S CARFFR STATISTICS

| | | | | | TACKLES | 3 | | | INT | ERCEP | TIONS | | F | UMBLE | S | |
|---------|-----------|-----|-----|-----|---------|------|------|-------|-----|-------|-------|----|------|-------|----|-----|
| YEAR | TEAM | GP | GS | TOT | SOLO | ASST | SK | YDS | NO | YDS | LG | TD | PD | FF | FR | YDS |
| 2010 | Tampa Bay | 13 | 13 | 43 | 27 | 16 | 3.0 | 22.0 | 0 | 0 | 0 | 0 | 5 | 1 | 0 | 0 |
| 2011 | Tampa Bay | 6 | 6 | 13 | 12 | 1 | 1.0 | 6.0 | 0 | 0 | 0 | 0 | 0 | 1 | 0 | 0 |
| 2012 | Tampa Bay | 16 | 16 | 30 | 24 | 6 | 5.0 | 35.0 | 0 | 0 | 0 | 0 | 2 | 1 | 1 | 0 |
| 2013 | Tampa Bay | 16 | 16 | 50 | 35 | 15 | 9.5 | 71.5 | 0 | 0 | 0 | 0 | 4 | 0 | 1 | 0 |
| 2014 | Tampa Bay | 13 | 13 | 35 | 28 | 7 | 8.5 | 60.5 | 0 | 0 | 0 | 0 | 3 | 1 | 0 | 0 |
| 2015 | Tampa Bay | 15 | 15 | 34 | 26 | 8 | 8.5 | 59.5 | 0 | 0 | 0 | 0 | 1 | 0 | 0 | 0 |
| 2016 | Tampa Bay | 15 | 15 | 34 | 26 | 8 | 7.0 | 51.0 | 0 | 0 | 0 | 0 | 5 | 2 | 2 | 0 |
| 2017 | Tampa Bay | 15 | 15 | 47 | 33 | 14 | 6.0 | 34.0 | 0 | 0 | 0 | 0 | 1 | 0 | 0 | 0 |
| 2018 | Tampa Bay | 14 | 14 | 28 | 17 | 11 | 6.0 | 40.5 | 0 | 0 | 0 | 0 | 1.5 | 0 | 0 | 0 |
| NFL Tot | als | 123 | 123 | 297 | 220 | 77 | 54.5 | 380.0 | 0 | 0 | 0 | 0 | 22.5 | 6 | 4 | 0 |

SINGLE-GAME HIGHS

Tackles: 8, vs. Carolina, 9/7/14 Sacks: 3.0. vs. Atlanta. 11/17/13 Forced Fumbles: 1, six times, last vs. Atlanta, 11/3/16 Passes Defensed: 2, twice, last at Atlanta, 9/11/15

McCOY'S GAME-BY-GAME STATISTICS

| 2018 | | | | | | | | | | | | | | | | | | ST | |
|----------|------|----|------|----|-----|-----|------|----|---------|-------|--------|----|-----|----|-------|-----|----|-------|----|
| | | T. | ACKL | ES | | | | | | INTER | CEPTIO | NS | | | FUMBL | | T. | ACKLE | S |
| DATE | OPP | T | S | A | TFL | SK | YDS | QH | NO | YDS | LG | TD | PD | FF | FR | YDS | T | S | A_ |
| Sept. 9 | @N0 | 3 | 1 | 2 | 1 | 0.0 | 0.0 | 2 | 0 | 0 | 0 | 0 | 0 | 0 | 0 | 0 | 0 | 0 | 0 |
| Sept. 16 | PHI | 3 | 2 | 1 | 1 | 1.0 | 9.0 | 2 | 0 | 0 | 0 | 0 | 0 | 0 | 0 | 0 | 0 | 0 | 0 |
| Sept. 24 | PIT | 2 | 1 | 1 | 1 | 0.5 | 5.0 | 2 | 0 | 0 | 0 | 0 | 0 | 0 | 0 | 0 | 0 | 0 | 0 |
| Sept. 30 | @CHI | 2 | 0 | 2 | 0 | 0.0 | 0.0 | 1 | 0 | 0 | 0 | 0 | 0 | 0 | 0 | 0 | 0 | 0 | 0 |
| Oct. 14 | @ATL | 0 | 0 | 0 | 0 | 0.0 | 0.0 | 1 | 0 | 0 | 0 | 0 | 0 | 0 | 0 | 0 | 0 | 0 | 0 |
| Oct. 21 | CLE | | | | | | | | Inactiv | е | | | | | | | | | |
| Oct. 28 | @CIN | | | | | | | | Inactiv | е | | | | | | | | | |
| Nov. 4 | @CAR | 2 | 0 | 2 | 0 | 0.5 | 4.5 | 1 | 0 | 0 | 0 | 0 | 0 | 0 | 0 | 0 | 0 | 0 | 0 |
| Nov. 11 | WAS | 1 | 1 | 0 | 0 | 1.0 | 0.0 | 3 | 0 | 0 | 0 | 0 | 0 | 0 | 0 | 0 | 0 | 0 | 0 |
| Nov. 18 | @NYG | 4 | 4 | 0 | 2 | 2.0 | 18.0 | 2 | 0 | 0 | 0 | 0 | 0 | 0 | 0 | 0 | 0 | 0 | 0 |
| Nov. 25 | SF | 1 | 1 | 0 | 1 | 1.0 | 4.0 | 1 | 0 | 0 | 0 | 0 | 0 | 0 | 0 | 0 | 0 | 0 | 0 |
| Dec. 2 | CAR | 1 | 1 | 0 | 0 | 0.0 | 0.0 | 2 | 0 | 0 | 0 | 0 | 0 | 0 | 0 | 0 | 0 | 0 | 0 |
| Dec. 9 | NO | 1 | 0 | 1 | 0 | 0.0 | 0.0 | 1 | 0 | 0 | 0 | 0 | 0 | 0 | 0 | 0 | 0 | 0 | 0 |
| Dec. 16 | @BAL | 3 | 2 | 1 | 0 | 0.0 | 0.0 | 0 | 0 | 0 | 0 | 0 | 1 | 0 | 0 | 0 | 0 | 0 | 0 |
| Dec. 23 | @DAL | 1 | 1 | 0 | 0 | 0.0 | 0.0 | 0 | 0 | 0 | 0 | 0 | 0 | 0 | 0 | 0 | 0 | 0 | 0 |
| Dec. 30 | ATL | 4 | 3 | 1 | 0 | 0.0 | 0.0 | 3 | 0 | 0 | 0 | 0 | 0.5 | 0 | 0 | 0 | 0 | 0 | 0 |
| TOTALS | | 28 | 17 | 11 | 6 | 6.0 | 40.5 | 21 | 0 | 0 | 0 | 0 | 1.5 | 0 | 0 | 0 | 0 | 0 | 0 |

| 2017 | | | | | | | | | | | | | | | | | | ST | |
|----------|------|----|------|----|-----|-----|------|----|----|----------|--------|----|----|----|-------|-----|----|-------|----|
| | | T. | ACKL | ES | | | | | | INTERO | CEPTIO | NS | | | FUMBL | ES | T. | ACKLI | ES |
| DATE | OPP | T | S | Α | TFL | SK | YDS | QH | NO | YDS | LG | TD | PD | FF | FR | YDS | T_ | S | A_ |
| Sept. 17 | CHI | 3 | 1 | 2 | 1 | 0.0 | 0.0 | 4 | 0 | 0 | 0 | 0 | 0 | 0 | 0 | 0 | 0 | 0 | 0 |
| Sept. 24 | @MIN | 4 | 2 | 2 | 0 | 0.0 | 0.0 | 1 | 0 | 0 | 0 | 0 | 0 | 0 | 0 | 0 | 0 | 0 | 0 |
| Oct. 1 | NYG | 4 | 4 | 0 | 3 | 0.0 | 0.0 | 1 | 0 | 0 | 0 | 0 | 0 | 0 | 0 | 0 | 0 | 0 | 0 |
| Oct. 5 | NE | 4 | 3 | 1 | 1 | 1.0 | 3.0 | 1 | 0 | 0 | 0 | 0 | 1 | 0 | 0 | 0 | 0 | 0 | 0 |
| Oct. 15 | @ARI | 2 | 2 | 0 | 1 | 1.0 | 5.0 | 3 | 0 | 0 | 0 | 0 | 0 | 0 | 0 | 0 | 0 | 0 | 0 |
| Oct. 22 | @BUF | 1 | 1 | 0 | 0 | 0.0 | 0.0 | 3 | 0 | 0 | 0 | 0 | 0 | 0 | 0 | 0 | 0 | 0 | 0 |
| Oct. 29 | CAR | 2 | 2 | 0 | 1 | 0.0 | 0.0 | 0 | 0 | 0 | 0 | 0 | 0 | 0 | 0 | 0 | 0 | 0 | 0 |
| Nov. 5 | @N0 | 4 | 3 | 1 | 0 | 0.0 | 0.0 | 0 | 0 | 0 | 0 | 0 | 0 | 0 | 0 | 0 | 0 | 0 | 0 |
| Nov. 12 | NYJ | 4 | 4 | 0 | 2 | 2.0 | 14.0 | 4 | 0 | 0 | 0 | 0 | 0 | 0 | 0 | 0 | 0 | 0 | 0 |
| Nov. 19 | @MIA | 7 | 3 | 4 | 1 | 1.0 | 0.0 | 3 | 0 | 0 | 0 | 0 | 0 | 0 | 0 | 0 | 0 | 0 | 0 |
| Nov. 26 | @ATL | 2 | 2 | 0 | 0 | 0.0 | 0.0 | 1 | 0 | 0 | 0 | 0 | 0 | 0 | 0 | 0 | 0 | 0 | 0 |
| Dec. 3 | @GB | 3 | 2 | 1 | 2 | 0.0 | 0.0 | 1 | 0 | 0 | 0 | 0 | 0 | 0 | 0 | 0 | 0 | 0 | 0 |
| Dec. 10 | DET | 0 | 0 | 0 | 0 | 0.0 | 0.0 | 0 | 0 | 0 | 0 | 0 | 0 | 0 | 0 | 0 | 0 | 0 | 0 |
| Dec. 18 | ATL | | | | | | | | | Inactive | | | | | | | | | |
| Dec. 24 | @CAR | 4 | 2 | 2 | 1 | 1.0 | 12.0 | 2 | 0 | 0 | 0 | 0 | 0 | 0 | 0 | 0 | 0 | 0 | 0 |
| Dec. 31 | NO | 3 | 2 | 1 | 0 | 0.0 | 0.0 | 0 | 0 | 0 | 0 | 0 | 0 | 0 | 0 | 0 | 0 | 0 | 0 |
| TOTALS | | 47 | 33 | 14 | 13 | 6.0 | 34.0 | 24 | 0 | 0 | 0 | 0 | 1 | 0 | 0 | 0 | 0 | 0 | 0 |

| 2016 | | | | | | | | | | | | | | | | | | ST | |
|----------|------|----|------|----|-----|-----|------|----|----|----------|--------|-----|----|----|-------|-----|----|-------|----------|
| | | T | ACKL | ES | | | | | | INTER | CEPTIO | INS | | | FUMBL | ES | T | ACKLE | ES |
| DATE | OPP | T | S | Α | TFL | SK | YDS | QH | NO | YDS | LG | TD | PD | FF | FR | YDS | T_ | S | <u>A</u> |
| Sept. 11 | @ATL | 3 | 3 | 0 | 2 | 1.0 | 6.0 | 1 | 0 | 0 | 0 | 0 | 2 | 0 | 0 | 0 | 0 | 0 | 0 |
| Sept. 18 | @ARI | 3 | 2 | 1 | 0 | 0.0 | 0.0 | 1 | 0 | 0 | 0 | 0 | 0 | 0 | 0 | 0 | 0 | 0 | 0 |
| Sept. 25 | LA | 2 | 1 | 1 | 0 | 0.0 | 0.0 | 0 | 0 | 0 | 0 | 0 | 0 | 0 | 0 | 0 | 0 | 0 | 0 |
| Oct. 2 | DEN | 2 | 1 | 1 | 1 | 1.0 | 11.0 | 1 | 0 | 0 | 0 | 0 | 0 | 0 | 0 | 0 | 0 | 0 | 0 |
| Oct. 10 | @CAR | | | | | | | | | Inactive | | | | | | | | | |
| Oct. 23 | @SF | 3 | 2 | 1 | 0 | 1.0 | 4.0 | 1 | 0 | 0 | 0 | 0 | 1 | 1 | 1 | 0 | 0 | 0 | 0 |
| Oct. 30 | OAK | 1 | 1 | 0 | 0 | 0.0 | 0.0 | 1 | 0 | 0 | 0 | 0 | 0 | 0 | 0 | 0 | 0 | 0 | 0 |
| Nov. 3 | ATL | 3 | 3 | 0 | 0 | 1.0 | 9.0 | 1 | 0 | 0 | 0 | 0 | 0 | 1 | 0 | 0 | 0 | 0 | 0 |
| Nov. 13 | CHI | 3 | 2 | 1 | 0 | 0.5 | 3.5 | 1 | 0 | 0 | 0 | 0 | 0 | 0 | 0 | 0 | 0 | 0 | 0 |
| Nov. 20 | @KC | 0 | 0 | 0 | 0 | 0.0 | 0.0 | 0 | 0 | 0 | 0 | 0 | 1 | 0 | 1 | 0 | 0 | 0 | 0 |
| Nov. 27 | SEA | 3 | 2 | 1 | 1 | 1.5 | 10.5 | 2 | 0 | 0 | 0 | 0 | 0 | 0 | 0 | 0 | 0 | 0 | 0 |
| Dec. 4 | @SD | 1 | 1 | 0 | 1 | 1.0 | 7.0 | 2 | 0 | 0 | 0 | 0 | 0 | 0 | 0 | 0 | 0 | 0 | 0 |
| Dec. 11 | NO | 2 | 1 | 1 | 0 | 0.0 | 0.0 | 2 | 0 | 0 | 0 | 0 | 0 | 0 | 0 | 0 | 0 | 0 | 0 |
| Dec. 18 | @DAL | 0 | 0 | 0 | 0 | 0.0 | 0.0 | 0 | 0 | 0 | 0 | 0 | 0 | 0 | 0 | 0 | 0 | 0 | 0 |
| Dec. 24 | @N0 | 2 | 2 | 0 | 0 | 0.0 | 0.0 | 1 | 0 | 0 | 0 | 0 | 1 | 0 | 0 | 0 | 0 | 0 | 0 |
| Jan. 1 | CAR | 6 | 5 | 1 | 0 | 0.0 | 0.0 | 0 | 0 | 0 | 0 | 0 | 0 | 0 | 0 | 0 | 0 | 0 | 0_ |
| TOTALS | | 34 | 26 | 8 | 5 | 7.0 | 51.0 | 14 | 0 | 0 | 0 | 0 | 5 | 2 | 2 | 0 | 0 | 0 | 0 |

| 2015 | | | | | | | | | | | | | | | | | | ST | |
|----------|------|----|------|----|-----|-----|------|----|----|----------|--------|----|----|----|-------|-----|---|------|----|
| | | T. | ACKL | ES | | | | | | INTER | CEPTIO | NS | | | FUMBL | ES | T | ACKL | ES |
| DATE | OPP | T | S | Α | TFL | SK | YDS | QH | NO | YDS | LG | TD | PD | FF | FR | YDS | T | S | A_ |
| Sept. 13 | TEN | 3 | 3 | 0 | 1 | 1.0 | 11.0 | 1 | 0 | 0 | 0 | 0 | 0 | 0 | 0 | 0 | 0 | 0 | 0 |
| Sept. 20 | @N0 | 2 | 2 | 0 | 1 | 1.0 | 11.0 | 1 | 0 | 0 | 0 | 0 | 1 | 0 | 0 | 0 | 0 | 0 | 0 |
| Sept. 27 | @H0U | 2 | 1 | 1 | 0 | 0.0 | 0.0 | 1 | 0 | 0 | 0 | 0 | 0 | 0 | 0 | 0 | 0 | 0 | 0 |
| Oct. 4 | CAR | 4 | 4 | 0 | 2 | 1.0 | 9.0 | 1 | 0 | 0 | 0 | 0 | 0 | 0 | 0 | 0 | 0 | 0 | 0 |
| Oct. 11 | JAC | 3 | 1 | 2 | 1 | 1.5 | 5.5 | 2 | 0 | 0 | 0 | 0 | 0 | 0 | 0 | 0 | 0 | 0 | 0 |
| Oct. 25 | @WAS | 2 | 1 | 1 | 0 | 0.0 | 0.0 | 1 | 0 | 0 | 0 | 0 | 0 | 0 | 0 | 0 | 0 | 0 | 0 |
| Nov. 1 | @ATL | 1 | 1 | 0 | 0 | 0.0 | 0.0 | 3 | 0 | 0 | 0 | 0 | 0 | 0 | 0 | 0 | 0 | 0 | 0 |
| Nov. 8 | NYG | 1 | 1 | 0 | 0 | 0.0 | 0.0 | 1 | 0 | 0 | 0 | 0 | 0 | 0 | 0 | 0 | 0 | 0 | 0 |
| Nov. 15 | DAL | 1 | 1 | 0 | 0 | 0.0 | 0.0 | 0 | 0 | 0 | 0 | 0 | 0 | 0 | 0 | 0 | 0 | 0 | 0 |
| Nov. 22 | @PHI | 3 | 2 | 1 | 1 | 1.5 | 10.0 | 2 | 0 | 0 | 0 | 0 | 0 | 0 | 0 | 0 | 0 | 0 | 0 |
| Nov. 29 | @IND | 2 | 2 | 0 | 1 | 1.0 | 4.0 | 1 | 0 | 0 | 0 | 0 | 0 | 0 | 0 | 0 | 0 | 0 | 0 |
| Dec. 6 | ATL | | | | | | | | | Inactive | | | | | | | | | |
| Dec. 13 | NO | 3 | 2 | 1 | 0 | 0.0 | 0.0 | 0 | 0 | 0 | 0 | 0 | 0 | 0 | 0 | 0 | 0 | 0 | 0 |
| Dec. 17 | @STL | 1 | 0 | 1 | | 0.5 | 6.0 | 1 | 0 | 0 | 0 | 0 | 0 | 0 | 0 | 0 | 0 | 0 | 0 |
| Dec. 27 | CHI | 4 | 4 | 0 | 1 | 1.0 | 3.0 | 1 | 0 | 0 | 0 | 0 | 0 | 0 | 0 | 0 | 0 | 0 | 0 |
| Jan. 3 | @CAR | 2 | 1 | 1 | 0 | 0.0 | 0.0 | 1 | 0 | 0 | 0 | 0 | 0 | 0 | 0 | 0 | 0 | 0 | 0_ |
| TOTALS | | 34 | 26 | 8 | 8 | 8.5 | 59.5 | 17 | 0 | 0 | 0 | 0 | 1 | 0 | 0 | 0 | 0 | 0 | 0 |
| | | | | | | | | | | | | | | | | | | | |

| 2014 | | | | | | | | | | | | | | | | | | ST | ` |
|----------|------|----|------|----|-----|-----|------|----|-----|----------|--------|-----|----|----|-------|-----|----|-------|----|
| | | T. | ACKL | ES | | | | | | INTER | CEPTIO | INS | | | FUMBL | ES | T. | ACKLE | S |
| DATE | OPP | T | S | Α | TFL | SK | YDS | QH | NO | YDS | LG | TD | PD | FF | FR | YDS | T | S | Α_ |
| Sept. 7 | CAR | 8 | 8 | 0 | 2 | 1.0 | 9.0 | 1 | 0 | 0 | 0 | 0 | 0 | 0 | 0 | 0 | 0 | 0 | 0 |
| Sept. 14 | STL | 0 | 0 | 0 | 0 | 0.0 | 0.0 | 0 | 0 | 0 | 0 | 0 | 0 | 0 | 0 | 0 | 0 | 0 | 0 |
| Sept. 18 | @ATL | | | | | | | | | Inactive | е | | | | | | | | |
| Sept. 28 | @PIT | 2 | 1 | 1 | 1 | 1.0 | 6.0 | 1 | 0 | 0 | 0 | 0 | 1 | 0 | 0 | 0 | 0 | 0 | 0 |
| Oct. 5 | @N0 | 4 | 3 | 1 | 2 | 0.0 | 0.0 | 4 | 0 | 0 | 0 | 0 | 0 | 0 | 0 | 0 | 0 | 0 | 0 |
| Oct. 12 | BAL | 3 | 2 | 1 | 1 | 0.0 | 0.0 | 0 | 0 | 0 | 0 | 0 | 0 | 0 | 0 | 0 | 0 | 0 | 0 |
| Oct. 26 | MIN | 2 | 1 | 1 | 0 | 1.0 | 6.0 | 2 | 0 | 0 | 0 | 0 | 1 | 0 | 0 | 0 | 0 | 0 | 0 |
| Nov. 2 | @CLE | 2 | 2 | 0 | 2 | 2.0 | 13.0 | 2 | 0 | 0 | 0 | 0 | 0 | 0 | 0 | 0 | 0 | 0 | 0 |
| Nov. 9 | ATL | 1 | 1 | 0 | 1 | 0.0 | 0.0 | 0 | 0 | 0 | 0 | 0 | 0 | 0 | 0 | 0 | 0 | 0 | 0 |
| Nov. 16 | @WAS | 5 | 3 | 2 | 1 | 1.5 | 11.5 | 2 | 0 | 0 | 0 | 0 | 0 | 0 | 0 | 0 | 0 | 0 | 0 |
| Nov. 23 | @CHI | 3 | 3 | 0 | 0 | 1.0 | 7.0 | 1 | 0 | 0 | 0 | 0 | 0 | 1 | 0 | 0 | 0 | 0 | 0 |
| Nov. 30 | CIN | 2 | 2 | 0 | 1 | 1.0 | 8.0 | 1 | 0 | 0 | 0 | 0 | 1 | 0 | 0 | 0 | 0 | 0 | 0 |
| Dec. 7 | @DET | 2 | 2 | 0 | 1 | 0.0 | 0.0 | 0 | 0 | 0 | 0 | 0 | 0 | 0 | 0 | 0 | 0 | 0 | 0 |
| Dec. 14 | @CAR | 1 | 0 | 1 | 0 | 0.0 | 0.0 | 0 | 0 | 0 | 0 | 0 | 0 | 0 | 0 | 0 | 0 | 0 | 0 |
| Dec. 21 | GB | | | | | | | | Inj | ured Re | serve | | | | | | | | |
| Dec. 28 | NO | | | | | | | | Inj | ured Re | serve | | | | | | | | |
| TOTALS | | 35 | 28 | 7 | 12 | 8.5 | 60.5 | 14 | 0 | 0 | 0 | 0 | 3 | 1 | 0 | 0 | 0 | 0 | 0 |
| | | | | | | | | | | | | | | | | | | | |

| 2013 | | | | | | | | | | | | | | | | | | ST | · |
|----------|------|----|------|----|-----|-----|------|----|----|--------|--------|-----|----|-----|-------|-----|----|-------|----------|
| | | T | ACKL | ES | | | | | | INTERO | CEPTIO | INS | | - 1 | FUMBL | ES | T. | ACKLE | S |
| DATE | OPP | T | S | Α | TFL | SK | YDS | QH | NO | YDS | LG | TD | PD | FF | FR | YDS | T | S | <u>A</u> |
| Sept. 9 | @NYJ | 2 | 1 | 1 | 0 | 0.0 | 0.0 | 1 | 0 | 0 | 0 | 0 | 0 | 0 | 0 | 0 | 0 | 0 | 0 |
| Sept. 15 | NO | 2 | 2 | 0 | 1 | 1.0 | 7.0 | 1 | 0 | 0 | 0 | 0 | 0 | 0 | 0 | 0 | 0 | 0 | 0 |
| Sept. 22 | @NE | 3 | 3 | 0 | 0 | 0.0 | 0.0 | 0 | 0 | 0 | 0 | 0 | 0 | 0 | 0 | 0 | 0 | 0 | 0 |
| Sept. 29 | ARI | 1 | 1 | 0 | 1 | 1.0 | 8.0 | 1 | 0 | 0 | 0 | 0 | 1 | 0 | 1 | 12 | 0 | 0 | 0 |
| Oct. 13 | PHI | 3 | 2 | 1 | 0 | 0.0 | 0.0 | 1 | 0 | 0 | 0 | 0 | 0 | 0 | 0 | 0 | 0 | 0 | 0 |
| Oct. 20 | @ATL | 2 | 1 | 1 | 1 | 0.0 | 0.0 | 1 | 0 | 0 | 0 | 0 | 0 | 0 | 0 | 0 | 0 | 0 | 0 |
| Oct. 24 | CAR | 1 | 1 | 0 | 0 | 0.0 | 0.0 | 0 | 0 | 0 | 0 | 0 | 0 | 0 | 0 | 0 | 0 | 0 | 0 |
| Nov. 3 | @SEA | 6 | 2 | 4 | 0 | 0.0 | 0.0 | 2 | 0 | 0 | 0 | 0 | 0 | 0 | 0 | 0 | 0 | 0 | 0 |
| Nov. 11 | MIA | 5 | 3 | 2 | 3 | 1.0 | 10.0 | 3 | 0 | 0 | 0 | 0 | 0 | 0 | 0 | 0 | 0 | 0 | 0 |
| Nov. 17 | ATL | 5 | 4 | 1 | 3 | 3.0 | 20.0 | 4 | 0 | 0 | 0 | 0 | 1 | 0 | 0 | 0 | 0 | 0 | 0 |
| Nov. 24 | @DET | 3 | 3 | 0 | 2 | 0.0 | 0.0 | 0 | 0 | 0 | 0 | 0 | 0 | 0 | 0 | 0 | 0 | 0 | 0 |
| Dec. 1 | @CAR | 0 | 0 | 0 | 0 | 0.0 | 0.0 | 0 | 0 | 0 | 0 | 0 | 0 | 0 | 0 | 0 | 0 | 0 | 0 |
| Dec. 8 | BUF | 6 | 5 | 1 | 1 | 1.0 | 2.0 | 3 | 0 | 0 | 0 | 0 | 1 | 0 | 0 | 0 | 0 | 0 | 0 |
| Dec. 15 | SF | 3 | 2 | 1 | 2 | 1.0 | 9.0 | 1 | 0 | 0 | 0 | 0 | 0 | 0 | 0 | 0 | 0 | 0 | 0 |
| Dec. 22 | @STL | 6 | 4 | 2 | 1 | 1.0 | 10.0 | 1 | 0 | 0 | 0 | 0 | 0 | 0 | 0 | 0 | 0 | 0 | 0 |
| Dec. 29 | @N0 | 2 | 1 | 1 | 0 | 0.0 | 0.0 | 1 | 0 | 0 | 0 | 0 | 1 | 0 | 0 | 0 | 0 | 0 | 0 |
| TOTALS | | 50 | 35 | 15 | 15 | 9.0 | 66.0 | 19 | 0 | 0 | 0 | 0 | 4 | 0 | 1 | 0 | 0 | 0 | 0 |
| | | | | | | | | | | | | | | | | | | | |

| 0010 | | | | | | | | | | | | | | | | | | | ` |
|----------|------|----|-------|----|-----|-----|------|----|----|--------|----|-----|----|----|-------|-----|---|-------|----|
| 2012 | | | | | | | | | | | | | | | | | | ST | |
| | | T | ACKLI | ES | | | | | | INTERO | | INS | | | FUMBL | | T | ACKLE | S |
| DATE | OPP | T | S | Α | TFL | SK | YDS | QH | NO | YDS | LG | TD | PD | FF | FR | YDS | T | S | Α_ |
| Sept. 9 | CAR | 2 | 2 | 0 | 2 | 1.0 | 8.0 | 2 | 0 | 0 | 0 | 0 | 0 | 0 | 0 | 0 | 0 | 0 | 0 |
| Sept. 16 | @NYG | 2 | 2 | 0 | 0 | 0.0 | 0.0 | 1 | 0 | 0 | 0 | 0 | 1 | 0 | 0 | 0 | 0 | 0 | 0 |
| Sept. 23 | @DAL | 4 | 3 | 1 | 2 | 2.0 | 9.0 | 3 | 0 | 0 | 0 | 0 | 0 | 1 | 0 | 0 | 0 | 0 | 0 |
| Sept. 30 | WAS | 3 | 3 | 0 | 1 | 0.0 | 0.0 | 0 | 0 | 0 | 0 | 0 | 0 | 0 | 0 | 0 | 0 | 0 | 0 |
| Oct. 14 | KC | 1 | 1 | 0 | 0 | 0.0 | 0.0 | 0 | 0 | 0 | 0 | 0 | 0 | 0 | 0 | 0 | 0 | 0 | 0 |
| Oct. 21 | NO | 3 | 1 | 2 | 0 | 0.0 | 0.0 | 0 | 0 | 0 | 0 | 0 | 1 | 0 | 0 | 0 | 0 | 0 | 0 |
| Oct. 25 | @MIN | 1 | 1 | 0 | 0 | 0.0 | 0.0 | 0 | 0 | 0 | 0 | 0 | 0 | 0 | 0 | 0 | 0 | 0 | 0 |
| Nov. 4 | @0AK | 1 | 0 | 1 | 0 | 0.0 | 0.0 | 0 | 0 | 0 | 0 | 0 | 0 | 0 | 0 | 0 | 0 | 0 | 0 |
| Nov. 11 | SD | 1 | 0 | 1 | 0 | 0.0 | 0.0 | 1 | 0 | 0 | 0 | 0 | 0 | 0 | 0 | 0 | 0 | 0 | 0 |
| Nov. 18 | @CAR | 2 | 2 | 0 | 1 | 0.0 | 0.0 | 0 | 0 | 0 | 0 | 0 | 0 | 0 | 0 | 0 | 0 | 0 | 0 |
| Nov. 25 | ATL | 0 | 0 | 0 | 0 | 0.0 | 0.0 | 0 | 0 | 0 | 0 | 0 | 0 | 0 | 1 | 0 | 0 | 0 | 0 |
| Dec. 2 | @DEN | 4 | 4 | 0 | 0 | 0.0 | 0.0 | 0 | 0 | 0 | 0 | 0 | 0 | 0 | 0 | 0 | 0 | 0 | 0 |
| Dec. 9 | PHI | 5 | 4 | 1 | 3 | 2.0 | 18.0 | 3 | 0 | 0 | 0 | 0 | 0 | 0 | 0 | 0 | 0 | 0 | 0 |
| Dec. 16 | @N0 | 1 | 0 | 1 | 0 | 0.0 | 0.0 | 3 | 0 | 0 | 0 | 0 | 0 | 0 | 0 | 0 | 0 | 0 | 0 |
| Dec. 23 | STL | 0 | 0 | 0 | 0 | 0.0 | 0.0 | 2 | 0 | 0 | 0 | 0 | 0 | 0 | 0 | 0 | 0 | 0 | 0 |
| Dec. 30 | @ATL | 0 | 0 | 0 | 0 | 0.0 | 0.0 | 0 | 0 | 0 | 0 | 0 | 0 | 0 | 0 | 0 | 0 | 0 | 0 |
| TOTALS | | 30 | 23 | 7 | 9 | 5.0 | 35.0 | 15 | 0 | 0 | 0 | 0 | 2 | 1 | 1 | 0 | 0 | 0 | 0 |
| | | | | | | | | | | | | | | | | | | | |

| 2011 | | | | | | | | | | | | | | | | | | ST | |
|----------|------|-----|------|----|-----|-----|-----|------|---------|-------|--------|-----|----|----|-------|-----|---|-------|---|
| 2011 | | Т | ACKL | ES | | | | | | INTER | CEPTIO | INS | | | FUMBL | ES | T | ACKLE | S |
| DATE | OPP | T | S | A | TFL | SK | YDS | QBH | NO | YDS | LG | TD | PD | FF | FR | YDS | T | S | A |
| Sept. 11 | DET | 2 | 2 | 0 | 0 | 0.0 | 0.0 | 0 | 0 | 0 | 0 | 0 | 0 | 0 | 0 | 0 | 0 | 0 | 0 |
| Sept. 18 | @MIN | 3 | 3 | 0 | 0 | 0.0 | 0.0 | 0 | 0 | 0 | 0 | 0 | 0 | 0 | 0 | 0 | 0 | 0 | 0 |
| Sept. 25 | ATL | 0 | 0 | 0 | 0 | 0.0 | 0.0 | 1 | 0 | 0 | 0 | 0 | 0 | 0 | 0 | 0 | 0 | 0 | 0 |
| Oct. 3 | IND | 6 | 5 | 1 | 3 | 1.0 | 6.0 | 2 | 0 | 0 | 0 | 0 | 0 | 0 | 0 | 0 | 0 | 0 | 0 |
| Oct. 9 | @SF | 0 | 0 | 0 | 0 | 0.0 | 0.0 | 0 | 0 | 0 | 0 | 0 | 0 | 0 | 0 | 0 | 0 | 0 | 0 |
| Oct. 16 | NO | | | | | | | | Inactiv | е | | | | | | | | | |
| Oct. 23 | CHI | | | | | | | | Inactiv | е | | | | | | | | | |
| Nov. 6 | @N0 | 0 | 0 | 0 | 0 | 0.0 | 0.0 | 0 | 0 | 0 | 0 | 0 | 0 | 0 | 0 | 0 | 0 | 0 | 0 |
| Nov. 13 | HOU | | | | | | | Inju | red Res | serve | | | | | | | | | |
| Nov. 20 | @GB | | | | | | | Inju | red Res | serve | | | | | | | | | |
| Nov. 27 | @TEN | | | | | | | Inju | red Res | serve | | | | | | | | | |
| Dec. 4 | CAR | | | | | | | | red Res | | | | | | | | | | |
| Dec. 11 | @JAC | | | | | | | Inju | red Res | serve | | | | | | | | | |
| Dec. 17 | DAL | | | | | | | Inju | red Res | serve | | | | | | | | | |
| Dec. 24 | @CAR | | | | | | | | red Res | | | | | | | | | | |
| Jan. 1 | @ATL | | | | | | | | red Res | serve | | | | | | | | | |
| TOTALS | | -11 | 10 | 1 | 3 | 1.0 | 6.0 | 3 | 0 | 0 | 0 | 0 | 0 | 0 | 0 | 0 | 0 | 0 | 0 |
| | | | | | | | | | | | | | | | | | | | |

| 2010 | | | | | | | | | | | | | | | | | | ST | |
|----------|------|----|------|----|-----|-----|------|-----|-----|---------|--------|----|----|----|-------|-----|---|-------|----|
| | | T | ACKL | ES | | | | | | INTER | CEPTIO | NS | | | FUMBL | .ES | T | ACKLE | S |
| DATE | OPP | T | S | Α | TFL | SK | YDS | QBH | NO | YDS | LG | TD | PD | FF | FR | YDS | T | S | Α_ |
| Sept. 12 | CLE | 3 | 3 | 0 | 0 | 0.0 | 0.0 | 0 | 0 | 0 | 0 | 0 | 0 | 1 | 0 | 0 | 0 | 0 | 0 |
| Sept. 19 | @CAR | 2 | 1 | 1 | 1 | 0.0 | 0.0 | 0 | 0 | 0 | 0 | 0 | 0 | 0 | 0 | 0 | 0 | 0 | 0 |
| Sept. 26 | PIT | 0 | 0 | 0 | 0 | 0.0 | 0.0 | 0 | 0 | 0 | 0 | 0 | 0 | 0 | 0 | 0 | 0 | 0 | 0 |
| Oct. 10 | @CIN | 0 | 0 | 0 | 0 | 0.0 | 0.0 | 2 | 0 | 0 | 0 | 0 | 1 | 0 | 0 | 0 | 0 | 0 | 0 |
| Oct. 17 | NO | 3 | 3 | 0 | 1 | 0.0 | 0.0 | 0 | 0 | 0 | 0 | 0 | 0 | 0 | 0 | 0 | 0 | 0 | 0 |
| Oct. 24 | STL | 2 | 1 | 1 | 0 | 0.0 | 0.0 | 0 | 0 | 0 | 0 | 0 | 1 | 0 | 0 | 0 | 0 | 0 | 0 |
| Oct. 31 | @ARI | 4 | 3 | 1 | 1 | 0.0 | 0.0 | 1 | 0 | 0 | 0 | 0 | 0 | 0 | 0 | 0 | 0 | 0 | 0 |
| Nov. 7 | @ATL | 2 | 1 | 1 | 1 | 0.0 | 0.0 | 1 | 0 | 0 | 0 | 0 | 0 | 0 | 0 | 0 | 0 | 0 | 0 |
| Nov. 14 | CAR | 5 | 5 | 0 | 1 | 0.0 | 0.0 | 0 | 0 | 0 | 0 | 0 | 2 | 1 | 0 | 0 | 0 | 0 | 0 |
| Nov. 21 | @SF | 3 | 1 | 2 | 0 | 1.0 | 5.0 | 3 | 0 | 0 | 0 | 0 | 1 | 0 | 0 | 0 | 0 | 0 | 0 |
| Nov. 28 | @BAL | 3 | 3 | 0 | 2 | 2.0 | 17.0 | 2 | 0 | 0 | 0 | 0 | 0 | 0 | 0 | 0 | 0 | 0 | 0 |
| Dec. 5 | ATL | 0 | 0 | 0 | 0 | 0.0 | 0.0 | 3 | 0 | 0 | 0 | 0 | 0 | 0 | 0 | 0 | 0 | 0 | 0 |
| Dec. 12 | @WAS | 1 | 1 | 0 | 0 | 0.0 | 0.0 | 0 | 0 | 0 | 0 | 0 | 0 | 0 | 0 | 0 | 0 | 0 | 0 |
| Dec. 19 | DET | | | | | | | | Inj | red Res | serve | | | | | | | | |
| Dec. 26 | SEA | | | | | | | | Inj | red Res | serve | | | | | | | | |
| Jan. 2 | @N0 | | | | | | | | Inj | red Res | serve | | | | | | | | |
| TOTALS | | 28 | 22 | 16 | 7 | 3.0 | 22.0 | 12 | 0 | 0 | 0 | 0 | 5 | 2 | 0 | 0 | 0 | 0 | 0 |
| | | | | | | | | | | | | | | | | | | | |

KFVIN MINTFR

LINEBACKER HT: 6-0 WT: 246 DOB: 12/3/90 NFL: 6TH YFAR ACO: FA. 2018 COLLEGE: LSU

ACQUIRED BY BUCS:

X Signed by Tampa Bay as a free agent on October 23. 2018.

ORIGINALLY ENTERED NFL:

X Originally entered the NFL as a second-round pick (45th overall) of the Arizona Cardinals in the 2013 NFI Draft

CARFFR HIGHLIGHTS:

- x Played for Arizona (2012-13) and the Cincinnati Bengals (2017) before joining Tampa Bay.
- X Has played in 75 career regular season games, with 44 starts, registering 190 tackles (23 for loss), six sacks, four passes defensed and one forced fumble.
- x Has also played in three postseason games, with two starts, recording eight tackles.
- x Posted a career-high 11 tackles against New Orleans (12/18/16).
- x Notched a career-high 1.5 sacks at San Francisco (10/6/16).
- x Tallied first career sack at Buffalo (9/25/16).
- x Registered first career forced fumble at Seattle (11/15/15).
- x Made first career start at N.Y. Giants (9/14/14), recording five tackles.
- x Made NFL debut at St. Louis (9/8/13).

2018 HIGHLIGHTS:

- x Made Buccaneers and season debut at Cincinnati (10/28) and recorded one special teams tackle.
- x Registered a special teams tackle at N.Y. Giants (11/18).
- x Played in a reserve role in win vs. San Francisco (11/25) and recorded one special teams tackle.
- x Played four plays on defense, recording three tackles, including a sack, in win vs. Carolina (12/2).
- x Recorded three tackles in 10 defensive snaps vs. New Orleans (12/9) before leaving the game with a calf injury.
- x Placed on Injured Reserve on December 11.

COLLEGE/PERSONAL:

- x Played in 38 games at LSU (2009-12), starting the final 27, totaling 206 tackles (18.5 for loss), six passes defensed, five sacks, two forced fumbles, one interception and one fumble recovery.
- x Declared for the NFL Draft following his redshirt iunior season.
- x A Butkus Award finalist as a junior (2012), earning first-team All-America honors from Sports Illustrated and second-team accolades from The NFL Draft Report and the Associated Press. Also named firstteam All-SEC after leading LSU with 130 tackles. then the fourth-most in a season in team history.
- x Attended Peachtree Ridge High School (Suwanee, Georgia).

MINTER'S CAREER STATISTICS

| | | | | | TACKLES | ; | | | INT | ERCEP | TIONS | | | F | UMBL | ES | T | ST ACKLI | ES |
|---------|------------|----|----|-----|---------|------|-----|------|-----|-------|-------|----|----|----|------|-----|---|-------------|----|
| YEAR | TEAM | GP | GS | TOT | SOLO | ASST | SK | YDS | NO | YDS | LG | TD | PD | FF | FR | YDS | T | S | A |
| 2013 | Arizona | 13 | 0 | 0 | 0 | 0 | 0 | 0 | 0 | 0 | 0 | 0 | 0 | 0 | 0 | 0 | 4 | 4 | 0 |
| 2014 | Arizona | 16 | 5 | 46 | 41 | 5 | 1 | 1 | 0 | 0 | 0 | 0 | 0 | 0 | 0 | 0 | 0 | 0 | 0 |
| 2015 | Arizona | 16 | 18 | 106 | 78 | 28 | 0.5 | 3.5 | 0 | 0 | 0 | 0 | 2 | 1 | 0 | 0 | 0 | 0 | 0 |
| 2016 | Arizona | 16 | 16 | 81 | 59 | 22 | 3.5 | 28 | 0 | 0 | 0 | 0 | 2 | 0 | 0 | 0 | 0 | 0 | 0 |
| 2017 | Cincinnati | 9 | 7 | 32 | 16 | 16 | 0 | 0 | 0 | 0 | 0 | 0 | 0 | 0 | 0 | 0 | 0 | 0 | 0 |
| 2018 | Tampa Bay | 5 | 0 | 6 | 6 | 0 | 1.0 | 8.0 | 0 | 0 | 0 | 0 | 0 | 0 | 0 | 0 | 4 | 2 | 2 |
| NFL Tot | als | 75 | 46 | 271 | 200 | 71 | 6.0 | 40.5 | 0 | 0 | 0 | 0 | 4 | 1 | 0 | 0 | 8 | 6 | 2 |

94

CARL NASSIB

HT: 6-7 WT: 275 DOB: 4/12/1993 NFL: 3RD YEAR ACQ: W (CLE)-2018 COLLEGE: PENN STATE

ACQUIRED BY BUCS:

X Claimed by Tampa Bay off of waivers from the Cleveland Browns on September 3, 2018.

ORIGINALLY ENTERED NFL:

x Originally entered the NFL as a third-round pick (65th overall) of the Cleveland Browns in the 2016 NFL Draft

CAREER HIGHLIGHTS:

- x Played for Cleveland (2016-17), before joining the Buccaneers.
- X Has played in 45 career regular season games, registering 81 tackles (22 for loss), 12 sacks, 11 passes defensed and two forced fumbles.
- x Registered a career-high three passes defensed against N.Y. Jets (10/30/16).
- x Started in NFL debut, at Philadelphia (9/11/16), recording three tackles, a sack and a pass defensed.

2018 HIGHLIGHTS:

- x Played in 15 games, with nine starts, recording 29 tackles, including 12 for loss, 6.5 sacks, 14 quarterback hits, two passes defensed, and two forced fumbles.
- X Since joining the starting lineup in Week 7 to his final game in Week 16, tied for eighth in the NFL with 10 tackles for loss, tied for 14th in the NFL with 6.5 sacks, tied for 18th with 13 quarterback hits, and tied for eighth with two forced fumbles, while adding 25 tackles.
- x Made Buccaneers debut in season-opening win at New Orleans (9/9).
- x Played in a reserve role and recorded one quarterback hit in win vs. Philadelphia (9/16).
- x Registered one tackle for loss in reserve role vs. Pittsburgh (9/24).
- x Logged one tackle and one pass defensed at Atlanta (10/14).
- x Recorded a career-high two sacks and one pass defensed in win vs. Cleveland (10/21). Second sack came on Cleveland's final drive at the Buccaneers 45-yard line, forcing a punt.
- x Started at Cincinnati (10/28) and recorded three tackles, including one for loss.

- X Notched a sack, three tackles and two quarterback hits at Carolina (11/4).
- x Started vs. Washington (11/11) and recorded a sack for the second consecutive game.
- x Collected six tackles, a half-sack, and two quarterback hits at New York Giants (11/18).
- x Started in win vs. San Francisco (11/25), tallying two tackles, including one for loss, one sack, one forced fumble and two quarterback hits.
- Posted two quarterback hits for the fifth consecutive game, in win vs. Carolina (12/2).
- x Recorded a strip-sack of Drew Brees, vs. New Orleans (12/9), which was recovered by teammate Jason Pierre-Paul.
- x Tallied three tackles, including one for loss, and a quarterback hit at Baltimore (12/16). Also forced an intentional grounding that resulted in a 17-yard loss.
- x Registered two tackles for loss at Dallas (12/23).
- x Inactive Week 17 vs. Atlanta (12/30) with a shoulder injury.

- Played in 36 games at Penn State (2011-15), with 13 starts, totaling 65 tackles, 17.5 sacks and eight forced fumbles.
- x Led the NCAA in sacks as a senior (2015), recording 15.5, which set a Penn State single-season record. He also led the nation in forced fumbles, with six.
- x Earned All-American honors as a senior and won the Lombardi Award, Ted Hendricks Award, Lott IMPACT Trophy and Big Ten's Nagurski-Woodson Defensive Player of the Year.
- x As a junior (2014), appeared in 13 games, with seven tackles, one sack and one forced fumble.
- x Played in 10 games as a sophomore (2013), totaling 12 tackles, one sack and one forced fumble.
- x A two-time academic All-Big Ten selection, graduated with a degree in biology.
- x Attended Malvern Preparatory School (Malvern, Pennsylvania), twice earning all-city honors on both offense and defense from the Pittsburgh Tribune-Review.
- x Also played basketball.
- x Born Carl Paul Nassib on April 13, 1993 in Westchester, Pennsylvania.

NASSIB'S CAREER STATISTICS

| | | | | | TACKLES | ; | | | IN | TERCEP | TIONS | | | F | UMBL | ES | T. | ST Ackli | ES |
|---------|-----------|----|----|-----|---------|------|------|------|----|--------|-------|----|----|----|------|-----|----|-------------|----|
| YEAR | TEAM | GP | GS | TOT | SOLO | ASST | SK | YDS | NO | YDS | LG | TD | PD | FF | FR | YDS | T | S | A |
| 2016 | Cleveland | 14 | 3 | 20 | 15 | 5 | 2.5 | 14.0 | 0 | 0 | 0 | 0 | 4 | 0 | 0 | 0 | 0 | 0 | 0 |
| 2017 | Cleveland | 16 | 12 | 32 | 19 | 13 | 3.0 | 14.0 | 0 | 0 | 0 | 0 | 5 | 0 | 0 | 0 | 0 | 0 | 0 |
| 2018 | Tampa Bay | 15 | 9 | 29 | 22 | 7 | 6.5 | 46.0 | 0 | 0 | 0 | 0 | 2 | 3 | 0 | 0 | 0 | 0 | 0 |
| NFL Tot | als | 45 | 24 | 81 | 56 | 25 | 12.0 | 74.0 | 0 | 0 | 0 | 0 | 11 | 3 | 0 | 0 | 0 | 0 | _0 |

NASSIB'S GAME-BY-GAME STATISTICS

| 2018 | | | | | | | | | | | | | | | | | | ST | |
|----------|------|----------|------|----|-----|-----|------|----|----------|--------|----|----|----|----|-------|-----|----|-------|----------|
| | | - 1 | ACKL | :5 | | | | | | INTERO | | | | | FUMBL | | | ACKLE | .5 |
| DATE | OPP | <u> </u> | S | A | TFL | SK | YDS | QH | NO | YDS | LG | TD | PD | FF | FR | YDS | T_ | S | <u> </u> |
| Sept. 9 | @N0 | 0 | 0 | 0 | 0 | 0.0 | 0.0 | 0 | 0 | 0 | 0 | 0 | 0 | 0 | 0 | 0 | 0 | 0 | 0 |
| Sept. 16 | PHI | 0 | 0 | 0 | 0 | 0.0 | 0.0 | 1 | 0 | 0 | 0 | 0 | 0 | 0 | 0 | 0 | 0 | 0 | 0 |
| Sept. 24 | PIT | 1 | 1 | 0 | 1 | 0.0 | 0.0 | 0 | 0 | 0 | 0 | 0 | 0 | 0 | 0 | 0 | 0 | 0 | 0 |
| Sept. 30 | @CHI | 2 | 1 | 1 | 1 | 0.0 | 0.0 | 0 | 0 | 0 | 0 | 0 | 0 | 0 | 0 | 0 | 0 | 0 | 0 |
| Oct. 14 | @ATL | 1 | 0 | 1 | 0 | 0.0 | 0.0 | 0 | 0 | 0 | 0 | 0 | 1 | 0 | 0 | 0 | 0 | 0 | 0 |
| Oct. 21 | CLE | 2 | 2 | 0 | 2 | 2.0 | 16.0 | 2 | 0 | 0 | 0 | 0 | 1 | 0 | 0 | 0 | 0 | 0 | 0 |
| Oct. 28 | @CIN | 3 | 2 | 1 | 1 | 0.0 | 0.0 | 0 | 0 | 0 | 0 | 0 | 0 | 0 | 0 | 0 | 0 | 0 | 0 |
| Nov. 4 | @CAR | 3 | 2 | 1 | 1 | 1.0 | 10.0 | 2 | 0 | 0 | 0 | 0 | 0 | 0 | 0 | 0 | 0 | 0 | 0 |
| Nov. 11 | WAS | 1 | 1 | 0 | 1 | 1.0 | 8.0 | 2 | 0 | 0 | 0 | 0 | 0 | 0 | 0 | 0 | 0 | 0 | 0 |
| Nov. 18 | @NYG | 6 | 4 | 2 | 0 | 0.5 | 4.0 | 2 | 0 | 0 | 0 | 0 | 0 | 0 | 0 | 0 | 0 | 0 | 0 |
| Nov. 25 | SF | 2 | 2 | 0 | 1 | 1.0 | 5.0 | 2 | 0 | 0 | 0 | 0 | 0 | 1 | 0 | 0 | 0 | 0 | 0 |
| Dec. 2 | CAR | 0 | 0 | 0 | 0 | 0.0 | 0.0 | 2 | 0 | 0 | 0 | 0 | 0 | 0 | 0 | 0 | 0 | 0 | 0 |
| Dec. 9 | NO | 3 | 3 | 0 | 1 | 1.0 | 3.0 | 0 | 0 | 0 | 0 | 0 | 0 | 1 | 0 | 0 | 0 | 0 | 0 |
| Dec. 16 | @BAL | 3 | 2 | 1 | 1 | 0.0 | 0.0 | 1 | 0 | 0 | 0 | 0 | 0 | 0 | 0 | 0 | 0 | 0 | 0 |
| Dec. 23 | @DAL | 2 | 2 | 0 | 2 | 0.0 | 0.0 | 0 | 0 | 0 | 0 | 0 | 0 | 1 | 0 | 0 | 0 | 0 | 0 |
| Dec. 30 | ATL | | | | | | | | Inactive | 9 | | | | | | | | | |
| TOTALS | | 29 | 22 | 7 | 12 | 6.5 | 46.0 | 14 | 0 | 0 | 0 | 0 | 2 | 3 | 0 | 0 | 0 | 0 | 0 |

RAKEEM NUNEZ-ROCHES

56

DEFENSIVE TACKLE
HT: 6-2 WT: 307
DOB: 7/3/93
NFL: 4TH YEAR
ACQ: FA, 2018
COLLEGE: SOUTHERN MISS

ACQUIRED BY BUCS:

X Signed by Tampa Bay as a free agent on October 2, 2018.

ORIGINALLY ENTERED NFL:

x Originally entered the NFL as a sixth-round pick (217th overall) of the Kansas City Chiefs in the 2015 NFL Draft

CAREER HIGHLIGHTS:

- × Played for Kansas City (2015-17) and spent time in the 2018 offseason with the Indianapolis Colts.
- x Has played in 37 career regular season games, with 16 starts, registering 53 tackles (five for loss) and 1.5 sacks.
- x Registered first career sack against Oakland (12/8/16).
- x Made first career start at Carolina (11/13/16), recording four tackles (two for loss) and a sack.
- x Made NFL debut at Minnesota (10/18/15).

2018 HIGHLIGHTS:

- x Played in three games and recorded two tackles.
- x Inactive at Atlanta (10/14).
- x In Buccaneers debut, vs. Cleveland (10/21), played 22 snaps in a reserve role.
- x Recorded one tackle in reserve role at Cincinnati (10/28).
- x Inactive at Carolina (11/4) and vs. Washington (11/11).

- x Registered one tackle at New York Giants (11/18).
- x Inactive Weeks 12-17.

COLLEGE/PERSONAL:

- x Started 24-of-31 games at Southern Miss (2011-14), recording 105 tackles (22.0 for loss), 4.0 sacks, a forced fumble and a blocked field goal.
- x Declared for the NFL draft following his redshirt junior season.
- x Named first-team All-Conference USA following his redshirt junior year (2014), starting all 11 games, with 58 tackles and 3.0 sacks.
- x Took a medical redshirt in 2013.
- x Honorable mention All-Conference USA as a sophomore (2012), starting 11-of-12 games, with 37 tackles and one sack.
- Earned Conference USA All-freshman team honors in 2011.
- x Majored in biological sciences.
- x Attended Central High School (Phenix City, Alabama).
- x Son of Stephanie Worthy and Bobby Smith
- x His wife serves in the Air Force, while his father and three cousins served in the Army and an additional cousin serves in the Navy.
- x A native of Dangriga, Belize.

NUNEZ-ROCHES' CAREER STATISTICS

| | | | | | TACKLES | ; | | | INT | ERCEP | TIONS | | F | UMBLE | S | |
|---------|-------------|----|----|-----|---------|------|-----|-----|-----|-------|-------|----|----|-------|----|-----|
| YEAR | TEAM | GP | GS | TOT | SOLO | ASST | SK | YDS | NO | YDS | LG | TD | PD | FF | FR | YDS |
| 2015 | Kansas City | 7 | 0 | 4 | 4 | 0 | 0.0 | 0.0 | 0 | 0 | 0 | 0 | 0 | 0 | 0 | 0 |
| 2016 | Kansas City | 11 | 5 | 23 | 14 | 9 | 1.0 | 0.0 | 0 | 0 | 0 | 0 | 0 | 0 | 0 | 0 |
| 2017 | Kansas City | 16 | 11 | 24 | 13 | 11 | 0.5 | 0.0 | 0 | 0 | 0 | 0 | 0 | 0 | 0 | 0 |
| 2018 | Tampa Bay | 3 | 0 | 2 | 2 | 0 | 0.0 | 0.0 | 0 | 0 | 0 | 0 | 0 | 0 | 0 | 0 |
| NFL Tot | als | 37 | 16 | 53 | 33 | 20 | 1.5 | 0.0 | 0 | 0 | 0 | 0 | 0 | 0 | 0 | 0 |







X Joined Tampa Bay on March 22, 2018 in a trade with the New York Giants.

ORIGINALLY ENTERED NFL:

x Originally entered the NFL as a first-round pick (15th overall) of the New York Giants in the 2010 NFL Draft

AWARDS & ACCOLADES:

- x 2011 First-Team All-Pro Selection
- x 2x Pro Bowl Selection (2011, 2012)
- x NFC Defensive Player of the Month (December 2011)
- x 4x NFC Defensive Player of the Week (Week 12, 2016; Week 11, 2013; Week 16, 2011; Week 14, 2011)

CAREER HIGHLIGHTS:

- X Played with the New York Giants (2010-17) before joining Tampa Bay.
- x Has started in 101-of-127 career regular season games, totaling 481 tackles, 103 tackles for loss, 71.0 sacks, 49 passes defensed, 14 forced fumbles, eight fumble recoveries - including a 43-yard fumble returned for a touchdown - and two interceptions, both returned for touchdowns.
- X Started all four games in the 2011 postseason with New York, recording 18 tackles, four passes defensed and a half-sack in helping the Giants win Super Bowl XLVI.
- x Since 2012, when he scored his first touchdown, Pierre-Paul has three return touchdowns (two interceptions, one fumble recovery), which is tied for the most among all defensive linemen (also Everson Griffen and Julius Peppers).
- x Pierre-Paul's 49 passes defensed are the third-most by a defensive lineman since 2010. His 15 since 2016 are fourth among defensive linemen.
- x Since 2010, when he entered the league, Pierre-Paul's 481 tackles are tied for the second-most by a defensive lineman, while his 71.0 sacks are tied for fifth and his 103 tackles for loss are fifth among defensive linemen.

- x Totaled 16.5 sacks in 2011, the fourth-most in a single season in Giants history. That same season, Pierre-Paul led all defensive linemen in tackles (86) and tackles for loss (23).
- x Registered a career-best 3.0 sacks in a win at Cleveland (11/27/16), which he matched in a win at Denver (10/15/17).
- \mathbf{x} In that same game against Cleveland (11/27/16), recovered a fumble and returned it 43 vards for a touchdown
- x Recorded first career interception in a win at Dallas, returning it 28 yards for a touchdown. Had his second career interception (also returned for a touchdown. 24 yards) in a win against Green Bay (11/17/13).
- x Tallied a career-high 16 tackles against Washington (12/18/11), the most recorded by a defensive lineman dating back to at least 1994, per Stats, Inc.
- x Forced a career-best two fumbles in a win at Jacksonville (11/28/10).
- x Made first career start at Washington (9/11/11), notching two sacks and a forced fumble, along with six tackles.
- x Made NFL debut against Carolina (9/12/10).

2018 HIGHLIGHTS:

- x Only Buccaneers defensive player to start all 16 games, recording 58 tackles, including a teamleading 16 for loss, 12.5 sacks, 20 quarterback hits, two passes defensed, one forced fumble and one fumble recovery.
- x Ranked 12th in the NFL in sacks (12.5), tied for 22nd in quarterback hits (22), and tied for ninth in tackles for loss (16).
- x His 58 tackles ranked fourth among all NFL defensive ends.
- x Made Buccaneers debut in season-opening win at New Orleans (9/9/).
- x Recorded first sack as a Buccaneer among his four quarterback hits, to go along with five tackles, in win vs. Philadelphia (9/16).

- x Logged two sacks, four quarterback hits, five tackles and one forced fumble vs. Pittsburgh (9/24).
- x Led team with seven tackles, including two for loss, and a sack at Chicago (9/30).
- x Recorded two tackles and one sack at Atlanta (10/14). Became first Buccaneers player since Simeon Rice in 2004 to record a sack in four consecutive games in the same season.
- x Notched a sack in win vs. Cleveland (10/21), becoming first Buccaneers since Simeon Rice in 2002 to record a sack in five consecutive games.
- x Posted two sacks at Cincinnati (10/28), tying a Buccaneers record with at least one sack in six consecutive games.
- x Registered one tackle at Carolina (11/4).
- x Recorded one tackle vs. Washington (11/11).
- x In his return to New York, against the Giants (11/18), recorded seven tackles and 1.5 sacks.
- x Collected three tackles, one sack and two quarterback hits in win vs. San Francisco (11/25).
- X Logged three tackles, including a sack, and two quarterback hits in win vs. Carolina (12/2).
- x Tallied a season-high eight tackles, including one for loss, two passes defensed and one fumble recovery vs. New Orleans (12/9).
- x Recorded two tackles, including one for loss, at Baltimore (12/16).
- Registered four tackles, including one for loss, at Dallas (12/23).

Notched four tackles and one sack vs. Atlanta (12/30).

- x Spent time at three schools College of the Canyons (Santa Clarita, California) in 2007, Fort Scott Community College (Fort Scott, Kansas) in 2008 and South Florida in 2009.
- x In his college career, he played in 35 games, recording 161 tackles, 56 tackles for loss, 31.0 sacks, nine passes defensed, seven forced fumbles, three fumble recoveries and two interceptions.
- x In his lone season at USF (2009), earned first-team All-America honors from Pro Football Weekly and was a consensus first-team All-Big East selection.
- x Earned All-American and All-Jayhawk Football Conference honors at Fort Scott (2008).
- X Named All-American and first-team All-Western State Conference at College of the Canyons (2007).
- X Majored in interdisciplinary social services.
- x Attended Deerfield Beach High School (Deerfield Beach, Florida).
- x Lettered in basketball four times before playing football as a senior and earning Class 6A All-District IX consideration.
- x Has a son, Josiah.
- × Born Jason Andrew Pierre-Paul on January 1, 1989 in Deerfield Beach, Florida.

PIERRE-PAUL'S CAREER STATISTICS

| | | | | | TACKLES | ; | | | INT | ERCEP | TIONS | | F | UMBLE | S | |
|---------------|-------------|-----|-----|-----|---------|------|------|-------|-----|-------|-------|----|----|-------|-------|-----|
| YEAR | TEAM | GP | GS | TOT | SOLO | ASST | SK | YDS | NO | YDS | LG | TD | PD | FF | FR | YDS |
| 2010 | N.Y. Giants | 16 | 0 | 21 | 17 | 4 | 4.5 | 36.0 | 0 | 0 | 0 | 0 | 6 | 2 | 2 | 54 |
| 2011 | N.Y. Giants | 16 | 12 | 86 | 66 | 20 | 16.5 | 112.0 | 0 | 28 | 28t | 1 | 7 | 2 | 0 | 0 |
| 2012 | N.Y. Giants | 16 | 15 | 66 | 43 | 23 | 6.5 | 67 | 1 | 24 | 24t | 1 | 5 | 1 | 1 | 10 |
| 2013 | N.Y. Giants | 11 | 6 | 27 | 20 | 7 | 2.0 | 15.0 | 1 | 0 | 0 | 0 | 4 | 0 | 0 | 0 |
| 2014 | N.Y. Giants | 16 | 16 | 76 | 54 | 22 | 12.5 | 88.5 | 0 | 0 | 0 | 0 | 6 | 3 | 1 | 0 |
| 2015 | N.Y. Giants | 8 | 8 | 26 | 21 | 5 | 1.0 | 9.0 | 0 | 0 | 0 | 0 | 6 | 0 | 2 | 0 |
| 2016 | N.Y. Giants | 12 | 12 | 53 | 35 | 18 | 7.0 | 40.5 | 0 | 0 | 0 | 0 | 8 | 3 | 1 | 43 |
| 2017 | N.Y. Giants | 16 | 16 | 68 | 48 | 20 | 8.5 | 48.5 | 0 | 0 | 0 | 0 | 5 | 2 | 0 | 0 |
| 2018 | Tampa Bay | 16 | 16 | 58 | 48 | 10 | 12.5 | 84.0 | 0 | 0 | 0 | 0 | 2 | 1.5 | 1 | 0 |
| NFL Tot | als | 127 | 101 | 481 | 352 | 129 | 71.0 | 500.5 | 2 | 52 | 0 | 2 | 49 | 14.5 | 8 | 107 |
| PLAYOF | FS | | | | | | | | | | | | | | | |
| | | | | | TACKLES | ; | | | INT | ERCEP | TIONS | | | F | UMBLE | S |
| YEAR | TEAM | GP | GS | TOT | SOLO | ASST | SK | YDS | NO | YDS | LG | TD | PD | FF | FR | YDS |
| 2011 | N.Y. Giants | 4 | 4 | 18 | 15 | 3 | 0.5 | 3.5 | 0 | 0 | 0 | 0 | 4 | 0 | 0 | 0 |
| Postsea | ason | 4 | 4 | 18 | 15 | 3 | 0.5 | 3.5 | 0 | 0 | 0 | 0 | 4 | 0 | 0 | |

SINGLE-GAME HIGHS

Tackles: 16 vs. Washington, 12/18/2011 (w/N.Y. Giants) Sacks: 3.0, twice, last at Denver, 10/15/17 (w/N.Y. Giants) Interceptions: 1, twice, last vs. Green Bay, 11/17/13 (w/N.Y. Giants) Passes Defensed: 2, nine times, last vs. New Orleans, 12/9/18 Forced Fumbles: 2, vs. Jacksonville, 11/28/10 (w/N.Y. Giants) Fumble Recoveries: 1, seven times, last at Cleveland, 11/27/16 (w/N.Y. Giants) Touchdowns: 1, three times, last at Cleveland, 11/27/16 (FR-TD, w/N.Y. Giants)

PIERRE-PAUL'S GAME-BY-GAME STATISTICS

| 2018 | | | | | | | | | | | | | | | | | | ST | |
|----------|------|----|------|----|-----|------|------|----|----|--------|-------|----|----|-----|-------|-----|----|-------|----------|
| | | T | ACKL | ES | | | | | | INTERO | EPTIO | NS | | F | FUMBL | .ES | T. | ACKLI | ES |
| DATE | OPP | T | S | Α | TFL | SK | YDS | QH | NO | YDS | LG | TD | PD | FF | FR | YDS | T | S | <u>A</u> |
| Sept. 9 | @N0 | 0 | 0 | 0 | 0 | 0.0 | 0.0 | 0 | 0 | 0 | 0 | 0 | 0 | 0 | 0 | 0 | 0 | 0 | 0 |
| Sept. 16 | PHI | 5 | 5 | 0 | 1 | 1.0 | 4.0 | 4 | 0 | 0 | 0 | 0 | 0 | 0 | 0 | 0 | 0 | 0 | 0 |
| Sept. 24 | PIT | 5 | 5 | 0 | 2 | 2.0 | 8.0 | 4 | 0 | 0 | 0 | 0 | 0 | 1 | 0 | 0 | 0 | 0 | 0 |
| Sept. 30 | @CHI | 7 | 6 | 1 | 2 | 1.0 | 10.0 | 1 | 0 | 0 | 0 | 0 | 0 | 0 | 0 | 0 | 0 | 0 | 0 |
| Oct. 14 | @ATL | 2 | 2 | 0 | 1 | 1.0 | 8.0 | 1 | 0 | 0 | 0 | 0 | 0 | 0.5 | 0 | 0 | 0 | 0 | 0 |
| Oct. 21 | CLE | 3 | 3 | 0 | 1 | 1.0 | 7.0 | 1 | 0 | 0 | 0 | 0 | 0 | 0 | 0 | 0 | 0 | 0 | 0 |
| Oct. 28 | @CIN | 3 | 2 | 1 | 2 | 2.0 | 16.0 | 2 | 0 | 0 | 0 | 0 | 0 | 0 | 0 | 0 | 0 | 0 | 0 |
| Nov. 4 | @CAR | 1 | 0 | 1 | 0 | 0.0 | 0.0 | 0 | 0 | 0 | 0 | 0 | 0 | 0 | 0 | 0 | 0 | 0 | 0 |
| Nov. 11 | WAS | 1 | 0 | 1 | 0 | 0.0 | 0.0 | 0 | 0 | 0 | 0 | 0 | 0 | 0 | 0 | 0 | 0 | 0 | 0 |
| Nov. 18 | @NYG | 7 | 4 | 3 | 1 | 1.5 | 13.0 | 2 | 0 | 0 | 0 | 0 | 0 | 0 | 0 | 0 | 0 | 0 | 0 |
| Nov. 25 | SF | 3 | 3 | 0 | 1 | 1.0 | 11.0 | 2 | 0 | 0 | 0 | 0 | 0 | 0 | 0 | 0 | 0 | 0 | 0 |
| Dec. 2 | CAR | 3 | 3 | 0 | 1 | 1.0 | 4.0 | 2 | 0 | 0 | 0 | 0 | 0 | 0 | 0 | 0 | 0 | 0 | 0 |
| Dec. 9 | NO | 8 | 7 | 1 | 1 | 0.0 | 0.0 | 0 | 0 | 0 | 0 | 0 | 2 | 0 | 1 | 0 | 0 | 0 | 0 |
| Dec. 16 | @BAL | 2 | 2 | 0 | 1 | 0.0 | 0.0 | 0 | 0 | 0 | 0 | 0 | 0 | 0 | 0 | 0 | 0 | 0 | 0 |
| Dec. 23 | @DAL | 4 | 2 | 2 | 1 | 0.0 | 0.0 | 0 | 0 | 0 | 0 | 0 | 0 | 0 | 0 | 0 | 0 | 0 | 0 |
| Dec. 30 | ATL | 4 | 4 | 0 | 1 | 1.0 | 3.0 | 1 | 0 | 0 | 0 | 0 | 0 | 0 | 0 | 0 | 0 | 0 | 0 |
| TOTALS | | 58 | 48 | 10 | 16 | 12.5 | 84.0 | 20 | 0 | 0 | 0 | 0 | 2 | 1.5 | 1 | 0 | 0 | 0 | 0 |
| | | | | | | | | | | | | | | | | | | | |

| 2017 (W/N | I.Y. GIANTS |) | | | | | | | | | | | | | | | | ST | |
|-----------|-------------|----|------|----|-----|-----|------|----|----|--------|--------|----|----|----|-------|-----|----|-------|----|
| | | T. | ACKL | ES | | | | | | INTERO | CEPTIO | NS | | | FUMBL | ES | T. | ACKLE | S |
| DATE | OPP | T | S | Α | TFL | SK | YDS | QH | NO | YDS | LG | TD | PD | FF | FR | YDS | T | S | Α_ |
| Sept. 10 | @DAL | 5 | 3 | 2 | 1 | 0.0 | 0.0 | 1 | 0 | 0 | 0 | 0 | 0 | 0 | 0 | 0 | 0 | 0 | 0 |
| Sept. 18 | DET | 3 | 3 | 0 | 0 | 1.0 | 3.0 | 1 | 0 | 0 | 0 | 0 | 0 | 1 | 0 | 0 | 0 | 0 | 0 |
| Sept. 24 | @PHI | 5 | 1 | 4 | 0 | 0.0 | 0.0 | 0 | 0 | 0 | 0 | 0 | 0 | 0 | 0 | 0 | 0 | 0 | 0 |
| Oct. 1 | @TB | 4 | 3 | 1 | 0 | 0.5 | 4.5 | 1 | 0 | 0 | 0 | 0 | 0 | 0 | 0 | 0 | 0 | 0 | 0 |
| Oct. 8 | LAC | 4 | 4 | 0 | 0 | 0.0 | 0.0 | 1 | 0 | 0 | 0 | 0 | 0 | 0 | 0 | 0 | 0 | 0 | 0 |
| Oct. 15 | @DEN | 8 | 7 | 1 | 3 | 3.0 | 17.0 | 2 | 0 | 0 | 0 | 0 | 0 | 1 | 0 | 0 | 0 | 0 | 0 |
| Oct. 22 | SEA | 4 | 3 | 1 | 0 | 0.0 | 0.0 | 1 | 0 | 0 | 0 | 0 | 0 | 0 | 0 | 0 | 0 | 0 | 0 |
| Nov. 5 | LAR | 3 | 3 | 0 | 0 | 0.0 | 0.0 | 0 | 0 | 0 | 0 | 0 | 0 | 0 | 0 | 0 | 0 | 0 | 0 |
| Nov. 12 | @SF | 5 | 4 | 1 | 2 | 0.0 | 0.0 | 0 | 0 | 0 | 0 | 0 | 0 | 0 | 0 | 0 | 0 | 0 | 0 |
| Nov. 19 | KC | 5 | 3 | 2 | 0 | 0.0 | 0.0 | 0 | 0 | 0 | 0 | 0 | 2 | 0 | 0 | 0 | 0 | 0 | 0 |
| Nov. 23 | @WAS | 5 | 3 | 2 | 2 | 2.0 | 14.0 | 2 | 0 | 0 | 0 | 0 | 1 | 0 | 0 | 0 | 0 | 0 | 0 |
| Dec. 3 | @0AK | 3 | 1 | 2 | 1 | 0.0 | 0.0 | 0 | 0 | 0 | 0 | 0 | 0 | 0 | 0 | 0 | 0 | 0 | 0 |
| Dec. 10 | DAL | 5 | 2 | 3 | 0 | 0.0 | 0.0 | 1 | 0 | 0 | 0 | 0 | 0 | 0 | 0 | 0 | 0 | 0 | 0 |
| Dec. 17 | PHI | 3 | 2 | 1 | 0 | 0.0 | 0.0 | 0 | 0 | 0 | 0 | 0 | 0 | 0 | 0 | 0 | 0 | 0 | 0 |
| Dec. 24 | @ARI | 4 | 4 | 0 | 1 | 1.0 | 4.0 | 2 | 0 | 0 | 0 | 0 | 1 | 0 | 0 | 0 | 0 | 0 | 0 |
| Dec. 31 | WAS | 2 | 2 | 0 | 1 | 1.0 | 6.0 | 1 | 0 | 0 | 0 | 0 | 1 | 0 | 0 | 0 | 0 | 0 | 0 |
| TOTALS | | 68 | 48 | 20 | 11 | 8.5 | 48.5 | 13 | 0 | 0 | 0 | 0 | 5 | 2 | 0 | 0 | 0 | 0 | 0 |

| | N.Y. GIANTS | | ACKL | ES | | | | | | INTERO | CEPTIO | NS | | | FUMBL | ES | T | ACKLE | S |
|----------|-------------|----|------|----|-----|-----|------|----|----------|--------|--------|----|----|----|-------|-----|---|-------|---|
| DATE | OPP | T | S | Α | TFL | SK | YDS | QH | NO | YDS | LG | TD | PD | FF | FR | YDS | T | S | A |
| Sept. 11 | @DAL | 6 | 4 | 2 | 0 | 0.0 | 0.0 | 2 | 0 | 0 | 0 | 0 | 0 | 0 | 0 | 0 | 0 | 0 | 0 |
| Sept. 18 | NO | 1 | 1 | 0 | 0 | 0.0 | 0.0 | 1 | 0 | 0 | 0 | 0 | 1 | 0 | 0 | 0 | 0 | 0 | 0 |
| Sept. 25 | WAS | 8 | 6 | 2 | 2 | 1.0 | 6.0 | 1 | 0 | 0 | 0 | 0 | 1 | 1 | 0 | 0 | 0 | 0 | 0 |
| Oct. 3 | @MIN | 2 | 1 | 1 | 0 | 0.0 | 0.0 | 1 | 0 | 0 | 0 | 0 | 0 | 0 | 0 | 0 | 0 | 0 | 0 |
| Oct. 9 | @GB | 7 | 6 | 1 | 0 | 0.0 | 0.0 | 0 | 0 | 0 | 0 | 0 | 0 | 0 | 0 | 0 | 0 | 0 | 0 |
| Oct. 16 | BAL | 3 | 2 | 1 | 0 | 0.0 | 0.0 | 1 | 0 | 0 | 0 | 0 | 2 | 0 | 0 | 0 | 0 | 0 | 0 |
| Oct. 23 | @LA | 1 | 0 | 1 | 0 | 0.5 | 1.5 | 1 | 0 | 0 | 0 | 0 | 0 | 0 | 0 | 0 | 0 | 0 | 0 |
| Nov. 6 | PHI | 5 | 3 | 2 | 1 | 0.0 | 0.0 | 2 | 0 | 0 | 0 | 0 | 1 | 0 | 0 | 0 | 0 | 0 | 0 |
| Nov. 14 | CIN | 5 | 2 | 3 | 0 | 0.0 | 0.0 | 2 | 0 | 0 | 0 | 0 | 2 | 0 | 0 | 0 | 0 | 0 | 0 |
| Nov. 20 | CHI | 5 | 4 | 1 | 1 | 2.5 | 19.0 | 3 | 0 | 0 | 0 | 0 | 1 | 1 | 0 | 0 | 0 | 0 | 0 |
| Nov. 27 | @CLE | 7 | 5 | 2 | 3 | 3.0 | 14.0 | 2 | 0 | 0 | 0 | 0 | 0 | 1 | 1 | 43 | 0 | 0 | 0 |
| Dec. 4 | @PIT | 3 | 1 | 2 | 0 | 0.0 | 0.0 | 0 | 0 | 0 | 0 | 0 | 0 | 0 | 0 | 0 | 0 | 0 | 0 |
| Dec. 11 | DAL | | | | | | | | Inactive | | | | | | | | | | |
| Dec. 18 | DET | | | | | | | | Inactive | | | | | | | | | | |
| Dec. 22 | @PHI | | | | | | | | Inactive | | | | | | | | | | |
| Jan. 1 | @WAS | | | | | | | | Inactive | | | | | | | | | | |
| TOTALS | | 53 | 35 | 18 | 7 | 7.0 | 40.5 | 16 | 0 | 0 | 0 | 0 | 8 | 3 | 1 | 43 | 0 | 0 | 0 |

| 2010 (11/ | N.Y. GIANTS | | ACKLI | ES | | | | | | INTERO | EPTIO | NS | | | FUMBL | ES | T | ST Ackle | ES |
|-----------|-------------|----|-------|----|-----|-----|-----|----|----|--------|-------|----|----|----|-------|-----|---|-------------|----|
| DATE | OPP | T | S | Α | TFL | SK | YDS | QH | NO | YDS | LG | TD | PD | FF | FR | YDS | T | S | Α |
| Sept. 13 | @DAL | | | | | | | | | | | | | | | | | | |
| Sept. 20 | ATL | | | | | | | | | | | | | | | | | | |
| Sept. 24 | WAS | | | | | | | | | | | | | | | | | | |
| Oct. 4 | @BUF | | | | | | | | | | | | | | | | | | |
| Oct. 11 | SF | | | | | | | | | | | | | | | | | | |
| Oct. 19 | @PHI | | | | | | | | | | | | | | | | | | |
| Oct. 25 | DAL | | | | | | | | | | | | | | | | | | |
| Nov. 1 | @N0 | | | | | | | | | | | | | | | | | | |
| Nov. 8 | @TB | 2 | 2 | 0 | 0 | 0.0 | 0.0 | 2 | 0 | 0 | 0 | 0 | 0 | 0 | 0 | 0 | 0 | 0 | 0 |
| Nov. 15 | NE | 0 | 0 | 0 | 0 | 0.0 | 0.0 | 1 | 0 | 0 | 0 | 0 | 1 | 0 | 0 | 0 | 0 | 0 | 0 |
| Nov. 29 | @WAS | 4 | 2 | 2 | 1 | 0.0 | 0.0 | Ô | 0 | 0 | 0 | 0 | Ō | 0 | 0 | 0 | 0 | 0 | 0 |
| Dec. 6 | NYJ | 6 | 5 | 1 | 2 | 0.0 | 0.0 | 1 | 0 | 0 | 0 | 0 | 1 | 0 | 1 | 0 | 0 | 0 | 0 |
| Dec. 14 | @MIA | 3 | 1 | 2 | 0 | 0.0 | 0.0 | i | 0 | 0 | 0 | 0 | Ō | 0 | i | 0 | 0 | 0 | 0 |
| Dec. 20 | CAR | 3 | 3 | 0 | 1 | 1.0 | 9.0 | i | 0 | 0 | 0 | 0 | 1 | 0 | 0 | 0 | 0 | 0 | 0 |
| Dec. 27 | @MIN | 2 | 2 | 0 | 0 | 0.0 | 0.0 | 1 | 0 | 0 | 0 | 0 | 1 | 0 | 0 | 0 | 0 | 0 | 0 |
| Jan. 3 | PHI | 6 | 6 | 0 | 0 | 0.0 | 0.0 | 0 | 0 | 0 | 0 | 0 | 2 | 0 | 0 | 0 | 0 | 0 | 0 |
| TOTALS | | 26 | 21 | 5 | 4 | 1.0 | 9.0 | 7 | Ŏ | Ŏ | Ů | ŏ | 6 | Ö | ŏ | 0 | Ŏ | ŏ | Ŏ |

| 2014 (W/I | N.Y. GIANTS |) | | | | | | | | | | | | | | | | ST | |
|-----------|-------------|----|------|----|-----|------|------|----|----|--------|--------|-----|----|----|-------|-----|----|-------|----------|
| | | T | ACKL | ES | | | | | | INTERO | CEPTIO | INS | | | FUMBL | ES | T. | ACKLE | ES |
| DATE | OPP | T | S | Α | TFL | SK | YDS | QH | NO | YDS | LG | TD | PD | FF | FR | YDS | T | S | <u>A</u> |
| Sept. 8 | @DET | 4 | 2 | 2 | 0 | 0.0 | 0.0 | 0 | 0 | 0 | 0 | 0 | 0 | 0 | 0 | 0 | 0 | 0 | 0 |
| Sept. 14 | ARI | 4 | 2 | 2 | 2 | 1.5 | 8.5 | 2 | 0 | 0 | 0 | 0 | 2 | 0 | 0 | 0 | 0 | 0 | 0 |
| Sept. 21 | HOU | 7 | 6 | 1 | 1 | 0.0 | 0.0 | 0 | 0 | 0 | 0 | 0 | 1 | 0 | 0 | 0 | 0 | 0 | 0 |
| Sept. 25 | @WAS | 7 | 1 | 6 | 0 | 0.0 | 0.0 | 0 | 0 | 0 | 0 | 0 | 0 | 0 | 0 | 0 | 0 | 0 | 0 |
| Oct. 5 | ATL | 5 | 2 | 3 | 0 | 0.0 | 0.0 | 2 | 0 | 0 | 0 | 0 | 1 | 0 | 0 | 0 | 0 | 0 | 0 |
| Oct. 12 | @PHI | 4 | 4 | 0 | 0 | 0.0 | 0.0 | 0 | 0 | 0 | 0 | 0 | 0 | 0 | 0 | 0 | 0 | 0 | 0 |
| Oct. 19 | @DAL | 6 | 6 | 0 | 3 | 2.0 | 12.0 | 3 | 0 | 0 | 0 | 0 | 0 | 0 | 0 | 0 | 0 | 0 | 0 |
| Nov. 3 | IND | 2 | 1 | 1 | 0 | 0.0 | 0.0 | 1 | 0 | 0 | 0 | 0 | 1 | 0 | 0 | 0 | 0 | 0 | 0 |
| Nov. 9 | @SEA | 7 | 6 | 1 | 1 | 0.0 | 0.0 | 1 | 0 | 0 | 0 | 0 | 1 | 1 | 0 | 0 | 0 | 0 | 0 |
| Nov. 16 | SF | 1 | 1 | 0 | 0 | 0.0 | 0.0 | 0 | 0 | 0 | 0 | 0 | 0 | 0 | 0 | 0 | 0 | 0 | 0 |
| Nov. 23 | DAL | 2 | 2 | 0 | 0 | 0.0 | 0.0 | 1 | 0 | 0 | 0 | 0 | 0 | 0 | 1 | 0 | 0 | 0 | 0 |
| Nov. 30 | @JAX | 4 | 3 | 1 | 1 | 1.5 | 9.5 | 2 | 0 | 0 | 0 | 0 | 0 | 0 | 0 | 0 | 0 | 0 | 0 |
| Dec. 7 | @TEN | 7 | 4 | 3 | 2 | 2.0 | 15.0 | 1 | 0 | 0 | 0 | 0 | 0 | 1 | 0 | 0 | 0 | 0 | 0 |
| Dec. 14 | WAS | 7 | 6 | 1 | 2 | 2.5 | 17.5 | 5 | 0 | 0 | 0 | 0 | 0 | 1 | 0 | 0 | 0 | 0 | 0 |
| Dec. 21 | @STL | 4 | 4 | 0 | 1 | 1.0 | 5.0 | 1 | 0 | 0 | 0 | 0 | 0 | 0 | 0 | 0 | 0 | 0 | 0 |
| Dec. 28 | PHI | 5 | 4 | 1 | 3 | 2.0 | 21.0 | 2 | 0 | 0 | 0 | 0 | 0 | 0 | 0 | 0 | 0 | 0 | 0 |
| TOTALS | | 76 | 54 | 22 | 16 | 12.5 | 88.5 | 21 | 0 | 0 | 0 | 0 | 6 | 3 | 1 | 0 | 0 | 0 | 0 |

| | N.Y. GIANTS | | ACKL | ES | | | | | | INTER | CEPTIO | NS | | | FUMBL | ES | T. | ACKLE | S |
|----------|-------------|----|------|----|-----|-----|------|----|----------|-------|--------|----|----|----|-------|-----|----|-------|----------|
| DATE | OPP | T | S | Α | TFL | SK | YDS | QH | NO | YDS | LG | TD | PD | FF | FR | YDS | T | S | <u> </u> |
| Sept. 8 | @DAL | 1 | 1 | 0 | 1 | 1.0 | 11.0 | 1 | 0 | 0 | 0 | 0 | 0 | 0 | 0 | 0 | 0 | 0 | 0 |
| Sept. 15 | DEN | 5 | 4 | 1 | 0 | 0.0 | 0.0 | 0 | 0 | 0 | 0 | 0 | 0 | 0 | 0 | 0 | 0 | 0 | 0 |
| Sept. 22 | @CAR | 5 | 5 | 0 | 1 | 0.0 | 0.0 | 0 | 0 | 0 | 0 | 0 | 0 | 0 | 0 | 0 | 0 | 0 | 0 |
| Sept. 29 | @KC | 1 | 1 | 0 | 0 | 0.0 | 0.0 | 0 | 0 | 0 | 0 | 0 | 0 | 0 | 0 | 0 | 0 | 0 | 0 |
| Oct. 6 | PHI | 1 | 1 | 0 | 1 | 0.0 | 0.0 | 2 | 0 | 0 | 0 | 0 | 1 | 0 | 0 | 0 | 0 | 0 | 0 |
| Oct. 10 | @CHI | 2 | 1 | 1 | 1 | 0.0 | 0.0 | 0 | 0 | 0 | 0 | 0 | 0 | 0 | 0 | 0 | 0 | 0 | 0 |
| Oct. 21 | MIN | 2 | 1 | 1 | 0 | 0.0 | 0.0 | 2 | 0 | 0 | 0 | 0 | 1 | 0 | 0 | 0 | 0 | 0 | 0 |
| Oct. 27 | @PHI | 2 | 2 | 0 | 1 | 0.0 | 0.0 | 0 | 0 | 0 | 0 | 0 | 1 | 0 | 0 | 0 | 0 | 0 | 0 |
| Nov. 10 | OAK | 4 | 2 | 2 | 1 | 0.0 | 4.0 | 1 | 0 | 0 | 0 | 0 | 0 | 0 | 0 | 0 | 0 | 0 | 0 |
| Nov. 17 | GB | 3 | 1 | 2 | 0 | 0.0 | 0.0 | 0 | 1 | 24 | 24t | 1 | 1 | 0 | 0 | 0 | 0 | 0 | 0 |
| Nov. 24 | DAL | 1 | 1 | 0 | 0 | 0.0 | 0.0 | 0 | 0 | 0 | 0 | 0 | 0 | 0 | 0 | 0 | 0 | 0 | 0 |
| Dec. 1 | @WAS | | | | | | | | Inactive | | | | | | | | | | |
| Dec. 8 | @SD | | | | | | | | Inactive | | | | | | | | | | |
| Dec. 15 | SEA | | | | | | | | Inactive | | | | | | | | | | |
| Dec. 22 | @DET | | | | | | | | Inactive | | | | | | | | | | |
| Dec. 29 | WAS | | | | | | | | Inactive | | | | | | | | | | |
| TOTALS | | 27 | 20 | 7 | 6 | 1.0 | 15.0 | 6 | 1 | 24 | 24T | 1 | 4 | 0 | 0 | 0 | 0 | 0 | 0 |

| 2012 (W/ | N.Y. GIANTS | | | | | | | | | | | | | | | | | ST | |
|----------|-------------|----|------|----|-----|-----|------|----|----|-------|--------|----|----|-----|-------|-----|---|-------|----------|
| | | T. | ACKL | ES | | | | | | INTER | CEPTIO | NS | | - 1 | FUMBL | ES | T | ACKLE | S |
| DATE | OPP | T | S | A | TFL | SK | YDS | QH | NO | YDS | LG | TD | PD | FF | FR | YDS | T | S | <u>A</u> |
| Sept. 5 | DAL | 4 | 3 | 1 | 1 | 0.0 | 0.0 | 0 | 0 | 0 | 0 | 0 | 0 | 0 | 0 | 0 | 0 | 0 | 0 |
| Sept. 16 | TB | 8 | 4 | 4 | 2 | 1.0 | 8.0 | 1 | 0 | 0 | 0 | 0 | 0 | 0 | 0 | 0 | 0 | 0 | 0 |
| Sept. 20 | @CAR | 3 | 1 | 2 | 0 | 0.5 | 3.0 | 2 | 0 | 0 | 0 | 0 | 2 | 0 | 0 | 0 | 0 | 0 | 0 |
| Sept. 30 | @PHI | 2 | 2 | 0 | 1 | 0.0 | 0.0 | 0 | 0 | 0 | 0 | 0 | 0 | 0 | 0 | 0 | 0 | 0 | 0 |
| Oct. 7 | CLE | 2 | 1 | 1 | 0 | 0.0 | 0.0 | 0 | 0 | 0 | 0 | 0 | 1 | 0 | 0 | 0 | 0 | 0 | 0 |
| Oct. 14 | @SF | 3 | 2 | 1 | 2 | 2.0 | 20.0 | 3 | 0 | 0 | 0 | 0 | 1 | 0 | 0 | 0 | 0 | 0 | 0 |
| Oct. 21 | WAS | 4 | 3 | 1 | 1 | 1.0 | 12.0 | 1 | 0 | 0 | 0 | 0 | 0 | 1 | 0 | 0 | 0 | 0 | 0 |
| Oct. 28 | @DAL | 4 | 3 | 1 | 1 | 1.0 | 9.0 | 1 | 1 | 28 | 28t | 1 | 1 | 0 | 0 | 0 | 0 | 0 | 0 |
| Nov. 4 | PIT | 8 | 6 | 2 | 2 | 1.0 | 12.0 | 1 | 0 | 0 | 0 | 0 | 0 | 0 | 0 | 0 | 0 | 0 | 0 |
| Nov. 11 | @CIN | 5 | 3 | 2 | 1 | 0.0 | 0.0 | 0 | 0 | 0 | 0 | 0 | 0 | 0 | 0 | 0 | 0 | 0 | 0 |
| Nov. 25 | GB | 3 | 1 | 2 | 0 | 0.0 | 0.0 | 0 | 0 | 0 | 0 | 0 | 0 | 0 | 1 | 10 | 0 | 0 | 0 |
| Dec. 3 | @WAS | 3 | 1 | 2 | 0 | 0.0 | 0.0 | 0 | 0 | 0 | 0 | 0 | 0 | 0 | 0 | 0 | 0 | 0 | 0 |
| Dec. 9 | NO | 6 | 5 | 1 | 0 | 0.0 | 0.0 | 0 | 0 | 0 | 0 | 0 | 0 | 0 | 0 | 0 | 0 | 0 | 0 |
| Dec. 16 | @ATL | 2 | 2 | 0 | 0 | 0.0 | 0.0 | 0 | 0 | 0 | 0 | 0 | 0 | 0 | 0 | 0 | 0 | 0 | 0 |
| Dec. 23 | @BAL | 4 | 2 | 2 | 1 | 0.0 | 0.0 | 1 | 0 | 0 | 0 | 0 | 0 | 0 | 0 | 0 | 0 | 0 | 0 |
| Dec. 30 | PHI | 5 | 4 | 1 | 1 | 0.0 | 0.0 | 0 | 0 | 0 | 0 | 0 | 0 | 0 | 0 | 0 | 0 | 0 | 0 |
| TOTALS | | 66 | 43 | 23 | 13 | 6.5 | 64.0 | 10 | 1 | 28 | 28T | 1 | 5 | 1 | 1 | 10 | 0 | 0 | 0 |

| 2011 (W/N | .Y. GIANTS |) | | | | | | | | | | | | | | | | ST | |
|-----------|------------|----|------|----|-----|------|-------|----|----|--------|--------|-----|----|-----|-------|-----|---|------|----------|
| | | | ACKL | ES | | | | | | INTERO | CEPTIO | INS | | - 1 | FUMBL | .ES | T | ACKL | ES |
| DATE | OPP | T | S | Α | TFL | SK | YDS | QH | NO | YDS | LG | TD | PD | FF | FR | YDS | T | S | <u>A</u> |
| Sept. 11 | @WAS | 6 | 5 | 1 | 3 | 2.0 | 26.0 | 1 | 0 | 0 | 0 | 0 | 0 | 1 | 0 | 0 | 0 | 0 | 0 |
| Sept. 19 | STL | 2 | 2 | 0 | 2 | 0.5 | 4.0 | 2 | 0 | 0 | 0 | 0 | 1 | 0 | 0 | 0 | 0 | 0 | 0 |
| Sept. 25 | @PHI | 9 | 7 | 2 | 2 | 2.0 | 12.0 | 2 | 0 | 0 | 0 | 0 | 1 | 0 | 0 | 0 | 0 | 0 | 0 |
| Oct. 2 | @ARI | 4 | 2 | 2 | 0 | 0.0 | 0.0 | 1 | 0 | 0 | 0 | 0 | 1 | 0 | 0 | 0 | 0 | 0 | 0 |
| Oct. 9 | SEA | 5 | 5 | 0 | 2 | 2.0 | 8.0 | 3 | 0 | 0 | 0 | 0 | 1 | 0 | 0 | 0 | 0 | 0 | 0 |
| Oct. 16 | BUF | 3 | 3 | 0 | 1 | 1.0 | 9.0 | 2 | 0 | 0 | 0 | 0 | 1 | 0 | 0 | 0 | 0 | 0 | 0 |
| Oct. 30 | MIA | 5 | 3 | 2 | 1 | 1.0 | 0.0 | 2 | 0 | 0 | 0 | 0 | 0 | 0 | 0 | 0 | 0 | 0 | 0 |
| Nov. 6 | @NE | 3 | 1 | 2 | 1 | 1.0 | 4.0 | 1 | 0 | 0 | 0 | 0 | 0 | 0 | 0 | 0 | 0 | 0 | 0 |
| Nov. 13 | @SF | 2 | 2 | 0 | 0 | 0.0 | 0.0 | 0 | 0 | 0 | 0 | 0 | 0 | 0 | 0 | 0 | 0 | 0 | 0 |
| Nov. 20 | PHI | 4 | 3 | 1 | 1 | 1.0 | 3.0 | 1 | 0 | 0 | 0 | 0 | 0 | 0 | 0 | 0 | 0 | 0 | 0 |
| Nov. 28 | @N0 | 6 | 5 | 1 | 1 | 0.0 | 0.0 | 1 | 0 | 0 | 0 | 0 | 0 | 0 | 0 | 0 | 0 | 0 | 0 |
| Dec. 4 | GB | 3 | 3 | 0 | 2 | 0.0 | 0.0 | 2 | 0 | 0 | 0 | 0 | 2 | 0 | 0 | 0 | 0 | 0 | 0 |
| Dec. 11 | @DAL | 8 | 6 | 2 | 2 | 2.0 | 12.0 | 2 | 0 | 0 | 0 | 0 | 0 | 1 | 0 | 0 | 0 | 0 | 0 |
| Dec. 18 | WAS | 16 | 11 | 5 | 2 | 1.0 | 8.0 | 3 | 0 | 0 | 0 | 0 | 0 | 0 | 0 | 0 | 0 | 0 | 0 |
| Dec. 24 | @NYJ | 5 | 4 | 1 | 2 | 2.0 | 14.0 | 3 | 0 | 0 | 0 | 0 | 0 | 0 | 0 | 0 | 0 | 0 | 0 |
| Jan. 1 | DAL | 5 | 4 | 1 | 1 | 1.0 | 12.0 | 2 | 0 | 0 | 0 | 0 | 0 | 0 | 0 | 0 | 0 | 0 | 0 |
| TOTALS | | 86 | 66 | 20 | 23 | 16.5 | 112.0 | 28 | 0 | 0 | 0 | 0 | 7 | 2 | 0 | 0 | 0 | 0 | 0 |
| PLAYOFFS | | | | | | | | | | | | | | | | | | | |
| Jan. 8 | ATL | 8 | 6 | 2 | 2 | 0.0 | 0.0 | 0 | 0 | 0 | 0 | 0 | 0 | 0 | 0 | 0 | 0 | 0 | 0 |
| Jan. 15 | @GB | 2 | 2 | 0 | 0 | 0.0 | 0.0 | 0 | 0 | 0 | 0 | 0 | 1 | 0 | 0 | 0 | 0 | 0 | 0 |
| Jan. 22 | @SF | 6 | 5 | 1 | 1 | 0.5 | 3.5 | 1 | 0 | 0 | 0 | 0 | 1 | 0 | 0 | 0 | 0 | 0 | 0 |
| Feb. 5 | @NE | 2 | 2 | 0 | 1 | 0.0 | 0.0 | 1 | 0 | 0 | 0 | 0 | 2 | 0 | 0 | 0 | 0 | 0 | 0_ |
| TOTALS | | 18 | 15 | 3 | 4 | 0.5 | 3.5 | 2 | 0 | 0 | 0 | 0 | 4 | 0 | 0 | 0 | 0 | 0 | 0 |

| 2010 (w) | N.Y. GIANTS | 3 | | | | | | | | | | | | | | | | ST | ` |
|-----------|---------------|----|------|----|-----|-----|------|-----|----|--------|--------|-----|----|----|-------|-----|---|-------|----|
| 2010 (11) | ii.i. diniiio | | ACKL | ES | | | | | | INTERO | CEPTIO | INS | | | FUMBL | ES | T | ACKLE | S |
| DATE | OPP | T | S | A | TFL | SK | YDS | QBH | NO | YDS | LG | TD | PD | FF | FR | YDS | Ţ | S | Α |
| Sept. 12 | CAR | 1 | 0 | 1 | 0 | 0.0 | 0.0 | 0 | 0 | 0 | 0 | 0 | 0 | 0 | 0 | 0 | 1 | 1 | 0 |
| Sept. 19 | @IND | 0 | 0 | 0 | 0 | 0.0 | 0.0 | 0 | 0 | 0 | 0 | 0 | 0 | 0 | 0 | 0 | 0 | 0 | 0 |
| Sept. 26 | TEN | 1 | 1 | 0 | 1 | 0.0 | 0.0 | 0 | 0 | 0 | 0 | 0 | 0 | 0 | 0 | 0 | 0 | 0 | 0 |
| Oct. 3 | CHI | 0 | 0 | 0 | 0 | 0.0 | 0.0 | 0 | 0 | 0 | 0 | 0 | 0 | 0 | 0 | 0 | 0 | 0 | 0 |
| Oct. 10 | @H0U | 0 | 0 | 0 | 0 | 0.0 | 0.0 | 1 | 0 | 0 | 0 | 0 | 1 | 0 | 0 | 0 | 2 | 2 | 0 |
| Oct. 17 | DET | 2 | 2 | 0 | 1 | 0.0 | 0.0 | 0 | 0 | 0 | 0 | 0 | 0 | 0 | 0 | 0 | 2 | 2 | 0 |
| Oct. 25 | @DAL | 0 | 0 | 0 | 0 | 0.0 | 0.0 | 1 | 0 | 0 | 0 | 0 | 0 | 0 | 0 | 0 | 0 | 0 | 0 |
| Nov. 7 | @SEA | 0 | 0 | 0 | 0 | 0.0 | 0.0 | 0 | 0 | 0 | 0 | 0 | 0 | 0 | 0 | 0 | 0 | 0 | 0 |
| Nov. 14 | DAL | 1 | 1 | 0 | 0 | 0.0 | 0.0 | 0 | 0 | 0 | 0 | 0 | 1 | 0 | 0 | 0 | 0 | 0 | 0 |
| Nov. 21 | @PHI | 0 | 0 | 0 | 0 | 0.0 | 0.0 | 0 | 0 | 0 | 0 | 0 | 0 | 0 | 0 | 0 | 1 | 1 | 0 |
| Nov. 28 | JAC | 6 | 5 | 1 | 0 | 2.0 | 18.0 | 1 | 0 | 0 | 0 | 0 | 0 | 2 | 0 | 0 | 2 | 1 | 1 |
| Dec. 5 | WAS | 3 | 3 | 0 | 2 | 2.0 | 15.0 | 2 | 0 | 0 | 0 | 0 | 1 | 0 | 1 | 0 | 0 | 0 | 0 |
| Dec. 13 | @MIN | 2 | 1 | 1 | 1 | 0.0 | 0.0 | 0 | 0 | 0 | 0 | 0 | 1 | 0 | 0 | 0 | 0 | 0 | 0 |
| Dec. 19 | PHI | 2 | 2 | 0 | 1 | 0.5 | 3.0 | 2 | 0 | 0 | 0 | 0 | 2 | 0 | 0 | 0 | 0 | 0 | 0 |
| Dec. 26 | @GB | 3 | 2 | 1 | 1 | 0.0 | 0.0 | 0 | 0 | 0 | 0 | 0 | 0 | 0 | 0 | 0 | 0 | 0 | 0 |
| Jan. 2 | @WAS | 0 | 0 | 0 | 0 | 0.0 | 0.0 | 1 | 0 | 0 | 0 | 0 | 0 | 0 | 1 | 0 | 1 | 1 | 0_ |
| TOTALS | | 21 | 17 | 4 | 7 | 4.5 | 36.0 | 8 | 0 | 0 | 0 | 0 | 6 | 2 | 2 | 0 | 9 | 8 | 1 |
| | | | | | | | | | | | | | | | | | | | |

| 2010 (w/ | N.Y. GIANTS | | | | | | | | | | | | | | | | | ST | |
|----------|-------------|----|------|----|-----|-----|------|-----|----|--------|----|----|----|----|-------|-----|----|-------|----|
| | | | ACKL | ES | | | | | | INTERO | | | | | FUMBL | | | ACKLE | ES |
| DATE | OPP | T_ | S | A | TFL | SK | YDS | QBH | NO | YDS | LG | TD | PD | FF | FR | YDS | T_ | S | A_ |
| Sept. 12 | CAR | 1 | 0 | 1 | 0 | 0.0 | 0.0 | 0 | 0 | 0 | 0 | 0 | 0 | 0 | 0 | 0 | 1 | 1 | 0 |
| Sept. 19 | @IND | 0 | 0 | 0 | 0 | 0.0 | 0.0 | 0 | 0 | 0 | 0 | 0 | 0 | 0 | 0 | 0 | 0 | 0 | 0 |
| Sept. 26 | TEN | 1 | 1 | 0 | 1 | 0.0 | 0.0 | 0 | 0 | 0 | 0 | 0 | 0 | 0 | 0 | 0 | 0 | 0 | 0 |
| Oct. 3 | CHI | 0 | 0 | 0 | 0 | 0.0 | 0.0 | 0 | 0 | 0 | 0 | 0 | 0 | 0 | 0 | 0 | 0 | 0 | 0 |
| Oct. 10 | @H0U | 0 | 0 | 0 | 0 | 0.0 | 0.0 | 1 | 0 | 0 | 0 | 0 | 1 | 0 | 0 | 0 | 2 | 2 | 0 |
| Oct. 17 | DET | 2 | 2 | 0 | 1 | 0.0 | 0.0 | 0 | 0 | 0 | 0 | 0 | 0 | 0 | 0 | 0 | 2 | 2 | 0 |
| Oct. 25 | @DAL | 0 | 0 | 0 | 0 | 0.0 | 0.0 | 1 | 0 | 0 | 0 | 0 | 0 | 0 | 0 | 0 | 0 | 0 | 0 |
| Nov. 7 | @SEA | 0 | 0 | 0 | 0 | 0.0 | 0.0 | 0 | 0 | 0 | 0 | 0 | 0 | 0 | 0 | 0 | 0 | 0 | 0 |
| Nov. 14 | DAL | 1 | 1 | 0 | 0 | 0.0 | 0.0 | 0 | 0 | 0 | 0 | 0 | 1 | 0 | 0 | 0 | 0 | 0 | 0 |
| Nov. 21 | @PHI | 0 | 0 | 0 | 0 | 0.0 | 0.0 | 0 | 0 | 0 | 0 | 0 | 0 | 0 | 0 | 0 | 1 | 1 | 0 |
| Nov. 28 | JAC | 6 | 5 | 1 | 0 | 2.0 | 18.0 | 1 | 0 | 0 | 0 | 0 | 0 | 2 | 0 | 0 | 2 | 1 | 1 |
| Dec. 5 | WAS | 3 | 3 | 0 | 2 | 2.0 | 15.0 | 2 | 0 | 0 | 0 | 0 | 1 | 0 | 1 | 0 | 0 | 0 | 0 |
| Dec. 13 | @MIN | 2 | 1 | 1 | 1 | 0.0 | 0.0 | 0 | 0 | 0 | 0 | 0 | 1 | 0 | 0 | 0 | 0 | 0 | 0 |
| Dec. 19 | PHI | 2 | 2 | 0 | 1 | 0.5 | 3.0 | 2 | 0 | 0 | 0 | 0 | 2 | 0 | 0 | 0 | 0 | 0 | 0 |
| Dec. 26 | @GB | 3 | 2 | 1 | 1 | 0.0 | 0.0 | 0 | 0 | 0 | 0 | 0 | 0 | 0 | 0 | 0 | 0 | 0 | 0 |
| Jan. 2 | @WAS | 0 | 0 | 0 | 0 | 0.0 | 0.0 | 1 | 0 | 0 | 0 | 0 | 0 | 0 | 1 | 0 | 1 | 1 | 0 |
| TOTALS | | 21 | 17 | 4 | 7 | 4.5 | 36.0 | 8 | 0 | 0 | 0 | 0 | 6 | 2 | 2 | 0 | 9 | 8 | 1 |



TRANSACTIONS:

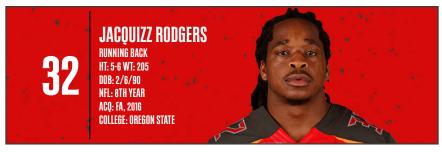
- X Signed by the Green Bay Packers as a college free agent on May 5, 2017. Waived on June 13, 2017.
- X Signed by the New York Jets on August 30, 2017. Waived on September 1, 2017.
- x Signed to Tampa Bay's practice squad on September 19, 2017. Waived on November 14, 2017.
- x Signed to Tampa Bay's practice squad on November 22. 2017. Waived on November 28. 2017.
- x Signed to Miami's practice squad on December 5, 2017. Signed to Tampa Bay's active roster from Miami's practice squad on December 20, 2017.

2018 HIGHLIGHTS:

- x Made season debut against Carolina (12/2).
- x Played in a reserve role against New Orleans (12/9).
- x Inactive Weeks 15-17

- x Played in 40 games at Youngstown State (2012-16), recording 65 tackles, 14 passes defensed, 3.5 tackles for loss, three interceptions (one returned for a touchdown), one sack and one forced fumble.
- x Secured a career-best 33 tackles as a senior (2016). in 16 games, adding eight passes defensed.

- x Totaled a career-high three tackles for loss as a junior (2015) in nine games, adding 12 tackles, five pass breakups, one interception, one sack and one forced fumble.
- X Played in five games as a sophomore (2014) with one start, tallying 10 tackles and one pass defensed.
- x Appeared in all 10 games as a redshirt freshman (2013), recording 10 tackles, two interceptions (one returned for a touchdown).
- x Attended American High School (Hialeah, Florida).
- x Named Florida Class 7A honorable mention.
- X Son of Chervl Edwards and David Rivers II.
- X Born David Rivers III on July 23, 1994 in Miami, Florida
- x In December 2017, visited Lopez Elementary School in Seffner to present a \$10,000 Fuel Up to Play 60 Hometown Grant, an initiative developed by the NFL to provide grants to support physical activity and nutrition programs in school districts.
- x In December 2017, visited patients battling illness at All Children's Hospital in St. Petersburg to raise their spirits during the holidays.



x Signed by Tampa Bay on September 13, 2016.

ORIGINALLY ENTERED NFL:

x Originally entered the NFL as a fifth-round pick, (145th overall) of the Atlanta Falcons in the 2011 NFL Draft.

CAREER HIGHLIGHTS:

- x Has played in 110 regular season games with 14 starts, rushing 545 times for 2,067 yards with nine touchdowns and catching 216 passes for 1,590 yards and five touchdowns. Has also returned 61 kickoffs for 1,447 yards.
- x Played for Atlanta (2011-14) and Chicago (2015) before joining Tampa Bay.
- Registered first career 100-yard rushing game and first career game with 100+ yards from scrimmage at Carolina (10/10/16).
- x Caught a career-high two touchdowns against Tampa Bay (10/20/13).
- x Rushed for a career-best two touchdowns against N.Y. Jets (10/7/13).
- x Notched 56 receiving yards against New England (9/29/13).
- x Scored first rushing touchdown against Tampa Bay (1/1/12).
- x Caught first career touchdown pass at Carolina (12/11/11).
- x Made first start at Miami (9/22/13), rushing 18 times for career-best 86 yards.
- X Made NFL debut at Chicago (9/11/11).

2018 HIGHLIGHTS:

- x Played 15 snaps on offense and eight snaps on special teams at New Orleans (9/9).
- x Recorded 36 yards of offense in a win against Philadelphia (9/16).
- X Had two catches for 18 yards on Monday Night Football against Pittsburgh (9/24).
- x In an overtime win against Cleveland (10/21), rushed for eight yards and caught an 11-yard pass.

- x Rushed three times for 18 yards and caught four passes for 25 yards at Cincinnati (10/28).
- x Against Washington (11/11), caught eight passes for a career-high 102 receiving yards, the most by a Buccaneers running back Michael Pittman since 2004 (at Carolina, 11/28/04).
- x Rushed three times for 15 yards at N.Y. Giants (11/18).
- x Against San Francisco (11/25), totaled 62 yards of offense (31 rushing, 31 receiving), including a season-long 20-yard rush.
- x Played in a reserve role against Carolina (12/2).
- x Against New Orleans (12/9), caught four passes for 38 yards and rushed four times for 16 yards.
- x Caught seven passes for 55 yards and had a twoyard rushing touchdown at Dallas (12/23).

- x Played three seasons at Oregon State (2008-10), playing in 36 games and rushing 788 times for 3,877 yards and 46 touchdowns, while catching 151 passes for 1.056 yards and five touchdowns.
- x His 4,929 all-purpose yards rank sixth in school history behind his brother James Rodgers (5,784) and Ken Simonton (5.606).
- x One of three Oregon State players in school history to account for 1,000 yards rushing and 1,000 yards receiving
- x His 3,877 rushing yards stood as the sixth-most in Pac-10 history.
- X Named Pac-10 Offensive Player of the Year and Rookie of the Year as a freshman in 2008.
- X Set a school record with 21 rushing touchdowns as a junior in 2009.
- x Attended Lamar Consolidated High School (Richmond, Texas), where he set a Texas record for scoring, with 136 touchdowns, while his 8,245 career rushing yards were the sixth-highest total in state history.
- x Named the inaugural Texas Associated Press Player of the Year and the Texas Sports Writers Association 4A Offensive Player of the year as a senior.
- X Born Jacquizz Rodgers on February 7, 1990.

RODGERS' CAREER STATISTICS

| | | | | | RUSHING | | | | | RECEIVING | | | |
|------------|-----------|-----|----|-----|---------|-----|-----|----|-----|-----------|------|-----|----|
| YEAR | TEAM | GP | GS | ATT | YDS | AVG | LG | TD | NO. | YDS | AVG | LG | TD |
| 2011 | Atlanta | 16 | 0 | 57 | 205 | 3.6 | 13 | 1 | 21 | 188 | 9.0 | 31t | 1 |
| 2012 | Atlanta | 16 | 0 | 94 | 362 | 3.9 | 43 | 1 | 53 | 402 | 7.6 | 32 | 1 |
| 2013 | Atlanta | 15 | 4 | 96 | 332 | 3.5 | 19t | 2 | 52 | 341 | 6.6 | 22 | 2 |
| 2014 | Atlanta | 16 | 1 | 58 | 217 | 3.7 | 17t | 1 | 29 | 173 | 6.0 | 14 | 1 |
| 2015 | Chicago | 5 | 0 | 14 | 41 | 2.9 | 5 | 0 | 1 | 10 | 10.0 | 10 | 0 |
| 2016 | Tampa Bay | 10 | 5 | 129 | 560 | 4.3 | 45 | 2 | 13 | 98 | 7.5 | 21 | 0 |
| 2017 | Tampa Bay | 16 | 4 | 64 | 244 | 3.8 | 36 | 1 | 9 | 74 | 8.2 | 15 | 0 |
| 2018 | Tampa Bay | 16 | 0 | 35 | 120 | 3.4 | 20 | 1 | 38 | 304 | 8.0 | 24 | 0 |
| NEL Totals | | 110 | 14 | 547 | 2 081 | 3.8 | 45 | 9 | 216 | 1 590 | 7.4 | 31t | 5 |

SINGLE-GAME HIGHS

Rushes: 30, at Carolina, 10/10/16

Rushing Yards: 101, at Carolina, 10/10/16

Rushing TDs: 2, vs. N.Y. Jets, 10/7/13 (w/Atlanta) Receptions: 8, three times, last vs. Washington, 11/12/18

Receiving Yards: 102, vs. Washington, 11/12/18 Receiving TDs: 2, vs. Tampa Bay, 10/20/13 (w/Atlanta)

ADDITIONAL STATS

Fumbles-Lost: 4-3-1-1 in 2018; 1-0 in 2014; 1-1 in

2013; 1-1 in 2012 Fumble Rec.: 4 - 2 in 2018; 1 in 2015 (ST); 2 in 2014

Forced Fumbles: 1 - 1 in 2014

ST Tackles: 17 - 4 in 2018; 3 in 2017; 1 in 2016; 2 in 2015; 1 in 2014; 3 in 2013; 1 in 2012; 2 in 2011 Misc. Tackles: 7 - 2 in 2018; 1 in 2017; 1 in 2016; 1 in

2015; 1 in 2014; 1 in 2011

RODGERS' GAME-BY-GAME STATISTICS

| 2018 | | | | RUSHING | | | | | RECEIVING | | |
|----------|------|-----|-----|---------|----|----|----|-----|-----------|----|----|
| DATE | OPP | ATT | YDS | AVG | LG | TD | NO | YDS | AVG | LG | TD |
| Sept. 9 | @N0 | 2 | 1 | 0.5 | 3 | 0 | 1 | 2 | 2.0 | 2 | 0 |
| Sept. 16 | PHI | 5 | 13 | 2.6 | 7 | 0 | 3 | 23 | 7.7 | 13 | 0 |
| Sept. 24 | PIT | 2 | -1 | -0.5 | 0 | 0 | 2 | 18 | 9.0 | 11 | 0 |
| Sept. 30 | @CHI | 0 | 0 | - | - | 0 | 0 | 0 | - | - | 0 |
| Oct. 14 | @ATL | 0 | 0 | - | - | 0 | 0 | 0 | - | - | 0 |
| Oct. 21 | CLE | 3 | 8 | 2.7 | 3 | 0 | 1 | 11 | 11.0 | 11 | 0 |
| Oct. 28 | @CIN | 3 | 18 | 6.0 | 9 | 0 | 4 | 25 | 6.3 | 10 | 0 |
| Nov. 4 | @CAR | 2 | 14 | 7.0 | 15 | 0 | 2 | -4 | -2.0 | 4 | 0 |
| Nov. 11 | WAS | 1 | 0 | 0.0 | 0 | 0 | 8 | 102 | 12.8 | 24 | 0 |
| Nov. 18 | @NYG | 3 | 15 | 5.0 | 11 | 0 | 0 | 0 | - | - | 0 |
| Nov. 25 | SF | 5 | 31 | 6.2 | 20 | 0 | 4 | 31 | 7.8 | 9 | 0 |
| Dec. 2 | CAR | 0 | 0 | - | - | 0 | 0 | 0 | - | - | 0 |
| Dec. 9 | NO | 4 | 16 | 4.0 | 9 | 0 | 4 | 38 | 9.5 | 16 | 0 |
| Dec. 16 | @BAL | 0 | 0 | - | - | 0 | 1 | 1 | 1.0 | 1 | 0 |
| Dec. 23 | @DAL | 2 | 2 | 1.0 | 2t | 1 | 7 | 55 | 7.9 | 11 | 0 |
| Dec. 30 | ATL | 3 | 3 | 1.0 | 3 | 0 | 1 | 2 | 2.0 | 2 | 0 |
| TOTALS | | 35 | 120 | 3.4 | 20 | 1 | 38 | 304 | 8.0 | 24 | 0 |

| 2017 | | | | RUSHING | | | | | RECEIVING | | |
|----------|------|-----|-----|---------|----|----|----|-----|-----------|----|----|
| DATE | OPP | ATT | YDS | AVG | LG | TD | NO | YDS | AVG | LG | TD |
| Sept. 17 | CHI | 19 | 67 | 3.5 | 10 | 1 | 0 | 0 | - | - | 0 |
| Sept. 24 | @MIN | 5 | 15 | 3.0 | 4 | 0 | 0 | 0 | - | - | 0 |
| Oct. 1 | NYG | 16 | 83 | 5.2 | 36 | 0 | 2 | 25 | 12.5 | 13 | 0 |
| Oct. 5 | NE | 3 | 2 | 0.7 | 1 | 0 | 1 | 13 | 13.0 | 13 | 0 |
| Oct. 15 | @ARI | 3 | 1 | 0.3 | 1 | 0 | 1 | 6 | 6.0 | 6 | 0 |
| Oct. 22 | @BUF | 1 | 2 | 2.0 | 2 | 0 | 1 | 9 | 9.0 | 9 | 0 |
| Oct. 29 | CAR | 1 | 1 | 1.0 | 1 | 0 | 1 | -5 | -5.0 | -5 | 0 |
| Nov. 5 | @N0 | 3 | 12 | 4.0 | 5 | 0 | 0 | 0 | - | - | 0 |
| Nov. 12 | NYJ | 1 | 3 | 3.0 | 3 | 0 | 0 | 0 | - | - | 0 |
| Nov. 19 | @MIA | 1 | 3 | 3.0 | 3 | 0 | 0 | 0 | - | - | 0 |
| Nov. 26 | @ATL | 8 | 31 | 3.9 | 9 | 0 | 1 | 6 | 6.0 | 6 | 0 |
| Dec. 3 | @GB | 3 | 25 | 8.3 | 19 | 0 | 0 | 0 | - | - | 0 |
| Dec. 10 | DET | 0 | 0 | - | - | 0 | 0 | 0 | - | - | 0 |
| Dec. 18 | ATL | 0 | 0 | - | - | 0 | 0 | 0 | - | - | 0 |
| Dec. 24 | @CAR | 1 | 2 | 2.0 | 2 | 0 | 0 | 0 | - | - | 0 |
| Dec. 31 | NO | 0 | 0 | - | - | 0 | 2 | 20 | 10.0 | 15 | 0 |
| TOTALS | | 64 | 244 | 3.8 | 36 | 1 | 9 | 74 | 8.2 | 15 | 0 |

| 2016 | | | | RUSHING | | | | | RECEIVING | | |
|----------|------|-----|-----|---------|----|---------------|----|-----|-----------|----|----|
| DATE | OPP | ATT | YDS | AVG | LG | TD | NO | YDS | AVG | LG | TD |
| Sept. 11 | @ATL | | | | | Not With Tean | 1 | | | | |
| Sept. 18 | @ARI | 2 | 29 | 14.5 | 24 | 0 | 0 | 0 | - | - | 0 |
| Sept. 25 | LA | 5 | 15 | 3.0 | 4 | 0 | 1 | 8 | 8.0 | 8 | 0 |
| Oct. 2 | DEN | 6 | 25 | 4.2 | 12 | 0 | 1 | 4 | 4.0 | 4 | 0 |
| Oct. 10 | @CAR | 30 | 101 | 3.4 | 13 | 0 | 5 | 28 | 5.6 | 11 | 0 |
| Oct. 23 | @SF | 26 | 154 | 5.9 | 45 | 0 | 1 | 9 | 9.0 | 9 | 0 |
| Oct. 30 | OAK | 19 | 69 | 3.6 | 12 | 1 | 1 | 9 | 9.0 | 9 | 0 |
| Nov. 3 | ATL | | | | | Inactive | | | | | |
| Nov. 13 | CHI | | | | | Inactive | | | | | |
| Nov. 20 | @KC | | | | | Inactive | | | | | |
| Nov. 27 | SEA | | | | | Inactive | | | | | |
| Dec. 4 | @SD | 7 | 29 | 4.1 | 14 | 0 | 1 | 21 | 21.0 | 21 | 0 |
| Dec. 11 | NO | 2 | 0 | 0.0 | 1 | 0 | 0 | 0 | - | - | 0 |
| Dec. 18 | @DAL | | | | | Inactive | | | | | |
| Dec. 24 | @N0 | 15 | 63 | 4.2 | 13 | 1 | 2 | 15 | 7.5 | 12 | 0 |
| Jan. 1 | CAR | 17 | 75 | 4.4 | 26 | 0 | 1 | 4 | 4.0 | 4 | 0 |
| TOTALS | | 129 | 560 | 4.3 | 45 | 2 | 13 | 98 | 7.5 | 21 | 0 |

GARRISON SANBORN

LONG SNAPPER NFL: 9TH YEAR ACO: FA. 2017 **COLLEGE: FLORIDA STATE**

ACQUIRED BY BUCS:

x Signed by Tampa Bay as a free agent on March 14, 2017.

ORIGINALLY ENTERED NFL:

x Originally entered the NFL as a college free agent with the Buffalo Bills on May 5, 2009.

CAREER HIGHLIGHTS:

- x Spent his first eight NFL seasons with the Buffalo Bills (2009-16), before joining Tampa Bay in 2017.
- x Has appeared in 158 career games, registering 35 special teams tackles and a fumble recovery.
- x Made Buccaneers debut in his hometown of Tampa in season-opening win vs. Chicago (9/17/18).
- x Recovered a fumble on a Bills punt when Jaguars returner Mike Thomas lost the ball, helping set up a score for Buffalo on the next play (10/10/10).
- x Made NFL debut at New England (9/14/09).

2018 HIGHLIGHTS:

- x Served as Buccaneers long snapper in all 16 games this season and recorded four special teams tackles.
- x Recorded one special teams tackle at Cincinnati (10/28).
- x Registered one special teams tackle at Carolina (11/4).
- x Posted two special teams tackles vs. Atlanta (12/30).

- X Played in 32 games at Florida State from 2006-07, serving as the team's long snapper for his final two seasons.
- x Attended Tampa Jesuit High School (Tampa, Florida).
- x Also lettered as a wrestler.
- X Married to Tara Sanborn.
- X Born Garrison Sanborn on July 31, 1985.

CAIRO SANTOS

5

KICKER HT: 5-8 WT: 160 DOB: 11/12/91 NFL: 5TH YEAR ACQ: FA, 2018 COLLEGE: TULANE

ACQUIRED BY BUCS:

X Signed by Tampa Bay as a free agent on November 12, 2018.

ORIGINALLY ENTERED NFL:

x Originally entered the league as a college free agent with the Kansas City Chiefs on May 19, 2014.

AWARDS & ACCOLADES:

x NFC Special Teams Player of the Month (November 2016)

CAREER HIGHLIGHTS:

- X Has played for Kansas City (2014-17), the Chicago Bears (2017) and the L.A. Rams (2018).
- x Has played in 56 career regular season games, connecting on 97-of-115 field goal attempts (84.3 pct.), while making 140-of-146 extra points (95.7 pct.).
- x Has appeared in three postseason games, making all six field goal attempts and all six extra point attempts.
- x Made a career-long 54-yard field goal at Houston (9/18/16).
- x Connected on a career-best six extra point attempts against Detroit (11/1/15), which he matched at New England (9/7/17).
- x Made a career-high seven field goals at Cincinnati (10/4/15), establishing a single-game high of 21 noints
- x Made NFL debut against Tennessee (9/7/14).

2018 HIGHLIGHTS:

- × Played in two games with the Los Angeles Rams before joining Tampa Bay, going five-for-six on field goals attempts and five-for-six on extra point attempts.
- x Made Buccaneers debut at N.Y. Giants (11/18), connecting on all five extra point attempts.
- x Connected on both field goal attempts and both extra point attempts against San Francisco (11/25).
- x Made all three extra point attempts against Carolina (12/2), along with a 35-yard field goal.
- X Made both field goal attempts at Baltimore (12/16).
- x Made two field goals and both extra point attempts at Dallas (12/23).
- x Against Atlanta (12/30), connected on both field goal attempts and both extra point attempts.

- × Played in 50 games at Tulane (2010-13), connecting on 61-of-78 field goals (78.2 pct.) and 129-of-132 extra points (98.0 pct.), establishing a school record for field goal percentage and ranking second in school history in points (312) and field goals made (61).
- x As a senior (2013), earned the Lou Groza Award, given annually to the best kicker in college football. Also named the College Football Performance National Kicker of the Year.
- x A native of Sao Paulo, Brazil and was part of a high school exchange program at St. Joseph's Academy (St. Augustine, Florida).

SANTOS' CAREER STATISTICS

| | | | | | SCORING | | | | | | | |
|------------|-------------|----|-----|-----|---------|----|-----|-----|-----|-------|-----|--------|
| Year | Team | GP | FG | FGA | Pct | Lg | Blk | XР | XPA | Pct | Blk | Points |
| 2014 | Kansas City | 16 | 25 | 30 | 83.3 | 53 | 0 | 38 | 38 | 100.0 | 0 | 113 |
| 2015 | Kansas City | 16 | 30 | 37 | 81.1 | 53 | 1 | 39 | 41 | 95.1 | 0 | 129 |
| 2016 | Kansas City | 16 | 31 | 35 | 88.6 | 54 | 0 | 36 | 39 | 92.3 | 1 | 129 |
| 2017 | KC/CHI | 5 | 4 | 5 | 80.0 | 39 | 0 | 14 | 14 | 100.0 | 0 | 26 |
| 2018 | LAR/TB | 9 | 14 | 18 | 77.8 | 45 | 0 | 22 | 23 | 95.7 | 0 | 64 |
| NFL Totals | | 62 | 104 | 125 | 83.2 | 54 | 1 | 149 | 155 | 96.1 | 1 | 461 |

| | | | | FIELD GOA | LS | | | | | | |
|------------|-------------|------|-------|-----------|-------|-------|-------|-------|------|------|-------|
| YEAR | TEAM | 1/19 | PCT. | 20/29 | PCT. | 30/39 | PCT. | 40/49 | PCT. | 50+ | PCT. |
| 2014 | Kansas City | 1/1 | 100.0 | 10/10 | 100.0 | 6/7 | 85.7 | 7/10 | 70.0 | 1/2 | 50.0 |
| 2015 | Kansas City | 0/0 | - | 7/8 | 87.5 | 10/10 | 100.0 | 9/11 | 81.8 | 4/8 | 50.0 |
| 2016 | Kansas City | 0/0 | - | 8/9 | 88.8 | 15/17 | 100.0 | 6/7 | 85.7 | 2/2 | 100.0 |
| 2017 | KC/CHI | 0/0 | - | 0/0 | - | 4/4 | 100.0 | 0/0 | - | 0/1 | 0.0 |
| 2018 | LAR/TB | 1/1 | 100.0 | 4/4 | 100.0 | 6/6 | 100.0 | 3/6 | 50.0 | 0/1 | 0.0 |
| NFL Totals | | 2/2 | 100.0 | 29/31 | 93.5 | 41/44 | 93.2 | 25/34 | 73.5 | 7/14 | 50.0 |

SINGLE-GAME HIGHS

FGs Made: 7, at Cincinnati, 10/4/15 (w/Kansas City) FGs Att.: 7, at Cincinnati, 10/4/15 (w/Kansas City) Points: 21, at Cincinnati, 10/4/15 (w/Kansas City) Long Field Goal: 54, at Houston, 9/18/16 (w/Kansas City) PATs Made: 6, twice, last at New England, 9/7/17 (w/ Kansas City)

ADDITIONAL STATS

Special Teams Tackles: 4 - 2 in 2016. 1 in 2015. 1 in 2014

WAH2 H2OL

DEFENSIVE BACK HT: 6-11 WT: 200 DOB: 3/27/1992 NFL: 4TH YEAR ACO: FA-2018 **COLLEGE: USC**

ACQUIRED BY BUCS:

x Signed by Tampa Bay as a free agent on November 21. 2018.

CAREER HIGHLIGHTS:

- x Originally entered the league as a fourth-round pick (120th overall) of the Cincinnati Bengals in the 2015 NFL Draft.
- x Spent three seasons with Cincinnati (2015-17) and part of 2018 with Kansas City.
- X Has played in 55 games, with 14 starts, totaling 106 tackles (two for loss), seven passes defensed and one interception, to go with 21 special teams tackles.

2018 HIGHLIGHTS:

- x Played in four games, recording seven tackles, including one for loss, and one special teams tackle.
- x Made Buccaneers debut in win vs. San Francisco (11/25) and recorded one special teams tackle.
- x Played in a reserve role and on special teams in win vs. Carolina (12/2).
- x Collected three tackles, including one for loss, vs. New Orleans (12/9).
- x Tallied four tackles in reserve role at Baltimore (12/16).
- x Inactive at Dallas (12/23) and vs. Atlanta (12/30).



X Selected in the second round (34th overall) of the 2015 NFL Draft by the Buccaneers.

AWARDS & ACCOLADES:

x 2015 PFWA All-Rookie Team Selection.

CAREER HIGHLIGHTS:

- x Has started all 64 career games he has played in. His 64 consecutive starts are tied for third among active tackles
- x Joins Paul Gruber as the only players in franchise history to start all 64 games in their first four seasons.
- x Since becoming a starter in 2015, has been part of a Buccaneers offensive line that has helped block for an offense that ranks third in third-down conversion rate (43.7), while recording the fifth-most yards per game in the NFL (375.3), sixth-most passing yards per game (269.8) and seventh-highest yards per play (5.76) in that span.
- x In 2018, was part of an offensive line that helped block for an offense that led the NFL in passing yards per game (320.3), while ranking third in total yards per game (415.5) and fourth in yards per play (6.30). Tampa Bay's offense set team records in net yards (6,648), passing yards (5,125), points scored (396) and first downs (388). The team's 5,125 passing yards are the fourth-most in a season in NFL history.
- x Made NFL and Buccaneers debut in a start in the 2015 season opener vs. Tennessee (9/13/2015) and proceeded to start each of the remaining 15 games on the year, all at left tackle.
- x In 2015, helped block for an offense that finished the season ranked fifth in the league in total offense (375.9 ypg) and fifth in rushing (134.9 ypg), while tying for the league lead in rushing average (4.8).
- × Part of a 2015 unit that helped the offense to a thenfranchise-record 6,014 net yards on the year, while also recording 2,162 rushing yards for the secondmost in a single season in team history.
- x In 2015, the Tampa Bay offensive line allowed only 27 sacks over the season, the third-fewest since 1983 when sacks became an official statistic.

2018 HIGHLIGHTS:

- x Started all 16 games at left tackle.
- x Part of an offensive line that helped block for an offense that led the NFL in passing yards per game (320.3), while ranking third in total yards per game (415.5) and fourth in yards per play (6.30). Tampa Bay's offense set team records in net yards (6,648), passing yards (5,125), points scored (396) and first downs (388). The team's 5,125 passing yards are the fourth-most in a season in NFL history.
- x Started at left tackle against New Orleans and was part of an offense that totaled 529 yards, the secondmost in a game in team history, and 48 points, tied for the most in a game in team history.
- x Against Philadelphia (9/16), started at left tackle, helping the team total 436 yards of offense.
- x Started at left tackle on Monday Night Football against Pittsburgh (9/24) and was part of an offense that totaled 455 vards from scrimmage.
- x At Chicago in Week 4 (9/30), started at left tackle.
- x Started at left tackle against Atlanta (10/14), helping the team total 512 yards of offense, including 123 rushing yards (6.2 avg.) and a team-record-tying 30 first downs.
- x Helped the Buccaneers record a team-record 34 first downs (31 in regulation) and total 456 yards of offense, including 114 rushing yards, in an overtime win against Cleveland (10/21).
- x Started at left tackle at Cincinnati (10/28), helping the team record a franchise record 576 yards of offense, including 126 rushing yards.
- x At Carolina (11/4), started at left tackle.
- x Part of an offensive line that helped the team record 501 yards of offense in Week 10 against Washington (11/11).
- X Started at left tackle at N.Y. Giants (11/18), helping the team total 510 yards of offense — tied for the eighth-most in team history — along with a seasonhigh 151 rushing yards. The team also had 31 first downs, the second-most in a game in team history and tied for the most in regulation.
- x Against San Francisco (11/25), started at left tackle, helping the team total 412 yards, including 108 rushing yards.

- x Started at left tackle Weeks 13-15.
- X Helped the team total 383 yards at Dallas (12/23).
- x Against Atlanta (12/30), helped the team total 433 vards.

COLLEGE:

- x Started 31-of-32 career games played at Penn State (2011-14).
- X Played in the 2015 Senior Bowl.
- x Started 11 games in his redshirt junior season.
- X Named first-team preseason All-Big Ten by USA Today and Lindv's, while earning second-team preseason allconference honors from Athlon Sports and Phil Steele.
- x Part of an offense that put together a school-record 454 passing vards against UCF.
- X As a redshirt sophomore (2013), started 11 games at left tackle.
- X Honorable mention All-Big Ten choice.
- x Blocked for Big Ten Freshman-of-the-Year, quarterback Christian Hackenberg, who set 12 school freshman records.
- x Saw his first collegiate action as a redshirt freshman (2012), starting 9-of-10 games at left tackle.
- x Helped block for a Penn State squad that led the Big Ten in total offense (437.0 yards per game) in conference play, while ranking second in scoring offense (32.6 points per game) and passing offense (283.1 yards per game) against Big Ten opponents.
- X Selected to ESPN.com Big Ten All-Freshman team.
- x Redshirted as a freshman in 2011.
- x Graduated with a degree in criminology.

PERSONAL:

- x Attended Owings Mills High School (Owings Mills, Baltimore)
- X Played in the 2011 U.S. Army All-American Bowl.
- x Rated a four-star recruit by 24/7 sports.com.
- x Earned first-team all-state honors and Baltimore Sun first-team all-met selection.
- x Did not allow a sack as a junior or senior.
- x Son of Sharon Thomas

- x Has three sisters. Danielle and Tamika Thomas and Ebony Smith, and one brother, Dwayne Thomas.
- x Born Donovan Cole Smith on June 23, 1993 in Hempstead, New York,

COMMUNITY:

- x In June 2017, hosted a group of children from Autism Speaks for a fun day at LegoLand, Florida.
- x Helped sponsor the 2015-17 "Turkey Time with the O-Line" event, a Thanksgiving program carried out by the offensive line which has provided thousands of meals for local families in need
- x In October 2016, joined teammates and the entire Buccaneers business operations staff for the team's "Hometown Huddle", helping to refurbish the Sulphur Springs K-8 School and Community Center and interact with students
- x In June 2016, participated in a surprise visit to the West Tampa Boys & Girls Club with WWE star Titus O'Neill and teammate Jameis Winston to share positive messages with the members and surprise kids with tickets to WWE Monday Night RAW.
- x In December 2015, visited patients battling injury and illness at All Children's Hospital in St. Petersburg.
- x In November 2015, congratulated students at Pinellas Park Middle School for winning the Fuel Up To Play 60 "Defend Your Turf Challenge" through a special assembly and P.E. class.
- x In October 2015, participated in games, arts and crafts, and activities with children at Metropolitan Ministries annual Fall Festival.
- x In September 2015, served lunch to more than 250 hungry and homeless men and women at Trinity Café.
- X In July 2015, went bowling with rookie or first-year firefighters and paramedics.
- X Had his head shaved by children battling cancer for the Buccaneers 2015 and 2016 Cut for a Cure to raise funds and awareness for the National Pediatric Cancer Foundation.
- x In May 2015, toured MacDill Air Force Base to greet military servicemen and servicewomen and learn about the important role that the base plays in the Tampa community.
- x In May 2015, visited wounded warriors recovering from injury and illness at James A. Haley Veterans' Hospital in Tampa.

SMITH'S CAREER STATISTICS

Games/Starts: TB: 2015: 16/16; 2016: 16/16; 2017: 16/16; 2018: 16/16 Career Totals: 64/64

Misc. Tackles: 2-2 in 2018 Fumble Recoveries: 1-1 in 2017 (10/22 at Buffalo)

EVAN SMITH CENTER HT: 6-2 WT:308 DOB: 7/19/86 NFL: 9TH YEAR ACQ: UFA (GB), 2014 COLLEGE: IDAHO STATE

ACQUIRED BY BUCS:

X Signed by the Tampa Bay Buccaneers on March 14, 2014, as an unrestricted free agent from Green Bay.

ORIGINALLY ENTERED NFL:

x Originally entered the NFL as a college free agent with the Green Bay Packers on May 1, 2009.

CAREER HIGHLIGHTS:

- X Won Super Bowl XLV as a member of the Green Bay Packers
- x Has played in 119 games with 54 starts in his career, including starting 3-of-5 postseason games with Green Bay (2009-13). Was inactive for four postseason games in 2010 with Green Bay.
- x Only college free agent to make Green Bay's opening day roster in 2009.
- Made first career start at New York Giants (12/4/11).
- x Made NFL debut at St. Louis (9/27/09).
- Recorded first playoff start against Minnesota (1/5/13).
- X Made postseason debut at Arizona (1/10/10).

2018 HIGHLIGHTS:

- x Part of an offensive line that has helped block for an offense that leads the NFL in yards per game (452.8) and passing yards per game (375.6), while ranking fourth in yards per play (6.63).
- x Played in a reserve role against New Orleans (9/9) and was part of an offense that totaled 529 yards, the second-most in a game in team history, and 48 points, tied for the most in a game in team history.
- x Against Philadelphia (9/16), played in a reserve role, helping the team total 436 yards of offense.
- x Played in a reserve role on Monday Night Football against Pittsburgh (9/24) and was part of an offense that totaled 455 yards from scrimmage.
- x At Chicago in Week 4 (9/30), saw action in a reserve
- x Played in a reserve role against Atlanta (10/14), helping the team total 512 yards of offense, including 123 rushing yards (6.2 avg.) and a teamrecord-tying 30 first downs.

- x Helped the Buccaneers record a team-record 34 first downs (31 in regulation) and total 456 yards of offense, including 114 rushing yards, in an overtime win against Cleveland (10/21).
- x At Cincinnati (10/28), helped the team record a franchise record 576 yards of offense, including 126 rushing yards.
- x Inactive at Carolina (11/4) and vs. Washington (11/11), with a hip injury.
- x Placed on Injured Reserve on November 13.

COMMUNITY:

- x Sponsors "Smith's Soldiers" Front Row Fans section to provide a special gameday experience to local military and those who would otherwise not have a chance to attend Buccaneers home games.
- x In November 2017, visited MacDill Air Force Base to kick off the team's Salute to Service Week participating in a meet and greet, teleconference with service members and tours of their facilities.
- x In September 2016, helped build Learning Gardens with support from UnitedHealthcare and team staff to be delivered and planted at Buccaneers Academies in Tampa.
- x In November 2015, participated in a military appreciation lunch at MacDill Air Force Base with support from USAA.
- x Had his head shaved by children battling cancer for the Buccaneers 2015 Cut for a Cure to raise funds and awareness for the Pediatric Cancer Foundation.
- x Helped sponsor the 2014-17 "Turkey Time with the O-Line," a Thanksgiving program carried out by the offensive line which has provided thousands of meals for local families in need.
- x On Veterans' Day 2014, greeted military service members at James A. Haley Veterans' Hospital.
- x In September 2014, interacted with military members stationed overseas through a Pro vs. GI Joe event at the Buccaneers-sponsored USO Welcome Center at Tampa International Airport.
- x Participated in the United Way's NFL Hometown Huddle Project in which he helped construct a new playground at Nicolet Elementary School in Green Bay, Wisconsin.

x Spoke to over 700 K-8 students at Randall School in Burlington, Wisconsin on the importance of a healthy lifestyle and working hard in school.

COLLEGE/PERSONAL:

- x Started 44 games, including the final 36 of his career at Idaho State (2005-2008) at various positions across the offensive line.
- x Inducted into the Idaho State Ring of Honor in 2015, the 18th Bengal to be honored and the first since 2009.
- x Earned honorable mention All-Big Sky Conference all four years at Idaho State.
- x As a senior, started all 12 games at left tackle and earned team MVP honors after helping the offense average 370.8 yards per game.

- x Attended Salinas High School (Salinas, California).
- x Played both offensive line and defensive line all four vears.
- x Earned first-team all All-Tri-County on both sides of the line and won the team MVP honors his senior season.
- x Helped lead basketball team to a conference championship and an appearance in state semifinals as a senior.
- x Lettered all four years in football and basketball.
- x He and his wife, Misty, have a daughter named Jocelyn.
- x Born Evan Blake Dietrich-Smith on July 19, 1986 in Salinas, California.

SMITH'S CAREER STATISTICS

Games/Starts: GB: 2009: 13/0 (P: 1/0); 2011: 16/3 (P:1/0); 2012: 16/6 (P: 2/2); 2013: 16/16 (P: 1/1); TB: 2014: 15/15: 2015: 9/5: 2016: 12/2: 2017:16/6: 2018: 7/0 Career Totals: 119/53 (P: 5/3)

Misc. Tackles: 5 - 1 in 2018 (9/30 at Chicago); 1 in 2017 (10/29 vs. Carolina); 2 in 2014 (9/18 at Atlanta; 11/9 vs. Atlanta); 1 in 2012 (11/25 at N.Y. Giants)

> Fumbles-Lost: 4-1 - 1-0 in 2017, 2-1 in 2014, 1-0 in 2009 Kick Returns: 1 for 5 yards, vs. Baltimore (12/7/09)

> > P=Playoffs

RYAN SMITH DEFENSIVE BACK HT: 6-0 WT: 190 DOB: 9/7/1993 NFL: 3RD YEAR ACQ: D4-*16 COLLEGE: NORTH CAROLINA CENTRAL

ACQUIRED BY BUCS:

X Selected in the fourth round (108th overall) of the 2016 NFL Draft by the Buccaneers.

CAREER HIGHLIGHTS:

- x Has played in 45 career games, with 16 starts, recording 94 tackles, one interception, 11 passes defensed, three forced fumbles and two fumble recoveries.
- x On special teams, has returned 10 kickoffs for 169 yards (16.9 avg.) with a long of 24, and added eight tackles and a forced fumble.
- x Snagged first career interception (Nick Mullens) in win vs. San Francisco (11/25/18).
- x Recorded first career fumble recovery, which he also forced, in win at Miami (11/19/17).
- x Blocked a PAT at New Orleans (11/5/17).
- x Made first NFL start at Minnesota (9/24/17).
- x Registered first career forced fumble in win vs. Chicago (9/17/17).
- x Played in 14 games on special teams as a rookie in 2016, including 10 kickoff returns for 169 yards (16.9 avg.).
- x With Buccaneers leading 16-11 in the fourth quarter vs. New Orleans (12/11/16), kept a Tampa Bay punt from going into the end zone with a leaning save at the goal line, which was downed at the one-vard line.
- x Registered a career-long 24-yard kickoff return vs. Oakland (10/30/16).
- X Served as primary kick returner for the first time, vs. Denver (10/2/16).
- x Made NFL debut vs. Los Angeles Rams (9/25/16).

2018 HIGHLIGHTS:

- x Played in 16 games, with six starts, recording 33 tackles, including one for loss, one interception, six passes defensed, one forced fumble and one fumble recovery, while adding five special teams tackles.
- Started season-opening win at New Orleans (9/9), recording five tackles, one pass defensed and one fumble recovery.
- x Started in win vs. Philadelphia (9/16), tying a careerhigh with two passes defensed and recorded seven tackles on defense and two on special teams.

- x Played on special teams vs. Pittsburgh (9/24).
- X Played in a reserve role at Chicago (9/30) and recorded one tackle.
- x Started at Atlanta (10/14), recording six tackles and one forced fumble.
- Logged one special teams tackle in win vs. Cleveland (10/21).
- x Led team with 28 special teams snaps at Cincinnati (10/28).
- Notched one tackle for loss at Carolina (11/4).
- X Led team with 17 special teams snaps vs. Washington (11/11).
- Recorded one special teams tackle at New York Giants (11/18).
- Notched first career interception (Nick Mullens) in win vs. San Francisco (11/25).
- x Started in win vs. Carolina (12/2), recording three tackles and a pass defensed.
- x Collected four tackles in start vs. New Orleans (12/9).
- x Started at Baltimore (12/16) and notched four tackles.
- x Led team with 22 special teams snaps at Dallas (12/23).
- Logged four tackles and one pass defensed vs. Atlanta (12/30).

COLLEGE:

- x Attended North Carolina Central (2011-15), finishing his career starting 42-of-45 games, with 263 tackles, seven tackles for loss, 31 passes defensed, eight fumble recoveries, seven interceptions, one forced fumble and one blocked kick. Also returned 14 kickoffs for 394 yards, with one touchdown.
- x Set a school record for solo tackles (168) and kickoff return yard average (28.1).
- × Voted second-team All-Mid-Eastern Athletic Conference (MEAC) as both a defensive back and a kick returner, after recording 52 tackles, 1.5 tackles for loss, 11 passes defensed and two interceptions, to go along with 14 kickoff returns for 394 yards with one touchdown.
- x His 11 passes defensed were third in the MEAC, while his 28.1 yards per kick return led the conference and ranked 10th in the FCS.

- x As a redshirt junior (2014), started all 12 games, registering 58 tackles, 1.5 tackles for loss, seven passes defensed and one fumble recovery.
- x Started all 12 games as a redshirt sophomore (2013). tallying 88 tackles, 1.5 tackles for loss, five passes defensed, three fumble recoveries, two interceptions, one forced fumble and one blocked kick.
- x Selected to the College Sports Journal FCS Freshman All-America team, following his redshirt freshman season (2012), when he notched 65 tackles, 2.5 tackles for loss, eight passes defensed, four fumble recoveries and three interceptions.
- x Led the MEAC and tied for second among FCS leaders with four fumble recoveries.
- x Named MEAC Defensive Player of the Week after recording six tackles, three passes defensed and an interceptions in a win at Savannah State (9/22/12).
- x Chosen as the MEAC Rookie of the Week after posting seven tackles, one interception and one fumble recovery in a win against Hampton (10/18/12).
- x Redshirted in 2011.
- X Graduated with a degree in criminal justice.

PERSONAL:

- x Attended Dr. Henry A. Wise, Jr. High School (Upper Marlboro, Maryland).
- x Selected first-team County 4A All-League and Maryland Big School All-State Honorable Mention.

- x Son of Damon and Traci Richardson.
- Younger brother Tre was a teammate at NCCU.
- x Born Ryan Smith on September 7, 1993 in Augsburg. Germany.

COMMUNITY:

- x In December 2016, visited patients battling illness at All Children's Hospital in St. Petersburg to raise their spirits during the holidays.
- x In December 2016, congratulated Pizzo Elementary students and teachers for winning the Florida Dairy Council Defend Your Turf Challenge, hosting Play 60 drills and sharing the importance of a healthy diet.
- x In October 2016, joined teammates and the entire Buccaneers business operations staff for the team's "Hometown Huddle", helping to refurbish the Sulphur Springs K-8 School and Community Center and interact with students
- x In September 2016, visited Moffitt Cancer Center in Tampa to visit with families battling cancer and run Play 60 drills for the children of patients and staff.
- x In June 2016, hosted a Play 60 event for children from the Jackson Heights NFL Y.E.T. Center.
- x In June 2016, toured MacDill Air Force Base to greet military servicemen and servicewomen and learn about the important role that the base plays in the Tampa community and beyond.
- x In May 2016, went bowling with rookie or first-year firefighters and paramedics from the City of Tampa.

SMITH'S CAREER STATISTICS

| | | | | | TACKLES | ; | | | IN | TERCEP | TIONS | | | F | UMBL | ES | T | ST Ackli | ES |
|---------|-----------|----|----|-----|---------|------|-----|-----|----|--------|-------|----|----|----|------|-----|---|-------------|----|
| YEAR | TEAM | GP | GS | TOT | SOLO | ASST | SK | YDS | NO | YDS | LG | TD | PD | FF | FR | YDS | T | S | Α |
| 2016 | Tampa Bay | 14 | 0 | 0 | 0 | 0 | 0.0 | 0.0 | 0 | 0 | 0 | 0 | 0 | 0 | 0 | 0 | 1 | 1 | 0 |
| 2017 | Tampa Bay | 15 | 10 | 61 | 50 | 11 | 0.0 | 0.0 | 0 | 0 | 0 | 0 | 5 | 2 | 1 | 0 | 2 | 2 | 0 |
| 2018 | Tampa Bay | 16 | 6 | 33 | 28 | 5 | 0.0 | 0.0 | 1 | 0 | 0 | 0 | 6 | 1 | 1 | 3 | 5 | 5 | 0 |
| NFL Tot | als | 45 | 16 | 94 | 78 | 16 | 0.0 | 0.0 | 1 | 0 | 0 | 0 | 11 | 3 | 2 | 3 | 8 | 8 | 0 |

| | | | KIC | KOFF RETU | RNS | | | PI | JNT RETUR | NS | | | |
|--------|-----------|----|-----|-----------|-----|----|----|----|-----------|-----|----|----|--|
| YEAR | TEAM | NO | YDS | AVG | LG | TD | NO | FC | YDS | AVG | LG | TD | |
| 2016 | Tampa Bay | 10 | 169 | 16.9 | 24 | 0 | 0 | 0 | 0 | - | - | 0 | |
| Totals | | 10 | 169 | 16.9 | 24 | 0 | 0 | 0 | 0 | - | - | 0 | |

ADDITIONAL STATS

ST Forced Fumbles: 1 - 1 in 2017

SMITH'S GAME-BY-GAME STATISTICS

| 2018 | TACKLES INTERCEPTIONS | | | | | | | | | | NC | | | FUMBL | ST Tackles | | | | |
|----------|-----------------------|----|----|---|-----|-----|-----|----|----|-----|----|----|----|-------|---------------|-----|----|---|---------|
| DATE | OPP | Τ. | S | A | TFL | SK | YDS | QH | NO | YDS | LG | TD | PD | FF | FR | YDS | т" | S | .s A |
| Sept. 9 | @N0 | 3 | 3 | 0 | 0 | 0.0 | 0.0 | 0 | 0 | 0 | 0 | 0 | 1 | 0 | 1 | 3 | 1 | 1 | 0 |
| Sept. 16 | PHI | 7 | 5 | 2 | 0 | 0.0 | 0.0 | 0 | 0 | 0 | 0 | 0 | 2 | 0 | 0 | 0 | 2 | 2 | 0 |
| Sept. 24 | PIT | 0 | 0 | 0 | 0 | 0.0 | 0.0 | 0 | 0 | 0 | 0 | 0 | 0 | 0 | 0 | 0 | 0 | 0 | 0 |
| Sept. 30 | @CHI | 1 | 1 | 0 | 0 | 0.0 | 0.0 | 0 | 0 | 0 | 0 | 0 | 0 | 0 | 0 | 0 | 0 | 0 | 0 |
| Oct. 14 | @ATL | 6 | 6 | 0 | 0 | 0.0 | 0.0 | 0 | 0 | 0 | 0 | 0 | 0 | 1 | 0 | 0 | 0 | 0 | 0 |
| Oct. 21 | CLE | 0 | 0 | 0 | 0 | 0.0 | 0.0 | 0 | 0 | 0 | 0 | 0 | 0 | 0 | 0 | 0 | 1 | 1 | 0 |
| Oct. 28 | @CIN | 0 | 0 | 0 | 0 | 0.0 | 0.0 | 0 | 0 | 0 | 0 | 0 | 0 | 0 | 0 | 0 | 0 | 0 | 0 |
| Nov. 4 | @CAR | 1 | 1 | 0 | 1 | 0.0 | 0.0 | 0 | 0 | 0 | 0 | 0 | 0 | 0 | 0 | 0 | 0 | 0 | 0 |
| Nov. 11 | WAS | 0 | 0 | 0 | 0 | 0.0 | 0.0 | 0 | 0 | 0 | 0 | 0 | 0 | 0 | 0 | 0 | 0 | 0 | 0 |
| Nov. 18 | @NYG | 0 | 0 | 0 | 0 | 0.0 | 0.0 | 0 | 0 | 0 | 0 | 0 | 0 | 0 | 0 | 0 | 1 | 1 | 0 |
| Nov. 25 | SF | 0 | 0 | 0 | 0 | 0.0 | 0.0 | 0 | 1 | 0 | 0 | 0 | 1 | 0 | 0 | 0 | 0 | 0 | 0 |
| Dec. 2 | CAR | 3 | 3 | 0 | 0 | 0.0 | 0.0 | 0 | 0 | 0 | 0 | 0 | 1 | 0 | 0 | 0 | 0 | 0 | 0 |
| Dec. 9 | NO | 4 | 3 | 1 | 0 | 0.0 | 0.0 | 0 | 0 | 0 | 0 | 0 | 0 | 0 | 0 | 0 | 0 | 0 | 0 |
| Dec. 16 | @BAL | 4 | 3 | 1 | 0 | 0.0 | 0.0 | 0 | 0 | 0 | 0 | 0 | 0 | 0 | 0 | 0 | 0 | 0 | 0 |
| Dec. 23 | @DAL | 0 | 0 | 0 | 0 | 0.0 | 0.0 | 0 | 0 | 0 | 0 | 0 | 0 | 0 | 0 | 0 | 0 | 0 | 0 |
| Dec. 30 | ATL | 4 | 3 | 1 | 0 | 0.0 | 0.0 | 0 | 0 | 0 | 0 | 0 | 1 | 0 | 0 | 0 | 0 | 0 | 0 |
| TOTALS | | 33 | 28 | 5 | 1 | 0.0 | 0.0 | 0 | 1 | 0 | 0 | 0 | 6 | 1 | 1 | 3 | 5 | 5 | 0 |

| 2017 | TACKLES | | | | | | | | | INTERCEPTIONS | | | | | | FUMBLES | | | ST Tackles | | |
|----------|---------|----|----|----|-----|-----|-----|----|---------|---------------|----|----|----|----|----|---------|----|---|---------------|--|--|
| DATE | OPP | Τ. | S | A | TFL | SK | YDS | QH | NO | YDS | LG | TD | PD | FF | FR | YDS | т. | S | A | | |
| Sept. 17 | CHI | 3 | 3 | 0 | 0 | 0.0 | 0.0 | 0 | 0 | 0 | 0 | 0 | 0 | 1 | 0 | 0 | 1 | 1 | 0 | | |
| Sept. 24 | @MIN | 3 | 3 | 0 | 0 | 0.0 | 0.0 | 0 | 0 | 0 | 0 | 0 | 1 | 0 | 0 | 0 | 0 | 0 | 0 | | |
| Oct. 1 | NYG | 0 | 0 | 0 | 0 | 0.0 | 0.0 | 0 | 0 | 0 | 0 | 0 | 0 | 0 | 0 | 0 | 0 | 0 | 0 | | |
| Oct. 5 | NE | 0 | 0 | 0 | 0 | 0.0 | 0.0 | 0 | 0 | 0 | 0 | 0 | 0 | 0 | 0 | 0 | 1 | 1 | 0 | | |
| Oct. 15 | @ARI | 0 | 0 | 0 | 0 | 0.0 | 0.0 | 0 | 0 | 0 | 0 | 0 | 0 | 0 | 0 | 0 | 0 | 0 | 0 | | |
| Oct. 22 | @BUF | 1 | 1 | 0 | 0 | 0.0 | 0.0 | 0 | 0 | 0 | 0 | 0 | 0 | 0 | 0 | 0 | 0 | 0 | 0 | | |
| Oct. 29 | CAR | 6 | 6 | 0 | 0 | 0.0 | 0.0 | 0 | 0 | 0 | 0 | 0 | 2 | 0 | 0 | 0 | 0 | 0 | 0 | | |
| Nov. 5 | @N0 | 9 | 4 | 5 | 0 | 0.0 | 0.0 | 0 | 0 | 0 | 0 | 0 | 0 | 0 | 0 | 0 | 0 | 0 | 0 | | |
| Nov. 12 | NYJ | 4 | 4 | 0 | 0 | 0.0 | 0.0 | 0 | 0 | 0 | 0 | 0 | 0 | 0 | 0 | 0 | 0 | 0 | 0 | | |
| Nov. 19 | @MIA | 5 | 5 | 0 | 0 | 0.0 | 0.0 | 0 | 0 | 0 | 0 | 0 | 0 | 1 | 1 | 0 | 0 | 0 | 0 | | |
| Nov. 26 | @ATL | 8 | 8 | 0 | 0 | 0.0 | 0.0 | 0 | 0 | 0 | 0 | 0 | 0 | 0 | 0 | 0 | 0 | 0 | 0 | | |
| Dec. 3 | @GB | 5 | 2 | 3 | 0 | 0.0 | 0.0 | 0 | 0 | 0 | 0 | 0 | 1 | 0 | 0 | 0 | 0 | 0 | 0 | | |
| Dec. 10 | DET | 8 | 5 | 3 | 0 | 0.0 | 0.0 | 0 | 0 | 0 | 0 | 0 | 0 | 0 | 0 | 0 | 0 | 0 | 0 | | |
| Dec. 18 | ATL | 4 | 4 | 0 | 0 | 0.0 | 0.0 | 0 | 0 | 0 | 0 | 0 | 0 | 0 | 0 | 0 | 0 | 0 | 0 | | |
| Dec. 24 | @CAR | | | | | | | | Inactiv | Э | | | | | | | | | | | |
| Dec. 31 | NO | 5 | 5 | 0 | 0 | 0.0 | 0.0 | 0 | 0 | 0 | 0 | 0 | 1 | 0 | 0 | 0 | 0 | 0 | 0 | | |
| TOTALS | | 61 | 50 | 11 | 0 | 0.0 | 0.0 | 0 | 0 | 0 | 0 | 0 | 5 | 2 | 1 | 0 | 2 | 2 | 0 | | |



X Selected in the second round (39th overall) of the 2016 NFL Draft by the Buccaneers.

AWARDS & ACCOLADES:

- x NFL Defensive Rookie of the Month (November 2016)
- X Pepsi Rookie of the Week IWeek 12, 2016).

CAREER HIGHLIGHTS:

- x Has played in 34 career games, with six starts, and recorded 34 tackles, including three for loss, 6.5 sacks, four forced fumbles and two passes defensed.
- x In 2016, finished sixth among NFL rookies with 5.5 sacks and third with three forced fumbles.
- x Named NFL Defensive Rookie of the Month in November 2016.
- x Recorded first career sack (Carson Palmer) at Arizona (9/1/168).
- x Made first career start vs. Denver (10/2/16).

2018 HIGHLIGHTS:

- x Played in 12 games and recorded three tackles.
- X Played in a reserve role in season-opening win at New Orleans (9/9).
- x Inactive vs. Philadelphia (9/16)
- X Did Not Play vs. Pittsburgh (9/24).
- x Inactive Games 4-5.
- x Played in a reserve role in win vs. Cleveland (10/21).
- X Played in a reserve role at Cincinnati (10/28).
- x Played on special teams at Carolina (11/4).
- x Posted one tackle vs. Washington (11/11).
- X Played in a reserve role at New York Giants (11/18).
- X Logged one tackle in win vs. San Francisco (11/25).
- x Played in a reserve role in win vs. Carolina (12/2).
- X Played on special teams Weeks 14-16.
- x Recorded one tackle vs. Atlanta (12/30).

COLLEGE:

x Played his redshirt junior campaign at Eastern Kentucky (2015), totaling 63 tackles, 22.5 tackles

- for loss, 11.5 sacks, three forced fumbles and two fumble recoveries.
- X Named FCS All-American by the Associated Press. STATS. Walter Camp Foundation and College Sporting News.
- x Chosen as the FCS National Defensive Performer of the Year by the College Football Performance Awards.
- x Ranked fourth in the FCS in tackles for loss (2.0 per game) and fifth in sacks (1.05 per game).
- x His 11.5 sacks are the fourth-most in a single season in Eastern Kentucky history.
- x Redshirted in 2014 after transferring from Ohio State, where he spent two seasons (2012-13), playing in 24 games, with 13 starts, 64 tackles, 15.5 tackles for loss, 9.0 sacks and one forced fumble.
- x Started all 13 games as a sophomore (2013), recording 52 tackles, 14.5 tackles for loss, 8.0 sacks and one forced fumble.
- x Earned first-team All-Big Ten Conference honors from the league media and second-team honors from the league's coaches after ranking second in the league in sacks (8.0) and sixth in tackles for loss (14.5).
- x As a true freshman (2012), played in 11 games, tallying 12 tackles and one sack.

PERSONAL:

- x Attended Bishop McDevitt High School (Harrisburg, Pennsylvania).
- x Played in the Under Armour All-American game, setting a record with 3.0 sacks.
- x Chosen as a Parade Magazine All-American, a five-start prospect, the No. 2 defensive end prospect in the country and a Top 5 prospect nationally by ESPNU and MaxPreps.
- x The No. 1 player in the state of Pennsylvania and the state's two-time big school defensive player of the year, along with the 2011 Pennsylvania Gatorade Player of the Year, an award recognizing high standards of academic achievement and exemplary character, in addition to athletics.
- x Named the Maxwell Football Club's national high school player of the year in 2011.
- x Son of Helen and Greg Spence, who have four biological children and five adopted sons.

- x His siblings include Ray, Rod, Greg, Malcolm, Alonzo, Alex, Tariq and Marcus.
- x His father played football at North Carolina State and one of his uncle's was a member of the school's 1974 national championship basketball team.
- X Born Noah Spence on January 8, 1994.

COMMUNITY:

- x In December 2016, visited patients battling illness at All Children's Hospital in St. Petersburg to raise their spirits during the holidays.
- x Along with the defensive line, purchased toys and hosted a surprise shopping spree for underprivileged families in the "D-Line Delivers Christmas" event.
- x In December 2016, congratulated Pizzo Elementary students and teachers for winning the Florida Dairy

- Council Defend Your Turf Challenge, hosting Play 60 drills and sharing the importance of a healthy diet.
- x In September 2016, represented the Buccaneers at the opening of "Glazer Family Field" at the Jackson Heights NFL YET Center.
- x In September 2016, visited Moffitt Cancer Center in Tampa to visit with families battling cancer and run Play 60 drills for the children of patients and staff.
- x In June 2016, hosted a Play 60 event for children from the Jackson Heights NFL Y.E.T. Center.
- x In June 2016, toured MacDill Air Force Base to greet military servicemen and servicewomen and learn about the important role that the base plays in the Tampa community and beyond.
- x In May 2016, went bowling with rookie or first-year firefighters and paramedics from the City of Tampa.

SPENCE'S CARFER STATISTICS

| TACKLES INTERCEPTIONS | | | | | | | | | | | | | | F | UMBL | ES | T. | ST ACKLI | ES |
|-----------------------|-----------|----|----|-----|------|------|-----|------|----|-----|----|----|----|----|------|-----|----|-------------|----|
| YEAR | TEAM | GP | GS | TOT | SOLO | ASST | SK | YDS | NO | YDS | LG | TD | PD | FF | FR | YDS | T | S | ı |
| 2016 | Tampa Bay | 16 | 3 | 22 | 16 | 6 | 5.5 | 33.5 | 0 | 0 | 0 | 0 | 2 | 3 | 0 | 0 | 0 | 0 | (|
| 2017 | Tampa Bay | 6 | 6 | 9 | 5 | 4 | 1.0 | 11.0 | 0 | 0 | 0 | 0 | 0 | 1 | 0 | 0 | 0 | 0 | (|
| 2018 | Tampa Bay | 12 | 0 | 3 | 2 | 1 | 0.0 | 0.0 | 0 | 0 | 0 | 0 | 0 | 0 | 0 | 0 | 0 | 0 | (|
| NFL To | tals | 34 | 9 | 34 | 23 | 11 | 6.5 | 44.5 | 0 | 0 | 0 | 0 | 2 | 4 | 0 | 0 | 0 | 0 | _ |

SPENCE'S GAME-BY-GAME STATISTICS

| 2018 | | т | ACKL | FS | | | | | | INTER | EPTIO | 24 | | | FUMBL | FS | т | ST Ackle | 25 |
|----------|------|----|------|----|-----|-----|-----|----|----------|-------|-------|----|----|----|-------|-----|---|-------------|----|
| DATE | OPP | Τ. | S | A | TFL | SK | YDS | QH | NO | YDS | LG | TD | PD | FF | FR | YDS | T | S | A |
| Sept. 9 | @N0 | 0 | 0 | 0 | 0 | 0.0 | 0.0 | 1 | 0 | 0 | 0 | 0 | 0 | 0 | 0 | 0 | 0 | 0 | 0 |
| Sept. 16 | PHI | | | | | | | | Inactiv | е | | | | | | | | | |
| Sept. 24 | PIT | | | | | | | D | id Not F | 'lav | | | | | | | | | |
| Sept. 30 | @CHI | | | | | | | | Inactiv | | | | | | | | | | |
| Oct. 14 | @ATL | | | | | | | | Inactiv | е | | | | | | | | | |
| Oct. 21 | CLE | 0 | 0 | 0 | 0 | 0.0 | 0.0 | 0 | 0 | 0 | 0 | 0 | 0 | 0 | 0 | 0 | 0 | 0 | 0 |
| Oct. 28 | @CIN | 0 | 0 | 0 | 0 | 0.0 | 0.0 | 0 | 0 | 0 | 0 | 0 | 0 | 0 | 0 | 0 | 0 | 0 | 0 |
| Nov. 4 | @CAR | 0 | 0 | 0 | 0 | 0.0 | 0.0 | 0 | 0 | 0 | 0 | 0 | 0 | 0 | 0 | 0 | 0 | 0 | 0 |
| Nov. 11 | WAS | 1 | 1 | 0 | 0 | 0.0 | 0.0 | 0 | 0 | 0 | 0 | 0 | 0 | 0 | 0 | 0 | 0 | 0 | 0 |
| Nov. 18 | @NYG | 0 | 0 | 0 | 0 | 0.0 | 0.0 | 0 | 0 | 0 | 0 | 0 | 0 | 0 | 0 | 0 | 0 | 0 | 0 |
| Nov. 25 | SF | 1 | 1 | 0 | 0 | 0.0 | 0.0 | 0 | 0 | 0 | 0 | 0 | 0 | 0 | 0 | 0 | 0 | 0 | 0 |
| Dec. 2 | CAR | 0 | 0 | 0 | 0 | 0.0 | 0.0 | 0 | 0 | 0 | 0 | 0 | 0 | 0 | 0 | 0 | 0 | 0 | 0 |
| Dec. 9 | NO | 0 | 0 | 0 | 0 | 0.0 | 0.0 | 0 | 0 | 0 | 0 | 0 | 0 | 0 | 0 | 0 | 0 | 0 | 0 |
| Dec. 16 | @BAL | 0 | 0 | 0 | 0 | 0.0 | 0.0 | 0 | 0 | 0 | 0 | 0 | 0 | 0 | 0 | 0 | 0 | 0 | 0 |
| Dec. 23 | @DAL | 0 | 0 | 0 | 0 | 0.0 | 0.0 | 0 | 0 | 0 | 0 | 0 | 0 | 0 | 0 | 0 | 0 | 0 | 0 |
| Dec. 30 | ATL | 1 | 0 | 1 | 0 | 0.0 | 0.0 | 0 | 0 | 0 | 0 | 0 | 0 | 0 | 0 | 0 | 0 | 0 | 0 |
| TOTALS | | 3 | 2 | 1 | 0 | 0.0 | 0.0 | 1 | 0 | 0 | 0 | 0 | 0 | 0 | 0 | 0 | 0 | 0 | 0 |

| 2017 | | Т | ACKLI | S | | | | | | INTERO | EPTIO | NS | | | FUMBL | ES | Т | ST ACKLE | S |
|----------|------|---|-------|---|-----|-----|------|------|---------|--------|-------|----|----|----|-------|-----|---|-------------|---|
| DATE | OPP | T | S | A | TFL | SK | YDS | QH | NO | YDS | LG | TD | PD | FF | FR | YDS | T | S | A |
| Sept. 17 | CHI | 2 | 2 | 0 | 0 | 1.0 | 11.0 | 1 | 0 | 0 | 0 | 0 | 0 | 1 | 0 | 0 | 0 | 0 | 0 |
| Sept. 24 | @MIN | 0 | 0 | 0 | 0 | 0.0 | 0.0 | 0 | 0 | 0 | 0 | 0 | 0 | 0 | 0 | 0 | 0 | 0 | 0 |
| Oct. 1 | NYG | 2 | 0 | 2 | 0 | 0.0 | 0.0 | 0 | 0 | 0 | 0 | 0 | 0 | 0 | 0 | 0 | 0 | 0 | 0 |
| Oct. 5 | NE | 2 | 1 | 1 | 0 | 0.0 | 0.0 | 0 | 0 | 0 | 0 | 0 | 0 | 0 | 0 | 0 | 0 | 0 | 0 |
| Oct. 15 | @ARI | 1 | 1 | 0 | 0 | 0.0 | 0.0 | 0 | 0 | 0 | 0 | 0 | 0 | 0 | 0 | 0 | 0 | 0 | 0 |
| Oct. 22 | @BUF | 2 | 1 | 1 | 1 | 0.0 | 0.0 | 0 | 0 | 0 | 0 | 0 | 0 | 0 | 0 | 0 | 0 | 0 | 0 |
| Oct. 29 | CAR | | | | | | | Inju | red Res | serve | | | | | | | | | |
| Nov. 5 | @N0 | | | | | | | Inju | red Res | serve | | | | | | | | | |
| Nov. 12 | NYJ | | | | | | | Inju | red Res | serve | | | | | | | | | |
| Nov. 19 | @MIA | | | | | | | Inju | red Res | serve | | | | | | | | | |
| Nov. 26 | @ATL | | | | | | | Inju | red Res | serve | | | | | | | | | |
| Dec. 3 | @GB | | | | | | | Inju | red Res | serve | | | | | | | | | |
| Dec. 10 | DET | | | | | | | Inju | red Res | serve | | | | | | | | | |
| Dec. 18 | ATL | | | | | | | Inju | red Res | serve | | | | | | | | | |
| Dec. 24 | @CAR | | | | | | | Inju | red Res | serve | | | | | | | | | |
| Dec. 31 | NO | | | | | | | Inju | red Res | serve | | | | | | | | | |
| TOTALS | | 9 | 5 | 4 | 1 | 1.0 | 11.0 | 1 | 0 | 0 | 0 | 0 | 0 | 1 | 0 | 0 | 0 | 0 | 0 |

| 2016 | | | | - | | | | | | INTER | FDTIO | uc. | | | | | | ST | |
|----------|------|----------|-------|----|-----|-----|------|----|----|--------|-------|-----|----|----|-------|-----|----|----------|----------|
| | | | ACKLI | | | | | | | INTERC | | | | | FUMBL | | | ACKLE | |
| DATE | OPP | <u> </u> | S | A_ | TFL | SK | YDS | QH | NO | YDS | LG | TD | PD | FF | FR | YDS | T_ | <u>s</u> | <u> </u> |
| Sept. 11 | @ATL | 0 | 0 | 0 | 0 | 0.0 | 0.0 | 0 | 0 | 0 | 0 | 0 | 0 | 0 | 0 | 0 | 0 | 0 | 0 |
| Sept. 18 | @ARI | 1 | 1 | 0 | 1 | 1.0 | 4.0 | 1 | 0 | 0 | 0 | 0 | 0 | 0 | 0 | 0 | 0 | 0 | 0 |
| Sept. 25 | LA | 0 | 0 | 0 | 0 | 0.0 | 0.0 | 0 | 0 | 0 | 0 | 0 | 0 | 0 | 0 | 0 | 0 | 0 | 0 |
| Oct. 2 | DEN | 0 | 0 | 0 | 0 | 0.0 | 0.0 | 0 | 0 | 0 | 0 | 0 | 0 | 0 | 0 | 0 | 0 | 0 | 0 |
| Oct. 10 | @CAR | 1 | 1 | 0 | 0 | 0.0 | 0.0 | 0 | 0 | 0 | 0 | 0 | 0 | 0 | 0 | 0 | 0 | 0 | 0 |
| Oct. 23 | @SF | 1 | 1 | 0 | 1 | 1.0 | 6.0 | 2 | 0 | 0 | 0 | 0 | 1 | 0 | 0 | 0 | 0 | 0 | 0 |
| Oct. 30 | OAK | 3 | 3 | 0 | 0 | 1.0 | 11.0 | 1 | 0 | 0 | 0 | 0 | 0 | 1 | 0 | 0 | 0 | 0 | 0 |
| Nov. 3 | ATL | 0 | 0 | 0 | 0 | 0.0 | 0.0 | 1 | 0 | 0 | 0 | 0 | 0 | 0 | 0 | 0 | 0 | 0 | 0 |
| Nov. 13 | CHI | 2 | 2 | 0 | 0 | 1.0 | 6.0 | 1 | 0 | 0 | 0 | 0 | 0 | 1 | 0 | 0 | 0 | 0 | 0 |
| Nov. 20 | @KC | 4 | 3 | 1 | 0 | 0.0 | 0.0 | 0 | 0 | 0 | 0 | 0 | 0 | 0 | 0 | 0 | 0 | 0 | 0 |
| Nov. 27 | SEA | 5 | 2 | 3 | 0 | 1.5 | 6.5 | 2 | 0 | 0 | 0 | 0 | 0 | 1 | 0 | 0 | 0 | 0 | 0 |
| Dec. 4 | @SD | 0 | 0 | 0 | 0 | 0.0 | 0.0 | 2 | 0 | 0 | 0 | 0 | 0 | 0 | 0 | 0 | 0 | 0 | 0 |
| Dec. 11 | NO | 0 | 0 | 0 | 0 | 0.0 | 0.0 | 1 | 0 | 0 | 0 | 0 | 1 | 0 | 0 | 0 | 0 | 0 | 0 |
| Dec. 18 | @DAL | 0 | 0 | 0 | 0 | 0.0 | 0.0 | 0 | 0 | 0 | 0 | 0 | 0 | 0 | 0 | 0 | 0 | 0 | 0 |
| Dec. 24 | @N0 | 2 | 1 | 1 | 0 | 0.0 | 0.0 | 0 | 0 | 0 | 0 | 0 | 0 | 0 | 0 | 0 | 0 | 0 | 0 |
| Jan. 1 | CAR | 3 | 2 | 1 | 0 | 0.0 | 0.0 | 1 | 0 | 0 | 0 | 0 | 0 | 0 | 0 | 0 | 0 | 0 | 0 |
| TOTALS | | 22 | 16 | 6 | 2 | 5.5 | 33.5 | 12 | 0 | 0 | 0 | 0 | 2 | 3 | 0 | 0 | 0 | 0 | 0 |



× Selected in the second round (53rd overall) of the 2018 NFL Draft by the Buccaneers.

2018 HIGHLIGHTS:

- x Has played in 11 games, with five starts, recording 29 tackles, including two for loss, and three passes defensed, while adding four special teams tackles.
- x Made NFL debut in season-opening win at New Orleans (9/9) and recorded four tackles.
- x Made first career start at the nickelback position in win vs. Philadelphia (9/16), recording five tackles, including one for loss, and a quarterback hit.
- x Started at nickelback, recorded eight tackles on defense and one on special teams and one pass defensed, vs. Pittsburgh (9/24).
- X Started at nickelback at Chicago (9/30), recording two tackles and one pass defensed.
- x Recording two tackles, including one for loss, one pass defensed and one quarterback back hit at Atlanta (10/14).
- x Started at nickelback in win vs. Cleveland (10/21) and recorded five tackles.
- x Started at nickelback at Cincinnati (10/28) and recorded two tackles before leaving the game with a foot injury.
- x Inactive Weeks 9-13 with a foot injury.
- x Returned to action on special teams vs. New Orleans (12/9).
- x Recorded one special teams tackle at Baltimore (12/16).
- x Played on special teams at Dallas (12/23).
- x Logged two special teams tackles vs. Atlanta (12/30).

COLLEGE:

- x In four-years at North Carolina (2014-17), totaled 199 tackles (11.5 for loss), 41 passes defensed, six interceptions (returned 21 yards), 3.0 sacks, three forced fumbles and three fumble recoveries.
- x Owns the Tar Heel record for passes defensed.
- x Named honorable mention All-ACC as a senior (2017), after starting all 12 games, recording 45 tackles (five for loss), 12 passes defensed and two sacks. Also returned 15 punts for 170 yards (11.3 avg.).
- x As a junior (2016), earned honorable mention All-ACC honors after registering 66 tackles (3.5 for loss), 11 passes defensed, three fumble recoveries and two forced fumbles.
- x Registered 62 tackles (2.5 for loss), 14 passes defensed, four interceptions, one forced fumble and one sack as a sophomore (2015), earning secondteam All-ACC distinction. His 18 passes defensed tied for the ACC lead.
- x During his true freshman season (2014), played in 12 games, tallying 26 tackles, four passes defensed and two interceptions.

PERSONAL:

- x Attended Yorktown High School (Arlington, Virginia).
- x Played in the Chesapeake Bowl in Virginia Beach, Virginia.
- x Twice named first-team All-Met by the Washington Post.
- x Son of Marvin Stewart Sr. and Rhonda Mayfield.

STEWART'S CAREER STATISTICS

| | | | | | TACKLES | ; | | | IN | TERCEP | TIONS | | | F | UMBL | ES | T | ST ACKLI | ES |
|---------|-----------|----|----|-----|---------|------|-----|-----|----|--------|-------|----|----|----|------|-----|---|-------------|----|
| YEAR | TEAM | GP | GS | TOT | SOLO | ASST | SK | YDS | NO | YDS | LG | TD | PD | FF | FR | YDS | T | S | Α |
| 2018 | Tampa Bay | 11 | 5 | 30 | 28 | 2 | 0.0 | 0.0 | 0 | 0 | 0 | 0 | 3 | 0 | 0 | 0 | 4 | 4 | 0 |
| NFL Tot | tals | 11 | 5 | 30 | 28 | 2 | 0.0 | 0.0 | 0 | 0 | 0 | 0 | 3 | 0 | 0 | 0 | 4 | 4 | 0 |

STEWART'S GAME-BY-GAME STATISTICS

| 2018 | | | | | | | | | | | | | | | | | | ST | |
|----------|------|----------|----------|----------|-----|-----|-----|----|----------|-------|----|----|----|----|-------|-----|----------|------|----------|
| | | | ACKLI | | | | | | | INTER | | | | | FUMBL | | | ACKL | |
| DATE | OPP | <u>T</u> | <u>s</u> | <u> </u> | TFL | SK | YDS | QH | NO | YDS | LG | TD | PD | FF | FR | YDS | <u> </u> | S | <u> </u> |
| Sept. 9 | @N0 | 4 | 4 | 0 | 0 | 0.0 | 0.0 | 0 | 0 | 0 | 0 | 0 | 0 | 0 | 0 | 0 | 0 | 0 | 0 |
| Sept. 16 | PHI | 5 | 4 | 1 | 1 | 0.0 | 0.0 | 1 | 0 | 0 | 0 | 0 | 0 | 0 | 0 | 0 | 0 | 0 | 0 |
| Sept. 24 | PIT | 8 | 8 | 0 | 0 | 0.0 | 0.0 | 0 | 0 | 0 | 0 | 0 | 1 | 0 | 0 | 0 | 1 | 1 | 0 |
| Sept. 30 | @CHI | 2 | 2 | 0 | 0 | 0.0 | 0.0 | 0 | 0 | 0 | 0 | 0 | 1 | 0 | 0 | 0 | 0 | 0 | 0 |
| Oct. 14 | @ATL | 2 | 2 | 0 | 1 | 0.0 | 0.0 | 1 | 0 | 0 | 0 | 0 | 1 | 0 | 0 | 0 | 0 | 0 | 0 |
| Oct. 21 | CLE | 6 | 5 | 1 | 0 | 0.0 | 0.0 | 0 | 0 | 0 | 0 | 0 | 0 | 0 | 0 | 0 | 0 | 0 | 0 |
| Oct. 28 | @CIN | 2 | 2 | 0 | 0 | 0.0 | 0.0 | 0 | 0 | 0 | 0 | 0 | 0 | 0 | 0 | 0 | 0 | 0 | 0 |
| Nov. 4 | @CAR | | | | | | | | Inactive | | | | | | | | | | |
| Nov. 11 | WAS | | | | | | | | Inactive | | | | | | | | | | |
| Nov. 18 | @NYG | | | | | | | | Inactive | | | | | | | | | | |
| Nov. 25 | SF | | | | | | | | Inactive | | | | | | | | | | |
| Dec. 2 | CAR | | | | | | | | Inactive | | | | | | | | | | |
| Dec. 9 | NO | 0 | 0 | 0 | 0 | 0.0 | 0.0 | 0 | 0 | 0 | 0 | 0 | 0 | 0 | 0 | 0 | 0 | 0 | 0 |
| Dec. 16 | @BAL | 0 | 0 | 0 | 0 | 0.0 | 0.0 | 0 | 0 | 0 | 0 | 0 | 0 | 0 | 0 | 0 | 1 | 1 | 0 |
| Dec. 23 | @DAL | 0 | 0 | 0 | 0 | 0.0 | 0.0 | 0 | 0 | 0 | 0 | 0 | 0 | 0 | 0 | 0 | 0 | 0 | 0 |
| Dec. 30 | ATL | 1 | 1 | 0 | 0 | 0.0 | 0.0 | 0 | 0 | 0 | 0 | 0 | 0 | 0 | 0 | 0 | 2 | 2 | 0 |
| TOTALS | | 30 | 28 | 2 | 2 | 0.0 | 0.0 | 2 | 0 | 0 | 0 | 0 | 3 | 0 | 0 | 0 | 4 | 4 | 0 |



ACQUIRED BY BUCS:

x Signed by Tampa Bay off of the Carolina Panthers practice squad on November 30, 2015.

ORIGINALLY ENTERED NFL:

x Originally entered the league as a college free agent with the Carolina Panthers on May 16, 2014.

TRANSACTIONS:

- x Signed by Carolina on May 16, 2014. Waived on August 30, 2014.
- x Signed to Carolina's practice squad on September 1, 2014. Promoted to active roster on October 18, 2014. Waived on September 5, 2015.
- x Re-signed to Carolina's practice squad on September 6, 2014. Signed to Tampa Bay's active roster on November 30, 2015.

CAREER HIGHLIGHTS:

- x Entered the NFL with Carolina before joining the Buccaneers in 2015.
- x Has played in 60 career games, with 17 starts, registering 71 tackles, two sacks, one interception, six passes defensed and three forced fumbles on defense. Has added 14 tackles and one fumble recovery (for a touchdown) on special teams.
- X Notched first career interception (Drew Brees) vs. New Orleans (12/9/18).
- x Recovered a fumble in the end zone following a kickoff for a touchdown on the game's final play to seal a 30-20 Buccaneers win at Miami (11/19/17).
- x Registered first career sack (Tom Brady) and forced a fumble on the play, which was recovered by the Buccaneers, vs. New England (10/5/17).

2018 HIGHLIGHTS:

- x Elected special teams captain by teammates.
- X Played in 15 games, with 10 starts, recording 57 tackles, including four for loss, five passes defensed, one sack, one interception and one forced fumble. Also added three special teams tackles.
- Served as primary SAM linebacker and led team with 24 special teams snaps in season-opening win at New Orleans (9/9).
- Recorded one pass defensed in win vs. Philadelphia (9/16).
- Served as captain vs. Pittsburgh (9/24) and recorded one tackle.
- x Logged one tackle on defense and one on special teams at Chicago (9/30).
- x Started and posted three tackles at Atlanta (10/14).
- Notched one sack and six tackles in win vs. Cleveland (10/21).
- x Started at Cincinnati (10/28) and recorded three tackles
- x Led team with nine tackles at Carolina (11/4).
- x Collected four tackles, including two for loss, vs. Washington (11/11).
- x Tallied six tackles and a forced fumble at New York Giants (11/18).
- x Started in win vs. San Francisco (11/25), recording one tackle and one pass defensed.
- x Started in win vs. Carolina (12/2), recording four tackles and one pass defensed.

- x Recorded first career interception (Drew Brees), while adding six tackles, in start vs. New Orleans (12/9).
- x Inactive in Week 15.
- x Collected five tackles, including one for loss, and a pass defensed at Dallas (12/23).
- Notched seven tackles vs. Atlanta (12/30).

COLLEGE/PERSONAL:

- x Spent final two seasons (2012-13) at Florida Atlantic, following two years at Eastern Arizona Community College.
- x Played in 24 games, with 18 starts for FAU, totaling 150 tackles, 13.5 tackles for loss, 3.5 sacks, two interceptions, two passes defensed, one forced fumble and one fumble recovery.
- x Earned All-Conference USA honorable mention as a senior (2013), starting 11-of-12 games, tallying 75 tackles, eight tackles for loss, 2.5 sacks, one pass defensed, one forced fumble and one fumble recovery.
- x Part of a defense that led the conference and ranked 11th in the nation in total defense.
- x In his first year at FAU (2012), played in 12 games with seven starts, notching 75 tackles, 5.5 tackles for loss, one sack and two interceptions, tving for the team lead.
- x As a sophomore (2011), named first-team All-Arizona Community College Athletic Conference after registering 85 tackles, 5.5 sacks and two forced fumbles.
- x Majored in general studies.
- x Attended Lake Gibson High School (Lakeland, Florida).
- x Born Adarius Glanton on September 21, 1990 in Bartow, Florida.

TAYLOR'S CAREER STATISTICS

| | | | | | TACKLES | 3 | | | IN. | TERCEP | TIONS | | | F | UMBL | ES | T | ST ACKLE | ES |
|---------|-----------|----|----|-----|---------|------|-----|-----|-----|--------|-------|----|----|----|------|-----|----|-------------|----|
| YEAR | TEAM | GP | GS | TOT | SOLO | ASST | SK | YDS | NO | YDS | LG | TD | PD | FF | FR | YDS | T | S | A |
| 2014 | Carolina | 10 | 2 | 9 | 5 | 4 | 0.0 | 0.0 | 0 | 0 | 0 | 0 | 0 | 1 | 0 | 0 | 3 | 3 | 0 |
| 2015 | Tampa Bay | 5 | 0 | 0 | 0 | 0 | 0.0 | 0.0 | 0 | 0 | 0 | 0 | 0 | 0 | 0 | 0 | 0 | 0 | 0 |
| 2016 | Tampa Bay | 16 | 0 | 9 | 8 | 1 | 0.0 | 0.0 | 0 | 0 | 0 | 0 | 0 | 0 | 0 | 0 | 5 | 4 | 1 |
| 2017 | Tampa Bay | 14 | 4 | 26 | 19 | 7 | 1.0 | 4.0 | 0 | 0 | 0 | 0 | 1 | 1 | 1 | 0 | 5 | 3 | 2 |
| 2018 | Tampa Bay | 15 | 10 | 57 | 39 | 18 | 1.0 | 1.0 | 1 | 7 | 7 | 0 | 5 | 1 | 0 | 0 | 3 | 3 | 0 |
| NFL Tot | tals | 60 | 16 | 101 | 71 | 30 | 2.0 | 5.0 | 1 | 7 | 7 | 0 | 6 | 3 | 1 | 0 | 16 | 13 | 3 |
| PLAYOR | FS | | | | | | | | | | | | | | | | | ST | |
| | | | | | TACKLES | S | | | IN. | TERCEP | TIONS | | | F | UMBL | ES | T | ACKLE | ES |
| YEAR | TEAM | GP | GS | TOT | SOLO | ASST | SK | YDS | NO | YDS | LG | TD | PD | FF | FR | YDS | T | S | A |
| 2014 | Carolina | 2 | 1 | 1 | 0 | 1 | 0.0 | 0.0 | 0 | 0 | 0 | 0 | 0 | 0 | 0 | 0 | 0 | 0 | 0 |
| Postse | ason | 2 | 1 | 1 | n | 1 | 0.0 | 0.0 | n | n | n | n | n | n | n | | n | n | 0 |

ADDITIONAL STATS

FR-TD: 1, at Miami, 11/19/17

TAYLOR'S GAME-BY-GAME STATISTICS

| 2018 | | | | | | | | | | | | | | | | | | ST | |
|----------|------|----------|------|----|-----|-----|-----|----|---------|-------|----|----|----|----|-------|-----|----|-------|----|
| | | T | ACKL | ES | | | | | | INTER | | | | | FUMBL | | T. | ACKLE | :S |
| DATE | OPP | <u>T</u> | S | A | TFL | SK | YDS | QH | NO | YDS | LG | TD | PD | FF | FR | YDS | T_ | S | A_ |
| Sept. 9 | @N0 | 1 | 1 | 0 | 0 | 0.0 | 0.0 | 0 | 0 | 0 | 0 | 0 | 0 | 0 | 0 | 0 | 0 | 0 | 0 |
| Sept. 16 | PHI | 0 | 0 | 0 | 0 | 0.0 | 0.0 | 0 | 0 | 0 | 0 | 0 | 1 | 0 | 0 | 0 | 0 | 0 | 0 |
| Sept. 24 | PIT | 1 | 1 | 0 | 0 | 0.0 | 0.0 | 0 | 0 | 0 | 0 | 0 | 0 | 0 | 0 | 0 | 0 | 0 | 0 |
| Sept. 30 | @CHI | 1 | 1 | 0 | 0 | 0.0 | 0.0 | 0 | 0 | 0 | 0 | 0 | 0 | 0 | 0 | 0 | 1 | 1 | 0 |
| Oct. 14 | @ATL | 3 | 2 | 1 | 0 | 0.0 | 0.0 | 0 | 0 | 0 | 0 | 0 | 0 | 0 | 0 | 0 | 1 | 1 | 0 |
| Oct. 21 | CLE | 6 | 4 | 2 | 1 | 1.0 | 1.0 | 1 | 0 | 0 | 0 | 0 | 0 | 0 | 0 | 0 | 1 | 1 | 0 |
| Oct. 28 | @CIN | 3 | 2 | 1 | 0 | 0.0 | 0.0 | 0 | 0 | 0 | 0 | 0 | 0 | 0 | 0 | 0 | 0 | 0 | 0 |
| Nov. 4 | @CAR | 9 | 4 | 5 | 0 | 0.0 | 0.0 | 0 | 0 | 0 | 0 | 0 | 0 | 0 | 0 | 0 | 0 | 0 | 0 |
| Nov. 11 | WAS | 4 | 3 | 1 | 2 | 0.0 | 0.0 | 0 | 0 | 0 | 0 | 0 | 0 | 0 | 0 | 0 | 0 | 0 | 0 |
| Nov. 18 | @NYG | 6 | 4 | 2 | 0 | 0.0 | 0.0 | 0 | 0 | 0 | 0 | 0 | 0 | 1 | 0 | 0 | 0 | 0 | 0 |
| Nov. 25 | SF | 1 | 1 | 0 | 0 | 0.0 | 0.0 | 0 | 0 | 0 | 0 | 0 | 1 | 0 | 0 | 0 | 0 | 0 | 0 |
| Dec. 2 | CAR | 4 | 4 | 0 | 0 | 0.0 | 0.0 | 0 | 0 | 0 | 0 | 0 | 1 | 0 | 0 | 0 | 0 | 0 | 0 |
| Dec. 9 | NO | 6 | 4 | 2 | 0 | 0.0 | 0.0 | 0 | 1 | 7 | 7 | 0 | 1 | 0 | 0 | 0 | 0 | 0 | 0 |
| Dec. 16 | @BAL | | | | | | | | Inactiv | е | | | | | | | | | |
| Dec. 23 | @DAL | 5 | 4 | 1 | 1 | 0.0 | 0.0 | 0 | 0 | 0 | 0 | 0 | 1 | 0 | 0 | 0 | 0 | 0 | 0 |
| Dec. 30 | ATL | 7 | 4 | 3 | 0 | 0.0 | 0.0 | 0 | 0 | 0 | 0 | 0 | 0 | 0 | 0 | 0 | 0 | 0 | 0_ |
| TOTALS | | 57 | 39 | 18 | 4 | 1.0 | 1.0 | 1 | 1 | 7 | 7 | 0 | 5 | 1 | 0 | 0 | 3 | 3 | 0 |

| 2017 | | | | | | | | | | | | | | | | | | ST | |
|----------|------|----|-------|----|-----|-----|-----|------|---------|--------|----|----|----|----|-------|-----|----|-------|----|
| | | T. | ACKLI | ES | | | | | | INTERO | | NS | | | FUMBL | | T. | ACKLE | :S |
| DATE | OPP | T_ | S | Α | TFL | SK | YDS | QH | NO | YDS | LG | TD | PD | FF | FR | YDS | T | S | A_ |
| Sept. 17 | CHI | 2 | 2 | 0 | 0 | 0.0 | 0.0 | 1 | 0 | 0 | 0 | 0 | 0 | 0 | 0 | 0 | 0 | 0 | 0 |
| Sept. 24 | @MIN | 7 | 4 | 3 | 0 | 0.0 | 0.0 | 0 | 0 | 0 | 0 | 0 | 0 | 0 | 0 | 0 | 1 | 0 | 1 |
| Oct. 1 | NYG | 6 | 4 | 2 | 0 | 0.0 | 0.0 | 0 | 0 | 0 | 0 | 0 | 1 | 0 | 0 | 0 | 0 | 0 | 0 |
| Oct. 5 | NE | 7 | 6 | 1 | 0 | 1.0 | 4.0 | 1 | 0 | 0 | 0 | 0 | 0 | 1 | 0 | 0 | 0 | 0 | 0 |
| Oct. 15 | @ARI | 0 | 0 | 0 | 0 | 0.0 | 0.0 | 0 | 0 | 0 | 0 | 0 | 0 | 0 | 0 | 0 | 0 | 0 | 0 |
| Oct. 22 | @BUF | 0 | 0 | 0 | 0 | 0.0 | 0.0 | 0 | 0 | 0 | 0 | 0 | 0 | 0 | 0 | 0 | 0 | 0 | 0 |
| Oct. 29 | CAR | 1 | 1 | 0 | 0 | 0.0 | 0.0 | 0 | 0 | 0 | 0 | 0 | 0 | 0 | 0 | 0 | 0 | 0 | 0 |
| Nov. 5 | @N0 | 0 | 0 | 0 | 0 | 0.0 | 0.0 | 0 | 0 | 0 | 0 | 0 | 0 | 0 | 0 | 0 | 0 | 0 | 0 |
| Nov. 12 | NYJ | 0 | 0 | 0 | 0 | 0.0 | 0.0 | 0 | 0 | 0 | 0 | 0 | 0 | 0 | 0 | 0 | 0 | 0 | 0 |
| Nov. 19 | @MIA | 0 | 0 | 0 | 0 | 0.0 | 0.0 | 0 | 0 | 0 | 0 | 0 | 0 | 0 | 1 | 0 | 2 | 1 | 1 |
| Nov. 26 | @ATL | 0 | 0 | 0 | 0 | 0.0 | 0.0 | 0 | 0 | 0 | 0 | 0 | 0 | 0 | 0 | 0 | 0 | 0 | 0 |
| Dec. 3 | @GB | 0 | 0 | 0 | 0 | 0.0 | 0.0 | 0 | 0 | 0 | 0 | 0 | 0 | 0 | 0 | 0 | 0 | 0 | 0 |
| Dec. 10 | DET | 0 | 0 | 0 | 0 | 0.0 | 0.0 | 0 | 0 | 0 | 0 | 0 | 0 | 0 | 0 | 0 | 1 | 1 | 0 |
| Dec. 18 | ATL | 3 | 2 | 1 | 0 | 0.0 | 0.0 | 0 | 0 | 0 | 0 | 0 | 0 | 0 | 0 | 0 | 1 | 1 | 0 |
| Dec. 24 | @CAR | | | | | | | Inju | red Res | serve | | | | | | | | | |
| Dec. 31 | NO | | | | | | | Inju | red Res | serve | | | | | | | | | |
| TOTALS | | 26 | 19 | 7 | 0 | 1.0 | 4.0 | 2 | 0 | 0 | 0 | 0 | 1 | 1 | 1 | 0 | 5 | 3 | 2 |

| 2016 | | | | | | | | | | | | | | | | | | ST | ` |
|----------|------|---|------|----|-----|-----|-----|----|----|-------|-------|----|----|----|-------|-----|----|-------|----|
| | | T | ACKL | ES | | | | | | INTER | EPTIO | NS | | | FUMBL | ES | T. | ACKLE | S |
| DATE | OPP | T | S | Α | TFL | SK | YDS | QH | NO | YDS | LG | TD | PD | FF | FR | YDS | T | S | Α_ |
| Sept. 11 | @ATL | 0 | 0 | 0 | 0 | 0.0 | 0.0 | 0 | 0 | 0 | 0 | 0 | 0 | 0 | 0 | 0 | 2 | 2 | 0 |
| Sept. 18 | @ARI | 0 | 0 | 0 | 0 | 0.0 | 0.0 | 0 | 0 | 0 | 0 | 0 | 0 | 0 | 0 | 0 | 0 | 0 | 0 |
| Sept. 25 | LA | 0 | 0 | 0 | 0 | 0.0 | 0.0 | 0 | 0 | 0 | 0 | 0 | 0 | 0 | 0 | 0 | 0 | 0 | 0 |
| Oct. 2 | DEN | 0 | 0 | 0 | 0 | 0.0 | 0.0 | 0 | 0 | 0 | 0 | 0 | 0 | 0 | 0 | 0 | 0 | 0 | 0 |
| Oct. 10 | @CAR | 0 | 0 | 0 | 0 | 0.0 | 0.0 | 0 | 0 | 0 | 0 | 0 | 0 | 0 | 0 | 0 | 0 | 0 | 0 |
| Oct. 23 | @SF | 0 | 0 | 0 | 0 | 0.0 | 0.0 | 0 | 0 | 0 | 0 | 0 | 0 | 0 | 0 | 0 | 0 | 0 | 0 |
| Oct. 30 | OAK | 0 | 0 | 0 | 0 | 0.0 | 0.0 | 0 | 0 | 0 | 0 | 0 | 0 | 0 | 0 | 0 | 0 | 0 | 0 |
| Nov. 3 | ATL | 6 | 6 | 0 | 0 | 0.0 | 0.0 | 0 | 0 | 0 | 0 | 0 | 0 | 0 | 0 | 0 | 0 | 0 | 0 |
| Nov. 13 | CHI | 3 | 2 | 1 | 0 | 0.0 | 0.0 | 0 | 0 | 0 | 0 | 0 | 0 | 0 | 0 | 0 | 0 | 0 | 0 |
| Nov. 20 | @KC | 0 | 0 | 0 | 0 | 0.0 | 0.0 | 0 | 0 | 0 | 0 | 0 | 0 | 0 | 0 | 0 | 1 | 1 | 0 |
| Nov. 27 | SEA | 0 | 0 | 0 | 0 | 0.0 | 0.0 | 0 | 0 | 0 | 0 | 0 | 0 | 0 | 0 | 0 | 0 | 0 | 0 |
| Dec. 4 | @SD | 0 | 0 | 0 | 0 | 0.0 | 0.0 | 0 | 0 | 0 | 0 | 0 | 0 | 0 | 0 | 0 | 0 | 0 | 0 |
| Dec. 11 | NO | 0 | 0 | 0 | 0 | 0.0 | 0.0 | 0 | 0 | 0 | 0 | 0 | 0 | 0 | 0 | 0 | 0 | 0 | 0 |
| Dec. 18 | @DAL | 0 | 0 | 0 | 0 | 0.0 | 0.0 | 0 | 0 | 0 | 0 | 0 | 0 | 0 | 0 | 0 | 1 | 0 | 1 |
| Dec. 24 | @N0 | 0 | 0 | 0 | 0 | 0.0 | 0.0 | 0 | 0 | 0 | 0 | 0 | 0 | 0 | 0 | 0 | 1 | 1 | 0 |
| Jan. 1 | CAR | 0 | 0 | 0 | 0 | 0.0 | 0.0 | 0 | 0 | 0 | 0 | 0 | 0 | 0 | 0 | 0 | 0 | 0 | 0_ |
| TOTALS | | 9 | 8 | 1 | 0 | 0.0 | 0.0 | 0 | 0 | 0 | 0 | 0 | 0 | 0 | 0 | 0 | 5 | 4 | 1 |
| | | | | | | | | | | | | | | | | | | | |

| 2014 (W/ | CAROLINA) | | ACKL | re | | | | | | INTERO | FDTIO | NC. | | | FUMBL | re . | | ST ACKLE | |
|--------------------|------------|----|-----------|---------|-----|-----|-----|----|----|----------------------|-------|----------|----|----|-------|------|----|-------------|---------|
| DATE | OPP | т' | AUNL S | ES A | TFL | SK | YDS | OH | NO | YDS | LG | NS TD | PD | FF | FR | YDS | т" | AUNLI S | ES A |
| | @TB | | | | | JI | 100 | | | | | -10 | 10 | | 110 | 100 | | <u> </u> | |
| Sept. 7 | | | | | | | | | | ce Squa | | | | | | | | | |
| Sept. 14 | DET PIT | | | | | | | | | ce Squa | | | | | | | | | |
| Sept. 21 | @BAL | | | | | | | | | ce Squa | | | | | | | | | |
| Sept. 28 Oct. 5 | CHI | | | | | | | | | ce Squar ce Squar | | | | | | | | | |
| Oct. 12 | @CIN | | | | | | | | | ce Squar ce Squar | | | | | | | | | |
| Oct. 12 | @GB | 0 | 0 | 0 | 0 | 0.0 | 0.0 | 0 | 0 | n Squar | 0 | 0 | 0 | 0 | 0 | 0 | 0 | 0 | 0 |
| Oct. 19 | SFA | 0 | 0 | 0 | 0 | 0.0 | 0.0 | 0 | 0 | 0 | 0 | 0 | 0 | 0 | 0 | 0 | 0 | 0 | 0 |
| Oct. 30 | NO NO | 0 | 0 | 0 | 0 | 0.0 | 0.0 | 0 | 0 | 0 | 0 | 0 | 0 | 0 | 0 | 0 | 0 | 0 | 0 |
| Nov. 10 | @PHI | 0 | 0 | 0 | 0 | 0.0 | 0.0 | 0 | 0 | 0 | 0 | 0 | 0 | 0 | 0 | 0 | 0 | 0 | 0 |
| Nov. 16 | ATL | 0 | 0 | 0 | 0 | 0.0 | 0.0 | 0 | 0 | 0 | 0 | 0 | 0 | 0 | 0 | 0 | 0 | 0 | 0 |
| Nov. 30 | @MIN | 0 | 0 | 0 | 0 | 0.0 | 0.0 | 0 | 0 | 0 | 0 | 0 | 0 | 0 | 0 | 0 | 0 | 0 | 0 |
| Dec. 7 | @N0 | 0 | 0 | 0 | 0 | 0.0 | 0.0 | 0 | 0 | 0 | 0 | 0 | 0 | 0 | 0 | 0 | 1 | 1 | 0 |
| Dec. 14 | TB | 0 | 0 | 0 | 0 | 0.0 | 0.0 | 0 | 0 | 0 | 0 | 0 | 0 | 0 | 0 | 0 | 0 | 0 | 0 |
| Dec. 21 | CLE | 5 | 2 | 3 | 1 | 0.0 | 0.0 | 0 | 0 | 0 | 0 | 0 | 0 | 0 | 0 | 0 | 1 | 1 | 0 |
| Dec. 28 | @ATL | 4 | 3 | 1 | 0 | 0.0 | 0.0 | 0 | 0 | 0 | 0 | 0 | 0 | 1 | 0 | 0 | 1 | i | 0 |
| TOTALS | | 9 | 5 | 4 | 1 | 0.0 | 0.0 | 0 | 0 | 0 | 0 | 0 | 0 | 1 | 0 | Ō | 3 | 3 | Ō |
| PLAYOFFS | | | | | | | | | | | | | | | | | | | |
| Jan. 10 | ARI | 0 | 0 | 0 | 0 | 0.0 | 0.0 | 0 | 0 | 0 | 0 | 0 | 0 | 0 | 0 | 0 | 0 | 0 | 0 |
| Jan. 18 | @SEA | 1 | 0 | 1 | 0 | 0.0 | 0.0 | 0 | 0 | 0 | 0 | 0 | 0 | 0 | 0 | 0 | 0 | 0 | 0 |
| TOTALS | | 1 | 0 | 1 | 0 | 0.0 | 0.0 | 0 | 0 | 0 | 0 | 0 | 0 | 0 | 0 | 0 | 0 | 0 | 0 |



x Signed by Tampa Bay on March 16, 2018 as an unrestricted free agent from the Chicago Bears.

ORIGINALLY ENTERED NFL:

x Originally entered the NFL as a college free agent with the Houston Texans on May 18, 2010.

CAREER HIGHLIGHTS:

- X Played with Denver (2011-14), San Diego (2015) and Chicago (2015-17) before coming to Tampa Bay.
- x Has played in 95 career regular season games, with 24 starts, totaling 125 tackles, seven tackles for loss, 4.5 sacks, and one fumble recovery.

- x Played in six career postseason contests, registering six tackles.
- x Recorded a career-high five tackles at Detroit (12/11/16), which he matched in a different contest vs. the Lions (11/19/17).
- X Notched first career sack against Washington (12/13/15).
- x Recovered first career fumble at Oakland (12/6).
- X Made first career start at Atlanta (9/17/12).
- x Made NFL debut against Oakland (9/12/11).

2018 HIGHLIGHTS:

x Spent the season on Injured Reserve.

COLLEGE/PERSONAL:

- x Played four seasons at Wyoming (2005-09), starting 38-of-48 games played, totaling 162 tackles, 20.5 tackles for loss, 10.5 sacks and two forced fumbles.
- x Three-time All-Mountain West Conference selection.
- x Named Defensive MVP of the 2009 New Mexico Bowl after notching two sacks and one forced fumble in a 35-28 double-overtime win against Fresno State.

- x A two-time first-team all-state selection at Eaton High School (Eaton, Colorado).
- x 2A state champion wrestler (215-pound class) as a senior.
- x Wife, Corey Cogdell, has competed in past three Summer Olympic games in trapshooting, earning bronze in 2008.
- x Born Mitch Unrein in Eaton, Colorado on March 25,

| | | | | | TACKLES | 3 | | | INT | ERCEP | rions | | F | UMBLE | S | |
|---------|---------|----|----|-----|---------|-------|-------|---------|-----|-------|-------|----|----|-------|-------|-----|
| YEAR | TEAM | GP | GS | TOT | SOLO | ASST | SK | YDS | NO | YDS | LG | TD | PD | FF | FR | YDS |
| 2011 | Denver | 14 | 0 | 7 | 5 | 2 | 0.0 | 0.0 | 0 | 0 | 0 | 0 | 0 | 0 | 0 | 0 |
| 2012 | Denver | 16 | 2 | 20 | 12 | 8 | 0 | 0 | 0 | 0 | 0 | 0 | 0 | 0 | 1 | 0 |
| 2013 | Denver | 16 | 1 | 20 | 15 | 5 | 0.0 | 0.0 | 0 | 0 | 0 | 0 | 0 | 0 | 0 | 0 |
| 2014 | Denver | 8 | 0 | 1 | 1 | 0 | 0.0 | 0.0 | 0 | 0 | 0 | 0 | 0 | 0 | 0 | 0 |
| 2015 | SD/CHI | 16 | 4 | 19 | 16 | 3 | 1.0 | 6.0 | 0 | 0 | 0 | 0 | 0 | 0 | 0 | 0 |
| 2016 | Chicago | 13 | 9 | 26 | 12 | 14 | 1.0 | 3.0 | 0 | 0 | 0 | 0 | 0 | 0 | 0 | 0 |
| 2017 | Chicago | 12 | 8 | 32 | 25 | 7 | 2.5 | 6.5 | 0 | 0 | 0 | 0 | 0 | 0 | 0 | 0 |
| NFL Tot | als | 95 | 24 | 125 | 86 | 39 | 4.5 | 15.5 | 0 | 0 | 0 | 0 | 0 | 0 | 1 | 0 |
| PLAYOF | FS | | | | | | | | | | | | | | | |
| | | | | | TACKLES | - | | | | ERCEP | TIONS | | | - | UMBLE | |
| YEAR | TEAM | GP | GS | TOT | SOLO | ASST | SK | YDS | NO | YDS | LG | TD | PD | FF | FR | YDS |
| 2011 | Denver | 2 | 0 | 1 | 0 | 1 | 0.0 | 0.0 | 0 | 0 | 0 | 0 | 0 | 0 | 0 | 0 |
| 2012 | Denver | 1 | 0 | 3 | 1 | 2 | 0.0 | 0.0 | 0 | 0 | 0 | 0 | 0 | 0 | 0 | 0 |
| 2013 | Denver | 3 | 0 | 2 | 1 | 1 | 0.0 | 0.0 | 0 | 0 | 0 | 0 | 0 | 0 | 0 | 0 |
| Postsea | ason | 6 | 0 | 6 | 2 | 4 | 0.0 | 0.0 | 0 | 0 | 0 | 0 | 0 | 0 | 0 | 0 |
| | | | | | | SINGL | E-GAN | ME HIGH | IS | | | | | | | |

UNREIN'S GAME-BY-GAME STATISTICS

| 2017 (W/ | CHICAGO) | | | | | | | | | | | | | | | | | ST | |
|----------|----------|----|------|----|-----|-----|-----|------|--------|-------|-------|----|----|----|-------|-----|---|-------|-----|
| | | T | ACKL | ES | | | | | | INTER | EPTIO | NS | | 1 | FUMBL | ES | T | ACKLE | S |
| DATE | OPP | T | S | Α | TFL | SK | YDS | QH | NO | YDS | LG | TD | PD | FF | FR | YDS | T | S | _A_ |
| Sept. 10 | ATL | 2 | 1 | 1 | 0 | 0.0 | 0.0 | 0 | 0 | 0 | 0 | 0 | 0 | 0 | 0 | 0 | 0 | 0 | 0 |
| Sept. 17 | @TB | 4 | 3 | 1 | 1 | 0.0 | 0.0 | 1 | 0 | 0 | 0 | 0 | 0 | 0 | 0 | 0 | 0 | 0 | 0 |
| Sept. 24 | PIT | 1 | 1 | 0 | 0 | 0.0 | 0.0 | 0 | 0 | 0 | 0 | 0 | 0 | 0 | 0 | 0 | 0 | 0 | 0 |
| Sept. 28 | @GB | 2 | 0 | 2 | 0 | 0.0 | 0.0 | 0 | 0 | 0 | 0 | 0 | 0 | 0 | 0 | 0 | 0 | 0 | 0 |
| Oct. 9 | MIN | 3 | 3 | 0 | 0 | 0.0 | 0.0 | 0 | 0 | 0 | 0 | 0 | 0 | 0 | 0 | 0 | 0 | 0 | 0 |
| Oct. 15 | @BAL | 2 | 2 | 0 | 0 | 0.0 | 0.0 | 0 | 0 | 0 | 0 | 0 | 0 | 0 | 0 | 0 | 0 | 0 | 0 |
| Oct. 22 | CAR | 3 | 2 | 1 | 0 | 0.5 | 0.5 | 1 | 0 | 0 | 0 | 0 | 0 | 0 | 0 | 0 | 0 | 0 | 0 |
| Oct. 29 | @N0 | 4 | 4 | 0 | 1 | 1.0 | 5.0 | 1 | 0 | 0 | 0 | 0 | 0 | 0 | 0 | 0 | 0 | 0 | 0 |
| Nov. 12 | GB | 2 | 2 | 0 | 0 | 0.0 | 0.0 | 0 | 0 | 0 | 0 | 0 | 0 | 0 | 0 | 0 | 0 | 0 | 0 |
| Nov. 19 | DET | 5 | 4 | 1 | 2 | 1.0 | 1.0 | 1 | 0 | 0 | 0 | 0 | 0 | 0 | 0 | 0 | 0 | 0 | 0 |
| Nov. 26 | @PHI | 3 | 2 | 1 | 0 | 0.0 | 0.0 | 1 | 0 | 0 | 0 | 0 | 0 | 0 | 0 | 0 | 0 | 0 | 0 |
| Dec. 3 | SF | 1 | 1 | 0 | 0 | 0.0 | 0.0 | 0 | 0 | 0 | 0 | 0 | 0 | 0 | 0 | 0 | 0 | 0 | 0 |
| Dec. 10 | @CIN | | | | | | | Inju | red Re | serve | | | | | | | | | |
| Dec. 16 | @DET | | | | | | | Inju | red Re | serve | | | | | | | | | |
| Dec. 24 | CLE | | | | | | | Inju | red Re | serve | | | | | | | | | |
| Dec. 31 | @MIN | | | | | | | Inju | red Re | serve | | | | | | | | | |
| TOTALS | | 32 | 25 | 7 | 4 | 2.5 | 6.5 | 5 | 0 | 0 | 0 | 0 | 0 | 0 | 0 | 0 | 0 | 0 | 0 |

| 2016 (w/d | (HICAGO) | | | | | | | | | | | | | | | | | ST | |
|------------------|----------|----|-------|----|-----|-----|-----|----|---------|-------|--------|----|----|----|-------|-----|---|------|----------|
| | | T. | ACKLI | ES | | | | | | INTER | CEPTIO | NS | | | FUMBL | ES | T | ACKL | ES |
| DATE | OPP | T | S | Α | TFL | SK | YDS | QH | NO | YDS | LG | TD | PD | FF | FR | YDS | T | S | <u>A</u> |
| Sept. 11 | @H0U | 0 | 0 | 0 | 0 | 0.0 | 0.0 | 1 | 0 | 0 | 0 | 0 | 0 | 0 | 0 | 0 | 0 | 0 | 0 |
| Sept. 19 | PHI | 0 | 0 | 0 | 0 | 0.0 | 0.0 | 0 | 0 | 0 | 0 | 0 | 0 | 0 | 0 | 0 | 0 | 0 | 0 |
| Sept. 25 | @DAL | 4 | 0 | 4 | 0 | 0.0 | 0.0 | 0 | 0 | 0 | 0 | 0 | 0 | 0 | 0 | 0 | 0 | 0 | 0 |
| Oct. 2 | DET | 3 | 2 | 1 | 0 | 0.0 | 0.0 | 0 | 0 | 0 | 0 | 0 | 0 | 0 | 0 | 0 | 0 | 0 | 0 |
| Oct. 9 | @IND | 4 | 2 | 2 | 0 | 0.0 | 0.0 | 0 | 0 | 0 | 0 | 0 | 0 | 0 | 0 | 0 | 0 | 0 | 0 |
| Oct. 16 | JAC | 1 | 1 | 0 | 0 | 0.0 | 0.0 | 0 | 0 | 0 | 0 | 0 | 0 | 0 | 0 | 0 | 0 | 0 | 0 |
| Oct. 20 | @GB | 2 | 0 | 2 | 0 | 0.0 | 0.0 | 0 | 0 | 0 | 0 | 0 | 0 | 0 | 0 | 0 | 0 | 0 | 0 |
| Oct. 31 | MIN | 2 | 2 | 0 | 0 | 0.0 | 0.0 | 0 | 0 | 0 | 0 | 0 | 0 | 0 | 0 | 0 | 0 | 0 | 0 |
| Nov. 13 | @TB | | | | | | | | Inactiv | е | | | | | | | | | |
| Nov. 20 | @NYG | | | | | | | | Inactiv | е | | | | | | | | | |
| Nov. 27 | TEN | | | | | | | | Inactiv | е | | | | | | | | | |
| Dec. 4 | SF | 1 | 0 | 1 | 0 | 0.0 | 0.0 | 0 | 0 | 0 | 0 | 0 | 0 | 0 | 0 | 0 | 0 | 0 | 0 |
| Dec. 11 | @DET | 5 | 3 | 2 | 1 | 1.0 | 3.0 | 1 | 0 | 0 | 0 | 0 | 0 | 0 | 0 | 0 | 0 | 0 | 0 |
| Dec. 18 | GB | 0 | 0 | 0 | 0 | 0.0 | 0.0 | 1 | 0 | 0 | 0 | 0 | 0 | 0 | 0 | 0 | 0 | 0 | 0 |
| Dec. 24 | WAS | 2 | 1 | 1 | 0 | 0.0 | 0.0 | 0 | 0 | 0 | 0 | 0 | 0 | 0 | 0 | 0 | 0 | 0 | 0 |
| Jan. 1 | @MIN | 2 | 1 | 1 | 0 | 0.0 | 0.0 | 0 | 0 | 0 | 0 | 0 | 0 | 0 | 0 | 0 | 0 | 0 | 0_ |
| TOTALS | | 26 | 12 | 14 | 1 | 1.0 | 3.0 | 3 | 0 | 0 | 0 | 0 | 0 | 0 | 0 | 0 | 0 | 0 | 0 |
| | | | | | | | | | | | | | | | | | | | |

| 2015 au | nunann) | | | | | | | | | | | | | | | | | CT | |
|--------------|-----------------|-----|----------|----|-----|-----|-----|----|----|--------|-------|-----|----|----|-------|-----|----------|----------|--------------|
| 2015 (W/ | CHICAGO) | | ACKLI | re | | | | | | INTERO | FDTIO | NC. | | | TUMBI | EC. | | ST | |
| | 000 | " | ACKLI | | | ٥., | VD0 | | | | | | | | FUMBL | | | ACKLE | |
| DATE | OPP | | <u>s</u> | A | TFL | SK | YDS | QH | NO | YDS | LG | TD | PD | FF | FR | YDS | <u> </u> | <u> </u> | _ <u>A</u> _ |
| Sept. 13 | DET* | 0 | 0 | 0 | 0 | 0.0 | 0.0 | 0 | 0 | 0 | 0 | 0 | 0 | 0 | 0 | 0 | 0 | 0 | 0 |
| Sept. 20 | @CIN* | 1 | 1 | 0 | 0 | 0.0 | 0.0 | 0 | 0 | 0 | 0 | 0 | 0 | 0 | 0 | 0 | 0 | 0 | 0 |
| Sept. 27 | @SEA | 0 | 0 | 0 | 0 | 0.0 | 0.0 | 0 | 0 | 0 | 0 | 0 | 0 | 0 | 0 | 0 | 0 | 0 | 0 |
| Oct. 4 | OAK | 0 | 0 | 0 | 0 | 0.0 | 0.0 | 0 | 0 | 0 | 0 | 0 | 0 | 0 | 0 | 0 | 0 | 0 | 0 |
| Oct. 11 | @KC | 2 | 2 | 0 | 0 | 0.0 | 0.0 | 0 | 0 | 0 | 0 | 0 | 0 | 0 | 0 | 0 | 0 | 0 | 0 |
| Oct. 18 | @DET | 0 | 0 | 0 | 0 | 0.0 | 0.0 | 0 | 0 | 0 | 0 | 0 | 0 | 0 | 0 | 0 | 0 | 0 | 0 |
| Nov. 1 | MIN | 1 | 1 | 0 | 0 | 0.0 | 0.0 | 0 | 0 | 0 | 0 | 0 | 0 | 0 | 0 | 0 | 0 | 0 | 0 |
| Nov. 9 | @SD | 1 | 0 | 1 | 0 | 0.0 | 0.0 | 0 | 0 | 0 | 0 | 0 | 0 | 0 | 0 | 0 | 0 | 0 | 0 |
| Nov. 15 | @STL | 0 | 0 | 0 | 0 | 0.0 | 0.0 | 1 | 0 | 0 | 0 | 0 | 0 | 0 | 0 | 0 | 0 | 0 | 0 |
| Nov. 22 | DEN | 3 | 3 | 0 | 0 | 0.0 | 0.0 | 0 | 0 | 0 | 0 | 0 | 0 | 0 | 0 | 0 | 0 | 0 | 0 |
| Nov. 26 | @GB | 1 | 0 | 1 | 0 | 0.0 | 0.0 | 0 | 0 | 0 | 0 | 0 | 0 | 0 | 0 | 0 | 0 | 0 | 0 |
| Dec. 6 | SF | 2 | 2 | 0 | 0 | 0.0 | 0.0 | 0 | 0 | 0 | 0 | 0 | 0 | 0 | 0 | 0 | 0 | 0 | 0 |
| Dec. 13 | WAS | 4 | 4 | 0 | 1 | 1.0 | 6.0 | 1 | 0 | 0 | 0 | 0 | 0 | 0 | 0 | 0 | 0 | 0 | 0 |
| Dec. 20 | @MIN | 3 | 2 | 1 | 0 | 0.0 | 0.0 | 0 | 0 | 0 | 0 | 0 | 0 | 0 | 0 | 0 | 0 | 0 | 0 |
| Dec. 27 | @TB | 1 | 1 | 0 | 0 | 0.0 | 0.0 | 0 | 0 | 0 | 0 | 0 | 0 | 0 | 0 | 0 | 0 | 0 | 0 |
| lan. 3 | DET | 0 | 0 | 0 | 0 | 0.0 | 0.0 | 1 | 0 | 0 | 0 | 0 | 0 | 0 | 0 | 0 | 0 | 0 | 0 |
| TOTALS | | 19 | 16 | 3 | 1 | 1.0 | 6.0 | 3 | 0 | 0 | 0 | 0 | 0 | 0 | 0 | 0 | 0 | 0 | 0 |
| 'Games playe | ed with San Die | ego | | | | | | | | | | | | | | | | | |
| | | | | | | | | | | | | | | | | | | | |

| 2014 (W/D | ENVER) | т | ACKLI | FS | | | | | | INTER | EPTIC | 201 | | | FUMBI | FS | , | ST ACKL | FS |
|------------------|--------|----|-------|----|-----|-----|-----|----|----------|-------|-------|-----|----|----|-------|-----|---|------------|----|
| DATE | OPP | т. | | A | TFL | SK | YDS | QH | NO | YDS | LG | TD | PD | FF | FR | YDS | T | S | A |
| Sept. 7 | IND | | | | | | | | Inactive | : | | | | | | | | | |
| Sept. 14 | KC | 0 | 0 | 0 | 0 | 0.0 | 0.0 | 0 | 0 | 0 | 0 | 0 | 0 | 0 | 0 | 0 | 0 | 0 | 0 |
| Sept. 21 | @SEA | | | | | | | | Inactive | | | | | | | | | | |
| Oct. 5 | ARI | | | | | | | | Inactive | | | | | | | | | | |
| Oct. 12 | @NYJ | | | | | | | | Inactive | | | | | | | | | | |
| Oct. 19 | SF | | | | | | | | Inactive | | | | | | | | | | |
| Oct. 23 | SD | | | | | | | | Inactive | | | | | | | | | | |
| Nov. 23 | @NE | 0 | 0 | 0 | 0 | 0.0 | 0.0 | 0 | 0 | 0 | 0 | 0 | 0 | 0 | 0 | 0 | 0 | 0 | 0 |
| Nov. 9 | @0AK | 0 | 0 | 0 | 0 | 0.0 | 0.0 | 0 | 0 | 0 | 0 | 0 | 0 | 0 | 0 | 0 | 0 | 0 | 0 |
| Nov. 16 | @STL | 0 | 0 | 0 | 0 | 0.0 | 0.0 | 0 | 0 | 0 | 0 | 0 | 0 | 0 | 0 | 0 | 0 | 0 | 0 |
| Nov. 23 | MIA | 0 | 0 | 0 | 0 | 0.0 | 0.0 | 0 | 0 | 0 | 0 | 0 | 0 | 0 | 0 | 0 | 0 | 0 | 0 |
| Nov. 30 | @KC | 1 | 1 | 0 | 0 | 0.0 | 0.0 | 0 | 0 | 0 | 0 | 0 | 0 | 0 | 0 | 0 | 0 | 0 | 0 |
| Dec. 7 | BUF | 0 | 0 | 0 | 0 | 0.0 | 0.0 | 0 | 0 | 0 | 0 | 0 | 0 | 0 | 0 | 0 | 0 | 0 | 0 |
| Dec. 14 | @SD | | | | | | | | Inactive | | | | | | | | | | |
| Dec. 22 | @CIN | 0 | 0 | 0 | 0 | 0.0 | 0.0 | 0 | 0 | 0 | 0 | 0 | 0 | 0 | 0 | 0 | 0 | 0 | 0 |
| Dec. 28 | OAK | | | | | | | | Inactive | | | | | | | | | | |
| TOTALS | | 1 | 1 | 0 | 0 | 0.0 | 0.0 | 0 | 0 | 0 | 0 | 0 | 0 | 0 | 0 | 0 | 0 | 0 | 0 |
| PLAYOFFS | | | | | | | | | | | | | | | | | | | |
| Jan. 11 | IND | | | | | | | | Inactive | ! | | | | | | | | | |
| TOTALS | | | | | | | | | | | | | | | | | | | |

| 2013 (W/D | ENVER) | | | | | | | | | | | | | | | | | ST | ` |
|------------------|--------|----|-------|----|-----|-----|-----|----|----|--------|-------|----|----|----|-------|-----|---|-------|----|
| | | T. | ACKLI | ES | | | | | | INTERC | EPTIO | NS | | | FUMBL | ES | T | ACKLE | S |
| DATE | OPP | T | S | Α | TFL | SK | YDS | QH | NO | YDS | LG | TD | PD | FF | FR | YDS | T | S | A |
| Sept. 5 | BAL | 1 | 0 | 1 | 0 | 0.0 | 0.0 | 0 | 0 | 0 | 0 | 0 | 0 | 0 | 0 | 0 | 0 | 0 | 0 |
| Sept. 15 | @NYG | 0 | 0 | 0 | 0 | 0.0 | 0.0 | 0 | 0 | 0 | 0 | 0 | 0 | 0 | 0 | 0 | 0 | 0 | 0 |
| Sept. 23 | OAK | 0 | 0 | 0 | 0 | 0.0 | 0.0 | 0 | 0 | 0 | 0 | 0 | 0 | 0 | 0 | 0 | 0 | 0 | 0 |
| Sept. 29 | PHI | 1 | 1 | 0 | 0 | 0.0 | 0.0 | 1 | 0 | 0 | 0 | 0 | 0 | 0 | 0 | 0 | 0 | 0 | 0 |
| Oct. 6 | @DAL | 2 | 1 | 1 | 0 | 0.0 | 0.0 | 1 | 0 | 0 | 0 | 0 | 0 | 0 | 0 | 0 | 0 | 0 | 0 |
| Oct. 13 | JAX | 2 | 2 | 0 | 0 | 0.0 | 0.0 | 0 | 0 | 0 | 0 | 0 | 0 | 0 | 0 | 0 | 0 | 0 | 0 |
| Oct. 20 | @IND | 1 | 0 | 1 | 0 | 0.0 | 0.0 | 0 | 0 | 0 | 0 | 0 | 0 | 0 | 0 | 0 | 0 | 0 | 0 |
| Oct. 27 | WAS | 1 | 1 | 0 | 0 | 0.0 | 0.0 | 0 | 0 | 0 | 0 | 0 | 0 | 0 | 0 | 0 | 0 | 0 | 0 |
| Nov. 10 | @SD | 1 | 0 | 1 | 0 | 0.0 | 0.0 | 0 | 0 | 0 | 0 | 0 | 0 | 0 | 0 | 0 | 0 | 0 | 0 |
| Nov. 17 | KC | 2 | 2 | 0 | 0 | 0.0 | 0.0 | 0 | 0 | 0 | 0 | 0 | 0 | 0 | 0 | 0 | 0 | 0 | 0 |
| Nov. 24 | @NE | 1 | 0 | 1 | 0 | 0.0 | 0.0 | 0 | 0 | 0 | 0 | 0 | 0 | 0 | 0 | 0 | 0 | 0 | 0 |
| Dec. 1 | @KC | 3 | 3 | 0 | 0 | 0.0 | 0.0 | 0 | 0 | 0 | 0 | 0 | 0 | 0 | 0 | 0 | 0 | 0 | 0 |
| Dec. 8 | TEN | 0 | 0 | 0 | 0 | 0.0 | 0.0 | 0 | 0 | 0 | 0 | 0 | 0 | 0 | 0 | 0 | 0 | 0 | 0 |
| Dec. 12 | SD | 3 | 3 | 0 | 0 | 0.0 | 0.0 | 0 | 0 | 0 | 0 | 0 | 0 | 0 | 0 | 0 | 0 | 0 | 0 |
| Dec. 22 | @H0U | 2 | 2 | 0 | 1 | 0.0 | 0.0 | 0 | 0 | 0 | 0 | 0 | 0 | 0 | 0 | 0 | 0 | 0 | 0 |
| Dec. 29 | @0AK | 0 | 0 | 0 | 0 | 0.0 | 0.0 | 1 | 0 | 0 | 0 | 0 | 0 | 0 | 0 | 0 | 0 | 0 | 0_ |
| TOTALS | | 20 | 15 | 5 | 1 | 0.0 | 0.0 | 3 | 0 | 0 | 0 | 0 | 0 | 0 | 0 | 0 | 0 | 0 | 0 |
| PLAYOFFS | | | | | | | | | | | | | | | | | | | |
| Jan. 12 | SD | 0 | 0 | 0 | 0 | 0.0 | 0.0 | 0 | 0 | 0 | 0 | 0 | 0 | 0 | 0 | 0 | 0 | 0 | 0 |
| Jan. 19 | NE | 0 | 0 | 0 | 0 | 0.0 | 0.0 | 0 | 0 | 0 | 0 | 0 | 0 | 0 | 0 | 0 | 0 | 0 | 0 |
| Feb. 2 | SEA | 2 | 1 | 1 | 1 | 0.0 | 0.0 | 0 | 0 | 0 | 0 | 0 | 0 | 0 | 0 | 0 | 0 | 0 | 0_ |
| TOTALS | | 2 | 1 | 1 | 1 | 0.0 | 0.0 | 0 | 0 | 0 | 0 | 0 | 0 | 0 | 0 | 0 | 0 | 0 | 0 |

| 2012 (W/D | ENVER) | | | | | | | | | | | | | | | | | ST | |
|------------------|--------|----|------|----|-----|-----|-----|----|----|--------|-------|-----|----|-----|-------|-----|----|-------|----------|
| | | T. | ACKL | ES | | | | | | INTERO | EPTIO | INS | | - 1 | FUMBL | .ES | T. | ACKLE | S |
| DATE | OPP | T | S | Α | TFL | SK | YDS | QH | NO | YDS | LG | TD | PD | FF | FR | YDS | T | S | <u>A</u> |
| Sept. 9 | PIT | 1 | 0 | 1 | 0 | 0.0 | 0.0 | 0 | 0 | 0 | 0 | 0 | 0 | 0 | 0 | 0 | 0 | 0 | 0 |
| Sept. 17 | @ATL | 0 | 0 | 0 | 0 | 0.0 | 0.0 | 1 | 0 | 0 | 0 | 0 | 0 | 0 | 0 | 0 | 0 | 0 | 0 |
| Sept. 23 | HOU | 3 | 1 | 2 | 0 | 0.0 | 0.0 | 0 | 0 | 0 | 0 | 0 | 0 | 0 | 0 | 0 | 0 | 0 | 0 |
| Sept. 30 | OAK | 1 | 0 | 1 | 0 | 0.0 | 0.0 | 0 | 0 | 0 | 0 | 0 | 0 | 0 | 0 | 0 | 0 | 0 | 0 |
| Oct. 7 | @NE | 2 | 1 | 1 | 0 | 0.0 | 0.0 | 1 | 0 | 0 | 0 | 0 | 0 | 0 | 0 | 0 | 0 | 0 | 0 |
| Oct. 15 | @SD | 1 | 0 | 1 | 0 | 0.0 | 0.0 | 0 | 0 | 0 | 0 | 0 | 0 | 0 | 0 | 0 | 0 | 0 | 0 |
| Oct. 28 | NO | 0 | 0 | 0 | 0 | 0.0 | 0.0 | 0 | 0 | 0 | 0 | 0 | 0 | 0 | 0 | 0 | 0 | 0 | 0 |
| Nov. 4 | @CIN | 1 | 1 | 0 | 0 | 0.0 | 0.0 | 0 | 0 | 0 | 0 | 0 | 0 | 0 | 0 | 0 | 0 | 0 | 0 |
| Nov. 11 | @CAR | 0 | 0 | 0 | 0 | 0.0 | 0.0 | 0 | 0 | 0 | 0 | 0 | 0 | 0 | 0 | 0 | 0 | 0 | 0 |
| Nov. 18 | SD | 1 | 1 | 0 | 0 | 0.0 | 0.0 | 0 | 0 | 0 | 0 | 0 | 0 | 0 | 0 | 0 | 0 | 0 | 0 |
| Nov. 25 | @KC | 1 | 1 | 0 | 0 | 0.0 | 0.0 | 0 | 0 | 0 | 0 | 0 | 0 | 0 | 0 | 0 | 0 | 0 | 0 |
| Dec. 2 | TB | 1 | 1 | 0 | 0 | 0.0 | 0.0 | 1 | 0 | 0 | 0 | 0 | 0 | 0 | 0 | 0 | 0 | 0 | 0 |
| Dec. 6 | @0AK | 3 | 2 | 1 | 0 | 0.0 | 0.0 | 0 | 0 | 0 | 0 | 0 | 0 | 0 | 1 | 0 | 0 | 0 | 0 |
| Dec. 16 | @BAL | 1 | 1 | 0 | 0 | 0.0 | 0.0 | 0 | 0 | 0 | 0 | 0 | 0 | 0 | 0 | 0 | 0 | 0 | 0 |
| Dec. 23 | CLE | 3 | 2 | 1 | 0 | 0.0 | 0.0 | 0 | 0 | 0 | 0 | 0 | 0 | 0 | 0 | 0 | 0 | 0 | 0 |
| Dec. 30 | KC | 1 | 1 | 0 | 0 | 0.0 | 0.0 | 0 | 0 | 0 | 0 | 0 | 0 | 0 | 0 | 0 | 0 | 0 | 0_ |
| TOTALS | | 20 | 12 | 8 | 0 | 0.0 | 0.0 | 3 | 0 | 0 | 0 | 0 | 0 | 0 | 1 | 0 | 0 | 0 | 0 |
| PLAYOFFS | | | | | | | | | | | | | | | | | | | |
| Jan. 12 | BAL | 3 | 1 | 2 | 0 | 0.0 | 0.0 | 0 | 0 | 0 | 0 | 0 | 0 | 0 | 0 | 0 | 0 | 0 | 0 |
| TOTALS | | 3 | 1 | 2 | 0 | 0.0 | 0.0 | 0 | 0 | 0 | 0 | 0 | 0 | 0 | 0 | 0 | 0 | 0 | 0 |

| 2011 (W/D | ENVER) | | | | | | | | | | | | | | | | | ST | ` |
|------------------|--------|----|-------|----|-----|-----|-----|-----|---------|-------|--------|-----|----|----|-------|-----|---|-------|----------|
| | | T. | ACKLI | ES | | | | | | INTER | CEPTIO | INS | | | FUMBL | .ES | T | ACKLI | ES |
| DATE | OPP | T | S | A | TFL | SK | YDS | QBP | NO | YDS | LG | TD | PD | FF | FR | YDS | T | S | <u> </u> |
| Sept. 12 | OAK | 2 | 2 | 0 | 0 | 0.0 | 0.0 | 0 | 0 | 0 | 0 | 0 | 0 | 0 | 0 | 0 | 0 | 0 | 0 |
| Sept. 18 | CIN | 0 | 0 | 0 | 0 | 0.0 | 0.0 | 0 | 0 | 0 | 0 | 0 | 0 | 0 | 0 | 0 | 0 | 0 | 0 |
| Sept. 25 | @TEN | 0 | 0 | 0 | 0 | 0.0 | 0.0 | 0 | 0 | 0 | 0 | 0 | 0 | 0 | 0 | 0 | 0 | 0 | 0 |
| Oct. 2 | @GB | 2 | 1 | 1 | 0 | 0.0 | 0.0 | 0 | 0 | 0 | 0 | 0 | 0 | 0 | 0 | 0 | 0 | 0 | 0 |
| Oct. 9 | SD | | | | | | | | Inactiv | е | | | | | | | | | |
| Oct. 23 | @MIA | 1 | 1 | 0 | 0 | 0.0 | 0.0 | 0 | 0 | 0 | 0 | 0 | 0 | 0 | 0 | 0 | 0 | 0 | 0 |
| Oct. 30 | DET | 0 | 0 | 0 | 0 | 0.0 | 0.0 | 0 | 0 | 0 | 0 | 0 | 0 | 0 | 0 | 0 | 0 | 0 | 0 |
| Nov. 6 | @0AK | 0 | 0 | 0 | 0 | 0.0 | 0.0 | 0 | 0 | 0 | 0 | 0 | 0 | 0 | 0 | 0 | 0 | 0 | 0 |
| Nov. 13 | @KC | 0 | 0 | 0 | 0 | 0.0 | 0.0 | 0 | 0 | 0 | 0 | 0 | 0 | 0 | 0 | 0 | 0 | 0 | 0 |
| Nov. 17 | NYJ | 0 | 0 | 0 | 0 | 0.0 | 0.0 | 0 | 0 | 0 | 0 | 0 | 0 | 0 | 0 | 0 | 0 | 0 | 0 |
| Nov. 27 | @SD | 1 | 1 | 0 | 0 | 0.0 | 0.0 | 0 | 0 | 0 | 0 | 0 | 0 | 0 | 0 | 0 | 0 | 0 | 0 |
| Dec. 4 | @MIN | 0 | 0 | 0 | 0 | 0.0 | 0.0 | 0 | 0 | 0 | 0 | 0 | 0 | 0 | 0 | 0 | 0 | 0 | 0 |
| Dec. 11 | CHI | 0 | 0 | 0 | 0 | 0.0 | 0.0 | 0 | 0 | 0 | 0 | 0 | 0 | 0 | 0 | 0 | 1 | 1 | 0 |
| Dec. 18 | NE | 0 | 0 | 0 | 0 | 0.0 | 0.0 | 0 | 0 | 0 | 0 | 0 | 0 | 0 | 0 | 0 | 0 | 0 | 0 |
| Dec. 24 | @BUF | | | | | | | | Inactiv | е | | | | | | | | | |
| Jan. 1 | KC | 1 | 0 | 1 | 0 | 0.0 | 0.0 | 0 | 0 | 0 | 0 | 0 | 0 | 0 | 0 | 0 | 0 | 0 | 0 |
| TOTALS | | 7 | 5 | 2 | 0 | 0.0 | 0.0 | 0 | 0 | 0 | 0 | 0 | 0 | 0 | 0 | 0 | 1 | 1 | 0 |
| PLAYOFFS | | | | | | | | | | | | | | | | | | | |
| Jan. 8 | PIT | 0 | 0 | 0 | 0 | 0.0 | 0.0 | 0 | 0 | 0 | 0 | 0 | 0 | 0 | 0 | 0 | 0 | 0 | 0 |
| Jan. 14 | @NE | 1 | 0 | 1 | 0 | 0.0 | 0.0 | 0 | 0 | 0 | 0 | 0 | 0 | 0 | 0 | 0 | 0 | 0 | 0 |
| TOTALS | | 1 | 0 | 1 | 0 | 0.0 | 0.0 | 0 | 0 | 0 | 0 | 0 | 0 | 0 | 0 | 0 | 0 | 0 | 0 |

VITA VEA DEFENSIVE TACKLE HT: 6-4 WT: 347 DOB: 2/5/1995 NFL: ROOKIE ACQ: 1-2018 COLLEGE: WASHINGTON

ACQUIRED BY BUCS:

× Selected in the first round (12th overall) of the 2018 NFL Draft by the Buccaneers.

2018 HIGHLIGHTS:

- x Has played in 13 games, with eight starts, recording 28 tackles, including four for loss, and three sacks.
- X Over last six weeks of season, ranked second among NFL defensive tackles with 25 tackles and tied for fifth with five tackles for loss, while posting two sacks.
- x Missed Weeks 1-3 with a calf injury.
- x Made NFL debut at Chicago (9/30).
- x Played a reserve role at Atlanta (10/14).
- Made first career start in win vs. Cleveland (10/21) and logged one tackle.
- × Started at Cincinnati and recorded one tackle (10/28).
- x Logged one tackle at Carolina (11/4).
- Recorded first career sack (Alex Smith) vs. Washington (11/11).
- x Notched a sack among his three tackles for loss in win vs. San Francisco (11/25).
- x Started in win vs. Carolina (12/2) and recorded one tackle.
- X Collected four tackles and a quarterback hit vs. New Orleans (12/9).
- x Recorded a career-high nine tackles, which is the most by a Buccaneers defensive lineman since Week 15 of 2015, at Baltimore (12/16).
- x Registered a sack (Dak Prescott) to stop a potential scoring drive and end the first half, at Dallas (12/23).
- x Tallied four tackles vs. Atlanta (12/30).

COLLEGE:

x Played in 40 career games at Washington (2014-17), recording 100 tackles (15 for loss), 9.5 sacks, six passes defensed, two forced fumbles and two blocked kicks.

- x As a redshirt junior (2017), earned the Pac-12 Pat Tillman Defensive Player of the Year Award, as well as the Morris Trophy, given annually to the top defensive lineman in the Pac-12, as voted on by the conference's offensive linemen
- x Named second-team All-American by USA Today, Sports Illustrated, SB Nation and The Athletic, while earning first-team All-Pac-12 Honors from both the league's coaches and the Associated Press. Was also a finalist for the Polynesian Player of the Year and was a Bednarik Award semifinalist.
- x Started all 13 games as a senior, recording 44 tackles (5.5 for loss), four passes defensed, 2.5 sacks and a blocked punt.
- x Helped anchor Washington's run defense, which ranked fourth in the NCAA in rushing yards allowed per game (100.9), while only allowing 2.86 yards per carry, the second-lowest mark in the NCAA.
- x Part of a Washington defense that allowed just 16.1 points per game, the fifth-best mark in the country, and allowed only 298.0 yards per game, the eighthfewest in the NCAA.
- x Played in all 14 games, with five starts, as a redshirt sophomore (2016), tallying 39 tackles (6.5 for loss), 5.0 sacks, two passes defensed and a forced fumble.
- x As a redshirt freshman in 2015, played in 13 games, registering 17 tackles (three for loss), one forced fumble, one pass defensed and one sack.
- x Redshirted in 2014.

PERSONAL:


- x Attended Milpitas High School (Milpitas, California).
- X Played defensive line and running back in high school.
- x Named to MaxPreps.com All-NorCal first team and Division II all-state first-team as a senior, while also being named first-team All-Metro by the San Francisco Chronicle and the San Jose Mercury News.

VEA'S CAREER STATISTICS

| | | | | | TACKLES | ; | | | IN [.] | TERCEP | TIONS | | | F | UMBL | ES | T | ST ACKL | ES |
|--------|-----------|----|----|-----|---------|------|-----|------|-----------------|--------|-------|----|----|----|------|-----|---|------------|----|
| YEAR | TEAM | GP | GS | TOT | SOLO | ASST | SK | YDS | NO | YDS | LG | TD | PD | FF | FR | YDS | T | S | Α |
| 2018 | Tampa Bay | 13 | 8 | 28 | 21 | 7 | 3.0 | 16.0 | 0 | 0 | 0 | 0 | 0 | 0 | 0 | 0 | 0 | 0 | 0 |
| NFL To | als | 13 | 8 | 28 | 21 | 7 | 3.0 | 16.0 | 0 | 0 | 0 | 0 | 0 | 0 | 0 | 0 | 0 | 0 | 0 |

VEA'S GAME-BY-GAME STATISTICS

| 2018 | | ī | ACKLI | ES | | | | | | INTER | CEPTIO | INS | | | FUMBL | ES | T | ST Ackle | ES |
|----------|------|----|-------|----|-----|-----|------|----|---------|-------|--------|-----|----|----|-------|-----|---|-------------|----|
| DATE | OPP | T | S | A | TFL | SK | YDS | QH | NO | YDS | LG | TD | PD | FF | FR | YDS | T | S | A |
| Sept. 9 | @N0 | | | | | | | | Inactiv | е | | | | | | | | | |
| Sept. 16 | PHI | | | | | | | | Inactiv | е | | | | | | | | | |
| Sept. 24 | PIT | | | | | | | | Inactiv | е | | | | | | | | | |
| Sept. 30 | @CHI | 0 | 0 | 0 | 0 | 0.0 | 0.0 | 0 | 0 | 0 | 0 | 0 | 0 | 0 | 0 | 0 | 0 | 0 | 0 |
| Oct. 14 | @ATL | 0 | 0 | 0 | 0 | 0.0 | 0.0 | 0 | 0 | 0 | 0 | 0 | 0 | 0 | 0 | 0 | 0 | 0 | 0 |
| Oct. 21 | CLE | 1 | 1 | 0 | 0 | 0.0 | 0.0 | 0 | 0 | 0 | 0 | 0 | 0 | 0 | 0 | 0 | 0 | 0 | 0 |
| Oct. 28 | @CIN | 1 | 0 | 1 | 0 | 0.0 | 0.0 | 0 | 0 | 0 | 0 | 0 | 0 | 0 | 0 | 0 | 0 | 0 | 0 |
| Nov. 4 | @CAR | 0 | 0 | 0 | 0 | 0.0 | 0.0 | 0 | 0 | 0 | 0 | 0 | 0 | 0 | 0 | 0 | 0 | 0 | 0 |
| Nov. 11 | WAS | 1 | 1 | 0 | 0 | 1.0 | 0.0 | 1 | 0 | 0 | 0 | 0 | 0 | 0 | 0 | 0 | 0 | 0 | 0 |
| Nov. 18 | @NYG | 0 | 0 | 0 | 0 | 0.0 | 0.0 | 0 | 0 | 0 | 0 | 0 | 0 | 0 | 0 | 0 | 0 | 0 | 0 |
| Nov. 25 | SF | 4 | 4 | 0 | 3 | 1.0 | 7.0 | 1 | 0 | 0 | 0 | 0 | 0 | 0 | 0 | 0 | 0 | 0 | 0 |
| Dec. 2 | CAR | 1 | 0 | 1 | 0 | 0.0 | 0.0 | 0 | 0 | 0 | 0 | 0 | 0 | 0 | 0 | 0 | 0 | 0 | 0 |
| Dec. 9 | NO | 4 | 3 | 1 | 0 | 0.0 | 0.0 | 1 | 0 | 0 | 0 | 0 | 0 | 0 | 0 | 0 | 0 | 0 | 0 |
| Dec. 16 | @BAL | 9 | 6 | 3 | 0 | 0.0 | 0.0 | 0 | 0 | 0 | 0 | 0 | 0 | 0 | 0 | 0 | 0 | 0 | 0 |
| Dec. 23 | @DAL | 3 | 2 | 1 | 1 | 1.0 | 9.0 | 1 | 0 | 0 | 0 | 0 | 0 | 0 | 0 | 0 | 0 | 0 | 0 |
| Dec. 30 | ATL | 4 | 4 | 0 | 0 | 0.0 | 0.0 | 0 | 0 | 0 | 0 | 0 | 0 | 0 | 0 | 0 | 0 | 0 | 0 |
| TOTALS | | 28 | 21 | 7 | 4 | 3.0 | 16.0 | 4 | 0 | 0 | 0 | 0 | 0 | 0 | 0 | 0 | 0 | 0 | 0 |



× Selected in the fifth round (144th overall) of the 2018 NFL Draft by the Buccaneers.

2018 HIGHLIGHTS:

- x Inactive Weeks 1-3.
- x Made NFL debut at Chicago (9/30), recording a special teams tackle.
- X Recorded a special teams tackle at Atlanta (10/14).
- x Played in a reserve role in an overtime win against Cleveland (10/21).
- x Recorded first career catch at Cincinnati (10/28), a five-yard reception.
- × Played in a reserve role games 8-12.
- x Registered a special teams tackle against New Orleans (12/9).
- x Played in a reserve role at Baltimore (12/16).
- x Inactive at Dallas (12/23).
- X Played in a reserve role against Atlanta (12/30).

COLLEGE:

- x Finished his collegiate career as Pennsylvania's all-time leader in receptions (285), receiving yards (3,777), receiving touchdowns (33) and allpurpose yards (4,116), while ranking second in total touchdowns (34).
- x Also set lvy League career records in 100-yard games (19), consecutive games with a receiving touchdown (10) and consecutive games with a reception (40), while ranking second in conference history in receiving yards, third in receptions and third in receiving yards. His 2,675 receiving yards in conference play are the most in lvy League history.
- x As a senior (2017) was a STATS FCS first-team All-American and a third-team Associated Press FCS All-American, as well as a finalist for the STATS

FCS Walter Payton Award (FCS Offensive Player of the Year) and a finalist for the Stats FCS Doris Robinson Award (FCS Student-Athlete of the Year). Was a finalist for the Ivy League Offensive Player of the Year, a unanimous first-team All-Ivy League selection and a first-team Eastern College Athletic Conference Al-Star.

- x During his senior season, caught 81 passes for 1,083 yards and 14 receiving touchdowns. His 14 receiving touchdowns set a school single-season record.
- x A finalist for the Walter Payton Award, the Doris Robinson Award and the lvy League Offensive Player of the Year as a junior (2016), while also earning second-team STATS FCS All-American honors and unanimous first-team All-lvy league honors.
- x Set school single-season records in receiving yards (1,115) and receptions (89), while adding eight receiving touchdowns. Led the lvy League in receiving yards, receptions and receiving touchdowns.
- x Named third-team STATS FCS All-American and unanimous first-team All-Ivy League as a sophomore (2015), while finishing as the running up for the Ivy League Offensive Player of the Year after leading the conference in receptions (74), receiving yards 1,082) and receiving touchdowns (nine).
- x Played in all 10 games as a freshman (2014), setting school records in receptions (42) and receiving yards (497), while adding two touchdown catches.
- x Graduated from Wharton School at Pennsylvania.

PERSONAL:

- x Attended South Fayette High School (McDonald, Pennsylvania).
- x Named first-team all-state and all-conference as a senior
- x Also lettered three years in basketball.
- X Son of Terri and Doug Watson.

WATSON'S CAREER STATISTICS

| | | | | | RECEIVING | ì | | | | RUSHING | | | |
|------------|-----------|----|----|----|-----------|-----|----|----|-----|---------|-----|----|----|
| YEAR | TEAM | GP | GS | NO | YDS | AVG | LG | TD | ATT | YDS | AVG | LG | TD |
| 2018 | Tampa Bay | 10 | 0 | 1 | 5 | 5.0 | 5 | 0 | 0 | 0 | - | - | 0 |
| NFL Totals | | 10 | 0 | 1 | 5 | 5.0 | 5 | 0 | 0 | 0 | - | - | 0 |



ACQUIRED BY BUCS:

x Signed by Tampa Bay as a college free agent on May 2, 2016.

CAREER HIGHLIGHTS:

- x Has played in 27 career games, with one start.
- x Made first career start against Carolina (12/2/18).
- x Caught a touchdown against Detroit (12/10/17), after lining up as a "jumbo" tight end.
- x Made NFL debut against New Orleans (12/11/16).

2018 HIGHLIGHTS:

- x Played in a reserve role Games 1-10.
- x Against San Francisco (11/25), stepped in at right tackle for an injured Demar Dotson, helping the team total 412 yards of offense.
- x Made first career start against Carolina (12/2), replacing Demar Dotson at right tackle.
- X Played in a reserve role Weeks 14-16.

COLLEGE:

- x Started 30-of-40 games played at Missouri Western (2012-15).
- x Was a four-time Mid-American Intercollegiate Athletic Association (MIAA) Academic Honor Roll selection, two-time MIAA Scholar Athlete award recipient and two-time honorable-mention All-MIAA.
- x Started all 11 games as a senior (2015), helping block for an offence that led the MIAA in scoring (41.5 points
- x As a junior (2014), started all 11 games at left tackle for the Griffons.
- x As a sophomore (2013), started all eight games played, helping block for an offense that averaged 220.6 rushing yards per game and 5.1 yards per carry.

x Appeared in 10 games his freshman season (2012).

PERSONAL:

- Attended Mt. Pleasant Community High School (Mt. Pleasant, Iowa).
- x Named first-team all-district in 2010 and honorable mention all-district in 2009.
- x Son of Herb Wester
- x Born Leonard Wester on January 3, 1993 in Mt. Union, lowa.

COMMUNITY:

- x In December 2016, visited patients battling illness at All Children's Hospital in St. Petersburg to raise their spirits during the holidays.
- x In December 2016, congratulated Pizzo Elementary students and teachers for winning the Florida Dairy Council Defend Your Turf Challenge, hosting Play 60 drills and sharing the importance of a healthy diet.
- x Helped sponsor the 2016 & 2017 "Turkey Time with the O-Line," a Thanksgiving program carried out by the offensive line which has provided thousands of meals for local families in need.
- x In September 2016, visited Moffitt Cancer Center in Tampa to visit with families battling cancer and run Play 60 drills for the children of patients and staff.
- x In June 2016, hosted a Play 60 event for children from the Jackson Heights NFL Y.E.T. Center.
- x In June 2016, toured MacDill Air Force Base to greet military servicemen and servicewomen and learn about the important role that the base plays in the Tampa community and beyond.
- x In May 2016, went bowling with rookie or first-year firefighters and paramedics from the City of Tampa.

WESTER'S CAREER STATISTICS

Games/Starts: TB: 2016: 3/0; 2017: 8/0; 2018: 16/1 Career Totals: 27/1



ACQUIRED BY BUCS.

X Selected in the fourth round (117th overall) of the 2018 NFL Draft by the Buccaneers.

2018 HIGHLIGHTS:

- x Has played in 15 games, with 11 starts, and ranked second on team with 76 tackles, including four for loss, while adding four passes defensed.
- x Made NFL debut in reserve role at New Orleans (9/9).
- x Played 36 snaps in a reserve role in win vs. Philadelphia and recorded six tackles.
- x Recorded four tackles, including one for loss, vs. Pittsburgh (9/24).
- x Inactive at Chicago (9/30) with a hamstring injury.
- x Started at Atlanta (10/14) and recorded six tackles.
- x Posted three tackles in reserve role in win vs. Cleveland (10/21).
- x Started at Cincinnati (10/28), recording four tackles, including one for loss on fourth down at the Tampa Bay one-yard line.
- x Started at Carolina (11/4) and recorded eight tackles.
- x Collected four tackles vs. Washington (11/11).
- x Tallied eight tackles, including one for loss, at New York Giants (11/18).
- x Started in win vs. San Francisco (11/25) and led team with 10 tackles and two passes defensed.
- Started in win vs. Carolina (12/2) and recorded seven tackles
- Posted three tackles and a pass defensed in start vs.
 New Orleans (12/9).
- x Notched three tackles in start at Baltimore (12/16).
- x Tied for team lead with seven tackles, including one for loss, at Dallas (12/23).

x Against Atlanta (12/30), notched three tackles and a pass defensed.

COLLEGE:

- x Started 30-of-31 career games at Pittsburgh (2015-17), totaling 234 tackles (7.5 for loss), 12 passes defensed, three interceptions, three fumble recoveries, two forced fumbles and a half sack. Also saw time on offense, rushing 43 times for 362 yards (8.4 avg.) and three touchdowns.
- X Declared for the NFL Draft following his junior season (2017), when he started all nine games he played in, recording60 tackles, four passes defensed, one interception and one fumble recovery. Also rushed for 142 yards and a touchdown.
- Earned honorable mention All-ACC honors from the league's coaches and was named ACC Co-Defensive Back of the Week after recording a team-leading 10 tackles and a game-clinching interception in a win against Duke.
- x Earned second-team All-ACC honors from the league's coaches and media as a sophomore (2016), after starting nine games and tallying 65 tackles (1.5 for loss), two passes defensed, one interception (returned 59 yards for a touchdown), one forced fumble and one fumble recovery.
- x A consensus Freshman All-American in 2015 after started 12-of-13 games, registering 109 tackles (six for loss), six passes defensed, one interception, one forced fumble, one fumble recovery (returned 22 yards for a touchdown) and a half-sack. Also rushed 12 times for 122 yards and two touchdowns.
- x Named the ACC Rookie of the Year and Defensive Rooke of the Year by the Atlantic Coast Sports Media Association (ACSMA), becoming the first player to earn both awards since North Carolina cornerback Dre Bly in 1996. He was also named ACC Defensive

- Rookie of the Year by the league's coaches and shared overall ACC Rookie of the Year with Pittsburgh running back Qadree Ollison.
- x A third-team All-ACC selection by the league's media and coaches and a three-time ACC rookie of the Week, his 109 tackles established a new school record for a freshman.
- x Majored in communication.

PERSONAL:

- x Attended Central Valley High School (Aliquippa, Pennsylvania).
- x Pennsylvania's No. 1 overall prospect according to Rivals, earning Player of the Year honors from the Pittsburgh Post-Gazette, Pittsburgh Tribune-Review

- and Beaver Country Times, while being selected All-State Class AAA by the Pennsylvania Sports Writers. first-team All-Class AAA and Class AAA Defensive Player of the Year by by Pennsylvania Football News. Named to the Pennsylvania Football News 2014 #TeamPA, which recognizes the best players in the state regardless of school classification.
- x Received the Pittsburgh Athletics Association Mercury Award, honoring the top high school football player in Western Pennsylvania.
- x Selected to play in the Semper Fidelis All-American Bowl.
- x Has one brother and one sister
- X Son of Gregory and Antonia Whitehead.

WHITEHEAD'S CAREER STATISTICS

| | | | | | TACKLES | 3 | | | IN | TERCEP | TIONS | | | F | UMBL | ES | Т | ST ACKL | ES |
|--------|-----------|----|----|-----|---------|------|-----|-----|----|--------|-------|----|----|----|------|-----|---|------------|----|
| YEAR | TEAM | GP | GS | TOT | SOLO | ASST | SK | YDS | NO | YDS | LG | TD | PD | FF | FR | YDS | T | S | A |
| 2018 | Tampa Bay | 15 | 11 | 76 | 61 | 15 | 0.0 | 0.0 | 0 | 0 | 0 | 0 | 5 | 0 | 0 | 0 | 0 | 0 | 0 |
| NFL To | tals | 15 | 11 | 76 | 61 | 15 | 0.0 | 0.0 | 0 | 0 | 0 | 0 | 5 | 0 | 0 | 0 | 0 | 0 | 0 |

WHITEHEAD'S GAME-BY-GAME STATISTICS

| 2018 | | | | | | | | | | | | | | | | | | ST | |
|----------|------|----|------|----|-----|-----|-----|----|----|----------|-------|----|----|----|-------|-----|---|-------|----------|
| | | T. | ACKL | S | | | | | | INTERC | EPTIO | NS | | | FUMBL | .ES | T | ACKLE | ES |
| DATE | OPP | T | S | Α | TFL | SK | YDS | QH | NO | YDS | LG | TD | PD | FF | FR | YDS | T | S | <u>A</u> |
| Sept. 9 | @N0 | 0 | 0 | 0 | 0 | 0.0 | 0.0 | 0 | 0 | 0 | 0 | 0 | 0 | 0 | 0 | 0 | 0 | 0 | 0 |
| Sept. 16 | PHI | 6 | 4 | 2 | 0 | 0.0 | 0.0 | 0 | 0 | 0 | 0 | 0 | 0 | 0 | 0 | 0 | 0 | 0 | 0 |
| Sept. 24 | PIT | 4 | 4 | 0 | 1 | 0.0 | 0.0 | 0 | 0 | 0 | 0 | 0 | 0 | 0 | 0 | 0 | 0 | 0 | 0 |
| Sept. 30 | @CHI | | | | | | | | | Inactive | | | | | | | | | |
| Oct. 14 | @ATL | 6 | 4 | 2 | 0 | 0.0 | 0.0 | 0 | 0 | 0 | 0 | 0 | 0 | 0 | 0 | 0 | 0 | 0 | 0 |
| Oct. 21 | CLE | 3 | 3 | 0 | 0 | 0.0 | 0.0 | 0 | 0 | 0 | 0 | 0 | 0 | 0 | 0 | 0 | 0 | 0 | 0 |
| Oct. 28 | @CIN | 4 | 4 | 0 | 1 | 0.0 | 0.0 | 0 | 0 | 0 | 0 | 0 | 0 | 0 | 0 | 0 | 0 | 0 | 0 |
| Nov. 4 | @CAR | 8 | 4 | 4 | 0 | 0.0 | 0.0 | 0 | 0 | 0 | 0 | 0 | 0 | 0 | 0 | 0 | 0 | 0 | 0 |
| Nov. 11 | WAS | 4 | 3 | 1 | 0 | 0.0 | 0.0 | 0 | 0 | 0 | 0 | 0 | 0 | 0 | 0 | 0 | 0 | 0 | 0 |
| Nov. 18 | @NYG | 8 | 7 | 1 | 1 | 0.0 | 0.0 | 0 | 0 | 0 | 0 | 0 | 0 | 0 | 0 | 0 | 0 | 0 | 0 |
| Nov. 25 | SF | 10 | 10 | 0 | 0 | 0.0 | 0.0 | 0 | 0 | 0 | 0 | 0 | 2 | 0 | 0 | 0 | 0 | 0 | 0 |
| Dec. 2 | CAR | 7 | 5 | 2 | 0 | 0.0 | 0.0 | 0 | 0 | 0 | 0 | 0 | 0 | 0 | 0 | 0 | 0 | 0 | 0 |
| Dec. 9 | NO | 3 | 2 | 1 | 0 | 0.0 | 0.0 | 0 | 0 | 0 | 0 | 0 | 1 | 0 | 0 | 0 | 0 | 0 | 0 |
| Dec. 16 | @BAL | 3 | 1 | 2 | 0 | 0.0 | 0.0 | 0 | 0 | 0 | 0 | 0 | 1 | 0 | 0 | 0 | 0 | 0 | 0 |
| Dec. 23 | @DAL | 7 | 7 | 0 | 1 | 0.0 | 0.0 | 0 | 0 | 0 | 0 | 0 | 0 | 0 | 0 | 0 | 0 | 0 | 0 |
| Dec. 30 | ATL | 3 | 3 | 0 | 0 | 0.0 | 0.0 | 0 | 0 | 0 | 0 | 0 | 1 | 0 | 0 | 0 | 0 | 0 | 0 |
| TOTALS | | 76 | 61 | 15 | 4 | 0.0 | 0.0 | 0 | 0 | 0 | 0 | 0 | 5 | 0 | 0 | 0 | 0 | 0 | 0 |
| | | | | | | | | | | | | | | | | | | | |



x Signed by Tampa Bay as a college free agent on May 11, 2017.

CAREER HIGHLIGHTS:

- x Has played in eight career games, with one start, catching five passes for 70 yards, while rushing three times for eight yards. Also has 10 kickoff returns for 284 yards.
- Started first career game against New Orleans (12/31/17).
- x Caught first career pass at Carolina (12/24/17), an 18-yard touchdown.
- x Made NFL debut at Green Bay (12/10/17).

2018 HIGHLIGHTS:

- Made season debut against Carolina (12/2), drawing a 52-yard pass interference call to set up RB Peyton Barber's one-yard touchdown run in the third quarter.
- x Caught an eight yards pass against New Orleans (12/9) and tallied two tackles on special teams, while also returning two kicks for 44 yards.
- x Served as the primary kick returner at Baltimore (12/16), returning three kickoffs for 80 yards (26.7 avg.)
- x At Dallas (12/23), returned two kickoffs for 69 yards.
- x Caught a 16-yard pass against Atlanta (12/30), while also returning three kickoffs for 91 yards (30.3 avg.).

COLLEGE:

- x Played in 45 games at Florida State (2013-16), registering 133 receptions for 1,562 yards and eight touchdowns.
- x Secured the 11th spot all-time in Florida State school history with his 133 career receptions.
- x Recorded 30 receptions, 390 yards receiving and one touchdown in his final, injury-shortened season (2016).
- x Started all 13 games as a junior (2015), notching careerhighs in receptions (58) and receiving yards (622).
- x Finished second on the Seminoles in with 42 receptions and four touchdowns catches as a sophomore (2014).
- x Caught his first career touchdown, from Jameis Winston, vs. The Citadel (9/6/14).
- x Appeared in 11 games as a freshman (2013), catching three passes for 23 yards receiving.
- x Majored in social science.

PERSONAL:

- Attended Christopher Columbus High School (Miami, Florida).
- x Ranked a four-star prospect by ESPN and a threestar by Rivals.com and Scout.com.
- x Made 26 receptions for 524 yards and contributed 10 total touchdowns as a senior.
- x Born Jesus Wilson on January, 25, 1995 in Miami, Florida



x Signed by Tampa Bay as a college free agent on April 30, 2018.

2018 HIGHLIGHTS:

- x Made NFL debut at New Orleans (9/9), serving as the team's primary kick returner, with one kickoff return for 29 yards. Also had a six-vard rush.
- x Had a nine-yard rush against Philadelphia (9/16).
- x Caught two passes for nine yards and had five kickoff returns for 68 yards on Monday Night Football against Pittsburgh (9/24).
- x Inactive Games 4-7.
- x Rushed twice for seven yards and had a 25-yard kickoff return at Carolina (11/4).
- x Placed on Injured Reserve on 11/13.

COLLEGE.

- x Played in 49 games with 23 starts during his career at Duke (2014-2017).
- x Rushed 475 times for 2,463 yards and 18 touchdowns. Also tallied 725 receiving yards on 81 passes and six touchdowns.
- x Returned 67 kickoffs for 1,697 yards.
- x Started in all 13 games his senior year (2017), recording 818 rushing yards and six touchdowns on 162 rushes. Also caught 26 passes for 263 yards and four touchdowns
- x Honorable mention All-ACC selection in 2017.

- X His junior year (2016), played in 12 games, starting the final eight of the season. Rushed 151 times for 623 yards and four touchdowns.
- x Caught eight passes for 76 yards.
- x In 2015, he played in 11 games and started in two, tallying 84 rushes for 424 yards and three touchdowns.
- X Also caught 19 passes for 207 yards and one touchdown.
- x Named co-MVP of the New Era Pinstripe Bowl and was an ESPN All-Bowl Team selection.
- x Played in all 13 games his freshman year (2014), completing the season with 78 rushes for 598 yards and five touchdowns.
- x Also caught 18 passes for 179 yards and one touchdown
- x Named honorable mention Freshman All-America selection by College Football News.

COLLEGE:

- x Ranked the no. 46 running back in the country by ESPN.com
- x Four-year letterman at West Mecklenburg High School in Charlotte. North Carolina where he rushed for a total of over 5.500 vards and 75 touchdowns.
- x Four time all-conference selection.
- X Born Shaun Wilson on December 2, 1995 in Charlotte. North Carolina

| | | | | NILS | ON'S | CAR | EER ST | ATIST | ICS | | | | | |
|------------|-----------|----|-----|--------|--------|--------|--------|-------|-----|----------|----------|-----|----|----|
| | | | | | | RUSHIN | G | | | R | ECEIVING | | | |
| YEAR | TEAM | | GP | GS | ATT | YDS | AVG | LG | TD | NO. | YDS | AVG | LG | TD |
| 2018 | Tampa Bay | | 4 | 0 | 4 | 22 | 5.5 | 9 | 0 | 2 | 9 | 4.5 | 5 | 0 |
| NFL Totals | | | 4 | 0 | 4 | 22 | 5.5 | 9 | 0 | 2 | 9 | 4.5 | 5 | 0 |
| | | | K | ICKOFF | RETURN | S | | | | PUNT RET | URNS | | | |
| YEAR | TEAM | NO | YDS | A۱ | /G | LG | TD | NO | FC | YDS | AVG | LG | T | D |
| 2018 | Tampa Bay | 7 | 122 | 17 | 7.4 | 29 | 0 | 0 | 0 | 0 | - | - | (|) |
| Totals | | 7 | 122 | 17 | 1.4 | 29 | 0 | 0 | 0 | 0 | - | - | (| 1 |

WILSON'S GAME-BY-GAME STATISTICS

| 2018 | | | | RUSHIN | G | | | | RECEIVING | | | | | |
|----------|------|-----------------|-----|--------|-----------------|----|----|-----|-----------|----|----|--|--|--|
| DATE | OPP | ATT | YDS | AVG | LG | TD | NO | YDS | AVG | LG | TD | | | |
| Sept. 9 | @N0 | 1 | 6 | 6.0 | 6 | 0 | 0 | 0 | - | - | 0 | | | |
| Sept. 16 | PHI | 1 | 9 | 9.0 | 9 | 0 | 0 | 0 | - | - | 0 | | | |
| Sept. 24 | PIT | 0 | 0 | - | - | 0 | 2 | 9 | 4.5 | 5 | 0 | | | |
| Sept. 30 | @CHI | | | | Inactive | | | | | | | | | |
| Oct. 14 | @ATL | Inactive | | | | | | | | | | | | |
| Oct. 21 | CLE | Inactive | | | | | | | | | | | | |
| Oct. 28 | @CIN | Inactive | | | | | | | | | | | | |
| Nov. 4 | @CAR | 2 | 7 | 3.5 | 5 | 0 | 0 | 0 | - | - | 0 | | | |
| Nov. 11 | WAS | 2 | 7 | 3.5 | 4 | 0 | 1 | -4 | -4.0 | -4 | 0 | | | |
| Nov. 18 | @NYG | | | | Injured Reserve | , | | | | | | | | |
| Nov. 25 | SF | | | | Injured Reserve | , | | | | | | | | |
| Dec. 2 | CAR | | | | Injured Reserve | ; | | | | | | | | |
| Dec. 9 | NO | | | | Injured Reserve | , | | | | | | | | |
| Dec. 16 | @BAL | | | | Injured Reserve | , | | | | | | | | |
| Dec. 23 | @DAL | Injured Reserve | | | | | | | | | | | | |
| Dec. 30 | ATL | | | | Injured Reserve | | | | | | | | | |
| TOTALS | | 6 | 29 | 4.8 | 9 | 0 | 3 | 5 | 1.7 | 5 | 0 | | | |

| 2018 | | | KIC | KOFF RETU | RNS | | | | PUNT RE | ETURNS | | | | |
|----------|------|----------|-----|-----------|-----|-------------|----|----|---------|--------|----|----|--|--|
| DATE | OPP | NO | YDS | AVG | LG | TD | NO | FC | YDS | AVG | LG | TD | | |
| Sept. 9 | @N0 | 1 | 29 | 29.0 | 29 | 0 | 0 | 0 | 0 | - | - | 0 | | |
| Sept. 16 | PHI | 0 | 0 | - | - | 0 | 0 | 0 | 0 | - | - | 0 | | |
| Sept. 24 | PIT | 5 | 68 | 13.6 | 17 | 0 | 0 | 0 | 0 | - | - | 0 | | |
| Sept. 30 | @CHI | | | | | Inactive | | | | | | | | |
| Oct. 14 | @ATL | | | | | Inactive | | | | | | | | |
| Oct. 21 | CLE | | | | | | | | | | | | | |
| Oct. 28 | @CIN | Inactive | | | | | | | | | | | | |
| Nov. 4 | @CAR | 1 | 25 | 25.0 | 25 | 0 | 0 | 0 | 0 | - | - | 0 | | |
| Nov. 11 | WAS | 0 | 0 | - | - | 0 | 0 | 0 | 0 | - | - | 0 | | |
| Nov. 18 | @NYG | | | | Ir | jured Reser | ve | | | | | | | |
| Nov. 25 | SF | | | | Ir | jured Reser | ve | | | | | | | |
| Dec. 2 | CAR | | | | Ir | jured Reser | ve | | | | | | | |
| Dec. 9 | NO | | | | Ir | jured Reser | ve | | | | | | | |
| Dec. 16 | @BAL | | | | Ir | jured Reser | ve | | | | | | | |
| Dec. 23 | @DAL | | | | Ir | jured Reser | ve | | | | | | | |
| Dec. 30 | ATL | | | | Ir | jured Reser | ve | | | | | | | |
| TOTALS | | 7 | 122 | 17.4 | 29 | 0 | 0 | 0 | 0 | - | - | 0 | | |





- x 2015 Pro Bowl Selection
- x Selected in the first round (first overall) of the 2015 NFL Draft by the Buccaneers.

AWARDS AND ACCOLADES:

- x 2015 Pro Bowl Selection
- x 2015 Pepsi Rookie of the Year
- x NFC Offensive Player of the Week (Week 1, 2016)
- X NFL Offensive Rookie of the Month (November 2015)
- x 3x Pepsi Rookie of the Week (Weeks 2,5 & 11).
- x FedEx Air Player of the Week (Week 11, 2015; Week 1.2016)
- x Castrol EDGE Clutch Performer of the Week (Week 13. 2016).

CAREER HIGHLIGHTS:

- x Has started 54-of-56 career games he has played in, completing 1,183-of-1,922 passes (61.6 pct.) for 14,628 yards, with 88 touchdowns and 58 interceptions, for a passer rating of 87.8. Has also rushed 189 times for 794 vards and nine touchdowns.
- X His 88 career touchdown passes are the most in franchise history and 14,628 career passing yards are the second-most in franchise history.
- x His 16 career games of 300+ passing yards, the most in team history.
- x His 10 career games with at least three passing touchdowns are the most in team history, while his four games with at least four touchdown passes are tied for the most in team history (Brad Johnson, four).
- x Has 19 career games with a passer rating of 100 or higher, the most such games in franchise history.
- x His 88 touchdown passes in his first four seasons are tied for the ninth-most ever by a quarterback in their first four seasons, while his 14,628 passing yards are the ninth-most ever by a quarterback in their first four seasons

- x Reached 10,000 passing yards in just 40 games, becoming only the eighth player in NFL history to do so, joining Marc Bulger, Kirk Cousins, Andrew Luck, Peyton Manning, Dan Marino, Matthew Stafford and Kurt Warner. He is the second-voungest player to ever reach 10,000 passing yards, trailing only Drew Bledsoe.
- X Has nine career game-winning drives (three in 2015, three in 2016, two in 2017, one in 2018).
- X His nine career rushing touchdowns are the secondmost by a quarterback in team history and are tied for the sixth-most in the NFL by quarterbacks since 2015.
- x Owns three of the top 10 passing yardage seasons in franchise history: first in 2016 (4.090), third in 2016 (4,042) and eighth in 2017 (3,504).
- X Had six career games with at least 300 passing yards in 2017, establishing a new franchise single-season record
- x Set career bests in completion percentage (63.8 pct.) and passer rating (92.2) in 2017.
- x Established a franchise record with 28 passing touchdowns in 2016
- x Threw for at least 175 yards in the first 36 games of his career, the longest streak in team history.
- X His six rushing touchdowns in 2015 mark the most ever in a single season by a Buccaneers quarterback and are tied for second-most in a quarterback's career in team history.
- x In Week 17 of 2015, surpassed Peyton Manning for the third-most passing yards by a rookie in NFL history and, with his totals from the game, became only the third rookie in NFL history to reach 4,000 passing vards.
- x With 22 passing touchdowns in 2015, set record for most passing touchdowns by a Buccaneers rookie in team history, then tied for fourth-most in a single season in team history.
- x With 4,042 passing yards in 2015, held the thirdhighest mark by a rookie quarterback since the 1970 merger, while his 22 touchdown passes were also fourth-most by a rookie quarterback since the merger.

x Started his NFL and Buccaneers debut vs. Tennessee (9/13/15) and proceeded to start every game in his rookie season.

2018 HIGHLIGHTS:

- x Started nine-of-11 games played, completing 244of-378 passes (64.6 pct.), for 2,992 yards, with 19 touchdowns and 14 interceptions, for a passer rating of 90.2.
- x Made season debut in Week 4 at Chicago (9/30), coming on in relief of Ryan Fitzpatrick in the second half, completing 16-of-20 passes (80.0 percent) for 145 yards with a touchdown and two interceptions.
- x At Atlanta (10/14), completed 30-of-41 passes (73.1 pct.) for 395 yards, with four touchdowns and two interceptions, for a 115.4 passer rating. Also rushed five times for 31 yards.
- x His 395 passing yards are the 10th-most in a single game in franchise history. He totaled 426 combined yards passing and rushing, the sixth-highest mark in a game in franchise history.
- x With his totals at Atlanta, he surpassed Trent Dilfer and Doug Williams for the third-most passing touchdowns in franchise history.
- x In an overtime win against Cleveland (10/21), totaled 420 yards of offense (365 passing yards, a careerhigh 55 rushing yards). His 420 combined yards are the seventh-most in a game in team history.
- x Winston's totals against Cleveland marked his 13th career 300-yard passing game, eclipsing Vinny Testaverde for the most such games in franchise history.
- x At Cincinnati (10/28), threw for 276 yards and one touchdown. With his totals, he eclipsed Doug Williams for the fourth-most passing yards in Buccaneers history.
- X Active, but did not play, at Carolina (11/4) and vs. Washington (11/11).
- X Came on in relief of starter Ryan Fitzpatrick at N.Y. Giants (11/18), leading four consecutive touchdown drives, finishing the game going 12-of-16 (75.0 pct.) for 199 yards (12.4 avg.), with two touchdowns and an interception, for a passer rating of 129.9. Winston's interception came on a Hail Mary attempt with under 30 seconds remaining in the game. Prior to that point, Winston had a 158.3 passer rating.
- x With his totals from the Giants game, Winston tied Vinny Testaverde for the most second-most passing touchdowns in team history and eclipsed Trent Dilfer for the third-most passing yards in team history.
- x Started against San Francisco (11/25), completed 29-of-38 passes (76.3 pct.) for 312 yards, with two touchdowns and no interceptions, for a passer rating of 117.4.

- x With his totals against San Francisco, eclipsed Vinny Testaverde for the second-most passing touchdowns in team history.
- x Against Carolina (12/2), completed 20-of-30 passes for 249 yards, with two touchdowns and no interceptions, for a passer rating of 114.4, marking his third consecutive game with a passer rating over 100.
- x With his totals against Carolina, he became Tampa Bay's franchise leader in touchdown passes, surpassing Josh Freeamn, and he eclipsed Freeman for the second-most passing yards in team history.
- x Threw two touchdowns against New Orleans (12/9).
- x Started at Baltimore (12/16).
- x At Dallas (12/23), completed 34-of-48 passes (70.8 pct.) for 338 yards with one touchdown for a passer rating of 97.2. Winston now has four 300-yard passing games this season, tied for the second-most in a season in team history.
- x Completed 22-of-35 passes (62.9 pct.) for 345 yards with four touchdowns and one interception, for a passer rating of 121.7 against Atlanta (12/30).

2017 HIGHLIGHTS:

- X Started all 13 games he played in, completing 282of-442 passes (63.8 pct.) for 3,504 yards, with 19 touchdowns and 11 interceptions, for a passer rating of 92.2. His 3,504 passing yards are the eighth-most in a single season in team history, while his 92.2 passer rating is the fifth-highest in a single season and his 63.8 completion percentage ranks fourth-best.
- x Against Chicago (9/17), completed 18-of-30 passes (60.0 pct.) for 204 yards, with one touchdown, for a passer rating of 91.5.
- x Completed 28-for-40 passes (70.0) for 328 yards and two touchdowns at Minnesota (9/24), only the 11th time in franchise history a player has thrown for 300 or more yards with at least two touchdowns and a completion percentage of 70.0 or higher. The last time was 2011 (Josh Freeman, against Green Bay, 11/20/11).
- x In a win against N.Y. Giants (10/1), completed 22-of-38 passes for 332 yards and three touchdowns, for a passer rating of 113.0, his sixth career game with at least three touchdown passes.
- Completed 26-of-46 passes for 334 yards and one touchdown for a passer rating of 86.7 on Thursday Night Football (10/5). 225 of his passing yards came in the fourth quarter, the second-most in any quarter in franchise history, trailing his own record of 238 set in 2015 (fourth quarter at St. Louis, 12/17/15). Winston's 225 fourth quarter passing yards are the most by any NFL quarterback since Winston's own mark in 2015.
- x Winston threw for over 300 yards in three straight games, a career best and tied for the longest such streak in franchise history (also Vinny Testaverde.

- three games: 19/22/89 at Washington-11/5/89 vs.
- x At Arizona (10/15), completed 5-of-10 passes for 61 vards before exiting with a shoulder injury.
- x Completed 32-of-44 passes (72.7 pct.) for 384 yards and three touchdowns, for a passer rating of 112.3. This was Winston's ninth career game with 300 or more passing vards, the third-most in team history. It is also his seventh career game with at least three touchdown passes, the second-most in team history.
- x With his totals against Buffalo, Winston passes Steve DeBerg for the sixth-most passing vards in franchise history.
- x Started against Carolina (10/29), throwing for 210
- X At New Orleans (11/5), went-7-of-13 for 67 yards in the first half, but did not play in the second half due to a shoulder injury.
- x Despite not playing in the second half, Winston's totals brought his career passing yards over 10,000, in just his 40th game. He is only the eighth player in NFL history to do so, joining Marc Bulger, Kirk Cousins, Andrew Luck, Peyton Manning, Dan Marino, Matthew Stafford and Kurt Warner. He is the secondyoungest player to ever reach 10,000 passing yards, trailing only Drew Bledsoe.
- x Missed his first career game after being made inactive against the N.Y. Jets (11/12).
- x Inactive at Miami (11/19) and at Atlanta (11/26).
- x Returned to action at Green Bay (12/3), completing 21-of-32 passes (65.6 pct.) for 270 yards, with two touchdowns and no interceptions, for a 112.8 passer
- x Started against Detroit (12/10), completing 26of-38 passes (68.4 pct.) for 285 yards, with two touchdowns.
- x Winston's totals against Detroit had him pass Drew Bledsoe for the ninth-most passing yards by a player through their first three seasons in NFL history.
- x On Monday Night Football against Atlanta (12/18), completed 27-of-35 passes (77.1 pct.) for 299 yards, with three touchdowns and no interceptions, for a 130.5 passer rating.
- x Winston's 77.1 completion percentage is the highest by a Buccaneers quarterback since 2013 (Mike Glennon. 87.0 vs. Atlanta, 11/17/13).
- X Winston now has 67 career passing touchdowns, passing Cam Newton and Matt Ryan for the eighthmost passing touchdowns by a player through their first three seasons in NFL history.
- With his totals against Atlanta, Winston passed Brad Johnson for the fifth-most passing touchdowns in franchise history.

- x At Carolina (12/24), Winston completed 21-of-27 passes (77.8 pct.) for 367 yards and a touchdown, for a 131.1 passer rating.
- Winston's 77.8 completion percentage is the highest single-game mark in his career and his 131.1 passer rating is the second-highest of his career (131.6 at Philadelphia, 11/22/15).
- Winston is the first quarterback to complete at least 75 percent of his passes in consecutive games since the 2010 season (Josh Freeman, 12/26/10 vs. SEA-1/2/11 at NO).
- x With his totals at Carolina, Winston passed Brad Johnson for the fifth-most passing vards in franchise history.
- x In a Week 17 win against New Orleans (12/31), threw for 363 yards, including a game-winning 39yard touchdown to WR Chris Godwin with under 10 seconds remaining. He also had a career-high 32 rushing yards and a rushing touchdown.
- x With his totals in Weeks 16-17, Winston becomes the only player in franchise history to post consecutive games with at least 350 passing yards.
- x Winston finished the year with six games of 300 or more passing yards, the most such games in a single season in franchise history.
- x Winston now has 69 career passing touchdowns, tying Blake Bortles for the seventh-most passing touchdowns by a player through their first three seasons in NFL history.
- x Winston's totals at New Orleans had him pass Cam Newton, Andy Dalton and Dan Marino for the thirdmost passing yards by a player through their first three seasons in NFL history, trailing only Andrew Luck and Peyton Manning.

2016 HIGHLIGHTS:

- x Finished the year ranked tied for seventh in the NFL with 28 touchdown passes and 12th in passing vards, with 4.090.
- x His 28 touchdown passes and 4,090 passing yards are each the most in a single season in team history
- x On the season, started all 16 games, completing 345of-567 passes for 4.090 vards, with 28 touchdowns and 18 interceptions, for a passer rating of 86.1.
- x Started at Atlanta (9/11), completing 23-of-32 passes (71.9 pct.) for 281 yards, with four touchdowns and one interception, for a 125.1 passer rating. He earned NFC Offensive Player of the Week honors for his performance.
- x Winston now has two games with at least four touchdown passes, tied for the second-most in franchise history, trailing only Brad Johnson (four such games).

- x Winston's 125.1 passer rating is the third-highest of his career and the third-highest passer rating in a season opener in team history.
- x At Arizona (9/18), went 27-of-52 (51.0 pct.) for 243 yards, with one touchdown and four interceptions.
- x Against Los Angeles (9/25), completed 36-of-58 pass attempts (62.1 pct.) for 405 yards and three touchdowns, with a passer rating of 93.0. He set career-highs in passing yards, pass attempts and pass completions.
- x Winston's 405 passing yards against Los Angeles are the fifth-most in a single game in team history, while his 58 attempts are the third-most in a game and the 36 completions are tied for the fourth-most.
- x Rushed for a seven-yard touchdown against Denver (10/2), the seventh rushing score of his career, the second-most by a quarterback in team history.
- x At Carolina (10/10), in his first career Monday Night Football game, completed 18-of-30 passes for 219 yards and one touchdown for a passer rating of 93.6.
- x Recorded his first game-winning drive of the season at Carolina, leading an 11-play, 66-yard drive that ended with a 38-yard game-winning field goal from Roberto Aguayo, giving Tampa Bay a 17-14 primetime victory.
- x At San Francisco (10/23), Winston went 21-of-30 for 269 yards with three touchdowns and one interception, for a passer rating of 117.2, his sixth career game with a passer rating of at least 100.
- x Threw two touchdown passes with no interceptions against Oakland (10/30).
- x On Thursday Night Football against Atlanta (11/3), completed 23-of-37 passes (62.2 pct.) for 261 yards and three touchdowns, with no interceptions, for a passer rating of 110.3. It marked his seventh career game with a passer rating of 100 or more.
- X Against Chicago (11/13), completed 23-of-33 passes (69.7 pct.) for 2,349 yards, with two touchdowns, for a 107.1 passer rating.
- x Winston's first touchdown pass against Chicago brought his career total to 40. At 22 years and 312 days old, he is the youngest player in NFL history to throw for 40 touchdowns.
- x Completed 24-of-39 passes (61.5 pct.) for 331 yards and one touchdown for a passer rating of 97.3 in a win at Kansas City (11/20).
- x Winston's consecutive games with 300 or more passing yards are the first time in career. He is the first Buccaneers quarterback to do so since 2012 (Josh Freeman, 10/14/12 vs. KC-10/21/12 vs. NO).
- x In a win vs. Seattle (11/27), completed 21-of-28 passes (career-high 75.0 pct.) for 220 yards with two touchdowns and one interception, for a passer rating of 106.2.

- x Helped lead the team to its fifth road victory of the season at San Diego (12/4), completing 20-of-30 passes (66.7 pct.) for 280 yards with one touchdown and one interception, for a 93.8 passer rating.
- x Credited with his fifth career game-winning drive in the win over San Diego, helping lead the team to 11 fourth-quarter points, overcoming a 21-17 deficit entering the final period.
- Winston recorded a passer rating over 90 in five consecutive games (Weeks 9-13), the longest streak by a Buccaneers player since 2012 (Josh Freeman, five games, 10/14/12 vs. KC-11/11/12 vs. SD).
- x Winston threw for at least one touchdown in eight straight games (Weeks 5-13), the longest streak of his career.
- x In a win over New Orleans (12/11), completed 16of-26 passes (61.5 pct.) for 184 yards and a passer rating of 82.9.
- X Threw for 247 yards and two touchdowns on Sunday Night Football at Dallas (12/18).
- x At New Orleans (12/24), threw for 277 yards and two touchdowns.
- x Led a game-winning drive against Carolina (1/1/17), driving the team 74 yards, connecting with WR Mike Evans with 3:13 left in the fourth quarter. Finished the game going 20-of-35 for 202 yards, with one touchdown and one interception.

2015 HIGHLIGHTS:

- x Started all 16 games, finishing the season with an 84.2 QBR, going 312-of-535 for 4,042 yards with 22 touchdowns and 15 interceptions. Also rushed 54 times for 213 yards and six touchdowns.
- x Made NFL and Buccaneers debut vs. Tennessee (9/13).
- x Finished the day against Tennessee (9/13) completing 16-of-33 passes for 210 yards, two touchdowns and two interceptions.
- x Connected with tight end Austin-Seferian Jenkins on both touchdown passes, his first-career scoring toss being for five yards and the second for 41 yards.
- x At New Orleans (9/20), finished the game going 14of-21 for 207 yards and one touchdown, for a 114.6 passer rating — the fifth-highest regular-season mark by a rookie in team history.
- x Rushed for a touchdown at New Orleans (9/20), the first of his pro career in the regular season.
- x At Houston, finished going 17-of-36 for 261 yards for one touchdown and one interception.
- x Against Carolina (10/4), finished with then-career high in attempts (43), completions (26) and passing yards (287), while tying his then-career high in passing touchdowns (2).
- x Against Jacksonville (10/11), completed 13 of 19 passes for 209 yards with one touchdown and no

- interceptions, earning a 122.5 passer rating, the fourth-highest single-game mark by a rookie in team history.
- x At Washington (10/25), finished the game going 21of-29 for 297 yards and two touchdowns, including a 40-yard scoring pass to WR Mike Evans on the third offensive play of the game.
- x Set then-career highs for single-game passing vards (279), completion percentage (72.4) and passer rating (128.1) at Washington, while his passing yards tied for fourth-most ever by a Buccaneers rookie and his passer rating set the third-best mark by a rookie in team history.
- x At Atlanta (11/1), finished the day going 16-of-29 for 177 yards with one touchdown, as well as rushing three times for 24 yards and one touchdown. including a career-long 21-vard scramble in third quarter that set up his four-vard rushing touchdown three plays later.
- x Led first career game-winning drive at Atlanta (11/1), beating the Falcons in overtime after leading the team on a 15-play, 68-yard drive that ended with a 31-yard field goal for the 23-20 lead, becoming only the third rookie quarterback in team history to lead the team to an overtime victory (also: Josh Freeman, at New Orleans, 12/27/09: Steve Young, vs. Detroit. 11/24/85).
- x With second career rushing touchdown at Atlanta (11/1), leads Buccaneers rookie guarterbacks for the most rushing touchdowns in franchise history.
- x Against New York Giants (11/8), went 19-of-36 for 247 yards while throwing no interceptions and recording three rushes for 24 yards, including a 10vard scramble into the end zone for his third rushing touchdown of the season.
- x Against Dallas (11/15), completed 22-of-39 passes for 264 yards with two interceptions, as well as recording three rushes for three yards, including a one-yard rushing touchdown in the fourth quarter to win the game.
- x His game-winning drive against Dallas (11/15) marked his first career fourth-quarter comeback and the team's first this season
- x Ended the day at Philadelphia (11/22) going 19-of-29 for 246 yards with five touchdowns and no interceptions, including four touchdown passes in the first half, marking the most in a first half in team history and tied for the most in a first half in the NFL this season.
- x His five passing touchdowns at Philadelphia (11/22) are tied for the most in a single game by a rookie since the 1970 NFL merger and also tie the franchise single-game record.
- x His performance at Philadelphia (11/22) aided the Buccaneers in recording 521 yards of total offense (283 rushing, 238 passing), the second-most in team history, and his five touchdown passes contributed to

- Tampa Bay's 45 points, the third-most scored in a single game in franchise history.
- Winston's performance, along with RB Doug Martin's 235 rushing vards, marked the first time in NFL history that a road team has had a player throw for 5+ touchdowns and another player rush for 200+ yards.
- x At Indianapolis (11/29), finished going 20-of-36 for 245 yards with one touchdown and one interception. and established a new franchise record for passing yards by a rookie, with 2,650 on the season.
- x Against Atlanta (12/6), completed 18-of-27 passes for 227 yards with one touchdown and one interception, as well as recording five rushes, which included a five-yard rushing touchdown and a 20yard rush to convert on third-and-19 on what would be the game-winning drive.
- X Led the team on a 12-play, 80-yard drive to win the game against Atlanta (12/6), marking the third gamewinning drive of his career and his second career fourth-quarter comeback drive. He is also one of only nine quarterbacks this season to direct at least three game-winning drives, and is the only rookie to do so. per data compiled by Pro Football Reference.
- x Against New Orleans (12/13), went 18-of-32 for 182 yards, one touchdown and no interceptions.
- x At St. Louis (12/17), finished going 29-of-50 for a career-high 363 yards with two touchdowns - his 363 passing yards are the second-most by a rookie in team history.
- x Led the team on a 98-yard touchdown drive at St. Louis (12/17), tied for the longest drive in team history.
- x Threw for 238 yards in the fourth quarter at St. Louis (12/17), the most in any quarter in franchise history and the most by a quarterback in the fourth quarter since 2012 Eli Manning, 243 passing yards vs. Tampa Bay, 9/16/12). His fourth-quarter passing yardage is the most in any quarter since Aaron Rodgers in 2014 (242 yards, second quarter vs. Chicago).
- x Against Chicago (12/27), went 15-of-29 for 295 yards and two touchdowns with one interception.
- x At Carolina (1/3), finishing 29-of-47 for 325 yards. while adding 14 rushing yards and one rushing touchdown - marking his second 300-yard game of the year and the third-most passing yardage in a single game by a Buccaneers rookie.

COLLEGE. 2014:

- x Started 13 games, completing 305-of-467 passes (65.3 pct.) for 3,907 yards with 25 touchdowns and 18 interceptions. Also rushed 57 times for 65 yards and three touchdowns.
- x Helped lead Florida State to their second-consecutive undefeated regular season and ACC Championship. while earning a berth in the first-ever College Football Playoff Semifinal at the Rose Bowl.

- x Led the ACC in passing yards (3,907) passing yards per game (300.5), attempts (467), completions (305) and completion percentage (65.3).
- x Set a Florida state record with 305 completions, while his 3,907 passing yards are the third-most in a single season in school history.
- x Ranked sixth in the NCAA in passing yards (3,907) and eighth in yards per game (300.5).
- x Named first-team All-ACC by the league's coaches and media.
- x A finalist for the Manning Award and a semifinalist for the Davey O'Brien, Maxwell and Walter Camp Player of the Year Awards.
- x Led the NCAA with four game-winning fourth-quarter drives in 2014, including the biggest comeback in school history at Louisville, where he passed for a season-high 401 yards and threw three second-half touchdowns to overcome a 21-0 deficit.

COLLEGE. 2013:

- x Started 14 games, completing 257-of-384 passes (66.9 pct.) for 4,057 yards with 40 touchdowns and 10 interceptions. Also rushed 88 times for 219 yards and four touchdowns.
- x Winner of the 2013 Heisman Trophy Award.
- x At 19 years, 342 days old, was the youngest player to ever win the Heisman, and was only the second freshman to do so.
- X Won the Davey O'Brien and Manning Awards, while placing as a finalist for the Maxwell Award.
- x Named ACC Offensive Player of the Year, ACC Rookie of the Year and ACC Offensive Rookie of the year.
- x The first freshman in the history of the conference to earn ACC Player of the Year.
- x Set the ACC record, the Florida State record and the NCAA freshman record for touchdown passes (40), while breaking the NCAA freshman record for passing yards (4,057).
- x A first-team All-ACC selection and a consensus All-American.
- Led Florida State to a 14-0 record, an ACC Championship and the 2013 BCS National Championship.
- x Named offensive MVP of the national championship game, throwing for 237 yards and two touchdowns, including leading a seven-play, 80-yard drive that culminated in a two-yard touchdown pass to give Florida State the lead with only 13 seconds remaining.
- x Earned ACC Championship Game MVP honors.
- X Helped lead an offense that set the NCAA record for total points (723 – avg. 51.6 per game), while also establishing school and conference records for total yards (7,267).
- x Named to the All-ACC Academic Team.

COLLEGE, 2012:

x Redshirted.

PERSONAL:

- x Top quarterback prospect in the class of 2012, rated a five-star quarterback by Scout and a four-star quarterback by Rivals, ESPN and 247Sports.
- X No. 14 on the ESPNU 150 and No. 1 quarterback nationally, No. 5 player regionally and No. 1 player in Alabama.
- x Named to the 2012 USA Football National Team (U19) for the 2012 International Bowl.
- x USA Today 2011 All-USA first-team All-American, 2012 Parade All-American, Sl.com second-team All-American, ESPNHS first-team All-American and Under Armour All-American.
- x Co-MVP of the Elite 11 national quarterback challenge in Malibu, California.
- x MVP in the Under Armour All-American Game.
- x 2011 Gatorade Alabama Football Player of the Year and Alabama Sports Writers Association's Class 5A Back of the Year as a senior.
- X A four-year starter at Hueytown High School (Hueytown, Alabama) who totaled 6,871 passing yards and 67 touchdowns, with 25 interceptions, while adding 2,912 rushing yards and 35 touchdowns.
- x As a senior, completed 69 percent of his passes for 2,424 yards and 28 touchdowns, while rushing for 1,065 yards and 15 touchdowns, leading Hueytown to a 13-1 record and the Class 5A state semifinals.
- × Also played baseball in both high school and college and was selected in the 15th round with the 486th overall pick by the Texas Rangers in the 2012 MLB first-year player draft.
- x Born in Bessemer, Alabama, on January 6, 1994.

COMMUNITY:

- x One of the team's most active community members, regularly donating his offseason time to supporting causes in Tampa Bay, Tallahassee, and the Birmingham communities.
- x In October of 2017, launched Jameis Winston's Dream Forever Foundation, which has a mission to impact the lives of financially disadvantaged children and youth through encouragement, opportunities and resources to develop and achieve their dreams.
- x Serves as the spokesperson and "Quarterback" for the team's Buccaneers Academy initiative, which impacts over 14,000 youth and 2,100 teachers at 24 public schools in Tampa Bay.
- x In June 2016 and 2017, hosted the Jameis Winston ProCamp in Tampa and the Dream Forever Football Camp in Fairfield, Alabama for hundreds of youth football participants. In June 2017, also hosted the Elite Championship Camp for youth in Tallahassee.
- x Makes annual visits to Birmingham-area libraries, summer programs, hospitals and schools to share

- positive messages and lift the spirits of children throughout his hometown community.
- x Leads the Buccaneers' efforts in the annual "Special Olympics Day" at Training Camp, engaging with athletes through football drills and activities every year.
- x Hosted the "Dream Big Day" graduation celebration for fifth graders at Egypt Lake Elementary School, a Buccaneers Academy, in May 2017.
- x Has participated in the Buccaneers 2015, 2016 and 2017 Cut for a Cure, having his head shaved by pediatric cancer patients to raise funds and awareness for the National Pediatric Cancer Foundation.
- x Along with Glazer Family Foundation Co-President Darcie Glazer Kassewitz, hosted the Buccaneers Academy Educational Huddle in downtown Tampa in December 2016
- x Visited Lockhart Elementary in September 2017 as they welcomed over 350 new students and teachers to spend the reminder of the year with them as they recovered from a recent school fire. Spoke to students about overcoming adversity and encouraging them to rally around their new classmates.
- x In June 2016, visited victims of the Pulse night club shooting at Orlando Regional Medical Center
- x In June 2016, participated in a surprise visit to the West Tampa Boys & Girls Club with WWE star Titus O'Neill and teammate Donovan Smith to share positive messages with the members and surprise kids with tickets to WWE Monday Night RAW.
- x In April 2016 and 2017, served as the celebrity starter for the "One Walk to Cure Diabetes" in downtown Tampa to benefit the Juvenile Diabetes

- Research Foundation, In 2017, finished in First Place out of thousands of participants.
- x Every December, hosts the Famous Jameis Holiday Jamboree, surprising underprivileged children with gifts and engaging with fans during a community fun day and toy drive at One Buc Place.
- x In December 2015, visited patients battling injury and illness at All Children's Hospital in St. Petersburg.
- x In November 2015, congratulated students at Pinellas Park Middle School for winning the Fuel Up To Play 60 "Defend Your Turf Challenge" through a special assembly and P.E. class.
- x In October 2015, participated in games, arts and crafts, and activities with children at Metropolitan Ministries annual Fall Festival.
- x In September 2015, served lunch to more than 250 hungry and homeless men and women at Trinity Café.
- x In September 2015 and 2016, participated in the Back to Football luncheon to speak to local business leaders about the excitement for the season
- x In July 2015, went bowling with rookie or first-year firefighters and paramedics.
- x In June 2015, traveled to Jackson South Community Hospital in Miami, FL to visit Dwavne Mitchell, a high school student battling a rare heart disease, to spend time with Mitchell and show support for the Mitchell family.
- x In May 2015, served as a celebrity guest at the Dick Vitale Gala in Sarasota FL to raise funds and awareness for cancer research.
- x In May 2015, visited wounded warriors recovering from injury and illness at James A. Haley Veterans' Hospital in Tampa.

WINSTON'S CAREER STATISTICS

| | | | | | | | YDS | | | | | | | |
|---------|-----------|----|----|-------|-------|------|--------|---------|----|-----|-----|-----|-----|--------|
| YEAR | TEAM | GP | GS | ATT | CMP | PCT | YDS | YDS/ATT | TD | INT | LG | SK | LST | RATING |
| 2015 | Tampa Bay | 16 | 16 | 535 | 312 | 58.3 | 4,042 | 7.6 | 22 | 15 | 68 | 27 | 190 | 84.2 |
| 2016 | Tampa Bay | 16 | 16 | 567 | 345 | 60.8 | 4,090 | 7.2 | 28 | 18 | 45t | 35 | 239 | 86.1 |
| 2017 | Tampa Bay | 13 | 13 | 442 | 282 | 63.8 | 3,504 | 7.9 | 19 | 11 | 70 | 33 | 207 | 92.2 |
| 2018 | Tampa Bay | 11 | 9 | 378 | 244 | 64.6 | 2,992 | 7.9 | 19 | 14 | 64 | 27 | 157 | 90.2 |
| NFL Tot | als | 56 | 54 | 1.922 | 1.183 | 61.6 | 14.628 | 7.6 | 88 | 58 | 70 | 122 | 793 | 87.8 |

| RUSHIN | IG | | | | | |
|--------|-----------|-----|-----|-----|----|----|
| YEAR | TEAM | ATT | YDS | AVG | LG | TD |
| 2015 | Tampa Bay | 54 | 213 | 3.9 | 21 | 6 |
| 2016 | Tampa Bay | 53 | 165 | 3.1 | 14 | 1 |
| 2017 | Tampa Bay | 33 | 135 | 4.1 | 17 | 1 |
| 2018 | Tampa Bay | 49 | 281 | 5.7 | 15 | 1 |
| Totals | | 189 | 794 | 4.2 | 21 | 9 |

ADDITIONAL STATS

Fumbles-Lost: 38-18 – 7-3 in 2018, 15-7 in 2017, 10-6 in 2016, 6-2 in 2015 Misc. Tackles: 8 – 3 in 2018, 2 in 2017; 1 in 2016; 2 in 2015

SINGLE-GAME HIGHS

Pass Attempts: 58, vs. Los Angles, 9/25/16
Pass Completions: 36, vs. Los Angles, 9/25/16
Completion Percentage: 80.0, at Chicago, 9/30/18
Passing Yards: 405, vs. Los Angles, 9/25/16
Touchdowns: 5, at Philadelphia, 11/22/15
Quarterback Rating: 131.6, at Philadelphia, 11/22/15
Long Pass: 70, at Carolina, 12/24/17

WINSTON'S GAME-BY-GAME STATISTICS

| | | | | PASS | INC | | | | | |
|------|--|--|--|---|--|--|--|-----|--|--|
| OPP | ATT | CMP | PCT | YDS | YDS/ATT | TD | INT | LG | SK-YDS | RATING |
| @N0 | | | | Res | erve/Suspend | ded | | | | |
| PHI | | | | Res | erve/Suspend | ded | | | | |
| PIT | | | | Res | erve/Suspend | ded | | | | |
| @CHI | 20 | 16 | 80.0 | 145 | 7.3 | 1 | 2 | 17 | 2-11 | 74.0 |
| @ATL | 41 | 30 | 73.2 | 395 | 9.6 | 4 | 2 | 51 | 2-6 | 115.4 |
| CLE | 52 | 32 | 61.5 | 365 | 7.0 | 0 | 2 | 29 | 4-23 | 66.6 |
| @CIN | 35 | 18 | 51.4 | 276 | 7.9 | 1 | 4 | 60t | 5-20 | 47.7 |
| @CAR | | | | | Did Not Play | | | | | |
| WAS | | | | | Did Not Play | | | | | |
| @NYG | 16 | 12 | 75.0 | 199 | 12.4 | 2 | 1 | 41t | 0-0 | 129.9 |
| SF | 38 | 29 | 76.3 | 312 | 8.2 | 2 | 0 | 42 | 1-8 | 117.4 |
| CAR | 30 | 20 | 66.7 | 249 | 8.3 | 2 | 0 | 48 | 4-29 | 114.4 |
| NO | 38 | 18 | 47.4 | 213 | 5.6 | 2 | 1 | 36 | 4-39 | 71.5 |
| @BAL | 25 | 13 | 52.0 | 157 | 6.3 | 0 | 1 | 64 | 1-1 | 54.9 |
| @DAL | 48 | 34 | 70.8 | 336 | 7.0 | 1 | 0 | 38 | 3-16 | 97.2 |
| ATL | 35 | 22 | 62.9 | 345 | 9.9 | 4 | 1 | 33 | 1-4 | 121.7 |
| | 378 | 244 | 64.6 | 2,992 | 7.9 | 19 | 14 | 64 | 27-157 | 90.2 |
| | @NO PHI PIT @CHI @ATL CLE @CIN @CAR WAS @NYG SF CAR NO @BAL @DAL | @NO PHI PIT PCCHI 20 @ATL 41 CLE 52 @CIN 35 @CAR WAS @NYG 16 SF 38 CAR 30 NO 38 @BAL 25 @DAL 48 ATL 35 | @NO PHI PIT @CHI 20 16 @ATL 41 30 CLE 52 32 @CIN 35 18 @CAR WAS @NYG 16 12 SF 38 29 CAR 30 20 NO 38 18 @BAL 25 13 @DAL 48 34 ATL 35 22 | @NO PHI PIT @CHI 20 16 80.0 @ATL 41 30 73.2 CLE 52 32 61.5 @CIN 35 18 51.4 @CAR WAS @NYG 16 12 75.0 SF 38 29 76.3 CAR 30 20 66.7 NO 38 18 47.4 @BAL 25 13 52.0 @DAL 48 34 70.8 ATL 35 22 62.9 | OPP ATT CMP PCT YDS @N0 Res Res PHI Res Res PHI Res Res @CH 20 16 80.0 145 @ATL 41 30 73.2 395 CLE 52 32 61.5 365 @CIN 35 18 51.4 276 @CAR WAS VAS VAS VAS @NYG 16 12 75.0 199 SF 38 29 76.3 312 CAR 30 20 66.7 249 NO 38 18 47.4 213 @BAL 25 13 52.0 157 @DAL 48 34 70.8 336 ATL 35 22 62.9 345 | OPP ATT CMP PCT YDS YDS/ATT @NO Reserve/Suspent Reserve/Suspent PHI Reserve/Suspent @CHI 20 16 80.0 145 7.3 @ATL 41 30 73.2 395 9.6 CLE 52 32 61.5 365 7.0 @CIN 35 18 51.4 276 7.9 WAS Did Not Play @NYG 16 12 75.0 199 12.4 SF 38 29 76.3 312 8.2 CAR 30 20 66.7 249 8.3 NO 38 18 47.4 213 5.6 @BAL 25 13 52.0 157 6.3 @DAL 48 34 70.8 336 7.0 ATL 35 22 62.9 345 9.9 | OPP ATT CMP PCT YDS YDS/ATT TD @NO PH Reserve/Suspended Reserve/Susp | PP | Reserve/Suspended PHI Reserve/Suspended PHI Reserve/Suspended PHI Reserve/Suspended PHI Reserve/Suspended PHI PH | Reserve/Suspended Rese |

| 2017 | | | | | PASS | ING | | | | | |
|----------|------|-----|-----|------|-------|----------|----|-----|-----|--------|--------|
| DATE | OPP | ATT | CMP | PCT | YDS | YDS/ATT | TD | INT | LG | SK-YDS | RATING |
| Sept. 17 | CHI | 30 | 18 | 60.0 | 204 | 6.8 | 1 | 0 | 21 | 2-10 | 91.5 |
| Sept. 24 | @MIN | 40 | 28 | 70.0 | 328 | 8.2 | 2 | 3 | 32 | 2-12 | 80.0 |
| Oct. 1 | NYG | 38 | 22 | 57.9 | 332 | 8.7 | 3 | 0 | 58t | 1-9 | 113.0 |
| Oct. 5 | NE | 46 | 26 | 56.5 | 334 | 7.3 | 1 | 0 | 41 | 2-15 | 86.7 |
| Oct. 15 | @ARI | 10 | 5 | 50.0 | 61 | 6.1 | 0 | 0 | 15 | 0-0 | 69.2 |
| Oct. 22 | @BUF | 44 | 32 | 72.7 | 384 | 8.7 | 3 | 1 | 33t | 1-6 | 112.3 |
| Oct. 29 | CAR | 38 | 21 | 55.3 | 210 | 5.5 | 0 | 2 | 23 | 3-16 | 49.2 |
| Nov. 5 | @N0 | 13 | 7 | 53.8 | 67 | 5.2 | 0 | 0 | 14 | 2-12 | 68.4 |
| Nov. 12 | NYJ | | | | | Inactive | | | | | |
| Nov. 19 | @MIA | | | | | Inactive | | | | | |
| Nov. 26 | @ATL | | | | | Inactive | | | | | |
| Dec. 3 | @GB | 32 | 21 | 65.6 | 270 | 8.4 | 2 | 0 | 34 | 7-40 | 112.8 |
| Dec. 10 | DET | 38 | 26 | 68.4 | 285 | 7.5 | 2 | 2 | 21 | 3-18 | 86.0 |
| Dec. 18 | ATL | 35 | 27 | 77.1 | 299 | 8.5 | 3 | 0 | 42t | 2-10 | 130.5 |
| Dec. 24 | @CAR | 27 | 21 | 77.8 | 367 | 13.6 | 1 | 0 | 70 | 6-41 | 131.1 |
| Dec. 31 | NO | 51 | 28 | 54.9 | 363 | 7.1 | 1 | 3 | 43 | 2-18 | 59.5 |
| TOTALS | | 442 | 282 | 63.8 | 3,504 | 7.9 | 19 | 11 | 70 | 33-207 | 92.2 |
| | | | | | | | | | | | |

| 2016 | | | | | PASS | | | | | | |
|----------|------|-----|-----|------|-------|---------|----|-----|-----|--------|--------|
| DATE | OPP | ATT | CMP | PCT | YDS | YDS/ATT | TD | INT | LG | SK-YDS | RATING |
| Sept. 11 | @ATL | 32 | 23 | 71.9 | 281 | 8.8 | 4 | 1 | 45t | 0-0 | 125.1 |
| Sept. 18 | @ARI | 52 | 27 | 51.9 | 243 | 4.7 | 1 | 4 | 24 | 3-22 | 39.2 |
| Sept. 25 | LA | 58 | 36 | 62.1 | 405 | 7.0 | 3 | 1 | 33 | 2-16 | 93.0 |
| Oct. 2 | DEN | 35 | 17 | 48.6 | 179 | 5.1 | 0 | 2 | 25 | 5-36 | 40.1 |
| Oct. 10 | @CAR | 30 | 18 | 60.0 | 219 | 7.3 | 1 | 0 | 38 | 2-17 | 93.6 |
| Oct. 23 | @SF | 30 | 21 | 70.0 | 269 | 9.0 | 3 | 1 | 31 | 2-5 | 117.2 |
| Oct. 30 | OAK | 32 | 16 | 50.0 | 180 | 5.6 | 2 | 0 | 42 | 2-12 | 88.0 |
| Nov. 3 | ATL | 37 | 23 | 62.2 | 261 | 7.1 | 3 | 0 | 28 | 3-13 | 110.3 |
| Nov. 13 | CHI | 33 | 23 | 69.7 | 312 | 9.5 | 2 | 1 | 43t | 4-32 | 107.1 |
| Nov. 20 | @KC | 39 | 24 | 61.5 | 331 | 8.5 | 1 | 0 | 31 | 1-5 | 97.3 |
| Nov. 27 | SEA | 28 | 21 | 75.0 | 220 | 7.9 | 2 | 1 | 27 | 0-0 | 106.3 |
| Dec. 4 | @SD | 30 | 20 | 66.7 | 280 | 9.3 | 1 | 1 | 38 | 1-12 | 93.8 |
| Dec. 11 | NO | 26 | 16 | 61.5 | 184 | 7.1 | 0 | 0 | 18 | 2-18 | 82.9 |
| Dec. 18 | @DAL | 35 | 17 | 48.6 | 247 | 7.1 | 2 | 3 | 42t | 4-23 | 55.3 |
| Dec. 24 | @N0 | 35 | 23 | 65.7 | 277 | 7.9 | 2 | 2 | 34t | 2-17 | 85.1 |
| Jan. 1 | CAR | 35 | 20 | 57.1 | 202 | 5.8 | 1 | 1 | 28 | 3-14 | 71.4 |
| TOTALS | | 567 | 345 | 60.8 | 4,090 | 7.2 | 28 | 18 | 45t | 32-225 | 86.1 |

| 2015 PASSING | | | | | | | | | | | | | |
|--------------|------|-----|-----|-------|-------|---------|----|-----|-----|--------|--------|--|--|
| DATE | OPP | ATT | CMP | PCT | YDS | YDS/ATT | TD | INT | LG | SK-YDS | RATING | | |
| Sept. 13 | TEN | 33 | 16 | 48.5 | 210 | 6.4 | 2 | 2 | 41t | 4-29 | 64.0 | | |
| Sept. 20 | @N0 | 21 | 14 | 66.7 | 207 | 9.9 | 1 | 0 | 54 | 3-13 | 114.6 | | |
| Sept. 27 | @H0U | 36 | 17 | 47.2 | 261 | 7.3 | 1 | 1 | 33 | 0-0 | 69.3 | | |
| Oct. 4 | CAR | 43 | 26 | 60.5 | 287 | 6.7 | 2 | 4 | 23 | 2-17 | 57.0 | | |
| Oct. 11 | JAC | 19 | 13 | 68.4 | 209 | 11.0 | 1 | 0 | 56 | 2-23 | 122.5 | | |
| Oct. 25 | @WAS | 29 | 21 | 72.4 | 297 | 10.2 | 2 | 0 | 40t | 1-8 | 128.1 | | |
| Nov. 1 | @ATL | 29 | 16 | 55.2 | 177 | 6.1 | 1 | 0 | 28 | 2-4 | 85.0 | | |
| Nov. 8 | NYG | 36 | 19 | 52.8 | 247 | 6.9 | 0 | 0 | 68 | 0-0 | 74.7 | | |
| Nov. 15 | DAL | 39 | 22 | 56.4 | 264 | 6.8 | 0 | 2 | 26 | 2-18 | 55.9 | | |
| Nov. 22 | @PHI | 29 | 19 | 65.5 | 246 | 8.5 | 5 | 0 | 27 | 1-8 | 131.6 | | |
| Nov. 29 | @IND | 36 | 20 | 55.6 | 245 | 6.8 | 1 | 1 | 21 | 5-33 | 74.4 | | |
| Dec. 6 | ATL | 27 | 18 | 66.7 | 227 | 8.4 | 1 | 1 | 36 | 1-5 | 89.6 | | |
| Dec. 13 | NO | 32 | 18 | 56.3 | 182 | 5.7 | 1 | 0 | 18 | 1-6 | 83.1 | | |
| Dec. 17 | @STL | 50 | 29 | 58.0 | 363 | 7.3 | 2 | 1 | 44 | 0-0 | 85.7 | | |
| Dec. 27 | CHI | 29 | 15 | 51.7 | 295 | 10.2 | 2 | 1 | 50t | 1-10 | 96.2 | | |
| Jan. 3 | @CAR | 47 | 29 | 61.7% | 325 | 6.9 | 0 | 2 | 30 | 2-16 | 64.6 | | |
| TOTALS | | 535 | 312 | 58.3% | 4,042 | 7.6 | 22 | 15 | 68 | 27-190 | 84.2 | | |



x Selected in the third round (107th overall) of the 2017 NFL Draft by the Buccaneers.

2017 HIGHLIGHTS:

- x Started 9-of-16 games and ranked sixth among NFL rookies with 73 tackles and 60 solo tackles. Added seven for loss, one sack, one forced fumble and two passes defensed.
- X Started in NFL debut and registered five tackles, including two for loss, and a pass defensed in Buccaneers 29-7 season-opening win over Chicago (9/17).
- × Posted eight tackles in start at middle linebacker, his first at the position, at Minnesota (9/24).
- x Started at middle linebacker and tied for team lead with nine tackles in win vs. New York Giants (10/1).
- x Started at middle linebacker and led team with 14 tackles vs. New England (10/5).
- x His 14 tackles are the most by a Buccaneers rookie since Lavonte David in 2012 (11/4/12 at Oakland).
- Started at middle linebacker and registered five tackles at Arizona (10/15).
- x Returned to strongside linebacker spot and recorded four tackles, including one for loss, at Buffalo (10/22).
- x Registered two tackles vs. Carolina (10/29).
- x Recorded one tackle at New Orleans (11/5).
- x Recorded two tackles for loss and first career sack (Josh McCown) in win vs. New York Jets (11/12).
- x Posted a tackle for loss in win at Miami (11/19).
- x Forced first career fumble at Atlanta (11/26) as he stripped Terron Ward at the Tampa Bay 14-yard line leading to a Buccaneers recovery.
- x Tallied three tackle at Green Bay (12/3).
- x Collected three tackles, including one for loss, and one pass defensed at Detroit (12/10).
- Started at will linebacker and made five tackles vs. Atlanta (12/18).
- x Logged five tackles at Carolina (12/24).
- x Started and notched three tackles in win vs. New Orleans (12/31).

COLLEGE:

- × Played in 47 games, with 29 starts, at LSU (2013-16), totaling 263 tackles (24.5 for loss), 7.5 sacks, eight passes defensed, three forced fumbles, three fumble recoveries and one interception (returned 29 yards for a touchdown).
- × Played in only 10 games due to injury, but still ranked second on the team in tackles, with 91, while his 9.1 tackles per game were second in the Southeastern Conference (SEC). Also added six tackles for loss, four passes defensed, one fumble recovery and one sack.
- x As a senior (2016), earned All-America honors from multiple organizations, including the Associated Press (third-team), while also earning All-SEC distinction from both the AP and the league's coaches.
- x Had a career-high 16 tackles against Alabama, in helping limit the Crimson Tide to just 10 points in a 10-0 loss.
- x Part of an LSU defense that led the nation in touchdowns allowed per game, at 1.33 per contest, while also ranking in the top three of the SEC in scoring defense, rushing defense, pass defense and total defense.
- x A semifinalist for both the Bednarik and Butkus Awards as a junior (2015) after starting all 12 games at middle linebacker, totaling 84 tackles (10 for loss) and 3.5 sacks, along with two forced fumbles and one pass defensed.
- x In the Texas Bowl against Texas Tech, had four tackles for loss and 2.5 sacks, both of which were single-game career bests.
- x As a sophomore (2014), played in all 13 games, starting the final seven, recording 77 tackles (7.5 for loss), three passes defensed, 2.0 sacks, two fumble recoveries and one interception (returned 29 yards for a touchdown).
- x Earned SEC Defensive Player of the Week after registering 11 tackles (one for loss) and a pass defensed as the Tigers beat then-No. 3 Ole Miss (10/25/14).
- x Returned an interception 29 yards for a touchdown against New Mexico State (9/27/14).

- x Played in 12 games as a true freshman in 2013, tallying 11 tackles (one for loss), one sack and a forced fumble.
- x Majored in sports administration.

PERSONAL:

- x Attended East Feliciana High School (Jackson, Louisiana).
- x A consensus four-star recruit and an Under Armour All-American who competed in the 2013 Under Armour All-America Game in Tampa (1/4/13).
- x Parents are Wendell and Urhonda Beckwith
- X Born Kendell Beckwith on December 2, 1994.

COMMUNITY:

- x In December 2017, visited Lopez Elementary School in Seffner to present a \$10,000 Fuel Up to Play 60 Hometown Grant, an initiative developed by the NFL to provide grants to support physical activity and nutrition programs in school districts.
- x In December 2017, visited patients battling illness at All Children's Hospital in St. Petersburg to raise their spirits during the holidays.
- x In June 2017, toured MacDill Air Force Base to greet military servicemen and servicewomen and learn about the important role that the base plays in the Tampa community and beyond.
- x In June 2017, went go-karting with first-year members from Tampa Fire Rescue.

BECKWITH'S CAREER STATISTICS

| | | | | | TACKLES | ; | | | IN | TERCEP | TIONS | | | F | UMBL | ES | ī | ST ACKL | ES |
|--------|-----------|----|----|-----|---------|------|-----|-----|----|--------|-------|----|----|----|------|-----|---|------------|----|
| YEAR | TEAM | GP | GS | TOT | SOLO | ASST | SK | YDS | NO | YDS | LG | TD | PD | FF | FR | YDS | T | S | Α |
| 2017 | Tampa Bay | 16 | 9 | 73 | 60 | 13 | 1.0 | 8.0 | 0 | 0 | 0 | 0 | 2 | 1 | 0 | 0 | 0 | 0 | 0 |
| NFL To | als | 16 | 9 | 73 | 60 | 13 | 1.0 | 8.0 | 0 | 0 | 0 | 0 | 2 | 1 | 0 | 0 | 0 | 0 | 0 |

BECKWITH'S GAME-BY-GAME STATISTICS

| 2017 | | | | | | | | | | | | | | | | | ST | | |
|----------|------|----|------|----|-----|-----|-----|----|----|--------|-------|----|----|----|-------|-----|----|-------|----------|
| | | T | ACKL | ES | | | | | | INTERC | EPTIO | NS | | | FUMBL | ES | T/ | ACKLE | S |
| DATE | OPP | T | S | Α | TFL | SK | YDS | QH | NO | YDS | LG | TD | PD | FF | FR | YDS | T | S | <u>A</u> |
| Sept. 17 | CHI | 5 | 5 | 0 | 2 | 0.0 | 0.0 | 0 | 0 | 0 | 0 | 0 | 1 | 0 | 0 | 0 | 0 | 0 | 0 |
| Sept. 24 | @MIN | 8 | 6 | 2 | 0 | 0.0 | 0.0 | 0 | 0 | 0 | 0 | 0 | 0 | 0 | 0 | 0 | 0 | 0 | 0 |
| Oct. 1 | NYG | 9 | 9 | 0 | 0 | 0.0 | 0.0 | 0 | 0 | 0 | 0 | 0 | 0 | 0 | 0 | 0 | 0 | 0 | 0 |
| Oct. 5 | NE | 14 | 12 | 2 | 0 | 0.0 | 0.0 | 0 | 0 | 0 | 0 | 0 | 0 | 0 | 0 | 0 | 0 | 0 | 0 |
| Oct. 15 | @ARI | 5 | 4 | 1 | 0 | 0.0 | 0.0 | 0 | 0 | 0 | 0 | 0 | 0 | 0 | 0 | 0 | 0 | 0 | 0 |
| Oct. 22 | @BUF | 4 | 3 | 1 | 1 | 0.0 | 0.0 | 1 | 0 | 0 | 0 | 0 | 0 | 0 | 0 | 0 | 0 | 0 | 0 |
| Oct. 29 | CAR | 2 | 1 | 1 | 0 | 0.0 | 0.0 | 0 | 0 | 0 | 0 | 0 | 0 | 0 | 0 | 0 | 0 | 0 | 0 |
| Nov. 5 | @N0 | 1 | 0 | 1 | 0 | 0.0 | 0.0 | 0 | 0 | 0 | 0 | 0 | 0 | 0 | 0 | 0 | 0 | 0 | 0 |
| Nov. 12 | NYJ | 2 | 2 | 0 | 2 | 1.0 | 8.0 | 1 | 0 | 0 | 0 | 0 | 0 | 0 | 0 | 0 | 0 | 0 | 0 |
| Nov. 19 | @MIA | 1 | 1 | 0 | 1 | 0.0 | 0.0 | 0 | 0 | 0 | 0 | 0 | 0 | 0 | 0 | 0 | 0 | 0 | 0 |
| Nov. 26 | @ATL | 3 | 3 | 0 | 0 | 0.0 | 0.0 | 0 | 0 | 0 | 0 | 0 | 0 | 1 | 0 | 0 | 0 | 0 | 0 |
| Dec. 3 | @GB | 3 | 3 | 0 | 0 | 0.0 | 0.0 | 0 | 0 | 0 | 0 | 0 | 0 | 0 | 0 | 0 | 0 | 0 | 0 |
| Dec. 10 | DET | 3 | 3 | 0 | 1 | 0.0 | 0.0 | 0 | 0 | 0 | 0 | 0 | 1 | 0 | 0 | 0 | 0 | 0 | 0 |
| Dec. 18 | ATL | 5 | 4 | 1 | 0 | 0.0 | 0.0 | 0 | 0 | 0 | 0 | 0 | 0 | 0 | 0 | 0 | 0 | 0 | 0 |
| Dec. 24 | @CAR | 5 | 2 | 3 | 0 | 0.0 | 0.0 | 0 | 0 | 0 | 0 | 0 | 0 | 0 | 0 | 0 | 0 | 0 | 0 |
| Dec. 31 | NO | 3 | 2 | 1 | 0 | 0.0 | 0.0 | 0 | 0 | 0 | 0 | 0 | 0 | 0 | 0 | 0 | 0 | 0 | 0 |
| TOTALS | | 73 | 60 | 13 | 7 | 1.0 | 8.0 | 1 | 0 | 0 | 0 | 0 | 2 | 1 | 0 | 0 | 0 | 0 | 0 |
| | | | | | | | | | | | | | | | | | | | , |