

#### **ACQUIRED BY BUCS:**

X Signed by Tampa Bay as a free agent on September 10, 2019.

#### **ORIGINALLY ENTERED NFL:**

X Originally entered the league as a college free agent with the New York Giants on May 6, 2016.

#### **CAREER HIGHLIGHTS:**

- X Spent time with the New York Giants from 2016-17 and with the Detroit Lions during the 2019 offseason.
- X Has played in 73 games, with 32 starts, totaling 154 tackles, six interceptions, 19 passes defensed, two forced fumbles, and one fumble recovery, while adding 12 special teams tackles.
- X Has played in two career postseason games.
- X Played in 14 games, in 2019 starting the last 11, and recorded 45 tackles, including three for loss, one forced fumble, one interception and three passes defensed. Also added one special teams tackle.
- X Tied a Buccaneers record with three interceptions in a win vs. Carolina (12/2/18). Became the third Tampa Bay player (four times) to record three interceptions in one game. Joins Kevin Byard as the only players to record at least three interceptions in a single game from 2012-2020.



- X Notched first career forced fumble at San Francisco (11/12/17).
- X Tallied a career-high in tackles (nine) vs. Philadelphia (11/6/16), while also recording his first career interception.
- X Recovered first career fumble against Baltimore (10/16/16).
- X Made first career start at Minnesota (10/3/16).
- X Made NFL debut against Washington (9/25/16).

#### **2020 HIGHLIGHTS:**

- X Played in a reserve role in all 16 regular season games and the Super Wild Card Round contest.
- X Recorded a special teams tackle on Monday Night Football against N.Y. Giants (11/2).
- X Notched a special teams tackle at Detroit (12/26).

#### **COLLEGE/PERSONAL:**

- X Played in 44 games with 33 starts at Connecticut, totaling 263 tackles, 15 passes defensed and nine interceptions.
- X A native of Fayetteville, Georgia, he played at Woodward Academy in College Park, Georgia.
- X In 2020, supported United Way of Southwest Louisiana as part of the NFL's My Cause, My Cleats initiative.

MOST INTERCEPTIONS IN A SINGLE GAME (TEAM HISTORY)							
Name	Date-Opponent	INT					
S Andrew Adams	12/2/18 vs. Carolina	3					
CB Ronde Barber	12/23/02 vs. New Orleans	3					
CB Ronde Barber	12/4/05 at New Orleans	3					
CB Aqib Talib	10/4/09 at Washington	3					

#### PLAYER BIOS | 1

## ADAMS' CAREER STATISTICS

																		sт	
				Та	ackle	95				INT					umb		Т	ack	les
Year	Team	GP	GS	Т	S	Α	Sk	Yds	No	Yds	Lg	TD	PD	FF	FR	Yds	т	S	Α
2016	N.Y. Giants	14	13	45	31	14	0.0	0.0	1	19	19	0	5	1	0	0	1	0	1
2017	N.Y. Giants	16	4	28	28	0	0.0	0.0	0	0	0	0	2	0	0	0	6	6	0
2018	Tampa Bay	13	4	36	27	9	0.0	0.0	4	34	16	0	9	0	0	0	2	2	0
2019	Tampa Bay	14	11	45	41	4	0.0	0.0	1	21	21	0	З	1	0	0	1	0	1
2020	Tampa Bay	16	0	0	0	0	0.0	0.0	0	0	0	0	0	0	0	0	2	1	1
NFL To	otals	73	32	154	127	27	0.0	0.0	6	74	21	0	19	2	0	0	12	9	3
Playof	ifs																	ST	
				Та	ackle	95				INT				Fu	umbl	es	Т	ack	les
Year	Team	GP	GS	Т	S	Α	Sk	Yds	No	Yds	Lg	TD	PD	FF	FR	Yds	Т	S	Α
2016	N.Y. Giants	1	0	0	0	0	0.0	0.0	0	0	0	0	0	0	0	0	0	0	0
2020	Tampa Bay	1	0	0	0	0	0.0	0.0	0	0	0	0	0	0	0	0	0	0	0
-	eason	2	0	0	0	0	0.0	00	0	0	0	0	0	0	0	0	0	-	0

## **ADAMS' GAME-BY-GAME STATISTICS**

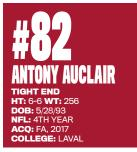
2020																		ST	
		TA	CKL	.ES					IN'	<b>FERC</b>	EPT	ION	S	FU	JMB	LES	TA	CKL	ES
DATE	OPP	т	S	Α	TFL	SK	YDS	QH	NO	YDS	LG	TD	PD	FF	FR	YDS	Т	S	Α
Sept. 13	@NO	0	0	0	0	0.0	0.0	0	0	0	0	0	0	0	0	0	0	0	0
Sept. 20	CAR	0	0	0	0	0.0	0.0	0	0	0	0	0	0	0	0	0	0	0	0
Sept. 27	@DEN	0	0	0	0	0.0	0.0	0	0	0	0	0	0	0	0	0	0	0	0
Oct. 4	LAC	0	0	0	0	0.0	0.0	0	0	0	0	0	0	0	0	0	0	0	0
Oct. 8	@CHI	0	0	0	0	0.0	0.0	0	0	0	0	0	0	0	0	0	0	0	0
Oct. 18	GB	0	0	0	0	0.0	0.0	0	0	0	0	0	0	0	0	0	0	0	0
Oct. 25	@LV	0	0	0	0	0.0	0.0	0	0	0	0	0	0	0	0	0	0	0	0
Nov. 2	@NYG	0	0	0	0	0.0	0.0	0	0	0	0	0	0	0	0	0	1	0	1
Nov. 8	NO	0	0	0	0	0.0	0.0	0	0	0	0	0	0	0	0	0	0	0	0
Nov. 15	@CAR	0	0	0	0	0.0	0.0	0	0	0	0	0	0	0	0	0	0	0	0
Nov. 23	LAR	0	0	0	0	0.0	0.0	0	0	0	0	0	0	0	0	0	0	0	0
Nov. 29	KC	0	0	0	0	0.0	0.0	0	0	0	0	0	0	0	0	0	0	0	0
Dec. 13	MIN	0	0	0	0	0.0	0.0	0	0	0	0	0	0	0	0	0	0	0	0
Dec. 20	@ATL	0	0	0	0	0.0	0.0	0	0	0	0	0	0	0	0	0	0	0	0
Dec. 27	@DET	0	0	0	0	0.0	0.0	0	0	0	0	0	0	0	0	0	1	1	0
Jan. 3	ATL	0	0	0	0	0.0	0.0	0	0	0	0	0	0	0	0	0	0	0	0
TOTALS		0	0	0	0	0.0	0.0	0	0	0	0	0	0	0	0	0	2	1	1
PLAYOF	=S																		
Jan. 9	@WAS	0	0	0	0	0	0	0	0	0	0	0	0	0	0	0	0	0	0
TOTALS		0	0	0	0	0	0	0	0	0	0	0	0	0	0	0	0	0	0

2019																	ST	
		ТА	СКІ	.ES				IN	TERC	EPT	ION	5		MB		ТА	CKL	
DATE	OPP	Т	S	Α	TFL	SK YDS	QH	NO	YDS	LG	TD	PD	FF	FR	YDS	<u> </u>	S	Α
Sept. 8	SF						No	t With	Team	ı								
Sept. 12	@CAR						1	nactiv	/e									
Sept. 22	NYG	0	0	0	0	0.0 0.0	0	0	0	0	0	0	0	0	0	1	0	1
Sept. 29	@LAR	0	0	0	0	0.0 0.0	0	0	0	0	0	0	0	0	0	0	0	0
Oct. 6	@NO	0	0	0	0	0.0 0.0	0	0	0	0	0	0	0	0	0	0	0	0
Oct. 13	CAR	5	5	0	1	0.0 0.0	0	0	0	0	0	0	0	0	0	0	0	0
Oct. 27	@TEN	5	4	1	0	0.0 0.0	0	0	0	0	0	1	1	0	0	0	0	0
Nov. 3	@SEA	5	5	0	0	0.0 0.0	0	0	0	0	0	0	0	0	0	0	0	0
Nov. 10	ARI	3	З	0	0	0.0 0.0	0	0	0	0	0	0	0	0	0	0	0	0
Nov. 17	NO	7	7	0	0	0.0 0.0	0	0	0	0	0	0	0	0	0	0	0	0
Nov. 24	@ATL	5	5	0	0	0.0 0.0	0	0	0	0	0	1	0	0	0	0	0	0
Dec. 1	@JAC	1	1	0	0	0.0 0.0	0	0	0	0	0	0	0	0	0	0	0	0
Dec. 8	IND	4	4	0	1	0.0 0.0	0	0	0	0	0	0	0	0	0	0	0	0
Dec. 15	@DET	1	1	0	0	0.0 0.0	0	1	21	21	0	1	0	0	0	0	0	0
Dec. 21	HOU	2	2	0	0	0.0 0.0	0	0	0	0	0	0	0	0	0	0	0	0
Dec. 29	ATL	7	4	3	1	0.0 0.0	0	0	0	0	0	0	0	0	0	0	0	0
TOTALS		45	41	4	2	0.0 0.0	0	1	21	21	0	3	1	0	0	1	0	1

2018																		ST	
			СКІ							<b>FERC</b>			-		JMB			СКГ	
DATE	OPP	Т	S	Α	TFL	SK	YDS	QH	NO	YDS	LG	TD	PD	FF	FR	YDS	<u> </u>	S	<u>A</u>
Sept. 9	@NO							Not	t With	Team	ı								
Sept. 16	PHI							Not	t With	Team	ı								
Sept. 24	PIT							Not	t With	Team	ı								
Sept. 30	@CHI	0	0	0	0	0.0	0.0	0	0	0	0	0	0	0	0	0	1	1	0
Oct. 14	@ATL	0	0	0	0	0.0	0.0	0	0	0	0	0	0	0	0	0	0	0	0
Oct. 21	CLE	0	0	0	0	0.0	0.0	0	0	0	0	0	0	0	0	0	0	0	0
Oct. 28	@CIN	3	2	1	0	0.0	0.0	0	0	0	0	0	1	0	0	0	0	0	0
Nov. 4	@CAR	1	1	0	0	0.0	0.0	0	0	0	0	0	0	0	0	0	0	0	0
Nov. 11	WAS	4	4	0	0	0.0	0.0	0	0	0	0	0	1	0	0	0	1	1	0
Nov. 18	@NYG	З	1	2	0	0.0	0.0	0	0	0	0	0	0	0	0	0	0	0	0
Nov. 25	SF	1	0	1	0	0.0	0.0	0	0	0	0	0	1	0	0	0	0	0	0
Dec. 2	CAR	1	1	0	0	0.0	0.0	0	3	21	16	0	3	0	0	0	0	0	0
Dec. 9	NO	5	4	1	0		0.0	0	0	0	0	0	0	0	0	0	0	0	0
Dec. 16	@BAL	7	6	1	0	0.0	0.0	0	0	0	0	0	1	0	0	0	0	0	0
Dec. 23	@DAL	7	5	2	0	0.0	0.0	1	0	0	0	0	0	0	0	0	0	0	0
Dec. 30	ATL	4	3	1	0		0.0	0	1	13	13	0	2	0	0	0	0	0	0
TOTALS		36	27	9	0	0.0	0.0	1	4	34	16	0	9	0	0	0	2	2	0

<b>2017</b> (	W/N.Y. 0		NTS CKL						IN	TERC	FPT			FL	лмв	FS	ТА	ST СКІ	
DATE	OPP	т	S	A	TFL	sĸ	YDS	QH		YDS			PD	FF		YDS	т	S	A
Sept. 10	@DAL	0	0	0	0	0	0	0	0	0	0	0	0	0	0	0	0	0	0
Sept. 18	DET	0	0	0	0	0	0	0	0	0	0	0	0	0	0	0	0	0	0
Sept. 24	@PHI	0	0	0	0	0	0	0	0	0	0	0	0	0	0	0	1	1	0
Oct. 1	@TB	0	0	0	0	0	0	0	0	0	0	0	0	0	0	0	0	0	0
Oct. 8	LAC	0	0	0	0	0	0	0	0	0	0	0	0	0	0	0	0	0	0
Oct. 15	@DEN	0	0	0	0	0	0	0	0	0	0	0	0	0	0	0	0	0	0
Oct. 22	SEA	0	0	0	0	0	0	0	0	0	0	0	0	0	0	0	1	1	0
Nov. 5	LAR	2	2	0	0	0	0	0	0	0	0	0	0	0	0	0	1	1	0
Nov. 12	@SF	2	2	0	0	0	0	0	0	0	0	0	1	1	0	0	0	0	0
Nov. 19	KC	5	5	0	0	0	0	0	0	0	0	0	0	0	0	0	0	0	0
Nov. 23	@WAS	2	2	0	0	0	0	0	0	0	0	0	0	0	0	0	0	0	0
Dec. 3	@OAK	0	0	0	0	0	0	0	0	0	0	0	0	0	0	0	0	0	0
Dec. 10	DAL	0	0	0	0	0	0	0	0	0	0	0	0	0	0	0	0	0	0
Dec. 17	PHI	6	6	0	0	0	0	0	0	0	0	0	0	0	0	0	0	0	0
Dec. 24	@ARI	5	5	0	0	0	0	0	0	0	0	0	0	0	0	0	0	0	0
Dec. 31	WAS	6	6	0	1	0	0	1	0	0	0	0	1	0	0	0	1	1	0
TOTALS		28	28	0	1	0.0	0.0	1	0	0	0	0	2	1	0	0	4	4	0

<b>2016</b> (	W/N.Y. (	<b>BIA</b> I	NTS	;)														ST	
		TA	СКГ	.ES							EPT		-		JMB			СКІ	
DATE	OPP	Т	S	Α	TFL	SK	YDS	QH	NO	YDS	LG	TD	PD	FF	FR	YDS	Т	S	Α
Sept. 11	@DAL							N.Y	. Gian	ts Pr	actice	e Squ	Jad						
Sept. 18	NO							N.Y	. Gian	ts Pr	actice	e Squ	Jad						
Sept. 25	WAS	0	0	0	0	0	0	0	0	0	0	0	0	0	0	0	1	0	1
Oct. 3	@MIN	6	2	4	0	0	0	0	0	0	0	0	1	0	0	0	0	0	0
Oct. 9	@GB	5	З	2	0	0	0	0	0	0	0	0	1	0	0	0	0	0	0
Oct. 16	BAL	4	2	2	0	0	0	1	0	0	0	0	0	0	0	0	0	0	0
Oct. 23	@LAR	4	4	0	0	0	0	0	0	0	0	0	0	0	0	0	0	0	0
Nov. 6	PHI	9	9	0	0	0	0	0	1	19	19	0	2	0	0	0	0	0	0
Nov. 14	CIN	1	0	1	0	0	0	0	0	0	0	0	0	0	0	0	0	0	0
Nov. 20	CHI	з	0	з	0	0	0	0	0	0	0	0	0	0	0	0	0	0	0
Nov. 27	@CLE	1	1	0	0	0	0	0	0	0	0	0	1	0	0	0	0	0	0
Dec. 4	@PIT	4	з	1	0	0	0	0	0	0	0	0	0	0	0	0	0	0	0
Dec. 11	DAL	з	з	0	0	0	0	0	0	0	0	0	0	0	0	0	0	0	0
Dec. 18	DET	з	з	0	0	0	0	0	0	0	0	0	0	0	0	0	0	0	0
Dec. 22	@PHI	1	1	0	1	0	0	0	0	0	0	0	0	0	0	0	0	0	0
Jan. 1	@WAS	1	0	1	0	0	0	0	0	0	0	0	0	0	0	0	0	0	0
TOTALS		45	31	14	1	0.0	0.0	1	1	19	19	0	5	0	0	0	1	0	1
PLAYOFI	FS																		
Jan. 3	@CAR	0	0	0	0	0	0	0	0	0	0	0	0	0	0	0	0	0	0
TOTALS		0	0	0	0	0	0	0	0	0	0	0	0	0	0	0	0	0	0



#### **ACQUIRED BY BUCS:**

X Signed by Tampa Bay as a college free agent on May 1, 2017.

#### **CAREER HIGHLIGHTS:**

- X Has played in 39 career games, with 20 starts, catching 10 passes for 84 yards.
- X Caught first career pass at Green Bay (12/3/17).
- X Made first career start at Atlanta (11/26/17)
- X Made NFL debut on Thursday Night Football against New England (10/5/17).

#### 2020 HIGHLIGHTS:

- X Played in eight games, with two starts.
- X Placed on Injured Reserve on September 18. Activated on October 31.
- X At Carolina (11/15), helped block for 210 rushing yards.
- X Inactive at Washington (1/9) in the Super Wild Card Roudn.

#### COLLEGE:

- X Played in 32 games at Laval (2013-16), recording 55 receptions, 769 yards receiving and four touchdowns.
- X Named Équipe D'Étoiles Offensive in back-to-back seasons (2015-16) by RSEQ.
- X Notched 17 receptions for 229 yards and two touchdowns in eight games played in his final season (2016).
- X Registered 15 receptions for 185 yards as a junior (2015).



- X Hauled in 20 catches for 336 yards receiving and one touchdown as a sophomore (2014).
- X Contributed three receptions for 19 yards and one touchdown in his debut season (2013).
- X Majored in sports intervention.

#### **PERSONAL:**

- X Attended Champlain Regional College-Lennoxville (Sherbrooke, Quebec).
- X Born Antony Auclair on May 28, 1993 in Notre-Dame-des-Pins, Quebec.

#### **COMMUNITY:**

- X In 2020, supported Shriners Hospital For Children as part of the NFL's My Cause, My Cleats initiative.
- X In December 2017, visited Lopez Elementary School in Seffner to present a \$10,000 Fuel Up to Play 60 Hometown Grant, an initiative developed by the NFL to provide grants to support physical activity and nutrition programs in school districts.
- X In December 2017, visited patients battling illness at All Children's Hospital in St. Petersburg to raise their spirits during the holidays.
- X In June 2017, toured MacDill Air Force Base to greet military servicemen and servicewomen and learn about the important role that the base plays in the Tampa community and beyond.
- X In June 2017, went go-karting with firstyear members from Tampa Fire Rescue.

## **AUCLAIR'S CAREER STATISTICS**

				R	eceiviı	ng			F	Rushin	g		
Year	Team	GP	GS	No	Yds	Avg	Lg	TD	Att	Yds	Avg	Lg	TD
2017	Tampa Bay	8	3	2	25	12.5	14	0	0	0	-	-	0
2018	Tampa Bay	16	10	7	48	6.9	12	0	0	0	-	-	0
2019	Tampa Bay	8	5	1	11	11.0	11	0	0	0	-	-	0
2020	Tampa Bay	8	2	0	0	-	-	0	0	0	-	-	0
NFL Tot	als	40	20	10	84	8.4	14	0	0	0	-	-	0
ADDITIONAL STATS													
<b>ST Tackles</b> : 6 - 3 in 2019; 1 in 2018; 2 in 2017 <b>Forced Fumbles</b> : 1 - 1 in 2018													





#### **ACQUIRED BY BUCS:**

X Signed by Tampa Bay on March 18, 2019, as an unrestricted free agent from the Denver Broncos.

#### **ORIGINALLY ENTERED NFL:**

X Originally entered the NFL as a college free agent with the Denver Broncos on May 16, 2014.

#### **AWARDS & ACCOLADES:**

- X 2019 AP Second-Team All-Pro
- X 2019 Pro Bowl Selection
- X 2x NFC Defensive Player of the Week (Week 2, 2019; Week 3, 2020).
- X NFC Defensive Player of the Month (September, 2019).

#### **CAREER HIGHLIGHTS:**

- X Spent his first five seasons with the Denver Broncos (2014-18)
- X Has played in 92 regular season games, with 46 starts, totaling 249 tackles (55 for loss), 88 quarterback hits, 41.5 sacks, 15 forced fumbles, one interception, 12 passes defensed and three fumble recoveries. Also has 16 career special teams tackles, two blocked extra points and a blocked punt.
- X Has played in four postseason games, with one start, recording four tackles (one for loss) and one special teams tackle.
- X Barrett's 12 strip sacks since entering the league in 2015 are tied for the fifth-

most in the NFL and his 14 total forced fumbles are the eighth-most. Since joining Tampa Bay in 2019, Barrett leads the league in strip sacks (eight) and his eight forced fumbles are tied for the third-most in the NFL.

- X Barrett has 27.5 sacks since joining the Buccaneers in 2019, the second-most in the NFL during that time and the 10thmost in franchise history.
- X Barrett has six multi-sack games over the past two seasons, tied for the most in the NFL during that time (also Myles Garrett & T.J. Watt).
- X Earned first career Pro Bowl selection for the 2019 season when he led the NFL in sacks (19.5) and quarterback hits (37), while ranking second in tackles for loss (19) and third in forced fumbles (6).
- X His 19.5 sacks in 2019 set a Tampa Bay single-season franchise record as he became the first Buccaneer to lead the NFL in sacks.
- X Barrett's 19.5 sacks are the most in a single season by an undrafted player in NFL history.
- X Recorded three games with 3+ sacks, tied for the second-most such games in a single season in league history, trailing only Lawrence Taylor's four in 1986.
- X His nine sacks in Weeks 1-4 of 2019 tied an NFL record for the most through four games of a season. He added three forced fumbles and one interception on his way to being named NFC Defensive Player of the Month for September.
- X Posted a career-best 4.0 sacks against N.Y. Giants (9/22/19), while adding two forced fumbles.
- X Tallied a then-career-high three sacks in Thursday Night Football win at Carolina



(9/12/19), a performance which earned him NFC Defensive of Player of the Week. Became second Buccaneers player (since at least 1991) to record three sacks in a single quarter, joining Simeon Rice (12/1/02).

- X A key contributor on the Buccaneers defense in 2019, which led the league in rushing yards allowed and opposing rushing average.
- X Played in three postseason games in 2015, helping the Denver Broncos win Super Bowl 50.
- X Registered first career interception at L.A. Rams (9/29).
- X Blocked an extra point against Oakland (9/16/18) and vs. San Diego (10/30/16).
- X Blocked a punt vs. Cincinnati (11/19/17).
- X Made first career start at the Cleveland Browns (10/18/15), recording a careerhigh nine tackles (three for loss) and a career-high 1.5 sacks, to go along with a forced fumble, a fumble recovery and a pass defensed.
- X Made NFL debut against the Baltimore Ravens (9/13/15).

#### **2020 HIGHLIGHTS:**

X Tampa Bay's defense led the league in rushing yards allowed per game (80.6) and yards allowed per rush (3.60), while

## 2019-20 NFL SACK LEADERS

Name (Team)	<u>Sacks</u>
1. T.J. Watt (PIT)	29.5
2. Shaquil Barrett (TB)	27.5
3. Aaron Donald (LAR)	26.0
3. Za'Darius Smith (GB)	26.0
5. Cameron Jordan (NO)	23.0

## 2019-20 NFL STRIP SACK LEADERS

Name (Team)	<u>Sacks</u>
1. Shaquil Barrett (TB)	8
2. Chandler Jones (ARI)	7
2. Yannick Ngakoue (BAL)	7
4. Jason Pierre-Paul (TB)	6
4. Bud Dupree (PIT)	6
4. Myles Garrett (CLE)	6
4. Khalil Mack (CHI)	6
4. T.J. Watt (PIT)	6

ranking sixth in yards allowed per play (5.12), sixth in yards allowed per game (327.1), ranking tied for second in tackles for loss (91), tied for fourth in sacks (48.0) and tied for fifth in takeaways (25).

- X Started all 15 games he played in, totaling 57 tackles (11 for loss), 16 quarterback hits, 8.0 sacks, three passes defensed and two forced fumbles - both coming on strip sacks.
- X Notched three tackles and a pass defensed at New Orleans (9/13).
- X Tallied five tackles against Carolina (9/20).
- X At Denver (9/27), registered six tackles (three for loss), including two sacks and a safety.
- X Recorded seven tackles and one sack against L.A. Chargers (10/4/20). Part of a defense that limited the Chargers to 46 yards on 23 carries (2.0 avg).
- X Tallied three tackles and a quarterback hit on Thursday Night Football at Chicago (10/8). Part of a defense that held the Bears to 35 rushing yards on 14 attempts (2.5 avg.).
- X Tampa Bay's defense held three consecutive opponents under 50 rushing yards (Weeks 3-5), establishing a new franchise record.
- X Against Green Bay (10/18), Barrett was part of a defense that limited the Packers to just 201 net yards, the fewest allowed by a Buccaneers defense since 2010. Packers QB Aaron Rodgers posted a quarterback rating of 35.4, the thirdlowest single-game mark of his career.
- X Recorded six tackles (one for loss) and a pass defensed at Las Vegas (10/25),

## MOST SACKS (BUCCANEERS HISTORY)

Name (Years)	<u>Sacks</u>
1. Lee Roy Selmon (1976-84)	78.5
2. Warren Sapp (1995-03)	77.0
3. Simeon Rice (2001-06)	69.5
4. Gerald McCoy (2010-18)	54.5
5. David Logan (1979-86)	39.0
6. Chidi Ahanotu (1993-2000, 2004)	34.5
7. Brad Culpepper (1994-99)	33.0
8. Jason Pierre-Paul (2018-)	30.5
9. Ronde Barber (1997-2012)	28.0
10. Shaq Barrett (2019-)	27.5

## MOST SACKS - SINGLE SEASON (TEAM HISTORY)

Name	Season	<u>Sacks</u>
1 Shaquil Barrett	2019	19.5
2. Warren Sapp	2000	16.5
3. Simeon Rice	2002	15.5
4. Simeon Rice	2003	15.0
5. Simeon Rice	2005	14.0

while helping limit the Raiders to 76 rushing yards on 24 carries (3.2 avg.)

- X Dating back to last season, the Buccaneers defense held 13 consecutive opponents under 100 rushing yards, a franchise record and tied for the third-longest streak in the NFL since the 1970 NFL/AFL merger.
- X On Monday Night Football at New York Giants (11/2), recorded three tackles, a pass defensed and two quarterback hits, both of resulted in Giants QB Daniel Jones throwing interceptions.
- X Against New Orleans (11/8), sacked Drew Brees, forcing a fumble that was recovered by Tampa Bay.
- X Recorded three tackles (two for loss) including a sack of Panthers QB P.J. Walker in a Buccaneers win at Carolina. Finished the day with two quarterback hits.
- X Part of a defense that held the Panthers to just 187 net yards of offense, including just 35 yards in the second half - the fewest allowed by a Buccaneers defense in the second half dating back to at least 2000.
- X Tallied four sacks against L.A. Rams (11/23).
- X Against Kansas City (11/23), tallied three tackles, including a strip-sack of Chiefs QB Patrick Mahomes inside the Tampa Bay 20-yard line.
- X Recorded 2.0 sacks of Vikings QB Kirk Cousins in a Buccaneers win against Minnesota (12/13).
- X At Atlanta (12/20), registered three tackles (one for loss) and a quarterback hit.
- X Notched three tackles (one for loss) and a quarterback hit at Detroit. Was part of a defense that held the Lions to just

186 yards of offense - the lowest total allowed by a Buccaneers defense since 2010.

X Started in Super Wild Card Round game at Washington (1/9), tallying two tackles (one for loss).

#### **COLLEGE/PERSONAL:**

- X Played three seasons for Colorado State (2011-13) after transferring from the University of Nebraska-Omaha.
- X Started 35-of-38 games for CSU, totaling 246 tackles (32.5 for loss), 18.0 sacks, seven forced fumbles, six passes defensed, four fumble recoveries, three interceptions (returned 101 yards) and three blocked kicks.
- X Named Mountain West Conference Defensive Player of the Year as a senior in 2013, after posting 12.0 sacks (seventhmost in the NCAA) and 20.5 tackles for loss (tied for the sixth-most in the NCAA).
- X Attended Boys Town High School (Boys Town, Nebraska), earning all-state honors as a defensive lineman and being named Athlete of the Year at Boys Town.
- X Born on November 17, 1992, in Baltimore.



#### **COMMUNITY:**

- X in 2020, Barrett along with his wife Jordanna - launched the Fifty50 Foundation, aiming to serve children in the foster care system. Barrett represented his foundation in 2020 as part of the NFL's My Cause, My Cleats initiative.
- X For 2019 My Cause My Cleats, Barrett chose to support foster care by donating proceeds to the Realties of Children foundation.
- X Barrett participated in the Linebackers Light Up the Holidays event as part of the 2019 holiday season, helping surprise a group of children with a shopping spree at Target.
- X As part of Nurses Appreciation Week, Barrett partnered with Eat Right to donate 100 lunches to nurses at Tampa General Hospital.

## **2019 NFL SACK LEADERS**

Name (Team)	Sacks
1. Shaquil Barrett (TB)	19.5
2. Chandler Jones (ARI)	19.0
3. Cameron Jordan (NO)	15.5
4. Danieele Hunter (MIN)	14.5
5. T.J. Watt (PIT)	14.5

#### **2019 NFL TACKLE FOR LOSS LEADERS**

# Name (Team) TFL 1. Aaron Donald (LAR) 20 2. Shaquil Barrett (TB) 19 3. Joey Bosa (LAC) 18 4. Za'Darius Smith (GB) 17

5. Four Tied

#### **2019 NFL QB HIT LEADERS**

Name (Team)	<u>QBH</u>
1. Shaquil Barrett (TB)	37
1. Za'Darius Smith (GB)	37
3. T.J. Watt (PIT)	36
4. Matt Judon (BAL)	33
3. Joey Bosa (LAC)	31

#### **2019 NFL FORCED FUMBLE LEADERS**

Name (Team)	FF
1. T.J. Watt (PIT)	8
2. Chandler Jones (ARI)	8
3. Shaquil Barrett (TB)	6
4. Khalil Mack (CHI)	5
5. 10 Tied	

## **BARRETT'S CAREER STATISTICS**

																		sт	
				Та	ackle	9S				INT				Fu	umb	es	Т	ack	les
Year	Team	GP	GS	Т	S	Α	Sk	Yds	No	Yds	Lg	TD	PD	FF	FR	Yds	Т	S	Α
2015	Denver	16	6	41	28	13	5.5	39.0	0	0	0	0	4	4	2	0	8	6	2
2016	Denver	16	0	31	20	11	1.5	14.5	0	0	0	0	2	1	0	0	5	3	2
2017	Denver	16	9	36	30	6	4.0	19.0	0	0	0	0	0	2	1	0	2	2	0
2018	Denver	13	0	26	20	6	3.0	38.0	0	0	0	0	1	0	0	0	1	1	0
2019	Tampa Bay	16	16	58	45	13	19.5	138.5	1	4	4	0	2	6	0	0	0	0	0
2020	Tampa Bay	15	15	57	44	13	8.0	57.0	0	0	0	0	3	2	0	0	0	0	0
NFL To	otals	92	46	249	187	62	41.5	306.0	1	4	4	0	12	15	3	0	16	12	4
Playof	ffs																	ST	
				Та	ackle	95				INT				Fu	umbl	es	Т	ack	les
Year	Team	GP	GS	Т	S	Α	Sk	Yds	No	Yds	Lg	TD	PD	FF	FR	Yds	т	S	Α
2015	Denver	3	0	2	0	2	0.0	0.0	0	0	0	0	0	0	0	0	1	1	0
2020	Tampa Bay	1	1	2	1	1	0.0	0.0	0	0	0	0	0	0	0	0	0	0	0
Posts	eason	4	0	4	1	2	0.0	0.0	0	0	0	0	0	0	0	0	1	1	0

#### **SINGLE-GAME HIGHS**

Tackles: 9, at Cleveland, 10/18/15 (w/Denver) Sacks: 4.0, vs. N.Y. Giants, 9/22/18 Interceptions: 1, at. L.A. Rams, 9/29/19 Passes Defensed: 2, at. L.A. Rams, 9/29/19 Forced Fumbles: 2, vs. N.Y. Giants, 9/22/18 Fumble Recoveries: 1, three times, last at Oakland, 11/26/17 (w/Denver) Safeties: 1, at Denver, 9/27/20

## **BARRETT'S GAME-BY-GAME STATISTICS**

2020																	ST	
			СКГ						TERO			-		JMB			СКІ	
DATE	OPP	Т	S	<u>A</u>	TFL	SK YE	DS QH	<u>I NO</u>	YDS	LG	TD	PD	FF	FR	YDS	<u> </u>	S	<u>A</u>
Sept. 13	@NO	3	З	0	0	0.0 0.	0 0	0	0	0	0	1	0	0	0	0	0	0
Sept. 20	CAR	5	3	2	0	0.0 0.	0 0	0	0	0	0	0	0	0	0	0	0	0
Sept. 27	@DEN	6	5	1	3	2.0 17	0 2	0	0	0	0	0	0	0	0	0	0	0
Oct. 4	LAC	7	5	2	1	1.0 3.	01	0	0	0	0	0	0	0	0	0	0	0
Oct. 8	@CHI	З	2	1	0	0.0 0.	01	0	0	0	0	0	0	0	0	0	0	0
Oct. 18	GB	0	0	0	0	0.0 0.	0 0	0	0	0	0	0	0	0	0	0	0	0
Oct. 25	@LV	6	4	2	1	0.0 0.	0 0	0	0	0	0	1	0	0	0	0	0	0
Nov. 2	@NYG	З	2	1	0	0.0 0.	02	0	0	0	0	1	0	0	0	0	0	0
Nov. 8	NO	4	2	2	0	1.0 0.	01	0	0	0	0	0	1	0	0	0	0	0
Nov. 15	@CAR	З	3	0	2	1.0 16	.0 2	0	0	0	0	0	0	0	0	0	0	0
Nov. 23	LAR	4	4	0	0	0.0 0.	0 0	0	0	0	0	0	0	0	0	0	0	0
Nov. 29	KC	З	3	0	0	1.0 5.	02	0	0	0	0	0	1	0	0	0	0	0
Dec. 13	MIN	4	4	0	2	2.0 16	.0 3	0	0	0	0	0	0	0	0	0	0	0
Dec. 20	@ATL	З	2	1	1	0.0 0.	01	0	0	0	0	0	0	0	0	0	0	0
Dec. 27	@DET	З	2	1	1	0.0 0.	01	0	0	0	0	0	0	0	0	0	0	0
Jan. 3	ATL						F	leserve	e/COV	ID								
TOTALS		57	44	13	11	8.0 57	.0 16	0	0	0	0	3	2	0	0	0	0	0
PLAYOF	FS																	
Jan. 9	@WAS	2	1	1	1	0.0 0.		0	0	0	0	0	0	0	0	0	0	0
TOTALS		2	1	1	1	0.0 0.	0 0	0	0	0	0	0	0	0	0	0	0	0

2019																	ST	
		TA	СКІ	.ES				IN	TERC	EPT	ION	5	FU	ΙМВ	LES	TA	СКІ	.ES
DATE	OPP	т	S	Α	TFL	SK YDS	QH	NO	YDS	LG	TD	PD	FF	FR	YDS	т	S	Α
Sept. 8	SF	5	3	2	1	1.0 8.0	1	0	0	0	0	0	0	0	0	0	0	0
Sept. 12	@CAR	З	З	0	3	3.0 20.0	4	0	0	0	0	0	0	0	0	0	0	0
Sept. 22	NYG	8	6	2	3	4.0 23.0	4	0	0	0	0	0	2	0	0	0	0	0
Sept. 29	@LAR	4	З	1	0	1.0 17.0	1	1	4	4	0	2	1	0	0	0	0	0
Oct. 6	@NO	2	1	1	0	0.0 0.0	0	0	0	0	0	0	0	0	0	0	0	0
Oct. 13	CAR	1	1	0	0	0.0 0.0	0	0	0	0	0	0	0	0	0	0	0	0
Oct. 27	@TEN	4	4	0	2	1.0 7.0	2	0	0	0	0	0	1	0	0	0	0	0
Nov. 3	@SEA	1	0	1	0	0.5 3.5	2	0	0	0	0	0	0	0	0	0	0	0
Nov. 10	ARI	З	3	0	2	1.0 5.0	2	0	0	0	0	0	0	0	0	0	0	0
Nov. 17	NO	0	0	0	0	0.0 0.0	1	0	0	0	0	0	0	0	0	0	0	0
Nov. 24	@ATL	4	2	2	1	1.0 8.0	5	0	0	0	0	0	1	0	0	0	0	0
Dec. 1	@JAC	З	2	1	1	2.0 17.0	4	0	0	0	0	0	1	0	0	0	0	0
Dec. 8	IND	7	6	1	2	1.0 8.0	З	0	0	0	0	0	0	0	0	0	0	0
Dec. 15	@DET	5	4	1	1	1.0 7.0	2	0	0	0	0	0	0	0	0	0	0	0
Dec. 21	HOU	2	1	1	0	0.0 0.0	1	0	0	0	0	0	0	0	0	0	0	0
Dec. 29	ATL	6	6	0	3	3.0 15.0	5	0	0	0	0	0	0	0	0	0	0	0
TOTALS		58	45	13	19	19.5138.5	37	1	4	4	0	2	6	0	0	0	0	0

2018 (	W/DEN	VEF	2)															ST	
			СКІ	.ES					IN'	TERC	EPT	ION	5	FU	JMB	LES	TA	CKL	.ES
DATE	OPP	Т	S	Α	TFL	SK	YDS	QH	NO	YDS	LG	TD	PD	FF	FR	YDS	т	S	<u>A</u>
Sept. 9	SEA	2	2	0	1	1	22	1	0	0	0	0	0	0	0	0	0	0	0
Sept. 16	OAK	з	2	1	0	0	0	0	0	0	0	0	0	0	0	0	0	0	0
Sept. 23	@BAL	4	З	1	1	0	0	0	0	0	0	0	0	0	0	0	0	0	0
Oct. 1	KC	3	2	1	0	0	0	0	0	0	0	0	1	0	0	0	0	0	0
Oct. 7	@NYJ	1	1	0	0	0	0	1	0	0	0	0	0	0	0	0	0	0	0
Oct. 14	LAR	1	1	0	0	0	0	0	0	0	0	0	0	0	0	0	0	0	0
Oct. 18	@ARI	1	1	0	1	1	10	1	0	0	0	0	0	0	0	0	0	0	0
Oct. 28	@KC	2	2	0	1	0	0	2	0	0	0	0	0	0	0	0	2	2	0
Nov. 4	HOU	1	1	0	0	0	0	0	0	0	0	0	0	0	0	0	0	0	0
Nov. 18	@LAC	з	1	2	0	0	0	0	0	0	0	0	0	0	0	0	0	0	0
Nov. 25	PIT	1	1	0	1	1	6	1	0	0	0	0	0	0	0	0	0	0	0
Dec. 2	@CIN							1	nactiv	/e									
Dec. 9	@SF							1	nactiv	/e									
Dec. 15	CLE							1	nactiv	/e									
Dec. 24	@OAK	з	2	1	0	0	0	0	0	0	0	0	0	0	0	0	0	0	0
Dec. 30	LAC	1	1	0	1	0	0	1	0	0	0	0	0	0	0	0	0	0	0
TOTALS		26	20	6	6	3.0	38.0	7	0	0	0	0	1	0	0	0	2	2	0

<b>2017</b> (	W/DEN		I) CKI	EC					INC	TERC	EDT		-		імв		та	ST CKI	EC
DATE	OPP	Т	S	A	TFL	SK	YDS	QH		YDS		TD	PD	FF		YDS	T	S	A
Sept. 11	LAC	1	1	0	1	1	7	1	0	0	0	0	0	0	0	0	0	0	0
Sept. 17	DAL	7	4	3	0	0	0	1	0	0	0	0	0	0	0	0	0	0	0
Sept. 24	@BUF	2	2	0	0	0	0	1	0	0	0	0	0	0	0	0	0	0	0
Oct. 1	OAK	2	2	0	1	0	0	0	0	0	0	0	0	0	0	0	0	0	0
Oct. 15	NYG	4	3	1	1	1	2	1	0	0	0	0	0	0	0	0	0	0	0
Oct. 22	@LAC	1	1	0	0	0	0	0	0	0	0	0	0	0	0	0	0	0	0
Oct. 30	@KC	2	2	0	1	1	5	1	0	0	0	0	0	1	0	0	0	0	0
Nov. 5	@PHI	2	2	0	0	0	0	0	0	0	0	0	0	0	0	0	0	0	0
Nov. 12	NE	З	2	1	0	0	0	1	0	0	0	0	0	0	0	0	0	0	0
Nov. 19	CIN	1	1	0	1	0	0	0	0	0	0	0	0	0	0	0	0	0	0
Nov. 26	@OAK	2	2	0	0	1	5	1	0	0	0	0	0	1	1	0	0	0	0
Dec. 3	@MIA	1	1	0	0	0	0	0	0	0	0	0	0	0	0	0	1	1	0
Dec. 10	NYJ	0	0	0	0	0	0	0	0	0	0	0	0	0	0	0	0	0	0
Dec. 14	@IND	0	0	0	0	0	0	0	0	0	0	0	0	0	0	0	0	0	0
Dec. 24	@WAS	5	4	1	1	0	0	2	0	0	0	0	0	0	0	0	0	0	0
Dec. 31	KC	3	З	0	1	0	0	3	0	0	0	0	0	0	0	0	0	0	0
TOTALS		36	30	6	7	4.0	19.0	12	0	0	0	0	0	2	1	0	1	1	0

<b>2016</b> (	W/DEN																	ST	
			CKI							TERC			-		MB			СКГ	.ES
DATE	OPP	Т	S	Α	TFL	SK	YDS	QH	NO	YDS	LG	TD	PD	FF	FR	YDS	<u> </u>	S	<u>A</u>
Sept. 8	CAR	1	1	0	0	0	0	1	0	0	0	0	1	0	0	0	0	0	0
Sept. 18	IND	1	1	0	0	0	0	0	0	0	0	0	0	0	0	0	0	0	0
Sept. 25	@CIN	1	1	0	0	0	0	0	0	0	0	0	0	0	0	0	1	0	1
Oct. 2	@TB	6	3	з	1	0.5	4.5	1	0	0	0	0	1	0	0	0	0	0	0
Oct. 9	ATL	з	2	1	0	0	0	0	0	0	0	0	0	0	0	0	0	0	0
Oct. 13	@SD	1	1	0	1	0	0	0	0	0	0	0	0	0	0	0	0	0	0
Oct. 24	HOU	1	0	1	0	0	0	0	0	0	0	0	0	0	0	0	0	0	0
Oct. 30	SD	1	0	1	0	0	0	0	0	0	0	0	0	0	0	0	0	0	0
Nov. 6	@OAK	4	3	1	0	0	0	0	0	0	0	0	0	0	0	0	2	1	1
Nov. 13	@NO	1	1	0	1	1	10	1	0	0	0	0	0	0	0	0	0	0	0
Nov. 27	KC	0	0	0	0	0	0	0	0	0	0	0	0	0	0	0	0	0	0
Dec. 4	@JAC	з	З	0	1	0	0	0	0	0	0	0	0	0	0	0	0	0	0
Dec. 11	@TEN	1	0	1	0	0	0	0	0	0	0	0	0	0	0	0	0	0	0
Dec. 18	NE	з	1	2	0	0	0	0	0	0	0	0	0	0	0	0	0	0	0
Dec. 25	@KC	2	1	1	0	0	0	0	0	0	0	0	0	1	0	0	2	2	0
Jan. 1	OAK	2	2	0	0	0	0	1	0	0	0	0	0	0	0	0	0	0	0
TOTALS		31	20	11	4	1.5	14.5	4	0	0	0	0	2	1	0	0	5	3	2

<b>2015</b> (	W/DEN	VEF	2)															ST	
			СКІ	LES					IN'	<b>FERC</b>	EPT	ION	S	FU	IMB	LES	TA	CKL	ES
DATE	OPP	т	S	Α	TFL	SK	YDS	QH	NO	YDS	LG	TD	PD	FF	FR	YDS	т	S	Α
Sept. 13	BAL	1	0	1	0	0	0	0	0	0	0	0	0	0	0	0	1	1	0
Sept. 17	@KC	1	1	0	1	0	0	0	0	0	0	0	0	0	0	0	0	0	0
Sept. 27	@DET	1	1	0	0	1	7	1	0	0	0	0	1	1	0	0	0	0	0
Oct. 4	MIN	1	1	0	0	0	0	1	0	0	0	0	0	0	0	0	1	0	1
Oct. 11	@OAK	4	2	2	1	1	7	1	0	0	0	0	1	1	0	0	3	З	0
Oct. 18	@CLE	9	6	з	3	1.5	10	2	0	0	0	1	1	1	0	0	0	0	0
Nov. 1	GB	2	1	1	0	0	0	1	0	0	0	0	0	0	0	0	1	0	1
Nov. 8	@IND	5	2	3	0	0	0	1	0	0	0	0	0	0	0	0	0	0	0
Nov. 15	KC	1	0	1	0	0	0	1	0	0	0	1	0	0	0	0	0	0	0
Nov. 22	@CHI	з	з	0	0	0	0	0	0	0	0	1	0	0	0	0	0	0	0
Nov. 29	NE	з	2	1	0	0	0	1	0	0	0	0	0	0	0	0	0	0	0
Dec. 6	@SD	з	з	0	2	1	3	2	0	0	0	1	0	0	0	0	0	0	0
Dec. 13	OAK	з	З	0	1	1	12	1	0	0	0	0	0	0	0	0	1	1	0
Dec. 20	@PIT	1	0	1	0	0	0	0	0	0	0	0	0	0	0	0	0	0	0
Dec. 28	CIN	1	1	0	0	0	0	0	0	0	0	0	0	0	0	0	1	1	0
Jan. 3	SD	2	2	0	0	0	0	0	0	0	0	0	1	1	0	0	0	0	0
TOTALS		41	28	13	8	5.5	39.0	12	0	0	0	4	4	4	0	0	8	6	2
PLAYOF																			
Jan. 17	PIT	1	0	1	0	0.0	0.0	0	0	0	0	0	0	0	0	0	0	0	0
Jan. 24	NE	1	0	1	0	0.0	0.0	0	0	0	0	0	0	0	0	0	0	0	0
Feb. 7	CAR	0	0	0	0	0.0	0.0	0	0	0	0	0	0	0	0	0	1	1	0
TOTALS		2	0	2	0	0.0	0.0	0	0	0	0	0	0	0	0	0	1	1	0



#### **ACQUIRED BY BUCS:**

X Signed by Tampa Bay on March 20, 2020, as an unrestricted free agent from the New England Patriots.

#### **ORIGINALLY ENTERED NFL:**

X Originally entered the NFL as a sixthround pick (199th overall) of the New England Patriots in the 2000 NFL Draft.

#### **AWARDS & ACCOLADES:**

- X 6x Super Bowl Champion (XXXVI, XXXVIII, XXXIX, XLIX, LI, LIII)
- X 4x Super Bowl MVP (XXXVI, XXXVIII, XLIX, LI)
- X 14x Pro Bowl Selection (2001, 2004-05, 2007, 2009-18)
- X 3x Associated Press Most Valuable Player (2007, 2010, 2017)
- X 3x Associated Press First-Team All-Pro Selection (2007, 2010, 2017)
- X Associated Press Offensive Player of the Year (2010)
- X Associated Press Comeback Player of the Year (2009)
- X Associated Press Male Athlete of the Year (2007)
- X PFWA Most Valuable Player (2017)
- X 2x Pro Football Weekly/PFWA Most Valuable Player (2007, 2010)
- X 2x Pro Football Weekly/PFWA All-NFL Team Selection (2010, 2017)

- X 2x PFWA All-AFC Team Selection (2014, 2016)
- X 2x Sports Illustrated Most Valuable Player/NFL Player of the Year (2004, 2017)
- X Sporting News NFL Player of the Year (2007)
- X 2x Sporting News Sportsman of the Year (2004, 2007)
- X 3x Sporting News Offensive Player of the Year (2010, 2016, 2017)
- X 3x Sporting News All-Pro Selection (2010, 2016, 2017)
- X Peter King's SI.com Most Valuable Player (2010)
- X Peter King's Sl.com Offensive Player of the Year (2010)
- X Peter King's SI.com All-Pro Offensive Team (2010)
- X Peter King's SI.com Offensive Player of the Week (Week 13 2006)
- X Pro Football Weekly Offensive Player of the Week (Week 5 2005)



- X Vic Carucci's All-Vic Team NFL.com (2005)
- X 2007 NFL MVP USA Today, Dallas Morning News, Fort Worth Star-Telegram, San Francisco Chronicle
- X 2003 NFL MVP Dallas Morning News, SI.com
- X USA Today's All-Joe Team (2003)
- X NFL Alumni Quarterback of the Year (2007)
- X AFC Offensive Player of the Year (2007)
- X 11x Offensive Player of the Month (10x AFC: September & October 2007; October 2009; December/January, 2010; November & December 2011; October 2014; September 2015; October 2016; November 2017; 1x NFC: October 2020)
- X 31x Offensive Player of the Week (30x AFC: Weeks 5 & 11, 2001; Weeks 1 & 9, 2002; Weeks 9 & 17, 2003; Week 5, 2005; Weeks 3, 6, 7, 14 & 17, 2007; Weeks 1, 6 & 16, 2009; Weeks 12 & 13, 2010; Weeks 1, 2 & 16, 2011; Weeks 4, 8 & 14, 2012; Week 12, 2013; Week 8, 2015; Weeks 5 & 11, 2016; Weeks 2, 3 & 10, 2017; 1x NFC: Week 4, 2020)
- X 11x FedEx Air NFL Player of the Week (Weeks 9 & 17, 2003; Week 8, 2006; Weeks 6, 7, 11 & 17, 2007; Week 14, 2010; Week 1, 2011; Week 4, 2012; Week 4, 2020)
- X Miller Lite NFL Player of the Week (Week 12, 2001).

#### CAREER HIGHLIGHTS:

- X Played with the New England Patriots (2000-19).
- X 19-time team captain.
- X Three-time NFL MVP (2007, 2010, 2017), tied with Jim Brown, Brett Favre and Johnny Unitas for second-most all-time

## HIGHEST WINNING PERCENTAGE BY A QB (1970-2020 - Regular Season, Min. 50 Starts)

Name (Years)	Pct.
1. Tom Brady (2000-20)	.769
2. Roger Staubach (1969-79)	.743
3. Joe Montana (1979-94)	.713
4. Peyton Manning (1998-2015)	.702
5. Bob Griese (1967–80)	.695



to Peyton Manning's five. At age 40 in 2007, became the oldest player in NFL history to win the award.

- X Brady's 261 career wins combined in the regular season and playoffs are the most all-time by an NFL player. He surpassed Peyton Manning (200) in New England's win vs. L.A. Rams (12/4/16) to become the NFL's all-time winningest quarterback.
- X His 229 regular-season wins are also most in NFL history. He passed Brett Favre and Peyton Manning with his 187th career regular season win in the victory at N.Y. Jets (10/15/17).
- X Brady's 126 career regular season win at home and 104 victories on the road are also NFL records.
- X In the final game of the 2020 season, surpassed Brett Favre (298) for the most starts by any player in NFL history (299).
- X Brady is the first quarterback in NFL history to lead his team to six Super Bowl wins, surpassing Terry Bradshaw (four) and Joe Montana (four).
- X Brady has nine Super Bowl appearances, more than any franchise in the Super Bowl era (Dallas, Denver & Pittsburgh, eight each).

## MOST WINS BY AN NFL PLAYER (NFL HISTORY - INCLUDING POSTSEASON)

Name	Wins
1. Tom Brady	260
2. Adam Vinatieri	242
3. George Blanda	218
4. Jerry Rice	211
5. Gary Anderson	210
6. Peyton Manning	200

- X Surpassed Charles Haley (five) with his sixth Super Bowl win in 2018 and holds 15 other Super Bowl records.
- X Brady owns four Pete Rozelle Awards as Super Bowl MVP (XXXVI, XXXVIII, XLIX and LI) and is the first player in Super Bowl history to earn four MVP awards, one more than Pro Football Hall of Famer Joe Montana (three).
- X Brady is the all-time leader in Super Bowl passing yards (2,838), completions (256), touchdown passes (18) and starts (nine) by a quarterback. His 13 conference game title starts and nine conference championship are the most of any starting quarterback in the Super Bowl era.
- X Brady is 31-11 (.738) in the playoffs, the most playoff wins in NFL history by a starting quarterback. His 42 postseason appearances are also most in NFL history among all NFL players.
- X Holds all-time postseason records for passing yards (11,769), completions (1,047), touchdowns (75), multitouchdown passing games (24) and 300-yard passing games (17).
- X The 2019 AFC East title marked Brady's 17th career division title, the most in NFL history. Peyton Manning is second with 12. Brady's 11 consecutive division titles (2009-19) are also an NFL record.
- X His 15 career appearances in a Divisional Playoff game surpassed Jerry Rice's previous record of 13, while his 10 three-touchdown games in the postseason moved him past Joe Montana for the most such games since the 1970 NFL/AFL merger.
- X Brady's touchdown-to-interception ratio (3.04) ranks third in NFL history among all players with 2,000 or more passing attempts.

## QUARTERBACKS WITH THREE OR MORE Super Bowl Victories

Name	Wins
1. Tom Brady	6
2. Terry Bradshaw	4
2. Joe Montana	4
4. Tory Aikman	3

## PLAYERS WITH MULTIPLE SUPER BOWL MVP AWARDS

Name	MVP
1. Tom Brady	4
2. Joe Montana	3
3. Terry Bradshaw	2
3. Eli Manning	2
3. Bart Starr	2
2. Joe Montana 3. Terry Bradshaw 3. Eli Manning	2

- X Brady has been elected to the Pro Bowl 14 times in his career, tying Tony Gonzalez (14), Peyton Manning (14), Bruce Matthews (14) and Merlin Olsen (14) as the only NFL players with at least 14 Pro Bowl berths.
- X Won an NFL record 31 consecutive home games from 2006-11.
- X In the Super Bowl era, three quarterbacks have had at least 10 seasons in which the made at least one start and never had a losing season – Tom Brady (20), Jeff Hostetler (10) and Roger Staubach (10).
- X Posted an NFL single-season touchdownto-interception ratio record of 14.00 in 2016, throwing 28 touchdowns to only two interceptions.
- X Brady has led the league in touchdown passes four times in his career (2002, 2007, 2010, 2015), tied with Drew Brees, Len Dawson, Brett Favre, Peyton Manning, Johnny Unitas and Steve Young for the most seasons leading the league in that category.
- X Has amassed 99 300-yard passing games in the regular season, the second-most all-time, trailing only Drew Brees (123).
- X Has thrown 581 regular-season career touchdown passes, the most in NFL history.
- X Through 2020, has 90,973 total passing yards in his career (regular season and postseason combined), the most in NFL history.
- X Has 656 combined touchdown passes in the regular season and postseason, the most in NFL history.
- X Brady has five seasons with at least 35 passing touchdowns, tied for the most such seasons in NFL history (also Aaron Rodgers).

- X Brady has two seasons with at least 40 touchdown passes, joining Aaron Rodgers (three), Drew Brees, Peyton Manning and Dan Marino as the only players in NFL history to have multiple seasons with at least 40 passing touchdowns.
- X Has amassed eight 50-point games in his career, most in NFL history.
- X Became the fourth player in NFL history to reach 70,000 career regular-season passing yards in 2018.
- X Brady won 76 of his first 100 regular season starts, tying Roger Staubach's mark for most victories by a quarterback in his first 100 starts during the Super Bowl Era (since 1966).
- X Brady is the only quarterback in NFL history to start and win three Super Bowls before his 28th birthday.
- X Brady led a game-winning drive to break a tie or take the lead in the fourth quarter of each of the Patriots six Super Bowl victories, becoming the only quarterback in NFL history to lead six game-winning drives in the Super Bowl.
- X Brady won his first 10 playoff games, setting an NFL record for the most consecutive playoff wins.
- X Brady (24 years, 184 days old) was voted MVP of Super Bowl XXXVI and was the fourth-youngest player to earn the honor (Marcus Allen, 23 years and 302 days at Super Bowl XVIII, Lynn Swann, 23 years, 316 days at Super Bowl X and Patrick Mahomes, 24 years and 138 days at Super Bowl LIV).
- X Brady threw for 53 yards on the Patriots game-winning drive in Super Bowl XXXVI, completing five of his eight passes. Two of his pass attempts he spiked to kill the game clock. With just 1:21 remaining, he moved the Patriots

## MOST PASSING TOUCHDOWNS (NFL HISTORY - REGULAR SEASON)

Name (Years)	TD
1. Tom Brady (2000-Present)	581
2. Drew Brees (2001-Present)	571
3. Peyton Manning (1998-2015)	539
4. Brett Favre (1991-2010)	508
5. Philip Rivers (2004-Present)	421



into field goal range without the benefit of timeouts.

- X Brady completed 13-of-15 passes for 124 yards and two touchdowns in the fourth quarter of Super Bowl XLIX vs. Seattle to rally the Patriots from a 10-point deficit.
- X Brady led New England back from a Super Bowl record 25-point secondhalf deficit in Super Bowl Ll vs. Atlanta, passing for 282 yards on 27-of-36 attempts and two touchdowns in the second half and overtime.
- X With the win in Super Bowl LIII over the L.A. Rams, Brady earned his 237th career victory (regular season and playoffs), passing Adam Vinatieri for most overall wins in NFL history.

#### **SEASONAL HIGHLIGHTS:**

- X Extended his NFL record with a 19thwinning season in 2020.
- X In 2020, set a new NFL record for the most passing touchdowns (40) by a player in their first season with a team.
- X Brady's 40 passing touchdowns in 2020 established a new Buccaneers record.
- X Led the NFL in passing yards in 2017 for the third time in his career.
- X In 2016, Brady set a new NFL record for touchdown-to-interception ratio (14.00), throwing only two interceptions

## MOST PASSING YARDS (NFL HISTORY - REGULAR SEASON)

Name (Years)	Yards
1. Drew Brees (2001-Present)	80,358
2. Tom Brady (2000-Present)	79,204
3. Peyton Manning (1998-2015)	71,940
4. Brett Favre (1991-2010)	71,838
5. Philip Rivers (2004-Present)	63,440

on 432 pass attempts in the regular season.

- X Brady set a career high in 2015 with 402 completions and his 36 touchdown passes led the NFL, marking the fourth time he led the league in touchdown passes in his career and making him the second QB in NFL history with four separate seasons of 35 or more touchdown passes.
- X Brady threw his 484th overall touchdown with the Patriots in 2015, the most touchdowns with one team in NFL history.
- X With 30 touchdown passes in 2020, Brady became one of four quarterbacks in NFL history with eight separate seasons of 30 or more touchdown passes.
- X Finished 2011 with 5,235 passing yards and joined Drew Brees (5,208 in 2016, 5,162 in 2013, 5,177 in 2012, 5,476 in 2011 and 5,069 in 2008), Patrick Mahomes (5,097 in 2018), Peyton Manning (5,477 in 2013), Dan Marino (5,084 in 1984), Matthew Stafford (5,038 in 2011) and Jameis Winston (5,109 in 2019), as the only players in NFL history to reach 5,000 passing yards in a single season.
- X In 2010, became the first player in NFL history to be unanimously selected as the Associated Press Most Valuable Player.
- X Threw at least one touchdown pass in 52 straight regular-season games from 2010-2013. Brady's 52 straight games are second all time, behind Drew Brees (54).

## MOST PASSING TOUCHDOWNS – SINGLE SEASON (NFL HISTORY)

Name (Year-Team)	TD
1. Peyton Manning (2013-DEN)	55
2. Tom Brady (2011-NE)	50
2. Patrick Mahomes (2018-KC)	50
4. Peyton Manning (2004-IND)	49
5. Dan Marino (1984-MIA)	48
5. Aaron Rodgers (2020-GB)	48
7. Drew Brees (2011-NO)	46
8. Aaron Rodgers (2011-GB)	45
9. Dan Marino (1986-MIA)	44
10. Drew Brees (2012-NO)	43

## MOST PASSING YARDS - SINGLE SEASON (NFL HISTORY)

Name (Year-Team) 1. Peyton Manning (2013-DEN) 2. Drew Brees (2011-NO)	<u>Yards</u> 5,477 5,476
3. Tom Brady (2011-NE)	5.235
4. Drew Brees (2016-NO)	5,208
5. Drew Brees (2012-NO)	5,177
6. Drew Brees (2013-NO)	5,162
7. Ben Roethlisberger (2018-PIT)	5,189
8. Jameis Winston (2019-TB)	5,109
9. Patrick Mahomes (2018-KC)	5,097
10. Dan Marino (1984-MIA)	5,084
11. Drew Brees (2008-NO)	5,069
12. Matthew Stafford (2011-DET)	5,038

- X In 2007, Brady was named the NFL's Most Valuable Player, setting then-NFL records for most touchdown passes in a season (50) and the highest touchdown-interception differential (+42). His marks of most games with three or more touchdown passes (12), most touchdown passes in a month (20 in October 2007), and highest completion percentage in a game (92.9 percent on Jan. 12, 2008) are still NFL records. Brady's 117.2 passer rating in 2007 is the fourth highest of all-time. while his 4.806 passing vards were the third highest single-season total in league history up to that point.
- X In 2007, Brady contributed to the Patriots establishment of several then-NFL single-season team records, including most points scored in a season (589), largest point differential in a season (+315) and most touchdowns in a season (75). The Patriots became the first team in NFL history to complete a 16-0 regular season and tied the league's single-season mark with 18 overall victories.
- X Brady and receiver Randy Moss set an NFL single-season record in 2007 for most touchdown passes between a passer and a receiver (23), with Moss' 23 touchdown catches also setting a league record.
- X Brady completed over 70 percent of his passes in four consecutive games during the 2001 season and joined an exclusive club of quarterbacks who accomplished the feat. He joined Joe

Montana (8 games, 1989), Troy Aikman (4, 1995), Steve Young (4, 1993) and Sammy Baugh (4, 1945). He repeated the accomplishment in 2007.

#### **2020 HIGHLIGHTS:**

- X Tied for second in the NFL in passing touchdowns (40), third in passing yards (4,633) and ninth in passer rating (102.2). Accounted for 43 total touchdowns (40 passing, three rushing), the third-most in the NFL. His 40 touchdown passes tied for the 13th-most in a single season in NFL history.
- X His 40 passing touchdowns are the most in a single season in team history and his 102.2 passer rating is the highest in a single season in franchise history, while his 4,633 passing yards are the secondmost in a season in team history.
- X Set a new NFL record for most passing touchdowns by a player in their first season with a team. His passing yarage total is the second-most by a player in their first season with a team.
- X Named co-captain for the 19th consecutive season.
- X Made Buccaneers debut at New Orleans (9/13), throwing for 239 yards and two touchdowns, along with a rushing touchdown. His three total touchdowns are the most ever by a Buccaneers quarterback in their franchise debut.
- X Threw for 217 yards with one touchdown in a win against Carolina (9/20).
- X At Denver (9/27), threw for 297 yards with three touchdowns and no interceptions, for a passer rating of 115.8. It marked his 59th career game with at least three passing touchdowns and no interceptions, the most such games in NFL history. It also marked his 133rd career game with a passer rating



## MOST PASSING TOUCHDOWNS (Single Season, Team History)

Name (Year)	TD
1. Tom Brady (2020)	40
2. Jameis Winston (2019)	33
3. Jameis Winston (2016)	28
4. Josh Freeman (2012)	27
5. Brad Johnson (2003)	26
6. Josh Freeman (2010)	25
7. Brad Johnson (2002)	22
7. Jameis Winston (2015)	22
9. Trent Dilfer (1997)	21
9. Trent Dilfer (1997)	21

over 100, the second-most such games in NFL history.

- X Threw for 369 yards and five touchdowns in a comeback win against L.A. Chargers (10/4), tying the Buccaneers franchise record for passing touchdowns in a single game.
- X The win was the 222nd of Brady's career, surpassing Adam Vinatieri (221) for the most wins by any player in league history.
- X The Buccaneers trailed the Chargers 24-7 in the second quarter, rallying for a 38-31 victory, matching the secondlargest comeback in franchise history. It marked the 34th time Brady has led a comeback from a deficit of 10-or-more, the most in NFL history.
- X Brady now has seven games with at least 300 passing yards and five touchdowns, tied with Peyton Manning for the second-most such games in NFL history.
- X The game against the Chargers marked Brady's 93rd game with at least 300 passing yards, tying Peyton Manning for the second-most in NFL history.
- X At Chicago on Thursday Night Football (10/8), threw for 253 yards and one touchdown.
- X Threw for 166 yards with two touchdowns and no interceptions for a 104.9 passer rating in a 38-10 Buccaneers victory over the Green Bay Packers (10/18).
- X At the Las Vegas Raiders (10/25), Brady completed 33-of-45 passes (73.3 pct.) for 369 yards (8.2 avg.) and four

touchdowns, for a passer rating of 127.0. Also added a rushing touchdown.

- X The Raiders game marked Brady's 94th career regular season game with at least 300 passing yards, surpassing Peyton Manning for the second-most in NFL history.
- X One of Brady's touchdown passes against the Radiers went to TE Rob Gronkowski, the pair's 80th career touchdown connection in the regular season, surpassing Dan Marino & Mark Clayton for the fourth-most touchdown connections in NFL history. Including the postseason, Brady & Gronkowski now have 92 touchdown connections, tying Steve Young & Jerry Rice for the second-most in NFL history.
- X On Monday Night Football at New York Giants (11/2), completed 28-of-40 passes (70.0 pct.) for 279 yards with two touchdowns and no interceptions, for a passer rating of 106.1.
- X Threw for 209 yards against New Orleans (11/8).
- X At Carolina (11/15), completed 29-of-39 passes (71.8 pct.) for 341 yards (8.7 avg.) with three touchdowns and no interceptions, for a 124.0 passer rating. Also added a touchdown rush. The game marked the 61st of his career with at least three touchdown passes and no interceptions - extending his own NFL record.
- X Threw for 216 yards and two touchdowns with one interception on Monday Night Football against L.A. Rams (11/23).

## MOST PASSING YARDS (Single Season, Team History)

Name (Year)	Yards
1. Jameis Winston (2019)	5,109
2. Tom Brady (2020)	4,806
3. Jameis Winston (2016)	4,090
4. Josh Freeman (2012)	4,065
5. Jameis Winston (2015)	4,042
6. Brad Johnson (2003)	3,811
7. Josh Freeman (2011)	3,592
8. Doug Williams (1981)	3,563
9. Steve DeBerg (1984)	3,554
10. Jameis Winston (2017)	3,504



X Against Kansas City (11/29), threw for 345 yards and three touchdowns, with two interceptions.

- X Threw for 196 yards and two touchdowns with no interceptions for a 120.9 passer rating in a Buccaneers win against Minnesota (12/13).
- X At Atlanta (12/20), threw for a seasonhigh 390 yards with two touchdowns, for a passer rating of 110.4. Brady now has 140 career games with a passer rating of at least 100.0, tying Drew Brees for the most such games in NFL history.
- X Brady threw for 320 yards in the second half against the Falcons, the most by an QB in the NFL in the second half of a game this season and the most by a Buccaneers QB in any half dating back to at least 1991.
- X Brady completed 22-of-27 passes (81.4 pct.) for 348 yards (12.8 avg.) with four touchdowns and no interceptions, for a perfect 158.3 passer rating at Detroit.
- X Brady joins Craig Erickson as the only player in team history to have a game with a perfect passer rating (min. 20 attempts). Brady now has three career regular season games with a perfect passer rating, tying Peyton Manning, Ben Roethlisberger and Kurt Warner for the most such games in NFL history.
- X All of Brady's 348 passing yards at Detroit came in the first half, the most passing yards in any half by a Buccaneers quarterback dating back to at least 1991.
- X Brady, who threw for 320 yards and two touchdowns in the second half at Atlanta in Week 15, became the first player in over the last 40 years with at 600+ passing yards over a four-quarter span (per Elias Sports).
- X Brady's 81.48 completion percentage is tied for the sixth-best in a single game in

franchise history, while his 12.89 yards per attempt are the fifth-highest in a single game in team history (each min. 20 attempts).

- X Brady extended his NFL record of games with multiple touchdown passes and no interceptions to 113.
- X Completed 26-of-41 passes for 399 yards (9.7 avg.) with four touchdowns and one interception, with a 117.8 passer rating in Week 17 against Atlanta (1/3/21).
- X Against Atlanta, Brady made his 299th career start, tying Brett Favre for the most in NFL history.
- X Over his final eight quarters of the season, Brady threw for 1,067 yards – the most passing yards over an eight quarter span by any quarterback in the last 30 years.
- X The Falcons game marked the seventh consecutive contest with multiple passing touchdowns, establishing a new franchise record.
- X Brady also posted back-to-back games with at least four touchdown passes, tying the franchise record.
- X Led Tampa Bay to a victory over Washington in the Super Wild Card Round (1/9), throwing for 388 yards (9.5 YPA) and two touchdowns, for a 104.3 passer rating.
- X He established new single-game postseason records for passing yards, yards per attempt and passer rating, while tying for the most passing touchdowns in a postseason game in team history.

#### **COLLEGE/PERSONAL:**

- X Brady earned three letters at Michigan (1997-99) and recorded a 20-5 record as a two-year starter for the Wolverines.
- X Started all 25 games of his junior and senior seasons, including victories in the 1999 Citrus Bowl and the 2000 Orange Bowl.
- X Led the Wolverines to 15 wins in a 16game span from 1998-99.
- X Finished his career ranking third in Michigan history with 710 attempts and 442 completions, fourth with 5,351 yards and a 62.3 completion percentage and fifth with 35 touchdown passes.
- X Completed 31-of-56 attempts for 375 yards against Ohio State to establish



school single game-records, breaking the old marks of 52 attempts for 372 yards by Scott Dreisbach vs. Virginia in 1995 and 29 completions by Todd Collins vs. Oklahoma State in 1992.

- X Threw at least one touchdown pass in all 16 Big Ten conference games as a starter.
- X As a senior in 1999 was named All-Big Ten Conference second-team selection and team MVP after completing 214of-341 passes (62.8 percent) for 2,586 yards, 20 touchdowns and only six interceptions.
- X Led Michigan to the Big Ten title as a junior in 1998.
- X Served as Brian Griese's backup during the Wolverines national championship season, in which they went 12-0 in 1997.
- X Thomas Brady was born the son of Tom and Galynn Brady on Aug. 3, 1977 in San Mateo, Calif.
- X Blue Chip Illustrated and Prep Football Report All-American selection at Junipero Serra High in San Mateo, Calif.
- X Added all-state and All-Far West honors as the team's Most Valuable Player.
- X Earned two letters in both football and baseball.
- X Was the starting varsity quarterback for two seasons (1993-94) and completed 236-of-447 passes (52.8 percent) for 3,702 yards and 31 touchdowns during his high school career.
- X Drafted in the 18th round of the 1995 Major League Baseball draft as a catcher by the Montreal Expos.
- X Inducted into the Junipero Serra High School Hall of Fame in 2003, joining fellow Serra High graduates Barry Bonds, Lynn Swann, Gregg Jeffries, Jim Fregosi, and his older sister Maureen, among many others.

## **BRADY'S CAREER PASSING STATISTICS**

	Passing										Yds			
Year	Team	GP	GS	Att			Yds	Y/A	TD	Int	Lg	Sk	Lst	RTG
2000	New England	1	0	3	1	33.3	6	2.0	0	0	6	0	0	42.4
2001	New England	15	14	413	264	63.9	2,843	6.9	18	12	91	41	216	86.5
2002	New England	16	16	601	373	62.1	3,764	6.3	28	14	49	31	190	85.7
2003	New England	16	16	527	317	60.2	3,620	6.9	23	12	82	32	219	85.9
2004	New England	16	16	474	288	60.8	3,692	7.8	28	14	50	26	162	92.6
2005	New England	16	16	530	334	63.0	4,110	7.8	26	14	71	26	188	92.3
2006	New England	16	16	516	319	61.8	3,529	6.8	24	12	62	26	175	87.9
2007	New England	16	16	578	398	68.9	4,806	8.3	50	8	69	21	128	117.2
2008	New England	1	1	11	7	63.6	76	6.9	0	0	26	0	0	83.9
2009	New England	16	16	565	371	65.7	4,398	7.8	28	13	81	16	86	96.2
2010	New England	16	16	492	324	65.9	3,900	7.9	36	4	79	25	175	111.0
2011	New England	16	16	611	401	65.6	5,235	8.6	39	12	99	32	173	105.6
2012	New England	16	16	637	401	63.0	4,827	7.6	34	8	83	27	182	98.7
2013	New England	16	16	628	380	60.5	4,343	6.9	25	11	81	40	256	87.3
2014	New England	16	16	582	373	64.1	4,109	7.1	33	9	69	21	134	97.4
2015	New England	16	16	624	402	64.4	4,770	7.6	36	7	76	38	225	102.2
2016	New England	16	16	432	291	67.4	3,554	8.2	28	2	79	15	87	112.2
2017	New England	16	16	581	385	66.3	4,577	7.9	32	8	64	35	201	102.8
2018	New England	16	16	570	375	65.8	4,355	7.6	29	11	63	21	147	97.7
2019	New England	16	16	613	373	60.8	4,057	6.6	24	8	59	27	185	88.0
2020	Tampa Bay	16	16	610	401	65.7	4,663	7.6	40	12	50	21	143	102.2
NFL T	otals	301	299	10,598	6,778	64.0	79,204	7.5	581	191	99	521	3,272	97.3
Playo	<b>4</b> ~													
Fidyo	113			_										

Playo	TTS													
				F	Passin	g							Yds	
Year	Team	GP	GS	Att	Cmp	Pct	Yds	Y/A	TD	Int	Lg	Sk	Lst	RTG
2001	New England	3	3	97	60	61.9	572	5.9	1	1	29	5	36	77.3
2003	New England	3	3	126	75	59.5	792	6.3	5	2	52	0	0	84.5
2004	New England	3	3	81	55	67.9	587	7.2	5	0	60	7	57	109.4
2005	New England	2	2	63	35	55.6	542	8.6	4	2	73	4	12	92.2
2006	New England	3	3	119	70	58.5	724	6.1	5	4	49	4	22	76.5
2007	New England	3	3	109	77	70.6	737	6.8	6	3	53	8	52	96.0
2009	New England	1	1	42	23	54.8	154	3.7	2	3	24	3	22	49.1
2010	New England	1	1	45	29	64.4	299	6.6	2	1	37	5	40	89.0
2011	New England	3	3	111	75	67.6	878	7.9	8	4	61	3	15	100.4
2012	New England	2	2	94	54	57.4	664	7.1	4	2	47	1	9	84.7
2013	New England	2	2	63	37	58.7	475	7.5	1	0	53	4	34	87.7
2014	New England	3	3	135	93	68.9	921	6.8	10	4	46	4	24	100.3
2015	New England	2	2	98	55	56.1	612	6.2	3	2	42	4	18	76.6
2016	New England	3	3	142	93	65.5	1,137	8.0	7	3	48	9	42	97.7
2017	New England	з	3	139	89	64.0	1,132	8.1	8	0	50	4	17	108.6
2018	New England	3	3	125	85	68.0	953	7.6	2	3	35	1	9	85.8
2019	New England	1	1	37	20	54.1	209	5.6	0	1	29	0	0	59.4
2020	Tampa Bay	1	1	40	22	55.0	381	9.5	2	0	36	3	16	104.3
NFL T	otals	42	42	1,666	1,047	62.8	11,769	7.1	75	35	73	69	425	90.1

#### **REGULAR SEASON SINGLE-GAME HIGHS**

Pass Attempts: 65, vs. San Francisco, 12/16/12 (w/New England) Pass Completions: 39, twice, last vs. Buffalo, 9/14/09 (w/New England) Completion Percentage: 85, vs. Jacksonville, 12/27/09 (w/New England) Passing Yards: 517, at Miami, 9/12/11 (w/New England) Touchdowns: 6, twice, last vs. Tennessee, 10/18/09 (w/New England) Quarterback Rating: 158.3, three times, last at Detroit, 12/26/20 (min. 14 att.) Long Pass: 99-yard touchdown, at Miami, 9/12/11 (w/New England)

#### **POSTSEASON SINGLE-GAME HIGHS**

Pass Attempts: 62, vs. Atlanta, Super Bowl LI, 2/5/17 (w/New England) Pass Completions: 43, vs. Atlanta, Super Bowl LI, 2/5/17 (w/New England) Completion Percentage: 92.9, vs. Jacksonville, 1/12/08 (w/New England) Passing Yards: 505, vs. Philadelphia, Super Bowl LII 2/4/18 (w/New England) Touchdowns: 6, vs. Denver, 1/14/12 (w/New England) Quarterback Rating: 141.4, vs. Jacksonville, 1/12/08 (w/New England) Long Pass: 73-yard pass, at Denver, 1/14/05 (w/New England)

## **BRADY'S CAREER RUSHING & ADDITIONAL STATISTICS**

Rush		_		_	_								
<u>Year</u>	Team	Att	Yds	Avg	Lg	TD	Plave	offs Rushing					
2000	New England	0	0	0	0	0		Team	Att	Yds	Avg	Lg	TD
2001	New England	36	43	1.2	12	0	2001	New England	8	22	2.8	6	1
2002	New England	42	110	2.6	15	1	2003	New England	12	18	1.5	12	Ó
2003	New England	42	63	1.5	11		2004	New England	7	3	0.4	3	1
2004	New England	43 27	28 89	0.7 3.3	10 15	0	2005	New England	3	8	2.7	7	0
2005	New England New England	49	102	3.3 2.1	22	ò	2006	New England	8	18	2.3	12	0
2008	New England	37	98	2.7	19	2	2007	New England	4	-1	-0.3	2	0
2007	New England	0	0	2./	0	õ	2009	New England	0	0	0	0	0
2009	New England	29	44	1.5	9	1	2010	New England	2	2	1.0	3	0
2010	New England	31	30	1.0	9	i	2011	New England	9	10	1.1	4	1
2011	New England	43	109	2.5	13	3	2012	New England	3	4	1.3	3	0
2012	New England	23	32	1.4	7	4	2013	New England	3	6	2.0	5	1
2013	New England	32	18	0.6	11	0	2014	New England	11 9	10	0.9	9 11	1
2014	New England	36	57	1.6	17	0	2015 2016	New England	9	19 13	2.1 1.4	15	0
2015	New England	34	53	1.6	13	з	2018	New England New England	9	8	1.4	6	0
2016	New England	28	64	2.3	15	0	2017	New England	5	-4	-0.8	Ő	ŏ
2017	New England	25	28	1.1	7	0	2010	New England	Ő	0	-0.0	ő	ŏ
2018	New England	23	35	1.5	10	2	2013	Tampa Bay	3	-2	-0.7	ŏ	ŏ
2019	New England	26	34	1.3	17	3	-		-	134	1.3	15	6
2020	Tampa Bay	30	6	0.2	4	3	Totals	5	103	134	1.3	15	0
Totals	5	636	1,043	1.6	22	25							

#### **ADDITIONAL STATS**

**Fumbles-Lost**: 125-49 - 4-1 in 2020; 4-1 in 2019; 4-2 in 2018; 7-3 in 2017; 5-0 in 2016; 6-2 in 2015; 6-3 in 2014; 9-3 in 2013; 2-0 in 2012; 6-2 in 2011; 3-1 in 2010; 4-2 in 2009; 6-4 in 2007; 12-4 in 2006; 4-3 in 2005; 7-5 in 2004; 13-5 in 2003; 11-5 in 2002; 12-3 in 2001:

**Misc. Tackles**: 13 - 1 in 2019; 1 in 2018; 2 in 2015; 1 in 2014; 2 in 2012; 2 in 2004; 1 in 2002; 3 in 2001

**Receiving:** 2018: one for six yards - (11/11/18 at Tennessee); 2015: 1 for 36 yards (12/6/15 vs. Philadelphia); 2001: one for 23 yards (12/22/01 vs. Miami) **Punting:** 2013: one for 32 yards, fair caught at 22-yard line (12/29/13 vs. Buffalo); 2011: 1 for 48 yards, downed at 10-yard line (1/14/12 vs. Denver); 2003: one for 48 yards,

downed at one-yard line (12/7/03 vs. Miami) (12/22/01 vs. Miami)

## **BRADY'S GAME-BY-GAME STATISTICS**

2020					PASS						
DATE	OPP	ATT	CMP	РСТ	YDS Y	DS/ATT	TD	INT	LG	SK-YDS	RTG
Sept. 13	@NO	36	23	63.9	239	6.6	2	2	39	3-15	78.4
Sept. 20	CAR	35	23	65.7	217	6.2	1	1	50	0-0	80.3
Sept. 27	@DEN	38	25	65.8	297	7.8	3	0	47	2-12	115.8
Oct. 4	LAC	46	30	65.2	369	8.0	5	1	48	0-0	117.0
Oct. 8	@CHI	41	25	61.0	253	6.2	1	0	35	3-20	86.7
Oct. 18	GB	27	17	63.0	166	6.1	2	0	31	0-0	104.9
Oct. 25	@LV	45	33	73.3	369	8.2	4	0	35	0-0	127.0
Nov. 2	@NYG	40	28	70.0	279	7.0	2	0	25	2-16	106.1
Nov. 8	NO	38	22	57.9	209	5.5	0	3	22	3-23	40.4
Nov. 15	@CAR	39	28	71.8	341	8.7	3	0	44	1-7	124.0
Nov. 23	LAR	48	26	54.2	216	4.5	2	2	37	1-7	62.5
Nov. 29	KC	41	27	65.9	345	8.4	3	2	48	1-3	96.1
Dec. 13	MIN	23	15	65.2	196	8.5	2	0	48t	0-0	120.9
Dec. 20	@ATL	45	31	68.9	390	8.7	2	0	46t	3-25	110.4
Dec. 27	@DET	27	22	81.5	348	12.9	4	0	47	1-7	158.3
Jan. 3	ATL	41	26	63.4	399	9.7	4	1	47	1-8	117.8
TOTALS		610	401	65.7	4,633	7.6	40	12	50	21-143	102.2
Playoffs											
DATE	OPP	ATT	CMP	РСТ	YDS Y	DS/ATT	TD	INT	LG	SK-YDS	RTG
Sept. 4	TEN	40	22	55.0	381	9.5	2	0	36t	3-16	104.3
TOTALS		40	22	55.0	381	9.5	2	0	36t	3-16	104.3

<b>2019</b> (	W/NEW E	NGLANE	))		PASS	ING					
DATE	OPP	ATT	CMP	PCT	YDS Y	DS/ATT	TD	INT	LG	SK-YDS	RTG
Sept. 8	PIT	36	24	66.7	341	9.5	3	0	58	1-7	124.9
Sept. 15	@MIA	28	20	71.4	264	9.4	2	0	32	2-9	124.7
Sept. 22	NYJ	42	28	66.7	306	7.3	2	0	41	0-0	103.9
Sept. 29	@BUF	39	18	46.2	150	3.8	0	1	31	0-0	45.9
Oct. 6	@WAS	42	28	66.7	348	8.3	3	1	31	4-36	106.1
Oct. 10	NYG	41	31	75.6	334	8.1	0	1	36	3-21	88.9
Oct. 21	@NYJ	45	31	68.9	249	5.5	1	1	28	0-0	80.7
Oct. 27	CLE	36	20	55.6	259	7.2	2	0	59	3-20	96.9
Nov. 30	@BAL	46	30	65.2	285	6.2	1	1	30	2-17	80.4
Nov. 17	@PHI	47	26	55.3	216	4.6	0	0	30	1-7	67.3
Nov. 24	DAL	37	17	45.9	190	5.1	1	0	32	2-9	70.8
Dec. 1	@HOU	47	24	51.1	326	6.9	3	1	44	3-23	85.9
Dec. 8	KC	36	19	52.8	169	4.7	1	1	37	3-20	63.3
Dec. 15	@CIN	29	15	51.7	128	4.4	2	0	23	2-12	86.6
Dec. 21	BUF	33	26	78.8	271	8.2	1	0	31	0-0	111
Dec. 29	MIA	29	16	55.2	221	7.6	2	1	50	1-4	88.4
TOTALS		613	373	60.8	4,057	6.6	24	8	59	27-185	88.0
Playoffs											
DATE	OPP	ATT	CMP	РСТ	YDS Y	DS/ATT	TD	INT	LG	SK-YDS	RTG
Sept. 4	TEN	37	20	54.1	209	5.6	0	1	29	0-0	59.4
TOTALS		37	20	54.1	209	5.6	0	1	29	0-0	59,4

<b>2018</b> (	W/NEW	ENGLAND	)		PASS	ING					
DATE	OPP	ATT	СМР	PCT	YDS	DS/ATT	TD	INT	LG	SK-YDS	RTG
Sept. 9	HOU	39	26	66.7	277	7.1	3	1	30	2-10	102.2
Sept. 16	@JAC	35	24	68.6	234	6.7	2	0	29	2-14	106.1
Sept. 23	@DET	26	14	53.8	133	5.1	1	1	19	2-13	65.1
Sept. 30	MIA	35	23	65.7	274	7.8	3	2	55	0-0	94.2
Oct. 4	IND	44	34	77.3	341	7.8	3	2	34	0-0	102.6
Oct. 14	KC	35	24	68.6	340	9.7	1	0	42	2-13	109.2
Oct. 21	@CHI	36	25	69.4	277	7.7	3	1	55	1-4	108.2
Oct. 29	@BUF	45	29	64.4	324	7.2	0	0	29	2-13	85.8
Nov. 4	GB	35	22	62.9	294	8.4	1	0	55	2-21	99.0
Nov. 11	@TEN	41	21	51.2	254	6.2	0	0	44	3-23	70.6
Nov. 25	@NYJ	31	20	64.5	283	9.1	2	0	36	0-0	115.4
Dec. 2	MIN	32	24	75.0	311	9.7	1	1	42	0-0	102.5
Dec. 9	@MIA	43	27	62.8	358	8.3	3	0	37	2-14	112.4
Dec. 16	@PIT	36	25	69.4	279	7.8	1	1	63	1-7	89.9
Dec. 23	BUF	24	13	54.2	126	5.3	1	2	32	1-9	48.3
Dec. 30	NYJ	33	24	72.7	250	7.6	4	0	20	1-6	133.8
TOTALS		570	375	65.8	4,355	7.6	29	11	63	21-147	97.7
Playoffs											
DATE	OPP	ATT	СМР	РСТ	YDS Y	/DS/ATT	TD	INT	LG	SK-YDS	RTG
Jan. 13	LAC	44	34	77.3%	343	7.8	1	0	35	0-0	106.5
Jan. 20	@KC	46	30	65.2%	348	7.6	1	2	30	0-0	77.1
Feb. 3	LAR	35	21	60.0%	262	7.5	0	1	29	1-9	71.4
TOTALS		37	20	54.1	209	5.6	0	1	29	0-0	59.4

	W/NEW E				PASS						
DATE	OPP	ATT	CMP	РСТ	YDS Y	DS/ATT	TD	INT	LG	SK-YDS	RTG
Sept. 7	KC	36	16	44.4	267	7.4	0	0	54	3-20	70.0
Sept. 17	@NO	39	30	76.9	447	11.5	3	0	53	2-11	139.6
Sept. 24	HOU	35	25	71.4	378	10.8	5	0	47	5-41	146.2
Oct. 1	CAR	45	32	71.1	307	6.8	2	0	43	3-14	104.6
Oct. 5	@TB	40	30	75.0	303	7.6	1	1	34	3-14	94.1
Oct. 15	@NYJ	38	20	52.6	257	6.8	2	1	42	0-0	80.7
Oct. 22	ATL	29	21	72.4	249	8.6	2	0	30	2-8	121.2
Oct. 29	LAC	47	32	68.1	333	7.1	1	0	27	3-16	95.4
Nov. 12	@DEN	34	25	73.5	266	7.8	3	0	27	1-6	125.4
Nov. 19	@OAK	37	30	81.1	340	9.2	3	0	64	1-8	132.0
Nov. 26	MIA	28	18	64.3	227	8.1	4	1	39	1-6	114.1
Dec. 3	@BUF	30	21	70.0	258	8.6	0	1	30	3-14	82.4
Dec. 11	@MIA	43	24	55.8	233	5.4	1	2	38	2-10	59.5
Dec. 17	@PIT	35	22	62.9	298	8.5	1	1	43	2-15	87.6
Dec. 24	BUF	28	21	75.0	224	8.0	2	1	24	2-6	106.8
Dec. 31	NYJ	37	18	48.6	190	5.1	2	0	37	2-12	82.0
TOTALS		581	385	66.3	4,577	7.9	32	8	64	35-201	102.8
Playoffs											
DATE	OPP	ATT	CMP	PCT	YDS Y	DS/ATT	TD	INT	LG	SK-YDS	RTG
Jan. 13	TEN	53	35	66.0	337	6.4	3	0	31	0-0	102.5
Jan. 21	JAC	38	26	68.4	290	7.6	2	0	31	3-12	108.4
Feb. 4	PHI	48	28	58.3	505	10.5	3	0	31	1-5	115.4
TOTALS		139	89	64.0	1,132	8.1	8	0	50	4-17	108.6

<b>2016</b> (	W/NEW E	NGLANE	))		PASS	ING					
DATE	OPP	ATT	CMP	РСТ	YDS \	DS/ATT	TD	INT	LG	SK-YDS	RTG
Sept. 11	@ARI			S	Suspende	d					
Sept. 18	MIA			S	Suspende	d					
Sept. 22	HOU			S	Suspende	d					
0ct. 2	BUF			S	Suspende	d					
Oct. 9	@CLE	40	28	70.0	406	10.2	3	0	63	1-3	127.7
Oct. 16	CIN	35	29	82.9	376	10.7	3	0	39	3-18	140.0
Oct. 23	@PIT	26	19	73.1	222	8.5	2	0	37	0-0	124.2
Oct. 30	@BUF	33	22	66.7	315	9.5	4	0	53	4-22	137.0
Nov. 13	SEA	32	23	71.9	316	9.9	0	1	36	2-12	90.1
Nov. 20	@SF	40	24	60.0	280	7.0	4	0	56	1-7	114.6
Nov. 27	@NYJ	50	30	60.0	286	5.7	2	0	25	0-0	89.3
Dec. 4	LAR	46	33	71.7	269	5.8	1	0	32	0-0	93.5
Dec. 12	BAL	38	25	65.8	406	10.7	3	1	79	1-5	116.8
Dec. 18	@DEN	32	16	50.0	188	5.9	0	0	34	2-11	68.2
Dec. 24	NYJ	27	17	63.0	214	7.9	3	0	35	1-9	124.6
Jan. 1	@MIA	33	25	75.8	276	8.4	3	0	77	0-0	130.4
TOTALS		581	385	66.3	4,577	7.9	32	8	64	35-201	102.8
Playoffs											
DATE	OPP	ATT	CMP	РСТ	YDS \	/DS/ATT	TD	INT	LG	SK-YDS	RTG
Jan. 14	HOU	38	18	47.4	287	7.6	2	2	48	2-8	68.6
Jan. 22	PIT	42	32	76.2	384	9.1	3	0	41	2-10	127.5
Feb. 5	ATL	62	43	69.4	466	7.5	2	1	28	5-24	95.2
TOTALS				65.5	1,137	8.0	7	3	48	9-42	97.7

<b>2015</b> (	W/NEW	ENGLAND	)		PASS						
DATE	OPP	ATT	СМР	PCT	YDS Y	DS/ATT	TD	INT	LG	SK-YDS	RTG
Sept. 10	PIT	32	25	78.1	288	9.0	4	0	52	2-7	143.8
Sept. 20	@BUF	59	38	64.4	466	7.9	3	0	40	2-15	105.6
Sept. 27	JAC	42	33	78.6	358	8.5	2	0	43	2-12	118.1
Oct. 11	@DAL	27	20	74.1	275	10.2	2	0	59	5-28	130.9
Oct. 18	@IND	37	23	62.2	312	8.4	3	1	39	2-11	104.8
Oct. 25	NYJ	54	34	63.0	355	6.6	2	0	27	3-18	94.3
Oct. 29	MIA	38	26	68.4	356	9.4	4	0	47	2-14	133.2
Nov. 8	WAS	39	26	66.7	299	7.7	2	1	48	0-0	96.0
Nov. 15	@NYG	42	26	61.9	334	8.0	2	1	76	3-5	92.8
Nov. 23	BUF	39	20	51.3	277	7.1	1	1	41	1-6	72.3
Nov. 29	@DEN	42	23	54.8	280	6.7	3	0	63	3-18	99.3
Dec. 6	PHI	56	29	51.8	312	5.6	3	2	30	4-24	71.4
Dec. 13	@HOU	30	22	73.3	226	7.5	2	0	45	3-29	116.8
Dec. 20	TEN	35	23	65.7	267	7.6	2	0	31	2-14	107.7
Dec. 27	@NYJ	31	22	71.0	231	7.5	1	1	30	2-10	89.6
Jan. 3	@MIA	21	12	57.1	134	6.4	0	0	68	2-14	76.3
TOTALS		624	402	64.4	4,770	7.6	36	7	76	38-225	102.2
Playoffs											
DATE	OPP	ATT	СМР	PCT	YDS Y	DS/ATT	TD	INT	LG	SK-YDS	RTG
Jan. 16	KC	42	28	66.7	302	7.2	2	0	42	0-0	103.5
Jan. 24	@DEN	56	27	48.2	310	5.5	1	2	40	4-18	56.4
TOTALS		98	55	56.1	612	6.2	3	2	42	4-18	76.6

2014 (	W/NEW E	NGLANE	))		PASS	ING					
DATE	OPP	ATT	CMP	PCT	YDS Y	DS/ATT	TD	INT	LG	SK-YDS	RTG
Sept. 7	@MIA	56	29	51.8	249	4.4	1	0	44	4-23	69.7
Sept. 14	@MIN	21	14	66.7	149	7.1	1	0	44	1-7	103.1
Sept. 21	OAK	37	24	64.9	234	6.3	1	0	22	2-13	91.5
Sept. 29	@KC	23	14	60.9	159	6.9	1	2	44	2-8	59.9
Oct. 5	CIN	35	23	65.7	292	8.3	2	0	30	1-7	110.7
Oct. 12	@BUF	37	27	73.0	361	9.8	4	0	56	2-15	139.6
Oct. 16	NYJ	37	20	54.1	261	7.1	3	0	49	1-1	103.5
Oct. 26	CHI	35	30	85.7	354	10.1	5	0	46	0-0	148.4
Nov. 2	DEN	53	33	62.3	333	6.3	4	1	26	1-1	97.4
Nov. 16	@IND	30	19	63.3	257	8.6	2	2	39	0-0	85.0
Nov. 23	DET	53	38	71.7	349	6.6	2	1	24	0-0	94.0
Nov. 30	@GB	35	22	62.9	245	7.0	2	0	29	1-9	102.7
Dec. 7	@SD	44	28	63.6	317	7.2	2	1	69	1-7	90.8
Dec. 14	MIA	35	21	60.0	287	8.2	2	1	35	0-0	93.4
Dec. 21	@NYJ	35	23	65.7	182	5.2	1	1	14	4-36	76.1
Dec. 28	BUF	16	8	50.0	80	5.0	0	0	27	1-7	64.6
TOTALS		582	373	64.1	4,109	7.1	33	9	69	21-134	97.4
Playoffs											
DATE	OPP	ATT	CMP	PCT	YDS Y	DS/ATT	TD	INT	LG	SK-YDS	RTG
Jan. 10	BAL	50	33	66.0	367	7.3	з	1	46	2-10	99.3
Jan. 18	IND	35	23	65.7	226	6.5	3	1	30	1-6	100.4
Feb. 1	SEA	50	37	74.0	328	6.6	4	2	23	1-8	101.1
TOTALS		135	93	68,9	921	6.8	10	4	46	4-24	100.3

2013 (	W/NEW	ENGLAND	)		PASS	ING					
DATE	OPP	ATT	СМР	PCT	YDS Y	DS/ATT	TD	INT	LG	SK-YDS	RTG
Sept. 8	@BUF	52	29	55.8	288	5.5	2	1	35	3-15	76.4
Sept. 12	NYJ	39	19	48.7	185	4.7	1	0	39	1-7	71.0
Sept. 22	тв	36	25	69.4	225	6.3	2	1	20	3-23	92.9
Sept. 29	@ATL	31	20	64.5	316	10.2	2	0	49	0-0	119.8
Oct. 6	@CIN	38	18	47.5	197	5.2	0	1	53	4-31	52.2
Oct. 13	NO	43	25	58.1	269	6.3	1	1	23	5-34	74.7
Oct. 20	@NYJ	46	22	47.8	228	5.0	0	1	30	4-23	53.5
Oct. 27	MIA	22	13	59.1	116	5.3	1	1	26	3-16	69.5
Nov. 3	PIT	33	23	69.7	432	13.1	4	0	81	3-19	151.8
Nov. 18	@CAR	40	29	72.5	296	7.4	1	1	37	2-13	91.3
Nov. 24	DEN	50	34	68.0	344	6.9	3	0	43	3-20	107.4
Dec. 1	@HOU	41	29	70.7	371	9.0	2	1	50	1-6	104.8
Dec. 8	CLE	52	32	61.5	418	8.0	2	1	50	4-21	91.7
Dec. 15	@MIA	55	34	61.8	364	6.6	2	1	30	1-7	85.7
Dec. 22	@BAL	26	14	53.8	172	6.6	1	0	34	2-14	87.3
Dec. 29	BUF	24	14	58.3	122	5.1	1	1	22	1-7	68.4
TOTALS		628	380	60.5	4,343	6.9	25	11	81	40-256	87.3
Playoffs											
DATE	OPP	ATT	СМР	PCT	YDS Y	DS/ATT	TD	INT	LG	SK-YDS	RTG
Jan. 11	IND	25	13	52.0	198	7.9	0	0	53	2-13	78.4
Jan. 19	@DEN	38	24	63.2	277	7.3	1	0	27	2-21	93.9
TOTALS		63	37	58.7	475	7.5	1	0	53	4-34	87.7

2012											
DATE	W/NEW E	ATT	CMP	РСТ	PASS YDS \	ING (DS/ATT	TD	INT	LG	SK-YDS	RTG
Sept. 9	@TEN	31	23	74.2	236	7.6	2	0	28	1-8	117.1
Sept. 16	ĀRI	46	28	60.9	316	6.9	1	1	36	4-19	79.6
Sept. 23	@BAL	41	28	68.3	335	8.2	1	0	59	2-16	101.2
Sept. 30	@BUF	36	22	61.1	340	9.4	3	0	41	1-7	120.1
Oct. 7	DEN	31	23	74.2	223	7.2	1	0	25	4-30	104.6
Oct. 14	@SEA	58	36	62.1	395	6.8	2	2	46	1-7	79.3
Oct. 21	NYJ	42	26	61.9	259	6.2	2	0	21	1-9	95.2
Oct. 28	@STL	35	23	65.7	304	8.7	4	0	32	0-0	131.1
Nov. 11	BUF	38	23	60.5	237	6.2	2	0	24	1-7	96.1
Nov. 18	IND	35	24	68.6	331	9.5	3	0	36	0-0	127.2
Nov. 22	@NYJ	27	18	66.7	323	12.0	3	0	83	0-0	144.5
Dec. 2	@MIA	40	24	60.0	238	6.0	1	1	31	4-25	74.8
Dec. 10	HOU	35	21	60.0	296	8.5	4	0	63	1-7	125.4
Dec. 16	SF	65	36	55.4	443	6.8	1	2	53	3-18	68.9
Dec. 23	@JAC	41	24	58.5	267	6.5	2	2	32	3-21	73.9
Dec. 30	MIA	36	22	61.1	284	7.9	2	0	25	1-8	104.4
TOTALS		637	401	63.0	4,827	7.6	34	8	83	27-182	98.7
Playoffs											
DATE	OPP	ATT	CMP	РСТ	YDS \	DS/ATT	TD	INT	LG	SK-YDS	RTG
Jan. 13	HOU	40	25	62.5	344	8.6	з	0	47	1-9	115.0
Jan. 20	BAL	54	29	53.7	320	5.9	1	2	36	0-0	63.2
TOTALS		94	54	57.4	664	7.1	4	2	47	1-9	84.7

0011											
DATE	N/NEW E	NGLAND	СМР	РСТ	PASS	<b>ING</b> (DS/ATT	тр	INT	LG	SK-YDS	DTG
			-								
Sept. 12	@MIA	48	32	66.7	517	10.8	4	1	99	1-1	121.6
Sept. 18	SD	40	31	77.5	423	10.6	3	0	33	2-13	135.7
Sept. 25	@BUF	45	30	66.7	387	8.6	4	4	33	0-0	86.1
Oct. 2	@OAK	30	16	53.3	226	7.5	2	0	32	1-0	100.1
Oct. 9	NYJ	33	24	72.7	321	9.7	1	1	73	4-27	100.7
Oct. 16	DAL	41	27	65.9	289	7.0	2	2	45	3-19	82.3
Oct. 30	@PIT	35	24	68.6	198	5.7	2	0	23	3-28	101.8
Nov. 6	NYG	49	28	57.1	342	7.0	2	2	28	2-10	75.4
Nov. 13	@NYJ	39	26	66.7	329	8.4	3	0	53	0-0	118.4
Nov. 21	KC	27	15	55.6	234	8.7	2	0	52	3-11	109.2
Nov. 27	@PHI	34	24	70.6	361	10.6	3	0	63	1-8	134.6
Dec. 4	IND	38	29	76.3	289	7.6	2	0	23	1-0	114.9
Dec. 11	@WAS	37	22	59.5	357	9.6	3	1	50	1-5	107.6
Dec. 18	@DEN	34	23	67.6	320	9.4	2	0	46	2-10	117.3
Dec. 24	MIA	46	27	58.7	304	6.6	1	0	42	4-23	85.8
Jan. 1	BUF	35	23	65.7	338	9.7	3	1	53	4-18	113.8
TOTALS		611	401	65.6	5,235	8.6	39	12	99	32-173	105.6
Playoffs											
DATE	OPP	ATT	CMP	РСТ	YDS Y	DS/ATT	TD	INT	LG	SK-YDS	RTG
Jan. 14	DEN	34	26	76.5	363	10.7	6	1	61	0-0	137.6
Jan. 22	BAL	36	22	61.1	239	6.6	0	2	23	1-5	57.5
Feb. 5	NYG	41	27	65.9	276	6.7	2	1	21	2-10	91.1
TOTALS		111	75	67.6	878	7.9	8	4	61	3-15	100.4

W/NEW I	ENGLAND	))		PASS	ING					
OPP	ATT	СМР	PCT	YDS Y	DS/ATT	TD	INT	LG	SK-YDS	RTG
CIN	35	25	71.4	258	7.4	3	0	45	0-0	120.9
@NYJ	36	20	55.6	248	6.9	2	2	46	1-9	72.5
BUF	27	21	77.8	252	9.3	3	0	35	1-7	142.6
@MIA	24	19	79.2	153	6.4	1	0	17	3-7	107.1
BAL	44	27	61.4	292	6.6	1	2	30	3-25	69.5
@SD	32	19	59.4	159	5.0	1	0	24	4-31	82.7
MIN	27	16	59.3	240	8.9	1	0	65	0-0	100.8
@CLE	36	19	52.8	224	6.2	2	0	26	1-9	90.5
@PIT	43	30	69.8	350	8.1	3	0	45	0-0	117.4
IND	25	19	76.0	186	7.4	2	0	25	1-8	123.1
@DET	27	21	77.8	341	12.6	4	0	79	1-3	158.3
NYJ	29	21	72.4	326	11.2	4	0	50	3-22	148.9
@CHI	40	27	67.5	369	9.2		0	59	3-18	113.4
GB	24	15	62.5	163	6.8		0	35	3-27	110.2
@BUF	27	15	55.6	140	5.2	3	0	23	1-9	107.0
MIA	16	10	62.5	199	12.4	2	0	40	0-0	145.6
	492	324	65.9	3,900	7.9	36	4	79	25-175	111.0
OPP	ATT	СМР	РСТ	YDS Y	DS/ATT	TD	INT	LG	SK-YDS	RTG
NYJ	45	29	64.4	299	6.6	2	1	37	5-40	89.0
	45	29	64.4	299	6.6	2	1	37	5-40	89.0
	OPP CIN @NYJ BUF @MIA BAL @SD MIN @CLE @PIT IND @CET NYJ @CHI GB @BUF MIA	OPP         ATT           CIN         35           @NYJ         36           BUF         27           @MIA         24           BAL         44           @SD         32           MIN         27           @CLE         36           @PIT         43           IND         25           @DET         27           NYJ         28           @BUF         27           NYJ         45	CIN         35         25           @NYJ         36         20           BUF         27         21           @MIA         24         19           BAL         44         27           @SD         32         19           MIN         27         16           @CLE         36         19           @PIT         43         30           IND         25         19           @DET         27         21           NYJ         29         21           @CHI         40         27           GB         24         15           @BUF         27         15           MIA         16         10           492         324           OPP         ATT         CMP           NYJ         45         29	OPP         ATT         CMP         PCT           CIN         35         25         71.4           @NYJ         36         20         55.6           BUF         27         21         77.8           @MIA         24         19         79.2           BAL         44         27         61.4           @SD         32         19         59.4           MIN         27         16         59.3           @CLE         36         19         52.8           @ID         25         19         50.4           MIN         27         16         59.3           @PDT         43         30         69.8           IND         25         19         76.0           @PDT         27         21         77.8           MYJ         27         21         77.8           @CHI         40         27         65.5           @BUF         24         15         62.5           @BUF         27         324         65.9           MIA         16         10         62.5           @BUF         29         324         65.9	OPP         ATT         CMP         PCT         YDS Y           CIN         35         25         71.4         258           @NYJ         36         20         55.6         248           BUF         27         21         77.8         252           @MIA         24         19         79.2         153           BAL         44         27         61.4         292           @SD         32         19         59.4         159           MIN         27         16         59.3         240           @CLE         36         19         52.8         224           @PIT         43         30         69.8         350           IND         25         19         76.0         186           @DET         27         21         77.8         341           NYJ         29         21         72.4         326           @CHI         40         27         67.5         369           GB         24         15         62.5         140           MIA         16         10         62.5         199           BB <b>452 324</b>	OPP         ATT         CMP         PCT         YDS YDS/ATT           CIN         35         25         71.4         258         7.4           @NYJ         36         20         55.6         248         6.9           BUF         27         21         77.8         252         9.3           @MIA         24         19         79.2         153         6.4           BAL         44         27         61.4         292         6.6           @SD         32         19         59.4         159         5.0           MIN         27         16         59.3         240         8.9           @CLE         36         19         52.8         224         6.2           @PTT         43         30         69.8         350         8.1           IND         25         19         76.0         186         7.4           @DET         27         21         77.8         341         12.6           NYJ         29         21         72.4         326         11.2           @CHT         40         27         67.5         369         9.2           GBH	OPP         ATT         CMP         PCT         YDS YDS/ATT         TD           CIN         35         25         71.4         258         7.4         3           @NYJ         36         20         55.6         248         6.9         2           BUF         27         21         7.78         252         9.3         3           @MIA         24         19         79.2         153         6.4         1           BAL         44         27         61.4         292         6.6         1           @SD         32         19         59.4         159         5.0         1           MIN         27         16         59.3         240         8.9         1           @CLE         36         19         52.8         224         6.2         2           @PTT         43         30         69.8         350         8.1         3           IND         25         19         76.0         186         7.4         2           @DET         27         21         77.8         341         12.6         4           NYJ         29         21         72.6	OPPATTCMPPCTYDSYDS/ATTTDINTCIN352571.42587.430@NYJ362055.62486.922BUF272177.82529.30@MIA241979.21536.410BAL442761.42926.612@SD321959.41595.010MIN271659.32408.910@CLE361952.82246.220@PIT433069.83508.130IND251976.01867.420@DET272177.834112.640NYJ292172.432611.240@CHI402767.53699.220@BUF271565.61405.230MIA161062.51936.820@BUF271555.61405.230MIA161062.51991.2.420@BUF2755.61405.230MIA162965.92.96.64	OPP         ATT         CMP         PCT         YDS YDS/ATT         TD         INT         LG           CIN         35         25         71.4         258         7.4         3         0         45           @NYJ         36         20         55.6         248         6.9         2         2         46           BUF         27         21         7.78         252         9.3         30         35           @MIA         24         19         79.2         153         6.4         1         00         17           BAL         44         27         61.4         292         6.6         1         2         30           @SD         32         19         59.4         159         5.0         1         00         24           MIN         27         16         59.3         240         8.9         1         00         25           @CDE         32         19         50.4         186         7.4         2         0         25           @DFT         43         30         69.8         350.8         8.1         2.6         0         45           INJ         <	OPPATTCMPPCTYDS YDS/ATTTDINTLGSK-YDSCIN352571.42587.430450-0@NYJ362055.62486.922461-9BUF27217.782529.330351-7@MIA241979.21536.4100173-7BAL442761.42926.612244-31MIN271659.41595.0100244-31MIN271659.32408.9100650-0@CLE361952.82246.220251-8@PIT433069.83508.130450-0IND251976.01867.420251-8@DET272177.834112.640791-3NYJ292172.432611.240503-22@CHI402765.51636.820400-0BA4555.61405.230400-00@CHI402755.61636.820400-00BA161062

2009	(W/NEW	ENGLAN	D)		PASS	ING					
DATE	OPP	ATT	CMP	PCT	YDS Y	DS/ATT	TD	INT	LG	SK-YDS	RTG
Sept. 14	BUF	53	39	73.6	378	7.1	2	1	31	1-10	97.8
Sept. 20	@NYJ	47	23	48.9	216	4.6	0	1	29	0-0	53.1
Sept. 27	ATL	42	25	59.5	277	6.6	1	0	36	0-0	87.1
Oct. 4	BAL	32	21	65.6	258	8.1	1	0	34	3-24	100.8
Oct. 11	@DEN	33	19	57.6	215	6.5	2	0	36	1-6	97.4
Oct. 18	TEN	34	29	85.3	380	11.2	6	0	48	2-6	152.8
Oct. 25	@TB	32	23	71.9	308	9.6	3	2	54	1-1	107.3
Nov. 8	MIA	37	25	67.6	332	9.0	1	1	71	2-9	93.5
Nov. 15	@IND	42	29	69.0	375	8.9	3	1	63	2-11	110.7
Nov. 22	NYJ	41	28	68.3	310	7.6	1	0	43	2-11	98.6
Nov. 30	@NO	36	21	58.3	237	6.6	0	2	47	1-4	55.0
Dec. 6	@MIA	29	19	65.5	352	12.1	2	2	81	0-0	101.5
Dec. 13	CAR	32	19	59.4	192	6.0	1	1	23	0-0	74.0
Dec. 20	@BUF	23	11	47.8	115	5.0	1	1	16	0-0	59.1
Dec. 27	JAC	26	23	88.5	267	10.3	4	0	29	0-0	149
Jan. 3	@HOU	26	17	65.4	186	7.2	0	1	41	1-4	70.4
TOTALS		565	371	65.7	4,398	7.8	28	13	81	16-86	96.2
Playoffs											
DATE	OPP	ATT	CMP	PCT	YDS Y	DS/ATT	TD	INT	LG	SK-YDS	RTG
Jan. 10	BAL	42	23	54.8	154	3.7	2	3	24	3-22	49.1
TOTALS		42	23	54.8	154	3.7	2	3	24	3-22	49.1

DATE	(W/NEW E	ATT	CMP	РСТ	PASS	DS/ATT	тр	INT	LG	SK-YDS	DTO
Sept. 7	KC	11	7	63.6	76	6.9	0	0	26	0-0	83.9
Sept. 14	@NYJ				Inju	red Rese	rve				
Sept. 21	MIA				Inju	red Rese	rve				
Oct. 5	@SF				Inju	red Rese	rve				
Oct. 12	@SD				Inju	red Rese	rve				
Oct. 20	DEN				Inju	red Rese	rve				
Oct. 26	STL				Inju	red Rese	rve				
Nov. 2	@IND				Inju	red Rese	rve				
Nov. 9	BUF				Inju	red Rese	rve				
Nov. 13	NYJ				Inju	red Rese	rve				
Nov. 23	@MIA				Inju	red Rese	rve				
Nov. 30	PIT				Iniu	red Rese	rve				
Dec. 7	@SEA					red Rese					
Dec. 14	@OAK					red Rese					
Dec. 21	ARI					red Rese					
Dec. 28	@BUF					red Rese					
TOTALS	<u> </u>	11	7	63.6	<b>76</b>	6.9	0	0	26	0-0	83.9

2007	W/NEW	ENGLANI	<b>)</b>		PASS	ING					
DATE	OPP	ATT	CMP	PCT	YDS Y	DS/ATT	TD	INT	LG	SK-YDS	RTG
Sept. 9	@NYJ	28	22	78.6	297	10.6	3	0	51	0-0	146.6
Sept. 16	SD	31	25	80.6	279	9.0	3	1	34	2-16	123
Sept. 23	BUF	29	23	79.3	311	10.7	4	0	45	1-3	150.9
Oct. 1	@CIN	32	25	78.1	231	7.2	3	1	23	0-0	115.0
Oct. 7	CLE	38	22	57.9	265	7.0	3	0	35	0-0	105.7
Oct. 14	@DAL	46	31	67.4	388	8.4	5	0	69	3-15	129.6
Oct. 21	@MIA	25	21	84.0	354	14.2	6	0	50	1-10	158.3
Oct. 28	WAS	38	29	76.3	306	8.1	3	0	35	1-0	125.5
Nov. 4	@IND	32	21	65.6	255	8.0	3	2	55	2-18	95.2
Nov. 18	@BUF	39	31	79.5	373	9.6	5	0	43	0-0	146.1
Nov. 25	PHI	54	34	63.0	380	7.0	1	0	42	3-18	90.0
Dec. 3	@BAL	38	18	47.4	257	6.8	2	1	43	3-21	76.3
Dec. 9	PIT	46	32	69.6	399	8.7	4	0	63	0-0	125.2
Dec. 16	NYJ	27	14	51.9	140	5.2	0	1	46	1-6	51.5
Dec. 23	MIA	33	18	54.5	215	6.5	3	2	48	3-11	79.7
Dec. 29	@NYG	42	32	76.2	356	8.5	2	0	65	1-10	116.8
TOTALS		578	398	68.9	4,806	8.3	50	8	69	21-128	117.2
Playoffs											
DATE	OPP	ATT	CMP	PCT	YDS Y	DS/ATT	TD	INT	LG	SK-YDS	RTG
Jan. 12	JAC	28	26	92.9	262	9.4	З	0	53	1-4	141.1
Jan. 20	SD	33	22	66.7	209	6.3	2	3	18	2-11	66.4
Feb. 3	NYG	48	29	60.4	266	5.5	1	0	19	5-37	82.5
TOTALS		109	77	70.6	737	6.8	6	3	53	8-52	96.0

#### PLAYER BIOS | 27

<b>JO6</b> (v	N/NEW	ENGLANE	))		PASS	ING					
TE (	OPP	ATT	СМР	PCT	YDS \	DS/AT	г тр	INT	LG	SK-YDS	RTG
pt. 10 E	BUF	23	11	47.8	163	7.1	2	1	34	3-27	82.3
pt. 17 (	@NYJ	29	15	51.7	220	7.6	1	1	29	1-9	73.9
pt. 24 [	DEN	55	31	56.4	320	5.8	1	0	31	0-0	79.4
t.1 (	@CIN	26	15	57.7	188	7.2	2	1	35	0-0	89.9
t.8 I	MIA	29	16	55.2	140	4.8	2	0	15	1-6	91.2
t. 22 🤅	@BUF	27	18	66.7	195	7.2	2	0	35	4-24	112.4
t. 30 🤅	@MIN	43	29	67.4	372	8.7	4	1	45	3-27	115.6
v.5 I	IND	35	20	57.1	201	5.7	0	4	39	0-0	34.0
v. 12 I	NYJ	36	24	66.7	253	7.0	1	1	33	4-21	84.6
v. 19 🤅	@GB	31	20	64.5	244	7.9	4	0	54	1-4	128.2
v. 26 🛛 🗘	CHI	33	22	66.7	267	8.1	1	2	40	0-0	76.2
c.3 [	DET	38	27	71.1	305	8.0	0	1	28	2-21	83.8
c.10 (	@MIA	25	12	48.0	78	3.1	0	0	21	4-20	55.1
c.17 H	HOU	23	16	69.6	109	4.7	2	0	43	1-4	108.8
c. 24 🤅	@JAC	39	28	71.8	249	6.4	1	0	36	1-7	97.1
c.31 (	@TEN	24	15	62.5	225	9.4	1	0	62	1-5	107.1
TALS		516	319	61.8	3,529	6.8	24	12	62	26-175	87.9
ayoffs											
TE (	OPP	ATT	СМР	РСТ	YDS \	DS/AT	г тр	INT	LG	SK-YDS	RTG
n.7 ľ	IYY	34	22	64.7	212	6.2	2	0	31	1-12	101.6
n. 14 🤅	@SD	51	27	52.9	280	5.5	2	3	49	2-4	57.6
	@IND	34	21	61.8	232	6.8	1	1	27	1-6	79.5
TALS		119	70	58.8	724	6.1	5	4	49	4-22	76.5
n. 21 (		34	21	61.8	232	6.8	1	1	27	1-6	

2005 (W/NEW ENGLAND) PASSING											
				DOT			-				DTO
DATE	OPP	ATT	СМР	PCT		DS/ATT		INT	LG	SK-YDS	
Sept. 8	OAK	38	24	63.2	306	8.1	2	0	35	0-0	105.8
Sept. 18	@CAR	44	23	52.3	270	6.1	1	1	71	2-21	69.3
Sept. 25	@PIT	41	31	75.6	372	9.1	0	1	30	3-26	92.7
Oct. 2	SD	32	19	59.4	224	7.0	1	1	30	1-8	78.1
Oct. 9	@ATL	27	22	81.5	350	13	3	1	55	1-8	140.4
Oct. 16	@DEN	46	24	52.2	299	6.5	1	0	49	0-0	79.9
Oct. 30	BUF	21	14	66.7	199	9.5	1	0	37	3-19	113.0
Nov. 7	IND	33	22	66.7	265	8.0	3	0	35	1-18	121.4
Nov. 13	@MIA	36	21	58.3	275	7.6	2	2	59	2-1	77.9
Nov. 20	NO	29	15	51.7	222	7.7	3	0	60	3-28	111.6
Nov. 27	@KC	40	22	55.0	248	6.2	1	4	25	3-16	42.5
Dec. 4	NYJ	37	27	73.0	271	7.3	0	0	25	2-20	93.4
Dec. 11	@BUF	38	29	76.3	329	8.7	2	2	40	1-1	97.4
Dec. 17	TB	31	20	64.5	258	8.3	3	0	37	1-5	122.8
Dec. 26	@NYJ	29	18	62.1	185	6.4	2	1	23	3-17	89.0
Jan. 1	MIA	8	3	37.5	37	4.6	1	1	18	0-0	52.6
TOTALS		530	334	63.0	4,110	7.8	26	14	71	26-188	92.3
Playoffs											
DATE	OPP	ATT	CMP	РСТ	YDS \	DS/ATT	TD	INT	LG	SK-YDS	RTG
Jan. 7	JAC	27	15	55.6	201	7.4	3	0	63	4-12	116.4
Jan. 14	@DEN	36	20	55.6	341	9.5	1	2	73	0-0	74.0
TOTALS		63	35	55.6	542	8.6	4	2	73	4-12	92.2

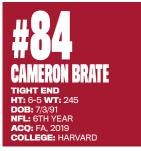
2004	W/NEW	ENGLAN	D)		PASS						
DATE	OPP	ATT	CMP	PCT	YDS Y	DS/AT	TD	INT	LG	SK-YDS	RTG
Sept. 9	IND	38	26	68.4	335	8.8	3	1	29	2-15	111.2
Sept. 19	@ARI	26	15	57.7	219	8.4	2	2	27	2-12	78.8
Oct. 3	@BUF	30	17	56.7	298	9.9	2	0	44	0-0	112.9
Oct. 10	MIA	19	7	36.8	76	4.0	2	1	28	1-7	62.6
Oct. 17	SEA	30	19	63.3	231	7.7	1	1	48	1-7	84.2
Oct. 24	NYJ	29	20	69.0	230	7.9	1	0	42	3-20	104.1
Oct. 31	@PIT	43	25	58.1	271	6.3	2	2	23	4-28	72.9
Nov. 7	@STL	31	18	58.1	234	7.5	2	0	50	2-9	103.4
Nov. 14	BUF	35	19	54.3	233	6.7	2	1	47	2-13	82.2
Nov. 22	@KC	26	17	65.4	315	12.1	1	0	48	1-6	119.9
Nov. 28	BAL	30	15	50.0	172	5.7	0	0	37	1-2	67.6
Dec. 5	@CLE	20	11	55.0	157	7.8	1	1	44	2-14	76.5
Dec. 12	CIN	26	18	69.2	260	10.0	2	0	48	1-3	127.1
Dec. 20	@MIA	29	18	62.1	171	5.9	3	4	31	2-15	73.3
Dec. 26	@NYJ	32	21	63.6	264	8.3	2	0	35	1-6	112.0
Jan. 2	SF	30	22	73.3	226	7.5	2	1	25	1-5	102.9
TOTALS		474	288	60.8	3,692	7.8	28	14	50	26-162	92.6
Playoffs											
DATE	OPP	ATT	CMP	РСТ	YDS Y	DS/AT1	TD	INT	LG	SK-YDS	RTG
Jan. 16	IND	27	18	66.7	144	5.3	1	0	17	3-29	92.2
Jan. 23	@PIT	21	14	66.7	207	9.9	2	0	60	2-11	130.5
Feb. 6	PHI	33	23	69.7	236	7.2	2	0	27	2-17	110.2
TOTALS		81	55	67.9	587	7.2	5	0	60	7-57	109.4

2003	(W/NEW E	NGLAN	D)		PASS	ING					
DATE	OPP	ATT	CMP	РСТ	YDS Y	DS/ATT	TD	INT	LG	SK-YDS	RTG
Sept. 7	@BUF	28	14	50.0	123	4.4	0	4	42	2-20	22.5
Sept. 14	@PHI	44	30	68.2	255	5.8	3	0	27	2-7	105.8
Sept. 21	NYJ	25	15	60.0	181	7.2	0	0	31	5-34	82.2
Sept. 28	@WAS	38	25	65.8	289	7.6	2	3	29	1-8	73.2
Oct. 5	TEN	31	17	54.8	219	7.1	1	0	58	3-26	88.0
Oct. 12	NYG	21	8	38.1	112	5.3	0	0	39	2-21	56.1
Oct. 19	@MIA	34	24	70.6	283	8.3	2	0	82	1-10	115.2
Oct. 26	CLE	33	20	60.6	259	7.8	0	0	45	1-6	85.3
Nov. 3	@DEN	35	20	57.1	350	10.0	3	1	66	0-0	108.0
Nov. 16	DAL	34	15	44.1	212	6.2	0	0	57	2-9	64.8
Nov. 23	@HOU	47	29	61.7	368	7.8	2	2	33	4-24	82.6
Nov. 30	@IND	35	26	74.3	236	6.7	2	2	31	2-10	87.3
Dec. 7	MIA	31	16	51.6	163	5.3	0	0	25	3-13	67.0
Dec. 14	JAC	34	22	64.7	228	6.7	2	0	32	2-16	103.6
Dec. 20	@NYJ	25	15	60.0	138	5.5	2	0	35	0-0	101.8
Dec. 27	BUF	32	21	65.6	204	6.4	4	0	30	2-14	122.9
TOTALS		527	317	60.2	3,620	6.9	23	12	82	32-219	85.9
Playoffs											
DATE	OPP	ATT	CMP	РСТ	YDS Y	DS/ATT	TD	INT	LG	SK-YDS	RTG
Jan. 10	TEN	41	21	51.2	201	4.9	1	0	41	0-0	73.3
Jan. 18	IND	37	22	59.5	237	6.4	1	1	28	0-0	76.1
Feb. 1	CAR	48	32	66.7	354	7.4	3	1	52	0-0	100.5
TOTALS			59.5	792	6.3	5	2	52	0-0	84.5	

2002	(W/NEW B	ENGLAN	D)		PASS	ING					
DATE	OPP	ATT	CMP	PCT	YDS Y	DS/ATT	TD	INT	LG	SK-YDS	RTG
Sept. 9	PIT	43	29	67.4	294	6.8	3	0	40	2-14	110
Sept. 15	@NYJ	35	25	71.4	269	7.7	2	1	49	0-0	100.8
Sept. 22	KC	54	39	72.2	410	7.6	4	1	38	4-11	110.9
Sept. 29	@SD	53	36	67.9	353	6.7	2	2	26	0-0	83.3
Oct. 6	@MIA	31	54.8	240	7.7	2	2	34	3-32	74.7	
Oct. 13				54.5	183	4.2	1	3	18	2-17	44.0
Oct. 27	DEN	29	15	51.7	130	4.5	1	0	17	5-20	75.4
Nov. 3	@BUF	26	22	84.6	265	10.2	3	0	31	1-2	147.6
Nov. 10	@CHI	55	36	65.5	328	6.0	3	1	36	2-13	92.1
Nov. 17	@OAK	30	18	60.0	172	5.7	0	0	33	4-25	76.0
Nov. 24	MIN	34	21	61.8	239	7.0	3	0	27	2-20	112.3
Nov. 28	@DET	30	18	60.0	210	7.0	0	1	28	0-0	67.4
Dec. 8	BUF	27	15	55.6	183	6.8	2	0	41	0-0	101.3
Dec. 16	@TEN	29	14	48.3	134	4.6	0	1	35	3-17	47.2
Dec. 22	NYJ	37	19	51.4	133	3.6	1	1	15	2-14	57.6
Dec. 29	MIA	44	25	56.8	221	5.0	1	1	23	1-5	68.5
TOTALS		601	373	62.1	3,764	6.3	28	14	49	31-190	85.7

	W/NEW E		))		PASS						
DATE	OPP	ATT	CMP	PCT	YDS Y	DS/ATT	TD	INT	LG	SK-YDS	RTG
Sept. 9	@CIN					DNP					
Sept. 23	NYJ	10	5	50.0	46	4.6	0	0	21	0-0	62.9
Spet. 30	IND	23	13	56.5	168	7.3	0	0	38	1-9	79.6
Oct. 7	@MIA	24	12	50.0	86	3.6	0	0	15	4-17	58.7
Oct. 14	SD	54	33	61.1	364	6.7	2	0	26	3-19	93.4
Oct. 21	@IND	20	16	80.0	202	10.1	3	0	91	0-0	148.3
Oct. 28	@DEN	38	25	65.8	203	5.3	2	4	30	2-20	57.1
Nov. 4	@ATL	31	21	67.7	250	8.1	3	0	44	3-14	124.4
Nov. 11	BUF	21	15	71.4	107	5.1	1	1	26	7-36	78.9
Nov. 18	STL	27	19	70.4	185	6.9	1	2	27	2-6	70.8
Nov. 25	NO	26	19	73.1	258	9.9	4	0	41	4-17	143.9
Dec. 2	@NYJ	28	20	71.4	213	7.6	0	0	46	3-22	93.3
Dec. 9	CLE	28	19	67.9	218	7.8	0	2	23	3-9	61.3
Dec. 16	@BUF	35	19	54.3	237	6.8	0	1	40	5-31	63.6
Dec. 22	MIA	19	11	57.9	108	5.7	1	0	23	3-14	91.6
Jan. 6	@CAR	29	17	58.6	198	6.8	1	2	31	1-2	62.1
TOTALS		413	264	63.9	2,843	6.9	18	12	91	41-216	86.5
Playoffs											
DATE	OPP	ATT	CMP	PCT	YDS Y	DS/ATT	TD	INT	LG	SK-YDS	RTG
Jan. 19	OAK	52	32	61.5	312	6.0	0	1	29	2-15	70.4
Jan. 27	@PIT	18	12	66.7	115	6.4	0	0	28	2-14	84.3
Feb. 3	STL	27	16	59.3	145	5.4	1	0	23	1-7	86.2
TOTALS		97	60	61.9	572	5.9	1	1	29	5-36	77.3

2000	(W/NEW I		D)		PASSI	NG					
DATE	OPP	ATT	СМР	PCT	YDS YI	DS/ATT	TD	INT	LG	SK-YDS	RTG
Sept. 3	тв					DNP					
Sept. 11	@NYJ					DNP					
Sept. 17	MIN					DNP					
Sept. 24	@MIA					DNP					
Oct. 1	@DEN					DNP					
Oct. 8						DNP					
Oct. 15						DNP					
Oct. 22	@IND					DNP					
Nov. 5	BUF					DNP					
Nov. 12	@CLE					DNP					
Nov. 19	CIN					DNP					
Nov. 23	@DET	3	1	33.3	6	2.0	0	0	6	0-0	42.4
Dec. 4	KC					DNP					
Dec. 10	@CHI					DNP					
Dec. 17					DNP						
Dec. 24 MIA					DNP						
TOTALS 3 1 33.3				6	2.0	0	0	6	0-0	42.4	




#### **ACQUIRED BY BUCS:**

X Signed by Tampa Bay on September 23, 2015 from the New Orleans Saints' practice squad.

#### **CAREER HIGHLIGHTS:**

- X Signed to Tampa Bay's active roster on September 23, 2015 following stints on the New Orleans Saints practice squad (Week 2 of 2015) and Buccaneers practice squad (Week 1 of 2015).
- X Has played in 98 regular season games, with 29 starts, catching 223 passes for 2,438 yards and 29 touchdowns.
- X Has played in one postseason contest, catching four passes for 80 yards.
- X Has the fourth-most touchdown receptions in Buccaneers history.
- X Ranks second in receptions, receiving yards and receiving touchdowns alltime among Buccaneers tight ends.
- X Since the start of the 2016 season, has 26 touchdown receptions, tied for the fourth-most in the NFL among tight ends in that timeframe.
- X Among undrafted Buccaneers players, ranks first in receptions, receiving yards and touchdown catches.
- X Since recording his first touchdown in 2015, ranks fourth in the NFL in total touchdowns among undrafted players (29).
- X Posted a career-high 10 receptions against New Orleans (11/17/19), tying the single-game franchise record for receptions by a tight end.
- X Caught a pass from QB Ryan Fitzpatrick at Arizona (10/15/17), the first time two Harvard players have done so in the NFL.
- X Registered first career multi-touchdown game vs. Los Angeles (9/25/16).



- X Recorded first career touchdown reception at Atlanta (11/1/2015), a 20yard scoring catch.
- X Recorded first NFL action at Houston on 9/27/2015 and first NFL start vs. Jacksonville on 10/11/2015.

#### **2020 HIGHLIGHTS:**

- X Played in all 16 regular season games, catching 28 passes for 282 yards and two touchdowns.
- X Caught a three-yard touchdown in a win against L.A. Chargers (10/4), the 28th touchdown reception of his career, tying him with Joey Galloway for the fourth-most in franchise history.
- X At Chicago on Thursday Night Football (10/8), caught five passes for 44 yards.
- X Caught one three-yard pass against Green Bay (10/18).
- X At Las Vegas (10/25), had an eightyard reception for a first down on a Buccaneers scoring drive.
- X On Monday Night Football at New York Giants (11/2), caught two passes for 35 yards.
- X Caught three passes for 31 yards and one touchdown at Carolina (11/15), including a 19-yard reception on third-and-19 to extend an eventual Buccaneers scoring drive.
- X Against L.A. Rams (11/23), caught three passes for 23 yards, with two receptions



PLAYER BIOS | 31

coming on third down, helping extend a Buccaneers touchdown drive.

- X Recorded three catches for 34 yards against Kansas City (11/29).
- X Caught one pass for nine yards against Minnesota (12/13).
- X At Atlanta (12/20), caught four passes for a season-high 54 yards in a Buccaneers comeback victory.
- X Caught two passes for 27 yards at Detroit (12/26) and was part of a Buccaneers offense that posted a team-record 588 yards of offense.
- X Had an 11-yard reception against Atlanta (1/3/21).
- X Made postseason debut at Washington (1/9), catching four passes for 80 yards.
- X Brate's 80 receiving yards are the fifthmost in a postseason game in franchise history and the second-most by a tight end.

#### COLLEGE:

- X Ranks fourth in school history with 18 touchdown receptions.
- X Earned second straight unanimous Alllvy League first team selection after finishing senior season (2013), starting eight games with 25 receptions for 403 yards, and five touchdowns.
- X Member of the NCAA Football Championship Subdivision Academic All-Star Team.
- X Unanimous first-team All-Ivy League selection after junior season (2012), compiling 41 receptions for 592 yards and six touchdowns in 10 starts.
- X Named to first team Capital One All-America.
- X Voted second-team All-Ivy League after sophomore season (2011), recording

25 catches for 386 yards and seven touchdowns in 10 starts.

X Was a member of the junior varsity team as a freshman in 2010.

#### **PERSONAL:**

- X Attended Naperville Central High School (Naperville, Illinois).
- X Played football, basketball and baseball.
- X Named captain of football team as a senior.
- X Earned All-State special mention by the Chicago Tribune.
- X Born Cameron Brate on July 3, 1991.

#### **COMMUNITY:**

- X In 2020, supported Special Olympics as part of the NFL's My Cause, My Cleats initiative.
- X Brate bought meals from Fresh Kitchen, one of his favorite restaurants, and donated them to Metropolitan Ministries to help local businesses and feed those in need during COVID-19.
- X In December 2017, helped distribute food and toys donated by fans and collected by Raymond James to benefit Feeding Tampa Bay, Metropolitan Ministries and Toys for Tots.
- X In November 2017, visited MacDill Air Force Base to kick off the team's Salute to Service Week participating in a meet

#### MOST RECEIVING TD (TEAM HISTORY)

- Name (Years)
   Rec. TD

   1. WR Mike Evans (2014-Pres.)
   61

   2. TE Jimmie Giles (1978-86)
   34
- 3. WR Kevin House (1980-86) 31
- 4. TE Cameron Brate (2014-Pres.) 29
- 5. WR Joey Galloway (2004-08) 28

### 2016-20 NFL MOST RECEIVING TD (TIGHT ENDS)

Name (Team)	TD
1. Travis Kelce (KC)	38
2. Jimmy Graham (CHI)	29
3. Zach Ertz (PHI)	27
4. Cameron Brate (TB)	26
4. Eric Ebron (PIT)	26
4. Kyle Rudolph (MIN)	26

and greet, teleconference with service members and tours of their facilities.

- X Hosted a Play 60 celebration for students at Buccaneers Academy Bing Elementary School in May 2017.
- X In October 2016, joined teammates and the entire Buccaneers business operations staff for the team's "Hometown Huddle", helping to refurbish the Sulphur Springs K-8 School and Community Center and interact with students.
- X In September 2016, represented the Buccaneers at the opening of "Glazer Family Field" at the Jackson Heights NFL YET Center.
- X In August 2016, helped host athletes from Special Olympics Florida at training camp, encouraging the athletes and running Play 60 drills.
- X In May 2016, helped dedicate a Buccaneers Academy at Bevis Elementary School, which was awarded a Fitness Zone and also presented with a special assembly and P.E. equipment for winning the 2016 Play 60 Challenge.
- X In December 2014, visited patients battling illness during the holidays at All Children's Hospital in St. Petersburg.
- X In November 2014, congratulated students at Pinellas Park Middle School



for winning the Fuel Up to PLAY 60 "Defend Your Turf Challenge" and led students in fitness drills.

- X In September 2014, participated in a Buccaneers Academy ribbon-cutting ceremony and helped build an outdoor class at Sheehy Elementary in Tampa.
- X In September 2014, along with UnitedHealthcare employees and teammates, helped construct 35 Learning Garden boxes/kits to be delivered to schools around Tampa Bay.
- X In June 2014, visited MacDill Air Force Base to greet service members and learn about U.S. military operations headquartered in Tampa.
- X In May 2014, participated in the Buccaneers Academy Fitness Zone ribbon cutting at Graham Elementary and helped lead students through PLAY 60 football drills.

## **BRATE'S CAREER STATISTICS**

				R	eceivir	g			F	Rushin	g		
Year	Team	GP	GS	No	Yds	Avg	Lg	TD	Att	Yds	Avg	Lg	TD
2014	Tampa Bay	5	1	1	17	17.0	17	0	0	0	-	-	0
2015	Tampa Bay	14	4	23	288	12.5	46	3	0	0	-	-	0
2016	Tampa Bay	15	10	57	660	11.6	38	8	0	0	-	-	0
2017	Tampa Bay	16	5	48	591	12.3	35	6	0	0	-	-	0
2018	Tampa Bay	16	2	30	289	9.6	21	6	0	0	-	-	0
2019	Tampa Bay	16	6	36	311	8.6	37	4	0	0	-	-	0
2020	Tampa Bay	16	1	28	282	10.1	25	2	0	0	-	-	0
NFL Tot	als	98	29	223	2,438	10.9	46	29	0	0	-	-	0
Postsea	ason			R	eceivir	g			F	Rushin	g		

Postsea	ison		Receiving						Rushing					
YEAR	TEAM	GP	GS	NO	YDS	AVG	LG	TD	ATT	YDS	AVG	LG	TD	
2020	Tampa Bay	1	1	4	80	20.0	24	0	0	0	-	-	0	
NFL Tota	als	1	1	4	80	20.0	24	0	0	0	-	-	0	

#### **SINGLE-GAME HIGHS**

Receptions: 10, vs. New Orleans, 11/17/19 Receiving Yards: 86, at San Diego, 12/4/16 Receiving TDs: 2, three time, last vs. New Orleans, 12/9/18

#### **ADDITIONAL STATS**

**ST Tackles**: 2 - 2 in 2016 **Misc. Tackles**: 5 - 1 in 2018; 2 in 2017; 1 in 2016; 1 in 2015 **Fumbles-Lost**: 3-1 - 1-1 in 2018; 1-0 in 2017; 1-0 in 2016

## **BRATE'S GAME-BY-GAME STATISTICS**

2020			R	ECEIVIN	IG			E E	RUSHING	à	
DATE	OPP	NO	YDS	AVG	LG	TD	ATT	YDS	AVG	LG	TD
Sept. 13	@NO	0	0	-	-	0	0	0	-	-	0
Sept. 20	CAR	0	0	-	-	0	0	0	-	-	0
Sept. 27	@DEN	0	0	-	-	0	0	0	-	-	0
Oct. 4	LAC	1	3	3.0	Зt	1	0	0	-	-	0
Oct. 8	@CHI	5	44	8.8	20	0	0	0	-	-	0
Oct. 18	GB	1	3	3.0	3	0	0	0	-	-	0
Oct. 25	@LV	1	8	8.0	8	0	0	0	-	-	0
Nov. 2	@NYG	2	35	17.5	25	0	0	0	-	-	0
Nov. 8	NO	0	0	-	-	0	0	0	-	-	0
Nov. 15	@CAR	3	31	10.3	19	1	0	0	-	-	0
Nov. 23	LAR	3	23	7.7	9	0	0	0	-	-	0
Nov. 29	KC	4	34	8.5	14	0	0	0	-	-	0
Dec. 13	MIN	1	9	9.0	9	0	0	0	-	-	0
Dec. 20	@ATL	4	54	13.5	18	0	0	0	-	-	0
Dec. 27	@DET	2	27	13.5	16	0	0	0	-	-	0
Jan. 3	ATL	1	11	11.0	11	0	0	0	-	-	0
TOTALS		28	282	10.1	25	2	0	0	-	-	0
PLAYOFF	S										
DATE	OPP	NO	YDS	AVG	LG	TD	ATT	YDS	AVG	LG	TD
Jan. 9	@WAS	4	80	20.0	24	0	0	0	-	-	0
TOTALS		4	80	20.0	24	0	0	0	-	-	0

2019			R	ECEIVIN	<b>RUSHING</b> ATT YDS AVG LG TD						
DATE	OPP	NO	YDS	AVG	LG	TD	ATT	YDS	AVG	LG	TD
Sept. 8	SF	2	8	4.0	7	0	0	0	-	-	0
Sept. 12	@CAR	2	10	5.0	5	0	0	0	-	-	0
Sept. 22	NYG	2	7	3.5	6	0	0	0	-	-	0
Sept. 29	@LAR	3	36	12.0	13t	1	0	0	-	-	0
Oct. 6	@NO	1	11	11.0	11	0	0	0	-	-	0
Oct. 13	CAR	2	47	23.5	37	1	0	0	-	-	0
Oct. 27	@TEN	3	32	10.7	12	0	0	0	-	-	0
Nov. 3	@SEA	0	0	-	-	0	0	0	-	-	0
Nov. 10	ARI	0	0	-	-	0	0	0	-	-	0
Nov. 17	NO	10	73	7.3	12	0	0	0	-	-	0
Nov. 24	@ATL	0	0	-	-	0	0	0	-	-	0
Dec. 1	@JAC	1	5	5.0	5	0	0	0	-	-	0
Dec. 8	IND	4	30	7.5	13	1	0	0	-	-	0
Dec. 15	@DET	3	33	11.0	16	0	0	0	-	-	0
Dec. 21	HOU	2	17	8.5	12	0	0	0	-	-	0
Dec. 29	ATL	1	2	2.0	2t	1	0	0	-	-	0
TOTALS		36	311	8.6	37	4	0	0	-	-	0

2018			R	ECEIVIN	RUSHING						
DATE	OPP	NO	YDS	AVG	LG	TD	ATT	YDS	AVG	LG	TD
Sept. 9	@NO	0	0	-	-	0	0	0	-	-	0
Sept. 16	PHI	0	0	-	-	0	0	0	-	-	0
Sept. 24	PIT	3	34	11.3	21	1	0	0	-	-	0
Sept. 30	@CHI	3	29	9.7	16t	1	0	0	-	-	0
Oct. 14	@ATL	1	15	15.0	15t	1	0	0	-	-	0
Oct. 21	CLE	3	23	7.7	11	0	0	0	-	-	0
Oct. 28	@CIN	1	13	13.0	13	0	0	0	-	-	0
Nov. 4	@CAR	3	15	5.0	9	0	0	0	-	-	0
Nov. 11	WAS	1	14	14.0	14	0	0	0	-	-	0
Nov. 18	@NYG	2	16	8.0	10	0	0	0	-	-	0
Nov. 25	SF	3	26	8.7	11	1	0	0	-	-	0
Dec. 2	CAR	3	36	12.0	18	0	0	0	-	-	0
Dec. 9	NO	2	12	6.0	11t	2	0	0	-	-	0
Dec. 16	@BAL	1	9	9.0	9	0	0	0	-	-	0
Dec. 23	@DAL	2	8	4.0	4	0	0	0	-	-	0
Dec. 30	ATL	2	39	19.5	21	0	0	0	-	-	0
TOTALS		30	289	9.6	21	6	0	0	-	-	0

2017			R	ECEIVIN	RUSHING						
DATE	OPP	NO	YDS	AVG	LG	TD	ATT	YDS	AVG	LG	TD
Sept. 17	CHI	2	24	12.0	13	0	0	0	-	-	0
Sept. 24	@MIN	4	33	8.3	18	1	0	0	-	-	0
Oct. 1	NYG	4	80	20.0	35	1	0	0	-	-	0
Oct. 5	NE	5	68	13.6	18t	1	0	0	-	-	0
Oct. 15	@ARI	6	76	12.7	21	1	0	0	-	-	0
Oct. 22	@BUF	6	60	10.0	14	0	0	0	-	-	0
Oct. 29	CAR	4	64	16.0	23	0	0	0	-	-	0
Nov. 5	@NO	1	9	9.0	9	0	0	0	-	-	0
Nov. 12	NYJ	1	10	10.0	10	0	0	0	-	-	1
Nov. 19	@MIA	1	12	12.0	12	0	0	0	-	-	0
Nov. 26	@ATL	1	6	6.0	6	0	0	0	-	-	0
Dec. 3	@GB	2	39	19.5	28t	2	0	0	-	-	0
Dec. 10	DET	1	11	11.0	11	0	0	0	-	-	0
Dec. 18	ATL	4	49	12.3	13	0	0	0	-	-	0
Dec. 24	@CAR	3	13	4.3	8	0	0	0	-	-	0
Dec. 31	NO	3	37	12.3	37	0	0	0	-	-	0
TOTALS		48	591	12.3	37	6	0	0	-	-	0

2016			R	ECEIVIN	IG		RUSHING					
DATE	OPP	NO	YDS	AVG	LG	TD	ATT	YDS	AVG	LG	TD	
Sept. 11	@ATL	3	30	10.0	17	0	0	0	-	-	0	
Sept. 18	@ARI	3	16	5.3	15	0	0	0	-	-	0	
Sept. 25	LA	5	46	9.2	20	2	0	0	-	-	0	
Oct. 2	DEN	5	67	13.4	19	0	0	0	-	-	0	
Oct. 10	@CAR	1	38	38.0	38	0	0	0	-	-	0	
Oct. 23	@SF	3	29	9.7	17	0	0	0	-	-	0	
Oct. 30	OAK	3	22	7.3	17	1	0	0	-	-	0	
Nov. 3	ATL	5	43	8.6	17	1	0	0	-	-	0	
Nov. 13	CHI	7	84	12.0	16	1	0	0	-	-	0	
Nov. 20	@KC	2	18	9.0	10	0	0	0	-	-	0	
Nov. 27	SEA	4	49	12.3	27	0	0	0	-	-	0	
Dec. 4	@SD	6	86	14.3	38	1	0	0	-	-	0	
Dec. 11	NO	4	47	11.8	18	0	0	0	-	-	0	
Dec. 18	@DAL	5	73	14.6	22	1	0	0	-	-	0	
Dec. 24	@NO	1	12	12.0	12t	1	0	0	-	-	0	
Jan. 1	CAR				Inju	red Rese	erve					
TOTALS		57	660	11.6	38	8	0	0	-	-	0	

2015		RECEIVING							RUSHING			
DATE	OPP	NO	YDS	AVG	LG	TD	ATT	YDS	AVG	LG	TD	
Sept. 13	TEN				TB P	ractice	Squad					
Sept. 20	@NO				NO F	ractice	Squad					
Sept. 27	@HOU	0	0	-	-	0	0	0	-	-	0	
Oct. 4	CAR	1	7	7.0	7	0	0	0	-	-	0	
Oct. 11	JAC	0	0	-	-	0	0	0	-	-	0	
Oct. 25	@WAS	1	6	6.0	6	0	0	0	-	-	0	
Nov. 1	@ATL	2	48	24.0	28	1	0	0	-	-	0	
Nov. 8	NYG	1	17	17.0	17	0	0	0	-	-	0	
Nov. 15	DAL	1	6	6.0	6	0	0	0	-	-	0	
Nov. 22	@PHI	3	47	15.7	23	1	0	0	-	-	0	
Nov. 29	@IND	5	53	10.6	20t	1	0	0	-	-	0	
Dec. 6	ATL	2	12	6.0	7	0	0	0	-	-	0	
Dec. 13	NO	2	16	8.0	11	0	0	0	-	-	0	
Dec. 17	@STL	3	20	6.7	8	0	0	0	-	-	0	
Dec. 27	CHI	1	46	46.0	46	0	0	0	-	-	0	
Jan. 3	@CAR	1	10	10.0	10	0	0	0	-	-	0	
TOTALS		23	288	12.5	46	3	0	0	-	-	0	



#### **ACQUIRED BY BUCS:**

X Signed by Tampa Bay as a free agent on October 27, 2020.

#### **ORIGINALLY ENTERED NFL:**

X Originally entered the NFL as a sixthround pick (195th overall) of the Pittsburgh Steelers in the 2010 NFL Draft.

#### **AWARDS & ACCOLADES:**

- X 7x Pro Bowl Selection (2011, 2013-18)
- X 4x Associated Press First-Team All-Pro Selection (2014-17)
- X 4x PFWA All-NFL Team Selection (2014-17)
- X 3x Sporting News All-Pro Selection (2015-17)
- X 2017 Sporting News Offensive Player of the Year
- X 3x AFC Offensive Player of the Month (December 2014, November 2015, December 2015)
- X 2x AFC Offensive Player of the Week (Week 15, 2015; Week 11, 2017)
- X 3x AFC Special Teams Player of the Week (Week 13, 2011; Week 17, 2014; Week 13, 2015))

#### **CAREER HIGHLIGHTS:**

- X Played with the Pittsburgh Steelers (2010-18) and New England Patriots (2019) before joining Tampa Bay.
- X Has played in 139 career regular season games, with 107 starts, catching 886 passes for 11,746 yards (13.3 avg.) and 79 touchdowns. Also has 34 rushing attempts for 122 yards.

- X As a returner, has 187 punt returns for 1,761 yards (9.4 avg.) with four touchdowns and 47 kick returns for 1,173 yards (25.0 avg.) and one touchdown.
- X Has started six-of-11 career postseason contests he has appeared in, catching 53 passes for 886 yards (16.7 avg.) and five touchdowns.
- X Recorded at least 100 receptions and 1,200 receiving yards in six consecutive seasons (2013-18), setting an NFL record.
- X One of only two players in NFL history to register at least six seasons with at least 100 receptions (also Brandon Marshall).
- X Eclipsed 1,200 receiving yards in six consecutive seasons (2013-18), tied for the second-longest streak in NFL history, trailing only Jerry Rice's record nine consecutive seasons.
- X Has seven career games with at least 10 catches, 100 receiving yards and multiple receiving touchdowns - the most such games in NFL history.
- X Has 22 career games with at least 10 receptions, tied with Andre Johnson for the most-such games in NFL history.



- X Has 43 career 100-yard receiving games, tied for the 16th-most in NFL history and the third-most among active players.
- X Has 18 career games with multiple receiving touchdowns, tied for the 12thmost in NFL history and the secondmost among active players.
- X Brown's 79 receiving touchdowns are tied for 30th in NFL history, while his 11,746 receiving yards are the 31st-most in league history and his 886 receptions are the 23rd-most in NFL history.
- X Among active players, ranks fourth in receiving yards (11,746) and receiving touchdowns (79).
- X Holds the NFL record for most receptions in NFL history in any sixyear span (686, 2013-18), five-year span (582, 2013-17), four-year span (481, 2013-16), three-year span (375, 2013-15) and two-year span (262, 2014-15).
- X Holds the record for most receiving yards in an six-year span in NFL history (9,145, 2013-18), surpassing WR Jerry Rice's record of 8,759 yards recorded from 1990-95.
- X Set an NFL record for fewest games to reach 800 career receptions, doing so in just 126 games.
- X Reached 11,000 career yards in just his 129th career game, the second-fewest

## 2010-20 MOST GAMES WITH 100+ RECEIVING YARDS

Name (Current Team)	<u>Games</u>
1. Julio Jones (ATL)	58
2. Antonio Brown (TB)	43
3. DeAndre Hopkins (ARI)	37
3. Calvin Johnson (Retired)	37
5. Brandon Marshall (Retired)	36

## 2010-20 MOST GAMES WITH Multiple receiving TD

Name (Current Team)	<u>ames</u>
1. Antonio Brown (TB)	18
2. Rob Gronkowski (TB)	17
2. Jimmy Graham (CHI)	17
4. Dez Bryant (BAL)	15
4. Calvin Johnson (Retired)	15
4. Jordy Nelson (Retired)	15



games to the milestone in NFL history behind Calvin Johnson (127).

- X Set an NFL record for most receptions (622) and receiving yards (8,281) by a player in their first 100 career games.
- X Became the second player in NFL history, joining Johnson, to record 1,600 receiving yards in back-to-back seasons (2014-15).
- X Became the first player in NFL history to record at least 125 receptions in backto-back seasons (2014-15).
- X Has caught a career-high three touchdown passes in two separate regular season contests (11/24/16 at Indianapolis; 11/16/17 against Tennessee).
- X Posted a career-best 284 receiving yards on a career-high 17 receptions against Oakland (11/8/15), the ninth-most receiving yards in a single game in NFL history.
- X Has two postseason contests with multiple touchdown receptions (1/8/17 vs. Miami; 1/14/18 vs. Jacksonville).
- X Started first postseason contest against Baltimore (1/3/15), catching nine passes for 117 yards.
- X Made postseason debut against Baltimore (1/15/11), catching three passes for 75 yards.
- X Recorded first career start against Cleveland (12/8/11), catching five passes for 151 yards (30.2 avg.) and one touchdown.
- X Tallied first career punt return touchdown against Cincinnati (12/4/11), a 71-yard return.
- X Made NFL debut at Tennessee (9/19/10), returning a kickoff 89 yards for a touchdown.

### 2020 HIGHLIGHTS:

- X Signed by Tampa Bay on October 27.
- X Played in eight games on the season, starting four, recording 45 catches for 483 yards and four touchdowns.
- X Made Buccaneers debut in Week 9 against New Orleans, catching three passes for 31 yards.
- X Caught a team-leading seven passes for 69 yards at Carolina (11/15).
- X Led the team in receptions (eight) and receiving yards (57) against L.A. Rams (11/23).
- X Caught two passes for 11 yards against Kansas City (11/29).
- X Against Minnesota (12/13), had a teamleading five receptions for 49 yards.
- X At Atlanta (12/20), caught five passes for 93 yards, including the go-ahead 46yard touchdown in the fourth quarter to complete Tampa Bay's comeback victory. The scoring catch was his first with the Buccaneers.
- X Caught four passes for 35 yards and one touchdown at Detroit (12/26), helping the Buccaneers post a team record 588 yards of total offense.
- X In the regular season finale against Atlanta (1/3/21), posted his best day as a Buccaneers, catching 11 passes for 138 yards and two touchdowns.
- X His totals against Atlanta gave Brown seven career games with at least 10 catches, 100 receiving yards and

## 2010-20 NFL RECEIVING TO LEADERS

Name (Current Team)	TD
1. Rob Gronkowski (TB)	86
2. Jimmy Graham (CHI)	82
3. Antonio Brown (TB)	79
4. Dez Bryant (BAL)	75
5. Jordy Nelson (Retired)	68

### 2010-20 NFL RECEIVING YARD LEADERS

Name (Current Team)	Yards
1. Julio Jones (ATL)	12,896
2. Antonio Brown (TB)	11,746
3. Larry Fitzgerald (ARI)	10,425
4. DeAndre Hopkins (ARI)	10,009
5. Demaryius Thomas (Retired)	9,763



multiple receiving touchdowns - the most such games in NFL history.

X Caught two passes for 49 yards and a touchdown at Washington (1/9). Also had a 22-yard rush.

### **COLLEGE:**

- X Played three seasons at Central Michigan (2007-09), playing in 41 game,s catching 305 passes for 3,199 yards and 33 touchdowns - ending his career in the top five in all three categories.
- X Also recorded 2,612 kickoff return yards with two touchdowns and 822 punt return yards with three touchdowns.
- X Named MAC Special Teams Player of the Year in consecutive seasons (2008-09)
- X Named first-team All-MAC as a receiver and punt returner in 2009, after being named first-team All-MAC as a kick returner and punt returner in 2008.
- X As a freshman in 2007, was named MAC Freshman of the Year, first-team All-MAC as a kick returner and secondteam All-MAC as a receiver.

### 2010-20 NFL RECEPTION LEADERS

Name (Current Team)	Receptions
1. Larry Fitzgerald (ARI)	909
2. Antonio Brown (TB)	886
3. Julio Jones (ATL)	848
4. DeAndre Hopkins (ARI)	747
5. Demaryius Thomas (Retire	ed) 724

### MOST 100-CATCH SEASONS (NFL HISTORY)

Name (Current Team)	Seasons
1. Antonio Brown	6
1. Brandon Marshall	6
3. Larry Fitzgerald	5
3. Andre Johnson	5
3. Wes Welker	5

### **PERSONAL:**

- X Attended North Carolina Tech (Raleigh, N.C.) in 2006.
- X Attended Norland High School (Miami, FL), earning two-time Class 6A All-State selection in football.
- X Has four sons, Antonio Jr. Autonomy, Ali and Apollo, and one daughter, Antanyiah.
- $\rm X~Son$  of Adrianne Moss and Eddie Brown.

					R	ECEIVI	NG			R	USH	ING		
YEAR	TEAM		GP	GS	NO	YDS	AVG	LG	TD	ATT	YDS		LG	TD
2010	Pittsburgh		9	0 3	16 69	167	10.4 16.1	26 79t	0 2	0 7	0 41	- 5.9	- 10	0
2011 2012	Pittsburgh Pittsburgh		16 13	3 10	66	1,108 787	11.9	79t 60t	2 5	7	24	5.9 3.4	13	0
2012	Pittsburg		16	14	110	1.499	13.6	56	э 8	7	24 4	3.4 0.6	10	0
2013	Pittsburgh		16	16	129	1,499	13.0	63t	13	4	13	3.3	9	0
2015	Pittsburgh		16	16	136	1.834	13.5	59	10	3	28	9.3	16	0
2016	Pittsburgh		15	15	106	1,284	12.1	51	12	3	9	3.0	13	ŏ
2017	Pittsburgh		14	14	101	1.533	15.2	57	9	õ	õ	-	-	õ
2018	Pittsburgh		15	15	104	1.297	12.5	78t	15	ō	ō	-	-	ō
2019	New Engla		1	0	4	56	14.0	20t	1	ī	5	5.0	5	ō
2020	Tampa Ba	y	8	4	45	483	10.7	46t	4	2	-2	-1.0	1	0
NFL To	tals		139	107	886	11,746	13.3	79t	79	33	121	3.7	16	0
			кіс	KOF	FRET	URNS				PU		ETURN	5	
/EAR	TEAM	NO	YD		AVG		rD	NO	FC		DS	AVG	LG	TD
2010	Pittsburgh	17	39		23.4	89t	1	19	1		10	5.8	21	0
2011 2012	Pittsburgh	27	73		27.3	52	0	30	26		25 83	10.8	60t 29	1
2012	Pittsburgh Pittsburgh	0 1	0 16		- 16.0	- 16	0	27 32	8 23		83 09	6.8 12.8	29 67t	0
2013	Pittsburgh	i	0		-	-	0	30	16		19	12.0	71t	1
2014	Pittsburgh	ò	Ő		-	-	0	22	13		212	9.6	71t	1
2016	Pittsburgh	1	23		23.0	23	0	15	15		40	9.3	33	ò
2010	Pittsburgh	ò	0		-	-	0	11	10		40 61	5.5	16	Ő
2018	Pittsburgh	ŏ	ŏ		-	-	ŏ	ö	Ö		0	-	-	ŏ
2020	Tampa Bay	ō	Ō		-	-	ō	1	2		2	2.0	2	Ō
<b>fotals</b>		47	1,17	3 2	25.0	89t	1	187	114	1,	761	9.4	71t	4
POSTS	EASON				RI	ECEIVI	NG			R	USH	ING		
/EAR	TEAM		GP	GS	NO	YDS	AVG	LG	TD	ATT	YDS	S AVG	LG	TD
2010	Pittsburgh		3	0	5	90	18.0	58	0	0	0	-	-	0
2011	Pittsburgh		1	0	5	70	14.0	25	0	1	18	18.0	18	0
2014 2015	Pittsburgh		1 1	1 1	9 7	117 119	13.0 17.0	44 60	0	0	0	-	-	0
2013	Pittsburgh Pittsburgh		3	3	18	309	17.0	62t	2	0	Ő	_	_	0
2016	Pittsburgh		1	1	7	132	18.9	43t	2	ő	ő	_	_	ő
			i	ò	2	49	24.5	36t	ĩ	1	22	22.0	22	ŏ
2017	lampa Ba			6	53	886	16.7	62t	5	2	40	20.0	22	0
2017 2020	Tampa Ba tals		11											
2017 2020 NFL To	tals			-	FRET	URNS				PU		ETURNS	S	
2017 2020 NFL To POSTS		NO	KIC	KOF	AVG		rD	NO	FC		INT R DS	ETURNS AVG	LG	то
2017 2020 NFL To POSTS YEAR 2010	tals EASON TEAM Pittsburgh	11		SKOF		LG 1 38	0	6	0	<b>Y</b>	<b>DS</b> 21			0
<b>YEAR</b> 2010 2011	tals EASON TEAM Pittsburgh Pittsburgh	11 0	<b>KIC</b> YD 24 0	KOF	<b>AVG</b> 21.9 -	LG 1 38	0	6 0	0	Ŷ	<b>DS</b> 21 0	<b>AVG</b> 3.5 -	<b>LG</b> 12	0
2017 2020 NFL To POSTS YEAR 2010 2011 2014	tals EASON TEAM Pittsburgh Pittsburgh Pittsburgh	11 0 1	<b>KIC</b> <b>YD</b> 24 0 16	SKOF	AVG	LG 1 38 - 16	0 0 0	6 0 0	0 3 0	Ŷ	<b>DS</b> 21 0 0	AVG 3.5 - -	<b>LG</b> 12 - -	0 0 0
2017 2020 NFL To POSTS YEAR 2010 2011 2014 2015	tals EASON TEAM Pittsburgh Pittsburgh Pittsburgh Pittsburgh	11 0 1 0	<b>KIC</b> <b>YD</b> 24 0 16 0	SKOF	<b>AVG</b> 21.9 - 16.0	<b>LG</b> 1 38 - 16 -	0 0 0 0	6 0 0 2	0 3 0 2	Y	<b>DS</b> 21 0 0 8	AVG 3.5 - 4.0	<b>LG</b> 12 - 6	0 0 0 0
2017 2020 NFL To POSTS YEAR 2010 2011 2014 2015 2016	tals EASON TEAM Pittsburgh Pittsburgh Pittsburgh Pittsburgh Pittsburgh	11 0 1 0 1	<b>KIC</b> YD 24 0 16 0 0	CKOF	<b>AVG</b> 21.9 - 16.0 -	LG 1 38 - 16 - -	0 0 0 0 0	6 0 0 2 4	0 3 0 2 2	<u>¥</u> :	DS 21 0 0 8 28	AVG 3.5 - 4.0 7.0	LG 12 - 6 10	0 0 0 0
2017 2020 NFL To POSTS YEAR 2010 2011 2014 2015 2016 2016 2017	tals EASON TEAM Pittsburgh Pittsburgh Pittsburgh Pittsburgh Pittsburgh	11 0 1 0 1 0	<b>KIC</b> <b>YD</b> 24 0 16 0 0 0	KOF	<b>AVG</b> 21.9 - 16.0	<b>LG</b> 1 38 - 16 -	0 0 0 0 0 0	6 0 2 4 0	0 3 0 2 2 0	<u> </u>	DS 21 0 0 8 28 0	AVG 3.5 - 4.0 7.0 -	LG 12 - 6 10 -	0 0 0 0 0
2017 2020 NFL To POSTS YEAR 2010 2011 2014 2015 2016	tals EASON TEAM Pittsburgh Pittsburgh Pittsburgh Pittsburgh Pittsburgh	11 0 1 0 1	<b>KIC</b> YD 24 0 16 0 0	KOF	<b>AVG</b> 21.9 - 16.0 -	LG 1 38 - 16 - - - -	0 0 0 0 0	6 0 0 2 4	0 3 0 2 2	¥ : :	DS 21 0 0 8 28	AVG 3.5 - 4.0 7.0	LG 12 - 6 10	0 0 0 0

Receptions: 17, vs. Oakland, 11/8/15 (w/Pittsburgh) Receiving Yards: 284, vs. Oakland, 11/8/15 (w/ Pittsburgh) Receiving TDs: 3, twice, last vs. Tennessee, 11/16/17

(w/Pittsburgh) Postseason Receptions: 9, vs. Baltimore, 1/3/15 (w/

Pittsburgh) Postseason Receiving Yards: 132, vs. Jacksonville,

1/14/18 (w/Pittsburgh) Postseason Receiving TDs: 2, twice, last vs.

Jacksonville, 1/14/18 (w/Pittsburgh)

### ADDITIONAL STATS

**ST Tackles**: 4 – 1 in 2015; 1 in 2014; 2 in 2010

Misc. Tackles: 18 - 1 in 2020; 3 in 2018; 2 in 2016; 4 in 2015; 1 in 2014; 2 in 2013; 2 in 2012; 2 in 2011; 1 in 2010 Fumbles-Lost: 15-6 - 4-0 in 2017; 3-2 in 2015; 2-2 in 2014; 1-0 in 2013; 4-2 in 2012; 1-0 in 2010

## **BROWN'S GAME-BY-GAME STATISTICS**

0000													
2020				ECEIVIN				-	RUSHING	-			
DATE	OPP	NO	YDS	AVG	LG	TD	ATT	YDS	AVG	LG	TD		
Sept. 13	@NO				No	t With Te	am						
Sept. 20	CAR				No	t With Te	am						
Sept. 27	@DEN				No	t With Te	am						
Oct. 4	LAC				No	t With Te	am						
Oct. 8	@CHI				No	t With Te	am						
Oct. 18	GB				No	t With Te	am						
Oct. 25	@LV				No	t With Te	am						
Nov. 2	@NYG		Reserve/Suspended										
Nov. 8	NO	3	31	10.3	15	0	0	0	-	-	0		
Nov. 15	@CAR	7	69	9.9	25	0	1	-3	-3.0	-3	0		
Nov. 23	LAR	8	57	7.1	12	0	1	1	1.0	1	0		
Nov. 29	KC	2	11	5.5	9	0	0	0	-	-			
Dec. 13	MIN	5	49	9.8	16	0	0	0	-	-	0		
Dec. 20	@ATL	5	93	18.6	46t	1	0	0	-	-	0		
Dec. 27	@DET	4	35	8.8	15	1	0	0	-	-	0		
Jan. 3	ATL	11	138	12.5	30t	2	0	0	-	-	0		
TOTALS		45	483	10.7	46t	4	2	-2	-1.0	1	0		
PLAYOFF													
DATE	OPP	NO	YDS	AVG	LG	TD	ATT	YDS	AVG	LG	TD		
Jan. 9	@WAS	2	49	24.5	36t	1	1	22	22.0	22	0		
TOTALS		2	49	24.5	36t	1	1	22	22.0	22	0		

<b>2018</b> (v	V/PITTSB	URGH)	R	ECEIVIN	IG	<b>18</b> (W/PITTSBURGH) RECEIVING RUSHING						
DATE	OPP	NO	YDS	AVG	LG	TD	ATT	YDS	AVG	LG	TD	
Sept. 9	@ CLE	9	93	10.3	22	1	0	0	-	-	0	
Sept. 16	KC	9	67	7.4	19	0	0	0	-	-	0	
Sept. 24	@TB	6	50	8.3	27	1	0	0	-	-	0	
Sept. 30	BAL	5	62	12.4	26	1	0	0	-	-	0	
Oct. 7	ATL	6	101	16.8	47	2	0	0	-	-	0	
Oct. 14	@CIN	5	105	21.0	48	1	0	0	-	-	0	
Oct. 28	CLE	6	74	12.3	43	2	0	0	-	-	0	
Nov. 4	@BAL	5	42	8.4	11	1	0	0	-	-	0	
Nov. 8	CAR	6	96	16.0	53	1	0	0	-	-	0	
Nov. 18	@JAC	5	117	23.4	78	1	0	0	-	-	0	
Nov. 25	@DEN	9	67	7.4	14	0	0	0	-	-	0	
Dec. 2	LAC	10	154	15.4	46	1	0	0	-	-	0	
Dec.9	@OAK	5	35	7.0	13	0	0	0	-	-	0	
Dec. 16	NE	4	49	12.3	24	1	0	0	-	-	0	
Dec. 23	@NO	14	185	12.3	28	2	0	0	-	-	0	
Dec. 30	CIN					Inactive						
TOTALS		104	1,297	12.5	78	15	0	0	-	-	0	

<b>2017</b> (W	//PITTSB	URGH)	I) RECEIVING RUSHING								
DATE	OPP	NO	YDS	AVG	LG	TD	ATT	YDS	AVG	LG	TD
Sept. 10	@CLE	11	182	16.5	50	0	0	0	-	-	0
Sept. 17	MIN	5	62	12.4	26	0	0	0	-	-	0
Sept. 24	@CHI	10	110	11.0	23	1	0	0	-	-	0
Oct. 1	@BAL	4	34	8.5	14	0	0	0	-	-	0
Oct. 8	JAC	10	157	15.7	49	0	0	0	-	-	0
Oct. 15	@KC	8	155	19.2	51	1	0	0	-	-	0
Oct. 22	CIN	4	65	16.3	23	1	0	0	-	-	0
Oct. 29	@DET	5	70	14.0	40	0	0	0	-	-	0
Nov. 12	@IND	3	47	15.7	32	0	0	0	-	-	0
Nov. 16	TEN	10	144	14.4	41	3	0	0	-	-	0
Nov. 26	GB	10	169	16.9	39	2	0	0	-	-	0
Dec. 4	@CIN	8	101	12.6	24	1	0	0	-	-	0
Dec. 10	BAL	11	213	19.4	57	0	0	0	-	-	0
Dec. 17	NE	2	24	12.0	19	0	0	0	-	-	0
Dec. 25	@HOU					Inactive					
Dec. 31	CLE					Inactive					
TOTALS		101	1,533	15.2	57	9	0	0	-	-	0
PLAYOFF	S										
DATE	OPP	NO	YDS	AVG	LG	TD	ATT	YDS	AVG	LG	TD
Jan. 14	JAC	7	132	18.9	43	2	0	0	-	-	0
TOTALS		7	132	18.9	43	2	0	0	-	-	0

<b>2016</b> (v	V/PITTSB	URGH)	R	ECEIVIN	G			E F	RUSHING	3	
DATE	OPP	NO	YDS	AVG	LG	TD	ATT	YDS	AVG	LG	TD
Sept. 12	@WAS	8	126	15.8	29	2	0	0	-	-	0
Sept. 18	CIN	4	39	9.8	17	0	0	0	-	-	0
Sept. 25	@PHI	12	140	11.7	20	0	0	0	-	-	0
Oct. 2	KC	4	64	16.0	38	2	0	0	-	-	0
Oct. 9	NYJ	9	78	8.7	16	1	0	0	-	-	0
Oct. 16	@MIA	4	39	9.8	16	0	1	6	6.0	6	0
Oct. 23	NE	7	106	15.1	51	0	1	13	13.0	13	0
Nov. 6	@BAL	7	85	12.1	27	1	0	0	-	-	0
Nov. 13	DAL	14	154	11.0	44	1	1	-10	-10.0	-10	0
Nov. 20	@CLE	8	76	9.5	21	0	0	0	-	-	0
Nov. 24	@IND	5	91	18.2	33	3	0	0	-	-	0
Dec. 4	NYG	6	54	9.0	22	1	0	0	-	-	0
Dec. 11	@BUF	5	78	15.6	40	0	0	0	-	-	0
Dec. 18	@CIN	3	58	19.3	32	0	0	0	-	-	0
Dec. 25	BAL	10	96	9.6	26	1	0	0	-	-	0
Jan. 1	CLE					Inactive					
TOTALS		106	1,284	12.1	51	12	3	9	3.0	13	0
PLAYOFF	-										
DATE	OPP	NO	YDS	AVG	LG	TD	ATT	YDS	AVG	LG	TD
Jan. 8	MIA	5	124	24.8	62	2	0	0	-	-	0
Jan. 15	@KC	6	106	18.0	52	0	0	0	-	-	0
Jan. 22	@NE	7	77	11.0	18	0	0	0	-	-	0
TOTALS		18	309	17.2	62	2	0	0	-	-	0

<b>2015 (W)</b> <b>DATE</b> Sept. 10 Sept. 20 Sept. 27	PITTSB OPP @NE SF @STL	URGH) NO 9 9	<b>YDS</b> 133		IG LG	тп			RUSHING	<b>ì</b>	
Sept. 10 Sept. 20 Sept. 27	@NE SF	9			LG						
Sept. 20 Sept. 27	SF	-	133				ATT	YDS	AVG	LG	TD
Sept. 27		9		14.8	37	1	0	0	-	-	0
	@STL	5	195	21.7	59	1	0	0	-	-	0
		11	108	9.8	19	0	0	0	-	-	0
Oct. 1	BAL	5	42	8.4	17	0	0	0	-	-	0
Oct. 12	@SD	3	45	15.0	39	0	0	0	-	-	0
Oct. 18	ARI	3	24	8.0	23	0	0	0	-	-	0
Oct. 25	@KC	6	124	20.7	41	0	1	6	6.0	6	0
Nov. 1	CIN	6	47	7.9	17	1	0	0	-	-	0
Nov. 8	OAK	17	284	16.7	59	0	2	22	11.0	16	0
Nov. 15	CLE	10	139	13.9	56	2	0	0	-	-	0
Nov. 29	@SEA	6	51	8.5	15	0	0	0	-	-	0
Dec. 6	IND	8	118	14.8	48	2	0	0	-	-	0
Dec. 13	@CIN	7	87	12.4	26	0	0	0	-	-	0
Dec. 20	DEN	16	189	11.8	23	2	0	0	-	-	0
Dec. 27	@BAL	7	61	8.7	27	0	0	0	-	-	0
Jan. 3	@CLE	13	187	14.4	27	1	0	0	-	-	0
TOTALS		136	1,834	13.5	59	10	3	28	9.3	16	0
PLAYOFFS											
DATE	OPP	NO	YDS	AVG	LG	TD	ATT	YDS	AVG	LG	TD
Jan. 9	@CIN	7	119	17.0	60	0	0	0	-	-	0
Jan. 17	@DEN					Inactive					
TOTALS		7	119	17.0	60	0	0	0	-	-	0


<b>2014</b> (v	V/PITTSB	URGH)	R	ECEIVIN	IG			E F	RUSHING	3	
DATE	OPP	NO	YDS	AVG	LG	TD	ATT	YDS	AVG	LG	TD
Sept. 7	CLE	5	116	23.2	41	1	0	0	-	-	0
Sept. 11	@BAL	7	90	12.9	27	0	2	10	5.0	9	0
Sept. 21	@CAR	10	90	9.0	30	2	0	0	-	-	0
Sept. 28	тв	7	131	18.7	27	2	0	0	-	-	0
Oct. 5	@JAC	5	84	16.8	30	0	0	0	-	-	0
Oct. 12	@CLE	7	118	16.9	23	0	1	-2	-2.0	-2	0
Oct. 20	HOU	9	90	10.0	30	0	0	0	-	-	0
Oct. 26	IND	10	133	13.3	47	2	1	5	5.0	5	0
Nov. 2	BAL	11	144	13.1	54	1	0	0	-	-	0
Nov. 9	@NYJ	8	74	9.3	15	0	0	0	-	-	0
Nov. 17	@TEN	9	91	10.1	17	1	0	0	-	-	0
Nov. 30	NO	8	97	12.1	21	2	0	0	-	-	0
Dec. 7	@CIN	9	117	13.0	32	0	0	0	-	-	0
Dec. 14	@ATL	10	123	12.3	28	0	0	0	-	-	0
Dec. 21	KC	7	72	10.3	19	1	0	0	-	-	0
Dec. 28	CIN	7	128	18.3	63	1	0	0	-	-	0
TOTALS		129	1,698	13.2	63	13	4	13	3.3	9	0
PLAYOFF	S										
DATE	OPP	NO	YDS	AVG	LG	TD	ATT	YDS	AVG	LG	TD
Jan. 3	BAL	9	117	13.0	44	0	0	0	-	-	0
TOTALS		9	117	13.0	44	0	0	0	-	-	0

<b>2013</b> (v	V/PITTSB	URGH)	R	ECEIVIN	IG			E F	RUSHING	3	
DATE	OPP	NO	YDS	AVG	LG	TD	ATT	YDS	AVG	LG	TD
Sept. 8	TEN	5	71	14.2	22	0	1	4	4.0	4	0
Sept. 16	@CIN	6	57	9.5	18	0	0	0	-	-	0
Sept. 22	CHI	9	196	21.8	45	2	0	0	-	-	0
Sept. 29	@MIN	12	88	7.3	15	0	1	10	10.0	10	0
Oct. 13	@NYJ	9	86	9.6	16	0	0	0	-	-	0
Oct. 20	BAL	6	50	8.3	13	0	1	3	3.0	3	0
Oct. 27	@OAK	9	82	9.1	21	0	1	2	2.0	2	0
Nov. 3	@NE	5	71	14.2	27	1	0	0	-	-	0
Nov. 10	BUF	6	104	17.3	40	0	0	0	-	-	0
Nov. 17	DET	7	147	21.0	47	2	1	-8	-8.0	-8	0
Nov. 24	@CLE	6	92	15.3	41	1	1	-8	-8.0	-8	0
Nov. 28	@BAL	5	59	11.8	19	0	0	0	-	-	0
Dec. 8	MIA	5	138	27.6	56	1	0	0	-	-	0
Dec. 15	CIN	5	66	13.2	20	1	1	1	1.0	1	0
Dec. 22	@GB	6	105	17.5	36	0	0	0	-	-	0
Dec. 29	CLE	9	87	9.7	24	0	0	0	-	-	0
TOTALS		110	1.499	13.6	56	8	7	4	0,6	10	0

<b>2012</b> (v	V/PITTSB	URGH)	R	ECEIVIN	IG			E F	RUSHING	3	
DATE	OPP	NO	YDS	AVG	LG	TD	ATT	YDS	AVG	LG	TD
Sept. 9	@DEN	4	74	18.5	27	0	1	4	4.0	4	0
Sept. 16	NYJ	7	79	11.3	25	0	1	9	9.0	9	0
Sept. 23	@OAK	7	87	12.4	20	1	0	0	-	-	0
Oct. 7	PHI	7	86	12.3	20	0	0	0	-	-	0
Oct. 11	@TEN	4	20	5.0	7	0	0	0	-	-	0
Oct. 21	@CIN	7	96	13.7	23	0	2	13	6.5	13	0
Oct. 28	WAS	4	38	9.5	18	0	0	0	-	-	0
Nov. 4	@NYG	2	19	9.5	12	0	0	0	-	-	0
Nov. 12	KC					Inactive					
Nov. 18	BAL					Inactive					
Nov. 25	@CLE					Inactive					
Dec. 2	@BAL	5	58	11.6	34	0	1	4	4.0	4	0
Dec. 9	SD	4	35	8.8	14	1	0	0	-	-	0
Dec. 16	@DAL	8	76	9.5	18	1	0	0	-	-	0
Dec. 23	CIN	5	97	19.4	60	1	0	0	-	-	0
Dec. 30	CLE	2	22	11.0	13	1	2	-6	-3.0	7	0
TOTALS		66	787	11.9	60	5	7	24	3.4	13	0

<b>2011</b> (w	//PITTSBL	JRGH)	R	ECEIVIN	IG				RUSHING	3	
DATE	OPP	NO	YDS	AVG	LG	TD	ATT	YDS	AVG	LG	TD
Sept. 11	@BAL	2	14	7.0	15	0	0	0	-	-	0
Sept. 18	SEA	4	67	16.8	19	0	1	1	1.0	1	0
Sept. 25	@IND	4	75	18.8	21	0	0	0	-	-	0
Oct. 2	@HOU	5	67	13.4	23	0	1	8	8.0	8	0
Oct. 9	TEN	2	23	11.5	17	0	1	10	-	-	0
Oct. 16	JAC	1	16	16.0	16	0	0	0	-	-	0
Oct. 23	@ARI	7	102	14.6	20	0	0	0	-	-	0
Oct. 30	NE	9	67	7.4	19	1	0	0	-	-	0
Nov. 6	BAL	5	109	21.8	32	0	0	0	-	-	0
Nov. 13	@CIN	5	86	17.2	21	0	0	0	-	-	0
Nov. 27	@KC	4	81	20.3	34	0	2	5	2.5	3	0
Dec. 4	CIN	2	67	33.5	45	0	1	9	9.0	9	0
Dec. 8	CLE	5	151	30.2	79	1	0	0	-	-	0
Dec. 19	@SF	5	59	11.8	24	0	0	0	-	-	0
Dec. 24	STL	3	34	11.3	19	0	1	8	8.0	8	0
Jan. 1	@CLE	6	90	15.0	40	0	0	0	-	-	0
TOTALS		69	1,108	16.1	79	2	7	41	5.9	10	0
PLAYOFF	S										
DATE	OPP	NO	YDS	AVG	LG	TD	ATT	YDS	AVG	LG	TD
Jan. 8	@DEN	5	70	14.0	25	0	1	18	18.0	18	0
TOTALS		5	70	14.0	25	0	1	18	18.0	18	0

<b>2010</b> (v	V/PITTSB	URGH)	R	ECEIVIN	IG			E F	RUSHING	1	
DATE	OPP	NO	YDS	AVG	LG	TD	ATT	YDS	AVG	LG	TD
Sept. 12	ATL					Inactive					
Sept. 19	@TEN	0	0	0.0	0	0	0	0	-	-	0
Sept. 26	@TB	0	0	0.0	0	0	0	0	-	-	0
Oct. 3	BAL	1	6	6.0	6	0	0	0	-	-	0
Oct. 17	CLE					Inactive					
Oct. 24	@MIA					Inactive					
Oct. 31	@NO					Inactive					
Nov. 8	@CIN					Inactive					
Nov. 14	NE					Inactive					
Nov. 21	OAK	1	21	21.0	21	0	0	0	-	-	0
Nov. 28	@BUF					Inactive					
Dec. 5	BAL	3	26	8.7	11	0	0	0	-	-	0
Dec. 12	CIN	3	27	9.0	12	0	0	0	-	-	0
Dec. 19	NYJ	2	15	7.5	16	0	0	0	-	-	0
Dec. 23	CAR	2	20	10.0	13	0	0	0	-	-	0
Jan. 2	@CLE	4	52	13.0	26	0	0	0	-	-	0
TOTALS		16	167	10.4	26	0	0	0	-	-	0
PLAYOFF	S										
DATE	OPP	NO	YDS	AVG	LG	TD	ATT	YDS	AVG	LG	TD
Jan. 15	BAL	3	75	25.0	58	0	0	0	0.0	0	0
Jan. 23	NYJ	1	14	14.0	14	0	0	0	0.0	0	0
Feb. 6	GB	1	1	1.0	1	0	0	0	0.0	0	0
TOTALS		5	90	18.0	58	0	0	0	0.0	0	0



X Selected in the third round (94th overall) of the 2018 NFL Draft by the Buccaneers.

### **CAREER HIGHLIGHTS:**

- X Has played in 34 career regular season games, with 28 starts. Has started in one postseason contest.
- X In 2019, his first season as a starter, started at right guard in all 13 games he played in, helping guide an offense that averaged 28.6 points per game, the third-highest mark in the league, posting 397.9 yards per game, the third-highest mark in the NFL, with 302.8 passing yards per game, the best mark in the NFL.
- X Recorded first career start against San Francisco (9/8/19).
- X Made NFL debut against San Francisco (11/25/18).

### **2020 HIGHLIGHTS:**

- X Part of an offensive line that allowed a sack on 3.51 percent of all pass attempts, the second-lowest mark in the NFL and the second-lowest mark in a season in team history. Helped block for an offense that ranks second in passing yards per game (289.1), third in points per game (30.8), seventh in yards per game (384.1), seventh in yards per play (6.04).
- X Started all 16 games at right guard for Tampa Bay.
- X Started at right guard in season opener at New Orleans (9/13).
- X Against Carolina (9/20), was part of an offensive line that helped pave the way for 122 rushing yards and allowed zero sacks in a win.



- X Started at right guard in a win at Denver (9/27).
- X Helped block for an offense that produced 115 rushing yards and totaled 484 net yards while allowing no sacks in a win against L.A. Chargers (10/4).
- X Started at right guard on Thursday Night Football at Chicago (10/8), helping block for Ronald Jones' 106 yard rushing effort.
- X Part of an offensive line that allowed zero sacks and helped block for 158 rushing yards in a 38-10 Buccaneers win against Green Bay (10/18).
- X At Las Vegas (10/25), part of the offensive line that held the Raiders without a sack on 45 pass attempts.
- X A member of the Buccaneers offensive line that held consecutive opponents without a sack, the first time for Tampa Bay since 2008.
- X Started at right guard on Monday Night Football at New York Giants (11/2) and on Sunday Night Football against New Orleans (11/9).
- X At Carolina (11/15), helped block for a unit that totaled 544 net yards of offense, the third-highest single-game mark in franchise history - with 210 rushing yards, Tampa Bay's most rushing yards since 2016 (Week 7 at San Francisco).
- X Started at right guard against L.A. Rams (11/23) and vs. Kansas City (11/29).
- X Against Minnesota (12/13), was part of an offensive line that held the Vikings without a sack and helped block for 107 rushing yards.
- X Part of an offensive line that helped the Buccaneers total 416 yards in a win at Atlanta (12/20).
- X Started at Detroit (12/26), helping the Buccaneers total a team-record 588 yards of total offense.

- X Against Atlanta (1/3/21), blocked for an offense that totaled 485 net yards and scored 44 points - the first time in Tampa Bay history scoring 40+ points in consecutive games.
- X Started at right guard in Super Wild Card Round matchup at Washington (1/9), before exiting with an injury.

### **COLLEGE/PERSONAL:**

- X Played in 43 games at Humboldt State (2013-17), earning Great Northwest Athletic Conference Offensive Lineman of the Year all four years he played.
- X As a senior in 2017, was a unanimous first-team All-GNAC selection and was a national finalist for the Gene Upshaw Award, given annually to the best lineman – offensive or defensive – in Division II football.
- X Played in 11 games as a junior (2016), earning first-team All-GNAC honors, being named Division II Conference Commissioners Association first-team All-Region, American Football Coaches Association and Hero Sports first-team All-American, as well as being selected as a representative on the Associated Press Little All-America Second Team.
- X Named a D2CCA second-team All-American as a sophomore (2015), while earning Don Hansen Honorable Mention All-American honors and being selected to the D2CCA All-Region Team and the Don Hansen All-Super Region First Team. Was a unanimous first-team All-GNAC selection.
- X As a redshirt freshman (2014), played in 10 games and earned unanimous firstteam All-GNAC honors.
- X Redshirted in 2013.
- X Attended Dublin High School (Dublin, California).
- X Received first-team All-Diablo Foothill Athletic League honors as a defensive lineman in 2011, before moving to offensive line in 2012 and earning firstteam all-league honors.



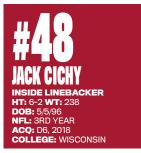
X Son of James and Loretta Cappa.

### **COMMUNITY:**

- X In 2020, supported the National CMV Foundation - co-founded by Buccaneers Director of Player Personnel John Spytek, along with his wife Kristen - as part of the NFL's My Cause, My Cleats initiative.
- X In November 2020, helped donate to the 14th Annual Turkey Time with the O-Line Supported by Publix, which provided more than 1,100 full Thanksgiving meals to those less fortunate.
- X Cappa participated in the 7th Annual Cut for a Cure with the National Pediatric Cancer Foundation and helped raise \$100,000.
- X In November 2019, Cappa participated in the 13th annual Turkey Time with the O-Line and sat in on bail and probation hearings at the Hillsborough County Courthouse on Tuesday to gain perspective on the criminal justice system.
- X To close out the 2019 holiday season, Cappa helped surprise 30 kids with a shopping spree at Target.
- X Cappa bought meals from Tour de Pizza in St. Pete and donated them to Metropolitan Ministries to help local businesses and feed those in need during COVID-19. General Manager Jason Licht, Head Coach Bruce Arians, and other teammates tagged along to join the mission.

# **CAPPA'S CAREER STATISTICS**

Games/Starts: TB: 2018: 6/0; 2019: 13/13; 2020: 16/16 (P: 1/1) Career Totals: 34/28 (P:1/1)



X Selected in the sixth round (202nd overall) of the 2018 NFL Draft by the Buccaneers.

### **CAREER HIGHLIGHTS:**

- X Has played in 16 career regular games, recording one tackle on defense and four on special teams. Has also played in one postseason contest.
- X Made NFL debut at New Orleans (9/18/18).

### **2020 HIGHLIGHTS:**

- X Made one special teams tackle at New Orleans (9/13).
- X Played in a reserve role Weeks 2-5.
- X Placed on Injured Reserve on 10/13. Activated from IR on 11/28.
- X Inactive vs. Kansas City (11/29).
- X Spent Weeks 13-16 with the New England Patriots.
- X Re-signed by Tampa Bay on January 2.
- X Recorded a special teams tackle against Atlanta (1/3/21).
- X Made postseason debut at Washington (1/9/21), playing in a reserve role.

### **COLLEGE:**

- X Played in 24 games, with 11 starts, at Wisconsin (2013-17), totaling 121 tackles (15 for loss), 6.5 sacks, six passes defensed and two forced fumbles.
- X Missed the 2017 season due to injury.



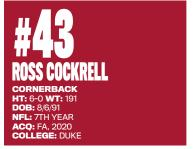
- X In 2016, started all seven games he played at linebacker, registering 60 tackles (seven for loss), two passes defensed, two forced fumbles and 1.5 sacks.
- X Earned Big Ten Player of the Week honors after recording a career-high 15 tackles and a career-best 3.5 tackles for loss against Ohio State.
- X As a redshirt sophomore in 2015, played in all 13 games, making four starts, finishing the year with 60 tackles (eight for loss), 5.0 sacks and four passes defensed.
- X Named Defensive MVP of the Holiday Bowl after recording a team-high nine tackles, to go along with 3.0 sacks – all in the second half – against USC. All three sacks cane con consecutive plays.
- X Redshirted in 2014.
- X Played in four games as a true freshman (2013).
- X Graduated with a degree in economics.

### **PERSONAL:**

- X Attended Hill Murray High School (Somerset, Wisconsin).
- X Named all-conference as a senior and was honorable mention all-state.
- X Sister, Tessa, played basketball at Wisconsin.
- X Son of Lisa and Steve Cichy.
- X Father played football at Notre Dame and in the Canadian Football league, while his mother played basketball at Marquette.

# **CICHY'S CAREER STATISTICS**

																		ST	
				Та	ackle	BS				INT				Fu	umb	es	Т	ack	des
Year	Team	GP	GS	т	S	Α	Sk	Yds	No	Yds	Lg	TD	PD	FF	FR	Yds	т	S	Α
2018	Tampa Bay	6	0	1	1	0	0.0	0.0	0	0	0	0	0	0	0	0	3	2	1
2019	Tampa Bay	4	0	1	0	1	0.0	0.0	0	0	0	0	0	0	0	0	0	0	0
2020	Tampa Bay	6	0	0	0	0	0.0	0.0	0	0	0	0	0	0	0	0	2	1	1
NFL To	otals	16	0	2	1	1	0.0	0.0	0	0	0	0	0	0	0	0	5	3	2
Playo	ffs																	ST	
				Та	ackle	es				INT				Fu	umbl	es	Т	ack	des
Year	Team	GP	GS	т	S	Α	Sk	Yds	No	Yds	Lg	TD	PD	FF	FR	Yds	т	S	Α
2020	Tampa Bay	1	0	0	0	0	0.0	0.0	0	0	0	0	0	0	0	0	0	0	0
Deete	eason	1	0	0	0	0	0.0	00	0	0	0	0	0	0	0	0	0	0	0



### **ACQUIRED BY BUCS:**

X Signed to Tampa Bay practice squad on September 23, 2020. Promoted to active roster on October 13, 2020.

### **ORIGINALLY ENTERED NFL:**

X Originally entered the NFL as a fourthround pick (109th overall) of the Buffalo Bills in the 2014 NFL Draft.

### **CAREER HIGHLIGHTS:**

- X Has played for the Buffalo Bills (2014), Pittsburgh Steelers (2015-16), New York Giants (2017), Carolina Panthers (2019) and Buccaneers (2020)
- X Has played in 80 career regular season games, with 45 starts, totaling 228 tackles (nine for loss), 45 passes defensed, seven interceptions (returned 133 yards), two fumble recoveries and a forced fumble. Also has two special teams tackles.



- X Has played in six career postseason contests, with three starts, tallying 18 tackles (one for loss) and one fumble recovery.
- X Posted career-best two interceptions at Arizona (12/24/17).
- X Recorded a career-high 10 tackles at Indianapolis (12/22/19).
- X Tallied career-high four passes defensed against Washington (12/31/17).
- X Registered first career forced fumble at Seattle (11/29/15).
- X Tallied first career fumble recovery against Baltimore (10/1/15). Also recovered fumble against Kansas City (10/2/16).
- X Notched first career interception agaisnt Baltimore (10/1/15).
- X Made first career start at San Deigo (10/12/15).
- X Made NFL debut against Kansas City (11/9/14).

### 2020 HIGHLIGHTS:

- X Promoted from practice squad for Week 5, making Buccaneers debut in a reserve role on Thursday Night Football at Chicago.
- X Played in 12 regular season games on the season, making two starts, tallying 11 tackles (one for loss) and one pass defensed.
- X On Monday Night Football at New York Giants (11/2), helped stop a punt from entering the end zone, which Tampa Bay downed at the four-yard line.
- X Against L.A. Rams, saw 24 snaps on defense, recorded a tackle for loss.
- X Started in place of Jamel Dean against Kansas City (11/29), recording four tackles.
- X Tallied two tackles at Atlanta (12/20).
- X Started at Detroit (12/26), registering two tackles.
- X Played in a reserve role in Super Wild Card Round win at Washington (1/9).

### **COLLEGE/PERSONAL:**

X Started all 49 games he played in at Duke (2009-13), totaling 233 tackles (seven for loss), 42 passes defensed, 12 interceptions and 2.0 sacks.

- X Earned first-team All-ACC honors in 2012 and 2013, while being named Honorable Mention All-America by Sports Illustrated in 2012.
- X A three-time Academic All-ACC selection (2011-13) and an Academic All-ACC honoree in 2010.
- X In 2012, recorded a 75-yard blocked field goal return for a touchdown - a school record.
- X Graduated in May of 2013 with a degree in political science, while also earning a certificate in markets and management studies. Did graduate work in political science.
- X In 2020, supported the King Peltier Foundation as part of the NFL's My Cause, My Cleats initiative.
- X Attended Charlotte Latin School (Charlotte, N.C.).
- X Father, Keith, played football at Columbia, while one sister graduated as a volleyball athlete at Davidson College and the other runs track at Southern California.

COCKRELL'S	CAREER	<b>STATISTICS</b>
------------	--------	-------------------

				τ.	ackle					INT				-	ımbl			ST	les
Year	Team	GP	GS	Т	S	A	Sk	Yds	No		Lg	TD	PD			es Yds	Т		
2014	Buffalo	7	0	1	1	0	0.0	0.0	0	0	0	0	0	0	0	0	0	0	0
2015	Pittsburgh	15	7	43	33	10	0.0	0.0	2	62	37	0	11	1	1	0	1	0	1
2016	Pittsburgh	16	16	62	47	15	0.0	0.0	0	0	0	0	14	0	1	0	0	0	0
2017	New York	16	9	49	37	12	0.0	0.0	3	1	1	0	11	0	0	0	1	1	0
2019	Carolina	14	11	62	48	14	0.0	0.0	2	70	37	0	8	0	0	0	0	0	0
2020	Tampa Bay	12	2	11	9	2	0.0	0.0	0	0	0	0	1	0	0	0	0	0	0
NFL To	otals	80	45	228	175	53	0.0	0.0	7	133	37	0	45	1	2	0	2	1	1
Playof	fs																	ST	
				Та	ackle	<b>3</b> 5				INT				Fu	ımbl	es	Ta	ack	les
Year	Team	GP	GS	<u> </u>	S	Α	Sk	Yds	No	Yds	Lg	TD	PD	FF	FR	Yds	Т	S	Α
2015	Pittsburgh	2	0	1	1	0	0	0	0	0	0	0	0	0	1	-3	0	0	0
2016	Pittsburgh	З	З	17	15	2	0	0	0	0	0	0	0	0	0	0	0	0	0
2020	Tampa Bay	1	0	0	0	0	0	0	0	0	0	0	0	0	0	0	0	0	0
Postse	eason	6	3	18	16	2	0	0	0	0	0	0	0	0	1	-3	0	0	0

#### SINGLE-GAME HIGHS

Tackles: 10, at Indianapolis, 12/22/19 (w/Carolina) Interceptions: 2, at Arizona, 12/24/17 (w/N.Y. Giants) Passes Defensed: 4, vs. Washington, 12/31/17 (w/N.Y. Giants) Forced Fumbles: 1, at Seattle, 11/29/15 (w/Pittsburgh) Fumble Recoveries: 1, twice, last vs. Kansas City, 10/2/16 (w/Pittsburgh)

## **COCKRELL'S GAME-BY-GAME STATISTICS**

2020																		ST	
DATE			СКІ			04	VDO	~			EPT				JMB			СКІ	
DATE	OPP	Т	s	A	TFL	SK	105				LG	10	PD	FF	FR	YDS	т	S	<u>A</u>
Sept. 13	@NO								t With										
Sept. 20	CAR							No	t With	Tean	n								
Sept. 27	@DEN								ers F										
Oct. 4	LAC						Bu	ccane	ers F	Practi	ce Sq	luad							
Oct. 8	@CHI	0	0	0	0	0.0	0.0	0	0	0	0	0	0	0	0	0	0	0	0
Oct. 18	GB	0	0	0	0	0.0	0.0	0	0	0	0	0	0	0	0	0	0	0	0
Oct. 25	@LV	0	0	0	0	0.0	0.0	0	0	0	0	0	0	0	0	0	0	0	0
Nov. 2	@NYG	0	0	0	0	0.0	0.0	0	0	0	0	0	0	0	0	0	0	0	0
Nov. 8	NO	0	0	0	0	0.0	0.0	0	0	0	0	0	0	0	0	0	0	0	0
Nov. 15	@CAR	0	0	0	0	0.0	0.0	0	0	0	0	0	0	0	0	0	0	0	0
Nov. 23	LAR	1	1	0	1	0.0	0.0	0	0	0	0	0	0	0	0	0	0	0	0
Nov. 29	KC	4	З	1	0	0.0	0.0	0	0	0	0	0	0	0	0	0	0	0	0
Dec. 13	MIN	0	0	0	0	0.0	0.0	0	0	0	0	0	0	0	0	0	0	0	0
Dec. 20	@ATL	2	2	0	0	0.0	0.0	0	0	0	0	0	0	0	0	0	0	0	0
Dec. 27	@DET	2	2	0	0	0.0	0.0	0	0	0	0	0	0	0	0	0	0	0	0
Jan. 3	ATL	2	1	1	0	0.0	0.0	1	0	0	0	0	1	0	0	0	0	0	0
TOTALS		11	9	2	1	0.0	0.0	1	0	0	0	0	1	0	0	0	0	0	0
PLAYOF	FS																		
Jan. 9	@WAS	0	0	0	0	0.0	0.0	0	0	0	0	0	0	0	0	0	0	0	0
TOTALS		0	0	0	0	0.0	0.0	0	0	0	0	0	0	0	0	0	0	0	0







### **ACQUIRED BY BUCS:**

X Selected by Tampa Bay in the second round (58th overall) of the 2012 NFL Draft.

### **AWARDS & ACCOLADES:**

- $\rm X$  2015 Pro Bowl Selection.
- $\rm X$  2013 AP All-Pro First-Team Selection.
- X 2x AP All-Pro Second-Team Selection (2016, 2020)

- X NFC Defensive Player Of The Month (September 2020).
- X 2x NFC Defensive Player of the Week (Week 12, 2013; Week 10, 2015).
- X 2020 ESPN All-Pro Selection
- $\rm X$  USA Today All-Joe Team (2012, 2013).
- $\rm X$  2012 PFW/PFWA All-Rookie Team.
- X NFC Defensive Rookie Of The Month (November 2012).

### PLAYER BIOS | 49

### **CAREER HIGHLIGHTS:**

- X Has started all 137 regular season games that he has played, totaling 1,123 tackles (128 for loss), 55 quarterback hits, 51 passes defensed, 24.0 sacks, 12 interceptions (two returned for touchdown), 84 forced fumbles, 16 fumble recoveries (one returned for touchdown) and one safety.
- X Started one playoff game, recording nine tackles (one for loss), one quarterback hit, one sack and one pass defensed.
- X Joined Ray Lewis as only players in NFL history to record 1,000 tackles, 20.0 sacks and 10 interceptions through their first eight seasons.
- X Selected to NFL.com's 2010s All-Decade Team.
- X Has served as Buccaneers Captain from 2014-20.
- X Has led the Buccaneers in tackles in seven times (2012-15, 2017-19) and tackles for loss five times (2012-16).
- X Ranks first the NFL in solo tackles (804), second in total tackles (1,123), and third in tackles for loss (128) among all NFL players since entering the league in 2012.
- X Davis is credited with 28 takeaways (12 interceptions, 16 fumble recoveries), tied for the sixth-most in the NFL since 2012 and the most by any front-seven player.



- X Once of only two players in the NFL with at least 1,000 tackles, 20.0 sacks and 10 interceptions since the start of the 2012 season (also Bobby Wagner).
- X Since 2012, ranks tied for second among NFL linebackers in interceptions with 12 and tied for fifth among linebackers with two interceptions returned for touchdowns, while ranking tied for fourth among linebackers in passes defensed (51). Also during that span, ranks fourth among all players with 24 forced fumbles and first with 16 opponent fumble recoveries.
- X Has scored 20 points (3 TDs, 1 safety) since entering the league in 2012, tied for the ninth-most among all frontseven players. Since start of 2015 season (when David scored his first touchdown), ranks tied for 11th among all defensive players and fifth among all front seven player in return touchdowns with three.

### 2012–20 NFL TACKLE FOR LOSS LEADERS

TFL

### Name (Team)

1. J.J. Watt (HOU)	159
2. Aaron Donald (LAR)	131
3. Lavonte David (TB)	128
4. Cameron Jordan (NO)	122
5 Calais Campbell (BAL)	120

### 2012-20 NFL SOLO TACKLE LEADERS

Name (Current Team)	Solo Tackles
1. Lavonte David (TB)	804
2. Bobby Wagner (SEA)	724
3. Luke Kuechly (Retired)	690
4. Demario Davis (NO)	608
5. Antoine Bethea (Free Age	ent) 582

## 2012-20 NFL TACKLE LEADERS

Name (Current Team)	Tackles
1. Bobby Wagner (SEA)	1,211
2. Lavonte David (TB)	1,123
3. Luke Kuechly (Retired)	1,092
4. Demario Davis (NO)	906
5. K.J. Wright (SEA)	873

### **2012-20 NFL FORCED FUMBLE LEADERS**

Name (Current Team)	FF
1. Chandler Jones (ARI)	27
1. Robert Quinn (CHI)	27
3. J.J. Watt (HOU)	25
4. Lavonte David (TB)	24
5. Khalil Mack (CHI)	23
5. Von Miller (DEN)	23

- X Since start of 2015 season, one of five NFL players (Jamie Collins, Logan Ryan, Joe Schobert, Bobby Wagner) to record 500+ tackles, 10+ sacks and 5+ interceptions, while leading the NFL with 14 opponent fumble recoveries and ranking third with 18 forced fumbles.
- X Ranks third in the league in the league forced fumbles since 2014 with 21, trailing only Chandler Jones (23) and Khalil Mack (23).
- X Leads all NFL players in fumble recoveries since 2012 (16), 2013 (16), 2014 (15), 2015 (14), 2016 (12), and 2017 (10).
- X Since joining Tampa Bay in 2012, has helped lead a defense that ranks fourth in the NFL in rushing yards allowed (102.2) and has allowed the secondlowest yards per attempt in the league during that time (3.91), while recording the fourth-most takeaways in the NFL (230).
- X His 16 career fumble recoveries are a Buccaneers franchise record.
- X His 137 starts are tied for the fifth-most in Buccaneers franchise history while his 137 games played rank 10th in team history.
- X His five fumble recoveries in 2017 are a Buccaneers single-season franchise record.
- X Recorded first fumble recovery return touchdown when he stripped Larry Fitzgerald, scooped the football and continued 21 yards for the score, at Arizona (10/15/17)
- X A key contributor on the Buccaneers defense in 2019, which led the league in rushing yards allowed and opposing rushing average.
- X In 2016, tied for NFL lead, and most among linebackers, with 17 tackles for loss.
- X Garnered Associated Press Second-Team All-Pro honors following the 2016 season.
- X Named to first Pro Bowl following the 2015 season when he ranked third in the league in tackles (147) and added three sacks, three interceptions, two forced fumbles, two fumble recoveries and 13 passes defensed (most among NFL linebackers).

- X Named Associated Press All-Pro First-Team following 2013 season when he ranked fifth in the NFL in both tackles (143) tackles and interceptions (5). Added a safety, two forced fumbles, one fumble recovery, and 10 passes defensed,
- X Tied for league lead with 14.5 run stuffs in 2013, according to STATS, Inc., and ranked third in the NFL in tackles for loss (20), behind Robert Quinn and J.J. Watt.
- X Ranked by Pro Football Focus as the No. 1 run stuffing outside linebacker and finished with the third-most quarterback pressures (sacks, QB hits, hurries) at the position.
- X Only NFL player with 125+ tackles and 6+ sacks in 2013.
- X In 2013 became only the second player since 1982 to record at least 7.0 sacks and five interceptions in the same season (S Dave Duerson).
- X In 2012, led the Buccaneers in tackles as a rookie, posting 139 tackles, tied for the seventh-most in the NFL. Also posted 112 solo tackles, the secondmost in the league.
- X Named to USA Today's All-Joe Team in both 2012 & 2013.



- X Selected to PFW/PFWA All-Rookie Team in 2012.
- X Only linebacker in Buccaneers history with two multiple-interception games.
- X Scored first career touchdown on a 20yard interception return (Mark Sanchez) in win at Philadelphia (11/22/15).
- X Registered his first career interception (Peyton Manning) at Denver (12/2/12).
- X Notched his first career sack vs. Philadelphia (12/9/12).
- X Started in his NFL debut against Carolina (9/9/12).

### **2020 HIGHLIGHTS:**

- X Tampa Bay's defense led the league in rushing yards allowed per game (80.6) and yards allowed per rush (3.60), while ranking sixth in yards allowed per play (5.12), sixth in yards allowed per game (327.1), ranking tied for second in tackles for loss (91), tied for fourth in sacks (48.0) and tied for fifth in takeaways (25).
- X Started all 16 games, totaling 117 tackles (12 for loss), six passes defesned, three forced fumbles, two fumble recoveries, 1.5 sacks and one interception.
- X Tied for 12th in the NFL in tackles for loss (12) and tied for eighth in solo tackles (78). His six passes defensed tied for 11th among front seven players.
- X One of eight finalists for the Art Rooney Sportsmanship Award.
- X Tied with teammate Devin White for a game-high 11 tackles (two for loss) at New Orleans (9/13). Was part of a defense that held the Saints to 2.4 yards per rush.
- X Against Carolina (9/20), recorded nine tackles and one forced fumble, which he recovered.
- X Notched an interception at Denver (9/27)
   one of two passes defensed on the





day - to go along with four tackles. Part of a defense that limited the Broncos to just 226 net yards, including 42 rushing yards.

- X His start at Denver was the 124th of his career, passing Gerald McCoy for the eighth-most in Buccaneers history.
- X Recorded a game-high 10 tackles (one for loss) and a pass defensed in a win against the L.A. Chargers (10/4). Part of a defense that limited the Chargers to 46 yards on 23 carries (2.0 avg).
- X On Thursday Night Football at Chicago (10/8), recorded five tackles. Part of a defense that held the Bears to 35 rushing yards on 14 attempts (2.5 avg.).
- X Tampa Bay's defense held three consecutive opponents under 50 rushing yards (Weeks 3-5), establishing a new franchise record.
- X Against Green Bay (10/18), David recorded eight tackles (two for loss) and tied for the team lead in sacks (1.5).
- X David was part of a defense that limited the Packers to just 201 net yards, the fewest allowed by a Buccaneers defense since 2010. Packers QB Aaron Rodgers posted a quarterback rating of 35.4, the third-lowest single-game mark of his career.
- X Recorded eight tackles at Las Vegas (10/25), while helping limit the Raiders to 76 rushing yards on 24 carries (3.2 avg.)
- X Dating back to last season, the Buccaneers defense held 13 consecutive opponents under 100 rushing yards, a franchise record and tied for the third-longest streak in the NFL since the 1970 NFL/AFL merger.
- X On Monday Night Football at New York Giants (11/2), tallied five tackles and one pass defensed in a Buccaneers win.

52 | PLAYER BIOS

- X Recorded seven tackles (one for loss) and recovered a fumble against New Orleans (11/8).
- X At Carolina (11/15), recorded six tackles (one for loss) and was part of a defense that held the Panthers to just 187 net yards of offense, including just 35 yards in the second half - the fewest allowed by a Buccaneers defense in the second half dating back to at least 2000.
- X His start at Carolina was the 131st of his career, surpassing Hall of Famer Warren Sapp for the seventh-most starts in franchise history.
- X Recorded nine tackles against L.A. Rams (11/23), including three for loss matching a single-game career high.
- X Against Kansas City (11/29), tallied eight tackles.
- X Recorded nine tackles and one pass defensed in a Buccaneers win against Minnesota (12/13).
- X Tallied five tackles (one for loss) at Atlanta (12/20).
- X At Detroit (12/26), registered five tackles and a forced fumble, which was recovered by Tampa Bay. Was part of a defense that held the Lions to just 186 yards of offense - the lowest total allowed by a Buccaneers defense since 2010.
- X Recorded eight tackles (one for loss) and a forced fumble, which was recovered by Tampa Bay, against Atlanta (1/3/21).
- X Made postseason debut in Buccaners win at Washington (1/9), tying for the team lead in tackles (nine), while recording a sack on third-and-10 on Washington's final possession. Also added a pass defensed.

MOST GAMES STARTED - BUCCANEERS HISTORY	MOST	GAME	STAR	ED - B	UCCAN	<b>EERS</b> H	ISTORY
---	------	------	------	--------	-------	---------------	--------

Name	<u>Starts</u>
1. Ronde Barber, 1997-2012	232
2. Derrick Brooks, 1995-2008	221
3. Paul Gruber, 1988-99	183
4. Tony Mayberry, 1990-99	145
5. Mike Alstott, 1996-2007	137
5. Lavonte David, 2012-Pre	s. 137



#### **COLLEGE:**

- X Started all 27 games he played in at Nebraska (2010-11), recording 285 tackles, 28 tackles for loss, 11.5 sacks, two interceptions, 12 passes defensed, three forced fumbles and two fumbles recovered.
- X In 2011, earned first-team All-American honors from the American Football Coaches Association, CBS and ESPN.
- X Also earned first-team All-Big Ten accolades (coaches, media, ESPN.com, Yahoo.com, Phil Steele).
- X Was a finalist for the Butkus Award (Top Linebacker), semifinalist for the Chuck Bednarik Award (Top Defensive Player) and semifinalist for the Lott Trophy (Top Defensive IMPACT Player) in 2011.
- X Named the 2011 Butkus-Fitzgerald Big Ten Linebacker of the Year and Nebraska team MVP.
- X 2011 Guy Chamberlin Award Winner for his play and contributions to the betterment of the University of Nebraska football team.
- X As a senior, led Nebraska with 133 tackles and ranked third in the Big Ten in tackles per game.
- X Also led Nebraska in tackles for loss (13.0), sacks (5.5), interceptions (2), forced fumbles (2) and fumble recoveries (2) in 2011.
- X In 2010, set a school record with 152 tackles.
- X His 285 career tackles rank fourth in school history, and most by a two-year player.
- X Recorded a career-high 19 tackles in one game against South Dakota State, the seventh-most in school history.
- X Was named first-team All-American (Rivals.com and CBS), unanimous firstteam Big 12 and Big 12 Newcomer of

the Year, as selected by the coaches, in 2010.

- X Prior to his time at Nebraska, led Fort Scott Community College (Fort Scott, Kansas) to the Junior College National Championship Game, while ranking among the conference's leaders in tackles and tackles for loss.
- X Was named Defensive MVP of the JUCO National Championship Game.
- X Two-time first-team All-Jayhawk Conference selection and a Region VI All-American in 2009.
- X During his first season at Fort Scott, led the Jayhawk Conference with 93 tackles.
- X Majored in criminology and criminal justice.

### **COMMUNITY:**

- X In 2020, supported Big Brothers, Big Sisters as part of the NFL's My Cause, My Cleats initiative.
- X David participated in the 7th Annual Cut for a Cure with the National Pediatric Cancer Foundation and helped raise \$100,000.
- X As a national ambassador for Big Brother Big Sister, Lavonte hosted his 4th annual bowling event benefiting the organization in 2019.
- X David coordinated with teammates to help donate weekly meals from local businesses to Metropolitan Ministries, helping feed those in need during COVID-19.
- X In October 2016, joined teammates and the entire Buccaneers business operations staff for the team's "Hometown Huddle", helping to refurbish the Sulphur Springs K-8 School and Community Center and interact with students.





- X In June 2016, was named a national ambassador and BIG Champion for Big Brothers Big Sisters of America, with the mission of creating more matches between children and caring, adult mentors across the United States.
- X In May 2016, helped dedicate a Buccaneers Academy at Bevis Elementary School, which was awarded a Fitness Zone and also presented with a special assembly and P.E. equipment for winning the 2016 Play 60 Challenge.
- X In November 2015 and 2016, hosted a bowling event to benefit Big Brothers Big Sisters of Tampa Bay.
- X In July 2015, hosted his inaugural free backpack and school supply donation to youth in his hometown of Miami, FL.
- X In June 2015, had his head shaved by children battling cancer as part of the Buccaneers Cut for a Cure to raise funds and awareness for the Pediatric Cancer Foundation.
- X Paired up with United Way volunteers and students to install a "Learning Garden" at Edison Elementary in October 2013 and at Davis Elementary in September 2015.
- X Led students through football drills and promoted the importance of health and fitness for the opening of Buccaneers Academy Fitness Zones at Foster Elementary in September 2012 and Sulphur Springs Elementary in December 2012.
- X As a member of the Buccaneers Rookie Club in 2012, visited youth at All Children's Hospital in St. Petersburg and sang holiday carols to residents at Westminster Palms retirement home, visited MacDill Air Force Base to thank civilian workers and active duty military for their service, helped host a lunch for service members at Coast Guard

Air Station Clearwater and visited veterans recovering from injury and illness at Bay Pines VA Hospital, hosted an educational scavenger hunt for children from the Boys & Girls Clubs of Tampa Bay at Busch Gardens Tampa, and greeted patients at St. Joseph's Children's Hospital in May 2012.

X Volunteered time while at Nebraska with team hospital visits and the Husker Heroes program.

#### **PERSONAL:**

- X Attended Northwestern High School (Miami, Florida).
- X Won back-to-back Florida state titles in 2006 and 2007, while finishing with undefeated records both years.
- X Son of the late Lynette David.
- X Born Lavonte David on January 23, 1990, in Miami, Florida.

## **DAVID'S CAREER STATISTICS**

																		sт	
				Та	ckle	s				INT				Fu	ımbl	es	Т	ack	les
Year	Team	GP	GS	Т	S	Α	Sk	Yds	No	Yds	Lg	TD	PD	FF	FR	Yds	т	S	Α
2012	Tampa Bay	16	16	139	112	27	2.0	14.0	1	27	27	0	5	0	0	0	0	0	0
2013	Tampa Bay	16	16	144	106	38	7.0	52.5	5	87	32	0	9	2	1	0	1	1	0
2014	Tampa Bay	14	14	146	101	45	1.0	4.0	0	0	0	0	4	4	1	0	0	0	0
2015	Tampa Bay	16	16	147	85	62	3.0	17.0	3	19	20	1	13	2	2	0	0	0	0
2016	Tampa Bay	16	16	87	67	20	5.0	39.0	1	15	15t	1	4	4	2	53	0	0	0
2017	Tampa Bay	13	13	101	76	25	0.0	0.0	0	0	0	0	1	5	5	21	0	0	0
2018	Tampa Bay	14	14	120	94	26	3.5	14.5	0	0	0	0	2	1	2	0	0	0	0
2019	Tampa Bay	16	16	121	81	41	1.0	14.0	1	26	26	0	7	3	1	0	1	1	0
2020	Tampa Bay	16	16	117	82	35	1.5	15.0	1	-5	-5	0	6	3	2	0	0	0	0
NFL To	otals	137	137	1,123	804	319	24.0	170.0	12	169	32	2	51	24	16	74	2	2	0
Playof	fis																	ST	
				Та	ackle	əs				INT				Fu	ımbl	es	Т	ack	les
Year	Team	GP	GS	т	S	Α	Sk	Yds	No	Yds	Lg	TD	PD	FF	FR	Yds	т	S	Α
2020	Tampa Bay	1	1	9	8	1	1.0	11.0	0	0	0	0	0	0	0	0	0	0	0
Posts	eason	1	1	9	8	1	1.0	11.0	0	0	0	0	0	0	0	0	0	0	0

### **SINGLE-GAME HIGHS**

Tackles: 16, at Oakland, 11/4/12 Sacks: 2.0, twice, last vs. Carolina, 11/17 Interceptions: 2, twice, last at Philadelphia, 11/22/15 INT-TD: 1, twice, last at San Diego, 12/4/16 Passes Defensed: 2, eight times, last at Denver, 9/27/20 Safeties: 1, vs. Miami, 11/11/13 Forced Fumbles: 2, at Arizona, 10/15/17 Fumble Recoveries: 2, at Carolina, 1/3/16 FR-TD: 1, at Arizona, 10/15/17

## **DAVID'S GAME-BY-GAME STATISTICS**

TACKLES         INTERCEPTIONS         FUMBLES         TACKLES           DATE         OPP         T         S         A         TFL         SK YDS         PH         NO YDS         LG         TD         FF         FR         YDS         T         S         A           Sept. 13         @NO         11         7         4         2         0.0         0.0         1         0 <t< th=""><th>0000</th><th></th><th></th><th></th><th></th><th></th><th></th><th></th><th></th><th></th><th></th><th></th><th></th><th></th><th></th><th></th><th></th><th></th><th></th><th></th></t<>	0000																			
DATE         OPP         T         S         A         TFL         SK YDS         QH         NO YDS         LG         TD         PD         FF         FR         YDS         T         S         A           Sept. 13         @NO         11         7         4         2         0.0         0.0         1         0	2020		та	CKI	EC					IN	TEDO	Ерт		2		IMP		та	ST	
Sept. 20       CAR       9       7       2       0       0.0       0.0       0       0       0       0       1       1       0       0       0       0       0       0       0       1       1       0	DATE	OPP				TFL	SK	YDS	QН					-						A
Sept. 20       CAR       9       7       2       0       0.0       0       0       0       0       1       1       0       0       0       0         Sept. 27       @DEN       4       2       2       0       0.0       0	Sept. 13	@NO	11	7	4	2	0.0	0.0	1	0	0	0	0	0	0	0	0	0	0	0
Oct. 4       LAC       10       9       1       1       0.0       0       0       0       1       0       0       0       0       0       1       0       0       0       0       0       1       0 <td< td=""><td>Sept. 20</td><td>CAR</td><td>9</td><td>7</td><td>2</td><td>0</td><td>0.0</td><td>0.0</td><td>0</td><td>0</td><td>0</td><td>0</td><td>0</td><td>0</td><td>1</td><td>1</td><td>0</td><td>0</td><td>0</td><td>0</td></td<>	Sept. 20	CAR	9	7	2	0	0.0	0.0	0	0	0	0	0	0	1	1	0	0	0	0
Oct. 8       @CHI       5       3       2       0       0.0       0.0       <	Sept. 27	@DEN	4	2	2	0	0.0	0.0	0	1	-5	-5	0	2	0	0	0	0	0	0
Oct. 18       GB       8       6       2       2       1.5       15.0       2       0       <	Oct. 4	LAC	10	9	1	1	0.0	0.0	0	0	0	0	0	1	0	0	0	0	0	0
Oct. 25       @LV       8       7       1       0       0.0       0 <td< td=""><td>Oct. 8</td><td>@CHI</td><td>5</td><td>3</td><td>2</td><td>0</td><td>0.0</td><td>0.0</td><td>0</td><td>0</td><td>0</td><td>0</td><td>0</td><td>0</td><td>0</td><td>0</td><td>0</td><td>0</td><td>0</td><td>0</td></td<>	Oct. 8	@CHI	5	3	2	0	0.0	0.0	0	0	0	0	0	0	0	0	0	0	0	0
Nov. 2       @NYG 5       3       2       0       0.0       0.0       0       0       0       1       0	Oct. 18	GB	8	6	2	2	1.5	15.0	2	0	0	0	0	0	0	0	0	0	0	0
Nov. 8       NO       7       4       3       1       0.0       0.0       0       0       0       0       0       1       0.0       0       0       0       0       1       0       <	Oct. 25	@LV	8	7	1	0	0.0	0.0	0	0	0	0	0	0	0	0	0	0	0	0
Nov. 15       @CAR       6       5       1       1       0.0       0.0       0	Nov. 2	@NYG	5	3	2	0	0.0	0.0	0	0	0	0	0	1	0	0	0	0	0	0
Nov. 23       LAR       9       8       1       3       0.0       0.0       0       0       0       1       0       <	Nov. 8	NO	7	4	3	1	0.0	0.0	0	0	0	0	0	0	0	1	0	0	0	0
Nov. 29       KC       8       6       2       0       0.0       0	Nov. 15	@CAR	6	5	1	1	0.0	0.0	0	0	0	0	0	0	0	0	0	0	0	0
Dec. 13       MIN       9       5       4       0       0.0       0       0       0       0       1       0 <td< td=""><td>Nov. 23</td><td>LAR</td><td>9</td><td>8</td><td>1</td><td>3</td><td>0.0</td><td>0.0</td><td>0</td><td>0</td><td>0</td><td>0</td><td>0</td><td>1</td><td>0</td><td>0</td><td>0</td><td>0</td><td>0</td><td>0</td></td<>	Nov. 23	LAR	9	8	1	3	0.0	0.0	0	0	0	0	0	1	0	0	0	0	0	0
Dec. 20       @ATL       5       3       2       1       0.0       0.0       0	Nov. 29	KC	8	6	2	0	0.0	0.0	0	0	0	0	0	0	0	0	0	0	0	0
Dec. 27       @DET       5       2       3       0       0.0       0       0       0       0       1       0 <t< td=""><td>Dec. 13</td><td>MIN</td><td>9</td><td>5</td><td>4</td><td>0</td><td>0.0</td><td>0.0</td><td>0</td><td>0</td><td>0</td><td>0</td><td>0</td><td>1</td><td>0</td><td>0</td><td>0</td><td>0</td><td>0</td><td>0</td></t<>	Dec. 13	MIN	9	5	4	0	0.0	0.0	0	0	0	0	0	1	0	0	0	0	0	0
Jan. 3         ATL         8         5         3         1         0.0         0.0         0         0         0         1         0 </td <td>Dec. 20</td> <td>@ATL</td> <td>5</td> <td>3</td> <td>2</td> <td>1</td> <td>0.0</td> <td>0.0</td> <td>0</td>	Dec. 20	@ATL	5	3	2	1	0.0	0.0	0	0	0	0	0	0	0	0	0	0	0	0
TOTALS         117 82 35         12         1.5 15.0         1         1         -5         0         6         3         2         0 <td>Dec. 27</td> <td>@DET</td> <td>5</td> <td>2</td> <td>З</td> <td>0</td> <td>0.0</td> <td>0.0</td> <td>0</td> <td>0</td> <td>0</td> <td>0</td> <td>0</td> <td>0</td> <td>1</td> <td>0</td> <td>0</td> <td>0</td> <td>0</td> <td>0</td>	Dec. 27	@DET	5	2	З	0	0.0	0.0	0	0	0	0	0	0	1	0	0	0	0	0
PLAYOFFS Jan. 9 @WAS 9 8 1 1 1.0 11.0 0 0 0 0 0 0 0 0 0 0 0 0 0	Jan. 3	ATL	8	5	3	1	0.0	0.0	0	0	0	0	0	0	1	0	0	0	0	0
Jan. 9 @WAS 9 8 1 1 1.0 11.0 0 0 0 0 0 0 0 0 0 0 0 0	TOTALS		117	82	35	12	1.5	15.0	1	1	-5	-5	0	6	3	2	0	0	0	0
	PLAYOF	s																		
	Jan. 9	@WAS	9	8	1	1	1.0	11.0	0	0	0	0	0	0	0	0	0	0	0	0
	TOTALS		9	8	1	1	1.0	11.0	0	0	0	0	0	0	0	0	0	0	0	0

2019																	ST	
		TA	СКІ	.ES				IN'	TERC	EPT	ION	S	FU	MB	LES	TA	СКІ	.ES
DATE	OPP	т	S	Α	TFL	SK YDS	QH	NO	YDS	LG	TD	PD	FF	FR	YDS	т	S	Α
Sept. 8	SF	7	6	1	1	0.0 0.0	0	0	0	0	0	0	0	0	0	0	0	0
Sept. 12	@CAR	7	2	5	0	0.0 0.0	0	0	0	0	0	0	0	0	0	0	0	0
Sept. 22	NYG	9	4	5	0	0.0 0.0	1	0	0	0	0	1	0	0	0	0	0	0
Sept. 29	@LAR	7	4	З	0	0.0 0.0	2	1	26	26	0	1	0	0	0	0	0	0
Oct. 6	@NO	5	5	0	0	0.0 0.0	1	0	0	0	0	1	0	0	0	0	0	0
Oct. 13	CAR	6	5	1	1	0.0 0.0	0	0	0	0	0	0	0	0	0	0	0	0
Oct. 27	@TEN	12	6	6	1	0.0 0.0	0	0	0	0	0	1	0	0	0	0	0	0
Nov. 3	@SEA	8	5	3	2	1.0 14.0	1	0	0	0	0	0	0	0	0	1	1	0
Nov. 10	ARI	8	6	2	1	0.0 0.0	0	0	0	0	0	0	1	1	0	0	0	0
Nov. 17	NO	6	5	1	0	0.0 0.0	0	0	0	0	0	0	0	0	0	0	0	0
Nov. 24	@ATL	8	6	2	1	0.0 0.0	0	0	0	0	0	1	0	0	0	0	0	0
Dec. 1	@JAC	7	4	3	1	0.0 0.0	0	0	0	0	0	1	0	0	0	0	0	0
Dec. 8	IND	6	З	3	0	0.0 0.0	1	0	0	0	0	1	0	0	0	0	0	0
Dec. 15	@DET	9	7	2	2	0.0 0.0	0	0	0	0	0	1	1	0	0	0	0	0
Dec. 21	HOU	10	8	2	0	0.0 0.0	1	0	0	0	0	1	1	0	0	0	0	0
Dec. 29	ATL	7	5	2	0	0.0 0.0	0	0	0	0	0	0	0	0	0	0	0	0
TOTALS		121	81	40	10	1.0 14.0	7	1	26	26	0	7	3	1	0	1	1	0

2018																		ST	
		ТА	СКІ	LES					IN	TERC	EPT	ION	5	FU	MB	LES	TA	CKL	ES
DATE	OPP	т	S	Α	TFL	SK	YDS	QH	NO	YDS	LG	TD	PD	FF	FR	YDS	т	S	Α
Sept. 9	@NO	9	6	3	0	0.0	0.0	0	0	0	0	0	0	0	0	0	0	0	0
Sept. 16	PHI	9	6	3	0	0.0	0.0	0	0	0	0	0	1	0	1	0	0	0	0
Sept. 24	PIT	9	8	1	3	0.0	0.0	0	0	0	0	0	0	0	0	0	0	0	0
Sept. 30	@CHI	7	7	0	1	0.0	0.0	1	0	0	0	0	0	0	0	0	0	0	0
Oct. 14	@ATL	6	6	0	1	0.0	0.0	1	0	0	0	0	0	0	0	0	0	0	0
Oct. 21	CLE	8	7	1	2	0.0	0.0	0	0	0	0	0	0	1	0	0	0	0	0
Oct. 28	@CIN	8	З	5	2	0.0	0.0	0	0	0	0	0	0	0	0	0	0	0	0
Nov. 4	@CAR	8	6	2	0	0.5	4.5	1	0	0	0	0	0	0	0	0	0	0	0
Nov. 11	WAS	7	7	0	0	0.0	0.0	0	0	0	0	0	0	0	0	0	0	0	0
Nov. 18	@NYG							l.	nactiv	/e									
Nov. 25	SF							l.	nactiv	/e									
Dec. 2	CAR	12	9	3	1	1.0	7.0	1	0	0	0	0	1	0	0	0	0	0	0
Dec. 9	NO	10	9	1	0	0.0	0.0	0	0	0	0	0	0	0	0	0	0	0	0
Dec. 16	@BAL	12	10	2	1	2.0	3.0	З	0	0	0	0	0	0	1	0	0	0	0
Dec. 23	@DAL	5	З	2	2	0.0	0.0	0	0	0	0	0	0	0	0	0	0	0	0
Dec. 30	ATL	10	7	3	0	0.0	0.0	0	0	0	0	0	0	0	0	0	0	0	0
TOTALS		120	94	26	13	3.5	14.5	7	0	0	0	0	2	1	2	0	0	0	0

2017																		ST	
		ТА	СКІ	.ES					IN	TERC	EPT	ION	S	FU	МВ	LES	ТА	СКІ	.ES
DATE	OPP	т	S	Α	TFL	SK	YDS	QH	NO	YDS	LG	TD	PD	FF	FR	YDS	т	S	Α
Sept. 17	CHI	9	8	1	1	0.0	0.0	0	0	0	0	0	0	0	1	0	0	0	0
Sept. 24	@MIN	7	4	з	1	0.0	0.0	1	0	0	0	0	0	0	0	0	0	0	0
Oct. 1	NYG							l.	nactiv	/e									
Oct. 5	NE																		
Oct. 15	@ARI	з	з	0	1	0.0	0.0	0	0	0	0	0	0	2	1	21	0	0	0
Oct. 22	@BUF	14	12	2	0	0.0	0.0	0	0	0	0	0	0	1	1	0	0	0	0
Oct. 29	CAR	3	3	0	0	0.0	0.0	0	0	0	0	0	0	0	0	0	0	0	0
Nov. 5	@NO	7	6	1	1	0.0	0.0	0	0	0	0	0	1	1	0	0	0	0	0
Nov. 12	NYJ	8	7	1	2	0.0	0.0	0	0	0	0	0	0	0	1	0	0	0	0
Nov. 19	@MIA	7	4	з	0	0.0	0.0	1	0	0	0	0	0	0	0	0	0	0	0
Nov. 26	@ATL	6	4	2	1	0.0	0.0	1	0	0	0	0	0	0	0	0	0	0	0
Dec. 3	@GB	7	5	2	0	0.0	0.0	0	0	0	0	0	0	0	0	0	0	0	0
Dec. 10	DET	13	12	1	0	0.0	0.0	0	0	0	0	0	0	1	1	0	0	0	0
Dec. 18	ATL							l.	nactiv	/e									
Dec. 24	@CAR	11	з	8	0	0.0	0.0	0	0	0	0	0	0	0	0	0	0	0	0
Dec. 31	NO	6	5	1	1	0.0	0.0	0	0	0	0	0	0	0	0	0	0	0	0
TOTALS		101	76	25	8	0.0	0.0	3	0	0	0	0	1	5	5	21	0	0	0

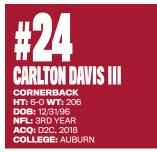
2016																	ST	
		TA	СКІ	ES				IN'	<b>FERC</b>	EPTI	<b>ON</b>	S	FU	MB	LES	TA	CKL	ES
DATE	OPP	Т	S	Α	TFL	SK YDS	QH	NO	YDS	LG	TD	PD	FF	FR	YDS	Т	S	Α
Sept. 11	@ATL	8	6	2	3	0.0 0.0	0	0	0	0	0	0	0	0	0	0	0	0
Sept. 18	@ARI	0	0	0	0	0.0 0.0	2	0	0	0	0	0	0	0	0	0	0	0
Sept. 25	LA	8	7	1	2	1.0 7.0	1	0	0	0	0	1	1	0	0	0	0	0
Oct. 2	DEN	5	4	1	0	0.0 0.0	0	0	0	0	0	0	0	0	0	0	0	0
Oct. 10	@CAR	5	1	4	0	0.0 0.0	0	0	0	0	0	0	0	0	0	0	0	0
Oct. 23	@SF	8	7	1	1	0.0 0.0	0	0	0	0	0	1	1	0	0	0	0	0
Oct. 30	OAK	6	6	0	1	0.0 0.0	0	0	0	0	0	0	0	0	0	0	0	0
Nov. 3	ATL	4	4	0	з	0.0 0.0	0	0	0	0	0	0	0	0	0	0	0	0
Nov. 13	CHI	2	1	1	1	0.0 0.0	0	0	0	0	0	0	0	0	0	0	0	0
Nov. 20	@KC	4	з	1	0	0.0 0.0	0	0	0	0	0	0	1	0	0	0	0	0
Nov. 27	SEA	7	5	2	0	0.0 0.0	0	0	0	0	0	0	1	1	53	0	0	0
Dec. 4	@SD	з	2	1	0	0.0 0.0	0	1	15	15t	1	2	0	0	0	0	0	0
Dec. 11	NO	5	5	0	1	0.0 0.0	0	0	0	0	0	0	0	0	0	0	0	0
Dec. 18	@DAL	9	5	4	1	1.0 6.0	1	0	0	0	0	0	0	1	0	0	0	0
Dec. 24	@NO	7	6	1	1	1.0 4.0	1	0	0	0	0	0	0	0	0	0	0	0
Jan. 1	CAR	6	5	1	3	2.0 22.0	2	0	0	0	0	0	0	0	0	0	0	0
TOTALS		87	67	20	17	5.039.0	7	1	15	15t	1	4	4	2	53	0	0	0

2015																	ST	
		ТА	СКІ	.ES				IN	TERC	EPT	ION	S	FU	JMB	LES	TA	CKL	.ES
DATE	OPP	т	S	Α	TFL	SK YDS	QH	NO	YDS	LG	TD	PD	FF	FR	YDS	Т	S	A
Sept. 13	TEN	5	з	2	0	0.0 0.0	0	0	0	0	0	0	1	0	0	0	0	0
Sept. 20	@NO	8	4	4	0	0.0 0.0	0	0	0	0	0	2	0	0	0	0	0	0
Sept. 27	@HOU	15	з	12	1	0.0 0.0	0	0	0	0	0	0	0	0	0	0	0	0
Oct. 4	CAR	6	з	з	0	0.0 0.0	0	0	0	0	0	1	0	0	0	0	0	0
Oct. 11	JAC	10	8	2	1	1.0 4.0	1	0	0	0	0	1	0	0	0	0	0	0
Oct. 25	@WAS	9	6	З	0	0.0 0.0	0	0	0	0	0	0	0	0	0	0	0	0
Nov. 1	@ATL	5	з	2	1	0.0 0.0	0	0	0	0	0	1	0	0	0	0	0	0
Nov. 8	NYG	11	6	5	0	0.0 0.0	0	0	0	0	0	0	0	0	0	0	0	0
Nov. 15	DAL	12	5	7	1	1.0 3.0	1	0	0	0	0	1	0	0	0	0	0	0
Nov. 22	@PHI	6	6	0	0	0.0 0.0	0	2	24	20	1	2	0	0	0	0	0	0
Nov. 29	@IND	7	4	з	0	0.0 0.0	1	0	0	0	0	1	0	0	0	0	0	0
Dec. 6	ATL	11	6	5	2	0.0 0.0	0	1	-5	-5	0	1	0	0	0	0	0	0
Dec. 13	NO	13	10	З	1	0.0 0.0	0	0	0	0	0	2	0	0	0	0	0	0
Dec. 17	@STL	8	6	2	1	0.0 0.0	1	0	0	0	0	0	0	0	0	0	0	0
Dec. 27	CHI	9	8	1	1	0.0 0.0	0	0	0	0	0	1	0	0	0	0	0	0
Jan. 3	@CAR	12	4	8	1	1.0 10.0	1	0	0	0	0	0	1	2	0	0	0	0
TOTALS		147	85	62	10	3.0 17.0	5	3	19	20	1	13	2	2	0	0	0	0

2014																		ST	
		TA	СКІ	.ES					IN	TERC	EPT	ION	S	FU	IMB	LES	TA	СКІ	ES
DATE	OPP	Т	S	Α	TFL	SK	YDS	QH	NO	YDS	LG	TD	PD	FF	FR	YDS	т	S	Α
Sept. 7	CAR	10	9	1	2	0.0	0.0	1	0	0	0	0	0	0	0	0	0	0	0
Sept. 14	STL	7	5	2	2	0.0	0.0	0	0	0	0	0	0	0	0	0	0	0	0
Sept. 18	@ATL	9	7	2	1	0.0	0.0	0	0	0	0	0	1	1	1	0	0	0	0
Sept. 28	@PIT	12	10	2	3	0.0	0.0	0	0	0	0	0	0	1	0	0	0	0	0
Oct. 5	@NO	14	10	4	2	0.0	0.0	0	0	0	0	0	1	0	0	0	0	0	0
Oct. 12	BAL	14	10	4	1	0.0	0.0	0	0	0	0	0	0	0	0	0	0	0	0
Oct. 26	MIN	14	9	5	3	0.0	0.0	0	0	0	0	0	0	0	0	0	0	0	0
Nov. 2	@CLE	9	3	6	0	0.0	0.0	0	0	0	0	0	0	0	0	0	0	0	0
Nov. 9	ATL	14	10	4	0	0.0	0.0	0	0	0	0	0	0	0	0	0	0	0	0
Nov. 16	@WAS	13	8	5	0	0.0	0.0	1	0	0	0	0	0	0	0	0	0	0	0
Nov. 23	@CHI							1	nactiv	/e									
Nov. 30	CIN							1	nactiv	/e									
Dec. 7	@DET	5	4	1	0	0.0	0.0	0	0	0	0	0	1	0	0	0	0	0	0
Dec. 14	@CAR	12	6	6	2	1.0	4.0	1	0	0	0	0	1	1	0	0	0	0	0
Dec. 21	GB	8	7	1	1	0.0	0.0	0	0	0	0	0	0	0	0	0	0	0	0
Dec. 28	NO	5	з	2	0	0.0	0.0	0	0	0	0	0	0	1	0	0	0	0	0
TOTALS		146	101	45	17	1.0	4.0	3	0	0	0	0	4	4	1	0	0	0	0

2013																	ST	
		TA	СКІ	.ES				IN'	TERC	EPT	ION	S	FU	JMB	LES	TA	СКІ	.ES
DATE	OPP	Т	S	Α	TFL	SK YDS	QH	NO	YDS	LG	TD	PD	FF	FR	YDS	т	S	Α
Sept. 8	@NYJ	9	4	5	2	2.0 7.0	1	1	7	7	0	2	0	0	0	0	0	0
Sept. 15	NO	6	4	2	1	1.5 10.0	3	0	0	0	0	1	0	0	0	0	0	0
Sept. 22	@NE	9	8	1	2	0.5 4.5	1	0	0	0	0	0	0	0	0	0	0	0
Sept. 29	ARI	5	3	2	0	0.0 0.0	0	0	0	0	0	1	0	0	0	1	1	0
Oct. 13	PHI	9	9	0	1	1.0 9.0	2	0	0	0	0	0	0	0	0	0	0	0
Oct. 20	@ATL	10	10	0	з	0.0 0.0	0	0	0	0	0	1	0	0	0	0	0	0
Oct. 24	CAR	12	9	з	2	1.0 12.0	1	0	0	0	0	0	0	0	0	0	0	0
Nov. 3	@SEA	11	5	6	0	0.0 0.0	0	0	0	0	0	0	0	0	0	0	0	0
Nov. 11	MIA	7	4	3	2	0.0 0.0	1	0	0	0	0	0	0	0	0	0	0	0
Nov. 17	ATL	9	5	4	1	0.0 0.0	0	0	0	0	0	0	0	0	0	0	0	0
Nov. 24	@DET	12	9	з	0	0.0 0.0	0	1	7	7	0	1	1	0	0	0	0	0
Dec. 1	@CAR	8	4	4	1	0.0 0.0	0	1	16	16	0	1	0	0	0	0	0	0
Dec. 8	BUF	9	8	1	2	1.0 10.0	2	2	57	32	0	2	0	0	0	0	0	0
Dec. 15	SF	10	9	1	0	0.0 0.0	0	0	0	0	0	0	1	0	0	0	0	0
Dec. 22	@STL	11	10	1	2	0.0 0.0	1	0	0	0	0	0	0	1	0	0	0	0
Dec. 29	@NO	7	5	2	1	0.0 0.0	0	0	0	0	0	0	0	0	0	0	0	0
TOTALS		144	106	38	20	7.0 52.5	12	5	87	32	0	9	2	1	0	1	1	0

2012																	ST	
		ТА	СКІ	LES				IN	TERC	EPT	ION	5	FU	MB	LES	TA	CKL	ES
DATE	OPP	т	S	Α	TFL	SK YDS	QH	NO	YDS	LG	TD	PD	FF	FR	YDS	Т	S	Α
Sept. 9	CAR	6	4	2	0	0.0 0.0	0	0	0	0	0	0	0	0	0	0	0	0
Sept. 16	@NYG	8	7	1	2	0.0 0.0	0	0	0	0	0	0	0	0	0	0	0	0
Sept. 23	@DAL	5	5	0	1	0.0 0.0	0	0	0	0	0	0	0	0	0	0	0	0
Sept. 30	WAS	14	12	2	3	0.0 0.0	0	0	0	0	0	0	0	0	0	0	0	0
Oct. 14	KC	8	5	з	1	0.0 0.0	0	0	0	0	0	0	0	0	0	0	0	0
Oct. 21	NO	8	6	1	2	0.0 0.0	0	0	0	0	0	1	0	0	0	0	0	0
Oct. 25	@MIN	2	1	1	0	0.0 0.0	0	0	0	0	0	0	0	0	0	0	0	0
Nov. 4	@OAK	16	14	2	2	0.0 0.0	0	0	0	0	0	0	0	0	0	0	0	0
Nov. 11	SD	14	13	1	1	0.0 0.0	0	0	0	0	0	0	0	0	0	0	0	0
Nov. 18	@CAR	9	6	3	1	0.0 0.0	0	0	0	0	0	0	0	0	0	0	0	0
Nov. 25	ATL	8	7	1	1	0.0 0.0	0	0	0	0	0	0	0	0	0	0	0	0
Dec. 2	@DEN	10	7	з	3	0.0 0.0	0	1	27	27	0	2	0	0	0	0	0	0
Dec. 9	PHI	9	7	2	0	1.0 0.0	2	0	0	0	0	0	0	0	0	0	0	0
Dec. 16	@NO	7	4	З	1	0.0 0.0	0	0	0	0	0	0	0	0	0	0	0	0
Dec. 23	STL	9	9	0	1	0.0 0.0	0	0	0	0	0	1	0	0	0	0	0	0
Dec. 30	@ATL	6	5	1	1	1.0 14.0	2	0	0	0	0	1	0	0	0	0	0	0
TOTALS		139	112	27	20	2.0 14.0	4	1	27	27	0	5	0	0	0	0	0	0



X Selected in the second round (63rd overall) of the 2018 NFL Draft by the Buccaneers.

### **CAREER HIGHLIGHTS:**

- X Has started 40-of-41 regular season games he has played, totaling 167 tackles, including seven for loss, five interceptions, 41 passes defensed, two forced fumbles and two fumble recoveries.
- X Started one postseason game, recording nine tackles and two passes defensed.
- X Over the past two seasons, has recorded 37 passes defensed, the most in the NFL during that span. Also leads the league in games with multiple passes defensed (11).
- X He is one of only six players to have multiple games of four-or-more passes defensed, along with teammate Jamel Dean.
- X Tallied 19 passes defensed in 2019, the second-most in the league and the most by a Buccaneers player since 2016.
- X Recorded first career interception (Matt Ryan) among his career-high five passes defensed in win at Atlanta (11/24).
- X Registered a career-high seven tackles twice (9/12/19 at Carolina; 9/29/19 at L.A. Rams).

## 2019-20 NFL PASSES DEFENSED LEADERS

Name (Team)	PD
1. Carlton Davis (TB)	37
2. Jaire Alexander (GB)	30
2. James Bradberry (NYG)	30
2. Joe Haden (PIT)	29
2. Denzel Ward (CLE)	29



- X Recorded first career forced fumble at Dallas Cowboys (12/23/18).
- X Recovered first career fumble vs. Philadelphia (9/16/18).
- X Started in NFL debut at New Orleans (9/9/18).

### **2020 HIGHLIGHTS:**

- X Tampa Bay's defense led the league in rushing yards allowed per game (80.6) and yards allowed per rush (3.60), while ranking sixth in yards allowed per play (5.12), sixth in yards allowed per game (327.1), ranking tied for second in tackles for loss (91), tied for fourth in sacks (48.0) and tied for fifth in takeaways (25).
- X Finished the season ranked second in the NFL in passes defensed (18), while tying for the fifth-most interceptions (four) in the league.
- X Started all 14 games he played in, recording 68 tackles (three for loss), 18 passes defensed and four interceptions (returned 42 yards).
- X Started at New Orleans (9/13), recording four tackles and helping hold Saints WR Michael Thomas to 17 receiving yards, the second-lowest total of his career.
- X Against Carolina (9/20), intercepted Panthers QB Teddy Bridgewater in the fourth quarter to help set up a Buccaneers field goal. One of two passes defensed on the day, to go along with four tackles (one for loss).
- X Registered three tackles (one for loss) at Denver (9/27) and was part of a defense that limited the Broncos to just 226 net yards.
- X Notched his second interception of the season in the final minutes of a win against L.A. Chargers (10/4), helping seal the Buccaneers victory. One of two passes defensed on the day.

- X On Thursday Night Football at Chicago (10/8), tallied seven tackles and two passes defensed, including an interception.
- X Davis is the first Buccaneers player to post interceptions in consecutive games since 2016 (Keith Tandy, 12/4/16 at San Diego-12/11/16 vs. New Orleans).
- X His three interceptions are the most by a Buccaneers player through five games since 2010 (Aqib Talib).
- X Against Green Bay (10/18), recorded six tackles and four passes defensed, including a deflection that was intercepted by safety Mike Edwards and returned to the Packers two-yard line, setting up a Buccaneers touchdown. Green Bay finished the game with 107 net passing yards.
- X Davis was part of a defense that limited the Packers to just 201 net yards, the fewest allowed by a Buccaneers defense since 2010. Packers QB Aaron Rodgers posted a quarterback rating of 35.4, the third-lowest single-game mark of his career.
- X Recorded three tackles and a pass defensed at Las Vegas (10/25).
- X On Monday Night Football at New York Giants (11/2), recorded his fourth interception of the season, picking off Giants QB Daniel Jones in the third quarter to help set up a Buccaneers scoring drive. One of two passes defensed on the game.
- X Matched a career high in tackles against New Orleans (11/8), with seven.
- X Recorded three tackles and one pass defensed at Carolina (11/15), and was part of a defense that held the Panthers to just 187 net yards of offense, including

### 2020 NFL INTERCEPTION LEADERS

Name (Team)	INT
1. Xavien Howard (MIA)	10
2. J.C. Jackson (NE)	9
3. Tyrann Mathieu (KC)	6
4. Quandre Diggs (SEA)	5
4. Justin Simmons (DEN)	5
4. Harrison Smith (MIN)	5
7. Carlton Davis (TB)	4
5. Eight others tied with four	



just 35 yards in the second half - the fewest allowed by a Buccaneers defense in the second half dating back to at least 2000.

- X Recorded five tackles against L.A. Rams (11/23).
- X Tallied five tackles and two passes defensed against Kansas City (11/29).
- X Recorded six tackles and one pass defensed in a Buccnaeers win against Minnesota (12/13).
- X At Atlanta (12/20), registered nine tackles and a pass defensed.
- X Inactive with a groin injury at Detroit (12/26) and vs. Atlanta (1/3/21).
- X Returned to action at Washington (1/9), tying for the team lead in tackles (nine) while adding two passes defensed.

### **COLLEGE:**

- X Started 32-of-38 career games, totaling 138 tackles (4.5 for loss), 33 passes defensed, four interceptions, three forced fumbles and four fumble recoveries.
- X Declared for the NFL Draft following his junior season (2017), when he earned first-team All-American honors from Sports Illustrated, as well as first-team all-Southeastern Conference from the league's coaches, while also earning second-team All-American distinction from the Associated Press, American Football Coaches Association and Walter Camp and second-team All-SEC honors from AP and Phil Steele.
- X Started all 13 games as a junior, recording 36 tackles, 12 passes defensed, one interception, one forced fumble and one fumble recovery.
- X As a sophomore (2016), started 10-of-12 games, tallying 46 tackles (two tackles for loss), 10 passes defensed and a

forced fumble, earning third-team All-SEC selection from Athlon.

- X Named 24/7 Sports Freshman All-American and SEC All-Freshman team as a true freshman (2015) after playing in 13 games with nine starts, registering 56 tackles (two for loss), 11 passes defensed, three interceptions and one forced fumble.
- X Studied in the College of Business.

### **PERSONAL/COMMUNITY:**

- X Attended Miami Norland High School (Miami, Florida).
- X Played in the Semper Fidelis All-American Bowl and was named Class
   6A all-state and first-team All-Dade County.



- X Son of Sonia Mannings. and Carlton Davis II.
- X In 2020, supported Safe & Sound Hillsborough as part of the NFL's My Cause, My Cleats initiative.
- X Davis spent a day at the Juvenile Detention Center in Tampa playing football, eating lunch, and discussing life experiences with kids.

## **DAVIS' CAREER STATISTICS**

																		ST	
Tackles										INT				Fu	umb	es	Т	ack	les
Year	Team	GP	GS	Т	S	Α	Sk	Yds	No	Yds	Lg	TD	PD	FF	FR	Yds	т	S	Α
2018	Tampa Bay	13	12	40	36	4	0.0	0.0	0	0	0	0	4	1	1	0	0	0	0
2019	Tampa Bay	14	14	59	53	6	0.0	0.0	1	0	0	0	19	1	1	6	0	0	0
2020	Tampa Bay	14	14	68	52	16	0.0	0.0	4	42	34	0	18	0	0	0	0	0	0
NFL To Playof		41	40	167	141	26	0.0	0.0	5	42	34	0	41	2	2	6	0	0 ST	0
				Та	ackle	es				INT				Fu	umb	es	Т	ack	les
Year	Team	GP	GS	Т	S	Α	Sk	Yds	No	Yds	Lg	TD	PD	FF	FR	Yds	т	S	Α
2020	Tampa Bay	1	1	9	8	1	0.0	0.0	0	0	0	0	2	0	0	0	0	0	0
Doete	eason	1	1	9	8	1	0.0	0.0	0	0	0	0	2	0	0	0	0	0	0

### **SINGLE-GAME HIGHS**

Tackles: 7, four times, last vs. New Orleans, 11/8/20 Interceptions: 1, five times, last at New York Giants, 11/2/20 Passes Defensed: 5, at Atlanta, 11/24/19 Forced Fumbles: 1, twice, last vs. New Orleans, 11/17/19 Fumble Recoveries: 1, twice, last vs. San Francisco, 9/8/19

## **DAVIS' GAME-BY-GAME STATISTICS**

2020																		ST	
		ТА	СКІ	.ES					IN	TERC	EPT	ION	S	FU	MB	LES	ТА	CKL	ES
DATE	OPP	т	S	Α	TFL	SK	YDS	QH	NO	YDS	LG	TD	PD	FF	FR	YDS	т	S	Α
Sept. 13	@NO	4	4	0	1	0.0	0.0	0	0	0	0	0	0	0	0	0	0	0	0
Sept. 20	CAR	4	2	2	1	0.0	0.0	0	1	2	2	0	2	0	0	0	0	0	0
Sept. 27	@DEN	З	З	0	1	0.0	0.0	0	0	0	0	0	0	0	0	0	0	0	0
Oct. 4	LAC	З	2	1	0	0.0	0.0	0	1	3	3	0	2	0	0	0	0	0	0
Oct. 8	@CHI	7	7	0	0	0.0	0.0	0	1	34	34	0	2	0	0	0	0	0	0
Oct. 18	GB	6	5	1	0	0.0	0.0	0	0	0	0	0	4	0	0	0	0	0	0
Oct. 25	@LV	З	3	0	0	0.0	0.0	0	0	0	0	0	1	0	0	0	0	0	0
Nov. 2	@NYG	З	2	1	0	0.0	0.0	0	1	3	3	0	2	0	0	0	0	0	0
Nov. 8	NO	7	2	5	0	0.0	0.0	0	0	0	0	0	0	0	0	0	0	0	0
Nov. 15	@CAR	З	2	1	0	0.0	0.0	0	0	0	0	0	1	0	0	0	0	0	0
Nov. 23	LAR	5	4	1	0	0.0	0.0	0	0	0	0	0	0	0	0	0	0	0	0
Nov. 29	KC	5	5	0	0	0.0	0.0	0	0	0	0	0	2	0	0	0	0	0	0
Dec. 13	MIN	6	4	2	0	0.0	0.0	0	0	0	0	0	1	0	0	0	0	0	0
Dec. 20	@ATL	9	7	2	0	0.0	0.0	0	0	0	0	0	1	0	0	0	0	0	0
Dec. 27	@DET							li li	nactiv	/e									
Jan. 3	ATL							li	nactiv	/e									
TOTALS		68	52	16	3	0.0	0.0	0	4	42	34	0	18	0	0	0	0	0	0
PLAYOFI																			
Jan. 9	@WAS	9	8	1	0	0.0	0.0	0	0	0	0	0	2	0	0	0	0	0	0
TOTALS		9	8	1	0	0.0	0.0	0	0	0	0	0	2	0	0	0	0	0	0

2019																		ST	
		TA	CKL	ES					IN'	<b>FERC</b>	EPT	ION	S	FU	JMB	LES	TA	СКІ	ES
DATE	OPP	Т	S	Α	TFL	SK	YDS	QH	NO	YDS	LG	TD	PD	FF	FR	YDS	<u> </u>	S	<u>A</u>
Sept. 8	SF	3	2	1	0	0.0	0.0	0	0	0	0	0	0	0	1	6	0	0	0
Sept. 12	@CAR	7	7	0	0	0.0	0.0	0	0	0	0	0	2	0	0	0	0	0	0
Sept. 22	NYG	4	4	0	0	0.0	0.0	0	0	0	0	0	0	0	0	0	0	0	0
Sept. 29	@LAR	7	7	0	2	0.0	0.0	0	0	0	0	0	0	0	0	0	1	1	0
Oct. 6	@NO	5	5	0	0	0.0	0.0	0	0	0	0	0	0	0	0	0	0	0	0
Oct. 13	CAR	2	2	0	0	0.0	0.0	0	0	0	0	0	1	0	0	0	0	0	0
Oct. 27	@TEN	2	1	1	0	0.0	0.0	0	0	0	0	0	3	0	0	0	0	0	0
Nov. 3	@SEA							Dic	l Not l	Play									
Nov. 10	ARI							li li	nactiv	'e									
Nov. 17	NO	2	2	0	0	0.0	0.0	0	0	0	0	0	1	1	0	0	0	0	0
Nov. 24	@ATL	5	5	0	0	0.0	0.0	0	1	0	0	0	5	0	0	0	0	0	0
Dec. 1	@JAC	З	1	2	0	0.0	0.0	0	0	0	0	0	2	0	0	0	0	0	0
Dec. 8	IND	5	5	0	0	0.0	0.0	0	0	0	0	0	3	0	0	0	0	0	0
Dec. 15	@DET	З	3	0	0	0.0	0.0	0	0	0	0	0	1	0	0	0	0	0	0
Dec. 21	HOU	5	4	1	0	0.0	0.0	0	0	0	0	0	0	0	0	0	0	0	0
Dec. 29	ATL	6	5	1	1	0.0	0.0	0	0	0	0	0	1	0	0	0	0	0	0
TOTALS		59	53	6	3	0.0	0.0	0	1	0	0	0	19	1	1	6	1	1	0

2018																		ST	
		TA	CKL	.ES					IN	<b>FERC</b>	EPT	ION	5	FU	IMB	LES	TA	СКІ	ES
DATE	OPP	т	S	Α	TFL	SK	YDS	QH	NO	YDS	LG	TD	PD	FF	FR	YDS	Т	S	Α
Sept. 9	@NO	4	3	1	0	0.0	0.0	0	0	0	0	0	0	0	0	0	0	0	0
Sept. 16	PHI	6	6	0	0	0.0	0.0	0	0	0	0	0	1	0	1	0	0	0	0
Sept. 24	PIT	З	3	0	0	0.0	0.0	0	0	0	0	0	0	0	0	0	0	0	0
Sept. 30	@CHI	З	3	0	0	0.0	0.0	0	0	0	0	0	0	0	0	0	0	0	0
Oct. 14	@ATL							h	nactiv	'e									
Oct. 21	CLE	2	2	0	0	0.0	0.0	0	0	0	0	0	1	0	0	0	0	0	0
Oct. 28	@CIN	2	2	0	0	0.0	0.0	0	0	0	0	0	1	0	0	0	0	0	0
Nov. 4	@CAR	5	4	1	0	0.0	0.0	0	0	0	0	0	0	0	0	0	0	0	0
Nov. 11	WAS	5	3	2	1	0.0	0.0	0	0	0	0	0	0	0	0	0	0	0	0
Nov. 18	@NYG	З	3	0	0	0.0	0.0	0	0	0	0	0	0	0	0	0	0	0	0
Nov. 25	SF	1	1	0	0	0.0	0.0	0	0	0	0	0	0	0	0	0	0	0	0
Dec. 2	CAR							h	nactiv	'e									
Dec. 9	NO							h	nactiv	'e									
Dec. 16	@BAL	2	2	0	0	0.0	0.0	0	0	0	0	0	0	0	0	0	0	0	0
Dec. 23	@DAL	2	2	0	0	0.0	0.0	0	0	0	0	0	0	1	0	0	0	0	0
Dec. 30	ATL	2	2	0	0	0.0	0.0	0	0	0	0	0	1	0	0	0	0	0	0
TOTALS		40	36	4	1	0.0	0.0	0	0	0	0	0	4	1	1	0	0	0	0



X Selected in the sixth round (194th overall) of the 2020 NFL Draft by the Buccaneers.

### **2020 HIGHLIGHTS:**

- X Inactive Weeks 1-11, 14-16.
- X Made NFL debut against Kansas City (11/29), recording a tackle and a quarterback hit on 23 defensive snaps.
- X Played in a reserve role against Atlanta (1/3/21), recording one tackle and one quarterback hit.
- X Played in a reserve role at Washington (1/9).

### **COLLEGE:**

- X Played in 47 career games at Nebraska (2016-19), recording 106 tackles (26 for loss), 13.0 sacks, two forced fumbles, two passes defensed and one fumble recovery.
- X Started all 11 games he played in as a senior (2019), registering 45 tackles (12 for loss), 8.0 sacks and a pass defensed, earning third-team All-Big Ten honors from the league's coaches and honorable mention All-Big Ten distinction from the league's media, while being named the Nebraska Defensive Lineman of the Year.
- X Named honorable mention All-Big Ten as a junior (2018), playing in 12 games, totaling 41 tackles (eight for loss), 3.0 sacks, one forced fumble and one fumble recovery.



- X As a sophomore (2017), played in 12 games, with 15 tackles (four for loss), 2.0 sacks, one forced fumble and a pass defensed.
- X In 2016, played in 12 games as a redshirt freshman, tallying five tackles (two for loss).
- X Redshirted in 2015.
- X An eight-time letterwinner at Nebraska (four each in football and track). He and his twin brother Carlos are the first Huskers in more than 50 yards to be eight-time letter winners and just the ninth and 10th eight-time letterwinners in the history of Nebraska Athletics.
- X Graduated with a degree in child, youth and family studies.

### **PERSONAL/COMMUNITY:**

- X Attended Blue Springs High School (Blue Springs, Missouri).
- X As a senior, earned Class 6 allstate honors, as well as an All-Metro selection.
- X Son of Carl and Tracy Davis.
- X Has a twin brother, Carlos, who played alongside Khalil at Nebraska and was a seventh-round draft pick of the Pittsburgh Steelers in the 2020 NFL Draft.
- X In 2020, supported the Fifty50 Foundation – co-founded by Buccaneers OLB Shaquil Barrett, along with his wife Jordanna – as part of the NFL's My Cause, My Cleats initiative.



X Selected in the third round (94th overall) of the 2019 NFL Draft by the Buccaneers.

### **CAREER HIGHLIGHTS:**

- X Has played in 27 games with 12 starts, totaling 80 tackles (three for loss), 24 passes defensed, three interceptions (returned 63 yards, one touchdown) and three special teams tackles.
- X Started one postseason game, recording seven tackles.
- X Over the past two seasons, has recorded 24 passes defensed, tied for the 13th-most in the NFL during that span. Has four games with at least four passes defensed in that span, the most such games in the NFL.
- X In 2019, tied for fourth in the NFL in passes defensed (17). Posted three separate games with at least four passes defensed, the most such games in a single season since 2000.
- X Made first career start at Atlanta (11/24/19), recording a career-high five passes defensed, tied for the most in a single game in the NFL in 2019 and tied for the most by a Buccaneers player in a single game since 2007 (also Carlton Davis, 2019 at Atlanta).
- X Scored first career touchdown on a 32yard interception return from Green Bay Packers QB Aaron Rodgers (10/18/18).
- X Recorded first career interception against Arizona (11/10/19).
- X Made NFL debut vs. San Francisco (9/8/19).

### **2020 HIGHLIGHTS:**

X Tampa Bay's defense led the league in rushing yards allowed per game (80.6) and yards allowed per rush (3.60), while



ranking sixth in yards allowed per play (5.12), sixth in yards allowed per game (327.1), ranking tied for second in tackles for loss (91), tied for fourth in sacks (48.0) and tied for fifth in takeaways (25).

- X Played in 14 games on the season, with seven starts, recording 59 tackles (two for loss), seven passes defensed and one interception, returned 32 yards for a touchdown.
- X Registered four tackles and three special teams tackles at New Orleans (9/13).
- X Recorded six tackles and one pass defensed against Carolina (9/20).
- X Posted a career-high eight tackles in first start of the season at Denver (9/27), and was part of a defense that limited the Broncos to 226 net yards.
- X Notched two tackles against L.A. Chargers (10/4).
- X On Thursday Night Football at Chicago (10/8), recorded three tackles and four passes defensed.
- X Against Green Bay (10/18), intercepted a pass from Packers quarterback Aaron Rodgers, returning it 32 yards for a touchdown - Dean's first career score.
- X Dean was part of a defense that limited the Packers to just 201 net yards, the fewest allowed by a Buccaneers defense since 2010. Packers QB Aaron Rodgers posted a quarterback rating of



35.4, the third-lowest single-game mark of his career.

- X Recorded four tackles at Las Vegas (10/25).
- X Tallied seven tackles on Monday Night Football at New York Giants (11/2).
- X Recorded two tackles against New Orleans (11/8).
- X Tallied three tackles and one pass defensed at Carolina (11/15), and was part of a defense that held the Panthers to just 187 net yards of offense, including just 35 yards in the second half - the fewest allowed by a Buccaneers defense in the second half dating back to at least 2000.
- X Registered four tackles against L.A. Rams (11/23), before exiting with an injury.
- X Inactive vs. Kansas City (11/29) and vs. Minnesota (12/13).
- X Returned to action at Atlanta (12/20), registering six tackles, including a career-best two for loss.
- X At Detroit (12/26), recorded two tackles. Was part of a defense that held the Lions to just 186 yards of offense - the lowest total allowed by a Buccaneers defense since 2010.
- X Tallied six tackles in a start against Atlanta (1/3/21).
- X Registered seven tackles in postseason debut at Washington (1/9).

#### **COLLEGE:**

- X Played in 26 career games at Auburn (2015-18), totaling 73 tackles (4.5 for loss), 17 passes defensed, two interceptions, and a sack.
- X Entering the 2018 season, Dean was a preseason All-SEC second-team selection. On the year, he tied for the



team lead in interceptions, with two, while posting the second-most passes defensed, with nine.

- X As a redshirt sophomore (2017), tallied 43 tackles (2.5 for loss) and eight passes defensed, the second-most on the team, trailing only current Buccaneers teammate Carlton Davis.
- X Suffered an injury prior to the 2016 season, missing the year.
- X Redshirted as a true freshman (2015).
- X Received a bachelor's degree from the College of Liberal Arts in May, 2018.

#### **PERSONAL/COMMUNITY:**

- X Attended Cocoa High School (Cocoa, Florida), where he was a two-time Florida first-team Class 4A all-state pick and was named the 2014 Brevard County player of the year and the Florida Athletic Coaches Association's District 12 MVP.
- X Son of Yolanda Kimbrough and James Dean.
- X Has four brothers: Derrick Jr., James Jr., Jamaine and Jayden.
- X In 2020, supported RISE as part of the NFL's My Cause, My Cleats initiative.
- X In June 2019, Dean participated in Tampa's Police Department Citizen's Academy and visited MacDill's Air Force Base as part of the rookie's program.

# **DEAN'S CAREER STATISTICS**

																		ST	
										INT				F	umb	les	Т	ack	les
Year	Team	GP	GS	т	S	Α	Sk	Yds	No	Yds	Lg	TD	PD	FF	FR	Yds	т	S	Α
2019	Tampa Bay	13	5	21	16	5	0.0	0.0	2	31	31	0	17	0	0	0	0	0	0
2020	Tampa Bay	14	7	59	48	11	0.0	0.0	1	32	32t	1	7	0	0	0	3	3	0
NFL To		27	12	80	64	16	0.0	0.0	3	63	32t	1	24	0	0	0	3	-	0
Playo	пs			Та	ackle	es				INT				F	umb	les	т	ST ack	les
Year	Team	GP	GS	т	S	Α	Sk	Yds	No	Yds	Lg	TD	PD	FF	FR	Yds	т	S	Α
2020	Tampa Bay	1	1	7	7	0	0.0	0.0	0	0	0	0	0	0	0	0	0	0	0

#### **SINGLE-GAME HIGHS**

Tackles: 8, at Denver, 9/27/20 Interceptions: 1, three times, last vs. Green Bay, 10/18/20 Interception TD: 1, vs. Green Bay, 10/18/20 Passes Defensed: 5, at Atlanta, 11/24/19

## **DEAN'S GAME-BY-GAME STATISTICS**

2020																		ST	
		TA	CKL	ES					IN	TERC	EPT	<b>ION</b>	S	FU	JMB	LES	TA	СКІ	LES
DATE	OPP	т	S	Α	TFL	SK	YDS	QH	NO	YDS	LG	TD	PD	FF	FR	YDS	т	S	Α
Sept. 13	@NO	4	4	0	0	0.0	0.0	0	0	0	0	0	0	0	0	0	3	З	0
Sept. 20	CAR	6	5	1	0	0.0	0.0	0	0	0	0	0	1	0	0	0	0	0	0
Sept. 27	@DEN	8	6	2	0	0.0	0.0	0	0	0	0	0	0	0	0	0	0	0	0
Oct. 4	LAC	2	2	0	0	0.0	0.0	0	0	0	0	0	0	0	0	0	0	0	0
Oct. 8	@CHI	3	2	1	0	0.0	0.0	0	0	0	0	0	4	0	0	0	0	0	0
Oct. 18	GB	2	1	1	0	0.0	0.0	0	1	32	32t	1	1	0	0	0	0	0	0
Oct. 25	@LV	4	4	0	0	0.0	0.0	0	0	0	0	0	0	0	0	0	0	0	0
Nov. 2	@NYG	7	6	1	0	0.0	0.0	0	0	0	0	0	0	0	0	0	0	0	0
Nov. 8	NO	2	1	1	0	0.0	0.0	0	0	0	0	0	0	0	0	0	0	0	0
Nov. 15	@CAR	3	2	1	0	0.0	0.0	0	0	0	0	0	1	0	0	0	0	0	0
Nov. 23	LAR	4	З	1	0	0.0	0.0	0	0	0	0	0	0	0	0	0	0	0	0
Nov. 29	KC							h	nactiv	'e									
Dec. 13	MIN							li	nactiv	'e									
Dec. 20	@ATL	6	4	2	2	0.0	0.0	0	0	0	0	0	0	0	0	0	0	0	0
Dec. 27	@DET	2	2	0	0	0.0	0.0	0	0	0	0	0	0	0	0	0	0	0	0
Jan. 3	ATL	6	6	0	0	0.0	0.0	0	0	0	0	0	0	0	0	0	0	0	0
TOTALS		53	42	11	2	0.0	0.0	0	1	32	32t	1	7	0	0	0	3	3	0
PLAYOFI	-s																		
Jan. 9	@WAS	7	7	0	0	0.0	0.0	0	0	0	0	0	0	0	0	0	0	0	0
TOTALS		7	7	0	0	0.0	0.0	0	0	0	0	0	0	0	0	0	0	0	0

2019																		ST	
		ТА	CKL	.ES					IN	TERC	EPT	ION	S	FU	МВ	LES	ТА	СКІ	.ES
DATE	OPP	Т	S	Α	TFL	SK	YDS	QH	NO	YDS	LG	TD	PD	FF	FR	YDS	т	S	Α
Sept. 8	SF	0	0	0	0	0.0	0.0	0	0	0	0	0	0	0	0	0	0	0	0
Sept. 12	@CAR	0	0	0	0	0.0	0.0	0	0	0	0	0	0	0	0	0	0	0	0
Sept. 22	NYG							h	nactiv	/e									
Sept. 29	@LAR							h	nactiv	/e									
Oct. 6	@NO							h	nactiv	/e									
Oct. 13	CAR	0	0	0	0	0.0	0.0	0	0	0	0	0	0	0	0	0	0	0	0
Oct. 27	@TEN	0	0	0	0	0.0	0.0	0	0	0	0	0	0	0	0	0	0	0	0
Nov. 3	@SEA	6	5	1	0	0.0	0.0	0	0	0	0	0	4	0	0	0	0	0	0
Nov. 10	ARI	2	2	0	1	0.0	0.0	0	1	0	0	0	4	0	0	0	0	0	0
Nov. 17	NO	0	0	0	0	0.0	0.0	0	0	0	0	0	0	0	0	0	0	0	0
Nov. 24	@ATL	2	2	0	0	0.0	0.0	0	0	0	0	0	5	0	0	0	0	0	0
Dec. 1	@JAC	2	0	2	0	0.0	0.0	0	0	0	0	0	0	0	0	0	0	0	0
Dec. 8	IND	1	1	0	0	0.0	0.0	0	0	0	0	0	1	0	0	0	0	0	0
Dec. 15	@DET	3	3	0	0	0.0	0.0	0	0	0	0	0	2	0	0	0	0	0	0
Dec. 21	HOU	1	1	0	0	0.0	0.0	0	1	31	31	0	1	0	0	0	0	0	0
Dec. 29	ATL	4	2	2	0	0.0	0.0	0	0	0	0	0	0	0	0	0	0	0	0
TOTALS		21	16	5	1	0.0	0.0	0	2	31	31	0	17	0	0	0	0	0	0



X Selected in the third round (99th overall) of the 2019 NFL Draft by the Buccaneers.

### **CAREER HIGHLIGHTS:**

- X Has played in 31 games, with seven starts, totaling 54 tackles (three for loss), 10 passes defensed, one interception (returned 30 yards), two fumble recoveries (returned 31 yards) and one sack. Also has two special teams tackles.
- X Played in one postseason game, four tackles and one pass defensed
- X Recorded first career interception at Denver (9/27/20).
- X Recovered first career fumble vs. Indianapolis (12/8/19).
- X Notched first career sack vs. New Orleans (11/17/91).
- X Registered first career start at Carolina (9/12/19).
- X Made NFL debut vs. San Francisco (9/8/19), recording a pass defensed.



### **2020 HIGHLIGHTS:**

- X Tampa Bay's defense led the league in rushing yards allowed per game (80.6) and yards allowed per rush (3.60), while ranking sixth in yards allowed per play (5.12), sixth in yards allowed per game (327.1), ranking tied for second in tackles for loss (91), tied for fourth in sacks (48.0) and tied for fifth in takeaways (25).
- X Played in all 16 games on the season, tallying nine tackles, five passes defesned, two interceptions (returned 67 yards) and one fumble recovery (returned 31 yards).
- X At Denver (9/27), recorded first career interception, picking off a pass in the Buccaneers endzone and returning it 30 yards. Added four tackles and was part of a defense that limited the Broncos to 226 net yards.
- X Against Green Bay (10/18), intercepted a pass from Aaron Rodgers that was deflected by Buccaneers CB Carlton Davis III, returning it 37 yards to the Packers two-yard line, helping set up a Tampa Bay touchdown.

- X At Las Vegas (10/25), registered one tackle and a pass defensed, which was intercepted by S Antoine Winfield Jr.
- X On Monday Night Football at New York Giants (11/2), tallied one tackle on defense and one on special teams.
- X Against New Orleans (11/8), recorded one pass defensed and recovered a fumble, returning it 31 yards.
- X Recorded one pass defensed at Carolina (11/15), and was part of a defense that held the Panthers to just 187 net yards of offense, including just 35 yards in the second half - the fewest allowed by a Buccaneers defense in the second half dating back to at least 2000.
- X Tallied one tackle against L.A. Rams (11/23).
- X Registered two tackles in a Buccaneers win against Minnesota (12/13).
- X Notched four tackles and one pass defensed in a Buccaneers win at Washington (1/9).

### **COLLEGE:**

- X Did not miss a game in his collegiate career, playing in 51 career games at Kentucky (2014-18), starting the final 44.
   He totaled 318 tackles (20.5 for loss), 23 passes defensed, 10 interceptions, four forced fumbles and one fumble recovery.
- X Finished his career ranked second in school history in tackles by a defensive back, while his 10 career interceptions ranked fourth in school history.
- X Named second-team All-SEC by the Associated Press as a senior (2018), while recording 82 tackles (nine for loss), six passes defensed and two interceptions. Was a member of the Thorpe Award Watch List and the Bronko Nagurski Trophy Watch List.
- X As a junior (2017), recorded 97 tackles (four for loss), seven passes defensed and one sack, earning All-SEC distinction from Phil Steele.



- X In 2016, as a sophomore, Edwards registered 100 tackles (5.5 for loss), eight passes defensed, three interceptions and a half sack, garnering second-team All-SEC honors from AP and third-team honors from both Athlon and Phil Steele.
- X Notched 29 tackles (two for loss), two passes defensed, one forced fumble and one interception as a redshirt freshman (2015).
- X Redshirted in 2014.

### **PERSONAL/COMMUNITY:**

- X Attended Winton Woods High School (Cincinnati), where he was named firstteam Division II All-Ohio.
- X Son of Terri and Mike Edwards Jr.
- X In 2020, supported the American Cancer Society and RISE as part of the NFL's My Cause, My Cleats initiative.
- X In June 2019, rookies participated in Tampa's Police Department Citizen's Academy and visited MacDill's Air Force Base.


# EDWARDS' CAREER STATISTICS

																		sт	
	_	~.			INT					umb				les					
Year	Team	GP	GS	<u> </u>	S	Α	Sk	Yds	No	Yds	Lg	TD	PD	FF	FR	Yds	Т	S	<u>A</u>
2019	Tampa Bay	15	7	45	33	12	1.0	9.0	0	0	0	0	6	0	1	-1	0	0	0
2020	Tampa Bay	16	0	7	5	2	0.0	0.0	2	67	37	0	5	0	1	31	2	1	1
NFL To	otals	31	7	51	38	14	1.0	9.0	2	67	37	0	11	0	2	30	2	1	1
Playof	ifs																	ST	
-				Ta	ackle	BS				INT				Fu	ımb	es	Т	ack	les
Year	Team	GP	GS	т	S	Α	Sk	Yds	No	Yds	Lg	TD	PD	FF	FR	Yds	т	S	Α
2020	Tampa Bay	1	1	4	3	1	0.0	0.0	0	0	0	0	0	0	0	0	0	0	0
Posts	eason	1	1	4	3	1	0.0	0.0	0	0	0	0	0	0	0	0	0	0	0
						A	DDIT	ION/	AL S	TA	rs								
					ST F	umb	oles-l	ost: 1	<b>-1 -</b> 1	-1 in	2020	D							
				L															

## **EDWARDS' GAME-BY-GAME STATISTICS**

2020																		ST	
		TA	СКІ	.ES					IN'	TERC	EPT	ION	S	FL	JMB	LES	TA	СКІ	.ES
DATE	OPP	Т	S	Α	TFL	SK Y	DS	QH	NO	YDS	LG	TD	PD	FF	FR	YDS	Т	S	<u>A</u>
Sept. 13	@NO	0	0	0	0	0.0	0.0	0	0	0	0	0	0	0	0	0	0	0	0
Sept. 20	CAR	0	0	0	0	0.0	0.0	0	0	0	0	0	0	0	0	0	0	0	0
Sept. 27	@DEN	4	З	1	0	0.0	0.0	0	1	30	30	0	1	0	0	0	0	0	0
Oct. 4	LAC	0	0	0	0	0.0	0.0	0	0	0	0	0	0	0	0	0	0	0	0
Oct. 8	@CHI	0	0	0	0	0.0	0.0	0	0	0	0	0	0	0	0	0	0	0	0
Oct. 18	GB	0	0	0	0	0.0	0.0	0	1	37	37	0	1	0	0	0	0	0	0
Oct. 25	@LV	1	1	0	0	0.0	0.0	0	0	0	0	0	1	0	0	0	1	1	0
Nov. 2	@NYG	1	1	0	0	0.0	0.0	0	0	0	0	0	0	0	0	0	1	0	1
Nov. 8	NO	0	0	0	0	0.0	0.0	0	0	0	0	0	1	0	1	31	0	0	0
Nov. 15	@CAR	0	0	0	0	0.0	0.0	0	0	0	0	0	1	0	0	0	0	0	0
Nov. 23	LAR	1	0	1	0	0.0	0.0	0	0	0	0	0	0	0	0	0	0	0	0
Nov. 29	KC	0	0	0	0	0.0	0.0	0	0	0	0	0	0	0	0	0	0	0	0
Dec. 13	MIN	2	0	2	0	0.0	0.0	0	0	0	0	0	0	0	0	0	0	0	0
Dec. 20	@ATL	0	0	0	0	0.0	0.0	0	0	0	0	0	0	0	0	0	0	0	0
Dec. 27	@DET	0	0	0	0	0.0	0.0	0	0	0	0	0	0	0	0	0	0	0	0
Jan. 3	ATL	0	0	0	0	0.0	0.0	0	0	0	0	0	0	0	0	0	0	0	0
TOTALS		7	5	2	0	0.0	0.0	0	2	67	37	0	5	0	1	31	2	1	1
PLAYOF	=S																		
Jan. 9	@WAS	4	3	1	0	0.0	0.0	0	0	0	0	0	0	0	0	0	0	0	0
TOTALS		4	3	1	0	0.0	0.0	0	0	0	0	0	0	0	0	0	0	0	0

2019																	ST	
	TACKLES							INTERCEPTIONS					FUMBLES			TACKLES		
DATE	OPP	т	S	Α	TFL	SK YD	S QH	NO	YDS	LG	TD	PD	FF	FR	YDS	т	S	Α
Sept. 8	SF	0	0	0	0	0.0 0.0	0 0	0	0	0	0	1	0	0	0	0	0	0
Sept. 12	@CAR	З	2	1	0	0.0 0.0	0 0	0	0	0	0	0	0	0	0	0	0	0
Sept. 22	NYG	6	4	2	1	0.0 0.0	0 0	0	0	0	0	1	0	0	0	0	0	0
Sept. 29	@LAR	6	5	1	0	0.0 0.0	0 0	0	0	0	0	0	0	0	0	0	0	0
Oct. 6	@NO	5	5	0	0	0.0 0.0	0 0	0	0	0	0	0	0	0	0	0	0	0
Oct. 13	CAR Did Not Play																	
Oct. 27	@TEN	0	0	0	0	0.0 0.0	0 0	0	0	0	0	0	0	0	0	0	0	0
Nov. 3	@SEA	1	1	0	0	0.0 0.0	0 0	0	0	0	0	0	0	0	0	0	0	0
Nov. 10	ARI	0	0	0	0	0.0 0.0	0 0	0	0	0	0	0	0	0	0	0	0	0
Nov. 17	NO	6	5	1	1	1.0 9.0	) 1	0	0	0	0	0	0	0	0	0	0	0
Nov. 24	@ATL	З	2	1	0	0.0 0.0	0 0	0	0	0	0	2	0	0	0	0	0	0
Dec. 1	@JAC	З	2	1	1	0.0 0.0	0 0	0	0	0	0	0	0	0	0	0	0	0
Dec. 8	IND	З	1	2	0	0.0 0.0	0 0	0	0	0	0	0	0	1	-1	0	0	0
Dec. 15	@DET	1	0	1	0	0.0 0.0	0 0	0	0	0	0	1	0	0	0	0	0	0
Dec. 21	HOU	4	З	1	0	0.0 0.0	0 0	0	0	0	0	1	0	0	0	0	0	0
Dec. 29	ATL	4	3	1	0	0.0 0.0	0 0	0	0	0	0	0	0	0	0	0	0	0
TOTALS		45	33	12	3	1.0 9.	D 1	0	0	0	0	6	0	1	-1	0	0	0









X Selected in the first round (seventh overall) of the 2014 NFL Draft by the Buccaneers.

### **AWARDS & ACCOLADES:**

- X 3x Pro Bowl Selection (2016, 2018 & 2019).
- X 2016 AP All-Pro Second-Team Selection
- X NFC Offensive Player of the Week (Week 11, 2014).
- X 2014 PFWA All-Rookie Team Selection.

### **CAREER HIGHLIGHTS:**

- X Has started 104-of-105 career games, catching 532 passes for 8,266 yards and 61 touchdowns.
- X Has started one postseason game, recording six catches for 119 yards.
- X Since entering the NFL in 2014, is third in receiving touchdowns, third in receiving yards and ninth in receptions, while his 15.5 yards per reception are the second-most among receivers with at least 300 catches.
- X Has the most touchdown receptions (61), receiving yards (8,266) and receptions (532) in franchise history.
- X Has recorded 28 regular season 100yard receiving games in his career, the most in franchise history. His 28 100yard receiving games since entering the league in 2014 are the fourth-most in the NFL. Evans also has one career 100-yard postseason contest.
- X Evans has six career games with at least 175 receiving yards, the secondmost in the NFL since 2014.

- X Has 12 games with multiple touchdown receptions, the most such games in team history. His 12 games with multiple touchdown catches are tied for the third-most in the NFL since 2014.
- X Evans has ranked in the top five in the NFL in receiving yards twice (2016, 2018) and the top five in receiving touchdowns three times (2014, 2016, 2020), while finishing in the top 10 in receiving touchdowns in 2019.
- X Topped 1,000 receiving yards in each of his first seven seasons, becoming the first player in NFL history to post 1,000 or more receiving yards in each of their first seven seasons surpassing the previous record, held by Randy Moss (six seasons).
- X Evans' streak of seven consecutive 1,000 yard seasons is tied for the sixthlongest in NFL history.
- X Through his first seven seasons, totaled 8,266 receiving yards, the 10th-most in any players' first seven seasons in NFL history.
- X Evans topped 8,000 receiving yards and 60 touchdowns in his first seven seasons, joining Larry Fitzgerald, Marvin Harrison, Calvin Johnson, Randy



Moss, Jerry Rice and Sterling Sharpe as the only players in NFL history to reach those marks in their first seven seasons.

- X Had a career-best three touchdown receptions against N.Y. Giants (9/22), joining Jimmie Giles (four vs. Miami, 10/20/85) and Morris Owens (three vs. Miami, 10/24/76) as the only players in franchise history with at least three touchdown receptions in a game. All three of Evans' touchdown receptions came in the first half, joining Giles as the only players in franchise history with at least three touchdown catches in a half.
- X In 2019, Evans and teammate Chris Godwin became the first receivers in NFL history to each have three games with 150-plus receiving yards in a single season. He and Godwin were also only the second-ever pair of Buccaneers receivers to top 1,000 receiving yards in the same season, joining Evans and Vincent Jackson in 2014. They are the first pair of Buccaneers receivers to eclipse 1,100 receiving yards in the same season.
- X Evans has two career games with at least 10 catches, 175 receiving yards and two touchdowns, tied for the secondmost such games in NFL history.
- X Caught a touchdown in six consecutive games played (2019-20), establishing a new franchise record.
- X In 2017, Evans became the first player in team history to have four total 1,000-yard receiving seasons. All four of his came in his first four seasons, establishing a new franchise record for consecutive 1,000-yard seasons as well. He extended his records from 2018-2020.
- X Owns three of the top 10 receiving seasons in franchise history, establishing a franchise record in 2018 (1,524), while ranking fifth in 2016 (1,256) and 10th in 2015 (1,206).
- X Owns each of the top three receiving touchdown seasons in team history, establishing a new record in 2014 (12), which he matched in 2016 and surpassed in 2020 (13).
- X Reached 7,000 receiving yards at 26 years, 81 days old and 6,000 receiving yards at 25 years, 131 days old,



becoming the youngest player to reach each mark in NFL history. Reached 8,000 receiving yards at 27 years, 121 days old, the third-youngest mark in league history.

- X Caught at least three passes in 37 consecutive games (9/27/15-10/29/17), the longest streak in team history.
- X Has four career two point conversions, the most in franchise history.
- X Finished his rookie season ranking second amongst rookies and 19th in the NFL with 1,051 receiving yards, which then also marked the ninth-most receiving yards by a rookie since the 1970 NFL/AFL merger.
- X With 12 touchdown receptions as a rookie, tied for first among rookies and tied for fourth in the NFL in receiving touchdowns, while setting a new franchise rookie record.
- X Had a record-setting day at Washington (11/16/2014), finishing with seven receptions for 209 yards and two touchdowns, posting the third-best yardage total in franchise history and joining Antonio Bryant as the only other player in team history with at least 200 yards and two touchdowns in a single game, while becoming the first rookie in the NFL with at least 200 yards and two

touchdowns since Anquan Boldin (217 yards in 2003).

X Made NFL debut in start vs. Carolina on 9/7/14.

### **2020 HIGHLIGHTS:**

- X Started all 16 games, catching 70 passes for 1,006 yards and 13 touchdowns.
- X Ranked fourth in the NFL in touchdown receptions, with 13. His 13 touchdown receptions were the most in a single season in team history and match the most total touchdowns in a single season in franchise history (also James Wilder, 13 in 1984).
- X Caught a two-yard touchdown pass at New Orleans (9/13), while also drawing two pass interference calls, totaling 67 penalty yards.
- X Against Carolina (9/20), caught seven passes for 104 yards (14.9 avg.) and one touchdown.
- X Caught two touchdown passes at Denver (9/27), his 10th career game with multiple touchdown receptions.
- X Caught seven passes for 122 yards and a touchdown against L.A. Chargers (10/4).
- X On Thursday Night Football at Chicago (10/8), caught five passes for 41 yards and one touchdown.
- X Dating back to last season, Evans has caught at least one touchdown in six consecutive games, the longest streak in franchise history and the longest streak in the NFL since 2018-19 (Julio Jones, 12/9/18-9/22/19).
- X Evans joins Earnest Graham (2007) as the only players in franchise history to score a touchdown in six consecutive games.
- X Caught a 10-yard pass against Green Bay (10/18).





- X At Las Vegas (10/25), caught two passes for 37 yards (18.5 avg.).
- X On Monday Night Football (11/2), led the team with 55 receiving yards on five receptions, along with one touchdown.
- X Caught four passes for a team-leading 64 yards against New Orleans (11/8).
- X At Carolina (11/15), caught six passes for 77 yards and one touchdown.
- X The game at Carolina marked Evans' 100th career contest. He ranks 16th in NFL history in receiving touchdown and 13th in receiving yards for any player through their first 100 games.
- X Caught five passes for 49 yards and a touchdown against L.A. Rams (11/23).
- X Against Kansas City (11/29), caught three passes for 50 yards and two touchdowns - his 11th career game with multiple touchdowns, extending his own franchise record.
- X Recorded three catches for a team-high 56 yards (18.7 avg.).
- X Caught six passes for a team-leading 110 yards (18.3 avg.) at Atlanta (12/20).
- X His totals against the Falcons brought him over 8,000 career receiving yards, becoming the third-youngest player in NFL history to reach the mark, trailing only Randy Moss and Larry Fitzgerald.
- X At Detroit (12/26), recorded 10 catches for 181 yards and two touchdowns. Evans' 181 receiving yards are the eighth-most in a single game in team history. The two touchdown receptions brought his season total to 13, breaking his own team record for touchdown catches in a single season.
- X With his totals at Detroit, Evans topped 8,000 receiving yards and 60 touchdowns, joining Larry Fitzgerald, Marvin Harrison, Calvin Johnson, Randy Moss, Jerry Rice and Sterling Sharpe

as the only players in NFL history to reach those marks in their first seven seasons.

- X Caught three passes for 46 yards in the opening quarter against Atlanta (1/3/21) before exiting with a knee injury.
- X Evans' totals against Atlanta brought him over 1,000 receiving yards on the season, marking his seventh consecutive season with at least 1,000 receiving yards - the most to start a career in NFL history.
- X Made postseason debut at Washington (1/9), catching six passes for 119 yards - establishing a new franchise postseason record for receiving yards in a game.

#### COLLEGE:

- X Started all 26 games in his collegiate career, finishing with 151 receptions for 2,499 yards and 17 touchdowns.
- X Registered eight career 100-yard receiving games.
- X Owns the two highest single-game receiving marks in school history 287 yards vs. Auburn (10/19/13) and 279 yards vs. Alabama (9/14/13).
- X One of only three players in SEC history to average at least 90 receiving yards per game for their career (Jabar Gaffney, Florida; Josh Reed, LSU).
- X Ranks fourth in receiving yards (2,499), fifth in receptions (151) and fifth in touchdown receptions (17) in Texas

# 2014-20 NFL RECEIVING TD LEADERS

Name (Current Team)	TD
1. Antonio Brown (TB)	64
2. Davante Adams (GB)	62
3. Mike Evans (TB)	61
4. DeAndre Hopkins (ARI)	58
5. Odell Beckham Jr. (CLE)	51

# 2014-20 NFL RECEIVING YARD LEADERS

Name (Current Team)	Yards
1. Julio Jones (ATL)	10,159
2. DeAndre Hopkins (ARI)	9,207
3. Mike Evans (TB)	8,266
4. Antonio Brown (TB)	8,185
5. Travis Kelce (KC)	7,881



A&M history, despite playing only two seasons.

- X As a redshirt sophomore (2013), played in all 13 games, setting a school record with 1,394 receiving yards on 69 catches. Also tied a school-record with 12 receiving touchdowns, which led the SEC and were the 10th-most in the nation.
- X Earned first-team All-American honors from The NFL Draft Report and the Associated Press.
- X A unanimous first-team All-SEC selection
- X A finalist for the Biletnikoff Award (nation's top receiver), and a semifinalist for the Maxwell Award and the Walter Camp Player of the Year Award.
- X Had an average of 20.2 yards per catch, the highest in that nation for any college player with at least 45 receptions.
- X Grabbed 17 receptions of at least 30 yards, the most in the country.

# **MOST RECEIVING TD (TEAM HISTORY)**

Name (Years) Rec	<u>. TD</u>
1. WR Mike Evans (2014-Pres.)	61
2. TE Jimmie Giles (1978-86)	34
3. WR Kevin House (1980-86)	31
4. TE Cameron Brate (2014-Pres.)	29
5. WR Joey Galloway (2004-08)	28

### MOST RECEIVING YARDS (TEAM HISTORY)

Name (Years)	<u>Rec. Yards</u>
1. WR Mike Evans (2014-Pro	es.) 8,266
2. WR Mark Carrier (1987-92)	5,018
3. WR Kevin House (1980-86)	4,928
4. WR Vincent Jackson (2012-	-16) 4,326
5. TE Jimmie Giles (1978-86)	4,300

- X Notched five 100-yard performances on the year.
- X Caught seven passes for a thencareer-high 279 yards against Alabama, including a career-long 95-yard touchdown. His 279 receiving yards were the most ever allowed against the Crimson Tide.
- X Had a career day against Auburn, catching 11 passes for 287 yards and four touchdowns. His four receiving touchdowns are tied for the secondmost in a single game in school history.
- X As a redshirt freshman (2012), started all 13 games, catching 82 passes, the second-most in school history and the most ever by a freshman. Gained 1,105 yards, then the third-highest mark in school history, adding five receiving touchdowns.
- X Posted three 100-yard receiving games on the season.
- X Redshirted in 2011.
- X Majored in sports management.

#### **PERSONAL:**

- X Attended Ball High School (Galveston, Texas).
- X Lettered in football as a senior, his lone season.
- X Earned second-team District 24-4A honors after catching 25 passes for 648 yards and seven touchdowns.
- X Added two interceptions on defense.
- X Prep Star All-Region grid choice.
- X A standout basketball player, averaging 18.3 points, 8.4 rebounds and 5.2 assists as a senior.
- X An avid Harry Potter fan.
- X Married to the former Ashli Dotson,
- X Has two daughters, Mackenzie and Ariah.





X Born Michael Lynn Evans on August 21, 1993 in Galveston, Texas.

#### **COMMUNITY:**

- X In 2020, supported his M1K3 Evans Family Foundation as part of the NFL's My Cause, My Cleats initiative.
- X In 2020, surprised the winners of the inaugural Buccaneers Girls in Football Scholarship.
- X As a result of all his efforts in the community, Evans has been nominated as the Buccaneers Man of Year candidate in both 2019 and 2020.
- X In 2019, Evans donated two \$40,000 scholarships to Texas A&M used to establish scholarships for 10 students. He also donated \$25,000 to USF for local students in need of financial assistance. Many of Evans' contributions are not publicized, such as hosting a free camp at his high school, donating new uniforms, and participating in social justice.
- X Every year his foundation hosts 'Catch for Christmas' where Mike hosts 13 kids at the practice facility and presents them with gifts from their wish list.
- X The Mike Evans Family Foundation donated a total of \$100,000 to help support local families during the COVID-19 pandemic, donating \$50,000 to his hometown of Galveston, Texas, and another \$50,000 to United Way Suncoast.
- X Sponsors "Evans' End Zone Club" Front Row Fans section to provide a special gameday experience to local charities who would otherwise not have a chance to attend Buccaneers home games.
- X In December 2015, provided holiday gifts to children of a local family whose parents were tragically killed in a car accident.

- X In December 2014, visited patients battling illness during the holidays at All Children's Hospital in St. Petersburg.
- X In November 2014, congratulated students at Pinellas Park Middle School for winning the Fuel Up to PLAY 60 "Defend Your Turf Challenge" and led students in fitness drills.
- X In September 2014, participated in a Buccaneers Academy ribbon-cutting ceremony and helped build an outdoor class at Sheehy Elementary in Tampa.
- X In September 2014, along with UnitedHealthcare employees and teammates, helped construct 35 Learning Garden boxes/kits to be delivered to schools around Tampa Bay.
- X In June 2014, visited MacDill Air Force Base to greet service members and learn about U.S. military operations headquartered in Tampa.



# **EVANS' CAREER STATISTICS**

Team	GP		Receiving						Rushing			
	ar	GS	No	Yds	Avg	Lg	TD	Att	Yds	Avg	Lg	TD
Tampa Bay	15	15	68	1,051	15.5	56t	12	0	0	-	-	0
Tampa Bay	15	14	74	1,206	16.3	68	3	0	0	-	-	0
Tampa Bay	16	16	96	1,321	13.8	45t	12	0	0	-	-	0
Tampa Bay	15	15	71	1,001	14.1	42t	5	0	0	-	-	0
Tampa Bay	16	16	86	1,524	17.7	72t	8	0	0	-	-	0
Tampa Bay	13	13	67	1,157	17.3	67t	8	0	0	-	-	0
Tampa Bay	16	16	70	1,006	14.4	50	13	0	0	-	-	0
NFL Totals 106				8,266	15.5	72t	61	0	0	-	-	0
	Tampa Bay Tampa Bay Tampa Bay Tampa Bay Tampa Bay Tampa Bay	Tampa Bay15Tampa Bay16Tampa Bay15Tampa Bay16Tampa Bay13Tampa Bay16	Tampa Bay         15         14           Tampa Bay         16         16           Tampa Bay         15         15           Tampa Bay         16         16           Tampa Bay         16         16           Tampa Bay         13         13           Tampa Bay         16         16	Tampa Bay         15         14         74           Tampa Bay         16         16         96           Tampa Bay         15         15         71           Tampa Bay         16         16         86           Tampa Bay         16         16         86           Tampa Bay         13         13         67           Tampa Bay         16         16         70	Tampa Bay         15         14         74         1,206           Tampa Bay         16         16         96         1,321           Tampa Bay         15         15         71         1,001           Tampa Bay         16         16         86         1,524           Tampa Bay         13         13         67         1,157           Tampa Bay         16         16         70         1,006	Tampa Bay         15         14         74         1,206         16.3           Tampa Bay         16         16         96         1,321         13.8           Tampa Bay         15         15         71         1,001         14.1           Tampa Bay         16         16         86         1,524         17.7           Tampa Bay         13         13         67         1,157         17.3           Tampa Bay         16         16         70         1,006         14.4	Tampa Bay         15         14         74         1,206         16.3         68           Tampa Bay         16         16         96         1,321         13.8         45t           Tampa Bay         15         15         71         1,001         14.1         42t           Tampa Bay         16         16         86         1,524         17.7         72t           Tampa Bay         16         16         86         1,524         17.7         72t           Tampa Bay         13         13         67         1,157         17.3         67t           Tampa Bay         16         16         70         1,006         14.4         50	Tampa Bay         15         14         74         1,206         16.3         68         3           Tampa Bay         16         16         96         1,321         13.8         45t         12           Tampa Bay         15         15         71         1,001         14.1         42t         5           Tampa Bay         16         16         86         1,524         17.7         72t         8           Tampa Bay         13         13         67         1,157         17.3         67t         8           Tampa Bay         16         16         70         1,006         14.4         50         13	Tampa Bay         15         14         74         1,206         16.3         68         3         0           Tampa Bay         16         16         96         1,321         13.8         45t         12         0           Tampa Bay         15         15         71         1,001         14.1         42t         5         0           Tampa Bay         16         16         86         1,524         17.7         72t         8         0           Tampa Bay         13         13         67         1,157         17.3         67t         8         0           Tampa Bay         16         16         70         1,006         14.4         50         13         0	Tampa Bay         15         14         74         1,206         16.3         68         3         0         0           Tampa Bay         16         16         96         1,321         13.8         45t         12         0         0           Tampa Bay         15         15         71         1,001         14.1         42t         5         0         0           Tampa Bay         16         16         86         1,524         17.7         72t         8         0         0           Tampa Bay         13         13         67         1,157         17.3         67t         8         0         0           Tampa Bay         16         16         70         1,006         14.4         50         13         0         0	Tampa Bay         15         14         74         1,206         16.3         68         3         0         0         -           Tampa Bay         16         16         96         1,321         13.8         45t         12         0         0         -           Tampa Bay         15         15         71         1,001         14.1         42t         5         0         0         -           Tampa Bay         16         16         86         1,524         17.7         72t         8         0         0         -           Tampa Bay         13         13         67         1,157         17.3         67t         8         0         0         -           Tampa Bay         16         16         70         1,006         14.4         50         13         0         0         -	Tampa Bay         15         14         74         1,206         16.3         68         3         0         0         -         -           Tampa Bay         16         16         96         1,321         13.8         45t         12         0         0         -         -           Tampa Bay         15         15         71         1,001         14.1         42t         5         0         0         -         -           Tampa Bay         16         16         86         1,524         17.7         72t         8         0         0         -         -           Tampa Bay         13         13         67         1,157         17.3         67t         8         0         0         -         -           Tampa Bay         16         16         70         1,006         14.4         50         13         0         0         -         -

Postsea	son		Receiving						Rushing				
YEAR	TEAM	GP	GS	NO	YDS	AVG	LG	TD	ATT	YDS	AVG	LG	TD
2020	Tampa Bay	1	1	6	119	19.8	35	0	0	0	-	-	0
NFL Tota	als	1	1	6	119	19.8	35	0	0	0	-	-	0

#### SINGLE-GAME HIGHS

Receptions: 12, at Seattle, 11/3/19 Receiving Yards: 209, at Washington, 11/16/14 Receiving TDs: 3, vs. N.Y. Giants, 9/22/19 Long Reception: 72t, at Cincinnati, 10/28/18 29 100-Yard Receiving Games (one postseason) 12 games with multiple receiving touchdowns

#### **ADDITIONAL STATS**

Misc. Tackles: 20 - 4 in 2019; 3 in 2018; 3 in 2017; 1 in 2016; 5 in 2015; 4 in 2014 Fumbles-Lost: 4-2 - 2-1 in 2018; 1-0 in

2017; 1-1 in 2015 **Fumble Recoveries**: 3 - 2 in 2018 (1 for TD); 1 in 2017

# **EVANS' GAME-BY-GAME STATISTICS**

2020			R	ECEIVIN	IG			E F	RUSHING	3	
DATE	OPP	NO	YDS	AVG	LG	TD	ATT	YDS	AVG	LG	TD
Sept. 13	@NO	1	2	2.0	2t	1	0	0	-	-	0
Sept. 20	CAR	7	104	14.9	50	1	0	0	-	-	0
Sept. 27	@DEN	2	2	1.0	1t	2	0	0	-	-	0
Oct. 4	LAC	7	122	17.4	48	1	0	0	-	-	0
Oct. 8	@CHI	5	41	8.2	14	1	0	0	-	-	0
Oct. 18	GB	1	10	10.0	10	0	0	0	-	-	0
Oct. 25	@LV	2	37	18.5	22	0	0	0	-	-	0
Nov. 2	@NYG	5	55	11.0	20	1	0	0	-	-	0
Nov. 8	NO	4	64	16.0	22	0	0	0	-	-	0
Nov. 15	@CAR	6	77	12.8	22	1	0	0	-	-	0
Nov. 23	LAR	5	49	9.8	18	1	0	0	-	-	0
Nov. 29	KC	3	50	16.7	31t	2	0	0	-	-	0
Dec. 13	MIN	3	56	18.7	29	0	0	0	-	-	0
Dec. 20	@ATL	6	110	18.3	32	0	0	0	-	-	0
Dec. 27	@DET	10	181	18.1	33	2	0	0	-	-	0
Jan. 3	ATL	3	46	15.3	20	0	0	0	-	-	0
TOTALS		70	1,006	14.4	50	13	0	0	-	-	0
PLAYOFF	S										
DATE	OPP	NO	YDS	AVG	LG	TD	ATT	YDS	AVG	LG	TD
Jan. 9	@WAS	6	119	19.8	35	0	0	0	-	-	0
TOTALS		6	119	19.8	35	0	0	0	-	-	0

2019			R	ECEIVIN	IG			e e e	RUSHING	3	
DATE	OPP	NO	YDS	AVG	LG	TD	ATT	YDS	AVG	LG	TD
Sept. 8	SF	2	28	14.0	16	0	0	0	-	-	0
Sept. 12	@CAR	4	61	15.3	41	0	0	0	-	-	0
Sept. 22	NYG	8	190	23.8	55	3	0	0	-	-	0
Sept. 29	@LAR	4	89	22.3	67t	1	0	0	-	-	0
Oct. 6	@NO	0	0	-	-	0	0	0	-	-	0
Oct. 13	CAR	9	97	10.7	17	0	0	0	-	-	0
Oct. 27	@TEN	11	198	18.0	46	2	0	0	-	-	0
Nov. 3	@SEA	12	180	15.0	25	1	0	0	-	-	0
Nov. 10	ARI	4	82	20.5	27	0	0	0	-	-	0
Nov. 17	NO	4	69	17.3	27	0	0	0	-	-	0
Nov. 24	@ATL	4	50	12.5	17	0	0	0	-	-	0
Dec. 1	@JAC	4	53	13.3	25	0	0	0	-	-	0
Dec. 8	IND	1	61	61.0	61t	1	0	0	-	-	0
Dec. 15	@DET					Inactive					
Dec. 21	HOU		Injured Reserve								
Dec. 29	ATL	Injured Reserve									
TOTALS		67	1,157	17.3	67t	8	0	0	-	-	0

2018			R	ECEIVIN	IG			E F	RUSHING	à	
DATE	OPP	NO	YDS	AVG	LG	TD	ATT	YDS	AVG	LG	TD
Sept. 9	@NO	7	147	21.0	50t	1	0	0	-	-	0
Sept. 16	PHI	10	83	8.3	16	1	0	0	-	-	0
Sept. 24	PIT	6	137	22.8	51	1	0	0	-	-	0
Sept. 30	@CHI	6	59	9.8	17	0	0	0	-	-	0
Oct. 14	@ATL	4	58	14.5	19	0	0	0	-	-	0
Oct. 21	CLE	7	107	15.3	29	0	0	0	-	-	0
Oct. 28	@CIN	6	179	29.8	72t	1	0	0	-	-	0
Nov. 4	@CAR	1	16	16.0	16	0	0	0	-	-	0
Nov. 11	WAS	3	51	17.0	23	0	0	0	-	-	0
Nov. 18	@NYG	6	120	20.0	41t	1	0	0	-	-	0
Nov. 25	SF	6	116	19.3	42	0	0	0	-	-	0
Dec. 2	CAR	4	48	12.0	20	0	0	0	-	-	0
Dec. 9	NO	4	86	21.5	36	0	0	0	-	-	0
Dec. 16	@BAL	4	121	30.3	64	0	0	0	-	-	0
Dec. 23	@DAL	6	90	15.0	38	1	0	0	-	-	0
Dec. 30	ATL	6	106	17.7	33	2	0	0	-	-	0
TOTALS		86	1,524	17.7	72t	8	0	0	-	-	0

2017			R	ECEIVIN	IG			E F	RUSHING	à		
DATE	OPP	NO	YDS	AVG	LG	TD	ATT	YDS	AVG	LG	TD	
Sept. 17	CHI	7	93	13.3	18	1	0	0	-	-	0	
Sept. 24	@MIN	7	67	9.6	17	0	0	0	-	-	0	
Oct. 1	NYG	5	67	13.4	31	1	0	0	-	-	0	
Oct. 5	NE	5	49	9.8	15	0	0	0	-	-	0	
Oct. 15	@ARI	3	95	31.7	41	1	0	0	-	-	0	
Oct. 22	@BUF	7	88	12.6	23	1	0	0	-	-	0	
Oct. 29	CAR	5	60	12.0	18	0	0	0	-	-	0	
Nov. 5	@NO	1	13	13.0	13	0	0	0	-	-	0	
Nov. 12	NYJ		Reserve/Suspended									
Nov. 19	@MIA	5	92	18.4	29	0	0	0	-	-	0	
Nov. 26	@ATL	6	78	13.0	20	0	0	0	-	-	0	
Dec. 3	@GB	2	33	16.5	17	0	0	0	-	-	0	
Dec. 10	DET	2	25	12.5	13	0	0	0	-	-	0	
Dec. 18	ATL	5	79	15.8	42t	1	0	0	-	-	0	
Dec. 24	@CAR	6	107	17.8	30	0	0	0	-	-	0	
Dec. 31	NO	5	55	11.0	16	0	0	0	-	-	0	
TOTALS		71	1,001	14.1	42t	5	0	0	-	-	0	

2016			R	ECEIVIN	IG			E F	RUSHING	3	
DATE	OPP	NO	YDS	AVG	LG	TD	ATT	YDS	AVG	LG	TD
Sept. 11	@ATL	5	99	19.8	45t	1	0	0	-	-	0
Sept. 18	@ARI	6	70	11.7	19t	1	0	0	-	-	0
Sept. 25	LA	10	132	13.2	19	1	0	0	-	-	0
Oct. 2	DEN	5	59	11.8	25	0	0	0	-	-	0
Oct. 10	@CAR	6	89	14.8	26t	1	0	0	-	-	0
Oct. 23	@SF	8	96	12.0	31	2	0	0	-	-	0
Oct. 30	OAK	4	50	12.5	18	0	0	0	-	-	0
Nov. 3	ATL	11	150	13.6	28	2	0	0	-	-	0
Nov. 13	CHI	4	66	16.5	39	0	0	0	-	-	0
Nov. 20	@KC	6	105	17.5	31	0	0	0	-	-	0
Nov. 27	SEA	8	104	13.0	26	2	0	0	-	-	0
Dec. 4	@SD	3	38	12.7	22	0	0	0	-	-	0
Dec. 11	NO	4	42	10.5	13	0	0	0	-	-	0
Dec. 18	@DAL	4	59	14.8	18	0	0	0	-	-	0
Dec. 24	@NO	7	97	13.9	34t	1	0	0	-	-	0
Jan. 1	CAR	5	65	13.0	22	1	0	0	-	-	0
TOTALS		96	1,321	13.8	45t	12	0	0	-	-	0

2015			R	ECEIVIN	IG		RUSHING						
DATE	OPP	NO	YDS	AVG	LG	TD	ATT	YDS	AVG	LG	TD		
Sept. 13	TEN					Inactive							
Sept. 20	@NO	0	0	-	-	0	0	0	-	-	0		
Sept. 27	@HOU	7	101	14.4	20	0	0	0	-	-	0		
Oct. 4	CAR	3	32	10.7	21	0	0	0	-	-	0		
Oct. 11	JAC	3	41	13.7	17	0	0	0	-	-	0		
Oct. 25	@WAS	8	164	20.5	40t	1	0	0	-	-	0		
Nov. 1	@ATL	3	48	16.0	21	0	0	0	-	-	0		
Nov. 8	NYG	8	150	18.8	68	0	0	0	-	-	0		
Nov. 15	DAL	8	126	15.8	26	0	0	0	-	-	0		
Nov. 22	@PHI	4	63	15.8	25	1	0	0	-	-	0		
Nov. 29	@IND	5	64	12.8	17	0	0	0	-	-	0		
Dec. 6	ATL	5	61	12.2	16	1	0	0	-	-	0		
Dec. 13	NO	3	39	13.0	14	0	0	0	-	-	0		
Dec. 17	@STL	9	157	17.4	30	0	0	0	-	-	0		
Dec. 27	CHI	4	61	15.3	16	0	0	0	-	-	0		
Jan. 3	@CAR	4	99	24.8	30	0	0	0	-	-	0		
TOTALS		74	1,206	16.3	68	3	0	0	-	-	0		

2014			R	ECEIVIN	IG			E F	RUSHING	RUSHING						
DATE	OPP	NO	YDS	AVG	LG	TD	ATT	YDS	AVG	LG	TD					
Sept. 7	CAR	5	37	7.4	11	0	0	0	-	-	0					
Sept. 14	STL	4	49	12.3	29	0	0	0	-	-	0					
Sept. 21	@ATL	4	52	13.0	36	0	0	0	-	-	0					
Sept. 28	@PIT	4	65	16.3	40	1	0	0	-	-	0					
Oct. 5	@NO				Inactive											
Oct. 19	BAL	4	55	13.8	25	1	0	0	-	-	0					
Oct. 27	MIN	4	78	19.5	40	0	0	0	-	-	0					
Nov. 2	@CLE	7	124	17.7	31	2	0	0	-	-	0					
Nov. 9	ATL	7	125	17.9	34	1	0	0	-	-	0					
Nov. 16	@WAS	7	209	29.9	56t	2	0	0	-	-	0					
Nov. 23	@CHI	3	47	15.7	19	1	0	0	-	-	0					
Nov. 27	CIN	4	49	12.3	23	0	0	0	-	-	0					
Dec. 7	@DET	4	45	11.3	26	2	0	0	-	-	0					
Dec. 14	@CAR	2	13	6.5	8	1	0	0	-	-	0					
Dec. 21	GB	4	49	12.3	22	0	0	0	-	-	0					
Dec. 28	NO	5	54	10.8	18	1	0	0	-	-	0					
TOTALS		68	1,051	15.5	56t	12	0	0	-	-	0					



#### **ACQUIRED BY BUCS:**


X Signed by Tampa Bay as a free agent on September 6, 2020.

#### **ORIGINALLY ENTERED NFL:**

X Originally entered the NFL as a firstround pick (fourth overall) in the 2017 NFL Draft by the Jacksonville Jaguars.

#### **CAREER HIGHLIGHTS:**

- X Played with the Jacksonville Jaguars (2017-19).
- X Has played in 49 games, with 39 starts, rushing 763 times for 2,998 yards (3.9 avg.) and 23 touchdowns, while catching 170 passes for 1,242 yards and two touchdowns.
- X Has started all four postseason contests he has played, rushing 89 times for 335 yards and five touchdowns, while catching 11 passes for 83 yards.
- X Has nine career regular season games with at least 100 rushing yards and 18 career games with at least 100



scrimmage yards. Has two career postseason contests with at least 100 scrimmage yards and one 100-yard rushing game.

- X Has posted two career 1,000-yard rushing seasons (2017 & 2019), ranking in the top 10 in the NFL in both seasons.
- X In 2017, Fournette's nine rushing touchdowns were tied for third-most in the NFL.
- X Posted a career-high three rushing touchdowns in AFC Divisional Round playoff contest at Pittsburgh (1/14). His regular season high is two rushing touchdowns, recorded five times (10/8/17 at Pittsburgh; 11/25/18 at Buffalo; 11/24/19 at Tennessee; 9/20/20 vs. Carolina; 12/20/20 at Atlanta).
- X Registered a career-high 225 rushing yards against Denver (9/29/19).
- X Recorded a career-best 67 receiving yards at Tennessee (12/31/17).

- X Caught a career-high nine passes twice (11/24/19 at Tennessee; 12/1/19 vs. Tampa Bay).
- X Caught first career touchdown pass at N.Y. Jets (10/1/17).
- X Started in NFL debut, rushing 26 times for 100 yards and one touchdown, while catching three passes for 24 yards at Houston (9/10/17).

#### **2020 HIGHLIGHTS:**

- X Played in 13 games, with three starts, rushing 97 times for 367 yards and six touchdowns while catching 36 passes for 233 yards.
- X Made Buccaneers debut in his hometown of New Orleans (9/13), rushing five times for five yards and catching a 14-yard pass.
- X Against Carolina (9/20), rushed 12 times for 103 yards (8.6 avg.) and two touchdowns, while adding 13 receiving yards.
- X Fournette's 8.58 yards per attempt against Carolina are the ninth-highest single-game mark in Buccaneers history of any player with at least 10 carries.
- X Fournette is the first Buccaneers running back to post at least 100 rushing yards and two rushing touchdowns in the same game since 2015 (Doug Martin, 10/11/15 vs. Jacksonville).
- X Had 15 rushing yards and seven receiving yards at Denver (9/27).
- X Inactive vs. L.A. Chargers (10/4).
- X Played in a reserve role at Chicago on Thursday Night Football (10/8).
- X Inactive against Green Bay (10/18).
- X Returned to action at Las Vegas (10/25), totaling 97 yards from scrimmage (50 rushing, 47 receiving).
- X On Monday Night Football at New York Giants (11/2), rushed 15 times for 52 yards and added three receptions for 19 yards.
- X Caught six passes for 41 yards against New Orleans (11/8).
- X Totaled 30 yards from scrimmage (19 rushing, 11 receiving) at Carolina (11/15).
- X Against L.A. Rams (11/23) scored a rushing touchdown.



- X Had 20 yards from scrimmage against Kansas City (11/29).
- X Inactive vs. Minnesota (12/13)
- X Started at Atlanta (12/20), rushing 14 times for 49 yards, with two touchdowns, while catching three passes for 16 yards.
- X Rushed nine times for 38 yards and a touchdown, while catching three passes for 32 yards at Detroit (12/26), helping the Buccaneers record a teamrecord 588 yards of total offense.
- X Started against Atlanta (1/3/21), rushing fiver times for 13 yards and catching two passes for 14 yards.
- X Started in Buccaneers win at Washington (1/9), totaling 132 scrimmage yards (93 rushing, 39 receiving) and one rushing touchdowns.
- X Fournette's 132 scrimmage yards are the second-most in a postseason game in franchise history.

#### **COLLEGE:**

- X Played in 32 games at LSU (2014-16), rushing for 3,830 yards and 40 touchdowns, while recording 4,981 allpurpose yards and 42 total touchdowns.
- X Set or tied 23 school records during his career (eight single-season, five single-game, seven bowl and three career).
- X Finished his career ranked second in school history in all-purpose yards per game (155.7), third in total touchdowns (42), fourth in rushing touchdowns (40) and all-purpose yards (4,981).
- X Holds LSU career records for yards per play (6.2), rushing yards per game (119.7), 200-yard rushing games (five) and consecuive 100-yard rushing games (nine)
- X Fastest player in LSu history to reach 2,000 and 3,000 yards.

#### PERSONAL:

- X Attended St. Augustine (La.) High School.
- X Has a daughter, Lyric, and one son, Leonard IV.
- X His brother, Lanard, also played running back while at LSU.
- X Listed as the No. 1 overall prospect by ESPN.com and Scout.com.
- X Selected to the Parade All-America first team.
- X Awarded the 2013 and 2014 Louisiana Gatorade Player of the Year awards, the first player in the state to win the award twice.

- X In 2020, supported Boys & Girls Clubs of Tampa Bay as part of the NFL's My Cause, My Cleats initiative.
- X Contributed funds to ensure that more than 7,000 meals were distributed weekly to his hometown of New Orleans via the Second Harvest Food Bank in response to COVID-19 hardships
- X Led a peaceful protest alongside Jacksonville Mayor Lenny Curry in support for the Black Lives Matter movement in downtown Jacksonville in June 2020
- X Has a daughter, Lyric, and one son, Leonard IV.
- X His brother, Lanard, also played running back while at LSU.

# FOURNETTE CAREER STATISTICS

				1	Rushin	g			R	eceivir	ng		
Year	Team	GP	GS	Att.	Yds	Avg.	Lg	TD	No.	Yds	Avg	Lg	TD
2017	Jacksonville	13	13	268	1,040	3.9	90t	9	36	302	8.4	28	1
2018	Jacksonville	8	8	133	439	3.3	25	5	22	185	8.4	31	1
2019	Jacksonville	15	15	265	1,152	4.3	81	3	76	522	6.9	27	0
2020	Tampa Bay	13	3	97	367	3.8	46t	6	36	233	6.5	20	0
NFL Tot	NFL Totals		39	763	2,998	3.9	90t	23	170	1,242	7.3	31	2
Postsea	ason			1	Rushin	g			R	eceivir	ng		
Year	Team	GP	GS	Att.	Yds	Avg.	Lg	TD	No.	Yds	Avg	Lg	TD
2017	Jacksonville	3	3	70	242	3.5	18t	4	7	44	6.3	12	0

93

335

4.9 17

3.8

18t

5

19

#### **SINGLE-GAME HIGHS**

4 4 89

Tampa Bay

Rushing Yards: 225, at Denver, 9/29/19 (w/Jacksonville) Rushing TDs: 3, at Pittsburgh, AFC Divisional Round, 1/14/18 (w/Jacksonville); Regular season high: 2, five times, last at Atlanta, 12/20/20 Receptions: Nine, twice, last vs. Tampa Bay, 12/1/19 (w/ Jacksonville) Receiving Yards: 67, at Tennessee, 12/31/17 (w/ Jacksonville) Receiving TDs: 1, twice, last at Indianapolis, 11/11/18 (w/Jacksonville)

10 career 100-yard rushing games (one postseason)

#### **ADDITIONAL STATS**

39

9.8 22 0

7.5 22

0

Fumbles-Lost: 3-1 - 1-1 in 2019; 2-0 in 2017

4

11 83

Fumble Recoveries: 1 - 1 in 2019 Misc. Tackles: 3 - 2 in 2019; 1 in 2017

2020

**NFL** Totals

# FOURNETTE'S GAME-BY-GAME STATISTICS

•											
2020				RUSHING	Э			R	ECEIVIN	G	
DATE	OPP	ATT	YDS	AVG	LG	TD	NO	YDS	AVG	LG	TD
Sept. 13	@NO	5	5	1.0	6	0	1	14	14.0	14	0
Sept. 20	CAR	12	103	8.6	46t	2	4	13	3.3	12	0
Sept. 27	@DEN	7	15	2.1	6	0	2	7	3.5	4	0
Oct. 4	LAC					Inactive					
Oct. 8	@CHI	0	0	-	-	0	0	0	-	-	0
Oct. 18	GB					Inactive					
Oct. 25	@LV	11	50	4.5	24	0	6	47	7.8	13	0
Nov. 2	@NYG	15	52	3.5	13	0	3	19	6.3	8	0
Nov. 8	NO	1	0	0.0	0	0	6	41	6.8	20	0
Nov. 15	@CAR	8	19	2.4	14	0	2	11	5.5	8	0
Nov. 23	LAR	7	17	2.4	6	1	1	9	9.0	9	0
Nov. 29	KC	3	10	3.3	6	0	3	10	3.3	8	0
Dec. 13	MIN					Inactive					
Dec. 20	@ATL	14	49	3.5	17	2	3	16	5.3	16	0
Dec. 27	@DET	9	34	3.8	8	1	3	32	10.7	13	0
Jan. 3	ATL	5	13	2.6	6	0	2	14	7.0	8	0
TOTALS		97	367	3.8	46t	6	36	233	6.5	20	0
PLAYOFF	S										
DATE	OPP	ATT	YDS	AVG	LG	TD	NO	YDS	AVG	LG	TD
Jan. 9	@WAS	19	93	4.9	17	1	4	39	9.8	22	0
TOTALS		19	93	4.9	17	1	4	39	9.8	22	0

	V/JACKS			RUSHING					ECEIVIN		
DATE	OPP	ATT	YDS	AVG	LG	TD	NO	YDS	AVG	LG	TD
Sept. 8	KC	13	66	5.1	14	0	4	28	7.0	12	0
Sept. 15	@HOU	15	47	3.1	14	0	4	40	10.0	20	0
Sept. 19	TEN	15	66	4.4	69	0	6	26	4.3	9	0
Sept. 29	@DEN	29	225	7.8	81	0	2	20	10.0	19	0
Oct. 6	@CAR	23	108	4.7	48	1	4	29	7.3	14	0
Oct. 13	NO	20	72	3.6	16	0	6	46	7.7	10	0
0ct. 20	@CIN	29	131	4.5	20	0	2	14	7.0	10	0
Oct. 27	NYJ	19	76	4.0	66	0	7	60	8.6	26	0
Nov. 3	HOU	11	40	3.6	11	0	5	32	6.4	14	0
Nov. 17	@IND	8	23	2.9	10	0	7	34	4.9	8	0
Nov. 24	@TEN	24	97	4.0	16	2	9	62	6.9	27	0
Dec. 1	TB	14	38	2.7	10	0	9	53	5.9	14	0
Dec. 8	LAC	15	50	3.3	11	0	3	13	4.3	12	0
Dec. 15	@OAK	15	42	2.8	17	0	5	31	6.2	11	0
Dec. 22	@ATL	15	71	4.7	23	0	3	34	11.3	16	0
Dec. 29	IND					Inactive					
TOTALS		265	1,152	4.3	81	3	76	522	6.9	27	0

<b>2018</b> (v	V/JACKS	ONVILL	.E)	RUSHING				R	ECEIVIN	G	
DATE	OPP	ATT	YDS	AVG	LG	TD	NO	YDS	AVG	LG	TD
Sept. 9	@NYG	9	41	4.6	12	0	3	14	4.7	11	0
Sept. 16	NE					Inactive					
Sept. 23	TEN					Inactive					
Sept. 30	NYJ	11	30	2.7	8	0	1	5	5.0	5	0
Oct. 7	@KC					Inactive					
Oct. 14	@DAL					Inactive					
Oct. 21	HOU					Inactive					
Oct. 28	PHI					Inactive					
Nov. 11	@IND	24	53	2.2	11	1	5	56	11.2	31	1
Nov. 18	PIT	28	95	3.4	20	1	2	46	23.0	26	0
Nov. 25	@BUF	18	95	5.3	16	2	3	13	4.3	8	0
Dec. 2	IND					serve/Susp	ended				
Dec. 6	@TEN	14	36	2.6	7	0	2	5	2.5	9	0
Dec. 16	WAS	11	46	4.2	25	0	3	18	6.0	13	0
Dec. 23	@MIA	18	43	2.4	9	1	3	28	9.3	11	0
Dec. 30	HOU					Inactive					
TOTALS		133	439	3.3	25	5	22	185	8.4	31	1

<b>2017</b> (M	/JACKS	ONVILI	.E)	RUSHING	G			R	ECEIVIN	G	
DATE	OPP	ATT	YDS	AVG	LG	TD	NO	YDS	AVG	LG	TD
Sept. 10	@HOU	26	100	3.8	17	1	3	24	8.0	12	0
Sept. 17	TEN	14	40	2.9	7	1	2	21	10.5	11	0
Sept. 24	BAL	17	59	3.5	15	1	3	21	7.0	10	0
Oct. 15	@NYJ	24	86	3.6	11	0	4	59	14.8	28	1
Oct. 8	@PIT	28	181	6.5	90	2	1	3	3.0	3	0
Oct. 15	LAR	21	130	6.2	75	1	2	8	4.0	6	0
Oct. 22	@IND										
Nov. 5	CIN										
Nov. 12	LAC	17	33	1.9	8	0	2	13	6.5	8	0
Nov. 19	@CLE	28	111	4.0	29	0	2	7	3.5	9	0
Nov. 26	@ARI	12	25	2.1	8	0	3	17	5.7	17	0
Dec. 3	IND	20	57	2.9	24	1	3	22	7.3	11	0
Dec. 10	SEA	24	101	4.2	15	1	4	18	4.5	8	0
Dec. 17	HOU										
Dec. 24	@SF	18	48	2.7	7	1	3	22	7.3	8	0
Dec. 31	@TEN	19	69	3.6	9	0	4	67	16.8	23	0
TOTALS		268	1,040	3.9	90	9	36	302	8.4	28	1
PLAYOFF	S										
DATE	OPP	ATT	YDS	AVG	LG	TD	NO	YDS	AVG	LG	TD
Jan. 7	BUF	21	57	2.7	16	0	3	21	7.0	12	0
Jan. 14	@PIT	25	109	4.4	18	3	2	10	5.0	10	0
Jan. 21	@NE	24	76	3.2	14	1	2	13	6.5	8	0
TOTALS		70	242	3.5	18	4	7	44	6.3	12	0



#### **ACQUIRED BY BUCS:**

X Signed by Tampa Bay as a free agent on March 27, 2019.

#### **ORIGINALLY ENTERED NFL:**

X Originally entered the NFL as a first-round pick (10th overall) of the Jacksonville Jaguars in the 2011 NFL Draft.

#### **CAREER HIGHLIGHTS:**

- X Played with Jacksonville (2011-13), the San Francisco 49ers (2014-16), Arizona Cardinals (2017) and Tennessee Titans (2018) before joining the Buccaneers.
- X Has played in 57 career regular season games, with 16 starts, completing 842of-1,499 passes for 9,063 yards, with 48 touchdowns and 47 interceptions, for a passer rating of 71.7. Has also rushed 176 times for 631 yards and three touchdowns.



- X Recorded a career-best three passing touchdowns at Houston (11/19/17).
- X Threw for a career-high 354 yards against St. Louis Rams (1/3/16).
- X Notched first career rushing touchdown at Chicago Bears (12/6/15).
- X Completed a career-high 71.1 percent of passes against Detroit (11/4/12), going 27-of-38.
- X Made first career start at Carolina Panthers (9/25/11), throwing a touchdown.
- X Made NFL debut at New York Jets (9/18/11), playing in relief and completing five-of-six passes for 52 yards.

#### **2020 HIGHLIGHTS:**

- X Did not play Weeks 1-5.
- X Made Buccaneers debut in relief of Tom Brady in a 38-10 against Green Bay (10/18).
- X Did not play in Weeks 7-8.

- X Played in a reserve role against New Orleans (11/8).
- X Played in relief at Carolina (11/15).
- X Did not play Weeks 11-13, 14-15.
- X Played the entire second half at Detroit (12/26) in relief of starter Tom Brady, completing 9-of-15 passes for 143 yards and two touchdowns, compiling a 131.4 passer rating. Also rushed twice for 15 yards, helping the Buccaneers record a team-record 588 yards of total offense.
- X Did not play against Atlanta (1/3/21) or at Washington (1/9).

#### COLLEGE/PERSONAL/ COMMUNITY:

X Started 26-of-31 games in three seasons at Missouri (2008-10), completing 568of-933 passes for 6,822 yards, with 40 touchdowns and 18 interceptions.

- X Finished his career ranked third in school history in passing yards (6,822) and second in passer efficiency (132.6).
- X Attended Parkway West High School (Ballwin, Missouri), earning MVP honors at EA Sports Elite 11 QB camp prior to his senior season.
- X Played in the U.S. Army All-America Bowl following his senior season.
- X Born Blaine Williamson Gabbert on October 15, 1989 in Ballwin, Missouri.
- X In 2020, supported the Army Ranger Lead The Way Fund as part of the NFL's My Cause, My Cleats initiative.
- X Gabbert participated in the 7th Annual Cut for a Cure with the National Pediatric Cancer Foundation and helped raise \$100,000.

# **GABBERT'S CAREER STATISTICS**

				F	assin	g							Yds	
Year	Team	GP	GS	Att	Cmp	Pct	Yds	Y/A	TD	Int	Lg	Sk	Lst	RTG
2011	Jacksonville	15	14	413	210	50.8	2,214	5.4	12	11	74t	40	293	65.4
2012	Jacksonville	10	10	278	162	58.3	1,662	6.0	9	6	80t	22	158	77.4
2013	Jacksonville	3	3	86	42	48.8	481	5.6	1	7	67t	12	67	36.0
2014	San Francisco	1	0	7	3	42.9	38	5.4	1	0	20t	0	0	100.0
2015	San Francisco	8	8	282	178	63.1	2,031	7.2	10	7	71t	25	164	86.2
2016	San Francisco	6	5	160	91	56.9	925	5.8	5	6	75t	11	48	68.4
2017	Arizona	5	5	171	95	55.6	1,086	6.4	6	6	52t	23	149	71.9
2018	Tennessee	8	3	101	61	60.4	626	6.2	4	4	35	5	37	74.9
2019	Tampa Bay					Inju	red Res	erve						
2020	Tampa Bay	4	0	16	9	56.3	143	8.9	2	0	35	1	7	125.8
NFL T	otals	60	48	1,514	851	56.2	9,206	6.1	50	47	80t	139	923	72.3

#### Rushing

Year	Team	Att	Yds	Avg	Lg	TD
2011	Jacksonville	48	98	2.0	12	0
2012	Jacksonville	18	56	3.1	10	0
2013	Jacksonville	9	32	3.6	7	0
2014	San Francisco	1	5	5.0	5	0
2015	San Francisco	32	185	5.8	44t	1
2016	San Francisco	40	173	4.3	24	2
2017	Arizona	22	82	3.7	12	0
2018	Tennessee	6	0	0.0	1	0
2019	Tampa Bay		Inju	ured Re	eserve	
2020	Tampa Bay	9	16	1.8	16	0
Totals	3	185	647	3.5	44t	3

#### **ADDITIONAL STATS**

**Fumbles-Lost:** 33-11 - 1-0 in 2020; 7-2 in 2017, 4-1 in 2015, 2-0 in 2013, 5-3 in 2012, 14-5 in 2011

**Misc. Tackles**: 4 – 2 in 2018, 1 in 2015; 1 in 2011

#### **SINGLE-GAME HIGHS**

Pass Attempts: 50, vs. Cincinnati, 12/20/15 (w/San Francisco) Pass Completions: 30, vs. Cincinnati, 12/20/15 (w/San Francisco) Completion Percentage: 71.1, vs. Detroit, 11/4/12 (w/Jacksonville) Passing Yards: 354, vs. St. Louis, 1/3/16 (w/San Francisco) Touchdowns: 3, at Houston, 11/19/17 (w/Arizona) Quarterback Rating: 106.3, vs. Detroit, 11/4/12 (w/Jacksonville - min. 14 attempts) Long Pass: 80-yard touchdown, at Indianapolis, 9/23/12 (w/Jacksonville)

# **GABBERT'S GAME-BY-GAME STATISTICS**

2018 (W/TEN) PASSING													
DATE	OPP	ATT	СМР	РСТ	YDS Y	DS/ATT	TD	INT	LG	SK-YDS	SRATING		
Sept. 9	@MIA	22	11	50.0	117	5.3	0	1	18	0-0	47.0		
Sept. 16	HOU	20	13	65.0	117	5.9	1	0	18t	1-8	97.3		
Sept. 23	@JAC	3	1	33.3	8	2.7	0	0	8	2-17	42.4		
Sept. 30	PHI					Inactive							
Oct. 7	@BUF				Di	id Not Pla	У						
Oct. 14	BAL				Di	id Not Pla	y						
Oct. 21	@LAC				Di	id Not Pla	y						
Nov. 5	@DAL		Did Not Play										
Nov. 11	NE				Di	id Not Pla	y						
Nov. 18	@IND	16	11	68.8	118	7.4	1	1	28	1-8	84.9		
Nov. 26	@HOU				Di	id Not Pla	У						
Dec. 2	NYJ	0	0	-	0	-	0	0	0	0-0	-		
Dec. 6	JAC	Did Not Play											
Dec. 16	@NYG	0	0	-	0	-	0	0	0	0-0	-		
Dec. 22	WAS	11	7	63.6	101	9.2	1	0	35	1-4	123.7		
Dec. 30	IND	29	18	62.1	165	5.7	1	2	22	0-0	60.3		
TOTALS		101	61	60.4	626	6.2	4	4	35		74.9		

<b>2017</b> (	W/ARI)				PASS	ING							
DATE	OPP	ATT	CMP	PCT	YDS Y	DS/ATT	TD	INT	LG	SK-YDS	RATING		
Sept. 10	@DET					Inactive							
Sept. 17	@IND					Inactive							
Sept. 25	DAL					Inactive							
Oct. 10	SF					Inactive							
Oct. 8	@PHI					Inactive							
Oct. 15	тв					Inactive							
Oct. 22	@LAR		Inactive										
Nov. 5	@SF				Die	d Not Pla	y						
Nov. 9	SEA				Die	d Not Pla	y						
Nov. 19	@HOU	34	22	64.7	257	7.6	3	2	28t	2-13	92.4		
Nov. 26	JAC	38	22	57.9	241	6.3	2	1	52t	1-5	83.3		
Dec. 3	LAR	32	18	56.3	221	6.9	1	2	27	7-34	62.1		
Dec. 10	TEN	26	17	65.4	178	6.8	0	0	23	8-53	85.1		
Dec. 17	@WAS	41	16	39.0	189	4.6	0	1	46	5-44	43.6		
Dec. 24	NYG				Die	d Not Pla	y						
Dec. 31	@SEA				Die	d Not Pla	y						
TOTALS		171	95	55.6	1.086	6.4	6	6	52t	23-149	71.9		

<b>2016</b> (	W/SF)				PASS	ING					
DATE	OPP	ATT	CMP	PCT	YDS \	DS/ATT	TD	INT	LG	SK-YDS	RATING
Sept. 12	LAR	35	22	62.9	170	4.9	1	0	35	0-0	84.2
Sept. 18	@CAR	36	17	47.2	243	6.8	2	2	75t	2-6	64.9
Sept. 25	@SEA	25	14	56.0	119	4.8	0	1	20	0-0	51.9
0ct. 2	DAL	23	16	69.6	196	8.5	1	1	33t	1-7	91.9
Oct. 6	ARI	31	18	58.1	162	5.2	1	2	24	7-27	56.1
Oct. 16	@BUF										
Oct. 23	TB										
Nov. 6	NO										
Nov. 13	@ARI										
Nov. 20	NE										
Nov. 27	@MIA										
Dec. 4	@CHI	10	4	40.0	35	3.5	0	0	18	1-8	50.0
Dec. 11	NYJ										
Dec. 18	@ATL										
Dec. 24	@LAR										
Jan. 1	SEA										
TOTALS		160	91	56.9	925	5.8	5	6	75t	11-48	68.4

2015 (W/SF) PASSING												
DATE	OPP	ATT	СМР	РСТ	YDS Y	DS/AT1	г то	INT	LG	SK-YDS	RATING	
Sept. 14	MIN				Die	d Not Pla	ay					
Sept. 20	@PIT				Die	d Not Pla	ay					
Sept. 27	@ARI				Die	d Not Pla	aý					
Oct. 4	GB				Die	d Not Pla	ay					
Oct. 11	@NYG				Die	d Not Pla	ay					
Oct. 18	BAL				Die	d Not Pla	aý					
Oct. 22	SEA				Die	d Not Pla	aý					
Nov. 1	@STL		Did Not Play									
Nov. 8	ATL	25	15	60.0	185	7.4	2	2	41	0-0	76.3	
Nov. 22	@SEA	34	22	64.7	264	7.8	1	0	36	2-17	98.2	
Nov. 29	ARI	36	25	69.4	318	8.8	1	1	48	2-17	94.4	
Dec. 6	@CHI	32	18	56.3	196	6.1	1	0	71t	4-26	84.9	
Dec. 13	@CLE	28	18	64.3	194	6.9	1	0	24	9-44	96.4	
Dec. 20	CIN	50	30	60.0	295	5.9	1	3	29	4-32	58.3	
Dec. 27	@DET	33	22	66.7	225	6.8	2	0	38	3-24	106.3	
Jan. 3	STL	44	28	63.6	354	8.0	1	1	44	1-4	86.7	
TOTALS		282	178	63.1	2,031	7.2	10	7	71t	25-164	86.2	

<b>2014</b> (	W/SF)				PASSING					
DATE	OPP	ATT	СМР	РСТ	YDS YDS/AT	г тр	INT	LG	SK-YDS	RATING
Sept. 7	@DAL				Did Not Pla	ау				
Sept. 14	CHI				Did Not Pla	ау				
Sept. 21	@ARI				Did Not Pla	зу				
Sept. 28	PHI				Did Not Pla	зу				
Oct. 5	KC				Did Not Pla	зу				
Oct. 13	@STL				Did Not Pla	aý				
Oct. 19	@DEN	7	3	42.9	38 5.4	1	0	20t	0-0	100.0
Nov. 2	STL				Did Not Pla	зу				
Nov. 9	@NO				Did Not Pla	aý				
Nov. 16	@NYG				Did Not Pla	зу				
Nov. 23	WAS				Did Not Pla	ау				
Nov. 27	SEA				Did Not Pla	зу				
Dec. 7	@OAK				Did Not Pla	зу				
Dec. 14	@SEA				Did Not Pla	ау				
Dec. 20	SD				Did Not Pla	ау				
Dec. 28	ARI				Did Not Pla	зу				
TOTALS		7	3	42.9	38 5.4	1	0	20t	21-83	100.0

<b>2013</b> (															
DATE	OPP	ATT	СМР	РСТ	PASS YDS	YDS/ATT	TD	INT	LG	SK-YDS	RATING				
Sept. 8	KC	35	16	45.7	121	3.5	0	2	18	6-50	30.8				
Sept. 15	@OAK														
Sept. 22	@SEA														
Sept. 29	IND	32	17	53.1	179	5.6	0	3	31	4-14	30.6				
Oct. 6	@STL	19	9	47.4	181	9.5	1	2	67t	2-3	59.2				
Oct. 13	@DEN	Inactive Inactive													
Oct. 20	SD	Inactive													
Oct. 27	SF	Inactive Did Not Play													
Nov. 10	@TEN				D	id Not Pla	/								
Nov. 17	ARI				D	id Not Pla	/								
Nov. 24	@HOU				D	id Not Play	/								
Dec. 1	@CLE				D	id Not Play	/								
Dec. 5	HOU				D	id Not Pla	/								
Dec. 15	BUF				D	id Not Pla	/								
Dec. 22	TEN		Did Not Play												
Dec. 29	@IND		Did Not Play												
TOTALS		86	42	48.8	481	5.6	1	7	67t	2-3	36.0				

<b>2012</b> (					PASS	ING					
DATE	OPP	ATT	СМР	PCT		DS/ATT	TD	INT	LG	SK-YDS	SRATING
Sept. 9	@MIN	39	23	59.0	260	6.7	2	0	39t	2-18	96.1
Sept. 16	HOU	19	7	36.8	53	2.8	1	0	32	3-24	62.8
Sept. 23	@IND	21	10	47.6	155	7.4	1	0	80t	1-7	88.4
Sept. 30	CIN	34	23	67.6	186	5.5	1	1	23	6-43	78.8
Oct. 7	CHI	33	17	51.5	142	4.3	0	2	34	3-13	37.7
Oct. 21	@OAK	12	8	66.7	110	9.2	1	0	42t	0-0	123.6
Oct. 28	@GB	49	27	55.1	303	6.2	1	0	36	2-24	80.6
Nov. 4	DET	38	27	71.1	220	5.8	2	2	25	1-5	81.0
Nov. 8	IND	31	18	58.1	209	6.7	0	1	52	3-24	65.1
Nov. 18	@HOU	2	2	100.0	24	12.0	0	0	15	1-0	116.7
Nov. 25	TEN										
Dec. 2	@BUF										
Dec. 9	NYJ										
Dec. 16	@MIA										
Dec. 23	NE										
Dec. 30	@TEN										
TOTALS		278	162	58.3	1,662	6.0	9	6	80t		77.4

<b>2011</b> (\					PASS	ING					
DATE	OPP	ATT	СМР	PCT		DS/ATT	ТО	INT	LG	SK-YDS	RATING
Sept. 11	TEN				Di	d Not Pla	iy				
Sept. 18	@NYJ	6	5	83.3	52	8.7	0	0	14	1-10	102.8
Sept. 25	@CAR	21	12	57.1	139	6.6	1	1	36t	2-10	73.3
Oct. 2	NO	42	16	38.1	196	4.7	1	1	47	3-26	51.3
Oct. 9	CIN	28	15	53.6	221	7.9	1	0	74t	3-21	91.5
Oct. 16	@PIT	26	12	46.2	109	4.2	1	0	21	5-33	70.8
Oct. 24	BAL	20	9	45.0	93	4.7	0	0	24	4-20	59.0
Oct. 30	@HOU	30	10	33.3	97	3.2	1	2	21	1-7	26.7
Nov. 13	@IND	21	14	66.7	118	5.6	1	1	19	2-8	77.1
Nov. 20	@CLE	41	22	53.7	210	5.1	0	0	28	1-15	68.1
Nov. 27	HOU	29	13	44.8	136	4.7	0	1	31	6-35	44.6
Dec. 5	SD	33	19	57.6	195	5.9	2	1	48	2-18	82.3
Dec. 11	TB	33	19	57.6	217	6.6	2	2	62	1-8	72.4
Dec. 15	@ATL	22	12	54.5	141	6.4	1	1	22	5-50	70.5
Dec. 24	@TEN	42	21	50.0	198	4.7	0	1	22	1-11	53.5
Jan. 1	IND	19	11	57.9	92	4.8	1	0	23t	3-21	88.0
TOTALS		413	210	50.8	2,214	5.4	12	11	74t	40-293	65.4



#### **ACQUIRED BY BUCS:**

X Selected in the fourth round (126th overall) of the 2013 NFL Draft by the Buccaneers.

#### **CAREER HIGHLIGHTS:**

- X Has played in 119 career regular seasons games, including 68 starts, totaling 316 tackles (47 for loss), 61 quarterback hits, 15.0 sacks, 12 passes defensed, two forced fumbles, two fumble recoveries, and four blocked kicks.
- X Has played in one postseason game, recording a quarterback hit.
- X A key contributor on the Buccaneers defense in 2019, which led the league in rushing yards allowed and opposing rushing average.
- X Collected a career-high 12 tackles in Thursday Night Football win at Carolina (9/12/19).
- X Registered first career forced fumble in win at Philadelphia (11/22/15).
- X Recorded first career partial sack on Monday Night Football against Miami (11/11/13).
- X Made first career start at St. Louis (12/22/13).
- X Made NFL debut at New England (9/22/13).
- X Registered first career blocked field goal vs. Baltimore (10/12/14).
- X Blocked extra point at New Orleans (9/20/15).
- X Posted first career multi-sack game with two in win vs. Atlanta (12/6).

#### **2020 HIGHLIGHTS:**

X Tampa Bay's defense led the league in rushing yards allowed per game (80.6) and yards allowed per rush (3.60), while ranking sixth in yards allowed per play



(5.12), sixth in yards allowed per game (327.1), ranking tied for second in tackles for loss (91), tied for fourth in sacks (48.0) and tied for fifth in takeaways (25).

- X Played in all 16 games, with 12 starts, registering 44 tackles (eight for loss), 20 quarterback hits, 3.0 sacks, two passes defensed and a fumble recovery.
- X Gholston led the Buccaneers tied for 15th in the league with a career-high 20 quarterback hits, tied for the seventhmost in the league by an interior defensive lineman.
- X Notched seven tackles (two for loss) at New Orleans (9/13), while helping hold the Saints to just 2.4 yards per carry.
- X Against Carolina (9/20), sacked Panthers QB Teddy Bridgewater for a seven-yard loss, one of two tackles on the day.
- X Recorded one tackle at Denver (9/27) and was part of a defense that limited the Broncos to 226 net yards, including 42 rushing yards.
- X Registered three tackles and two quarterback hits against L.A. Chargers (10/4). Part of a defense that limited the Chargers to 46 yards on 23 carries (2.0 avg).
- X On Thursday Night Football at Chicago (10/8), recorded two tackles, including a nine-yard sack - one of three quarterback hits on the game. Part of a



PLAYER BIOS | 87

defense that held the Bears to 35 rushing yards on 14 attempts (2.5 avg.).

- X Tampa Bay's defense held three consecutive opponents under 50 rushing yards (Weeks 3-5), establishing a new franchise record.
- X Against Green Bay (10/18), Gholston tied for the team lead with three quarterback hits.
- X Gholston was part of a defense that limited the Packers to just 201 net yards, the fewest allowed by a Buccaneers defense since 2010. Packers QB Aaron Rodgers posted a quarterback rating of 35.4, the third-lowest single-game mark of his career.
- X Recorded two tackles and a quarterback hit at Las Vegas (10/25), while helping limit the Raiders to 76 rushing yards on 24 carries (3.2 avg.).
- X Dating back to last season, the Buccaneers defense held 13 consecutive opponents under 100 rushing yards, a franchise record and tied for the third-longest streak in the NFL since the 1970 NFL/AFL merger.
- X On Monday Night Football at New York Giants (11/2), recorded three tackles and one pass defensed in a Buccaneers win.
- X Registered a career-best three tackles for loss against New Orleans (11/8), finishing the day with five tackles and a quarterback hit.
- X Recorded two tackles along with two quarterback hits at Carolina (11/15), and was part of a defense that held the Panthers to just 187 net yards of offense, including just 35 yards in the second half - the fewest allowed by a Buccaneers defense in the second half dating back to at least 2000.
- X Tallied two tackles and two quarterback hits against L.A. Rams (11/23).





- X Against Kansas City (11/29), recorded two tackles and a quarterback hit, while also recovering a fumble from a Shaq Barrett strip-sack, ending a Chiefs drive inside the Tampa Bay 20-yard line.
- X Notched five tackles and a quarterback hit in a Buccaneers win against Minnesota (12/13).
- X Recorded one tackle at Atlanta (12/20).
- X At Detroit (12/26), posted two tackles, including a sack, and a pass defensed.
- X Was part of a defense that held the Lions to just 186 yards of offense - the lowest total allowed by a Buccaneers defense since 2010.
- X Registered four tackles and a quarterback hit against Atlanta (1/3/21).
- X Made postseason debut at Washington (1/9), tallying a quarterback hit.

#### **COLLEGE:**

- X Started 24-of-36 games he played at Michigan State (2010-12), totaling 142 tackles, 13 passes defensed, 10.0 sacks, two forced fumbles, one fumble recovery and 30.0 tackles for loss.
- X Entered the NFL Draft after his junior season
- X Finished his Michigan State career ranked 10th in school history in tackles for loss (30.0).
- X Recorded 10 passes defensed in 2012, the most by a defensive lineman in Spartans history and the most amongst FBS defensive linemen.
- X Two-time winner of the Danziger Award for defense (most outstanding Detroitarea player).
- X Led the Spartans in sacks (4.5) and tackles for loss (13.0) as a junior.
- X Earned second-team All-Big Ten honors from the media, while earning honorable mention from the league's coaches in

2012. Earned second-team All-Big Ten Honors from Phil Steele.

- X Named a quarterfinalist for the Lombardi Award (college lineman of the year) in 2012.
- X Chosen as Defensive Player of the Game in the 2012 Buffalo Wild Wings Bowl.
- X Tallied 16.0 tackles for loss as a sophomore, tied for the seventh-most in Michigan State single-season history.
- X Recorded 5.0 tackles for loss in the 2012 Outback Bowl, the third-most in Michigan State history and the most ever in a bowl game, earning a spot on the ESPN.com and Yahoo! Sports All-Bowl teams.
- X Named All-Big Ten second team by coaches and media, while also being selected for the second-team All-Big Ten by Yahoo! Sports as a sophomore.
- X Selected to the CollegeFootballNews. com's second-team All-Sophomore team in 2011.
- X Led the team in tackles for loss (16.0), the seventh-most in Michigan State history.
- X Majored in human development and family studies.

#### PERSONAL:

- X Attended Southeastern High School (Detroit, Michigan).
- X Chosen as an All-American by EA Sports, MaxPreps, SuperPrep and PrepStar (Dream Team).
- X Ranked as a Top 60 recruit by Tom Lemming (No. 12), Rivals.com (No. 21), Lindy's (No. 21), Athlon Sports (No. 24), Scout.com (No. 29), ESPNU (No. 42) and Sporting News (No. 60).
- X Ranked as one of the top defensive ends in the country by Tom Lemming (No. 3), Rivals.com (No. 3, strongside),





Scouts, Inc. (No. 3), Scout.com (No. 4), Lindy's (No. 5) and Athlon Sports (No. 5).

- X Rated as the top player in the state of Michigan by the Detroit News, Detroit Free Press, Rivals.com, Scout.com and Lansing State Journal.
- X Recorded 115 tackles as a senior, including 44.0 for loss, 27.0 sacks, 10 forced fumbles, two blocked punts and an interception returned for a touchdown.
- X Led the Public School League in tackles (101) and sacks (15.0) as a junior, while also tallying 37.0 tackles for loss.
- X Transferred from Mumford High School (Detroit, Michigan) following his sophomore season.
- X During his two seasons at Mumford, Gholston played both ways, recording 183 tackles, 28.0 sacks and two interceptions to go along with 55 catches for 970 yards and 14 touchdowns.
- X Cousin Vernon Gholston was a firstround selection of the New York Jets in the 2008 NFL Draft.
- X Born William Gholston on July 31, 1991, in Detroit, Michigan.

#### **COMMUNITY:**

- X In 2020, supported the Tampa Bay Buccaneers Foundation as part of the NFL's My Cause, My Cleats initiative.
- X Gholston, along with the defensive lineman hosted the 8th annual "D-Line Delivers Christmas". Local families were surprised with a tour of AdventHealth Training Center, dinner with D-Line, and a shopping spree at Target.
- X In December 2017, partnered with United Healthcare to build a playground along the historic Clarence Fort Freedom Trail in Tampa.

- X Served as an honorary starter with his mother, Dawn Ward, a breast cancer survivor at the Buccaneers annual Treasure Chest 5K, 10K, Fun Run & Corporate Challenge in October 2017.
- X In November 2015, helped deliver canned goods and toys to Metropolitan Ministries for the annual Raymond James "Sack Hunger Stack Toys" program.
- X Along with the defensive line, purchased toys and hosted a surprise shopping spree for underprivileged families in the "D-Line Does Christmas" event in December 2013-17.
- X Helped hand out candy to trick-ortreaters from Buccaneers Academy schools attending Lowry Park Zoo's ZooBoo KIDS Halloween event in October 2015.
- X Paired up with United Way volunteers and students to install a "Learning Garden" at Davis Elementary in September 2015.
- X Had his head shaved by children battling cancer for the Buccaneers Cut for a Cure in 2014, 2015 and 2016 to raise funds and awareness for the National Pediatric Cancer Foundation.
- X In October 2014, visited Metropolitan Ministries to play games with children for the Ministries' annual Fall Festival.
- X In September 2014, participated in a Buccaneers Academy ribbon-cutting ceremony and helped build an outdoor class at Sheehy Elementary in Tampa.
- X In September 2014, interacted with military members stationed overseas through a Pro vs. GI Joe event at the Buccaneers-sponsored USO Welcome Center at Tampa International Airport.
- X In February 2014 presented students at Pizzo Elementary with \$2,000-worth



of PE equipment for winning the Buccaneers PLAY 60 Challenge.

X As part of the 2013 Buccaneers Rookie Club, took part in a variety of community service events, including: visiting patients at St. Joseph's Children's Hospital in Tampa: hosting an ice cream social for military veterans at James Haley VA Hospital; participating in a team-building scavenger hunt with the Bovs & Girls Clubs of Tampa at Busch Gardens; hosting a bowling outing with Big Brothers/Big Sisters of Tampa Bay; challenging youths from the Central City YMCA in games at a local arcade: visiting local servicemen and servicewomen at MacDill Air Force Base: hosting a "Salute to Service" Barbecue with USAA at U.S. Coast Guard Sector St. Petersburg; greeting veterans at Bay Pines VA Hospital; visiting young patients over the holidays at All Children's Hospital; and singing Christmas carols to residents at Westminster Palms Retirement Home.

# **GHOLSTON'S CAREER STATISTICS**

														ımbl	les	Т	ST ack	les	
Year	Team	GP	GS	т	S	A	Sk	Yds	No		Lg	TD	PD				т		
2013	Tampa Bay	12	2	30	14	16	2.0	14.0	0	0	0	0	3	0	0	0	0	0	0
2014	Tampa Bay	15	9	42	28	14	2.0	13.0	0	0	0	0	3	0	0	0	0	0	0
2015	Tampa Bay	16	11	67	47	20	3.0	7.0	0	0	0	0	2	1	0	0	0	0	0
2016	Tampa Bay	14	14	49	37	12	3.0	24.0	0	0	0	0	0	1	1	0	0	0	0
2017	Tampa Bay	14	10	36	21	15	0.0	0.0	0	0	0	0	0	0	0	0	0	0	0
2018	Tampa Bay	16	2	10	7	3	1.0	5.0	0	0	0	0	0	0	0	0	0	0	0
2019	Tampa Bay	16	8	38	26	12	1.0	10.0	0	0	0	0	2	0	0	0	0	0	0
2020	Tampa Bay	16	12	44	24	20	3.0	23.0	0	0	0	0	2	0	1	1	0	0	0
NFL To	otals	119	68	316	204	112	15.0	96.0	0	0	0	0	12	2	2	1	0	0	0
				Та	ackle	95				INT				Fu	ımbl	es	Т	ack	les
Year	Team	GP	GS	Т	S	Α	Sk	Yds	No	Yds	Lg	TD	PD	FF	FR	Yds	т	S	Α
2020	Tampa Bay	1	0	0	0	0	0.0	0.0	0	0	0	0	0	0	0	0	0	0	0
Posts	eason	1	0	0	0	0	0.0	0.0	0	0	0	0	0	0	0	0	0	0	0

#### **SINGLE-GAME HIGHS**

Tackles: 11, at St. Louis, 12/17/15 Sacks: 2.0, vs. Atlanta, 12/6/13 Passes Defensed: 2, vs. San Francisco, 12/15/13 Fumble Recovery: 1, twice, last vs. Kansas City, 11/29/20 Forced Fumble: 1, vs. Baltimore, 10/12/14 Blocked FG: 1, twice, last vs. Atlanta, 12/18/17 Blocked XP: 1, twice, last at Carolina, 12/24/17

# **GHOLSTON'S GAME-BY-GAME STATISTICS**

2020																		ST	
		ТА	СКІ	ES					IN	TERC	EPT	ION	S	FU	JMB	LES	ТА	СКІ	.ES
DATE	OPP	т	S	Α	TFL	SK	YDS	QH	NO	YDS	LG	TD	PD	FF	FR	YDS	Т	S	Α
Sept. 13	@NO	7	З	4	2	0.0	0.0	0	0	0	0	0	0	0	0	0	0	0	0
Sept. 20	CAR	2	1	1	1	1.0	7.0	2	0	0	0	0	0	0	0	0	0	0	0
Sept. 27	@DEN	1	0	1	0	0.0	0.0	0	0	0	0	0	0	0	0	0	0	0	0
Oct. 4	LAC	З	2	1	0	0.0	0.0	2	0	0	0	0	0	0	0	0	0	0	0
Oct. 8	@CHI	2	2	0	1	1.0	9.0	3	0	0	0	0	0	0	0	0	0	0	0
Oct. 18	GB	0	0	0	0	0.0	0.0	3	0	0	0	0	0	0	0	0	0	0	0
Oct. 25	@LV	З	2	1	0	0.0	0.0	1	0	0	0	0	0	0	0	0	0	0	0
Nov. 2	@NYG	З	2	1	0	0.0	0.0	0	0	0	0	0	1	0	0	0	0	0	0
Nov. 8	NO	5	4	1	3	0.0	0.0	1	0	0	0	0	0	0	0	0	0	0	0
Nov. 15	@CAR	2	1	1	0	0.0	0.0	2	0	0	0	0	0	0	0	0	0	0	0
Nov. 23	LAR	2	1	1	0	0.0	0.0	2	0	0	0	0	0	0	0	0	0	0	0
Nov. 29	KC	2	1	1	0	0.0	0.0	1	0	0	0	0	0	0	1	1	0	0	0
Dec. 13	MIN	5	2	З	0	0.0	0.0	1	0	0	0	0	0	0	0	0	0	0	0
Dec. 20	@ATL	1	1	0	0	0.0	0.0	0	0	0	0	0	0	0	0	0	0	0	0
Dec. 27	@DET	2	1	1	1	1.0	7.0	1	0	0	0	0	1	0	0	0	0	0	0
Jan. 3	ATL	4	1	З	0	0.0	0.0	1	0	0	0	0	0	0	0	0	0	0	0
TOTALS		44	24	20	8	3.0	23.0	20	0	0	0	0	2	0	1	1	0	0	0
PLAYOFI	FS																		
Jan. 9	@WAS	0	0	0	0	0.0	0.0	1	0	0	0	0	0	0	0	0	0	0	0
TOTALS		0	0	0	0	0.0	0.0	1	0	0	0	0	0	0	0	0	0	0	0

2019																	ST	
		ТА	СКІ	.ES				IN'	TERC	EPT	ION	S	FU	ΙМВ	LES	TA	СКІ	.ES
DATE	OPP	т	S	Α	TFL	SK YDS	QH	NO	YDS	LG	TD	PD	FF	FR	YDS	т	S	Α
Sept. 8	SF	4	З	1	0	0.0 0.0	0	0	0	0	0	0	0	0	0	0	0	0
Sept. 12	@CAR	З	1	2	1	0.0 0.0	0	0	0	0	0	0	0	0	0	0	0	0
Sept. 22	NYG	2	1	1	0	0.0 0.0	2	0	0	0	0	0	0	0	0	0	0	0
Sept. 29	@LAR	1	1	0	1	1.0 10.0	2	0	0	0	0	1	0	0	0	0	0	0
Oct. 6	@NO	З	2	1	0	0.0 0.0	0	0	0	0	0	0	0	0	0	0	0	0
Oct. 13	CAR	2	2	0	0	0.0 0.0	0	0	0	0	0	0	0	0	0	0	0	0
Oct. 27	@TEN	2	0	2	0	0.0 0.0	0	0	0	0	0	0	0	0	0	0	0	0
Nov. 3	@SEA	4	2	2	0	0.0 0.0	0	0	0	0	0	0	0	0	0	0	0	0
Nov. 10	ARI	1	0	1	0	0.0 0.0	0	0	0	0	0	0	0	0	0	0	0	0
Nov. 17	NO	2	1	1	0	0.0 0.0	0	0	0	0	0	0	0	0	0	0	0	0
Nov. 24	@ATL	2	1	1	0	0.0 0.0	0	0	0	0	0	0	0	0	0	0	0	0
Dec. 1	@JAC	З	3	0	1	0.0 0.0	0	0	0	0	0	0	0	0	0	0	0	0
Dec. 8	IND	0	0	0	0	0.0 0.0	0	0	0	0	0	0	0	0	0	0	0	0
Dec. 15	@DET	З	3	0	2	0.0 0.0	1	0	0	0	0	0	0	0	0	0	0	0
Dec. 21	HOU	2	2	0	0	0.0 0.0	0	0	0	0	0	0	0	0	0	0	0	0
Dec. 29	ATL	4	4	0	0	0.0 0.0	2	0	0	0	0	1	0	0	0	0	0	0
TOTALS		38	26	12	5	1.0 10.0	7	0	0	0	0	2	0	0	0	0	0	0

2018																		ST	
		TA	СКІ	.ES					IN'	<b>FERC</b>	EPT	ION	5	FU	MB	LES	TA	CKL	ES
DATE	OPP	Т	S	Α	TFL	SK	YDS	QH	NO	YDS	LG	TD	PD	FF	FR	YDS	Т	S	Α
Sept. 9	@NO	0	0	0	0	0	0	0	0	0	0	0	0	0	0	0	0	0	0
Sept. 16	PHI	1	1	0	0	0.0	0.0	2	0	0	0	0	0	0	0	0	0	0	0
Sept. 24	PIT	2	1	1	0	0.0	0.0	2	0	0	0	0	0	0	0	0	0	0	0
Sept. 30	@CHI	1	1	0	0	0.0	0.0	0	0	0	0	0	0	0	0	0	0	0	0
Oct. 14	@ATL	0	0	0	0	0.0	0.0	0	0	0	0	0	0	0	0	0	0	0	0
Oct. 21	CLE	1	1	0	1	1.0	5.0	1	0	0	0	0	0	0	0	0	0	0	0
Oct. 28	@CIN	1	0	1	0	0.0	0.0	0	0	0	0	0	0	0	0	0	0	0	0
Nov. 4	@CAR	0	0	0	0	0.0	0.0	0	0	0	0	0	0	0	0	0	0	0	0
Nov. 11	WAS	2	1	1	0	0.0	0.0	0	0	0	0	0	0	0	0	0	0	0	0
Nov. 18	@NYG	1	1	0	0	0.0	0.0	0	0	0	0	0	0	0	0	0	0	0	0
Nov. 25	SF	0	0	0	0	0.0	0.0	1	0	0	0	0	0	0	0	0	0	0	0
Dec. 2	CAR	1	1	0	0	0.0	0.0	1	0	0	0	0	0	0	0	0	0	0	0
Dec. 9	NO	0	0	0	0	0.0	0.0	0	0	0	0	0	0	0	0	0	0	0	0
Dec. 16	@BAL	0	0	0	0	0.0	0.0	0	0	0	0	0	0	0	0	0	0	0	0
Dec. 23	@DAL	0	0	0	0	0.0	0.0	0	0	0	0	0	0	0	0	0	0	0	0
Dec. 30	ATL	0	0	0	0	0.0	0.0	0	0	0	0	0	0	0	0	0	0	0	0
TOTALS		10	7	3	1	1.0	5.0	7	0	0	0	0	0	0	0	0	0	0	0

2017																		ST	
		ТА	СКІ	ES					IN	<b>FERC</b>	EPT	ION	5	FU	MB	LES	TA	СКІ	ES
DATE	OPP	т	S	Α	TFL	SK	YDS	QH	NO	YDS	LG	TD	PD	FF	FR	YDS	т	S	Α
Sept. 17	CHI	5	2	3	1	0.0	0.0	0	0	0	0	0	0	0	0	0	0	0	0
Sept. 24	@MIN	8	з	5	1	0.0	0.0	0	0	0	0	0	0	0	0	0	0	0	0
Oct. 1	NYG	0	0	0	0	0.0	0.0	0	0	0	0	0	0	0	0	0	0	0	0
Oct. 5	NE	з	1	2	0	0.0	0.0	0	0	0	0	0	0	0	0	0	0	0	0
Oct. 15	@ARI	1	1	0	0	0.0	0.0	0	0	0	0	0	0	0	0	0	0	0	0
Oct. 22	@BUF	2	2	0	0	0.0	0.0	0	0	0	0	0	0	0	0	0	0	0	0
Oct. 29	CAR	з	2	1	0	0.0	0.0	0	0	0	0	0	0	0	0	0	0	0	0
Nov. 5	@NO	2	1	1	0	0.0	0.0	0	0	0	0	0	0	0	0	0	0	0	0
Nov. 12	NYJ							l.	nactiv	e									
Nov. 19	@MIA							l l	nactiv	e									
Nov. 26	@ATL	з	З	0	1	0.0	0.0	0	0	0	0	0	0	0	0	0	0	0	0
Dec. 3	@GB	0	0	0	0	0.0	0.0	1	0	0	0	0	0	0	0	0	0	0	0
Dec. 10	DET	0	0	0	0	0.0	0.0	0	0	0	0	0	0	0	0	0	0	0	0
Dec. 18	ATL	4	4	0	1	0.0	0.0	0	0	0	0	0	0	0	0	0	0	0	0
Dec. 24	@CAR	1	0	1	0	0.0	0.0	0	0	0	0	0	0	0	0	0	0	0	0
Dec. 31	NO	4	2	2	0	0.0	0.0	0	0	0	0	0	0	0	0	0	0	0	0
TOTALS		36	21	15	4	0.0	0.0	1	0	0	0	0	0	0	0	0	0	0	0

2016																		ST	
		TA	СКІ	.ES					IN'	TERC	EPT	ION	S	FU	ΜВ	LES	ТА	СКІ	.ES
DATE	OPP	т	S	Α	TFL	SK Y	DS	QH	NO	YDS	LG	TD	PD	FF	FR	YDS	т	S	Α
Sept. 11	@ATL	0	0	0	0	0.0 (	0.0	0	0	0	0	0	0	0	0	0	0	0	0
Sept. 18	@ARI	з	2	1	0	0.0 (	0.0	0	0	0	0	0	0	0	0	0	0	0	0
Sept. 25	LA	6	6	0	0	0.0 (	0.0	0	0	0	0	0	0	0	0	0	0	0	0
Oct. 2	DEN	з	2	1	1	0.5 !	5.5	2	0	0	0	0	0	0	0	0	0	0	0
Oct. 10	@CAR	5	2	з	0	0.0 0	0.0	0	0	0	0	0	0	0	1	0	0	0	0
Oct. 23	@SF	7	5	2	1	1.0 8	8.0	1	0	0	0	0	0	0	0	0	0	0	0
Oct. 30	OAK	4	з	1	2	0.0 0	0.0	0	0	0	0	0	0	0	0	0	0	0	0
Nov. 3	ATL	4	з	1	2	1.0 1	0.0	3	0	0	0	0	0	0	0	0	0	0	0
Nov. 13	CHI	4	4	0	0	0.0 0	0.0	0	0	0	0	0	0	1	0	0	0	0	0
Nov. 20	@KC	2	2	0	1	0.0 (	0.0	1	0	0	0	0	0	0	0	0	0	0	0
Nov. 27	SEA	1	1	0	0	0.0 (	0.0	0	0	0	0	0	0	0	0	0	0	0	0
Dec. 4	@SD	6	5	1	1	0.0 (	0.0	0	0	0	0	0	0	0	0	0	0	0	0
Dec. 11	NO	1	0	1	0	0.0 (	0.0	0	0	0	0	0	0	0	0	0	0	0	0
Dec. 18	@DAL	4	2	2	1	1.0 (	6.0	1	0	0	0	0	0	0	0	0	0	0	0
Dec. 24	@NO							h	nactiv	/e									
Jan. 1	CAR							h	nactiv	/e									
TOTALS		49	37	12	9	3.02	4.0	7	0	0	0	0	0	1	1	0	0	0	0

2015																		ST	
		ТА	СКІ	LES					IN	TERC	EPT	ION	5	FU	MB	LES	TA	СКІ	.ES
DATE	OPP	Т	S	Α	TFL	SK Y	DS	QH	NO	YDS	LG	TD	PD	FF	FR	YDS	Т	S	Α
Sept. 13	TEN	1	1	0	0	0.0 0	0.0	0	0	0	0	0	0	0	0	0	0	0	0
Sept. 20	@NO	6	З	з	0	0.0 0	0.0	0	0	0	0	0	0	0	0	0	0	0	0
Sept. 27	@HOU	4	2	2	2	0.0 0	0.0	1	0	0	0	0	0	0	0	0	0	0	0
Oct. 4	CAR	4	з	1	1	0.0 0	0.0	0	0	0	0	0	1	0	0	0	0	0	0
Oct. 11	JAC	0	0	0	0	0.0 0	0.0	0	0	0	0	0	0	0	0	0	0	0	0
Oct. 25	@WAS	2	2	0	1	0.0 0	0.0	0	0	0	0	0	0	0	0	0	0	0	0
Nov. 1	@ATL	5	з	2	0	0.0 0	0.0	0	0	0	0	0	0	0	0	0	0	0	0
Nov. 8	NYG	7	З	4	0	0.0 0	0.0	0	0	0	0	0	0	0	0	0	0	0	0
Nov. 15	DAL	2	2	0	1	1.0 1	.0	1	0	0	0	0	0	0	0	0	0	0	0
Nov. 22	@PHI	5	5	0	0	0.0 0	0.0	1	0	0	0	0	0	1	0	0	0	0	0
Nov. 29	@IND	4	з	1	0	0.0 0	0.0	2	0	0	0	0	1	0	0	0	0	0	0
Dec. 6	ATL	з	2	1	2	2.0 6	6.0	3	0	0	0	0	0	0	0	0	0	0	0
Dec. 13	NO	5	5	0	0	0.0 0	0.0	0	0	0	0	0	0	0	0	0	0	0	0
Dec. 17	@STL	11	7	4	1	0.0 0	0.0	0	0	0	0	0	0	0	0	0	0	0	0
Dec. 27	CHI	5	з	2	0	0.0 0	0.0	0	0	0	0	0	0	0	0	0	0	0	0
Jan. 3	@CAR	з	з	0	0	0.0 0	0.0	0	0	0	0	0	0	0	0	0	0	0	0
TOTALS		67	47	20	8	3.0 7	.0	8	0	0	0	0	2	1	0	0	0	0	0

2014																	ST	
		ТА	СКІ	.ES				IN'	TERC	EPT	ION	5	FU	MB	LES	ТА	СКІ	ES
DATE	OPP	т	S	Α	TFL	SK YDS	QH	NO	YDS	LG	TD	PD	FF	FR	YDS	Т	S	Α
Sept. 7	CAR							nactiv	/e									
Sept. 14	STL	7	5	2	1	1.0 5.0	1	0	0	0	0	0	0	0	0	0	0	0
Sept. 18	@ATL	2	2	0	1	0.0 0.0	0	0	0	0	0	0	0	0	0	0	0	0
Sept. 28	@PIT	4	2	2	0	0.0 0.0	0	0	0	0	0	0	0	0	0	0	0	0
Oct. 5	@NO	5	з	2	1	0.0 0.0	1	0	0	0	0	1	0	0	0	0	0	0
Oct. 12	BAL	4	2	2	0	0.0 0.0	0	0	0	0	0	0	0	0	0	0	0	0
Oct. 26	MIN	з	З	0	0	0.0 0.0	2	0	0	0	0	1	0	0	0	0	0	0
Nov. 2	@CLE	6	з	з	2	0.0 0.0	1	0	0	0	0	0	0	0	0	0	0	0
Nov. 9	ATL	1	0	1	0	0.0 0.0	0	0	0	0	0	0	0	0	0	0	0	0
Nov. 16	@WAS	2	2	0	1	0.0 0.0	0	0	0	0	0	0	0	0	0	0	0	0
Nov. 23	@CHI	1	1	0	0	0.0 0.0	0	0	0	0	0	0	0	0	0	0	0	0
Nov. 30	CIN	0	0	0	0	0.0 0.0	0	0	0	0	0	1	0	0	0	0	0	0
Dec. 7	@DET	5	з	2	1	1.0 8.0	1	0	0	0	0	0	0	0	0	0	0	0
Dec. 14	@CAR	0	0	0	0	0.0 0.0	0	0	0	0	0	0	0	0	0	0	0	0
Dec. 21	GB	0	0	0	0	0.0 0.0	0	0	0	0	0	0	0	0	0	0	0	0
Dec. 28	NO	2	2	0	2	0.0 0.0	0	0	0	0	0	0	0	0	0	0	0	0
TOTALS		42	28	14	9	2.0 13.0	6	0	0	0	0	3	0	0	0	0	0	0

2013																	ST	
		TA	СКІ	.ES				IN'	<b>FERC</b>	EPT	<b>ION</b>	S	FU	IMB	LES	TA	СКІ	.ES
DATE	OPP	т	S	Α	TFL	SK YDS	QH	NO	YDS	LG	TD	PD	FF	FR	YDS	Т	S	<u>A</u>
Sept. 8	@NYJ						L.	nactiv	e									
Sept. 15	NO						L.	nactiv	'e									
Sept. 22	@NE	1	0	1	0	0.0 0.0	0	0	0	0	0	0	0	0	0	0	0	0
Sept. 29	ARI						Dic	Not I	Play									
Oct. 13	PHI						l.	nactiv	e									
0ct. 20	@ATL	1	0	1	0	0.0 0.0	0	0	0	0	0	0	0	0	0	0	0	0
0ct. 24	CAR	0	0	0	0	0.0 0.0	0	0	0	0	0	0	0	0	0	0	0	0
Nov. 3	@SEA	2	1	1	0	0.0 0.0	0	0	0	0	0	0	0	0	0	0	0	0
Nov. 11	MIA	1	0	1	0	0.5 4.0	1	0	0	0	0	0	0	0	0	0	0	0
Nov. 17	ATL	2	1	1	0	0.0 0.0	0	0	0	0	0	0	0	0	0	0	0	0
Nov. 24	@DET	1	1	0	0	0.0 0.0	1	0	0	0	0	0	0	0	0	0	0	0
Dec. 1	@CAR	з	1	2	0	0.0 0.0	0	0	0	0	0	0	0	0	0	0	0	0
Dec. 8	BUF	4	2	2	1	1.5 10.0	2	0	0	0	0	1	0	0	0	0	0	0
Dec. 15	SF	8	5	3	1	0.0 0.0	0	0	0	0	0	2	0	0	0	0	0	0
Dec. 22	@STL	6	з	з	1	0.0 0.0	0	0	0	0	0	0	0	0	0	0	0	0
Dec. 29	@NO	1	0	1	0	0.0 0.0	0	0	0	0	0	0	0	0	0	0	0	0
TOTALS		30	14	16	3	2.0 14.0	4	0	0	0	0	3	0	0	0	0	0	0



#### **ACQUIRED BY BUCS:**

X Signed by Tampa Bay as a college free agent on May 4, 2020.

#### **2020 HIGHLIGHTS:**

- X Played in 12 games, recording three defensive tackles and three special teams tackles.
- X Inactive in Weeks 1-4.
- X Made NFL debut on Thursday Night Football at Chicago (10/8), recording a special teams tackle.
- X Recorded one tackle at Las Vegas (10/25).
- X Recorded one tackle against New Orleans (11/8).
- X Notched a special teams tackle at Carolina (11/15).
- X Tallied a special teams tackle against Kansas City (11/29).
- X Made postseason debut at Washington (1/9), playing in a reserve role.

#### **COLLEGE:**


- X Played in 45 games at Wagner (2016-19), finishing his career as one of the most decorated players in program history, earning multiple FCS All-American honors and being selected as the Northeast Conference's Defensive Player of the Year in both his junior and senior seasons, becoming the fifth player in league history to repeat as the top defensive player.
- X In his career, played in 45 games, with 35 starts, totaling 188 tackles (59 for loss), 36.0 sacks, eight forced fumbles, three fumble recoveries and one interception. His 36.0 career sacks established a new NEC record
- X As a senior (2019), earned FCS All-American honors from STATS (first team), Hero Sports (second team), Associated Press (third team) and first-team All-Eastern College Athletic Conference selection after posting 60 tackles (20 for loss), 9.5 sacks,

three forced fumbles and two fumble recoveries in 12 games. Also a finalist for the Buck Buchanan Award, given to the top FCS defensive player in the country.

- X In 2018, as a junior, earned second-team FCS All-American honors from STATS and third-team distinction from the Associated press, while being named Defensive Player of the Year by both the ECAC and the NEC and finishing as a finalist for the Buck Buchannan Award. Started 10-of-11 games, registering 61 tackles (24 for loss), 13.5 sacks, three forced fumbles and one fumble recovery.
- X Started all 11 games as a sophomore (2017), recording 53 tackles (13 for loss), 11.0 sacks and one forced fumble.
- X As a true freshman (2016), played in 11 games, with two starts, notching 14 tackles (two for loss), 2.0 sacks, one forced fumble and one interception.

#### **PERSONAL/COMMUNITY:**

- X Attended Chapel Hill High School (Douglasville, Georgia).
- X In 2020, supported the Equal Justice Initiative as part of the NFL's My Cause, My Cleats initiative.







### **ACQUIRED BY BUCS:**

X Selected in the third round (84th overall) of the 2017 NFL Draft by the Buccaneers.

#### **AWARDS & ACCOLADES:**

- X 2019 AP Second-Team All-Pro
- X 2019 Pro Bowl Selection
- X 2x NFC Offensive Player of the Week (Week 12, 2019; Week 17, 2017)

### **CAREER HIGHLIGHTS:**

- X Has played in 58 regular season games, with 33 starts, totaling 244 receptions for 3,540 yards (14.5 avg.) with 24 receiving touchdowns.
- X Has started one postseason contest, catching five passes for 79 yards and a touchdown.

- X Ranks eighth in franchise history in receiving yards (3,540) and tied for eighth in touchdown receptions (24).
- X Since becoming a full-time starter in 2019, ranks seventh in the NFL in receiving yards per game (83.6 avg.) and has 16 touchdown receptions, tied for the ninth-most in the league.
- X Earned NFC Offensive Player of the Week against the New Orleans Saints (12/31/17), after catching seven passes for 111 yards and the game-winning touchdown with under a minute to play. It marked a career high in receptions, as well has his first career touchdown and first career 100-yard game.
- X Has 11 career 100-yard games (six in 2019, three in 2018, one in 2017), tied for

the fifth-most such games in franchise history.

- X Has fifth career games with multiple touchdown receptions (three in 2019, one in 2018), tied for the second-most such games in franchise history.
- X Over the past two seasons, Godwin has posted four games with at least 100 receiving yards and multiple receiving touchdowns, tied for the most-such games in the NFL in that span (also Davante Adams).
- X Ranked fourth in the NFL in receiving touchdowns (nine) and third in the league in receiving yards (1,333) in 2019, earning his first career Pro Bowl berth. his nine touchdown catches were then-tied for the fifth-most in a single season in team history while his 1,333 receiving yards ranked fourth and his 86 receptions were tied for third-most.
- X In 2019, Godwin and teammate Mike Evans became the first receivers in NFL history to each have three games with 150-plus receiving yards in a single season.
- X Posted a career-high 184 receiving yards at Atlanta (11/24/19), including a careerlong 71-yard touchdown reception, helping him earn NFC Offensive Player of the Week honors.
- X Registered a career day at L.A. Rams (9/29/19), catching 12 passes for 172 yards and two touchdowns, establishing new career best marks for receptions and receiving yards in a single game, while registering his second career multi-touchdown game.
- X Had a career-best two touchdown catches against Atlanta (12/30/18), which he later matched at L.A. Rams



(9/29/19), at New Orleans (10/6/19) and at Atlanta (11/24/19).

- X Caught a touchdown in four straight games (Week 17, 2017-Week 3, 2018), tying the then franchise record for most consecutive games with a touchdown catch.
- X Made first career start against N.Y. Jets (11/12/17).
- X Caught first career pass against Minnesota, an 18-yard reception (9/24/17).
- X Made NFL debut against Chicago (9/17/17).

#### **2020 HIGHLIGHTS:**

- X Started all 12 games he played in, catching 65 passes for 840 yards (12.9 avg.) and seven touchdowns.
- X At New Orleans (9/13), led the team in receptions (six) and receiving yards (79).
- X Inactive against Carolina (9/20).
- X Caught five passes for 64 yards and one touchdown at Denver (9/27).
- X Inactive Weeks 4 & 5.
- X Returned to action against Green Bay (10/18), catching five passes for 48 yards.

# **2019 NFL RECEIVING YARD LEADERS**

### **2019 NFL RECEIVING TD LEADERS**

Name (Current Team)	TD
1. Kenny Golladay (DET)	11
2. Cooper Kupp (LAR)	10
2. Mark Andrews (BAL)	10
4. Chris Godwin (TB)	9
4. Jared Cook (NO)	9
4. Marvin Jones (DET)	9
4. DeVante Parker (MIA)	9
4. Michael Thomas (NO)	9

- X Led the team with nine receptions for 88 yards and one touchdown at Las Vegas (10/25).
- X Inactive at New York Giants (11/2).
- X Returned to action against New Orleans (11/8), catching three passes for 41 yards.
- X At Carolina (11/15), caught six passes for a team-leading 92 yards.
- X Caught seven passes for 53 yards, including a 13-yard touchdown, against L.A. Rams (11/23).
- X The touchdown reception was the 20th of his career, tying Vincent Jackson for the 10th-most in franchise history.
- X Had a team-leading eight receptions for 97 yards against Kansas City (11/29).
- X Caught two passes for 25 yards in a win against Minnesota (12/13).
- X At Atlanta (12/20), had four catches for 36 yards and a touchdown. The touchdown reception was the 21st of his career, surpassing Vincent Jackson for the 10th-most in franchise history.
- X Caught five passes for 84 yards (16.8 avg,) and a touchdown at Detroit (12/26), helping the Buccaneers record a teamrecord 588 yards of total offense.
- X Registered his biggest game of the season in Week 17 against Atlanta, catching five passes for 133 yards and two touchdowns.
- X Made postseason debut at Washington (1/9), catching five passes for 79 yards and a touchdown.

### COLLEGE:

- X Played in 40 games, with 28 starts, catching 153 passes for 2,404 yards (15.7 avg.) and 18 touchdowns.
- X Ranks fourth in Penn State history in touchdown receptions (18) and receiving yards (2,404), while standing

# **2017 NFL DRAFT CLASS RECEIVING YARD LEADERS**

Name (Current Team)	Yards
1. JuJu Smith-Schuster (PIT)	3,726
2. George Kittle (SF)	3,579
3. Cooper Kupp (LAR)	3,570
4. Chris Godwin (TB)	3,540
5. Kenny Golladay (DET)	3,068



at seventh on the all-time reception list (153).

- X Recorded nine 100-yard receiving games (three in 2016, five in 2015 and against Boston College in the 2014 New Era Pinstripe Bowl) and five games with multiple touchdown catches (four in 2016, one in 2015).
- X Started all 14 games as a true junior (2016), catching 59 passes for 982 yards and 11 touchdowns. His 11 touchdown receptions were the second-most in a single season in Penn State history.
- X Earned All-Bowl team honors from NCAA.com, Sports Illustrated, Athlon Sports (second team) and Associated Press (honorable mention), while also being named to the ESPN.com Big Ten All-Bowl Team.
- X Named All-Big Ten by Pro Football Focus (second team) Phil Steele and Athlon Sports (third team) and the league's coaches (honorable mention).
- X In the Rose Bowl against USC, recorded a career-high and Penn State bowl record 187 receiving yards, the fourthmost in Rose Bowl history, while adding two touchdown catches, which tied the school's bowl game record.
- X During his sophomore season (2015), started 11-of-13 games caught 69 passes for 1,101 yards and five touchdowns. He became one of only three Penn State receivers to eclipse

### 2017 NFL DRAFT CLASS RECEIVING TO LEADERS

Name (Current Team)	TD
1. JuJu Smith-Schuster (PIT)	26
2. Chris Godwin (TB)	24
2. Cooper Kupp (LAR)	24
4. Kenny Golladay (DET)	21
5. Mike Williams (LAC)	17

1,000 receiving yards in a season (also Bobby Engram & Allen Robinson) and his 1,101 yards are the second-most in a single season in school history.

- X Named All-Big ten by the Big Ten media (second team) and coaches (third team), while earning second-team All-Big Ten honors from the Associated Press.
- X As a true freshman (2014), was named to the BTN.com Big Ten All-Freshman Team after playing in 13 games with three starts, catching 26 passes for 338 yards and two touchdowns.
- X Earned ESPN.com All-Bowl Team honors after catching seven passes for 140 yards and one touchdown against Boston College in the New Era Pinstripe Bowl.

#### **PERSONAL:**

- X Attended Middletown High School (Middletown, Delaware)
- X As a senior, set a Delaware prep record with 18 receiving touchdowns and was named Delaware Gatorade Player of the Year, as well as being named first-team all-state and first-team All-Blue Hen Conference.
- X Selected to play in the Under Armour All-American Game.
- X Son of Rod Sr. and Lisa Godwin.
- X Has a brother, Marcus, and two sisters, Sharhonda and Rian.
- X Born Rod Christopher Godwin on February 27, 1996 in Philadelphia, Pennsylvania.

#### **COMMUNITY:**

- X In 2020, supported his Team Godwin Foundation as part of the NFL's My Cause, My Cleats initiative.
- X In 2019, Godwin launched his foundation. The Team Godwin Foundation helps provide at-risk children and animals a second chance through advocacy and financial support.
- X Godwin sat in on bail and probation hearings at the Hillsborough County Courthouse on Tuesday to gain perspective on the criminal justice system.



- X As a response to COVID-19, Godwin invited Bucs fans to send him a tweet shouting out an unsung hero and rewarded first responders around the country.
- X In November 2019. launched the Team Godwin Foundation, an organization designed to provide financial assisstance to local shelter and rescue groups.
- X In December 2017, visited Lopez Elementary School in Seffner to present a \$10,000 Fuel Up to Play 60 Hometown Grant, an initiative developed by the NFL to provide grants to support physical activity and nutrition programs in school districts.
- X In December 2017, visited patients battling illness at All Children's Hospital in St. Petersburg to raise their spirits during the holidays.
- X In June 2017, toured MacDill Air Force Base to greet military servicemen and servicewomen and learn about the important role that the base plays in the Tampa community and beyond.
- X In June 2017, went go-karting with firstyear members from Tampa Fire Rescue.

# **GODWIN'S CAREER STATISTICS**

				RI	ECEIVI	NG			R	USHIN	G		
YEAR	TEAM	GP	GS	NO	YDS	AVG	LG	TD	ATT	YDS	AVG	LG	TD
2017	Tampa Bay	16	2	34	525	15.4	70	1	0	0	-	-	0
2018	Tampa Bay	16	5	59	842	14.3	48	7	0	0	-	-	0
2019	Tampa Bay	14	14	86	1,333	15.5	71t	9	1	8	8.0	8	0
2020	Tampa Bay	12	12	65	840	12.9	47	7	0	0	-	-	0
NFL Tota	ls	58	33	244	3,540	14.5	71t	1t 24 1 8 8.0			8	0	
Postsea	son			R	eceivir	ıg			F	Rushin	g		
YEAR	TEAM	GP	GS	NO	YDS	AVG	LG	TD	ATT	YDS	AVG	LG	TD
2020	Tampa Bay	1	1	5	79	15.8	27t	1	0	0	-	-	0
NFL Tota	ls	1	1	5	79	15.8	27t	7t 1 0 0				-	0

### **SINGLE-GAME HIGHS**

Receptions: 12, at L.A. Rams, 9/29/19 Receiving Yards: 184, at Atlanta, 11/24/19 Receiving TDs: 2, four times, last at Atlanta, 11/24/19 Long Reception: 71t, at Atlanta, 11/24/19 10 100-Yard Receiving Games

#### **ADDITIONAL STATS**

**ST Tackles**: 7 - 1 in 2018; 6 in 2017 **ST Fumble Recoveries**: 1 - 1 in 2017 **Fumbles-Lost**: 4-1 - 4-1 in 2018 **Miso. Tackles**: 13 - 2 in 2020; 6 in 2019; 4 in 2018; 1 in 2017


# **GODWIN'S GAME-BY-GAME STATISTICS**

2020			R	ECEIVIN	IG			E F	RUSHING	3	
DATE	OPP	NO	YDS	AVG	LG	TD	ATT	YDS	AVG	LG	TD
Sept. 13	@NO	6	79	13.2	29	0	0	0	-	-	0
Sept. 20	CAR					Inactive					
Sept. 27	@DEN	5	64	12.8	30	1	0	0	-	-	0
Oct. 4	LAC					Inactive					
Oct. 8	@CHI					Inactive					
Oct. 18	GB	5	48	9.6	25	0	0	0	-	-	0
Oct. 25	@LV	9	88	9.8	23	1	0	0	-	-	0
Nov. 2	@NYG					Inactive					
Nov. 8	NO	3	41	13.7	20	0	0	0	-	-	0
Nov. 15	@CAR	6	92	15.3	31	0	0	0	-	-	0
Nov. 23	LAR	7	53	7.6	13t	1	0	0	-	-	0
Nov. 29	KC	8	97	12.1	44	0	0	0	-	-	0
Dec. 13	MIN	2	25	12.5	16	0	0	0	-	-	0
Dec. 20	@ATL	4	36	9.0	13	1	0	0	-	-	0
Dec. 27	@DET	5	84	16.8	47	1	0	0	-	-	0
Jan. 3	ATL	5	133	26.6	47	2	0	0	-	-	0
TOTALS		65	840	12.9	47	7	0	0	-	-	0
PLAYOFF	S										
DATE	OPP	NO	YDS	AVG	LG	TD	ATT	YDS	AVG	LG	TD
Jan. 9	@WAS	5	79	15.8	27t	1	0	0	-	-	0
TOTALS		5	79	15.8	27t	1	0	0	-	-	0

2019			R	ECEIVI	NG			E F	RUSHING	3	
DATE	OPP	NO	YDS	AVG	LG	TD	ATT	YDS	AVG	LG	TD
Sept. 8	SF	3	53	17.7	28	1	0	0	-	-	0
Sept. 12	@CAR	8	121	15.1	24	1	0	0	-	-	0
Sept. 22	NYG	3	40	13.3	20	0	0	0	-	-	0
Sept. 29	@LAR	12	172	14.3	30	2	0	0	-	-	0
Oct. 6	@NO	7	125	17.9	26t	2	0	0	-	-	0
Oct. 13	CAR	10	151	15.1	26	0	0	0	-	-	0
Oct. 27	@TEN	4	43	10.8	12	0	0	0	-	-	0
Nov. 3	@SEA	7	61	8.7	18	0	1	8	8.0	8	0
Nov. 10	ARI	6	74	12.3	49	0	0	0	-	-	0
Nov. 17	NO	3	47	15.7	30t	1	0	0	-	-	0
Nov. 24	@ATL	7	184	26.3	71t	2	0	0	-	-	0
Dec. 1	@JAC	4	50	12.5	27	0	0	0	-	-	0
Dec. 8	IND	7	91	13.0	28	0	0	0	-	-	0
Dec. 15	@DET	5	121	24.2	51	0	0	0	-	-	0
Dec. 21	HOU				Inactive						
Dec. 29	ATL				Inactive						
TOTALS		86	1,333	15.5	71t	9	1	8	8.0	8	0

2018			R	ECEIVIN	IG			E F	RUSHING	à	
DATE	OPP	NO	YDS	AVG	LG	TD	ATT	YDS	AVG	LG	TD
Sept. 9	@NO	3	41	13.7	16	1	0	0	-	-	0
Sept. 16	PHI	5	56	11.2	17	1	0	0	-	-	0
Sept. 24	PIT	5	74	14.8	20	1	0	0	-	-	0
Sept. 30	@CHI	2	22	11.0	11	0	0	0	-	-	0
Oct. 14	@ATL	6	56	9.3	14	1	0	0	-	-	0
Oct. 21	CLE	5	59	11.8	23	0	0	0	-	-	0
Oct. 28	@CIN	2	32	16.0	20	0	0	0	-	-	0
Nov. 4	@CAR	2	40	20.0	25	0	0	0	-	-	0
Nov. 11	WAS	7	103	14.7	20	0	0	0	-	-	0
Nov. 18	@NYG	3	50	16.7	19	0	0	0	-	-	0
Nov. 25	SF	4	42	10.5	15	0	0	0	-	-	0
Dec. 2	CAR	5	101	20.2	48	1	0	0	-	-	0
Dec. 9	NO	1	13	13.0	13	0	0	0	-	-	0
Dec. 16	@BAL	0	0	-	-	0	0	0	-	-	0
Dec. 23	@DAL	3	39	13.0	20	0	0	0	-	-	0
Dec. 30	ATL	6	114	19.0	30t	2	0	0	-	-	0
TOTALS		59	842	14.3	48	7	0	0	-	-	0

2017			R	ECEIVIN	IG			E F	RUSHING	3	
DATE	OPP	NO	YDS	AVG	LG	TD	ATT	YDS	AVG	LG	TD
Sept. 17	CHI	0	0	-	-	0	0	0	-	-	0
Sept. 24	@MIN	3	44	14.7	18	0	0	0	-	-	0
Oct. 1	NYG	0	0	-	-	0	0	0	-	-	0
Oct. 5	NE	1	8	8.0	8	0	0	0	-	-	0
Oct. 15	@ARI	1	9	9.0	9	0	0	0	-	-	0
Oct. 22	@BUF	1	5	5.0	5	0	0	0	-	-	0
Oct. 29	CAR	1	8	8.0	8	0	0	0	-	-	0
Nov. 5	@NO	1	9	9.0	9	0	0	0	-	-	0
Nov. 12	NYJ	5	68	13.6	20	0	0	0	-	-	0
Nov. 19	@MIA	2	38	19.0	24	0	0	0	-	-	0
Nov. 26	@ATL	1	17	17.0	17	0	0	0	-	-	0
Dec. 3	@GB	2	24	12.0	17	0	0	0	-	-	0
Dec. 10	DET	5	68	13.6	19	0	0	0	-	-	0
Dec. 18	ATL	1	18	18.0	18	0	0	0	-	-	0
Dec. 24	@CAR	3	98	32.7	70	0	0	0	-	-	0
Dec. 31	NO	7	111	15.9	39t	1	0	0	-	-	0
TOTALS		34	525	15.4	70	1	0	0	-	-	0



#### **ACQUIRED BY BUCS:**

X Claimed by Tampa Bay off waivers from the New Orleans Saints on September 6, 2015.

#### **ORIGINALLY ENTERED NFL:**

X Originally entered the league as a college free agent with the New Orleans Saints on April 28, 2013.

#### **CAREER HIGHLIGHTS:**

- X Made NFL debut in the second half against Indianapolis (12/8), playing one series in relief of an injured Jameis Winston. Griffin completed two-of-four passes for 18 yards.
- X Has been with the Tampa Bay Buccaneers since the start of the 2015 season.

#### 2020 HIGHLIGHTS:

- X Inactive all 16 regular season games.
- X Inactive at Washington (1/9).

#### **COLLEGE:**

- X A four-year starter at Tulane (2009-12), completed 836-of-1,396 (59.9 pct.) for 9,026 yards with 56 touchdowns and 35 interceptions. Also caught one pass for 15 yards and scored one rushing touchdown.
- X Set school records in pass attempts, completions and completion percentage, while ranking second in passing yards and 300-yard passing game (10) and fourth in touchdown passes.
- X Named honorable mention All-Conference USA as a senior (2012), going 245-of-394 (62.2 pct.), for 2,771 yards with 20 touchdowns and 11 interceptions.
- X Established a school record 466 passing yards against UAB (10/27/12)



with a career-best five touchdown passes, while being named C-USA and Louisiana Player of the Week as well as College Sports Madness C-USA Offensive Player of the Week.

- X Surpassed his own record against Rice (11/3/12), throwing for 476 yards and four touchdowns.
- X Started 13 games as a junior (2011), completing 227-of-408 passes (55.6 pct.) for 2,502 yards with 13 touchdowns and 10 interceptions.
- X As a sophomore (2010), started all 11 games he played, completing 223of-372 passes (59.9 pct.) for 2,371 yards, with 14 touchdowns and eight interceptions.
- X Played in nine games as a redshirt freshman (2009), starting the final six games of the year, establishing school freshman records in pass completions (141), attempts (222), completion percentage (63.5), passing yards (1,382) and touchdown passes (nine).
- X Redshirted as a true freshman (2008).
- X Graduated with a degree in business management.

#### **PERSONAL/COMMUNITY:**

- X Attended Chaminade College Prep (Westlake Village, California).
- X Earned Mission League MVP and firstteam All-League honors as a senior.
- X In 2020, supported the After School All-Stars as part of the NFL's My Cause, My Cleats initiative.
- X Griffin participated in the 7th Annual Cut for a Cure with the National Pediatric Cancer Foundation and helped raise \$100,000.
- X In November 2017, visited MacDill Air Force Base to kick off the team's Salute to Service Week participating in a meet

and greet, teleconference with service members and tours of their facilities.

- X In December 2016, along with the Buccaneers quarterbacks, surprised the NFL Y.E.T. Center Flag Football Team with brand new equipment and led the team in football drills.
- X In October 2016, joined teammates and the entire Buccaneers business operations staff for the team's "Hometown Huddle", helping to refurbish the Sulphur Springs K-8 School and

Community Center and interact with students.

- X In November 2016, visited Buccaneers Academies Cleveland Elementary and Kenly Elementary School to present NFL Flag kits and run students through football drills.
- X Has two brothers, Charlie and Mac, and one sister, Molly.
- X Son of David and Kelly Griffin.
- X Born Ryan Walsh Griffin on November 17, 1989 in Santa Monica, California.



#### **ACQUIRED BY BUCS:**

X Joined Tampa Bay on April 21, 2020 in a trade with the New England Patriots.

#### **ORIGINALLY ENTERED NFL:**

X Originally entered the NFL as a secondround pick (42nd overall) of the New England in the 2010 NFL Draft.

#### **AWARDS & ACCOLADES:**

- X 5x Pro Bowl Selection (2011, 2012, 2014, 2015, 2017)
- X 4x Associated Press First-Team All-Pro Selection (2011, 2014, 2015, 2017)
- X 4x PFWA All-NFL Team Selection (2012, 2014, 2015, 2017)
- X 3x Sporting News All-Pro Selection (2011, 2014, 2015)
- X 2x AFC Offensive Player of the Week (Week 14, 2011; Week 15, 2017)
- X 2x Pepsi Rookie Player of the Week (Weeks 14 & 17, 2010)

- X 2014 Comeback Player of the Year (Associated Press, PFWA & Sporting News)
- X MMQB All-Pro Selection (2014)
- X Pro Football Weekly All-NFL Selection (2011)
- X Sports Illustrated All-Pro Selection (2011)
- X USA Today All-Joe Team Selection (2010)

#### **CAREER HIGHLIGHTS:**

- X Played with the New England Patriots (2010-18) before joining Tampa Bay.
- X Has played in 131 career regular season games, with 116 starts, catching 566 passes for 8,484 yards (15.0 avg.) and 86 touchdowns. Also has one rushing touchdown.
- X Has started all 17 career postseason contests he has appeared in, catching 81 passes for 1,163 yards (14.4 avg.) and 12 touchdowns, helping the Patriots win three Super Bowls (XLIX, LI, LII) and five

AFC Championships (2011, 2014, 2016, 2017, 2018).

- X Gronkowski's 86 regular season receiving touchdowns are the 15thmost in NFL history. Including the postseason, Gronkowski has 98 career receiving touchdowns - the 12th most in league history.
- X His 86 career receiving touchdowns are the third-most by a tight end in NFL history while his 8,484 career receiving yards are the sixth-most by a tight end in NFL history.
- X In 2011, established then new NFL single-season records for receiving touchdowns (18) and receiving yards (1,327) by a tight end and became the first tight end in NFL history to lead the conference in scoring, with 108 points.
- X Became the first tight end in NFL history with three consecutive seasons of 10 or more touchdown receptions (2010-12).
- X Has five seasons with 10 or more receiving touchdowns, the most by a tight end in NFL history.
- X Has led all NFL tight ends in receiving yards in four seasons, trailing only Tony Gonzalez (seven) and Shannon Sharpe (five) for the most seasons leading the league in receiving yards by a tight end.
- X The only tight end in NFL history to post three seasons with at least 1,000 receiving yards and 10 or more receiving touchdowns.
- X Has four career 1,000-yard receiving seasons, tied with Tony Gonzalez and Jason Witten for the second-most such seasons in NFL history (trailing Travis Kelce, five).
- X Set New England records for both overall touchdowns (80) and receiving touchdowns (79).
- X His 86 receiving touchdowns are the most in the NFL since 2010.
- X His 29 career 100-yard receiving games are the second-most by a tight end in NFL history. Including the postseason, he has 33 100-yard games - the most by a tight end in NFL history.
- X Gronkowski and QB Tom Brady have connected on 84 touchdown passes, the fourth-most all-time and secondmost between a quarterback and a tight end in NFL history, trailing only Philip

# NFL MOST TOUCHDOWN RECEPTIONS (TIGHT END - SINGLE SEASON)

Name (Team-Season)	TD
1. Rob Gronkwoski (NE-2011)	17
2. Jimmy Graham (NO-2013)	16
3. Vernon Davis (SF-2013)	13
3. Vernon Davis (SF-2009)	13
3. Eric Ebron (IND-2018)	13
3. Tyler Eifert (CIN-2015)	13
3 Antonio Gates (SD-2004)	13

# NFL MOST RECEIVING YARDS (TIGHT END - SINGLE SEASON)

Name (Team-Season)	<u>Yards</u>
1. Travis Kelce (KC-2020)	1,416
2. George Kittle (SF-2018)	1,377
3. Travis Kelce (KC-2018)	1,336
4. Rob Gronkowski (NE-2011)	1,327
5. Jimmy Graham (NO-2011)	1,310

Rivers and Antonio Gates (89). including the postseason, Gronkowski & Brady are tied for second in league history, with 95 touchdown connections.

- X Scored his 50th career touchdown in his 59th career game, joining Lance Alworth, Randy Moss, Jerry Rice and Andre Rison as the only players to score at least 50 touchdowns in their first five seasons.
- X Recorded 10 touchdown receptions as a rookie, the second-most by a tight end in NFL history, trailing only Mike Ditka (12).
- X Gronkowski's 12 career postseason touchdown receptions are the most by a tight end in NFL history and tied with John Stallworth for the second-most in league history – trailing only Jerry Rice (22).
- X Gronkowski's 81 postseason receptions and 1,163 postseason receiving yards are each the most by a tight end in NFL history.
- X Has caught a career-high three touchdown passes in three separate regular season contests (11/14/10 at Pittsburgh; 10/26/14 against Chicago; 9/10/15 against Pittsburgh) and once in the postseason (1/14/12 against Denver).
- X Posted a career-best 168 receiving yards at Pittsburgh (12/17/17).

- X Registered a career-high 11 receptions against N.Y. Jets (10/25/15).
- X Caught first career postseason touchdown against Denver (1/14/11), finishing the game with 10 receptions for 145 yards and three touchdowns – all career postseason bests.
- X Started in postseason debut against N.Y. Jets (1/16/11), catching four passes for 65 yards.
- X Started in NFL debut, vs. Cincinnati (9/12/10), catching a one-yard touchdown pass.

#### **2020 HIGHLIGHTS:**

- X Started all 16 games, catching 45 passes for 623 yards (13..8 avg.) and seven touchdowns.
- X Ranked 10th in the NFL in receiving yards by a tight end (623) and tied for sixth in receiving touchdowns (seven) among NFL tight ends, while his 13.8 receiving average led all qualified tight ends (min. 24 receptions).
- X Gronkowski's 623 receiving yards are the eighth-most by a tight end in a single season in team history, while his seven receiving touchdowns are tied for the third-most by a tight end in a season in team history.
- X Started in Buccaneers debut at New Orleans (9/13), catching two passes for 11 yards.
- X Against Carolina (9/20), helped block for the team's 122 rushing yards.
- X Caught a game-high six passes for 48 yards at Denver (9/27).

# NFL MOST POSTSEASON RECEIVING TD

Name	TD
1. Jerry Rice*	22
2. Rob Gronkowski	12
2. John Stallworth*	12
4. Fred Biletnikoff*	10
4. Larry Fitzgerald	10
4. Antonio Freeman	10
4. Randy Moss*	10
4. Hines Ward	10
*Elected to Pro Football Hall of Fame	



- X Had a 29-yard reception against L.A. Chargers (10/4) and helped block for a 115-yard rushing day.
- X On Thursday Night Football at Chicago (10/8), caught three passes for 52 yards and helped block for Ronald Jones' 106 yard rushing effort.
- X Caught five passes for a team-leading 78 yards and his first Buccaneers touchdown in a win over Green Bay (10/18).
- X At Las Vegas (10/25), caught five passes for 62 yards (12.4 avg.) and one touchdown.
- X The touchdown reception from QB Tom Brady was the pair's 80 career touchdown connection in the regular season, pass Dan Marino & Mark Clayton for the fourth-most touchdown connections in NFL history.
- X On Monday Night Football at New York Giants (11/2), caught four passes for 41 yards and one touchdown.
- X The touchdown reception was the 82nd of Gronkowski's regular season career, surpassing Art Powell and Steve Smith and tying Anquan Boldin and Reggie Wayne for the 23rd-most in NFL history.
- X Including the postseason, Brady & Gronkowski now have 93 touchdown connections, surpassing Steve Young & Jerry Rice the second-most in NFL history, trailing only Peyton Manning and Marvin Harrison (114).
- X At Carolina (11/15), caught two passes for 51 yards and one touchdown. The touchdown reception was the 83rd of his career, surpassing Anquan Boldin and Reggie Wayne for the 23rd-most in NFL history.
- X Had two catches for 25 yards against L.A. Rams (11/23).

- X Posted a season-high 106 receiving yards against Kansas City (11/29), highlighted by a season-long 48-yard reception.
- X Caught a two-yard touchdown pass against Minnesota (12/13).
- X At Atlanta (12/20), had three receptions for 29 yards in a Buccaneers comeback victory.
- X Caught two passes at Detroit (12/26), a 33-yard touchdown from Tom Brady and a 25-yard touchdown from Blaine Gabbert.
- X Recorded two catches for 29 yards against Atlanta (1/3/21).
- X Started in Buccaneers win at Washington (1/9).

#### COLLEGE:

- X In two seasons at Arizona, Gronkowski registered more receptions, receiving yards and touchdown catches than any other tight end in school history.
- X His 75 receptions and 1,197 yards surpassed previous career records held by Mark Keel.
- X Honors and Awards (2009): Named to the Watch Lists for the Maxwell Award (nation's most outstanding player), John Mackey Award (nation's most outstanding tight end), and the Rotary Lombardi Award.
- X Missed the entire 2009 season after undergoing back surgery.
- X Honors and Awards (2008): First-team All-Pac-10 Conference choice by the league's coaches and media, adding third-team All-American honors from the Associated Press, Named to the Watch List for the John Mackey Award, given annually to the nation's most outstanding tight end. Selected John

Mackey Tight End of the Week twice (vs. Washington, at Oregon).

- X Set new season records for Arizona tight ends in receptions, receiving yards and touchdowns as a sophomore.
- X Honors and Awards (2007): Freshman All-American selection by Sporting News and Rivals.com in 2007, TSN freshman All-Pac-10 Conference and honorable mention All-Pac-10 from the league's coaches.

#### **PERSONAL:**

- X Born May 14, 1989, to Diane and Gordon Gronkowski.
- X Has four brothers, Gordie, Dan, Chris and Glenn.
- X His father Gordon owns a string of national fitness retail outlets and lettered as an offensive guard at Syracuse (1977-81).
- X Athleticism runs in the family, as brother Gordie was selected in the 49th round of the 2006 Major League Baseball draft by the Los Angeles Angels.
  - X Dan played briefly for the Patriots in 2011 and several other teams after four-year career at Maryland (2005-08).
  - X Chris, was a teammate of Dan's at Maryland before transferring to Arizona, where he was Rob's

### 2010-20 NFL RECEIVING TD LEADERS

Name (Current Team)	TD
1. Rob Gronkowski (TB)	86
2. Jimmy Graham (CHI)	82
3. Antonio Brown (TB)	79
4. Dez Bryant (BAL)	75
5. Jordy Nelson (Retired)	68

# MOST TD CONNECTIONS (Regular Season-NFL History)

<u>QB-Player</u>	TD
1. P. Manning-WR M. Harrison	112
2. P. Rivers-TE A. Gates	89
3. S. Young-WR J. Rice	85
4. T. Brady-TE R. Gronkowski	84
5. D. Marino-WR M. Clayton	79

teammate, playing H-Back for the Wildcats (2008-09).

- X Glenn joined the Buffalo Bills as a rookie free agent in 2016 and played in one game. He also spent time on the New England practice squad and went to training camp with the team in 2017.
- X His great-grandfather, Ignatius Gronkowski, was a member of the 1924 U.S. Olympic cycling team in Paris.
- X Attended Williamsville North High School (N.Y.) for three years before moving to Pittsburgh, and enrolling at Woodland Hills High School, where he played tight end and defensive end.
- X Earned University of Arizona Student-Athlete of the Month honors for April, 2008 as a pre-business major.



- X In 2020, supported his Gronk Nation Youth Foundation as part of the NFL's My Cause, My Cleats initiative.
- X The Gronk Nation Youth Foundation helped replace the athletic shed that was lost in a recent fire at Blake High School in the summer of 2020.

		GF	RONK	OWS	KI CAR	EER S	TATIS	STIC	S				
		RECEIVING							RUSHING				
YEAR	TEAM	GP	GS	NO	YDS	AVG	LG	TD	ATT	YDS	AVG	LG	TD
2010	New England	16	11	42	546	13.0	28	10	0	0	-	-	0
2011	New England	16	16	90	1,327	14.7	52t	17	1	2	2	2t	1
2012	New England	11	11	55	790	14.4	41	11	0	0	-	-	0
2013	New England	7	6	39	592	15.2	50	4	0	0	-	-	0
2014	New England	15	10	82	1,124	13.7	46t	12	0	0	-	-	0
2015	New England	15	15	72	1,176	16.3	76t	11	0	0	-	-	0
2016	New England	8	6	25	540	21.6	53t	з	0	0	-	-	0
2017	New England	14	14	69	1,084	15.7	53t	8	0	0	-	-	0
2018	New England	13	11	47	682	14.5	42	з	0	0	-	-	0
2020	Tampa Bay	15	15	43	594	13.8	48	7	0	0	-	-	0
NFL Tota	als	130	115	564	8,455	15.0	76t	86	1	2	2.0	<b>2</b> t	1
POSTSE	ASON			R		IG		RUSHING					
YEAR	TEAM	GP	GS	NO	YDS	AVG	LG	TD	ATT	YDS	AVG	LG	TD
2010	New England	1	1	4	65	16.3	37	0	0	0	-	-	0
2011	New England	3	3	17	258	15.2	28	3	0	0	-	-	0
2012	New England	1	1	0	0	-	-	0	0	0	-	-	0
2014	New England	3	3	16	204	12.8	46	3	0	0	-	-	0
2015	New England	2	2	15	227	15.1	40	3	0	0	-	-	0
2017	New England	3	3	16	218	13.6	27	3	0	0	-	-	0
2018	New England	3	з	13	191	14.7	29	0	0	0	-	-	0
2020	Tampa Bay	1	1	0	0	-	-	0	0	0	-	-	0
NFL Tota	als	17	17	81	1,163	14.4	46	12	0	0	-	-	0

#### SINGLE-GAME HIGHS

Receptions: 11, vs. N.Y. Jets, 10/25/15 (w/New England) Receiving Yards: 168, vs. Pittsburgh, 12/17/17 (w/ New England) Receiving TDs: 3, four times, last vs. Pittsburgh, 9/10/15 (w/New England) Postseason Receptions: 10, vs. Denver, 1/14/12 (w/ New England) Postseason Receiving Yards: 145, vs. Denver, 1/14/12 (w/New England) Postseason Receiving TDs: 3, Denver, 1/14/12 (w/ New England)

#### **ADDITIONAL STATS**

Kick Returns: 3 for 16 yards - 1 for 11 yards (at Miami, 9/12/11); 1 for 0 yards vs. Denver, 10/7/12); 1 for 5 yards at Indianapolis, 10/18/15) Pass Defensed: 1 vs. Houston

(9/24/17)

Misc. Tackles: 7 - 1 in 2020; 1 in 2018; 1 in 2015; 1 in 2013; 1 in 2012; 2 in 2011 Fumbles-Lost: 5-3 - 1-0 in 2020; 1-1 in 2018; 1-0 in 2017; 1-1 in 2012; 1-1 in 2010

# **GRONKOWSKI'S GAME-BY-GAME STATISTICS**

2020	20 RECEIVING							RUSHING						
DATE	OPP	NO	YDS	AVG	LG	TD	ATT	YDS	AVG	LG	TD			
Sept. 13	@NO	2	11	5.5	9	0	0	0	-	-	0			
Sept. 20	CAR	0	0	-	-	0	0	0	-	-	0			
Sept. 27	@DEN	6	48	8.0	10	0	0	0	-	-	0			
Oct. 4	LAC	1	29	29.0	29	0	0	0	-	-	0			
Oct. 8	@CHI	3	52	17.3	23	0	0	0	-	-	0			
Oct. 18	GB	5	78	15.6	31	1	0	0	-	-	0			
Oct. 25	@LV	5	62	12.4	26	1	0	0	-	-	0			
Nov. 2	@NYG	4	41	10.3	18	1	0	0	-	-	0			
Nov. 8	NO	1	2	2.0	2	0	0	0	-	-	0			
Nov. 15	@CAR	2	51	25.5	44	1	0	0	-	-	0			
Nov. 23	LAR	2	25	12.5	16	0	0	0	-	-	0			
Nov. 29	KC	6	106	17.7	48	0	0	0	-	-	0			
Dec. 13	MIN	1	2	2.0	2t	1	0	0	-	-	0			
Dec. 20	@ATL	3	29	9.7	17	0	0	0	-	-	0			
Dec. 27	@DET	2	58	29	33t	2	0	0	-	-	0			
Jan. 3	ATL													
TOTALS		43	594	13.8	48	7	0	0	-	-	0			
PLAYOFF														
DATE	OPP	NO	YDS	AVG	LG	TD	ATT	YDS	AVG	LG	TD			
Jan. 9	@WAS	0	0	-	-	0	0	0	-	-	0			
TOTALS		0	0	-	-	0	0	0	-	-	0			

<b>2018</b> (M				ECEIVIN	IG	RUSHING						
DATE	OPP	NO	YDS	AVG	LG	TD	ATT	YDS	AVG	LG	TD	
Sept. 9	HOU	7	123	17.6	30	1	0	0	0	0	0	
Sept. 16	@JAC	2	15	7.5	9	0	0	0	0	0	0	
Sept. 23	@DET	4	51	12.8	19	0	0	0	0	0	0	
Sept. 30	MIA	4	44	11.0	14	0	0	0	0	0	0	
Oct. 4	IND	6	75	12.5	19	0	0	0	0	0	0	
Oct. 14	KC	3	97	32.3	42	0	0	0	0	0	0	
Oct. 21	@CHI					Inactive						
Oct. 29	@BUF	3	43	14.3	22	0	0	0	0	0	0	
Nov. 4	GB					Inactive						
Nov. 11	TEN					Inactive						
Nov. 25	@NYJ	3	56	18.7	34	1	0	0	0	0	0	
Dec. 2	MIN	3	26	8.7	15	0	0	0	0	0	0	
Dec. 9	@MIA	8	107	13.4	17	1	0	0	0	0	0	
Dec. 16	@PIT	2	21	10.5	13	0	0	0	0	0	0	
Dec. 23	BUF	0	0	-	-	0	0	0	0	0	0	
Dec. 30	NYJ	2	24	12	14	0	0	0	0	0	0	
TOTALS		47	682	14.5	42	3	0	0	-	-	0	
PLAYOFF	S											
DATE	OPP	NO	YDS	AVG	LG	TD	ATT	YDS	AVG	LG	TD	
Jan. 13	LAC	1	25	25.0	25	0	0	0	0	0	0	
Jan. 20	@KC	6	79	13.2	25	0	0	0	0	0	0	
Feb. 3	LAR	6	87	14.5	29	0	0	0	0	0	0	
TOTALS		13	191	14.7	29	0	0	0	0	0	0	

### PLAYER BIOS | 107

<b>2017</b> (w	/NEW EN	GLAND	) R	ECEIVIN	IG			E F	RUSHING	3	
DATE	OPP	NO	YDS	AVG	LG	TD	ATT	YDS	AVG	LG	TD
Sept. 7	KC	2	33	16.5	17	0	0	0	0	0	0
Sept. 17	@NO	6	116	19.3	53	1	0	0	0	0	0
Sept. 24	HOU	8	89	11.1	22	1	0	0	0	0	0
Oct. 1	CAR	4	80	20.0	43	0	0	0	0	0	0
Oct. 5	@TB					Inactive					
Oct. 15	@NYJ	6	83	13.8	33	2	0	0	0	0	0
Oct. 22	ATL	3	51	17.0	27	0	0	0	0	0	0
Oct. 29	LAC	5	57	11.4	26	1	0	0	0	0	0
Nov. 12	@DEN					Inactive					
Nov. 19	@OAK	4	74	18.5	26	0	0	0	0	0	0
Nov. 26	MIA	3	37	12.3	14	0	0	0	0	0	0
Dec. 3	@BUF	5	82	16.4	21	2	0	0	0	0	0
Dec. 11	@MIA	9	147	16.3	30	0	0	0	0	0	0
Dec. 17	@PIT					Inactive					
Dec. 24	BUF	9	168	18.7	31	0	0	0	0	0	0
Dec. 31	NYJ	5	67	13.4	18	1	0	0	0	0	0
TOTALS		69	1,084	15.7	43	8	0	0	-	-	0
PLAYOFFS	-										
DATE	OPP	NO	YDS	AVG	LG	TD	ATT	YDS	AVG	LG	TD
Jan. 13	TEN	6	81	13.5	27	1	0	0	0	0	0
Jan. 21	JAC	1	21	21	21	0	0	0	0	0	0
Feb. 4	PHI	9	116	12.9	25	2	0	0	0	0	0
TOTALS		16	218	13.6	27	3	0	0	0	0	0

<b>2016</b> (v	V/NEW EN	GLAND	) R	ECEIVIN	IG				RUSHING	à	
DATE	OPP	NO	YDS	AVG	LG	TD	ATT	YDS	AVG	LG	TD
Sept. 11	@ARI					Inactive					
Sept. 18	MIA					Inactive					
Sept. 22	HOU					Inactive					
Oct. 2	BUF	1	11	11	11	0	0	0	0	0	0
Oct. 9	@CLE	5	109	21.8	37	0	0	0	0	0	0
Oct. 16	CIN	7	162	23.1	38	1	0	0	0	0	0
Oct. 23	@PIT	4	93	23.3	37	1	0	0	0	0	0
Oct. 30	@BUF	5	109	21.8	53	1	0	0	0	0	0
Nov. 13	SEA	3	56	18.7	26	0	0	0	0	0	0
Nov. 20	@SF					Inactive					
Nov. 27	@NYJ	0	0	0	0	0	0	0	0	0	0
Dec. 4	LAR				Inju	ured Rese	erve				
Dec. 12	BAL				Inju	ured Rese	erve				
Dec. 18	@DEN				Inju	ured Rese	erve				
Dec. 24	NYJ				Inju	ured Rese	erve				
Jan. 1	@MIA				Inju	ured Rese	erve				
TOTALS		25	540	21.6	53	3	0	0	-	-	0
PLAYOFF											
DATE	OPP	NO	YDS	AVG	LG	TD	ATT	YDS	AVG	LG	TD
Jan. 14	HOU				Inju	ured Rese	erve				
Jan. 22	PIT				Inju	ured Rese	erve				
Feb. 5	ATL				Inju	ured Rese	erve				
TOTALS		0	0	0.0	0	0	0	0	0	0	0

W ENGLA           P         N           -         5           SUF         7           C         4           ND         3           J         11           A         6           NS         4           NG         5           F         2           DEN         6	YDS           94           113           101           67           50           108           113           47           113           37	RECEIV AVG 18.8 16.1 25.3 16.8 16.7 9.8 18.8 11.8 22.6 18.5 14.7	LG 52 36 43 33 25 26 47 15 76 27 23	<b>TD</b> 3 1 0 1 1 1 1 0 1 0	ATT 0 0 0 0 0 0 0 0 0 0 0 0 0 0 0 0 0 0	YDS 0 0 0 0 0 0 0 0 0 0 0 0 0 0	RUSHING AVG 0 0 0 0 0 0 0 0 0 0 0 0 0 0 0 0	LG 0 0 0 0 0 0 0 0 0 0 0	<b>TD</b> 0 0 0 0 0 0 0 0 0 0 0 0 0 0 0 0 0 0 0
BUF 7 C 4 ND 3 J 11 A 6 NS 4 NG 5 F 2 DEN 6	113 101 67 50 108 113 47 113 37	16.1 25.3 16.8 16.7 9.8 18.8 11.8 22.6 18.5	36 43 25 26 47 15 76 27	1 0 1 1 1 0 1			0 0 0 0 0 0 0 0	0 0 0 0 0 0 0 0	
C 4 DAL 4 ND 3 J 11 A 6 NS 4 IYG 5 F 2 DEN 6	101 67 50 108 113 47 113 37	25.3 16.8 16.7 9.8 18.8 11.8 22.6 18.5	43 33 25 26 47 15 76 27	0 0 1 1 1 0	0 0 0 0 0 0 0 0			0 0 0 0 0 0	0 0 0 0 0 0
DAL         4           ND         3           J         11           A         6           NS         4           IYG         5           F         2           DEN         6	67 50 108 113 47 113 37	16.8 16.7 9.8 18.8 11.8 22.6 18.5	33 25 26 47 15 76 27	0 1 1 1 0 1			0 0 0 0 0	0 0 0 0 0	
ND 3 J 11 A 6 AS 4 IYG 5 F 2 DEN 6	50 108 113 47 113 37	16.7 9.8 18.8 11.8 22.6 18.5	25 26 47 15 76 27	1 1 1 0 1	0 0 0 0 0 0	0 0 0 0	0 0 0 0	0 0 0 0	0 0 0 0
J 11 A 6 AS 4 IYG 5 F 2 DEN 6	108 113 47 113 37	9.8 18.8 11.8 22.6 18.5	26 47 15 76 27	1	0 0 0 0	0 0 0 0	0 0 0 0	0 0 0 0	0 0 0 0
A 6 AS 4 IYG 5 F 2 DEN 6	113 47 113 37	18.8 11.8 22.6 18.5	47 15 76 27	1	0 0 0 0	0 0 0	0 0 0	0 0 0	0 0 0
AS 4 IYG 5 F 2 DEN 6	47 113 37	11.8 22.6 18.5	15 76 27	1	0 0 0	0	0	0	0
IYG 5 F 2 DEN 6	113 37	22.6 18.5	76 27	1	0	Ō	0	0	0
F 2 DEN 6	37	18.5	27	1 0	Ō	-	-		
DEN 6				0		0	0	0	0
	88	14.7	22	-					
			23	1	0	0	0	0	0
I				Inactiv	е				
10U 4	87	21.8	45	1	0	0	0	0	0
N 5	54	10.8	15	1	0	0	0	0	0
IYJ 4	86	21.5	30	0	0	0	0	0	0
/IA 2	18	9.0	12	0	0	0	0	0	0
7:	2 1,176	16.3	76	11	0	0	-	-	0
			LG	TD	ATT	YDS	AVG	LG	TD
7	83	11.9	32	2	0	0	0	0	0
DEN 8	144	18.0	40	1	0	0	0	0	0
15	i 227	15.1	40	3	0	0	0	0	0
	IIA 2 72 P NC 7 EN 8	11A         2         18           72         1,176           P         NO         YDS           7         83           EN         8         144	11A         2         18         9.0           72         1,176         16.3           P         NO         YDS         AVG           7         83         11.9           EN         8         144         18.0	NA         2         18         9.0         12           72         1,176         16.3         76           P         NO         YDS         AVG         LG           7         83         11.9         32           EN         8         144         18.0         40	IIA         2         18         9.0         12         0           72         1,176         16.3         76         11           P         NO         YDS         AVG         LG         TD           7         83         11.9         32         2           EN         8         144         18.0         40         1	NO         YDS         AVG         LG         TD         ATT           7         83         11.9         32         2         0           EN         8         144         18.0         40         1         0	IIA         2         18         9.0         12         0         0         0           72         1,176         16.3         76         11         0         0           P         NO         YDS         AVG         LG         TD         ATT         YDS           7         83         11.9         32         2         0         0           EN         8         144         18.0         40         1         0         0	NA         2         18         9.0         12         0         0         0         0           72         1,176         16.3         76         11         0         0         -           P         NO         YDS         AVG         LG         TD         ATT         YDS         AVG           7         83         11.9         32         2         0         0         0           EN         8         144         18.0         40         1         0         0         0	IIA         2         18         9.0         12         0 </td

<b>2014</b> (M	//NEW EN	IGLAND	) R	ECEIVIN	IG			E F	RUSHING	2	
DATE	OPP	NO	YDS	AVG	LG	TD	ATT	YDS	AVG	LG	TD
Sept. 7	@MIA	4	40	10.0	18	1	0	0	0	0	0
Sept. 14	@MIN	4	32	8.0	11	0	0	0	0	0	0
Sept. 21	OAK	3	44	14.7	22	1	0	0	0	0	0
Sept. 29	@KC	2	31	15.5	18	1	0	0	0	0	0
Oct. 5	CIN	6	100	16.7	27	1	0	0	0	0	0
Oct. 12	@BUF	7	94	13.4	33	0	0	0	0	0	0
Oct. 16	NYJ	5	68	13.6	24	0	0	0	0	0	0
Oct. 26	CHI	9	149	16.6	46	3	0	0	0	0	0
Nov. 2	DEN	9	105	11.7	20	1	0	0	0	0	0
Nov. 16	@IND	4	71	17.8	26	1	0	0	0	0	0
Nov. 23	DET	5	78	15.6	24	0	0	0	0	0	0
Nov. 30	@GB	7	98	14.0	29	0	0	0	0	0	0
Dec. 7	@SD	8	87	10.9	35	1	0	0	0	0	0
Dec. 14	MIA	3	96	32	35	1	0	0	0	0	0
Dec. 21	@NYJ	6	31	5.2	10	1	0	0	0	0	0
Dec. 28	BUF					Inactive					
TOTALS		82	1,124	13.7	46	12	0	0	-	-	0
PLAYOFF	S										
DATE	OPP	NO	YDS	AVG	LG	TD	ATT	YDS	AVG	LG	TD
Jan. 10	BAL	7	108	15.4	46	1	0	0	0	0	0
Jan. 18	IND	3	28	9.3	16	1	0	0	0	0	0
Feb. 1	SEA	6	68	11.3	22	1	0	0	0	0	0
TOTALS		16	204	12.8	46	3	0	0	0	0	0

<b>2013</b> (v	V/NEW EN	IGLAND	) R	ECEIVIN	IG			e e e	RUSHING	à	
DATE	OPP	NO	YDS	AVG	LG	TD	ATT	YDS	AVG	LG	TD
Sept. 8	@BUF					Inactive					
Sept. 12	NYJ					Inactive					
Sept. 22	TB					Inactive					
Sept. 29	@ATL					Inactive					
Oct. 6	@CIN					Inactive					
Oct. 13	NO					Inactive					
Oct. 20	NYJ	8	114	14.3	30	0	0	0	0	0	0
Oct. 27	MIA	2	27	13.5	23	0	0	0	0	0	0
Nov. 3	PIT	9	143	15.9	34	1	0	0	0	0	0
Nov. 18	@CAR	5	59	11.8	23	1	0	0	0	0	0
Nov. 24	DEN	7	90	12.9	33	1	0	0	0	0	0
Dec. 1	@HOU	6	127	21.2	50	1	0	0	0	0	0
Dec. 8	CLE	2	32	16.0	21	0	0	0	0	0	0
Dec. 15	@MIA					ured Rese					
Dec. 22	@BAL				Inj	ured Rese	rve				
Dec. 29	BUF					ured Rese					
TOTALS		39	592	15.2	50	4	0	0	-	-	0
PLAYOFF	-										
DATE	OPP	NO	YDS	AVG	LG	TD	ATT	YDS	AVG	LG	TD
Jan. 11	IND					ured Rese					
Jan. 19	@DEN					ured Rese					
TOTALS		0	0	0.0	0	0	0	0	-	-	0

<b>2012</b> (v	2012 (W/NEW ENGLAND) RECEIVING RUSHING											
DATE	OPP	NO	YDS	AVG	LG	TD	ATT	YDS	AVG	LG	TD	
Sept. 9	@TEN	6	60	10.0	28	1	0	0	0	0	0	
Sept. 16	ARI	6	75	12.5	22	1	0	0	0	0	0	
Sept. 23	@BAL	2	21	10.5	12	0	0	0	0	0	0	
Sept. 30	@BUF	5	104	20.8	41	1	0	0	0	0	0	
Oct. 7	DEN	4	35	8.8	13	0	0	0	0	0	0	
Oct. 14	@SEA	6	61	10.2	20	0	0	0	0	0	0	
Oct. 21	NYJ	6	78	13.0	19	2	0	0	0	0	0	
Oct. 28	@STL	8	146	18.3	32	2	0	0	0	0	0	
Nov. 11	BUF	3	31	10.3	24	1	0	0	0	0	0	
Nov. 18	IND	7	137	19.6	36	2	0	0	0	0	0	
Nov. 22	@NYJ					Inactive						
Dec. 2	@MIA					Inactive						
Dec. 10	HOU					Inactive						
Dec. 16	SF					Inactive						
Dec. 23	@JAC					Inactive						
Dec. 30	MIA	2	42	21	23	1	0	0	0	0	0	
TOTALS		55	790	14.4	41	11	0	0	-	-	0	
PLAYOFF	-											
DATE	OPP	NO	YDS	AVG	LG	TD	ATT	YDS	AVG	LG	TD	
Jan. 13	HOU					Inactive						
Jan. 20	BAL					Inactive						
TOTALS		0	0	0.0	0	0	0	0	-	-	0	

2011			_								
<b>2011</b> (W	OPP	GLAND	) R YDS	ECEIVIN AVG	LG	тр	ATT	YDS	RUSHING AVG	LG	TD
Sept. 12	@MIA	6	86	14.3	23	1	0	0	0	0	0
Sept. 18	SD	4	86	21.5	30	2	Ō	Ō	Ō	Ō	Ō
Sept. 25	@BUF	7	109	15.6	29	2	0	0	0	0	0
Oct. 2	@OAK	1	15	15.0	15	0	0	0	0	0	0
Oct. 9	LAN	4	31	7.8	17	0	0	0	0	0	0
Oct. 16	DAL	7	74	10.6	20	0	0	0	0	0	0
Oct. 30	@PIT	7	94	13.4	23	0	0	0	0	0	0
Nov. 6	NYG	8	101	12.6	27	1	0	0	0	0	0
Nov. 13	@NYJ	8	113	14.1	23	2	0	0	0	0	0
Nov. 21	KC	4	96	24.0	52	2	0	0	0	0	0
Nov. 27	@PHI	4	59	14.8	24	1	0	0	0	0	0
Dec. 4	IND	5	64	12.8	21	2	1	2	2	2	1
Dec. 11	@WAS	6	160	26.7	50	2	0	0	0	0	0
Dec. 18	@DEN	4	53	13.3	38	0	0	0	0	0	0
Dec. 24	MIA	7	78	11.1	22	0	0	0	0	0	0
Jan. 1	BUF	8	108	13.5	22	2	0	0	0	0	0
TOTALS		90	1,327	14.7	52	17	1	2	-	-	1
PLAYOFF	S										
DATE	OPP	NO	YDS	AVG	LG	TD	ATT	YDS	AVG	LG	TD
Jan. 14	DEN	10	145	14.5	28	3	0	0	0	0	0
Jan. 22	BAL	5	87	17.4	23	0	0	0	0	0	0
Feb. 5	NYG	2	26	13.0	20	0	0	0	0	0	0
TOTALS		17	258	15.2	28	3	0	0	-	-	0

<b>2010</b> (v	V/NEW EM	IGLANE	)) R	ECEIVIN	IG			E E	RUSHING	à	
DATE	OPP	NO	YDS	AVG	LG	TD	ATT	YDS	AVG	LG	TD
Sept. 12	CIN	1	1	1.0	1	1	0	0	0	0	0
Sept. 19	@NYJ	1	14	14.0	14	0	0	0	0	0	0
Sept. 26	BUF	3	43	14.3	21	1	0	0	0	0	0
Oct. 4	@MIA	1	4	4.0	4	0	0	0	0	0	0
Oct. 17	BAL	1	24	24.0	24	0	0	0	0	0	0
Oct. 124	@SD	2	10	5.0	9	1	0	0	0	0	0
Oct. 31	MIN	1	5	5.0	5	0	0	0	0	0	0
Nov. 7	@CLE	4	47	11.8	22	0	0	0	0	0	0
Nov. 14	@PIT	5	72	14.4	25	3	0	0	0	0	0
Nov. 21	IND	1	25	25.0	25	0	0	0	0	0	0
Nov. 25	@DET	5	65	13.0	26	0	0	0	0	0	0
Dec. 6	NYJ	1	12	12.0	12	0	0	0	0	0	0
Dec. 12	@CHI	5	43	8.6	15	1	0	0	0	0	0
Dec. 19	GB	1	25	25.0	25	0	0	0	0	0	0
Dec. 26	@BUF	4	54	13.5	23	2	0	0	0	0	0
Jan. 2	MIA	6	102	17.0	28	1	0	0	0	0	0
TOTALS		42	546	13.0	28	10	0	0	0	0	0
PLAYOFF	S										
DATE	OPP	NO	YDS	AVG	LG	TD	ATT	YDS	AVG	LG	TD
Jan. 16	NYJ	4	65	16.3	37	0	0	0	0	0	0
TOTALS		4	65	16.3	37	0	0	0	-	-	0



X Signed by Tampa Bay on March 21, 2020 as an unrestricted free agent from the Indianapolis Colts.

#### **ORIGINALLY ENTERED NFL:**

X Originally entered the NFL as a fifthround pick (155th overall) of the Indianapolis Colts in the 2016 NFL Draft.

#### **CAREER HIGHLIGHTS:**

- X Played with the Indianapolis Colts (2016-19).
- X Has played in 67 career regular season games, with 38 starts. Has also played in two career postseason contests.
- X Played in eight regular season games, with six starts, in 2018, along with appearing in both postseason contests.
- X In 2017, started 15-of-16 games.
- X As a rookie in 2016, started 14-of-15 games at three difference positions, blocking for a Colts offense that tied for fifth in the NFL in passing yards per game, seventh in points scored and 10th in yards per game.
- X Started first career game against San Diego Chargers (9/25/16).
- X Made NFL debut at Denver Broncos (9/18/16).

#### **2020 HIGHLIGHTS:**

- X Played in 12 games, with three starts, on the season.
- X Did not play Weeks 1-4.
- X Made season debut on Thursday Night Football at Chicago (10/8).
- X Saw eight snaps as an extra lineman, helping as Tampa Bay rushed for 158



yards and two touchdowns in a 38-10 win over Green Bay.

- X Started as an extra offensive lineman at Las Vegas (10/25), seeing 12 snaps as an extra lineman in a 45-20 Buccaneers win.
- X Started Monday Night Football at New York Giants (11/2), seeing 14 snaps as an extra offensive lineman.
- X Started at left guard in place of Ali Marpet (concussion) against New Orleans Saints (11/8).
- X Played in a reserve role Weeks 10-12, 14-15.
- X At Detroit (12/26), saw 17 snaps on offense, serving as an extra offensive lineman, helping Tampa Bay rec a teamrecord 588 yards of total offense.

#### **COLLEGE/PERSONAL:**

- X A four-year letterman at North Dakota State, starting 60 games.
- X Part of a program that won the NCAA Division I FCS National Championship all five years he was a member of the program.
- X Earned first-team FCS All-American honors in both 2014 and 2015, while also being named to the 2015 Walter Camp FCS All-America Team, a 2015 STATS first-team All-American and earning an invite to the 2016 Senior Bowl.
- X Redshirted in 2011.
- X Attended Brainerd High School (Brainerd, Minnesota), where he was a three-time letterwinner and earned all-state, all-section and all-conference honors as a senior.
- X In 2020, supported the Epilepsy Foundation as part of the NFL's My Cause, My Cleats initiative.

# HAEG'S CAREER STATISTICS

Games/Starts: IND: 2016: 15/14; 2017: 16/15; 2018: 8/6 (P: 2/0); 2019: 16/0; TB: 12/3 (P:1/0) Career Totals: 67/38 (P: 3/0)

Miscellaneous Tackles: 1 - 1 in 2017



#### **ACQUIRED BY BUCS:**

X Signed by Tampa Bay as a college free agent on April 30, 2018.

#### **CAREER HIGHLIGHTS:**

- X Has played in 20 career games, with one start, catching five passes for 67 yards.
- X Made NFL debut at Tennessee (10/27/19).
- X Caught first career-pass at Seattle (11/3/19), a 12-yard reception.

#### 2020 HIGHLIGHTS:

- X Played in 11 games, catching three passes for 41 yards
- X Spent Weeks 1-2 on the practice squad.
- X Elevated from the practice squad to play against Carolina (9/20).
- X Signed to active roster on 9/23.
- X Caught a nine-yard pass on Thursday Night Football at Chicago (10/8).
- X Had a 12-yard reception at Las Vegas (10/25).
- X Inactive Weeks 11-12, 14.
- X Returned to action at Atlanta (12/20), playing in a reserve role.
- X Caught a 20-yard pass at Detroit, helping Tampa Bay record a teamrecord 588 yards of total offense.
- X Inactive against Atlanta (1/3/21).
- X Played in a reserve role at Washington (1/9/21).



#### **COLLEGE/PERSONAL:**

- X Played in 43 career games, recording 2,231 total yards of offense with 143 receptions and 26 touchdowns.
- X Played in 11 games during his senior year (2017), leading the team in receiving yards with 624. He ranked second on the team and led all Great American Conference tight ends in receptions with 43 and receiving touchdowns with six, earning first-team All-GAC selection and second-team Division Ш All-American honors by both the American Football Coaches Association and the **Division II Conference Commissioners** Association.
- X His junior year was his most productive (2016), recording career-highs in all categories with 763 receiving yards on 48 receptions and nine touchdowns in his 12 games played.
- X Played in 11 his sophomore year (2015), connecting on 44 passes for 697 yards and eight touchdowns.
- X Transferred from Memphis to Southern Arkansas following his freshman season.
- X Recorded eight receptions for 68 yards and two touchdowns in nine games played his freshman year (2014).
- X Played quarterback and punter in high school.
- $\boldsymbol{X}\,$  Son of Danny and Karen Hudson.

- X Born Tanner Hudson on November 12, 1994 in Paris, Tennessee.
- X In 2020, supported the Feeding America as part of the NFL's My Cause, My Cleats initiative.

# **HUDSON'S CAREER STATISTICS**

				RE	CEIVI	NG			R	USHIN	G		
YEAR	TEAM	GP	GS	NO.	YDS	AVG	LG	TD	ATT	YDS	AVG	LG	Т
2019	Tampa Bay	9	1	2	26	13.0	14	0	0	0	-	-	0
2020	Tampa Bay	11	0	3	41	13.7	20	0	0	0	-	-	0
NFL Tota			1	5	67	13.4	20	0	0	0	-	-	0



#### **ACQUIRED BY BUCS:**

X Signed by Tampa Bay on March 16, 2018 as an unrestricted free agent from the Baltimore Ravens.

#### **ORIGINALLY ENTERED NFL:**

X Originally entered the NFL as a sixthround pick (203rd overall) of the Baltimore Ravens in the 2013 NFL Draft.

#### **CAREER HIGHLIGHTS:**

- X Played with the Baltimore Ravens (2013-17) before joining Tampa Bay.
- X Has played in 83 career regular season games, with 73 starts. Also played in two postseason contests, with one start.
- X Since becoming a starter in 2017, has played 4,385 snaps, the most in the NFL during that time.
- X In 2019, started all 16 games as part of an offensive line that helped guide an offense that averaged 28.6 points



per game, the third-highest mark in the league, posting 397.9 yards per game, the third-highest mark in the NFL, with 302.8 passing yards per game, the best mark in the NFL. The team's 458 points scored are a franchise record.

- X In 2018, was part of an offensive line that helped block for an offense that led the NFL in passing yards per game (320.3), while ranking third in total yards per game (415.5) and fourth in yards per play (6.30). Tampa Bay's offense set team records in net yards (6,648), passing yards (5,125), points scored (396) and first downs (388). The team's 5,125 passing yards are the fourth-most in a season in NFL history.
- X Played in first career postseason game in Wild Card round at Pittsburgh (1/3/15).
- X Started first career game vs. St. Louis (11/22/15).
- X Made NFL debut in Week 17 of the 2014 season, vs. Cleveland (12/28/14).

#### **2020 HIGHLIGHTS:**

- X Part of an offensive line that allowed a sack on 3.51 percent of all pass attempts, the second-lowest mark in the NFL and the second-lowest mark in a season in team history. Helped block for an offense that ranks second in passing yards per game (289.1), third in points per game (30.8), seventh in yards per game (384.1), seventh in yards per play (6.04).
- X Started all 16 games, with 14 starts at center and two at left guard.
- X Started at center in Week 1 at New Orleans (9/13).
- X Against Carolina (9/20), was part of an offensive line that helped pave the way for 122 rushing yards and allowed zero sacks in a win.
- X Started at center in a win at Denver (9/27).
- X Helped block for an offense that produced 115 rushing yards and totaled 484 net yards while allowing no sacks in a win against L.A. Chargers (10/4).
- X Started at center on Thursday Night Football at Chicago (10/8), helping block for Ronald Jones' 106 yard rushing effort.
- X Part of an offensive line that allowed zero sacks and helped block for 158 rushing yards in a 38-10 Buccaneers win against Green Bay (10/18).
- X At Las Vegas (10/25), part of the offensive line that held the Raiders without a sack on 45 pass attempts.
- X A member of the Buccaneers offensive line that held consecutive opponents without a sack, the first time for Tampa Bay since 2008.
- X Started at center on Monday Night Football at New York Giants (11/2) and on





Sunday Night Football vs. New Orleans (11/8).

- X At Carolina (11/15), started at left guard, replacing an injured Ali Marpet and helping block for a unit that totaled 544 net yards of offense, the third-highest single-game mark in franchise history - with 210 rushing yards, Tampa Bay's most rushing yards since 2016 (Week 7 at San Francisco).
- X Started at left guard against L.A. Rams (11/23).
- $\rm X$  Started at center vs. Kansas City (11/29).
- X Against Minnesota (12/13), was part of an offensive line that held the Vikings without a sack and helped block for 107 rushing yards.
- X Part of an offensive line that helped the Buccaneers total 416 yards in a win at Atlanta (12/20).
- X Started at Detroit (12/26), helping the Buccaneers total a team-record 588 yards of total offense.
- X Against Atlanta (1/3/21), blocked for an offense that totaled 485 net yards and scored 44 points - the first time in Tampa Bay history scoring 40+ points in consecutive games.
- X At Washington (1/9), blocked for an offense that recorded a franchise playoff record 507 yards of offense.

#### **COLLEGE/PERSONAL:**

- X Started 44-of-46 career games played at Colorado State-Pueblo (2009-12).
- X As a junior (2011), earned secondteam Division II All-American and first-team All-Super Region 3 honors from Don Hansen's Football Gazette, while also being named first-team All-Rocky Mountain Athletic Conference (RMAC). He was also nominated for the Gene Upshaw Award (Best Division II lineman).

- X Earned second-team All-RMAC honors and was named second-team All-Colorado by the National Football Foundation as a sophomore in 2010.
- X Attended Fort Morgan High School (Fort Morgan, Colorado), earning first-team all-state honors as a senior.
- X Married the former Stephanie Dufford in the spring of 2016.
- X Older brother, Seth, played college football at Nebraska.
- X Named the Buccaneers 2019 & 2020 Salute to Service Award nominee, presented by USAA. The award annually recognizes NFL players, coaches and personnel who demonstrate an exemplary commitment to honoring and supporting the military community.
- X Born Ryan Jensen on May 27, 1991 in Rangely, Colorado.

#### **COMMUNITY:**

- X In 2020, supported the Tragedy Assistance Program For Survivors (TAPS) as part of the NFL's My Cause, My Cleats initiative.
- X As a result of Jensen's active participation with the military, he has been selected as the Buccaneers Salute to Service nominee in both 2019 & 2020.
- X In November 2020, helped donate to the 14th Annual Turkey Time with the O-Line Supported by Publix, which provided



more than 1,100 full Thanksgiving meals to those less fortunate.

- X Jensen made a significant contribution to the National Pediatric Cancer Foundation in May during the Buccaneers 7th Annual Cut for a Cure event.
- X In November 2019, Jensen participated in the 13th annual Turkey Time with the O-Line, handing out Thanksgiving meals to those in need.
- X To close out the 2019 season, Bailey helped surprised 30 kids with a shopping spree at Target. Their families also received \$100 gift cards to Publix and TECO paid for their energy bills.
- X Jensen collaborated with teammates to help donate weekly meals from local businesses to Metropolitan Ministries, helping feed those in need during COVID-19.

# JENSEN'S CAREER STATISTICS

Games/Starts: BAL: 2014: 1/0 (P:1/0); 2015: 11/6; 2016: 7/3; 2017: 16/16; TB: 2018: 16/16; 2019: 16/16; 2020: 16/16 (P:1/1) Career Totals: 83/83 (P: 2/1)

> Miscellaneous Tackles: 5 - 2 in 2018; 3 in 2016 Fumbles-Lost: 3-0 - 1-0 in 2020; 1-0 in 2018; 1-0 in 2017 Fumble Recoveries: 5 - 4 in 2019; 1 in 2018




X Selected in the fifth round (161st overall) of the 2020 NFL Draft by the Buccaneers.

#### **2020 HIGHLIGHTS:**

- X Played in 14 games, with three starts, catching 12 passes for 169 yards and two touchdowns.
- X Inactive Weeks 1 & 2.
- X Made NFL debut at Denver (9/27).
- X Started on Thursday Night Football at Chicago (10/8), catching four passes for a team-leading 61 yards.
- X Caught first career touchdown in a Buccaneers win against the Green Bay Packers (10/18).
- X At Las Vegas (10/25), caught two passes for four yards, including a touchdown reception.
- X On Monday Night Football at New York Giants (11/2), caught two passes for 35 yards in a Buccaneers win.
- X Caught an 11-yard pass against New Orleans (11/8).
- X Caught a 35-yard pass at Detroit (12/26), helping the Buccaneers record a teamrecord 588 yards of total offense.
- X Caught a 16-yard pass against Atlanta (1/3/21).
- X Made postseason debut at Washington (1/9), playing in a reserve role.

#### **COLLEGE:**

- X Played in 49 career games at Minnesota (2016-19), catching 213 passes for 3,305 yards and 33 touchdowns.
- X Finished his career as the school's all-time leader in receiving yards and receiving touchdowns while ranking second in Gopher history in receptions. His 16 career 100-yard receiving games



are the most in school history, as are his three career games with at least three receiving touchdowns.

- X Started all 13 games as a senior (2019), setting single-season program records for receptions (86), receiving yards (1,318) and receiving touchdowns (13), earning first-team All-Big Ten honors.
- X Notched seven 100-yard receiving games as a senior, the most in a season in team history. Also became the first player in school history to register consecutive 1,000-yard receiving seasons.
- X Named Outback Bowl MVP after setting career highs in receptions (12) and receiving yards (204), to go along with two touchdown catches.
- X As a junior (2018), started all 13 games, catching 78 passes for 1,169 yards and 12 touchdowns en route to earning firstteam All-Big Ten honors.
- X Caught 35 passes for 677 yards and seven touchdowns in 10 games as a sophomore (2017), garnering honorable mention All-Big Ten distinction.
- X As a true freshman (2016), played in 13 games, with one start, tallying 14 receptions for 141 yards.



PLAYER BIOS | 117

#### **PERSONAL:**

- X Attended Minneapolis North High School (Minneapolis, Minnesota).
- X Played quarterback and defensive back, helping lead the team to a state championship appearance as a senior.
- $\rm X\,$  Son of Tyrone and Lacreasha Johnson.
- X Has one brothers, Tayler, and three sisters, Tytiana, Taylah and Tylynn.

# **JOHNSON'S CAREER STATISTICS**

				RE	CEIVI	NG			R	USHIN	G		
YEAR	TEAM	GP	GS	NO.	YDS	AVG	LG	TD	ATT	YDS	AVG	LG	TD
2020	Tampa Bay	14	3	12	169	14.1	35	2	0	0	-	-	0
NFL Tota	ale	14	3	12	169	14.1	35	2	0	-	-	0	
NFL IOta	110		-					_	-	-			-
Postsea			•		eceivii			_	F	Rushin	g		-
		GP	GS				LG	TD	ATT	Rushin YDS	AVG	LG	тр
Postsea	son		-	R	eceivii	ng	LG -	<b>TD</b>				LG -	<b>TD</b>

# JOHNSON'S GAME-BY-GAME STATISTICS

2020			R	ECEIVIN	IG			E F	RUSHING	à	
DATE	OPP	NO	YDS	AVG	LG	TD	ATT	YDS	AVG	LG	TD
Sept. 13	@NO					Inactive					
Sept. 20	CAR					Inactive					
Sept. 27	@DEN	0	0	-	-	0	0	0	-	-	0
Oct. 4	LAC	0	0	-	-	0	0	0	-	-	0
Oct. 8	@CHI	4	61	15.3	35	0	0	0	-	-	0
Oct. 18	GB	1	7	7.0	7t	1	0	0	-	-	0
Oct. 25	@LV	2	4	2.0	3	1	0	0	-	-	0
Nov. 2	@NYG	2	35	17.5	20	0	0	0	-	-	0
Nov. 8	NO	1	11	11.0	11	0	0	0	-	-	0
Nov. 15	@CAR	0	0	-	-	0	0	0	-	-	0
Nov. 23	LAR	0	0	-	-	0	0	0	-	-	0
Nov. 29	KC	0	0	-	-	0	0	0	-	-	0
Dec. 13	MIN	0	0	-	-	0	0	0	-	-	0
Dec. 20	@ATL	0	0	-	-	0	0	0	-	-	0
Dec. 27	@DET	1	35	35.0	35	0	0	0	-	-	0
Jan. 3	ATL	1	16	16.0	16	0	0	0	-	-	0
TOTALS		12	169	14.1	35	2	0	0	-	-	0
PLAYOFF	S										
DATE	OPP	NO	YDS	AVG	LG	TD	ATT	YDS	AVG	LG	TD
Jan. 9	@WAS	0	0	-	-	0	0	0	-	-	0
TOTALS		0	0	-	-	0	0	0	-	-	0



X Selected in the second round (38th overall) of the 2018 NFL Draft by the Buccaneers.

#### **AWARDS & ACCOLADES:**

X FedEx Air NFL Player of the Week (Week 10, 2020)

### **CAREER HIGHLIGHTS:**

- X Has played in 39 games, with 22 starts, rushing 387 times for 1,746 yards and 14 touchdowns, while catching 66 passes for 507 yards and one touchdown.
- X Had a record-setting game at Carolina (11/15/20), rushing for 192 yards on 23 carries (8.3 avg.), including a 98-yard touchdown run. The 192 rushing yards rank as the fifth-most in a single game in franchise history and the 8.35 yards per rush are the fourth-best single-game mark of any player in team history.
- X Jones joined Derrick Henry (2018), Ahman Green (2003) and Tony Dorsett (1983) of the only players in NFL history to post a rush of 98-or-more yards.
- X Combined for over 1,000 yards from scrimmage in 2019 (724 rushing yards, 309 receiving yards) and 2020 (978 rushing yards, 165 receiving yards).
- X Caught first career touchdown against Kansas City (11/29/20), a 37-yard score.
- X Recorded first career multi-touchdown game against Green Bay (10/18/20), registering two scores.
- X Registered first career 100-yard rushing game vs. Atlanta (12/29/19), tallying 106 yards on the ground.
- X Had career-highs in receptions (eight) and receiving yards (77) against Arizona (11/10/19).
- X Scored first career rushing touchdown against Cleveland (10/21/18)



- X Started first career game at Seattle (11/3/19).
- X Made NFL debut at Chicago (9/30/18).

#### **2020 HIGHLIGHTS:**

- X Started 13-of-14 games, rushing 192 times for 978 yards (5.09 avg.) and seven touchdowns, while catching 28 passes for 165 yards and one touchdown.
- X Ranked 11th in the league in rushing yards per game among qualified rushers (min. 100 attempts), while his 5.09 average ranked eighth among qualified rushers.
- X Jones' 5.09 rushing average established a new Buccaneers single-season record among qualified rushers.
- X Jones led the Buccaneers in rushing yards (978), the most by a Buccaneers running back since 2015, while his teamleading seven rushing touchdowns were the most by a Buccaneers player since 2012.
- X Started at New Orleans (9/13), rushing 17 times for 66 yards and catching two passes for 16 yards.
- X Against Carolina (9/20), scored his first touchdown of the season on a sevenyard run.
- X Rushed 13 times for 53 yards, while catching two passes for 20 yards at Denver (9/27).



PLAYER BIOS | 119

- X Posted career-high 111 rushing yards against L.A. Chargers (10/4). Also added 17 receiving yards.
- X On Thursday Night Football at Chicago (10/8), rushed 17 times for 106 yards (6.2 avg.), while catching three passes for 19 yards.
- X Became the first Buccaneers running back to post consecutive 100-yard rushing games since 2016 (Jacquizz Rodgers).
- X Rushed 23 times for a career-high 113 yards and two touchdowns against Green Bay (10/18), his first career game with multiple rushing touchdowns.
- X Jones became the fourth player in franchise history to post three consecutive 100-yard rushing games, joining Doug Martin (three in 2015), Cadillac Williams (three in 2005) and James Wilder (franchise-record six from 1984-85).
- X At Las Vegas (10/25), rushed for 34 yards and one touchdown, while catching a two-yard pass.
- X On Monday Night Football at New York Giants (11/2), rushed seven times for 23 yards and caught four passes for 23 yards.
- X carries (8.3 avg.), including a 98-yard touchdown run. The 192 rushing yards rank as the fifth-most in a single game in franchise history and the 8.35 yards per rush are the fourth-best single-game mark of any player in team history.
- X Jones joined Derrick Henry (2018), Ahman Green (2003) and Tony Dorsett (1983) of the only players in NFL history to post a rush of 98-or-more yards.
- X Posted 24 rushing yards against L.A. Rams (11/23).
- X Against Kansas City (11/29), rushed nine times for 66 yards (7.3 avg.) and caught





a 37-yard touchdown – his first career touchdown reception, to finish the day with 103 yards from scrimmage.

- X Rushed 18 times for 80 yards (4.4 avg.) and a touchdown in a Buccaneers win against Minnesota (12/13).
- X Inactive at Atlanta (12/20) and at Detroit (12/26).
- X Returned to action against Atlanta (1/3/21), rushing 12 time for 78 yards (6.5 avg.) and one touchdown.

#### **COLLEGE:**

- X In three seasons with USC (2015-17), played in 40 games, with 19 starts, rushing 591 times for 3,619 yards (6.1 avg.), while catching 32 passes for 301 yards and three touchdowns.
- X Finished his collegiate career ranked fifth in school history in rushing yards.
- X As a junior (2017), started all 13 games he played in, rushing 261 times for 1,550 yards (5.9 avg.) with 19 touchdowns, along with 14 catches for 187 yards and one touchdown. His 1,550 rushing yards were the eighth-most in a single season in school history. His 19 rushing touchdowns were the fifth-most in the NCAA and the second-most in the Pac-12, while his 20 total touchdowns were the sixth-most in the country and the second-most in the conference.
- X In his junior season, he was named first-team All-American by Pro Football Focus, second-team All-American by Sports on Earth, third-team All-American by the Associated Press and CollegeSportMadness.com, fourthteam All-American by Phil Steele and honorable mention All-American honors from CollegeFootballNews.com. He was a first-team All-Pac-12 selection by the league's coaches, the Associated press, Athlon, Phil Steele, College

FootballNews.com and Pro Football Focus.

- X Led the team in rushing as a sophomore (2016), despite only starting the final six games of the season. Finished the year with 1,082 rushing yards on 177 carries (6.1 avg.), with 12 touchdowns, to go along with 11 catches for 76 yards and one touchdown.
- X Earned second-team All-Pac 12 honors from the league's coaches and Phil Steele
- X Played in 14 games as a freshman in 2015, leading the team with 987 rushing yards on 153 carries (6.5 avg.), with eight touchdowns, while contributing seven catches for 39 yards and one touchdown.
- X Joined LenDale White as the only true freshmen to lead USC in rushing and his 987 rushing yards broke Heisman Trophy winner Charles White's USC freshman season rushing record.
- X Named All-Pac-12 honorable mention by the league's coaches and third-team All-Pac-12 by Phil Steele.
- X Majored in communication.



#### **PERSONAL/COMMUNITY:**

- X Attended McKinney North High School (McKinney, Texas).
- X Named to the 2014 Prep Star All-American Dream Team and USA Today All-Texas as a senior.
- X Also sprinted for McKinney North's track team, winning district championships in 2015.
- X In 2020, supported Mothers Against Police Brutality as part of the NFL's My Cause, My Cleats initiative.
- X In 2019, Jones chose to support the American Heart Association for his My Cause My Cleats campaign as a tribute to his father and uncle.

# **JONES' CAREER STATISTICS**

				F	Rushing	g			R	eceivir	ıg		
Year	Team	GP	GS	Att.	Yds	Avg	Lg	TD	No.	Yds	Avg	Lg	TD
2018	Tampa Bay	9	0	23	44	1.9	9	1	7	33	4.7	15	0
2019	Tampa Bay	16	9	172	724	4.2	49	6	31	309	10.0	41	0
2020	Tampa Bay	14	13	192	978	5.1	98t	7	28	165	5.9	37t	1
NFL Tot	als	39	22	387	1,746	4.5	98t	14	66	507	7.7	41	1
Postsea	ason			F	Rushing	g			R	eceivir	۱g		
Postsea Year	ason Team	GP	GS		Rushing Yds	Avg	Lg	тр	Ro No.	eceivir Yds	ng Avg	Lg	тр
		<b>GP</b>	<b>GS</b>				Lg -	<b>TD</b>				Lg -	<b>TD</b>

#### **SINGLE-GAME HIGHS**

Rushing Yards: 192, at Carolina, 11/15/20 Rushing TDs: 2, vs. Green Bay, 10/18/20 Rushing Long: 98-yard TD, at Carolina, 11/15/20 Receptions: Eight, vs. Arizona, 11/10/19 Receiving Yards: 77, vs. Arizona, 11/10/19 Receiving TDs: 1, vs. Kansas City, 11/29/20 Five career 100-yard rushing games Nine career 100-yard scrimmage games

#### ADDITIONAL STATS

Fumbles-Lost: 5-4 - 2-2 in 2020; 3-2 in 2019 Fumble Recoveries: 1 - 1 in 2019 Misc. Tackles: 2 - 2 in 2019

# JONES' GAME-BY-GAME STATISTICS

·											
2020				RUSHING	3			R	ECEIVIN	G	
DATE	OPP	ATT	YDS	AVG	LG	TD	NO	YDS	AVG	LG	TD
Sept. 13	@NO	17	66	3.9	21	0	2	16	8.0	8	0
Sept. 20	CAR	7	23	3.3	7t	1	2	4	2.0	2	0
Sept. 27	@DEN	13	53	4.1	13	0	2	20	10.0	11	0
Oct. 4	LAC	20	111	5.6	23	0	6	17	2.8	7	0
Oct. 8	@CHI	17	106	6.2	37	0	3	19	6.3	9	0
Oct. 18	GB	23	113	4.9	25	2	2	8	4.0	6	0
Oct. 25	@LV	13	34	2.6	13	1	1	2	2.0	2	0
Nov. 2	@NYG	7	23	3.3	5	0	4	23	5.8	9	0
Nov. 8	NO	3	9	3.0	7	0	3	9	3.0	5	0
Nov. 15	@CAR	23	192	8.4	98t	1	1	6	6.0	6	0
Nov. 23	LAR	10	24	2.4	6	0	0	0	-	-	0
Nov. 29	KC	9	66	7.3	34	0	1	37	37.0	37t	1
Dec. 13	MIN	18	80	4.4	16	1	1	4	4.0	4	0
Dec. 20	@ATL				Res	serve/CO	VID				
Dec. 27	@DET				Res	serve/CO	VID				
Jan. 3	ATL	12	78	6.5	16	1	0	0	-	-	0
TOTALS		192	978	5.1	98t	7	28	165	6.0	37t	1
PLAYOFF	S										
DATE	OPP	ATT	YDS	AVG	LG	TD	NO	YDS	AVG	LG	TD
Jan. 9	@WAS	0	0	-	-	0	0	0	-	-	0
TOTALS		0	0	-	-	0	0	0	-	-	0

2019				RUSHING	3			R	ECEIVIN	G	
DATE	OPP	ATT	YDS	AVG	LG	TD	NO	YDS	AVG	LG	TD
Sept. 8	SF	13	75	5.8	16	0	1	18	18.0	18	0
Sept. 12	@CAR	4	9	2.3	12	0	0	0	-	-	0
Sept. 22	NYG	14	80	5.7	25	0	1	41	41.0	41	0
Sept. 29	@LAR	19	70	3.7	24	1	1	12	12.0	12	0
Oct. 6	@NO	9	32	3.9	14	0	2	21	10.5	11	0
Oct. 13	CAR	4	10	2.5	5t	1	0	0	-	-	0
Oct. 27	@TEN	11	35	3.2	7	0	1	17	17.0	17	0
Nov. 3	@SEA	18	67	3.7	15	1	2	15	7.5	12	0
Nov. 10	ARI	11	29	2.6	11	1	8	77	9.6	17	0
Nov. 17	NO	4	13	3.3	6	0	2	1	0.5	4	0
Nov. 24	@ATL	12	51	4.3	25	1	3	16	5.3	8	0
Dec. 1	@JAC	6	8	1.3	5	0	0	0	-	-	0
Dec. 8	IND	11	36	3.3	10	0	4	23	5.8	9	0
Dec. 15	@DET	11	23	2.1	6	0	1	26	26.0	26	0
Dec. 21	HOU	14	77	5.5	49	1	3	32	10.7	23	0
Dec. 29	ATL	11	106	9.6	33	0	2	10	5.0	11	0
TOTALS		172	768	4.2	49	6	31	309	10.0	41	0

2018			1	RUSHIN	RECEIVING						
DATE	OPP	ATT	YDS	AVG	LG	TD	NO	YDS	AVG	LG	TD
Sept. 9	@NO					Inactive					
Sept. 16	PHI					Inactive					
Sept. 24	PIT					Inactive					
Sept. 30	@CHI	10	29	2.9	7	0	1	-1	-1.0	-1	0
Oct. 14	@ATL	1	3	3.0	3	0	3	16	5.3	10	0
Oct. 21	CLE	6	13	2.2	9	1	1	15	15.0	15	0
Oct. 28	@CIN	2	-3	-1.5	1	0	1	4	4.0	4	0
Nov. 4	@CAR					Inactive					
Nov. 11	WAS					Inactive					
Nov. 18	@NYG					Inactive					
Nov. 25	SF					Inactive					
Dec. 2	CAR	4	2	0.5	3	0	0	0	-	-	0
Dec. 9	NO	0	0	-	-	0	0	0	-	-	0
Dec. 16	@BAL	0	0	-	-	0	1	-1	-1.0	-1	0
Dec. 23	@DAL	0	0	-	-	0	0	0	-	-	0
Dec. 30	ATL	0	0	-	-	0	0	0	-	-	0
TOTALS		23	44	1.9	9	1	6	34	5.7	15	0



X Signed to Tampa Bay's practice squad on September 3, 2018. Promoted to the active roster on December 19, 2018.

#### **ORIGINALLY ENTERED NFL:**

X Originally entered the NFL as a sixthround pick (205th overall) of the Detroit Lions in the 2017 NFL Draft.

### **CAREER HIGHLIGHTS:**

- X Played in all 16 games for Detroit in 2017, recording 14 tackles, 0.5 sacks and blocking a field goal.
- X Played in one game for Tampa Bay in 2018, tallying one tackle.
- X Spent time with the Baltimore Ravens and Buccaneers practice squads in 2019.

### 2020 HIGHLIGHTS:

- X Has spent the 2020 season on Tampa Bay's practice squad.
- X Elevated from the practice squad vs. Green Bay (10/18), tallying two tackles.
- X Signed from the practice squad to the active roster on 12/2.
- X Inactive vs. Minnesota (12/13).
- X At Detroit (12/26), recorded first career solo sack.



X Inactive vs. Atlanta (1/3/21) and at Washington (1/9/21).

### **COLLEGE/PERSONAL:**

- X Played two seasons at Arkansas (2015-16) after transferring from Hutchinson (Kan.) Community College. With the Razorbacks, started 25-of-26 games, totaling 104 tackles (15 for loss), 7.5 sacks, two passes defensed and a forced fumble.
- X Attended Gainesville High School (Gainesville, Georgia).
- ${\rm X}\,$  Son of Weldon and Sharon Ledbetter
- X Father, Weldon, played running back at Oklahoma and was selected by the Tampa Bay Buccaneers in the seventh round of the 1983 NFL Draft.
- X Cousin, Issac Byrd, played wide receiver at Kansas and was a sixthround selection by the Tennessee Titans in the 1997 NFL Draft.

#### **COMMUNITY:**

X Ledbetter, along with the defensive lineman hosted the 8th annual "D-Line Delivers Christmas". Local families were surprised with a tour of AdventHealth Training Center, dinner with D-Line, and a shopping spree at Target.

LEDBETTER'S CAREER STATISTICS																			
Vear	Team	GD	GS		ackl		Sk	Vde	No	INT Vde	١a	тп	PN		umbi ED	les Yds	Т		les
2017	Detroit	16	0	14	6	8	0.5		0	0	0	0	0	0	0	0	0	0	0
2018	Tampa Bay	1	Ō	1	1	Ō	0.0	0.0	Ō	Ō	0	Ō	Ō	Ō	Ō	Ō	0	0	0
2020	Tampa Bay		0	З	2	1	1.0	11.0	0	0	0	0	0	0	0	0	0	0	0
NFL T	otals	20	0	18	9	9	1.5	12.5	0	0	0	0	0	0	0	0	0	0	0

### **ADDITIONAL STATS**

Blocked FG: 1, vs. Minnesota, 11/23/17 (w/Detroit)



X Selected in the second round (61st overall) of the 2015 NFL Draft by the Buccaneers.

#### **AWARDS & ACCOLADES:**

- X 2020 Pro Football Focus First-Team All-Pro Selection
- X 2015 PFWA All-Rookie Team Selection.

### **CAREER HIGHLIGHTS:**

- X Has started all 85 career regular season games he has played in.
- X Started one playoff game.
- X Has been named team captain in three consecutive seasons (2018-20).
- X Since becoming a starter in 2015, has been part of a Buccaneers offensive line that has helped block for an offense that ranks third in third-down conversion rate (43.2), while recording the thirdmost yards per game in the NFL (380.5), second-most passing yards per game (278.5), fourth-highest yards per play (5.82) and eighth-most points per game (24.8) in that span.
- X In 2019, started all 16 games at left guard as part of an offensive line that helped guide an offense that averaged 28.6 points per game, the third-highest mark in the league, posting 397.9 yards per game, the third-highest mark in the NFL, with 302.8 passing yards per game, the best mark in the NFL. The team's 458 points scored are a franchise record.
- X In 2018, was part of an offensive line that helped block for an offense that led the NFL in passing yards per game (320.3), while ranking third in total yards per game (415.5) and fourth in yards per play (6.30). Tampa Bay's offense set team records in net yards (6,648), passing yards (5,125), points scored (396) and first downs (388). The team's

5,125 passing yards are the fourth-most in a season in team history.

- X Made NFL and Buccaneers debut vs. Tennessee (9/13/2015), starting at right guard.
- X In 2015, helped block for an offense that finished the season ranked fifth in the league in total offense (375.9 ypg) and fifth in rushing (134.9 ypg), while tying for the league lead in rushing average (4.8).
- X Also in 2015, was part of a unit that helped the offense to a franchiserecord 6,014 net yards on the year, while also recording 2,162 rushing yards for the second-most in a single season in team history.
- X Part of an offensive line that allowed only 27 sacks in 2015, the third-fewest by a Buccaneers team since 1983 when sacks became an official statistic.

#### **2020 HIGHLIGHTS:**

- X Part of an offensive line that allowed a sack on 3.51 percent of all pass attempts, the second-lowest mark in the NFL and the second-lowest mark in a season in team history. Helped block for an offense that ranks second in passing yards per game (289.1), third in points per game (30.8), seventh in yards per game (384.1), seventh in yards per play (6.04).
- X Started at left guard in all 13 games he played in.
- X Started at left guard in Week 1 in New Orleans (9/13).
- X Against Carolina (9/20), was part of an offensive line that helped pave the way for 122 rushing yards and allowed zero sacks in a win.
- X Started at left guard in a win at Denver (9/27).

- X Helped block for an offense that produced 115 rushing yards and totaled 484 net yards while allowing no sacks in a win against L.A. Chargers (10/4).
- X Started at left guard on Thursday Night Football at Chicago (10/8), helping block for Ronald Jones' 106 yard rushing effort.
- X Part of an offensive line that allowed zero sacks and helped block for 158 rushing yards in a 38-10 Buccaneers win against Green Bay (10/18).
- X At Las Vegas (10/25), part of the offensive line that held the Raiders without a sack on 45 pass attempts.
- X A member of the Buccaneers offensive line that held consecutive opponents without a sack, the first time for Tampa Bay since 2008.
- X Started at left guard on Monday Night Football at New York Giants (11/2).
- X Inactive against New Orleans (11/8), at Carolina (11/15) and vs. L.A. Rams (11/23).
- X Returned to action against Kansas City (11/29), starting at left guard.
- X Against Minnesota (12/13), was part of an offensive line that held the Vikings without a sack and helped block for 107 rushing yards.
- X Part of an offensive line that helped the Buccaneers total 416 yards in a win at Atlanta (12/20).
- X Started at Detroit (12/26), helping the Buccaneers total a team-record 588 yards of total offense.
- X Against Atlanta (1/3/21), blocked for an offense that totaled 485 net yards and scored 44 points - the first time in Tampa Bay history scoring 40+ points in consecutive games.
- X Made postseason debut at Washington (1/9), blocking for an offense that





recorded a franchise playoff record 507 yards of offense.

#### **COLLEGE:**

- X Played in 43 games at Hobart (2011-14).
- X Played in the 2015 Senior Bowl.
- X A two-time captain.
- X Started 13 games as a senior (2014).
- X Highly decorated as a senior, being named American Football Coaches Association (AFCA) All-American, D3football.com first-team All-America, second-team AP Little All-America, Jewish Sports Review All-American, D3football.com first-team All-East, first-team Eastern Collegiate Athletic Conference (ECAC) North All-Star and unanimous first-team All-Liberty League selection.
- X Named Liberty League Co-Offensive Player of the Year, becoming the first offensive lineman in league history to earn the distinction.
- X Earned the Bill Middleton Memorial Football Award, given annually to the member of the football team whose offensive performance has been most valuable to the team.
- X Did not allow a sack all season.
- X Started the 11 games he played in as a junior (2013)
- X Selected as a Jewish Sports Review All-American, while being named D3football.com second-team All-East, ECAC North second-team All-Star, firstteam All-Liberty League and Liberty League All-Academic.
- X Earned the Tryon Football Award, given annually to the outstanding lineman of the Hobart football team whose sportsmanship, team play and performance have contributed significantly to the team.

- X As a sophomore (2012), started 13 games.
- X Named second-team D3football.com All-East and first-team All-Liberty League.
- X Part of an offensive line that allowed the fewest sacks in the Liberty League.
- X Appeared in six games as a freshman (2011).

#### **PERSONAL:**

- X Majored in Sport & Exercise Science.
- X Attended Hastings High School (Hastings-on-Hudson, New York).
- X Played offensive tackle and defensive end.
- X Named second-team All-State and earned all-section honors.
- X Also played basketball at Hastings, earning all-league selection two times.
- X Son of Joy Rose and Bill Marpet.
- X Has three siblings: brothers Brody and Blaze, and sister Zena.
- X Loves animals.
- X Born Ali Marpet on April 17, 1993 in Hastings-on-Hudson, New York.

#### **COMMUNITY:**

- X In 2020, supported the National CMV Foundation - co-founded by Buccaneers Director of Player Personnel John Spytek, along with his wife Kristen - as part of the NFL's My Cause, My Cleats initiative.
- X In November 2020, helped donate to the 14th Annual Turkey Time with the O-Line Supported by Publix, which provided more than 1,100 full Thanksgiving meals to those less fortunate.
- X Marpet participated in the 7th Annual Cut for a Cure with the National Pediatric Cancer Foundation and helped raise \$100,000.
- X As one of four leaders on the Social Justice board. He helped create and participate in several social justice initiatives throughout the year, including spending time at the Juvenile Detention Center and Mock Trial.
- X In November 2019, Marpet participated in the 13th annual Turkey Time with the O-Line, handing out Thanksgiving meals to those in need.



- X To close out the 2019 season, Marpet helped surprised 30 kids with a shopping spree at Target. Their families also received \$100 gift cards to Publix and TECO paid for their energy bills.
- X Marpet bought meals from Noble Crust and donated them to Metropolitan Ministries to help local businesses and feed those in need during COVID-19.
- X Had his head shaved by children battling cancer for the Buccaneers 2015-17 Cut for a Cure to raise funds and awareness for the Pediatric Cancer Foundation.
- X Helps sponsor "Turkey Time with the O-Line," a Thanksgiving program carried out by the offensive line, which has provided more than 5,000 meals for local families in need.
- X In May 2016, supported the Johns Hopkins Medicine All Children's Hospital 5K fundraiser and presented awards to the participants.
- X In December 2015, visited patients battling injury and illness at All Children's Hospital in St. Petersburg.
- X In October 2015, participated in games, arts and crafts, and activities with children at Metropolitan Ministries annual Fall Festival.
- X In September 2015, served lunch to more than 250 hungry and homeless men and women at Trinity Café.
- X In July 2015, went bowling with rookie or first-year firefighters and paramedics.
- X In May 2015, visited wounded warriors recovering from injury and illness at James A. Haley Veterans' Hospital in Tampa.
- X In May 2015, toured MacDill Air Force Base to greet military servicemen and servicewomen and learn about the important role that the base plays in the Tampa community.

# **MARPET'S CAREER STATISTICS**

Games/Starts: TB: 2015: 13/13; 2016: 16/16; 2017: 11/11; 2018: 16/16; 2019: 16/16; 2020: 13/13 (P:1/1) Career Totals: 85/85 (P:1/1)

Miscellaneous Tackles: 10 - 1 in 2020; 2 in 2019; 1 in 2018; 1 in 2017; 3 in 2016; 2 in 2015



### **ACQUIRED BY BUCS:**

X Signed by Tampa Bay as a free agent on August 4, 2020.

#### **ORIGINALLY ENTERED NFL:**

X Originally entered the NFL as a secondround pick (53rd overall) in the 2009 NFL Draft by the Philadelphia Eagles.

#### **AWARDS & ACCOLADES:**

- X Super Bowl LIV Champion
- X 6x Pro Bowl Selection (211, 2013-17)
- X 2x Associated Press First-Team All-Pro Selection (2011, 2013)
- X 2x PFWA All-NFL Team Selection (2011, 2013)
- X Member of the Pro Football Hall of Fame All-2010s Team
- X 2x NFC Offensive Player of the Week (Week 8, 2011; Week 16, 2013)
- X NFC Offensive Player of the Month (December 2013)

#### CAREER HIGHLIGHTS:

X Played with the Philadelphia Eagles (2009-14), Buffalo Bills (2015-18) and Kansas City Chiefs (2019).

- X Has played in 170 career regular season games, with 141 starts, rushing 2,457 times for 11,102 yards (4.5 avg.) and 73 touchdowns, while catching 518 passes for 3,898 yards and 16 touchdowns.
- X Has played in five postseason contests, with three starts, rushing 57 times for 222 yards and one touchdown, while catching 15 passes for 104 yards.
   A member of the Super Bowl LIV Champion Kansas City Chiefs.
- X Since entering the NFL in 2009, ranks third in the league in rushing yards (11,102) and second in rushing touchdowns (73), while leading the league in scrimmage yards (15,000) and ranking second in touchdowns from scrimmage (89).
- X Ranks 22nd in NFL history in rushing yards, 26th in yards from scrimmage, tied for 28th in rushing touchdowns and tied for 36th in total touchdowns.
- X Among active players, has the thirdmost career rushing yards and rushing touchdowns, trailing only Frank Gore and Adrian Peterson.
- X Ranks fourth among active players in total touchdowns.

- X Since 2009, has recorded 38 games with at least 100 rushing yards, the second-most in the NFL during that span, trailing only Adrian Peterson (40). During that same span, McCoy has tallied 75 games with at least 100 yards from scrimmage, the most in the NFL.
- X In 2013, led the NFL in rushing yards (1,607) and scrimmage yards (2,146).
- X Led the NFL in rushing touchdowns in 2011, with 17.
- X Has scored a career-high three rushing touchdowns in three separate regular season games (9/19/10 at Detroit; 12/18/11 vs. New York Jets; 10/16/16 vs. San Francisco).
- X Registered a career-high 217 rushing yards against Detroit (12/8/13).
- X Recorded a career-best 114 receiving yards against San Diego (9/15/13).
- X Caught a career-high 12 passes against Washington (10/3/10).
- X Caught first career touchdown pass at Washington (11/15/10).
- X Scored first career rushing touchdown against Kansas City (9/27/09).
- X Recorded first career start against New Orleans (9/20/09), rushing five times for 18 yards and catching four passes for 37 yards
- X Made NFL debut at Carolina (9/13/09), rushing nine times for 46 yards and catching one pass.

#### 2020 HIGHLIGHTS:

- X Made Buccaneers debut at New Orleans (9/13), catching a two-yard pass.
- X Against Carolina (9/20), caught five passes for 26 yards.
- X Rushed for 32 yards on four carries (8.0 avg.) against Minnesota (12/13).
- X Caught three passes for 32 yards in a Buccaneers win at Atlanta (12/20).
- X Inactive against Atlanta (1/3/21) and at Washington (1/9/21).

#### **COLLEGE:**

- X Started 22-of-25 career games at Pittsburgh, totaling 2,816 rushing yards on 584 carries and 35 touchdowns.
- X Caught 65 passes for 549 yards and one touchdown in his collegiate career.
- X His 36 total touchdowns topped the previous NCAA record for freshmen and sophomore of 32 by fellow Pitt Panther Larry Fitzgerald.
- X McCoy's 2,816 rushing yards ranks fourth in school history, joining Tony Dorsett and Curvin Richards as the only players to achieve multiple 1,000-yard rushing seasons.
- X Second-team All-America honors in 2008 after rushing for 1,488 yards and 21 touchdowns, which was good for second-most in school history behind Tony Dorsett's 22 touchdown season in 1976.

### 2009-20 NFL RUSHING TD LEADERS

Name (Cu	urrent Team)	TD

- 1. Adrian Peterson (DET)
   96

   2. LeSean McCoy (TB)
   73
- 3. Marshawn Lynch (Free Agent) 70
- 3. Cam Newton (NE) 70
- 5. Todd Gurley (ATL)

# 2009-20 NFL RUSHING YARD LEADERS

67

Yards
11,719
11,559
11,102
8,558
8,423

# 2009-20 NFL SCRIMMAGE TD LEADERS

Name (Current Team)	TD
1. Adrian Peterson (DET)	101
2. LeSean McCoy (TB)	89
3. Rob Gronkowski (TB)	87
4. Jimmy Graham (CHI)	82
5. Antonio Brown (TB)	79
5. Todd Gurley (ATL)	79

### 2009-20 NFL SCRIMMAGE YARD LEADERS

Name (Current Team)	Yards
1. LeSean McCoy (TB)	15,000
2. Frank Gore (NYJ)	14,119
3. Adrian Peterson (WAS)	13,792
4. Julio Jones (ATL)	13,014
5. Matt Forte (Retired)	12,753

- X Named the Big East Offensive Player of the Year by the media and was the team's MVP.
- X McCoy's 35 rushing touchdowns in his sophomore season was the highest output by a player in program history, passing Dorsett's 24 in 1973-74.
- X Tallied six 100-yard games in 2008 and scored a touchdown in all but two games.
- Freshman All-American X Unanimous in 2007 after breaking the Big East freshman record with 1,328 rushing vards.
- X Broke Dorsett's program freshman record with 14 rushing touchdowns.

#### **PERSONAL:**

X Attended Bishop McDevitt High School (Pa.) where he finished as the state's ninth all-time leading rusher with 6,640 vards and 75 touchdowns.

- X Twice named the AP Pennsylvania Class AAAA All-State first-team and won player of the year honors as a junior.
- X Selected to the All-American Bowl, an All-Star game featuring the nation's top 80 high school players at the Alamo Dome in San Antonio, Texas.
- X Launched the foundation, 'Shades of Greatness' after his grandmother lost her battle with ALS. His foundation is dedicated to helping the fight against Lou Gehrig's Disease (ALS) and provides direct support to individuals battling ALS to ensure a comfortable quality of life.
- X Majored in general studies at Pittsburgh.
- X Native of Harrisburg, Pa.
- X In 2020, supported Shades of Greatness, Inc. as part of the NFL's My Cause, My Cleats initiative.

# **MCCOY CAREER STATISTICS**

				R	USHIN	G			R	ECEIVII	NG		
YEAR	TEAM	GP	GS	ATT	YDS	AVG	LG	TD	NO.	YDS	AVG	LG	TD
2009	Philadelphia	16	4	155	637	4.1	66t	4	40	308	7.7	45	0
2010	Philadelphia	15	13	207	1,080	5.2	62	7	78	592	7.6	40	2
2011	Philadelphia	15	15	273	1,309	4.8	60	17	48	315	6.6	26	3
2012	Philadelphia	12	12	200	840	4.2	34	2	54	373	6.9	36	3
2013	Philadelphia	16	16	314	1,607	5.1	57t	9	52	539	10.4	70	2
2014	Philadelphia	16	16	312	1,319	4.2	53	5	28	155	5.5	18	0
2015	Buffalo	12	12	203	895	4.4	48t	3	32	292	9.1	22	2
2016	Buffalo	15	15	234	1,267	5.4	75t	13	50	356	7.1	41	1
2017	Buffalo	16	16	287	1,138	4.0	48t	6	59	448	7.6	39	2
2018	Buffalo	14	13	161	514	3.2	28t	3	34	238	7.0	24	0
2019	Kansas City	13	9	101	465	4.6	39	4	28	181	6.5	23	1
2020	Tampa Bay	10	0	10	31	3.1	14	0	15	101	6.7	15	0
NFL Tota	als	169	141	2,457	11,102	4.5	75	73	518	3,898	7.5	70	16
POSTSE	ASON			R	USHIN	G			R	ECEIVII	NG		
YEAR	TEAM	GP	GS	ATT	YDS	AVG	LG	TD	NO.	YDS	AVG	LG	TD
2009	Philadelphia	1	0	5	24	4.8	14	0	1	9	9.0	9	0
2010	Philadelphia	1	1	12	46	3.8	9	0	4	36	9.0	16	0
2013	Philadelphia	1	1	21	77	3.7	11	1	4	15	3.8	7	0
2017	Buffalo	1	1	19	75	3.9	25	0	6	44	7.3	16	0
2019	Kansas City	1	0	0	0	0.0	0	0	0	0	0.0	0	0
NFL Tota	als	5	3	57	222	3.9	25	1	9	104	6.9	16	0

#### **NFL** Totals

#### SINGLE-GAME HIGHS

Receptions: 12, vs. Washington, 10/3/10 (w/Philadelphia) Receiving Yards: 114, vs. San Diego, 9/15/13 (w/ Philadelphia)

Receiving TDs: 1, 16 times, last vs. Baltimore, 9/10/19 (w/Kansas Citv)

Rushing Yards: 217, vs. Detroit, 12/8/13 (w/Philadelphia) Rushing TDs: 3, three times, last vs. San Francisco, 10/16/16 (w/Buffalo) 38 career 100-yard rushing games

# ADDITIONAL STATS

Fumbles-Lost: 3-2 in 2019; 3-1 in 2017; 3-0 in 2016; 2-2 in 2015; 4-3 in 2014; 1-1 in 2013; 4-3 in 2012; 1-1 in 2011; 2-1 in 2010; 2-1 in 2009 Fumble Recoveries: 9: 1 in 2019; 1 in 2017; 1 in 2016; 2 in 2015; 2 in 2012; 1 in 2010; 1 in 2009 Misc. Tackles: 8 - 1 in 2017; 1 in 2014; 1 in 2013; 1 in 2012; 2 in 2011; 1 in 2010; 1 in 2009

# **MCCOY'S GAME-BY-GAME STATISTICS**

2020				RUSHING	RECEIVING						
DATE	OPP	ATT	YDS	AVG	LG	TD	NO	YDS	AVG	LG	TD
Sept. 13	@NO	0	0	-	-	0	1	2	2.0	2	0
Sept. 20	CAR	1	-5	-5.0	-5	0	5	26	5.2	7	0
Sept. 27	@DEN	0	0	-	-	0	2	24	12.0	15	0
Oct. 4	LAC	1	3	3.0	3	0	1	3	3.0	3	0
Oct. 8	@CHI					Inactive					
Oct. 18	GB	4	1	0.3	2	0	1	6	6.0	6	0
Oct. 25	@LV	0	0	-	-	0	0	0	-	-	0
Nov. 2	@NYG				0	Did Not Pla	ау				
Nov. 8	NO				0	Did Not Pla	ау				
Nov. 15	@CAR	0	0	-	-	0	0	0	-	-	0
Nov. 23	LAR				0	Did Not Pla	ау				
Nov. 29	KC	0	0	-	-	0	0	0	-	-	0
Dec. 13	MIN	4	32	8.0	14	0	1	3	3.0	3	0
Dec. 20	@ATL	0	0	-	-	0	3	32	10.7	14	0
Dec. 27	@DET	0	0	-	-	0	1	5	5.0	5	0
Jan. 3	ATL					Inactive					
TOTALS		10	31	3.1	14	0	15	0	6.7	15	0

<b>2019</b> (v	V/KANS/	AS CITY	<b>()</b> I	RUSHING	a			R	ECEIVIN	IG	
DATE	OPP	ATT	YDS	AVG	LG	TD	NO	YDS	AVG	LG	TD
Sept. 8	@JAC	11	16	1.5	9	0	1	10	10.0	10	1
Sept. 15	@OAK	17	90	5.3	33	1	2	4	2.0	3	0
Sept. 22	BAL	18	68	3.8	17	0	2	36	18.0	22	0
Sept. 29	@DET	16	112	7.0	48	1	2	7	3.5	14	0
Oct. 6	IND	19	112	5.9	16	0	5	47	9.4	17	0
Oct. 13	HOU	20	82	4.1	27	1	6	41	6.8	11	0
Oct. 17	@DEN	19	70	3.7	12	0	3	31	10.3	17	1
Oct. 27	GB	21	112	5.3	32	0	0	0	0.0	0	0
Nov. 3	MIN	20	74	3.7	24	0	4	35	8.8	10	0
Nov. 10	@TEN	10	29	2.9	10	0	1	8	8.0	8	0
Nov. 18	@LAC	7	29	4.1	8	1	4	28	7.0	16	0
Dec. 1	OAK	5	10	2.0	6	1	3	20	6.7	9	0
Dec. 8	@NE	11	39	3.6	13	0	1	4	4.0	4	0
Dec. 15	DEN	6	16	2.7	10	0	0	0	0.0	0	0
Dec. 22	@CHI					Inactive					
Dec. 29	LAC	0	0	0.0	0	0	0	0	0.0	0	0
TOTALS		34	271	8.0	17	1	101	465	4.6	39	4
PLAYOFF	S										
DATE	OPP	ATT	YDS	AVG	LG	TD	NO	YDS	AVG	LG	TD
Jan. 12	HOU	0	0	0.0	0	0	0	0	0.0	0	0
Jan. 19	TEN					Inactive					
Feb. 2	SF					Inactive					
TOTALS		0	0	0.0	0	0	0	0	0.0	0	0

2018 (	N/BUFFA			RUSHIN	G		RECEIVING						
DATE	OPP	ATT	YDS	AVG	LG	TD	NO	YDS	AVG	LG	TD		
Sept. 9	@BAL	7	22	3.1	12	0	1	-1	-1.0	-1	0		
Sept. 16	LAC	9	39	4.3	27	0	4	29	7.3	9	0		
Sept. 23	@MIN					Inactive							
Sept. 30	@GB	5	24	4.8	11	0	3	13	4.3	7	0		
Oct. 7	TEN	24	85	3.5	16	0	2	23	11.5	13	0		
Oct. 14	@HOU	16	73	4.6	14	0	3	21	7.0	22	0		
Oct. 21	@IND	2	1	0.5	1	0	0	0	0.0	0	0		
Oct. 29	NE	12	13	1.1	12	0	6	82	13.7	24	0		
Nov. 4	CHI	10	10	1.0	4	0	4	19	4.8	8	0		
Nov. 11	@NYJ	26	113	4.4	28	2	1	5	5.0	5	0		
Nov. 25	JAC	17	46	2.7	7	0	1	7	7.0	7	0		
Dec. 2	@MIA	15	52	3.5	18	0	4	12	3.0	11	0		
Dec. 9	NYJ	2	1	0.5	1	0	0	0	0.0	0	0		
Dec. 16	DET					Inactive							
Dec. 23	@NE	6	9	1.5	5	0	3	10	3.3	7	0		
Dec. 30	MIA	10	26	2.6	9	1	2	18	9.0	9	0		
TOTALS		161	514	3.2	28	3	34	238	7.0	24	0		

2017 (v	V/BUFFA	LO)		RUSHIN	<b>017 (W/BUFFALO)</b> RUSHING									
DATE	OPP	ATT	YDS	AVG	LG	TD	NO	YDS	ECEIVIN AVG	LG	TD			
Sept. 10	NYJ	22	110	5.0	27	0	5	49	9.8	21	0			
Sept. 17	@CAR	12	9	0.8	6	0	6	34	5.7	11	0			
Sept. 24	DEN	14	21	1.5	7	0	7	48	6.9	15	0			
Oct. 1	@ATL	20	76	3.8	8	0	3	32	10.7	17	0			
Oct. 8	@CIN	19	63	3.3	14	0	6	26	4.3	7	0			
Oct. 22	TB	23	91	4.0	23	2	5	31	6.2	12	0			
Oct. 29	OAK	27	151	5.6	48	1	6	22	3.7	12	0			
Nov. 2	@NYJ	12	25	2.1	13	0	0	0	0.0	0	0			
Nov. 12	NO	8	49	6.1	36	0	3	11	3.7	6	0			
Nov. 19	@LAC	13	114	8.8	37	1	1	12	12.0	12	1			
Nov. 26	@KC	22	49	2.2	14	0	4	30	7.5	24	0			
Dec. 3	NE	15	93	6.2	18	0	2	9	4.5	6	0			
Dec. 10	IND	32	156	4.9	25	1	0	0	0.0	0	0			
Dec. 17	MIA	20	50	2.5	14	1	4	46	11.5	16	1			
Dec. 24	@NE	17	71	4.2	18	0	5	76	15.2	39	0			
Dec. 31	@MIA	11	10	0.9	5	0	2	22	11.0	18	0			
TOTALS		287	1,138	3.9	48	6	59	448	7.6	39	2			
PLAYOFF	S													
DATE	OPP	ATT	YDS	AVG	LG	TD	NO	YDS	AVG	LG	TD			
Jan. 7	@JAC	6	44	7.3	16	0	19	75	3.9	25	0			
TOTALS		6	44	7.3	16	0	19	75	3.9	25	0			

2016 (v	W/BUFFA	ALO)	E F	RUSHING	3		RECEIVING					
DATE	OPP	ATT	YDS	AVG	LG	TD	NO	YDS	AVG	LG	TD	
Sept. 11	@BAL	16	58	3.6	16	1	4	12	3.0	5	0	
Sept. 15	NYJ	15	59	3.9	24	0	4	31	7.8	10	0	
Sept. 25	ARI	17	110	6.5	24	2	3	6	2.0	3	0	
Oct. 2	@NE	19	70	3.7	9	0	6	38	6.3	13	1	
Oct. 9	@LAR	18	150	8.3	53	0	2	8	4.0	5	0	
Oct. 16	SF	19	140	7.4	38	3	1	2	2.0	2	0	
Oct. 23	@MIA	8	11	1.4	4	0	0	0	0.0	0	0	
Oct. 30	NE					Inactive						
Nov. 7	@SEA	21	85	4.1	15	0	4	35	8.8	15	0	
Nov. 20	@CIN	5	33	6.6	21	1	2	12	6.0	8	0	
Nov. 27	JAC	19	103	5.4	75	2	2	31	15.5	25	0	
Dec. 4	@OAK	17	130	7.7	54	0	7	61	8.7	16	0	
Dec. 11	PIT	12	27	2.3	9	1	6	81	13.5	41	0	
Dec. 18	CLE	19	153	8.1	24	2	3	16	5.3	14	0	
Dec. 24	MIA	24	128	5.3	19	1	5	17	3.4	7	0	
Jan. 1	@NYJ	5	10	2.0	4	0	1	6	6.0	6	0	
TOTALS		234	1.267	5.4	75	13	50	356	7.1	41	1	

<b>2015 (</b> \	N/BUFFA	LO)		RUSHIN	G			R	ECEIVIN	G	
DATE	OPP	ATT	YDS	AVG	LG	TD	NO	YDS	AVG	LG	TD
Sept. 13	IND	17	41	2.4	16	0	3	46	15.3	22	0
Sept. 20	NE	15	89	5.9	18	0	3	27	9.0	11	0
Sept. 27	@MIA	11	16	1.5	9	0	1	10	10.0	10	1
Oct. 4	NYG					Inactive					
Oct. 11	@TEN					Inactive					
Oct. 18	CIN	17	90	5.3	33	1	2	4	2.0	3	0
Oct. 25	@JAC	18	68	3.8	17	0	2	36	18.0	22	0
Nov. 8	MIA	16	112	7.0	48	1	2	7	3.5	14	0
Nov. 12	@NYJ	19	112	5.9	16	0	5	47	9.4	17	0
Nov. 23	@NE	20	82	4.1	27	1	6	41	6.8	11	0
Nov. 29	@KC	19	70	3.7	12	0	3	31	10.3	17	1
Dec. 6	HOU	21	112	5.3	32	0	0	0	0.0	0	0
Dec. 13	@PHI	20	74	3.7	24	0	4	35	8.8	10	0
Dec. 20	@WAS	10	29	2.9	10	0	1	8	8.0	8	0
Dec. 27	DAL					Inactive					
Jan. 3	NYJ					Inactive					
TOTALS		32	292	9.1	22	2	203	895	4.4	48	3

<b>2014 (</b> \				RUSHING					ECEIVIN		
DATE	OPP	ATT	YDS	AVG	LG	TD	NO	YDS	AVG	LG	TD
Sept. 7	JAC	21	74	3.5	19	0	6	41	6.8	12	0
Sept. 15	@IND	19	79	4.2	21	1	4	23	5.8	12	0
Sept. 21	WAS	19	22	1.2	9	0	0	0	0.0	0	0
Sept. 28	@SF	10	17	1.7	5	0	0	0	0.0	0	0
Oct. 5	STL	24	81	3.4	19	0	4	5	1.3	7	0
Oct. 12	NYG	22	149	6.8	28	0	2	5	2.5	3	0
Oct. 26	@ARI	20	83	4.2	13	0	3	14	4.7	8	0
Nov. 2	@HOU	24	117	4.9	26	0	1	6	6.0	6	0
Nov. 10	CAR	12	19	1.6	6	1	1	-2	-2.0	-2	0
Nov. 16	@GB	23	88	3.8	13	0	1	18	18.0	18	0
Nov. 23	TEN	21	130	6.2	53	1	1	1	1.0	1	0
Nov. 27	@DAL	25	159	6.4	38	1	0	0	0.0	0	0
Dec. 7	SEA	17	50	2.9	10	0	0	0	0.0	0	0
Dec. 14	DAL	16	64	4.0	14	0	1	1	1.0	1	0
Dec. 20	@WAS	22	88	4.0	22	1	3	28	9.3	18	0
Dec. 28	@NYG	17	99	5.8	23	0	1	15	15.0	15	0
TOTALS		312	1,319	4.2	53	5	28	155	5.5	18	0


2013 (v	V/PHILAI	DELPH	IA) I	RUSHING	3			R	ECEIVIN	G	
DATE	OPP	ATT	YDS	AVG	LG	TD	NO	YDS	AVG	LG	TD
Sept. 9	@WAS	31	184	5.9	34	1	1	5	5.0	5	0
Sept. 15	SD	11	53	4.8	17	0	5	114	22.8	70	0
Sept. 19	KC	20	158	7.9	41	1	0	0	0.0	0	0
Sept. 29	@DEN	16	73	4.6	15	0	1	21	21.0	21	0
Oct. 6	@NYG	20	46	2.3	17	1	6	46	7.7	12	0
Oct. 13	@TB	25	116	4.6	19	0	2	55	27.5	44	0
Oct. 20	DAL	18	55	3.1	10	0	6	26	4.3	12	0
Oct. 27	NYG	15	48	3.2	9	0	4	17	4.3	7	0
Nov. 3	@OAK	12	44	3.7	17	0	4	36	9.0	25	1
Nov. 10	@GB	25	155	6.2	30	0	1	6	6.0	6	0
Nov. 17	WAS	20	77	3.9	16	2	4	73	18.3	49	0
Dec. 1	ARI	19	79	4.2	19	0	5	36	7.2	19	0
Dec. 8	DET	29	217	7.5	57	2	1	4	4.0	4	0
Dec. 15	@MIN	8	38	4.8	16	0	5	68	13.6	24	0
Dec. 22	CHI	18	133	7.4	19	2	6	29	4.8	16	0
Dec. 29	@DAL	27	131	4.9	20	0	1	3	3.0	3	1
TOTALS		314	1,607	5.1	57	9	52	539	10.4	49	2
PLAYOFF	S										
DATE	OPP	ATT	YDS	AVG	LG	TD	NO	YDS	AVG	LG	TD
Jan. 4	NO	21	77	3.7	11	1	4	15	3.8	7	0
TOTALS		21	77	3.7	11	1	4	15	3.8	7	0

2012 (	N/PHILA	DELPH	IA)	RUSHING	<b>)</b>			R	ECEIVIN	G	
DATE	OPP	ATT	YDS	AVG	LG	TD	NO	YDS	AVG	LG	TD
Sept. 9	@CLE	20	110	5.5	22	0	6	26	4.3	10	0
Sept. 16	BAL	25	81	3.2	20	1	2	8	4.0	5	0
Sept. 23	@ARI	13	70	5.4	14	0	3	8	2.7	5	0
Sept. 30	NYG	23	123	5.4	34	0	3	17	5.7	12	0
Oct. 7	@PIT	16	53	3.3	10	0	4	27	6.8	15	1
Oct. 14	DET	14	22	1.6	11	0	7	26	3.7	17	1
Oct. 28	ATL	16	45	2.8	10	1	3	22	7.3	11	1
Nov. 5	@NO	19	119	6.3	34	0	2	14	7.0	14	0
Nov. 11	DAL	16	82	5.1	23	0	4	20	5.0	12	0
Nov. 18	@WAS	15	45	3.0	9	0	6	67	11.2	25	0
Nov. 26	CAR					Inactive					
Dec. 2	@DAL					Inactive					
Dec. 9	@TB					Inactive					
Dec. 13	CIN					Inactive					
Dec. 23	WAS	13	45	3.5	8	0	9	77	8.6	21	0
Dec. 30	@NYG	10	45	4.5	14	0	5	61	12.2	36	0
TOTALS		200	840	4.2	34	2	54	373	6,9	36	3

2011 (v	V/PHILAC	DELPH	IA) F	RUSHING	3			R	ECEIVIN	G	
DATE	OPP	ATT	YDS	AVG	LG	TD	NO	YDS	AVG	LG	TD
Sept. 11	@STL	15	122	8.1	49	1	2	15	7.5	8	1
Sept. 18	@ATL	18	95	5.3	23	2	4	21	5.3	10	0
Sept. 25	NYG	24	128	5.3	21	1	3	13	4.3	9	0
Oct. 2	SF	9	18	2.0	5	0	6	34	5.7	15	1
Oct. 9	@BUF	11	80	7.3	32	1	4	27	6.8	16	0
Oct. 16	@WAS	28	126	4.5	21	1	2	13	6.5	10	0
Oct. 30	DAL	30	185	6.2	34	2	2	15	7.5	16	0
Nov. 7	CHI	16	71	4.4	33	1	5	46	9.2	13	0
Nov. 13	ARI	14	81	5.8	29	1	3	12	4.0	9	0
Nov. 20	@NYG	23	113	4.9	60	0	3	2	0.7	3	0
Nov. 27	NE	10	31	3.1	22	1	4	30	7.5	11	0
Dec. 1	@SEA	17	84	4.9	20	1	4	49	12.3	24	1
Dec. 11	@MIA	27	38	1.4	11	2	3	33	11.0	26	0
Dec. 18	LIN	18	102	5.7	33	3	2	-5	-2.5	1	0
Dec. 24	@DAL	13	35	2.7	11	0	1	10	10.0	10	0
Jan. 1	WAS					Inactive					
TOTALS		273	1.309	4.8	60	17	48	315	6,6	26	2

<b>2010</b> (\	N/PHILA	DELPH	IA)	RUSHING	3			R	ECEIVIN	G	
DATE	OPP	ATT	YDS	AVG	LG	TD	NO	YDS	AVG	LG	TD
Sept. 12	GB	7	35	5.0	12	1	5	47	9.4	27	0
Sept. 19	@DET	16	120	7.5	46	3	4	8	2.0	8	0
Sept. 26	@JAC	11	54	4.9	18	0	2	7	3.5	5	0
Oct. 3	WAS	16	64	4.0	12	0	12	110	9.2	31	0
Oct. 10	@SF	18	92	5.1	29	1	5	46	9.2	17	0
Oct. 17	ATL	21	64	3.1	9	0	4	21	5.3	13	0
Oct. 24	@TEN	16	48	3.0	8	0	6	54	9.0	11	0
Nov. 7	IND	16	95	5.9	62	0	3	8	2.7	5	0
Nov. 15	@WAS	11	43	3.9	9	0	5	51	10.2	27	1
Nov. 21	NYG	14	111	7.9	50	1	5	29	5.8	17	0
Nov. 28	@CHI	10	53	5.3	18	0	8	67	8.4	21	0
Dec. 2	HOU	12	44	3.7	13	1	8	86	10.8	40	1
Dec. 12	@DAL	16	149	9.3	56	0	3	4	1.3	6	0
Dec. 19	@NYG	10	64	6.4	20	0	4	13	3.3	5	0
Dec. 28	MIN	13	44	3.4	10	0	4	41	10.3	28	0
Jan. 2	DAL					Inactive					
TOTALS		207	1,080	5.2	62	7	78	592	7.6	40	2
PLAYOFF	s										
DATE	OPP	ATT	YDS	AVG	LG	TD	NO	YDS	AVG	LG	TD
Jan. 9	GB	12	46	3.8	9	0	4	36	9.0	16	0
TOTALS		12	46	3.8	9	0	4	36	9,0	16	0

<b>2009</b> (	W/PHILA	DELPH	IIA)	RUSHIN	G			R	ECEIVIN	G	
DATE	OPP	ATT	YDS	AVG	LG	TD	NO	YDS	AVG	LG	TD
Sept. 13	@CAR	9	46	5.1	11	0	1	1	1.0	1	0
Sept. 20	NO	5	18	3.6	11	0	4	37	9.3	19	0
Sept. 27	KC	20	84	4.2	15	1	1	9	9.0	9	0
Oct. 11	TB	6	14	2.3	9	0	2	15	7.5	10	0
Oct. 18	@OAK	5	13	2.6	8	0	0	0	0.0	0	0
Oct. 26	@WAS	14	37	2.6	11	0	5	30	6.0	15	0
Nov. 1	NYG	11	82	7.5	66	1	2	10	5.0	16	0
Nov. 8	DAL	13	54	4.2	17	0	5	61	12.2	45	0
Nov. 15	@SD	3	5	1.7	5	0	3	18	6.0	8	0
Nov. 22	@CHI	20	99	5.0	17	1	0	0	0.0	0	0
Nov. 29	WAS	17	76	4.5	19	0	4	25	6.3	8	0
Dec. 6	@ATL	6	2	0.3	4	0	3	24	8.0	14	0
Dec. 13	@NYG	10	28	2.8	11	0	4	26	6.5	10	0
Dec. 20	SF	9	48	5.3	8	1	3	8	2.7	11	0
Dec. 27	DEN	6	27	4.5	11	0	1	39	39.0	39	0
Jan. 3	@DAL	1	4	4.0	4	0	2	5	2.5	9	0
TOTALS		207	1,080	5.2	62	7	78	592	7.6	40	2
PLAYOFF	S										
DATE	OPP	ATT	YDS	AVG	LG	TD	NO	YDS	AVG	LG	TD
Jan. 9	@DAL	5	24	4.8	14	0	1	9	9.0	9	0
TOTALS		5	24	4.8	14	0	1	9	9.0	9	0




X Joined Tampa Bay on October 20, 2020 in a trade with the New York Giants.

#### **ORIGINALLY ENTERED NFL:**

X Originally entered the NFL as a college free agent with the Pittsburgh Steelers on April 27, 2009.

#### **CAREER HIGHLIGHTS:**

- X Played with the Pittsburgh Steelers (2009-15) and New York Jets (2016-20) before joining the Buccaneers.
- X Has played in 151 career regular season games, with 90 starts, totaling 264 tackles (42 for loss), 12.5 sacks, three forced fumbles, two fumble recoveries and two passes defensed.
- X Has started two-of-four postseason contests he has played in, recording eight tackles (one for loss).
- X In his career, has been a part defenses that have finished in the top 10 in rushing average against six different times.
- X During his time with the Jets, New York allowed the second-lowest rushing average in the league (3.95).
- X While a member of the Steelers defense, Pittsburgh led the league in rushing yards allowed per game (92.9) and ranked fourth in yards allowed per carry (3.88).
- X Selected by teammates for the Dennis Byrd Most Inspirational Player Award from 2017-19 (co-winner in 2017), becoming the first three-time recipient of the award in Jets history.
- X Posted a single-game career high of 2.0 sacks against Cincinnati (9/11/16).



- X Recorded a career-high six tackles twice: at Baltimore (9/11/14) and vs. Tennessee (9/8/13).
- X Tallied first career forced fumble vs. Philadelphia (10/7/12).
- X Registered first career fumble recovery at Tennessee (9/19/10).

#### **2020 HIGHLIGHTS:**

- X Spent the first six weeks of the season with the New York Jets before joining Tampa Bay in a trade.
- X Made Buccaneers debut at Las Vegas (10/25), recording five tackles and helping limit the Raiders to 76 rushing yards on 24 carries (3.2 avg.).
- X On Monday Night Football at New York Giants (11/2), recorded one tackle.
- X Tallied three tackles against New Orleans (11/8).
- X Recorded three tackles (one for loss) at Carolina (11/15), and was part of a defense that held the Panthers to just 187 net yards of offense, including just 35 yards in the second half - the fewest allowed by a Buccaneers defense in the second half dating back to at least 2000.
- X Notched one tackle against L.A. Rams (11/23).
- X Registered two tackles against Kansas City (11/29).
- X Tallied one tackle in a win against Minnesota (12/13).
- X Played in a reserve role in a win at Atlanta (12/20).
- X Notched one tackle at Detroit (12/26). Was part of a defense that held the Lions to just 186 yards of offense - the lowest total allowed by a Buccaneers defense since 2010.

# **MCLENDON'S CAREER STATISTICS**

																		ST	
				Ta	ickl	es				INT					umbl		Т		des
Year	Team	GP	GS	<u> </u>	S	Α	Sk	Yds	No	Yds	Lg	TD	PD	FF	FR	Yds	Т	s	Α
2010	Pittsburgh	7	0	2	2	0	0.0	0.0	0	0	0	0	0	0	1	0	0	0	0
2011	Pittsburgh	14	1	13	9	4	1.0	5.5	0	0	0	0	0	0	0	0	0	0	0
2012	Pittsburgh	16	0	7	4	3	2.0	7.5	0	0	0	0	0	1	0	0	0	0	0
2013	Pittsburgh	14	10	33	20	13	0.0	0.0	0	0	0	0	0	1	0	0	0	0	0
2014	Pittsburgh	12	11	21	12	9	1.0	7.0	0	0	0	0	0	0	0	0	0	0	0
2015	Pittsburgh	16	9	14	11	3	1.0	9.0	0	0	0	0	1	0	0	0	0	0	0
2016	N.Y. Jets	11	9	28	20	8	3.5	16.5	0	0	0	0	0	1	0	0	0	0	0
2017	N.Y. Jets	16	14	46	30	16	1.5	7.5	0	0	0	0	0	0	0	0	0	0	0
2018	N.Y. Jets	16	14	34	21	13	0.0	0.0	0	0	0	0	1	0	0	0	0	0	0
2019	N.Y. Jets	16	16	36	21	15	2.5	23.0	0	0	0	0	0	0	1	0	0	0	0
2020	N.Y. Jets	15	6	31	15	16	0.0	0.0	0	0	0	0	0	0	0	0	0	0	0
NFL To	otals	153	90	265	165	100	12.5	76.0	0	0	0	0	2	3	2	0	0	0	0
PLAY	DFFS																		
																		ST	
				Ta	ackl	es				INT					umbl	es	Т	ack	les
Year	Team	GP	GS	Т	S	Α	Sk	Yds	No	Yds	Lg	TD	PD	FF	FR	Yds	Т	S	Α
2011	Pittsburgh	1	0	3	2	1	0	0	0	0	0	0	0	0	0	0	0	0	0
2014	Pittsburgh	1	1	1	0	1	0	0	0	0	0	0	0	0	0	0	0	0	0
	مامور بما محدا	2	1	4	4	0	0	0	0	0	0	0	0	0	0	0	0	0	0
2015	2015 Pittsburgh			-	-	0	0	0	0	0	0	0	0	0	0	0	U	U	0

#### **SINGLE-GAME HIGHS**

 Tackles: 6, twice, last at Baltimore, 9/11/14 (w/Pittsburgh)

 Sacks: 2.0, vs. Cincinnati, 9/11/16 (w/N.Y. Jets)

 Forced Fumbles: 1, three times, last at Miami, 11/6/16 (w/N.Y. Jets)

 Fumble Recoveries: 1, twice, last vs. Buffalo, 9/8/19 (w/N.Y. Jets)

# **MCLENDON'S GAME-BY-GAME STATISTICS**

2020																		ST	
		TA	СКІ	.ES					IN'	TERC	EPT	<b>ION</b>	5	FU	MB	LES	TA	CKL	ES
DATE	OPP	Т	S	Α	TFL	SK	YDS	QH	NO	YDS	LG	TD	PD	FF	FR	YDS	Т	S	Α
Sept. 13	@BUF*	1	1	0	0	0.0	0.0	0	0	0	0	0	0	0	0	0	0	0	0
Sept. 20	SF*	4	2	2	0	0.0	0.0	0	0	0	0	0	0	0	0	0	0	0	0
Sept. 27	@IND*	З	3	0	0	0.0	0.0	0	0	0	0	0	0	0	0	0	0	0	0
Oct. 1	DEN*	2	1	1	0	0.0	0.0	0	0	0	0	0	0	0	0	0	0	0	0
Oct. 8	ARI*	0	0	0	0	0.0	0.0	0	0	0	0	0	0	0	0	0	0	0	0
Oct. 18	@MIA*	4	1	З	0	0.0	0.0	0	0	0	0	0	0	0	0	0	0	0	0
Oct. 25	@LV	5	З	2	1	0.0	0.0	0	0	0	0	0	0	0	0	0	0	0	0
Nov. 2	@NYG	1	1	0	0	0.0	0.0	0	0	0	0	0	0	0	0	0	0	0	0
Nov. 8	NO	З	0	З	0	0.0	0.0	0	0	0	0	0	0	0	0	0	0	0	0
Nov. 15	@CAR	3	1	2	1	0.0	0.0	0	0	0	0	0	0	0	0	0	0	0	0
Nov. 23	LAR	1	1	0	0	0.0	0.0	0	0	0	0	0	0	0	0	0	0	0	0
Nov. 29	KC	2	1	1	0	0.0	0.0	0	0	0	0	0	0	0	0	0	0	0	0
Dec. 13	MIN	1	0	1	0	0.0	0.0	0	0	0	0	0	0	0	0	0	0	0	0
Dec. 20	@ATL	0	0	0	0	0.0	0.0	0	0	0	0	0	0	0	0	0	0	0	0
Dec. 27	@DET	1	0	1	0	0.0	0.0	0	0	0	0	0	0	0	0	0	0	0	0
Jan. 3	ATL								serve	/COVII	D								
TOTALS		31	15	16	1	0.0	0.0	0	0	0	0	0	0	0	0	0	0	0	0
*Games playe	ed with N.Y.	Jets																	

<b>2019</b> (	W/N.Y. J	JET	S)												ST				
			СКІ							TERC					MB			CKL	
DATE	OPP	Т	S	Α	TFL	SK	YDS	QН	NO	YDS	LG	TD	PD	FF	FR	YDS	<u> </u>	S	<u>A</u>
Sept. 8	BUF	1	0	1	0	0	0	0	0	0	0	0	0	0	1	0	0	0	0
Sept. 16	CLE	5	1	4	0	0	0	0	0	0	0	0	0	0	0	0	0	0	0
Sept. 22	@NE	2	2	0	2	0	0	1	0	0	0	0	0	0	0	0	0	0	0
Oct. 6	@PHI	З	2	1	1	1	8	1	0	0	0	0	0	0	0	0	0	0	0
Oct. 13	DAL	1	1	0	0	0	0	0	0	0	0	0	0	0	0	0	0	0	0
Oct. 21	NE	2	1	1	1	0	0	0	0	0	0	0	0	0	0	0	0	0	0
Oct. 27	@JAC	0	0	0	0	0	0	1	0	0	0	0	0	0	0	0	0	0	0
Nov. 3	@MIA	2	2	0	1	0	0	1	0	0	0	0	0	0	0	0	0	0	0
Nov. 10	NYG	З	2	1	0	0.5	5	1	0	0	0	0	0	0	0	0	0	0	0
Nov. 17	@WAS	1	1	0	0	0	0	0	0	0	0	0	0	0	0	0	0	0	0
Nov. 24	OAK	1	1	0	1	0	0	0	0	0	0	0	0	0	0	0	0	0	0
Dec. 1	@CIN	З	1	2	1	1	10	1	0	0	0	0	0	0	0	0	0	0	0
Dec. 8	MIA	З	2	1	1	0	0	1	0	0	0	0	0	0	0	0	0	0	0
Dec. 12	@BAL	4	2	2	0	0	0	0	0	0	0	0	0	0	0	0	0	0	0
Dec. 22	PIT	З	1	2	0	0	0	0	0	0	0	0	0	0	0	0	0	0	0
Dec. 29	@BUF	2	2	0	2	0	0	0	0	0	0	0	0	0	0	0	0	0	0
TOTALS		36	21	15	10	2.5	23	7	0	0	0	0	0	0	1	0	0	0	0

<b>2018</b> (	<b>W/N.Y.</b> .	JET	S)												ST				
				LES					IN'	TERC	EPT	ION	5	FU	IMB	LES	TA	CKL	ES
DATE	OPP	Т	S	Α	TFL	SK	YDS	QH	NO	YDS	LG	TD	PD	FF	FR	YDS	т	S	Α
Sept. 10	@DET	з	1	2	0	0	0	0	0	0	0	0	0	0	0	0	0	0	0
Sept. 16	MIA	3	2	1	1	0	0	0	0	0	0	0	0	0	0	0	0	0	0
Sept. 20	@CLE	2	0	2	0	0	0	0	0	0	0	0	1	0	0	0	0	0	0
Sept. 30	@JAC	2	2	0	0	0	0	0	0	0	0	0	0	0	0	0	0	0	0
Oct. 7	DEN	2	2	0	0	0	0	0	0	0	0	0	0	0	0	0	0	0	0
Oct. 14	IND	2	2	0	1	0	0	0	0	0	0	0	0	0	0	0	0	0	0
Oct. 21	MIN	З	1	2	0	0	0	0	0	0	0	0	0	0	0	0	0	0	0
Oct. 28	@CHI	1	0	1	0	0	0	0	0	0	0	0	0	0	0	0	0	0	0
Nov. 4	@MIA	2	2	0	0	0	0	0	0	0	0	0	0	0	0	0	0	0	0
Nov. 11	BUF	2	1	1	0	0	0	0	0	0	0	0	0	0	0	0	0	0	0
Nov. 25	NE	з	з	0	0	0	0	0	0	0	0	0	0	0	0	0	0	0	0
Dec. 2	@TEN	0	0	0	0	0	0	0	0	0	0	0	0	0	0	0	0	0	0
Dec. 9	@BUF	З	1	2	0	0	0	0	0	0	0	0	0	0	0	0	0	0	0
Dec. 15	HOU	4	з	1	1	0	0	0	0	0	0	0	0	0	0	0	0	0	0
Dec. 23	GB	1	0	1	0	0	0	0	0	0	0	0	0	0	0	0	0	0	0
Dec. 30	@NE	1	1	0	1	0	0	1	0	0	0	0	0	0	0	0	0	0	0
TOTALS		34	21	13	4	0	0	1	0	0	0	0	1	0	0	0	0	0	0

<b>2017</b> (	<b>W/N.Y.</b> J		5) CKI	.ES					IN	TERC	EPT	IONS	5	FU	IMB	LES	ТА	ST CKL	.ES
DATE	OPP	т	S	A	TFL	SK	YDS	QH	NO	YDS	LG	TD	PD	FF	FR	YDS	т	S	A
Sept. 10	@BUF	4	1	3	0	0	0	0	0	0	0	0	0	0	0	0	0	0	0
Sept. 17	@OAK	1	1	0	1	0	0	0	0	0	0	0	0	0	0	0	0	0	0
Sept. 24	MIA	1	1	0	1	0	0	0	0	0	0	0	0	0	0	0	0	0	0
Oct. 1	JAC	2	2	0	0	0	0	0	0	0	0	0	0	0	0	0	0	0	0
Oct. 8	@CLE	4	3	1	0	0	0	0	0	0	0	0	0	0	0	0	0	0	0
Oct. 15	NE	З	1	2	0	0	0	0	0	0	0	0	0	0	0	0	0	0	0
Oct. 22	@MIA	2	2	0	2	0	0	0	0	0	0	0	0	0	0	0	0	0	0
Oct. 29	ATL	5	4	1	1	0	0	0	0	0	0	0	0	0	0	0	0	0	0
Nov. 2	BUF	З	1	2	0	0.5	4.5	1	0	0	0	0	0	0	0	0	0	0	0
Nov. 12	@TB	5	3	2	0	0	0	0	0	0	0	0	0	0	0	0	0	0	0
Nov. 26	CAR	1	1	0	1	1	3	1	0	0	0	0	0	0	0	0	0	0	0
Dec. 3	KC	0	0	0	0	0	0	0	0	0	0	0	0	0	0	0	0	0	0
Dec. 11	@DEN	5	4	1	1	0	0	1	0	0	0	0	0	0	0	0	0	0	0
Dec. 17	@NO	З	З	0	0	0	0	0	0	0	0	0	0	0	0	0	0	0	0
Dec. 24	LAC	4	2	2	0	0	0	0	0	0	0	0	0	0	0	0	0	0	0
Dec. 31	@NE	3	1	2	0	0	0	0	0	0	0	0	0	0	0	0	0	0	0
TOTALS		46	30	16	7	1.5	7.5	3	0	0	0	0	0	0	0	0	0	0	0

<b>2016</b> (	<b>W/N.Y.</b>	JET	S)															ST	
			СКІ	.ES					IN	TERC	EPT	ION	S	FU	ΙМΒ	LES	TA	СКІ	.ES
DATE	OPP	т	S	Α	TFL	SK	YDS	QH	NO	YDS	LG	TD	PD	FF	FR	YDS	Т	S	Α
Sept. 11	CIN	5	5	0	3	2	14	2	0	0	0	0	0	0	0	0	0	0	0
Sept. 15	@BUF	0	0	0	0	0	0	0	0	0	0	0	0	0	0	0	0	0	0
Sept. 25	@KC	з	з	0	0	0	0	0	0	0	0	0	0	0	0	0	0	0	0
Oct. 2	SEA	з	1	2	1	0	0	1	0	0	0	0	0	0	0	0	0	0	0
Oct. 9	@PIT	З	2	1	0	0	0	0	0	0	0	0	0	0	0	0	0	0	0
Oct. 17	@ARI	з	2	1	0	0	0	0	0	0	0	0	0	0	0	0	0	0	0
Oct. 23	BAL	2	1	1	0	0	0	0	0	0	0	0	0	0	0	0	0	0	0
Oct. 30	@CLE	0	0	0	0	0	0	1	0	0	0	0	0	0	0	0	0	0	0
Nov. 6	@MIA	4	з	1	1	0	0	0	0	0	0	0	0	1	0	0	0	0	0
Nov. 13	LAR	4	З	1	2	1.5	2.5	2	0	0	0	0	0	0	0	0	0	0	0
Nov. 27	NE	1	0	1	0	0	0	0	0	0	0	0	0	0	0	0	0	0	0
Dec. 5	IND							Inju	ured F	Reserv	'e								
Dec. 11	@SF							Inju	ured F	Reserv	'e								
Dec. 17	MIA							Inju	ured F	Reserv	'e								
Dec. 24	@NE							Inju	ured F	Reserv	'e								
Jan. 1	BUF							Inju	ured F	Reserv	'e								
TOTALS		28	20	8	7	3.5	16.5	6	0	0	0	0	0	1	0	0	0	0	0

<b>2015</b> (	W/PITT	SBI	URG	iH)														ST	
			СКІ						IN	TERC	EPT	ION	S	FU	ΙМΒ	LES	TA	CKL	.ES
DATE	OPP	т	S	Α	TFL	SK	YDS	QH	NO	YDS	LG	TD	PD	FF	FR	YDS	Т	S	Α
Sept. 10	@NE	2	1	1	0	0	0	1	0	0	0	0	0	0	0	0	0	0	0
Sept. 20	SF	1	1	0	0	0	0	0	0	0	0	0	0	0	0	0	0	0	0
Sept. 27	@STL	2	2	0	0	0	0	0	0	0	0	0	0	0	0	0	0	0	0
Oct. 1	BAL	0	0	0	0	0	0	0	0	0	0	0	0	0	0	0	0	0	0
Oct. 12	@SD	0	0	0	0	0	0	0	0	0	0	0	0	0	0	0	0	0	0
Oct. 18	ARI	0	0	0	0	0	0	0	0	0	0	0	0	0	0	0	0	0	0
Oct. 25	@KC	1	1	0	0	0	0	0	0	0	0	0	0	0	0	0	0	0	0
Nov. 1	CIN	2	2	0	1	1	9	1	0	0	0	0	0	0	0	0	0	0	0
Nov. 8	OAK	0	0	0	0	0	0	0	0	0	0	0	0	0	0	0	0	0	0
Nov. 15	CLE	1	1	0	1	0	0	0	0	0	0	0	0	0	0	0	0	0	0
Nov. 29	@SEA	2	1	1	0	0	0	0	0	0	0	0	1	0	0	0	0	0	0
Dec. 6	IND	0	0	0	0	0	0	0	0	0	0	0	0	0	0	0	0	0	0
Dec. 13	@CIN	0	0	0	0	0	0	0	0	0	0	0	0	0	0	0	0	0	0
Dec. 20	DEN	1	1	0	1	0	0	0	0	0	0	0	0	0	0	0	0	0	0
Dec. 27	@BAL	1	0	1	0	0	0	0	0	0	0	0	0	0	0	0	0	0	0
Jan. 3	@CLE	1	1	0	1	0	0	0	0	0	0	0	0	0	0	0	0	0	0
TOTALS		14	11	3	4	1	9	2	0	0	0	0	1	0	0	0	0	0	0
PLAYOFI	FS																		
Jan. 9	@CIN	1	1	0	1	0.0	0.0	0	0	0	0	0	0	0	0	0	0	0	0
Jan. 17	@DEN	3	3	0	1	0.0	0.0	0	0	0	0	0	0	0	0	0	0	0	0
TOTALS		4	4	0	1	0.0	0.0	0	0	0	0	0	0	0	0	0	0	0	0

2014	W/PITT	SBI	URG	iH)														ST	
			СКІ						IN	TERC	EPT	ION	S	FU	ΙМВ	LES	TA	СКІ	.ES
DATE	OPP	т	S	Α	TFL	SK	YDS	QH	NO	YDS	LG	TD	PD	FF	FR	YDS	Т	S	Α
Sept. 7	CLE	З	з	0	1	0	0	0	0	0	0	0	0	0	0	0	0	0	0
Sept. 11	@BAL	6	2	4	1	0	0	0	0	0	0	0	0	0	0	0	0	0	0
Sept. 21	@CAR	2	2	0	2	1	7	1	0	0	0	0	0	0	0	0	0	0	0
Sept. 28	тв	з	2	1	0	0	0	0	0	0	0	0	0	0	0	0	0	0	0
Oct. 5	@JAC	0	0	0	0	0	0	0	0	0	0	0	0	0	0	0	0	0	0
Oct. 12	@CLE	0	0	0	0	0	0	0	0	0	0	0	0	0	0	0	0	0	0
Oct. 20	HOU							1	nactiv	/e									
Oct. 26	IND							1	nactiv	/e									
Nov. 2	BAL	2	1	1	0	0	0	0	0	0	0	0	0	0	0	0	0	0	0
Nov. 9	@NYJ	1	1	0	0	0	0	0	0	0	0	0	0	0	0	0	0	0	0
Nov. 17	@TEN							1	nactiv	/e									
Nov. 30	NO							1	nactiv	/e									
Dec. 7	@CIN	1	1	0	0	0	0	0	0	0	0	0	0	0	0	0	0	0	0
Dec. 14	@ATL	0	0	0	0	0	0	0	0	0	0	0	0	0	0	0	0	0	0
Dec. 21	KC	0	0	0	0	0	0	0	0	0	0	0	0	0	0	0	0	0	0
Dec. 28	CIN	з	0	з	0	0	0	0	0	0	0	0	0	0	0	0	0	0	0
TOTALS		21	12	9	4	1	7	1	0	0	0	0	0	0	0	0	0	0	0
PLAYOF	FS																		
Jan. 3	BAL	1	0	1	0	0	0	0	0	0	0	0	0	0	0	0	0	0	0
TOTALS		1	0	1	0	0	0	0	0	0	0	0	0	0	0	0	0	0	0

<b>2013</b> (	W/PITT		URG							TERC					лмв		TA	ST СКІ	50
DATE	OPP	Т	S	A	TFL	SK	YDS	QH		YDS			PD	FF		YDS	T	S	A
Sept. 8	TEN	6	2	4	0	0	0	0	0	0	0	0	0	0	0	0	0	0	0
Sept. 16	@CIN	2	0	2	0	0	0	0	0	0	0	0	0	0	0	0	0	0	0
Sept. 22	CHI	5	З	2	0	0	0	0	0	0	0	0	0	0	0	0	0	0	0
Sept. 29	MIN	4	4	0	0	0	0	0	0	0	0	0	0	0	0	0	0	0	0
Oct. 13	@NYJ	0	0	0	0	0	0	0	0	0	0	0	0	0	0	0	0	0	0
Oct. 20	BAL	з	з	0	1	0	0	0	0	0	0	0	0	0	0	0	0	0	0
Oct. 27	@OAK	4	4	0	0	0	0	0	0	0	0	0	0	0	0	0	0	0	0
Nov. 3	@NE	1	0	1	0	0	0	0	0	0	0	0	0	0	0	0	0	0	0
Nov. 10	BUF	1	1	0	0	0	0	0	0	0	0	0	0	0	0	0	0	0	0
Nov. 17	DET	2	2	0	0	0	0	0	0	0	0	0	0	1	0	0	0	0	0
Nov. 24	@CLE	0	0	0	0	0	0	0	0	0	0	0	0	0	0	0	0	0	0
Nov. 28	@BAL																		
Dec. 8	MIA	1	0	1	0	0	0	0	0	0	0	0	0	0	0	0	0	0	0
Dec. 15	CIN																		
Dec. 22	@GB	1	0	1	0	0	0	0	0	0	0	0	0	0	0	0	0	0	0
Dec. 29	CLE	З	1	2	0	0	0	0	0	0	0	0	0	0	0	0	0	0	0
TOTALS		33	20	13	1	0	0	0	0	0	0	0	0	1	0	0	0	0	0

<b>2012</b> (	W/PITT		URG						IN	TERC	FPT			FI	лмв	IFS	та	ST СКІ	
DATE	OPP	т	S	A	TFL	SK	YDS	QH		YDS	LG	TD	PD	FF		YDS	т	S	A
Sept. 9	@DEN	0	0	0	0	0	0	0	0	0	0	0	0	0	0	0	0	0	0
Sept. 16	NYJ	2	1	1	0	0	0	0	0	0	0	0	0	0	0	0	0	0	0
Sept. 23	@OAK	0	0	0	0	0	0	0	0	0	0	0	0	0	0	0	0	0	0
Oct. 7	PHI	1	1	0	0	1	2	0	0	0	0	0	0	1	0	0	0	0	0
Oct. 11	@TEN	0	0	0	0	0	0	0	0	0	0	0	0	0	0	0	0	0	0
Oct. 21	@CIN	0	0	0	0	0	0	0	0	0	0	0	0	0	0	0	0	0	0
Oct. 28	WAS	0	0	0	0	0	0	0	0	0	0	0	0	0	0	0	0	0	0
Nov. 4	@NYG	0	0	0	0	0	0	1	0	0	0	0	0	0	0	0	0	0	0
Nov. 12	KC	0	0	0	0	0	0	0	0	0	0	0	0	0	0	0	0	0	0
Nov. 18	BAL	0	0	0	0	0	0	0	0	0	0	0	0	0	0	0	0	0	0
Nov. 25	@CLE	1	1	0	1	0	0	0	0	0	0	0	0	0	0	0	0	0	0
Dec. 2	@BAL	1	1	0	1	0	0	0	0	0	0	0	0	0	0	0	0	0	0
Dec. 9	SD	0	0	0	0	0	0	0	0	0	0	0	0	0	0	0	0	0	0
Dec. 16	@DAL	0	0	0	0	0	0	0	0	0	0	0	0	0	0	0	0	0	0
Dec. 22	CIN	1	0	1	0	0.5	3.5	1	0	0	0	0	0	0	0	0	0	0	0
Dec. 30	CLE	1	0	1	0	0.5	2	1	0	0	0	0	0	0	0	0	0	0	0
TOTALS		7	4	3	2	2	7.5	3	0	0	0	0	0	1	0	0	0	0	0

<b>2011</b> (\	N/PITTS	SBL	IRG	H)														ST	
		TA	СКІ	.ES					IN	TERC	EPT	ION	S	FU	IMB	LES	TA	CKL	.ES
DATE	OPP	т	S	Α	TFL	SK	YDS	QH	NO	YDS	LG	TD	PD	FF	FR	YDS	Т	S	Α
Sept. 11	@BAL							Dic	Not	Play									
Sept. 18	SEA	1	0	1	0	0.5	3	1	0	Ó	0	0	0	0	0	0	0	0	0
Sept. 25	@IND							Dic	Not	Play									
Oct. 2	@HOU	0	0	0	0	0	0	0	0	0	0	0	0	0	0	0	0	0	0
Oct. 9	TEN	0	0	0	0	0	0	0	0	0	0	0	0	0	0	0	0	0	0
Oct. 16	JAC	1	0	1	0	0	0	0	0	0	0	0	0	0	0	0	0	0	0
Oct. 23	@ARI	5	4	1	1	0	0	0	0	0	0	0	0	0	0	0	0	0	0
Oct. 30	NE	0	0	0	0	0	0	0	0	0	0	0	0	0	0	0	0	0	0
Nov. 6	BAL	1	1	0	0	0	0	0	0	0	0	0	0	0	0	0	0	0	0
Nov. 13	@CIN	1	1	0	0	0	0	0	0	0	0	0	0	0	0	0	0	0	0
Nov. 27	@KC	2	2	0	0	0	0	0	0	0	0	0	0	0	0	0	0	0	0
Dec. 4	CIN	0	0	0	0	0	0	0	0	0	0	0	0	0	0	0	0	0	0
Dec. 8	CLE	2	1	1	0	0.5	2.5	1	0	0	0	0	0	0	0	0	0	0	0
Dec. 19	@SF	0	0	0	0	0	0	0	0	0	0	0	0	0	0	0	0	0	0
Dec. 24	STL	0	0	0	0	0	0	0	0	0	0	0	0	0	0	0	0	0	0
Jan. 1	@CLE	0	0	0	0	0	0	0	0	0	0	0	0	0	0	0	0	0	0
TOTALS		13	9	4	1	1	5.5	2	0	0	0	0	0	0	0	0	0	0	0
PLAYOFI	FS																		
Jan. 8	@DEN	3	2	1	0	0	0	0	0	0	0	0	0	0	0	0	0	0	0
TOTALS		3	2	1	0	0	0	0	0	0	0	0	0	0	0	0	0	0	0



X Signed to Tampa Bay's practice squad on December 19, 2019. Promoted to the active roster on December 24, 2019.

#### **ORIGINALLY ENTERED NFL:**

X Originally entered the NFL college free agent with the Oakland Raiders on May 13, 2016.

#### **CAREER HIGHLIGHTS:**

- X Has played in 22 career games, catching 13 passes for 135 yards and two touchdowns, while also returning 54 punts for 445 yards (8.2 avg.) with one touchdown, along with 20 kickoff returns for 458 yards (22.9 avg.).
- X Posted a career-best five receptions at New York Giants (11/2/20).
- X Had career highs in receiving yards (61) and receiving touchdowns (two) against Houston (12/17/17).
- X Caught first career pass against L.A. Chargers (11/12/17).
- X Returned a punt for a 63-yard touchdown against Cincinnati (11/5/17).
- X Made NFL debut at Indianapolis Colts (10/22/17).
- X Spent the 2016 season on the Oakland Raiders' practice squad.

#### **2020 HIGHLIGHTS:**

X Served as the primary punt returner in Weeks 1-2.



- X Returned three punts for 21 yards (7.0 avg.) at Denver (9/27).
- X Had three punt returns for 27 yards and one kickoff return for 24 yards against L.A. Chargers (10/4).
- X On Thursday Night Football at Chicago (10/8), caught two passes for 22 yards while returning two punts for 20 yards.
- X Returned four punts for 30 yards against Green Bay (10/18).
- X On Monday Night Football at New York Giants (11/2), caught a career-high five passes for 36 yards. Also drew a pass interference penalty to set up a Buccaneers touchdown.
- X Served as Tampa Bay's primary returner against New Orleans (11/8).
- X Returned two kickoffs for 51 yards against Atlanta (1/3/21). Also tallied a special teams tackle.
- X Returned two punts for 16 yards and two kickoffs for 26 yards at Washington (1/9/21).

#### **COLLEGE/PERSONAL:**

- X Played in 53 games, with 35 starts, totaling 203 receptions for 2,187 yards and 12 touchdowns.
- X Finished his career with second in school history in receptions and fifth in receiving yards.
- X Attended Dorsey High School (Los Angeles, California)

# **MICKENS' CAREER STATISTICS**


				R		NG			R	USHIN	G		
YEAR	TEAM	GP	GS	NO	YDS	AVG	LG	TD	ATT	YDS	AVG	LG	TD
2017	Jacksonville	10	0	6	77	12.8	41	2	0	0	-	-	0
2018	Jacksonville	6	0	0	0	-	-	0	0	0	-	-	0
2019	Tampa Bay	1	0	0	0	-	-	0	0	0	-	-	0
2020	Tampa Bay	9	0	7	58	8.3	11	0	0	0	-	-	0
NFL Tota	als	26	0	13	135	10.4	41	2	0	0	-	-	0

#### **ADDITIONAL STATISTICS:**

Fumbles-Lost: 5-2 - 1-0 in 2018; 4-2 in 2017 Punt Return TD: 1 - 63-yard TD vs. CIN, 11/5/17 Miso. Tackles: 1 - 1 in 2017 ST Tackles: 1 - 1 in 2020

# **MICKENS' GAME-BY-GAME STATISTICS**

2020			кіско	FF RET	URNS			F		TURNS		
DATE	OPP	NO	YDS	AVG	LG	TD	NO	FC	YDS	AVG	LG	TD
Sept. 13	@NO	0	0	-	-	0	1	4	0	0.0	0	0
Sept. 20	CAR	0	0	-	-	0	1	0	0	0.0	0	0
Sept. 27	@DEN	1	17	17.0	17	0	3	0	21	7.0	13	0
Oct. 4	LAC	1	24	24.0	24	0	3	0	27	9.0	14	0
Oct. 8	@CHI	1	25	25.0	25	0	2	2	20	10.0	12	0
Oct. 18	GB	0	0	-	-	0	4	1	30	7.5	10	0
Oct. 25	@LV	4	98	24.5	34	0	0	3	0	-	-	0
Nov. 2	@NYG	3	79	26.3	28	0	0	2	0	-	-	0
Nov. 8	NO	2	46	23.0	25	0	1	0	1	1.0	1	0
Nov. 15	@CAR				Res	erve/CC	DVID					
Nov. 23	LAR				Res	erve/CC	DVID					
Nov. 29	KC				Res	erve/CC	DVID					
Dec. 13	MIN				Pra	ctice Sq	luad					
Dec. 20	@ATL				Pra	ctice Sq	luad					
Dec. 27	@DET				Pra	ctice Sq	luad					
Jan. 3	ATL	2	51	25.5	28	0	1	0	0	0.0	0	0
TOTALS		14	340	24.3	34	0	16	12	99	6.2	14	0



X Selected in the sixth round (208th overall) of the 2019 NFL Draft by the Buccaneers.

#### **CAREER HIGHLIGHTS:**

- X Has played in 26 regular season games, with seven starts, catching 46 passes for 701 yards (15.2 avg.), with four touchdowns. Also has five rush attempts for 30 yards.
- X Has played in one postseason game, catching one pass for 15 yards.
- X Since entering the league in 2019, ranks 16th in the NFL in yards per receptions (15.2) among players with at least 40 catches, while his average of 33.3 yards per touchdown reception ranks seventh among players with at least four touchdown catches.
- X Set career highs in receptions (six) and receiving yards (109) at Las Vegas (10/25/20).
- X Caught first career touchdown at Detroit (12/15/19), a 33-yard reception.
- X Recorded first career reception against Carolina (10/13/19).
- X Made first career start at Atlanta (11/24/19).
- X Made NFL debut vs. N.Y. Giants (9/22/19).

#### **2020 HIGHLIGHTS:**

- X Played in all 16 games, catching 32 passes for 501 yards (15.2 avg.) and three touchdowns on the season. His 15.2 receiving average ranked 13th in the NFL among qualified receivers.
- X Had then career highs in receptions (five) and receiving yards (73) at New Orleans (9/13). Also rushed once for six yards.
- X Against Carolina (9/20), caught two passes for 11 yards.



- X Recorded a career-high 83 receiving yards on three receptions (27.7 avg.) at Denver (9/27).
- X Established new career highs in receptions (five) and matched a career best in receiving yards (83) against L.A. Chargers (10/4), with one receiving touchdown.
- X Played in a reserve role at Chicago (10/8).
- X Caught a six-yard pass and drew a 40yard pass interference penalty to help set up a Buccaneers touchdown against Green Bay (10/18).
- X Established new career highs in receptions (six) and receiving yards (109) at Las Vegas (10/25), while adding a touchdown.
- X Caught three passes for 35 yards and had a seven-yard rush on Monday Night Football at New York Giants (11/2).
- X Caught a 10-yard pass against New Orleans (11/8).
- X At Carolina (11/15), caught one pass for four yards.
- X Played in a reserve role vs. L.A. Rams (11/23) and Kansas City (11/29).
- X Caught a 48-yard touchdown pass against Minnesota (12/13).
- X At Atlanta (12/20), caught three passes for 20 yards.
- X Had a seven-yard reception at Detroit (12/26), helping the Buccaneers record a team record 588 yards of total offense.
- X Caught a 12-yard pass against Atlanta (1/3/21).
- X Had one catch for 15 yards at Washington (1/9/21).

#### **COLLEGE:**

- X Started 34-of-45 career games at Bowling Green (2015-18), catching 215 passes for 2,868 yards for 23 touchdowns.
- X Finished his career tied for the thirdmost receptions in school history, while ranking third in receiving yards.
- X Earned All-MAC honors.
- X Started all 11 games as a senior (2018), recording a career-best 1,148 receiving yards, with a team-leading nine touchdown receptions, earning second-team All-MAC honors.
- X Named third-team All-MAC as a junior in 2017, leading the team in receptions (63) and yards (722) as a junior, to go along with four touchdown receptions.
- X As a sophomore (2016), caught 74 passes for 968 yards and 10 touchdowns, earning first-team All-MAC honors. He tied for 25th in the country in touchdown receptions.
- X Played in the final 10 games of his freshman season (2015), catching seven



passes for 29 yards and returning 24 kickoffs for 457 yards.

#### **PERSONAL/COMMUNITY:**

- X Attended Barrington High School (Barrington, Illinois), where he was a two-time all-conference and two-time all-area selection.
- X In 2020, supported Special Olympics as part of the NFL's My Cause, My Cleats initiative.
- X In June 2019, rookies participated in Tampa's Police Department Citizen's Academy and visited MacDill's Air Force Base.

# **MILLER'S CAREER STATISTICS**

				RE	CEIVI	NG			R	USHIN	G		
YEAR	TEAM	GP	GS	NO.	YDS	AVG	LG	TD	ATT	YDS	AVG	LG	TD
2019 2020	Tampa Bay Tampa Bay	10 16	2 5	13 33	200 501	15.4 15.2	48 48t	1 3	2 3	16 14	8.0 4.7	18 7	0 0
NFL Tota	als	26	7	46	701	15.2	48t	4	5	30	7.0	18	0
Postsea	son			R	eceivii	ıg			F	Rushin	g		
Postsea YEAR	son TEAM	GP	GS	R NO	eceiviı YDS	ng AVG	LG	тр	ATT	Rushin YDS	AVG	LG	тр
		<b>GP</b>	<b>GS</b>				<b>LG</b> 15	<b>TD</b>				LG -	<b>TD</b>
YEAR	<b>TEAM</b> Tampa Bay	<b>GP</b> 1 <b>1</b>			YDS	AVG			ATT	YDS			
<b>YEAR</b> 2020	<b>TEAM</b> Tampa Bay	1	0		<b>YDS</b> 15	<b>AVG</b> 15.0	15	0	<b>ATT</b> 0	YDS 0	AVG	-	0

#### SINGLE-GAME HIGHS

Receptions: Six, at Las Vegas, 10/25/20 Receiving Yards: 109, at Las Vegas, 10/25/20 Receiving TD: 1, four times, last vs. Minnesota, 12/13/20

#### **ADDITIONAL STATS**

Misc. Tackles: 1 - 1 in 2020

# **MILLER'S GAME-BY-GAME STATISTICS**

2020			R	ECEIVIN	IG			e e e	RUSHING	3	
DATE	OPP	NO	YDS	AVG	LG	TD	ATT	YDS	AVG	LG	TD
Sept. 13	@NO	5	73	14.6	37	0	1	6	6.0	6	0
Sept. 20	CAR	2	11	5.5	6	0	1	1	1.0	1	0
Sept. 27	@DEN	3	83	27.7	47	0	0	0	-	-	0
Oct. 4	LAC	5	83	16.6	44	1	0	0	-	-	0
Oct. 8	@CHI	0	0	-	-	0	0	0	-	-	0
Oct. 18	GB	1	6	6.0	6	0	0	0	-	-	0
Oct. 25	@LV	6	109	18.2	35	1	0	0	-	-	0
Nov. 2	@NYG	3	35	11.7	19	0	1	7	7.0	7	0
Nov. 8	NO	1	10	10.0	10	0	0	0	-	-	0
Nov. 15	@CAR	1	4	4.0	4	0	0	0	-	-	0
Nov. 23	LAR	0	0	-	-	0	0	0	-	-	0
Nov. 29	KC	0	0	-	-	0	0	0	-	-	0
Dec. 13	MIN	1	48	48.0	48t	1	0	0	-	-	0
Dec. 20	@ATL	3	20	6.7	14	0	0	0	-	-	0
Dec. 27	@DET	1	7	7.0	7	0	0	0	-	-	0
Jan. 3	ATL	1	12	12.0	12	0	0	0	-	-	0
TOTALS		33	501	15.2	48t	3	3	14	4.7	7	0
PLAYOFF	S										
DATE	OPP	NO	YDS	AVG	LG	TD	ATT	YDS	AVG	LG	TD
Jan. 9	@WAS	1	15	15.0	15	0	0	0	-	-	0
TOTALS		1	15	15.0	15	0	0	0	-	-	0

2019			R	ECEIVIN	IG			E F	RUSHING	1	
DATE	OPP	NO	YDS	AVG	LG	TD	ATT	YDS	AVG	LG	TD
Sept. 8	SF				Inactive						
Sept. 12	@CAR				Inactive						
Sept. 22	NYG	0	0	-	-	0	0	0	-	-	0
Sept. 29	@LAR	0	0	-	-	0	0	0	-	-	0
Oct. 6	@NO	0	0	-	-	0	1	18	18.0	18	0
Oct. 13	CAR	3	39	13.0	19	0	0	0	-	-	0
Oct. 27	@TEN	0	0	-	-	0	0	0	-	-	0
Nov. 3	@SEA	0	0	-	-	0	0	0	-	-	0
Nov. 10	ARI	2	33	16.5	28	0	0	0	-	-	0
Nov. 17	NO	4	71	17.8	48	0	0	0	-	-	0
Nov. 24	@ATL	1	8	8.0	8	0	1	-2	-2.0	-2	0
Dec. 1	@JAC				Inactive						
Dec. 8	IND				Inactive						
Dec. 15	@DET	3	49	16.3	33t	1	0	0	-	-	0
Dec. 21	HOU			Inju	red Rese	rve					
Dec. 29	ATL			Inju	red Rese	rve					
TOTALS		13	200	15.4	48	2	2	16	8.0	18	0



X Signed by Tampa Bay as a free agent on October 23, 2018.

#### **ORIGINALLY ENTERED NFL:**

X Originally entered the NFL as a secondround pick (45th overall) of the Arizona Cardinals in the 2013 NFL Draft.

#### **CAREER HIGHLIGHTS:**

- X Played for Arizona (2012-13) and the Cincinnati Bengals (2017) before joining Tampa Bay.
- X Has played in 106 career regular season games, with 47 starts, registering 299 tackles (25 for loss), six sacks, seven passes defensed, one forced fumble, and one fumble recovery. Has added 15 special teams tackles.
- X Has also played in four postseason games, with three starts, recording 20 tackles (two for loss) and one pass defensed.
- X Tallied first career fumble recovery against Carolina (10/13) in London.
- X Posted a career-high 11 tackles against New Orleans (12/18/16).
- X Notched a career-high 1.5 sacks at San Francisco (10/6/16).
- X Tallied first career sack at Buffalo (9/25/16).
- X Registered first career forced fumble at Seattle (11/15/15).
- X Made first career start at N.Y. Giants (9/14/14), recording five tackles.
- X Made NFL debut at St. Louis (9/8/13).

#### **2020 HIGHLIGHTS:**

X Named special teams captain. Minter played in all 16 games, with one start, recording 13 tackles, one pass defensed and two special teams tackles.



- X Recorded two tackles in a win against L.A. Chargers (10/4).
- X On Monday Night Football at New York Giants (11/2), recorded a special teams tackle and downed a Buccaneers punt at the Giants four-yard line.
- X Recorded one special teams tackle against New Orleans (11/8).
- X Recorded one tackle on defense at Atlanta (12/20) and at Detroit (12/26).
- X Started at middle linebacker in place of Devin White against Atlanta (1/3/21), recording a team-leading nine passes defensed and a pass defensed on fourth-and-six.
- X Started at Washington (1/9/21), tallying six tackles and recording a pass defensed, which was intercepted by Buccaneers CB Sean Murphy-Bunting.

#### COLLEGE/PERSONAL/ COMMUNITY:

- X Played in 38 games at LSU (2009-12), starting the final 27, totaling 206 tackles (18.5 for loss), six passes defensed, five sacks, two forced fumbles, one interception and one fumble recovery.
- X Declared for the NFL Draft following his redshirt junior season.
- X A Butkus Award finalist as a junior (2012), earning first-team All-America honors from Sports Illustrated and second-team accolades from The NFL Draft Report and the Associated Press. Also named first-team All-SEC after leading LSU with 130 tackles, then the fourth-most in a season in team history.
- X Attended Peachtree Ridge High School (Suwanee, Georgia).
- X In 2020, supported Big Brothers, Big Sisters of Tampa Bay as part of the NFL's My Cause, My Cleats initiative.

X During the 2019 holiday season, Minter invited 60 kids from A Kid's Place to join him for pizza and a shopping spree. A Kid's Place is a unique program designed to support the foster care system by providing state of the art residential care for siblings.

# **MINTER'S CAREER STATISTICS**

				-	ackle					INT				-	ımbl			ST	
	_	~-					~ .		••										les
Year 1	leam	GP	GS	<u> </u>	S	<u>A</u>	Sk	Yds	No	Yds	Lg	TD	PD	FF	FR	Yds	Т	S	A
2013 A	Arizona	13	0	0	0	0	0.0	0.0	0	0	0	0	0	0	0	0	4	4	0
2014 A	Arizona	16	5	44	39	5	1.0	1.0	0	0	0	0	0	0	0	0	0	0	0
2015 A	Arizona	16	16	94	72	22	0.5	3.5	0	0	0	0	2	1	0	0	0	0	0
2016 A	Arizona	16	16	81	59	22	3.5	28.0	0	0	0	0	2	0	0	0	0	0	0
2017 0	Cincinnati	9	7	32	16	16	0.0	0.0	0	0	0	0	0	0	0	0	0	0	0
2018 1	Tampa Bay	5	0	6	6	0	1.0	8.0	0	0	0	0	0	0	0	0	4	2	2
	Tampa Bay		2	29	17	12	0.0	0.0	0	0	0	0	2	0	1	0	5	4	1
	Tampa Bay		1	13	10	3	0.0	0.0	0	0	0	0	1	0	0	0	2	0	2
NFL Tot	als	107	47	299	219	80	6,0	40.5	0	0	0	0	7	1	1	0	15	10	5
PLAYOF	FFS																		
																		ST	
				Ta	ackle	95				INT				Fu	ımbl	es	Т	ack	les
Year Te	eam	GP	GS	Т	S	Α	Sk	Yds	No	Yds	Lg	TD	PD	FF	FR	Yds	т	S	Α
2014 A	Arizona	1	0	2	2	0	0.0	0.0	0	0	0	0	0	0	0	0	0	0	0
2015 A	Arizona	2	2	12	6	6	0.0	0.0	0	0	0	0	0	0	0	0	0	0	0
	Tampa Bay	1	1	6	3	3	0.0	0.0	0	0	0	0	1	0	0	0	0	0	0
	lampa bay																		

#### **SINGLE-GAME HIGHS**

Tackles: 11, vs. New Orleans, 12/18/16 (w/Arizona) Passes Defensed: 2, vs. New Orleans, 12/18/16 (w/Arizona) Sacks: 1.5, at San Francisco, 10/6/16 (w/Arizona) Forced Fumbles: 1, at Seattle, 11/15/15 (w/Arizona)

# **MINTER'S GAME-BY-GAME STATISTICS**

2020																	ST	
		TA	СКІ	.ES				IN	TERC	EPT	ION	S	FU	JMB	LES	TA	CKL	ES
DATE	OPP	т	S	Α	TFL	SK YE	IS QH	NO	YDS	LG	TD	PD	FF	FR	YDS	Т	S	Α
Sept. 13	@NO	0	0	0	0	0.0 0.	0 0	0	0	0	0	0	0	0	0	0	0	0
Sept. 20	CAR	0	0	0	0	0.0 0.	0 0	0	0	0	0	0	0	0	0	0	0	0
Sept. 27	@DEN	0	0	0	0	0.0 0.	0 0	0	0	0	0	0	0	0	0	0	0	0
Oct. 4	LAC	2	2	0	0	0.0 0.	0 0	0	0	0	0	0	0	0	0	0	0	0
Oct. 8	@CHI	0	0	0	0	0.0 0.	0 0	0	0	0	0	0	0	0	0	0	0	0
Oct. 18	GB	0	0	0	0	0.0 0.	0 0	0	0	0	0	0	0	0	0	0	0	0
Oct. 25	@LV	0	0	0	0	0.0 0.	0 0	0	0	0	0	0	0	0	0	0	0	0
Nov. 2	@NYG	0	0	0	0	0.0 0.	0 0	0	0	0	0	0	0	0	0	1	0	1
Nov. 8	NO	0	0	0	0	0.0 0.	0 0	0	0	0	0	0	0	0	0	1	0	1
Nov. 15	@CAR	0	0	0	0	0.0 0.	0 0	0	0	0	0	0	0	0	0	0	0	0
Nov. 23	LAR	0	0	0	0	0.0 0.	0 0	0	0	0	0	0	0	0	0	0	0	0
Nov. 29	KC	0	0	0	0	0.0 0.	0 0	0	0	0	0	0	0	0	0	0	0	0
Dec. 13	MIN	0	0	0	0	0.0 0.	0 0	0	0	0	0	0	0	0	0	0	0	0
Dec. 20	@ATL	1	1	0	0	0.0 0.	0 0	0	0	0	0	0	0	0	0	0	0	0
Dec. 27	@DET	1	1	0	0	0.0 0.	0 0	0	0	0	0	0	0	0	0	0	0	0
Jan. 3	ATL	9	6	З	0	0.0 0.	0 0	0	0	0	0	1	0	0	0	0	0	0
TOTALS		13	10	3	0	0.0 0.	0 0	0	0	0	0	1	0	0	0	2	0	2
PLAYOF	FS																	
Jan. 9	@WAS	6	3	3	0	0.0 0.		0	0	0	0	1	0	0	0	0	0	0
TOTALS		6	3	3	0	0.0 0.	0 0	0	0	0	0	1	0	0	0	0	0	0

2019																	ST	
		TA	СКІ	.ES				IN	TERC	EPT	ION	S	FU	JMB	LES	TA	СКІ	.ES
DATE	OPP	т	S	Α	TFL	SK YDS	S QH	NO	YDS	LG	TD	PD	FF	FR	YDS	Т	S	Α
Sept. 8	SF	0	0	0	0	0.0 0.0	0	0	0	0	0	0	0	0	0	0	0	0
Sept. 12	@CAR	8	4	4	0	0.0 0.0	1	0	0	0	0	0	0	0	0	1	0	1
Sept. 22	NYG	2	1	1	0	0.0 0.0	0	0	0	0	0	1	0	0	0	0	0	0
Sept. 29	@LAR	9	5	4	2	0.0 0.0	0	0	0	0	0	1	0	0	0	0	0	0
Oct. 6	@NO	10	7	З	0	0.0 0.0	0	0	0	0	0	0	0	0	0	0	0	0
Oct. 13	CAR	0	0	0	0	0.0 0.0	0	0	0	0	0	0	0	1	0	1	1	0
Oct. 27	@TEN	0	0	0	0	0.0 0.0	0	0	0	0	0	0	0	0	0	0	0	0
Nov. 3	@SEA	0	0	0	0	0.0 0.0	0	0	0	0	0	0	0	0	0	1	1	0
Nov. 10	ARI	0	0	0	0	0.0 0.0	0	0	0	0	0	0	0	0	0	0	0	0
Nov. 17	NO	0	0	0	0	0.0 0.0	0	0	0	0	0	0	0	0	0	0	0	0
Nov. 24	@ATL	0	0	0	0	0.0 0.0	0	0	0	0	0	0	0	0	0	0	0	0
Dec. 1	@JAC	0	0	0	0	0.0 0.0	0	0	0	0	0	0	0	0	0	0	0	0
Dec. 8	IND	0	0	0	0	0.0 0.0	0	0	0	0	0	0	0	0	0	0	0	0
Dec. 15	@DET	0	0	0	0	0.0 0.0	0	0	0	0	0	0	0	0	0	0	0	0
Dec. 21	HOU	0	0	0	0	0.0 0.0	0	0	0	0	0	0	0	0	0	0	0	0
Dec. 29	ATL	0	0	0	0	0.0 0.0	0	0	0	0	0	0	0	0	0	2	2	0
TOTALS		29	17	12	2	0.0 0.0	1	0	0	0	0	2	0	1	0	5	4	1

<b>2018</b> (	W/ARIZ																	ST	
		TA	СКГ	.ES					IN'	TERC	EPT	ON	5	FU	IMB	LES	TA	СКГ	.ES
DATE	OPP	Т	S	Α	TFL	SK	YDS	QH	NO	YDS	LG	TD	PD	FF	FR	YDS	Т	S	<u>A</u>
Sept. 9	WAS	7	5	2	0	0	0	1	0	0	0	0	0	0	0	0	0	0	0
Sept. 16	@LAR	1	1	0	0	0	0	0	0	0	0	0	0	0	0	0	0	0	0
Sept. 23	CHI	0	0	0	0	0	0	0	0	0	0	0	0	0	0	0	0	0	0
Sept. 30	SEA	5	5	0	0	0	0	0	0	0	0	0	0	1	0	0	1	1	0
Oct. 7	@SF	0	0	0	0	0	0	0	0	0	0	0	0	0	0	0	0	0	0
Oct. 14	@MIN	0	0	0	0	0	0	0	0	0	0	0	0	0	0	0	0	0	0
Oct. 18	DEN	0	0	0	0	0	0	0	0	0	0	0	0	0	0	0	0	0	0
Oct. 28	SF	5	4	1	0	0	0	0	0	0	0	0	0	0	0	0	0	0	0
Nov. 11	@KC	0	0	0	0	0	0	0	0	0	0	0	0	0	0	0	1	1	0
Nov. 18	OAK	1	0	1	0	0	0	0	0	0	0	0	0	0	0	0	0	0	0
Nov. 25	@LAC							l.	nactiv	/e									
Dec. 2	@GB							l l	nactiv	/e									
Dec. 9	DET							l l	nactiv	/e									
Dec. 16	@ATL	з	2	1	0	0	0	0	0	0	0	0	0	0	0	0	0	0	0
Dec. 23	LAR	7	7	0	0	0	0	0	0	0	0	0	0	0	1	4	0	0	0
Dec. 30	@SEA	7	4	З	1	1	8	1	0	0	0	0	0	0	0	0	0	0	0
TOTALS		36	28	8	1	1.0	8.0	2	0	0	28T	0	0	1	1	4	2	2	0

<b>2017</b> (	N/CINC													_				ST	
DATE	OPP	TA T	CKI S	.es A	TFL	SK	YDS	QH		TERC YDS			-			LES YDS	TA	CKI S	A
Sept. 10	BAL	10	4	6	0	0.0	0.0	0	0	0	0	0	0	0	0	0	0	0	0
Sept. 14	HOU	2	1	1	ō		0.0	ō	Ō	ō	ō	Ō	ō	Ō	ō	ō	Ō	ō	ō
Sept. 24	@GB	5	2	з	0	0.0	0.0	0	0	0	0	0	0	0	0	0	0	0	0
Oct. 1	@CLE	0	0	0	0	0.0	0.0	0	0	0	0	0	0	0	0	0	0	0	0
Oct. 8	BUF	5	4	1	0	0.0	0.0	0	0	0	0	0	0	0	0	0	0	0	0
Oct. 22	@PIT	2	1	1	0	0.0	0.0	0	0	0	0	0	0	0	0	0	0	0	0
Oct. 29	IND							L.	nactiv	/e									
Nov. 5	@JAC							L.	nactiv	/e									
Nov. 12	@TEN							L.	nactiv	/e									
Nov. 19	@DEN							l.	nactiv	/e									
Nov. 26	CLE	2	0	2	0	0.0	0.0	0	0	0	0	0	0	0	0	0	0	0	0
Dec. 4	PIT	4	з	1	0	0.0	0.0	0	0	0	0	0	0	0	0	0	0	0	0
Dec. 10	CHI	2	1	1	0	0.0	0.0	0	0	0	0	0	0	0	0	0	0	0	0
Dec. 17	@MIN							Inju	ured F	Reserv	/e								
Dec. 24	DET							Inju	ured F	Reserv	/e								
Dec. 31	@BAL							Inju	ured F	Reserv	/e								
TOTALS		32	16	16	0	0.0	0.0	0	0	0	0	0	0	0	0	0	0	0	0

	ON	Δ)														ST	
			.ES				IN	TERC	EPT	ION:	5	FU	MBI	LES	ТА		.ES
OPP	т	S	Α	TFL	SK YDS	QH	NO	YDS	LG	TD	PD	FF	FR	YDS	т	S	Α
NE	7	6	1	1	0.0 0.0	0	0	0	0	0	0	0	0	0	0	0	0
тв	2	2	0	0	0.0 0.0	0	0	0	0	0	0	0	0	0	0	0	0
@BUF	4	4	0	1	1.0 13.0	1	0	0	0	0	0	0	0	0	0	0	0
LAR	5	4	1	1	0.0 0.0	0	0	0	0	0	0	0	0	0	0	0	0
@SF	9	5	4	0	1.5 5.0	2	0	0	0	0	0	0	0	0	0	0	0
NYJ	з	3	0	0	0.0 0.0	0	0	0	0	0	0	0	0	0	0	0	0
SEA	7	6	1	2	0.0 0.0	0	0	0	0	0	0	0	0	0	0	0	0
@CAR	9	2	7	0	0.0 0.0	0	0	0	0	0	0	0	0	0	0	0	0
SF	з	3	0	0	0.0 0.0	0	0	0	0	0	0	0	0	0	0	0	0
@MIN	6	5	1	1	0.0 0.0	1	0	0	0	0	0	0	0	0	0	0	0
@ATL	2	_	0	0	0.0 0.0	0	0	-	-	0	-	-	0	0	0	0	0
WAS	5	3	2	1	1.0 10.0	1	0	0	0	0	0	0	0	0	0	0	0
@MIA	0	0	0	0	0.0 0.0	1	0	0	0	0	0	0	0	0	0	0	0
NO	11	10	1	0	0.0 0.0	0	0	0	0	0	2	0	0	0	0	0	0
@SEA	2	1	1	0	0.0 0.0	1	0	0	0	0	0	0	0	0	0	0	0
@LAR	6	3	3	2	0.0 0.0	0	0	0	0	0	0	0	0	0	0	0	0
	81	59	22	9	3.528.0	7	0	0	0	0	2	0	0	0	0	0	0
	OPP NE TB @BUF LAR @SF @CAR SF @MIN @ATL WAS @MIA NO @SEA	TA           OPP         T           NE         7           TB         2           @BUF         4           LAR         5           @SF         9           NYJ         3           SEA         7           @CAR         9           SF         3           @MIN         6           @ATL         2           WAS         5           @MIA         0           NO         11           @SEA         2           @LAR         6	OPP         T         S           NE         7         6           TB         2         2           @BUF         4           LAR         5         4           @SF         9         5           NYJ         3         3           SEA         7         6           @CAR         9         2           SF         3         3           @MIA         2         2           WAS         5         3           @MIA         0         0           NO         11         0           @SEA         2         1           @LAR         2         1	TACKLES           OPP         T         S         A           NE         7         6         1           TB         2         2         0           @BUF         4         4         0           LAR         5         4         1           @SF         9         5         4           NYJ         3         3         0           SEA         7         6         1           @CAR         9         2         7           SF         3         3         0           @MIN         6         5         1           @ATL         2         0         WAS           WAS         5         3         2           @MIA         0         0         0           NO         11         10         1           @SEA         2         1         1	TACKLES           OPP         T         S         A         TFL           NE         7         6         1         1           IE         2         2         0         0           @BUF         4         4         0         1           LAR         5         4         1         1           @SF         9         5         4         0           NYJ         3         3         0         0           SEA         7         6         1         2           @CAR         9         2         7         0           @MIN         6         5         1         1           @ATL         2         2         0         0           @MIN         6         5         2         1         1           @ATL         2         2         0         0         0           WAS         5         3         2         1         1           @MIA         0         0         0         0         0           @MIA         2         1         1         0         0         0         0	TACKLES           T S A TFL SK YDS           NE         7         6         1         1         0.0         0.0           @BUF         2         2         0         0         0.0         0.0           @BUF         4         4         0         1         1.0         13.0           LAR         5         4         1         1         0.00         0.0           @SF         9         5         4         0         1.5         5.0           NYJ         3         3         0         0.0         0.0         0.0           SEA         7         6         1         2         0.0         0.0           @CAR         9         2         7         0         0.0         0.0           @MIN         6         5         1         1         0.0         0.0           @MIX         5         3         2         1         10         10.0           @MIA         0         0         0         0         0         0.0         0.0           @MIA         0         0         0         0         0         0.0 <t< td=""><td>T S A TEL SK VDS 0H           T         S         A         TEL         SK VDS 0H           NE         7         6         1         0.0         0.0         0           @BUF         4         4         0         1         1.0         1.0         1           @AM         5         4         1         1         0.0         0.0         0           @BUF         4         4         0         1         1.0         1.0         1.0           @GSF         9         5         4         0         15         5.0         2           NYJ         3         3         0         0         0.0         0.0         0           @CAR         9         2         7         0         0.0         0.0         0           @MIN         6         5         1         1         0.0         0.0         1           @ATL         2         2         0         0         0.0         0         1           @CAR         9         2         1         1         0.0         0.0         1           @ATL         2         2         1.0</td><td><math display="block">\begin{array}{ c c c c c c c c c c c c c c c c c c c</math></td><td></td><td>TACKLES         INTERCEPT           OPP         T         S         A         TFL         SK YDS         OH         NO         YDS         LG           NE         7         6         1         1         0.0         0.0         0</td><td></td><td>TECKLES         INTERCEPTIONS           OPP         T         S         A         TFL         SK VDS         QH         NO         VDS         LG         TD         DD           NE         7         6         1         1         0.0         0.0         0<!--</td--><td></td><td>TACKLES         INTERCEPTION         FUMB           OPP         T         S         A         TE         SK YDS         NO         NO         YDS         LG         TD         PD         FF         FR           NE         7         6         1         1         0.0         0.0         0<td>TACKLES         INTERCEPTION         FU         FU         SU         NO         YO         VO         VO</td><td>TACKLES         INTERCEPTIONS         FUMBLES         TA           OPP         T         S         A         TFL         SK YDS         NO         YDS         LG         TD         PD         FF         FUMBLES         T           NE         7         6         1         1         0.0         0.0         0</td><td>TACKLES         INTERCEPTIONS         FUMBLES         TACKL           OPP         T         S         A         TE         SK YDS         OH         NO YDS         LG         TD<pd< th="">         FF         FUMBLES         TACKL           NE         7         6         1         1         0.0         0.0         0<!--</td--></pd<></td></td></td></t<>	T S A TEL SK VDS 0H           T         S         A         TEL         SK VDS 0H           NE         7         6         1         0.0         0.0         0           @BUF         4         4         0         1         1.0         1.0         1           @AM         5         4         1         1         0.0         0.0         0           @BUF         4         4         0         1         1.0         1.0         1.0           @GSF         9         5         4         0         15         5.0         2           NYJ         3         3         0         0         0.0         0.0         0           @CAR         9         2         7         0         0.0         0.0         0           @MIN         6         5         1         1         0.0         0.0         1           @ATL         2         2         0         0         0.0         0         1           @CAR         9         2         1         1         0.0         0.0         1           @ATL         2         2         1.0	$\begin{array}{ c c c c c c c c c c c c c c c c c c c$		TACKLES         INTERCEPT           OPP         T         S         A         TFL         SK YDS         OH         NO         YDS         LG           NE         7         6         1         1         0.0         0.0         0		TECKLES         INTERCEPTIONS           OPP         T         S         A         TFL         SK VDS         QH         NO         VDS         LG         TD         DD           NE         7         6         1         1         0.0         0.0         0 </td <td></td> <td>TACKLES         INTERCEPTION         FUMB           OPP         T         S         A         TE         SK YDS         NO         NO         YDS         LG         TD         PD         FF         FR           NE         7         6         1         1         0.0         0.0         0<td>TACKLES         INTERCEPTION         FU         FU         SU         NO         YO         VO         VO</td><td>TACKLES         INTERCEPTIONS         FUMBLES         TA           OPP         T         S         A         TFL         SK YDS         NO         YDS         LG         TD         PD         FF         FUMBLES         T           NE         7         6         1         1         0.0         0.0         0</td><td>TACKLES         INTERCEPTIONS         FUMBLES         TACKL           OPP         T         S         A         TE         SK YDS         OH         NO YDS         LG         TD<pd< th="">         FF         FUMBLES         TACKL           NE         7         6         1         1         0.0         0.0         0<!--</td--></pd<></td></td>		TACKLES         INTERCEPTION         FUMB           OPP         T         S         A         TE         SK YDS         NO         NO         YDS         LG         TD         PD         FF         FR           NE         7         6         1         1         0.0         0.0         0 <td>TACKLES         INTERCEPTION         FU         FU         SU         NO         YO         VO         VO</td> <td>TACKLES         INTERCEPTIONS         FUMBLES         TA           OPP         T         S         A         TFL         SK YDS         NO         YDS         LG         TD         PD         FF         FUMBLES         T           NE         7         6         1         1         0.0         0.0         0</td> <td>TACKLES         INTERCEPTIONS         FUMBLES         TACKL           OPP         T         S         A         TE         SK YDS         OH         NO YDS         LG         TD<pd< th="">         FF         FUMBLES         TACKL           NE         7         6         1         1         0.0         0.0         0<!--</td--></pd<></td>	TACKLES         INTERCEPTION         FU         FU         SU         NO         YO         VO         VO	TACKLES         INTERCEPTIONS         FUMBLES         TA           OPP         T         S         A         TFL         SK YDS         NO         YDS         LG         TD         PD         FF         FUMBLES         T           NE         7         6         1         1         0.0         0.0         0	TACKLES         INTERCEPTIONS         FUMBLES         TACKL           OPP         T         S         A         TE         SK YDS         OH         NO YDS         LG         TD <pd< th="">         FF         FUMBLES         TACKL           NE         7         6         1         1         0.0         0.0         0<!--</td--></pd<>

<b>2015</b> (	W/ARIZ	ON	A)															ST	
			СКІ	.ES					IN'	TERC	EPT	ION	5	FU	JMB	LES	TA	CKL	ES
DATE	OPP	Т	S	Α	TFL	SK	YDS	QH	NO	YDS	LG	TD	PD	FF	FR	YDS	Т	S	<u>A</u>
Sept. 13	NO	7	5	2	1	0.0	0.0	0	0	0	0	0	0	0	0	0	0	0	0
Sept. 20	@CHI	4	4	0	0	0.0	0.0	0	0	0	0	0	0	0	0	0	0	0	0
Sept. 27	SF	8	7	1	2	0.0	0.0	0	0	0	0	0	0	0	0	0	0	0	0
Oct. 4	STL	2	1	1	1	0.0	0.0	0	0	0	0	0	0	0	0	0	0	0	0
Oct. 11	@DET	9	7	2	2	0.0	0.0	1	0	0	0	0	1	0	0	0	0	0	0
Oct. 18	@PIT	4	З	1	1	0.0	0.0	0	0	0	0	0	0	0	0	0	0	0	0
Oct. 26	BAL	6	4	2	0	0.0	0.0	0	0	0	0	0	0	0	0	0	0	0	0
Nov. 1	@CLE	7	5	2	1	0.0	0.0	2	0	0	0	0	0	0	0	0	0	0	0
Nov. 15	@SEA	4	2	2	0	0.0	0.0	0	0	0	0	0	0	1	0	0	0	0	0
Nov. 22	CIN	10	7	з	0	0.0	0.0	1	0	0	0	0	0	0	0	0	0	0	0
Nov. 29	@SF	7	5	2	0	0.5	3.5	1	0	0	0	0	0	0	0	0	0	0	0
Dec. 6	@STL	4	З	1	0	0.0	0.0	1	0	0	0	0	0	0	0	0	0	0	0
Dec. 10	MIN	з	з	0	0	0.0	0.0	0	0	0	0	0	0	0	0	0	0	0	0
Dec. 20	@PHI	6	6	0	0	0.0	0.0	0	0	0	0	0	0	0	0	0	0	0	0
Dec. 27	GB	8	6	2	0		0.0	0	0	0	0	0	0	0	0	0	0	0	0
Jan. 3	SEA	5	4	1	0	0.0	0.0	0	0	0	0	0	1	0	0	0	0	0	0
TOTALS		94	72	22	8	0.5	3.5	6	0	0	0	0	2	1	0	0	0	0	0
PLAYOF	-																		
Jan. 16	GB	4	4	0	1		0.0	0	0	0	0	0	0	0	0	0	0	0	0
Jan. 24	@CAR	8	2	6	1		0.0	0	0	0	0	0	0	0	0	0	0	0	0
TOTALS		12	6	6	2	0.0	0.0	0	0	0	0	0	0	0	0	0	0	0	0

2014 (	W/ARIZ	ON	A)															ST	
			CKL	.ES					IN'	TERC	EPT	ION	5	FU	ΙМВ	LES	TA	CKL	ES
DATE	OPP	Т	S	Α	TFL	SK	YDS	QH	NO	YDS	LG	TD	PD	FF	FR	YDS	т	S	Α
Sept. 8	SD	з	3	0	0	0.0	0.0	0	0	0	0	0	0	0	0	0	0	0	0
Sept. 14	@NYG	5	2	з	0	0.0	0.0	0	0	0	0	0	0	0	0	0	0	0	0
Sept. 21	SF	2	2	0	0	0.0	0.0	0	0	0	0	0	0	0	0	0	0	0	0
Oct. 5	@DEN	з	з	0	1	0.0	0.0	0	0	0	0	0	0	0	0	0	0	0	0
Oct. 12	WAS	0	0	0	0	0.0	0.0	0	0	0	0	0	0	0	0	0	0	0	0
Oct. 19	@OAK	4	4	0	0	0.0	0.0	0	0	0	0	0	0	0	0	0	0	0	0
Oct. 26	PHI	з	З	0	0	0.0	0.0	0	0	0	0	0	0	0	0	0	0	0	0
Nov. 2	@DAL	0	0	0	0	0.0	0.0	0	0	0	0	0	0	0	0	0	0	0	0
Nov. 9	STL	1	1	0	0	0.0	0.0	0	0	0	0	0	0	0	0	0	0	0	0
Nov. 16	DET	2	2	0	0	0.0	0.0	0	0	0	0	0	0	0	0	0	0	0	0
Nov. 23	@SEA	5	4	1	2	1.0	1.0	1	0	0	0	0	0	0	0	0	0	0	0
Nov. 30	@ATL	0	0	0	0	0.0	0.0	1	0	0	0	0	0	0	0	0	0	0	0
Dec. 7	KC	з	2	1	0	0.0	0.0	1	0	0	0	0	0	0	0	0	0	0	0
Dec. 11	@STL	з	з	0	0	0.0	0.0	0	0	0	0	0	0	0	0	0	0	0	0
Dec. 21	SEA	4	4	0	1	0.0	0.0	0	0	0	0	0	0	0	0	0	0	0	0
Dec. 28	SF	6	6	0	1	0.0	0.0	0	0	0	0	0	0	0	0	0	0	0	0
TOTALS		44	39	5	5	1.0	1.0	3	0	0	0	0	0	0	0	0	0	0	0
PLAYOF	FS																		
Jan. 3	@CAR	2	2	0	0	0.0	0.0	0	0	0	0	0	0	0	0	0	0	0	0
TOTALS		2	2	0	0	0.0	0.0	0	0	0	0	0	0	0	0	0	0	0	0



X Selected in the second round (39th overall) of the 2019 NFL Draft by the Buccaneers.

# **AWARDS & ACCOLADES:**

X PFWA All-Rookie Team Selection

# **CAREER HIGHLIGHTS:**

- X Has played in 32 regular season games, with 23 starts, totaling 109 tackles (four for loss), 11 passes defensed, four interceptions (returned 88 yards, one touchdown), one sack, two forced fumbles and a fumble recovery. Also has five special teams tackles.
- X Has started one postseason contest, recording two tackles and an interception.
- X Tied for second in interceptions among the 2019 NFL Draft class.
- X Tied for the lead among NFL rookies with three interceptions in 2019.
- X Recorded career-high 11 tackles vs. L.A. Rams (11/23/20).
- X Scored first career touchdown on a 70-yard interception return at Detroit (12/15/19).
- X Notched first career sack vs. Houston (12/21/19), forcing a fumble from Texans QB DeShaun Watson, marking Murphy-Bunting's first career forced fumble.





- X Registered first career interception at New Orleans (10/6/19).
- X Made first career start vs. Carolina (10/13/19) in London.
- X Made NFL debut vs. San Francisco (9/8/19).

# **2020 HIGHLIGHTS:**

- X Tampa Bay's defense led the league in rushing yards allowed per game (80.6) and yards allowed per rush (3.60), while ranking sixth in yards allowed per play (5.12), sixth in yards allowed per game (327.1), ranking tied for second in tackles for loss (91), tied for fourth in sacks (48.0) and tied for fifth in takeaways (25).
- X Started 13-of-16 games on the season, recording 66 tackles (three for loss), three passes defensed, one interception, one forced fumble and one fumble recovery.
- X Started at New Orleans (9/13), recording five tackles (one for loss).
- X Recorded four tackles against Carolina (9/20).
- X At Denver (9/27), recorded a pass defensed before exiting the game with a hamstring/groin injury.
- X Tallied two tackles in win against L.A. Chargers (10/4).
- X Recorded six tackles on Thursday Night Football at Chicago (10/8). Also added one tackle on special teams.
- X Against Green Bay (10/18), recorded four tackles and a quarterback hit.
- X Murphy-Bunting was part of a defense that limited the Packers to just 201 net yards, the fewest allowed by a Buccaneers defense since 2010. Packers QB Aaron Rodgers posted a quarterback rating of 35.4, the thirdlowest single-game mark of his career.

- X Recorded two tackles at Las Vegas (10/25).
- X On Monday Night Football at New York Giants, recorded first interception of the season, intercepting a pass from Giants QB Daniel Jones to help set up a Buccaneers scoring drive. Also had four tackles and two special teams tackles.
- X Recorded four tackles against New Orleans (11/8).
- X At Carolina (11/15), recorded two tackles along with a special teams tackle. Part of a defense that held the Panthers to just 187 net yards of offense, including just 35 yards in the second half - the fewest allowed by a Buccaneers defense in the second half dating back to at least 2000
- X Recorded a career-high 10 tackles, including a career-best two for loss, against L.A. Rams (11/23).
- X Recorded five tackles vs. Kansas City (11/29).
- X Started in a win against Minnesota (12/13), tallying five tackles.
- X At Atlanta (12/20), tallied five tackles.
- X Notched two tackles at Detroit (12/26). Was part of a defense that held the Lions to just 186 yards of offense - the lowest total allowed by a Buccaneers defense since 2010.
- X Against Atlanta (1/3/21), in the fourth quarter, forced a fumble from Falcons WR Calvin Ridley, which Murphy-Bunting recovered, helping set up a Buccaneers touchdowns. Also added six tackles and a pass defensed.
- X Started at Washington (1/9), recording two tackles and intercepting a pass that was deflected by Buccaneers LB Kevin Minter, helping set up a Buccaneer touchdown drive.



#### **COLLEGE:**

- X Played in 38 career games at Central Michigan (2016-18), starting 25, totaling 104 tackles (3.5 for loss), 15 passes defensed, seven interceptions, four forced fumbles and a fumble recovery.
- X Named first-team All-Mid-American Conference and Chippewas' Defensive Player of the Year as a junior (2018), starting 11-of-12 games, recording 37 tackles (three for loss), five passes defensed, two forced fumbles and a team-leading two interceptions.
- X Started all 13 games as a sophomore (2017), registering 49 tackles, five passes defensed, five interceptions, two forced fumbles and a fumble recovery. His five interceptions tied for the second-most in the MAC, trailing only teammate Josh Cox.
- X As a true freshman (2016), played in all 13 games, with one start, notching 18 tackles, five passes defensed and two interceptions.

### **PERSONAL/COMMUNITY:**

- X Attended Chippewa Valley High School (Macomb, Michigan).
- X In 2020, supported Successful Jocks & The Women Behind the Uniform as part of the NFL's My Cause, My Cleats initiative.
- X In June 2019, rookies participated in Tampa's Police Department Citizen's Academy and visited MacDill's Air Force Base.

# **MURPHY BUNTING'S CAREER STATISTICS**

				Τε	nckl	es				INT				F	umbi	les	т	ST acl	les
Year	Team	GP	GS	Т	S	Α	Sk	Yds	No	Yds	Lg	TD	PD	FF	FR	Yds	Т	S	Α
2019	Tampa Bay	16	10	43	36	7	1.0	7.0	3	88	70t	1	8	1	0	0	1	1	0
2020	Tampa Bay	16	13	66	51	15	0.0	0.0	1	0	0	0	3	1	1	0	4	2	2
NFL To Playof		32	23	109	87	22	1.0	7.0	4	88	70t	1	11	2	1	0	5	3 ST	2
				Τε	ackl	es				INT				Fu	umb	les	т	ack	des
Year	Team	GP	GS	Т	S	Α	Sk	Yds	No	Yds	Lg	TD	PD	FF	FR	Yds	т	S	Α
2020	Tampa Bay	1	1	2	1	1	0.0	0.0	1	0	0	0	1	0	0	0	0	0	0
Posts	eason	1	1	2	1	1	0.0	0.0	1	0	0	0	1	0	0	0	0	0	0

### **SINGLE-GAME HIGHS**

Tackles: 10, vs. L.A. Rams, 11/23/20 Passes Defensed: 2, vs. Jacksonville, 12/1/19 Interceptions: 1, four times, last at N.Y. Giants, 11/2/20 INT-TD: 1, at Detroit, 12/15/19 (70-yard return) Sacks: 1.0, vs. Houston, 12/21/19 Forced Fumbles: 1, twice, last vs. Atlanta, 1/3/21 Forced Recoveries: 1, vs. Atlanta, 1/3/21

# **MURPHY-BUNTING'S GAME-BY-GAME STATISTICS**

2020																		ST	
		TA	СКІ	.ES					IN	<b>FERC</b>	EPT	ION	5	FU	MB	LES	TA	СКІ	.ES
DATE	OPP	т	S	Α	TFL	SK	YDS	QH	NO	YDS	LG	TD	PD	FF	FR	YDS	т	S	Α
Sept. 13	@NO	5	4	1	1	0.0	0.0	0	0	0	0	0	0	0	0	0	0	0	0
Sept. 20	CAR	4	З	1	0	0.0	0.0	0	0	0	0	0	0	0	0	0	0	0	0
Sept. 27	@DEN	0	0	0	0	0.0	0.0	0	0	0	0	0	1	0	0	0	0	0	0
Oct. 4	LAC	2	2	0	0	0.0	0.0	0	0	0	0	0	0	0	0	0	0	0	0
Oct. 8	@CHI	6	5	1	0	0.0	0.0	0	0	0	0	0	0	0	0	0	1	1	0
Oct. 18	GB	4	3	1	0	0.0	0.0	1	0	0	0	0	0	0	0	0	0	0	0
Oct. 25	@LV	2	2	0	0	0.0	0.0	0	0	0	0	0	0	0	0	0	0	0	0
Nov. 2	@NYG	4	З	1	0	0.0	0.0	0	1	0	0	0	1	0	0	0	2	0	2
Nov. 8	NO	4	2	2	0	0.0	0.0	0	0	0	0	0	0	0	0	0	0	0	0
Nov. 15	@CAR	2	2	0	0	0.0	0.0	0	0	0	0	0	0	0	0	0	1	1	0
Nov. 23	LAR	10	5	5	2	0.0	0.0	0	0	0	0	0	0	0	0	0	0	0	0
Nov. 29	KC	5	5	0	0	0.0	0.0	0	0	0	0	0	0	0	0	0	0	0	0
Dec. 13	MIN	5	4	1	0	0.0	0.0	0	0	0	0	0	0	0	0	0	0	0	0
Dec. 20	@ATL	5	4	1	0	0.0	0.0	0	0	0	0	0	0	0	0	0	0	0	0
Dec. 27	@DET	2	2	0	0	0.0	0.0	0	0	0	0	0	0	0	0	0	0	0	0
Jan. 3	ATL	6	5	1	0	0.0	0.0	0	0	0	0	0	1	1	1	0	0	0	0
TOTALS		66	51	15	3	0.0	0.0	1	1	0	0	0	3	1	1	0	4	2	2
PLAYOF	FS																		
Jan. 9	@WAS	2	1	1	0	0.0	0.0	0	1	0	0	0	1	0	0	0	0	0	0
TOTALS		2	1	1	0	0.0	0.0	0	1	0	0	0	1	0	0	0	0	0	0

2019																		ST	
		ТА	CKL	.ES					IN'	<b>FERC</b>	EPTI	ON	S	FU	JMB	LES	TA	СКІ	ES
DATE	OPP	Т	S	Α	TFL	SK	YDS	QH	NO	YDS	LG	TD	PD	FF	FR	YDS	т	S	A
Sept. 8	SF	0	0	0	0	0.0	0.0	0	0	0	0	0	0	0	0	0	0	0	0
Sept. 12	@CAR	0	0	0	0	0.0	0.0	0	0	0	0	0	0	0	0	0	1	1	0
Sept. 22	NYG	1	1	0	0	0.0	0.0	0	0	0	0	0	0	0	0	0	0	0	0
Sept. 29	@LAR	0	0	0	0	0.0	0.0	0	0	0	0	0	1	0	0	0	0	0	0
Oct. 6	@NO	4	3	1	0	0.0	0.0	0	1	14	14	0	1	0	0	0	0	0	0
Oct. 13	CAR	0	0	0	0	0.0	0.0	0	0	0	0	0	0	0	0	0	0	0	0
Oct. 27	@TEN	2	2	0	0	0.0	0.0	0	0	0	0	0	1	0	0	0	0	0	0
Nov. 3	@SEA	З	2	1	0	0.0	0.0	0	0	0	0	0	0	0	0	0	0	0	0
Nov. 10	ARI	З	2	1	1	0.0	0.0	0	0	0	0	0	0	0	0	0	0	0	0
Nov. 17	NO	5	5	0	0	0.0	0.0	0	0	0	0	0	1	0	0	0	0	0	0
Nov. 24	@ATL	9	7	2	0	0.0	0.0	0	0	0	0	0	1	0	0	0	0	0	0
Dec. 1	@JAC	0	0	0	0	0.0	0.0	0	1	4	4	0	2	0	0	0	0	0	0
Dec. 8	IND	2	1	1	0	0.0	0.0	0	0	0	0	0	0	0	0	0	0	0	0
Dec. 15	@DET	8	8	0	0	0.0	0.0	0	1	70	70t	1	1	0	0	0	0	0	0
Dec. 21	HOU	4	4	0	0	1.0	7.0	0	0	0	0	0	1	1	0	0	0	0	0
Dec. 29	ATL	2	1	1	0	0.0	0.0	0	0	0	0	0	0	0	0	0	0	0	0
TOTALS		43	36	7	0	1.0	7.0	0	2	88	70t	1	8	1	0	0	1	1	0



X Selected in the fourth round (107th overall) of the 2019 NFL Draft by the Buccaneers.

### **CAREER HIGHLIGHTS:**

- X Has played in 25 regular season games, with two starts, recording 24 tackles (two for loss), seven quarterback hits, 1.0 sack, two passes defensed and one forced fumble. Also has five career special teams tackles.
- X Has played in one postseason game, recording one sack.
- X Notched first career sack at Detroit (12/26).
- X Tallied first career forced fumble and pass defensed at Carolina (9/12/19).
- X Made first career start at Los Angeles Rams (9/29/19).
- X Made NFL debut in a reserve role vs. San Francisco (9/8/19).



### **2020 HIGHLIGHTS:**

- X Tampa Bay's defense led the league in rushing yards allowed per game (80.6) and yards allowed per rush (3.60), while ranking sixth in yards allowed per play (5.12), sixth in yards allowed per game (327.1), ranking tied for second in tackles for loss (91), tied for fourth in sacks (48.0) and tied for fifth in takeaways (25).
- X Played in all 16 games, with one start, recording 16 tackles (two for loss), seven quarterback hits, one sack and a pass defensed. Also registered three special teams tackles.
- X Registered a special teams tackle against Carolina (9/20).
- X At Denver (9/27), notched two tackles and a quarterback hit, which led to a Buccaneers interception. Was part of a defense that limited the Broncos to 226 net yards, including 42 rushing yards.
- X Recorded a tackle for loss against L.A. Chargers (10/4). Part of a defense that

limited the Chargers to 46 yards on 23 carries (2.0 avg).

- X Played in a reserve role on Thursday Night Football at Chicago (10/8). Part of a defense that held the Bears to 35 rushing yards on 14 attempts (2.5 avg.).
- X Tampa Bay's defense held three consecutive opponents under 50 rushing yards (Weeks 3-5), establishing a new franchise record.
- X Recorded two tackles against Green Bay (10/18).
- X David was part of a defense that limited the Packers to just 201 net yards, the fewest allowed by a Buccaneers defense since 2010. Packers QB Aaron Rodgers posted a quarterback rating of 35.4, the third-lowest single-game mark of his career.
- X At Las Vegas (10/25), recorded three tackles and a quarterback hit, helping limit the Raiders to 76 rushing yards on 24 carries (3.2 avg.).
- X Dating back to last season, the Buccaneers defense held 13 consecutive opponents under 100 rushing yards, a franchise record and tied for the third-longest streak in the NFL since the 1970 NFL/AFL merger.
- X Recorded one quarterback hit on Monday Night Football at New York Giants (11/2).
- X Registered two tackles and one special teams tackle against New Orleans (11/8).
- X At Carolina (11/15), was part of a defense that held the Panthers to just 187 net yards of offense, including just 35 yards in the second half - the fewest allowed by a Buccaneers defense in the second half dating back to at least 2000.
- X Registered a quarterback hit vs. Kansas City (11/29).
- X Posted two tackles and a quarterback hit in a win against Minnesota (12/13).
- X At Atlanta (12/20), recorded a pass defensed.
- X Recorded his first career sack at Detroit (12/26). Was part of a defense that held the Lions to just 186 yards of offense - the lowest total allowed by a Buccaneers defense since 2010.



- X Started against Atlanta (1/3/21), recording two tackles and a quarterback hit.
- X In first career postseason game at Washington (1/9/21), recorded a sack.

### **COLLEGE:**

- X Played in 37 games at Iowa (2015-18), totaling 119 tackles (31 for Ioss), 23.0 sacks, seven passes defensed, four forced fumbles and one fumble recovery, which was recovered in the end zone for a touchdown.
- X Three-time Academic All-Big Ten selection
- X Posted 9.5 sacks as a redshirt junior (2018), tied for the second-most in the Big Ten and tied for the 17th-most in the FBS, while adding 45 tackles (13.5 for loss).
- X Named second-team All-Big-Ten by the league's media, while earning third-team honors from Phil Steele and the league's coaches.
- X In 2017, as a redshirt sophomore (2017), recorded 41 tackles (9.5 for loss), 7.5 sacks, four passes defensed, two forced fumbles and a blocked field goal, earning third-team All-Big Ten honors from the league's media and honorable mention from the league's coaches.
- X Played in all 13 games as a redshirt freshman (2016), registering 33 tackles (eight for loss), 7.0 sacks, two forced fumbles and a pass defensed.
- X Redshirted in 2015.

#### **PERSONAL/COMMUNITY:**

X Attended Waukee High School (Urbandale, Iowa), where he earned Class 4A Western Iowa Defensive Player of the Year as a senior was named to the Des Moines Register Elite all-state team as a senior and first-team all-state by lowa Newspaper.

- $\boldsymbol{X}\,$  Son of Christy and Jeff Nelson.
- $\rm X\,$  Father, Jeff, played football at lowa.
- X In 2020, supported Special Olympics as part of the NFL's My Cause, My Cleats initiative.
- X In June 2019, rookies participated in Tampa's Police Department Citizen's Academy and visited MacDill's Air Force Base.
- X Nelson participated in the Linebackers Light Up the Holidays event as part of the 2019 holiday season, helping surprise a group of children with a shopping spree at Target.

					NE	lso	N'S (	CARE	ER S	TATI	ST	ICS							
Voor	Team	GD	GS	Ta T	ackl S	es A	Sk	Vde	No	INT Vde	1 9	тп	PN		umbi ED	les Yds	-		les
2019 2020	Tampa Bay Tampa Bay	9 16	1	8 16	1 10	7	0.0 1.0	0.0 10.0	0	0	0	0	1	1	0	0	03	0	0
NFL To Playof	otals	25	2	24	11	13	1.0		0	0	0	0	2	1	0	0	3	2 ST	1
Year	Team	GP	GS	Ta T	ackl S	es A	Sk	Yds	No	INT Yds	Lø	тр	PD		umbi FR	les Yds	-	ack S	les A
2020	Tampa Bay	1	0	1	1	0	1.0	6.0	0	0	0	0	0	0	0	0	0	0	0
Posts	eason	1	0	1	1	0	1.0	6.0	0	0	0	0	0	0	0	0	0	0	0

# **NELSON'S GAME-BY-GAME STATISTICS**

2020																		ST	
2020		ТА	СКІ	ES					IN	<b>FERC</b>	ЕРТ		5	FU	IMB	LES	ТА	СКІ	
DATE	OPP	Т	S	A	TFL	SKY	YDS	QH		YDS		TD	PD	FF	FR	YDS	Т	S	Α
Sept. 13	@NO	0	0	0	0	0.0	0.0	0	0	0	0	0	0	0	0	0	0	0	0
Sept. 20	CAR	0	0	0	0	0.0	0.0	0	0	0	0	0	0	0	0	0	1	1	0
Sept. 27	@DEN	2	0	2	0	0.0	0.0	1	0	0	0	0	0	0	0	0	1	1	0
Oct. 4	LAC	1	1	0	1	0.0	0.0	0	0	0	0	0	0	0	0	0	0	0	0
Oct. 8	@CHI	0	0	0	0	0.0	0.0	0	0	0	0	0	0	0	0	0	0	0	0
Oct. 18	GB	2	2	0	0	0.0	0.0	0	0	0	0	0	0	0	0	0	0	0	0
Oct. 25	@LV	З	З	0	0	0.0	0.0	1	0	0	0	0	0	0	0	0	1	1	0
Nov. 2	@NYG	0	0	0	0	0.0	0.0	1	0	0	0	0	0	0	0	0	0	0	0
Nov. 8	NO	2	1	1	0	0.0	0.0	0	0	0	0	0	0	0	0	0	1	0	1
Nov. 15	@CAR	0	0	0	0	0.0	0.0	0	0	0	0	0	0	0	0	0	0	0	0
Nov. 23	LAR	0	0	0	0	0.0	0.0	0	0	0	0	0	0	0	0	0	0	0	0
Nov. 29	KC	0	0	0	0	0.0	0.0	1	0	0	0	0	0	0	0	0	0	0	0
Dec. 13	MIN	2	1	1	0	0.0	0.0	1	0	0	0	0	0	0	0	0	0	0	0
Dec. 20	@ATL	0	0	0	0	0.0	0.0	0	0	0	0	0	1	0	0	0	0	0	0
Dec. 27	@DET	2	1	1	1	1.0	10.0	1	0	0	0	0	0	0	0	0	0	0	0
Jan. 3	ATL	2	1	1	0	0.0	0.0	1	0	0	0	0	0	0	0	0	0	0	0
TOTALS		16	10	6	2	1.0 1	10.0	7	0	0	0	0	1	0	0	0	3	2	1
PLAYOFI	FS																		
Jan. 9	@WAS	1	1	0	1		6.0	1	0	0	0	0	0	0	0	0	0	0	0
TOTALS		1	1	0	1	1.0	6.0	1	0	0	0	0	0	0	0	0	0	0	0

I

2019																		ST	
		TA	СКІ	LES					IN	TERC	EPT	ION	S	FU	IMB	LES	TA	СКІ	ES
DATE	OPP	Т	S	Α	TFL	SK	YDS	QH	NO	YDS	LG	TD	PD	FF	FR	YDS	т	S	Α
Sept. 8	SF	0	0	0	0	0.0	0.0	0	0	0	0	0	0	0	0	0	0	0	0
Sept. 12	@CAR	1	0	1	0	0.0	0.0	0	0	0	0	0	1	1	0	0	0	0	0
Sept. 22	NYG	З	0	З	0	0.0	0.0	0	0	0	0	0	0	0	0	0	0	0	0
Sept. 29	@LAR	1	0	1	0	0.0	0.0	0	0	0	0	0	0	0	0	0	0	0	0
Oct. 6	@NO	1	1	0	0	0.0	0.0	0	0	0	0	0	0	0	0	0	0	0	0
Oct. 13	CAR	0	0	0	0	0.0	0.0	0	0	0	0	0	0	0	0	0	0	0	0
Oct. 27	@TEN	1	0	1	0	0.0	0.0	0	0	0	0	0	0	0	0	0	0	0	0
Nov. 3	@SEA	0	0	0	0	0.0	0.0	0	0	0	0	0	0	0	0	0	0	0	0
Nov. 10	ARI							1	nactiv	/e									
Nov. 17	NO							1	nactiv	/e									
Nov. 24	@ATL							1	nactiv	/e									
Dec. 1	@JAC							1	nactiv	/e									
Dec. 8	IND							1	nactiv	/e									
Dec. 15	@DET							1	nactiv	/e									
Dec. 21	HOU							Dic	Not	P;ay									
Dec. 29	ATL	1	0	1	0	0.0	0.0	0	0	0	0	0	0	0	0	0	0	0	0
TOTALS		8	1	7	0	0.0	0.0	0	0	0	0	0	1	1	0	0	0	0	0



X Signed by Tampa Bay as a free agent on October 2, 2018.

## **ORIGINALLY ENTERED NFL:**

X Originally entered the NFL as a sixthround pick (217th overall) of the Kansas City Chiefs in the 2015 NFL Draft.

### **CAREER HIGHLIGHTS:**

- X Played for Kansas City (2015-17) and spent time in the 2018 offseason with the Indianapolis Colts.
- X Has played in 69 career regular season games, with 27 starts, registering 82 tackles (six for loss), eight quarterback hits, 1.5 sacks and one fumble recovery.
- X Recorded first career fumble recovery vs. New York Giants (9/22/19).
- X Registered first career sack against Oakland (12/8/16).
- X Made first career start at Carolina (11/13/16), recording four tackles (two for loss) and a sack.
- X Made NFL debut at Minnesota (10/18/15).



### **2020 HIGHLIGHTS:**

- X Tampa Bay's defense led the league in rushing yards allowed per game (80.6) and yards allowed per rush (3.60), while ranking sixth in yards allowed per play (5.12), sixth in yards allowed per game (327.1), ranking tied for second in tackles for loss (91), tied for fourth in sacks (48.0) and tied for fifth in takeaways (25).
- X Played in all 16 games, with 11 starts, totaling 20 tackles and three quarterback hits.
- $\rm X$  Tallied on tackle against Carolina (9/20).
- X Registered one tackle in a win at Denver (9/27) and was part of a defense that limited the Broncos to 226 net yards, including 42 rushing yards
- X Recorded one tackle against L.A. Chargers (10/4). Part of a defense that limited the Chargers to 46 yards on 23 carries (2.0 avg).
- X Played in a reserve role on Thursday Night Football at Chicago (10/8). Part of a defense that held the Bears to 35 rushing yards on 14 attempts (2.5 avg.).

- X Tampa Bay's defense held three consecutive opponents under 50 rushing yards (Weeks 3-5), establishing a new franchise record.
- X Made first start of the season against Green Bay (10/18), recording two tackles.
- X Nunez-Roches was part of a defense that limited the Packers to just 201 net yards, the fewest allowed by a Buccaneers defense since 2010. Packers QB Aaron Rodgers posted a quarterback rating of 35.4, the third-lowest single-game mark of his career.
- X Started at Las Vegas (10/25), recording one tackle and helping limit the Raiders to 76 rushing yards on 24 carries (3.2 avg.).
- X Dating back to last season, the Buccaneers defense held 13 consecutive opponents under 100 rushing yards, a franchise record and tied for the third-longest streak in the NFL since the 1970 NFL/AFL merger.
- X Notched one tackle on Monday Night Football at New York Giants (11/2).
- X Recorded two tackles and one quarterback hit against New Orleans (11/8).
- X At Carolina (11/15), was part of a defense that held the Panthers to just 187 net yards of offense, including just 35 yards in the second half - the fewest allowed by a Buccaneers defense in the second half dating back to at least 2000
- X Registered one tackle against L.A. Rams (11/23).
- X Started against Kansas City (11/29).
- X Tallied a season-high five tackles and one quarterback hit against Minnesota (12/13).
- $\rm X$  At Atlanta (12/20), recorded two tackles.
- X Was part of a defense that held Detroit (12/26) to just 186 yards of offense - the lowest total allowed by a Buccaneers defense since 2010.
- X Started against Atlanta (1/3/21), recording two tackles.



### COLLEGE/PERSONAL/ COMMUNITY:

- X Started 24-of-31 games at Southern Miss (2011-14), recording 105 tackles (22.0 for loss), 4.0 sacks, a forced fumble and a blocked field goal.
- X Declared for the NFL draft following his redshirt junior season.
- X Named first-team All-Conference USA following his redshirt junior year (2014), starting all 11 games, with 58 tackles and 3.0 sacks.
- X Took a medical redshirt in 2013.
- X Honorable mention All-Conference USA as a sophomore (2012), starting 11-of-12 games, with 37 tackles and one sack.
- X Earned Conference USA All-freshman team honors in 2011.
- X Majored in biological sciences.
- X Attended Central High School (Phenix City, Alabama).
- X Son of Stephanie Worthy and Bobby Smith
- X His wife serves in the Air Force, while his father and three cousins served in the Army and an additional cousin serves in the Navy.
- X A native of Dangriga, Belize.
- X In 2020, supported the Breaking Boundaries Foundation as part of the NFL's My Cause, My Cleats initiative.
- X Nunez-Roches, along with the defensive lineman hosted the 8th annual "D-Line Delivers Christmas" in 2019. Local families were surprised with a tour of AdventHealth Training Center, dinner with D-Line, and a shopping spree at Target.

# NUNEZ-ROCHES' CAREER STATISTICS

																		ST	
	_			Ta	ackle					INT					umbl				les
<u>Year</u>	Team	GP	GS	<u> </u>	S	<u>A</u>	Sk	Yds	No	Yds	Lg	TD	PD	FF	FR	Yds	Т	S	<u>A</u>
2015	Kansas City	7	0	4	4	0	0.0	0.0	0	0	0	0	0	0	0	0	0	0	0
2016	Kansas City	<sup>,</sup> 11	5	23	14	9	1.0	0.0	0	0	0	0	0	0	0	0	0	0	0
2017	Kansas City	16	11	24	13	11	0.5	0.0	0	0	0	0	0	0	0	0	0	0	0
2018	Tampa Bay	3	0	2	2	0	0.0	0.0	0	0	0	0	0	0	0	0	0	0	0
2019	Tampa Bay	16	0	9	5	4	0.0	0.0	0	0	0	0	0	0	1	0	0	0	0
2020	Tampa Bay	16	11	20	7	13	0.0	0.0	0	0	0	0	0	0	0	0	0	0	0
NFL To	otals	69	27	82	45	37	1.5	0.0	0	0	0	0	0	0	1	0	0	0	0
Playof	ifs																	ST	
				Та	ackle	es				INT				Fu	ımbl	es	Т	ack	les
Year	Team	GP	GS	Т	S	Α	Sk	Yds	No	Yds	Lg	TD	PD	FF	FR	Yds	т	S	Α
2016	Kansas City	<sup>,</sup> 1	0	1	0	1	0.0	0.0	0	0	0	0	0	0	0	0	0	0	0
	Tampa Bay	1	1	2	0	2	0.0	0.0	0	0	0	0	0	0	0	0	0	0	0
2020	rampa bay	•		_	-							•				•	~	0	-

# **NUNEZ-ROCHES' GAME-BY-GAME STATISTICS**

2020																		ST	
		TA	СКІ	ES					IN	TERC	EPT	ION	S	FL	ЛВ	LES	TA	СКІ	.ES
DATE	OPP	Т	S	Α	TFL	SK	YDS	QH	NO	YDS	LG	TD	PD	FF	FR	YDS	Т	S	<u>A</u>
Sept. 13	@NO	0	0	0	0	0.0	0.0	0	0	0	0	0	0	0	0	0	0	0	0
Sept. 20	CAR	1	1	0	0	0.0	0.0	0	0	0	0	0	0	0	0	0	0	0	0
Sept. 27	@DEN	1	0	1	0	0.0	0.0	0	0	0	0	0	0	0	0	0	0	0	0
Oct. 4	LAC	1	0	1	0	0.0	0.0	0	0	0	0	0	0	0	0	0	0	0	0
Oct. 8	@CHI	0	0	0	0	0.0	0.0	0	0	0	0	0	0	0	0	0	0	0	0
Oct. 18	GB	2	0	2	0	0.0	0.0	0	0	0	0	0	0	0	0	0	0	0	0
Oct. 25	@LV	1	0	1	0	0.0	0.0	0	0	0	0	0	0	0	0	0	0	0	0
Nov. 2	@NYG	1	0	1	0	0.0	0.0	0	0	0	0	0	0	0	0	0	0	0	0
Nov. 8	NO	2	2	0	0	0.0	0.0	1	0	0	0	0	0	0	0	0	0	0	0
Nov. 15	@CAR	1	0	1	0	0.0	0.0	0	0	0	0	0	0	0	0	0	0	0	0
Nov. 23	LAR	1	0	1	0	0.0	0.0	0	0	0	0	0	0	0	0	0	0	0	0
Nov. 29	KC	0	0	0	0	0.0	0.0	0	0	0	0	0	0	0	0	0	0	0	0
Dec. 13	MIN	5	2	З	0	0.0	0.0	1	0	0	0	0	0	0	0	0	0	0	0
Dec. 20	@ATL	2	2	0	0	0.0	0.0	0	0	0	0	0	0	0	0	0	0	0	0
Dec. 27	@DET	0	0	0	0	0.0	0.0	1	0	0	0	0	0	0	0	0	0	0	0
Jan. 3	ATL	2	0	2	0	0.0	0.0	0	0	0	0	0	0	0	0	0	0	0	0
TOTALS		20	7	13	0	0.0	0.0	3	0	0	0	0	0	0	0	0	0	0	0
PLAYOFI																			
Jan. 9	@WAS	2	0	2	0	0.0	0.0	1	0	0	0	0	0	0	0	0	0	0	0
TOTALS		2	0	2	0	0.0	0.0	1	0	0	0	0	0	0	0	0	0	0	0

2019																	ST	
		TA	СКІ	.ES				IN	TERC	EPT	ION	S	FU	ΙМВ	LES	TA	СКІ	.ES
DATE	OPP	Т	S	Α	TFL	SK YE	DS QH	NO	YDS	LG	TD	PD	FF	FR	YDS	Т	S	Α
Sept. 8	SF	0	0	0	0	0.0 0.	.0 0	0	0	0	0	0	0	0	0	0	0	0
Sept. 12	@CAR	0	0	0	0	0.0 0.	0 0.	0	0	0	0	0	0	0	0	0	0	0
Sept. 22	NYG	1	0	1	0	0.0 0.	0 0.	0	0	0	0	0	0	1	0	0	0	0
Sept. 29	@LAR	2	2	0	1	0.0 0.	0 0.	0	0	0	0	0	0	0	0	0	0	0
Oct. 6	@NO	1	1	0	0	0.0 0.	0 0.	0	0	0	0	0	0	0	0	0	0	0
Oct. 13	CAR	1	1	0	0	0.0 0.	0 0.	0	0	0	0	0	0	0	0	0	0	0
Oct. 27	@TEN	0	0	0	0	0.0 0.	0 0.	0	0	0	0	0	0	0	0	0	0	0
Nov. 3	@SEA	0	0	0	0	0.0 0.	0 0.	0	0	0	0	0	0	0	0	0	0	0
Nov. 10	ARI	0	0	0	0	0.0 0.	0 0.	0	0	0	0	0	0	0	0	0	0	0
Nov. 17	NO	1	0	1	0	0.0 0.	0 0.	0	0	0	0	0	0	0	0	0	0	0
Nov. 24	@ATL	1	0	1	0	0.0 0.	.0 1	0	0	0	0	0	0	0	0	0	0	0
Dec. 1	@JAC	0	0	0	0	0.0 0.	0 0.	0	0	0	0	0	0	0	0	0	0	0
Dec. 8	IND	0	0	0	0	0.0 0.	0 0.	0	0	0	0	0	0	0	0	0	0	0
Dec. 15	@DET	0	0	0	0	0.0 0.	.0 0	0	0	0	0	0	0	0	0	0	0	0
Dec. 21	HOU	1	0	1	0	0.0 0.	0 0.	0	0	0	0	0	0	0	0	0	0	0
Dec. 29	ATL	1	1	0	0	0.0 0.	0 0.	0	0	0	0	0	0	0	0	0	0	0
TOTALS		8	5	4	1	0.0 0.	.0 1	0	0	0	0	0	0	1	0	0	0	0

<b>2017</b> (	W/KAN																ST	
		TA		LES					TERC			-		JMB			СКГ	.ES
DATE	OPP	Т	S	<u>A</u>	TFL	SK YDS	QH	NO	YDS	LG	TD	PD	FF	FR	YDS	<u> </u>	S	<u>A</u>
Sept. 7	@NE	0	0	0	0	0.0 0.0	0	0	0	0	0	0	0	0	0	0	0	0
Sept. 17	PHI	2	2	0	0	0.0 0.0	0	0	0	0	0	0	0	0	0	0	0	0
Sept. 24	@LAC	1	1	0	0	0.0 0.0	0	0	0	0	0	0	0	0	0	0	0	0
Oct. 2	WAS	0	0	0	0	0.0 0.0	0	0	0	0	0	0	0	0	0	0	0	0
Oct. 8	@HOU	0	0	0	0	0.0 0.0	0	0	0	0	0	0	0	0	0	0	0	0
Oct. 15	PIT	1	0	1	0	0.0 0.0	0	0	0	0	0	0	0	0	0	0	0	0
Oct. 19	@OAK	1	1	0	0	0.0 0.0	0	0	0	0	0	0	0	0	0	0	0	0
Oct. 30	DEN	2	0	2	0	0.5 0.5	1	0	0	0	0	0	0	0	0	0	0	0
Nov. 5	@DAL	5	2	з	0	0.0 0.0	0	0	0	0	0	0	0	0	0	0	0	0
Nov. 19	@NYG	2	0	2	0	0.0 0.0	0	0	0	0	0	0	0	0	0	0	0	0
Nov. 26	BUF	4	4	0	0	0.0 0.0	0	0	0	0	0	0	0	0	0	0	0	0
Dec. 3	@NYJ	з	1	2	0	0.0 0.0	0	0	0	0	0	0	0	0	0	0	0	0
Dec. 10	OAK	1	1	0	0	0.0 0.0	0	0	0	0	0	0	0	0	0	0	0	0
Dec. 16	LAC	1	1	0	0	0.0 0.0	0	0	0	0	0	0	0	0	0	0	0	0
Dec. 24	MIA	0	0	0	0	0.0 0.0	0	0	0	0	0	0	0	0	0	0	0	0
Dec. 31	@DEN	1	0	1	0	0.0 0.0	0	0	0	0	0	0	0	0	0	0	0	0
TOTALS		24	13	11	0	0.5 0.5	1	0	0	0	0	0	0	0	0	0	0	0

<b>2016</b> (	W/KAN			TY) LES				IN	TERC	EPT	ION	5	FL	ІМВІ	LES	ТА	ST CKL	ES
DATE	OPP	Т		A	TFL	SK YDS	QH			LG		-			YDS	т	S	A
Sept. 11	SD						1	nactiv	'e									
Sept. 18	@HOU						No	t With	Tean	n								
Sept. 25	NYJ						К.С	C. Pra	ctice	Squa	d							
Oct. 2	@PIT						K.0	C. Pra	ctice	Squa	d							
Oct. 16	@OAK						K.0	C. Pra	ctice	Squa	d							
Oct. 23	NO	0	0	0	0	0.0 0.0	0	0	0	0	0	0	0	0	0	0	0	0
Oct. 30	@IND	0	0	0	0	0.0 0.0	1	0	0	0	0	0	0	0	0	0	0	0
Nov. 6	JAC	1	1	0	0	0.0 0.0	0	0	0	0	0	0	0	0	0	0	0	0
Nov. 13	@CAR	4	1	з	0	0.0 0.0	0	0	0	0	0	0	0	0	0	0	0	0
Nov. 20	TB	5	з	2	1	0.0 0.0	0	0	0	0	0	0	0	0	0	0	0	0
Nov. 27	@DEN	6	5	1	2	0.0 0.0	0	0	0	0	0	0	0	0	0	0	0	0
Dec. 4	@ATL	1	0	1	0	0.0 0.0	0	0	0	0	0	0	0	0	0	0	0	0
Dec. 8	OAKL	1	1	0	1	1.0 8.0	1	0	0	0	0	0	0	0	0	0	0	0
Dec. 18	TEN	0	0	0	0	0.0 0.0	0	0	0	0	0	0	0	0	0	0	0	0
Dec. 25	DEN	1	1	0	1	0.0 0.0	1	0	0	0	0	0	0	0	0	0	0	0
Jan. 1	@SD	4	2	2	0	0.0 0.0	0	0	0	0	0	0	0	0	0	0	0	0
TOTALS		23	14	9	5	1.0 8.0	3	0	0	0	0	0	0	0	0	0	0	0

# PLAYER BIOS | 157



X Signed by Tampa Bay to the practice squad on October 9, 2017. Promoted to the active roster on November 29, 2017.

### **ORIGINALLY ENTERED NFL:**

X Originally entered the NFL as a seventhround pick (250th overall) with the Detroit Lions in the 2017 NFL Draft.

## **CAREER HIGHLIGHTS:**

- X Has played in 27 games, recording five tackles, two quarterback hits, one sack and five special teams tackles. Also has one blocked punt, which he recovered.
- X Recorded first career sack against Minnesota (12/13/20), bringing down Vikings QB Kirk Cousins for a 10-yard loss.
- X Made NFL debut against Green Bay Packers (12/3/17).

## **2020 HIGHLIGHTS:**

- X Played in all 16 games on the season, recording three tackles and a sack.
- X At Denver (9/27), blocked a punt, which he recovered, helping set up Tampa Bay's first touchdown of the game. The blocked punt was the first for the Buccaneers since 2015 (Jeremiah George, 12/17/15 vs. Chicago).
- X At Las Vegas (10/25), recorded one tackle.
- X Registered one special teams tackle on Monday Night Football at New York Giants (11/2).
- X Played every snap on special teams at Carolina (11/15) and vs. L.A. Rams (11/23).
- X Recorded first career sack against Minnesota (12/13/20), bringing down Vikings QB Kirk Cousins for a 10-yard loss.
- X Tallied one tackle against Atlanta (1/3/21).



### **COLLEGE:**

- X Played in 49 games at Eastern Michigan (2012-16), recording 166 tackles, 33.5 tackles for loss, 20.0 sacks, eight passes defensed and seven forced fumbles.
- X Recorded a career-best 14.5 tackles for loss, 8.5 sacks and five forced fumbles as a senior (2016), accumulating 42 tackles in 13 games.
- X Sat out the 2015 season as a medical redshirt.
- X Named first team All-MAC as a junior (2014), leading the MAC with 7.5 sacks and adding a career-best 64 tackles with 14 tackles for loss and two forced fumbles in 12 games played.
- X Honored with the John E. Borowiec Most Valuable Defensive Player Award in back-to-back seasons (2013-14) during his time with the Eagles and as the 2014 Team MVP at the end-of-year banquet.
- X Played in all 12 games as a sophomore (2013), collecting 44 tackles, five tackles for loss, four sacks and three passes defensed.
- X Appeared in all 12 games as a freshman (2012), recording 16 tackles.
- X Recognized as the E-Gridiron Group Defensive Newcomer of the Year at the team's 2012 banquet.



X Majored in communications.

## **PERSONAL/COMMUNITY:**

- X Attended Saint Rita High School (Chicago, Illinois).
- X Named 2011 Chicago Tribune All-State honorable mention, Chicago Sun Times All-Area honorable mention and first team All-Catholic League Blue.
- X Led his team to a Catholic League Championship in 2010.
- X Son of James O'Connor and Donna Craig.

- X Born Patrick Joseph O'Connor on November 1, 1993.
- X In 2020, supported Christmas Without Cancer as part of the NFL's My Cause, My Cleats initiative.
- X O'Connor, along with the defensive lineman hosted the 8th annual "D-Line Delivers Christmas" in 2019. Local families were surprised with a tour of AdventHealth Training Center, dinner with D-Line, and a shopping spree at Target.

# **O'CONNOR'S CAREER STATISTICS**

																		ST	
				Т	ackl	es				INT				F	umb	es	Т	ack	les
Year	Team	GP	GS	Т	S	Α	Sk	Yds	No	Yds	Lg	TD	PD	FF	FR	Yds	Т	S	Α
2017	Tampa Bay	3	0	0	0	0	0.0	0.0	0	0	0	0	0	0	0	0	0	0	0
2019	Tampa Bay	8	0	2	2	0	0.0	0.0	0	0	0	0	0	0	0	0	4	2	2
2020	Tampa Bay	16	0	З	2	1	1.0	10.0	0	0	0	0	0	0	0	0	1	1	0
NFL To	otals	26	0	5	4	1	1.0	10.0	0	0	0	0	0	0	1	0	0	0	0
Playo	ffs																	ST	
				Т	ackl	es				INT				F	umbl	es	Т	ack	les
	Team	GP	GS	Т	S	Α	Sk	Yds	No	Yds	Lg	TD	PD	FF	FR	Yds	Т	S	Α
Year		1	0	0	0	0	0.0	0.0	0	0	0	0	0	0	0	0	0	0	0
<b>Year</b> 2020	Tampa Bay																		

# ADDITIONAL STATISTICS:

Blocked FG: 1, at Denver, 9/27/20





X Joined Tampa Bay on March 22, 2018 in a trade with the New York Giants.

# **ORIGINALLY ENTERED NFL:**

X Originally entered the NFL as a firstround pick (15th overall) of the New York Giants in the 2010 NFL Draft.

# **AWARDS & ACCOLADES:**

- X 2011 First-Team All-Pro Selection
- X 3x Pro Bowl Selection (2011, 2012, 2020)
- X NFC Defensive Player of the Month (December 2011)
- X 4x NFC Defensive Player of the Week (Week 12, 2016; Week 11, 2013; Week 16, 2011; Week 14, 2011)

## **CAREER HIGHLIGHTS:**

- X Played with the New York Giants (2010-17) before joining Tampa Bay.
- X Has started in 125-of-153 career regular season games, totaling 563 tackles (119 for loss), 159 quarterback hits, 89.0 sacks, 57 passes defensed, 20 forced fumbles, 10 fumble recoveries – including a 43-yard fumble returned for a touchdown – and four interceptions, two returned for touchdowns.
- X Started all four games in the 2011 postseason with New York, recording 18 tackles, four passes defensed and a half-sack in helping the Giants win Super Bowl XLVI.
- X Has played in one postseason contest with Tampa Bay, recording three tackles (one for loss), one quarterback hit and one pass defensed.



- X Since 2010, when he entered the league, Pierre-Paul's 89.0 sacks rank eighth in the league, and his 119 tackles for loss rank ninth among all NFL players.
- X Pierre-Paul is one of only four players with at least 20 forced fumbles and 10 fumble recoveries since 2010 (also: Lavonte David, Julius Peppers & J.J. Watt).
- X Pierre-Paul's 57 passes defensed are tied for the fourth-most by a frontseven player since 2010.
- X Has 30.5 sacks with Tampa Bay, the eighth-most in franchise history. Since joining the team in 2018, is tied with teammate Shaq Barret for eighth in the NFL in sacks and ranks eighth in sacks per game (0.73 - minimum 16 games played).
- X Since 2012, when he scored his first touchdown, Pierre-Paul has three return touchdowns (two interceptions, one fumble recovery), which is tied for the seventh-most among all front-seven players.
- X A key contributor on the Buccaneers defense in 2019, which led the league in rushing yards allowed and opposing rushing average.



- X Totaled 16.5 sacks in 2011, the fourthmost in a single season in Giants history. That same season, Pierre-Paul led all defensive linemen in tackles (86) and tackles for loss (23).
- X Pierre-Paul tallied 12.5 sacks in 2018, his first season with the Buccaneers, tied for the eighth-most in a single season in team history.
- X Registered a career-best 3.0 sacks in a win at Cleveland (11/27/16), which he matched in a win at Denver (10/15/17) and against Houston (12/21/19).
- X In that same game against Cleveland (11/27/16), recovered a fumble and returned it 43 yards for a touchdown.
- X Recorded first career interception in a win at Dallas, returning it 28 yards for a touchdown. Had his second career interception (also returned for a touchdown, 24 yards) in a win against Green Bay (11/17/13).
- X Tallied a career-high 16 tackles against Washington (12/18/11), the most recorded by a defensive lineman dating back to at least 1994, per Stats, Inc.
- X Forced a career-best two fumbles in a win at Jacksonville (11/28/10).
- X Made first career start at Washington (9/11/11), notching two sacks and a forced fumble, along with six tackles.
- X Made NFL debut against Carolina (9/12/10).

## **2020 HIGHLIGHTS:**

- X Named to the 2020 Pro Bowl.
- X Tampa Bay's defense led the league in rushing yards allowed per game (80.6) and yards allowed per rush (3.60), while ranking sixth in yards allowed per play (5.12), sixth in yards allowed per game (327.1), ranking tied for second in tackles for loss (91), tied for fourth in sacks (48.0) and tied for fifth in takeaways (25).



# MOST SACKS (BUCCANEERS HISTORY)

Name (Years)	Sacks
1. Lee Roy Selmon (1976-84)	78.5
2. Warren Sapp (1995-03)	77.0
3. Simeon Rice (2001-06)	69.5
4. Gerald McCoy (2010-18)	54.5
5. David Logan (1979-86)	39.0
6. Chidi Ahanotu (1993-2000, 2004)	34.5
7. Brad Culpepper (1994-99)	33.0
8. Jason Pierre-Paul (2018-)	30.5
9. Ronde Barber (1997-2012)	28.0
10. Shaq Barrett (2019-)	27.5

- X Started all 16 games, recording 55 tackles (seven for loss), 14 quarterback hits, 9.5 sacks, six passes defensed, four forced fumbles, two interceptions and two fumble recoveries.
- X Tied for 11th in the NFL in sacks (9.5) and tied for third in forced fumbles (four). His four strip sacks tied for the secondmost in the NFL.
- X Pierre-Paul had four takeaways this season (two interceptions, two fumble recoveries), tied for the second-most by any front-seven player. Pierre-Paul's two fumble recoveries tied for the third-most in the NFL, while his two interceptions tied for the fifth-most by a front-seven player and his six passes defensed tied for the 11th-most by a front-seven player.
- X At New Orleans (9/13), notched three tackles (one for loss) and a nine-yard sack of Drew Brees.
- X Recorded four tackles, a sack and a fumble recovery against Carolina (9/20).
- X At Denver (9/27), recorded a sackfumble and was part of a defense that limited the Broncos to 226 net yards, including 42 rushing yards.
- X From Week 16, 2019-Week 3, 2020, Pierre-Paul recorded a sack in five consecutive games, tied for the thirdlongest streak in franchise history. During that span he had 8.0 total sacks, the most in the NFL.
- X Registered two tackles against L.A. Chargers (10/4). Part of a defense that limited the Chargers to 46 yards on 23 carries (2.0 avg).
- X On Thursday Night Football at Chicago (10/8), recorded four tackles, including a

strip-sack of Bears QB Nick Foles. Part of a defense that held the Bears to 35 rushing yards on 14 attempts (2.5 avg.).

- X Tampa Bay's defense held three consecutive opponents under 50 rushing yards (Weeks 3-5), establishing a new franchise record.
- X Recorded six tackles, 1.5 sacks and a forced fumble in a win against Green Bay (10/18).
- X Pierre-Paul was part of a defense that limited the Packers to just 201 net yards, the fewest allowed by a Buccaneers defense since 2010. Packers QB Aaron Rodgers posted a quarterback rating of 35.4, the third-lowest single-game mark of his career.
- X Started at Las Vegas (10/25), helping limit the Raiders to 76 rushing yards on 24 carries (3.2 avg.).
- X Dating back to last season, the Buccaneers defense held 13 consecutive opponents under 100 rushing yards, a franchise record and tied for the third-longest streak in the NFL since the 1970 NFL/AFL merger.
- X On Monday Night Football at New York Giants (11/2), tied for the team lead with seven tackles (two for loss) and recorded one sack.
- X His sack brought him to 27.5 with Tampa Bay, surpassing Broderick Thomas (26.5 from 1989-93) the ninth-most sacks in franchise history.
- X Recorded seven tackles and one pass defensed against New Orleans (11/8).
- X At Carolina (11/15), recorded a sack and an interception, to go along with three tackles.
- X Also was part of a defense that held the Panthers to just 187 net yards of offense, including just 35 yards in the second half - the fewest allowed by a





Buccaneers defense in the second half dating back to at least 2000.

- X Against L.A. Rams (11/23), registered six tackles and an interception – one of two passes defensed on the game, matching a career best.
- X Became the first Buccaneers linebacker to post an interception in consecutive games since Lavonte David in 2013 (three consecutive games).
- X Recorded four tackles including a sack against Kansas City (11/29).
- X Against Minnesota (12/13), sacked Vikings QB Kirk Cousins for an eight-yard loss, stripping the ball and recovering it to help end a Minnesota drive.
- X Posted two tackles, two quarterback hits and two passes defensed at Detroit (12/26).
- X Was part of a defense that held Detroit (12/26) to just 186 yards of offense – the lowest total allowed by a Buccaneers defense since 2010.
- X Recorded three tackles (one for loss) against Atlanta (1/3/21).
- X At Washington (1/9/21). recorded three tackles (one for loss), one quarterback hit and one pass defensed.

### **COLLEGE:**

- X In his college career, he played in 35 games, recording 161 tackles, 56 tackles for loss, 31.0 sacks, nine passes defensed, seven forced fumbles, three fumble recoveries and two interceptions.
- X In his lone season at USF (2009), earned first-team All-America honors from Pro Football Weekly and was a consensus first-team All-Big East selection.
- X Earned All-American and All-Jayhawk Football Conference honors at Fort Scott (2008).

- X Named All-American and first-team All-Western State Conference at College of the Canyons (2007).
- X Majored in interdisciplinary social services.

## **PERSONAL/COMMUNITY:**

- X In 2020, supported the National Alliance on Mental Illness as part of the NFL's My Cause, My Cleats initiative.
- X Pierre-Paul participated in the Linebackers Light Up the Holidays event as part of the 2019 holiday season, helping surprise a group of children with a shopping spree at Target.
- X Spent time at three schools College of the Canyons (Santa Clarita, California) in 2007, Fort Scott Community College (Fort Scott, Kansas) in 2008 and South Florida in 2009.
- X Attended Deerfield Beach High School (Deerfield Beach, Florida).
- X Lettered in basketball four times before playing football as a senior and earning Class 6A All-District IX consideration.



- X Has a son, Josiah, and a daughter, Jolene.
- X Born Jason Andrew Pierre-Paul on January 1, 1989 in Deerfield Beach, Florida.

# 2018-20 NFL SACKS/GAME (MIN. 16 GP)

Name (Team)	Sacks/Gm.
1. Aaron Donald (LAR)	0.97
2. Danielle Hunter (MIN)	0.91
3. T.J. Watt (PIT)	0.90
4. Chandler Jones (ARI)	0.89
5. Myles Garrett (CLE)	0.89
6. Cameron Jordan (NO)	0.73
7. Chris Jones (KC)	0.73
8. Jason Pierre-Paul (1	В) 0.73
9. Von Miller (DEN)	0.73
10. Za'Darius Smith (GB)	0.73

# 2010-20 NFL SACKS

Name (Team)	<u>Sacks</u>
1. Von Miller (DEN)	106.0
2. J.J. Watt (HOU)	101.0
3. Justin Houston (IND)	97.5
4. Chandler Jones (ARI)	97.0
5. Ryan Kerrigan (WAS)	95.5
6. Cameron Wake (Free Agent)	95.0
7. Cameron Jordan (NO)	94.5
8. Jason Pierre-Paul (TB)	89.0
9. Carlos Dunlap (SEA)	87.5
10. Aaron Donald (LAR)	85.5

# **PIERRE-PAUL'S CAREER STATISTICS**

																		ST	
				Ta	ackle	BS				INT				Fu	ımb	es	Т	ack	les
Year	Team	GP	GS	Т	S	Α	Sk	Yds	No	Yds	Lg	TD	PD	FF	FR	Yds	т	S	Α
2010	N.Y. Giants	16	0	21	17	4	4.5	36.0	0	0	0	0	6	2	2	54	0	0	0
2011	N.Y. Giants	16	12	86	66	20	16.5	112.0	0	28	28t	1	7	2	0	0	0	0	0
2012	N.Y. Giants	16	15	66	43	23	6.5	67.0	1	24	24t	1	5	1	1	10	0	0	0
2013	N.Y. Giants	11	6	27	20	7	2.0	15.0	1	0	0	0	4	0	0	0	0	0	0
2014	N.Y. Giants	16	16	76	54	22	12.5	88.5	0	0	0	0	6	3	1	0	0	0	0
2015	N.Y. Giants	8	8	26	21	5	1.0	9.0	0	0	0	0	6	0	2	0	0	0	0
2016	N.Y. Giants	12	12	53	35	18	7.0	40.5	0	0	0	0	8	3	1	43	0	0	0
2017	N.Y. Giants	16	16	68	48	20	8.5	48.5	0	0	0	0	5	2	0	0	0	0	0
2018	Tampa Bay	16	16	58	48	10	12.5	84.0	0	0	0	0	2	1	1	0	0	0	0
2019	Tampa Bay	10	8	27	24	3	8.5	47.0	0	0	0	0	2	2	0	0	0	0	0
2020	Tampa Bay	16	16	55	34	21	9.5	62.0	2	15	0	0	6	4	2	6	0	0	0
NFL To	otals	152	124	563	410	153	89.0	609,5	4	67	28t	2	57	20	10	113	0	0	0
Playof	ffs																	ST	
-				Та	ackle	BS				INT				Fu	ımb	es	Т	ack	des
Year	Team	GP	GS	т	S	Α	Sk	Yds	No	Yds	Lg	TD	PD	FF	FR	Yds	т	s	А
2011	N.Y. Giants	4	4	18	15	3	0.5	3.5	0	0	0	0	4	0	0	0	0	0	0
2020	Tampa Bay	1	1	3	2	1	0.0	0.0	0	0	0	0	1	0	0	0	0	0	0
Posts	eason	5	5	21	17	4	0.5	3.5	0	0	0	0	5	0	0	0	0	0	0

### **SINGLE-GAME HIGHS**

Tackles: 16 vs. Washington, 12/18/2011 (w/N.Y. Giants) Sacks: 3.0, three times, last vs. Houston, 12/21/19 Interceptions: 1, four times, last vs. L.A. Rams, 11/23/20 Passes Defensed: 2, 11 times, last at Detroit, 12/26/20 Forced Fumbles: 2, vs. Jacksonville, 11/28/10 (w/N.Y. Giants) Fumble Recoveries: 1, 10 times, last vs. Minnesota (12/13/20) Touchdowns: 1, three times, last at Cleveland, 11/27/16 (FR-TD, w/N.Y. Giants)

# **PIERRE-PAUL'S GAME-BY-GAME STATISTICS**

2020																		ST	
		ТА	СКІ	.ES					IN'	<b>FERC</b>	EPT	ION	S	FU	мв	LES	TA	CKL	ES
DATE	OPP	т	S	Α	TFL	SK	YDS	QH	NO	YDS	LG	TD	PD	FF	FR	YDS	т	S	Α
Sept. 13	@NO	3	2	1	1	1.0	9.0	1	0	0	0	0	0	0	0	0	0	0	0
Sept. 20	CAR	4	З	1	1	1.0	6.0	1	0	0	0	0	0	0	1	6	0	0	0
Sept. 27	@DEN	2	1	1	0	1.0	0.0	1	0	0	0	0	0	1	0	0	0	0	0
Oct. 4	LAC	2	0	2	0	0.0	0.0	0	0	0	0	0	0	0	0	0	0	0	0
Oct. 8	@CHI	4	З	1	0	1.0	17.0	1	0	0	0	0	0	1	0	0	0	0	0
Oct. 18	GB	6	2	4	0	1.5	15.0	З	0	0	0	0	0	1	0	0	0	0	0
Oct. 25	@LV	0	0	0	0	0.0	0.0	0	0	0	0	0	0	0	0	0	0	0	0
Nov. 2	@NYG	7	5	2	2	1.0	1.0	1	0	0	0	0	0	0	0	0	0	0	0
Nov. 8	NO	7	5	2	0	0.0	0.0	0	0	0	0	0	1	0	0	0	0	0	0
Nov. 15	@CAR	З	2	1	1	1.0	5.0	2	1	0	0	0	1	0	0	0	0	0	0
Nov. 23	LAR	6	4	2	0	0.0	0.0	0	1	15	15	0	2	0	0	0	0	0	0
Nov. 29	KC	4	3	1	1	1.0	1.0	1	0	0	0	0	0	0	0	0	0	0	0
Dec. 13	MIN	2	1	1	0	1.0	8.0	1	0	0	0	0	0	1	1	0	0	0	0
Dec. 20	@ATL	0	0	0	0	0.0	0.0	0	0	0	0	0	0	0	0	0	0	0	0
Dec. 27	@DET	2	0	2	0	0.0	0.0	2	0	0	0	0	2	0	0	0	0	0	0
Jan. 3	ATL	З	З	0	1	0.0	0.0	0	0	0	0	0	0	0	0	0	0	0	0
TOTALS		55	34	21	7	9.5	62.0	14	2	15	15	0	6	4	2	6	0	0	0
PLAYOF	FS																		
Jan. 9	@WAS	3	2	1	1		0.0	1	0	0	0	0	0	0	0	0	0	0	0
TOTALS		3	2	1	1	0.0	0.0	1	0	0	0	0	0	0	0	0	0	0	0

2019																	ST	
		TA	СКІ	ES				INT	ERC	EPT	ION	5	FU	JMB	LES	TA	СКІ	.ES
DATE	OPP	т	S	Α	TFL	SK YDS	QH	NO	YDS	LG	TD	PD	FF	FR	YDS	т	S	Α
Sept. 8	SF						Re	serve	'NFI									
Sept. 12	@CAR						Re	serve	'NFI									
Sept. 22	NYG						Re	serve	'NFI									
Sept. 29	@LAR						Re	serve	'NFI									
Oct. 6	@NO						Re	serve	'NFI									
Oct. 13	CAR						Re	serve	'NFI									
Oct. 27	@TEN	З	З	0	3	1.0 4.0	2	0	0	0	0	0	0	0	0	0	0	0
Nov. 3	@SEA	4	2	2	0	0.5 5.0	3	0	0	0	0	1	0	0	0	0	0	0
Nov. 10	ARI	З	2	1	0	0.0 0.0	1	0	0	0	0	0	0	0	0	0	0	0
Nov. 17	NO	З	3	0	0	0.0 0.0	0	0	0	0	0	0	0	0	0	0	0	0
Nov. 24	@ATL	1	1	0	0	1.0 9.0	2	0	0	0	0	0	1	0	0	0	0	0
Dec. 1	@JAC	З	3	0	2	1.0 6.0	3	0	0	0	0	0	0	0	0	0	0	0
Dec. 8	IND	1	1	0	0	0.0 0.0	0	0	0	0	0	0	0	0	0	0	0	0
Dec. 15	@DET	1	1	0	0	0.0 0.0	0	0	0	0	0	0	0	0	0	0	0	0
Dec. 21	HOU	4	4	0	3	3.0 16.0	3	0	0	0	0	0	0	0	0	0	0	0
Dec. 29	ATL	4	4	0	1	2.0 7.0	2	0	0	0	0	1	1	0	0	0	0	0
TOTALS		27	24	3	9	8.5 47.0	16	0	0	0	0	2	2	0	0	0	0	0

2018																	ST	
		ТА	СКІ	.ES				IN'	TERC	EPT	ION	5	FU	MB	LES	TA	СКІ	.ES
DATE	OPP	т	S	Α	TFL	SK YDS	QH	NO	YDS	LG	TD	PD	FF	FR	YDS	Т	S	Α
Sept. 9	@NO	0	0	0	0	0.0 0.0	0	0	0	0	0	0	0	0	0	0	0	0
Sept. 16	PHI	5	5	0	1	1.0 4.0	4	0	0	0	0	0	0	0	0	0	0	0
Sept. 24	PIT	5	5	0	2	2.0 8.0	4	0	0	0	0	0	1	0	0	0	0	0
Sept. 30	@CHI	7	6	1	2	1.0 10.0	1	0	0	0	0	0	0	0	0	0	0	0
Oct. 14	@ATL	2	2	0	1	1.0 8.0	1	0	0	0	0	0	0	0	0	0	0	0
Oct. 21	CLE	З	З	0	1	1.0 7.0	1	0	0	0	0	0	0	0	0	0	0	0
Oct. 28	@CIN	З	2	1	2	2.0 16.0	2	0	0	0	0	0	0	0	0	0	0	0
Nov. 4	@CAR	1	0	1	0	0.0 0.0	0	0	0	0	0	0	0	0	0	0	0	0
Nov. 11	WAS	1	0	1	0	0.0 0.0	0	0	0	0	0	0	0	0	0	0	0	0
Nov. 18	@NYG	7	4	3	1	1.5 13.0	2	0	0	0	0	0	0	0	0	0	0	0
Nov. 25	SF	З	З	0	1	1.0 11.0	2	0	0	0	0	0	0	0	0	0	0	0
Dec. 2	CAR	З	З	0	1	1.0 4.0	2	0	0	0	0	0	0	0	0	0	0	0
Dec. 9	NO	8	7	1	1	0.0 0.0	0	0	0	0	0	2	0	1	0	0	0	0
Dec. 16	@BAL	2	2	0	1	0.0 0.0	0	0	0	0	0	0	0	0	0	0	0	0
Dec. 23	@DAL	4	2	2	1	0.0 0.0	0	0	0	0	0	0	0	0	0	0	0	0
Dec. 30	ATL	4	4	0	1	1.0 3.0	1	0	0	0	0	0	0	0	0	0	0	0
TOTALS		58	48	10	16	12.584.0	20	0	0	0	0	2	1	1	0	0	0	0

<b>2017</b> (	W/N.Y. (	<b>BIA</b>	NTS	;)													ST	
			СКІ						TERC					JMB			CKL	
DATE	OPP	Т	S	Α	TFL	SK YDS	QН	NO	YDS	LG	TD	PD	FF	FR	YDS	Т.	S	<u>A</u>
Sept. 10	@DAL	5	З	2	1	0.0 0.0	1	0	0	0	0	0	0	0	0	0	0	0
Sept. 18	DET	з	З	0	0	1.0 3.0	1	0	0	0	0	0	1	0	0	0	0	0
Sept. 24	@PHI	5	1	4	0	0.0 0.0	0	0	0	0	0	0	0	0	0	0	0	0
Oct. 1	@TB	4	З	1	0	0.5 4.5	1	0	0	0	0	0	0	0	0	0	0	0
Oct. 8	LAC	4	4	0	0	0.0 0.0	1	0	0	0	0	0	0	0	0	0	0	0
Oct. 15	@DEN	8	7	1	3	3.0 17.0	2	0	0	0	0	0	1	0	0	0	0	0
Oct. 22	SEA	4	з	1	0	0.0 0.0	1	0	0	0	0	0	0	0	0	0	0	0
Nov. 5	LAR	з	З	0	0	0.0 0.0	0	0	0	0	0	0	0	0	0	0	0	0
Nov. 12	@SF	5	4	1	2	0.0 0.0	0	0	0	0	0	0	0	0	0	0	0	0
Nov. 19	KC	5	з	2	0	0.0 0.0	0	0	0	0	0	2	0	0	0	0	0	0
Nov. 23	@WAS	5	З	2	2	2.0 14.0	2	0	0	0	0	1	0	0	0	0	0	0
Dec. 3	@OAK	з	1	2	1	0.0 0.0	0	0	0	0	0	0	0	0	0	0	0	0
Dec. 10	DAL	5	2	з	0	0.0 0.0	1	0	0	0	0	0	0	0	0	0	0	0
Dec. 17	PHI	з	2	1	0	0.0 0.0	0	0	0	0	0	0	0	0	0	0	0	0
Dec. 24	@ARI	4	4	0	1	1.0 4.0	2	0	0	0	0	1	0	0	0	0	0	0
Dec. 31	WAS	2	2	0	1	1.0 6.0	1	0	0	0	0	1	0	0	0	0	0	0
TOTALS		68	48	20	11	8.548.5	13	0	0	0	0	5	2	0	0	0	0	0

<b>2016</b> (	W/N.Y. (	GIA	NTS	;)													ST	
			СКІ					IN	TERC	EPT	ION	S	FU	JMB	LES	TA	СКІ	.ES
DATE	OPP	т	S	Α	TFL	SK YDS	QH	I NO	YDS	LG	TD	PD	FF	FR	YDS	Т	S	Α
Sept. 11	@DAL	6	4	2	0	0.0 0.0	2	0	0	0	0	0	0	0	0	0	0	0
Sept. 18	NO	1	1	0	0	0.0 0.0	1	0	0	0	0	1	0	0	0	0	0	0
Sept. 25	WAS	8	6	2	2	1.0 6.0	1	0	0	0	0	1	1	0	0	0	0	0
Oct. 3	@MIN	2	1	1	0	0.0 0.0	1	0	0	0	0	0	0	0	0	0	0	0
Oct. 9	@GB	7	6	1	0	0.0 0.0	0	0	0	0	0	0	0	0	0	0	0	0
Oct. 16	BAL	з	2	1	0	0.0 0.0	1	0	0	0	0	2	0	0	0	0	0	0
Oct. 23	@LA	1	0	1	0	0.5 1.5	1	0	0	0	0	0	0	0	0	0	0	0
Nov. 6	PHI	5	з	2	1	0.0 0.0	2	0	0	0	0	1	0	0	0	0	0	0
Nov. 14	CIN	5	2	3	0	0.0 0.0	2	0	0	0	0	2	0	0	0	0	0	0
Nov. 20	CHI	5	4	1	1	2.5 19.0	3	0	0	0	0	1	1	0	0	0	0	0
Nov. 27	@CLE	7	5	2	з	3.0 14.0	2	0	0	0	0	0	1	1	43	0	0	0
Dec. 4	@PIT	з	1	2	0	0.0 0.0	0	0	0	0	0	0	0	0	0	0	0	0
Dec. 11	DAL							Inactiv	/e									
Dec. 18	DET							Inactiv	/e									
Dec. 22	@PHI							Inactiv	/e									
Jan. 1	@WAS							Inactiv	/e									
TOTALS		53	35	18	7	7.0 40.5	16	0	0	0	0	8	3	1	43	0	0	0

<b>2015</b> (	W/N.Y. (		NTS CKI					IN	TERC	EPT	ION	5	FL	лмв	LES	ТА	ST CKL	ES
DATE	OPP	Т		A	TFL	SK YDS	5 QH		YDS			-			YDS	т		A
Sept. 13	@DAL																	
Sept. 20	ATL																	
Sept. 24	WAS																	
Oct. 4	@BUF																	
Oct. 11	SF																	
Oct. 19	@PHI																	
Oct. 25	DAL																	
Nov. 1	@NO																	
Nov. 8	@TB	2	2	0	0	0.0 0.0	2	0	0	0	0	0	0	0	0	0	0	0
Nov. 15	NE	0	0	0	0	0.0 0.0	1	0	0	0	0	1	0	0	0	0	0	0
Nov. 29	@WAS	4	2	2	1	0.0 0.0	0	0	0	0	0	0	0	0	0	0	0	0
Dec. 6	NYJ	6	5	1	2	0.0 0.0	1	0	0	0	0	1	0	1	0	0	0	0
Dec. 14	@MIA	з	1	2	0	0.0 0.0	1	0	0	0	0	0	0	1	0	0	0	0
Dec. 20	CAR	з	З	0	1	1.0 9.0	1	0	0	0	0	1	0	0	0	0	0	0
Dec. 27	@MIN	2	2	0	0	0.0 0.0	1	0	0	0	0	1	0	0	0	0	0	0
Jan. 3	PHI	6	6	0	0	0.0 0.0	0	0	0	0	0	2	0	0	0	0	0	0
TOTALS		26	21	5	4	1.0 9.0	7	0	0	0	0	6	0	0	0	0	0	0

<b>2014</b> (	W/N.Y. 0		NTS CKI					IN	<b>FERC</b>	EPT		5	FU	MB	LES	ТА	ST CKL	
DATE	OPP	Т	S	Α	TFL	SK YDS	QH	NO	YDS	LG	TD	PD	FF	FR	YDS	т	S	Α
Sept. 8	@DET	4	2	2	0	0.0 0.0	0	0	0	0	0	0	0	0	0	0	0	0
Sept. 14	ARI	4	2	2	2	1.5 8.5	2	0	0	0	0	2	0	0	0	0	0	0
Sept. 21	HOU	7	6	1	1	0.0 0.0	0	0	0	0	0	1	0	0	0	0	0	0
Sept. 25	@WAS	7	1	6	0	0.0 0.0	0	0	0	0	0	0	0	0	0	0	0	0
Oct. 5	ATL	5	2	З	0	0.0 0.0	2	0	0	0	0	1	0	0	0	0	0	0
Oct. 12	@PHI	4	4	0	0	0.0 0.0	0	0	0	0	0	0	0	0	0	0	0	0
Oct. 19	@DAL	6	6	0	3	2.0 12.0	3	0	0	0	0	0	0	0	0	0	0	0
Nov. 3	IND	2	1	1	0	0.0 0.0	1	0	0	0	0	1	0	0	0	0	0	0
Nov. 9	@SEA	7	6	1	1	0.0 0.0	1	0	0	0	0	1	1	0	0	0	0	0
Nov. 16	SF	1	1	0	0	0.0 0.0	0	0	0	0	0	0	0	0	0	0	0	0
Nov. 23	DAL	2	2	0	0	0.0 0.0	1	0	0	0	0	0	0	1	0	0	0	0
Nov. 30	@JAX	4	з	1	1	1.5 9.5	2	0	0	0	0	0	0	0	0	0	0	0
Dec. 7	@TEN	7	4	З	2	2.0 15.0	1	0	0	0	0	0	1	0	0	0	0	0
Dec. 14	WAS	7	6	1	2	2.5 17.5	5	0	0	0	0	0	1	0	0	0	0	0
Dec. 21	@STL	4	4	0	1	1.0 5.0	1	0	0	0	0	0	0	0	0	0	0	0
Dec. 28	PHI	5	4	1	3	2.0 21.0	2	0	0	0	0	0	0	0	0	0	0	0
TOTALS		76	54	22	16	12.588.5	21	0	0	0	0	6	3	1	0	0	0	0

<b>2013</b> (	W/N.Y. (	GIA	NTS	5)														ST	
			CKL						IN'	TERC	EPT	ON	s	FU	JMB	LES	ТА	CKL	.ES
DATE	OPP	т	S	Α	TFL	SK	YDS	QH	NO	YDS	LG	TD	PD	FF	FR	YDS	т	S	Α
Sept. 8	@DAL	1	1	0	1	1.0	11.0	1	0	0	0	0	0	0	0	0	0	0	0
Sept. 15	DEN	5	4	1	0	0.0	0.0	0	0	0	0	0	0	0	0	0	0	0	0
Sept. 22	@CAR	5	5	0	1	0.0	0.0	0	0	0	0	0	0	0	0	0	0	0	0
Sept. 29	@KC	1	1	0	0	0.0	0.0	0	0	0	0	0	0	0	0	0	0	0	0
Oct. 6	PHI	1	1	0	1	0.0	0.0	2	0	0	0	0	1	0	0	0	0	0	0
Oct. 10	@CHI	2	1	1	1	0.0	0.0	0	0	0	0	0	0	0	0	0	0	0	0
Oct. 21	MIN	2	1	1	0	0.0	0.0	2	0	0	0	0	1	0	0	0	0	0	0
Oct. 27	@PHI	2	2	0	1	0.0	0.0	0	0	0	0	0	1	0	0	0	0	0	0
Nov. 10	OAK	4	2	2	1	0.0	4.0	1	0	0	0	0	0	0	0	0	0	0	0
Nov. 17	GB	з	1	2	0	0.0	0.0	0	1	24	24t	1	1	0	0	0	0	0	0
Nov. 24	DAL	1	1	0	0	0.0	0.0	0	0	0	0	0	0	0	0	0	0	0	0
Dec. 1	@WAS								Inactiv	/e									
Dec. 8	@SD								Inactiv	/e									
Dec. 15	SEA								Inactiv	/e									
Dec. 22	@DET								Inactiv	/e									
Dec. 29	WAS								Inactiv	/e									
TOTALS		27	20	7	6	1.0	15.0	6	1	24	24T	1	4	0	0	0	0	0	0

<b>2012</b> (	w/n.y. c		NTS CKL					IN	TERC	EPT	ION	5	FU	IMB	LES	ТА	ST СКІ	.ES
DATE	OPP	Т	S	Α	TFL	SK YDS	QH	NO	YDS	LG	TD	PD	FF	FR	YDS	Т	S	Α
Sept. 5	DAL	4	3	1	1	0.0 0.0	0	0	0	0	0	0	0	0	0	0	0	0
Sept. 16	тв	8	4	4	2	1.0 8.0	1	0	0	0	0	0	0	0	0	0	0	0
Sept. 20	@CAR	з	1	2	0	0.5 3.0	2	0	0	0	0	2	0	0	0	0	0	0
Sept. 30	@PHI	2	2	0	1	0.0 0.0	0	0	0	0	0	0	0	0	0	0	0	0
Oct. 7	CLE	2	1	1	0	0.0 0.0	0	0	0	0	0	1	0	0	0	0	0	0
Oct. 14	@SF	з	2	1	2	2.0 20.0	3	0	0	0	0	1	0	0	0	0	0	0
Oct. 21	WAS	4	3	1	1	1.0 12.0	1	0	0	0	0	0	1	0	0	0	0	0
Oct. 28	@DAL	4	3	1	1	1.0 9.0	1	1	28	28t	1	1	0	0	0	0	0	0
Nov. 4	PIT	8	6	2	2	1.0 12.0	1	0	0	0	0	0	0	0	0	0	0	0
Nov. 11	@CIN	5	3	2	1	0.0 0.0	0	0	0	0	0	0	0	0	0	0	0	0
Nov. 25	GB	з	1	2	0	0.0 0.0	0	0	0	0	0	0	0	1	10	0	0	0
Dec. 3	@WAS	з	1	2	0	0.0 0.0	0	0	0	0	0	0	0	0	0	0	0	0
Dec. 9	NO	6	5	1	0	0.0 0.0	0	0	0	0	0	0	0	0	0	0	0	0
Dec. 16	@ATL	2	2	0	0	0.0 0.0	0	0	0	0	0	0	0	0	0	0	0	0
Dec. 23	@BAL	4	2	2	1	0.0 0.0	1	0	0	0	0	0	0	0	0	0	0	0
Dec. 30	PHI	5	4	1	1	0.0 0.0	0	0	0	0	0	0	0	0	0	0	0	0
TOTALS		66	43	23	13	6.564.0	10	1	28	<b>28</b> T	1	5	1	1	10	0	0	0

<b>2011</b> (v	V/N.Y. G	IAN	ITS	)													ST	
			СКІ					IN	<b>FERC</b>	EPT	ION	S	FL	ЛВ	LES	ТА	СКІ	ES
DATE	OPP	т	S	Α	TFL	SK YDS	QH	NO	YDS	LG	TD	PD	FF	FR	YDS	т	S	Α
Sept. 11	@WAS	6	5	1	3	2.0 26.0	1	0	0	0	0	0	1	0	0	0	0	0
Sept. 19	STL	2	2	0	2	0.5 4.0	2	0	0	0	0	1	0	0	0	0	0	0
Sept. 25	@PHI	9	7	2	2	2.0 12.0	2	0	0	0	0	1	0	0	0	0	0	0
Oct. 2	@ARI	4	2	2	0	0.0 0.0	1	0	0	0	0	1	0	0	0	0	0	0
Oct. 9	SEA	5	5	0	2	2.0 8.0	3	0	0	0	0	1	0	0	0	0	0	0
Oct. 16	BUF	З	З	0	1	1.0 9.0	2	0	0	0	0	1	0	0	0	0	0	0
Oct. 30	MIA	5	З	2	1	1.0 0.0	2	0	0	0	0	0	0	0	0	0	0	0
Nov. 6	@NE	з	1	2	1	1.0 4.0	1	0	0	0	0	0	0	0	0	0	0	0
Nov. 13	@SF	2	2	0	0	0.0 0.0	0	0	0	0	0	0	0	0	0	0	0	0
Nov. 20	PHI	4	з	1	1	1.0 3.0	1	0	0	0	0	0	0	0	0	0	0	0
Nov. 28	@NO	6	5	1	1	0.0 0.0	1	0	0	0	0	0	0	0	0	0	0	0
Dec. 4	GB	з	з	0	2	0.0 0.0	2	0	0	0	0	2	0	0	0	0	0	0
Dec. 11	@DAL	8	6	2	2	2.0 12.0	2	0	0	0	0	0	1	0	0	0	0	0
Dec. 18	WAS	16	11	5	2	1.0 8.0	3	0	0	0	0	0	0	0	0	0	0	0
Dec. 24	@NYJ	5	4	1	2	2.0 14.0	3	0	0	0	0	0	0	0	0	0	0	0
Jan. 1	DAL	5	4	1	1	1.0 12.0	2	0	0	0	0	0	0	0	0	0	0	0
TOTALS		86	66	20	23	16.5112.0	28	0	0	0	0	7	2	0	0	0	0	0
PLAYOF																		
Jan. 8	ATL	8	6	2	2	0.0 0.0	0	0	0	0	0	0	0	0	0	0	0	0
Jan. 15	@GB	2	2	0	0	0.0 0.0	0	0	0	0	0	1	0	0	0	0	0	0
Jan. 22	@SF	6	5	1	1	0.5 3.5	1	0	0	0	0	1	0	0	0	0	0	0
Feb. 5	@NE	2	2	0	1	0.0 0.0	1	0	0	0	0	2	0	0	0	0	0	0
TOTALS		18	15	3	4	0.5 3.5	2	0	0	0	0	4	0	0	0	0	0	0

PLAYER BIOS | 167

	W/N.Y. 0		СКІ					IN'	<b>FERC</b>	EPT	ION	5	FU	MB	LES	TA	СКГ	.ES
DATE	OPP	т	S	Α	TFL	SK YDS	QBH	NO	YDS	LG	TD	PD	FF	FR	YDS	Т	S	Α
Sept. 12	CAR	1	0	1	0	0.0 0.0	0	0	0	0	0	0	0	0	0	1	1	0
Sept. 19	@IND	0	0	0	0	0.0 0.0	0	0	0	0	0	0	0	0	0	0	0	0
Sept. 26	TEN	1	1	0	1	0.0 0.0	0	0	0	0	0	0	0	0	0	0	0	0
Oct. 3	CHI	0	0	0	0	0.0 0.0	0	0	0	0	0	0	0	0	0	0	0	0
Oct. 10	@HOU	0	0	0	0	0.0 0.0	1	0	0	0	0	1	0	0	0	2	2	0
Oct. 17	DET	2	2	0	1	0.0 0.0	0	0	0	0	0	0	0	0	0	2	2	0
Oct. 25	@DAL	0	0	0	0	0.0 0.0	1	0	0	0	0	0	0	0	0	0	0	0
Nov. 7	@SEA	0	0	0	0	0.0 0.0	0	0	0	0	0	0	0	0	0	0	0	0
Nov. 14	DAL	1	1	0	0	0.0 0.0	0	0	0	0	0	1	0	0	0	0	0	0
Nov. 21	@PHI	0	0	0	0	0.0 0.0	0	0	0	0	0	0	0	0	0	1	1	0
Nov. 28	JAC	6	5	1	0	2.0 18.0	1	0	0	0	0	0	2	0	0	2	1	1
Dec. 5	WAS	з	з	0	2	2.0 15.0	2	0	0	0	0	1	0	1	0	0	0	0
Dec. 13	@MIN	2	1	1	1	0.0 0.0	0	0	0	0	0	1	0	0	0	0	0	0
Dec. 19	PHI	2	2	0	1	0.5 3.0	2	0	0	0	0	2	0	0	0	0	0	0
Dec. 26	@GB	з	2	1	1	0.0 0.0	0	0	0	0	0	0	0	0	0	0	0	0
Jan. 2	@WAS	0	0	0	0	0.0 0.0	1	0	0	0	0	0	0	1	0	1	1	0
TOTALS		21	17	4	7	4.5 36.0	8	0	0	0	0	6	2	2	0	9	8	1





X Signed by Tampa Bay on March 14, 2019, as an unrestricted free agent from the San Francisco 49ers.

# **ORIGINALLY ENTERED NFL:**

X Originally entered the NFL as a fifthround pick (165th overall) of the San Francisco 49ers in the 2015 NFL Draft.

# AWARDS & ACCOLADES:

- X 2020 Pro Football Focus Second-Team All-Pro Selection
- X NFC Special Teams Player of the Week (Week 9, 2018).

# **CAREER HIGHLIGHTS:**

- X Played with the San Francisco 49ers (2015-18), before joining the Buccaneers.
- X Has played in 96 career regular season games, logging 446 punts (one blocked) for 19,549 yards (43.8 avg.), with 19 touchbacks, 150 punts inside the 20 and a net average of 39.7 yards.
- X Has kicked off 441 times, with 347 touchbacks (78.7 pct.).
- X Has played in one postseason game, punting three times for 127 yards (42.3 avg.), placing two inside the 20 with

a net average of 42.3 yards. Also has eight kickoffs, with seven touchbacks.

- X Since entering the league in 2015, Pinion's 149 punts inside the 20 are ninth-most in the NFL.
- X His 78.8 touchback percentage ranks second the league since 2015 (min. 50 kickoffs).
- X Set an NFL single-season record in 2019 with 88 touchbacks on kickoffs. Posted the second-most ever touchbacks in 2020, with 85.
- X Earned NFC Special Teams Player of the Week after punting three times for 134 yards (career-high 54.7 avg.) with a net average of 48.0 against the Oakland Raiders (11/1/18)
- X Single-game career high for punts inside the 20 is four, accomplished six times (most recently at Arizona Cardinals, 10/28/18).
- X Notched a career-best 48.4 net punting average at Arizona (10/1/17).
- X Registered a career-long 65-yard punt against the Dallas Cowboys (10/2/16).
- X Recorded a career-high 433 punting yards at Chicago Bears (12/6/15), while tying a career-high nine punts (matched three times).
- X Made NFL debut against Minnesota Vikings (9/14/15), punting three times for 140 yards, with two inside the 20.

## 2020 HIGHLIGHTS:

- X Led the league in kickoff touchbacks (85), the second-most in league history, trailing only Pinion's 2019 mark. He ranked third in the NFL in kickoff touchback percentage (87.8).
- X At New Orleans (9/13), punted five times for 236 yards (47.2 avg.) and had all four kickoffs go for touchbacks.





- X Punted four times for 168 yards, with a net average of 42.3, including two punts inside the 20 against Carolina (9/20). Also had all six kickoffs go for touchbacks.
- X Placed three of his five punts at Denver (9/27) inside the 20-yard line, while recording all six kickoffs for touchbacks.
- X Punted three times for 171 yards (57.0 avg.), placing two inside the 20-yard line and finishing the day with a 53.7 net average. Also made a tackle on special teams.
- X His 53.7 net punting average in Week 4 is the highest for any NFL punter with at least three punts in a game since 2018 (Seattle P Michael Dickson, Week 1 vs. Denver).
- X On Thursday Night Football at Chicago (10/8), punted three times for 140 yards (46.7 avg.) with one inside the 20, for a net average of 44.7.
- X Punted five times for 192 yards, with zero return yards allowed, placing one punt inside the 20 against Green Bay (10/18). Also placed all seven kickoffs four touchbacks.
- X At Las Vegas (10/25), punted three times for 128 yards with no returns, a 42.7 net average. One of his punts was placed for inside the 20. Seven-of-eight kickoffs went for a touchback, with lone kickoff returned only four yards.
- X On Monday Night Football at New York Giants, punted three times for 126 yards, placing one at the New York fouryard line.
- X Punted four times for 161 yards against New Orleans (11/8).
- X Against L.A. Rams (11/23), punted five times for 245 yards (49.0 avg.), with two inside the 20 and a net average of 44.2. Also placed all five kickoffs for a touchback.

- X Registered a season-long 62-yard punt and posted a career-best 52.0 gross punting average (min. four punts) against Kansas City (11/29). Also placed all five kickoffs for a touchback.
- X Against Minnesota (12/13), punted three times for 151 yards (50.3 avg.), placing one inside the 20 and finishing the day with a net average of 45.3. Also placed all five kickoffs for a touchback.
- X Placed three-of-five punts inside the 20 at Atlanta (12/20), finishing the game with a 41.0 net average.
- X Did not punt against Atlanta (1/3/21), but recorded six touchbacks on kickoffs.
- X Made postseason debut at Washington (1/9/21), punting three times for 127 yards (42.3 avg.), placing two inside the 20 with a net average of 42.3 yards. Also had eight kickoffs, with seven touchbacks.

## **COLLEGE/PERSONAL:**

- X Played in 34 games at Clemson (2012-14), punting 140 times for 5,754 yards (41.1 average), with 55 punts inside the 20 and a 39.2 net average.
- X Declared for the NFL Draft following his junior season.

- X Attended Northwest Cabarrus High School (Concord, North Carolina), where he earned USA Today High School All-American honors.
- X Born Bradley Alexander Pinion on June 1, 1994, in Mecklenburg, North Carolina.

# **COMMUNITY:**

- X In 2020, supported Convoy of Hope as part of the NFL's My Cause, My Cleats initiative.
- X Pinion is one of four leaders on the Social Justice board. He helped create and participate in several social justice initiatives throughout the year, including a visit to the Juvenile Detention Center and Mock Trial.
- X In November 2019, Buccaneers specialist helped serve dinner to patients undergoing cancer treatments and their families at Florida Cancer Specialist.
- X For every punt downed inside the 20yard line Pinion sponsored a dog at the Hillsborough County Pet Resource Center, taking care of all costs in hopes of finding them a happy home. Since November 2019, Pinion sponsored a total of 15 dogs.

# **PINION'S CAREER STATISTICS**

						G						
				-	•	OPP						
YEAR	TEAM	GP	NO	YDS	AVG	RET	YDS	NET	тв	IN 20	LG	BLK
2015	San Francisco	16	91	3,969	43.6	44	282	39.4	5	31	62	0
2016	San Francisco	16	100	4,402	44.0	40	345	39.8	4	28	65	0
2017	San Francisco	16	75	3,255	43.4	33	138	41.3	1	31	59	0
2018	San Francisco	16	68	2,973	43.7	25	195	39.1	4	22	64	1
2019	Tampa Bay	16	57	2,464	43.2	25	222	38.3	3	19	63	0
2020	Tampa Bay	16	55	2,486	45.2	23	236	40.2	2	19	62	0
NFL To	tals	96	446	19,549	43.8	189	1,340	39.7	19	150	65	1
PLAYO	FFS					OPP						
YEAR	TEAM	GP	NO	YDS	AVG	RET	YDS	NET	ТВ	IN 20	LG	BLK
2020	Tampa Bay	1	3	127	42.3	0	127	42.3	0	2	53	0
NFL To	tals	1	3	127	42.3	0	127	42.3	0	2	53	0

### **SINGLE-GAME HIGHS**

Punts: 9, five times, last vs. Seattle, 11/26/17 (w/San Francisco)
 Gross Yards: 433, at Chicago, 12/6/15 (w/San Francisco)
 Gross Average (min. 4 att.): 52.0, vs. Kansas City, 11/29/20
 Net Average (min. 4 att.): 42.0, vs. Kansas City, 11/29/20
 Net Average (min. 4 att.): 43.4, at Arizona, 10/1/17 (w/San Francisco)
 Punts Inside the 20: 4, six times, last at Arizona, 10/28/18 (w/San Francisco)
 Longest Punt: 65, vs. Dallas, 10/2/16 (w/San Francisco)
 ST Tackles: 6 - 1 in 2020; 1 in 2019; 1 in 2018; 1 in 2016; 2 in 2015

# **PINION'S GAME-BY-GAME STATISTICS**

2020						PUNTING	3				
DATE	OPP	NO	YDS	AVG	RET	YDS	NET	тв	IN 20	LG	BLK
Sept. 13	@NO	5	236	47.2	4	59	35.4	0	0	59	0
Sept. 20	CAR	4	168	42.0	2	-1	-0.5	0	2	49	0
Sept. 27	@DEN	5	219	43.8	0	0	39.8	1	3	58	0
Oct. 4	LAC	3	171	57.0	1	10	53.7	0	2	58	0
Oct. 8	@CHI	3	140	46.7	1	6	44.7	0	1	56	0
Oct. 18	GB	5	192	38.4	0	-	38.4	0	1	47	0
Oct. 25	@LV	3	128	42.7	0	-	42.7	0	1	49	0
Nov. 2	@NYG	3	126	42.0	1	11	38.3	0	1	49	0
Nov. 8	NO	4	161	40.3	3	30	10.0	0	0	49	0
Nov. 15	@CAR	0	0	-	0	-	-	0	0	-	0
Nov. 23	LAR	5	245	49.0	2	4	44.2	1	2	59	0
Nov. 29	KC	4	208	52.0	4	20	47.0	0	1	62	0
Dec. 13	MIN	3	151	50.3	2	15	45.3	0	1	61	0
Dec. 20	@ATL	5	209	41.8	1	4	41.0	0	3	52	0
Dec. 27	@DET	3	132	44.0	2	78	18.0	0	1	49	0
Jan. 3	ATL	0	0	-	0	-	-	0	0	-	0
TOTALS		55	2,486	45.2	23	236	40.2	2	19	62	0
Playoffs											
DATE	OPP	NO	YDS	AVG	RET	YDS	NET	TB	IN 20	LG	BLK
Jan. 9	@WAS	3	127	42.3	0	0	42.3	0	2	53	0
TOTALS		3	127	42.3	0	0	42.3	0	2	53	0

2019						PUNTING	3				
DATE	OPP	NO	YDS	AVG	RET	YDS	NET	тв	IN 20	LG	BLK
Sept. 8	SF	2	42	21.0	0	0	21.0	0	1	39	0
Sept. 12	@CAR	6	295	49.2	4	39	42.7	0	2	63	0
Sept. 22	NYG	4	179	44.8	1	13	36.5	1	1	49	0
Sept. 29	@LAR	2	88	44.0	0	0	34.0	1	0	46	0
Oct. 6	@NO	6	263	43.8	3	8	42.5	0	2	48	0
Oct. 13	CAR	6	267	44.5	1	10	42.8	0	1	49	0
Oct. 27	@TEN	3	129	43.0	0	0	43.0	0	2	50	0
Nov. 3	@SEA	4	161	40.3	2	15	36.5	0	1	45	0
Nov. 10	ARI	3	142	47.3	1	2	46.7	0	2	49	0
Nov. 17	NO	3	129	43.0	3	32	32.3	0	1	46	0
Nov. 24	@ATL	4	175	43.8	3	8	41.8	0	3	54	0
Dec. 1	@JAC	4	193	48.3	2	48	31.3	1	0	63	0
Dec. 8	IND	2	91	45.5	2	34	28.5	0	0	46	0
Dec. 15	@DET	3	109	36.3	0	0	36.3	0	2	40	0
Dec. 21	HOU	2	81	40.5	1	10	35.5	0	1	42	0
Dec. 29	ATL	3	120	40.0	2	3	39.0	0	0	46	0
TOTALS		57	2,646	43.2	25	222	38.3	3	19	63	0

<b>2018</b> (	W/SAN	FRANC				PUNTING	•				
DATE	OPP	NO	YDS	AVG	RET	YDS	NET	тв	IN 20	LG	BLK
Sept. 9	@MIN	4	174	43.5	3	7	41.8	0	1	48	0
Sept. 16	DET	5	227	45.4	4	11	43.2	0	3	59	0
Sept. 23	@KC	4	148	37	1	5	35.8	0	1	43	0
Sept. 30	@LAC	5	235	47	4	82	30.6	0	0	55	0
Oct. 7	ARI	4	177	44.3	1	0	39.3	1	1	50	0
Oct. 15	@GB	3	126	42	1	6	40.0	0	0	47	0
Oct. 21	LAR	4	160	40	2	36	24.8	0	2	54	1
Oct. 28	@ARI	7	285	40.7	0	0	40.7	0	4	48	0
Nov. 1	OAK	3	164	54.7	0	0	48.0	1	1	64	0
Nov. 12	NYG	3	133	44.3	1	7	42.0	0	1	47	0
Nov. 25	@TB	6	260	43.3	1	6	42.3	0	3	56	0
Dec. 2	@SEA	5	202	40.4	1	-4	41.2	0	2	48	0
Dec. 9	DEN	5	210	42	3	20	34.0	1	1	47	0
Dec. 16	SEA	4	192	48	1	8	41.0	1	0	55	0
Dec. 23	CHI	4	181	45.3	0	0	45.3	0	1	49	0
Dec. 30	@LAR	2	99	49.5	2	11	44.0	0	1	55	0
TOTALS		68	2,973	43.7	25	195	39.1	4	22	64	1

<b>2017</b> (	W/SAN F	RANC	ISCO)			PUNTING	3				
DATE	OPP	NO	YDS	AVG	RET	YDS	NET	ТВ	IN 20	LG	BLK
Sept. 10	CAR	4	163	40.8	3	7	39.0	0	1	49	0
Sept. 17	@SEA	7	307	43.9	3	0	43.9	0	4	51	0
Sept. 21	LAR	2	83	41.5	1	0	41.5	0	2	51	0
Oct. 1	@ARI	7	351	50.1	4	12	48.4	0	3	59	0
Oct. 8	@IND	6	274	45.7	2	-1	45.8	0	1	55	0
Oct. 15	@WAS	6	254	42.3	1	6	41.3	0	4	49	0
Oct. 22	DAL	4	180	45.0	1	0	45.0	0	2	48	0
Oct. 29	@PHI	8	364	45.5	2	14	41.3	1	2	57	0
Nov. 5	ARI	8	352	44.0	4	16	42.0	0	3	54	0
Nov. 12	NYG	1	45	45.0	1	0	45.0	0	1	45	0
Nov. 26	SEA	9	342	38.0	2	7	37.2	0	4	49	0
Dec. 3	@CHI	2	72	36.0	2	68	2.0	0	0	44	0
Dec. 10	@HOU	5	207	41.4	4	3	40.8	0	2	54	0
Dec. 17	TEN	1	43	43.0	1	0	43.0	0	0	43	0
Dec. 24	JAC	3	131	43.7	0	0	43.7	0	2	45	0
Dec. 31	@LAR	2	87	43.5	2	6	40.5	0	0	51	0
TOTALS		75	3,255	43.4	33	138	41.3	1	31	59	0

<b>2016</b> (	W/SAN	FRANC	ISCO)		- I	PUNTING	3				
DATE	OPP	NO	YDS	AVG	RET	YDS	NET	тв	IN 20	LG	BLK
Sept. 12	LAR	7	319	45.6	4	38	40.1	0	1	52	0
Sept. 18	@CAR	7	318	45.4	3	28	41.4	0	4	55	0
Sept. 25	@SEA	7	319	45.6	3	70	32.7	1	2	61	0
Oct. 2	DAL	4	196	49.0	2	25	42.8	0	1	65	0
Oct. 6	ARI	7	349	49.9	4	25	46.3	0	1	57	0
Oct. 16	@BUF	5	209	41.8	2	16	34.6	1	1	57	0
Oct. 23	TB	6	254	42.3	2	15	39.8	0	3	57	0
Nov. 6	NO	2	85	42.5	0	0	42.5	0	0	51	0
Nov. 13	@ARI	7	305	43.6	3	13	41.7	0	3	52	0
Nov. 20	NE	8	333	41.6	4	46	33.4	1	0	49	0
Nov. 27	@MIA	4	189	47.3	3	6	45.8	0	1	59	0
Dec. 4	@CHI	8	308	38.5	1	3	38.1	0	2	44	0
Dec. 11	NYJ	6	239	39.8	1	0	39.8	0	1	46	0
Dec. 18	@ATL	7	318	45.4	2	42	39.4	0	2	57	0
Dec. 24	@LAR	9	372	41.3	5	12	37.8	1	3	47	0
Jan. 1	SEA	6	289	48.2	1	6	47.2	0	3	53	0
TOTALS		100	4,402	44.0	40	345	39.8	4	28	65	0

2015 (	W/SAN	FRANC	(ISCO)			PUNTING	à				
DATE	OPP	NO	YDS	AVG	RET	YDS	NET	тв	IN 20	LG	BLK
Sept. 14	MIN	3	140	46.7	2	9	43.7	0	2	52	0
Sept. 20	@PIT	4	171	42.8	1	16	38.8	0	1	47	0
Sept. 27	@ARI	6	283	47.2	3	14	44.8	0	4	56	0
Oct. 4	GB	6	247	41.2	3	14	38.8	0	1	59	0
Oct. 11	@NYG	3	138	46.0	3	31	35.7	0	0	50	0
Oct. 18	BAL	4	152	38.0	1	9	30.8	1	1	52	0
Oct. 22	SEA	9	390	43.3	5	11	42.1	0	2	54	0
Nov. 1	@STL	9	412	45.8	3	-2	43.8	1	3	60	0
Nov. 8	ATL	5	241	48.2	4	76	33.0	0	0	58	0
Nov. 22	@SEA	7	306	43.7	4	1	43.6	0	2	52	0
Nov. 29	ARI	4	166	41.5	1	15	37.8	0	2	46	0
Dec. 6	@CHI	9	433	48.1	6	72	37.9	1	3	62	0
Dec. 13	@CLE	7	286	40.9	3	11	36.4	1	3	44	0
Dec. 20	CIN	7	284	40.6	3	-1	40.7	0	3	53	0
Dec. 27	@DET	3	125	41.7	0	0	41.7	0	1	47	0
Jan. 3	STL	5	195	39.0	2	6	33.8	1	3	61	0
TOTALS		91	3,969	43.6	44	282	39.4	5	31	62	0



X Selected in the second round (34th overall) of the 2015 NFL Draft by the Buccaneers.

## **AWARDS & ACCOLADES:**

X 2015 PFWA All-Rookie Team Selection.

# **CAREER HIGHLIGHTS:**

- X Has started all 94 career regular season games he has played in.
- X Started on postseason contest.
- X Since entering the league in 2015, has played the third-most snaps of any offensive player in the NFL with 6,684.
- X Started the first 77 games of his career, trailing only Paul Gruber for the most consecutive starts to begin a Buccaneers career.
- X Since becoming a starter in 2015, has been part of a Buccaneers offensive line that has helped block for an offense that ranks third in third-down conversion rate (43.2), while recording the thirdmost yards per game in the NFL (380.5), second-most passing yards per game (278.5), fourth-highest yards per play (5.82) and eighth-most points per game (24.8) in that span.
- X In 2019, started 15 games at left tackle as part of an offensive line that helped guide an offense that averaged 28.6 points per game, the third-highest mark in the league, posting 397.9 yards per game, the third-highest mark in the NFL, with 302.8 passing yards per game, the best mark in the NFL. The team's 458 points scored are a franchise record.
- X In 2018, was part of an offensive line that helped block for an offense that led the NFL in passing yards per game (320.3), while ranking third in total yards per game (415.5) and fourth in yards per play (6.30). Tampa Bay's offense



set team records in net yards (6,648), passing yards (5,125), points scored (396) and first downs (388). The team's 5,125 passing yards are the fourth-most in a season in NFL history.

- X Made NFL and Buccaneers debut in a start in the 2015 season opener vs. Tennessee (9/13/2015) and proceeded to start each of the remaining 15 games on the year, all at left tackle.
- X In 2015, helped block for an offense that finished the season ranked fifth in the league in total offense (375.9 ypg) and fifth in rushing (134.9 ypg), while tying for the league lead in rushing average (4.8).
- X Part of a 2015 unit that helped the offense to a then-franchise-record 6,014 net yards on the year, while also recording 2,162 rushing yards for the second-most in a single season in team history.
- X In 2015, the Tampa Bay offensive line allowed only 27 sacks over the season, the third-fewest since 1983 when sacks became an official statistic.

## 2020 HIGHLIGHTS:

- X Part of an offensive line that allowed a sack on 3.51 percent of all pass attempts, the second-lowest mark in the NFL and the second-lowest mark in a season in team history. Helped block for an offense that ranks second in passing yards per game (289.1), third in points per game (30.8), seventh in yards per game (384.1), seventh in yards per play (6.04).
- X Started at left tackle in all 15 games played.
- X Started at left tackle in Week 1 at New Orleans (9/13).
- X Against Carolina (9/20), was part of an offensive line that helped pave the way

for 122 rushing yards and allowed zero sacks in a win.

- X Started at left tackle in a win at Denver (9/27).
- X Helped block for an offense that produced 115 rushing yards and totaled 484 net yards while allowing no sacks in a win against L.A. Chargers (10/4).
- X Started at left tackle on Thursday Night Football at Chicago (10/8), helping block for Ronald Jones' 106 yard rushing effort.
- X Part of an offensive line that allowed zero sacks and helped block for 158 rushing yards in a 38-10 Buccaneers win against Green Bay (10/18).
- X At Las Vegas (10/25), part of the offensive line that held the Raiders without a sack on 45 pass attempts.
- X A member of the Buccaneers offensive line that held consecutive opponents without a sack, the first time for Tampa Bay since 2008.
- X Started at left tackle on Monday Night Football at New York Giants (11/2) and on Sunday Night Football against New Orleans (11/8).
- X At Carolina (11/15), helped block for a unit that totaled 544 net yards of offense, the third-highest single-game mark in franchise history - with 210 rushing yards, Tampa Bay's most rushing yards since 2016 (Week 7 at San Francisco).
- X Started at left tackle against L.A. Rams (11/23) and vs. Kansas City (11/29).
- X Against Minnesota (12/13), was part of an offensive line that held the Vikings without a sack and helped block for 107 rushing yards.
- X Started at Detroit (12/26), helping the Buccaneers total a team-record 588 yards of total offense.

Name (Team) 1. Jason Kelce (PHI) 2. Jake Matthews (ATL) <b>3. Donovan Smith (TB)</b> 4. Matt Ryan (ATL) 5. DoAptra Harking (API)	<u>Snaps</u> 6,648 6,439 <b>6,384</b> 6,361
5. DeAndre Hopkins (ARI)	6,337

**2015-20 OFFENSIVE SNAPS LEADERS** 



- X Against Atlanta (1/3/21), blocked for an offense that totaled 485 net yards and scored 44 points - the first time in Tampa Bay history scoring 40+ points in consecutive games.
- X Made postseason debut at Washington (1/9), blocking for an offense that recorded a franchise playoff record 507 yards of offense.

### **COLLEGE:**

- X Started 31-of-32 career games played at Penn State (2011-14).
- X Played in the 2015 Senior Bowl.
- X Started 11 games in his redshirt junior season.
- X Named first-team preseason All-Big Ten by USA Today and Lindy's, while earning second-team preseason all-conference honors from Athlon Sports and Phil Steele.
- X Part of an offense that put together a school-record 454 passing yards against UCF.
- X As a redshirt sophomore (2013), started 11 games at left tackle.
- X Honorable mention All-Big Ten choice.
- X Blocked for Big Ten Freshman-ofthe-Year, quarterback Christian Hackenberg, who set 12 school freshman records.
- X Saw his first collegiate action as a redshirt freshman (2012), starting 9-of-10 games at left tackle.
- X Helped block for a Penn State squad that led the Big Ten in total offense (437.0 yards per game) in conference play, while ranking second in scoring offense (32.6 points per game) and passing offense (283.1 yards per game) against Big Ten opponents.
- X Selected to ESPN.com Big Ten All-Freshman team.

- X Redshirted as a freshman in 2011.
- X Graduated with a degree in criminology.

### PERSONAL:

- X Attended Owings Mills High School (Owings Mills, Baltimore).
- X Played in the 2011 U.S. Army All-American Bowl.
- X Rated a four-star recruit by 24/7sports. com.
- X Earned first-team all-state honors and Baltimore Sun first-team all-met selection.
- X Did not allow a sack as a junior or senior.
- X Son of Sharon Thomas.
- X Has three sisters, Danielle and Tamika Thomas and Ebony Smith, and one brother, Dwayne Thomas.
- X Born Donovan Cole Smith on June 23, 1993 in Hempstead, New York.

### **COMMUNITY:**

- X In 2020, supported Autism Speaks as part of the NFL's My Cause, My Cleats initiative.
- X Smith helped encourage young men at the Juvenile Detention Center in Tampa sharing his childhood story during discussions. He also ate lunch and played football.
- X In November 2019, Smith participated in the 13th annual Turkey Time with the O-Line, handing out Thanksgiving meals to those in need.
- X To close out the 2019 season, Bailey helped surprised 30 kids with a shopping spree at Target. Their families also received \$100 gift cards to Publix and TECO paid for their energy bills.
- X Smith teamed up with teammates to help donate weekly meals from local businesses to Metropolitan Ministries, helping feed those in need during COVID-19.
- X In June 2017, hosted a group of children from Autism Speaks for a fun day at LegoLand, Florida.
- X Helped sponsor the 2015-17 "Turkey Time with the O-Line" event, a Thanksgiving program carried out by the offensive line which has provided thousands of meals for local families in need.
- X In October 2016, joined teammates and the entire Buccaneers business operations



staff for the team's "Hometown Huddle", helping to refurbish the Sulphur Springs K-8 School and Community Center and interact with students.

- X In June 2016, participated in a surprise visit to the West Tampa Boys & Girls Club with WWE star Titus O'Neill and teammate Jameis Winston to share positive messages with the members and surprise kids with tickets to WWE Monday Night RAW.
- X In December 2015, visited patients battling injury and illness at All Children's Hospital in St. Petersburg.
- X In November 2015, congratulated students at Pinellas Park Middle School for winning the Fuel Up To Play 60 "Defend Your Turf Challenge" through a special assembly and P.E. class.
- X In October 2015, participated in games, arts and crafts, and activities with children at Metropolitan Ministries annual Fall Festival.
- X In September 2015, served lunch to more than 250 hungry and homeless men and women at Trinity Café.
- X In July 2015, went bowling with rookie or first-year firefighters and paramedics.
- X Had his head shaved by children battling cancer for the Buccaneers 2015 and 2016 Cut for a Cure to raise funds and awareness for the National Pediatric Cancer Foundation.
- X In May 2015, toured MacDill Air Force Base to greet military servicemen and servicewomen and learn about the important role that the base plays in the Tampa community.
- X In May 2015, visited wounded warriors recovering from injury and illness at James A. Haley Veterans' Hospital in Tampa.

# **SMITH'S CAREER STATISTICS**

Games/Starts: TB: 2015: 16/16; 2016: 16/16; 2017: 16/16; 2018: 16/16; 2019: 15/15; 2020: 15/15 (P:1/1) Career Totals: 94/94 (P:1/1) Misc. Tackles: 3 - 1 in 2020; 2 in 2018 Fumble Recoveries: 1 - 1 in 2017 (10/22 at Buffalo)



#### **ACQUIRED BY BUCS:**

X Selected in the fourth round (108th overall) of the 2016 NFL Draft by the Buccaneers.

### **CAREER HIGHLIGHTS:**

- X Has played in 72 career games, with 16 starts, recording 98 tackles, one interception, 12 passes defensed, three forced fumbles and two fumble recoveries.
- X Has played in one postseason contest, recording one special teams tackle.
- X On special teams, has returned 10 kickoffs for 169 yards (16.9 avg.) with a long of 24, and added 17 tackles and two forced fumbles.
- X Snagged first career interception (Nick Mullens) in win vs. San Francisco (11/25/18).
- X Recorded first career fumble recovery, which he also forced, in win at Miami (11/19/17).
- X Blocked a PAT at New Orleans (11/5/17).
- X Made first NFL start at Minnesota (9/24/17).
- X Registered first career forced fumble in win vs. Chicago (9/17/17).
- X With Buccaneers leading 16-11 in the fourth quarter vs. New Orleans (12/11/16), kept a Tampa Bay punt from going into the end zone with a leaning save at the goal line, which was downed at the one-yard line.



X Made NFL debut vs. Los Angeles Rams (9/25/16).

#### **2020 HIGHLIGHTS:**

- X Played in all 16 games, recording four special teams tackles.
- X Recorded one special teams tackle on Thursday Night Football at Chicago (10/8).
- X Downed a punt inside the 20 against Green Bay (10/18).
- X Registered a special teams tackle against Kansas Clty (11/29).
- X Recorded one special teams tackle at Atlanta (12/20) and at Detroit (12/26).
- X Made postseason debut at Washington (1/9/21), recording one special teams tackle.

### **COLLEGE:**

- X Attended North Carolina Central (2011-15), finishing his career starting 42-of-45 games, with 263 tackles, seven tackles for loss, 31 passes defensed, eight fumble recoveries, seven interceptions, one forced fumble and one blocked kick. Also returned 14 kickoffs for 394 yards, with one touchdown.
- X Set a school record for solo tackles (168) and kickoff return yard average (28.1).
- X Voted second-team All-Mid-Eastern Athletic Conference (MEAC) as both a defensive back and a kick returner, after recording 52 tackles, 1.5 tackles

for loss, 11 passes defensed and two interceptions, to go along with 14 kickoff returns for 394 yards with one touchdown.

- X His 11 passes defensed were third in the MEAC, while his 28.1 yards per kick return led the conference and ranked 10th in the FCS.
- X As a redshirt junior (2014), started all 12 games, registering 58 tackles, 1.5 tackles for loss, seven passes defensed and one fumble recovery.
- X Started all 12 games as a redshirt sophomore (2013), tallying 88 tackles, 1.5 tackles for loss, five passes defensed, three fumble recoveries, two interceptions, one forced fumble and one blocked kick.
- X Selected to the College Sports Journal FCS Freshman All-America team, following his redshirt freshman season (2012), when he notched 65 tackles, 2.5 tackles for loss, eight passes defensed, four fumble recoveries and three interceptions.
- X Led the MEAC and tied for second among FCS leaders with four fumble recoveries.
- X Named MEAC Defensive Player of the Week after recording six tackles, three passes defensed and an interceptions in a win at Savannah State (9/22/12).
- X Chosen as the MEAC Rookie of the Week after posting seven tackles, one interception and one fumble recovery in a win against Hampton (10/18/12).
- X Redshirted in 2011.
- X Graduated with a degree in criminal justice.

### PERSONAL:

- X Attended Dr. Henry A. Wise, Jr. High School (Upper Marlboro, Maryland).
- X Selected first-team County 4A All-League and Maryland Big School All-State Honorable Mention.
- X Son of Damon and Traci Richardson.
- X Younger brother Tre was a teammate at NCCU.



X Born Ryan Smith on September 7, 1993 in Augsburg, Germany.

### **COMMUNITY:**

- X In 2020, supported Dr. Carter G. Woodson African American Museum as part of the NFL's My Cause, My Cleats initiative.
- X In December 2016, visited patients battling illness at All Children's Hospital in St. Petersburg to raise their spirits during the holidays.
- X In December 2016, congratulated Pizzo Elementary students and teachers for winning the Florida Dairy Council Defend Your Turf Challenge, hosting Play 60 drills and sharing the importance of a healthy diet.
- X In October 2016, joined teammates and the entire Buccaneers business operations staff for the team's "Hometown Huddle", helping to refurbish the Sulphur Springs K-8 School and Community Center and interact with students.
- X In September 2016, visited Moffitt Cancer Center in Tampa to visit with families battling cancer and run Play 60 drills for the children of patients and staff.
- X In June 2016, hosted a Play 60 event for children from the Jackson Heights NFL Y.E.T. Center.
- X In June 2016, toured MacDill Air Force Base to greet military servicemen and servicewomen and learn about the important role that the base plays in the Tampa community and beyond.
- X In May 2016, went bowling with rookie or first-year firefighters and paramedics from the City of Tampa.

# SMITH'S CAREER STATISTICS

																		sт	
				Т	ackl	es				INT				Fu	ımb	es	Т	acł	les
Year	Team	GP	GS	Т	S	Α	Sk	Yds	No	Yds	Lg	TD	PD	FF	FR	Yds	Т	S	Α
2016	Tampa Bay	14	0	0	0	0	0	0	0	0	0	0	0	0	0	0	1	1	0
2017	Tampa Bay	15	10	61	50	11	0	0	0	0	0	0	5	2	1	0	2	2	0
2018	Tampa Bay		6	33	28	5	0	0	1	0	0	0	6	1	1	3	4	4	0
2019	Tampa Bay		0	4	3	1	0	0	0	0	0	0	1	1	0	0	6	6	0
2020	Tampa Bay	16	0	0	0	0	0	0	0	0	0	0	0	0	0	0	4	4	0
NFL To	otals	73	16	98	81	17	0	0	1	0	0	0	12	4	2	3	17	17	0
								URNS				_	_			RETU		-	
YEAR	TEAM		NO	YC		AVG		LG '	TD		NO	F	C	YDS	A	VG	LG	Т	D
2016	Tampa B	lay	10	16	9	16.9		24	0		0	0	)	0		-	-		D
Totals	•		10	16	9	16.9	:	24	0		0	C	)	0		-	-		D
Playo	ffs			_										_			_	ST	
	_	~-			ackl		~			INT					umb				les
	Team		GS	Т	S	Α		Yds			_					Yds		S	
2020	Tampa Bay	1	0	0	0	0	0	0	0	0	0	0	0	0	0	0	1	1	0
NFL To	otals	1	0	0	0	0	0	0	0	0	0	0	0	0	0	0	1	1	0
				Г							-								
						AD	דוט	'ION	AL S	STAT	S								
							d Fu	mble	<b>s</b> : 2 -	1 in 2	019;								
					1 in 2	2017													

# **SMITH'S GAME-BY-GAME STATISTICS**

2020																		ST	
2020		ТА	СКІ	.ES					IN	<b>FERC</b>	EPT	ION	S	FU	ЈМВ	LES	ТА	CKI	
DATE	OPP	т	S	Α	TFL	SK	YDS	QH	NO	YDS	LG	TD	PD	FF	FR	YDS	т	S	Α
Sept. 13	@NO	0	0	0	0	0.0	0.0	0	0	0	0	0	0	0	0	0	0	0	0
Sept. 20	CAR	0	0	0	0	0.0	0.0	0	0	0	0	0	0	0	0	0	0	0	0
Sept. 27	@DEN	0	0	0	0	0.0	0.0	0	0	0	0	0	0	0	0	0	0	0	0
Oct. 4	LAC	0	0	0	0	0.0	0.0	0	0	0	0	0	0	0	0	0	0	0	0
Oct. 8	@CHI	0	0	0	0	0.0	0.0	0	0	0	0	0	0	0	0	0	1	1	0
Oct. 18	GB	0	0	0	0	0.0	0.0	0	0	0	0	0	0	0	0	0	0	0	0
Oct. 25	@LV	0	0	0	0	0.0	0.0	0	0	0	0	0	0	0	0	0	0	0	0
Nov. 2	@NYG	0	0	0	0	0.0	0.0	0	0	0	0	0	0	0	0	0	0	0	0
Nov. 8	NO	0	0	0	0	0.0	0.0	0	0	0	0	0	0	0	0	0	0	0	0
Nov. 15	@CAR	0	0	0	0	0.0	0.0	0	0	0	0	0	0	0	0	0	0	0	0
Nov. 23	LAR	0	0	0	0	0.0	0.0	0	0	0	0	0	0	0	0	0	0	0	0
Nov. 29	KC	0	0	0	0	0.0	0.0	0	0	0	0	0	0	0	0	0	1	1	0
Dec. 13	MIN	0	0	0	0	0.0	0.0	0	0	0	0	0	0	0	0	0	0	0	0
Dec. 20	@ATL	0	0	0	0	0.0	0.0	0	0	0	0	0	0	0	0	0	1	1	0
Dec. 27	@DET	0	0	0	0	0.0	0.0	0	0	0	0	0	0	0	0	0	1	1	0
Jan. 3	ATL	0	0	0	0	0.0	0.0	0	0	0	0	0	0	0	0	0	0	0	0
TOTALS		0	0	0	0	0.0	0.0	0	0	0	0	0	0	0	0	0	4	4	0
PLAYOF																			
Jan. 9	@WAS	0	0	0	0	0	0	0	0	0	0	0	0	0	0	0	1	1	0
TOTALS		0	0	0	0	0	0	0	0	0	0	0	0	0	0	0	1	0	0

2019																	ST	
		ТА	СКІ	LES				IN	TERC	EPT	ION	S	FL	JMB	LES	ТА	СКІ	.ES
DATE	OPP	т	S	Α	TFL	SK Y	ds QH	NO	YDS	LG	TD	PD	FF	FR	YDS	Т	S	<u>A</u>
Sept. 8	SF						R	eserve	/Susp	bende	d							
Sept. 12	@CAR						R	eserve	/Susp	bende	d							
Sept. 22	NYG						R	eserve	/Susp	bende	d							
Sept. 29	@LAR						R	eserve	/Susp	bende	d							
Oct. 6	@NO	0	0	0	0	0.0 0	0.0	0	0	0	0	0	0	0	0	1	1	0
Oct. 13	CAR	0	0	0	0	0.0 0	0.0	0	0	0	0	0	0	0	0	1	1	0
Oct. 27	@TEN	0	0	0	0	0.0 0	0.0	0	0	0	0	0	0	0	0	0	0	0
Nov. 3	@SEA	0	0	0	0	0.0 0	0.0	0	0	0	0	0	0	0	0	0	0	0
Nov. 10	ARI	1	1	0	0	0.0 0	0.0	0	0	0	0	0	0	0	0	1	1	0
Nov. 17	NO	0	0	0	0	0.0 0	0.0	0	0	0	0	0	0	0	0	1	1	0
Nov. 24	@ATL	0	0	0	0	0.0 0	0.0	0	0	0	0	0	0	0	0	2	2	0
Dec. 1	@JAC	З	2	1	0	0.0 0	0.0	0	0	0	0	1	0	0	0	0	0	0
Dec. 8	IND	0	0	0	0	0.0 0	0.0	0	0	0	0	0	0	0	0	0	0	0
Dec. 15	@DET	0	0	0	0	0.0 0	0.0 0	0	0	0	0	0	0	0	0	0	0	0
Dec. 21	HOU	0	0	0	0	0.0 0	0.0	0	0	0	0	0	0	0	0	0	0	0
Dec. 29	ATL	0	0	0	0	0.0 0	0.0	0	0	0	0	0	0	0	0	0	0	0
TOTALS		4	3	1	0	0.0 0	.0 0	0	0	0	0	1	0	0	0	6	6	0

2018																	ST	
		ТА	СКІ	.ES				IN'	TERC	EPT	ION	5	FU	MB	LES	ТА	СКІ	.ES
DATE	OPP	Т	S	Α	TFL	SK YDS	QH	NO	YDS	LG	TD	PD	FF	FR	YDS	Т	S	A
Sept. 9	@NO	3	3	0	0	0.0 0.0	0	0	0	0	0	1	0	1	3	1	1	0
Sept. 16	PHI	7	5	2	0	0.0 0.0	0	0	0	0	0	2	0	0	0	2	2	0
Sept. 24	PIT	0	0	0	0	0.0 0.0	0	0	0	0	0	0	0	0	0	0	0	0
Sept. 30	@CHI	1	1	0	0	0.0 0.0	0	0	0	0	0	0	0	0	0	0	0	0
Oct. 14	@ATL	6	6	0	0	0.0 0.0	0	0	0	0	0	0	1	0	0	0	0	0
Oct. 21	CLE	0	0	0	0	0.0 0.0	0	0	0	0	0	0	0	0	0	1	1	0
Oct. 28	@CIN	0	0	0	0	0.0 0.0	0	0	0	0	0	0	0	0	0	0	0	0
Nov. 4	@CAR	1	1	0	1	0.0 0.0	0	0	0	0	0	0	0	0	0	0	0	0
Nov. 11	WAS	0	0	0	0	0.0 0.0	0	0	0	0	0	0	0	0	0	0	0	0
Nov. 18	@NYG	0	0	0	0	0.0 0.0	0	0	0	0	0	0	0	0	0	0	0	0
Nov. 25	SF	0	0	0	0	0.0 0.0	0	1	0	0	0	1	0	0	0	0	0	0
Dec. 2	CAR	З	3	0	0	0.0 0.0	0	0	0	0	0	1	0	0	0	0	0	0
Dec. 9	NO	4	3	1	0	0.0 0.0	0	0	0	0	0	0	0	0	0	0	0	0
Dec. 16	@BAL	4	З	1	0	0.0 0.0	0	0	0	0	0	0	0	0	0	0	0	0
Dec. 23	@DAL	0	0	0	0	0.0 0.0	0	0	0	0	0	0	0	0	0	0	0	0
Dec. 30	ATL	4	З	1	0	0.0 0.0	0	0	0	0	0	1	0	0	0	0	0	0
TOTALS		33	28	5	1	0.0 0.0	0	1	0	0	0	6	1	1	3	4	4	0

2017																		ST	
		TA	СКІ	.ES					IN'	TERC	EPT	ION	5	FU	MB	LES	TA	CKL	ES
DATE	OPP	Т	S	Α	TFL	SK \	/DS	QH	NO	YDS	LG	TD	PD	FF	FR	YDS	т	S	Α
Sept. 17	CHI	3	3	0	0	0.0	0.0	0	0	0	0	0	0	1	0	0	1	1	0
Sept. 24	@MIN	з	З	0	0	0.0	0.0	0	0	0	0	0	1	0	0	0	0	0	0
Oct. 1	NYG	0	0	0	0	0.0	0.0	0	0	0	0	0	0	0	0	0	0	0	0
Oct. 5	NE	0	0	0	0	0.0	0.0	0	0	0	0	0	0	0	0	0	1	1	0
Oct. 15	@ARI	0	0	0	0	0.0	0.0	0	0	0	0	0	0	0	0	0	0	0	0
Oct. 22	@BUF	1	1	0	0	0.0	0.0	0	0	0	0	0	0	0	0	0	0	0	0
Oct. 29	CAR	6	6	0	0	0.0	0.0	0	0	0	0	0	2	0	0	0	0	0	0
Nov. 5	@NO	9	4	5	0	0.0	0.0	0	0	0	0	0	0	0	0	0	0	0	0
Nov. 12	NYJ	4	4	0	0	0.0	0.0	0	0	0	0	0	0	0	0	0	0	0	0
Nov. 19	@MIA	5	5	0	0	0.0	0.0	0	0	0	0	0	0	1	1	0	0	0	0
Nov. 26	@ATL	8	8	0	0	0.0	0.0	0	0	0	0	0	0	0	0	0	0	0	0
Dec. 3	@GB	5	2	з	0	0.0	0.0	0	0	0	0	0	1	0	0	0	0	0	0
Dec. 10	DET	8	5	З	0	0.0	0.0	0	0	0	0	0	0	0	0	0	0	0	0
Dec. 18	ATL	4	4	0	0	0.0	0.0	0	0	0	0	0	0	0	0	0	0	0	0
Dec. 24	@CAR							li li	nactiv	/e									
Dec. 31	NO	5	5	0	0	0.0	0.0	0	0	0	0	0	1	0	0	0	0	0	0
TOTALS		61	50	11	0	0.0	0.0	0	0	0	0	0	5	2	1	0	2	2	0



X Claimed by Tampa Bay off waivers from the Tennessee Titans on November 11, 2019.

## **ORIGINALLY ENTERED NFL:**

X Originally entered the league as a college free agent with the Tennessee Titans on May 11, 2018.

## **CAREER HIGHLIGHTS:**

- X Played for the Tennessee Titans (2018-19) before joining Tampa Bay
- X Has played in 12 career games.
- X Made NFL debut against Los Angeles Chargers (10/21/18) in London.

## **2020 HIGHLIGHTS:**

- X Played in six games on the season.
- X Inactive in Weeks 1-8.
- X Did not play in Week 9.
- X Made season debut at Carolina (11/15), playing in a reserve role.
- X Against L.A. Rams (11/23), saw time on offense in reserve of A.Q. Shipley.
- X Did not play vs. Kansas City (11/29).
- X Saw 25 snaps on offense at Detroit (12/26), helping Tampa Bay record a team-record 588 yards of total offense.



## COLLEGE/PERSONAL/ COMMUNITY:

- X Played at James Madison (2013-17), appearing in 54 games with 42 consecutive starts to finish his career.
- X Started all 15 games at left tackle as a redshirt senior (2017), earning Associated Press first-team FCS All-American honors, STATS FCS first-team All-Amercan honors and first-team All-CAA distinction.
- X Earned HERO Sports FCS second-team All-American honors and first-team All-CAA as a redshirt junior (2016).
- X Transitioned from defensive line to offensive line as a redshirt sophomore (2015).
- X Played in 12 games as a defensive lineman as a redshirt freshman (2014).
- X Redshirted in 2013.
- X Attended St. Anne's-Belfield High School (Charlottesville, Virginia).
- X Son of Phil and Julia Stinnie.
- X Born Aaron Phillip Stinnie on February 18, 1994 in Charlottesville, Virginia.
- X In 2020, supported RISE as part of the NFL's My Cause, My Cleats initiative.
- X To close out the 2019 season, Stinnie helped surprised 30 kids with a shopping spree at Target. Their families also received \$100 gift cards to Publix and TECO paid for their energy bills.

# **STINNIE'S CAREER STATISTICS**

Games/Starts: TEN: 2018: 1/0; 2019: 3/0; TB: 2019: 2/0; 2020: 6/0 Career Totals: 12/0



X Signed by Tampa Bay as a free agent on September 1, 2020.

#### **ORIGINALLY ENTERED NFL:**

X Originally entered the NFL as a seventhround pick (256th overall) in the 2009 NFL Draft by the Kansas City Chiefs.

#### **AWARDS & ACCOLADES:**

- X 7x Special Teams Player of the Week (5x AFC: Week 4, 2011; Week 15, 2011; Week 8, 2013, Week 15, 2016; Week 6, 2017; 2x NFC: Week 8, 2020; Week 17, 2020)
- X AFC Special Teams Player of the Month (September 2017)
- X 2009 NFL All-Rookie Team

#### **CAREER HIGHLIGHTS:**

- X Played with the Kansas City Chiefs (2009-13) and Tennessee Titans (2014-19).
- X Has played in 182 career regular season games, connecting on 264-of-318 field goals (83.0 pct.) and 390-of-405 extra points (96.3 pct.).
- X Has played in five postseason contests, making all eight field goal attempts and 10-of-11 extra point attempts.
- X Set an NFL record by recording 56 consecutive field goals from inside 50 yards from 2014-17.
- X His 261 made field goals rank eighth and 1,182 kicking points rank seventh in the NFL among active kickers,
- X Made 83.6 percent of his field goal attempts while with the Titans, the second-highest mark in franchise history, trailing only Rob Bironas.
- X Ranks fifth in Titans history in points scored (529) and third in points scored in Chiefs history (517).



- X Posted a career-high 35 field goals made in 2017, resulting in a career-best 136 points.
- X Made 91.7 percent of field goal attempts in 2016, a career high and the third-most in a single season in Titans history.

#### **2020 HIGHLIGHTS:**

- X Flnished the season with 136 points, a new team record and the sixth-most in the NFL. His 90.3 field goal percentage was also a franchise record.
- X Made Buccaneers debut at New Orleans (9/13), connecting on one-of-two field goals and both extra point attempts.
- X Against Carolina (9/20), made all four extra point attempts and his lone field goal attempt, a 33-yarder.
- X Made both field goal attempts at Denver (9/27) and two-of-three extra point attempts, with one blocked.
- X Connected on all five extra point attempts and made one-of-two field goals in a win against L.A. Chargers (10/4).
- X On Thursday Night Football at Chicago (10/8), made all four field goal attempts and lone extra point attempt.
- X Became first Buccaneers kicker to connect on at least four field goals without a miss since 2016 (Roberto Aguayo, Week 11).
- X Connected on a season-long 50-yard field goal attempt and made all five extra point tries against Green Bay (10/18).
- X At Las Vegas (10/25), connected on lone field goal attempt (29 yards) as well as all six extra point attempts.
- X Named NFC Special Teams Player of the Week after connecting on all four field goal attempts and lone extra point attempt in a Buccaneers win on Monday Night Football at New York Giants (11/2).

- X Made lone field goal attempt against New Orleans (11/8).
- X At Carolina (11/15), connected on all four field goal attempts and made four-offive extra points, totaling 16 points - tied for the most in a single game by a kicker in Buccaneers history (also Martin Gramatica, 12/23/01 vs. New Orleans). It marks the most points for Succop in a single game since 2017 (Week 6 vs. Indianapolis).
- X Made lone field goal attempt and all three extra point attempts against L.A. Rams (11/23).
- X Against Kansas City (11/29) made only field goal attempt and all three extra point tries.
- X Made both field goals and two extra point attempts against Minnesota (12/13).
- X Made lone field goal attempt and all four extra point tries at Atlanta (12/20).
- X Succop made 21 consecutive field goals, the second-longest streak in franchise history, before a miss at Detroit.
- X Made all eight kicks against Atlanta (1/3/21), earning NFC Special Teams Player of the Week honors.
- X At Washington (1/9/21), made all four field goal attempts and one-of-two extra point attempts. His four field goals and 13 points were each the most in a single game in franchise postseason history.

#### **COLLEGE:**

X Played in 50 games at South Carolina (2005-08), hitting 49-of-69 field goals (71.0 pct.) and made 104-of-106 extra points, finishing his career with 251 points, then the second-most in school history.



- X Earned honorable mention All-SEC honors as a junior and senior, while earning second-team All-SEC distinction as a sophomore, along with being named a Lou Groza Award semifinalist.
- X His 36 total touchdowns topped the previous NCAA record for freshmen and sophomore of 32 by fellow Pitt Panther Larry Fitzgerald.
- X Majored in Finance & Real Estate

#### **PERSONAL:**

- X Attended Hickory High School (Hickory, North Carolina) where he was a fourtime all-conference and two-time allstate selection.
- X Married to Paige, the couple have two children: son, Cooper, and daughter, Reese.

# SUCCOP'S CAREER STATISTICS

				5	SCORIN	G						
Year	Team	GP	FG	FGA	Pct	Lg	Bik	XP	XPA	Pct	Blk	Pts
2009	Kansas City	16	25	29	86.2	53	1	29	29	100.0	0	104
2010	Kansas City	16	20	26	76.9	53	1	42	42	100.0	0	102
2011	Kansas City	16	24	30	80.0	54	2	20	20	100.0	0	92
2012	Kansas City	16	28	34	82.4	52	0	17	17	100.0	0	101
2013	Kansas City	16	22	28	78.6	51	1	52	52	100.0	0	118
2014	Tennessee	16	19	22	86.4	51	0	27	27	100.0	0	84
2015	Tennessee	16	14	16	87.5	51	0	29	31	93.5	1	71
2016	Tennessee	16	22	24	91.7	53	0	39	41	95.1	1	105
2017	Tennessee	16	35	42	83.3	52	1	31	33	93.9	1	136
2018	Tennessee	16	26	30	86.7	54	0	28	31	90.3	1	106
2019	Tennessee	6	1	6	16.7	31	1	24	25	96.0	0	27
2020	Tampa Bay	16	28	31	90.3	50	1	52	57	91.2	2	136
NFL Tota	als	181	264	318	83.0	54	8	390	405	96.3	6	1,182

Playoffs				:	SCORIN	G						
Year	Team	GP	FG	FGA	Pct	Lg	Bik	XP	XPA	Pct	Bik	Pts
2010	Kansas City	1	0	0	-	-	0	1	1	100.0	0	1
2013	Kansas City	1	3	3	100.0	43	0	5	5	100.0	0	14
2017	Tennessee	2	1	1	100.0	49	0	3	3	100.0	0	6
2020	Tampa Bay	1	4	4	100.0	38	0	1	2	50.0	1	13
NFL Tota	ls	5	8	8	100.0	49	0	10	11	90.9	0	34

				FIELD	GOALS	3					
Year	Team	1/19	Pct.	20/29	Pct.	30/39	Pct.	40/49	Pct.	50+	Pct.
2009	Kansas City	0/0	-	10/10	100.0	7/7	100.0	6/7	85.7	2/5	40.0
2010	Kansas City	0/0	-	6/6	100.0	7/9	77.8	6/8	75.0	1/3	33.3
2011	Kansas City	1/1	100.0	7/7	100.0	6/7	85.7	7/12	58.3	3/3 1	100.0
2012	Kansas City	0/0	-	4/5	80.0	12/15	80.0	10/12	83.3	2/2 1	0.00
2013	Kansas City	0/0	-	6/6	100.0	9/10	90.0	6/8	75.0	1/4	25.0
2014	Tennessee	0/0	-	5/5	100.0	7/7	100.0	5/8	62.5	2/2 1	100.0
2015	Tennessee	0/0	-	3/3	100.0	3/3	100.0	7/7	100.0	1/3	33.3
2016	Tennessee	1/1	100.0	4/4	100.0	6/6	100.0	8/8	100.0	3/5	60.0
2017	Tennessee	0/0	-	10/10	100.0	7/7	100.0	16/20	80.0	2/5	40.0
2018	Tennessee	0/0	-	5/6	83.3	13/13	100.0	5/7	71.4	3/4	75.0
2019	Tennessee	0/0	-	0/0	-	1/1	100.0	0/4	0.0	0/1	0.0
2020	Tampa Bay	1/1	-	10/10	100.0	9/9	100.0	7/8	87.5	1/2	50.0
NFL Totals		3/3	100.0	70/72	97.2	87/94	92.6	83/109	76.1	21/39	53.8
Playoffs			FI	ELD GOA	LS						
Year	Team	1/19	Pct.	20/29	Pct.	30/39	Pct.	40/49	Pct.	50+	Pct.
2010	Kansas City	0/0	-	0/0	-	0/0	-	0/0	-	0/0	-
2013	Kansas City	1/1	100.0	0/0	-	0/0	-	2/2	100.0	0/0	-
2017	Tennessee	0/0	-	0/0	-	0/0	-	1/1	100.0	0/0	-
2020	Tampa Bay	0/0	-	2/2	100.0	2/2	100.0	1/1	100.0	0/0	-
NFL Total	S	1/1	100.0	0/0	-	0/0	-	3/3	100.0	0/0	-

# SUCCOP'S GAME-BY-GAME STATISTICS

2020					SCOR	ING					
DATE	OPP	FG	FGA	РСТ	LG	BLK	XP	ХРА	РСТ	BLK	PTS
Sept. 13	@NO	1	2	50.0	38	1	2	2	100.0	0	5
Sept. 20	CAR	1	1	100.0	33	0	4	4	100.0	0	7
Sept. 27	@DEN	2	2	100.0	43	0	2	3	66.7	1	8
Oct. 4	LAC	1	2	50.0	26	0	5	5	100.0	0	8
Oct. 8	@CHI	4	4	100.0	46	0	1	1	100.0	0	13
Oct. 18	GB	1	1	100.0	50	0	5	5	100.0	0	8
Oct. 25	@LV	1	1	100.0	29	0	6	6	100.0	0	9
Nov. 2	@NYG	4	4	100.0	43	0	1	1	100.0	0	13
Nov. 8	NO	1	1	100.0	48	0	0	0	-	-	3
Nov. 15	@CAR	4	4	100.0	40	0	4	5	80.0	1	16
Nov. 23	LAR	1	1	100.0	38	0	3	3	100.0	0	6
Nov. 29	KC	1	1	100.0	26	0	3	3	100.0	0	6
Dec. 13	MIN	2	2	100.0	48	0	2	3	66.7	0	8
Dec. 20	@ATL	1	1	100.0	27	0	4	4	100.0	0	7
Dec. 27	@DET	0	1	0.0	-	0	5	7	71.4	0	5
Jan. 3	ATL	3	3	100.0	38	0	5	5	100.0	0	14
TOTALS		28	31	90.3	50	1	52	57	91.2	2	136
PLAYOF	FS										
DATE	OPP	FG	FGA	PCT	LG	BLK	XP	XPA	PCT	BLK	PTS
Jan. 9	@WAS	4	4	100.0	39	0	1	2	50.0	0	13
TOTALS		4	4	100.0	39	0	1	2	50.0	0	13



#### **ACQUIRED BY BUCS:**

X Signed by Tampa Bay on May 29, 2019 as an unrestricted free agent from the Los Angeles Rams.

#### **ORIGINALLY ENTERED NFL:**

X Originally entered the NFL as a firstround pick (second overall) of the Detroit Lions in the 2010 NFL Draft.

#### **AWARDS & ACCOLADES:**

- X 5x Pro Bowl Selection (2010, 2012-14, 2016)
- X 3x First-Team All-Pro (2010, 2013-14)
- X 2x Second-Team All-Pro (2012, 2016)
- X 2010 NFL AP Defensive Rookie of the Year
- X 2010 NFL All-Rookie Team

#### **CAREER HIGHLIGHTS:**

- X Played with the Detroit Lions (2010-14), Miami Dolphins (2015-17) and Los Angeles Rams (2018) before joining the Buccaneers.
- X Has started all 174 career regular season games he has played, totaling 563 tackles (123 for loss), 199 quarterback hits, 64.5 sacks, 38 passes defensed, five forced fumbles, eight fumble recoveries (three touchdowns) and one interception (returned 20 yards).
- X Has started all seven postseason contests he has played in, recording 23 tackles (five for loss), 11 quarterback hits and 5.0 sacks.
- X Since entering the NFL in 2010, his 123 tackles for loss are the eighth-most in

#### 184 | PLAYER BIOS

the NFL and his 199 quarterback hits are tied for the fifth-most.

- X Since entering the NFL in 2010, among interior defensive linemen, ranks third in sacks (64.5), third in tackles (563), second in tackles for loss (123), and first in passes defensed (38).
- X Has started 147 consecutive games, the longest active streak among defensive linemen and the second-longest among all players.
- X Since 2010, Suh has played 9,658 snaps, the seventh-most in the NFL and the most among any front-seven player.
- X His three career fumble return touchdowns are tied for the ninth-most in NFL history.
- X His two fumble return touchdowns in 2019 tied for the most ever in a single season since the 1970 merger.
- X Recorded a career-high four fumble recoveries in 2019, tied for the secondmost in the NFL that season and tied for the second-most in a single season in Buccaneers history.
- X A key contributor on the Buccaneers defense in 2019, which led the league in rushing yards allowed and opposing rushing average.
- X Registered third career fumble return touchdown in win at Atlanta (11/24/19).
- X Scored second career touchdown on a fumble recovery he returned 37 yards with 1:06 remaining to seal Buccaneers win over Los Angeles Rams (9/29/19).
- X Has posted a single-game career high of 2.0 sacks in five regular season games, most recently against Houston Texans (10/25/15). Also has one postseason multi-sack game (at Dallas, 1/4/15).
- X Recorded a career-high 12 tackles at New England (9/18/16).





- X Tallied first career forced fumble at Miami (12/26/10).
- X Registered first career fumble recovery against Washington Redskins (10/31/10), returning it 20 yards for a touchdown.
- X Notched only career interception against St. Louis Rams (10/10/10).
- X Made NFL debut in start at Chicago Bears (9/12/10), recording a sack.

#### **2020 HIGHLIGHTS:**

- X Tampa Bay's defense led the league in rushing yards allowed per game (80.6) and yards allowed per rush (3.60), while ranking sixth in yards allowed per play (5.12), sixth in yards allowed per game (327.1), ranking tied for second in tackles for loss (91), tied for fourth in sacks (48.0) and tied for fifth in takeaways (25).
- X Started all 16 games, recording 44 tackles (nine for loss), 19 quarterback hits, 6.0 sacks, two passes defensed and one forced fumble.
- X Notched one tackle in the season opener at New Orleans (9/13), while helping hold the Saints to just 2.4 yards per carry.
- X Against Carolina (9/20), recorded two sacks for 14 yards, part of a five tackel game.
- X Registered three tackles and a quarterback hit at Denver (9/27). Was part of a defense that limited the Broncos to 226 net yards, including 42 rushing yards.
- X With under a minute remaining in the first half against L.A. Chargers (10/4), forced a fumble from Chargers RB Joshua Kelly, which LB Devin White recovered, helping set up a Buccaneers touchdown prior to the end of the half. Also had three tackles and two quarterback hits.

- X Part of a defense that limited the Chargers to 46 yards on 23 carries (2.0 avg).
- X On Thursday Night Football at Chicago (10/8), recorded three tackles, a quarterback hit and a pass defensed. Part of a defense that held the Bears to 35 rushing yards on 14 attempts (2.5 avg.).
- X Tampa Bay's defense held three consecutive opponents under 50 rushing yards (Weeks 3-5), establishing a new franchise record.
- X Against Green Bay (10/18), sacked Packers QB Aaron Rodgers for a 12-yard loss to end the first half.
- X Suh was part of a defense that limited the Packers to just 201 net yards, the fewest allowed by a Buccaneers defense since 2010. Packers QB Aaron Rodgers posted a quarterback rating of 35.4, the thirdlowest single-game mark of his career.
- X Started at Las Vegas (10/25), helping limit the Raiders to 76 rushing yards on 24 carries (3.2 avg.).
- X Dating back to last season, the Buccaneers defense held 13 consecutive opponents under 100 rushing yards, a franchise record and tied for the third-longest streak in the NFL since the 1970 NFL/AFL merger.
- X On Monday Night Football at New York Giants (11/2), recorded one sack and five quarterback hits to go with two tackles.
- X His five quarterback hits are tied for the most by any player in a game this season and match a career high.
- X Suh's five quarterback hits join Shaquil Barrett (five in Weeks 12 & Week 17,

### 2010-20 QUARTERBACK HITS LEADERS

Name (Team)	<u>QBH</u>
1. J.J. Watt (HOU)	281
2. Carlos Dunlap (SEA)	238
3. Von Miller (DEN)	217
4. Cameron Wake (Free Agent)	215
5. Ndamukong Suh (TB)	199
5. Aaron Donald (LAR)	199
7. Calais Campbell (BAL)	196
8. Michael Bennett (Retired)	191
9. Everson Griffen (DET)	190
10. Cameron Jordan (NO)	184



2019) as the most in a single game by a Buccaneers player dating back to at least 2006 (when SportRadar began tracking quarterback hits).

- X Recorded two tackles (one for loss) against New Orleans (11/8).
- X At Carolina (11/15), recorded three tackles and was part of a defense that held the Panthers to just 187 net yards of offense, including just 35 yards in the second half - the fewest allowed by a Buccaneers defense in the second half dating back to at least 2000.
- $\rm X~Recorded$  one tackle for loss against L.A. Rams (11/23).
- X Registered five tackles (one for loss) and a quarterback hit against Kansas City (11/29).
- X Notched a season-high six tackles, including a sack against Minnesota (12/13) - one of three quarterback hits on the day.
- X At Atlanta (12/20), posted two tackles and a pass defensed.
- X Recorded two tackles and a quarterback hit at Detroit (12/26). Was part of a defense that held the Lions to just 186 yards of offense - the lowest total

### 2010-20 TACKLES FOR LOSS

Name (Team)	TFL
1. J.J. Watt (HOU)	172
2. Calais Campbell (BAL)	146
3. Von Miller (DEN)	135
4. Michael Bennett (Retired)	131
4. Aaron Donald (LAR)	131
6. Lavonte David (TB)	128
7. Cameron Jordan (NO)	124
8. Ndamukong Suh (TB)	123
9. Jason Pierre-Paul (TB)	119
10. Justin Houston (IND)	117

allowed by a Buccaneers defense since 2010.

- X Recorded three tackles, including a sack, against Atlanta (1/3/21) one of two quarterback hits on the day.
- X Started at Washington (1/9/21), recording three tackles and one quarterback hit.

#### COLLEGE/PERSONAL/ COMMUNITY:

- X Played in 53 games at Nebraska (2005-09), with 39 starts, totaling 215 tackles (57 for loss), 24.0 sacks, 15 passes defensed, four interceptions (returned 79 yards, two touchdowns), three forced fumbles and a fumble recovery. Also threw a two-yard touchdown pass and blocked six kicks.
- X As a senior, earned the Outland Trophy, the Lombardi Award, the Bronko Nagurski Trophy, the Chuck Bednarik

Award along with being named AP Player of the Year, Big 12 Defensive Player of the Year and earning unanimous All-American honors.

- X Attended Grant High School (Portland, Oregon).
- X Mother, Bernadette, is from Jamaica, while his father, Michael, hails from Cameroon.
- X In 2020, supported the Ndamukong Suh Family Foundation as part of the NFL's My Cause, My Cleats initiative.
- X Suh, along with the defensive lineman, hosted the 8th annual "D-Line Delivers Christmas" in 2019. Local families were surprised with a tour of AdventHealth Training Center, dinner with D-Line, and a shopping spree at Target.
- X Suh took a visit to MacDill Air Force Base to learn and speak with members of the military.

				τ.	ackle					INT				-	ımbl			ST	les
Year	Team	GP	GS	Т	S	A	Sk	Yds	No		Lg	тр	PD			es Yds	т	ack S	
2010	Detroit	16	16	66	49	17	10.0	47.5	1	20	20	0	3	1	1	17	0	0	0
2011	Detroit	14	14	36	26	10	4.0	31.0	0	0	0	Ō	1	0	0	0	0	0	0
2012	Detroit	16	16	34	24	10	8.0	67.0	Ō	Ō	ō	ō	2	Ō	ō	Ō	Ō	Ō	Ō
2013	Detroit	16	16	49	36	13	5.5	43.5	0	0	0	0	6	1	0	0	0	0	0
2014	Detroit	16	16	53	44	9	8.5	54.5	0	0	0	0	3	0	0	0	0	0	0
2015	Miami	16	16	61	39	22	6.0	41.0	0	0	0	0	5	0	0	0	0	0	0
2016	Miami	16	16	72	40	32	5.0	37.5	0	0	0	0	6	0	1	0	0	0	0
2017	Miami	16	16	48	29	19	4.5	170.	0	0	0	0	2	2	0	0	0	0	0
2018	L.A. Rams	16	16	59	36	23	4.5	25.5	0	0	0	0	4	0	2	0	0	0	0
2019	Tampa Bay	16	16	41	22	19	2.5	12.0	0	0	0	0	4	0	4	43	0	0	0
2020	Tampa Bay	16	16	44	27	17	6.0	45.0	0	0	0	0	2	1	0	0	0	0	0
NFL To	otals	174	174	563	372	191	64.5	421.5	1	20	20	0	38	5	8	60	0	0	0
PLAY	DFFS																	ST	
				Та	ackle	es				INT				Fu	ımbl	es			les
Year	Team	GP	GS	т	S	Α	Sk	Yds	No	Yds	Lg	TD	PD	FF	FR	Yds	т	s	Α
2011	Detroit	1	1	3	0	3	0.5	3.0	0	0	0	0	0	0	0	0	0	0	0
2011	Detroit	1	1	З	3	0	2.0	15.0	0	0	0	0	0	0	0	0	0	0	0
	Miami	1	1	4	4	0	1.0	9.0	0	0	0	0	0	0	0	0	0	0	0
2014	Ivilami							0.5	0	0	0	0	0	0	0	0	0	0	0
2014 2016	L.A. Rams	3	3	10	6	4	1.5	6.5	U	U	U	U	0	U	U	0	υ	υ	υ
2014 2016 2018 2020		3 1	3 1	10 3	6 1	4 2	1.5 0.0	6.5 0.0	0	0	0	0	0	0	0	0	0	0	0

**CIIH'S CAREER STATISTICS** 

#### **SINGLE-GAME HIGHS**

Tackles: 12, at New England, 9/18/16 (w/Miami) Sacks: 2.0, six times (one in postseason), last vs. Houston, 10/25/15 (w/Miami) Interceptions: 1, vs. St. Louis, 10/10 (w/Detroit) Forced Fumbles: 1, five times, last vs. LA. Chargers, 10/4/20 Fumble Recoveries: 1, eight times, last at Jacksonville, 12/1/19 Passes Defensed: 2, five times, last vs. Atlanta, 12/29/19 Touchdowns: 3 (all FR-TD) - at Atlanta, 11/25/19; at L.A. Rams, 9/29/19, vs. Washington, 10/31/10 (w/Detroit)

#### PLAYER BIOS | 187

# SUH'S GAME-BY-GAME STATISTICS

2020																		ST	
		TA	CKL	ES					IN'	TERC	EPT	ION	S	FU	ЛВ	LES	TA	СКІ	ES
DATE	OPP	т	S	Α	TFL	SK	YDS	QH	NO	YDS	LG	TD	PD	FF	FR	YDS	т	S	Α
Sept. 13	@NO	1	0	1	0	0.0	0.0	0	0	0	0	0	0	0	0	0	0	0	0
Sept. 20	CAR	5	4	1	2	2.0	14.0	2	0	0	0	0	0	0	0	0	0	0	0
Sept. 27	@DEN	З	3	0	0	0.0	0.0	1	0	0	0	0	0	0	0	0	0	0	0
Oct. 4	LAC	4	1	З	0	0.0	0.0	2	0	0	0	0	0	1	0	0	0	0	0
Oct. 8	@CHI	4	1	З	0	0.0	0.0	1	0	0	0	0	1	0	0	0	0	0	0
Oct. 18	GB	1	1	0	1	1.0	12.0	1	0	0	0	0	0	0	0	0	0	0	0
Oct. 25	@LV	0	0	0	0	0.0	0.0	0	0	0	0	0	0	0	0	0	0	0	0
Nov. 2	@NYG	2	1	1	1	1.0	5.0	5	0	0	0	0	0	0	0	0	0	0	0
Nov. 8	NO	2	1	1	1	0.0	0.0	0	0	0	0	0	0	0	0	0	0	0	0
Nov. 15	@CAR	З	З	0	0	0.0	0.0	0	0	0	0	0	0	0	0	0	0	0	0
Nov. 23	LAR	1	1	0	1	0.0	0.0	0	0	0	0	0	0	0	0	0	0	0	0
Nov. 29	KC	5	4	1	1	0.0	0.0	1	0	0	0	0	0	0	0	0	0	0	0
Dec. 13	MIN	6	2	4	1	1.0	6.0	3	0	0	0	0	0	0	0	0	0	0	0
Dec. 20	@ATL	2	2	0	0	0.0	0.0	0	0	0	0	0	1	0	0	0	0	0	0
Dec. 27	@DET	2	0	2	0	0.0	0.0	1	0	0	0	0	0	0	0	0	0	0	0
Jan. 3	ATL	З	З	0	1	1.0	7.0	2	0	0	0	0	0	0	0	0	0	0	0
TOTALS		44	27	17	8	6.0	45.0	18	0	0	0	0	2	1	0	0	0	0	0
PLAYOF	=S																		
Jan. 9	@WAS	3	1	2	0	0	0	1	0	0	0	0	0	0	0	0	0	0	0
TOTALS		3	1	2	0	0	0	1	0	0	0	0	0	0	0	0	0	0	0

2019																		ST	
		TA	СКІ	.ES					IN'	<b>FERC</b>	EPT	ION	5	FU	IMB	LES	TA	CKL	ES
DATE	OPP	т	S	Α	TFL	SK \	/DS	QH	NO	YDS	LG	TD	PD	FF	FR	YDS	Т	S	Α
Sept. 8	SF	4	2	2	1	0.0	0.0	0	0	0	0	0	0	0	0	0	0	0	0
Sept. 12	@CAR	0	0	0	0	0.0	0.0	0	0	0	0	0	0	0	1	0	0	0	0
Sept. 22	NYG	1	0	1	0	0.0	0.0	1	0	0	0	0	0	0	0	0	0	0	0
Sept. 29	@LAR	2	1	1	0	0.0	0.0	2	0	0	0	0	0	0	1	37	0	0	0
Oct. 6	@NO	З	1	2	0	0.0	0.0	0	0	0	0	0	0	0	0	0	0	0	0
Oct. 13	CAR	З	2	1	0	0.5	6.0	1	0	0	0	0	0	0	0	0	0	0	0
Oct. 27	@TEN	1	0	1	0	0.0	0.0	0	0	0	0	0	0	0	0	0	0	0	0
Nov. 3	@SEA	З	0	З	0	0.0	0.0	1	0	0	0	0	0	0	0	0	0	0	0
Nov. 10	ARI	2	2	0	1	1.0	3.0	2	0	0	0	0	0	0	0	0	0	0	0
Nov. 17	NO	5	4	1	2	0.0	0.0	1	0	0	0	0	0	0	0	0	0	0	0
Nov. 24	@ATL	4	2	2	0	0.0	0.0	2	0	0	0	0	0	0	1	6	0	0	0
Dec. 1	@JAC	2	1	1	0	0.0	0.0	0	0	0	0	0	0	0	1	0	0	0	0
Dec. 8	IND	1	1	0	0	0.0	0.0	1	0	0	0	0	1	0	0	0	0	0	0
Dec. 15	@DET	3	2	1	1	1.0	3.0	2	0	0	0	0	0	0	0	0	0	0	0
Dec. 21	HOU	5	З	2	1	0.0	0.0	0	0	0	0	0	1	0	0	0	0	0	0
Dec. 29	ATL	2	1	1	1		0.0	1	0	0	0	0	2	0	0	0	0	0	0
TOTALS		41	22	19	7	2.51	2.0	14	0	0	0	0	4	0	4	43	0	0	0
			22	19	7			14	-	-	-	-		-	-	<u> </u>		-	

### 188 | PLAYER BIOS

<b>2018</b> (	W/L.A.	RAI TA	NS) CKI	ES					IN	TERC	EPT	ION	5	FL	IMB	LES	ТА	ST CKL	ES
DATE	OPP	т	S	A	TFL	SK	YDS	QH		YDS			PD	FF		YDS	т	S	A
Sept. 10	@OAK	4	2	2	0	0	0	1	0	0	0	0	0	0	0	0	0	0	0
Sept. 16	ARI	1	0	1	0	0	0	1	0	0	0	0	0	0	0	0	0	0	0
Sept. 23	LAC	З	2	1	1	1	4	2	0	0	0	0	1	0	1	0	0	0	0
Sept. 27	MIN	2	2	0	1	1	8	2	0	0	0	0	1	0	1	0	0	0	0
Oct. 7	@SEA	6	2	4	1	1	8	1	0	0	0	0	0	0	0	0	0	0	0
Oct. 14	@DEN	2	2	0	0	0	0	0	0	0	0	0	0	0	0	0	0	0	0
Oct. 21	@SF	2	2	0	0	0	0	1	0	0	0	0	0	0	0	0	0	0	0
Oct. 28	GB	2	2	0	0	0	0	1	0	0	0	0	0	0	0	0	0	0	0
Nov. 4	@NO	2	1	1	0	0	0	0	0	0	0	0	0	0	0	0	0	0	0
Nov. 11	SEA	9	5	4	0	0.5	3.5	3	0	0	0	0	0	0	0	0	0	0	0
Nov. 19	KC	1	0	1	0	0	0	0	0	0	0	0	0	0	0	0	0	0	0
Dec. 2	@DET	6	5	1	0	0	0	2	0	0	0	0	0	0	0	0	0	0	0
Dec. 9	@CHI	6	6	0	0	0	0	0	0	0	0	0	0	0	0	0	0	0	0
Dec. 16	PHI	5	З	2	0	0	0	2	0	0	0	0	0	0	0	0	0	0	0
Dec. 23	@ARI	5	1	4	1	1	2	2	0	0	0	0	2	0	0	0	0	0	0
Dec. 30	SF	3	1	2	0	0	0	1	0	0	0	0	0	0	0	0	0	0	0
TOTALS		59	36	23	4	4.5	25.5	19	0	0	0	0	4	0	2	0	0	0	0
PLAYOF	-																		
Jan. 12	DAL	4	3	1	1	0	0	2	0	0	0	0	0	0	0	0	0	0	0
Jan. 20	@NO	4	2	2	1	1.5	6.5	2	0	0	0	0	0	0	0	0	0	0	0
Feb. 3	NE	2	1	1	0	0	0	1	0	0	0	0	0	0	0	0	0	0	0
TOTALS		10	6	4	2	1.5	6.5	5	0	0	0	0	0	0	0	0	0	0	0

<b>2017</b> (	W/MIAN	/I)															ST	
			СКІ	.ES				IN'	TERC	EPT	ION	S	FU	IMB	LES	TA	CKL	.ES
DATE	OPP	т	S	Α	TFL	SK YDS	QH	NO	YDS	LG	TD	PD	FF	FR	YDS	Т	S	<u>A</u>
Sept. 17	@LAC	4	2	2	2	0.0 0.0	0	0	0	0	0	0	0	0	0	0	0	0
Sept. 24	@NYJ	4	З	1	0	0.0 0.0	0	0	0	0	0	0	1	0	0	0	0	0
Oct. 1	NO	4	4	0	0	0.0 0.0	0	0	0	0	0	0	0	0	0	0	0	0
Oct. 8	TEN	1	1	0	0	1.0 0.0	1	0	0	0	0	0	0	0	0	0	0	0
Oct. 15	@ATL	З	2	1	1	1.0 5.0	1	0	0	0	0	0	0	0	0	0	0	0
Oct. 22	NYJ	2	0	2	0	0.5 5.0	2	0	0	0	0	0	0	0	0	0	0	0
Oct. 26	@BAL	5	З	2	1	0.0 0.0	0	0	0	0	0	0	0	0	0	0	0	0
Nov. 5	OAK	1	1	0	0	1.0 5.0	0	0	0	0	0	0	1	0	0	0	0	0
Nov. 13	@CAR	З	0	З	0	0.0 0.0	0	0	0	0	0	0	0	0	0	0	0	0
Nov. 19	TB	З	0	3	0	0.0 0.0	2	0	0	0	0	0	0	0	0	0	0	0
Nov. 26	@NE	1	1	0	1	0.0 0.0	1	0	0	0	0	1	0	0	0	0	0	0
Dec. 3	DEN	4	4	0	0	0.0 0.0	2	0	0	0	0	0	0	0	0	0	0	0
Dec. 11	NE	З	2	1	1	1.0 2.0	2	0	0	0	0	1	0	0	0	0	0	0
Dec. 17	@BUF	7	6	1	3	0.0 0.0	0	0	0	0	0	0	0	0	0	0	0	0
Dec. 24	@KC	2	0	2	0	0.0 0.0	1	0	0	0	0	0	0	0	0	0	0	0
Dec. 31	BUF	1	0	1	0	0.0 0.0	0	0	0	0	0	0	0	0	0	0	0	0
TOTALS		48	29	19	9	4.5 17.0	12	0	0	0	0	2	2	0	0	0	0	0

<b>2016</b> (	W/MIAI	MD																ST	
			СКІ	.ES					IN'	TERC	EPT	ION	S	FU	ЈМВ	LES	TA	CKL	ES
DATE	OPP	т	S	Α	TFL	SK Y	DS	QH	NO	YDS	LG	TD	PD	FF	FR	YDS	т	S	Α
Sept. 11	@SEA	4	2	2	1	1.0 1	13.0	3	0	0	0	0	1	0	0	0	0	0	0
Sept. 18	@NE	12	4	8	1	0.0	0.0	0	0	0	0	0	0	0	0	0	0	0	0
Sept. 25	CLE	6	4	2	1	1.5	7.5	1	0	0	0	0	0	0	0	0	0	0	0
Sept. 29	@CIN	5	З	2	0	0.0	0.0	0	0	0	0	0	0	0	0	0	0	0	0
Oct. 9	TEN	1	1	0	0	0.0	0.0	0	0	0	0	0	0	0	0	0	0	0	0
Oct. 16	PIT	2	1	1	0	0.0	0.0	1	0	0	0	0	0	0	0	0	0	0	0
Oct. 23	BUF	2	1	1	1	1.0	6.0	4	0	0	0	0	0	0	0	0	0	0	0
Nov. 6	NYJ	5	4	1	1	1.0	8.0	1	0	0	0	0	1	0	0	0	0	0	0
Nov. 13	@SD	5	з	2	0	0.5	3.0	2	0	0	0	0	1	0	0	0	0	0	0
Nov. 20	@LAR	6	з	з	1	0.0	0.0	0	0	0	0	0	1	0	0	0	0	0	0
Nov. 27	SF	з	з	0	1	0.0	0.0	2	0	0	0	0	0	0	0	0	0	0	0
Dec. 4	@BAL	2	0	2	0	0.0	0.0	1	0	0	0	0	0	0	0	0	0	0	0
Dec. 11	ARI	4	2	2	0	0.0	0.0	2	0	0	0	0	0	0	0	0	0	0	0
Dec. 17	@NYJ	5	4	1	3	0.0	0.0	0	0	0	0	0	0	0	1	0	0	0	0
Dec. 24	@BUF	6	З	З	1	0.0	0.0	0	0	0	0	0	1	0	0	0	0	0	0
Jan. 1	NE	4	2	2	0	0.0	0.0	0	0	0	0	0	1	0	0	0	0	0	0
TOTALS		72	40	32	11	5.0 3	37.5	17	0	0	0	0	6	0	1	0	0	0	0
PLAYOF	-																		
Jan. 8	@PIT	4	4	0	1		9.0	1	0	0	0	0	0	0	0	0	0	0	0
TOTALS		4	4	0	1	1.0	9.0	1	0	0	0	0	0	0	0	0	0	0	0

<b>2015</b> (	W/MIAN																ST	
		TA	CKI	.ES				IN	TERC	EPT	ION	S	FU	JMB	LES	TA	СКІ	.ES
DATE	OPP	т	S	Α	TFL	SK YD	S QH	NO	YDS	LG	TD	PD	FF	FR	YDS	Т	S	<u>A</u>
Sept. 13	@DAL	2	1	1	0	0.0 0.0	0 (	0	0	0	0	0	0	0	0	0	0	0
Sept. 20	ATL	1	1	0	0	0.0 0.0	0 (	0	0	0	0	0	0	0	0	0	0	0
Sept. 27	WAS	4	4	0	2	0.0 0.0	0 (	0	0	0	0	0	0	0	0	0	0	0
Oct. 4	@BUF	3	3	0	1	0.0 0.0	) 1	0	0	0	0	0	0	0	0	0	0	0
Oct. 18	SF	1	0	1	0	0.0 0.0	0 (	0	0	0	0	2	0	0	0	0	0	0
Oct. 25	@PHI	6	5	1	3	2.0 15.	) 3	0	0	0	0	2	0	0	0	0	0	0
Oct. 29	DAL	2	0	2	0	0.0 0.0	) 2	0	0	0	0	0	0	0	0	0	0	0
Nov. 8	@NO	3	1	2	1	1.0 9.0	) 1	0	0	0	0	0	0	0	0	0	0	0
Nov. 15	@TB	9	7	2	4	1.0 7.0	3	0	0	0	0	0	0	0	0	0	0	0
Nov. 22	NE	7	4	З	1	0.0 0.0	0 (	0	0	0	0	0	0	0	0	0	0	0
Nov. 29	@WAS	4	1	3	1	0.0 0.0	) 1	0	0	0	0	0	0	0	0	0	0	0
Dec. 6	NYJ	4	2	2	0	0.0 0.0	) 2	0	0	0	0	0	0	0	0	0	0	0
Dec. 14	@MIA	4	3	1	1	0.0 0.0	0 (	0	0	0	0	1	0	0	0	0	0	0
Dec. 20	CAR	4	4	0	1	0.5 4.5	53	0	0	0	0	0	0	0	0	0	0	0
Dec. 27	@MIN	3	1	2	1	1.0 1.0	2	0	0	0	0	0	0	0	0	0	0	0
Jan. 3	PHI	4	2	2	1	0.5 4.5		0	0	0	0	0	0	0	0	0	0	0
TOTALS		61	39	22	17	6.0 41.	0 20	0	0	0	0	5	0	0	0	0	0	0

<b>2014</b> (	W/DETI	ROI	T)														ST	
		TA	СКІ	.ES				IN	TERC	EPT	ION	S	FU	IMB	LES	TA	CKL	ES
DATE	OPP	Т	S	Α	TFL	SK YDS	QH	NO	YDS	LG	TD	PD	FF	FR	YDS	Т	S	Α
Sept. 8	NYG	3	3	0	0	0.0 0.0	0	0	0	0	0	0	0	0	0	0	0	0
Sept. 14	@CAR	з	З	0	2	0.0 0.0	0	0	0	0	0	0	0	0	0	0	0	0
Sept. 21	GB	2	1	1	1	1.0 8.0	1	0	0	0	0	0	0	0	0	0	0	0
Sept. 28	@NYJ	1	1	0	0	0.0 0.0	0	0	0	0	0	0	0	0	0	0	0	0
Oct. 5	BUF	5	З	2	1	0.0 0.0	1	0	0	0	0	0	0	0	0	0	0	0
Oct. 12	@MIN	4	4	0	3	2.0 3.0	2	0	0	0	0	0	0	0	0	0	0	0
Oct. 19	NO	2	1	1	0	0.5 3.5	1	0	0	0	0	1	0	0	0	0	0	0
Oct. 26	@ATL	з	З	0	0	0.0 0.0	0	0	0	0	0	0	0	0	0	0	0	0
Nov. 9	MIA	4	з	1	3	1.0 10.0	3	0	0	0	0	0	0	0	0	0	0	0
Nov. 16	@ARI	1	1	0	1	0.0 0.0	1	0	0	0	0	1	0	0	0	0	0	0
Nov. 23	@NE	4	4	0	3	0.0 0.0	1	0	0	0	0	0	0	0	0	0	0	0
Nov. 27	CHI	0	0	0	0	0.0 0.0	1	0	0	0	0	0	0	0	0	0	0	0
Dec. 7	TB	6	5	1	3	1.0 11.0	3	0	0	0	0	0	0	0	0	0	0	0
Dec. 14	MIN	4	2	2	1	1.0 8.0	1	0	0	0	0	0	0	0	0	0	0	0
Dec. 21	@CHI	4	4	0	2	2.0 11.0	4	0	0	0	0	0	0	0	0	0	0	0
Dec. 28	@GB	7	6	1	1	0.0 0.0	1	0	0	0	0	1	0	0	0	0	0	0
TOTALS		53	44	9	21	8.554.5	<b>20</b>	0	0	0	0	3	0	0	0	0	0	0
PLAYOF	FS																	
Jan. 4	DAL	3	3	0	2	2.0 15.0	2	0	0	0	0	0	0	0	0	0	0	0
TOTALS		3	3	0	2	2.0 15.0	2	0	0	0	0	0	0	0	0	0	0	0

<b>2013</b> (	W/DETF	ROI	T)														ST	
			СКІ	.ES				IN'	TERC	EPT	ION	5	FU	MB	LES	TA	CKL	.ES
DATE	OPP	т	S	Α	TFL	SK YDS	QH	NO	YDS	LG	TD	PD	FF	FR	YDS	Т	S	A
Sept. 8	MIN	0	0	0	0	0.0 0.0	1	0	0	0	0	1	0	0	0	0	0	0
Sept. 15	@ARI	З	з	0	2	0.0 0.0	2	0	0	0	0	0	0	0	0	0	0	0
Sept. 22	@WAS	5	4	1	0	0.0 0.0	1	0	0	0	0	0	0	0	0	0	0	0
Sept. 29	CHI	4	4	0	2	2.0 22.0	3	0	0	0	0	0	1	0	0	0	0	0
Oct. 6	@GB	5	3	2	1	0.5 2.5	1	0	0	0	0	0	0	0	0	0	0	0
Oct. 13	@CLE	1	1	0	0	0.0 0.0	1	0	0	0	0	0	0	0	0	0	0	0
Oct. 20	CIN	з	3	0	1	1.0 8.0	1	0	0	0	0	0	0	0	0	0	0	0
Oct. 27	DAL	1	1	0	0	0.0 0.0	1	0	0	0	0	0	0	0	0	0	0	0
Nov. 10	@CHI	2	2	0	1	1.0 9.0	4	0	0	0	0	1	0	0	0	0	0	0
Nov. 17	@PIT	1	0	1	0	0.0 0.0	0	0	0	0	0	0	0	0	0	0	0	0
Nov. 24	тв	З	1	2	1	0.0 0.0	0	0	0	0	0	0	0	0	0	0	0	0
Nov. 28	GB	4	2	2	1	1.0 2.0	2	0	0	0	0	1	0	0	0	0	0	0
Dec. 8	@PHI	10	7	з	0	0.0 0.0	1	0	0	0	0	0	0	0	0	0	0	0
Dec. 16	BAL	3	з	0	0	0.0 0.0	0	0	0	0	0	0	0	0	0	0	0	0
Dec. 22	NYG	1	0	1	0	0.0 0.0	2	0	0	0	0	1	0	0	0	0	0	0
Dec. 29	@MIN	3	2	1	0	0.0 0.0	0	0	0	0	0	2	0	0	0	0	0	0
TOTALS		49	36	13	9	5.543.5	20	0	0	0	0	6	1	0	0	0	0	0

### 190 | PLAYER BIOS

<b>2012</b> (			і) СКІ	ES				IN	<b>FERC</b>	EPT	IONS	5	FU	MB	LES	ТА	ST CKL	ES
DATE	OPP	т	S	A	TFL	SK YDS	QH	NO	YDS	LG	TD	PD	FF	FR	YDS	т	S	Α
Sept. 9	STL	2	2	0	2	1.0 12.0	1	0	0	0	0	0	0	0	0	0	0	0
Sept. 16	@SF	1	1	0	1	1.0 12.0	2	0	0	0	0	0	0	0	0	0	0	0
Sept. 23	@TEN	2	2	0	0	0.0 0.0	1	0	0	0	0	0	0	0	0	0	0	0
Sept. 30	MIN	2	1	1	1	0.5 5.0	1	0	0	0	0	0	0	0	0	0	0	0
Oct. 14	@PHI	2	2	0	2	0.0 0.0	1	0	0	0	0	1	0	0	0	0	0	0
Oct. 22	@CHI	1	1	0	1	1.0 8.0	2	0	0	0	0	0	0	0	0	0	0	0
Oct. 28	SEA	2	2	0	2	0.0 0.0	2	0	0	0	0	0	0	0	0	0	0	0
Nov. 4	@JAC	0	0	0	0	0.0 0.0	0	0	0	0	0	0	0	0	0	0	0	0
Nov. 11	@MIN	2	2	0	1	1.0 7.0	2	0	0	0	0	0	0	0	0	0	0	0
Nov. 18	GB	5	2	з	0	0.0 0.0	0	0	0	0	0	0	0	0	0	0	0	0
Nov. 22	HOU	0	0	0	0	0.0 0.0	5	0	0	0	0	0	0	0	0	0	0	0
Dec. 2	IND	6	5	1	4	1.0 7.0	5	0	0	0	0	1	0	0	0	0	0	0
Dec. 9	@GB	1	0	1	0	0.0 0.0	0	0	0	0	0	0	0	0	0	0	0	0
Dec. 16	@ARI	з	2	1	1	1.0 7.0	4	0	0	0	0	0	0	0	0	0	0	0
Dec. 22	ATL	4	1	З	1	0.5 4.0	4	0	0	0	0	0	0	0	0	0	0	0
Dec. 30	CHI	1	1	0	1	1.0 5.0	2	0	0	0	0	0	0	0	0	0	0	0
TOTALS		34	24	10	17	8.0 67.0	32	0	0	0	0	2	0	0	0	0	0	0

<b>2011</b> (1	N/DETR		<b>(</b> )															ST	
				LES					IN'	<b>FERC</b>	EPT	ION	S	FU	JMB	LES	TA	CKL	ES
DATE	OPP	т	S	Α	TFL	SK	YDS	QH	NO	YDS	LG	TD	PD	FF	FR	YDS	Т	S	Α
Sept. 11	@TB	1	1	0	0	0.0	0.0	1	0	0	0	0	0	0	0	0	0	0	0
Sept. 18	KC	з	2	1	1	1.0	9.0	2	0	0	0	0	0	0	0	0	0	0	0
Sept. 25	@MIN	5	З	2	1	1.0	9.0	2	0	0	0	0	0	0	0	0	0	0	0
Oct. 2	@DAL	з	2	1	1	0.0	0.0	0	0	0	0	0	0	0	0	0	0	0	0
Oct. 10	CHI	4	4	0	0	0.0	0.0	0	0	0	0	0	0	0	0	0	0	0	0
Oct. 16	SF	2	0	2	0	0.0	0.0	0	0	0	0	0	0	0	0	0	0	0	0
Oct. 23	ATL	5	4	1	1	1.0	5.0	1	0	0	0	0	0	0	0	0	0	0	0
Oct. 30	@DEN	1	1	0	0	0.0	0.0	0	0	0	0	0	0	0	0	0	0	0	0
Nov. 13	@CHI	з	З	0	0	0.0	0.0	1	0	0	0	0	1	0	0	0	0	0	0
Nov. 20	CAR	з	1	2	1	0.0	0.0	1	0	0	0	0	0	0	0	0	0	0	0
Nov. 24	GB	1	1	0	0	0.0	0.0	0	0	0	0	0	0	0	0	0	0	0	0
Dec. 4	@NO								Re	serve	/Sus	penc	led						
Dec. 11	MIN								Re	serve	/Sus	penc	led						
Dec. 18	@OAK	2	1	1	0	0.0	0.0	0	0	0	0	0	0	0	0	0	0	0	0
Dec. 24	SD	2	2	0	0	0.0	0.0	0	0	0	0	0	0	0	0	0	0	0	0
Jan. 1	@GB	1	1	0	1	1.0	8.0	1	0	0	0	0	0	0	0	0	0	0	0
TOTALS		36	26	10	6	4.0	31.0	9	0	0	0	0	1	0	0	0	0	0	0
PLAYOF	FS																		
Jan. 7	@NO	З	0	3	0	0.5	3.0	2	0	0	0	0	0	0	0	0	0	0	0
TOTALS		3	0	3	0	0.5	3.0	2	0	0	0	0	0	0	0	0	0	0	0

<b>2010</b> (	W/DET	ROI	т)														ST	
		TA	СКІ						TERC						LES		CKL	
DATE	OPP	Т	S	<u>A</u>	TFL	SK YDS	QBH	NO	YDS	LG	TD	PD	FF	FR	YDS	<u> </u>	S	<u>A</u>
Sept. 12	@CHI	1	1	0	1	1.0 1.0	1	0	0	0	0	0	0	0	0	0	0	0
Sept. 19	PHI	8	6	2	2	1.0 7.0	1	0	0	0	0	0	0	0	0	0	0	0
Sept. 26	@MIN	4	4	0	0	0.0 0.0	1	0	0	0	0	0	0	0	0	0	0	0
Oct. 3	@GB	з	3	0	1	1.0 5.0	1	0	0	0	0	0	0	0	0	0	0	0
Oct. 10	STL	З	2	1	0	0.0 0.0	0	1	20	20	0	1	0	0	0	0	0	0
Oct. 17	@NYG	з	2	1	2	1.5 7.5	з	0	0	0	0	0	0	0	0	0	0	0
Oct. 31	WAS	5	4	1	2	2.0 17.0	2	0	0	0	0	0	0	1	17	0	0	0
Nov. 7	NYJ	З	З	0	0	0.0 0.0	0	0	0	0	0	0	0	0	0	0	0	0
Nov. 14	@BUF	з	1	2	1	0.0 0.0	1	0	0	0	0	0	0	0	0	0	0	0
Nov. 21	@DAL	8	5	з	0	0.5 4.0	1	0	0	0	0	0	0	0	0	0	0	0
Nov. 25	NE	4	3	1	2	1.0 3.0	1	0	0	0	0	0	0	0	0	0	0	0
Dec. 5	CHI	4	З	1	0	0.0 0.0	0	0	0	0	0	1	0	0	0	0	0	0
Dec. 12	GB	З	1	2	1	0.0 0.0	1	0	0	0	0	0	0	0	0	0	0	0
Dec. 19	@TB	З	2	1	0	0.0 0.0	2	0	0	0	0	0	0	0	0	0	0	0
Dec. 26	@MIA	5	5	0	1	1.0 3.0	1	0	0	0	0	1	1	0	0	0	0	0
Jan. 2	MIN	6	4	2	0	1.0 0.0	1	0	0	0	0	0	0	0	0	0	0	0
TOTALS		66	49	17	13	10.047.5	17	1	20	20	0	3	1	1	17	0	0	0
							.,	•	-0	_0		5	•	•	.,	•		



#### TRANSACTIONS:

- X Signed to a futures contract with New York Jets on January 5, 2017. Waived on May 8, 2017.
- X Signed to Green Bay Packers' practice squad on December 27, 2017. Signed to a futures contract with Green Bay on January 2, 2018. Waived on September 1, 2018.
- X Signed to a futures contract with Tampa Bay Buccaneers on January 3.

#### **CAREER HIGHLIGHTS:**

X Has served as team's long snapper on all place kicks and punts since the start of the 2019 season, appearing in 32 regular season games and one postseason contest, totaling three special teams tackles.

#### 2020 HIGHLIGHTS:

- X Served as team's long snapper on all place kicks and punts in every game this season.
- X Recorded a tackle on punt coverage at Chicago (10/8) and vs. New Orleans (11/8).

#### **COLLEGE:**

- X Appeared in 25 games in three seasons at Assumption College (2012-14) as a defensive lineman.
- X Logged 66 tackles, 14 tackles for loss, 8.5 sacks, three forced fumbles and two fumble recoveries.
- X As a senior (2014), played in all 11 games, tallying 31 tackles, with 7.5 for loss, 5.5



sacks, two forced fumbles and one fumble recovery.

- X As a junior (2013), recorded 31 tackles, five tackles for loss, two sacks, one forced fumble and one fumble recovery.
- X Appeared in three games in his sophomore season (2012), notching four tackles and a sack.
- X Transferred from Sienna College, where he won a Metro Atlantic Athletic Conference title in lacrosse.
- X Majored in psychology.

#### **PERSONAL:**

- X Played football and lacrosse at Marshfield High School (Marshfield, Massachusetts), where he was a two-time all-state and all-conference performer in both sports.
- X Son of Kristin and Stephen Gangi. Father, Stephen, played in the MLB for the Boston Red Sox and Atlanta Braves.

#### **COMMUNITY:**

- X In November, Buccaneers specialist helped serve dinner to patients undergoing cancer treatments and their families at Florida Cancer Specialist.
- X Triner took a visit to MacDill Air Force Base to learn and speak with members of the military.
- X Triner also participated in the Buccaneers Mock Trial and sat in on bail and probation hearings at the Hillsborough County Courthouse on Tuesday to gain perspective on the criminal justice system.

# TRINER'S CAREER STATISTICS

Games/Starts: TB: 2019: 16/0; 2020: 16/0 (P:1/0) Career Totals: 32/0 (P: 1/0) Special Teams Tackles: 3 - 2 in 2020; 1 in 2019




X Selected in the third round (76th overall) of the 2020 NFL Draft by the Buccaneers.

#### **2020 HIGHLIGHTS:**

- X Played in 10 regular season games on the season, rushing 26 times for 109 yards and catching five passes for 34 yards and one touchdown.
- X Did not play in Week 1.
- X Made NFL debut in Week 2, seeing time on special teams.
- X Inactive Week 3.
- X Against L.A. Chargers (10/4), scored first career touchdown, a nine-yard receiving score to put Tampa Bay ahead in the fourth quarter. Finished the day with four rushing yards and 22 receiving yards.
- X Caught two passes for five yards on Thursday Night Football at Chicago (10/8).
- X Against Green Bay (10/18), rushed five times for 42 yards (8.4 avg.).
- X Inactive in Weeks 9-12.
- X Had a career-high 62 rushing yards at Detroit (12/26), helping the Buccaneers record a team record 588 yards of total offense.
- X Rushed five times for 21 yards at Washington (1/9/21).

#### **COLLEGE:**

- X Played in 46 career collegiate games, spending time at Illinois (2015-16) before transferring to Vanderbilt (2018-19). Totaled 3,296 yards on 572 attempts (5.8 avg.) with 30 touchdowns, while catching 67 passes for 666 yards.
- X In two seasons at Vanderbilt (2018-19), recorded 2,272 rushing yards on 355



carries (6.4 avg.), with 21 touchdowns, while catching 42 passes for 458 yards. Finished his career ranked fifth alltime in rushing yards and third all-time in rushing touchdowns in Vanderbilt history, while his nine 100-yard rushing games are fourth all-time. Joined Ralph Webb and Zac Staley as the only running backs in school history to post consecutive 1,000-yard seasons.

- X As a redshirt senior (2019), played in 12 games, rushing 198 times for 1,028 yards and nine touchdowns, while catching 29 passes for 288 yards.
- X In his first season at Vanderbilt (2018), rushed for 1,244 yards on 157 carries (7.9 avg.), with 12 touchdowns. Totaled the second-most rushing yards in a single season in school history, while his 7.9 rushing average ranked eighth in the NCAA (min. 50 attempts).
- X In the Texas Bowl against Baylor, posted 243 rushing yards and two touchdowns, the second-most single-game rushing yards in school history.
- X During two seasons at Illinois (2015-16), rushed 217 times for 1,024 yards (4.7 avg.) with nine rushing touchdowns and 25 receptions for 208 yards.
- $\rm X\,$  Graduated with a degree in sociology.



PLAYER BIOS | 193

#### **PERSONAL:**

- X In 2020, supported Gideon's Army as part of the NFL's My Cause, My Cleats initiative.
- X Attended Pearl-Cohn High School (Nashville, Tennessee).
- $\times$  2014 Tennessee Gatorade Player of the Year and 2014 Mr. Football 4A Back of the Year.
- $\rm X\,$  Son of Keith Vaughn and Tameka Dennis.
- X Has two brothers, Dominique Trotter and Ke'Juan Vaughn, and two sisters, Ke'Osha Vaughn and Sydnee McGee.
- X Full name is Ke'Shawn LaMonte Vaughn.

#### **VAUGHN'S CAREER STATISTICS** RUSHING RECEIVING GP GS AVG LG TD YEAR TEAM ATT YDS NO. YDS AVG LG TD 2020 Tampa Bay 10 0 26 109 4.2 19 0 5 34 6.8 13 **NFL** Totals 10 0 26 109 4.2 19 0 5 34 6.8 13 1 Receiving Postseason Rushing GP GS Att. Yds Avg TD Avg TD Year Team Lg No. Lg 2020 Tampa Bay 1 0 5 21 4.2 6 0 0 0 \_ \_ 0 **NFL Totals** 1 0 5 21 4.2 6 0 0 0 0 **ADDITIONAL STATS** Fumbles-Lost: 2-2 - 2-2 in 2020 (1-1 postseason)

### **VAUGHN'S GAME-BY-GAME STATISTICS**

2020				RUSHIN	G			R	ECEIVIN	G	
DATE	OPP	ATT	YDS	AVG	LG	TD	NO	YDS	AVG	LG	TD
Sept. 13	@NO					Inactive					
Sept. 20	CAR					Inactive					
Sept. 27	@DEN					Inactive					
Oct. 4	LAC	3	4	1.3	3	0	2	22	11.0	13	1
Oct. 8	@CHI	0	0	-	-	0	2	5	2.5	4	0
Oct. 18	GB	5	42	8.4	19	0	0	0	-	-	0
Oct. 25	@LV	0	0	-	-	0	0	0	-	-	0
Nov. 2	@NYG	0	0	-	-	0	0	0	-	-	0
Nov. 8	NO					Inactive					
Nov. 15	@CAR					Inactive					
Nov. 23	LAR					Inactive					
Nov. 29	KC					Inactive					
Dec. 13	MIN	1	-3	-3.0	-3	0	0	0	-	-	0
Dec. 20	@ATL	2	4	2.0	3	0	0	0	-	-	0
Dec. 27	@DET	15	62	4.1	0	0	1	7	7.0	7	0
Jan. 3	ATL	0	0	-	-	0	0	0	-	-	0
TOTALS		26	109	4.2	19	0	5	34	6.8	13	1
PLAYOFF	S										
DATE	OPP	ATT	YDS	AVG	LG	TD	NO	YDS	AVG	LG	TD
Jan. 9	@WAS	5	21	4.2	6	0	0	0	-	-	0
TOTALS		5	21	4.2	6	0	0	0	-	-	0

#### 194 | PLAYER BIOS



X Selected in the fifth round (144th overall) of the 2018 NFL Draft by the Buccaneers.

#### **CAREER HIGHLIGHTS:**

- X Has played in 36 regular season games, with two starts, catching 23 passes for 258 yards and two touchdowns. Also has 20 career special teams tackles and one sack.
- X At Carolina (11/15/20), brought down Panthers punter Joseph Charlton on a fourth-down pass attempt, recording a sack. Watson became the first wide receiver in NFL history to register a sack.
- X Recorded a career-best five receptions and first career touchdown catch against Indianapolis (12/8/19).
- X Started first career game vs. Houston (12/21/19), matching his career highs with five catches and one touchdown.
- X Made NFL debut at Chicago (9/30/18).

#### **2020 HIGHLIGHTS:**

- X Played in 11 games, catching seven passes for 94 yards.
- X Led the team with seven special teams tackles.
- X Caught a six-yard pass and added two special teams tackles at New Orleans (9/13).
- X Against Carolina (9/20), caught two passes for 48 yards (24.0 avg.), including a 36-yard reception off of a flea-flicker, helping set up a Buccaneers touchdown.
- X Inactive at Denver (9/27).
- X Caught four passes for 40 yards in a win against L.A. Chargers (10/4).
- X Inactive at Chicago (10/8).



- X Returned one kickoff 13 yards and registered a special teams tackle on Monday Night Football at New York Giants (11/2).
- X Inactive in Week 9.
- X Returned to action at Carolina (11/15), seeing time on special teams. Brought down Panthers punter Joseph Charlton on a fourth-down pass attempt, recording a sack. Watson became the first wide receiver in NFL history to register a sack. He also had two special teams tackles.
- X Tallied a special teams tackle against L.A. Rams (11/23).
- X Inactive Weeks 14-16.
- $\rm X$  Inactive at Washington (1/9/21).

#### **COLLEGE:**

- X Finished his collegiate career as Pennsylvania's all-time leader in receptions (285), receiving yards (3,777), receiving touchdowns (33) and all-purpose yards (4,116), while ranking second in total touchdowns (34).
- X Also set Ivy League career records in 100-yard games (19), consecutive games with a receiving touchdown (10) and consecutive games with a reception (40), while ranking second in conference history in receiving yards, third in receptions and third in receiving yards. His 2,675 receiving yards in conference play are the most in Ivy League history.
- X As a senior (2017) was a STATS FCS first-team All-American and a third-team Associated Press FCS All-American, as well as a finalist for the STATS FCS Walter Payton Award (FCS Offensive Player of the Year) and a finalist for the Stats FCS Doris Robinson Award (FCS Student-Athlete of the Year). Was a finalist for the Ivy League Offensive

#### PLAYER BIOS | 195

Player of the Year, a unanimous firstteam All-Ivy League selection and a first-team Eastern College Athletic Conference Al-Star.

- X During his senior season, caught 81 passes for 1,083 yards and 14 receiving touchdowns. His 14 receiving touchdowns set a school single-season record.
- X A finalist for the Walter Payton Award, the Doris Robinson Award and the Ivy League Offensive Player of the Year as a junior (2016), while also earning secondteam STATS FCS All-American honors and unanimous first-team All-Ivy league honors.
- X Set school single-season records in receiving yards (1,115) and receptions (89), while adding eight receiving touchdowns. Led the Ivy League in receiving yards, receptions and receiving touchdowns.
- X Named third-team STATS FCS All-American and unanimous first-team All-Ivy League as a sophomore (2015), while finishing as the running up for the Ivy League Offensive Player of the Year after leading the conference in receptions (74), receiving yards 1,082) and receiving touchdowns (nine).



- X Played in all 10 games as a freshman (2014), setting school records in receptions (42) and receiving yards (497), while adding two touchdown catches.
- X Graduated from Wharton School at Pennsylvania.

#### **PERSONAL/COMMUNITY:**

- X Attended South Fayette High School (McDonald, Pennsylvania).
- X Named first-team all-state and allconference as a senior.
- ${\rm X}\,$  Also lettered three years in basketball.
- $\rm X\,$  Son of Terri and Doug Watson.
- X In 2020, supported Give Kids The World Village as part of the NFL's My Cause, My Cleats initiative.

				R	ECEIVII	NG			R	USHIN	G		
YEAR	TEAM	GP	GS	NO	YDS	AVG	LG	TD	ATT	YDS	AVG	LG	TD
2018	Tampa Bay	12	0	1	5	5.0	5	0	0	0	-	-	0
2019	Tampa Bay	16	2	15	159	10.6	17t	1	0	0	-	-	0
2020	Tampa Bay	11	0	7	94	13.4	36	0	0	0	-	-	0
NFL Tota	als	39	2	23	258	11.2	36	1	0	0	-	-	0
			<b>/</b>	<b>ADDI</b> .	TION/	<b>\L ST/</b>	ATS						

# WATSON'S GAME-BY-GAME STATISTICS

2020			R	ECEIVI	NG				RUSHING	3	
DATE	OPP	NO	YDS	AVG	LG	TD	ATT	YDS	AVG	LG	TD
Sept. 13	@NO	1	6	6.0	6	0	0	0	-	-	0
Sept. 20	CAR	2	48	24.0	36	0	0	0	-	-	0
Sept. 27	@DEN				Inactive						
Oct. 4	LAC	4	40	10.0	15	0	0	0	-	-	0
Oct. 8	@CHI				Inactive						
Oct. 18	GB	0	0	-	-	0	0	0	-	-	0
Oct. 25	@LV	0	0	-	-	0	0	0	-	-	0
Nov. 2	@NYG	0	0	-	-	0	0	0	-	-	0
Nov. 8	NO				Inactive						
Nov. 15	@CAR	0	0	-	-	0	0	0	-	-	0
Nov. 23	LAR	0	0	-	-	0	0	0	-	-	0
Nov. 29	KC	0	0	-	-	0	0	0	-	-	0
Dec. 13	MIN				Inactive						
Dec. 20	@ATL				Inactive						
Dec. 27	@DET				Inactive						
Jan. 3	ATL	0	0	-	-	0	0	0	-	-	0
TOTALS		7	94	13.4	36	0	0	0	-	-	0

2019			R	ECEIVIN	IG			. F	RUSHING	1	
DATE	OPP	NO	YDS	AVG	LG	TD	ATT	YDS	AVG	LG	TD
Sept. 8	SF	0	0	-	-	0	0	0	-	-	0
Sept. 12	@CAR	0	0	-	-	0	0	0	-	-	0
Sept. 22	NYG	0	0	-	-	0	0	0	-	-	0
Sept. 29	@LAR	1	13	13.0	13	0	0	0	-	-	0
Oct. 6	@NO	0	0	-	-	0	0	0	-	-	0
Oct. 13	CAR	0	0	-	-	0	0	0	-	-	0
Oct. 27	@TEN	0	0	-	-	0	0	0	-	-	0
Nov. 3	@SEA	0	0	-	-	0	0	0	-	-	0
Nov. 10	ARI	0	0	-	-	0	0	0	-	-	0
Nov. 17	NO	0	0	-	-	0	0	0	-	-	0
Nov. 24	@ATL	0	0	-	-	0	0	0	-	-	0
Dec. 1	@JAC	0	0	-	-	0	0	0	-	-	0
Dec. 8	IND	5	59	11.8	17t	1	0	0	-	-	0
Dec. 15	@DET	2	17	8.5	12	0	0	0	-	-	0
Dec. 21	HOU	5	43	8.6	12	1	0	0	-	-	0
Dec. 29	ATL	2	27	13.5	17	0	0	0	-	-	0
TOTALS		15	159	10.6	17t	2	0	0	-	-	0



X Signed by Tampa Bay as a free agent on September 10, 2019.

#### **ORIGINALLY ENTERED NFL:**

X Originally entered the league as a college free agent with the St. Louis Rams on May 13, 2014.

#### **CAREER HIGHLIGHTS:**

- X Played with the Jacksonville Jaguars from 2014-18.
- X Has played in 67 career regular season games, with 12 starts.
- X Has played in four postseason contests.
- X Made first career start against L.A. Chargers (11/12/17).
- X Made NFL debut against Indianapolis Colts (9/21/14).

#### 2020 HIGHLIGHTS:

- X Played in 15 regular season games, with one start, on the season. Also played in a reserve role in one postseason contest.
- X Did not play in Week 1.
- X Made season debut against Carolina (9/20), seeing one snap on offense and five on special teams.



- X Made first start of the season, replacing Donovan Smith at left tackle at Atlanta (12/20), helping the Buccaneers total 416 yards of offense.
- X Played 25 snaps in relief at Detroit (12/26), helping Tampa Bay record a team record 588 yards of total offense.

#### **COLLEGE/PERSONAL:**

- X Played at James Madison (2009-13).
- X Started all 12 games as a senior.
- X Two-time second-team All-CAA selection.
- X Attended Hanover High School (Mechanicsville, Virginia).
- X He and his wife, Morgan, have one daughter.

#### **COMMUNITY:**

- X In 2020, supported the Okoa Refuge as part of the NFL's My Cause, My Cleats initiative.
- X In November 2019, Wells participated in the 13th annual Turkey Time with the O-Line, handing out Thanksgiving meals to those in need.
- X To close out the 2019 holiday season, Wells helped surprised 30 kids with a shopping spree at Target. Their families also received \$100 gift cards to Publix and TECO paid for their energy bills.

# **WELLS' CAREER STATISTICS**

Games/Starts: JAC: 2014: 12/0; 2016: 5/0; 2017: 15/4 (P: 3/0); 2018: 7/5; TB: 2019: 13/2; 2020: 15/1 (P: 1/0) Career Totals: 67/12 (P: 4/0)

Misc. Tackles: 1 - 1 in 2018



X Selected in the first round (fifth overall) of the 2018 NFL Draft by the Buccaneers.

#### AWARDS AND ACCOLADES:

- X 2020 AP Second-Team All-Pro Selection
- X 2x NFC Defensive Player of the Week (Week 7, 2020)
- X PFWA All-Rookie Team Selection
- X 2x NFL Defensive Rookie of the Month (November & December 2019)

#### **CAREER HIGHLIGHTS:**

- X Has started all 28 games he has played in, totaling 231 tackles (19 for loss), 21 quarterback hits, 11.5 sacks, seven passes defensed, five fumble recoveries (returned 123 yards, two touchdowns), four forced fumbles and one interception.
- X Since entering the league in 2019, has six takeaways (one interception and five fumble recoveries), tied for the fourthmost among front seven players in that span.
- X Became first rookie since 1970 NFL/ AFL merger to return two fumbles for touchdowns. His four fumble recoveries tied a Buccaneers rookie record (Cecil Johnson, 1977).
- X Dating back to at least 2000, White is the only player in the NFL to record multiple games with at least 10 tackles and 3.0 sacks.
- X Dating back to at least 1987, White is one of only four players to total at least 200 tackles and 10.0 sacks in their first two seasons, joining Duane Bickett, Darius Leonard and Brian Urlacher
- X Has scored two career touchdowns, both on fumble returns. A 14-yard return TD at Jacksonville (12/1/19) and a 91-yard



return against Atlanta (12/29/19). The 91yard score marked the longest fumble return touchdown in Buccaneers history and then the seventh-longest touchdown of any kind.

- X His two fumble return touchdowns in 2019 tied for the most ever in a single season since the 1970 merger.
- X Recorded a career-high four fumble recoveries in 2019, tied for the secondmost in the NFL that season and tied for the second-most in a single season in Buccaneers history.
- X A key contributor on the Buccaneers defense in 2019, which led the league in rushing yards allowed and opposing rushing average.
- X Tallied a career-best 3.0 sacks at Las Vegas (10/25/20). Later matched that total at Atlanta (12/20/20).
- X Recorded a career-high 15 tackles against Carolina (9/20/20).
- X Recorded first career fumble recovery and first career interception at Jacksonville (12/1/19).
- X Posted career-high two forced fumbles at Seattle (11/3).
- X Started in NFL debut vs. San Francisco (9/8/19).



PLAYER BIOS | 199

#### **2020 HIGHLIGHTS:**

- X Tampa Bay's defense led the league in rushing yards allowed per game (80.6) and yards allowed per rush (3.60), while ranking sixth in yards allowed per play (5.12), sixth in yards allowed per game (327.1), ranking tied for second in tackles for loss (91), tied for fourth in sacks (48.0) and tied for fifth in takeaways (25).
- X Started all 15 games he played in, recording 140 tackles (15 for loss), 16 quarterback hits, 9.0 sacks, four passes defensed, one forced fumble and one fumble recovery.
- X Ranked fifth in the NFL in tackles (140) and tied for third in tackles for loss (15).
- X One of two players in the NFL with at least 100 tackles and 5.0 sacks (also Miami LB Jerome Baker).
- X Dating back to at least 2000, White is one of only five players to post at least 100 tackles and 9.0 sacks in a single season. White joins Daryl Washington in 2012 (134 tackles, 9.0 sacks) as the only players with at least 125 tackles and 8.0 sacks in a single season in that time
- X Tied with teammate Lavonte David for a game-high 11 tackles (one for loss) and a pass defensed at New Orleans (9/13). Was part of a defense that held the Saints to 2.4 yards per rush.
- X Posted 15 tackles (one for loss), a quarterback hit and a pass defensed in a win against Carolina (9/20).
- X His 15 tackles are the most in a single game by a Buccaneers player since 2016 (Kwon Alexander, 21 at Dallas, 12/18/16).
- X Recorded seven tackles at Denver (9/27) and was part of a defense that limited the Broncos to 226 net yards, including 42 rushing yards.





- X Against L.A. Chargers (10/4), recovered a fumble inside the Chargers 10-yard line with under a minute to go in the first half, helping set up a Buccaneers touchdown.
- X Part of a defense that limited the Chargers to 46 yards on 23 carries (2.0 avg).
- X Recorded three tackles on Thursday Night Football at Chicago (10/8). Part of a defense that held the Bears to 35 rushing yards on 14 attempts (2.5 avg.).
- X Tampa Bay's defense held three consecutive opponents under 50 rushing yards (Weeks 3-5), establishing a new franchise record.
- X Led the team with 10 tackles (including a career-high three for loss) and one sack in a Buccaneers win against Green Bay (10/18).
- X White was part of a defense that limited the Packers to just 201 net yards, the fewest allowed by a Buccaneers defense since 2010. Packers QB Aaron Rodgers posted a quarterback rating of 35.4, the third-lowest single-game mark of his career.
- X Earned NFC Defensive Player of the Week honors at Las Vegas (10/25), recording 11 tackles and posting a career-high 3.0 sacks. Helped limit the Raiders to 76 rushing yards on 24 carries (3.2 avg.).
- X Dating back to last season, the Buccaneers defense held 13 consecutive opponents under 100 rushing yards, a franchise record and tied for the third-longest streak in the NFL since the 1970 NFL/AFL merger.
- X On Monday Night Football at New York Giants (11/2), White tied for the team lead in tackles, with seven, while adding a sack.
- X White has recorded five sacks over the past three weeks, tied for the NFL lead

200 | PLAYER BIOS

during that span (also Denver LB Malik Reed).

- X Recorded a game-high 14 tackles against New Orleans (11/8).
- X At Carolina (11/15), recorded six tackles (one for loss) and a quarterback hit. Was part of a defense that held the Panthers to just 187 net yards of offense, including just 35 yards in the second half - the fewest allowed by a Buccaneers defense in the second half dating back to at least 2000.
- X Recorded nine tackles (one for loss) and one quarterback hit against L.A. Rams (11/23).
- X Led the team with 12 tackles against Kansas City (11/29).
- X Posted nine tackles in a win against Minnesota (12/13).
- X At Atlanta (12/20), recorded 12 tackles (four for loss), 3.0 sacks and two passes defensed. White was named NFC Defensive Player of the Week for the effort.
- X White and N.Y. Jets S Marcus Maye are the only players in the NFL this season to have multiple sacks and multiple passes defensed in the same game. White is the only player with at least 3.0 sacks and two pass defensed in the same game.
- X Recorded 10 tackles (two for loss), three quarterback hits and one sack at Detroit (12/26). Was part of a defense that held the Lions to just 186 yards of offense - the lowest total allowed by a Buccaneers defense since 2010.

#### **COLLEGE:**

X Played in 38 career games at LSU (2016-18), with 25 starts, totaling 286 tackles (29 for loss), 8.5 sacks, four forced fumbles, four fumble recoveries and an interception.





- X Earned six career SEC Defensive player of the Week Award (two in 2018, four in 2017), and received the Charles McClendon Award in both 2017 and 2018 as LSU's Most Valuable Player.
- X Won the Butkus Award as a junior (2018), given annually to the nation's top linebacker, after starting 12-of-13 games, recording an SEC-best 123 tackles (12 for loss), six passes defensed, 3.0 sacks, three forced fumbles and two fumble recoveries. Also earned first-team All-American honors from Walter Camp, Associated Press, Sporting News and the American Football Coaches Association, as well as first-team All-SEC distinction.
- X Named second-team All-American and first-team All-SEC as a sophomore (2017), leading the conference in tackles per game (10.2) and ranking second in total tackles (133). Started all 13 games for the Tigers, with 14 tackles for loss, 4.5 sacks and an interception on the season.
- X As a true freshman (2016), earned
   Freshman All-SEC honors after posting
   30 tackles (three for loss), a sack, a
   forced fumble and a fumble recovery.
- X Majored in sport administration.

#### **PERSONAL:**

- X Attended North Webster High School (Springhill, Louisiana).
- X Played linebacker and running back in high school.
- X A consensus four-start recruit, per Rivals, ESPN, 247Sports and Scout.
- X Invited to The Opening, an all-star summer prospect camp held on the Nike Campus.
- X Parents are Coesha Standokes-White and Carlos Thomas.

#### **COMMUNITY:**

- X In 2020, supported the Humane Society of the United States as part of the NFL's My Cause, My Cleats initiative.
- X In June 2019, rookies participated in Tampa's Police Department Citizen's Academy and visited MacDill's Air Force Base.
- X White was also participated in the Mock Trial as part of the Buccaneers social justice initiative.
- X During the holiday season, White invited 50 kids from the Boys and Girls Club bowling as a reward for their academic and athletic success.

# WHITE'S CAREER STATISTICS

			Та	ackle	<b>9</b> 5				INT				F	ımbl	es	Т		
Team	GP	GS	т	S	Α	Sk	Yds	No	Yds	Lg	TD	PD	FF	FR	Yds	т	S	A
Tampa Bay	13	13	91	58	33	2.5	24.0	1	5	5	0	3	3	4	121	0	0	0
Tampa Bay	15	15	140	97	43	9.0	70.0	0	0	0	0	4	1	1	2	0	0	0
otals	28	28	231	155	76	11.5	94.0	1	5	5	0	7	4	5	123	0	0	0
	Tampa Bay	Tampa Bay 13 Tampa Bay 15	Tampa Bay1313Tampa Bay1515	Team         GP         GS         T           Tampa Bay         13         13         91           Tampa Bay         15         150         140	Team         GP         GS         T         S           Tampa Bay         13         13         91         58           Tampa Bay         15         15         140         97	Tampa Bay1313915833Tampa Bay15151409743	Team         GP         GS         T         S         A         Sk           Tampa Bay         13         13         91         58         33         2.5           Tampa Bay         15         140         97         43         9.0	Team         GP         GS         T         S         A         Sk Yds           Tampa Bay         13         13         91         58         33         2.5         24.0           Tampa Bay         15         15         140         97         43         9.0         70.0	Team         GP         GS         T         S         A         Sk Yds         No           Tampa Bay         13         13         91         58         33         2.5         24.0         1           Tampa Bay         15         15         140         97         43         9.0         70.0         0	Team         GP         GS         T         S         A         Sk Yds         No Yds           Tampa Bay         13         13         91         58         33         2.5         24.0         1         5           Tampa Bay         15         140         97         43         9.0         70.0         0         0	Team         GP         GS         T         S         A         Sk Yds         No Yds Lg           Tampa Bay         13         13         91         58         33         2.5         24.0         1         5         5           Tampa Bay         15         140         97         43         9.0         70.0         0         0         0	Team         GP         GS         T         S         A         Sk Yds         No         Yds Lg         TD           Tampa Bay         13         13         91         58         33         2.5         24.0         1         5         5         0           Tampa Bay         15         15         140         97         43         9.0         70.0         0         0         0         0	Team         GP         GS         T         S         A         Sk Yds         No Yds Lg         TD         PD           Tampa Bay         13         13         91         58         33         2.5         24.0         1         5         5         0         3           Tampa Bay         15         140         97         43         9.0         70.0         0         0         0         4	Team         GP         GS         T         S         A         Sk Yds         No Yds Lg TD         PD         FF           Tampa Bay         13         13         91         58         33         2.5         24.0         1         5         5         0         3         3           Tampa Bay         15         15         140         97         43         9.0         70.0         0         0         0         4         1	Team         GP         GS         T         S         A         Sk Yds         No Yds Lg         TD         PD         FF         FR           Tampa Bay         13         13         91         58         33         2.5         24.0         1         5         5         0         3         3         4           Tampa Bay         15         140         97         43         9.0         70.0         0         0         0         4         1         1	Team         GP         GS         T         S         A         Sk Yds         No Yds Lg TD         PD         FF         FR         Yds           Tampa Bay         13         13         91         58         33         2.5         24.0         1         5         5         0         3         3         4         121           Tampa Bay         15         140         97         43         9.0         70.0         0         0         0         4         1         1         2	Team         GP         GS         T         S         A         Sk Yds         No Yds Lg         TD         PD         FF         R         Yds         T           Tampa Bay         13         13         91         58         33         2.5         24.0         1         5         5         0         3         3         4         121         0           Tampa Bay         15         15         140         97         43         9.0         70.0         0         0         0         4         1         1         2         0	Team         GP         GS         T         S         A         Sk Yds         No Yds Lg         TD         PD         FF         R         Yds         T         S           Tampa Bay         13         13         91         58         33         2.5         24.0         1         5         5         0         3         3         4         121         0         0           Tampa Bay         15         15         140         97         43         9.0         70.0         0         0         0         4         1         1         2         0         0

#### SINGLE-GAME HIGHS

Tackles: 15, vs. Carolina, 9/20/20 Sacks: 3.0, twice, last at Atlanta, 12/20/20 Interceptions: 1, at Jacksonville, 12/1/19 Passes Defensed: 2, twice, last at Atlanta, 12/20/20 Forced Fumbles: 2, at Seattle, 11/3/19 Fumble Recoveries: 1, five times, last vs. LA. Chargers, 10/4/20 FR-TD: 2: 14 yards at Jacksonville (12/1/19); 91 yards vs. Atlanta 12/29/19

### WHITE'S GAME-BY-GAME STATISTICS

2020																	ST	
		TA	СКІ	.ES				IN'	<b>FERC</b>	EPT	ION	5	FU	MB	LES	TA	CKL	.ES
DATE	OPP	т	S	Α	TFL	SK YDS	QH	NO	YDS	LG	TD	PD	FF	FR	YDS	Т	S	Α
Sept. 13	@NO	11	6	5	1	0.0 0.0	0	0	0	0	0	1	0	0	0	0	0	0
Sept. 20	CAR	15	11	4	1	0.0 0.0	1	0	0	0	0	1	0	0	0	0	0	0
Sept. 27	@DEN	7	З	4	0	0.0 0.0	0	0	0	0	0	0	0	0	0	0	0	0
Oct. 4	LAC	4	1	З	0	0.0 0.0	0	0	0	0	0	0	0	1	2	0	0	0
Oct. 8	@CHI	3	1	2	0	0.0 0.0	0	0	0	0	0	0	0	0	0	0	0	0
Oct. 18	GB	10	9	1	3	1.0 11.0	2	0	0	0	0	0	0	0	0	0	0	0
Oct. 25	@LV	11	9	2	1	3.0 13.0	3	0	0	0	0	0	0	0	0	0	0	0
Nov. 2	@NYG	7	5	2	1	1.0 11.0	2	0	0	0	0	0	0	0	0	0	0	0
Nov. 8	NO	14	7	7	0	0.0 0.0	0	0	0	0	0	0	0	0	0	0	0	0
Nov. 15	@CAR	6	4	2	1	0.0 0.0	1	0	0	0	0	0	0	0	0	0	0	0
Nov. 23	LAR	9	5	4	1	0.0 0.0	1	0	0	0	0	0	0	0	0	0	0	0
Nov. 29	KC	12	9	3	0	0.0 0.0	0	0	0	0	0	0	0	0	0	0	0	0
Dec. 13	MIN	9	7	2	0	0.0 0.0	0	0	0	0	0	0	0	0	0	0	0	0
Dec. 20	@ATL	12	10	2	4	3.0 24.0	3	0	0	0	0	2	0	0	0	0	0	0
Dec. 27	@DET	10	10	0	2	1.0 11.0	3	0	0	0	0	0	0	0	0	0	0	0
Jan. 3	ATL						Re	serve	/COVII	D								
TOTALS		140	97	43	15	9.070.0	10	0	0	0	0	4	0	1	2	0	0	0

#### 202 | PLAYER BIOS

2019																		ST	
		ТА	СКІ	.ES					IN	TERC	EPT	ION	S	FU	МВ	LES	TA	СКІ	.ES
DATE	OPP	Т	S	Α	TFL	SK	/DS	QH	NO	YDS	LG	TD	PD	FF	FR	YDS	т	S	Α
Sept. 8	SF	6	4	2	0	0.0	0.0	0	0	0	0	0	0	0	0	0	0	0	0
Sept. 12	@CAR	2	0	2	0	0.0	0.0	0	0	0	0	0	0	0	0	0	0	0	0
Sept. 22	NYG							I	nactiv	/e									
Sept. 29	@LAR							I	nactiv	/e									
Oct. 6	@NO							Did	Not	Play									
Oct. 13	CAR	9	8	1	1	0.0	0.0	0	0	0	0	0	0	0	0	0	0	0	0
Oct. 27	@TEN	6	4	2	0	0.0	0.0	0	0	0	0	0	1	0	0	0	0	0	0
Nov. 3	@SEA	12	5	7	0	0.5	5.0	2	0	0	0	0	0	2	0	0	0	0	0
Nov. 10	ARI	6	З	З	0	0.0	0.0	0	0	0	0	0	0	0	0	0	0	0	0
Nov. 17	NO	13	10	3	0	0.0	0.0	0	0	0	0	0	0	0	0	0	0	0	0
Nov. 24	@ATL	8	5	3	2	2.0	19.0	2	0	0	0	0	0	0	0	0	0	0	0
Dec. 1	@JAC	7	5	2	1	0.0	0.0	1	1	0	0	0	2	0	1	14	0	0	0
Dec. 8	IND	6	3	3	0	0.0	0.0	0	0	0	0	0	0	1	0	0	0	0	0
Dec. 15	@DET	З	З	0	0	0.0	0.0	0	0	0	0	0	0	0	1	9	0	0	0
Dec. 21	HOU	8	4	4	0	0.0	0.0	0	0	0	0	0	0	0	1	7	0	0	0
Dec. 29	ATL	5	4	1	0	0.0	0.0	0	0	0	0	0	0	0	1	91t	0	0	0
TOTALS		91	58	33	4	2.52	24.0	5	1	0	0	0	3	3	4	121	0	0	0



X Selected in the fourth round (117th overall) of the 2018 NFL Draft by the Buccaneers.

#### **CAREER HIGHLIGHTS:**

- X Has played in 44 regular season games, with 39 starts, totaling 213 tackles, including 17 for loss, three interceptions, 2.0 sacks, one forced fumble, two fumble recoveries and 17 passes defensed.
- X Started one postseason game, with one pass defensed.
- X In 2019 tallied nine passes defensed, tied for the eighth-most among NFL safeties.
- X As a rookie in 2018, started 11 games and ranked second on team with 76 tackles, including four for loss, while adding four passes defensed.
- X Made NFL debut in reserve role at New Orleans (9/9/18).



- X Recorded career-high 10 tackles and two passes defensed in win vs. San Francisco (11/25/19).
- X Registered first career interception (Jared Goff) among his three passes defensed in win at Los Angeles Rams (9/29/19).
- X Notched first career sack at Denver (9/27/20).
- X Recorded first career forced fumble against New Orleans (11/8/20).

#### 2020 HIGHLIGHTS:

- X Tampa Bay's defense led the league in rushing yards allowed per game (80.6) and yards allowed per rush (3.60), while ranking sixth in yards allowed per play (5.12), sixth in yards allowed per game (327.1), ranking tied for second in tackles for loss (91), tied for fourth in sacks (48.0) and tied for fifth in takeaways (25).
- X Started all 16 games, recording 74 tackles (nine for loss), four passes

#### PLAYER BIOS | 203

defesned, two interceptions, 2.0 sacks, one forced fumble and one fumble recovery.

- X His nine tackles for loss tied for the second-most by a defensive back in the NFL.
- X Tied for the ninth-most sacks by an NFL defensive back (2.0).
- X Whitehead is one of only nine players in the NFL with at least 70 tackles, 2.0 sacks and two interceptions, .
- X Registered six tackles, with one for loss, at New Orleans (9/13).
- X Against Carolina (9/20), intercepted a pass from Panthers QB Teddy Bridgewater on the first defensive series of the game. Added five tackles (one for loss). Also recorded a special team tackle, stuffing a fake punt on fourth-and-one.
- X Recorded five tackles and his first career sack at Denver (9/27). Was part of a defense that limited the Broncos to 226 net yards, including 42 rushing yards.
- X Recorded a sack against L.A. Chargers (10/4), to go along with four tackles. Part of a defense that limited the Chargers to 46 yards on 23 carries (2.0 avg).
- X On Thursday Night Football at Chicago (10/8), recorded six tackles (one for loss). Part of a defense that held the Bears to 35 rushing yards on 14 attempts (2.5 avg.).
- X Tampa Bay's defense held three consecutive opponents under 50 rushing yards (Weeks 3-5), establishing a new franchise record.
- X Recorded one tackle in a win against Green Bay (10/18).
- X White was part of a defense that limited the Packers to just 201 net yards, the fewest allowed by a Buccaneers





defense since 2010. Packers QB Aaron Rodgers posted a quarterback rating of 35.4, the third-lowest single-game mark of his career.

- X At Las Vegas (10/25), recorded three tackles, helping limit the Raiders to 76 rushing yards on 24 carries (3.2 avg.).
- X Dating back to last season, the Buccaneers defense held 13 consecutive opponents under 100 rushing yards, a franchise record and tied for the third-longest streak in the NFL since the 1970 NFL/AFL merger.
- X Tied for the team lead with seven tackles (one for loss) on Monday Night Football at New York Giants (11/2)
- X Recorded a career-high two tackles for loss among his eight tackles against New Orleans (11/8), while also tallying his first career forced fumble.
- X At Carolina (11/15), recorded four tackles and was part of a defense that held the Panthers to just 187 net yards of offense, including just 35 yards in the second half - the fewest allowed by a Buccaneers defense in the second half dating back to at least 2000.
- X Recorded an interception against L.A. Rams (11/23), to go along with seven tackles (one for loss).
- X Tallied one tackle against Kansas City (11/29).
- X Registered five tackles in a win against Minnesota (12/13).
- X At Atlanta (12/20), recorded three tackles and a pass defensed.
- X Recorded four tackles, a pass defensed and a fumble recovery at Detroit (12/26). Was part of a defense that held the Lions to just 186 yards of offense - the lowest total allowed by a Buccaneers defense since 2010.

204 | PLAYER BIOS

- X Notched five tackles against Atlanta (1/3/21).
- X Made postseason debut at Washington (1/9/21), recording one pass defensed.

#### **COLLEGE:**

- X Started 30-of-31 career games at Pittsburgh (2015-17), totaling 234 tackles (7.5 for loss), 12 passes defensed, three interceptions, three fumble recoveries, two forced fumbles and a half sack. Also saw time on offense, rushing 43 times for 362 yards (8.4 avg.) and three touchdowns.
- X Declared for the NFL Draft following his junior season (2017), when he started all nine games he played in, recording60 tackles, four passes defensed, one interception and one fumble recovery. Also rushed for 142 yards and a touchdown.
- X Earned honorable mention All-ACC honors from the league's coaches and was named ACC Co-Defensive Back of the Week after recording a teamleading 10 tackles and a game-clinching interception in a win against Duke.
- X Earned second-team All-ACC honors from the league's coaches and media as a sophomore (2016), after starting nine games and tallying 65 tackles (1.5 for loss), two passes defensed, one interception (returned 59 yards for a touchdown), one forced fumble and one fumble recovery.
- X A consensus Freshman All-American in 2015 after started 12-of-13 games, registering 109 tackles (six for loss), six passes defensed, one interception, one forced fumble, one fumble recovery (returned 22 yards for a touchdown) and a half-sack. Also rushed 12 times for 122 yards and two touchdowns.
- X Named the ACC Rookie of the Year and Defensive Rooke of the Year by the Atlantic Coast Sports Media Association (ACSMA), becoming the first player to earn both awards since North Carolina cornerback Dre Bly in 1996. He was also named ACC Defensive Rookie of the Year by the league's coaches and shared overall ACC Rookie of the Year with Pittsburgh running back Qadree Ollison.
- X A third-team All-ACC selection by the league's media and coaches and a three-time ACC rookie of the Week, his



109 tackles established a new school record for a freshman.

X Majored in communication.

#### **PERSONAL/COMMUNITY:**

- X Attended Central Valley High School (Aliquippa, Pennsylvania).
- X Pennsylvania's No. 1 overall prospect according to Rivals, earning Player of the Year honors from the Pittsburgh Post-Gazette, Pittsburgh Tribune-Review and Beaver Country Times, while being selected All-State Class AAA by the Pennsylvania Sports Writers, first-team All-Class AAA and Class AAA Defensive Player of the Year by by Pennsylvania Football News. Named to the Pennsylvania Football News 2014 #TeamPA, which recognizes the best players in the state regardless of school classification.
- X Received the Pittsburgh Athletics Association Mercury Award, honoring the top high school football player in Western Pennsylvania.
- X Selected to play in the Semper Fidelis All-American Bowl.
- X Has one brother and one sister
- $\rm X\,$  Son of Gregory and Antonia Whitehead.
- X In 2020, supported the American Cancer Society as part of the NFL's My Cause, My Cleats initiative.

# WHITEHEAD'S CAREER STATISTICS

				_										_			_	ST	
~	-	~~	~~		ackle		~	×		INT		-	-		umb		-		les
Tear	Team	GP	GS	Т	S	<u>A</u>	ЭК	Yds	NO	ras	Lg	10	PD		FR	Yds	_	3	A
2018	Tampa Bay	15	11	76	61	15	0.0	0.0	0	0	0	0	4	0	0	0	0	0	0
2019	Tampa Bay	14	14	68	49	19	0.0	0.0	1	11	11	0	9	0	1	0	1	1	0
2020	Tampa Bay	16	16	74	53	21	2.0	19.0	2	2	2	0	4	1	1	0	0	0	0
NFL To	otals	45	41	218	163	55	2.0	19.0	3	13	11	0	17	1	2	0	1	1	0
Playo	ffs																	ST	
				Ta	ackle	es				INT				Fu	umb	es	Т	ack	les
Year	Team	GP	GS	т	S	Α	Sk	Yds	No	Yds	Lg	TD	PD	FF	FR	Yds	т	S	Α
2020	Tampa Bay	1	1	0	0	0	0.0	0.0	0	0	0	0	1	0	0	0	0	0	0

#### **SINGLE-GAME HIGHS**

Tackles: 10, vs. San Francisco, 11/25/18 Sacks: 1.0, twice, last vs. L.A. Chargers, 10/4/20 Interceptions: 1, three times, last vs. L.A. Rams, 11/23/20 Passes Defensed: 3, at L.A. Rams, 9/29/19 Fumble Recoveries: 1, twice, last at Detroit, 12/20/20

# WHITEHEAD'S GAME-BY-GAME STATISTICS

2020																		ST	
		ТА	СКІ	.ES					IN	<b>TERC</b>	EPT	ION	5	FU	MB	LES	ТА	CKL	.ES
DATE	OPP	т	S	Α	TFL	SK	YDS	QH	NO	YDS	LG	TD	PD	FF	FR	YDS	т	S	Α
Sept. 13	@NO	6	4	2	1	0.0	0.0	0	0	0	0	0	0	0	0	0	0	0	0
Sept. 20	CAR	5	4	1	1	0.0	0.0	0	1	0	0	0	1	0	0	0	0	0	0
Sept. 27	@DEN	5	4	1	1	1.0	10.0	2	0	0	0	0	0	0	0	0	0	0	0
Oct. 4	LAC	4	4	0	1	1.0	9.0	1	0	0	0	0	0	0	0	0	0	0	0
Oct. 8	@CHI	6	2	4	1	0.0	0.0	0	0	0	0	0	0	0	0	0	0	0	0
Oct. 18	GB	1	0	1	0	0.0	0.0	0	0	0	0	0	0	0	0	0	0	0	0
Oct. 25	@LV	З	З	0	0	0.0	0.0	0	0	0	0	0	0	0	0	0	0	0	0
Nov. 2	@NYG	7	4	З	1	0.0	0.0	0	0	0	0	0	0	0	0	0	0	0	0
Nov. 8	NO	8	5	З	2	0.0	0.0	0	0	0	0	0	0	1	0	0	0	0	0
Nov. 15	@CAR	4	2	2	0	0.0	0.0	0	0	0	0	0	0	0	0	0	0	0	0
Nov. 23	LAR	7	4	З	1	0.0	0.0	0	1	2	2	0	1	0	0	0	0	0	0
Nov. 29	KC	1	1	0	0	0.0	0.0	0	0	0	0	0	0	0	0	0	0	0	0
Dec. 13	MIN	5	5	0	0	0.0	0.0	0	0	0	0	0	0	0	0	0	0	0	0
Dec. 20	@ATL	З	2	1	0	0.0	0.0	0	0	0	0	0	1	0	0	0	0	0	0
Dec. 27	@DET	4	4	0	0	0.0	0.0	0	0	0	0	0	1	0	1	0	0	0	0
Jan. 3	ATL	5	5	0	0	0.0	0.0	0	0	0	0	0	0	0	0	0	0	0	0
TOTALS		74	53	21	9	2.0	19.0	3	2	2	2	0	4	1	1	0	0	0	0
PLAYOF																			
Jan. 9	@WAS	0	0	0	0	0	0	0	0	0	0	0	1	0	0	0	0	0	0
TOTALS		0	0	0	0	0	0	0	0	0	0	0	1	0	0	0	0	0	0

#### 206 | PLAYER BIOS

2019																		ST	
		ТА	скі	.ES					IN.	TERC	EPT	ION	S	FU	МВ	LES	ТА	СКІ	ES
DATE	OPP	т	S	Α	TFL	SK \	/DS	QH	NO	YDS	LG	TD	PD	FF	FR	YDS	т	S	Α
Sept. 8	SF	8	7	1	0	0.0	0.0	0	0	0	0	0	0	0	0	0	0	0	0
Sept. 12	@CAR	6	З	З	0	0.0	0.0	0	0	0	0	0	1	0	0	0	0	0	0
Sept. 22	NYG	З	2	1	0	0.0	0.0	0	0	0	0	0	0	0	0	0	0	0	0
Sept. 29	@LAR	2	2	0	0	0.0	0.0	0	1	11	11	0	3	0	0	0	0	0	0
Oct. 6	@NO	8	7	1	0	0.0	0.0	0	0	0	0	0	2	0	0	0	0	0	0
Oct. 13	CAR	4	З	1	0	0.0	0.0	0	0	0	0	0	1	0	0	0	0	0	0
Oct. 27	@TEN	2	1	1	0	0.0	0.0	0	0	0	0	0	0	0	0	0	0	0	0
Nov. 3	@SEA	7	7	0	1	0.0	0.0	0	0	0	0	0	1	0	1	0	0	0	0
Nov. 10	ARI	6	4	2	1	0.0	0.0	0	0	0	0	0	0	0	0	0	0	0	0
Nov. 17	NO	З	2	1	0	0.0	0.0	0	0	0	0	0	0	0	0	0	0	0	0
Nov. 24	@ATL	6	2	4	0	0.0	0.0	0	0	0	0	0	0	0	0	0	0	0	0
Dec. 1	@JAC	4	З	1	0	0.0	0.0	0	0	0	0	0	0	0	0	0	1	1	0
Dec. 8	IND	9	6	З	1	0.0	0.0	0	0	0	0	0	0	0	0	0	0	0	0
Dec. 15	@DET	1	1	0	1	0.0	0.0	1	0	0	0	0	1	0	0	0	0	0	0
Dec. 21	HOU							Inju	ured F	Reserv	/e								
Dec. 29	ATL							Inju	ured F	Reserv	/e								
TOTALS		69	50	19	4	0.0	0.0	1	1	11	11	0	9	0	1	0	1	1	0

2018																	ST	
		ТА	СКІ	LES				IN	TERC	EPT	ION	S	FU	ЛВ	LES	ТА	СКГ	ES
DATE	OPP	Т	S	Α	TFL	SK YDS	6 QH	NO	YDS	LG	TD	PD	FF	FR	YDS	Т	S	Α
Sept. 9	@NO	0	0	0	0	0.0 0.0	0	0	0	0	0	0	0	0	0	0	0	0
Sept. 16	PHI	6	4	2	0	0.0 0.0	0	0	0	0	0	0	0	0	0	0	0	0
Sept. 24	PIT	4	4	0	1	0.0 0.0	0	0	0	0	0	0	0	0	0	0	0	0
Sept. 30	@CHI							h	nactiv	е								
Oct. 14	@ATL	6	4	2	0	0.0 0.0	0	0	0	0	0	0	0	0	0	0	0	0
Oct. 21	CLE	З	З	0	0	0.0 0.0	0	0	0	0	0	0	0	0	0	0	0	0
Oct. 28	@CIN	4	4	0	1	0.0 0.0	0	0	0	0	0	0	0	0	0	0	0	0
Nov. 4	@CAR	8	4	4	0	0.0 0.0	0	0	0	0	0	0	0	0	0	0	0	0
Nov. 11	WAS	4	З	1	0	0.0 0.0	0	0	0	0	0	0	0	0	0	0	0	0
Nov. 18	@NYG	8	7	1	1	0.0 0.0	0	0	0	0	0	0	0	0	0	0	0	0
Nov. 25	SF	10	10	0	0	0.0 0.0	0	0	0	0	0	2	0	0	0	0	0	0
Dec. 2	CAR	7	5	2	0	0.0 0.0	0	0	0	0	0	0	0	0	0	0	0	0
Dec. 9	NO	З	2	1	0	0.0 0.0	0	0	0	0	0	0	0	0	0	0	0	0
Dec. 16	@BAL	З	1	2	0	0.0 0.0	0	0	0	0	0	1	0	0	0	0	0	0
Dec. 23	@DAL	7	7	0	1	0.0 0.0	0	0	0	0	0	0	0	0	0	0	0	0
Dec. 30	ATL	З	З	0	0	0.0 0.0	0	0	0	0	0	1	0	0	0	0	0	0
TOTALS		76	61	15	4	0.0 0.0	0	0	0	0	0	4	0	0	0	0	0	0

2018																		ST	
		ТА	СКІ	LES					INT	ERC	EPT	ION	S	FU	MB	LES	ТА	СКІ	ES
DATE	OPP	Т	S	Α	TFL	SKY	YDS	QH	NO	YDS	LG	TD	PD	FF	FR	YDS	т	S	Α
Sept. 9	@NO	0	0	0	0	0.0	0.0	0	0	0	0	0	0	0	0	0	0	0	0
Sept. 16	PHI	6	4	2	0	0.0	0.0	0	0	0	0	0	0	0	0	0	0	0	0
Sept. 24	PIT	4	4	0	1	0.0	0.0	0	0	0	0	0	0	0	0	0	0	0	0
Sept. 30	@CHI								Ir	active	е								
Oct. 14	@ATL	6	4	2	0	0.0	0.0	0	0	0	0	0	0	0	0	0	0	0	0
Oct. 21	CLE	З	3	0	0	0.0	0.0	0	0	0	0	0	0	0	0	0	0	0	0
Oct. 28	@CIN	4	4	0	1	0.0	0.0	0	0	0	0	0	0	0	0	0	0	0	0
Nov. 4	@CAR	8	4	4	0	0.0	0.0	0	0	0	0	0	0	0	0	0	0	0	0
Nov. 11	WAS	4	З	1	0	0.0	0.0	0	0	0	0	0	0	0	0	0	0	0	0
Nov. 18	@NYG	8	7	1	1	0.0	0.0	0	0	0	0	0	0	0	0	0	0	0	0
Nov. 25	SF	10	10	0	0	0.0	0.0	0	0	0	0	0	2	0	0	0	0	0	0
Dec. 2	CAR	7	5	2	0	0.0	0.0	0	0	0	0	0	0	0	0	0	0	0	0
Dec. 9	NO	З	2	1	0	0.0	0.0	0	0	0	0	0	0	0	0	0	0	0	0
Dec. 16	@BAL	З	1	2	0	0.0	0.0	0	0	0	0	0	1	0	0	0	0	0	0
Dec. 23	@DAL	7	7	0	1	0.0	0.0	0	0	0	0	0	0	0	0	0	0	0	0
Dec. 30	ATL	3	3	0	0	0.0	0.0	0	0	0	0	0	1	0	0	0	0	0	0
TOTALS		76	61	15	4	0.0	0.0	0	0	0	0	0	4	0	0	0	0	0	0

### PLAYER BIOS | 207



X Selected in the second round (45th overall) of the 2020 NFL Draft by the Buccaneers.

#### **AWARDS & ACCOLADES:**

X NFC Defensive Rookie Of The Month (September 2020).

#### **2020 HIGHLIGHTS:**

- X Tampa Bay's defense led the league in rushing yards allowed per game (80.6) and yards allowed per rush (3.60), while ranking sixth in yards allowed per play (5.12), sixth in yards allowed per game (327.1), ranking tied for second in tackles for loss (91), tied for fourth in sacks (48.0) and tied for fifth in takeaways (25).
- X Started all 16 games, recording 91 tackles, six passes defensed, 3.0 sacks, two forced fumbles one fumble recovery and one interception (returned 16 yards).
- X Tied for the second-most sacks by an NFL defensive back (3.0). His two strip sacks tied for 10th in the NFL, tied for the lead among NFL rookies and tied for the most by any defensive back.
- X Among rookies in the NFL, ranked fifth in tackles (91), tied for third in sacks (3.0), tied for fifth in passes defensed (six), tied for fifth in forced fumbles (two), tied for sixth in fumble recoveries and tied for eighth in interceptions (one).
- X Started at safety in NFL debut at New Orleans (9/13), recording six tackles, one quarterback hit and one pass defensed.
- X Notched 11 tackles and a sack-fumble against Carolina (9/20).
- X Became the first rookie defensive back in the NFL to post at least 10 tackles, a sack and a forced fumble since 2018 (San Francisco's D.J. Reed vs. Denver).



- X First Buccaneers player to record at least 10 tackles a sack and a forced fumble in a game since the 2015 season (Lavonte David at Carolina, 1/3/16).
- X At Denver (9/27), recorded six tackles, one sack and a pass defensed. Was part of a defense that limited the Broncos to 226 net yards, including 42 rushing yards.
- X Became the first NFL rookie to post consecutive games with a since 2018 (L.A. Chargers S Derwin James) and he is the first Buccaneers rookie to post consecutive games with a sack since 2016 (Noah Spence).
- X His 2.0 sacks through three games are tied for the most by any NFL rookie defensive back dating back to at least 1982.
- X Recorded two tackles against L.A. Chargers (10/4). Part of a defense that limited the Chargers to 46 yards on 23 carries (2.0 avg).
- X On Thursday Night Football at Chicago (10/8), recorded five tackles and one pass defensed. Part of a defense that held the Bears to 35 rushing yards on 14 attempts (2.5 avg.).
- X Tampa Bay's defense held three consecutive opponents under 50 rushing yards (Weeks 3-5), establishing a new franchise record.



- X Recorded five tackles in a win against Green Bay (10/18).
- X White was part of a defense that limited the Packers to just 201 net yards, the fewest allowed by a Buccaneers defense since 2010. Packers QB Aaron Rodgers posted a quarterback rating of 35.4, the third-lowest single-game mark of his career.
- X Registered first career interception at Las Vegas (10/25), picking off a deflected pass. Also added two tackles.
- X Dating back to last season, the Buccaneers defense held 13 consecutive opponents under 100 rushing yards, a franchise record and tied for the third-longest streak in the NFL since the 1970 NFL/AFL merger.
- X Tied for the team lead with seven tackles on Monday Night Football at New York Giants (11/2).
- X Recorded seven tackles against New Orleans (11/8).
- X At Carolina (11/15), recorded one tackles and was part of a defense that held the Panthers to just 187 net yards of offense, including just 35 yards in the second half - the fewest allowed by a Buccaneers defense in the second half dating back to at least 2000.
- X Registered eight tackles and one special teams tackle against L.A. Rams (11/23).
- X Against Kansas City (11/29), tallied seven tackles.
- X Led the team with 11 tackles against Minnesota (12/13), including a strip sack of Vikings QB Kirk Cousins.
- X At Atlanta (12/20), recorded two tackles and a pass defensed in the end zone, helping hold Atlanta to a field goal in a Buccaneers comeback win.
- X Tallied four tackles at Detroit (12/26). Was part of a defense that held the





Lions to just 186 yards of offense - the lowest total allowed by a Buccaneers defense since 2010.

- X In Week 17 against Atlanta (1/3/21), recorded seven tackles, one pass defensed and his first career fumble recovery.
- X Recorded six tackles (two for loss) in a Buccaneers win at Washington (1/9/21).

#### **COLLEGE:**

- X Started 33 career games at Minnesota (2016-19), totaling 177 tackles (seven for loss), with nine interceptions (returned 180 yards, two touchdowns), 4.0 sacks, three fumble recoveries and two forced fumbles. Also returned a punt for a touchdown and blocked a field goal.
- X Earned unanimous All-American honors as a redshirt sophomore (2019), leading the Gophers with 88 tackles (3.5 for loss) and 3.0 sacks, while tying the modern era school record with seven interceptions, the fourth-most in the NCAA. Returned one interception for a touchdown.
- X Also selected All-Big Ten first team and named Big Ten Defensive Back of the Year while being named a finalist for the Brono Nagurski Award, given annually to the best defensive player in the nation.
- X Named Big Ten Defensive Player of the Week following game against Fresno State, in which he notched four tackles, one sack and recorded an interception in the end zone to seal the win in double overtime.
- X Named National and Big Ten Defensive Player of the Week after registering 11 tackles and two interceptions against Penn State.
- X In 2018, played in four games before missing the remainder of the season. During those four games, recorded a

punt returned 76 yards for a touchdown against New Mexico State, a gamesealing end zone interception against Fresno State and a fumble recovery against Miami (OH).

- X Limited to four games in 2017, but recorded a sack, two pass breakup and a blocked field goal against Buffalo.
- X As a freshman in 2016, played in 12 games, with nine starts, tallying 52 tackles, one fumble recovery and an interception, returned 82 yards for a touchdown.
- X A three-time Academic All-Big Ten selection (2017-19) and a CoSida Academic All-District selection in 2019.
   Also named Big Ten Distinguished Scholar in both 2018 and 2019.
- X Majored in business & marketing education.

#### **PERSONAL/COMMUNITY:**

- X Attended The Woodlands High School (The Woodlands, Texas).
- X Named Montgomery County Player of the Year as a senior.
- X Son of Antoine and Erniece Winfield.
- X Father, Antoine, played defensive back at Ohio State, earning Jim Thorpe award as the nation's top defensive back in 1998. He was then a first-round draft selection by the Buffalo Bills and went on to play 14 seasons in the NFL with the Bills and the Minnesota Vikings, earning three All-Pro selections.
- X Has two brothers, Austin and Ethan. Austin is a defensive back for the Gophers.
- X In 2020, supported Johns Hopkins All Children's Hospital as part of the NFL's My Cause, My Cleats initiative.

# **WINFIELD JR.'S CAREER STATISTICS**

																		ST	
				Ta	ackl	BS				INT				Fu	ımb	es	T	ack	les
Year	Team	GP	GS	Т	S	Α	Sk	Yds	No	Yds	Lg	TD	PD	FF	FR	Yds	Т	S	Α
2020	Tampa Bay	16	16	91	61	30	3.0	20.0	1	16	16	0	6	2	1	0	3	3	0
NFL To	otals	16	16	91	61	30	3.0	20.0	1	16	16	0	6	2	1	0	3	3	0
Playof	ifs																	ST	
-				Ta	ackl	es				INT				Fu	ımb	es	Т	ack	les
Year	Team	GP	GS	т	S	Α	Sk	Yds	No	Yds	Lg	TD	PD	FF	FR	Yds	т	S	Α
2020	Tampa Bay	1	1	6	6	0	0.0	0.0	0	0	0	0	0	0	0	0	0	0	0
	eason			6	6	0		0.0	0	0	0	0	0	0	0	0	0	0	0

#### **SINGLE-GAME HIGHS**

Tackles: 11, twice, last vs. Minnesota, 12/13/20 Sacks: 1.0, three times, last vs. Minnesota, 12/13/20 Interceptions: 1, at Las Vegas, 10/25/20 Passes Defensed: 1, four times, last at Las Vegas, 10/25/20 Forced Fumbles: 1, twice, last vs. Minnesota, 12/13/20 Fumlbe Recoveries: 1, vs. Atlanta, 1/4/21

# WINFIELD JR.'S GAME-BY-GAME STATISTICS

2020																		ST	
		ТА	СКІ	LES					IN	TERC	EPT	ION	5	FU	MB	LES	ТА	CKL	ES
DATE	OPP	т	s	Α	TFL	SK	YDS	QH	NO	YDS	LG	TD	PD	FF	FR	YDS	Т	S	Α
Sept. 13	@NO	6	3	З	0	0.0	0.0	1	0	0	0	0	1	0	0	0	0	0	0
Sept. 20	CAR	11	8	З	0	1.0	0.0	1	0	0	0	0	0	1	0	0	0	0	0
Sept. 27	@DEN	6	4	2	1	1.0	8.0	1	0	0	0	0	1	0	0	0	0	0	0
Oct. 4	LAC	2	2	0	0	0.0	0.0	0	0	0	0	0	0	0	0	0	0	0	0
Oct. 8	@CHI	5	4	1	0	0.0	0.0	0	0	0	0	0	1	0	0	0	0	0	0
Oct. 18	GB	5	З	2	0	0.0	0.0	0	0	0	0	0	0	0	0	0	0	0	0
Oct. 25	@LV	2	1	1	0	0.0	0.0	0	1	16	16	0	1	0	0	0	0	0	0
Nov. 2	@NYG	7	6	1	0	0.0	0.0	0	0	0	0	0	0	0	0	0	0	0	0
Nov. 8	NO	7	З	4	0	0.0	0.0	0	0	0	0	0	0	0	0	0	0	0	0
Nov. 15	@CAR	1	0	1	0	0.0	0.0	0	0	0	0	0	0	0	0	0	0	0	0
Nov. 23	LAR	8	З	5	0	0.0	0.0	0	0	0	0	0	0	0	0	0	1	1	0
Nov. 29	KC	7	5	2	0	0.0	0.0	0	0	0	0	0	0	0	0	0	1	1	0
Dec. 13	MIN	11	9	2	0	1.0	12.0	1	0	0	0	0	0	1	0	0	1	1	0
Dec. 20	@ATL	2	1	1	0	0.0	0.0	0	0	0	0	0	1	0	0	0	0	0	0
Dec. 27	@DET	4	4	0	0	0.0	0.0	0	0	0	0	0	0	0	0	0	0	0	0
Jan. 3	ATL	7	5	2	0	0.0	0.0	0	0	0	0	0	1	0	1	0	0	0	0
TOTALS		91	61	30	1	3.0	20.0	4	1	16	16	0	6	2	1	0	3	3	0
PLAYOF																			
Jan. 9	@WAS	6	6	0	2	0	0	0	0	0	0	0	0	0	0	0	0	0	0
TOTALS		6	6	0	2	0	0	0	0	0	0	0	0	0	0	0	0	0	0



#### **ACQUIRED BY BUCS:**

X Selected in the first round (13th overall) of the 2020 NFL Draft by the Buccaneers.

#### **AWARDS & ACCOLADES:**

- X 2020 Pro Football Focus Second-Team All-Pro Selection
- X 2020 ESPN All-Pro Selection

#### **2020 HIGHLIGHTS:**

X Part of an offensive line that allowed a sack on 3.51 percent of all pass attempts, the second-lowest mark in the NFL and the second-lowest mark in a season in team history. Helped block for an offense that ranks second in passing yards per game (289.1), third in points per game (30.8), seventh in yards per game (384.1), seventh in yards per play (6.04).



- $\rm X\,$  Started all 16 games at right tackle.
- X Started at right tackle in NFL debut at New Orleans (9/13).
- X Against Carolina (9/20), was part of an offensive line that helped pave the way for 122 rushing yards and allowed zero sacks in a win.
- X Started at right tackle in a win at Denver (9/27).
- X Helped block for an offense that produced 115 rushing yards and totaled 484 net yards while allowing no sacks in a win against L.A. Chargers (10/4).
- X Started at right tackle on Thursday Night Football at Chicago (10/8), helping block for Ronald Jones' 106 yard rushing effort.
- X Part of an offensive line that allowed zero sacks and helped block for 158



rushing yards in a 38-10 Buccaneers win against Green Bay (10/18).

- X At Las Vegas (10/25), part of the offensive line that held the Raiders without a sack on 45 pass attempts.
- X A member of the Buccaneers offensive line that held consecutive opponents without a sack, the first time for Tampa Bay since 2008.
- X Started at right tackle on Monday Night Football at New York Giants (11/2) and against New Orleans on Sunday Night Football (11/8).
- X At Carolina (11/15), helped block for a unit that totaled 544 net yards of offense, the third-highest single-game mark in franchise history - with 210 rushing yards, Tampa Bay's most rushing yards since 2016 (Week 7 at San Francisco).
- X Started at right tackle against L.A. Rams (11/23) and vs. Kansas City (11/29).
- X Against Minnesota (12/13), was part of an offensive line that held the Vikings without a sack and helped block for 107 rushing yards.
- X Part of an offensive line that helped the Buccaneers total 416 yards in a win at Atlanta (12/20).
- X Started at Detroit (12/26), helping the Buccaneers total a team-record 588 yards of total offense.

- X Against Atlanta (1/3/21), blocked for an offense that totaled 485 net yards and scored 44 points - the first time in Tampa Bay history scoring 40+ points in consecutive games.
- X Made postseason debut at Washington (1/9), blocking for an offense that recorded a franchise playoff record 507 yards of offense.

#### **COLLEGE:**

- X Started 32 career games at lowa (2017-19), seeing time at both right and left tackle.
- X As a junior (2019), earned first-team All-America honors from the Football Writers of America, Walter Camp Foundation and Phil Steele, while being named second-team All-America by the Associated Press, American Football Coaches Association and The Athletic.
- X Earned the Rimington-Pace Offensive Lineman of the Year in the Big Ten, while garnering first-team All-Big Ten distinction from the league's coaches and media, as well as The Associated Press and Phil Steele. Also a semifinalist for the 2019 Outland Trophy.
- X Named honorable mention All-Big Ten by both league coaches and media after starting all 12 at right games he played in as a sophomore (2018).
- X Started in seven games as a freshman (2017), becoming the first true freshman to start at either offensive tackle position in the Kirk Ferentz era.
- X Received honorable mention Big Ten Conference All-Freshman team designation from BTN.com, as well as the team's Next Man In award on offense.
- ${\rm X}\,$  Majored in communication studies.



#### 212 | PLAYER BIOS

#### **PERSONAL/COMMUNITY:**

- X Attended Mount Vernon High School (Mount Vernon, Iowa).
- X Played offensive and defensive line in high school.
- X Selected to the U.S. Army All-American Bowl following prep career.
- X Named to Des Moines Register Elite allstate team as a senior, while also being named captain of 2A Iowa Newspaper Association all-state.
- X As a senior, was named district offensive line MVP and Class 2A Iowa Preps Offensive Lineman of the Year.
- X Named first-team all-district for three straight seasons.

- X Also lettered in track and wrestling during his prep career, winning a state wrestling championship as a senior, shot put as a junior and senior and discus in his sophomore, junior and senior years.
- X Just the fourth lowa male prep to win shot and discus titles in consecutive years and the first to win three straight discus titles since the 1950s.
- X Mother is Sarah Wirfs.
- X In 2020, supported the University of lowa Stead Family Children's Hospital as part of the NFL's My Cause, My Cleats initiative.

# **WIRFS' CAREER STATISTICS**

Games/Starts: TB: 2020: 16/16 (P:1/1) Career Totals: 16/16 (P:1/1)





X Signed to Tampa Bay's practice squad on September 10, 2020. Promoted to the active roster on December 7, 2020.

#### **ORIGINALLY ENTERED NFL:**

X Originally entered the NFL as a sixthround pick (182nd overall) of the Carolina Panthers in the 2013 NFL Draft.

#### **AWARDS & ACCOLADES:**

X NFC Special Teams Player of the Week (Week 5, 2017)

#### **CAREER HIGHLIGHTS:**

- X Has played in 73 career regular season games, with one start, rushing 100 times for 416 yards and three touchdowns, while catching 28 passes for 152 yards.
- X Also has 85 career punt returns for 630 yards, with one touchdown, and 55 kickoff returns for 1,291 yards.
- X Spent time with Carolina Panthers (2013, 2018), Philadelphia Eagles (2014-17), New England Patriots (2018) and Atlanta Falcons (2019).
- X A member of the Super Bowl LII Champion Philadelphia Eagles.
- X Tallied first career punt return touchdown at Carolina (11/17/19), returning the punt 78 yards for a score.
- X Recorded a 76-yard punt return against Arizona (10/8), finishing the game with a career-high 110 punt return yards, earning NFC Special Teams Player of the Week.



#### **2020 HIGHLIGHTS:**

- X Spent the offseason with the Baltimore Ravens before being signed to Tampa Bay's practice squad prior to Week 1.
- X Elevated from the practice squad for three games.
- X Made season debut against Denver (9/27).
- X Returned one kickoff 33 yards against L.A. Chargers (10/4).
- X Had three punt returns for 19 yards and one kickoff return for 24 yards against L.A. Rams (11/23).
- X Returned one punt for four yards against Minnesota (12/13).
- X Returned four punts for 32 yards and returned three kickoffs for 67 yards at Atlanta (12/20).
- X At Detroit (12/26), returned five punts for 20 yards and two kickoffs for 43 yards.

#### **COLLEGE/PERSONAL:**

- X Played in 49 games, with 20 starts, finishing his career ranked second in school history in rushing yards (3,623) and all-purpose yards (5,848) and tied for second in program history in rushing touchdowns (41).
- X Named first-team ALI-American and first-team AlI-Pac-12 as a senior in 2012, after rushing for 1,797 yards (secondmost in school history) and a programrecord 21 rushing touchdowns.
- X Set an Oregon record with 321 rushing yards against USC, while matching a career-high with five rushing touchdowns.
- X Attended Notre Dame High School (Riverside, California)

# **BARNER'S CAREER STATISTICS**

				R	USHIN	G			RE	CEIVI	NG		
YEAR	TEAM	GP	GS	ATT	YDS	AVG	LG	TD	NO.	YDS	AVG	LG	TD
2013	Carolina	8	0	6	7	1.2	2	0	2	7	3.5	5	0
2015	Philadelphia	10	0	28	124	4.4	19	0	9	22	2.4	12	0
2016	Philadelphia	13	0	27	129	4.8	19	2	5	42	8.4	15	0
2017	Philadelphia	13	1	16	57	3.6	18	1	5	56	11.2	22	0
2018	CAR/NE	9	0	19	71	3.7	11	0	1	3	3.0	3	0
2019	Atlanta	14	0	4	28	7.0	12	0	6	22	3.7	13	0
2020	Tampa Bay	5	0	0	0	0.0	0	0	0	0	0.0	0	0
NFL Tota	als	72	1	100	416	4.2	19	3	28	152	5.4	22	0

			кіс	KOFF R	ETUR	IS		PU	NT RE	TURNS		
YEAR	TEAM	NO	YDS	AVG	LG	TD	NO	FC	YDS	AVG	LG	TD
2013	Carolina	2	17	8.5	17	0	0	0	0	0.0	0	0
2015	Philadelphia	1	10	10.0	10	0	1	0	-3	-3.0	-3	0
2016	Philadelphia	9	277	30.8	61	0	2	0	22	11.0	22	0
2017	Philadelphia	10	194	19.4	27	0	27	15	240	8.9	76	0
2018	CAR/NE	9	220	24.4	37	0	7	6	29	4.1	13	0
2019	Atlanta	17	406	23.9	47	0	35	1	267	7.6	78	1
2020	Tampa Bay	7	167	23.9	33	0	13	0	75	5.8	21	0
Totals		55	1,291	23.5	61	0	85	22	630	7.4	78	1

#### **ADDITIONAL STATISTICS:**

Fumbles-Lost: 10-2 - 4-1 in 2019; 1-0 in 2018; 3-0 in 2017; 1-1 in 2015; 1-0 in 2013 Misc. Tackles: 1 - 1 in 2019 ST Tackles: 2 - 1 in 2020; 1 in 2018

# **BARNER'S GAME-BY-GAME STATISTICS**

2020			кіско	<b>FF RET</b>	URNS			F	UNT RE	TURNS	•	
DATE	OPP	NO	YDS	AVG	LG	TD	NO	FC	YDS	AVG	LG	TD
Sept. 13	@NO				Pra	ctice So	uad					
Sept. 20	CAR				Pra	ctice So	uad					
Sept. 27	@DEN	0	0	-	-	0	0	0	0	-	-	0
Oct. 4	LAC	1	33	33.0	33	0	0	0	0	-	-	0
Oct. 8	@CHI				Pra	ctice Sq	uad					
Oct. 18	GB				Pra	ctice So	uad					
Oct. 25	@LV				Pra	ctice Sq	uad					
Nov. 2	@NYG				Pra	ctice Sq	luad					
Nov. 8	NO				Pra	ctice Sq	uad					
Nov. 15	@CAR				Pra	ctice Sq	uad					
Nov. 23	LAR	1	24	24.0	24	0	3	0	19	6.3	8	0
Nov. 29	KC				Pra	ctice Sq	uad					
Dec. 13	MIN	0	0	-	-	0	1	0	4	4.0	4	0
Dec. 20	@ATL	3	67	22.3	23	0	4	0	32	8.0	21	0
Dec. 27	@DET	2	43	21.5	30	0	5	0	20	4.0	8	0
Jan. 3	ATL											
TOTALS		7	167	23.9	33	0	13	0	75	5.8	21	0



X Signed to Tampa Bay's practice squad on November 13, 2019. Promoted to the active roster on December 24, 2019.

#### **ORIGINALLY ENTERED NFL:**

X Originally entered the NFL as a college free agent with the Chicago Bears on May 14, 2018.

#### **CAREER HIGHLIGHTS:**

- X Made NFL debut against Atlanta (12/21), rushing one time for 11 yards.
- X Spent time on the Chicago Bears practice squad in 2018.

#### 2019 HIGHLIGHTS:

- X Spent Weeks 11-16 on Tampa Bay's practice squad.
- X Made NFL debut against Atlanta (12/21), rushing one time for 11 yards.




#### **COLLEGE/PERSONAL:**

- X Played in 13 games at Florida Atlantic in 2017, switching from quarterback to wide receiver, catching seven passes for 95 yards and one touchdown, while rushing 16 times for 229 yards (14.3 avg.) and two touchdowns Also completed a 49-yard pass.
- X In 2016, played in 13 games at quarterback for Auburn, completing 14-of-26 passes for 204 yards and a touchdown, while also rushing for 430 yards on 46 carries (9.3 avg.) and two touchdowns.
- X Played in nine games at quarterback for East Mississippi Community College in 2015, throwing for 733 yards and seven touchdowns and rushing for 451 yards and nine touchdowns.
- X Attended South Plantation High School (Fort Lauderdale, Florida).



#### TRANSACTIONS:

- X Signed by Seattle Seahawks as a college free agent on April 11, 2017. Waived on September 2, 2017.
- X Signed to Seahawks' practice squad on September 3, 2017. Released on September 8, 2017.
- X Signed to Indianapolis Colts' practice squad on September 3, 2017. Released on October 17, 2017.
- X Re-signed to Seahawks' practice squad on December 5, 2017. Signed a futures contract with Seattle on January 2, 2018. Waived on September 1, 2018.
- X Signed to Houston Texans' practice squad on October 1, 2018. Released on October 29, 2018.
- X Signed to Chicago Bears' practice squad on November 27, 2018. Signed a futures contract with Chicago on January 8, 2019. Waived on May 2, 2019.
- X Signed by New Orleans Saints on May 13, 2019. Waived on August 30, 2019.
- X Signed to Dallas Cowboys' practice squad on December 11, 2019.
- X Signed by Tampa Bay on December 17, 2019 from the Cowboys' practice squad. Released by Tampa Bay on September 5, 2020.
- X Signed to Tampa Bay's practice squad on September 6, 2020. Promoted to active roster on October 6, 2020.



#### **2020 HIGHLIGHTS:**

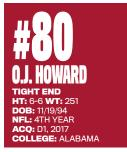
- X Spent the first four weeks of the season on the team's practice squad.
- X Elevated from practice squad for Week 1 at New Orleans (inactive) and Week 2 vs. Carolina.
- X Promoted to active roster on October 6, 2020.
- X Drew a 16-yard pass interference penalty on Thursday Night Football at Chicago (10/8).
- X Returned one kickoff for 20 yards against Green Bay (10/18).
- X Inactive at Las Vegas (10/25).

#### **2019 HIGHLIGHTS:**

- X Made NFL debut against Houston (12/21).
- X Caught a three-yard pass against Atlanta (12/29).

#### **COLLEGE/PERSONAL:**

- X Competed in track & field at LSU, ending his career as a four-time NCAA Champion and seven-time All-American between the indoor and outdoor seasons from 2013-16.
- X Member of two NCAA Indoor Champion relay teams (2014 and 2016) and backto-back NCAA Outdoor Champion relay teams (2015-16).
- X Majored in kinesiology with a concentration in human movement.
- X Attended Archbishop Rummell High School (Metarie, Louisiana), where he played football as a senior.



X Selected in the first round (19th overall) of the 2017 NFL Draft by the Buccaneers.

#### **CAREER HIGHLIGHTS:**

- X Has started 37-of-42 career games, catching 105 passes for 1,602 yards (15.2 avg.) and 14 touchdowns.
- X Caught Tom Brady's first touchdown pass as a Buccaneer.
- X Recorded a career-long 75-yard touchdown catch against Philadelphia (9/16/18), the fourth-longest catch by a tight end in team history.
- X Caught six touchdowns as a rookie, tied for the second-most among rookies and the fourth-most ever by a Buccaneers rookie.
- X Had career highs in receptions (six), receiving yards (98) and receiving touchdowns (two) at Buffalo (10/22/17).
- X Recorded a 58-yard touchdown catch against N.Y. Giants (10/1/17), the longest touchdown reception by a rookie since 2012 (Doug Martin, 64 yards at Minnesota, 10/25/12) and then the then fourth-longest touchdown reception by a tight end in team history.
- X Made first career start NFL debut against Chicago (9/17/17).

#### 2020 HIGHLIGHTS:

- X Had four receptions for 36 yards and one touchdown at New Orleans (9/13). The touchdown reception came from Tom Brady - the first touchdwon pass from Brady as a Buccaneer.
- X Against Carolina (9/20), had an 11-yard reception.
- X Caught three passes for 49 yards (16.3 avg.) at Denver (9/27).
- X Against L.A. Chargers (10/4), caught three passes for 50 yards and a



touchdown before exiting the game with an Achilles injury.

X Placed on Injured Reserve on October 6.

#### **2019 HIGHLIGHTS:**

- X Tied for the team lead in receptions (four) for 32 yards against San Francisco (9/8).
- X Against N.Y. Giants (9/22) caught three passes for 66 yards.
- $\rm X~$  Caught three passes for 33 yards at L.A. Rams (9/29).
- X Had a 10-yard reception at New Orleans (10/6).
- X Against Carolina at Tottenham Hotspur Stadium in London (10/13), caught two passes for 35 yards, including a 30yard reception that set up a touchdown.
- X Inactive at Tennessee (10/27) and at Seattle (11/3) with a hamstring injury.
- X Returned to action against Arizona (11/10), catching four passes for 47 yards and one touchdown.
- X At Atlanta (11/24), caught a 10-yard pass.
- X Had five receptions for 61 yards at Jacksonville (12/1).
- X Posted a season-high 73 receiving yards on four receptions (18.3 avg.) against Indianapolis (12/8).
- X At Detroit (12/15), caught four passes for 46 yards.
- X Caught three passes for 46 yards (15.3 avg.) against Houston (12/21).

#### **COLLEGE:**

- X Played in 57 games, with 37 starts, including 28 of the final 30 of his collegiate career.
- X Finished his career with 114 receptions for 1,726 yards and seven touchdowns.

#### 218 | INJURED RESERVE

- X In two College Football Playoff National Championship Games against Clemson, totaled nine receptions for 314 yards and three touchdowns.
- X A first-team All-American selection by Pro Football Focus and a third-team selection by the Associated Press, as a senior (2016), Howard started 13-of-15 games, recording 45 catches for 595 yards and three touchdowns.
- X Earned second-team All-SEC honors from both the league's coaches and the AP
- X Was one of three finalists for the John Mackey Award, given annually to the nation's best tight end.
- X Started all 15 games as a junior (2015), catching 38 passes for 602 yards (15.8 avg.).
- X Named MVP of the National Championship Game against Clemson (1/11/16) after catching five passes for 208 yards and two touchdowns. His 208 receiving yards were the most in a bowl game by any player in Alabama history and the most by any player in a National Championship Game.
- X Played in 14 games, with three starts, as a sophomore (2014), catching 17 passes for 260 yards.
- X As a true freshman (2013), played in 13 games, with six starts, totaling 269 yards and two touchdowns on just 14 catches, averaging a team-leading 19.2 yards per catch.

#### **PERSONAL:**

X Attended Autauga Academy (Prattville, Alabama)

Long Reception: 75t, vs. Philadelphia, 9/16/18

- X Participated in the 2013 Under Armour All-America Game.
- X Top tight end prospect in the country, rated as a five-star prospect and the No. 7 prospect nationally in the Rivals 100.
- X Born O'Terrius Jabari Howard on November 19, 1994.

#### **COMMUNITY:**

- X Howard teamed up with teammates to help donate weekly meals from local businesses to Metropolitan Ministries, helping feed those in need during COVID-19.
- X In December 2017, visited Lopez Elementary School in Seffner to present a \$10,000 Fuel Up to Play 60 Hometown Grant, an initiative developed by the NFL to provide grants to support physical activity and nutrition programs in school districts.
- X In December 2017, visited patients battling illness at All Children's Hospital in St. Petersburg to raise their spirits during the holidays.
- X In June 2017, toured MacDill Air Force Base to greet military servicemen and servicewomen and learn about the important role that the base plays in the Tampa community and beyond.
- X Served as a special guest at the annual "Sneaker Soiree" fundraiser for the Tampa Bay Sports Commission in June 2017.
- X In June 2017, went go-karting with firstyear members from Tampa Fire Rescue.

				R	ECEIVII	NG			R	USHIN	G		
YEAR	TEAM	GP	GS	NO	YDS	AVG	LG	TD	ATT	YDS	AVG	LG	TD
2017	Tampa Bay	14	14	26	435	16.7	58t	6	0	0	-	-	0
2018	Tampa Bay	10	8	34	565	16.6	75t	5	0	0	-	-	0
2019	Tampa Bay	14	14	34	459	13.5	33	1	0	0	-	-	0
2020	Tampa Bay	4	1	11	96	13.3	33	2	0	0	-	-	0
NFL Tota	als	42	37	105	1,602	15.3	75t	14	0	0	-	-	0
	SINGLE-	GAM	= HIG	HS				AD	DITIO	NAL	STAT	S	

**Misc. Tackles**: 8 - 5 in 2019; 2 in 2018; 1 in 2017

# **HOWARD'S GAME-BY-GAME STATISTICS**

2020			R	ECEIVIN	IG			E E	RUSHING	à	
DATE	OPP	NO	YDS	AVG	LG	TD	ATT	YDS	AVG	LG	TD
Sept. 13	@NO	4	36	9.0	15	1	0	0	-	-	0
Sept. 20	CAR	1	11	11.0	11	0	0	0	-	-	0
Sept. 27	@DEN	3	49	16.3	33	0	0	0	-	-	0
Oct. 4	LAC	3	50	16.7	28t	1	0	0	-	-	0
Oct. 8	@CHI			Inju	red Rese	erve					
Oct. 18	GB			Inju	red Rese	erve					
Oct. 25	@LV			Inju	red Rese	erve					
Nov. 2	@NYG			Inju	red Rese	erve					
Nov. 8	NO			Inju	red Rese	erve					
Nov. 15	@CAR			Inju	red Rese	erve					
Nov. 23	LAR			Inju	red Rese	erve					
Nov. 29	KC			Inju	red Rese	erve					
Dec. 13	MIN			Inju	red Rese	erve					
Dec. 20	@ATL			Inju	red Rese	erve					
Dec. 27	@DET			Inju	red Rese	erve					
Jan. 3	ATL			Inju	red Rese	erve					
TOTALS		11	146	13.3	33	2	0	0	-	-	0

2019			R	ECEIVII	NG			E F	RUSHING	1	
DATE	OPP	NO	YDS	AVG	LG	TD	ATT	YDS	AVG	LG	TD
Sept. 8	SF	4	32	8.0	15	0	0	0	-	-	0
Sept. 12	@CAR	0	0	-	-	0	0	0	-	-	0
Sept. 22	NYG	3	66	22.0	30	0	0	0	-	-	0
Sept. 29	@LAR	3	33	11.0	14	0	0	0	-	-	0
Oct. 6	@NO	1	10	10.0	10	0	0	0	-	-	0
Oct. 13	CAR	2	35	17.5	30	0	0	0	-	-	0
Oct. 27	@TEN				Inactive						
Nov. 3	@SEA				Inactive						
Nov. 10	ARI	4	47	11.8	26	1	0	0	-	-	0
Nov. 17	NO	0	0	-	-	0	0	0	-	-	0
Nov. 24	@ATL	1	10	10.0	10	0	0	0	-	-	0
Dec. 1	@JAC	5	61	12.2	25	0	0	0	-	-	0
Dec. 8	IND	4	73	18.3	33	0	0	0	-	-	0
Dec. 15	@DET	4	46	11.5	25	0	0	0	-	-	0
Dec. 21	HOU	3	46	15.3	18	0	0	0	-	-	0
Dec. 29	ATL	0	0	-	-	0	0	0	-	-	0
TOTALS		34	459	13.5	33	1	0	0	-	-	0

2018			R	ECEIVIN	IG				RUSHING	3	
DATE	OPP	NO	YDS	AVG	LG	TD	ATT	YDS	AVG	LG	TD
Sept. 9	@NO	2	54	27.0	35	0	0	0	-	-	0
Sept. 16	PHI	3	96	32.0	75t	1	0	0	-	-	0
Sept. 24	PIT	6	72	12.0	21	0	0	0	-	-	0
Sept. 30	@CHI	0	0	-	-	0	0	0	-	-	0
Oct. 14	@ATL	4	62	15.5	21	1	0	0	-	-	0
Oct. 21	CLE	5	67	13.4	24	0	0	0	-	-	0
Oct. 28	@CIN	4	68	17.0	20	1	0	0	-	-	0
Nov. 4	@CAR	4	53	13.3	31	2	0	0	-	-	0
Nov. 11	WAS	1	15	15.0	15	0	0	0	-	-	0
Nov. 18	@NYG	5	78	15.6	24	0	0	0	-	-	0
Nov. 25	SF			Inju	red Rese	erve					
Dec. 2	CAR			Inju	red Rese	erve					
Dec. 9	NO			Inju	red Rese	erve					
Dec. 16	@BAL			Inju	red Rese	erve					
Dec. 23	@DAL			Inju	red Rese	erve					
Dec. 30	ATL			Inju	red Rese	erve					
TOTALS		34	565	16.6	75t	5	0	0	-	-	0

### 220 | INJURED RESERVE

2017			R	ECEIVIN	IG			E F	RUSHING	3	
DATE	OPP	NO	YDS	AVG	LG	TD	ATT	YDS	AVG	LG	TD
Sept. 17	CHI	1	17	17.0	17	0	0	0	-	-	0
Sept. 24	@MIN	1	12	12.0	12	0	0	0	-	-	0
Oct. 1	NYG	2	66	33.0	58t	1	0	0	-	-	0
Oct. 5	NE	0	0	-	-	0	0	0	-	-	0
Oct. 15	@ARI	1	15	15.0	15	0	0	0	-	-	0
Oct. 22	@BUF	6	98	16.3	33t	2	0	0	-	-	0
Oct. 29	CAR	2	16	8.0	10	0	0	0	-	-	0
Nov. 5	@NO	1	6	6.0	6	0	0	0	-	-	0
Nov. 12	NYJ	0	0	-	-	0	0	0	-	-	0
Nov. 19	@MIA	3	52	17.3	24	1	0	0	-	-	0
Nov. 26	@ATL	3	52	17.3	29	0	0	0	-	-	0
Dec. 3	@GB	1	17	17.0	17	0	0	0	-	-	0
Dec. 10	DET	4	54	13.5	21	1	0	0	-	-	0
Dec. 18	ATL	1	30	30.0	30t	1	0	0	-	-	0
Dec. 24	@CAR			Inju	red Rese	erve					
Dec. 31	NO			Inju	red Rese	erve					
TOTALS		26	435	16.7	58t	6	0	0	-	-	0



X Claimed by Tampa Bay off of waivers from the Arizona Cardinals on September 2, 2019.

#### **ORIGINALLY ENTERED NFL:**

X Originally entered the NFL as a fifthround pick (179th overall) of the Arizona Cardinals in the 2017 NFL Draft.

#### **CAREER HIGHLIGHTS:**

- X Played with the Arizona Cardinals (2017-18) before joining Tampa Bay.
- X Has played in 22 career regular season games, rushing five times for 12 yards, recording nine receptions for 50 yards, returning 25 kickoffs for 567 yards (22.7 avg.) and 13 punts for 124 yards (9.5 avg.).
- X Spent the 2017 season on Injured Reserve.
- X Made NFL debut at L.A. Rams (9/16/18).



#### **2019 HIGHLIGHTS:**

- X Made Buccaneers debut against San Francisco (9/8), returning three kickoffs for 60 yards.
- X Registered a special teams tackle at New Orleans (10/6) and returned a kickoff 19 yards.
- X Served as the Buccaneers' primary punt and kick returner at Tennessee (10/27), returning a punt 40 yards to help set up a Buccaneers field goal. The 40-yard punt return was the longest for Tampa Bay since 2017 (Bernard Reedy, 44-yard return vs. N.Y. Jets, 11/12/17).
- X At Seattle (11/3), returned three punts for 32 yards and three kickoffs for 78 yards, including a 39-yard return that was the longest by a Buccaneers player since 2017 (Jacquizz Rodgers).
- X Had a six-yard rush, a 17-yard kickoff return and two punt returns for nine yards against Arizona (11/10).

- X Against New Orleans (11/17), caught an 11-yard pass, while returning one punt for seven yards and one kickoff for 16 yards.
- X Returned two punts for 13 yards at Atlanta (11/24).
- X At Jacksonville (12/1), returned two punts for 18 yards, while adding a twoyard rush.
- X Inactive against Indianapolis (12/8) with a thumb injury.
- X Placed on Injured Reserve on December 10.

#### **COLLEGE/PERSONAL:**

X Played in 49 games at North Carolina (2013-16), totaling 4,926 all-purpose yards and 27 touchdowns. Rushed for 2,165 yards and 19 touchdowns on 398 carries (5.4 avg.), while adding 663 yards and four touchdowns on 76 receptions and 2,098 yards and four touchdowns on 77 kickoff returns.

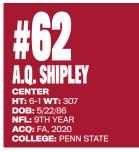
- X Established a new school record for kickoff return touchdowns, while finishing his career fourth in all-purpose yards.
- X Attended Northern Guilford High School (Greensboro, North Carolina), earning AP All-State honors and being named AP Player of the Year and PrepStar All-American as a senior.

				LOG/	AN'S (	CARE	ER STA	TIST	CS					
					R	USHI	NG			RE	CEIVI	NG		
YEAR	TEAM		GP	GS	ATT	YDS	AVG	LG	TD	NO.	YDS	AVG	LG	TC
2018	Arizona		10	0	2	2	1.0	5	0	7	37	5.3	17	0
2019	Tampa B	ay	12	0	3	10	3.3	6	0	2	13	6.5	11	0
NFL To	tals		22	0	5	12	2.4	6	0	9	50	5.6	17	0
					F RE		-					RETUR		
YEAR	TEAM	NO	YDS		VG	LG	TD	NO	FC	YD	<u>s av</u>	GL	<u>G</u> T	D
2018	Arizona	12	296	24	4.7	36	0	0	0	0	-	-		0
2019	Tampa Bay	13	271	20	).8	39	0	13	2	12	49.	54	0	0
		25	567		2.7	39	0	13	2	12	49.	54	0	

### LOGAN'S GAME-BY-GAME STATISTICS

2019			кіско	OFF RET	URNS			P	UNT RE	TURNS	•	
DATE	OPP	NO	YDS	AVG	LG	TD	NO	FC	YDS	AVG	LG	TD
Sept. 8	SF	3	60	20.0	21	0	0	0	0	0	0	0
Sept. 8	@CAR	0	0	-	-	0	0	0	0	-	-	0
Sept. 8	NYG	0	0	-	-	0	0	0	0	-	-	0
Sept. 8	@LAR	2	34	17.0	21	0	0	0	0	-	-	0
Oct. 6	@NO	1	19	19.0	19	0	0	0	0	-	-	0
Oct. 6	CAR	0	0	-	-	0	0	0	0	-	-	0
Oct. 6	@TEN	2	47	23.5	25	0	3	0	45	15.0	40	0
Nov. 3	@SEA	3	78	26.0	39	0	3	0	32	10.7	19	0
Nov. 10	ARI	1	17	17.0	17	0	2	1	9	4.5	6	0
Nov. 17	NO	1	16	16.0	16	0	1	1	7	7.0	7	0
Nov. 24	@ATL	0	0	-	-	0	2	0	13	6.5	11	0
Dec. 1	@JAC	0	0	-	-	0	2	0	18	9.0	13	0
Dec. 8	IND				Inju	red Res	erve					
Dec. 15	@DET				Inju	red Res	erve					
Dec. 21	HOU				Inju	red Res	erve					
Dec. 29	ATL					red Res						
TOTALS		13	271	20.8	39	0	13	2	124	9.5	40	0

#### 222 | INJURED RESERVE



X Signed by Tampa Bay as a free agent on September 10, 2019.

#### **ORIGINALLY ENTERED NFL:**

X Originally entered the NFL as a seventhround pick (226th overall) of the Pittsburgh Steelers in the 2009 NFL Draft.

#### **CAREER HIGHLIGHTS:**

- X Has played with Indianapolis Colts (2012, 2014), Baltimore Ravens (2013) and Arizona Cardinals (2015-19). Also spent time with Pittsburgh Steelers, and Philadelphia Eagles, but did not appear in a game.
- X Has played in 110 career regular season games, with 72 starts. Has also played in three career postseason contests.
- X Started all 16 games at center for the Cardinals in 2019, 2017 & 2016.
- X Started for the 2016 Cardinals that finished the season as the ninth-ranked offense in the NFL.
- X Part of the 2015 Cardinals offense that ranked No. 1 in the NFL for the first time in franchise history.
- X Started first career game against Green Bay Packers (10/7/12).
- X Made NFL debut at Chicago Bears (9/9/12).

#### 2020 HIGHLIGHTS:

X Did not play Weeks 1-5.



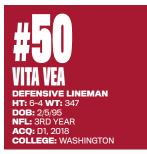
- X Made Buccaneers debut in relief against Green Bay (10/18).
- X Played in a reserve role in Week 7.
- X Did not play in Week 8.
- X Lined up at fullback for one play against New Orleans (11/8).
- X Made first start with Tampa Bay at Carolina (11/15), subbing in for Ryan Jensen, who was moved to left guard in place of injured starter Ali Marpet. Helped block for a unit that totaled 544 net yards of offense, the third-highest single-game mark in franchise history - with 210 rushing yards, Tampa Bay's most rushing yards since 2016 (Week 7 at San Francisco).
- X Started at center against L.A. Rams (11/23).
- X Placed on Injured Reserve on 11/28.

#### **COLLEGE/PERSONAL:**

- X Started final 39 games of his career at Penn State.
- X Won the Rimington Trophy as the nation's top center as a senior in 2008, while also earning All-American honors and being named Big Ten Offensive Lineman of the Year.
- $\rm X\,$  Earned first-team All-Big Ten as a junior.
- X Majored in Labor and Industrial Relations.
- X Attended Moon Area High School (Moon Area, Pennsylvania).
- ${\rm X}\,$  He and his wife, Shari, have a daughter, Skylar.

# **SHIPLEY'S CAREER STATISTICS**

Games/Starts: IND - 2012: 14/5 (P: 1/0); BAL - 2013: 16/9; IND - 2014: 15/5 (2/0); ARI - 2015: 12/3; 2016: 16/16; 2017: 16/16; 2019:16/16; TB: 2020: 5/2 Career Totals: 110/72 Misc. Tackles: 4 - 1 in 2019; 1 in 2017; 2 in 2016 Fumble Recoveries: 1 - 1 in 2017



X Selected in the first round (12th overall) of the 2018 NFL Draft by the Buccaneers.

#### **CAREER HIGHLIGHTS:**

- X Has started 29-of-34 games he has played, recording 73 tackles, including 11 for loss, 7.5 sacks and three passes defensed.
- X Scored first NFL touchdown when he caught a 1-yard pass from Jameis Winston in Buccaneers' win at Atlanta (11/24).
- X Made NFL debut at Chicago (9/30/18).
- X Made first career start in win vs. Cleveland (10/21/18).
- X Recorded first career sack (Alex Smith) vs. Washington (11/11/18).
- X Recorded a career-high nine tackles, which is the most by a Buccaneers defensive lineman since Week 15 of 2015, at Baltimore (12/16/18).

#### **2020 HIGHLIGHTS:**

- X Notched one tackle in the season opener at New Orleans (9/13), while helping hold the Saints to just 2.4 yards per carry.
- X Against Carolina (9/20), recorded one tackle for loss.
- X Recorded his first sack of the season at Denver (9/27). Was part of a defense that limited the Broncos to 226 net yards, including 42 rushing yards.
- X Tallied two tackles against L.A. Chargers (10/4). Part of a defense that limited the Chargers to 46 yards on 23 carries (2.0 avg).
- X On Thursday Night Football at Chicago (10/8), notched three tackles and one sack. Part of a defense that held the



Bears to 35 rushing yards on 14 attempts (2.5 avg.).

- X Tampa Bay's defense has held three consecutive opponents under 50 rushing yards, establishing a new franchise record.
- X Dating back to last season. the Buccaneers defense has held 11 consecutive opponents under 100 rushing yards, a franchise record and the longest such streak in the NFL since 2014 (Detroit Lions, 11 games),
- X Placed on Injured Reserve on October 13.

#### **2019 HIGHLIGHTS:**

- X Started all 16 games as the centerpiece of the NFL's top-ranked run defense, recording 35 tackles, including four for loss, 2.5 sacks, three passes defensed and 12 quarterback hits.
- X Has played six offensive snaps in goalline situations, making one touchdown reception (one yard).
- X Started season opener vs. San Francisco (9/8) and recorded three tackles.
- X Contributed four tackles and a quarterback hit in win at Carolina (9/12).
- X Logged one tackle and two quarterback hits vs. New York Giants (9/22).
- X Recorded one tackle and two quarterback hits while anchoring defense which held Rams to 28 rushing yards in win at Los Angeles (9/29).
- $\rm X~$  Posted one tackle at New Orleans (10/6).
- X Notched a half-sack and four tackles vs. Carolina (10/13).
- X Collected three tackles, including one for loss, at Tennessee (10/27).
- X Registered three tackles and one quarterback hit at Seattle (11/3).

- X Recorded three tackles and first career pass defensed in win vs. Arizona (11/10). Also logged three offensive snaps and provided key block on Buccaneers' game-winning one-yard touchdown run with 1:43 remaining.
- X Matched a season high with four tackles vs. New Orleans (11/17).
- X Caught a one-yard touchdown pass from Jameis Winston to go along with a sack and two passes defensed in the Buccaneers' win at Atlanta (11/24).
- X Anchored a defense that held Jacksonville (12/1) to 242 total net yards and 49 rushing yards (2.9 ypc) in victory. Also provided lead block on Peyton Barber one-yard touchdown run.
- X Anchored a defense that held Jacksonville (12/1) to 242 total net yards and 49 rushing yards (2.9 ypc) in victory. Also provided lead block on Peyton Barber one-yard touchdown run.
- X Registered one quarterback hit in win vs. Indianapolis (12/8).
- X Tallied three tackles, including one for loss, and one quarterback hit vs. Houston (12/21).
- X Logged three tackles, including a sack, vs. Atlanta (12/29).

#### **COLLEGE:**

- X Played in 40 career games at Washington (2014-17), recording 100 tackles (15 for loss), 9.5 sacks, six passes defensed, two forced fumbles and two blocked kicks.
- X As a redshirt junior (2017), earned the Pac-12 Pat Tillman Defensive Player of the Year Award, as well as the Morris Trophy, given annually to the top defensive lineman in the Pac-12, as voted on by the conference's offensive linemen.
- X Named second-team All-American by USA Today, Sports Illustrated, SB Nation and The Athletic, while earning first-team All-Pac-12 Honors from both the league's coaches and the Associated Press. Was also a finalist for the Polynesian Player of the Year and was a Bednarik Award semifinalist.



- X Started all 13 games as a senior, recording 44 tackles (5.5 for loss), four passes defensed, 2.5 sacks and a blocked punt.
- X Helped anchor Washington's run defense, which ranked fourth in the NCAA in rushing yards allowed per game (100.9), while only allowing 2.86 yards per carry, the second-lowest mark in the NCAA.
- X Part of a Washington defense that allowed just 16.1 points per game, the fifth-best mark in the country, and allowed only 298.0 yards per game, the eighth-fewest in the NCAA.
- X Played in all 14 games, with five starts, as a redshirt sophomore (2016), tallying 39 tackles (6.5 for loss), 5.0 sacks, two passes defensed and a forced fumble.
- X As a redshirt freshman in 2015, played in 13 games, registering 17 tackles (three for loss), one forced fumble, one pass defensed and one sack.
- X Redshirted in 2014.

#### **PERSONAL/COMMUNITY:**

- X Attended Milpitas High School (Milpitas, California).
- X Played defensive line and running back in high school.
- X Named to MaxPreps.com All-NorCal first team and Division II all-state firstteam as a senior, while also being named first-team All-Metro by the San Francisco Chronicle and the San Jose Mercury News.
- X Vea, along with the defensive lineman hosted the 8th annual "D-Line Delivers Christmas". Local families were surprised with a tour of AdventHealth Training Center, dinner with D-Line, and a shopping spree at Target.

# **VEA'S CAREER STATISTICS**

				т	ackle					INT				Б.	ımbl	00		ST ack	
Year	Team	GP	GS				Sk	Yds	No		Lg	TD	PD			Yds	-		
2018	Tampa Bay	13	8	28	21	7	3.0	16.0	0	0	0	0	0	0	0	0	0	0	0
2019	Tampa Bay	16	16	35	19	16	2.5	17.0	0	0	0	0	3	0	0	0	0	0	0
2020	Tampa Bay	5	5	10	6	4	2.0	19.0	0	0	0	0	0	0	0	0	0	0	0
NFL To	otals	34	29	73	46	27	7.5	52.0	0	0	0	0	3	0	0	0	0	0	0

# **VEA'S GAME-BY-GAME STATISTICS**

2020																	ST	
			СКІ						TERC			-			LES		СКІ	
DATE	OPP	Т	S	Α	TFL	SK YDS	S QH	NO	YDS	LG	TD	PD	FF	FR	YDS	<u> </u>	S	<u>A</u>
Sept. 13	@NO	1	0	1	0	0.0 0.0	0	0	0	0	0	0	0	0	0	0	0	0
Sept. 20	CAR	1	1	0	1	0.0 0.0	0	0	0	0	0	0	0	0	0	0	0	0
Sept. 27	@DEN	З	1	2	1	1.0 10.0	2	0	0	0	0	0	0	0	0	0	0	0
Oct. 4	LAC	2	2	0	0	0.0 0.0	0	0	0	0	0	0	0	0	0	0	0	0
Oct. 8	@CHI	3	2	1	1	1.0 9.0	1	0	0	0	0	0	0	0	0	0	0	0
Oct. 18	GB																	
Oct. 25	@LV																	
Nov. 2	@NYG																	
Nov. 8	NO																	
Nov. 15	@CAR																	
Nov. 23	LAR																	
Nov. 29	KC																	
Dec. 13	MIN																	
Dec. 20	@ATL																	
Dec. 27	@DET																	
Jan. 3	ATL																	
TOTALS		10	6	4	3	2.0 19.0	) 3	0	0	0	0	0	0	0	0	0	0	0

2019																	ST	
		TA	СКІ	LES				IN	<b>TERC</b>	EPT	ION	5	FU	MB	LES	ТА	СКІ	.ES
DATE	OPP	т	S	Α	TFL	SK YDS	QH	NO	YDS	LG	TD	PD	FF	FR	YDS	т	S	Α
Sept. 8	SF	3	2	1	0	0.0 0.0	0	0	0	0	0	0	0	0	0	0	0	0
Sept. 12	@CAR	4	0	4	0	0.0 0.0	1	0	0	0	0	0	0	0	0	0	0	0
Sept. 22	NYG	1	0	1	0	0.0 0.0	2	0	0	0	0	0	0	0	0	0	0	0
Sept. 29	@LAR	1	0	1	0	0.0 0.0	2	0	0	0	0	0	0	0	0	0	0	0
Oct. 6	@NO	1	1	0	0	0.0 0.0	0	0	0	0	0	0	0	0	0	0	0	0
Oct. 13	CAR	4	2	2	0	0.5 6.0	1	0	0	0	0	0	0	0	0	0	0	0
Oct. 27	@TEN	З	2	1	1	0.0 0.0	0	0	0	0	0	0	0	0	0	0	0	0
Nov. 3	@SEA	З	1	2	0	0.0 0.0	1	0	0	0	0	0	0	0	0	0	0	0
Nov. 10	ARI	З	З	0	0	0.0 0.0	0	0	0	0	0	1	0	0	0	0	0	0
Nov. 17	NO	4	З	1	0	0.0 0.0	0	0	0	0	0	0	0	0	0	0	0	0
Nov. 24	@ATL	2	1	1	1	1.0 6.0	1	0	0	0	0	2	0	0	0	0	0	0
Dec. 1	@JAC	0	0	0	0	0.0 0.0	0	0	0	0	0	0	0	0	0	0	0	0
Dec. 8	IND	0	0	0	0	0.0 0.0	1	0	0	0	0	0	0	0	0	0	0	0
Dec. 15	@DET	0	0	0	0	0.0 0.0	0	0	0	0	0	0	0	0	0	0	0	0
Dec. 21	HOU	З	2	1	1	0.0 0.0	1	0	0	0	0	0	0	0	0	0	0	0
Dec. 29	ATL	3	2	1	1	1.0 5.0	1	0	0	0	0	0	0	0	0	0	0	0
TOTALS		35	19	16	4	2.5 17.0	11	0	0	0	0	3	0	0	0	0	0	0

### 226 | INJURED RESERVE

2018																	S
		TA	СКІ	.ES				IN	TERC	EPT	ION	S	FL	JMB	LES	TA	
DATE	OPP	Т	S	Α	TFL	SK YE	IS QF	I NO	YDS	LG	TD	PD	FF	FR	YDS	Т	5
Sept. 9	@NO							Inactiv	/e								
Sept. 16	PHI							Inactiv	/e								
Sept. 24	PIT							Inactiv	/e								
Sept. 30	@CHI	0	0	0	0	0.0 0.	0 0	0	0	0	0	0	0	0	0	0	(
Oct. 14	@ATL	0	0	0	0	0.0 0.	0 0	0	0	0	0	0	0	0	0	0	(
Oct. 21	CLE	1	1	0	0	0.0 0.	0 0	0	0	0	0	0	0	0	0	0	(
Oct. 28	@CIN	1	0	1	0	0.0 0.	0 0	0	0	0	0	0	0	0	0	0	(
Nov. 4	@CAR	0	0	0	0	0.0 0.	0 0	0	0	0	0	0	0	0	0	0	(
Nov. 11	WAS	1	1	0	0	1.0 0.	01	0	0	0	0	0	0	0	0	0	(
Nov. 18	@NYG	0	0	0	0	0.0 0.	0 0	0	0	0	0	0	0	0	0	0	(
Nov. 25	SF	4	4	0	3	1.0 7.	D 1	0	0	0	0	0	0	0	0	0	(
Dec. 2	CAR	1	0	1	0	0.0 0.	0 0	0	0	0	0	0	0	0	0	0	(
Dec. 9	NO	4	З	1	0	0.0 0.	01	0	0	0	0	0	0	0	0	0	(
Dec. 16	@BAL	9	6	З	0	0.0 0.	0 0	0	0	0	0	0	0	0	0	0	(
Dec. 23	@DAL	З	2	1	1	1.0 9.	01	0	0	0	0	0	0	0	0	0	(
Dec. 30	ATL	4	4	0	0	0.0 0.	0 0	0	0	0	0	0	0	0	0	0	
TOTALS		28	21	7	4	3.0 16	.04	0	0	0	0	0	0	0	0	0	