





BENGALS

One Paul Brown Stadium, Cincinnati, Ohio 45202
Administrative Offices: (513) 621-3550 | FAX: (513) 621-3570
Bengals Ticket Hotline: (513) 621-8383 | Toll-free Ticket Hotline: (866) 621-8383
www.bengals.com

2020 SCHEDULE

Preseason

DAY	DATE	OPPONENT	TV NETWORK	TIME
Sat.	Aug. 15	at Kansas City	Bengals TV	8 p.m.
Fri.	Aug. 21	MINNESOTA	Bengals TV	7 p.m.
Fri.	Aug. 28	at Atlanta	CBS	8 p.m.
Thurs.	Sept. 3	INDIANAPOLIS	Bengals TV	7 p.m.

Regular season

DAY	DATE	OPPONENT	TV NETWORK	TIME
Sun.	Sept. 13	L.A. CHARGERS	CBS	4:05 p.m.
Thurs.	Sept. 17	at Cleveland	NFL Network	8:20 p.m.
Sun.	Sept. 27	at Philadelphia	CBS	1 p.m.
Sun.	Oct. 4	JACKSONVILLE	CBS	1 p.m.
Sun.	Oct. 11	at Baltimore	CBS	*1 p.m.
Sun.	Oct. 18	at Indianapolis	FOX	*1 p.m.
Sun.	Oct. 25	CLEVELAND	CBS	*1 p.m.
Sun.	Nov. 1	TENNESSEE	CBS	*1 p.m.
Sun.	Nov. 8	— BYE —		-
Sun.	Nov. 15	at Pittsburgh	FOX	*1 p.m.
Sun.	Nov. 22	at Washington	CBS	*1 p.m.
Sun.	Nov. 29	N.Y. GIANTS	FOX	*1 p.m.
Sun.	Dec. 6	at Miami	CBS	*1 p.m.
Sun.	Dec.13	DALLAS	FOX	*1 p.m.
Mon.	Dec. 21	PITTSBURGH	ESPN	8:15 p.m.
Sun.	Dec. 27	at Houston	CBS	*1 p.m.
Sun.	Jan. 3	BALTIMORE	CBS	*1 p.m.

All times are Eastern.

An asterisk (*) denotes a game subject to flexible scheduling.

2020 MEDIA GUIDE

TABLE OF CONTENTS

INFORMATION FOR NEWS MEDIA	TEAM HISTORY	
Covering the Bengals2	Team chronology	180-19
Bengals media		
Bengals in the community		
	Preseason	
	By opponent	
STAFF	Preseason vs. 2020 opponents	
Team directory5	Coaching history	205-20
Head Coach Zac Taylor6		
Assistant coaches		
	Year-by-year coaching staffs	
	Player history	
PLAYERS	All-time roster	209-21
Alphabetical roster		
Numerical roster		
Pronunciation guide		
Player biographies (all are ordered alphabetically)23-146		
	Statistics history	224-29
	Year-by-year team statistics	
2019 REVIEW	Offense/defense — year-by-year team totals	
NFL standings		
Regular-season statistics		
Game-by-game team statistics		282-28
Best performances		
Starting lineups		
Regular-season participation chart		29
Transactions (6-27-19 through 7-21-20)154-155		
Game summaries		
Preseason statistics		
Preseason participation chart		295-29
	Pro football history in Cincinnati	29
	Miscellaneous facts and figures	298-30
RECORDS*	Postseason history	
Bengals regular-season individual records168-173		
Bengals regular-season team records174-177		
Opponents' regular-season individual records		
•	Opponents' postseason team records	
	All-time postseason statistics	
(*NOTE: Postseason records can be found on pages 303-310 in the postseason	Year-by-year postseason statistics	313-32
portion of the team history section.)	Postseason game summaries	
•		

The Cincinnati Bengals 2020 media guide is published by The Cincinnati Bengals, Inc. (copyright © 2020). It was prepared by PJ Combs and Pete Schramm of the Bengals' media relations department. Design, typography and layout by PJ Combs. Research and statistical assistance provided by Elias Sports Bureau. Photography by Greg Rust and Associated Press. Printing by BPT Communication Solutions, Cincinnati, Ohio.

Permission to use and/or reprint information from this media guide is granted to news reporters/organizations for the purpose of journalistic news coverage of The Cincinnati Bengals. Any other person or organization wishing to use and/or reprint information from this media guide for any reason must obtain written permission from The Cincinnati Bengals.

All information in this media guide is accurate through July 21, 2020.

COVERING THE BENGALS

THIS PAGE HAS BEEN REMOVED FROM THE DOWNLOADABLE WEBSITE VERSION OF THE MEDIA GUIDE

MEDIA SHOULD CONTACT THE MEDIA RELATIONS DEPARTMENT FOR THIS INFORMATION

BENGALS MEDIA

TEAM TALENT







Dan Hoard



Geoff Hobson



Dave Lapham



Anthony Munoz



Mike Watts

99.3

WEBSITE AND SOCIAL MEDIA

The Cincinnati Bengals' official Web site (www.bengals.com) offers news, features, analysis and live coverage of every game. Throughout the year, it has breaking news, daily updates and extensive multimedia offerings, including news conferences and one-on-one video interviews with players and coaches. The site also includes the club's roster, depth chart, biographies of coaches and players, as well as information about tickets, cheerleaders and Paul Brown Stadium.

Geoff Hobson, a former Bengals beat reporter for both The Cincinnati Post

and The Cincinnati Enquirer, has been the website's senior writer since 1999 and provides fans with in-depth news, features and analysis. Marisa Contipelli, a former reporter/producer for Spectrum Sports, has been the Bengals' team reporter since 2018 and offers additional extensive team coverage on both the website and social media.

Fans and media also may follow the Cincinnati Bengals on Facebook (www.facebook.com/bengals), Twitter (@bengals) and Instagram (@bengals).

RADIO NETWORK

Dan Hoard, a former sports director and broadcaster on WXIX-TV (FOX 19) in Cincinnati, is in his 10th season as the radio play-by-play voice. He also is the radio voice of University of Cincinnati football and basketball, and he has prior experience as the play-by-play voice on Bengals preseason TV.

Dave Lapham, a Bengals offensive lineman from 1974-83, is in his 35th consecutive season as the analyst on the team's radio broadcasts. In past years, Lapham has been an analyst for NFL games on both NBC-TV and FOX-TV, Big 12 games on FOX-TV, and the NFL Europe League's World Bowl game on Sporting News Radio.

As of July 21, the Bengals Radio Network included the following stations:

ОНІС)	
CITY	STATION	FREQUENCY
Athens	WATH-AM	970
Canton	WTIG-AM	990
Celina	WCSM-FM	96.7
Cincinnati	*WLW-AM	700
	*WCKY-AM	1530
	*WEBN-FM	102.7
Columbus	WXZX-FM	105.7
Dayton	WTUE-FM	104.7
Findlay/Fostoria	WBVI-FM	96.7
Lancaster		104.5
Lima	WIMA-AM	1150

,	Marietta	WA-AM	1490
	New Lexington		102.9
	Portsmouth		1010
	1 01(311)04(1	WIOI-FM	106.7
		WIOI-I WI	100.7
	KEN	TUCKY	
	Ashland	WCMI-AM	1340
	Cynthiana	WCYN-FM	102.3
	Lexington		92.1
	Louisville	WKRD-AM	790
	Manchester	WWZB-FM	95.1
	Marysville	WQTT-AM	1270
	Paintsville		600
		WKYH-FM	99.3
	Somerset	WTLO-AM	1480
ı	WEST	VIRGINIA	
-			
-	Huntington	WRVC-AM	930
	Montgomery		1340
	Ravenswood		1360
		WMOV-FM	106.7
	Ripley		93.5
	Saint Albans	WJYP-AM	1300
	LOU	ISIANA	
	Lafayette		1520
	Oak Grove		104.1
	Oak Glove	KLGJ-FIVI	104.1

NOTE: An asterisk (*) denotes a Bengals flagship radio station.

PRESEASON TELEVISION

Mike Watts and Anthony Munoz again team up in the broadcast booth for this season's games on the Bengals Preseason TV Network. Watts is the play-by-play announcer, and Munoz is the color analyst.

An Ohio native, Watts has broadcast experience in a variety of sports with many networks, including ESPN, SEC Network, Major League Soccer, CONCACAF and other various colleges and conferences. The 2020 preseason will be his third as the Bengals Preseason TV Network's play-by-play voice.

Munoz, the Bengals' Hall of Fame offensive tackle, is in his 23rd season as

preseason analyst. The team's 1980 first-round draft pick, Munoz played for the Bengals from 1980-92 and was selected to 11 straight Pro Bowls from 1981-91.

For the 32nd time in the past 33 years, Cincinnati's WKRC-TV (CBS Channel 12) is the flagship station of the network. Also on the network are WKEF-TV (ABC Ch. 22) in Dayton, Ohio; WSYX-TV (ABC Ch. 6) in Columbus, Ohio; WLIO-TV (FOX Ch. 8.2) in Lima, Ohio; WDKY-TV (FOX Ch. 56) in Lexington, Ky.; and WDRB-TV (FOX Ch. 41) in Louisville, Ky.

WEEKLY TELEVISION SHOW

The Bengals' weekly television show "Bengals Weekly" airs every Sunday morning during the 2020 NFL regular season at 11:30 a.m. on WKRC-TV (Channel 12) in Cincinnati. The show is hosted by radio play-by-play announcer Dan Hoard, and also features radio analyst Dave Lapham and team

reporter Marisa Contipelli.

The show also airs regionally each Sunday during the regular season at 10:30 a.m. on WRGT-TV (FOX Ch. 45) in Dayton and at 12 a.m. on WWHO-TV (CW Ch. 53) in Columbus.

BENGALS IN THE COMMUNITY

REACHING OUT TO HELP OTHERS

The Cincinnati Bengals have a strong commitment to making a difference in the community, generating more than \$1.8 million each year for community groups. This includes direct Bengals corporate contributions, NFL Foundation Grants and other efforts with business partners.

The Bengals believe there are many great organizations, foundations and charities in the Greater Cincinnati area and choose to cast a broad net to support these groups. With more than 100 organizations supported each year, it would be hard for fans to not have their lives touched by an organization supported by the Bengals. Every level of the organization — from players to owners to coaches to staff — is involved in the effort. Below are just a few of the many initiatives and programs in which the Bengals are involved.

COVID-19 RELIEF EFFORTS

The Bengals, along with players and coaches, donated more than \$630,000 to help provide COVID-19 relief locally. The donations were used to provide meals to people in need, assist healthcare workers and support local youth programs. Organizations that received donations included United Way of Greater Cincinnati and eight foodbanks serving Central and Southern Ohio, Southeast Indiana and Kentucky.

"The Bengals organization and players have been long time champions of the Freestore Foodbank's work in the tristate area," said Freestore Foodbank President & CEO Kurt Reiber. "We are grateful for their commitment to us and our surrounding Feeding America Food Bank partners during this critical time to feed kids and families affected by the COVID-19 crisis."

INSPIRING CHANGE

The Bengals are committed to supporting programs and initiatives that reduce barriers to opportunity in our community. In 2020, the Bengals organization pledged \$250,000 to support social justice initiatives, with a priority on supporting improvements in education and economic advancement and community and police relations.

As part of this ongoing effort, the Bengals also support the Dive Right Youth Flag Football program with the Cincinnati Police Department and the Cincinnati Recreation Commission, City Gospel Mission's Careers Plus High School program, Activities Beyond the Classroom's AAA Pathway Mentoring and Test Prep Program for high school student athletes, and Life Learning Center's high school outreach program.

YOUTH FOOTBALL AND CHARACTER DEVELOPMENT

Play 60: The NFL Play 60 mission is to make the next generation of youth the most active and healthy by encouraging fans to be active for at least 60 minutes a day. Since the launch of the campaign, the NFL has committed more than \$350 million to youth health and fitness through programming, grants, and media time for PSAs; the NFL and its clubs have supported programs in over 73,000 schools nationwide, giving more than 38 million children the chance to boost physical activity levels and build a foundation for a healthy lifestyle.

Play Football: Play Football is a year-round initiative celebrating youth & high school football. The initiative aims to shape football experiences for flag and tackle participants, highlight coaches and connect the community to the values and principles promoted through football participation. Each year the Bengals contribute over \$275,000 to support local youth and high school football programs.

Paul Brown Excellence in Coaching Award: The award has been given annually by the Bengals since 2002. It honors outstanding high school football coaches in the region and includes a \$7500 Bengals donation to the athletic department of the chosen coach. In 2020 the Bengals honored Aaron Hancock from Wyoming High School.

High School Coach of the Week & Year: The NFL High School Football Coach of the Week program is designed to recognize local high school coaches who continuously demonstrate hard work and dedication to their community, their football programs and the health and safety of their players. Each year the Bengals nominate and recognize 10 local coaches as the Bengals High School Coach of the Week. The recognition also provides each of the coach's high schools a \$1000 grant to help maintain and upgrade their football programs.

Football Field Refurbishment: The Bengals and the National Football League Foundation teamed up to contribute \$250,000 to Harrison High School to

install a synthetic turf field. The grant was the latest in an ongoing program in which the Bengals and the NFL have coordinated to distribute \$2.3 million to local schools for new fields. Other schools include Bishop Brossart High School, South Avondale Elementary, Clinton-Massie High School, Covington Catholic High School, Deer Park Jr./Sr. High School, La Salle High School, Lockland High School, Oak Hills High School, Taylor High School, Withrow University High School and Midway Elementary School.

Recess in the Stadium: For over 10 years now, the Bengals have partnered with Cincinnati Children's Heart Institute and the American Heart Association to host the annual Recess in the Stadium event to promote heart healthy lifestyles to children and their families.

United Way Character Playbook: Character Playbook, a digital character education program for middle school aged students, has helped over 400,000 students, in nearly 4,500 schools nationwide, learn how to cultivate and maintain healthy relationships since the programs launch in 2016.

InsideOut Initiative: The NFL, the Bengals and the InsideOut Initiative are working with the Ohio High School Athletic Association to transform the current 'win-at-all-costs' sports culture into one that defines and promotes sports as a human growth experience. Visit InsideOutInitiative.org to learn more.

Special Olympics Hamilton County: Through grant and equipment donations, since 2017, the Bengals have supported the launch of the Special Olympics Hamilton County flag football program, both in schools, and the evening adult program.

PLAYER FOUNDATIONS & CAUSES

There are substantial efforts undertaken by players, coaches and alumni to give back to the community. Examples include:

- The Ken Anderson Alliance provides a quality of life that enables adults with developmental disabilities to develop and sustain lifelong relationships, independence and self-esteem while contributing to the larger community.
- The Bernard Family Foundation, launched by Giovani Bernard, provides children of Haiti with an opportunity for a quality education. In addition to supporting education, the foundation offers youth football camps, free of charge, to children who may not have had the opportunity to attend otherwise.
- Joe Burrow partnered with the Athens County Food Pantry to launch the Joe Burrow Hunger Relief Fund, dedicated to providing supplemental and emergency food aid to residents of Athens County, Ohio. The Fund was made possible with \$350,000 from the many thousands of gifts inspired by Burrow's 2019 Heisman Trophy acceptance speech. Each gift invested in the Fund was matched dollar-for-dollar by the Foundation for Appalachian Ohio, bringing the initial investment in the Fund to \$700,000.
- The Carlos Dunlap Foundation provides children with engaging and enriching activities to help them learn and grow, including working with underprivileged high school students to provide college readiness tools and throwing birthday parties for homeless kids who have never had one. One of Dunlap's core initiatives is an anti-bullying campaign that encourages kids to read a book and have an open discussion about bullying.
- The Boomer Esiason Foundation is a dynamic partnership of leaders in the medical and business communities joining with a committed core of volunteers to heighten awareness, education and quality of life for those affected by cystic fibrosis, while providing financial support to research aimed at finding a cure.
- Kevin & Mindi Huber's Foundation for Underserved Rescues aims to provide resources and support to underserved Cincinnati area animal rescues.
 They are dedicated to addressing the needs of the city's rescues and shelters who perform the thankless work of saving animals from potential negative outcomes.
- The John Ross Foundation aims to help young people and their communities by offering an array of support, guidance and developmental programs and facilities. From providing educational opportunities to career resources to extracurricular fun, the foundation expands the horizons of not only these young people, but their entire community as well.
- The mission of the Anthony Muñoz Foundation is to impact the lives of Greater Cincinnati area youth mentally, physically and spiritually through their seven Impact Programs.

TEAM DIRECTORY

ADMINISTRATION

President

Mike Brown

Executive Vice President

Katie Blackburn

Vice President - Player Personnel

Paul Brown

Vice President

Troy Blackburn

BUSINESS OPERATIONS

Director of Operations Jeff Brickner

Director of Security Mark Herren

Receptionist

Ellen Gilker

FINANCE

Chief Financial Officer

Johanna Kappner

Controller

Keith Theissen

Human Resources and Payroll Coordinator

Kelly Kirby

Staff Accountant

Dave Tracv

Accounts Payable Specialist

Tracey Sailer

INFORMATION TECHNOLOGY

Senior Director of Technology

Jake Kiser

Application Developer

Tyler Gross

IT Support Specialist

Steven Green

Network Administrator Wilson Medder

Football Data Analyst

Sam Francis

MARKETING/SALES

Vice President — Chief Marketing Officer

Brian Sells

Director of Corporate Partnerships

Ryan Holmes

Director of Strategy and Engagement

Elizabeth Blackburn

Senior Managers of Corporate Partnerships

Jackie Brown, Chris Ryan, Matt Sikich

Director of Partner Services and Community Engagement

Alex Simons

Partnership Activation Coordinators

Magda Stepien, Michael Wolfert

Senior Suite Sales Manager

T.J. Wagner

Suites and Hospitality Coordinator

Zach Tomlinson

COMMUNICATIONS

Director of Communications

Emily Parker Director of Media Relations

PJ Combs Manager of Media Relations

Pete Schramm

Director of Content Seth Tanner

Bengals.com Senior Writer

Geoff Hobson

Team Reporter/Video Producer

Marisa Contipelli

Digital Media Specialist

Michael LaPlaca

Social Media Coordinator

Sam Schwartz

Graphic Designer

Mina Creamer

TICKETS

Director of Ticket Operations

Tim Kelly

Director of Ticket Sales and Service

Duane Haring

Director of Sales Analytics

Andrew Brown

Associate Director of Season Ticket and Inside Sales

Senior Account Executive of Season Ticket Sales

Keith Benjamin

Account Executives of Season Ticket Sales
Evan Dickes, Dylan Voltz, Brad White
Senior Account Executive and Team Lead of Group Sales Sean Fleming

Account Executive of Group Sales Marian Horne

Manager of Season Ticket Member Services

Alex Couch

Account Managers of Season Ticket Member Services

Sara Pfirrman, Brian Poston, Ally Tokar

Box Office Manager Barry Katz

Ticket Operations Coordinator

Jerad Moore

MERCHANDISE

Merchandise Manager

Monty Montague

Pro Shop Manager Todd McGrail

Warehouse Manager Ron Runk

STADIUM OPERATIONS

Managing Director Eric Brown

Controller

Diane Holle

JungleVision Producer

Scott Simpson

Building Engineer

Jim Hautz

Private Events Manager

Anna Bross

Manager of Capital Projects

Steve Johnson

PLAYER PERSONNEL

Director of Player Personnel Duke Tobin

Scouting Directors

Mike Potts (college), Steven Radicevic (pro)

Personnel Executive

Scouts Andrew Johnson, Christian Sarkisian

Scouting Technology Consultant

Geoff Smith

Personnel Assistant Debbie LaRocco

FOOTBALL OPERATIONS

Director of Player Relations

Eric Ball

Director of Sports Medicine Administration/

Head Certified Athletic Trainer Paul Sparling

Director of Rehabilitation and Performance/

Assistant Certified Athletic Trainer

Nick Cosgray Assistant Head Certified Athletic Trainer

Dan Willen **Assistant Certified Athletic Trainers**

Roberto Cardona, Donavon White

Equipment Manager Adam Knollman

Assistant Equipment Managers Tyler Runk, Sam Staley

Video Director

Travis Brammer

Assistant Video Director

Kent Stearman Video Assistant

Brooks Santanello

COACHING STAFF

Head Coach

Zac Taylor

ASSISTANT COACHES

Defensive Coordinator

Lou Anarumo

Assistant Special Teams Colt Anderson

Wide Receivers Bob Bicknell

Strength and Conditioning

Joey Boese

Offensive Coordinator Brian Callahan

Tight Ends

James Casey

Defensive Assistant

Gerald Chatman Senior Defensive Assistant

Mark Duffner

Defensive Line

Nick Fason Linebackers

Al Golden

Assistant Strength and Conditioning

Todd Hunt

Secondary/Cornerbacks Steve Jackson

Defensive Quality Control

Jordan Kovacs Offensive Assistant

Brad Kragthorpe

Secondary/Safeties Robert Livingston

Assistant Offensive Line Ben Martin

Quarterbacks

Dan Pitcher Assistant Head Coach/Special Teams Coordinator

Darrin Simmons **Running Backs**

Jemal Singleton Assistant Strength and Conditioning

Garrett Swanson Offensive Line

Jim Turner

Assistant Wide Receivers

Troy Walters STAFF

Director of Coaching Operations Doug Rosfeld

TEAM SUPPORT

Business Development

Bob Bedinghaus

Security Rusty Guy

Head Team Physician/Medical Director Marc T. Galloway

Team Physicians
Brett Betz, Brian Grawe, Ed Jung, Kevin Reilly

Certified Athletic Training Fellow

Kelsey Howell

Equipment

Ryan Eckerle

Video Tyshon Holden, Griffin Weinberg

Coaching Consultant Jim McNally

Head Statistician

Doug Uhlenbrock Press Box Public Address Announcer

John Olberding

Ticket Sales Consultants Shane Hale, Luciano Thaboune

JungleVision David Ashbrock, Tony Giordullo, Joe Mastrullo, Rick Tenhundfeld, Kent Weaver

Stadium Public Address Announcer Tom Kinder Jr

Cheerleader Coordinator

Charlotte Simons

COACHING STAFF

ZAC TAYLOR HEAD COACH



Zac Taylor was named the 10th head coach in Cincinnati Bengals history on Feb. 4, 2019. He enters his second season looking to maintain the momentum of a late-season turnaround, and will get the added support of seven-time Pro Bowl WR A.J. Green and second-year OT Jonah Williams, who both missed 2019 due to injuries, as well as the addition of QB Joe Burrow, the No. 1 overall pick in April's draft.

Taylor's first season as head coach ended with a 2-14 record, however the team showed promise late in the year. On offense, Taylor helped key an improved

rushing attack that saw its yards-per-game rushing average jump 70.6 yards from the first half of the season (59.5) to the second (130.1). The team's average yards per rushing attempt also jumped 1.26 yards (3.17 to 4.43) the final eight games, and the offense allowed 10 fewer sacks (29 to 19).

Among the most improved Bengals last year was HB Joe Mixon, who ranked second in the NFL in rushing yards (817) over the final eight weeks. Also, each

of the Bengals' top four WRs — Tyler Boyd, Alex Erickson, Auden Tate and John Ross III — posted career-highs in both receptions and receiving yards.

Cincinnati also saw sweeping improvement on defense throughout last season. The defense notched 11 more sacks in the second half of 2019 compared to the first eight games, and allowed 84.1 fewer yards per game (57.5 fewer rushing yards, 26.6 fewer passing yards). Opposing QBs completed just 59.3 percent of their passes against the Bengals the second half of the season, compared to 64.3 percent over the first eight games.

Taylor came to Cincinnati after two seasons (2017-18) with the L.A. Rams, where he served as assistant wide receivers coach in 2017 and quarterbacks coach in '18. In 2018, he helped guide Rams QB Jared Goff to career highs in every major passing category — completions (364), attempts (561), passing yards (4688), passing TDs (32), completion percentage (64.9), yards per attempt (8.36) and passer rating (101.1). Goff ranked fourth in the NFL in passing yards and eighth in passer rating. The Rams' QB play was a key component to their offense, which

finished the regular season ranked second in the NFL in total net yards (421.1 per game), fifth in net passing yards (281.7), second in scoring (32.9), first in first downs (401) and fifth in third-down percentage (45.0). Los Angeles won the NFC West with a 13-3 regular-season record and advanced to Super Bowl LIII against the New England Patriots.

In 2017, Taylor helped oversee an emerging Rams passing offense that ranked 10th in the NFL in pass yards per game (239.4). Taylor directed the Rams' young receiving corps, headed by rookie Cooper Kupp, who finished the season with 62 catches, a team-high 869 receiving yards and five TDs.

Prior to his time with the Rams, Taylor had a one-year stint in the college ranks, serving as offensive coordinator and quarterbacks coach at the University of Cincinnati in 2016. Taylor served under head coach Tommy Tuberville at UC.

Taylor broke into NFL coaching in 2012 with the Miami Dolphins as assistant quarterbacks coach. He was elevated to quarterbacks coach from 2013-15, and spent the final five games of '15 as the Dolphins' interim offensive coordinator and primary play-caller, after the team made coaching staff changes.

During his time in Miami, Taylor was instrumental in the development of QB Ryan Tannehill, the team's first-round draft pick in 2012:

• Tannehill's 15,460 passing yards in his first four seasons were the third-

most among all quarterbacks in NFL history in their first four seasons, behind only Peyton Manning (1998-2001; 16,418) and Hall of Famer Dan Marino (1983-86; 16,177).

- In 2015, the year in which Taylor spent the last five games of the season calling Miami's offensive plays, Tannehill completed 363 of 586 passes for a career-high 4208 yards, 24 touchdowns and a passer rating of 88.7.
- In 2014, Tannehill tossed a career-high 27 TD passes, the sixth-most in Dolphins history and the most since Marino threw 30 in 1994. Tannehill also set career highs in completion percentage (66.4) and passer rating (92.8), and his 392 completions were a franchise record, surpassing Marino's 385 in 1994.
- In 2013, Tannehill threw for 3912 yards. His 7207 passing yards through his first two seasons were the fifth-most by any quarterback over the course of their first two seasons in NFL history.
- And in 2012, Taylor's first season as an NFL coach, Tannehill set team rookie records for total passing yards (3294), attempts (484) and completions (282), and he became the first rookie quarterback in Dolphins history to start all of the team's games.

Taylor's coaching career began at Texas A&M University, where he served as offensive graduate assistant and tight ends coach under head coach Mike Sherman from 2008-11. The Aggies shared the Big 12 South Championship in

2010 and played in three bowl games during Taylor's time in College Station.

As a player, Taylor began his collegiate career at Wake Forest (2002-03), before transferring to Butler County Community College in Kansas ('04) and then playing his final two seasons ('05-06) at the University of Nebraska. Taylor had a decorated career with the Cornhuskers, setting numerous school records and passing for a combined 5850 yards and 45 touchdowns. In his senior season of 2006. Taylor was named Big 12 Offensive Player of the Year after passing for 3197 total yards and leading the Cornhuskers to a 9-3 record, an appearance in the Big 12 Championship Game and a berth in the Cotton Bowl. He was inducted into the Nebraska Football Hall of Fame in 2017.

Taylor joined the Tampa Bay Buccaneers as a college free agent in 2007, but he was waived prior to the start of training camp and never saw NFL action. Later that year, he joined the Winnipeg Blue Bombers of the Canadian Football League, where he spent one season (did not play).

His father, Sherwood, was a defensive back and captain at the University of Oklahoma, playing under

Sooners head coach Barry Switzer from 1976-79. Sherwood Taylor later served as an assistant coach at Oklahoma and Kansas State University. Taylor's brother, Press, played quarterback at Marshall University and is currently passing game coordinator/quarterbacks coach for the Philadelphia Eagles.

Taylor was born on May 10, 1983, in Norman, Okla., where he was raised and attended Norman High School. He earned a bachelor's degree in communication studies from the University of Nebraska in 2006. He and his wife, Sarah, have four children — Brooks, Luke, Emma Claire and Milly. Sarah is the daughter of former Green Bay Packers and Texas A&M head coach Mike Sherman.



Playing and coaching history: 2002-03—Played QB at Wake Forest University. 2004—Played QB at Butler County (Kan.) Community College. 2005-06—Played QB at University of Nebraska. 2007—Signed as college free agent with Tampa Bay Buccaneers (released prior to training camp); Was a QB with the Winnipeg Blue Bombers of the CFL (did not play). 2008-11—Graduate assistant/assistant coach (AC), Texas A&M University. 2012-15—AC, Miami Dolphins (interim offensive coordinator for final five games of '15). 2016—Offensive coordinator/QBs coach, University of Cincinnati. 2017-18—AC, L.A. Rams. 2019-present—Head coach, Cincinnati Bengals.

LOU ANARUMO

DEFENSIVE COORDINATOR



Lou Anarumo is entering his ninth season as an NFL coach, and second with Cincinnati, after joining the Bengals in 2019 as defensive coordinator.

Last season, Anarumo led a Bengals defense that saw sweeping improvement as the season progressed. Cincinnati notched 11 more sacks in the second half of 2019 compared to the first eight games, and allowed 84.1 fewer yards per game. Opposing QBs completed just 59.3 percent of their passes against the Bengals the second half of the season, compared to 64.3 percent over the first eight games. Additionally, Anarumo's

defense was among the NFL's best in the red zone, allowing TDs on just 49 percent of opponents' trip inside the 20-year line (ranked No. 5 in the NFL).

Anarumo spent the 2018 season as defensive backs coach of the N.Y. Giants, where he helped the defense rank seventh in the NFL in interceptions (16) and 10th in opponents' passer rating (89.8). Under his guidance in 2018, S Landon Collins led the Giants in tackles (96) and earned a Pro Bowl nod.

Prior to his time with the Giants, Anarumo served as defensive backs coach for the Miami Dolphins from 2012-17. He also served as interim defensive coordinator for the Dolphins' final 12 games of 2015, after the team made midseason coaching staff changes.

In 2017, Dolphins S Reshad Jones led the Dolphins with 122 tackles and was selected as a starter on the AFC Pro Bowl team. Anarumo's secondary helped the 2016 Dolphins to a 10-win season, including victories in nine of their final 11 games, along with a playoff berth. The defense finished the season with 21 forced turnovers, which tied for fourth in the league.

Anarumo entered the 2015 season as Dolphins secondary coach, but was named interim defensive coordinator on Oct. 8 after the team made changes to the coaching staff. Under Anarumo, Jones and CB Brent Grimes were both selected to the Pro Bowl, the first time since the 2003 season that Miami had two members of their secondary participate in the Pro Bowl in the same season.

In 2014, Anarumo led a Dolphins secondary that allowed just 222.3 passing yards per game, sixth-best in the NFL. Grimes recorded a team-high five INTs en route to his second straight Pro Bowl, and Jones was one of three players in the NFL to record 70 or more tackles, one sack and three INTs.

Anarumo's first two seasons in Miami were marked by improved play in the secondary. The team's 35 TD passes allowed between 2012-13 were the second-fewest in the NFL over that span. The secondary in 2013 held opponents to the fifth-lowest passer rating in the NFL (77.3), and Grimes' four INTs and 17 PDs earned him the first of his three Pro Bowl nods during Anarumo's tenure.

Prior to his time with the Dolphins, Anarumo spent 23 seasons in the college coaching ranks. From 2004-11, he served as defensive backs coach at Purdue University, where he oversaw the development of multiple future pros, including CB Ricardo Allen and S Bernard Pollard.

From 2001-03, Anarumo was defensive backs coach at Marshall University. He also served as the team's special teams coordinator in 2003. Anarumo helped the Thundering Herd rank 10th in the nation in passing defense in 2003, allowing 177.4 yards per game. Marshall compiled a 30-8 record over Anarumo's three seasons, and won the GMAC Bowl in 2001 and '02.

Anarumo was assistant head coach at Harvard University from 1995-2000, working with the defensive backs and coordinating the special teams. From 1992-94, he was defensive coordinator and defensive backs coach at the U.S. Merchant Marine Academy.

From 1990-91, Anarumo was a graduate assistant at Syracuse University. From January to June 1990, he was a part-time running backs coach at Wagner College. He served in that same role at the United States Merchant Marine Academy from September 1989 to January 1990.

Born August 18, 1966, Anarumo is a native of Staten Island, N.Y., and earned his bachelor's degree in special education from Wagner in 1990. He and his wife, Fran, have three children — Madison, Louis and Christopher. His last name is pronounced "ann-ah-ROO-mo."

Coaching history: 1989-90—Assistant coach (AC), U.S. Merchant Marine Academy. 1990—AC, Wagner. 1990-91—Graduate assistant coach, Syracuse. 1992-94—AC, U.S. Merchant Marine Academy. 1995-2000—AC, Harvard. 2001-03—AC, Marshall. 2004-11—AC, Purdue. 2012-17—AC, Miami Dolphins (interim defensive coordinator for final 12 games of '15). 2018—AC, N.Y. Giants. 2019-present—Defensive coordinator, Cincinnati Bengals.

COLT ANDERSON

ASSISTANT SPECIAL TEAMS



Anderson joins the Bengals' staff for his first year as a coach, after a nine-year (2009-17) playing career in which he was considered among the NFL's top special teams players. Now on the coaching side, he will work alongside the Bengals' assistant head coach/special teams coordinator Darrin Simmons. Now in his 18th season leading Cincinnati's special teams units, Simmons is considered one of the NFL's top special teams coaches.

Anderson will help guide a special teams unit that last year ranked among the top 10 teams leaguewide

in five major categories, including third in average starting field position (26.4) and fourth in opponents' average starting field position (23.9).

"He has the experiences of playing in the league, and that means something," Simmons said of Anderson. "We hired him because of his personality and what he brings. It means something to him. It's important to him. During his playing days, he worked his way into becoming a prominent player in our league with hard work and effort. And I expect no different from him as a coach. He's done the things that it takes for him to be successful."

As a player, Anderson was a rotational safety whose impact was felt most on special teams. Over his nine seasons as an NFL player, he spent time with the Minnesota Vikings, Philadelphia Eagles, Indianapolis Colts and Buffalo Bills. He played in 84 career games (seven starts), and recorded 109 tackles, one interception and two forced fumbles on defense, along with 58 tackles on special teams.

Anderson's final NFL stop as a player was in Buffalo, where he spent the 2016-17 seasons. Injuries limited him to just seven games over two seasons with the Bills, but he still managed five special teams tackles and when healthy was considered a core special teams player.

Prior to his time with Buffalo, Anderson spent two seasons (2014-15) with Indianapolis, where he totaled 16 special teams tackles and a forced fumble. His first NFL game action came as a member of the Philadelphia Eagles, with whom he spent four seasons (2010-13) and racked up 37 special teams tackles.

He entered the NFL as a college free agent signee of the Vikings in 2009, but spent nearly all of his first two seasons on Minnesota's practice squad before being signed to the Eagles' active roster in Nov. 2010.

Anderson played collegiately at the University of Montana, in Missoula, Mont. He originally joined the Grizzlies' program as a walk-on safety, and went on to become a three-time All-Big Sky performer. As a senior in 2008, he set a school record with 129 tackles.

After his NFL playing career, Anderson spent one season (2019) as a volunteer coach at his alma mater, Butte High School, where he focused mainly on defense and special teams. He and his brother, Beau, own a restaurant in Montana called the Missoula Club, and he and his other brother, Luke, own a clothing company called Uptop. He and his wife, Keelie, also founded the Colt Anderson Dream Big Foundation, a non-profit that is focused on implementing "programs and experiences that will involve our youth, getting them excited about investing in their future."

Anderson was born Oct. 25, 1985, in Butte, Mont., and went on to star as a running back and safety in high school. He holds a degree from Montana in business information systems, and he also earned a teaching certificate in secondary education. He and his wife, Keelie, have three sons — Cage, Krew and Coye.

Playing and coaching history: 2004-08—Played safety at Montana. 2009-10—Played safety with Minnesota Vikings (practice squad). 2010-13—Played safety with Philadelphia Eagles (signed off Vikings practice squad in Nov. 2010). 2014-15—Played safety with Indianapolis Colts. 2016-17—Played safety with Buffalo Bills. 2019—Assistant coach (AC) in Montana high school ranks. 2020—AC, Cincinnati Bengals.

BOB BICKNELL

WIDE RECEIVERS



Bob Bicknell enters his 13th NFL season in 2020, and his third with Cincinnati. Bicknell will lead a talented group of Bengals receivers, including seven-time Pro Bowler A.J. Green, Tyler Boyd, John Ross III, and 2020 second-round pick Tee Higgins.

Last season, Bicknell guided the Bengals' receiving corps through an entire year without their leader and best player, A.J. Green, who was lost for the season due to an injury in training camp. Bicknell, though, helped each of Cincinnati's top four WRs fill in admirably, as each set new career-highs in both catches

and receiving yards — Tyler Boyd (90 catches-1046 yards), Alex Erickson (43-529), Auden Tate (40-575) and John Ross (28-506).

In 2018, Bicknell helped guide Boyd to 76 catches, 1028 receiving yards and seven TDs. It was the first of Boyd's now two 1000-yard seasons, and the first such season by a Bengals WR other than Green since 2009 (Chad Johnson). Green was limited by injury to just nine games in his first season under Bicknell, but he still managed 46 catches for 694 yards and six TDs. And after an injury shortened season as a rookie, Ross in 2018 went on to tie Boyd for the team high in receiving TDs (seven).

Bicknell spent 2017 as the wide receivers coach at Baylor University, where he helped sophomore Denzel Mims to career-highs in catches (61), receiving yards (1087) and TDs (eight).

In 2018, Bicknell was wide receivers coach for the San Francisco 49ers under head coach Chip Kelly. Under Bicknell's direction, WR Jeremy Kerley logged career highs in receptions (64) and TDs (three).

Prior to his stint in San Francisco, Bicknell spent three seasons (2013-15) as wide receivers coach in Philadelphia under Kelly. During his tenure, the Eagles' offense set franchise records in points, TDs, passing yards, completions and completion percentage.

In 2015, Bicknell helped WR Jordan Matthews to 85 receptions (fourth-most in Eagles history), 997 receiving yards and eight TDs. In 2014, Bicknell guided WR Jeremy Maclin to career highs in receptions (85), receiving yards (1318) and receiving TDs (10) en route to his first Pro Bowl selection. And in 2013, Bicknell helped WR DeSean Jackson set career-highs in receptions (82) and receiving yards (1332) en route to his third Pro Bowl selection.

From 2010-12, Bicknell was on the Buffalo Bills' coaching staff, serving as tight ends coach from '10-11 and wide receivers coach in '12. In 2012, Bicknell helped WR Stevie Johnson to his third consecutive 1000-yard season.

Bicknell broke into the NFL coaching ranks in 2007 with the Kansas City Chiefs, where he initially served as assistant offensive line coach before being promoted to offensive line coach ('08) and then moving to coach tight ends coach ('09). In 2008, Bicknell helped the Chiefs' offensive line support a powerful running attack that tied for the AFC lead in rushing, at 4.8 yards per carry.

Before joining NFL coaching, Bicknell served as the offensive line coach at Temple University in 2006. Prior to his time at Temple, he spent eight years in NFL Europe (1998-2005), including stints as the offensive coordinator/offensive line coach for the Cologne Centurions ('04-05) and Berlin Thunder ('01-03). During his time in Europe, Bicknell won three consecutive World Bowls as part of the coaching staff of the Thunder (2000-01) and Frankfurt Galaxy (1999).

Bicknell began his coaching career at Boston University, where he coached safeties (1993), running backs ('94) and linebackers ('95-97).

A native of Holliston, Mass., Bicknell was a three-year letterman as a tight end at Boston College (1989-91). He comes from a football family, as his father, Jack, was the head coach at BC from 1981-90 and spent 13 seasons as a head coach in NFL Europe before retiring in 2007. His brother, Jack, Jr., is currently the offensive line coach at Auburn. Jack Jr. has previously served as an NFL assistant with the Dolphins, Giants, Chiefs and Steelers.

Bicknell and his wife, Stacey, have two children — Gabriella and Grace. His last name is pronounced "bick-NELL."

Playing and coaching history: 1989-91—Played tight end at Boston College. 1993-97—Assistant coach (AC), Boston University. 1998-99—AC, Frankfurt Galaxy (NFLE). 2000-03—AC, Berlin Thunder (NFLE). 2004-05—AC, Cologne Centurions (NFLE). 2006—AC, Temple. 2007-09—AC, Kansas City Chiefs. 2010-12—AC, Buffalo Bills. 2013-15—AC, Philadelphia Eagles. 2016—AC, San Francisco 49ers. 2017—AC, Baylor. 2018-present—AC, Cincinnati Bengals.

JOEY BOESE

STRENGTH AND CONDITIONING



Boese is in his second Bengals and NFL season in 2020, and will again lead the team's strength and conditioning program.

In his first season in Cincinnati, Boese's program helped the Bengals to a late-season surge, with the team showing vast improvements on both offense and defense the second half of the year. Offensively, the Bengals averaged 70.6 more rushing yards per game in the second half of the season (130.1) than the first (59.5). The team's average rushing yards per attempt also jumped 1.26 yards (3.17 to 4.43) over the final eight

games, and the offense allowed 10 fewer sacks. Defensively, Cincinnati notched 11 more sacks the second half of the year, and allowed 84.1 fewer yards per game (57.5 fewer rushing, 26.6 fewer passing yards). Opposing QBs completed just 59.3 percent of their passes against the Bengals the second half of the season, compared to 64.3 percent over the first eight games.

Prior to joining the Bengals, Boese spent three years (2016-18) as the head football strength and conditioning coach at the University of Illinois, where he helped the Illini develop one of the most powerful rushing offenses in the Big Ten Conference. In 2018, the team's 244.2 yards per game on the ground ranked second in the Big Ten, and RB Reggie Corbin led the conference in yards per attempt (8.5) en route to third-team All-Big Ten honors.

Prior to his time at Illinois, Boese was head strength and conditioning coach at Fresno State University from 2012-15. In his first two seasons at Fresno State, Boese helped the Bulldogs to back-to-back conference titles, a first for the program since 1992-93. Boese also helped develop 14 All-Mountain West first-team performers and six NFL draft picks, including Oakland Raiders QB Derek Carr. Fresno State's most success came in 2013, Boese's second year with the program, when the Bulldogs tied the school record for wins (11) and reached as high as No. 13 in the USA Today Coaches Poll.

Boese broke into the coaching ranks as assistant strength and conditioning coach for the Texas A&M football team from 2008-11. During his time with the Aggies, Boese coached seven future first-round NFL draft picks, including Denver Broncos all-pro LB Von Miller. He also worked alongside several members of the current Bengals coaching staff, including head coach Zac Taylor, offensive line coach Jim Turner and assistant offensive line coach Ben Martin.

Between August 2009 and July 2011, Boese worked as the head strength and conditioning coach for Texas A&M's baseball team, and helped the Aggies reach the 2011 College World Series.

Boese attended the University of Wisconsin, where he played defensive back on the football team from 1998-2001. He was a four-year letter winner, two-year starter at defensive back, three-time Academic All-Big Ten selection, and helped the Badgers to back-to-back Rose Bowl victories (1998 and '99) and a Sun Bowl victory (2000). After college, he played four seasons (2003-06) in the Canadian Football League for the Calgary Stampeders. After his playing days, Boese served as a defensive video intern with the Nebraska football team in 2007.

Boese was born in Chicago, Ill., but was raised in Southern California. He earned a bachelor's degree in communication arts from Wisconsin in 2002, and finished his master's of science in health, physical education and recreation at Emporia State University in '08. He is a certified strength and conditioning specialist (CSCS), and a member of the National Strength and Conditioning Association (NSCA) and Collegiate Strength and Conditioning Coaches Association (CSCCA).

Boese and his wife, Aimee, have three sons — Sam, Ben and Max. His last name is pronounced "bo-ZAY."

Playing and coaching history: 1998-2001—Played DB at Wisconsin. 2003-06—Played DB with Calgary Stampeders (CFL). 2008-11—Assistant coach (AC), Texas A&M. 2012-15—AC, Fresno State. 2016-18—AC, Illinois. 2019-present—AC, Cincinnati Bengals.

BRIAN CALLAHAN

OFFENSIVE COORDINATOR



Brian Callahan in 2020 enters his 11th NFL season, and his second in Cincinnati. He joined the Bengals as offensive coordinator prior to the 2019 season.

Callahan helped steer the offense to significant improvement throughout his first Bengals season, despite the absence of star WR A.J. Green and LOT Jonah Williams, the team's first-round draft pick, who both missed the entire season due to injuries. The most significant offensive improvement came on the ground, as Cincinnati's yards-per-game rushing average jumped

70.6 yards from the first half of the season (59.5) to the second (130.1). The team's average rushing yards per attempt also jumped 1.26 yards (3.17 to 4.43) over the final eight games.

In the passing game, each of the Bengals' top four WRs — Tyler Boyd, Alex Erickson, Auden Tate and John Ross III — posted career-highs in both receptions and receiving yards.

Prior to his arrival in Cincinnati, Callahan was quarterbacks coach for the Oakland Raiders in 2018. In Oakland, he helped QB Derek Carr to a career-high 4049 passing yards and a 93.9 passer rating. Carr also led the AFC in completion percentage (68.9), and ranked fourth in total completions (381).

Prior to his season in Oakland, Callahan was quarterbacks coach with the Detroit Lions from 2016-17. Over the course of his two years in Detroit, Lions QB Matthew Stafford ranked in the top-10 among NFL passers in TD passes (53), passing yards (8773), completions (759), completion percentage (65.5) and INT percentage (1.7).

In 2017, Stafford ranked third in the NFL in passing yards (4446) and fourth in passing TDs (29), while throwing a career-low 10 INTs. In 2016, Callahan's first in Detroit, he helped Stafford to an NFL-best eight fourth-quarter game-winning drives, the most by a signal caller in a single season since the 1970 AFL-NFL merger.

Callahan entered the NFL as a coach with the Denver Broncos, spending six years with the club in a multitude of offensive roles. He entered in 2010 as a coaching assistant, then moved to offensive quality control from '11-12, offensive assistant from '13-14, and offensive assistant/quarterbacks coach in '15.

During his run with the Broncos, Callahan helped mold one of the NFL's most potent offenses, which led the Broncos to five consecutive AFC West titles from 2011-15, including a Super Bowl 50 victory in 2015.

Callahan also helped the Broncos' offense to four consecutive seasons (2012-15) of 4000 passing yards. Denver's QB during Callahan's tenure was future Hall-of-Famer Peyton Manning, who during his time as a Bronco won the NFL MVP award (2013), two AFC titles ('13 and '15) and a Super Bowl title ('15). Callahan in 2013 helped the Broncos' offense to one of the top offensive seasons in league history, including an NFL-record 55 TD passes from Manning, an NFL-record 606 points, and league-best 457.3 yards per game (second-most in NFL history).

Callahan served as a coaching assistant with the Broncos in 2010, his first season as an NFL coach, but he was thrust into a more extensive role with the team's running backs after mid-season coaching staff changes.

Prior to joining the NFL coaching ranks, Callahan spent two years (2008-09) at Junipero Serra High School in nearby San Mateo, Calif., as the team's offensive coordinator and QBs coach. He broke into the coaching ranks from 2006-07, as a graduate assistant at UCLA — he served in football operations in '06, and then worked with the WRs in '07.

Callahan played collegiately at UCLA, where as a former walk-on QB he appeared in 13 games as a holder on PATs. He earned a bachelor's degree in sociology from UCLA in 2006, and a masters in education in '08.

The son of former Raiders head coach (2002-03) Bill Callahan, Brian Callahan was born in Champaign, Ill., but attended high school in California in the Bay Area. He was a two-year letter-winner at QB at De La Salle High School in Concord, Calif., where he was a part of the school's national-record 151-game winning streak and led the team to a No. 1 national ranking. Callahan and his wife, Allyson, have a son, Ronan, and daughter, Norah.

Playing and coaching experience: 2002-05—Played quarterback at UCLA. **2006-07**—Graduate assistant coach, UCLA. **2010**—Coaching assistant, Denver Broncos. **2011-15**—Assistant coach (AC), Denver Broncos. **2016-17**—AC, Detroit Lions. **2018**—AC, Oakland Raiders. **2019-present**—Offensive coordinator, Cincinnati Bengals.

JAMES CASEY TIGHT ENDS



James Casey enters his second season in Cincinnati, and second as an NFL coach. He joined the Bengals prior to the 2019 season.

In his first season in Cincinnati, Casey helped Bengals' tight ends account for a third of the team's receiving TDs (six of 18), despite losing rookie second-round pick Drew Sample to a season-ending injury midway through the year. The tight ends also helped the offense to significant improvement over the team's final eight games. The Bengals allowed 10 fewer sacks in the second half of 2019 compared to the first, and the

team's per-game rushing average increased by 70.6 yards.

Prior to joining the Bengals, Casey spent three years (2016-18) on the coaching staff at the University of Houston. In 2018, he served as special teams coordinator/tight ends coach, and helped the Cougars' offense rank fourth nationally in scoring (46.4 points per game) and sixth in total offense (528.6 yards per game). Houston scored at least 30 points in all 12 regular-season games, and hit the 40-point mark in 10 of 12 games.

Under Casey's direction, Houston's tight ends helped the team rank 14th in the country in passing offense (300.9 yards per game) and 20th in rushing (227.7). Houston was one of only two schools (the other was Oklahoma) in 2018 to rank in the top 20 nationally in both passing and rushing offense.

In 2017, Casey played a key role in the emergence of Houston TE Romello Brooker, who finished the season with 29 receptions for 364 yards and six TDs (led the American Athletic Conference). Brooker entered 2018 with just nine career catches.

In 2016, Casey's first as a coach after his playing career, he served as offensive football analyst for Houston and helped the Cougars to a No. 15 national ranking in passing offense (310.9 yards per game). Houston also ranked 21st in scoring offense (38.0 points per game), and topped the 30-point park in 11 of 12 regular-season games.

Prior to his coaching career, Casey had a seven-year (2009-15) playing career in the NFL as a tight end/fullback. He was originally a fifth-round draft pick of the Texans in 2009, and played four seasons (2009-12) with Houston before later stints with the Philadelphia Eagles ('13-14) and Denver Broncos ('15).

Casey played collegiately at Rice University in Houston, where he had a record-setting career as a tight end in just two seasons (2007-08). Casey left the program with school records for receptions in a season, receiving yards in a season and receiving yards in a game. He earned Freshman All-America honors in 2007, and first-team All-Conference USA and CoSIDA Academic All-American honors in 2008. He was also named the 2008 recipient of Rice's James W. Glanville Award, presented annually to the player who has achieved excellence in athletics, academics and integrity.

Prior to his time at Rice, Casey was drafted by the Chicago White Sox in the seventh round of the 2003 Major League Baseball Draft. He spent three seasons with the White Sox organization as a pitcher, before enrolling at Rice and pursuing football.

Casey was born on Sept. 22, 1984, in Fort Worth, Texas, but was raised in nearby Azle, Texas. He attended Azle High School, where he was a standout quarterback on the football team and pitcher on the baseball team.

Casey and his wife, Kylie, have two sons, Cannon and Knox.

Playing and coaching history: 2007-08—Played tight end at Rice. 2009-12—Played tight end, Houston Texans. 2013-14—Played tight end with Philadelphia Eagles. 2015—Played tight end with Denver Broncos. 2016—18—Assistant coach (AC), University of Houston. 2019-present—AC, Cincinnati Bengals.

GERALD CHATMAN

DEFENSIVE ASSISTANT



Gerald Chatman in 2020 enters his second season in Cincinnati, and second season as a full-time NFL coach. He will again serve as a defensive assistant, primarily assisting with the team's defensive ends and outside linebackers.

Chatman previously worked with the Bengals as a coaching intern in the Bill Walsh NFL Minority Coaching Fellowship program during OTAs and minicamp in 2018. He also worked as an offseason coaching intern with the Denver Broncos (2016) and Green Bay Packers ('15).

Last year, Chatman helped the Bengals' defensive

line improve significantly as the season progressed. Cincinnati notched 11 more sacks in the second half of 2019 compared to the first eight games. The defense also allowed 84.1 fewer yards per game the second half of the season, including 57.5 fewer rushing yards. Additionally, under Chatman's guidance, DT Geno Atkins earned his eighth Pro Bowl nomination.

Prior to his time with the Bengals, Chatman spent nine years in the college coaching ranks. He spent 2017-18 at Tennessee State University, where he worked as defensive ends/linebackers coach in 2017, and then added duties as special teams coordinator for the '18 season.

In 2018, Chatman helped three special teams players to all-conference honors, including Ohio Valley special teams player of the year Chris Rowland, who averaged 13.0 yards per punt return. He also helped DE Mekhi Brown to second-team all-conference honors, after posting 6.5 tackles for losses and four sacks.

In 2017, his first at Tennessee State, he helped guide the Tigers' defense to average yields of just 19.6 points and 278.5 yards per game, good for a No. 7 FCS ranking in total defense.

Prior to his time at Tennessee State, Chatman spent one season (2016) as defensive line coach at Elon University.

In 2015, Chatman was a graduate assistant at Texas A&M University, where he worked primarily with the defensive line. He helped the Aggies to an 8-5 record, and guided DE Myles Garrett to All-SEC and All-America honors. Chatman was also selected to participate in the NFL-NCAA Coaches Academy.

Chatman spent the 2014 season as defensive line coach and assistant recruiting coordinator at Butler University, where his defensive line played a key role in the Bulldogs leading the Pioneer Football League in rushing defense and ranking second in sacks.

From 2012-13, Chatman worked as a defensive graduate assistant at Ball State University, and helped guide the program to consecutive bowl games. He also helped oversee the development of Cardinals DE Jonathan Newsome, who earned first-team All-Mid-American Conference honors and later was selected in the fifth round of the 2014 NFL draft.

Chatman started his coaching career at his alma mater, the University of Wisconsin-Oshkosh, where he served as defensive line coach from 2010-11. Prior to his time on the coaching staff, Chatman was a defensive lineman at Wisconsin-Oshkosh from 2006-10.

Chatman was born June 18, 1988, in Milwaukee, Wisc. He holds a bachelor's degree in educational leadership and human service from Wisconsin-Oshkosh, and a master's degree in adult and community education from Ball State. Chatman and his wife, Lauren, have two girls — Kinley and Amelia.

Playing and coaching history: 2006-10—Played defensive tackle at Wisconsin-Oshkosh. 2010-11—Assistant coach (AC), Wisconsin-Oshkosh. 2012-13—Graduate assistant coach, Ball State. 2014—AC, Butler. 2015—Graduate assistant coach, Texas A&M. 2016—AC, Elon. 2017-18—AC, Tennessee State. 2019-present—AC, Cincinnati Bengals.

MARK DUFFNER

SENIOR DEFENSIVE ASSISTANT



A Bengals assistant from 1997-2002, Mark Duffner returned to Cincinnati's coaching staff in '19 as senior defensive assistant. He now is in his 24th season as an NFL coach, and eighth with the Bengals' staff. Prior to his time in the NFL, Duffner coached 22 years in the college ranks, including 11 as a head coach.

Last season, Duffner helped guide the defense to one of the most significant late-season turnarounds in team history. Cincinnati notched 11 more sacks in the second half of 2019 compared to the first eight games, and allowed 84.1 fewer yards per game, including 57.5

fewer rushing yards and 26.6 fewer passing yards. Opposing QBs completed just 59.3 percent of their passes against the Bengals the second half of the season, compared to 64.3 percent over the first eight games.

Duffner spent 2016-18 with the Tampa Bay Buccaneers as linebackers coach, and served the last 11 games of 2018 as the Bucs' interim defensive coordinator after mid-season coaching staff changes. Over those 11 contests, Duffner's defense improved its yards allowed per game from 439.8 to 357.7, despite losing several defenders to injuries.

Under Duffner's guidance in 2017, Alexander earned his first trip to the Pro Bowl, and LB Lavonte David led the team in tackles and had five forced fumbles (second-most in the NFL) and a league-high five fumble recoveries.

From 2014-15, Duffner served as linebackers coach for the Miami Dolphins. There, he worked alongside several current Bengals coaches, including head coach Zac Taylor and defensive coordinator Lou Anarumo.

Prior to his time with Miami, Duffner spent eight seasons (2006-13) as linebackers coach with the Jacksonville Jaguars. Under Duffner in 2013, LB Paul Posluszny became the Jags' first LB to earn a Pro Bowl nod in 14 seasons.

Duffner was named in 2014 as the top Jacksonville assistant coach by the Florida Times-Union on the All-20th Anniversary Jaguars Team. He also twice was voted by fans as Buccaneers Coach of the Year (in both 2017 and '18) as part of Tampa Bay's local PewterCast Awards.

From 2003-05, Duffner was linebackers coach for the Green Bay Packers, where he was instrumental in developing first-round draft pick Nick Barnett, who led the team in tackles in each of his three years under Duffner.

Duffner broke into the NFL coaching ranks with the Bengals from 1997-2002. He spent his first four seasons (1997-2000) as LBs coach, before moving to defensive coordinator for two seasons ('01-02). In 2001, the Bengals' defense allowed the fewest points (309) by a Cincinnati defense since 1989, and the fewest yards per game (302.0) since 1983. In addition, the 2001 defense set a single-season team record for sacks (48) that stood for 11 seasons.

At the college level, Duffner compiled an 80-40-1 record as a head coach for both the University of Maryland (1992-96) and The College of the Holy Cross (1986-91). With the Terrapins, Duffner helped the program return to the national rankings in 1995 for the first time in nine seasons. As head coach at Holy Cross, the Crusaders won five Patriot League championships, four Lambert Cups and four ECAC Team of the Year awards. Duffner's team also earned the No. 1 ranking in the final 1987 NCAA Division I-AA poll. He was named Patriot League Coach of the Year four times, while also earning National Coach of the Year honors in 1987 and '91. Duffner's .917 winning percentage (60-5-1) was the best in school and Patriot League history when he left the program. He was inducted into The College of Holy Cross Hall of Fame in 2008.

Duffner began his coaching career as a graduate assistant at Ohio State under Woody Hayes from 1975-76 while he earned a master's degree. He then served as defensive coordinator at the University of Cincinnati from 1977-80.

Duffner was born July 19, 1953, in Annandale, Va.. He played college football at William & Mary from '72-74 (inducted into school's hall of fame in '90). He and his wife, Kathy, have two daughters, Christina and Carolyn, and one son, John, as well as three granddaughters (Camilla, Ava and Aria) and one grandson (Jackson).

Playing and coaching history: 1971-74—Played defensive line at William & Mary. 1975-76—Graduate assistant coach, Ohio State. 1977-80—Defensive coordinator, University of Cincinnati. 1981-85—Defensive coordinator and recruiting coordinator, Holy Cross. 1986-91—Head coach, Holy Cross. 1992-96—Head coach, Maryland. 1997-2000—Assistant coach (AC), Bengals. 2001-02—Defensive coordinator, Bengals. 2003-05—AC, Green Bay Packers. 2006-13—AC, Jacksonville Jaguars. 2014-15—AC, Miami Dolphins. 2016-18—AC, Tampa Bay Buccaneers (interim defensive coordinator for final 11 games of '18). 2019-present—AC, Bengals.

NICK EASON

DEFENSIVE LINE



Nick Eason in 2019 enters his sixth season as an NFL coach, and his second in Cincinnati. He will again serve as the Bengals' defensive line coach, a position he knows well from his 10 seasons (2003-12) as an NFL nose tackle.

Last season, Eason helped the Bengals' defensive line improve significantly as the season progressed. Cincinnati notched 11 more sacks in the second half of 2019 compared to the first eight games. The defense also allowed 84.1 fewer yards per game the second half of the season, including 57.5 fewer rushing yards.

Additionally, under Eason's guidance, DT Geno Atkins earned his eighth Pro Bowl nomination.

Eason spent 2014-17 with the Tennessee Titans, serving his first two seasons as assistant defensive line coach before moving up to the defensive line coach role for his final two years.

In his two seasons (2016-17) as Tennessee's defensive line coach, Eason's units played a central role on Titans defenses that ranked among the best in the NFL against the run. Tennessee's defensive line was led by star DT Jurrell Casey, who in his two seasons under Eason totaled 11 sacks, 37 QB hits and earned two Pro Bowl nominations.

In 2017, Tennessee's defensive line ranked fourth in the NFL against the run, allowing an average of just 88.8 yards per game. In 2016, Eason's first as defensive line coach, the Titans allowed just 88.3 rushing yards per game, and their No. 2 league rank against the run was the team's highest in 14 seasons.

In 2015, Eason helped guide Casey to a team-high seven sacks, 28 QB pressures and his first-career Pro Bowl invite. Eason also aided in the development of DE DaQuan Jones and NT Al Woods, who both emerged as quality starters and matched or bettered their career-best numbers in all categories.

In 2014, Eason's first as a full-time NFL coach, he helped oversee Tennessee's defensive transition from a 4-3 to a 3-4 front. He also helped Casey continue his ascent into one of the NFL's best interior defensive linemen, as he posted 86 tackles, including 13 for losses, and 27 QB pressures. Eason also guided NT Sammie Hill to career-highs in tackles (47), sacks (3.0), tackles for losses (seven) and QB pressures (8).

Eason's first coaching assignment after his playing days came in 2013, when he was an intern coach with the Cleveland Browns.

As a player, Eason saw action in 117 games over 10 seasons (2003-12) with the Browns, Pittsburgh Steelers and Arizona Cardinals. He finished his playing career with the Cardinals, where he spent two seasons (2011-12), appeared in 32 games and registered two sacks. Prior to his time with Arizona, Eason spent four seasons (2007-10) with the Steelers and helped the team to two Super Bowl appearances, including a victory in Super Bowl XLIII in the '08 season.

Eason was originally a fourth-round selection by the Denver Broncos in the 2003 NFL Draft, but he spent his rookie season on Reserve/Injured after suffering an Achilles injury during training camp. The following season, Eason reemerged on the Broncos' active roster before being waived and signed by the Browns, with whom he played for three seasons (2004-06).

Eason was born May 29, 1980, in Lyons, Ga. He went on to play college football at Clemson University, where he starred on the defensive line and became the first football player in school history to graduate with two years of eligibility remaining, earning his degree in sociology in August 2001. In 2008, he earned his master's degree in human resources. Eason played in 47 games with 35 starts for the Tigers, and recorded 15 sacks and 30 tackles for losses. He earned first-team All-ACC honors as a senior defensive tackle.

Playing and coaching history: 1998-2002—Played defensive lineman at Clemson. 2003-04—Played defensive tackle with Denver Broncos. 2004-06—Played defensive tackle with Cleveland Browns. 2007-10—Played defensive tackle with Pittsburgh Steelers. 2011-12—Played defensive tackle with Arizona Cardinals. 2013—Intern coach, Cleveland Browns. 2014-17—Assistant coach (AC), Tennessee Titans. 2019-present—AC, Cincinnati Bengals.

AL GOLDEN



Golden is in his first season as a Bengals coach, and brings with him 27 years of coaching experience, including 23 in the college ranks and four in the NFL. Ten of his seasons coaching in college came as a head coach, leading the University of Miami (Fla.) and Temple University. And while he played tight end at Penn State, much of his coaching background and success has come on the defensive side of the ball, specifically with linebackers.

Golden spent the last four seasons (2016-19) as an assistant with the Detroit Lions. He was tight ends coach

his first two seasons in Detroit, before moving to linebackers coach for his final two seasons. As the Lions' linebackers coach, Golden helped continue the development of 2017 first-round pick Jarrad Davis, who in his first season under Golden set career-highs in tackles (100), sacks (six), tackles for loses (10) and passes defensed (five). Davis and the rest of the Lions' linebackers helped key a massive defensive turnaround that saw the team rank 10th in the NFL in total defense, a 17-spot improvement over 2017, and 10th in rush defense, up eight spots from '17. During his time as tight ends coach, he aided in the development of Eric Ebron, who topped 50 receptions and 500 receiving yards in both of his seasons under Golden.

Prior to his time in Detroit, Golden coached in the college ranks for 23 seasons, including 10 as a head coach — Temple University from 2006-10, and Miami (Fla.) from '11-15. He won numerous awards during his time as a head coach, including 2009 MAC Coach of the Year while at Temple, and the 2013 Lombardi Award for Excellence in Coaching while at Miami.

While at Miami, Golden led his teams to bowl games in each of his five seasons. In 2012, Golden's second season at Miami, the Hurricanes won the ACC's Coastal Division championship, despite the program undergoing an NCAA investigation for violations that occurred prior to his arrival.

Golden's first head coaching assignment came at Temple, where he sparked one of the greatest turnarounds in college football history. Golden led the Owls to winning records in each of his last two seasons, after the school had achieved just two total winning seasons over its previous 26 years. His 2009 Temple squad finished 9-4 and tied for the MAC East Division title (7-1 record), earning a spot in the EagleBank Bowl, which was Temple's first bowl game since 1979 and only the third in the program's 112 years of existence. The team's nine wins in 2009 were also the second most in school history (program started in 1894).

From 2001-05, Golden served as defensive coordinator at the University of Virginia, under head coach Al Groh. At the time he was hired in 2001, Golden was the youngest defensive coordinator in FBS (formerly Division I-A). He worked closely with the Cavaliers' inside linebackers from 2001-04, and the defensive backfield in '05.

Prior to his tenure at Virginia, Golden was the linebackers coach and recruiting coordinator at his alma mater, Penn State, in 2000. He spent the previous three seasons (1997-99) as the linebackers coach at Boston College, after beginning his college coaching career as a graduate assistant at Virginia from '94-96.

Golden launched his coaching career in 1993, as offensive coordinator at his alma mater, Red Bank (N.J.) Catholic High School.

Prior to his coaching career, Golden was a three-year letter winner and two-year starter at tight end at Penn State. He was the 1991 recipient of Penn State's Ridge Riley Award, given annually to a football player who displays excellence in scholarship, sportsmanship, friendship and leadership. He also served as team captain of former head coach Joe Paterno's 1992 Nittany Lion squad that won the Fiesta Bowl. After graduating, he spent one year in the NFL with the New England Patriots, before turning his attention to coaching.

Golden was born July 4, 1969, in Colts Neck, N.J. He went on to star at Red Bank (N.J.) Catholic High, and was inducted into the Jersey Shore Sports Hall of Fame in 2004. He earned his undergraduate degree in pre-law from Penn State in 1991, and then received his master's in sports psychology from Virginia in '96. Golden and his wife, Kelly, have three children — son A.J., and daughters Addison and Grace.

Playing and coaching history: 1988-91—Played tight end at Penn State. 1992—Played tight end with New England Patriots. 1993—Assistant coach (AC) in New Jersey high school ranks. 1994-96—Graduate assistant, Virginia. 1997-99—AC, Boston College. 2000—AC, Penn State. 2001-05—Defensive coordinator, Virginia. 2006-10—Head coach, Temple. 2011-15—Head coach, Miami (Fla.). 2016-19—AC, Detroit Lions. 2020—AC, Cincinnati Bengals.

TODD HUNT

ASSISTANT STRENGTH AND CONDITIONING



Todd Hunt enters his second season as a Bengals and NFL coach, after joining Cincinnati in 2019 as assistant strength and conditioning coach.

Last season, Hunt helped power a Bengals strength and conditioning program that guided Cincinnati to a late-season surge, with vast improvements on both offense and defense the second half of the year. Offensively, the Bengals averaged 70.6 more rushing yards per game in the second half of the season (130.1) compared to the first (59.5). The team's average rushing yards per attempt also jumped 1.26 yards (3.17 to 4.43)

over the final eight games, and it allowed 10 fewer sacks. Defensively, Cincinnati notched 11 more sacks the second half of the year, and allowed 84.1 fewer yards per game (57.5 fewer rushing, 26.6 fewer passing yards). Opposing QBs completed just 59.3 percent of their passes against the Bengals the second half of the season, compared to 64.3 percent over the first eight games.

Hunt joined the Bengals after spending the 2018 season at the University of Illinois, where he served as assistant strength coach for the football team. At Illinois, Hunt worked under Bengals head strength and conditioning coach Joey Boese and alongside fellow Bengals strength and conditioning assistant Garrett Swanson.

In 2018, Hunt and the Illini strength and conditioning staff helped mold one of the Big Ten Conference's most dominant rushing attacks. The team averaged 244.2 yards per game on the ground (second in the Big Ten), and RB Reggie Corbin led the conference in yards per attempt (8.5) en route to third-team All-Big Ten honors.

Prior to his time at Illinois, Hunt served as a graduate assistant at his alma mater, Fresno State University, from 2016-17 and worked with the Bulldogs' defensive linemen.

Prior to coaching, Hunt was a standout defensive end at Fresno State from 2012-15 (redshirted in '11). He played in 47 career games for the Bulldogs, with 27 starts, and recorded 136 tackles, including 17 for losses and 7.5 sacks. He served as a team captain as a senior in 2015, and he also was the recipient of the team's outstanding lineman of the year award for defense. Over his playing career, Hunt helped lead the Bulldogs to two Mountain West Conference championships (2012 and '13) and a MWC West Division title in 2014.

Hunt was born on Feb. 11, 1992, in Stamford, Conn. As a high school senior, he moved to Southern California and attended Mater Dei High School (Santa Ana, Calif.), where he was an Orange County All-Star at defensive end. Hunt holds a degree in criminology from Fresno State, which he earned in 2015.

Playing and coaching history: 2012-15—Played defensive end at Fresno State. 2016-17—Graduate assistant coach, Fresno State. 2018—Assistant coach (AC), Illinois. 2019-present—AC, Cincinnati Bengals.

STEVE JACKSON SECONDARY/CORNERBACKS



Steve Jackson enters his first season as an assistant with the Bengals, and will help lead the team's secondary. He will have a specific focus on the cornerbacks. This will be Jackson's 17th season as an NFL coach, after spending nine previous seasons as a player in the league.

Jackson spent the last two seasons (2018-19) with the N.Y. Jets, where he served as the team's assistant defensive backs coach. During his two seasons with the Jets DBs, he helped guide S Jamal Adams to consecutive Pro Bowl appearances and first-team AP

All-Pro nods. Adams also led the Jets in tackles in both seasons, and was voted by his teammates both years as the Curtis Martin Team Most Valuable Player.

Prior to his time with the Jets, Jackson spent two seasons (2016-17) with the Tennessee Titans as the team's assistant secondary coach. In 2017, he helped guide S Kevin Byard, a third-round selection in '16, to a standout season that included eight INTs (tied for NFL lead), a Pro Bowl nod and first-team All-Pro honors. Additionally, Jackson aided in the development of CB Adoree' Jackson, Tennessee's first-round selection in 2017, who was thrust into immediate action as a full-time starter and ended his rookie season with a team-high 17 passes defensed and three FFs (tied for team lead).

Jackson served as assistant secondary coach for one season (2013) with the Detroit Lions, after spending eight years ('04-11) with the Washington Redskins as safeties coach (also added the title of defensive passing game coordinator from '06-09). His time in Washington was perhaps best known for his work as the position coach for the late Sean Taylor, a 2004 Redskins first-round pick who became one of the NFL's top defensive players before dying tragically in '07. Jackson was safeties coach for all four of Taylor's NFL seasons, overseeing a rapid development that earned Taylor first-team AP All-Pro and Pro Bowl honors before his untimely death at age 24.

Jackson began his NFL coaching career from 2001-03 with the Buffalo Bills, where he served as safeties coach, with an added focus on the team's third-down defense.

Prior to his coaching career, Jackson played safety in the NFL for nine seasons (1991-99), all of which were with the Houston Oilers/Tennessee Titans. He entered the league as a third-round draft choice of the Oilers in 1991, and went on to post 14 career INTs and nine sacks. In his final season, he helped the Titans to an AFC Championship and concluded his career in Super Bowl XXXIV.

Before the NFL, Jackson was a four-year starter at Purdue University. As a senior, he earned All-American honors and was named semifinalist for the Jim Thorpe Award, given annually to the nation's top defensive back.

Jackson was born April 8, 1969, in Houston, Texas, and went on to attend Klein Forest High School in Houston. He has a daughter, Dominique, and a son, Stephen.

Playing and coaching history: 1987-90—Played safety at Purdue. 1991-99—Played safety with Houston Oilers/Tennessee Titans. 2001-03—Assistant coach (AC), Buffalo Bills. 2004-11—AC, Washington Redskins. 2013—AC, Detroit Lions. 2016-17—AC, Tennessee Titans. 2018-19—AC, N.Y. Jets. 2020—AC, Cincinnati Bengals.

JORDAN KOVACS

DEFENSIVE QUALITY CONTROL



A former NFL safety who was in the league as recently as 2016, Jordan Kovacs now enters his second season as a Bengals and NFL coach. He will again serve as a defensive quality control coach, with a specific focus on the linebackers.

Last season, Kovacs and the defensive staff keyed one of the most substantial defensive turnarounds in team history. Cincinnati notched 11 more sacks in the second half of 2019 compared to the first eight games, and allowed 84.1 fewer yards per game, including 57.5 fewer rushing yards and 26.6 fewer passing yards.

Opposing QBs completed just 59.3 percent of their passes against the Bengals the second half of the season, compared to 64.3 percent over the first eight games.

Kovacs joined the Bengals in 2019, after spending two seasons working for the football program at his alma mater, the University of Michigan. In 2018, Kovacs was a defensive graduate assistant with a focus on the defensive line, and he helped the Wolverines finish second in the nation in both total defense (275.2 yards per game) and pass defense (147.8). Kovacs' work with Michigan's defensive line helped guide DEs Rashan Gary and Chase Winovich to first-team All-Big Ten honors. Winovich also won Michigan's Bo Schembechler Most Valuable Player award.

In 2017, Kovacs was a coaching intern at Michigan with the defense and special teams. His work with the defense helped the Wolverines lead the nation in both passing defense and third-down conversion percentage allowed. Michigan was the only team in the country in 2017 to hold five opponents to fewer than 200 yards of total offense, something only three other schools accomplished as many as four times that season. No other Big Ten school had accomplished that feat in the previous 20 years. Eleven of 13 opponents were held under 200 yards passing as well.

Prior to his coaching career, Kovacs played safety for the Miami Dolphins for parts of three seasons (2013-15), after originally signing with the team as a college free agent in '13. He played in 28 career games for the Dolphins, and totaled 10 tackles and a sack. Kovacs also spent time briefly on the Philadelphia Eagles' practice squad in 2014, and with the Kansas City Chiefs and L.A. Rams during the 2016 preseason.

In college, Kovacs had a standout career as a safety at Michigan from 2009-12, after originally joining the program as a walk-on in '08. He was a four-year letter winner and four-year starter for the Wolverines, appearing in 50 total games with 46 starts. Kovacs became just the 15th player in school history to record 300 career tackles, and left the program ranked 12th all-time in that category (331).

As a senior in 2012, Kovacs earned Michigan's Bo Schembechler Most Valuable Player Award, as well as second-team All-Big Ten honors. He was also a finalist for the Burlsworth Trophy, presented annually to the top FBS college football player who began their career as a walk-on. Kovacs was named All-Big Ten honorable mention in 2010 and '11, and was an Academic All-Big Ten selection in '11 and '12.

Kovacs was born June 12, 1990, in Curtice, Ohio, outside of Toledo. He graduated from Michigan in 2012 with a degree in kinesiology. He and his wife, Kat, live in Cincinnati.

Playing and coaching history: 2009-12—Played safety, Michigan. **2013-15**—Played safety, Miami Dolphins. **2017**—Coaching intern, Michigan. **2018**—Graduate assistant coach, Michigan. **2019-present**—Assistant coach, Cincinnati Bengals.

BRAD KRAGTHORPE

OFFENSIVE ASSISTANT



Brad Kragthorpe in 2020 enters his second Bengals and NFL season, and will again serve as offensive assistant, primarily assisting with the quarterbacks.

This year, Kragthorpe will help usher Joe Burrow, the No. 1 overall pick in April's draft, into the starting quarterback role. Kragthorpe brings unique perspective as the only coach on the Bengals' staff to have previously worked with Burrow. The two were together at LSU in 2018, when Kragthorpe was an offensive analyst and Burrow was in his first season with the Tigers after transferring from Ohio State. Kragthorpe

helped Burrow, who could not practice with the LSU team until July, with his fast-tracked transition into the Tigers' offense. Burrow then went on to be named team captain in preseason camp, start all 13 games and lead the Tigers to a 10-3 record. He tossed 16 TDs to just five INTs (fewest by a starting QB in the SEC) in 2018, paving the way for a plus-12 turnover differential, the seventh-best in the country.

Last season, Kragthorpe and the Bengals' offensive staff helped key a massive offensive turnaround over the final eight games of the season. The Bengals averaged 70.6 more rushing yards per game in the second half of the season (130.1) than the first (59.5), and their average rushing yards per attempt jumped 1.26 yards (3.17 to 4.43) over the the same span. Cincinnati's pass-blocking effort also showed substantial improvement, allowing 10 fewer sacks over the final eight games compared to the first eight.

Prior to his time at LSU, Kragthorpe spent two seasons as an offensive graduate assistant coach at Utah State University from 2016-17. He worked with the Aggies' wide receivers and assisted with scouting reports.

Before entering the coaching ranks, Kragthorpe was a college quarterback. He opened his collegiate career at Idaho State in 2011 (did not play), and then transferred to Louisiana State for his final three years of eligibility. After sitting out the 2012 season at LSU due to NCAA transfer rules, he served as a reserve QB for the Tigers from 2013-15 and appeared in 25 career games. Kragthorpe served as the Tigers' primary holder on placekicks for his final two seasons, and in 2015 was part of one of college football's signature plays when, on a fake FG attempt against rival Florida, he threw a backward pass to K Trent Dominigue, who then raced 16 yards for what proved to be the game-winning score in a 28-21 LSU win.

Kragthorpe was born March 2, 1992, in Flagstaff, Ariz. He attended Holland High School in Tulsa, Okla., where he was a standout in both football and baseball. His grandfather, Dave Kragthorpe, was a college head coach at South Dakota State (1969), Idaho State ('80-82) and Oregon State ('85-90). At Idaho State in 1981, Dave Kragthorpe was head coach during former Bengals head coach Marvin Lewis' first season as a football coach (Lewis coached the team's linebackers), and the pair helped lead ISU to a 12-1 finish and Division I-AA National Title.

Playing and coaching history: 2011—Played quarterback, Idaho State. **2012-15**—Played quarterback, Louisiana State. **2016-17**—Graduate assistant coach, Utah State. **2018**—Assistant coach (AC), Louisiana State. **2019**—present—AC, Cincinnati Bengals.

ROBERT LIVINGSTON

SECONDARY/SAFETIES



Robert Livingston, a former Bengals scout, is in his sixth season on the coaching staff in 2020. This will be Livingston's fifth season with the title of secondary coach, and his third with a specific focus on the Bengals' safeties.

Last season, Livingston and the secondary helped the defense to a significant turnaround over the final eight games. The secondary held opposing QBs to just a 59.3 completion percentage the second half of the season, down from 64.3 percent the first eight games. The defense also yielded 84.1 fewer yards per game the

final eight games, and the coverage helped the pass rush notch 11 more sacks.

In 2016, Livingston helped spur the development of rookie S Jessie Bates III, who started all 16 games, recorded three interceptions (including one pick-six), and became only the sixth rookie ever to lead the Bengals in tackles (111). Livingston also guided veteran S Shawn Williams to his most productive season as a pro. Williams started all 16 games, finished second on the team in tackles (108) and had a team-high five INTs, including a 58-yard pick-six.

In 2017, the Bengals' secondary played a key role in the defense ranking eighth in the NFL against the pass (211.2 yards per game) and sixth in fewest yards per play (5.0). It also played a significant role in helping the Bengals rank sixth in the NFL in red-zone defense, allowing TDs on only 46.4 percent of trips inside the 20-yard line.

Livingston helped the 2016 Bengals' secondary finish just one short of the NFL interceptions lead, with 17, and DBs had 13 of the team's 17 picks. The defense also held opponents to the fifth-lowest passer rating in the NFL (83.1), and Cincinnati yielded just 17.4 points per game (second in the NFL).

In 2015, Livingston did on-field work with the defensive secondary, while working in defensive quality control and also as a special teams assistant. His defensive efforts helped the Bengals to a No. 2 NFL rank in fewest points allowed, at 17.4 per game. It was the highest NFL scoring-defense ranking in franchise history.

The 2015 Bengals also had 21 INTs (third in the NFL), including 17 by defensive backs, and allowed the second-fewest TD passes in the NFL (18). Two Bengals DBs — S Reggie Nelson and CB Adam Jones — were selections for the 2015 season's Pro Bowl.

From 2012-14, Livingston worked as a Bengals scout, covering the southeast — primarily the Southeastern and Atlantic Coast conferences — and had a role in evaluating defensive backs from across the nation.

Livingston came to the Bengals from Vanderbilt University, where he served in 2011 as defensive quality control coach. He was on the Furman University football staff in 2010.

At Vanderbilt, Livingston coached two defensive backs who made the NFL (CB Casey Hayward and S Sean Richardson). At Furman, Livingston's primary coaching duties were with safeties.

A native of Hendersonville, N.C., Livingston was a two-time Athlete of the Year at Hendersonville High School. He played free safety at the College of William & Mary from 2007-09, contributing to one of the top defensive units in the NCAA's FCS ranks. He graduated from William & Mary with a degree in kinesiology.

Livingston and his wife, Tricia, have a son, Luke, and two daughters, Emma and Savannah.

Playing and coaching/scouting history: 2007-09—Played safety, William & Mary. **2010**—Assistant coach (AC), Furman. **2011**—AC, Vanderbilt. **2012-14**—Scout, Cincinnati Bengals. **2015-present**—AC, Bengals.

BEN MARTIN

ASSISTANT OFFENSIVE LINE



Ben Martin in 2020 enters his second season with the Bengals, and fourth as an NFL coach, and he will again serve as assistant offensive line coach.

Last season, Martin helped steer the offensive line through significant injuries and absences. Rookie first-round pick Jonah Williams, who had been slated to start at LOT, missed the entire due to a shoulder injury in June, and then his backup, OT Cordy Glenn, did not play until November due to injury and a suspension.

But despite being forced to use eight different starting line combinations throughout the season, Martin

and offensive line coach Jim Turner found production and consistency late in the year. The line allowed 10 fewer sacks the second half of the season, compared to the first, and helped the team's rushing averages jump by 59.5 yards per game and 1.26 yards per attempt over the same span.

Prior to his time with the Bengals, Martin spent three seasons (2016-18) coaching in the college ranks. In 2018, he served as offensive line coach at Bryant University, and helped the Bulldogs to an average of 157 rush yards per game and 32.5 points per game.

From 2016-17, Martin served as offensive coordinator and recruiting coordinator at Division III Union (N.Y.) College. Martin oversaw an offense that improved its rushing average from 107 yards per game his first season to 196.8 his second season, an improvement of 142 spots nationally in rushing offense.

From 2014-15, Martin served as offensive assistant with the Miami Dolphins, where he worked alongside Bengals head coach Zac Taylor, who was Miami's quarterbacks coach. Martin worked primarily with the offensive line, and helped C Mike Pouncey to Pro Bowl nominations in both of his years with the team.

In 2015, Martin helped guide a Dolphins offensive line whose blocking effort helped QB Ryan Tannehill to 4208 passing yards (ninth in the NFL), and RB Lamar Miller to eight rushing TDs.

In 2014, Martin assisted with an offensive line that helped produce 361 first downs, tied for the second-most in Dolphins history. The line opened up holes for Miller, who surpassed the 1000-yard rushing mark (1099) for the first time in his career, and helped protect QB Ryan Tannehill on his way to passing for 4045 yards, the most for a Dolphins QB since Dan Marino's 4453 in 1994. It was the first time in franchise history that the team had a 1000-yard rusher and 4000-yard passer in the same season. Additionally, in Week 17 vs. the N.Y. Jets, the offensive line sprung Miller for a 97-yard touchdown run, a new franchise record and the third-longest run in NFL history.

Martin spent the 2013 season as offensive line/run game coordinator at Wagner College, and the '12 season as running backs coach at Princeton University. At Princeton, Martin oversaw a Tigers ground attack that topped 100 rushing yards in nine of the team's 10 games.

From 2010-11, Martin served as offensive quality control coach at Texas A&M, where he worked alongside both Taylor and Turner, and helped guide the Aggies to a Big 12 South Division title in '10.

Prior to his time at Texas A&M, Martin served as run game/recruiting coordinator at Merrimack (Mass.) College from 2008-09. He helped guide the 2009 Warriors offense to top-five Division II rankings in total yards per game (482.6) and rushing yards per game (251.6), while allowing conference-low 11 sacks in 10 contests.

Martin began his coaching career in 2007 as offensive line/tight ends coach at Curry (Mass.) College, where he helped the offense to averages of 36.5 points, 206.4 rushing yards and 416.9 total yards per game.

As a player, Martin was a standout offensive lineman at Trinity College in Connecticut, where he helped the Bantams compile a 31-1 record while winning three conference titles prior to his 2005 graduation.

Martin was born May 3, 1983, in Boston, Mass., and later attended St. John's Preparatory School in nearby Danvers, Mass. He and his wife, Joanna, have one son, MacGregor, and one daughter, Harriette.

Playing and coaching history: 2001-05—Played offensive lineman, Trinity (CT) College. 2007—Assistant coach (AC), Curry (Mass.) College. 2008-09—Merrimack (Mass.) College. 2010-11—AC, Texas A&M. 2012—AC, Princeton. 2013—AC, Wagner (N.Y.) College. 2014-15—AC, Miami Dolphins. 2016-17—AC, Union (N.Y.) College. 2018—AC, Bryant. 2019-present—AC, Cincinnati Bengals.

DAN PITCHER QUARTERBACKS



Dan Pitcher, who is in his ninth season overall in the NFL and his fifth as an assistant coach with the Bengals, is considered by many to be one of the top young offensive minds on Cincinnati's staff. He has earned promotions in each of the last two seasons, and this year will serve as quarterbacks coach.

This season, Pitcher will be charged with one of the most important and highly anticipated projects in team history — the development of No. 1 overall pick Joe Burrow. The Heisman-winner, national champion and owner of numerous NCAA records now returns to his

native Ohio as the Bengals' starting QB, and brings with high expectations after a brilliant college career. Pitcher will be charged with fast-tracking Burrow's transition into Cincinnati's offense, which will also feature receiving targets A.J. Green, Tyler Boyd, John Ross II, Tee Higgins, Drew Sample and C.J. Uzomah.

Last year, Pitcher held the title of assistant quarterbacks coach, and was also charged with leading the team's game clock management efforts. He spent the 2018 season as an offensive assistant with a focus on QBs, after spending '16-17 as an offensive assistant with a focus on WRs.

In each of the last two seasons — 2018-19 — Pitcher has helped guide Bengals QBs through a transition into new offensive schemes. In addition to Andy Dalton, the team's regular starter at QB over that span, Pitcher helped Jeff Driskel and Ryan Finley as they both so their first NFL action and were thrust into the starting role.

Last season, Cincinnati's late-season QB play keyed an offensive turnaround and helped the team's top four healthy WRs — Tyler Boyd, Alex Erickson, John Ross III and Auden Tate — post career high in both receptions and receiving yards.

In 2018, Pitcher guided Dalton to 21 TDs and an 89.6 passer rating through 11 games, before a thumb injury ended his season. The team then transitioned to Driskel, who tossed six TDs to just two INTs and posted an 82.2 rating, despite playing much or all of his time without WRs A.J. Green and Tyler Boyd and TEs Tyler Eifert and Tyler Kroft.

In 2017, while working with the Bengals' receivers, Pitcher helped guide Green to 1078 receiving yards and a Pro Bowl nod. He also aided in the development of Cincinnati's young receiving corps, with Boyd, Erickson and Ross.

In 2016, Pitcher's first year in Cincinnati, the Bengals looked to fill the void created by the departures of WRs Marvin Jones and Mohamed Sanu, who left in free agency prior to the season. Boyd, a rookie, and veteran free agent Brandon LaFell stepped in, combining for 118 catches for 1465 yards and seven TDs, outpacing the total of 98 catches and 1210 yards produced by Jones and Sanu in 2015, in what was considered their best combined year.

Prior to joining the Bengals, Pitcher spent four seasons in player personnel with the Indianapolis Colts. He served in 2014-15 as a pro scout, promoted to that position after working as a scouting assistant from '12-13.

With the Colts, Pitcher was part of a football operation that compiled a 41-23 regular-season record (.641), with three playoff berths, including two AFC South championships, and one trip to the AFC Championship Game. Pitcher was responsible for advance scouting reports on opponents, evaluation of free agents, monitoring rosters and evaluating players on other teams.

Pitcher began his post-playing career in 2012, coaching wide receivers at his alma mater, Cortland State, a part of New York's state university system. He spent 2009-11 as Cortland State's starting QB, and as a senior he was named a finalist for the prestigious Gagliardi Trophy, presented annually to the most outstanding Division III football player.

Pitcher was born in Cortland, N.Y. on Jan. 13, 1987, and lives in Cincinnati with his wife, Marissa. He graduated from Cortland State with a bachelor's degree in psychology in 2010, and he earned a master's degree in sport management in '11.

Playing, scouting and coaching history: 2008-11—Played QB at SUNY Cortland. **2012—**Assistant coach (AC), Cortland State. **2012-13—**Scouting assistant, Indianapolis Colts. **2014-15—**Pro scout, Indianapolis Colts. **2016-present—**AC, Bengals.

DARRIN SIMMONS ASSISTANT HEAD COACH/ SPECIAL TEAMS COORDINATOR



A valuable and proven veteran on the Bengals' coaching staff, Simmons is now in his 18th season with the team and stands as the longest-tenured coach on staff. Simmons has spent his entire Bengals term leading the special teams units, and for the last eight years has held the title of special teams coordinator. This season, he has added the role of assistant head coach.

Over his Bengals career, Simmons' work with the special teams units has helped re-write the team's record book. Simmons has guided P Kevin Huber to the

top spot in every career punting category, including attempts (843), yards (38,012), gross average (45.09), net average (40.00) and inside-20s (296). Under Simmons' direction, Huber has notched the top five seasons in team history for net average and inside-20s, and the top four seasons for gross average. Snapping to Huber for a majority of his career has been another Simmons protégé, LS Clark Harris, who entering 2020 has 1559 career snaps without an unplayable delivery.

Simmons' special teams units have also excelled in the return game. He's coached three of the Bengals' top four leaders in career punt return average and four of the team's top six leaders in career kickoff return average.

Last season, Simmons guided yet another exemplary season by the special teams units, which notched top-10 rankings in five major special teams categories. S Brandon Wilson, who was limited by injury to just eight games, finished with an NFL-best 31.3-yard average on kickoff returns (min. 20 attempts); his average, though, fell just .009 shy of the team record set by Jones in 2014. Simmons' coverage units last year again ranked among the best in the league, finishing third in average starting field position (26.4) and fourth in opponents' average starting field position (23.9).

His 2019 campaign followed an impressive '18, when the Bengals ranked seventh in punt return coverage (10.7), fifth in kickoff return average (24.9) and ninth in punt coverage (7.3 yards/return).

In 2017, Simmons helped Harris to his first-career Pro Bowl, after recording 143 snaps (89 punts, 54 placekicks) without an unplayable delivery. That followed a 2016 campaign in which Simmons guided Alex Erickson's unexpected rise from college free agent to the AFC kickoff return title (27.9 average).

In 2015, HB Cedric Peerman made the Pro Bowl as a kick coverage and return-unit performer. Peerman's 17 tackles tied for the Bengals' highest total since 2008, and helped Cincinnati to a No. 3 NFL ranking in opponents' average drive start on kickoffs (20.2 yard line).

Simmons guided Huber to the Pro Bowl in 2014, after he posted franchise records for gross (46.8) and net (42.1) average, re-setting club marks he already held. Also in '14, Simmons helped Jones to the NFL lead in kickoff return average, with a team-record mark of 31.26, along with a second-place finish in punt return average (12.0).

Simmons' Bengals special teams have shown a nose for the ball, forcing 27 fumbles in his 17 completed seasons. The 1.6 average comfortably outpaces the 1.0 norm for the nine seasons prior to his tenure.

Simmons entered the NFL in 1998 with the Baltimore Ravens, where he served as assistant special teams coach and assistant strength and conditioning coach. He then joined the Carolina Panthers, where he served in the same role from 1999-2002, before joining the Bengals in '03.

Simmons began his coaching career at the University of Kansas in 1996. He punted for Kansas from 1993-95, earning All-Big Eight honors his final year and helping the Jayhawks to a top-10 national ranking. Also as a senior, he won honors as an academic All-American.

Prior to playing for Kansas, Simmons was a punter and QB for Dodge City (Kan.) Community College, where in 1992 he led the nation's junior colleges in punting and was a first-team JUCO All-American.

Simmons earned a degree in sports management from Kansas in 1996.

Born April 9, 1973, in Elkhart, Kan., he graduated from Elkhart High School. He and his wife, Rhonda, have a daughter and two sons.

Playing and coaching history: 1991-92—Played quarterback and punter, Dodge City (Kan.) Community College. 1993-95—Played punter, Kansas. 1996—Graduate assistant coach, Kansas. 1997—Assistant coach (AC), University of Minnesota. 1998—AC, Baltimore Ravens. 1999-2002—AC, Carolina Panthers. 2003-12—AC, Cincinnati Bengals. 2013-present—Special teams coordinator, Bengals.

JEMAL SINGLETON RUNNING BACKS



Jemal Singleton in 2020 enters his second season with the Bengals, and fifth as an NFL coach. He will again serve as the Bengals' running backs coach, where he heads a room led by HB Joe Mixon, a two-time 1000-yard rusher.

Last season, Singleton helped Mixon to his second straight 1000-yard campaign. Mixon's 2020 campaign, though, will be remembered most for his massive turnaround — the third-year pro was the league's second-leading rusher (817 yards) over the final eight weeks, after totaling just 320 rushing yards over the first

eight weeks. The Bengals' ground game was a major part of the offense's second-half resurgence last season, as it averaged 70.6 more rushing yards per game in the second half of the season (130.1) than the first (59.5).

Prior to his time in Cincinnati, Singleton spent the 2018 season as running backs coach for the Oakland Raiders. Under his guidance, Raiders RB Jalen Richard stepped into an increased offensive role and tallied a career-high 68 catches, which tied for the team lead and were the fourth-most in a single season by a running back in team history.

From 2016-17, Singleton served as running backs coach for the Indianapolis Colts, where he guided RB Frank Gore to the first 1000-yard season by a Colts rusher in nine years. Gore in 2016 also became just the fourth running back in NFL history — and the first since John Riggins in 1984 — to top 1000 rushing yards at age 33 or older.

Singleton spent the 2015 season as special teams coordinator/running backs coach at the University of Arkansas, where he helped guide Razorbacks RB Alex Collins to career highs in every major rushing category, including rushing yards (1577) and TDs (20). Collins was named second-team All-SEC, a semifinalist for the Doak Walker Award (given annually to the nation's top running back), and was drafted in the fifth round by Seattle.

From 2011-14, Singleton served as running backs coach at Oklahoma State University. In his first two seasons in Stillwater, Singleton helped Cowboys RB Joseph Randle earn back-to-back first-team All-Big 12 honors. Joseph scored 24 TDs in 2011 while helping the Cowboys to a Big 12 title, and in '12 he led the conference with 1417 rushing yards. In 2013, Singleton helped guide OSU's running backs to 35 rushing TDs, and in '14 his running backs combined for more than 500 touches without committing a single turnover.

Prior to his time at Oklahoma State, Singleton spent nine years (2000, '03-10) on Air Force's coaching staff. He served as a run game coordinator/running backs coach (2007-10), running backs coach ('06), varsity assistant coach ('03-05) and a prep assistant ('00). In his tenure as running backs coach, Singleton led the Falcons to a conference rushing title and a top-10 national ranking in rush offense each year, highlighted by a 2010 season that featured the nation's No. 2 rushing attack (306.5 yards per game) and 41 total touchdowns (tied a Mountain West Conference record).

In 2001, Singleton was stationed at Little Rock Air Force Base in Jacksonville, Ark. He served as the Chief of Media Relations, as part of his military service commitment. In 2003, he returned to the Air Force Academy as the junior varsity defensive coordinator and varsity assistant coach. He began his coaching career in 2000 as a prep assistant, specifically as the team's assistant head coach/offensive coordinator.

As a player, Singleton was a three-year (1996-98) letter-winner at running back for the Air Force Academy, and was one of just six players in program history to be elected a two-time captain. He totaled 941 career rushing yards on 175 carries, with four TDs, and was an All-WAC honorable mention selection. He helped the Falcons win 10 games in back-to-back seasons for the first time in school history, including their first outright conference title in 1998.

Born Dec. 7, 1975 in Incirlik, Turkey, Singleton was the son of an Air Force Sergeant. He holds a bachelor's degree in social sciences from Air Force. He and his wife, Jennifer, have two daughters, Morgan and Mallory.

Playing and coaching history: 1996-99—Played halfback, Air Force. 2000, '03-10—Assistant coach (AC), Air Force. 2011-14—AC, Oklahoma State. 2015—AC, Arkansas. 2016-17—AC, Indianapolis Colts. 2018—AC, Oakland Raiders. 2019-present—AC, Cincinnati Bengals.

GARRETT SWANSON

ASSISTANT STRENGTH AND CONDITIONING



Garrett Swanson in 2020 enters his second Bengals and NFL season, and will again serve as assistant strength and conditioning coach.

Last season, Swanson helped power a Bengals strength and conditioning program that guided Cincinnati to a late-season surge, with vast improvements on both offense and defense the second half of the year. Offensively, the Bengals averaged 70.6 more rushing yards per game in the second half of the season (130.1) compared to the first (59.5). The team's average rushing yards per attempt also jumped 1.26

yards (3.17 to 4.43) over the final eight games, and the team allowed 10 fewer sacks. Defensively, Cincinnati notched 11 more sacks the second half of the year, and allowed 84.1 fewer yards per game (57.5 fewer rushing, 26.6 fewer passing yards). Opposing QBs completed just 59.3 percent of their passes against the Bengals the second half of the season, compared to 64.3 percent over the first eight games.

Swanson came to Cincinnati from the University of Illinois, where he served as assistant strength coach under Boese from 2017-18. During his tenure, Swanson helped Boese develop the Illini into one of the most powerful rushing offenses in the Big Ten Conference. In 2018, the team's 244.2 yards rushing per game ranked second in the Big Ten, and RB Reggie Corbin led the conference in yards per attempt (8.5) en route to third-team All-Big Ten honors.

As a player, Swanson spent four seasons (2012-15) as a punter at Fresno State University. He finished his career with 201 punts for 8411 yards (41.8 average) and 58 inside-20s. In addition to his punting duties, he served as the Bulldogs' kickoff specialist and holder on placekicks. He also was a four-time Mountain West All-Academic team selection.

Swanson played all four seasons at Fresno State alongside fellow Bengals strength and conditioning coach Todd Hunt, who was a defensive end for the Bulldogs. All four of his seasons also came under the tutelage of Boese, who was the football team's head strength and conditioning coach at the time. Swanson, Hunt and Boese helped the Bulldogs to back-to-back conference titles in 2012 and '13, a first for the program since 1992-93.

In 2016, Swanson signed as a college free agent with the Arizona Cardinals. He played in three preseason games for the Cardinals and punted six times for 254 yards (42.3), with two inside-20s, before being released.

Swanson was born June 24, 1994, in Riverside, Calif. (metro Los Angeles). He attended Martin Luther King High School in Riverside, where he was a team captain and all-state performer as a punter, and was named team MVP as a senior. He also handled his team's placekicking duties, and converted a league-record 60-yard field goal.

Swanson graduated from Fresno State with a degree in kinesiology-exercise science, and he also holds a master's degree in kinesiology from California Baptist University. He also is certified as a strength and conditioning specialist by NSCA.

Playing and coaching history: 2012-15—Played punter, Fresno State. **2017-18**—Assistant coach (AC), Illinois. **2019-present**—AC, Cincinnati Bengals.

JIM TURNER

OFFENSIVE LINE



Jim Turner in 2020 enters his 26th season overall as a coach, including his fourth in the NFL and his second with the Bengals. He again will serve as Cincinnati's offensive line coach.

Last season, Turner helped steer the offensive line through significant injuries and absences. Rookie first-round pick Jonah Williams, who had been slated to start at LOT, missed the entire due to a shoulder injury in June, and then his backup, OT Cordy Glenn, did not play until November due to injury and a suspension.

But despite being forced to use eight different starting line combinations throughout the season, Turner found production and consistency late in the year. The line allowed 10 fewer sacks the second half of the season, compared to the first, and helped the team's rushing averages jump by 59.5 yards per game and 1.26 yards per attempt over the same span.

Turner came to Cincinnati after serving as offensive line coach at Texas A&M from 2016-18, where he worked under head coaches Kevin Sumlin (2016-17) and Jimbo Fisher ('18). Turner was also Texas A&M's offensive line coach from 2008-11 under head coach Mike Sherman.

In 2018, Turner's offensive line helped Aggies RB and 2019 Bengals sixthround draft selection Trayveon Williams to SEC-bests in rushing yards (1760), rushing TDs (18) and total TDs (19). From 2016-17, the Aggies' line led offenses that gained more than 2000 rushing yards while also passing for 3000-plus yards, an infrequent occurrence in the the FBS.

From 2012-13, Turner served as offensive line coach for the Miami Dolphins, where he worked alongside Bengals head coach Zac Taylor, who was Miami's quarterbacks coach at the time. In 2012, Turner guided an offensive line that helped Miami finish eighth in the AFC in rushing yards per game (112.6).

In his first stint at Texas A&M, Turner served as offensive line coach alongside Taylor, then an offensive assistant, and helped the Aggies develop one of the top offenses in the SEC. In 2011, the Aggies allowed just nine sacks on 537 pass attempts, and ranked in the top 25 nationally in total offense (seventh), scoring offense (11th), passing offense (18th) and rushing offense (24th). From 2009-11, the Aggies ranked among the nation's top 25 teams in total offense, averaging more than 440 yards per game each season. The 2009 unit ranked No. 5 nationally at 465.8 yards per game, and the '11 squad ranked seventh at 490.2. During his first stint with the Aggies, Turner helped develop several offensive linemen who would go on to play in the NFL, including first-round picks Luke Joeckel, Jake Matthews and Cedric Ogbuehi.

Turner spent the 2007 season coaching the offensive line at his alma mater, Boston College. Before serving in Chestnut Hill, Turner was offensive line coach for two seasons (2005-06) at the University of Delaware. In 2006, Turner also was assistant head coach and recruiting coordinator for the Fightin' Blue Hens.

Turner's background includes stops at Temple in 2003-04 as the offensive line coach, as well as three years ('00-02) as the offensive line and run game coordinator for Harvard.

Turner spent one season as the offensive line coach for Louisiana Tech in 1999. From 1994-98, he served on the staff at Northeastern University, where he coached the offensive line and tight ends ('94-95), running backs and special teams ('96), and defensive line and special teams ('97-98).

Turner was born Jan. 15, 1965, in Boston, Mass. He attended Boston College and was a four-year letterman at fullback under head coach Jack Bicknell, the father of Bengals wide receivers coach Bob Bicknell. Turner played in three bowl games during his time at BC — Cotton, Hall of Fame and Liberty — and served as a team captain as a senior.

After earning his degree in sociology from BC in 1988, Turner began his coaching career at his alma mater, Braintree High School. He then spent the 1989 season in London, England, as the offensive coordinator of the Kent Rams — a British American football team — before serving in the United States Marine Corps as an infantry officer in Europe, the Middle East and Japan from 1990-94.

Turner and his wife, Patricia, have one son, Michael, who is a standout youth hockey player.

Playing and coaching history: 1983-86—Played fullback, Boston College. 1994-98—Assistant coach (AC), Northeastern. 1999—AC, Louisiana Tech. 2000-02—AC, Harvard. 2003-05—AC, Temple. 2005-06—AC, Delaware. 2008-11—Texas A&M. 2012-13—AC, Miami Dolphins. 2016-18—AC, Texas A&M. 2019-present—AC, Cincinnati Bengals.

TROY WALTERS

ASSISTANT WIDE RECEIVERS



An accomplished offensive coordinator on the college level, Walters joined the Bengals this offseason and enters his first season on an NFL staff. He will serve in Cincinnati as assistant wide receivers coach, where he will work with WRs coach Bob Bicknell in guiding a young and talented Bengals receiver group.

Walters spent the last two seasons (2018-19) as offensive coordinator at the University of Nebraska, under head coach Scott Frost. He helped the Huskers' 2018 offense average 456.2 yards/game (second in Big 10), good for a 71.2-yard improvement over the '17

team (385.0), which was the fifth-best year-to-year improvement in college football. The 2018 Huskers offense ranked 25th in FBS, their first top-25 offensive ranking in a decade and a 62-spot improvement over the '17 team.

From 2016-17, Walters was offensive coordinator at the University of Central Florida and helped guide the offensive-powered Knights to the greatest two-year turnaround in NCAA history. He inherited the FBS' 127th-ranked offense (268.4 yards/game) and 125th-ranked scoring offense (13.9 points/game) from 2015, but by '17 had the Knights ranked fifth in yards/game (530.5) and first in scoring (48.2). UCF finished the 2017 season with a perfect 13-0 record that included an upset over the heavily favored Auburn Tigers in the Peach Bowl. The Knights' success in 2017 helped make Walters one of just five finalists for the prestigious Broyles Award, given annually to the nation's top assistant coach.

From 2013-15, Walters served as receivers coach and recruiting coordinator at the University of Colorado, where he coached arguably the most productive receiving corps in school history. When he left in 2016, Colorado's top three single-season receptions totals and top two receiving yardage totals were all set by receivers during Walters' three-year tenure. One of his protégés, Nelson Spruce, left Colorado with 41 school records, including career receptions, receiving yards and receiving TDs. Walters also coached future second-round draft pick Paul Richardson to a then-school record 1343 receiving yards in 2014, helping him become the first CU receiver to earn all-conference honors in nearly two decades.

Walters spent 2012 as receivers coach at North Carolina State, where he helped the Wolfpack rank 18th nationally in receiving yards per game, and helped two receivers break the 50-catch mark.

From 2010-11, Walters served as wide receivers coach at Texas A&M, where he worked alongside current Bengals head coach Zac Taylor, who at the time was the Aggies' tight ends coach. In his first season at A&M, Walters helped Aggie WRs Ryan Swope and Jeff Fuller each to a school-record 72 catches, and Fisher to a school-record 1065 yards. Swope then easily topped both records in his second season under Walters (89 catches, 1207 yards).

Walters broke into coaching at Indiana State University in 2009, where he served as offensive coordinator while also coaching quarterbacks and receivers.

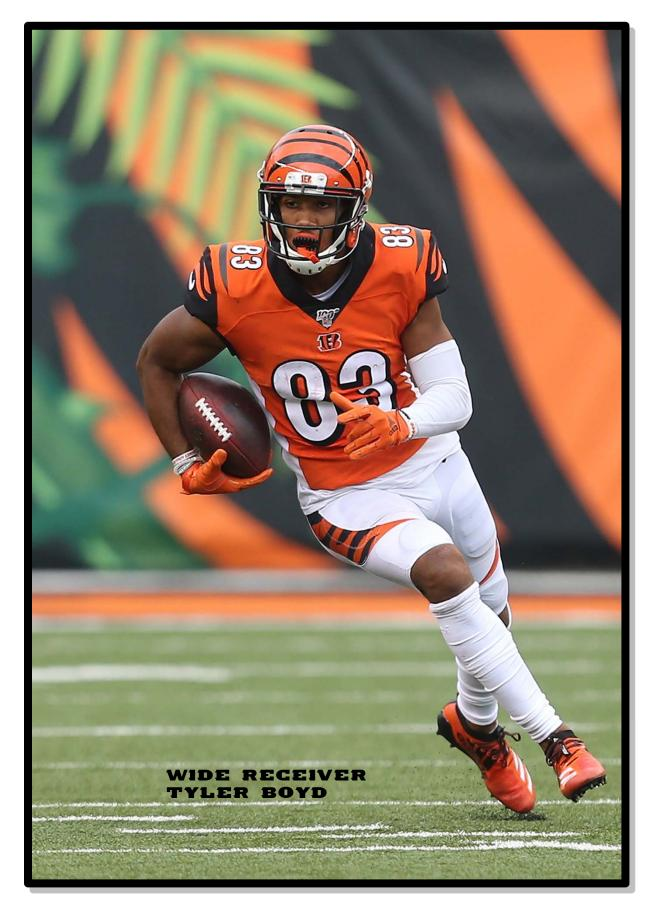
Walters' coaching career followed a long and record-setting playing career. In college, he played four seasons (1996-99) at Stanford University and ended his career as the Pac 12 conference's all-time leading receiver (4047 receiving yards). He also set Stanford career records for receptions (244) and 100-yard receiving games (19), single-season records for catches (86 in 1997) and receiving yards (1456 in '99), and a single-game record for receiving yards (278 vs. UCLA in '99). He ended his college career in 1999 by winning the Biletnikoff Award, given annually to the nation's top receiver.

Following Stanford, Walters was selected in the fifth round of the 2000 NFL Draft by the Minnesota Vikings. He went on to also play for the Colts, Cardinals and Lions, and over eight NFL seasons totaled 98 catches, 1135 yards, nine TDs and more than 3800 return yards.

Born Dec. 15, 1976, in Bloomington, Ind., Walters later moved and attended Consolidated High School in College Station, Texas. He holds two degrees from Stanford — a bachelor's degree in communications (1999), and masters degree in sociology (2000). He and his wife, Josephine, have one son, Tate, and two daughters, Faith and Landri.

Playing and coaching history: 1995-99—Played wide receiver at Stanford. 2000-01—Played wide receiver with Minnesota Vikings. 2002-05—Played wide receiver with Indianapolis Colts. 2006—Played wide receiver with Arizona Cardinals. 2007—Played wide receiver with Detroit Lions. 2009—Assistant coach (AC), Indiana State. 2010-11—AC, Texas A&M. 2012—AC, North Carolina State. 2013-15—AC, Colorado. 2016-17—Offensive coordinator, Central Florida. 2018-19—Offensive coordinator, Nebraska. 2020—AC, Cincinnati Bengals.





PLAYERS

ALPHABETICAL ROSTER

JULY 21, 2020												
NO.	NAME	POS.	HT.	WT.	BORN	EXP.	COLLEGE	HOMETOWN	HOW ACQ.			
77	Adeniji, Hakeem		6-4	302	12-8-97	R	Kansas	Garland, Texas	D6'20			
92 21	Akinmoladun, Freedom Alexander, Mackensie		6-3 5-10	284 192	2-11-96 11-12-93	1 5	Nebraska Clemson	Grandview, Mo. Immokalee, Fla.	FA'19 UFA(Minn.)'20			
33	Anderson, Rodney		6-0	224	9-12-96	2	Oklahoma	Katy, Texas	D6c'19			
97	Atkins, Geno	DT	6-1	300	3-28-88	11	Georgia	Pembroke Pines, Fla.	D4a'10			
51	Bailey, Markus		6-0 6-1	235	3-7-97 2-26-97	R 3	Purdue Wake Forcet	Columbus, Ohio	D7'20 D2'18			
30 24	Bates, Jessie, III		5-11	200 205	2-20-97 12-12-94	5 5	Wake Forest Ohio State	Fort Wayne, Ind. Rossville, Ga.	UFA(N.O.)'20			
25	Bernard, Giovani	HB	5-9	205	11-22-91	8	North Carolina	Boca Raton, Fla.	D2a'13			
49	Böhringer, Moritz		6-5	250	10-16-93	1	Aalen (Germany)	Aalen (Germany)	FA'18			
83 93	Boyd, Tyler Brown, Andrew		6-2 6-3	203 290	11-15-94 12-30-95	5 2	Pittsburgh Virginia	Clairton, Pa. Chesapeake, Va.	D2'16 D5b'18			
27	Brown, Tony		6-0	198	7-13-95	3	Alabama	Beaumont, Texas	W(G.B.)'20			
4	Bullock, Randy		5-9	210	12-16-89	9	Texas A&M	Klein, Texas	W(Pitt.)'16			
9 # 56	Burrow, Joe		6-4 6-1	221 235	12-10-96 8-24-89	R 9	Louisiana State Auburn	Athens, Ohio Lauderdale Lakes, Fla.	D1'20 UFA(Balt.)'20			
47	Calitro, Austin		6-0	240	1-10-94	3	Villanova	Danbury, Conn.	W(Jax.)'20			
82	Carter, Cethan		6-3	248	9-5-95	4	Nebraska	New Orleans, La.	`CFÁ'17			
69	Clark, Tyler		6-3	289	7-25-98	R	Georgia	Americus, Ga.	CFA'20			
63 59	Cordasco, Clay Davis-Gaither, Akeem		6-5 6-2	306 224	4-28-96 9-21-97	R R	Oregon State Appalachian State	Cornish, Maine Thomasville, N.C.	CFA'20 D4'20			
99	Dishon, Trey		6-2	295	5-18-97	R	Kansas State	Horton, Kan.	CFA'20			
7	Dolegala, Jake		6-7	242	10-7-96	2	Central Connecticut State	Hamburg, N.Y.	CFA'19			
70	Dugas, O'Shea		6-4 6-6	335 285	9-22-96 2-28-89	2 11	Louisiana Tech Florida	Lafayette, La.	CFA'19 D2'10			
96 12	Dunlap, Carlos Erickson, Alex		6-0	205 195	2-20-09 11-6-92	5	Wisconsin	North Charleston, S.C. Darlington, Wis.	CFA'16			
50	Evans, Jordan		6-3	242	1-27-95	4	Oklahoma	Norman, Okla.	D6a'17			
5	Finley, Ryan		6-4	207	12-26-94	2	North Carolina State	Phoenix, Ariz.	D4a'19			
88 72	Franks, JordanFutrell, Kendall		6-4 6-2	240 222	2-1-96 10-27-97	2 R	Central Florida East Carolina	Wakulla, Fla. Winterville, N.C.	CFA'18 CFA'20			
98	Glasgow, Ryan		6-3	300	9-30-93	4	Michigan	Aurora, III.	D4c'17			
48	Godsil, Dan	LS	6-4	240	8-19-96	1	Indiana	Ottawa, Ohio	FA'20			
18	Green, A.J.		6-4	210	7-31-88	10	Georgia	Summerville, S.C.	D1'11			
46 68	Harris, Clark Hart, Bobby		6-5 6-5	250 310	7-10-84 8-21-94	12 6	Rutgers Florida State	Manahawkin, N.J. Fort Lauderdale. Fla.	FA'09 FA'18			
41	Henderson, Trayvon		6-0	205	8-15-95	2	Hawaii	Sacramento, Calif.	CFA'18			
85 #	Higgins, Tee	WR	6-4	216	1-18-99	R	Clemson	Oak Ridge, Tenn.	D2'20			
66	Hopkins, Trey		6-3	316	7-6-92	5	Texas	Houston, Texas	CFA'14			
94 10	Hubbard, Sam Huber, Kevin		6-5 6-1	265 210	6-29-95 7-16-85	3 12	Ohio State Cincinnati	Cincinnati, Ohio Cincinnati, Ohio	D3a'18 D5'09			
16	Irwin, Trenton		6-2	207	12-10-95	1	Stanford	Valencia, Calif.	FA'19			
22	Jackson, William, III		6-0	196	10-27-92	5	Houston	Houston, Texas	D1'16			
74 60	Johnson, Fred		6-6 6-6	325 315	6-5-97 1-25-98	2 2	Florida Ohio State	West Palm Beach, Fla.	W(Pitt.)'19 D4c'19			
90 #	Jordan, Michael Kareem, Khalid		6-4	268	4-28-98	R	Notre Dame	Canton, Mich. Detroit, Mich.	D5'20			
75	Knipfel, Josh		6-6	309	2-26-98	R	Iowa State	Hampton, Iowa	CFA'20			
58	Lawson, Carl		6-2	265	6-29-95	4	Auburn	Alpharetta, Ga.	D4a'17			
81 29	Lodge, DaMarkus		6-2 6-2	202 200	5-12-97 6-25-94	1 4	Mississippi Iowa	Cedar Hill, Texas Fort Lauderdale, Fla.	FA'19 FA'19			
20	McTyer, Torry		5-11	188	4-10-95	4	Nevada-Las Vegas	Los Angeles, Calif.	FA'19			
28	Mixon, Joe	HB	6-1	220	7-24-96	4	Oklahoma	Oakley, Calif.	D2'17			
17 31	Morgan, Stanley		6-0 6-2	205 231	9-7-96 1-7-97	2 R	Nebraska Florida State	New Orleans, La. Orlando, Fla.	CFA'19 FA'20			
34	Patrick, Jacques Perine, Samaie		5-11	240	9-16-95	4	Oklahoma	Pflugerville, Texas	W(Mia.)'20			
23	Phillips, Darius	CB	5-10	190	6-26-95	3	Western Michigan	Detroit, Mich.	D5c'18			
57	Pratt, Germaine		6-3	245	5-21-96	2	North Carolina State	High Point, N.C.	D3'19			
53 71	Price, Billy Prince, Isaiah		6-4 6-7	310 305	10-11-94 7-29-97	3 2	Ohio State Ohio State	Austintown, Ohio Greenbelt, Md.	D1'18 W(Mia.)'19			
	Reader, D.J		6-3	347	7-1-94	5	Clemson	Greensboro, N.C.	UFA(Hou.)'20			
62	Redmond, Alex		6-5	320	1-18-95	4	UCLA	Cerritos, Calif.	`CFÁ'16			
39 11	Rose, Winston		6-0 5-11	180 194	11-29-93 11-27-95	1 4	New Mexico	Inglewood, Calif.	FA'20 D1'17			
89	Ross, John, III		5-11 6-5	258	4-16-96	2	Washington Washington	Long Beach, Calif. Bellevue, Wash.	D2'19			
86	Schreck, Mason	TE	6-5	252	11-4-93	3	Buffalo	Medina, Ohio	D7'17			
45	Sheldon, Brady		6-5	231	2-23-93	1	Ferris State	Novi, Mich.	FA'19			
38 52	Sims, LeShaun Spears, Marcel, Jr		6-0 6-0	203 221	9-18-93 5-29-97	5 R	Southern Utah lowa State	Las Vegas, Nev. Olathe, Kan.	UFA(Tenn.)'20 CFA'20			
76	Su'a-Filo, Xavier		6-4	310	1-1-91	7	UCLA	American Fork, Utah	UFA(Dall.)'20			
37	Swann, Isiah	CB	5-11	188	12-31-98	R	Dartmouth	Queen Creek, Ariz.	`CFÁ'20			
19	Tate, Auden		6-5	228	2-3-97	3	Florida State	Irmo, S.C.	D7c'18			
80 91	Thomas, Mike Tupou, Josh		6-1 6-3	189 345	8-16-94 5-2-94	5 4	Southern Mississippi Colorado	Chicago, III. Long Beach, Calif.	UFA(LARams)'20 CFA'17			
87	Uzomah, C.J		6-6	260	1-14-93	6	Auburn	Suwanee, Ga.	D5'15			
14	Washington, Scotty	WR	6-5	217	7-26-97	R	Wake Forest	Washington, D.C.	CFA'20			
26	Waynes, Trae	CB	6-0	190	7-25-92	6	Michigan State	Kenosha, Wis.	UFA(Minn.)'20			
35 84	Whaley, DevwahWilcox, Mitchell		5-10 6-4	211 247	11-3-97 11-7-96	R R	Arkansas South Florida	Beaumont, Texas Tarpon Springs, Fla.	CFA'20 CFA'20			
73	Williams, Jonah	OT	6-5	305	11-17-90	2	Alabama	Folsom, Calif.	D1'19			
36	Williams, Shawn	S	6-0	212	5-13-91	8	Georgia	Damascus, Ga.	D3'13			
32	Williams, Trayveon		5-8	206	10-18-97	2	Texas A&M	Houston, Texas	D6a'19			
15 40	Willis, DamionWilson, Brandon		6-3 5-10	204 200	6-20-97 7-27-94	2	Troy Houston	Meridian, Miss. Shreveport, La.	CFA'19 D6b'17			
55	Wilson, Logan		6-2	241	7-27-94	R	Wyoming	Casper, Wyoming	D3'20			
95	Wren, Renell	DT	6-5	318	10-23-95	2	Arizona State	St. Louis, Mo.	D4b'19			

COACHING STAFF: HEAD COACH: Zac Taylor. ASSISTANT COACHES: Lou Anarumo (defensive coordinator), Calt Anderson (assistant special teams), Bob Bicknell (wide receivers), Joey Boese (strength and conditioning), Brian Callahan (offensive assistant), Nick Eason (defensive line), Al Golden (linebackers), Todd Hunt (assistant strength and conditioning), Steve Jackson (secondary/cornerbacks), Jordan Kovacs (defensive quality control), Brad Kragthorpe (offensive assistant), Robert Livingston (secondary/safeties), Ben Martin (assistant offensive line), Dan Pitcher (quarterbacks), Darrin Simmons (assistant head coach/special teams coordinator), Jemal Singleton (running backs), Garrett Swanson (assistant strength and conditioning), Jim Turner (offensive line), Troy Walters (assistant wide receivers). STAFF: Doug Rosfeld (director of coaching operations).

NOTE: A number sign (#) indicates an unsigned draft pick.

NUMERICAL ROSTER

JULY 21, 2020												
NO.	NAME	POS.	HT.	WT.	BORN	EXP.	COLLEGE	HOMETOWN	HOW ACQ.			
_	D.J. Reader	DT	6-3	347	7-1-94	5	Clemson	Greensboro, N.C.	UFA(Hou.)'20			
4	Randy Bullock		5-9	210	12-16-89	9	Texas A&M	Klein, Texas	W(Pitt.)'16			
5 7	Ryan FinleyJake Dolegala		6-4 6-7	207 242	12-26-94 10-7-96	2 2	North Carolina State Central Connecticut State	Phoenix, Ariz. Hamburg, N.Y.	D4a'19 CFA'19			
9 #	Joe Burrow		6-4	221	12-10-96	Ŕ	Louisiana State	Athens, Ohio	D1'20			
10	Kevin Huber		6-1	210	7-16-85	12	Cincinnati	Cincinnati, Ohio	D5'09			
11 12	John Ross IIIAlex Erickson		5-11 6-0	194 195	11-27-95 11-6-92	4 5	Washington Wisconsin	Long Beach, Calif. Darlington, Wis.	D1'17 CFA'16			
14	Scotty Washington		6-5	217	7-26-97	R	Wake Forest	Washington, D.C.	CFA'20			
15	Damion Willis	WR	6-3	204	6-20-97	2	Troy	Meridian, Miss.	CFA'19			
16 17	Trenton Irwin		6-2 6-0	207 205	12-10-95 9-7-96	1 2	Stanford Nebraska	Valencia, Calif. New Orleans, La.	FA'19 CFA'19			
18	Stanley MorganA.J. Green		6-4	210	7-31-88	10	Georgia	Summerville, S.C.	D1'11			
19	Auden Tate	WR	6-5	228	2-3-97	3	Florida State	Irmo, S.C.	D7c'18			
20	Torry McTyer		5-11	188	4-10-95	4 5	Nevada-Las Vegas	Los Angeles, Calif.	FA'19			
21 22	Mackensie Alexander William Jackson III		5-10 6-0	192 196	11-12-93 10-27-92	5 5	Clemson Houston	Immokalee, Fla. Houston, Texas	UFA(Minn.)'20 D1'16			
23	Darius Phillips		5-10	190	6-26-95	3	Western Michigan	Detroit, Mich.	D5c'18			
24	Vonn Bell		5-11	205	12-12-94	5	Ohio State	Rossville, Ga.	UFA(N.O.)'20			
25 26	Giovani Bernard Trae Waynes		5-9 6-0	205 190	11-22-91 7-25-92	8 6	North Carolina Michigan State	Boca Raton, Fla. Kenosha, Wis.	D2a'13 UFA(Minn.)'20			
27	Tony Brown		6-0	198	7-13-95	3	Alabama	Beaumont, Texas	W(G.B.)'20			
28	Joe Mixon	HB	6-1	220	7-24-96	4	Oklahoma	Oakley, Calif.	D2'17			
29 30	Greg Mabin		6-2 6-1	200 200	6-25-94 2-26-97	4 3	lowa Wake Forest	Fort Lauderdale, Fla.	FA'19 D2'18			
31	Jacques Patrick		6-2	231	2-20-97 1-7-97	R	Florida State	Fort Wayne, Ind. Orlando, Fla.	FA'20			
32	Trayveon Williams		5-8	206	10-18-97	2	Texas A&M	Houston, Texas	D6a'19			
33	Rodney Anderson		6-0	224	9-12-96	2	Oklahoma	Katy, Texas	D6c'19			
34 35	Samaje Perine Devwah Whaley		5-11 5-10	240 211	9-16-95 11-3-97	4 R	Oklahoma Arkansas	Pflugerville, Texas Beaumont, Texas	W(Mia.)'20 CFA'20			
36	Shawn Williams		6-0	212	5-13-91	8	Georgia	Damascus, Ga.	D3'13			
37	Isiah Swann		5-11	188	12-31-98	R	Dartmouth	Queen Creek, Ariz.	CFA'20			
38 39	LeShaun Sims Winston Rose		6-0 6-0	203 180	9-18-93 11-29-93	5 1	Southern Utah New Mexico	Las Vegas, Nev. Inglewood, Calif.	UFA(Tenn.)'20 FA'20			
40	Brandon Wilson		5-10	200	7-27-94	4	Houston	Shreveport, La.	D6b'17			
41	Trayvon Henderson	S	6-0	205	8-15-95	2	Hawaii	Sacramento, Calif.	CFA'18			
45 46	Brady Sheldon		6-5	231	2-23-93	1	Ferris State	Novi, Mich.	FA'19			
46 47	Clark Harris Austin Calitro		6-5 6-0	250 240	7-10-84 1-10-94	12 3	Rutgers Villanova	Manahawkin, N.J. Danbury, Conn.	FA'09 W(Jax.)'20			
48	Dan Godsil		6-4	240	8-19-96	ĭ	Indiana	Ottawa, Ohio	FA'20			
49	Moritz Böhringer		6-5	250	10-16-93	1	Aalen (Germany)	Aalen (Germany)	FA'18			
50 51	Jordan Evans Markus Bailey		6-3 6-0	242 235	1-27-95 3-7-97	4 R	Oklahoma Purdue	Norman, Okla. Columbus, Ohio	D6a'17 D7'20			
52	Marcel Spears Jr		6-0	221	5-29-97	R	Iowa State	Olathe, Kan.	CFA'20			
53	Billy Price	G/C	6-4	310	10-11-94	3	Ohio State	Austintown, Ohio	D1'18			
55 56	Logan Wilson		6-2 6-1	241 235	7-8-96 8-24-89	R 9	Wyoming Auburn	Casper, Wyoming Lauderdale Lakes, Fla.	D3'20 UFA(Balt.)'20			
57	Josh Bynes Germaine Pratt		6-3	245	5-21-96	2	North Carolina State	High Point, N.C.	D3'19			
58	Carl Lawson	DE	6-2	265	6-29-95	4	Auburn	Alpharetta, Ga.	D4a'17			
59	Akeem Davis-Gaither		6-2 6-6	224 315	9-21-97 1-25-98	R	Appalachian State	Thomasville, N.C.	D4'20			
60 62	Michael JordanAlex Redmond		6-5	320	1-25-96	2 4	Ohio State UCLA	Canton, Mich. Cerritos. Calif.	D4c'19 CFA'16			
63	Clay Cordasco		6-5	306	4-28-96	Ŕ	Oregon State	Cornish, Maine	CFA'20			
66	Trey Hopkins		6-3	316	7-6-92	5	Texas	Houston, Texas	CFA'14			
68 69	Bobby Hart Tyler Clark		6-5 6-3	310 289	8-21-94 7-25-98	6 R	Florida State Georgia	Fort Lauderdale, Fla. Americus, Ga.	FA'18 CFA'20			
70	O'Shea Dugas		6-4	335	9-22-96	2	Louisiana Tech	Lafayette, La.	CFA'19			
71	Isaiah Prince		6-7	305	7-29-97	2	Ohio State	Greenbelt, Md.	W(Mia.)'19			
72 73	Kendall Futrell		6-2 6-5	222 305	10-27-97 11-17-97	R 2	East Carolina Alabama	Winterville, N.C. Folsom, Calif.	CFA'20 D1'19			
73 74	Fred Johnson		6-6	325	6-5-97	2	Florida	West Palm Beach, Fla.	W(Pitt.)'19			
75	Josh Knipfel	OT	6-6	309	2-26-98	Ŕ	Iowa State	Hampton, Iowa	CFA'20			
76	Xavier Su'a-Filo		6-4	310	1-1-91	7	UCLA	American Fork, Utah	UFA(Dall.)'20			
77 80	Hakeem Adeniji Mike Thomas		6-4 6-1	302 189	12-8-97 8-16-94	R 5	Kansas Southern Mississippi	Garland, Texas Chicago, III.	D6'20 UFA(LARams)'20			
81	DaMarkus Lodge		6-2	202	5-12-97	1	Mississippi	Cedar Hill, Texas	FA'19			
82	Cethan Carter		6-3	248	9-5-95	4	Nebraska	New Orleans, La.	CFA'17			
83 84	Tyler Boyd		6-2 6-4	203 247	11-15-94 11-7-96	5 R	Pittsburgh South Florida	Clairton, Pa. Tarpon Springs, Fla.	D2'16 CFA'20			
85 #	Mitchell Wilcox Tee Higgins	WR	6-4	216	1-18-99	R	Clemson	Oak Ridge, Tenn.	D2'20			
86	Mason Schreck	TE	6-5	252	11-4-93	3	Buffalo	Medina, Ohio	D7'17			
87	C.J. Uzomah		6-6	260	1-14-93	6	Auburn	Suwanee, Ga.	D5'15			
88 89	Jordan Franks Drew Sample		6-4 6-5	240 258	2-1-96 4-16-96	2 2	Central Florida Washington	Wakulla, Fla. Bellevue, Wash.	CFA'18 D2'19			
90 #	Khalid Kareem		6-4	268	4-28-98	Ŕ	Notre Dame	Detroit, Mich.	D5'20			
91	Josh Tupou	DT	6-3	345	5-2-94	4	Colorado	Long Beach, Calif.	CFA'17			
92	Freedom Akinmoladun		6-3	284	2-11-96	1	Nebraska	Grandview, Mo.	FA'19			
93 94	Andrew Brown		6-3 6-5	290 265	12-30-95 6-29-95	2	Virginia Ohio State	Chesapeake, Va. Cincinnati, Ohio	D5b'18 D3a'18			
95	Renell Wren	DT	6-5	318	10-23-95	2	Arizona State	St. Louis, Mo.	D4b'19			
96	Carlos Dunlap	DE	6-6	285	2-28-89	11	Florida	North Charleston, S.C.	D2'10			
97 98	Geno Atkins		6-1 6-3	300 300	3-28-88 9-30-93	11 4	Georgia Michigan	Pembroke Pines, Fla. Aurora, III.	D4a'10 D4c'17			
98 99	Ryan Glasgow Trey Dishon		6-3 6-2	300 295	9-30-93 5-18-97	4 R	Michigan Kansas State	Aurora, III. Horton, Kan.	CFA'20			
	1109 District				5 10 01				317120			

COACHING STAFF: HEAD COACH: Zac Taylor. ASSISTANT COACHES: Lou Anarumo (defensive coordinator), Colt Anderson (assistant special teams), Bob Bicknell (wide receivers), Joey Boese (strength and conditioning), Brian Callahan (offensive coordinator), James Casey (tight ends), Gerald Chatman (defensive assistant), Mark Duffner (senior defensive assistant), Nick Eason (defensive line), Al Golden (linebackers), Todd Hunt (assistant strength and conditioning), Steve Jackson (secondary/cornerbacks), Jordan Kovacs (defensive quality control), Brad Kragthorpe (offensive assistant), Robert Livingston (secondary/safeties), Ben Martin (assistant offensive line), Dan Pitcher (quarterbacks), Darrin Simmons (assistant head coach/special teams coordinator), Jemal Singleton (running backs), Garrett Swanson (assistant strength and conditioning), Jim Turner (offensive line), Troy Walters (assistant wide receivers). STAFF: Doug Rosfeld (director of coaching operations).

NOTE: A number sign (#) indicates an unsigned draft pick.

PRONUNCIATION GUIDE

JULY 21, 2020

Freedom Akinmoladun	AA-kinn-MOO-lah-dune
Lou Anarumo (Defensive Coordinator)	ann-ah-ROO-mo
Geno Atkins	JEE-no
Giovani Bernard	jee-o-VAHN-ee
Bob Bicknell (Wide Receivers Coach)	bick-NELL
Joey Boese (Strength and Conditioning Coach)	bo-ZAY
Moritz Böhringer	BOAR-ringer
Randy Bullock	BULL-luck
Cethan Carter	

Jake Dolegala	DOLE-leh-gah-lah
O'Shea Dugas	
Ryan Glasgow	
Trayvon Henderson	
Samaje Perine	suh-MAH-jay PEE-rhine
Josh Tupou	
C.J. Uzomah	
Trayveon Williams	
Renell Wren	reh-NELL RENN

PLAYER BIOGRAPHIES

(The Bengals' 2014-18 defensive statistics in the following biographies are press box statistics produced at the games. The Bengals' defensive statistics noted in seasons prior to 2014 were compiled by coaches while reviewing game film, and thus may differ from the press box statistics on record for those years.)



ADENIJI, HAKEEM

2019 games-starts: 0-0

OT/G #77

Height: 6-4 Weight: 302 College: Kansas

Career games-starts: 0-0 Born: 12-8-97

Experience: Rookie in 2020

Hometown: Garland, Texas Acquired: D6'20

A rookie sixth-round pick of the Bengals, Adeniji has been touted by coaches and scouts for his athleticism, intelligence and dependability ... Started all 48 possible games over his four seasons (2016-20) at Kansas; switched between RT and LT early in his career, before settling at LT for his final two seasons ... Played G at the Senior Bowl (North team; coached by Detroit Lions' staff), and could see time at G in the NFL as well ... Considered among the most athletic linemen in the draft, his vertical leap (34 inches) and broad jump (115 inches) each tied for third among all OL at the combine ... Also an accomplished student at KU, and was a regular on the Big 12 Commissioner's Honor Roll ... Gained notoriety for his unique recruiting backstory, in which his commitment to the Air Force Academy was quashed the summer before his freshman year due to a severe cashew allergy.

College highlights: Spent four seasons (2016-19) at Kansas, and started all 48 possible games during his career ... Switched between RT and LT early in his career, before settling at LT for his final two seasons. **2019**—Started all 12 games at LT ... Earned All-Big 12 First Team honors (coaches), and Second Team All Big 12 honors (AP) ... Earned spot on Big 12 Commissioner's Honor Roll and KU Athletic Director's Honor Roll (spring). **2018**—Started all 12 games at LT. **2017**—Started all 12 games (11 at LT, one at RT) ... Earned spot on Big 12 Commissioner's Honor Roll and KU Athletic Director's Honor Roll (fall and spring). **2016**—Started all 12 games as a freshman, bouncing between RT and LT throughout the season ... Twice earned KU's Offensive Player of the Week honors (at Oklahoma, vs. Ohio).

Career transactions: Selected by Cincinnati in sixth round of 2020 NFL Draft (180th overall) ... Signed with Bengals on 7-21-20.

High school: Attended Garland High School in Garland, Texas (outside Dallas) ... Played DE and OT, and earned all-district honors as both a junior and senior ... Also lettered in basketball and track and field (shot put and discus).

Offensive coordinator Brian Callahan says: "He's extremely athletic. He's physical — kind of a pure offensive lineman in that regard. He has flexibility to play guard — he was supposed to play tackle (at the Senior Bowl), but they moved him to guard because of numbers. He didn't say a word and did it well. He looked good. He's got some quickness to the second level, and you can tell he is intelligent. There's a lot to like about him."

Personal: Hometown is Garland, Texas (outside Dallas) ... Originally committed to play football at the Air Force Academy, but denied entry the summer before his freshman year due to a severe cashew allergy; his high school head coach, Jeff Jordan, had just taken a job in Kansas' athletic department and helped secure a spot at KU for Adeniji ... His brother, Moshood, was an offensive lineman at Air Force from 2010-13 ... Graduated from Kansas in May 2019 with degree in management and leadership.

AKINMOLADUN, FREEDOM Height: 6-3

DT #92

2019 games-starts: 2-0 (0-0 NYG, 2-0 Cin.)

Career games-starts: 2-0

Born: 2-11-96

Hometown: Grandview, Mo.

Acquired: FA'19

Height: 6-3 Weight: 284 College: Nebraska

Experience: 1st-year player in 2020

Akinmoladun joined the Bengals' practice squad in November 2019, then was promoted to the active roster in December and saw brief action in two of the team's final three games ... Totaled two snaps on defense and four on special teams (no statistics) ... Originally a college free agent signee of the N.Y. Giants in May of 2019, and then spent the first 10 weeks of the season on the Giants' practice squad before being released on Nov. 12 ... Spent five seasons (2014-18) at the University of Nebraska, with a redshirt year in 2014, and totaled 106 tackles, including 17 for losses and 12 sacks.

Career transactions: Signed with N.Y. Giants as college free agent on 5-14-19 ... Waived by Giants on 8-31-19 ... Signed to Giants practice squad on 9-1-19 ... Released from Giants practice squad on 11-12-19 ... Signed to Cincinnati practice squad on 11-19-19 ... Signed to Bengals roster on 12-14-19.

2019 highlights: Played in two games, and saw two snaps on defense and four on special teams (no stats) ... Originally a college free agent signee of N.Y. Giants in May ... Played all four preseason games for Giants, and had five tackles ... Waived by Giants on final cuts; then signed to team's practice squad ... Spent Weeks 1-10 on Giants' practice squad before being waived on

Nov. 12 ... Signed to Bengals' practice squad on Nov. 19; then signed to active roster on Dec. 14, prior to Game 14 ... Active/DNP for Game 14 vs. New England; then played final two games ... Made NFL debut in Game 15 at Miami.

College: Spent five seasons (2014-18) at the University of Nebraska, with a redshirt year in '14 ... Played in 48 games (41 starts) and totaled 106 tackles, including 17 for losses and 12 sacks ... As a senior in 2018, started all 12 games at DE and totaled 29 tackles, with 2.5 sacks ... Named to the Academic All-Big Ten team as a junior.

Personal: Hometown is Grandview, Mo. (outside Kansas City) ... Attended Grandview High School, where he played TE and DE ... As a senior, caught 23 passes for 387 yards and two TDs, and added 26 tackles on defense ... Graduated from Nebraska in May of 2018 with a degree in psychology ... Last name is pronounced "AA-kinn-MOO-lah-dune."

NOTE ABOUT NFL EXPERIENCE: Akinmoladun did not earn an accrued year of experience toward NFL free agency in 2019 because he was not on a 53-player roster, a Reserve/Injured list or a Reserve/Physically Unable to Perform list for the required minimum of six games.

	FREEDOM AKINMOLADUN'S STATISTICS																		
DEFENSE												INTERCEPTIONS SCORING							
						SKS-			FR-							TD-	TD-		
YEAR	TEAM	G-S	ST	ΑT	TT	YDS	PD	FF	YDS	NO	YDS	AVG	LG	TD	TD	IntRt	FRRt	S	PTS
2019	N.Y. Giants	0-0			DIE	NOT PL	AY*				DID I	NOT PLA	Υ*			DID NO	OT PLAY*		
	Cincinnati	2-0	0	0	0	0-0	0	0	0-0	_	_	_	_	_	_	_	_	_	_
CAREE	R	2-0	0	0	0	0-0	0	0	0-0	_	_	_	_	_	_	_	_	_	_

^{*} NOTE: Akinmoladun was on the practice squad for 10 regular-season games with the N.Y. Giants in 2019.



ALEXANDER, MACKENSIE



Height: 5-10 Weight: 192

College: Clemson

Experience: 5th-year player in 2020

2019 games-starts: 13-4 Career games-starts: 55-10

Born: 11-12-93 Hometown: Immokalee. Fla.

Acquired: UFA(Minn.)'20

Alexander signed with the Bengals as an unrestricted free agent in March, after spending his first four seasons (2016-19) with the Minnesota Vikings ... Used primarily as a slot/nickel CB with the Vikings ... Helped Minnesota to top-five NFL rankings in both total defense and passing defense in three of his four seasons with the team ... Enters 2020 with 55 career games played (10 starts), 100 tackles, 4.5 sacks, 21 PDs, two INTs and a FR ... Considered a good blitzer, he led NFL all NFL CBs in sacks in 2018 ... Originally a Vikings second-round draft pick out of Clemson in 2016.

Career transactions: Selected by Minnesota in second round of 2016 NFL Draft (54th overall) ... Signed with Vikings on 5-6-16 ... Signed as unrestricted free agent with Cincinnati on 3-27-20.

2019 highlights: Played in 13 games (four starts) for Minnesota ... Totaled 37 tackles, a half sack, five PDs, an INT and a FR ... Inactive for Games 2-3 and 5 ... Recorded three tackles, including a shared sack, on Oct. 13 vs. Philadelphia, and also intercepted a pass by QB Carson Wentz in the fourth quarter to thwart Eagles' final comeback bid ... Posted career-high 11 tackles and a PD on Dec. 22 vs. Green Bay.

Previous seasons: 2016—Played in 13 games as a rookie for Minnesota ... Inactive Dec. 1 vs. Dallas due to groin injury ... Placed on Reserve/Injured on Dec. 23 with an abdominal injury ... Totaled five tackles on defense ... Helped Vikings rank No. 3 in the NFL in both total defense (314.9 yards/game) and passing defense (207.9) ... Made NFL debut on Sept. 11 at Tennessee and had one special teams tackle. 2017—Played in 14 games for Minnesota ... Inactive Oct. 22 vs. Baltimore (hip) and Dec. 17 vs. Cincinnati ...

Totaled 15 tackles, six PDs and an INT ... Helped Vikings' defense rank No. 1 in the NFL in total defense (275.9 yards/game), and No. 2 in passing defense (192.4) and rushing defense (83.6) ... Also had two tackles on special teams ... Recorded first career INT on Nov. 12 at Washington (on his 24th birthday), and also added a solo tackle and two additional PDs ... Played in both of Vikings' postseason games, and had three tackles and a PD. 2018—Played in 15 games (six starts) for Minnesota, seeing action as Vikings' nickel corner ... Totaled 43 tackles, including four sacks (led all NFL CBs), along with career-high 10 PDs (led team)... Helped Vikings rank fourth in the NFL in total defense (309.7 yards/game) and third in passing defense (196.3) ... Made first career start on Sept. 16 at Green Bay, and posted seven tackles and a key sack (and the first of his career) that halted an OT drive ... On Oct. 14 vs. Arizona, had five tackles, including two for losses and a sack, along with a PD ... On Dec. 16 vs. Miami, had two tackles for losses, a sack, and two PDs.

College: Spent three years (2013-15) at Clemson, with a redshirt season in '13 due to injury ... Recorded 30 tackles and six PDs as a redshirt sophomore, before declaring for the NFL draft and forgoing his final two years of eligibility ... Second-team All-American (AP) and a semifinalist for the Jim Thorpe Award (nation's top DB) his final year at Clemson, and helped Tigers finish as national runner-up.

Personal: Hometown is Immokalee, Fla. ... Attended Immokalee High School, where he helped team to 11-4 record and a berth in the Florida 5A state title game in 2012 ... Totaled 139 tackles and 10 INTs in high school career ... Played in 2013 Army All-American Game ... Also participated in track and wrestling.

	MACKENSIE ALEXANDER'S STATISTICS																						
DEFENSE													INTERCEPTIONS						SCORING				
YEAR	TEAM	G-S		ST	AT	TT	SKS-	YDS	PD	FF	FR- YDS		NO	YDS	AVG	LG	TD			TD- ntRt	TD- FRRt	s	PTS
2016	Minnesota	13-0		3	2	5		0-0	0	0	0-0		0	0	_	_	0		_	_	_	_	_
2017	Minnesota	14-0		12	3	15		0-0	6	0	0-0		1	10	10.0	10	0		_	_	_	_	_
2018	Minnesota	15-6		36	7	43		4-32	10	0	0-0	-	0	0	_	_	0		_	_	_	_	_
2019	Minnesota	13-4		29	8	37	0.5	5-4.5	5	0	1-0)	1	0	0.0	0	0		_	_	_	_	_
CAREER	₹	55-10		80	20	100	4.5-	36.5	21	0	1-0)	2	10	5.0	10	0		_	_	_	_	_
					SPE	CIAL	TEA	MS					KICK	OFF R	ETU	RNS			PUN'	T RET	URN	S	
YEAR	TEAM	ST	ΑT	TT	FF	FR-	YDS	BP	BFG	BXF)	NO	YDS	AVG	FC	LG	TD	NO	YDS	AVG	FC	LG	TD
2017	Minnesota	1	1	2	0		0-0	0	0	()	_	_	_	_	_	_	_	_	_	_	_	_
2019	Minnesota	1	0	1	0		0-0	0	0	()	_	_	_	_	_	_	_	_	_	_	_	_
CAREER	₹	2	1	3	0		0-0	0	0	()	_	_	_	_	_	_		_	_	_	_	

	POSTSEASON																		
			INTERCEPTIONS SCORING																
YEAR	TEAM	G-S	ST	AT	TT	SKS- YDS	PD	FF	FR- YDS	NO	YDS	AVG	LG	TD	TD	TD- IntRt	TD- FRRt	s	PTS
2017	Minnesota	2-0	2	1	3	0-0	1	0	0-0	_	_	_	_	_	_	_	_	_	_
2019 CAREFE	Minnesota	1-1 3-1	0	1	3	0-0	1	0	0-0	_								_	

					.U 13	REGU	LA	K-SE	ASU	N C	AIVII	E-B	T-G	AIVIE						
								DEFE								II.		EPTIO	NS	
DATE	OPPONENT		ST		ΑT	TT	SKS-	YDS	INT-Y	DS	PD	FF		FR-YDS		NO	YDS	AVG	LG	TD
								Minne	esota											
9-8 9-15 9-22	ATLANTA at Green Bay OAKLAND		1		0	1		0-0 INAC INAC	TIVE	0-0	0	0	1	0-0		0		CTIVE CTIVE	-	(
9-29 10-6	at Chicago at N.Y. Giants		3		0	3		0-0 INAC		0-0	0	0		0-0		0	0 INA	CTIVE -	_	(
10-13 10-20	PHILADELPHIA		0		3	3	0.5	5-4.5		1-0	1	0		0-0 0-0		1	0	0.0	0	(
10-20 10-24	at Detroit WASHINGTON		ა 1		0	4 1		0-0 0-0		0-0 0-0	0	0		0-0		0	0	_	_	(
11-3	at Kansas City		2		0	ż		0-0		0-0	Ö	Ŏ		0-0		ŏ	ŏ	_	_	(
11-10 11-17	at Dallas DENVER		0		0	0		0-0 0-0		0-0 0-0	2	0		0-0 0-0		0	0	_	_	(
11-24	— BYE —		4		,	0					۰	•				٥	۰			
12-2 12-8	at Seattle DETROIT		1		1	2 4		0-0 0-0		0-0 0-0	0	0		1-0 0-0		0	0	_	_	(
12-15	at L.A. Chargers		2		Ö	2		0-0		0-0	Ŏ	Ō	1	0-0		ŏ	ő	_	_	(
12-22 12-29	GREEN BAY CHICAGO		9 4		2	11 4		0-0 0-0		0-0 0-0	1	0		0-0 0-0		0	0	_	_	0
TOTALS	CHICAGO	+	29		8	37	0.5	5-4.5		1-0	5	0		1-0		1	0	0.0	0	0
				5	SPEC	IAL TEA	MS				KIC	CKO	FF R	ETURNS	;		PUNT	RETUR	RNS	
DATE	OPPONENT	ST	ΑT	TT	FF	FR-YDS	BP	BFG	ВХР	1	10 Y	DS	AVG	FC LG	TD	NO	YDS	AVG F	C LG	TD
					M	innesota	l													
9-8 9-15 9-22	ATLANTA at Green Bay OAKLAND	0	0	0		0-0 INACTIVE INACTIVE	0	0	0		_	_ 	— NACTI NACTI	— — VE VE	_	_	— II	ACTIVE		-
9-29 10-6	at Chicago at N.Y. Giants	0	0	0	0	0-0 INACTIVE	0	0	0		_	- ,	— NACTI		_	_		ACTIVE		_
10-13	PHILADELPHIA	0	0	0	0	0-0	0	0	0		_	— "	_	·	_	_	— "			_
10-20	at Detroit	0	0	0	0	0-0	0	0	0		_	_	_		_	_	_			_
10-24 11-3	WASHINGTON at Kansas City	0	0	0	0	0-0 0-0	0	0	0		_	_	_		_		_			_
11-10	at Dallas	Õ	Ō	0	Ō	0-0	Ŏ	0	0		_	_	_		_	_	_			_
11-17 11-24	DENVER — BYE —	1	0	1	0	0-0	0	0	0		_	_	_		_	-	_			_
12-2	at Seattle	0	0	0	0	0-0 0-0	0	0	0		_	_	_		_	-	_			_
12-8 12-15	DETROIT at L.A. Chargers	0	0	0	0	0-0	0	0	0		_	_	_		_		_			_
12-22	GREEN BAŸ	Ö	Ō	0	Ō	0-0	Ö	0	0		_	_	_		_	-	_			_
12-29	CHICAGO	0	0	0	0	0-0	0	0	0	- 1						ı	_			_



College: Oklahoma

Experience: 2nd-year player in 2020

2019 games-starts: 0-0 Career games-starts: 0-0

Born: 9-12-96 Hometown: Katy, Texas

Acquired: D6c'19

A sixth-round pick of the Bengals in 2019, Anderson looks to rebound this season after missing his entire rookie year due to a right knee injury suffered in the preseason finale ... Productive college back when healthy over his four years (2015-18) at Oklahoma, but lost all or most of three seasons due to injuries ... Suffered season-ending right knee injury in first quarter of Oklahoma's second game of 2018; had been cleared for practice by the Bengals midway through '19 training camp, and then re-injured right knee in preseason finale ... Despite missed time at OU, recorded career totals of 200 rushes for 1285 yards and 16 TDs, along with 17 receptions for 281 yards and five TDs.

Career transactions: Selected by Cincinnati in sixth round of 2019 NFL Draft (211th overall) ... Signed with Bengals on 5-10-19.

2019 highlights: Did not play as a rookie, after suffering seasonending right knee injury in preseason finale vs. Indianapolis ... Opened training camp on Active/Non-football Injury list, while finishing recovery from torn ACL in right knee suffered in the second game of 2018 season at Oklahoma ... Returned to practice on Aug. 7, and played in final two preseason games, with a start in the finale vs Indianapolis ... Preseason totals included 13 rushes for nine yards, and five catches for 58 yards ... Placed on Reserve/Injured list on Aug. 31.

College: Spent four seasons (2015-18) at Oklahoma, however he lost all or most of three seasons due to injuries ... Played in 18 career games (nine starts), and totaled 200 rushes for 1285 yards (6.4) and 16 TDs, along with 17 catches for 281 yards (16.5) and five TDs ... In 2018, suffered season-ending knee injury in Game 2 vs. UCLA ... Played in all 14 games (seven starts) in 2017, and rushed 188 times for a team-high 1161 yards and 13 TDs; also added 17 catches for 281 yards and five more TDs ... Rushed for 201 yards on 26 carries (7.7 average), and scored two TDs in CFB semifinal at Rose Bowl vs. Georgia ... Missed all of 2016 due to neck injury suffered in preseason camp in August ... Suffered season-ending leg injury in second game of freshman season in 2015 ... Declared early for 2019 NFL Draft, forgoing final season of eligibility.

Personal: Hometown is Katy, Texas (outside Houston) ... Attended Katy High School, where he rushed for 5493 career yards on 603 carries (9.1 average), and averaged 144.6 yards rushing per game ... As a senior, he rushed for 2485 yards and 36 TDs, and helped lead Katy to Class 6A Division II state championship game ... Graduated from Oklahoma in May 2018 with social sciences degree, and is currently working on his master's degree in human relations.

					RODI	NEY	AND	ERSO	n's s	TAT	IST	ICS						
				RU	SHING	;			REC	EIVII	١G				SCOF	RING		
YEAR	TEAM	G-S	ATT	YDS	AVG	LG	TD	NO	YDS	AVG	LG	TD	TD	TD-R	TD-P	TD-Rt	2-PtC	PTS
2019	Cincinnati	0-0		DID N	OT PLA	Y*			DID I	NOT PL	λY*				DID NOT	PLAY*		
CAREER	₹	0	0	_	_	0	_	_	_	_	_	_	_	_	_	_	_	

NOTE: Anderson was on the Reserve/Injured list for 16 regular-season games with Cincinnati in 2019.

ATKINS, GENO

Considered among the top interior defensive linemen in football, Atkins

enters 2020 with 75.5 career sacks, most ever by a Bengals interior lineman and

six shy of teammate Carlos Dunlap (81.5) for second place on the Bengals' all-

time sack list (DE Eddie Edwards is the franchise's all-time leader with 83.5) ...

Atkins' eight Pro Bowl selections (in 10 seasons) are the most ever by a Bengals

defensive player ahead of CB Lemar Parrish (six) ... Has led the Bengals in

sacks five times in his 10 seasons, and also has finished in at least a share of

the NFL lead for sacks by an interior defensive lineman five times — claimed it

outright three times (2012, '16, '17) and shared it twice ('11 and '15) ... Entering



Height: 6-1 Weight: 300

2020, Bengals are 8-6 when Atkins records more than one sack.

College: Georgia

Experience: 11th-year player in 2020

2019 games-starts: 16-14 Career games-starts: 153-134

Born: 3-28-88

Hometown: Pembroke Pines. Fla.

Acquired: D4a'10

Career transactions: Selected by Cincinnati in fourth round of 2010 NFL Draft (120th overall) ... Signed with Bengals on 7-17-10 ... Signed contract extension with Bengals on 9-2-13 ... Signed contract extension with Bengals on 8-28-18.

2019 highlights: Played in 16 games (14 starts) ... Recorded 47 tackles and 4.5 sacks ... Notched six tackles in Game 3 at Buffalo, including a third-down sack of QB Josh Allen as he was attempting to evade pressure in the pocket ... Sacked Jaguars QB Gardner Minshew twice in a three-minute span in Game 7 vs. Jacksonville ... In Game 10 at Oakland, applied consistent pressure in the Raiders' backfield (two QB hits) and recorded 1.5 sacks of QB Derek Carr ... In Game 12 vs. the N.Y. Jets, was part of defensive effort that held the Jets, who entered the contest having scored 34 points in each of their three previous games, to just six points ... Recorded five tackles in Game 16 vs. Cleveland, and was part of defensive effort that held Browns RB Nick Chubb, who entered the game as the NFL's leading rusher (5.0 yards per carry, 99.6 yards per game), to just a 3.2-yard average and 41 total rushing yards.

Previous seasons: 2010—Fourth-round draftee played his way into regular D-line rotation early in training camp ... Went on to play in every game, with one start, and led team in coaches' compilation of QB pressures (19) ... Had 20 tackles, and was second on team in sacks (three) ... Had first career solo sack on Dec. 19 vs. Cleveland, dropping Colt McCoy for one-yard loss ... Three QB pressures in first pro start, Dec. 12 at Pittsburgh. 2011—Played in every game, with 15 starts, and started Wild Card playoff at Houston ... His 7.5 sacks tied DT Tommy Kelly of Oakland for NFL lead among interior linemen ... First interior lineman to lead Bengals in sacks since 1996 (Dan Wilkinson with 6.5) ... His 68 tackles ranked second on line ... Second on team in QB pressures (22) ... Tied for team lead in combined fumbles forced/recovered (four) ... On Oct. 9 at Jacksonville, scored his first TD at any level of football after recovering a fumble from QB Blaine Gabbert on Jacksonville's final play and returning 10 yards for the score ... Had five tackles with a sack in the team's Wild Card playoff on 1-7-12 at Houston. 2012-Started all 16 games and Wild Card playoff at Houston, and his team-leading 12.5 sacks in regular season were 4.5 ahead of next-best NFL interior lineman (Detroit's Ndamukong Suh at eight) ... Set Bengals record for sacks by an interior lineman, easily topping Dan Wilkinson's eight from 1996 ... Tied for team lead in FFs (four) ... Also led Bengals in TFLs (15) and QB pressures (35) ... Named as AFC Defensive Player of the Week for his performance in Cincinnati's playoff-clinching win Dec. 23 at Pittsburgh, sacking Ben Roethlisberger twice for 17 yards, forcing a fumble and leading line in tackles (eight). 2013—Started at DT in Games 1-9 ... Suffered knee injury (ACL tear) in second guarter of Game 9, Oct. 31 at Miami; and placed Nov. 4 on Reserve/Injured list ... His six sacks led the team through the point of his knee

injury. 2014-Named to his third Pro Bowl, as injury replacement for Detroit DT Ndamukong Suh ... Totaled 34 tackles, three sacks (second on team), eight TFLs (second) and seven QB hits (third) ... On Nov. 23 at Houston, tackled RB Alfred Blue in the end zone for a safety in second quarter, giving Bengals 9-0 lead ... On Dec. 14 at Cleveland, had 10-yard sack of Johnny Manziel to force a punt. 2015—Started in Games 1-16, with 11 sacks (second on team, tied for first among NFL interior linemen) ... Second on team in QB hits (19) ... In Bengals' comeback win vs. Seattle, sacked Russell Wilson at the scrimmage line on third down in fourth guarter, forcing a punt, and Bengals then drove for tying FG that sent game into OT ... Started Wild Card Playoff vs. Pittsburgh, with three tackles and a five-yard sack of Ben Roethlisberger. 2016—Started Games 1-16, with 32 tackles, including team-leading nine sacks ... Had 4.5 sacks in last four games and claimed NFL season lead for sacks by interior linemen (nine) ... Also led Bengals in TFLs (13) and QB hits (26) ... In Game 13 at Cleveland, his 11-yard sacks of Robert Griffin III on consecutive plays in fourth quarter helped seal win. 2017—Played in 16 games with 15 starts ... Did not start Dec. 10 vs. Chicago due to toe injury ... Led team and all NFL interior defensive linemen in sacks with nine ... Had two-sack game Sept. 14 vs. Houston, including sack of Texans QB Deshaun Watson which forced punt ... Recorded a second two-sack game on Dec. 17 at Minnesota, with a nine-yard drop of Minnesota QB Case Keenum on first play from scrimmage ... Sacked QB Jacoby Brissett in first quarter on Oct. 29 vs. Indianapolis, which moved the Colts out of FG range and led to blocked punt. 2018-Started all 16 games at DT ... Selected to Pro Bowl as a starter for the AFC (did not play in game) ... Led Bengals with 10 sacks ... On Sept. 13 vs. Baltimore, had two sacks of Ravens QB Joe Flacco, both of which came on third downs and forced punts ... Recorded a fourth-down sack of Falcons QB Matt Ryan Sept. 30 at Atlanta, giving Cincinnati's offense good field position that led to a TD ... Recorded two sacks of Dolphins QB Ryan Tannehill in win Oct. 7 vs. Miami ... Had season-high six tackles Dec. 16 vs. Oakland, including career-high three sacks, all of which were takedowns of Raiders QB Derek Carr in the fourth quarter while the Bengals were protecting a lead.

Pro Bowl participation: Selected to eight games, and has played in seven ... In 2019 season game, started at NT and logged one tackle, helping AFC team to a 38-33 victory ... In 2017 season game at Orlando, started the contest and had two tackles (both solos), helping the AFC to post a narrow 24-23 victory ... Starter in 2016 season game at Orlando, helping lead 20-13 AFC victory, with 1.5 sacks among three tackles ... Starter and team captain for victorious Team Irvin in 2015 season game at Honolulu, leading team's D-line in tackles (four, with two TFLs) ... Started for victorious Team Irvin in 2014 season game at Glendale, Ariz. (no statistics) ... Voted as AFC starter for 2012 season game and had one tackle ... Two tackles (one TFL) for AFC in 2011 season

College: Played four seasons (2006-09) at Georgia ... Named team's defensive MVP as a senior ... Played in team's last 45 games of his career ... Totaled 50 games and 23 starts ... Helped Bulldogs post 38-14 record, including 4-0 in bowl games ... Totaled 120 tackles, with 11 sacks.

Personal: Hometown is Pembroke Pines, Fla. ... Attended St. Thomas Aguinas High School, where he was named Florida Class 5-A Defensive Player of the Year as a senior ... His father, Gene Atkins, had a 10-year NFL career at S with New Orleans and Miami ... Was a housing major at Georgia ... Enjoys traveling and movies ... First name is pronounced "JEE-no."

						GENO) A1	IKII	IS' ST	ATIST	rics								
						DEFENSE					NTER	CEPT	ONS			SCO	RING		
									FR-							TD-	TD-		
YEAR	TEAM	G-S	ST	AT	TT	SKS-YDS	PD	FF	YDS	NO	YDS	AVG	LG	TD	TD	IntRt	FRRt	S	PTS
2010	Cincinnati	16-1	12	8	20	3-11	1	0	0-0	_	_	_	_	_	0	0	0	0	0
2011	Cincinnati	16-15	41	27	68	7.5-37.5	2	2	2-19	_	_	_	_	_	1	0	1	0	6
2012	Cincinnati	16-16	51	17	68	12.5-90	2	4	0-0	_	_	_	_	_	0	0	0	0	0
2013	Cincinnati	9-9	15	14	29	6-52.5	0	0	0-0	_	_	_	_	_	0	0	0	0	0
2014	Cincinnati	16-16	20	14	34	3-23.5	1	1	0-0	_	_	_	_	_	0	0	0	1	2
2015	Cincinnati	16-16	31	11	42	11-86	0	1	0-0	_	_	_	_	_	0	0	0	0	0
2016	Cincinnati	16-16	21	11	32	9-63	0	0	0-0	_	_	_	_	_	0	0	0	0	0
2017	Cincinnati	16-15	29	17	46	9-65.5	0	0	0-0	_	_	_	_	_	0	0	0	0	0
2018	Cincinnati	16-16	24	21	45	10-55	0	0	0-0	_	_	_	_	_	0	0	0	0	0
2019	Cincinnati	16-14	18	29	47	4.5-23.5	0	0	0-0	_	_	_	_	_	0	0	0	0	0
CAREER	3	153-134	262	169	431	75.5-507.5	6	8	2-19	_	_	_		_	1	0	1	1	8

								POS	TSEA:	SON									
					D	EFENS	SE .				INTER	CEPTI	ONS			SCO	RING		
						SKS-			FR-							TD-	TD-		
YEAR	TEAM	G-S	ST	ΑT	TT	YDS	PD	FF	YDS	NO	YDS	AVG	LG	TD	TD	IntRt	FRRt	S	PTS
2011	Cincinnati	1-1	4	1	5	1-0	0	0	0-0	_	_	_	_	_	_	_	_	_	_
2012	Cincinnati	1-1	0	2	2	0-0	0	0	0-0	_	_	_	_	_	_	_	_	_	_
2013	Cincinnati	0-0			DIE	NOT PL	AY*				DID N	NOT PLA	Y*			DID NO	OT PLAY*		
2014	Cincinnati	1-1	2	1	3	0.5-4	0	0	0-0	_	_	_	_	_	_	_	_	_	_
2015	Cincinnati	1-1	3	0	3	1-5	0	0	0-0	_	_	_	_	_	_	_	_	_	_
CAREER	२	4-4	9	4	13	2.5-9	0	0	0-0	_	_	_	_	_	_	_	_	_	

^{*} NOTE: Atkins was on the Reserve/Injured list for one postseason with Cincinnati in 2013.

					2019 GA	ME-BY-	SAM	E						
					DEF	ENSE					NTERC	EPTIO	NS	
DATE	OPPONENT	ST	AT	TT	SKS-YDS	INT-YDS	PD	FF	FR-YDS	NO	YDS	AVG	LG	TD
9-8	at Seattle	0	2	2	0-0	0-0	0	0	0-0	_	_	_	_	_
9-15	SAN FRANCISCO	1	4	5	0-0	0-0	0	0	0-0	l –	_	_	_	_
9-22	at Buffalo	4	2	6	1-2	0-0	0	0	0-0	l –	_	_	_	_
9-30	at Pittsburgh	0	2	2	0-0	0-0	0	0	0-0	l –	_	_	_	_
10-6	ARIZONA	1	3	4	0-0	0-0	0	0	0-0	l –	_	_	_	_
10-13	at Baltimore	0	0	0	0-0	0-0	0	0	0-0	-	_	_	_	_
10-20	JACKSONVILLE	4	2	6	2-11	0-0	0	0	0-0	l –	_	_	_	_
10-27	L.A. Rams (London)	1	0	1	0-0	0-0	0	0	0-0	-	_	_	_	_
11-3	— BYE — `													
11-10	BALTIMORE	0	1	1	0-0	0-0	0	0	0-0	-	_	_	_	_
11-17	at Oakland	2	3	5	1.5-10.5	0-0	0	0	0-0	-	_	_	_	_
11-24	PITTSBURGH	1	2	3	0-0	0-0	0	0	0-0	-	_	_	_	_
12-1	N.Y. JETS	1	3	4	0-0	0-0	0	0	0-0	_	_	_	_	_
12-8	at Cleveland	0	1	1	0-0	0-0	0	0	0-0	-	_	_	_	_
12-15	NEW ENGLAND	1	1	2	0-0	0-0	0	0	0-0	-	_	_	_	_
12-22	at Miami	0	0	0	0-0	0-0	0	0	0-0	-	_	_	_	_
12-29	CLEVELAND	2	3	5	0-0	0-0	0	0	0-0	_	_	_	_	
TOTALS		18	29	47	4 5-23 5	0-0	0	0	0-0	_		_		

BAILEY, MARKUS





Height: 6-0 Weight: 235 College: Purdue

Experience: Rookie in 2020

2019 games-starts: 0-0 Career games-starts: 0-0

Born: 3-7-97

Hometown: Columbus. Ohio Acquired: D7'20

An Ohio native (Hilliard) and rookie seventh-round pick, Bailey spent five seasons (2015-20) at Purdue and proved to be one of the most productive defenders in the Big Ten when healthy ... Considered by some draft analysts to have second- to third-round ability on film, however he slipped to the seventh round due to two serious knee injuries in college ... Tore ACL in left knee as a true freshman in 2015, and then tore ACL in right knee in second game of senior season ... Played in 43 career games at Purdue, and totaled 327 tackles, including 28 for losses and 13.5 sacks ... In three full seasons at Purdue, he led team in tackles twice and finished second once ... Also considered strong in pass coverage, he had 13 career PDs and six INTs.

Career transactions: Selected by Cincinnati in seventh round of 2020 NFL Draft (215th overall) ... Signed with Bengals on 7-21-20.

Defensive coordinator Lou Anarumo says: "He's had obviously a little bit of an injury history, but we feel good about it. And we feel good about his ability. He's done it all — he's played out in space as a displaced linebacker out covering receivers, he's covered tight ends, he's blitzed. He really showed up (on film). He's a football junkie. He's one of those guys that's a gym rat — he's always in there. I know those coaches well there (at Purdue), and they've got to kick the kid out of the building. He can do all three (linebacker) positions. He brings flexibility and has a passion for the game."

College highlights: Spent five seasons (2015-20) at Purdue, and saw action in 43 career games ... Totaled 327 career tackles, including 28 for losses and 13.5 sacks, and added 13 PDs, six INTs (one pick-six), two FFs and a FR ... Knee injuries limited him to just three healthy seasons (2016-18), but he played in all 38 possible games during that span ... A decorated student athlete, he earned Academic All-Big Ten honors in each of his three injury-free seasons

and was a semifinalist for the Campbell Trophy (nation's top football scholar athlete) in his injury-shortened senior season. 2019—Team co-captain ... Suffered season-ending right knee injury (torn ACL) in second game of season (Sept. 7 vs. Vanderbilt) ... Finished with 14 tackles, including two for losses and one sack. 2018—Started all 13 games and led team with 115 tackles, including nine for losses and team-high 5.5 sacks, and had three PDs, an INT and a FF ... Posted six double-digit tackle performances: against Ohio State (15), Nebraska (11), Boston College (10), Michigan State (11), Wisconsin (11) and Music-City Bowl vs. Auburn (11) ... Named Big Ten Defensive Player of the Week for 15tackle performance (career-high) in upset win over No. 2 Ohio State, which also included a 41-yard pick-six in the fourth quarter to seal the victory. 2017— Started all 13 games, and finished second on team with 89 tackles, including 11 for losses and seven sacks, along with three PDs, an INT, a FF and a FR ... Had four tackles and an INT on Sept. 16 at Missouri ... Posted career-high 10 solo tackles, including two for losses, at No. 7 Wisconsin ... Had nine tackles and two sacks on Sept. 8 vs. No. 8 Michigan ... Posted 11 tackles in Foster Farms Bowl vs. Arizona. 2016—Started all 12 games and led team with 97 tackles, including six for losses, along with team-high four INTs ... Posted eight solo tackles and a pair of INTs in season finale at Indiana. 2015—Played in three games and saw action mostly as a reserve, before suffering a season-ending left knee injury (torn ACL). Finished season with 12 tackles.

High school: Attended Hilliard Davidson High School in Hilliard, Ohio (outside Columbus) ... As a senior, recorded 100 tackles, three INTs and three FFs ... Totaled 160 tackles and four INTs as a junior.

Personal: Hometown is Hilliard, Ohio (outside Columbus) ... Graduated from Purdue in December 2018 with bachelor's degree in movement and sport sciences, and earned master's degree in leadership from Purdue in May 2020.

BATES, JESSIE, III



Height: 6-1 Weight: 200

College: Wake Forest

Experience: 3rd-year player in 2020

2019 games-starts: 16-16 Career games-starts: 32-32

Born: 2-26-97

Hometown: Fort Wayne, Ind.

Acquired: D2'18

Considered one of Cincinnati's top young defenders, Bates enters 2020 having started all 32 possible games at S since joining the Bengals as a second-round pick in '18 ... Topped 100 tackles in each of his first two seasons ... Led Bengals in defensive snaps in each of first two seasons, including 99 percent (1059 of 1070) of defensive snaps in 2019 ... Finished third on team in tackles (100) in 2019, and added three INTs (second on team) and a team-high nine PDs ... In 2018, became just the sixth Bengals rookie ever to lead the team in tackles (111), and was team's first rookie defender to start all 16 games since LB Takeo Spikes in 1998.

Career transactions: Selected by Cincinnati in second round of 2018 NFL Draft (54th overall) ... Signed with Bengals on 5-12-18.

2019 highlights: Started all 16 games at S, and played a team-high 99 percent of defensive snaps (1059 of 1070) ... Totaled 100 tackles (third on team), along with three INTs (second on team), nine PDs (led team), one FF and one FR ... Had 11 tackles (eight solo) in Game 2 vs. San Francisco ... Recorded his first-career fumble recovery in Game 4 at Pittsburgh, giving Cincinnati's offense a start in the red zone ... In Game 7 vs. Jacksonville, recorded team-high 12 tackles, which tied his career high ... Had a team-high seven tackles in Game 8 against the L.A. Rams (London) ... Had a team-leading eight tackles in Game 9 vs. Baltimore ... In Game 10 at Oakland, jumped a route and intercepted a QB Derek Carr pass in the third quarter that set up a Bengals FG ... In Game 12 vs. the N.Y. Jets, was part of defensive effort that held the Jets, who entered the contest having scored 34 points in each of their three previous games, to just six points ... In Game 13 at Cleveland, intercepted a Baker Mayfield pass to set up a Bengals TD drive ... In Game 15 at Miami, recorded five tackles, a PD and an FF.

Previous seasons: 2018—Started all 16 games at FS ... Elevated to No. 1 FS role in 2018 preseason after team released veteran starter George lloka ... Played a team-high 98.7 percent of Cincinnati's defensive snaps (1114 of 1129), and was first Bengals rookie defender to start all 16 games since Takeo Spikes in 1998 ... Recorded team-high 111 tackles, and was the first Bengals rookie to lead the team in that category since Vontaze Burfict in 2012 ... Also recorded seven PDs, including three INTs (second on team) ... Selected to the All-Rookie team by the Professional Football Writers of America ... Recorded first career INT on Sept. 13 vs. Baltimore, when he picked off Ravens QB Joe Flacco in the first quarter ... On Oct. 7 vs. Miami, intercepted a pass from Dolphins QB Ryan Tannehill late in the fourth quarter to help seal a Bengals win ... Recorded season-high 12 tackles Oct. 21 at Kansas City ... Scored first career TD on Oct. 28 vs. Tampa Bay, after he intercepted Bucs QB Jameis Winston and returned it 21 yards for a score.

College: Spent three years (2015-17) at Wake Forest, with a redshirt season in '15 ... Played in 24 games, with 21 starts, in two seasons of action ... Totaled 179 tackles, including 120 solo, with 9.5 tackles for losses, six INTs, nine pass breakups and two forced fumbles ... Averaged 32.5 return yards on his six career INTs, and his 195 total return yards were third-most in school history ... Also saw time at punt returner, with 26 career returns for 234 yards (9.0) and a TD.

Personal: Hometown is Fort Wayne, Ind. ... Attended Snider High School in Fort Wayne, Ind. ... As a senior, recorded nine INTs, tying Snider's record set by NFL Hall of Famer Rod Woodson ... Earned first-team all-state honors (AP) as a junior and senior ... Also played basketball (point guard) and baseball (center field) for Snider.

					J	JESSI	EΒ	ATE	s III's	STAT	ISTI	CS							
					D	EFENS	E				INTER	CEPTI	ONS			SCO	RING		
						SKS-			FR-							TD-	TD-		
YEAR	TEAM	G-S	ST	ΑT	TT	YDS	PD	FF	YDS	NO	YDS	AVG	LG	TD	TD	IntRt	FRRt	S	PTS
2018	Cincinnati	16-16	73	38	111	0-0	7	0	0-0	3	42	14.0	21t	1	1	1	0	0	6
2019	Cincinnati	16-16	71	29	100	0-0	9	1	1-0	3	33	11.0	20	0	0	0	0	0	0
CAREE	₹	32-32	144	67	211	0-0	16	1	1-0	6	75	12.5	21t	1	1	1	0	0	6

		-												
					2019 GA	ME-BY-	GAM	E						
					DEF	ENSE				1	NTERC	EPTIO	NS	
DATE	OPPONENT	ST	AT	TT	SKS-YDS	INT-YDS	PD	FF	FR-YDS	NO	YDS	AVG	LG	TD
9-8	at Seattle	2	3	5	0-0	0-0	0	0	0-0	0	0	_	_	0
9-15	SAN FRANCISCO	8	3	11	0-0	0-0	0	0	0-0	0	0	_	_	0
9-22	at Buffalo	6	2	8	0-0	0-0	0	0	0-0	0	0	_	_	0
9-30	at Pittsburgh	4	2	6	0-0	0-0	0	0	1-0	0	0	_	_	0
10-6	ARIZONA	3	3	6	0-0	0-0	0	0	0-0	0	0	_	_	0
10-13	at Baltimore	6	2	8	0-0	0-0	1	0	0-0	0	0	_	_	0
10-20	JACKSONVILLE	8	4	12	0-0	0-0	0	0	0-0	0	0	_	_	0
10-27	L.A. Rams (London)	7	0	7	0-0	0-0	1	0	0-0	0	0	_	_	0
11-3	— BYE —													
11-10	BALTIMORE	7	1	8	0-0	1-20	1	0	0-0	1	20	20.0	20	0
11-17	at Oakland	3	4	7	0-0	1-4	1	0	0-0	1	4	4.0	4	0
11-24	PITTSBURGH	4	0	4	0-0	0-0	0	0	0-0	0	0	_	_	0
12-1	N.Y. JETS	4	3	7	0-0	0-0	1	0	0-0	0	0	_	_	0
12-8	at Cleveland	1	1	2	0-0	1-9	3	0	0-0	1	9	9.0	9	0
12-15	NEW ENGLAND	4	0	4	0-0	0-0	0	0	0-0	0	0	_	_	0
12-22	at Miami	3	1	4	0-0	0-0	1	1	0-0	0	0	_	_	0
12-29	CLEVELAND	1	0	1	0-0	0-0	0	0	0-0	0	0	_	_	0
TOTALS		71	29	100	0-0	3-33	9	1	1-0	3	33	11.0	20	0





Height: 5-11 Weight: 205

BELL, VONN

College: Ohio State

Experience: 5th-year player in 2020

2019 games-starts: 13-13 Career games-starts: 61-45

Born: 12-12-94

Hometown: Rossville, Ga. Acquired: UFA(N.O.)'20

Bell signed with the Bengals as an unrestricted free agent in 2020, after spending his first four seasons (2016-19) with the New Orleans Saints ... Enters 2020 with 61 career games played (45 starts), 334 tackles, eight sacks, 14 PDs, one INT, seven FFs and seven FRs ... Known for his tackling proficiency, he ranked within the top two on the team in both total tackles and solo tackles in each of his four seasons in New Orleans ... Helped the Saints to top-five run defenses in each of the last two seasons ... Led the NFL in fumble recoveries (five) in 2019, and led all NFL DBs in sacks (4.5) in 2017 ... Played collegiately at Ohio State, where he helped team to a national championship in 2014 ... Originally a second-round draft pick of the Saints in 2016.

Career transactions: Selected by New Orleans in second round of 2016 NFL Draft (61st overall) ... Signed with Saints on 5-11-16 ... Signed as unrestricted free agent with Cincinnati on 3-26-20.

2019 highlights: Played and started 13 games for New Orleans, along with Divisional Playoff vs. Minnesota ... Inactive for the final three regularseason games due to a knee injury ... Totaled 86 tackles (second on team), including 1.5 sacks, and had one INT, five PDs, two FFs and an NFL-best five FRs (one returned for a TD) ... Helped Saints rank fourth in the NFL in run defense (91.3 yards/game) ... On Sept. 22 at Seattle, recovered a fumble by RB Chris Carson and returned it 33 yards for his first-career TD ... Had 10 tackles and a PD on Sept. 29 vs. Dallas, and recovered a Jason Witten fumble, and then forced and recovered a fumble by Ezekiel Elliott that set up a Saints FG drive to end the half ... Recorded eight tackles and a PD on Oct. 20 at Chicago, and forced and recovered a fumble by WR Anthony Miller in the first quarter that set up a Saints TD drive ... On Nov. 17 at Tampa Bay, had a shared sack of Jameis Winston, and later intercepted Winston with :09 remaining in the first half to thwart a Bucs scoring opportunity ... Recovered a Matt Ryan fumble in the fourth quarter on Nov. 28 at Atlanta, setting up the Saints' offense in Atlanta territory and ultimately leading to a FG ... After missing final three regular-season games with a knee injury, returned to start Divisional Playoff vs. Minnesota and recorded seven tackles and recovered an Adam Thielen fumble on the third play of the game that set up a Saints FG drive.

Previous seasons: 2016—Played in all 16 games (14 starts) as a rookie for New Orleans ... Totaled 83 tackles, a sack, four PDs, two FFs and a FR ... Also had four tackles on special teams ... Made first career start on Sept. 18 at the N.Y. Giants and racked up 10 tackles ... Recorded nine tackles and a FF on Oct. 2 at San Diego ... On Nov. 6 at San Francisco, recorded six tackles, a half sack and a FR. 2017—Played all 16 games (10 starts) for New Orleans, and totaled 78 tackles (led team), 4.5 sacks (led all NFL DBs), two PDs and two FFs ... Helped Saints rank tied for 10th in the NFL in points allowed per game (20.4) ... Also had career-high five tackles on special teams ... On Nov. 5 at Tampa Bay, posted five tackles, including a half sack, along with a PD and FF ... On Nov. 19, recorded career-high 13 tackles, including sack/fumble on Washington QB Kirk Cousins that sealed OT win ... Led team with 17 tackles in postseason play ... Had team-high nine tackles in Wild Card Playoff win vs. Carolina, and his 17-yard sack of Cam Newton on fourth-and-23 with :11 remaining in the game sealed a win for New Orleans ... Eight tackles in Divisional Playoff at Minnesota. 2018—Played in all 16 games (eight starts) for New Orleans ... Totaled 87 tackles (second on team), a sack, three PDs, a FF and a FR ... Helped Saints rank No. 2 in the NFL in run defense (80.2) ... On Thanksgiving night vs. Atlanta, posted seven tackles and recovered a Matt Ryan Fumble at the end of the first half that thwarted a Falcons drive that had reached the Saints' 23-yard line ... Started both of Saints' playoff games and totaled seven tackles and a PD.

College: Spent three years (2013-15) at Ohio State ... Posted career totals of 176 tackles, nine INTs, 24 PDs and two FRs ... First-team All-American (AP) as junior, and semifinalist for Jim Thorpe Award (nation's top DB) ... As sophomore in 2014, started 14 games and had 92 tackles (second on team) for OSU team that won national championship in first-ever College Football Playoff.

Personal: Hometown is Rossville, Ga. (outside Chattanooga, Tenn.) ... Attended Ridgeland High School in Rossville, where as a senior he totaled 146 tackles and three INTs on defense, and 1700 all-purpose yards and 21 TDs on offense ... Helped Ridgeland to 13-2 record and Georgia Class AAAA state runner-up finish as a senior ... Began his high school career at Central High School in Chattanooga ... His father, Vincent, played OLB at Murray State.

							V	ON	NΒ	=	'S S	1	ΑП	STI	CS									
							DEFE	NSE						- II	NTER	CEPT	IONS	5			SCOF	RING		
YEAR	TEAM	G-S		ST	AT	TT	SKS-Y	/DS	PD	FF	FR YDS			NO	YDS	AVG	LG	TD		TD	TD- IntRt	TD- FRRt	s	PTS
2016 2017 2018	New Orleans New Orleans New Orleans	16-14 16-10 16-8		58 57 61	25 21 26	83 78 87	4.5-2	1-9	4 2 3	2 2 1	1-(0-(1-(0 0 0	0 0 0	_ _ _	_ _ _	0 0 0		0 0 0	0 0 0	0 0 0	0 0 0	0 0
CAREEF														1	19 19	19.0 19.0	19 19	0	+	1	0	1	0	6 6
YEAR	SPECIAL TEAMS														OFF R AVG		LG	TD	NO	PUN	T RE			TD
2016 2017 2018 2019	New Orleans New Orleans New Orleans	3 5 2 3	1 0 0	4 5 2	0 0 0		0-0 0-0 0-0 0-0	0 0 0	0 0 0		0 0 0		_	_	=			Ξ	_ _ _	=	- - 	- - -	=	=
CAREEF	New Orleans	13	1	14	0		0-0	0	0		0			_		_	_	_			_	_	<u> </u>	_
									PC	ST	SE	AS(ON											

CAREER	2	13	1	14	0		0-0	0	0	0		_	-			_	_	_	_	_		_	_
									PC	STS	EA	SO	N										
						D	EFEN	ISE					I	NTER	CEPTI	ONS			S	COR	RING		
YEAR	TEAM	G-S		ST	AT	TT	SKS YDS		D F		R- DS		NO	YDS	AVG	LG	TD	TE	TI) Intl		TD- FRRt	s	PTS
2017 2018	New Orleans New Orleans	2-2 2-2		12 5	5 2	17 7	1-17 0-0)	0	0 0)-0)-0		_	_	_	_	_	_	- ·		_	=	=
2019 CAREEF	New Orleans	1-1		21	10	7 31	0-0 1-17		0	-	-6 -6		_					-		_			
CAREER	(1			CIAL			1	U I	1-0	1	KIC	OFF	ETU	RNS	_		PUNT	RE	TURN	S	_
YEAR	TEAM	ST	ΑT	TT	FF	FR-1		BP	BFG	ВХР		NO	YDS			LG	TD	NO	YDS	AVG		LG	TD
2018	New Orleans	1	0	1	0		0-0	0	0	0		_	_	_		_	_	_	_	_		_	_
CAREEF	}	1	0	1	0		0-0	0	0	0		_	_			_	_	_	_			_	

			201	9 REC	GULAR-SE	ASON C	AME	E-BY-	GAME					
					DEF	ENSE				II	NTERC	EPTIO	NS	
DATE	OPPONENT	ST	AT	TT	SKS-YDS	INT-YDS	PD	FF	FR-YDS	NO	YDS	AVG	LG	TD
					New (Orleans								
9-8	HOUSTON	5	2	7	0-0	0-0	0	0	0-0	0	0	_	_	0
9-15	at L.A. Rams	4	1	5	0-0	0-0	0	0	0-0	Ö	0	_	_	0
9-22	at Seattle	5	4	9	0-0	0-0	1	0	1-33	0	0	_	_	0
9-29	DALLAS	7	3	10	0-0	0-0	1	1	2-0	0	0	_	_	0
10-6	TAMPA BAY	3	0-0	0	0	_	_	0						
10-13	at Jacksonville	1	0-0	0	0	_	_	0						
10-20	at Chicago	7	1	8	0-0	0-0	1	1	1-0	0	0	_	_	0
10-27	ARIZONĂ	4	1	5	0-0	0-0	0	0	0-0	0	0	_	_	0
11-3	— BYE —													
11-10	ATLANTA	5	2	7	0-0	0-0	0	0	0-0	0	0	_	_	0
11-17	at Tampa Bay	2	1	3	0.5-3	1-19	1	0	0-0	1	19	19.0	19	0
11-24	CAROLINA	8	1	9	0-0	0-0	1	0	0-0	0	0	_	_	0
11-28	at Atlanta	4	0	4	0-0	0-0	0	0	1-5	0	0	_	_	0
12-8	SAN FRANCISCO	8	4	12	1-11	0-0	0	0	0-0	0	0	_	_	0
12-16	INDIANAPOLIS					CTIVE						CTIVE		
12-22	at Tennessee					CTIVE CTIVE						CTIVE		
12-29	at Carolina						INAC	CTIVE						
TOTALS		63	23	86	1.5-14	1-19	5	3	5-38					
			CDE	CIAL T	FAREC		1/1/	WOFF	DETLIBNE		DILLARE	DETIII	DIAC	

					SPEC	IAL TEA	MS				(ICK	OFF R	ETU	RNS			PUNT	RET	URN	S	
DATE	OPPONENT	ST	ΑT	TT	FF	FR-YDS	BP	BFG	BXP	NO	YDS	AVG	FC	LG	TD	NO	YDS	AVG	FC	LG	TD
					Nev	v Orlear	ıs														
9-8	HOUSTON	0	0	0	0	0-0	0	0	0	_	_	_	_	_	_	_	_	_	_	_	_
9-15	at L.A. Rams	0	0	0	0	0-0	0	0	0	l –	_	_	_	_	_	_	_	_	_	_	_
9-22	at Seattle	0	0	0	0	0-0	0	0	0	l –	_	_	_	_	_	_	_	_	_	_	_
9-29	DALLAS	0	0	0	0	0-0	0	0	0	l –	_	_	_	_	_	_	_	_	_	_	_
10-6	TAMPA BAY	0	0	0	0	0-0	0	0	0	l –	_	_	_	_	_	_	_	_	_	_	_
10-13	at Jacksonville	0	0	0	0	0-0	0	0	0	l –	_	_	_	_	_	_	_	_	_	_	_
10-20 10-27	at Chicago	0	0	0	0	0-0	0	0	0	_	_	_	_	_	_	_	_	_	_	_	_
10-27	ARIZONĂ	1	0	1	0	0-0	0	0	0	_	_	_	_	_	_	_	_	_	_	_	_
11-3	— BYE —																				
11-10	ATLANTA	0	0	0	0	0-0	0	0	0	_	_	_	_	_	_	_	_	_	_	_	_
11-17	at Tampa Bay	0	0	0	0	0-0	0	0	0	_	_	_	_	_	_	_	_	_	_	_	_
11-24	CAROLINA	0	0	0	0	0-0	0	0	0	_	_	_	_	_	_	_	_	_	_	_	_
11-28	at Atlanta	1	0	1	0	0-0	0	0	0	_	_	_	_	_	_	I —	_	_	_	_	_
12-8	SAN FRANCISCO	1	0	1	0	0-0	0	0	0	_	_	-		_	_	-	_			_	_
12-16	INDIANAPOLIS					NACTIVE						INACTI						NACTIV			
12-22	at Tennessee					NACTIVE						INACTI						NACTIV			
12-29	at Carolina				II	NACTIVE						INACTI	VE					NACTIV	Έ		
TOTALS	•	3	0	3	0	0-0	0	0	0	_	_	_	_	_	_	_	_	_	_		_

BERNARD, GIOVANI



Height: 5-9 Weight: 205

College: North Carolina

Experience: 8th-year player in 2020

2019 games-starts: 16-2 Career games-starts: 99-20

Born: 11-22-91

Hometown: Boca Raton, Fla.

Acquired: D2a'13

Since joining the Bengals as a second-round pick in 2013, Bernard has continued to be a reliable weapon both on the ground and in the passing game ... Enters 2020 ranked second in Bengals history in both receptions (295) and receiving yards (2512) by a RB, trailing only James Brooks (297 and 3012), who played seven Bengals seasons from 1984-91 ... Rushed 53 times for 170 yards in 2019, and added 30 catches for 234 yards ... Entering 2020, Bengals are 10-1-1 when he has at least 15 rushing attempts ... Set a team record for receiving yards in a game by a RB (128) in 2015 at Arizona ... His 89-yard TD run vs. Carolina in '14 is second-longest rush in team history ... Was Bengals' 2019 nominee for NFL's Walter Payton Man of the Year Award.

Career transactions: Selected by Cincinnati in second round of 2013 NFL Draft (37th overall) ... Signed with Bengals on 5-23-13 ... Signed contract extension with Bengals on 6-8-16 ... Signed contract extension with Bengals on 9-3-19.

2019 highlights: Played in 16 games, with two starts ... Finished with 170 rushing yards on 53 carries, and 234 receiving yards on 30 catches ... Saw action on 40.4 percent of team's offensive snaps (443 of 1098) ... In Game 1 at Seattle, had two receptions for 42 yards, including a season-long 35-yard catch and run that led to a 45-yard field goal ... Had four catches 16 yards in Game 4 at Pittsburgh ... Had three catches for 16 yards in Game 5 vs. Arizona ... His 14-yard red-zone catch in the fourth quarter of Game 6 at Baltimore set up a short TD run by QB Andy Dalton ... Had three rushes for 31 yards in Game 8 against the L.A. Rams (London), and also contributed two catches for 14 yards ... Was named Bengals' 2019 nominee for NFL's Walter Payton Man of the Year Award.

Previous seasons: 2013—Rookie's 1209 yards from scrimmage ranked second on team, behind WR A.J. Green, and his total was second-most in Bengals history by a rookie, behind only 1388 by HB Corey Dillon in 1997 ... Rushed for 4.1-yard average (170-695), and his 56 receptions (second on team) set a Bengals record for a RB, breaking James Brooks' record of 55 in 1985 ... His 514 receiving yards were third-most for any Bengals RB ... Scored eight TDs (five rushing, three receiving) ... Led team in offensive touches (226), and selected to All-Rookie team by Pro Football Weekly/Pro Football Writers Association ... On Sept. 16 vs. Pittsburgh, became first Bengals rookie to score rushing and receiving TD in same game since FB Craig Taylor in 1989 ... Had 100 scrimmage yards (72 receiving and 28 rushing) Oct. 13 at Buffalo, scoring 20-yard TD on shovel pass in second quarter and adding key 23-yard receiving gain in OT ... On Oct. 31 at Miami, scored two TDs, including 35-yard highlight reel effort on which he appeared to be stopped for a loss but reversed field and slipped multiple tackles en route to end zone ... On Dec. 8 vs. Indianapolis, rushed for team season-high 99 yards on 12 carries (8.3) and caught four-for-49, leading team in scrimmage yards with personal season-high of 148 ... Logged 118 scrimmage yards in Wild Card playoff on 1-5-14 vs. San Diego (12-45 rushing and 7-73 receiving). 2014—Contributed 1029 scrimmage yards despite missing Games 8-10 due to hip and clavicle injuries ... Ranked third in scrimmage yards and second in TDs (seven) ... Tallied career-best 169 yards from scrimmage (team high for the season) Sept. 14 vs. Atlanta, rushing 27-for-90, with a four-yard TD, and catching a team-high five-for-79 ... Two one-yard TD runs Sept. 21 vs. Tennessee ... On Oct. 12 vs. Carolina, had 18 rushes for a career-high 137 yards (7.6), with an 89-yard TD, second-longest rush in Bengals history ... Logged 103 scrimmage yards Dec. 14 at Cleveland, rushing 15-for-79 (5.3), and caught three-for-24, including key 14-yard reception to Browns five on a third-down play on opening TD drive ... Led team in scrimmage yards (52) in Wild Card playoff at Indianapolis. 2015—Played in Games 1-16, with one start, and also played in Wild Card playoff ... Finished regular season 154-for-730 rushing (4.7 average), with two TDs, and also had 49 receptions for 472 yards

(9.6) ... Key performer in win Sept. 20 vs. San Diego, rushing 20-for-123 (6.2) and adding three receptions for 16 yards ... On Sept. 27 at Baltimore, his 23-yard run through traffic with a dump-off pass helped key winning TD drive ... On Oct. 11 vs. Seattle, led team in rushing (15-80) and yards from scrimmage (101), including a 13-yard run that put Cincinnati in range for the winning FG in overtime ... His 128 receiving yards Nov. 22 at Arizona set team record for a RB in a game, surpassing 119 by Brandon Bennett in 1998 at Pittsburgh ... Rushed six-for-28 (4.7) and had two catches for two yards in Wild Card playoff on 1-9-16 vs. Pittsburgh. 2016—Played in Games 1-10, with two starts ... Placed Nov. 22 on Reserve/Injured, due to knee injury (ACL tear) suffered in Game 10 ... Rushed 91-for-337 (3.7) with two TDs and caught 39-for-336 (8.6) with one TD ... On Sept. 18 at Pittsburgh, had career-best nine catches for 100 yards, with 25yard TD catch, and also rushed five-for-17 ... Rushed 11-for-52 with eight-yard TD, and had 14-yard reception on Oct. 30 vs. Washington in London ... Placed Nov. 22 on Reserve/Injured list, due to knee injury suffered Nov. 20 vs. Buffalo. 2017—Played in all 16 games (two starts), a year after suffering a seasonending knee injury, and was named team's recipient of the annual Ed Block Courage Award ... Rushed for 458 yards and two TDs on 105 carries (4.4-yard average), and had 43 receptions for 389 yards and two TDs ... His average per rush led the team, and his rushing yardage total ranked second ... Receptions and receiving yards led all running backs ... Rushed for 116 yards and one TD on 23 carries Dec. 24 vs. Detroit ... Recorded 61-yard TD reception Oct. 1 at Cleveland, his longest of the season, on screen pass from QB Andy Dalton ... Had season-high 68 receiving yards Dec. 10 vs. Chicago, along with 62 yards rushing ... After starting HB Joe Mixon suffered concussion early in game Dec. 4 vs. Pittsburgh, Bernard filled in and led team in rushing with 13 carries for 77 yards. 2018—Played in 12 games with four starts, missing Games 5-8 due to a knee injury suffered in Game 4 at Atlanta ... Rushed for 211 yards and three TDs on 56 carries (3.8-yard average), and had 35 receptions for 218 yards ... Started Games 3-4 in place of injured HB Joe Mixon (knee) ... Rushed for 61 yards on 12 carries and five receptions for 25 yards Sept. 23 at Carolina ... Recorded 15 rushes for 69 yards and two TDs on Sept. 30 at Atlanta ... Had six receptions for 32 yards on Dec. 2 vs. Denver.

College: Played two seasons (2011-12) at North Carolina, after taking a redshirt year in '10 due to knee injury ... Scored 31 TDs over his two campaigns and set school record for yards-per-rush (5.9) ... Rushed for 2481 yards and added 852 more as a receiver (92 catches) ... First UNC player since Natrone Means in 1990-91 to produce back-to-back 1000-yard rushing seasons (1253 and 1228) ... Consistent performer who averaged 107.9 rushing yards and 144.9 yards from scrimmage per game ... Scored 19 TDs in his 10 games in 2012, including two on punt returns, and finished second in voting for ACC Player of the Year ... In 2011, joined Amos Lawrence (1977) as only freshman tailbacks in UNC history to earn first-team All-ACC.

Personal: Hometown is Boca Raton, Fla. ... Attended St. Thomas Aquinas High School in Fort Lauderdale, Fla., where he was rated the No. 2 RB in Florida by the Orlando Sun-Sentinel, helping guide Raiders to consecutive Class 5A state titles as a sophomore and junior, followed by a 13-1 season as a senior ... Older brother, Yvenson, was an All Pac-10 tailback at Oregon State and played in CFL ... Son of Haitian immigrants who established a dry cleaning business in Boca Raton ... Has made trips to Haiti during offseasons for community work activities ... In 2011, when he made successful comeback from serious 2010 knee injury (ACL tear), he won ACC's Brian Piccolo Award, for player displaying most courage ... Established the RunGio Foundation to benefit a school in Haiti named after his mother, Josette Liuberis ... Hobbies include watching Netflix and photography ... Exercise and Sport Science major at North Carolina ... Married (wife Chloé) ... First name is pronounced "jee-o-VAHN-ee."

					GIO\	/AN	I BEK	RNARD)'S S'	TATI	STI	CS						
				RU	SHING	;			REC	EIVIN	IG				SCOR	RING		
YEAR	TEAM	G-S	ATT	YDS	AVG	LG	TD	NO	YDS	AVG	LG	TD	TD	TD-R	TD-P	TD-Rt	2-PtC	PTS
2013	Cincinnati	16-0	170	695	4.1	35t	5	56	514	9.2	41	3	8	5	3	0	0	48
2014	Cincinnati	13-9	168	680	4.0	89t	5	43	349	8.1	46	2	7	5	2	0	0	42
2015	Cincinnati	16-1	154	730	4.7	28	2	49	472	9.6	45	0	2	2	0	0	0	12
2016	Cincinnati	10-2	91	337	3.7	17	2	39	336	8.6	32	1	3	2	1	0	0	18
2017	Cincinnati	16-2	105	458	4.4	25	2	43	389	9.0	61t	2	4	2	2	0	0	24
2018	Cincinnati	12-4	56	211	3.8	23	3	35	218	6.2	26	0	3	3	0	0	0	18
2019	Cincinnati	16-2	53	170	3.2	25	0	30	234	7.8	35	0	0	0	0	0	0	0
CAREE	₹	99-20	797	3281	4.1	89t	19	295	2512	8.5	61t	8	27	19	8	0	0	162

					SPEC	IAL TEA	MS				KICK	OFF R	ETU	RNS			PUNT	RET	URN	S	
YEAR	TEAM	ST	ΑT	TT	FF	FR-YDS	BP	BFG	BXP	NO	YDS	AVG	FC	LG	TD	NO	YDS	AVG	FC	LG	TD
2015	Cincinnati	l –	_	_	_	_	_	_	_	1	6	6.0	0	6	0	l –	_	_	_	_	_
2017	Cincinnati	l –	_	_	_	_	_	_	_	1	7	7.0	0	7	0	l –	_	_	_	_	_
2018	Cincinnati	l —	_	_	_	_	_	_	_	2	25	12.5	0	14	0	_	_	_	_	_	_
2019	Cincinnati	-	_	_	_	_	_	_	_	1	14	14.0	0	14	0	–	_	_	_	_	_
CAREER	₹	_	_	_	_	_	_	_	_	5	52	10.4	0	14	0	-	_	_	_	_	

RUSHING SINGLE-GAME HIGHS: ATTEMPTS—27 (9-14-14 vs. Atlanta). YARDS—137 (10-12-14 vs. Carolina). LONG—89t (10-12-14 vs. Carolina). TOUCHDOWNS—2

(three times; most recently on 9-30-18 at Atlanta).

RECEIVING SINGLE-GAME HIGHS: RECEPTIONS—9 (9-18-16 at Pittsburgh). YARDS—128 (11-22-15 at Arizona). LONG—61t (10-1-17 at Cleveland). TOUCHDOWNS—1 (eight times; most recently on 10-1-17 at Cleveland).

							PO	STSEA	SON	I								
				RU	SHING	;			REC	EIVIN	IG				SCOF	RING		
YEAR	TEAM	G-S	ATT	YDS	AVG	LG	TD	NO	YDS	AVG	LG	TD	TD	TD-R	TD-P	TD-Rt	2-PtC	PTS
2013	Cincinnati	1-0	12	45	3.8	12	0	7	73	10.4	17	0	_	_	_	_	_	_
2014	Cincinnati	1-0	3	6	2.0	6	0	8	46	5.8	13	0	l —	_	_	_	_	_
2015	Cincinnati	1-0	6	28	4.7	14	0	2	2	1.0	4	0	–	_	_	_	_	_
CAREER	₹	3-0	21	79	3.8	14	0	17	121	7.1	17	0	_	_	_	_	_	

			C/	AREER G	AME-B	Y-GAME					
			R	USHING				REC	EIVING		
DATE	OPPONENT	ATT	YDS	AVG	LG	TD	NO	YDS	AVG	LG	TD
2013 / CII	NCINNATI										
9-8 9-16 9-22 9-29 10-6 10-13 10-20 10-27 10-31 11-10	at Chicago PITTSBURGH GREEN BAY at Cleveland NEW ENGLAND at Buffalo at Detroit N.Y. JETS at Miami at Baltimore CLEVELAND	4 8 10 10 13 15 7 5 9 14	22 38 50 37 62 28 27 18 79 58 45	5.5 4.8 5.0 3.7 4.8 1.9 3.9 3.6 8.8 4.1 4.5	7 8 17 6 28 7 7 5 35t 18	0 1 1 0 0 0 0 0 0 2 0	1 1 4 6 2 6 5 1 4 8 4	8 27 49 38 7 72 32 9 25 37 41	8.0 27.0 12.3 6.3 3.5 12.0 6.4 9.0 6.3 4.6 10.3	8 27t 31 10 6 23 8 9 10 18t 25	0 1 0 0 0 1 0 0 0
11-24 12-1 12-8 12-15 12-22 12-29	— BYE — at San Diego INDIANAPOLIS at Pittsburgh MINNESOTA BALTIMORE	14 12 13 13 13	57 99 33 20 22	4.1 8.3 2.5 1.5 1.7	19 20 7 4 7	0 0 1 0	1 4 2 2 5	9 49 13 47 51	9.0 12.3 6.5 23.5 10.2	9 22 8 41 27	0 0 0 0
Postseas 1-5	SAN DIEGO	12	45	3.8	12	0	7	73	10.4	17	0
2014 / CII	NCINNATI										
9-7 9-14 9-21 9-28	at Baltimore ATLANTA TENNESSEE — BYE —	14 27 14	48 90 47	3.4 3.3 3.4	16 12 12	0 1 2	6 5 1	62 79 7	10.3 15.8 7.0	32 46 7	0 0 0
10-5 10-12 10-19 10-26 11-2 11-6 11-16	at New England CAROLINA at Indianapolis BALTIMORE JACKSONVILLE CLEVELAND at New Orleans	13 18 7 16	62 137 17 45	4.8 7.6 2.4 2.8 INACTIVE INACTIVE INACTIVE	13 89t 6 8	0 1 0 1	2 4 2 2	IN	5.0 5.0 -0.5 1.0 ACTIVE ACTIVE ACTIVE	7 11 0 2	0 0 0 0
11-23 11-30 12-7 12-14 12-22 12-28	at Houston at Tampa Bay PITTSBURGH at Cleveland DENVER at Pittsburgh	17 10 6 15 8 3	45 49 17 79 36 8	2.6 4.9 2.8 5.3 4.5 2.7	19 15 4 14 23 7	0 0 0 0 0	2 1 3 3 5 7	22 4 19 24 45 56	11.0 4.0 6.3 8.0 9.0 8.0	13 4 7 14 22t 17t	0 0 0 0 1 1
Postseas 1-4	at Indianapolis	3	6	2.0	6	0	8	46	5.8	13	0

			R	USHING				REC	EIVING		
DATE	OPPONENT	ATT	YDS	AVG	LG	TD	NO	YDS	AVG	LG	TD
	NCINNATI		•		•••	•		^=			
9-13 9-20	at Oakland SAN DIEGO	8 20	63 123	7.9 6.2	28 26	0 0	6 3	25 16	4.2 5.3	14 9	0
9-27	at Baltimore	13	49	3.8	7	0	3	34	11.3	23	0 0 0 0
10-4 10-11	KANSAS CITY SEATTLE	13 15	62 80	4.8 5.3	16 13	1 0	0 5	0 21	4.2	 10	0
10-11	at Buffalo	8	50	6.3	17t	1	1	23	23.0	23	0
10-25	— BYE —		40	40.0	40	0	0	00	44.0	00	0
11-1 11-5	at Pittsburgh CLEVELAND	1 13	12 72	12.0 5.5	12 13	0 0	2	22 14	11.0 14.0	23 14	0
11-16	HOUSTON	8	36	4.5	9	Ō	5	43	8.6	15	0
11-22 11-29	at Arizona ST. LOUIS	6 10	18 16	3.0 1.6	10 3	0 0	8 2	128 51	16.0 25.5	41 45	0
12-6	at Cleveland	5	26	5.2	9	ŏ	1	9	9.0	9	Ö
12-13 12-20	PITTSBURGH at San Francisco	6 14	40 33	6.7 2.4	18 6	0 0	3 4	27 18	9.0 4.5	11 14	0 0 0 0
12-20	at Denver	8	33 14	1.8	5	0	4	29	7.3	9	0
1-3	BALTIMORE	6	36	6.0	13	0	1	12	12.0	12	0
Postseas 1-9	son PITTSBURGH	6	28	4.7	14	0	2	2	1.0	4	0
-	NCINNATI						_				
9-11	at N.Y. Jets	5	25	5.0	11	0	2	5	2.5	4	0
9-18 9-25	at Pittsburgh DENVER	5 5	17 8	3.4 1.6	10 4	0	9 5	100 36	11.1 7.2	25t 10	1
9-29	MIAMI	10	18	1.8	7	0	3	24	8.0	13	0 0 0 0
10-9 10-16	at Dallas at New England	9 15	50 49	5.6 3.3	14 11	0 0	6	46 45	7.7 11.3	11 32	0
10-10	CLEVELAŇD	17	80	3.3 4.7	17	1	1	43 7	7.0	32 7	0
10-30	WASHINGTON (London)	11	52	4.7	12	1	1	14	14.0	14	0
11-6 11-14	— BYE — at N.Y. Giants	7	17	2.4	7	0	3	19	6.3	10	0
11-20	BUFFALO	7	21	3.0	9	Ö	5	40	8.0	12	0 0
11-27 12-4	at Baltimore PHILADELPHIA			RVE / INJURED RVE / INJURED					/E / INJURED /E / INJURED		
12-11	at Cleveland		RESE	RVE / INJURED)			RESER\	/E / INJURED		
12-18 12-24	PITTSBURGH			RVE / INJURED					/E / INJURED		
12-24 1-1	at Houston BALTIMORE			RVE / INJURED RVE / INJURED					/E / INJURED /E / INJURED		
2017 / CI	NCINNATI										
9-10	BALTIMORE	7	40	5.7	23 6	0	1	39	39.0	39 8	0
9-14 9-24	HOUSTON at Green Bay	5 3	10 27	2.0 9.0	6 25	0	2 2	16 12	8.0 6.0	8 6t	0 1
10-1	at Cleveland	3	12	4.0	6	0	3	67	22.3	61t	1
10-8 10-15	BUFFALO — BYE —	2	2	1.0	1	0	2	30	15.0	18	0
10-22	at Pittsburgh	3	8	2.7	8	0	1	-1	-1.0	-1	0
10-29	INDIANAPOLIS	2	5	2.5	3 -1	0 0	0	0	_	_	0
11-5 11-12	at Jacksonville at Tennessee	2	-1 10	-1.0 5.0	-1 8	0	5	-5 38	-5.0 7.6	-5 15	0
11-19	at Denver	3	-4	1.3	4	0	1	8	8.0	8	0
11-26 12-4	CLEVELAND PITTSBURGH	3 13	12 77	4.0 5.9	11 13	0 0	1 2	15 19	15.0 9.5	15 16	0
12-10	CHICAGO	11	62	5.6	21	0	2 6	19 68	11.3	27	0
12-17 12-24	at Minnesota DETROIT	14 23	30 116	2.1 5.0	4 25	1 1	3 7	13 52	4.3 7.4	12 15	0
12-31	at Baltimore	10	52	5.2	21	Ó	6	18	3.0	11	0
2018 / CI	NCINNATI										
9-9 9-13	at Indianapolis BALTIMORE	1 6	-2 27	-2.0	-2	0	1 4	11 15	11.0	11 8	0
9-13	at Carolina	12	61	4.5 5.1	11 23	1	5	25	3.8 5.0	8	0 0
9-30	at Atlanta	15	69	4.6	14	2	4	27	6.8	17	0
10-7 10-14	MIAMI PITTSBURGH			NACTIVE NACTIVE				IN.	ACTIVE ACTIVE		
10-21	at Kansas City			NACTIVE				IN	ACTIVE		
10-28 11-4	TAMPA BAY — BYE —		ļ	NACTIVE				IN	ACTIVE		
11-11	NEW ORLEANS	2 2	6	3.0	4	0	2 4	30	15.0	26	0
11-18	at Baltimore	2	5 10	2.5	3	0 0	4	20	5.0	8	0
11-25 12-2	CLEVELAND DENVER	5	14	10.0 2.8	10 4	0	6	12 32	12.0 5.3	12 16	0
12-9	at L.A. Chargers	3	7	2.3	6	0	2	13	6.5	9	Õ
12-16 12-23	OAKLAND at Cleveland	6	7 0	1.2 —	6 —	0 0	2 2	25 0	12.5 0.0	22 4	0 0 0 0
12-30	at Pittsburgh	3	7	2.3	4	Ö	2	8	4.0	9	Ő

				USHING				DEC	EIVING		
DATE	ODDONENT	ATT			1.0	TD	NO			1.0	TD
DATE	OPPONENT	ATT	YDS	AVG	LG	TD	NO	YDS	AVG	LG	TD
2019 / C	NCINNATI										
9-8	at Seattle	7	21	3.0	11	0	2	42	21.0	35	0
9-15	SAN FRANCISCO	6	6	1.0	5	0	1	7	7.0	7	0
9-22	at Buffalo	3	5	1.7	4	0	2	7	3.5	5	0
9-30	at Pittsburgh	1	3	3.0	3	0	4	16	4.0	11	0
10-6	ARIZONA	2	10	5.0	9	0	3	16	5.3	7	0
10-13	at Baltimore	4	4	1.0	2	0	2	20	10.0	14	0
10-20	JACKSONVILLE	4	0	0.0	2	0	2	4	2.0	4	0
10-27	L.A. Rams (London)	3	31	10.3	25	0	2	14	7.0	11	0
11-3	— BYE — ` ´										
11-10	BALTIMORE	4	8	2.0	8	0	1	0	0.0	0	0
11-17	at Oakland	3	30	10.0	18	0	1	16	16.0	16	0
11-24	PITTSBURGH	1	-1	-1.0	-1	0	3	31	10.3	14	0
12-1	N.Y. JETS	1	4	4.0	4	0	1	8	8.0	8	0
12-8	at Cleveland	4	15	3.8	13	0	2	31	15.5	26	0
12-15	NEW ENGLAND	5	27	5.4	17	0	2	10	5.0	9	0
12-22	at Miami	2	3	1.5	3	0	2	12	6.0	9	0
12-29	CLEVELAND	3	4	1.3	5	0	1 0	0	_	_	0

BÖHRINGER, MORITZ





roster on 12-30-19.

Height: 6-5 Weight: 250

College: Aalen (Germany)

Böhringer spent each of the last two seasons on Cincinnati's practice squad,

after joining the Bengals in May 2018 as part of the NFL's International Player

Pathway program ... Signed a Reserve/Future contract with the Bengals after the

conclusion of the 2019 regular season ... Began playing competitive American

football in 2013 ... In 2016, was first-ever player drafted by an NFL team directly

from Europe, when he was selected by the Minnesota Vikings in the sixth round

Experience: 1st-year player in 2020

2019 games-starts: 0-0 Career games-starts: 0-0

Born: 10-16-93

Hometown: Aalen (Germany)
Acquired: FA'18

(180th overall) ... Drafted by Vikings as a WR, but Bengals list him at TE.

Career transactions: Selected by Minnesota in sixth round of 2016 NFL Draft (180th overall) ... Signed with Vikings on 5-3-16 ... Waived by Vikings on 9-3-16 ... Signed to Vikings practice squad on 9-4-16 ... Signed to Vikings roster on 1-2-17 ... Waived by Vikings on 9-2-17 ... Assigned by NFL to Bengals roster as International Player Pathway participant on 5-1-18 ... Waived by Bengals on 9-1-18 ... Signed to Bengals practice squad on 9-2-18 ... Signed to Bengals roster as International Player Pathway participant on 4-15-19 ... Waived by Bengals on 8-31-19 ... Signed to Bengals practice squad on 9-1-19 ... Signed to Bengals

2019 highlights: Played in first preseason game (no statistics), then missed the final three preseason contests due to injuries ... Waived on final roster cuts, and then signed to the Bengals' practice squad, where the spent the remainder of the season.

Previous seasons: 2016—Played in all four preseason games for the Vikings (recorded no statistics) ... Waived on final cuts ... Spent the entire

season on the Vikings' practice squad. 2017—Played in three preseason games and caught one pass for six yards vs. Miami ... Waived during final cuts ... Was not with an NFL team during the regular season. 2018—Joined Bengals in May as part of the NFL's International Player Pathway program ... Played in all four preseason games and caught two passes for eight yards ... Waived on final roster cuts and then signed to the team's practice squad ... Spent all 16 regular-season games on Bengals' practice squad ... Signed to the Bengals' offseason roster on Dec. 31.

German Football League/Club: Played for the Schwäbisch Hall Unicorns of the German Football League in 2015, and was named the GFL Rookie of the Year ... Played in 21 games, and caught 70 passes for 1461 yards and 16 TDs ... From 2013-14, played for the Crailsheim Titans club team ... In 2014, played in nine games, and totaled 51 receptions for 1696 yards and 21 TDs ... In 2013, played in 10 games and had 43 catches for 1169 yards and 20 TDs, along with six INTs (three returned for TDs) on defense.

Personal: Hometown is Aalen, Germany ... Attended Aalen University and majored in mechanical engineering ... Inspired to pick up the game by watching highlight videos of Adrian Peterson ... Played soccer for DJK Aalen and TSG Hofherrnweiler ... Last name is pronounced "BOAR-ringer."

NOTE ABOUT NFL EXPERIENCE: Böhringer did not earn an accrued year of experience toward NFL free agency in 2016, '17, '18 or '19 because he was not on a 53-player roster, a Reserve/Injured list or a Reserve/Physically Unable to Perform list for the required minimum of six games in those seasons.

					MOR	ΙΤΖ	BÖH	RINGE	R'S S	TAT	IST	ICS						
				REC	EIVIN	G			RU	SHING	;				SCOF	RING		
YEAR	TEAM	G-S	NO	YDS	AVG	LG	TD	ATT	YDS	AVG	LG	TD	TD	TD-R	TD-P	TD-Rt	2-PtC	PTS
2016	Minnesota	0-0		DID N	OT PLA	Y*			DID N	OT PLA	Y*				DID NOT	PLAY*		
2017	_	0-0		DID N	IOT PLAY	Y*			DID N	OT PLA'	Y*				DID NOT	PLAY*		
2018	Cincinnati	0-0		DID N	NOT PLAY	Y*			DID N	OT PLA'	Y*				DID NOT	PLAY*		
2019	Cincinnati	0-0		DID N	OT PLA	Y*			DID N	OT PLA'	Y*				DID NOT	PLAY*		
CAREE	₹	0-0	0	0	_	_	0	_	_	_	_	_	_	_	_	_	_	_

NOTE: Böhringer was on the practice squad for 16 regular-season games with Minnesota in 2016. In 2017, he was not with an NFL team. In 2018 and '19, he was on the practice squad for 16 regular-season games with Cincinnati as a participant in the NFL International Player Pathway program.



BOYD, TYLER

Height: 6-2 Weight: 203

College: Pittsburgh

Experience: 5th-year player in 2020

2019 games-starts: 16-15 Career games-starts: 56-32

Born: 11-15-94 Hometown: Clairton. Pa.

Acquired: D2'16

A Bengals second-round pick in 2016, Boyd has developed into one of Cincinnati's top offensive weapons ... Earned contract extension prior to 2019 season that will keep him in Cincinnati through 2023 ... Served in 2019 as Bengals' No. 1 receiver, while A.J. Green missed entire season due to ankle injury ... Logged career-highs in catches (90) and receiving yards (1046) in 2019, and added five receiving TDs ... Also topped 1000 receiving yards in 2018, making him just the sixth Bengal ever to top 1000 yards in consecutive seasons ... In breakout 2018 season, led Cincinnati in receptions (76) and receiving yards (1028), despite being limited to 14 games by a late-season knee injury ... Has been particularly effective throughout career on third downs, and since 2016 has converted first downs on 63 of his 76 career third-down catches, good for an 82.9 percent rate that ranks sixth in the NFL over that span (minimum 40 catches) ... Has caught at least one pass in all 56 of his career games played entering 2020 ... Enters 2020 with seven career 100-yard receiving games, and three games with at least 10 catches.

Career transactions: Selected by Cincinnati in second round of 2016 NFL Draft (55th overall) ... Signed with Bengals on 5-16-16 ... Signed contract extension with Bengals on 7-23-19.

2019 highlights: Played in 16 games (15 starts) ... Led team and logged career-highs in both receptions (90) and receiving yards (1046) ... His five TDs (all receiving) tied for the team lead with HB Joe Mixon ... Became just the sixth Bengal ever to eclipse 1000 receiving yards in back-to-back seasons ... Caught eight passes for 60 yards in Game 1 at Seattle ... Caught all 10 of the passes on which he was targeted for 122 receiving yards in Game 2 vs. San Francisco; his 47-yard reception on the first play of the second drive helped set up a Bengals TD ... In Game 5 vs. Arizona, gained 123 yards on 10 receptions, including a game-tying 42-yard TD with 2:08 remaining ... Had five catches for 101 yards and a TD in Game 11 vs. Pittsburgh, and grabbed 47-yard deep pass from QB Ryan Finley to set up his own 15-yard TD grab late in the second quarter ... In Game 12 vs. the N.Y. Jets, reeled in a 17-yard TD grab that gave Cincinnati the lead to stay ... Caught nine passes for season-high 128 yards and two TDs in Game 15 at Miami; both of his TDs came in the second half and helped Cincinnati overcome a 23-point fourth-quarter deficit to force OT.

Previous seasons: 2016—Played in Games 1-16, with 54 receptions for 603 yards (11.2) and one TD ... His 22 third-down receptions outpaced Sterling Shepard of Giants (21) for most among NFL rookies ... Tied Shepard with his 16 third-down catches for first downs ... Averaged 14.5 yards on four rushes (58 yards total) ... In NFL debut Sept. 11 at N.Y. Jets, caught two-for-24 and also drew a 25-yard pass interference penalty against Jets ... On Sept. 18 at Pittsburgh, led all WRs in catches (six) and receiving yards (78) ... Saw increased action Nov. 20 vs. Buffalo, following injury to A.J. Green, and led team in receptions (six) and receiving yards (54), with his first NFL TD on a one-yard catch on a third-down play ... Caught five-for-62 on Nov. 27 at Baltimore,

leading WRs in yards, with three catches converting third downs ... Caught fourfor-66 on Dec. 4 vs. Philadelphia, with three third-down catches. 2017—Played in 10 games with one start ... Inactive for Games 2 and 14 (coaches' decision) and Games 6-9 (knee injury) ... Finished season with 22 receptions for 225 yards and two TDs ... Limited by knee injury late in the season, but had a strong finish to the year, as 10 of his 22 receptions and 130 of his 225 receiving yards came in season's final two games ... Had season-highs in receptions (five) and receiving yards (91), as well as one TD, on Dec. 31 at Baltimore ... His TD against the Ravens was a 49-yarder on a fourth-and-12 from QB Andy Dalton with 44 seconds left that gave Bengals the lead and the eventual win; the victory vaulted Buffalo to a playoff berth, prompting Bills fans to donate more than an estimated \$100,000 to Boyd's charity of choice, the Western Pennsylvania Youth Athletic Association. 2018—Played and started 14 games at WR ... Suffered right knee injury in Game 14 vs. Oakland, was inactive for Game 15 and placed on Reserve/Injured list on Dec. 28, prior to Game 16 ... Served as Bengals' No. 1 WR in second half of season, due to A.J. Green missing the last eight games with a toe injury ... Led team in receptions (76), receiving yards (1028), and tied for lead in TDs (seven) ... Recorded first 100-yard receiving game of career on Sept. 23 at Carolina, catching six passes for 132 yards and a TD ... Became first WR other than A.J. Green to have 1000 receiving yards in season since Chad Johnson in 2009 ... Hauled in 21 receptions of 20+ yards which ranked fourth among AFC receivers ... Had a team season-high 11 receptions on Sept. 30 at Atlanta, which included two fourth down conversions on the Bengals' final drive that set up the game-winning TD ... Recorded first multi-touchdown game of his career, with two TDs on Oct. 14 vs. Pittsburgh ... Set a team season-high and a career-high with 138 receiving yards on Oct. 28 vs. Tampa Bay ... Surpassed the 1000-yard receiving mark on Dec. 16 vs. Oakland, but was injured later in

College: Played three seasons (2013-15) at Pittsburgh, with 33 starts among his 38 games played ... Scored 23 TDs, including one rushing and one on a punt return ... Named first-team All-Atlantic Coast Conference (coaches and media) in each of his last two seasons ... A true triple threat during his Pitt career, he in 2015 became the first NCAA player in eight years to log 20 or more yards each in receiving, rushing and passing in consecutive games ... Caught 91-for-926 (10.2) with six TDs in '15, and was team's second-leading rusher, at 40-for-349 (8.7).

Personal: Hometown is Clairton, Pa. (outside Pittsburgh) ... Communications major at Pittsburgh ... Was one of Pennsylvania's most highly recruited players after a prolific career at perennial Class A power Clairton High ... Playing multiple roles (RB, WR, QB, DB and PR), he set a career record for TDs (117) in the 10-county Western Pennsylvania Interscholastic Athletic League (WPIAL) ... Rushed for 2584 yards and 43 TDs as a senior ... Team went 63-1 in his high school career, including 48-0 in his three years as a starter ... Also lettered in basketball ... Has a daughter (Taylen).

							ſΥL	ER BO	OYD'S	STA	TIST	CS								
					REC	EIVIN	G			RU	SHING	;					SCOR	ING		
YEAR	TEAM	G-S		NO	YDS	AVG	LG	TD	ATT	YDS	AVG	LG	TD		TD	TD-R	TD-P	TD-Rt	2-PtC	PTS
2016 2017 2018 2019	Cincinnati Cincinnati Cincinnati Cincinnati	16-2 10-1 14-14 16-15		54 22 76 90	603 225 1028 1046	11.2 10.2 13.5 11.6	30 49t 49 47	1 2 7 5	4 0 2 4	58 0 3 23	14.5 — 1.5 5.8	39 - 5 10	0 0 0 0		1 2 7 5	0 0 0 0	1 2 7 5	0 0 0 0	0 0 0 0	6 12 42 30
CAREER	₹	56-32		242	2902	12.0	49t	15	10	84	8.4	39	0		15	0	15	0	0	90
										P	ASSIN	G								
YEAR	TEAM	ATT		CM	P	CMP%		YDS	YDS/A	TT	TD	TD%	II.	NT	IN	IT%	LG	SKD-	YDS	RAT
2017	Cincinnati	1			0	0.0		0	0	.00	0	0.0		0		0.0	_		0-0	39.6
CAREER	₹	1			0	0.0		0	0	.00	0	0.0		0		0.0	_		0-0	39.6
					SPECI	AL TE	AMS	•			KICKO	FF R	ETUR	NS			PUNT	RETU	IRNS	
YEAR	TEAM	ST	ΑT	TT	FF	FR-YDS	BF	BFG	BXP	NO	YDS	AVG	FC	LG	TD	NO	YDS	AVG	FC LC	TD 6
2019	Cincinnati	_	_	_	_	_		- –	_	_	_	_	_	_	_	1	-1	-1.0	0 -	1 0
CAREER	?	_	_	_	_	_	-		_	_	_	_	_	_	_	1	-1	-1.0	0 -	1 0

RECEIVING SINGLE-GAME HIGHS: RECEPTIONS—11 (9-30-18 at Atlanta). YARDS—138 (10-28-18 vs. Tampa Bay). LONG—49 (two times; most recently on 9-23-18 at Carolina [his 49-yard reception on 12-31-17 at Baltimore was a TD]). TOUCHDOWNS—2 (two times; most recently on 12-22-19 at Miami).

**RECEIVING SINGLE-GAME HIGHS: RECEPTIONS—11 (9-30-18 at Atlanta). YARDS—138 (10-28-18 vs. Tampa Bay). LONG—49 (two times; most recently on 9-23-18 at Carolina [his 49-yard reception on 12-31-17 at Baltimore was a TD]). TOUCHDOWNS—2 (two times; most recently on 12-22-19 at Miami).

**RECEIVING SINGLE-GAME HIGHS: RECEPTIONS—11 (9-30-18 at Atlanta). YARDS—138 (10-28-18 vs. Tampa Bay). LONG—49 (two times; most recently on 9-23-18 at Carolina [his 49-yard reception on 12-31-17 at Baltimore was a TD]). TOUCHDOWNS—40 (two times; most recently on 12-22-19 at Miami).

			C	CAREER G	AME-B	Y-GAME					
DATE	OPPONENT	NO	YDS	RECEIVING AVG	LG	TD	ATT	RU: YDS	SHING AVG	LG	TD
	NCINNATI	NU	פטז	AVG	LG	טו	AII	פעז	AVG	LG	טו
9-11 9-18 9-25 9-29 10-9 10-16 10-23 10-30	at N.Y. Jets at Pittsburgh DENVER MIAMI at Dallas at New England CLEVELAND WASHINGTON (London)	2 6 3 1 3 4 1 5	24 78 18 10 33 79 3	12.0 13.0 6.0 10.0 11.0 19.8 3.0 7.6	14 29 9 10 20 30 3	0 0 0 0 0 0	0 0 0 0 0 0 0	0 0 0 0 0 0			0 0 0 0 0 0
11-6 11-14 11-20 11-27 12-4 12-11 12-18 12-24 1-1	— BYE — at N.Y. Giants BUFFALO at Baltimore PHILADELPHIA at Cleveland PITTSBURGH at Houston BALTIMORE	2 6 5 4 6 2 2 2	12 54 62 66 49 13 25 39	6.0 9.0 12.4 16.5 8.2 6.5 12.5 19.5	11 13 22 29 11 8 21 26	0 1 0 0 0 0	0 0 0 0 2 0 0	0 0 0 0 40 0 15	20.0 — 15.0		0 0 0 0 0 0
9-10 9-14 9-24 10-1 10-8 10-15 10-22	NCINNATI BALTIMORE HOUSTON at Green Bay at Cleveland BUFFALO — BYE — at Pittsburgh	1 1 2 2	11 11 15 6	11.0 INACTIVE 11.0 7.5 3.0 INACTIVE	11 11 9 5	0 0 0 0	0 0 0 0	0 0 0	ACTIVE	=	0 0 0 0
10-29 11-5 11-12 11-19 11-26 12-4 12-10 12-17 12-24 12-31	INDIANAPOLIS at Jacksonville at Tennessee at Denver CLEVELAND PITTSBURGH CHICAGO at Minnesota DETROIT at Baltimore	1 2 2 1 5	5 17 15 15 39 91	INACTIVE INACTIVE 5.0 8.5 7.5 15.0 INACTIVE 7.8 18.2	5 9 12 15 10 49t	0 1 0 0	0 0 0 0	INA 0 0 0 0	ACTIVE ACTIVE	_ _ _ _	0 0 0 0
2018 / CI	NCINNATI		-				-				
9-9 9-13 9-23 9-30 10-7 10-14 10-21 10-28	at Indianapolis BALTIMORE at Carolina at Atlanta MIAMI PITTSBURGH at Kansas City TAMPA BAY	3 6 6 11 4 7 3 9	26 91 132 100 44 62 27 138	8.7 15.2 22.0 9.1 11.0 8.9 9.0 15.3	17 27 49 13 31 16 13 28	0 1 1 0 0 2 0	0 0 1 0 0 0 0	0 0 5 0 0 0 0	5.0 -2.0	5 - - - - -2	0 0 0 0 0 0
11-4 11-11 11-18 11-25 12-2 12-9 12-16 12-23 12-30	— BYE — NEW ORLEANS at Baltimore CLEVELAND DENVER at L.A. Chargers OAKLAND at Cleveland at Pittsburgh	3 4 7 6 3 4	65 71 85 97 52 38	21.7 17.8 12.1 16.2 17.3 9.5 INACTIVE SERVE / INJURE	26 32 28t 23 20 21	0 0 1 0 0	0 0 0 0 0	0 0 0 0 0 0 IN/ RESERV		_ _ _ _	0 0 0 0 0
	NCINNATI		••								
9-8 9-15 9-22 9-30 10-6 10-13 10-20 10-27 11-3 11-10	at Seattle SAN FRANCISCO at Buffalo at Pittsburgh ARIZONA at Baltimore JACKSONVILLE L.A. Rams (London) — BYE — BALTIMORE	8 10 6 3 10 3 5 6	60 122 68 33 123 10 55 65	7.5 12.2 11.3 11.0 12.3 3.3 11.0 10.8	14 47 26 15 42t 5 19 22	0 0 0 1 0 0	1 0 0 0 0 0 0	3 0 0 0 0 0 0 3	3.0	3 3	0 0 0 0 0 0
11-17 11-24 12-1 12-8 12-15 12-22 12-29	at Oakland PITTSBURGH N.Y. JETS at Cleveland NEW ENGLAND at Miami CLEVELAND	1 5 5 5 3 9 5	0 101 59 75 26 128 59	0.0 20.2 11.8 15.0 8.7 14.2 11.8	0 47 17t 21 16 34t 22	0 1 1 0 0 2	1 0 0 1 0 0	10 0 0 7 0 0 0	10.0 — 7.0 —	10 - 7 -	0 0 0 0 0 0

DE #93



BROWN, ANDREW

Height: 6-3 Weight: 290

College: Virginia

Experience: 2nd-year player in 2020

2019 games-starts: 14-1 Career games-starts: 14-1

Born: 12-30-95

Hometown: Chesapeake, Va. Acquired: D5b'18

A 2018 Bengals fifth-round draft pick, Brown cracked the active roster out of training camp in his second Bengals season and played in 14 games as a rotational defensive lineman ... Saw time on 22.5 percent of Bengals' defensive snaps in 2019, and recorded 14 tackles ... Spent his rookie season in 2018 on Cincinnati's practice squad and Practice Squad/Injured list (left hand) ... In college at Virginia, played in 41 games in four seasons (2014-17), and totaled 26.5 tackles for losses, 10.5 sacks, a FF and a FR ... Was a consensus top-10 overall prospect coming out of high school and won the prestigious Gatorade National Player of the Year Award in 2013.

Career transactions: Selected by Cincinnati in fifth round of 2018 NFL Draft (158th overall) ... Signed with Bengals on 5-11-18 ... Waived by Bengals on 9-1-18 ... Signed to Bengals practice squad on 9-2-18 ... Signed to Bengals roster on 1-2-19.

2019 highlights: Played in 14 games, with one start at LDE ... Inactive for Games 1-2 (coaches' decision) ... Saw action on 22.5 percent of defensive snaps, and averaged 17.2 snaps in games he played ... Totaled 14 tackles on the season ... Also a heavy contributor on blocking units on special teams (no stats) ... Made NFL debut in Game 3 at Buffalo, and recorded three tackles ... Played crucial role in special teams blocking effort that sprung KOR Brandon Wilson for a 92-yard kickoff return TD in Game 6 at Baltimore ... Made first NFL start in Game 7 vs. Jacksonville and had career-high five tackles.

Previous seasons: 2018—Played in final two preseason games ... Waived on final roster cuts and signed to the practice squad ... Spent

Games 1-10 on practice squad ... Placed on Practice Squad/Injured list on Nov. 20 with a hand injury.

College: Played four seasons (2014-17) at Virginia, seeing action in 41 games, with 24 starts ... Totaled 94 tackles, including 26.5 for losses and 10.5 sacks, with one fumble recovery and four pass breakups ... Started all 13 games as a senior, and totaled 46 tackles, including 10.5 for losses, and three sacks ... As a junior, had 38 tackles, including 13.0 for losses (led team), with six sacks a fumble recovery and two pass breakups.

Personal: Hometown is Chesapeake, Va. ... Attended Oscar Smith High School in Chesapeake, after spending his freshman and sophomore years at Indian River High School ... Winner of the 2013 Gatorade National Player of the Year Award for football, which recognizes athletes' "athletic excellence, academic achievement and exemplary character" ... Rated by several outlets as nation's top DT recruit, and was one of the most highly recruited prospects in the country regardless of position ... As a senior, led team to Virginia 6A state championship game ... Recorded 93 tackles as a senior, with 30 tackles for losses and 18 sacks, along with nine FFs ... Played in the 2014 Under Armour All-America Game ... Graduated from Virginia with degree in American studies.

NOTE ABOUT NFL EXPERIENCE: Brown did not earn an accrued year of experience toward NFL free agency in 2018 because he was not on a 53-player roster, a Reserve/Injured list or a Reserve/Physically Unable to Perform list for the required minimum of six games.

						ANDR	ΕW	BRO	S'NWC	STA	[ISTI	CS							
					D	EFENS	E				INTER	CEPTI	ONS			SCC	RING		
						SKS-			FR-							TD-	TD-		
YEAR	TEAM	G-S	ST	AT	TT	YDS	PD	FF	YDS	NO	YDS	AVG	LG	TD	TD	IntRt	FRRt	S	PTS
2018	Cincinnati	0-0			DII	D NOT PL	AY*				DID 1	NOT PLA	Υ*			DID NO	OT PLAY*		
2019	Cincinnati	14-1	10	4	14	0-0	0	0	0-0	_	_	_	_	_	_	_	_	_	_
CAREER			10	4	14	0-0	0	0	0-0	T -	_	_	_	_	T -	_	_	_	_

* NOTE: Brown was on the practice squad for 10 regular-season games and the practice squad/injured list for six regular-season games with Cincinnati in 2018.

		•			2019 GA	ME DV	2 A M	=						
					2019 GA	INE-D 1-	JAIVII							
					DEF	ENSE				I	NTERC	EPTIO	NS S	
DATE	OPPONENT	ST	AT	TT	SKS-YDS	INT-YDS	PD	FF	FR-YDS	NO	YDS	AVG	LG	TD
9-8 9-15	at Seattle SAN FRANCISCO				INA	CTIVE CTIVE						CTIVE		
9-22	at Buffalo	2	1	3	0-0	0-0	0	0	0-0	-	_	_	_	_
9-30	at Pittsburgh	0	0	0	0-0	0-0	0	0	0-0	_	_	_	_	_
10-6	ARIZONA	1	0	1	0-0	0-0	0	0	0-0	_	_	_	_	_
10-13	at Baltimore	1	0	1	0-0	0-0	0	0	0-0	_	_	_	_	_
10-20	JACKSONVILLE									_	_	_	_	_
10-27 11-3	L.A. Rams (London) — BYE —	2	0	2	0-0	0-0	0	0	0-0	_	_	_	_	_
11-10	BALTIMORE	0	0	0	0-0	0-0	0	0	0-0	_	_	_	_	_
11-17	at Oakland	0	0	0	0-0	0-0	0	0	0-0	_	_	_	_	_
11-24	PITTSBURGH	0	0	0	0-0	0-0	0	0	0-0	_	_	_	_	_
12-1	N.Y. JETS	1 1	0	1	0-0	0-0	0	0	0-0	_	_	_	_	_
12-8	at Cleveland	0	1	1	0-0	0-0	0	0	0-0	_	_	_	_	_
12-15	NEW ENGLAND	1 0	Ó	Ó	0-0	0-0	Õ	Ō	0-0	_	_	_	_	_
12-22	at Miami	1 0	Ö	Õ	0-0	0-0	Õ	Õ	0-0	_	_	_	_	_
12-29	CLEVELAND	ŏ	Ŏ	ŏ	0-0	0-0	ŏ	ŏ	0-0	_	_	_	_	_
TOTALS	·	10	4	14	0-0	0-0	0	0	0-0	I —	_	_	_	_

BROWN, TONY



Height: 6-0 Weight: 198

College: Alabama

Experience: 3rd-year player in 2020

2019 games-starts: 9-0 Career games-starts: 20-3

Born: 7-13-95

Hometown: Beaumont, Texas Acquired: W(G.B.)'20

A third-year player in 2020, Brown was acquired by the Bengals on waivers after the 2019 regular season ... Bengals made waiver claim the day after the season finale to add him to offseason roster ... Originally a college free agent signee of the L.A. Chargers in 2018, however he spent his first two seasons with Green Bay ... Enters 2020 with 20 career games played (three starts), with 39 tackles, five PDs and two FFs on defense, along with six tackles and a blocked PAT on special teams ... An accomplished track star, he was considered one of the fastest sprinters and hurdlers in the nation in both high school and college (more info in college and personal sections).

Career transactions: Signed with L.A. Chargers as college free agent on 5-11-18 ... Waived by Chargers on 9-1-18 ... Signed to Green Bay practice squad on 9-3-18 ... Signed to Packers roster on 9-29-18 ... Waived by Packers on 12-28-19 ... Acquired by Cincinnati on waivers from Green Bay on 12-30-19 ... Signed contract extension with Bengals on 3-12-20.

2019 highlights: Played in nine games for Green Bay ... Totaled 10 tackles on defense, along with a special teams tackle and blocked PAT ... Recorded five tackles in season opener at Chicago ... Had five tackles on Nov. 3 at L.A. Chargers ... Waived by Packers on Dec. 28, and claimed by Bengals on Dec. 30.

Previous seasons: 2018—Played in 11 games (three starts) for Green Bay ... Totaled 29 tackles, five PDs and two FFs on defense, along with five special teams tackles ... Originally a college free agent signee of the L.A. Chargers on May 11 ... Spent preseason with Chargers, then was waived on Sept. 1 ... Signed Sept. 3 to Green Bay's practice squad, where he spent Games 1-3 ... Promoted to Packers' active roster on Sept. 29, and played in 11 of the team's final 13 games ... Made NFL debut for Packers on Sept. 30 (no statistics) ... Inactive Oct. 28 at the L.A. Rams (coaches' decision), and inactive Nov. 4 at

New England (hip) ... Made first NFL start Dec. 9 vs. Atlanta; had five tackles; also forced a fumble by Falcons WR Mohamed Sanu (Falcons recovered).

College: Spent four seasons (2014-17) at Alabama ... Appeared in 51 games, and made 89 tackles, including 4.5 for losses and a half sack, as well as a FF, seven PDs and three INTs ... Helped Alabama to national title as a sophomore in 2015, and as a senior in '17 ... As a senior in 2017, played in 14 games and totaled 31 tackles, an INT and three pass breakups ... Recorded an INT in Alabama's national championship victory over Georgia ... Also competed in track and field for the Crimson Tide, and earned first-team All-America honors in the spring of 2015 as a member of the 4x100-meter relay and 110-meter hurdles ... Also named second-team All-America in 100-meter dash, with a time of 10.12 seconds.

Personal: Hometown is Beaumont, Texas ... Attended Ozen High School in Beaumont ... Played in 2014 Under Armour All-American Game ... Was a standout in track and field during his youth, and represented the United States at the 2013 Pan American Junior Athletic Championships in Medellin, Columbia, finishing second in the 110-meter hurdles (13.47 seconds) ... Won the 2013 Texas Class 4A state championship in the 110-meter hurdles with a time of 13.40 seconds, which was a 4A state record ... Posted the top time in the nation in 2013 with a personal-best of 13.38 seconds in the 110-meter hurdles at the 2013 Texas Relays ... Had a career-best 7.76-second time in the indoor 60-meter hurdles, the fastest time in the nation in 2013 ... Placed second in the 2013 Texas Class 4A state meet with a time of 10.53 seconds in the 100-meter dash ... Won the 110-meter hurdles at the 2013 USATF National Junior Olympics (13.88 seconds) and the USATF Junior Nationals (13.69 seconds) ... His mother, Tammy Walker-Brown, played basketball at Texas Tech and could dunk, earning the moniker "Skywalker" ... His father, Tony I, played DB at Texas Tech ... Graduated from Alabama with a degree in communication studies.

							ON.	ΥB	RO	WN'S	Sī	Α	ΠSΤ	rics									
						DEI	ENS	SE.					IN'	TERC	EPT	ONS			S	COR	NG		
YEAR	TEAM	G-S		ST	AT	TT	SKS- YDS	PD	FF	FR- YDS		N	0 1	YDS	AVG	LG	TD	т	-	D- Rt	TD- FRRt	s	PTS
2018 2019	Green Bay Green Bay	11-3 9-0		25 7	4 3	29 10	0-0 0-0	5 0	2 0	0-0 0-0		-	_	_	_	_	_	=	-	_	_	_	_
CAREER	}	20-3		32	7	39	0-0	5	2	0-0		-	_	_	_	_	_	_	-	_	_	_	
					SPEC	CIAL TE	AMS	S				K	ICK	OFF R	RETU	RNS			PUNT	RET	URN	S	
YEAR	TEAM	ST	ΑT	TT	FF	FR-YD	S BI	P BF	-G	ВХР	N	0	YDS	AVG	FC	LG	TD	NO	YDS	AVG	FC	LG	TD
2018 2019	Green Bay Green Bay	5 0	0 1	5 1	0	0- 0-		0	0	0 1	•		_	=	_	_	_	_	_	_	=	Ξ	=
CAREER	3	5	1	6	0	0-	0 (0	0	1	-	_	_	_	_	_	_	_	_	_	_	_	_

					2019 GA	ME-BY-	GAM	E					•	
					DEF	ENSE				I	NTERC	EPTIO	NS	
DATE	OPPONENT	ST	AT	TT	SKS-YDS	INT-YDS	PD	FF	FR-YDS	NO	YDS	AVG	LG	TD
					Gree	en Bay								
9-5	at Chicago	3	2	5	0-0	0-0	0	0	0-0	_	_	_	_	_
9-15	MINNESOTA	0	0	0	0-0	0-0	0	0	0-0	-	_	_	_	_
9-22	DENVER	0	0	0	0-0	0-0	0	0	0-0	-	_	_	_	_
9-26	PHILADELPHIA	0	0	0	0-0	0-0	0	0	0-0	-	_	_	_	_
10-6	at Dallas					CTIVE						CTIVE		
10-14	DETROIT					CTIVE					INAC	CTIVE		
10-20	OAKLAND	0	0	0	0-0	0-0	0	0	0-0	-	_	_	_	_
10-27	at Kansas City	0	0	0	0-0	0-0	0	0	0-0	-	_	_	_	_
11-3	at L.A. Chargers	4	1	5	0-0	0-0	0	0	0-0	-	_	_	_	_
11-10	CAROLINA	0	0	0	0-0	0-0	0	0	0-0	-	_	_	_	_
11-17	- BYE -		•	^	0.0	0.0	^	•	0.0					
11-24	at San Francisco	0	0	0	0-0	0-0	0	0	0-0	-			_	_
12-1	at N.Y. Giants					CTIVE						CTIVE		
12-8	WASHINGTON					CTIVE						CTIVE		
12-15	CHICAGO					CTIVE						CTIVE		
12-23	at Minnesota					CTIVE						CTIVE	- ^ 1 4	
12-29	at Detroit				NOT WITH.	AN NFL TEAM				NC	A HTIW TC	IN NFL I	EAM	
TOTALS		1 7	3	10	0-0	0-0	0	0	0-0	_	_	_	_	_

					SDE/	CIAL TEA	MS				KICK	OFF R	ETH	DNS			DIIN	T RET	HDN	18	
DATE	ODDONENT	ОТ						DEO	DVD							NO					TD
DATE	OPPONENT	ST	ΑT	TT	FF	FR-YDS	BP	BFG	BXP	NO	YDS	AVG	FC	LG	TD	NO	YDS	AVG	FC	LG	TD
					G	reen Bay	,														
9-5	at Chicago	0	0	0	0	0-0	0	0	0	_	_	_	_	_	_	l –	_	_	_	_	_
9-15	MINNESOTA	0	0	0	0	0-0	0	0	1	_	_	_	_	_	_	l –	_	_	_	_	_
9-22	DENVER	0	0	0	0	0-0	0	0	0	_	_	_	_	_	_	l –	_	_	_	_	_
9-26	PHILADELPHIA	0	0	0	0	0-0	0	0	0	_	_	_	_	_	_	l –	_	_	_	_	_
10-6	at Dallas					INACTIVE						INACTI	VE					INACTI\	/E		
10-14	DETROIT					INACTIVE						INACTI	VE					INACTI\	/E		
10-20	OAKLAND	0	0	0	0	0-0	0	0	0	l –	_	_	_	_	_	l –	_	_	_	_	_
10-27	at Kansas City	0	0	0	0	0-0	0	0	0	l –	_	_	_	_	_	l –	_	_	_	_	_
11-3	at L.A. Chargers	0	0	0	0	0-0	0	0	0	-	_	_	_	_	_	-	_	_	_	_	_
11-10	CAROLINA	0	1	1	0	0-0	0	0	0	-	_	_	_	_	_	-	_	_	_	_	_
11-17	— BYE —																				
11-24	at San Francisco	0	0	0	0	0-0	0	0	0	-	_			_	_	-	_			_	_
12-1	at N.Y. Giants					INACTIVE						INACTI						INACTI\			
12-8	WASHINGTON					INACTIVE						INACTI						INACTI\			
12-15	CHICAGO					INACTIVE						INACTI						INACTI\			
12-23	at Minnesota					INACTIVE					NOTIA	INACTI				Ι.		INACTIV			
12-29	at Detroit			N	OT WI	TH AN NFL	IEAM				NOT W	ITH AN	NFL I	EAM			NOT WI	TH AN N	NFL IE	:AIVI	
TOTALS		0	1	1	0	0-0	0	0	1	I —	_	_	_	_	_	l –	_	_	_	_	_

BULLOCK, RANDY



Height: 5-9 Weight: 210

College: Texas A&M

Experience: 9th-year player in 2020

2019 games-starts: 16-0 Career games-starts: 95-0

Born: 12-16-89 Hometown: Klein, Texas Acquired: W(Pitt.)'16

Bullock has served as the Bengals' placekicker since midway through the 2016 season, when he joined Cincinnati on waivers from Pittsburgh ... Converted 27 of 31 FG attempts (87.1 percent) in 2019 ... Also converted 96 percent (24 of 25) of PATs, good for his best season since PAT distance was moved to 33 yards in 2015 ... Booted a Bengals-record 57-yard FG in Game 15 at Miami ... Won training camp battle for Bengals' K position in 2017, and went on to make make career-best 90 percent of his FGs (18 for 20) ... Entering 2020, has played in 95 NFL games, making 147 of 176 FG attempts (83.5 percent) and 191 of 200 PATs (95.5 percent).

Career transactions: Selected by Houston in fifth round of 2012 NFL Draft (161st overall) ... Signed with Texans on 5-14-12 ... Waived by Texans on 9-29-15 ... Signed with N.Y. Jets as free agent on 11-10-15 ... Signed with N.Y. Giants as unrestricted free agent on 8-23-16 ... Contract terminated by Giants on 9-13-16 ... Signed with Pittsburgh as free agent on 12-3-16 ... Waived by Steelers on 12-12-16 ... Acquired by Cincinnati on waivers from Pittsburgh on 12-13-16 ... Signed contract extension with Bengals on 9-18-18.

2019 highlights: Played in all 16 games ... Went 27 of 31 on FGs (87.1 percent), and 24 of 25 (96 percent) on PATs ... Made all three of his FG attempts in Game 5 vs. Arizona (23, 48, 23) ... Went four-for-four on FGs on Dec. 8 at Cleveland (34, 44, 28, 46) ... His 57-yard FG in Game 15 at Miami was the longest in Bengals history, and he also delivered a successful onside kick that yielded a game-tying TD drive that capped a 23-point fourth-quarter Bengals comeback ... Became first NFL kicker since 2015 to make a FG of at least 55 yards and boot a successful onside kick in the same game (Jets K Nick Folk).

Previous seasons: 2012—Spent rookie season with Houston on Reserve/Injured list, due to leg injury suffered in preseason. **2013**—Kicked in all 16 games for Houston, going 26-for-35 on FGs and 26-for-26 on PATs ... Made his NFL debut on Monday Night Football, Sept. 9 at San Diego, and his 41-yard FG with 3:53 to play provided final points in 31-28 win ... Closed season with 12 straight made FGs. **2014**—Kicked in all 16 games for Texans, going 30-for-35 on FGs and 40-for-40 on PATs ... Went four-for-five on FG tries of 50 or more yards ... Set franchise records for FGs (six) and points (19) in a game on Dec. 21 vs.

Baltimore, Texans winning 25-13 ... Three-for-three on FGs Sept. 28 vs. Buffalo, including kicks of 50 and 55 yards. 2015—Opened season with Houston, kicking in Games 1-3, going five-for-six on FGs and three-for-five on PATs ... Later signed as free agent with N.Y. Jets, kicking in Games 9-16, going 14-for-17 on FGs and 19-for-20 on PATs ... For Jets on Dec. 6 at Giants, made 31-yard FG in overtime for 23-20 win ... On Dec. 19 at Dallas, his 40-yard FG with 0:36 to play secured 19-16 win. 2016—Signed by Giants during training camp ... Kicked for Giants in season opener at Dallas (two-for-three on PATs) ... Released by Giants prior to Game 2 ... Signed by Pittsburgh as replacement for injured K Chris Boswell, and kicked for Steelers on Dec. 4 vs. Giants, going three-for-three on FGs (44, 34, 38) and making only PAT try ... Active/DNP for Steelers Dec. 11 at Buffalo, as Boswell returned to action ... Waived by Steelers, and awarded to Bengals on waivers prior to Dec. 18 vs. Pittsburgh ... For Bengals vs. Steelers, two-for-two on FGs (23, 22) and PATs. 2017—Played in 15 games ... Inactive on Nov. 5 at Jacksonville due to back injury ... Converted career-high 90.0 percent of his FG attempts (18 of 20); one of his two misses was blocked ... Converted 31 of 33 PATs ... On Dec. 24 vs. Detroit, converted all four of his FG attempts, including a season-long 51-yarder. 2018—Played in all 16 games ... Converted 82.6 percent of his field goal attempts (19 of 23); two of his four misses were blocked ... Finished season with a streak of 10 consecutive FGs made ... Converted 95.1 percent (39 of 41) of PATs, his highest percentage since PAT distance was moved to 33 yards in 2015 ... Made 40-yarder in fourth quarter Sept. 13 vs. Baltimore to seal a win ... Made season-long 51-yarder in third quarter on Oct. 7 vs. Miami ... On Oct. 28 vs. Tampa Bay, converted a gamewinning 44-yarder as time expired.

College: Played four seasons (2008-11) at Texas A&M, leaving with school career records for points (365), FGs (63) and PATs (176) ... His 142 point total as a senior was a school record, and he led the nation with an average of 2.33 FGs per game ... First-team All-American as a senior, and won college football's Lou Groza Award (nation's top placekicker).

Personal: Hometown is Klein, Texas ... Attended Klein High School, where he earned All-Texas and Greater Houston honors ... Earned academic All-Big 12 honors at Texas A&M, where he majored in Petroleum Engineering ... Last name is pronounced "BULL-luck."

				RAN	DY BULL	OCK'S	STATIST	rics				
							SCORI	NG				
YEAR	TEAM	G-S	FG	FGA	FG%	LG	BFG	XP	XPA	XP%	BXP	PTS
2012	Houston	0-0					DID NOT P	LAY*				
2013	Houston	16-0	26	35	74.3	51	1	26	26	100.0	0	104
2014	Houston	16-0	30	35	85.7	55	2	40	40	100.0	0	130
2015	Houston	3-0	5	6	83.3	47	0	3	5	60.0	0	18
	N.Y. Jets	8-0	14	17	82.4	49	0	19	20	95.0	0	61
2016	N.Y. Giants	1-0	0	0	_	_	0	2	3	66.7	0	2
	Pittsburgh	1-0	3	3	100.0	44	0	1	1	100.0	0	10
	Cincinnati	3-0	5	6	83.3	43	0	6	6	100.0	0	21
2017	Cincinnati	15-0	18	20	90.0	51	1	31	33	93.9	0	85
2018	Cincinnati	16-0	19	23	82.6	51	2	39	41	95.1	0	96
2019	Cincinnati	16-0	27	31	87.1	57	0	24	25	96.0	0	105
HOU. T	OTALS	35-0	61	76	80.3	55	3	69	71	97.2	0	252
NYJ TO	TALS	8-0	14	17	82.4	49	0	19	20	95.0	0	61
NYG TO	OTALS	1-0	0	0	_	_	0	2	3	66.7	0	2
PITT. T		1-0	3	3	100.0	44	0	1	1	100.0	0	10
CIN. TO	OTALS	50-0	69	80	86.3	57	3	100	105	95.2	0	307
CARFE	R	95-0	147	176	83.5	57	6	191	200	95.5	0	632

									FIELD (GOALS							
YEAR	TEAM	1-19		PCT	20-2	9 PC	Т	30-39	PCT	40-49	PC	T	50+	PCT	TO	T	FG%
2013	Houston	1-1	1	0.00	7-	7 100.	0	5-5	100.0	12-17	70	.6	1-5	20.0	26-3	35	74.3
2014	Houston	0-0		_	6-	7 85.	7	13-15	86.7	7-8	87		4-5	80.0	30-3		85.7
2015	Houston	1-1	1	0.00	0-		_	2-2	100.0	2-3	66		0-0	_	5-		83.3
	N.Y. Jets	0-0		_	4-		0	4-4	100.0	6-8	75	.0	0-1	0.0	14-1		82.4
2016	N.Y. Giants	0-0		_	0-		_	0-0		0-0		_	0-0	_	0-		
	Pittsburgh	0-0		_	0-		_	2-2	100.0	1-1	100		0-0	_	3.		100.0
004=	Cincinnati	0-0		_	4-			0-0		1-2	50		0-0	-	5.		83.3
2017	Cincinnati	0-0		_	6-			7-8	87.5	4-5	80		1-1	100.0	18-2		90.0
2018	Cincinnati	0-0		_	4-			7-8	87.5	6-6	100		2-5	40.0	19-2		82.6
2019	Cincinnati	0-0			10-1			6-6	100.0	10-12	83		1-3	33.3	27-3		87.1
HOU. TO		2-2	1	0.00	13-1			20-22	90.9	21-28	75		5-10	50.0	61-7		80.3
NYJ TO		0-0		_	4-		0	4-4	100.0	6-8	75	.0	0-1	0.0	14-1		82.4
NYG TO		0-0		_	0-		_	0-0		0-0	400	_	0-0	_	0-		400.0
PITT. TO		0-0		_	0-		_	2-2	100.0	1-1	100		0-0		3.		100.0
CIN. TO		0-0		_	24-2			20-22	90.9	21-25	84		4-9	44.4	69-8		86.3
CAREE	₹	2-2	1	0.00	41-4	2 97.	6	46-50	92.0	49-62	79	.0	9-20	45.0	147-17	'6	83.5
					SPECI	AL TEAN	NS						PUNT	NG			
YEAR	TEAM	ST	ΑT	TT	FF	FR-YDS	BP	BFG	BXP	NO	YDS	AVG	NET	TB	IN-20	LG	BLK
2013	Houston	1	0	1	0	0-0	0	0	0	_	_	_	_	_	_	_	_
2014	Houston	1	0	1	0	0-0	0	0	0	l –	_	_	_	_	_	_	_
2016	Cincinnati	1	0	1	0	0-0	0	0	0	-	_	_	_	_	_	_	_
CAREER	₹	3	0	3	0	0-0	0	0	0	_	_	_	_	_	_	_	

FIELD GOAL SINGLE-GAME HIGHS: MADE—6 (for Houston; 12-21-14 vs. Jacksonville). ATTEMPTS—6 (for Houston; 12-21-14 vs. Jacksonville). MISSED—3 (two times; most recently for Houston on 11-3-13 vs. Indianapolis). LONG—57 (for Cincinnati; 12-22-19 at Miami).

EXTRA POINT SINGLE-GAME HIGHS: MADE—6 (for Houston; 11-30-14 vs. Tennessee). ATTEMPTS—6 (for Houston; 11-30-14 vs. Tennessee). MISSED—1 (nine times; most recently for Cincinnati on 12-29-19 vs. Cleveland).

					POS	STSEAS	ON					
							SCORII	NG				
YEAR	TEAM	G-S	FG	FGA	FG%	LG	BFG	ΧP	XPA	XP%	BXP	PTS
2012	Houston	0-0					DID NOT P	LAY*				
CAREER	₹	0-0	0	0	_	_	0	0	0	_	0	0

NOTE: Bullock was on the Reserve/Injured list for 16 regular-season games and two postseason games with Houston in 2012.

				CAREEF	RGAI	/IE-BY-	GAME							
			SC	ORING					FIEL	D GOA	LS			
DATE	OPPONENT	FG-FGA	BFG	XP-XPA	BXP	PTS	1-19	20-29	30-39	40-49	50+	LG	TOT	FG%
2012 / HO	OUSTON													
9-9 9-16 9-23 9-30 10-8 10-14 10-21 10-28	MIAMI at Jacksonville at Denver TENNESSEE at N.Y. Jets GREEN BAY BALTIMORE — BYE —		RESER' RESER' RESER' RESER' RESER'	VE / INJURED VE / INJURED VE / INJURED VE / INJURED VE / INJURED VE / INJURED))))				RESER RESER RESER RESER RESER	VE / INJU VE / INJU VE / INJU VE / INJU VE / INJU VE / INJU	RED RED RED RED RED			
11-4 11-11 11-18 11-22 12-2 12-10 12-16 12-23 12-30	BUFFALO at Chicago JACKSONVILLE at Detroit at Tennessee at New England INDIANAPOLIS MINNESOTA at Indianapolis		RESER' RESER' RESER' RESER' RESER' RESER' RESER'	VE / INJURED					RESER RESER RESER RESER RESER RESER RESER	VE / INJU VE / INJU	RED RED RED RED RED RED RED			
Postseas 1-5	son CINCINNATI		RESER	VE / INJURED	1				RESER	VE / INJU	RED			
1-13	at New England			VE / INJURED						VE / INJU				
2013 / HO	OUSTON													
9-9 9-15 9-22 9-29 10-6 10-13 10-20 10-27	at San Diego TENNESSEE at Baltimore SEATTLE at San Francisco ST. LOUIS at Kansas City — BYE —	1-2 0-3 3-3 2-2 1-2 2-2 3-3	0 0 0 0 0	4-4 2-2 0-0 2-2 0-0 1-1 1-1	0 0 0 0 0	7 2 9 8 3 7	0-0 0-0 0-0 0-0 0-0 0-0 0-0	0-0 0-0 2-2 1-1 0-0 1-1	0-0 0-0 0-0 0-0 0-0 1-1 0-0	1-1 0-1 1-1 1-1 1-2 0-0 2-2	0-1 0-2 0-0 0-0 0-0 0-0 0-0	41 47 42 41 35 48	1-2 0-3 3-3 2-2 1-2 2-2 3-3	50.0 0.0 100.0 100.0 50.0 100.0 100.0
10-27 11-3 11-10 11-17 11-24 12-1 12-5 12-15 12-22 12-29	INDIANAPOLIS at Arizona OAKLAND JACKSONVILLE NEW ENGLAND at Jacksonville at Indianapolis DENVER at Tennessee	1-4 1-2 3-3 2-2 1-1 2-2 1-1 2-2 1-1	0 1 0 0 0 0 0 0	3-3 3-3 2-2 0-0 4-4 2-2 0-0 1-1 1-1	0 0 0 0 0 0	6 11 6 7 8 3 7 4	0-0 0-0 0-0 0-0 0-0 0-0 0-0 1-1	0-0 0-0 1-1 1-1 0-0 0-0 0-0 0-0	0-0 0-0 1-1 0-0 0-0 2-2 0-0 1-1 0-0	1-3 1-2 0-0 1-1 1-1 0-0 1-1 1-1 0-0	0-1 0-0 1-1 0-0 0-0 0-0 0-0 0-0	43 48 51 49 43 34 49 45	1-4 1-2 3-3 2-2 1-1 2-2 1-1 2-2 1-1	25.0 50.0 100.0 100.0 100.0 100.0 100.0 100.0

			SC	ORING					FIEL	D GOA	LS			
DATE	OPPONENT	FG-FGA	BFG	XP-XPA	ВХР	PTS	1-19	20-29	30-39	40-49	50+	LG	TOT	FG%
2014 / HC 9-7	OUSTON WASHINGTON	1-1		2-2	0	5	0-0	0-0	0-0	1-1	0-0	42	1-1	100.0
9-14 9-21	at Oakland at N.Y. Giants	3-4 1-1		3-3 2-2	0	12 5	0-0 0-0	0-1 1-1	2-2 0-0	1-1 0-0	0-0 0-0	46 27	3-4 1-1	75.0 100.0
9-28 10-5	BUFFALO at Dallas	3-3 1-1		2-2 2-2	0	11 5	0-0 0-0	0-0 1-1	0-0 0-0	1-1 0-0	2-2 0-0	55 29	3-3 1-1	100.0 100.0
10-9 10-20	INDIANAPOLIS at Pittsburgh	0-1 3-3		4-4 2-2	Ŏ 0	4 11	0-0 0-0	0-0 0-0	0-1 3-3	0-0 0-0	0-0 0-0	39	0-1 3-3	0.0
10-26 11-2	at Tennessee PHILADELPHIA	3-3 0-1		3-3 3-3	Ŏ 0	12	0-0 0-0	1-1 0-0	1-1 0-1	1-1 0-0	0-0 0-0	49	3-3 0-1	100.0
11-9 11-16	— BYE — at Cleveland	3-4		2-2	0	11	0-0	0-0	1-1	1-1	1-2	50	3-4	75.0
11-23 11-30	CINCINNATI TENNESSEE	2-2 1-2		1-1 6-6	0 0	7 9	0-0 0-0	1-1 0-0	1-1 1-1	0-0 0-1	0-0 0-0	36 37	2-2 1-2	100.0 50.0
12-7 12-14	at Jacksonville at Indianapolis	2-2 1-1		3-3 1-1	0	9	0-0 0-0	0-0 0-0	0-0 0-0	2-2 0-0	0-0 1-1	44 53	2-2 1-1	100.0 100.0
12-21 12-28	BALTIMORE JACKSONVILLE	6-6 0-0		1-1 3-3	0 0	19 3	0-0 0-0	2-2 0-0	4-4 0-0	0-0 0-0	0-0 0-0	39 —	6-6 0-0	100.0
2015 / HC	OUSTON and N.Y. JETS		•••	-4										
9-13	KANSAS CITY	2-2	0	uston 0-1	0	6	0-0	0-0	1-1	1-1	0-0	47	2-2	100.0
9-20 9-27	at Carolina TAMPA BAY	1-1 2-3	0	2-2 1-2	0	5 7	0-0 1-1	0-0 0-0	0-0 1-1	1-1 0-1	0-0 0-0	43 39	1-1 2-3	100.0 66.7
10-4 10-8	at Atlanta INDIANAPOLIS		NOT WITH	AN NFL TEA	·Μ					H AN NFL	TEAM			
10-18 10-25	at Jacksonville at Miami		NOT WITH	AN NFL TEA	M				NOT WIT	H AN NFL H AN NFL	TEAM			
11-1 11-8	TENNESSEE — BYE —			AN NFL TEA	AIVI				NOT WIT	H AN NFL	IEAM			
11-12	BUFFALO	1-1	N.Y 0	7. Jets 2-2	0	5	0-0	1-1	0-0	0-0	0-0	29	1-1	100.0
11-22 11-29	at Houston MIAMI	1-1 1-1	0 0	2-2 5-5	0 0	5 8	0-0 0-0	0-0 0-0	0-0 0-0	1-1 1-1	0-0 0-0	40 41	1-1 1-1	100.0 100.0
12-6 12-13	at N.Y. Giants TENNESSEE	3-3 3-4	0 0	2-2 3-3	0 0	11 12	0-0 0-0	2-2 1-1	1-1 0-0	0-0 2-2	0-0 0-1	31 47	3-3 3-4	100.0 75.0
12-19 12-27	at Dallas NEW ENGLAND	2-3 2-2	0 0	1-2 2-2	0 0	7 8	0-0 0-0	0-0 0-0	1-1 1-1	1-2 1-1	0-0 0-0	40 49	2-3 2-2	66.7 100.0
1-3 2016 / NY	at Buffalo 'G and PITT. and CIN.	1-2	0	2-2	0	5	0-0	0-0	1-1	0-1	0-0	39	1-2	50.0
		0.0		Giants	•	0	0.0	0.0	0.0	0.0	0.0		0.0	
9-11 9-18	at Dallas NEW ORLEANS WASHINGTON	0-0		2-3 AN NFL TEA AN NFL TEA		2	0-0	0-0		0-0 H AN NFL H AN NFL		_	0-0	_
9-25 10-3 10-9	at Minnesota at Green Bay		NOT WITH	AN NFL TEA AN NFL TEA	M				NOT WIT	H AN NFL H AN NFL H AN NFL	TEAM			
10-16 10-23	BALTIMORE at Los Angeles		NOT WITH	AN NFL TEA	M				NOT WIT	H AN NFL H AN NFL	TEAM			
10-30 11-6	— BYE — PHILADELPHIA			AN NFL TEA						H AN NFL				
11-14 11-20	CINCINNATI CHICAGO			AN NFL TEA AN NFL TEA					NOT WIT	H AN NFL H AN NFL	TEAM			
11-27	at Cleveland			AN NFL TEA sburgh	M				NOT WIT	H AN NFL	TEAM			
12-4 12-11	N.Y. GIANTS at Buffalo	3-3	0	1-1 ACTIVE	0	10	0-0	0-0	2-2	1-1 NACTIVE	0-0	44	3-3	100.0
			Cine	cinnati										
12-18 12-24	PITTSBURGH at Houston	2-2 1-2	0	2-2 1-1	0	8 4	0-0 0-0	2-2 0-0	0-0 0-0	0-0 1-2	0-0 0-0	23 43	2-2 1-2	100.0 50.0
1-1 2017 / CII	BALTIMORE NCINNATI	2-2	0	3-3	0	9	0-0	2-2	0-0	0-0	0-0	24	2-2	100.0
9-10 9-14	BALTIMORE HOUSTON	0-0 3-3	0	0-0 0-0	0	0	0-0 0-0	0-0 1-1	0-0 2-2	0-0 0-0	0-0 0-0	 39	0-0 3-3	100.0
9-24 10-1	at Green Bay at Cleveland	1-2 1-1	0	3-3 4-4	0	6 7	0-0 0-0	0-0 0-0	0-0 0-0	1-2 1-1	0-0 0-0	46 41	1-2 1-1	50.0 100.0
10-8 10-15	BUFFALO — BYE —	2-2	Ö	2-2	ŏ	8	0-0	1-1	1-1	0-0	0-0	30	2-2	100.0
10-22 10-29	at Pittsburgh INDIANAPOLIS	0-0 1-2	0 1	2-2 3-3	0	2 6	0-0 0-0	0-0 1-1	0-0 0-1	0-0 0-0	0-0 0-0	 29	0-0 1-2	 50.0
11-5 11-12	at Jacksonville at Tennessee	0-0	•	ACTIVE 2-3	0		0-0	0-0		NACTIVE 0-0	0-0	_	0-0	_
11-19 11-26	at Denver CLEVELAND	0-0 3-3	0 0	2-3 3-3	0 0	2 2 12	0-0 0-0	0-0 1-1	0-0 1-1	0-0 1-1	0-0 0-0	<u> </u>	0-0 3-3	100.0
12-4 12-10	PITTSBURGH CHICAGO	2-2 0-0	0 0	2-2 1-1	0	8 1	0-0 0-0	0-0 0-0	1-1 0-0	1-1 0-0	0-0 0-0	41	2-2 0-0	100.0
12-17 12-24	at Minnesota DETROIT	0-0 4-4	0	1-1 2-2	0	1 14	0-0 0-0	0-0 2-2	0-0 1-1	0-0 0-0	0-0 1-1	 51	0-0 4-4	100.0
12-31	at Baltimore	1-1	0	4-4	0	7	0-0	0-0	1-1	0-0	0-0	32	1-1	100.0

				ORING						D GOA				
DATE	OPPONENT	FG-FGA	BFG	XP-XPA	BXP	PTS	1-19	20-29	30-39	40-49	50+	LG	TOT	FG%
2018 / CI	NCINNATI													
9-9 9-13 9-23 9-30 10-7 10-14 10-21 10-28 11-4	at Indianapolis BALTIMORE at Carolina at Atlanta MIAMI PITTSBURGH at Kansas City TAMPA BAY — BYE —	2-2 2-2 0-1 1-1 2-3 0-0 1-1	0 0 0 0 1 0 0	4-4 4-4 3-3 4-4 3-3 3-3 1-1 4-5	0 0 0 0 0 0	10 10 3 7 9 3 4 7	0-0 0-0 0-0 0-0 0-0 0-0 0-0	0-0 1-1 0-0 0-0 1-1 0-0 0-0 0-0	1-1 0-0 0-0 1-1 0-1 0-0 1-1 0-0	1-1 1-1 0-0 0-0 0-0 0-0 0-0 1-1	0-0 0-0 0-1 0-0 1-1 0-0 0-0	42 40 — 36 51 — 33 44	2-2 2-2 0-1 1-1 2-3 0-0 1-1 1-1	100.0 100.0 0.0 100.0 66.7 — 100.0 100.0
11-11 11-18 11-25 12-2 12-9 12-16 12-23 12-30	NEW ORLEANS at Baltimore CLEVELAND DENVER at L.A. Chargers OAKLAND at Cleveland at Pittsburgh	0-0 0-1 0-1 1-1 3-3 3-3 1-1 2-2	0 0 1 0 0 0	2-2 3-3 2-3 1-1 0-0 3-3 1-1	0 0 0 0 0	2 3 2 4 9 12 4 7	0-0 0-0 0-0 0-0 0-0 0-0 0-0	0-0 0-0 0-0 0-0 1-1 1-1 0-0	0-0 0-0 1-1 0-0 2-2 0-0 1-1	0-0 0-0 0-0 0-0 2-2 0-0 0-0 1-1	0-0 0-1 0-1 0-0 0-0 0-0 1-1 0-0	 35 47 38 51 49	0-0 0-1 0-1 1-1 3-3 3-3 1-1 2-2	0.0 0.0 100.0 100.0 100.0 100.0 100.0
2019 / CI	NCINNATI													
9-8 9-15 9-22 9-30 10-6 10-13 10-20 10-27 11-3	at Seattle SAN FRANCISCO at Buffalo at Pittsburgh ARIZONA at Baltimore JACKSONVILLE L.A. Rams (London) — BYE —	2-3 1-2 1-1 1-1 3-3 1-1 1-1	0 0 0 0 0	2-2 2-2 2-2 0-0 2-2 2-2 2-2 1-1	0 0 0 0 0	8 5 5 3 11 5 4	0-0 0-0 0-0 0-0 0-0 0-0 0-0	1-1 0-0 0-0 1-1 2-2 1-1 0-0 1-1	1-1 1-1 0-0 0-0 0-0 0-0 1-1 0-0	0-1 0-0 1-1 0-0 1-1 0-0 0-0	0-0 0-1 0-0 0-0 0-0 0-0 0-0	39 37 43 28 48 22 38 28	2-3 1-2 1-1 1-1 3-3 1-1 1-1	66.7 50.0 100.0 100.0 100.0 100.0 100.0 100.0
11-3 11-10 11-17 11-24 12-1 12-8 12-15 12-22 12-29	— BYE — BALTIMORE at Oakland PITTSBURGH N.Y. JETS at Cleveland NEW ENGLAND at Miami CLEVELAND	2-2 1-2 1-1 2-3 4-4 2-2 2-2 2-2	0 0 0 0 0 0	1-1 1-1 1-1 2-2 1-1 1-1 1-1 3-4	0 0 0 0 0 0	7 4 4 8 13 7 7	0-0 0-0 0-0 0-0 0-0 0-0 0-0	0-0 0-0 1-1 1-1 1-1 0-0 1-1 0-0	1-1 0-0 0-0 0-0 1-1 1-1 0-0 0-0	1-1 1-1 0-0 1-2 2-2 1-1 0-0 2-2	0-0 0-1 0-0 0-0 0-0 0-0 1-1 0-0	42 40 27 47 46 48 57 47	2-2 1-2 1-1 2-3 4-4 2-2 2-2 2-2	100.0 50.0 100.0 66.7 100.0 100.0 100.0 100.0



Height: 6-4 Weight: 221

College: Louisiana State **Experience:** Rookie in 2020

2019 games-starts: 0-0 **Career games-starts**: 0-0

Born: 12-10-96 Hometown: Athens. Ohio

Acquired: D1'20

An Ohio native and author of perhaps the most successful single season ever by a college QB, Burrow takes the reins as signal-caller in Cincinnati after joining the Bengals in April as the fourth No. 1 overall pick in team history ... Touted by scouts for his accuracy, football IQ, leadership and production ... Won the 2019 Heisman Trophy by the largest margin in the 85-year history of the award, and led LSU to a perfect 15-0 record and National Championship ... Unanimous first-team All-American, and winner of nearly every major national award for a QB (see "2019 accolades") ... Set nearly every LSU single-season passing record in 2019, as well as numerous SEC and NCAA FBS records (see "NCAA FBS record book" and "SEC records") ... Known for his success in big games, he posted 12 wins over top-10 teams (at the time of the matchup) in his two LSU seasons; seven of those wins came in 2019 ... Will become just the third Heisman Trophy winner ever to suit up for the Bengals (Archie Griffin, Carson Palmer) ... Native of Athens in southeast Ohio, he began college career at Ohio State, graduated in three years and then transferred to LSU for his final two seasons of eligibility ... Team captain in both of his seasons at LSU ... Left LSU with 25-3 career record as a starter, and in just two seasons climbed to No. 2 in school history in career completions (621), No. 4 in attempts (906), No. 1 in completion percentage (68.5), No. 2 in passing yards (8565), No. 1 in passing TDs (76), No. 1 in 300-yard passing games (15), No. 1 in 400-yard passing games (four), and No. 7 in rushing yards by a QB (767) ... Also an accomplished student, he holds degrees from both Ohio State and LSU, and was on the SEC's Academic Honor Roll in both of his seasons at LSU.

Career transactions: Selected by Cincinnati in first round of 2020 NFL Draft (first overall).

2019 accolades: Heisman Trophy; AP National Player of the Year; SEC Offensive Player of the Year; Maxwell Award; Walter Camp Award; Davey O'Brien Award; Johnny Unitas Golden Arm Award; Manning Award; All-SEC First Team (AP, unanimous coaches); first-team All American (AFCA, AP, The Athletic, CBS, ESPN, FWAA, Sporting News, Sports Illustrated, USA Today, Walter Camp); four-time SEC Player of the Week; three-time Davey O'Brien Award National Quarterback of the Week; two-time Maxwell Award Player of the Week; Walter Camp National Player of the Week (once); MVP of SEC Championship, CFB National Semifinal and CFB Championship.

NCAA FBS record book: CAREER (OSU and LSU)—No. 5 in passing yards per attempt, min. 900 attempts (9.367). **SEASON (all in 2019)**—No. 1 in TD passes (60); No. 1 in TDs responsible for (65); No. 1 in points responsible for (392 [65 TD, one two-point conversion]); No. 2 in completion percentage (76.3 [402-527]); No. 3 in passing yards (5761). **GAME (half)**—No. 1 in TD passes (seven in first half vs. Oklahoma in CFB National Semifinal).

SEC records: CAREER (only 2018-19 at LSU)—No. 2 in completion percentage (68.5 [621-906]); No. 12 in TD passes (76); No. 2 in ratio of attempts to INTs, min. 200 attempts (1:82.3 [11 INTs in 906 attempts]); No. 10 in consecutive passes without an INT (187). SEASON (all in 2019)—No. 1 in plays (642); No. 4 in attempts (527); No. 1 in completions (402); No. 1 in completion percentage (76.3 [402-527]); No. 1 in passing yards (5671); No. 1 in TD passes (60); No. 1 in TDs responsible for (65 [60 passing, five rushing]); No. 5 in ratio of attempts to INTs, min. 200 attempts (1:87.8 [five INTs in 527 attempts]). GAME—No. 1 (tie) in TD passes (seven, vs. Oklahoma in CFB National Semifinal); No. 1 in TDs responsible for (eight [seven passing, one rushing], vs. Oklahoma in CFB National Semifinal).

Head coach Zac Taylor says: "He gets the most out of those around him. He has the respect of coaches, teammates and everyone he's played with. You talk to anyone at LSU or OSU, and they all love the guy. We're excited to add him to the building; that's the type of character we're trying to add as we grow this thing. He understands the platform he has being the No. 1 pick playing in his home state. He understands the attention that brings and how to handle himself. ... (On the field), he's a proven winner. He throws with

anticipation. He has a great football IQ. He can diagnose defenses as well as anyone we've studied. He can create off-schedule plays as well. He does a great job keeping his eyes up in the pocket and eluding defenders. They have great coaches and players at LSU, but there are some times where a defense gets you. He still had the ability to create and extend plays."

College highlights: Spent his final two seasons (2018-19) at Louisiana State, after beginning his career at Ohio State ('15-17; redshirt season in '15) ... Started all 28 possible games while at LSU, and completed 621 of 906 passes (68.5 percent) for 8565 yards, 76 TDs and 11 INTs ... Left LSU with 25-3 career record as a starter, including 12 wins over top-25 teams ... Ohio State career totals were 10 games played (all as a reserve), 29 completions, 39 attempts, 287 passing yards and two TDs. 2019 (LSU)-Team captain, and started all 15 games ... Unanimous first-team All-American and winner of the Heisman Trophy, among many other national awards (see "2019 accolades"), and helped lead LSU to a perfect 15-0 season, SEC championship, CFB Playoff berth and national championship ... Set single-season school records for attempts (527), completions (402), completion percentage (76.3), passing yards (5671), passing yards per game (378.1), passing TDs (60), consecutive passes without an INT (187), 300-yard passing games (13), 400-yard passing games (four), and rushing TDs by a QB (seven [tied]) ... Tossed NCAA-record 60 TDs to just 11 INTs ... Led LSU to wins over seven top-10 teams (at the time of the matchup) ... Led LSU to win at No. 9 Texas, passing 31-of-39 for 471 yards and four TDs on the way to earning numerous national player of the week honors ... Texas game was the first time in school history with three receivers topping 100 yards ... Made what many pundits called the "play of the year" against Texas with 2:27 remaining in the fourth quarter, when on third-and-17 he bought extra time in the pocket in the face of a blitz and hit WR Justin Jefferson for a 61-yard TD to seal an LSU victory ... Led LSU to 46-41 win at No. 2 Alabama, completing 31 of 39 passes for 393 yards and three TDs, en route to numerous national player of the week honors ... Led LSU to 37-10 win over No. 4 Georgia in SEC Championship Game, passing 28-for-38 for 349 yards and four TDs, en route to game MVP honors ... Registered dominant performance in CFB Semifinal vs. Oklahoma, accounting for eight TDs (seven passing, one rushing) and passing for 493 yards on 29-of-39 passing; 403 of his passing yards and seven passing TDs came in the first half alone ... Capped season with 42-25 win over Clemson in the National Championship Game, passing for 463 yards and five TDs, in addition to a rushing TD, en route to being named the game's Most Outstanding Offensive Player. 2018 (LSU)—Graduated from OSU in the spring, then transferred to LSU and was eligible to play immediately ... Despite not officially practicing with LSU until preseason camp in July, he won the starting job and was named team captain ... Started all 13 games, and completed 219 of 379 passes for 2894 yards, 16 TDs and five INTs ... Also rushed for 399 yards and seven TDs (tied school record) ... Led LSU to five wins over top-10 teams (at the time of the matchup) ... Began LSU career with then-school record 158 straight passing attempts without an INT (broke his own record a year later) ... In LSU debut (and first career start), helped Tigers to 33-17 win over No. 8 Miami ... Directed dramatic fourth-quarter comeback at Auburn, with a 71-yard TD pass with 8:18 remaining to pull within two points, and then a 14-play, 52-yard drive to set up a game-winning FG as time expired ... In seven-OT game at Texas A&M, accounted for 370 yards of offense (270 passing, 100 rushing) and six TDs (three passing, three rushing) ... His 29 rushing attempts (for 100 yards) against A&M were the most by an LSU QB in 75 years ... Led LSU to comeback win over UCF in the Fiesta Bowl, passing for 394 yards and four TDs ... Nearly knocked out of the UCF game after taking a massive and controversial blindside hit in the first quarter while trying to tackle a defender after an INT; he did not miss a play though, and guided LSU to TDs on its next three possessions to overcome a 14-3 deficit. 2017 (OSU)-Broke hand in preseason camp, and was held out of game action until late September ... Returned as Buckeyes' No. 3 QB behind Dwayne Haskins and starter J.T. Barrett ... Saw action in four games, and completed seven of 11 passes for 61 yards. 2016 (OSU)—Saw action in six games as a reserve, serving as Buckeyes' No. 2 QB behind starter J.T. Barrett ... Completed 22 of 28 passes for 226 yards and two TDs. 2015 (OSU)-Did not play as a true freshman (redshirt).

High school: Attended Athens (Ohio) High School ... Named Mr. Ohio Football as a senior in 2014, after passing for nearly 4500 yards, with 63 TDs and only two INTs while leading team to state runner-up finish ... Passed for 11,400 yards and 157 TDs in high school career, and added 2000 yards and 27 more TDs on the ground ... Led Athens to three straight playoff appearances (2012-14) and seven playoff wins, which were the first playoff wins in the school's history ... Also a standout point guard on the basketball team, and earned first-team all state honors as a senior.

Personal: Hometown is Athens, Ohio ... His father, Jimmy, and two older brothers, Jamie and Dan, all played college football at Nebraska ... Jimmy Burrow was a college football assistant coach for Iowa State, Nebraska, North Dakota State and most recently Ohio University (defensive coordinator, 2005-18) ... Standout in classroom at both Ohio State and LSU — 2016 Academic All-Big 10 at Ohio State, and graduated from OSU in three years (Spring 2018) with a bachelor's degree in consumer and family financial services; also named to SEC's Honor Roll in both seasons at LSU, and earned master's degree in liberal arts in December 2019 ... While at Ohio State, interned at Goldman Sachs in New York City in 2016 alongside Buckeye and Bengal teammate Sam Hubbard.

BYNES, JOSH



Height: 6-1 Weight: 235

College: Auburn

Bynes signed with the Bengals in March as an unrestricted free agent, and adds an experienced veteran voice to a young and revamped Bengals linebacker

room ... Previously spent time with Baltimore, Detroit and Arizona ... Has played

in 101 career games (47 starts), and has 356 tackles, 4.5 sacks, four INTs, two

FFs and two FRs ... Has been part of four top-10 defenses, and four top-10 rush

defenses ... Spent last season with Baltimore, and totaled 45 tackles, a sack,

four PDs and two INTs ... Originally a college free agent signee of the Ravens in

2011, and bounced between the team's practice squad and active roster for two

Experience: 9th-year player in 2020

2019 games-starts: 12-7 Career games-starts: 101-47

Born: 8-24-89

Hometown: Lauderdale Lakes. Fla.

Acquired: UFA(Balt.)'20

seasons before developing a steady role on defense. Career transactions: Signed with Baltimore as a college free agent on 7-27-11 ... Waived by Ravens on 9-3-11 ... Signed to Ravens practice squad on 11-9-11 ... Signed to Ravens roster on 11-23-11 ... Waived by Ravens on 11-29-11 ... Signed to Ravens practice squad on 12-1-11 ... Signed to Ravens roster on 1-14-12 ... Re-signed as exclusive rights player with Ravens on 4-16-12 ... Waived by Ravens on 8-31-12 ... Signed to Ravens practice squad on 9-2-12 ... Signed to Ravens roster on 10-17-12 ... Re-signed as exclusive rights player with Ravens on 4-22-13 ... Re-signed as exclusive rights player with Ravens on 4-18-14 ... Waived by Ravens on 9-2-14 ... Signed to Ravens practice squad on 9-4-14 ... Signed as free agent with Detroit on 9-23-14 ... Re-signed as free agent with Lions on 3-13-15 ... Contract terminated by Lions (from Reserve/Injured list with injury settlement) on 9-10-16 ... Re-signed as free agent with Lions on 10-25-16 ... Signed as unrestricted free agent with Arizona on 8-5-17 ... Re-signed as unrestricted free agent with Cardinals on 3-14-18 ... Contract terminated by Cardinals on 3-6-19 ... Signed as free agent with Baltimore on 10-2-19 ... Signed as unrestricted free agent with Cincinnati on 3-25-20.

2019 highlights: Released by Arizona during the offseason, then signed as a free agent with Baltimore in October ... Played in 12 games (seven starts) for the Ravens, and totaled 45 tackles, a sack, four PDs and two INTs ... Intercepted a Deshaun Watson pass (six-yard return) on Nov. 17 vs. Houston that set up a Ravens FG drive ... Sacked Josh Allen in the first quarter on Dec. 8 at Buffalo ... Played in Ravens' divisional-round loss to Titans, and had six

Previous seasons: 2011—College free agent signee spent majority of season on Baltimore's practice squad, but did play in one game (no statistics) ... Made NFL debut on Thanksgiving Night, Nov. 24 vs. San Francisco, and saw time on special teams (no statistics) ... Did not play in postseason. 2012—Played in 10 games (three starts) for Baltimore ... Recorded 31 tackles and a PD on defense, and three tackles on special teams ... Played in all four of Ravens' postseason games, including Super Bowl, and recorded two special teams tackles ... Began season on Ravens' practice squad, before being promoted to the active roster on Oct. 17 ... Made first career start on Dec. 17 vs. Denver, and notched team-high 13 tackles ... Led team in tackles (nine) in season finale at Cincinnati ... Made tackle of Ted Ginn Jr. on kickoff return as time expired in Super Bowl XLVII, sealing a win for the Ravens. 2013—Played in 15 games (six starts) for Baltimore ... Recorded 41 tackles and three PDs on defense, and four tackles on special teams ... Notched season-high eight tackles in season-opener at Denver. 2014—Began season on Baltimore's practice squad, then was signed off the practice squad by Detroit in September ... Played in 13 games for Detroit, and totaled 19 tackles, an INT, a PD and a FR ... Also had three tackles on

special teams ... Helped Lions rank second in the NFL in total defense (300.9 yards/game), and lead the NFL in rush defense (69.3) ... Made first career INT on Nov. 16 at Arizona, picking off Drew Stanton to thwart a Cardinals drive that had reached the Lions' 14-vard line ... Had one tackle in Lions' playoff loss to Cowboys. 2015—Played in all 16 games (11 starts) for Detroit, and had careerhigh 80 tackles, a half sack, five PDs and a FF ... Also had two tackles on special teams ... Recorded season-high 10 tackles on Oct. 18 vs. Chicago, along with one more tackle on special teams ... On Dec. 27 vs. San Francisco, recorded a shared sack (with DT Haloti Ngata) that forced a fumble by QB Blaine Gabbert, leading to a Lions TD on the following play. 2016—Played in nine games (eight starts) for Detroit, and totaled 38 tackles and four PDs ... Preseason knee injury landed him on Detroit's Reserve/Injured list on Sept. 4, then he was waived (injury settlement) on Sept. 10 ... Re-signed with the Lions as a free agent on Oct. 25, and started five days later at Houston and recorded three tackles ... Made first career postseason start in Lions' loss at Seattle, and had seven tackles. 2017—Joined Arizona as an unrestricted free agent, and went on to play in 14 games (one start) for the Cardinals ... Totaled 27 tackles, a sack, an INT, three PDs and a FF ... Also recorded nine tackles and a FF on special teams ... Helped the Cardinals rank sixth in the NFL in both total defense (310.9) yards/game) and rush defense (89.6) ... Took down Colts QB Jacoby Brissett for his first career full sack on Sept. 17 at Indianapolis, and also added a FF on special teams (Colts recovered) ... Filled in for injured Deone Bucannon on Nov. 26 vs. Jacksonville, and recorded team-high 10 tackles, including one for a loss, two PDs, and a FF that the Cardinals recovered and set up a drive that ended in a FG ... His INT of Marcus Mariota on Dec. 10 vs. Tennessee came with less than six minutes remaining in the fourth quarter, and set up a Cardinals FG drive that helped seal a win ... Left Dec. 17 game at Washington with a left ankle injury that held him out of the final two games (inactive for both). 2018— Played and started 11 games for Arizona ... Recorded 75 tackles, two sacks, five PDs and a FR ... Tied for team lead with 11 tackles in season opener vs. Washington ... Again tied for team lead with 10 tackles on Sept. 23 vs. Chicago ... His 11 tackles on Oct. 7 at San Francisco included a 15-yard sack of C.J. Beathard on a third-and-six, and later in the contest he later recovered a Beathard fumble in the end zone for his first-career TD ... On Nov. 11 at Kansas City, recorded a seven-yard sack of Patrick Mahomes on third down that forced a Chiefs punt.

College: Spent four seasons (2007-10) at Auburn, and appeared in 43 games (35 starts) ... As a senior, helped Tigers win the 2011 BCS National Championship ... Three-year starter, and totaled 238 career tackles, 12 PDs and a FF.

Personal: Hometown is Lauderdale Lakes, Fla. (outside Fort Lauderdale) ... Attended Boyd Anderson High School in Lauderdale Lakes ... In just eight games as a senior, he racked up 110 tackles, four FFs, three FRs and two sacks, en route to Broward County Defensive Player of the Year honors ... Graduated from Auburn with a degree in Human Development and Family Studies.

NOTE ABOUT NFL EXPERIENCE: Bynes did not earn an accrued year of experience toward NFL free agency in 2011 because he was not on a 53-player roster, a Reserve/Injured list or a Reserve/Physically Unable to Perform list for the required minimum of six games.

						Josi	1 B	YNE	S' ST	ATIST	ICS								
						DEFENSE					NTER	CEPT	ONS			SCO	RING		
YEAR	TEAM	G-S	ST	AT	TT	SKS-YDS	PD	FF	FR- YDS	NO	YDS	AVG	LG	TD	TD	TD- IntRt	TD- FRRt	s	PTS
2011	Baltimore	1-0	0	0	0	0-0	0	0	0-0	0	0	_	_	0	0	0	0	0	0
2012	Baltimore	10-3	18	13	31	0-0	1	0	0-0	0	0	_	_	0	0	0	0	0	0
2013	Baltimore	15-6	19	22	41	0-0	3	0	0-0	0	0	_	_	0	0	0	0	0	0
2014	Detroit	13-0	16	3	19	0-0	1	0	1-0	1	17	17.0	17	0	0	0	0	0	0
2015	Detroit	16-11	54	26	80	0.5-5.5	5	1	0-0	0	0	_	_	0	0	0	0	0	0
2016	Detroit	9-8	26	12	38	0-0	4	0	0-0	0	0	_	_	0	0	0	0	0	0
2017	Arizona	14-1	24	3	27	1-2	3	1	0-0	1	25	25.0	25	0	0	0	0	0	0
2018	Arizona	11-11	52	23	75	2-22	5	0	1-23	0	0	_	_	0	1	0	1	0	6
2019	Baltimore	12-7	22	23	45	1-0	4	0	0-0	2	7	3.5	6	0	0	0	0	0	0
BALT. T	OTALS	38-16	59	58	117	1-0	8	0	0-0	2	7	3.5	6	0	0	0	0	0	0
DET. TO	OTALS	38-19	96	41	137	0.5-5.5	10	1	1-0	1	17	17.0	17	0	0	0	0	0	0
ARIZ. TO	OTALS	25-12	76	26	102	3-24	8	1	1-23	1	25	25.0	25	0	1	0	1	0	6
CAREE	R	101-47	231	125	356	4.5-29.5	26	2	2-23	4	49	12.3	25	0	1	0	1	0	6

					SPEC	IAL TEA	MS				KICKO	OFF R	ETU	RNS			PUNT	RET	URN	S	
YEAR	TEAM	ST	ΑT	TT	FF	FR-YDS	BP	BFG	BXP	NO	YDS	AVG	FC	LG	TD	NO	YDS	AVG	FC	LG	TD
2012	Baltimore	1	2	3	0	0-0	0	0	0	_	_	_	_	_	_	_	_	_	_	_	_
2013	Baltimore	3	1	4	0	0-0	0	0	0	l –	_	_	_	_	_	_	_	_	_	_	_
2014	Detroit	2	1	3	0	0-0	0	0	0	l –	_	_	_	_	_	_	_	_	_	_	_
2015	Detroit	2	0	2	0	0-0	0	0	0	_	_	_	_	_	_	l –	_	_	_	_	_
2017	Arizona	7	2	9	1	0-0	0	0	0	_	_	_	_	_	_	l –	_	_	_	_	_
2019	Baltimore	1	0	1	0	0-0	0	0	0	_	_	_	_	_	_	-	_	_	_	_	_
BALT. TO	OTALS	5	3	8	0	0-0	0	0	0	_	_	_	_	_	_	_	_	_	_	_	
DET. TO	TALS	4	1	5	0	0-0	0	0	0	_	_	_	_	_	_	l –	_	_	_	_	_
ARIZ. TO	OTALS	7	2	9	1	0-0	0	0	0	_	_	_	_	_	_	-	_	_	_	_	_
CAREER	}	16	6	22	1	0-0	0	0	0	_	_	_	_	_	_	_	_	_	_	_	_

								<u>POS</u>	TSEA:	SON									
					D	EFENS	E				INTER	CEPTI	ONS			SCO	RING		
YEAR	TEAM	G-S	ST	ΛТ	TT	SKS- YDS	PD	FF	FR- YDS	NO	YDS	AVG	LG	TD	TD	TD- IntRt	TD- FRRt	s	PTS
2011	Baltimore 0-0 DID NOT PLAY* DID NOT PLAY* Baltimore 4-0 0 0 0-0 0 0-0 — <td< td=""><td>10</td><td></td><td>T PLAY*</td><td>3</td><td>гю</td></td<>														10		T PLAY*	3	гю
2012 2014	Baltimore Detroit	4-0 1-0	0	0	0 1	0-0 0-0	0	0	0-0 0-0		_	_	_	_		_	_	_	_
2016	Detroit	1-1	1	6	7	0-0	Ö	Ö	0-0	_	_	_	_	_	_	_	_	_	_
2019	Baltimore	1-0	2	4	6	0-0	0	0	0-0	_			_		_			_	
BALT. T		5-0	2	4	6	0-0	0	0	0-0	_	_	_	_	_	_	_	_	_	_
DET. TO	OTALS	2-1	2	6	8	0-0	0	0	0-0	_	_	_	_	_	_	_	_	_	_
CAREE	R	7-1	4	10	14	0-0	0	0	0-0	l –	_	_	_	_	<u> </u>	_	_	_	_
			KIC	KOFF	RETU	RNS		P	UNT RI	ETURN	S								

						SPEC	IAL TEA	MS				KICK	OFF R	ETU	RNS			PUNT	RET	URN	S	
YEAR	TEAM	8	Т	ΑT	TT	FF	FR-YDS	BP	BFG	BXP	NO	YDS	AVG	FC	LG	TD	NO	YDS	AVG	FC	LG	TD
2012	Baltimore		2	0	2	0	0-0	0	0	0	_	_	_	_	_	_	_	_	_	_	_	_
CAREER	3		2	0	2	0	0-0	0	0	0	-	_	_	_	_	_	_	_	_	_	_	

^{*} NOTE: Bynes was inactive for two postseason games with Baltimore in 2011.

			201	9 REC	GULAR-SE	ASON C	AME	-BY-	GAME					
					DEF	ENSE				II.	ITERCI	EPTIO	NS	
DATE	OPPONENT	ST	AT	TT	SKS-YDS	INT-YDS	PD	FF	FR-YDS	NO	YDS	AVG	LG	TD
					Balt	imore								
9-8	at Miami				NOT WITH A	AN NFL TEAM				NO	T WITH A	N NFL TE	EAM	
9-15	ARIZONA					AN NFL TEAM					T WITH A			
9-22	at Kansas City					AN NFL TEAM					T WITH A			
9-29	CLEVELAND			_		AN NFL TEAM		_		NO NO	T WITH A		EAM .	_
10-6	at Pittsburgh	3	2	5	0-0	1-1	1	0	0-0	1 1	1	1.0	1	0
10-13	CINCINNATI	2	1	3	0-0	0-0	1	0	0-0	0	0	_	_	0
10-20	at Seattle	3	5	8	0-0	0-0	0	0	0-0	0	0	_	_	0
10-27	— BYE —		^	•	0.0			•	0.0		•			•
11-3	NEW ENGLAND	2	Ū	2	0-0	0-0	1	0	0-0	0	Û	_	_	Ü
11-10	at Cincinnati	2	/	9	0-0	0-0	Ú	0	0-0	0	0	_	_	0
11-17	HOUSTON] 1	1	2	0-0	1-6	1	0	0-0	1	6	6.0	6	0
11-25	at L.A. Rams	1 1	2	3	0-0	0-0	0	0	0-0	0	0	_	_	0
12-1	SAN FRANCISCO	4	1	5	0-0	0-0	0	0	0-0	0	0	_	_	0
12-8	at Buffalo	2	0	2	1-0	0-0	0	0	0-0	0	0	_	_	0
12-12	N.Y. JETS	1	2	3	0-0	0-0	0	0	0-0	0	0	_	_	0
12-22	at Cleveland	1	0	1	0-0	0-0	0	0	0-0	0	0	_	_	0
12-29	PITTSBURGH	0	2	2	0-0	0-0	0	0	0-0	0	0	_	_	0
TOTALS		22	23	45	1-0	2-7	4	0	0-0	2	7	3.5	6	0

				S	PEC	IAL TEA	MS				KICK)FF R	ETU	RNS			PUN'	Γ RET	URN	S	
DATE	OPPONENT	ST	ΑT	TT	FF	FR-YDS	BP	BFG	BXP	NO	YDS	AVG	FC	LG	TD	NO	YDS	AVG	FC	LG	TD
					Ba	ltimore															
9-8	at Miami			NC	TIW TO	H AN NFL T	EAM				NOT W	ITH AN	NFL T	EAM			NOT WI	TH AN N	IFL TE	AM	
9-15	ARIZONA					'H AN NFL T					NOT W						NOT WI				
9-22	at Kansas City					H AN NFL T					NOT W						NOT WI				
9-29	CLEVELAND				TIW TO	H AN NFL T	EAM				NOT W	ITH AN	NFL T	EAM			NOT WI	TH AN N	IFL TE	AM	
10-6	at Pittsburgh	0	0	0	0	0-0	0	0	0	_	_	_	_	_	_	_	_	_	_	_	_
10-13	CINCINNATI	0	0	0	0	0-0	0	0	0	_	_	_	_	_	_	_	_	_	_	_	_
10-20	at Seattle	0	0	0	0	0-0	0	0	0	-	_	_	_	_	_	-	_	_	_	_	_
10-27	— BYE —			_	_			_													
11-3	NEW ENGLAND	0	0	0	0	0-0	0	0	0	_	_	_	_	_	_	_	_	_	_	_	_
11-10	at Cincinnati	0	0	0	0	0-0	0	0	0	_	_	_	_	_	_	_	_	_	_	_	_
11-17	HOUSTON	0	0	0	0	0-0	0	0	0	_	_	_	_	_	_	-	_	_	_	_	_
11-25	at L.A. Rams	0	0	0	0	0-0	0	0	0	_	_	_	_	_	_	-	_	_	_	_	_
12-1	SAN FRANCISCO	0	0	0	0	0-0	0	0	0	_	_	_	_	_	_	-	_	_	_	_	_
12-8	at Buffalo	0	0	0	0	0-0	0	0	0	_	_	_	_	_	_	-	_	_	_	_	_
12-12	N.Y. JETS	1	0	1	0	0-0	0	0	0	_	_	_	_	_	_	-	_	_	_	_	_
12-22	at Cleveland	0	0	0	0	0-0	0	0	0	_	_	_	_	_	_	-	_	_	_	_	_
12-29	PITTSBURGH	0	0	0	0	0-0	0	0	0	_	_	_	_	_	_	-	_	_	_	_	
TOTALS		1	0	1	0	0-0	0	0	0	_	_	_	_	_	_	I —	_	_	_	_	_

CALITRO, AUSTIN



Height: 6-0 Weight: 240

College: Villanova

Experience: 3rd-year player in 2020

2019 games-starts: 13-4 Career games-starts: 29-9

Born: 1-10-94 Hometown: Danbury. Conn.

Acquired: W(Jax.)'20

Calitro joined Cincinnati on waivers in April, and adds a history of production on both defense and special teams ... Originally a college free agent signee of the N.Y. Jets in 2017, and later spent time with the 49ers, Seahawks, Browns and Jaguars ... Has played in 29 career games (nine starts), and has 79 tackles, 1.5 sacks and two PDs ... Also has six career tackles on special teams ... Spent 2019 preseason with Seattle, and then joined Jacksonville on waivers after final cuts; spent majority of season as a reserve LB for the Jaguars, before taking over starting WLB role for final three games.

Career transactions: Signed with N.Y. Jets as college free agent on 5-5-17 ... Waived by Jets on 5-15-17 ... Signed with San Francisco as free agent on 8-7-17 ... Waived by 49ers on 9-2-17 ... Signed to Seattle practice squad on 9-4-17 ... Released from Seahawks practice squad on 9-19-17 ... Signed to Cleveland practice squad on 10-3-17 ... Signed to Browns roster on 1-1-18 ... Waived by Browns on 5-18-18 ... Signed with Seattle as free agent on 6-13-18 ... Re-signed with Seahawks as exclusive rights player on 4-15-19 ... Waived by Seahawks on 9-2-19 ... Acquired by Jacksonville on waivers from Seahawks on 9-3-19 ... Re-signed with Jaguars as exclusive rights player on 4-22-20 ... Waived by Jaguars on 4-27-20 ... Acquired by Cincinnati on waivers from Jaguars on 4-18-20.

2019 highlights: Spent preseason with Seattle before being waived at final cuts and acquired on waivers by Jacksonville ... Played in 13 games for the Jaguars, with four starts (all at WLB) ... Inactive for Games 1 and 6-7 ... Totaled 38 tackles, a sack, a PD and two special teams tackles ... Played

majority of season as a reserve LB, before taking over starting WLB role for final three games.

Previous seasons: 2017—Did not see game action as a rookie ... Signed as a CFA with the Jets, but was waived in May ... Signed by San Francisco in August, played all four preseason games for the 49ers, and led team in tackles (14) ... Waived at final cuts and joined Seattle's practice squad, but was waived two weeks later ... Signed in October to Cleveland's practice squad, where he spent the remainder of the season. **2018**—Opened offseason with Cleveland before being waived in May, and then joined Seattle in June ... Earned roster spot with Seahawks out of training camp, and went on to play in all 16 games (five starts) ... Totaled 41 tackles, including a half sack, along with one PD ... Also contributed four tackles on special teams.

College: Spent four seasons (2013-16) at Villanova Saw action in 47 career games, and totaled 219 tackles, including 26 for losses and 8.5 sacks, along with three FFs, two INTs and eight passes defensed.

Personal: Hometown is Danbury, Conn. ... Attended Danbury High School, where he earned first-team all-state honors as a senior ... Communications major at Villanova.

NOTE ABOUT NFL EXPERIENCE: Calitro did not earn an accrued year of experience toward NFL free agency in 2017 because he was not on a 53-player roster, a Reserve/Injured list or a Reserve/Physically Unable to Perform list for the required minimum of six games.

						Αl	JST	IN C	AL	ITRO	'S S'	TATI	STIC	S								
						DE	FENS	SE				IN	TERC	EPTI	ONS			S	COR	NG		
YEAR	TEAM	G-S		ST	AT	TT	SKS- YDS	PD	FF	FR- YDS		NO	YDS	AVG	LG	TD	TE		D- Rt I	TD- RRt	s	PTS
2017	Seattle Cleveland	0-0 0-0					OT PL OT PL						DID NO						TON C TON C			
2018 2019	Seattle Jacksonville	16-5 13-4		28 28	13 10	41 38	0.5-3 1-8	1 1	0	0-0 0-0		_	_	_	_	_	=	-	_	_	=	_
CAREER	}	29-9		56	23	79 1	.5-11	2	0	0-0		_	_	_	_	_	_	-	_	_	_	
					SPE	CIAL TI	EAMS	S				KICK	OFF R	ETU	RNS			PUNT	RET	URN	S	
YEAR	TEAM	ST	ΑT	TT	FF	FR-YD	S BI	P BF	G	ВХР	NO	YDS	AVG	FC	LG	TD	NO	YDS	AVG	FC	LG	TD
2018 2019	Seattle Jacksonville	4 2	0	4 2	0	0-		0 0	0	0	_	_	_	_	_	_	_	_	_	_	_	_
CAREER	?	6	0	6	0	0	.0 (0	0	0	_	_	_	_	_	- 1	_	_	_	_	_	_

							J	POS	TSEA:	SON									
					D	EFENS	SE .				INTER	CEPTI	ONS			SCC	RING		
YEAR	TEAM	G-S	ST	AT	TT	SKS- YDS	PD	FF	FR- YDS	NO	YDS	AVG	LG	TD	TD	TD- IntRt	TD- FRRt	S	PTS
2018	Seattle	1-0	0	0	0	0-0	0	0	0-0	_	_	_	_	_	_	_	_	_	_
CAREE)	1_0	Λ	Λ	Λ	0_0	Λ	Λ	0-0										

					2019 GA	ME-BY-	GAM	E						
					DEF	ENSE				I	NTERC	EPTIO	NS	
DATE	OPPONENT	ST	AT	TT	SKS-YDS	INT-YDS	PD	FF	FR-YDS	NO	YDS	AVG	LG	TD
					Jacks	onville								
9-8	KANSAS CITY				INA	CTIVE					INAC	TIVE		
9-15	at Houston	0	0	0	0-0	0-0	0	0	0-0	-	_	_	_	_
9-19	TENNESSEE	0	0	0	0-0	0-0	0	0	0-0	-	_	_	_	_
9-29	at Denver	0	0	0	0-0	0-0	0	0	0-0	-	_	_	_	_
10-6	at Carolina	0	0	0	0-0	0-0	0	0	0-0	-	_	_	_	_
10-13	NEW ORLEANS					CTIVE					INAC	TIVE		
10-20	at Cincinnati					CTIVE					INAC	TIVE		
10-27	N.Y. JETS	4	2	6	0-0	0-0	0	0	0-0	-	_	_	_	_
11-3	HOUSTON (London)													
11-10	— BYE —	0	0	0	0-0	0-0	0	0	0-0	-	_	_	_	_
11-17	at Indianapolis	0	0	0	0-0	0-0	0	0	0-0	-	_	_	_	_
11-24	at Tennessee	0	0	0	0-0	0-0	0	0	0-0	-	_	_	_	_
12-1	TAMPA BAY	0	0	0	0-0	0-0	0	0	0-0	-	_	_	_	_
12-8	L.A. CHARGERS	2	2	4	0-0	0-0	0	0	0-0	-	_	_	_	_
12-15	at Oakland	8	3	11	1-8	0-0	0	0	0-0	-	_	_	_	_
12-22	at Atlanta	11	1	12	0-0	0-0	1	0	0-0	-	_	_	_	_
12-29	INDIANAPOLIS	3	2	5	0-0	0-0	0	0	0-0	_	_	_	_	_
TOTALS		28	10	38	1-8	0-0	1	0	0-0	_	_	_	_	

				•	SPEC	IAL TEA	MS				KICK	OFF R	ETU	RNS			PUN1	r RET	URN	S	
DATE	OPPONENT	ST	ΑT	TT	FF	FR-YDS	BP	BFG	BXP	NO	YDS	AVG	FC	LG	TD	NO	YDS	AVG	FC	LG	TD
					Jac	ksonvill	е														
9-8	KANSAS CITY					INACTIVE						INACTI	VE				ı	NACTI\	Æ		
9-15	at Houston	0	0	0	0	0-0	0	0	0	-	_	_	_	_	_	_	_	_	_	_	_
9-19	TENNESSEE	0	0	0	0	0-0	0	0	0	-	_	_	_	_	_	_	_	_	_	_	_
9-29	at Denver	1 1	0	1	0	0-0	0	0	0	_	_	_	_	_	_	_	_	_	_	_	_
10-6 10-13	at Carolina NEW ORLEANS	0	U	U	U	0-0 INACTIVE	U	U	0	_	_	INACTI	\/F	_	_	_		NACTI\	,_ —	_	_
10-13	at Cincinnati					INACTIVE						INACTI						NACTI\			
10-20	N.Y. JETS	0	0	0	0	0-0	Ο	0	0	_	_	IIVACTI	٧L	_	_	_	_ '	NACTI		_	_
11-3	HOUSTON (London)	ľ	Ū	·	O	0 0	Ū	Ū	· ·												
11-10	—BYE —	0	0	0	0	0-0	0	0	0	_	_	_	_	_	_	_	_	_	_	_	_
11-17	at Indianapolis	1	0	1	0	0-0	0	0	0	_	_	_	_	_	_	_	_	_	_	_	_
11-24	at Tennessee	0	0	0	0	0-0	0	0	0	_	_	_	_	_	_	_	_	_	_	_	_
12-1	TAMPA BAY	0	0	0	0	0-0	0	0	0	_	_	_	_	_	_	-	_	_	_	_	_
12-8	L.A. CHARGERS	0	0	0	0	0-0	0	0	0	_	_	_	_	_	_	-	_	_	_	_	_
12-15	at Oakland	0	0	0	0	0-0	0	0	0	_	_	_	_	_	_	-	_	_	_	_	_
12-22	at Atlanta	0	0	0	0	0-0	0	0	0	-	_	_	_	_	_	-	_	_	_	_	_
12-29	INDIANAPOLIS	0	U	0	U	0-0	0	0	0				_				_		_		
TOTALS		2	0	2	0	0-0	0	0	0	-	_	_	_	_	_	—	_	_	_	_	_

^{*} NOTE: Calitro was on the practice squad for two games with Seattle and 12 games with Cleveland in 2017.

CARTER, CETHAN



Height: 6-3 Weight: 248

College: Nebraska

Experience: 4th-year player in 2020

2019 games-starts: 15-0 Career games-starts: 31-0

Born: 9-5-95

Hometown: New Orleans, La.
Acquired: CFA'17

Previous seasons: 2017—Signed with Bengals in May as a CFA, and successfully made the roster out of training camp ... Played in all 16 Bengals games ... Finished third on team with nine special teams tackles (seven solo) ... Saw action as team's primary H-back in Games 5-7, when starter Ryan Hewitt was out with a knee injury. 2018—Played in all four preseason games, with one start ... Caught two passes for 26 yards in preseason, and had a special teams tackle ... Suffered shoulder injury in preseason finale vs. Indianapolis, and was placed on Reserve/Injured Sept. 1 (shoulder).

College: Played in 43 career games, with 35 starts ... Totaled 59 catches for 744 yards (12.6 average) and four receiving TDs, as well as five rushes for 82 yards and a rushing TD ... Started 10 games as a senior, and totaled 19 catches for 190 yards and a TD, en route to earning honorable mention all-Big Ten honors (coaches and media), despite missing three full games and most of a fourth with elbow injury.

Personal: Hometown is New Orleans, La. ... Attended Archbishop Rummel High School in Metairie, La. ... As a senior, totaled 23 receptions for 418 yards and five TDs, while lining up as tight end, H-back and fullback ... Helped team to 14-0 record and Louisiana Class 5A state championship ... Was also a standout on school's basketball team ... Criminology and criminal justice major at Nebraska ... First name is pronounced "SEE-thin."

Carter has been among Cincinnati's most valuable special teams contributors since arriving as a college free agent in 2017 ... Tied for team lead with seven special teams tackles in 2019 ... Played just 8.7 percent of offensive snaps in 2019, but saw action on 68 percent of special teams snaps (third on team) ... Used mostly as a blocker on offense, but did record two catches for 13 yards and a TD in 2019 ... Scored a TD on his first career catch — an eight-yarder from Andy Dalton in Game 14 vs. New England ... As a rookie in 2017, played in all 16 games and was key contributor on special teams, ranking second in snaps (63.1 percent) and third in tackles (nine) ... Did not play in 2018, after suffering shoulder injury in preseason finale.

Career transactions: Signed with Cincinnati as college free agent on 5-5-17 ... Re-signed with Bengals as restricted free agent on 4-17-20.

2019 highlights: Played in 15 games ... Inactive (concussion) for Game 12 vs. N.Y. Jets ... Totaled two receptions for 13 yards and a TD ... Tied for team lead with seven special teams tackles ... Made one special teams tackle in Game 5 vs. Arizona ... Aided blocking effort on special teams that sprung Brandon Wilson for a 92-yard kickoff return TD in Game 6 at Baltimore ... Had two special teams tackles in Game 7 vs. Jacksonville ... In Game 14 against New England, hauled in his first career reception for an eight-yard touchdown.

						CE	ТНА	N CA	RTER	'S ST	ATIS	STIC	S								
					RE	CEIVIN	G			RU	SHIN	3					SCOR	RING			
YEAR	TEAM	G-S		NO	YDS	AVG	LG	TD	ATT	YDS	AVG	LG	TD		TD	TD-R	TD-P	TD-Rt	2-P	PtC	PTS
2017 2018	Cincinnati Cincinnati	16-0 0-0		0	0 DID	— NOT PLA	 Y*	0	_	DID N	_ IOT PLA	 Y*	_		0	0	0 DID NOT	0 PLAY*		0	0
2019	Cincinnati	15-0		2	13	6.5	8t	1	l	_	_	_	_		1	0	1	0		0	6
CAREER	}	31-0		2	13	6.5	8t	1	_	_	_	_	_		1	0	1	0		0	6
				;	SPEC	IAL TE	AMS				KICKO	OFF R	ETU	RNS			PUN1	Γ RET	JRN:	S	
YEAR	TEAM	ST	ΑT	TT	FF	FR-YDS	BP	BFG	BXP	NO	YDS	AVG	FC	LG	TD	NO	YDS	AVG	FC	LG	TD
2017	Cincinnati	7	2	9	0	0-0	0	0	0	1	0	0.0	0	0	0	-	_	_	_	_	_
2019	Cincinnati	4	3	7	0	0-0	0	0	0	0	0	_	0	_	0	-	_	_	_	_	_
CAREER	AREER 11				0	0-0) 0	0	0	1	0	0.0	0	0	0	-	_	_	_	_	_
* NOTE	: Carter was on the	Reserve/	Injure	d list fo	r 16 reg	jular-seas	on gam	es with C	Cincinnati in	2018.											

				2019 GA	ME-BY	-GAME					
			RI	CEIVING				RU	SHING		
DATE	OPPONENT	NO	YDS	AVG	LG	TD	ATT	YDS	AVG	LG	TD
9-8	at Seattle	0	0	_	_	0	_	_	_	_	_
9-15	SAN FRANCISCO	0	0	_	_	0	_	_	_	_	_
9-22	at Buffalo	0	0	_	_	0	_	_	_	_	_
9-30	at Pittsburgh	0	0	_	_	0	_	_	_	_	_
10-6	ARIZONA	0	0	_	_	0	_	_	_	_	_
10-13	at Baltimore	0	0	_	_	0	_	_	_	_	_
10-20	JACKSONVILLE	0	0	_	_	0	_		_	_	_
10-27	L.A. Rams (London)	0	0	_	_	0	_		_	_	_
11-3	— BYE — `										
11-10	BALTIMORE	0	0	_	_	0	_	_	_	_	_
11-17	at Oakland	0	0	_	_	0	_	_	_	_	_
11-24	PITTSBURGH	0	0	_	_	0	_		_	_	_
12-1	N.Y. JETS			INACTIVE				IN	ACTIVE		
12-8	at Cleveland	0	0	_	_	0	l –	_	_	_	_
12-15	NEW ENGLAND	2	13	6.5	8t	1	l –	_	_	_	_
12-22	at Miami	0	0	_	_	0	l –	_	_	_	_
12-29	CLEVELAND	0	0	_	_	0	-	_	_	_	_
TOTALS		2	13	6.5	8t	1	_	_	_	_	_

				5	SPEC	IAL TEA	MS				KICK	OFF R	ETU	RNS			PUNT	ret	URN	S	
DATE	OPPONENT	ST	ΑT	TT	FF	FR-YDS	BP	BFG	BXP	NO	YDS	AVG	FC	LG	TD	NO	YDS	AVG	FC	LG	TD
9-8	at Seattle	1	0	1	0	0-0	0	0	0	l –	_	_	_	_	_	_	_	_	_	_	_
9-15	SAN FRANCISCO	0	0	0	0	0-0	0	0	0	l —	_	_	_	_	_	_	_	_	_	_	_
9-22	at Buffalo	0	0	0	0	0-0	0	0	0	_	_	_	_	_	_	_	_	_	_	_	_
9-30	at Pittsburgh	0	0	0	0	0-0	0	0	0	l –	_	_	_	_	_	_	_	_	_	_	_
10-6	ARIZONA	0	1	1	0	0-0	0	0	0	l —	_	_	_	_	_	_	_	_	_	_	_
10-13	at Baltimore	0	0	0	0	0-0	0	0	0	l —	_	_	_	_	_	_	_	_	_	_	_
10-20	JACKSONVILLE	1	1	2	0	0-0	0	0	0	l —	_	_	_	_	_	_	_	_	_	_	_
10-27	L.A. Rams (London)	0	0	0	0	0-0	0	0	0	l —	_	_	_	_	_	_	_	_	_	_	_
11-3	— BYE — `																				
11-10	BALTIMORE	0	0	0	0	0-0	0	0	0	_	_	_	_	_	_	_	_	_	_	_	_
11-17	at Oakland	0	0	0	0	0-0	0	0	0	_	_	_	_	_	_	_	_	_	_	_	_
11-24	PITTSBURGH	0	0	0	0	0-0	0	0	0	_	_	_	_	_	_	_	_	_	_	_	_
12-1	N.Y. JETS					INACTIVE						INACTI	VE				I	NACTIV	Æ		
12-8	at Cleveland	0	1	1	0	0-0	0	0	0	_	_	_	_	_	_	_	_	_	_	_	_
12-15	NEW ENGLAND	0	0	0	0	0-0	0	0	0	_	_	_	_	_	_	_	_	_	_	_	_
12-22	at Miami	1	0	1	0	0-0	0	0	0	_	_	_	_	_	_	-	_	_	_	_	_
12-29	CLEVELAND	1	0	1	0	0-0	0	0	0	_	_	_	_	_	_	_	_	_	_	_	
TOTALS		4	3	7	0	0-0	0	0	0	_	_	_	_	_	_	_	_	_	_		_

CLARK, TYLER

DT #69



Height: 6-3 Weight: 289

College: Georgia

Experience: Rookie in 2020

2019 games-starts: 0-0 Career games-starts: 0-0

Born: 7-25-98

Hometown: Americus, Ga. Acquired: CFA'20

Clark signed with the Bengals as a college free agent in April, after four years as a reliable and high-energy player on the interior of Georgia's defensive line ... Played in 54 of 55 possible games (35 starts) in four seasons at Georgia, missing only the 2020 Sugar Bowl vs. Baylor ... Totaled 119 career tackles, including 19.5 for losses and 6.5 sacks, with three PDs and a FR ... As a senior, was considered a vocal leader on Georgia defense that ranked No. 1 in FBS in rushing defense (74.6 yards/game), scoring defense (12.6 points/game) and rushing TDs allowed (two; a school record).

Career transactions: Signed with Cincinnati as college free agent on 4-28-20.

College highlights: Spent four seasons (2016-19) at Georgia ... Played in 54 of 55 possible games (35 starts) for the Bulldogs, and racked up 119 career tackles, including 19.5 for losses and 6.5 sacks, with three PDs and a FR. **2019**—Started 13 games; did not play in Sugar Bowl vs. Baylor, his only missed game in college career ... Totaled 26 tackles, including eight tackles for losses and 2.5 sacks ... All-SEC second team ... Key part of Georgia defense

that finished No. 1 in scoring defense (12.6 points/game), rushing defense (74.6 yards/game) and rushing TDs allowed (two, a school record), and No. 3 in total defense (257.7 yards/game). 2018—Played in all 14 games, with 10 starts ... Totaled 31 tackles, including four for losses and one sack, along with three batted passes ... Tied career-high in tackles in final two games of the season, against Alabama and Texas ... Recovered a fumble late in the fourth quarter at Kentucky that sealed a Georgia win. 2017—Played in all 14 games, with 12 starts ... Finished with career-high 41 tackles, including six for losses and 2.5 sacks ... Tied career high in tackles in each of Georgia's two CFB Playoff games, against Oklahoma and Alabama ... Sacked Oklahoma QB Baker Mayfield in Rose Bowl (CFB semifinal) vs. Oklahoma. 2016—Saw action in all 13 games as a freshman ... Totaled 21 tackles, including 1.5 for losses and a half sack.

High school: Attended Americus-Sumter High School in Americus, Ga.

Personal: Hometown is Americus, Ga. ... Sport management major at Georgia.

CORDASCO, CLAY



Height: 6-5 Weight: 306

College: Oregon State

Experience: Rookie in 2020

2019 games-starts: 0-0 Career games-starts: 0-0

Born: 4-28-96

Hometown: Cornish, Maine Acquired: CFA'20

defensive line in red-zone situations. **2019**—Started all 12 games, serving as the team's No. 1 RG ... Helped pave way for seven 100-yard rushing efforts by OSU's running backs. **2018**—Played in nine games ... Saw action as a reserve offensive lineman, and also play a handful of snaps on the defensive line in red-zone situations. **2017**—Joined Oregon State's program, but did not play (redshirt). **2016**—Started at OT at Los Angeles Valley Junior College. **2015**—Started at OT at Los Angeles Pierce College.

High school: Played senior season (2014) at Kennett High School in Conway, N.H., after spending first three years (2011-13) at Sacopee Valley High School in Hiram, Maine ... Played both TE and OT, as well as on defensive line ... Also participated in baseball, track and field, basketball, and lacrosse.

Personal: Born in Denville, N.J., but was raised in Cornish, Maine ... His uncle, Kyle Cordasco, played professional soccer in Germany ... Hobbies include hunting, fishing, hiking and camping ... Graduated from Oregon State with a degree in sociology.

College free agent signee spent just one season as a starter at Oregon State, but his size and length project favorably to the NFL level ... Started all 12 games for the Beavers in 2019, serving as the team's No. 1 RG, and helped pave the way for seven 100-yard rushing games by OSU RBs ... Was a reserve offensive lineman in 2018, and also played a handful of snaps on the defensive line in red-zone situations ... Spent first three high school seasons in Maine, then transferred to a school just across the border in New Hampshire, and then made two different junior college stops in Los Angeles before landing at Oregon State for three seasons (2017-19).

Career transactions: Signed with Cincinnati as college free agent on 4-28-20.

College highlights: Spent three seasons (2017-19) at Oregon State, with a redshirt year in '17, after beginning his collegiate career with two junior college stops in Los Angeles ('15-16) ... Played in 21 career games at Oregon State, with 12 starts at G ... In 2018, saw brief action on the Beavers'

LB #59

DAVIS-GAITHER, AKEEM



Height: 6-2 Weight: 224

College: Appalachian State **Experience:** Rookie in 2020

2019 games-starts: 0-0 Career games-starts: 0-0

Born: 9-21-97

Hometown: Thomasville, N.C.

Acquired: D4'20

The Bengals' staff coached Davis-Gaither on the South team at the 2020 Senior Bowl, and then selected him in the fourth round of the draft three months later ... Touted by scouts for his speed, motor and instincts at LB, and was known at App State for his outstanding play in big games ... Capped a productive college career in 2019 by being named the Sun Belt Conference Defensive Player of the Year ... Racked up 258 career tackles, including 28 for losses and eight sacks, with 17 pass breakups, an INT, two FFs and a blocked FG ... Topped 100 tackles in each of his final two seasons at App State ... His father, Keith, is longtime assistant coach in the college ranks, and is currently the WRs coach at Army.

Career transactions: Selected by Cincinnati in fourth round of 2020 NFL Draft (107th overall) ... Signed with Bengals on 7-21-20.

Defensive coordinator Lou Anarumo says: "He's a tough kid, a coach's son. He's a guy that is going to be the first in and last out of every meeting. We had a situation during the Senior Bowl where the other team ran a power play that he kind of misfit. (Bengals linebackers coach) Al Golden got with him on the sideline, and then in the fourth quarter they run the same play and he fit it perfectly. He's a guy that will work his tail off to do whatever we ask, and he brings a ton of athleticism."

College highlights: Spent five seasons (2015-19) at Appalachian State, with a redshirt year in '15 ... Played in 55 career games and totaled 258 tackles, including 28 for losses and eight sacks, with 17 pass breakups, one INT, two FFs and a blocked FG ... In his five college seasons, he helped App State to a 54-12 record, a 5-0 mark in bowl games and four straight conference titles. **2019**—Started all 14 games ... Named Sun Belt Conference Defensive Player of the Year, after notching 104 tackles, including 14.5 for losses and five sacks,

along with eight pass breakups, an INT and a blocked FG ... Posted dominant performances in App State's two biggest games — road matchups against North Carolina and South Carolina; in those two contests, he posted a combined 17 tackles, including 2.5 for losses and a sack, with an INT and two additional pass breakups, as well as a game-ending blocked FG at UNC, and forcing a gameending holding penalty on the final play (at USC) ... Named Sun Belt Defensive Player of the Week after posting 11 tackles, including 2.5 for losses and a half sack, in win over Louisiana team that entered the contest No. 1 in the nation in rushing ... Posted career-high 16 tackles vs. Georgia Southern. 2018—Started all 13 games ... In first season as full-time starter, he posted team-high 105 tackles, including 10 for losses and 1.5 sacks, with seven pass breakups and two FFs ... Helped defense rank fourth nationally in points per game ... Had three games with at least 14 tackles, including a 15-tackle, one-sack effort in win over Louisiana ... Posted 14 tackles in regular-season finale against Troy that helped App State clinch Sun Belt's East Division title. 2017—Played in all 13 games, with three starts as an injury replacement, and totaled 33 tackles. 2016—Played in all 13 games as a redshirt freshman ... Totaled 16 tackles, including 2.5 for losses and 1.5 sacks, along with a pass breakup. 2015—Redshirted, but did see action in two games (no statistics).

High school: Attended Thomasville (N.C.) High School ... As a senior, totaled 115 tackles, including 33 for losses and five sacks, along with two FFs ... In addition to LB duties, he also played RB and posted eight rushing TDs over his final two seasons ... A multi-sport athlete, he earned three varsity letters in track and field, two in basketball and one in baseball.

Personal: Hometown is Thomasville, N.C. (outside Greensboro) ... Youngest of three siblings ... Father, Keith Gather, is a longtime assistant coach in the college ranks, and is currently the WRs coach at Army.

DISHON, TREY

DT #99



Height: 6-2 Weight: 295

College: Kansas State

Experience: Rookie in 2020

2019 games-starts: 0-0 Career games-starts: 0-0

Born: 5-18-97

Hometown: Horton, Kan. Acquired: CFA'20

A college free agent signee of the Bengals, Dishon was a four-year starter and reliable force along the interior of Kansas State's defensive line ... Started 50 career games at K-State, missing just one contest due to injury, and closed out his career with a streak of 48 straight starts ... Known for his high motor, and developed a reputation as a disruptive force for opposing offenses beyond just his sack production ... Finished career with 95 tackles, including 15.5 for losses and eight sacks, along with five PDs and a FR ... Team captain as a senior in 2019.

Career transactions: Signed with Cincinnati as college free agent on 4-27-20.

College highlights: Spent five years (2015-19) at Kansas State, with a redshirt season in '15 ... Four-year starter at DT, and started all but one game in his college career (Game 3 as a redshirt freshman); started 48 straight games to close out his career. **2019**—Started all 13 games ... Team captain ... Racked up career-highs in tackles (30) and tackles for loses (15.5), and tied career-high in sacks (three) ... Posted two sacks against rival Kansas ... Also

recorded sack at Mississippi State. **2018**—Started all 12 games ... Posted 26 tackles, including two for losses and a sack, along with one PD. **2017**—Started all 13 games ... Recorded 21 tackles, including four for losses and a sack, along with three PDs. **2016**—Played in 12 games (all starts) as a freshman; Game 3 vs. Missouri State was the only missed game of his career (injury) ... Totaled 18 tackles, including four for losses and three sacks, along with a PD and FF ... Had three sacks over two-game stretch, against Baylor and Kansas. **2015**—Did not play (redshirt).

High school: Attended Horton (Kan.) High School ... Earned first-team all-league honors as a defensive lineman, tight end and kicker ... Also an all-state performer in basketball, lettered in track and field, and won the 2013 Class 3A State Championship (242-pound weight class) in powerlifting.

Personal: Hometown is Horton, Kan. ... Has said he plans to follow in the footsteps of his father, Gregg, and pursue a career as a mortician after his football career ... Graduated from Kansas in May 2019 with bachelor's degree in social sciences.

DOLEGALA, JAKE

A 2019 Bengals college free agent signee, Dolegala did not play as a rookie





Height: 6-7 Weight: 242

College: Central Connecticut State **Experience:** 2nd-year player in 2020

2019 games-starts: 0-0 Career games-starts: 0-0

Born: 10-7-96

Hometown: Hamburg, N.Y. **Acquired:** CFA'19

while serving as the Cincinnati's No. 3 QB ... Played in final two preseason games of 2019, with a start in the finale vs. Indianapolis, and impressed coaches enough to earn roster spot out of training camp ... A tall (6-foot-7), athletic and strong-armed QB, he played four seasons (2015-18) at Central Connecticut State (FCS) ... Completed 654 of 1136 career passes in college, and set school records for career passing yards (8129) and passing TDs (48) ... Also noted by scouts for his athleticism, he had 233 career rushes for 452 yards and 18 TDs ... Academy in Berlin, N.Y. Suffered serious shoulder injury in first game of his senior season at St. Francis High School (Hamburg, N.Y.), then played one season of prep school football at Milford Academy (New Berlin, N.Y.) before joining CCSU.

Career transactions: Signed with Cincinnati as college free agent on 5-10-19.

2019 highlights: Did not play as a rookie, while serving as Bengals' No. 3 QB for entire season ... Active DNP for Game 7 vs. Jacksonville, and inactive for all other contests ... Played in final two preseason games, including a

start in preseason finale vs. Indianapolis, when he passed 27 of 41 for 253 yards ... Made active roster out of training camp.

College: Spent four seasons (2015-18) at Central Connecticut State. where he played in 44 games ... Completed 654 of 1136 career passes, and set school records for career passing yards (8129) and passing TDs (48) ... Prior to joining CCSU, played one season (2014) of prep school football at Milford

Personal: Hometown is Hamburg, N.Y. (outside Buffalo) ... Attended St. Francis High School in Hamburg, N.Y. ... Played QB on junior varsity his first two high school seasons, then was a reserve on varsity as a junior before earning the starting job as a senior ... Entered senior season expected to draw interest from Division I schools, but interest never materialized after he suffered a serious, season-ending shoulder injury in the third series of his first game ... His grandfather, Al Bemiller, played C for the Buffalo Bills from 1961-69 ... Graduated from Central Connecticut State in Dec. 2018 with a degree in Biology ... Last name is pronounced "DOLE-leh-gah-lah."

				J	AKE DO	LEGA	LA'S STAT	FISTI	CS								
			PASSING TO A CONTROL OF THE CONTROL														
YEAR	TEAM	G-S	ATT	CMP	CMP%	YDS	YDS/ATT	TD	TD%	INT	INT%	LG	SKD-YDS	RAT			
2019	Cincinnati	0-0					DID	NOT PL	AY*								
CAREER	₹	0-0	0	0	_	0	_	0	_	0	_	_	0-0	_			

NOTE: Dolegala was inactive for 15 regular-season games and active/DNP for one regular-season game with Cincinnati in 2019

DUGAS, O'SHEA





Height: 6-4 Weight: 335

College: Louisiana Tech

Experience: 2nd-year player in 2020

2019 games-starts: 0-0 Career games-starts: 0-0

Born: 9-22-96

Hometown: Lafayette, La. Acquired: CFA'19

A 2019 Bengals college free agent signee, Dugas had a strong training camp but missed his entire rookie year after suffering a knee injury in preseason ... Brings versatility and prototypical size (6-5, 330) to the Bengals' offensive line room ... Played in 49 career games over four seasons (2015-18) at Louisiana Tech, and saw action at both G and OT; Bengals list him at OT, but also have given him practice reps at guard ... Blocked for three 1000-yard rushers at La Tech ... Touted by scouts for his athleticism, he was state-champion wrestler in high school and also lettered in track and field.

Career transactions: Signed with Cincinnati as college free agent on 5-10-19.

2019 highlights: Played in first three preseason games for Bengals, seeing time at both G and OT, but suffered left knee injury in preseason Game 3 vs. N.Y. Giants ... Bengals carried him through final roster cuts, then placed him Reserve/Injured on Sept. 2, where he spent the remainder of the season.

College: Played four seasons (2015-18) at Louisiana Tech ... Saw action in 49 career games (42 starts) ... Played G for first three seasons, before

switching to OT prior to senior season ... Served as team's No. 1 LT as a senior, and earned first-team All-Conference USA honors ... Served as team's No. 1 LG for first three seasons ... Blocked for three different 1000-yard rushers in each of his first three seasons — RB Boston Scott in 2017, RB Jarred Craft in '16 and RB Kenneth Dixon in '15.

Personal: Hometown is Lafayette, La. ... Attended Northside High School in Lafayette, where he lettered in high school football, wrestling and track and field ... Won Louisiana high school state championship in wrestling as a junior ... Graduated from Louisiana Tech in March 2019 with degree in sociology ... Last name is pronounced "DOO-gah."

	O'SHEA DU	IGAS' STATISTICS	
	GAI	MES-STARTS	
YEAR	TEAM	GAMES	STARTS
2019	Cincinnati	*D	ID NOT PLAY
CARFER		0	0

NOTE: Dugas was on the Reserve/Injured list for 16 regular-season games with Cincinnati in 2019.

DUNLAP, CARLOS



Height: 6-6 Weight: 285 College: Florida

Experience: 11th-year player in 2020

2019 games-starts: 14-14 Career games-starts: 148-111

Born: 2-28-89

Hometown: North Charleston, S.C.

Acquired: D2'10

A gifted playmaker with statistics to bear it out, Dunlap enters 2020 poised to take over as the Bengals' career leader in sacks ... Begins the season ranked second in sacks (81.5), behind DE Eddie Edwards (83.5) ... Recorded a teamhigh nine sacks in 2019, marking the fifth time in his 10 seasons he's finished with at least a share of the team's sack lead (2011, '13 [tie], '14, '15, '19) ... Bengals are 12-6 when Dunlap records more than one sack in a game, including 9-1 since the beginning of '15 season ... Known for batting passes at the line, his 38 PDs between 2016-19 were the most in the NFL among non-defensive backs ... Finished second on team in PDs (eight) in 2019 ... In 2016, became the first Bengals defensive lineman to ever lead the team in PDs (15) ... His career-best 13.5 sacks in 2015 were second-most in a season in team history, behind DE Coy Bacon's 22.0 in 1976 ... Career totals of 18 FFs, eight FRs, 56 PDs, four blocked FGs and three TDs scored ... Was Bengals' nominee for NFL's Walter Payton Man of the Year Award in both 2015 and '18.

Career transactions: Selected by Cincinnati in second round of 2010 NFL Draft (54th overall) ... Signed with Bengals on 7-28-10 ... Signed contract extension with Bengals on 7-16-13 ... Signed contract extension with Bengals on 8-28-18.

2019 highlights: Played and started 14 games ... Inactive Games 6-7 due to knee injury, ending streak of 115 consecutive games played dating back to 2012 ... Totaled 63 tackles, nine sacks (led team), eight PDs (second on team) and two FFs ... Was twice named AFC Defensive Player of the Week ... Recorded 10 tackles in season-opener at Seattle, including a 10-yard sack of QB Russell Wilson that forced a third and 17, which then resulted in a punt ... Notched seven tackles, including a four-yard TFL of RB Matt Breida in Game 2 vs. San Francisco ... Named AFC Defensive Player of the Week (Week 13) for performance in Game 12 vs. the N.Y. Jets, when he tied career-high with three sacks (each of QB Sam Darnold), including two on third downs that forced punts, and also three additional QB hits and a PD on third down that forced a Jets punt; part of defensive effort that held the Jets, who entered the contest having scored 34 points in each of their three previous games, to just six points ... Recorded six tackles in Game 14 against New England ... Won AFC Defensive Player of the Week (Week 17) for performance in season finale vs. Cleveland, after recording 2.5 sacks of QB Baker Mayfield, a forced fumble, a PD and an additional QB hit; also part of defensive effort that held Browns RB Nick Chubb, who entered the game as the NFL's leading rusher (5.0 yards per carry, 99.6 yards per game), to just a 3.2-yard average and 41 total rushing yards.

Previous seasons: 2010—A Pro Football Weekly all-rookie team selection, Dunlap contested Detroit DT Ndamukong Suh for the league's rookie sacks title, posting Bengals rookie record of 9.5 ... Lost the rookie crown when Suh went to 10 with a zero-yard sack late in fourth quarter in Week 17 ... Dunlap eclipsed former Bengals rookie sack record of 8.5, set by DE Justin Smith in 2001 ... All of Dunlap's sacks came in last eight games, including 8.5 in last six games ... Became first rookie to lead team in sacks for season since 1990, when LB James Francis led with eight ... On Nov. 14 at Indianapolis, brought down Peyton Manning for first career sack. 2011—His sack total dipped to 4.5, from 9.5 as a rookie, but despite missing four games he still led team in QB pressures (27) and had an impressive fumble return for key TD ... Missed Games 9 and 11-13 due to hamstring injury ... On Oct. 16 vs. Indianapolis, with Colts looking to erase a 20-17 Bengals lead in the fourth quarter, Dunlap scooped a Pierre Garcon fumble at the Colts 35 and ran for a game-clinching TD ... On Nov. 6 at Tennessee, had two sacks of Matt Hasselbeck, for 22 yards. 2012—Began action in Game 3, after missing time in rehab from a preseason knee injury ... Named AFC Defensive Player of the Week for his performance Dec. 2 at San Diego, when he FFs on each of his two sacks, recovering one late in the game to help preserve win ... Had a 14-yard INT return for a TD to seal Dec. 30 win vs. Baltimore ... Tied for team lead in both FFs (four) and FRs (three) ... His seven combined fumbles forced and recovered led the team by three ... Had 27 QB pressures (second on team) and five TFLs ... On Sept. 23 at Washington, set up Bengals TD when he forced a fumble by Robert Griffin III and recovered it at

Washington 12 ... Four tackles in Wild Card playoff at Houston. 2013—Played in all 16 games for first time in career, with 15 starts at LDE, and made first postseason start ... Logged 70 tackles, with 7.5 sacks (tied for team lead) ... His 10 PDs led D-line ... Led team in FFs (four) and QB pressures (34), and tied for second with seven TFLs ... On Sept. 29 at Cleveland, deflected 51-yard Billy Cundiff FG try ... Provided major momentum shift in win Oct. 20 at Detroit, blocking 34-yard David Akers FG attempt late in second quarter to prevent Lions from making a third straight unanswered score, and offense responded with TD for 14-10 lead ... On Oct. 31 at Miami, ran down RB Lamar Miller after 41-yard gain to Bengals 11, forcing fumble that Cincinnati's Adam Jones recovered in end zone and returned 43 yards ... On Nov. 10 at Baltimore, had sacks of nine and eight yards against Joe Flacco ... On Dec. 22 vs. Minnesota, returned a Matt Cassel fumble 42 yards to Vikings four in first quarter, setting up a TD. 2014— Started at LDE in Games 1-16 and in Wild Card playoff ... Led team in sacks (eight), TFLs (17), QB hits (27), FFs (two) and combined fumbles forced-andrecovered (three) ... Led D-line in tackles (66), a personal career first, and also led D-line in PDs (five) ... Had 10-yard sack of Matt Ryan on Sept. 14 vs. Atlanta, and credited with four total QB hits ... In shutout win Dec. 14 at Cleveland, tied for team lead with six tackles (two TFLs), including a seven-yard sack of Johnny Manziel ... Led line with four tackles (one TFL), including a five-yard sack of Peyton Manning, in playoff-clinching win Dec. 22 vs. Denver ... Two tackles and three QB hits in Wild Card playoff on 1-5-15 at Indianapolis. 2015—Started at LDE in Games 1-16 and Wild Card playoff ... Led D-line in tackles (55) in regular season ... Led team in QB hits (31), ranked second in total TFLs (16), and had two blocked FGs ... Tied with 49ers' Quinton Dial for most blocked FGs in NFL ... His three sacks of Brock Osweiler on Dec. 28 at Denver were most by Bengal since LB Vincent Rey had three on 11-10-13 at Baltimore ... On Oct. 11 vs. Seattle, spurred comeback win by forcing Seahawk punts with a fourth-quarter solo sack of Russell Wilson and an overtime shared sack ... Totaled six QB hits vs. Seattle, the team season-high ... On Oct. 18 at Buffalo, had 1.5 sacks of E.J. Manuel ... On Nov. 5 vs. Cleveland, had two sacks of Johnny Manziel in fourth quarter, for 16 combined yards ... On Dec. 6 at Cleveland, logged a five-yard sack of Austin Davis, an eight-yard TFL, a FF (Bengals recovered) and a blocked a 47-yard FG attempt ... On Dec. 20 at San Francisco, earned AFC Special Teams Player of the Week award for a blocked FG that ended 49ers' last hope for a win ... In Wild Card playoff vs. Pittsburgh, his three tackles included a shared sack, and he had a PD and one additional QB hit. 2016—Started at LDE in Games 1-16 ... Led D-line in tackles (49) ... Led team with 15 PDs; no defensive lineman had ever led the Bengals in PDs for a season previously ... His 15 PDs were five more than the second-place Bengal (CB Dre Kirkpatrick, 10), and he had seven more PDs than any other NFL defensive lineman ... The NFL players with more PDs than Dunlap's 15 were all cornerbacks; Dunlap's total was nine short of the league lead but only five short of third place ... On Sept. 29 vs. Miami, recorded two sacks, including one on which he forced a Ryan Tannehill fumble that Bengals recovered ... Also vs. Miami, deflected two Tannehill passes and totaled five tackles ... Had a sack-and-strip for the second straight game Oct. 9 at Dallas, forcing a Dak Prescott fumble that Bengals returned to their 41 in third quarter, and finished game with three total QB hits ... Deflected a Kevin Hogan pass that LB Vincent Rey intercepted on Oct. 23 vs. Cleveland, and also had a six-yard sack of Hogan plus two additional QB hits ... Two PDs Nov. 27 at Baltimore, including one deflection that LB Rey Maualuga intercepted, and also had a 10-yard third-down sack of Joe Flacco deep in Bengals territory, forcing Ravens to settle for FG ... Four PDs on Dec. 4 vs. Philadelphia (tied team high for the season), including one that LB Vontaze Burfict intercepted to stop a scoring threat ... Also vs. Philadelphia, had a shared sack, another QB hit and four tackles ... Forced a fumble by C.J. Fiedorowicz on Dec. 24 at Houston, running down the WR after a 12-yard completion, but Texans recovered ... One-yard sack of Joe Flacco on Jan. 1 vs. Baltimore. 2017—Started all 16 games at LDE ... Finished second among defensive linemen in tackles (46), including 7.5 sacks and a team-leading 12 TFLs ... Added one INT, one FF, and seven PDs ... His sack and PD totals each ranked third on team ... Midway through the fourth quarter on Oct. 29 vs. Indianapolis, deflected and intercepted a pass by Colts QB Jacoby Brissett and returned it for

a 16-yard TD and the final points in the Bengals' 24-23 victory; earned NFL's AFC Defensive Player of the Week for his performance vs. the Colts ... On Nov. 19 at Denver, recorded two sacks of Broncos QB Brock Osweiler, including one in final two minutes with Denver trailing by three points ... Sacked Ravens QB Joe Flacco on Dec. 31 in final minute with Bengals holding a one-score lead ... On Dec. 24 vs. Detroit, sacked Lions QB Matthew Stafford on third down to help end Lions' final drive. 2018-Started all 16 games at LDE ... Second on team with eight sacks, and tied for second with eight TFLs ... Had eight PDs, which ranked fourth on the team behind three defensive backs ... Led Bengals' defensive line with 47 tackles, and added two FFs, and one FR ... On Sept. 9 at Indianapolis, his eight-yard sack of Colts QB Andrew Luck helped push FG attempt back to 55 yards, and the kick fell just feet short, giving Bengals good field position and setting up go-ahead TD drive ... On Sept. 13 vs. Baltimore, he hit QB Joe Flacco's arm as he attempted a pass, causing an INT on a deep throw ... On Oct. 7 vs. Miami, strip-sacked Dolphins QB Ryan Tannehill late in the fourth quarter, resulting in a fumble return for a TD by Bengals DE Sam Hubbard that put Bengals ahead 10 points with 2:37 remaining ... On Oct. 28 vs. Tampa Bay recorded two sacks of Buccaneers' QB Jameis Winston ... On Dec. 9 at L.A. Chargers, sacked QB Philip Rivers on third-and-one deep in Chargers territory, forcing a punt and giving the Bengals good field position to set up a TD drive ... Was Bengals' nominee for the 2018 Walter Payton NFL Man of the Year Award.

Pro Bowl participation: Has been named to and played in two games ... Starter for victorious AFC in 2016 season game at Orlando ... In 2015 season game at Honolulu, had one tackle and one PD, playing for victorious Team Irvin.

College: Played three seasons (2007-09) at Florida, with totals of 84 tackles, 19.5 sacks, 26 TFLs, eight PDs and four blocked kicks ... Entered NFL Draft following his junior season ... Named Defensive MVP of 2008 season BCS national championship win over Oklahoma ... Helped Gators to 13-1 records in each of his last two seasons, including 51-24 Sugar Bowl victory over University of Cincinnati to close 2009 campaign.

Personal: Hometown is North Charleston, S.C. ... Attended Fort Dorchester High School, and closed career ranked 15th on ESPN's Top 150 recruits list ... Has earned bachelor's degree in business administration from Florida and master's degree in business administration from Miami (Fla.) ... SEC Academic All-American in 2008 ... Selected to SEC Academic Honor Roll as freshman ... Actively supports children in need in both South Carolina and Greater Cincinnati, through Carlos Dunlap Foundation, with events including an annual football camp, holiday shopping trips and school supplies giveaways at the beginning of school year ... Enjoys traveling and jet skiing ... Was named 'Mayor for a Day' in North Charleston on 3-13-09 ... Lists parents, Diane Ross and Carlos L. Dunlap Sr., as greatest source of inspiration ... Was Bengals' team nominee for NFL Walter Payton Man of the Year Award in both 2015 and '18.

							CARLO	S DL	JNL	AP'	s s	TATI	STIC	S								
							DEFENSE					ll ll	NTER	CEPTI	ONS				SCOR	ING		
YEAR	TEAM	G-S		ST	AT	TT	SKS-YDS	PD	FF	FR- YDS		NO	YDS	AVG	LG	TD	Т		TD- tRt	TD- FRRt	s	PTS
2010 2011	Cincinnati Cincinnati	12-0 12-1		18 15	10 13	28 28	9.5-77.5 4.5-42	3	0	1-0 1-35		0	0	_	_	0		0	0	0	0	0
2012 2013	Cincinnati Cincinnati	14-1 16-15		36 45	19 25	55 70	6-55 7.5-40.5	4 10	4 4	3-2 1-42		1 0	14 0	14.0	14t —	1 0		1 0	1 0	0	0	6 0
2014 2015	Cincinnati Cincinnati	16-16 16-16		40 37	26 18	66 55	8-49.5 13.5-91.5	5 1	2	1-0 1-21		0	0	_	_	0		0	0	0	0	0
2016 2017 2018	Cincinnati Cincinnati Cincinnati	16-16 16-16 16-16		30 35 31	19 11 16	49 46 47	8-45 7.5-41 8-32	15 7 8	1 2	0-0 0-0 1-0		1	16 0	16.0	16t	1		0 1 0	1	0	0	6
2019	Cincinnati	14-14		39	24	63	9-63	8	2	0-0		0	0	_	_	0		0	0	0	0	0
CAREER	₹	148-111	ĺ	326	181	507	81.5-537	64	20	9-100)	2	30	15.0	16t	2		3	2	1	0	18
					SPE	CIAL	. TEAMS					KICK	OFF R	ETUR	NS			PUN 1	ret	URN	S	
YEAR	TEAM	ST	ΑT	TT	FF	FR	R-YDS BP	BFG	B	KP	NO	YDS	AVG	FC	LG	TD	NO	YDS	AVG	FC	LG	TD
2013 2015	Cincinnati Cincinnati	0	0	0	0		0-0 0 0-0 0	2 2		0	_	_	=	_	_	=	_	=	_	_	_	=
CAREER	?	0	0	0	0		0-0 0	4		0	_	_	_	_	_	_	_	_	_	_	_	

								POS	TSEA:	SON									
						DEFENS	E				INTER	CEPTI	ONS			SCO	RING		
YEAR	TEAM	G-S	ST	AT	TT	SKS- YDS	PD	FF	FR- YDS	NO	YDS	AVG	LG	TD	TD	TD- IntRt	TD- FRRt	s	PTS
2011	Cincinnati	1-0	1	2	3	0-0	0	0	0-0	_	_	_	_	_	_	_	_	_	_
2012	Cincinnati	1-0	2	2	4	0-0	0	0	0-0	_	_	_	_	_	_	_	_	_	_
2013	Cincinnati	1-1	4	1	5	0-0	0	0	0-0	_	_	_	_	_	_	_	_	_	_
2014	Cincinnati	1-1	1	1	2	0-0	0	0	0-0	_	_	_	_	_	_	_	_	_	_
2015	Cincinnati	1-1	1	2	3	0.5-5.5	1	0	0-0	_	_	_	_	_	_	_	_	_	_
CAREER	REER 5-3		9	8	17	0.5-5.5	1	0	0-0	_	_	_	_	_	_	_	_	_	

					2019 GA	ME-BY-	GAM	E						
					DEF	ENSE				I	NTERC	EPTIO	NS	
DATE	OPPONENT	ST	ΑT	TT	SKS-YDS	INT-YDS	PD	FF	FR-YDS	NO	YDS	AVG	LG	TD
9-8	at Seattle	4	3	7	1-10	0-0	0	0	0-0	_	_	_	_	_
9-15	SAN FRANCISCO	2	4	6	0-0	0-0	0	0	0-0	l –	_	_	_	_
9-22	at Buffalo	2	0	2	0-0	0-0	0	0	0-0	_	_	_	_	_
9-30	at Pittsburgh	0	0	0	0-0	0-0	0	0	0-0	_	_	_	_	_
10-6	ARIZONA	2	2	4	0-0	0-0	0	0	0-0	l –	_	_	_	_
10-13	at Baltimore					CTIVE						TIVE		
10-20	JACKSONVILLE	_			INA		INAC	TIVE						
10-27	L.A. Rams (London)	3	0	3	0-0	0-0	1	0	0-0	-	_	_	_	_
11-3	— BYE — `			_				_						
11-10	BALTIMORE	1 1	1	2	0-0	0-0	0	0	0-0	_	_	_	_	_
11-17	at Oakland	2	4	6	0.5-4.5	0-0	0	0	0-0	_	_	_	_	_
11-24	PITTSBURGH	2	4	6	1-10	0-0	1	0	0-0	_	_	_	_	_
12-1	N.Y. JETS	6	1	7	3-20	0-0	1	0	0-0	_	_	_	_	_
12-8	at Cleveland	5	0	5	0-0	0-0	2	0	0-0	_	_	_	_	_
12-15	NEW ENGLAND	3	3	6	1-7	0-0	1	1	0-0	_	_	_	_	_
12-22	at Miami] 3	1	4	0-0	0-0	1	0	0-0	_	_	_	_	_
12-29	CLEVELAND	4	1	5	2.5-11.5	0-0	1	1	0-0	_			_	
TOTALS		39	24	63	9-63	0-0	8	2	0-0	_	_	_	_	_





Height: 6-0 Weight: 195

College: Wisconsin

Experience: 5th-year player in 2020

2019 games-starts: 16-6 Career games-starts: 64-12

Born: 11-6-92

Hometown: Darlington, Wis. **Acquired:** CFA'16

Considered one of the Bengals' most reliable offensive players, Erickson has played in all 64 possible games since joining the team as a CFA in 2016, and has provided value as a WR, KOR and PR ... Saw action on career-high 56 percent (615 of 1098) of offensive snaps in 2019, and logged career-highs in both catches (43) and receiving yards (529); Receptions total was second on team, and receiving yards was third ... Also served as Bengals' No. 1 PR in 2019, with 25 returns for 157 yards ... Spent 2016-18 as team's No. 1 KOR, and owns two of Bengals' top five seasons ever for average yards per kickoff return — AFC-best 27.93 as a rookie in 2016, and 26.2 in '18.

Career transactions: Signed with Cincinnati as a college free agent on 5-6-16 ... Signed contract extension with Bengals on 9-8-18.

2019 highlights: Played in 16 games (six starts), and saw action on 56 percent (615 of 1098) of offensive snaps ... Posted career-highs in both receptions (43) and receiving yards (529) ... Also served as team's No. 1 PR, with 25 returns for 157 yards ... Caught four passes for 28 yards in Game 1 at Seattle, and also returned four punts for an 8.5-yard average ... Left Game 5 vs. Arizona with a concussion, but returned the following week at Baltimore and caught four passes for 47 yards ... Posted first career 100-yard receiving game in Game 7 vs. Jacksonville, with career-highs in both catches (eight) and receiving yards (137), including a 48-yard grab in the second quarter that got the Bengals into Jaguars territory and set up a TD ... In Game 8 against the L.A. Rams (London), Caught six passes for a team-high 97 receiving yards, including a career-long 52-yard reception from Andy Dalton in the fourth quarter ... Caught six passes for 55 yards in Game 15 at Miami.

Previous seasons: 2016—Played all 16 games ... Was the only CFA to make Bengals' season-opening roster ... His 27.9 KOR average trailed only Minnesota's Cordarrelle Patterson (31.7) in the NFL, and he was more than five yards better than the second-place AFC qualifier, former Bengal Brandon Tate of Buffalo at 22.8 ... Had three returns of 65 or more yards, a season-first in Bengals annals (65-yarder on Oct. 30 vs. Washington, an 84-yarder on Nov. 14 at the N.Y. Giants and a 72-yarder on Dec. 18 vs. Pittsburgh) ... In addition to his KORs, had 28 punt returns for 7.0 average, plus six receptions for 71 yards ...

Caught first career pass Sept. 18 at Pittsburgh, a 20-yarder that converted a third down to keep a Bengals FG drive alive ... On Oct. 30 vs. Washington in London, his 65-yard KOR to Washington 36 set up a first-quarter TD ... Set up a TD with an 84-vard KOR to open second half Nov. 14 at N.Y. Giants longest Bengals KOR since 2009 ... On Dec. 18 vs. Pittsburgh, had 72-yard KOR and finished with 33.2 average on five returns. 2017—Played in all 16 games (no starts) ... Was primary returner on punts and kickoffs ... Averaged 7.1 yards on punt returns and 20.7 yards on kickoff returns ... Had 12 receptions for 180 yards and one TD ... Added five rushes for 16 yards ... On Sept. 14 vs. Houston, recorded season-highs in receptions (four) and yards (62) ... Had lone TD reception on Nov. 19 at Denver — a 29-yarder that gave Cincinnati a first-half lead. 2018— Played in 16 games, with six starts ... Was primary returner on punts and kickoffs ... Averaged 10.6 yards on punt returns and 26.2 yards on kickoff returns ... Finished second in NFL in kickoff return yards (1049) ... Totaled 20 receptions for 167 yards, and three rushes for 22 yards ... Saw brief action as emergency RB in Game 4 at Atlanta, after Bengals' regular RBs were injured ... On Dec. 16 vs. Oakland, recorded season-high 77-yard kickoff return in fourth quarter that led to game-sealing Bengals TD.

College: Played three seasons (2013-15) at Wisconsin, with a redshirt year in 2012 ... Saw action in 40 games (28 starts) ... Redshirted in 2012 after joining the program late as a walk-on ... In 2015, helped lead team to 10-3 season with Holiday Bowl win over USC, logging team-high 77 catches (second-most in school history) for 978 yards ... Also had 111 rushing yards in '15, on just seven attempts ... In 2014, had 55 catches for 772 yards and three TDs, helping team to 11-3 season that closed with Outback Bowl win over Auburn.

Personal: Hometown is Darlington, Wis. ... Attended Darlington High School, where as a QB he rushed for 3856 yards and 57 TDs while passing for 3648 and 37 TDs ... Also played DB in HS, logging 14 INTs and 170 tackles ... Was named Small School Player of the Year as a HS senior by Wisconsin State Journal ... Three-time HS all-state selection in basketball; also earned four letters in track and field ... Graduated from Wisconsin in Dec. 2015 with agricultural business management degree ... Married (wife Kelsi) ... Hobbies include golf.

						AL	EΧ	ERIC	KSON	'S ST	ATIS	TICS	3								
					REC	CEIVIN	G			RU	SHING	;					SCOR	ING			
YEAR	TEAM	G-S		NO	YDS	AVG	LG	TD	ATT	YDS	AVG	LG	TD		TD	TD-R	TD-P	TD-Rt	2-P	tC	PTS
2016	Cincinnati	16-0		6	71	11.8	20	0	0	0	_	_	0		0	0	0	0		0	0
2017	Cincinnati	16-0		12	180	15.0	37	1	5	16	3.2	14	0		1	0	1	0		0	6
2018	Cincinnati	16-6		20	167	8.4	28	0	3	22	7.3	14	0		0	0	0	0		0	0
2019	Cincinnati	16-6		43	529	12.3	52	0	5	33	6.6	17	U		U	0	0	0		U	0
CAREER	₹	64-12		81	947	11.7	52	1	13	71	5.5	17	0		1	0	1	0		0	6
				:	SPEC	IAL TE			KICKO	FF R	ETUR	NS			PUNT	RETU	JRN:	5			
YEAR	TEAM	ST	ΑT	TT	FF	FR-YDS	BP	BFG	BXP	NO	YDS	AVG	FC	LG	TD	NO	YDS	AVG	FC	LG	TD
2016	Cincinnati	0	0	0	0	0-0	0	0	0	29	810	27.9	0	84	0	28	195	7.0	19	24	0
2017	Cincinnati	2	0	2	0	0-0		0	0	32	663	20.7	0	41	0	39	278	7.1	19	29	0
2018	Cincinnati	2	0	2	0	0-0		0	0	40	1049	26.2	0	77	0	20	212	10.6	20	38	0
2019	Cincinnati	0	0	0	0	0-0	0	0	0	4	79	19.8	0	26	0	25	157	6.3	16	17	0
CAREER	₹	4	0	4	0	0-0	0	0	0	105	2601	24.8	0	84	0	112	842	7.5	74	38	0
										P/	ASSIN	G									
YEAR	TEAM	AT	T	CM	P	CMP%		YDS	YDS/A	TT	TD	TD%	I	NT	II.	NT%	LG	SKD	-YDS		RAT
2019	Cincinnati		1		1	100.0		26	26	.00	0	0.0		0		0.0	26		0-0	1	118.8
CAREER	}	1	1		1	100.0		26	26	.00	0	0.0		0		0.0	26		0-0	1	118.8

ADDITIONAL STATISTICS: One tackle (solo) on defense in 2017.

RECEIVING SINGLE-GAME HIGHS: RECEPTIONS—8 (10-20-19 at Jacksonville). YARDS—137 (10-20-19 at Jacksonville). LONG—52 (10-27-19 vs. L.A. Rams in London). TOUCHDOWNS—1 (11-19-17 at Denver).

RUSHING SINGLE-GAME HIGHS: ATTEMPTS—2 (two times; most recently on 10-20-19 at Jacksonville). YARDS—17 (10-13-19 at Baltimore). LONG—17 (10-13-19 at Baltimore). TOUCHDOWNS—(none).

KICKOFF RETURN SINGLE-GAME HIGHS: RETURNS—6 (two times; most recently on 12-9-18 at L.A. Chargers). YARDS—168 (12-16-18 vs. Oakland). LONG—84 (11-14-16 at N.Y. Giants). TOUCHDOWNS—(none).

PUNT RETURN SINGLE-GAME HIGHS: RETURNS—6 (12-24-16 at Houston). YARDS—57 (two times; most recently on 11-25-18 vs. Cleveland). LONG—38 (11-18-18 at Baltimore). TOUCHDOWNS—(none).

					2	040	GA!	ME-B	V GA	ME										
						U19 CEIVI		VIE-B	Y-GA	IVIE					RUSH	IING				_
DATE	OPPONENT		NO		YDS	AVC		LG		ΓD		ATT		YDS		AVG		LG		TD
9-8 9-15 9-22 9-30 10-6 10-13 10-20 10-27	at Seattle SAN FRANCISCO at Buffalo at Pittsburgh ARIZONA at Baltimore JACKSONVILLE L.A. Rams (London)		4 1 1 0 1 4 8 6		28 14 13 0 7 47 137 97	7.0 14.0 13.0 - 7.0 11.8 17.1	0 0 - 0 8 1	13 14 13 7 21 48 52		0 0 0 0 0 0		0 0 0 0 0 1 2		0 0 0 0 0 17 -2 0		 17.0 -1.0		 17 9		0 0 0 0 0 0
11-3 11-10 11-17 11-24 12-1 12-8 12-15 12-22 12-29	— BYE — BALTIMORE at Oakland PITTSBURGH N.Y. JETS at Cleveland NEW ENGLAND at Miami CLEVELAND		0 1 2 2 5 1 6		0 0 43 21 45 6 55 16	0.0 21.5 10.5 9.0 6.0 9.2	5 5 0 0 2 0	-0 30 15 12 6 19 16		0 0 0 0 0 0		1 0 0 0 0 0 0		13 0 0 0 0 0 0 0 0 5		13.0 — — — — — — 5.0		13 — — — — — 5		0 0 0 0 0 0 0 0
TOTALS			43	2056	529	12.3	3	52		0	 	5	DNO.	33		6.6		17	10	0
DATE	OPPONENT	ST A	AT TT	FF	FR-YDS	BP	BFG	BXP	NO	KICK(YDS	AVG	FC	LG	TD	NO	PUNT YDS	AVG	FC	LG	TD
9-8 9-15 9-22 9-30 10-6 10-13 10-20 10-27 11-3	at Seattle SAN FRANCISCO at Buffalo at Pittsburgh ARIZONA at Baltimore JACKSONVILLE L.A. Rams (London) — BYE —								0 0 0 2 0 0 0	0 0 0 44 0 0 0	22.0 — — — —	0 0 0 0 0 0		0 0 0 0 0 0 0 0 0 0	4 0 2 0 1 0 1	34 0 8 0 10 0 5	8.5 4.0 - 10.0 - 5.0 0.0	3 0 3 1 0 1 3 1	11 -4 -10 -5 0	0 0 0 0 0 0
11-10 11-17 11-24 12-1 12-8 12-15 12-22 12-29 TOTALS	BALTIMORE at Oakland PITTSBURGH N.Y. JETS at Cleveland NEW ENGLAND at Miami CLEVELAND			- - - - - -	- - - - - -		_ _ _ _ _	- - - - - - -	0 0 0 1 0 0 0 0	0 0 0 9 0 0 0 26	9.0 — — — — 26.0	0 0 0 0 0 0 0	9 - - 26 26	0 0 0 0 0 0 0	0 3 4 3 0 1 3 2	0 32 18 6 0 0 43 1	10.7 4.5 2.0 — 0.0 14.3 0.5	0 1 1 1 0 0 1 0	15 9 7 - 0 17 1	0 0 0 0 0 0 0

EVANS, JORDAN



Height: 6-3 Weight: 242

College: Oklahoma

Experience: 4th-year player in 2020

2019 games-starts: 16-0 Career games-starts: 45-9

Born: 1-27-95

Hometown: Norman, Okla. Acquired: D6a'17

Originally a 2017 sixth-round draft pick of the Bengals, Evans in '19 served as a valuable contributor on special teams and reserve linebacker on defense ... Played in all 16 games in 2019, and saw action on 68.6 percent of special teams snaps (second on team) while recording six special teams tackles (tied for third on team) ... Also saw 76 snaps on defense, and recorded six tackles and a PD ... Enters 2020 with 45 career games played, 98 tackles, 1.5 sacks, six PDs and an INT on defense, along with 13 tackles on special teams.

Career transactions: Selected by Cincinnati in sixth round of 2017 NFL Draft (193rd overall) ... Signed with Bengals on 5-15-17.

2019 highlights: Played in all 16 games ... Served as a valuable contributor on special teams, where saw action on 68.6 percent of snaps ... Saw action on 75 snaps on defense, serving in a reserve LB role ... Totaled six tackles on special teams (tied for third on team), along with six tackles and a PD on defense ... In Game 6 at Baltimore, aided blocking effort that sprung KOR Brandon Wilson for a 92-yard kickoff return TD ... Recovered critical onside kick with 29 seconds remaining in Game 15 at Miami, giving the Bengals the ball back to allow the offense to drive for a dramatic game-tying TD that forced overtime.

Previous seasons: 2017—Played in 15 games, with four starts ... Inactive on Oct. 1 at Cleveland with a hamstring injury ... All four starts came in last five weeks of season while filling in for various injured starters ... Led all

rookies in tackles (33) and added two PDs ... Had five special teams tackles ... Had season-high 10 tackles on Dec. 10 vs. Chicago, including two TFLs. **2018**—Played in 14 games, with five starts ... Suffered left ankle injury in Game 14 vs. Oakland, and was inactive for Game 15 and placed on Reserve/Injured list on Dec. 28, two days prior to season finale ... Finished season with 59 tackles on defense, including 1.5 sacks, three PDs and one INT ... Saw time on 45.2 percent of defensive snaps ... Also had two special teams tackles ... Recorded season-high 11 tackles Oct. 28 vs. Tampa Bay, including 1.5 sacks (first career sack), and intercepted Buccaneers' QB Jameis Winston (first career INT).

College: Played four seasons (2013-16) at Oklahoma, and totaled 286 tackles, including 22 TFLs, with 3.5 sacks, five INTs, four FFs and three FRs ... As a senior, earned first-team All-Big 12 honors (coaches and AP) after totaling 98 tackles, including 10 TFLs, 2.5 sacks, four INTs (two returned for TDs), one FF, one FR and eight pass breakups.

Personal: Hometown is Norman, Okla. ... Attended Norman North High School, where he totaled 94 tackles, nine sacks, two FFs and a FR as a HS senior ... Also excelled as a return specialist, with four career kickoff-return TDs and two punt-return TDs ... Majored in Arts and Sciences Planned Program at Oklahoma ... Named First-Team Academic All-Big 12 in 2014 and received second-team honors in '15 ... Father, Scott, was three-time all-conference defensive tackle at Oklahoma (1988-90) ... Scott Evans also grew up in Cincinnati before moving to Oklahoma in middle school.

			_			,					•				Ū								
							JOI	RD	AN	ΞV	ANS	'ST	ATI	STICS	5								
						DI	EFEI	NSE					1	NTER	EPT	ONS			S	COR	NG		
VEAD	TEAM	0.0		СТ	A.T.		SKS		DD.		FR-		NO	VDC	AV/0		TD	TD		D-	TD-	_	DTC
YEAR	TEAM	G-S		ST	ΑT	TT	YD:	3	PD	FF	YDS		NO	YDS	AVG	LG	TD	TD	Int	Kt I	RRt	S	PTS
2017	Cincinnati	15-4		24	9	33	0-		2	0	0-0		0	0	_	_	0	_		_	_	_	_
2018	Cincinnati	14-5		38	21	59	1.5-	0	3	0	0-0		1	7	7.0	7	0	_		_	_	_	_
2019	Cincinnati	16-0		2	4	6	0-	0	1	0	0-0		0	0	_	_	0	_		_	_	_	_
CAREER	₹	45-9		64	34	98	1.5-	0	6	0	0-0		1	7	7.0	7	0	_		_	_	_	_
				:	SPEC	IAL 1	ΓΕΑΙ	MS					KIC	KOFF I	RETU	RNS			PUNT	RET	URN	S	
YEAR	TEAM	ST	ΑT	TT	FF	FR-Y	'DS	BP	BFG	; E	3XP	NC	YD.	S AVG	FC	LG	TD	NO	YDS	AVG	FC	LG	TD
2017	Cincinnati	3	2	5	0		0-0	0	0)	0	_				_	_	_	_	_	_	_	_
2018	Cincinnati	1 2	0	2	0		0-0	0	0)	0	_			-	_	_	_	_	_	_	_	_
2019	Cincinnati	4	2	6	Ö		0-0	Ō	Ö)	Ö	_	-		-	_	-	_	_	_	_	_	_
CAREER	?	9	4	13	0		0-0	0	0)	0	_	-	_	-	_	_	_	_	_	_	_	_

					2019 GA	ME-BY-	GAM	E						
					DEF	ENSE				I	NTERC	EPTIO	NS	
DATE	OPPONENT	ST	AT	TT	SKS-YDS	INT-YDS	PD	FF	FR-YDS	NO	YDS	AVG	LG	TD
9-8	at Seattle	0	0	0	0-0	0-0	0	0	0-0	_	_	_	_	_
9-15	SAN FRANCISCO	0	0	0	0-0	0-0	0	0	0-0	l –	_	_	_	_
9-22	at Buffalo	0	0	0	0-0	0-0	0	0	0-0	_	_	_	_	_
9-30	at Pittsburgh	0	0	0	0-0	0-0	0	0	0-0	_	_	_	_	_
10-6	ARIZONA	0	0	0	0-0	0-0	0	0	0-0	_	_	_	_	_
10-13	at Baltimore	0	0	0	0-0	0-0	0	0	0-0	_	_	_	_	_
10-20	JACKSONVILLE	0	0	0	0-0	0-0	0	0	0-0	_	_	_	_	_
10-27 11-3	L.A. Rams (London) — BYE —	0	0	0	0-0	0-0	0	0	0-0	_	_	_	_	_
11-10	BALTIMORE	0	0	0	0-0	0-0	1	0	0-0	_	_	_	_	_
11-17	at Oakland	0	1	1	0-0	0-0	0	Ô	0-0	_	_	_	_	_
11-24	PITTSBURGH	1	1	2	0-0	0-0	0	Ô	0-0	_	_	_	_	_
12-1	N.Y. JETS	1	0	1	0-0	0-0	0	0	0-0	_	_	_	_	_
12-8	at Cleveland	0	1	1	0-0	0-0	0	Ô	0-0	_	_	_	_	_
12-15	NEW ENGLAND	0	1	1	0-0	0-0	0	0	0-0	_	_	_	_	_
12-22	at Miami	0	0	0	0-0	0-0	0	0	0-0	_	_	_	_	_
12-29	CLEVELAND	Ö	Ö	Ö	0-0	0-0	Ö	Ö	0-0	_	_	_	_	_
TOTALS		2	4	6	0-0	0-0	1	0	0-0	_	_	_		_

				:	SPEC	IAL TEA	MS			1	(ICK	OFF R	ETU	RNS			PUN 1	ret	URN	S	
DATE	OPPONENT	ST	ΑT	TT	FF	FR-YDS	BP	BFG	BXP	NO	YDS	AVG	FC	LG	TD	NO	YDS	AVG	FC	LG	TD
9-8	at Seattle	0	0	0	0	0-0	0	0	0	l –	_	_	_	_	_	_	_	_	_	_	_
9-15	SAN FRANCISCO	1	0	1	0	0-0	0	0	0	l –	_	_	_	_	_	_	_	_	_	_	_
9-22	at Buffalo	1	0	1	0	0-0	0	0	0	l –	_	_	_	_	_	_	_	_	_	_	_
9-30 10-6	at Pittsburgh	0	0	0	0	0-0	0	0	0	_	_	_	_	_	_	_	_	_	_	_	_
10-6	ARIZONA	0	0	0	0	0-0	0	0	0	_	_	_	_	_	_	_	_	_	_	_	_
10-13	at Baltimore	0	0	0	0	0-0	0	0	0	_	_	_	_	_	_	_	_	_	_	_	_
10-20	JACKSONVILLE	0	0	0	0	0-0	0	0	0	_	_	_	_	_	_	_	_	_	_	_	_
10-27	L.A. Rams (London)	0	0	0	0	0-0	0	0	0	_	_	_	_	_	_	_	_	_	_	_	_
11-3	— BYE — `																				
11-10	BALTIMORE	1	1	2	0	0-0	0	0	0	_	_	_	_	_	_	_	_	_	_	_	_
11-17	at Oakland	0	0	0	0	0-0	0	0	0	_	_	_	_	_	_	_	_	_	_	_	_
11-24	PITTSBURGH	0	0	0	0	0-0	0	0	0	_	_	_	_	_	_	_	_	_	_	_	_
12-1	N.Y. JETS	0	0	0	0	0-0	0	0	0	_	_	_	_	_	_	_	_	_	_	_	_
12-8	at Cleveland	0	1	1	0	0-0	0	0	0	_	_	_	_	_	_	_	_	_	_	_	_
12-15	NEW ENGLAND	0	0	0	0	0-0	0	0	0	_	_	_	_	_	_	_	_	_	_	_	_
12-22	at Miami	0	0	0	0	0-0	0	0	0	_	_	_	_	_	_	-	_	_	_	_	_
12-29	CLEVELAND	1	0	1	0	0-0	0	0	0	_	_	_	_	_	_	-	_	_	_	_	_
TOTALS		4	2	6	0	0-0	0	0	0	_	_	_	_	_	_	_	_	_	_	_	_

FINLEY, RYAN



Height: 6-4 Weight: 207

College: North Carolina State

Experience: 2nd-year player in 2020

2019 games-starts: 3-3 Career games-starts: 3-3

Born: 12-26-94 Hometown: Phoenix. Ariz.

Acquired: D4a'19

Finley enters his second NFL season in 2020, and will again serve in a reserve role ... Played three games as Cincinnati's starting QB as a rookie last season, and passed 41 of 87 for 474 yards, two TDs and two INTs ... Relinquished starting job back to Andy Dalton after Game 11 loss to Pittsburgh, and served as No. 2 QB for remainder of season ... Cincinnati executed a rare draft-day trade-up to select Finley in 2019, moving up six spots in the fourth round ... Began his college career at Boise State (2013-15), with a redshirt year in '13, then graduated from BSU in spring of '16 and transferred to N.C. State for his final three years of eligibility ('16-18) ... Left N.C. State with the top career completion percentage (64.5) in school history ... Despite playing only three seasons at N.C. State, his 18 career 300-yard passing games and 10,505 passing yards were second in school history and third in ACC history.

Career transactions: Selected by Cincinnati in fourth round of 2019 NFL Draft (104th overall) ... Signed with Bengals on 5-30-19.

2019 highlights: Started Games 9-11 at quarterback; Active/DNP for other 13 contests ... Spent Games 1-8 as No. 2 QB behind Andy Dalton, then was named starter during Cincinnati's Week 9 bye ... In three games as starter, passed 41 of 87 for 474 yards, two TDs and two INTs; Also had 10 rushes for 77 yards ... Following Cincinnati's Game 11 loss vs. Pittsburgh, head coach Zac Taylor re-named Dalton the starter, and Finley served as No. 2 QB for Games 12-16 ... Made NFL debut in Game 9 vs. Baltimore, and passed 16 of 30 for 167 yards, one TD and one INT; first career TD pass was a six-yarder to TE Tyler Eifert in the second quarter.

College: Opened his college career at Boise State for three seasons (2013-15), with a redshirt year in '13, then graduated from BSU in spring of '16 and transferred to North Carolina State for his final three seasons (2016-18) ... Started all 39 possible games at N.C. State and passed 881-of-1365, for 10,505 yards, 60 TDs and 25 INTs ... Also had 185 rushes for 309 yards and five TDs ... Set school record for career completion percentage (.645), and was second in school history in passing yards (10,505) and 300-yard games (18) ... Team captain as a senior at N.C. State ... Appeared in eight career games at BSU, and completed 58 of 97 passes for 646 yards, three TDs and five INTs ... Did not play (redshirt) for BSU in 2013, after undergoing shoulder surgery in preseason.

Personal: Hometown is Phoenix, Ariz. ... Attended Paradise Valley High School in Phoenix, Ariz., where as a senior he led the state of Arizona in passing yards (3442), while throwing 35 TDs ... First-team all-state by the Arizona Republic, and was named the 2012 Arizona Cardinals Player of the Year across all divisions ... Also a standout on the school's basketball team, he earned second-team all-state honors and led his team to the 2012-13 state title ... In addition to basketball and football, he played high school tennis and was a member of the track and field team (long jump) ... Graduated magna cum laude in psychology from Boise State in 2016, earning his degree in just three years ... Also earned a master's degree in liberal studies and a graduate certificate from N.C. State in 2018 ... Played roller hockey for 10 years growing up, and was on Team USA ... Mother, Robin, played tennis at St. Olaf College in Minnesota, while his father, Pat, played football there.

					R	YAN	FINLE	Y'S ST	ATI	STIC	S						
									P	ASSI	1G						
YEAR	TEAM	G-S	ATT	CM	Р	CMP%	YDS	YDS/A	ATT	TD	TD%	INT	INT%	LG	Sł	D-YDS	RAT
2019	Cincinnati	3-3	87	4	1	47.1	474	5	5.45	2	2.3	2	2.3	47		11-93	62.1
CAREE	२	3-3	87	4	1	47.1	474	5	5.45	2	2.3	2	2.3	47		11-93	62.1
			RU	SHING	;			RECE	IVIN	IG				SCOR	RING		
YEAR	TEAM	ATT	YDS	AVG	LG	TD	NO	YDS	AVG	LG	TD	TD	TD-R	TD-P	TD-Rt	2-PtC	PTS
2019	Cincinnati	10	77	7.7	24	0	_	_	_	_	_	_	_	_	_	_	_
CAREER	₹	10	77	7.7	24	0	_	_	_	_	_	_	_	_	_	_	_

PASSING SINGLE-GAME HIGHS: ATTEMPTS—31 (11-17-19 at Oakland). COMPLETIONS—16 (11-10-19 vs. Baltimore). YARDS—192 (11-24-19 vs. Pittsburgh). TOUCHDOWNS—1 (two times; most recently on 11-24-19 vs. Pittsburgh). INTERCEPTIONS—1 (two times; most recently on 11-17-19 at Oakland). LONG—47 (11-24-19 vs. Pittsburgh). RATING (minimum 14 attempts)—84.1 (11-24-19 vs. Pittsburgh).

RUSHING SINGLE-GAME HIGHS: ATTEMPTS—5 (11-10-19 vs. Baltimore). YARDS—47 (11-17-19 at Oakland). LONG—24 (11-17-19 at Oakland). TOUCHDOWNS—(none)

(HOHC).														
			•	20)19 GAME-I	BY-(SAME		•		•			
					PASSING						RUS	HING		
DATE	OPPONENT	ATT	CMP	YDS	SKD-YDS	TD	LG	INT	RAT	ATT	YDS	AVG	LG	TD
9-8 9-15 9-22 9-30 10-6 10-13 10-20 10-27 11-3	at Seattle SAN FRANCISCO at Buffalo at Pittsburgh ARIZONA at Baltimore JACKSONVILLE L.A. Rams (London) — BYE —				DID NOT PLAY						DID NO DID NO DID NO DID NO DID NO DID NO	OT PLAY		
11-3 11-10 11-17 11-24 12-1 12-8 12-15 12-22 12-29	— BTE — BALTIMORE at Oakland PITTSBURGH N.Y. JETS at Cleveland NEW ENGLAND at Miami CLEVELAND	30 31 26	16 13 12	167 115 192	2-17 5-42 4-34 DID NOT PLAY DID NOT PLAY DID NOT PLAY DID NOT PLAY DID NOT PLAY	1 0 1	24 20 47	1 1 0	66.9 39.0 84.1	5 3 2	DID N DID N DID N	4.4 15.7 4.0 OT PLAY OT PLAY OT PLAY OT PLAY	16 24 7	0 0 0
TOTALS		87	41	474	11-93	2	47	2	62.1	10	77	7.7	24	0

FRANKS, JORDAN





Height: 6-4 Weight: 240

College: Central Florida

Experience: 2nd-year player in 2020

2019 games-starts: 0-0 Career games-starts: 6-0

Born: 2-1-96

Hometown: Wakulla, Fla. Acquired: CFA'18

A 2018 college free agent signee out of UCF, Franks bounced between the practice squad and active roster in his first two Bengals seasons ... Spent first 15 games on the practice squad in 2019, before being promoted to the active roster before the season finale (inactive) ... As a rookie in 2018, opened season on practice squad before being called up to the active roster midway through the season, due to injuries to three of the Bengals' top four TEs ... Has two career catches for 37 yards, along with one special teams tackle ... Began career at UCF as a LB, then switched to DB, and then WR, before spending his final two seasons at TE.

Career transactions: Signed with Cincinnati as college free agent on 5-11-18 ... Waived by Bengals on 9-1-18 ... Signed to Bengals practice squad on 9-2-18 ... Signed to Bengals roster on 10-23-18 ... Waived by Bengals on 8-31-19 ... Signed to Bengals practice squad on 9-1-19 ... Signed to Bengals roster on 12-27-19.

2019 highlights: Played in three preseason games for the Bengals, and had five catches for 25 yards ... Waived on final cuts, then signed to the Bengals' practice squad on Sept. 1 ... Spent first 15 games on Bengals' practice squad, before being promoted to the active roster on Dec. 27, prior to the season finale ... Inactive for Game 16 vs. Cleveland.

Previous seasons: 2018—College free agent signee played in all four preseason games, and caught two passes for 19 yards ... Waived on final

cuts and signed to Bengals' practice squad, where he spent Games 1-7 ... Promoted to active roster prior to Game 8, due to season-ending injuries to three of Bengals' top four TEs ... Played Games 8-13; inactive for Games 14-16 ... Finished season with two receptions for 37 yards, and had one special teams tackle ... Made NFL debut in Game 8 vs. Tampa Bay, and his first career catch was a 32-yarder in the first quarter that set up the Bengals' first TD of the game.

College: Played four seasons (2014-17) at Central Florida ... Played LB as a freshman, then spent time at DB and WR before ultimately moving to TE for his junior season ... In three seasons on offensive side of the ball, recorded 43 catches for 509 yards and two TDs ... Also had five kickoff returns for 125 yards ... As a senior in 2017, played in all 12 games at TE for undefeated UCF team, and earned first-team All-AAC honors.

Personal: Hometown is Wakulla, Fla. ... Attended Wakulla High School ... As a senior, caught 62 passes for 1306 yards and 13 TDs, and also recorded 31 tackles and three sacks on defense ... Also played baseball and basketball ... Brother, Feleipe, is the starting QB at the University of Arkansas (spent first three seasons at Florida).

NOTE ABOUT NFL EXPERIENCE: Franks did not earn an accrued year of experience toward NFL free agency in 2019 because he was not on a 53-player roster, a Reserve/Injured list or a Reserve/Physically Unable to Perform list for the required minimum of six games.

						JO	RDA	N F	RANK	s' ST	ATIS	TICS	5								
					RE	CEIVIN	G			RU	SHING	}					SCOR	ING			
YEAR	TEAM	G-S		NO	YDS	AVG	LG	TD	ATT	YDS	AVG	LG	TD		TD	TD-R	TD-P	TD-Rt	2-Pt	С	PTS
2018 2019	019 Cincinnati 0-0 DID N				18.5 NOT PLAY	32 Y*	0	_	DID N	OT PLA	Y*	_		-	_	DID NOT	PLAY*	-	-	_	
CAREER	?	6-0		2	37	18.5	32	0	_	_	_		_		_	_	_	_	-	-	_
				;	SPEC	IAL TE	AMS				KICK)FF R	ETUR	NS			PUNT	RETU	JRNS		
YEAR	TEAM	ST	ΑT	TT	FF	FR-YDS	BP	BFG	BXP	NO	YDS	AVG	FC	LG	TD	NO	YDS	AVG	FC	LG	TD
2018	Cincinnati	1	0	1	0	0-0	0	0	0	_	_	_	_	_	_	_	_	_	_	_	_
CAREER	₹	1	0	1	0	0-0	0	0	0	_	_	_	_	_	_	-	_	_	_	_	_

RECEIVING SINGLE-GAME HIGHS: RECEPTIONS—1 (two times; most recently on 11-18-18 at Baltimore). YARDS—32 (10-18-18 vs. Tampa Bay). LONG—32 (10-18-18 vs. Tampa Bay). TOUCHDOWNS—(none).

^{*} NOTE: Franks was on the practice squad for 15 regular-season games and inactive for one regular-season game with Cincinnati in 2019.

DE #72



FUTRELL, KENDALL

Height: 6-2 Weight: 222

College: East Carolina

Experience: Rookie in 2020

2019 games-starts: 0-0 Career games-starts: 0-0

Born: 10-27-97

Hometown: Winterville, N.C.

Acquired: CFA'20

A college free agent signee out of East Carolina, Futrell was a pass-rushing specialist as an outside linebacker in college, however the Bengals list him at DE ... Undersized compared to typical DEs, however coaches and scouts praise his relentless motor, sound technique and impressive production ... Struggled with injuries and illness early in college career, but was healthy in final two seasons and capped career with double-digit sacks (11) as senior ... Played in 40 career games (28 starts) over four seasons (2016-19) at ECU, and totaled 119 tackles, including 26 for losses and 16 sacks, along with six PDs, four FFs and a FR.

Career transactions: Signed with Cincinnati as college free agent on 4-28-20.

College highlights: Spent four seasons (2016-19) at East Carolina ... Played in 40 career games (28 starts), and totaled 119 tackles, including 26 for losses and 16 sacks, along with six PDs, four FFs and a FR. **2019**—Started all 12 games ... Recorded 63 tackles, including 16 for losses and 11 sacks, along with a PD, three FFs and a FR ... Recorded three multi-sack games — at Old

Dominion (three), vs. Temple (two) and at UCF (two) ... Recorded one sack vs. Cincinnati ... Recorded at least one TFL in 10 of his 12 games, and finished season with at least one sack in six of his final eight games. **2018**—Played in all 12 games (11 starts) ... Posted 34 tackles, including 6.5 for losses and four sacks, along with five PDs. **2017**—Played in nine games (four starts); missed three games and was limited much of the rest of the season due to injury ... Finished season with 13 tackles, including three for losses and one sack. **2016**—Played in seven games (one start) as a freshman; missed final five games of the season due to illness ... Finished season with nine tackles.

High school: Attended South Central High School in Winterville, N.C. ... Began high school career at LB, before moving to DE ... Recorded 230 career tackles, including 40 for losses and 25 sacks, along with eight FFs during prep career ... Also lettered in basketball.

Personal: Hometown is Winterville, N.C. ... University studies major at FCU

DT #98

GLASGOW, RYAN



Height: 6-3 Weight: 300

College: Michigan

Experience: 4th-year player in 2020

2019 games-starts: 5-2 Career games-starts: 24-3

Born: 9-30-93 Hometown: Aurora. III.

Acquired: D4c'17

Glasgow was a regular contributor during a strong rookie campaign in 2017, but right knee injuries (both ACL) ended each of his last two seasons ... A thigh injury caused him to miss three games early in 2019, then season-ending knee injury came in Game 8 against the L.A. Rams (London) ... Had 11 tackles in 2018, before knee injury ended his season in Game 3 at Carolina ... A 2017 Bengals fourth-round pick, he played in all 16 games as a rookie, saw action on 36 percent of defensive snaps (412 of 1146) and had 23 tackles.

Career transactions: Selected by Cincinnati in fourth round of 2017 NFL Draft (138th overall) ... Signed with Bengals on 5-15-17.

2019 highlights: Played in five games (two starts), and totaled seven tackles ... Inactive for Games 3-4 and 6, due to thigh injury ... Posted seasonhigh four tackles in Game 5 vs. Arizona ... Suffered right knee injury (torn ACL) in Game 8 against the L.A. Rams (London), and spent the remainder of the season on Reserve/Injured.

Previous seasons: 2017—Played in 16 games, with a start at DT on Dec. 10 vs. Chicago, in place of injured Geno Atkins ... Saw action on 36 percent of defensive snaps (412 of 1146), and totaled 23 tackles, including three TFLs ... Had season-high five-tackle game Oct. 22 at Pittsburgh, including one TFL ... Three tackles in win Nov. 19 at Denver ... Three tackles in first career start on

Dec. 10 vs. Chicago. **2018**—Played in Games 1-3, and recorded 11 tackles ... Had five tackles, including one for a loss, in season-opener at Indianapolis ... Suffered season-ending right knee injury in Game 3 at Carolina ... Placed on Reserve/Injured on Sept. 26.

College: Spent five seasons (2012-16) at Michigan, with a redshirt season in 2012 ... Began his career at Michigan as a walk-on ... Played in 45 games, with 33 starts, and totaled 91 tackles, including 18.5 for losses and five sacks, with a FR, two FFs and a pass breakup ... Started all 13 games as a senior in 2016, en route to earning all-Big Ten second team honors (media and coaches), and totaled 42 tackles, including 9.5 for losses and four sacks, along with one pass breakup.

Personal: Hometown is Aurora, Ill. (outside Chicago) ... Attended Marmion Academy in Aurora ... Was two-year varsity letterman in football, and as a senior was named Suburban Christian Conference Defensive Player of the Year ... Also lettered twice in basketball, and was a member of the National Honor Society ... Was teammates with both of his brothers while at Michigan — Graham, a guard, from 2012-15, and Jordan, a safety/linebacker, from '15-16; Graham now plays guard for the Denver Broncos, and Jordan was a '20 CFA signee of the Indianapolis Colts ... Economics major at Michigan ... Last name is pronounced "GLASS-go."

						RYAN	GL	ASC	ow's	STAT	ISTI	CS							
						DEFENS	ŝΕ				INTER	CEPTI	ONS			SCO	RING		
						SKS-			FR-							TD-	TD-		
YEAR	TEAM	G-S	ST	ΑT	TT	YDS	PD	FF	YDS	NO	YDS	AVG	LG	TD	TD	IntRt	FRRt	S	PTS
2017	Cincinnati	16-1	12	11	23	0-0	0	0	0-0	_	_	_	_	_	_	_	_	_	_
2018	Cincinnati	3-0	6	5	11	0-0	0	0	0-0	_	_	_	_	_	_	_	_	_	_
2019	Cincinnati	5-2	1	6	7	0-0	0	0	0-0	_	_	_	_	_	_	_	_	_	_
CAREER	₹	24-3	19	22	41	0-0	0	0	0-0	_	_	_	_	_	_	_	_	_	

					2019 GA	ME-BY-	GAM	E						
					DEF	ENSE				I	NTERC	EPTIO	NS	
DATE	OPPONENT	ST	AT	TT	SKS-YDS	INT-YDS	PD	FF	FR-YDS	NO	YDS	AVG	LG	TD
9-8	at Seattle	0	1	1	0-0	0-0	0	0	0-0	_	_	_	_	_
9-15	SAN FRANCISCO	1	0	1	0-0	0-0	0	0	0-0	_	_	_	_	_
9-22	at Buffalo				INA	CTIVE					INAC	TIVE		
9-30	at Pittsburgh					CTIVE					INAC	TIVE		
10-6	ARIZONA	0	4	4	0-0	0-0	0	0	0-0	_			_	_
10-13	at Baltimore	_				CTIVE					INAC	TIVE		
10-20	JACKSONVILLE	0	1	1	0-0	0-0	0	0	0-0	_	_	_	_	_
10-27	L.A. Rams (London)	0	0	0	0-0	0-0	0	0	0-0	_	_	_	_	_
11-3	— BYE —				DECED!	- / IN III DED				1 .	DEOED\/E	/		
11-10	BALTIMORE					E / INJURED					RESERVE			
11-17 11-24	at Oakland PITTSBURGH					E / INJURED E / INJURED					RESERVE RESERVE			
11-24	N.Y. JETS					E / INJURED					RESERVE			
12-1	at Cleveland					E / INJURED					RESERVE			
12-0	NEW ENGLAND					E / INJURED					RESERVE			
12-13	at Miami					E / INJURED					RESERVE			
12-29	CLEVELAND					E / INJURED					RESERVE			
TOTALS		1	6	7	0-0	0-0	0	0	0-0	<u> </u>	_		_	

GODSIL, DAN

LS #48



Height: 6-4 Weight: 240

College: Indiana

Experience: 1st-year player in 2020

2019 games-starts: 0-0 Career games-starts: 0-0

Born: 8-19-96

Hometown: Ottawa, Ohio Acquired: FA'20

College: Played four seasons (2015-18) at Indiana University ... Appeared in 50 career games, and totaled 11 career tackles ... Served as IU's long snapper in every game since arriving on campus, and became just the fourth player in program history to appear in at least 50 games ... Two-time Academic All-Big Ten selection (2017 and '18).

... Played all four preseason games for Bengals and had three special teams

tackles (tied for team lead) ... Waived on final cuts ... Was not with an NFL team

during regular season ... Signed to Bengals' offseason roster on Jan. 6.

Personal: Hometown is Ottawa, Ohio ... Attended Ottawa-Glandorf High School, where he was a first team all-conference selection at LB ... Also lettered in track and field.

NOTE ABOUT NFL EXPERIENCE: Godsil did not earn an accrued year of experience toward NFL free agency in 2019 because he was not on a 53-player roster, a Reserve/Injured list or a Reserve/Physically Unable to Perform list for the required minimum of six games.

A first-year player in 2020, Godsil was not with an NFL team during the '19 regular season, but he does bring familiarity with the Bengals after spending the '19 preseason with Cincinnati ... Originally a 2019 CFA signee of the Buccaneers, but was waived after rookie minicamp and then joined Bengals in July to add special teams depth during preseason ... Played in all four preseason games for Cincinnati last year and logged three special teams tackles (tied for team lead), then was waived on final cuts on Aug. 30 ... Rejoined the Bengals a week after the 2019 regular season, signing a Reserve/Future contract ... Played four seasons (2015-18) at Indiana University, where he saw action in 50 career games.

Career transactions: Signed with Tampa Bay as college free agent on 5-10-19 ... Waived by Buccaneers on 5-17-19 ... Signed with Cincinnati as free agent with Cincinnati on 7-25-19 ... Waived by Bengals on 8-30-19 ... Signed with Cincinnati as free agent on 1-6-20.

2019 highlights: Signed with Tampa Bay as college free agent on May 10, then waived on May 17 ... Signed with Bengals as free agent on July 25

	DAN GODSIL'S STATISTICS												5									
	SPECIAL TEAMS									ı	KICKO	FF R	ETU	RNS	•		PUN 1	T RET	URI	IS		
YEAR	TEAM	G-S	ST	ΑT	TT	FF	FR-YDS	BP	BFG	BXP	NO	YDS	AVG	FC	LG	TD	NO	YDS	AVG	FC	LG	TD
2019												DII	TON C	PLAY*				DID	NOT P	PLAY*		
CAREER	₹	0-0	0	0	0	0	0-0	0	0	0	_	_	_	_	_	_	-	_	_	_	_	

^{*} NOTE: Godsil was not with an NFL team during the regular season in 2019.





Height: 6-4 Weight: 210

College: Georgia

Experience: 10th-year player in 2020

2019 games-starts: 0-0 Career games-starts: 111-111

Born: 7-31-88

Hometown: Summerville, S.C.

Acquired: D1'11

Cincinnati's star WR looks to bounce back in 2020, after being limited by injuries to just nine games over the last two seasons ... Saw his 2019 season end before it began, after suffering a left ankle injury in the first practice of training camp on July 27 ... Limited to just nine games in 2018, due to a toe injury (right foot) ... Enters 2020 ranked second in team history in career receptions (602) and receiving yards (8907), and tied for second in receiving TDs (63); Chad Johnson, who played 10 Bengals seasons, is first in all three categories - 751 catches, 10,783 yards and 66 receiving TDs ... Streak of seven consecutive Pro Bowl nominations to begin career ended in 2018, as he was not selected, but he still stands as the only NFL WR since the 1970 merger to start his career with seven consecutive Pro Bowl nominations ... Seven Pro Bowl selections are third in team history behind DT Geno Atkins (eight) and HOF OT Anthony Munoz (11) ... Has 33 100-yard receiving games, most in Bengals history, and his 10 career games with at least 150 yards and one TD are the most among active players entering 2019.

Career transactions: Selected by Cincinnati in first round of 2011 NFL Draft (fourth overall) ... Signed with Bengals on 7-28-11 ... Bengals exercised option to extend contract by one year through 2015 on 4-21-14 ... Signed contract extension with Bengals on 9-11-15 ... Re-signed with Bengals on 7-17-20.

2019 highlights: Suffered left ankle injury in Bengals' first training camp practice on July 27; missed all 16 games ... Bengals carried him on active roster for 16 weeks; he at times neared a return, but a setback ultimately ended those hopes ... Placed on Reserve/Injured list on Dec. 23, prior to season

Previous seasons: 2011—Led Bengals, and all NFL rookies, in receptions (65) and receiving yards (1057) ... Led Bengals in TDs (seven) ... Set Bengals rookie record for most receiving yards, passing Cris Collinsworth's record of 1009, and fell two short of Collinsworth's rookie receptions record of 67 ... Had 11 receptions of 35 or more yards, tied for most in NFL, and his total was most by an NFL rookie since 1998 ... In his pro debut on Sept. 11 at Cleveland, put Bengals ahead to stay in fourth quarter with 41-yard TD catch from Bruce Gradkowski, a play certified as longest game-winning TD catch in NFL history by a rookie playing in his team's season opener ... Caught five-for-47 in Wild Card playoff at Houston. 2012—Led team in receptions (97), receiving yards (1350) and TDs (11) ... Was top AFC vote-getter at WR on prestigious Associated Press All-Pro team, earning a second-team berth as his vote total trailed only two NFC players ... Had at least one TD catch in Bengals-record nine straight games (Games 2-10), and in the receiving TDs category, he became only the second player in 48 seasons to score in nine straight games, joining Jerry Rice (NFLrecord 10 straight in 1987) ... Named AFC Offensive Player of the Month for September ... Became the first player in NFL history to hit the benchmark trifecta of 100 receptions, 1500 receiving yards and 10 TDs in his first 20 NFL games ... Caught nine passes for 183 yards on Sept. 23 at Washington ... Logged his first multiple-TD game on Oct. 14 at Cleveland, scoring twice while catching sevenfor-135 ... Had season-high 10 catches for 116 yards on Dec. 23 at Pittsburgh, including 21-yarder to Steelers' 25 with :08 remaining, setting up game-winning FG ... Led team in receptions (five) and receiving yards (80) in Wild Card playoff at Houston. 2013—Ranked fifth in NFL in receiving yards (career-best 1426) and sixth in receptions (career-high 98) ... Second-team selection on Associated Press All-Pro team ... Scored 11 TDs for second straight year, leading team for second straight year ... Topped 100-yard receiving mark in Games 6-10, becoming first Bengal to log five straight ... Had six 100-yard receiving games overall, re-setting club record he had shared ... On Sept. 8 at Chicago, caught nine-for-162, most receiving yards by a Bengal in a season opener, and he had TDs of two and 45 yards ... Caught six-for-155 on Oct. 20 at Detroit, including 82-yard TD (longest gain of his of career) on game's opening drive ... Caught eight-for-151 and a TD Nov. 10 at Baltimore, his TD coming via 51-yard Hail Mary as time expired in fourth quarter, sending game to OT ... Caught threefor-34 in Wild Card playoff vs. San Diego. 2014-Experienced his first tough

was inactive for Games 5-7 (turf toe) and significantly limited by injuries in four other games ... Also missed Wild Card playoff at Indianapolis (concussion) ... Despite missed time, still led team in receptions (69), receiving vards (1041) and receiving TDs (six) ... Became only player to rank among NFL's top four in both catches and receiving yards for player's first four seasons ... On Sept. 7 at Baltimore, led all receivers with 131 yards on six catches, including gamedeciding 77-yard TD catch in fourth quarter, pushing Bengals from 16-15 deficit to 23-16 win ... Caught six-for-127 Nov. 16 at New Orleans, with 24-yard fourthquarter TD that iced victory ... Career-high 12 catches (since tied), for 121 yards, Nov. 23 at Houston ... Had 11 catches for 224 yards Dec. 7 vs. Pittsburgh, with 81-yard third-quarter TD, longest Bengals catch on the season. 2015—Led team in receptions (86), receiving yards (1297), and yards from scrimmage (1297) ... Third in TDs (10) ... On Sept. 27 at Baltimore, had career-high 227 receiving yards (second in Bengals history) on 10 catches, with TDs of 80 and seven yards ... Both TDs at Baltimore came in fourth quarter, and both erased deficits, including game-winner (the seven-yarder) to give Cincinnati a 28-24 lead with 2:10 remaining ... On Nov. 1 at Pittsburgh, led all receivers in catches (11) and yards (118), and he scored the game-deciding TD on a nine-yard catch from Andy Dalton in the fourth quarter, putting the Bengals ahead 13-10 ... Caught five-for-128 and with one TD Dec 6 at Cleveland, leading team in scrimmage yards ... Caught six-for-132 Dec. 13 vs. Pittsburgh, including a 66-yard TD from AJ McCarron in second quarter ... Suffered back strain in practice the day before Dec. 20th game at San Francisco, and though he started against 49ers, had just one catch for 37 yards, and was removed from play in the second half ... In Wild Card playoff vs. Pittsburgh, his 25-yard TD catch gave Cincinnati a late 16-15 lead with 1:50 to play, but Steelers came back for winning FG. 2016-Started in Games 1-10, but played only two snaps in Game 10, due to hamstring injury suffered on the second play ... Inactive for Games 11-15, and placed on Reserve/Injured list prior to Game 16 ... Led team in receptions (66) and receiving yards (964) ... Caught four TDs ... Finished season with nine career games of at least 150 receiving yards and a TD catch, becoming one of just four players to have as many such games in their first six seasons (including Hall of Famers Lance Alworth [13] and Jerry Rice [11], and prime HOF candidate Randy Moss [10]) ... On Sept. 11 at N.Y. Jets, tied career receptions high (12) for 180 yards, including a 54-yard TD, and his 11-yard gain from Jets 40 put Bengals in range for game-winning FG with 0:58 left ... Led team in catches (10) and receiving yards (173) Sept. 29 vs. Miami, and scored Bengals' lone TD in 22-7 win ... Caught eight-for-169 on Oct. 23 vs. Cleveland, including a 48-yard TD on a "Hail Mary" play on which he bested three Browns defenders for the ball while reeling it in with one hand ... Suffered season-ending hamstring injury on Nov. 20 vs. Buffalo ... Had 964 yards receiving when he suffered injury vs. Bills, 36 short of reaching 1000 for the sixth time in six seasons, leaving Randy Moss still as the only player in history to hit 1000 in each of his first six seasons (1998-2003). 2017—Started all 16 games ... Led team in receptions (75), receiving yards (1078), and TDs (eight) ... Receiving yards total ranked seventh in AFC at season's end ... Hauled in season-high 10 catches Sept. 24 at Green Bay, with 111 receiving yards and one TD ... Had season-high 189 receiving yards on seven receptions Oct. 8 vs. Buffalo, including a 77-yard TD catch ... Had second TD reception of 70 or more yards on Nov. 12 at Tennessee, bringing in a 70-yard score to accompany his five catches for 115 yards ... TD at Tennessee gave Bengals three-point lead late in fourth quarter ... Recorded a two-TD outing on Dec. 4 vs. Pittsburgh, adding to his seven catches for 77 yards ... Had a fourth-guarter TD on Nov. 19 at Denver that extended Cincinnati's lead to two scores. 2018—Played in and started nine games (Games 1-8 and 12) ... Inactive Games 9-11 with a toe injury (right foot) ... Returned to the lineup Game 12 vs. Denver, but re-aggravated his injury and placed on season-ending Reserve/Injured list on Dec. 5 ... Despite injury shortened season in 2018, finished second on team in receptions (46), receiving yards (694) and receiving TDs (six); it was first time in his eight seasons he did not lead team in receptions and receiving yards ... On Sept. 13 vs. Baltimore, totaled five catches for 69 yards and three TDs, all of which came in the first half ... His four TDs were the most ever by a Bengals WR through the first two games of a season ... On

campaign with injuries ... Started at WR in 13 games (Games 1-4 and 8-16), but

Sept. 30 at Atlanta, caught game-winning 13-yard TD pass with seven seconds remaining ... Caught six passes for 112 yards on Oct. 7 vs. Miami, good for the 32nd 100-yard receiving game of his career, passing Chad Johnson (31) for most in team history ... Caught seven passes for 117 yards on Oct. 21 at Kansas City ... Hauled in five catches for 76 yards and a TD on Oct. 28 vs. Tampa Bay, including passes of 23 and 11 yards with under 34 seconds remaining to set up the game-winning FG.

Pro Bowl participation: Selected in initial voting for seven games, and has played in five ... Did not play in either the 2017 season game (lingering soreness) or the '16 season game (hamstring injury) ... Started for victorious Team Irvin in 2015 season contest and had three catches for 60 yards ... Played for Team Carter in 2014 season contest (no receptions) ... Started for Team Sanders in 2013 season game and had a seven-yard reception ... Voted as AFC starter for 2012 season game and scored three TDs (one from Peyton Manning and two from Andrew Luck), becoming seventh player in game history with three or more scores ... In 2011 season, had two catches for 42 yards, including 34-yard TD from Ben Roethlisberger ... In '11 he was first rookie WR voted to Pro Bowl since '03 season, when Arizona's Anquan Boldin earned honor, and

was first Bengals rookie at any position to make the game in more than 30 years, since WR Cris Collinsworth in 1981.

College: Played three seasons (2008-10) at Georgia, and was a consensus choice after his junior season as the nation's top WR prospect ... In just 32 career collegiate games, he posted the third-most receptions (166) and third-most receiving yards (2619) in Bulldogs history ... His 23 TD catches ranked second in the program's annals ... Named to Georgia's Team of the Decade ... Playing in only nine games as a junior, he led the team with 57 receptions, 848 receiving yards and a career-best nine TDs ... In 2008, his career-best 963 receiving yards helped him earn SEC Freshman of the Year honors. In addition, on special teams in '08, he blocked a FG attempt vs. Arizona State.

Personal: Hometown is Summerville, S.C. ... Attended Summerville High School, where he was a four-time all-state selection by Associated Press ... Was the only prep junior named to USA Today's 2006 All-USA team ... Also lettered in basketball and track ... Housing major at Georgia, and earned spot on Athletic Director's academic honor roll ... His initials stand for "Adriel Jeremiah" ... Enjoys playing pool, and is an expert juggler ... Married (wife Miranda), with two sons (Easton and Gunnar).

						A.J	. GRE	EN'S S	TAT	STIC	S							
				REC	EIVIN	IG			RUS	HING	i				SCOR	RING		
YEAR	TEAM	G-S	NO	YDS	AVG	LG	TD	ATT	YDS	AVG	LG	TD	TD	TD-R	TD-P	TD-Rt	2-PtC	PTS
2011	Cincinnati	15-15	65	1057	16.3	58	7	5	53	10.6	22	0	7	0	7	0	0	42
2012	Cincinnati	16-16	97	1350	13.9	73t	11	4	38	9.5	20	0	11	0	11	0	0	66
2013	Cincinnati	16-16	98	1426	14.6	82t	11	0	0	_	_	0	11	0	11	0	0	66
2014	Cincinnati	13-13	69	1041	15.1	81t	6	2	2	1.0	5	0	6	0	6	0	0	36
2015	Cincinnati	16-16	86	1297	15.1	80t	10	0	0	_	_	0	10	0	10	0	0	60
2016	Cincinnati	10-10	66	964	14.6	54t	4	0	0	_	_	0	4	0	4	0	0	24
2017	Cincinnati	16-16	75	1078	14.4	77t	8	0	0	_	_	0	8	0	8	0	0	48
2018	Cincinnati	9-9	46	694	15.1	38t	6	0	0	_	_	0	6	0	6	0	0	36
2019	Cincinnati	0-0		DID N	IOT PLA	Υ*			DID N	OT PLAY	/ *				DID NOT	PLAY*		
CAREER	₹	111-111	602	8907	14.8	82t	63	11	93	8.5	22	0	63	0	63	0	0	378

ADDITIONAL STATISTICS: One pass defensed on defense in 2017.

RECEIVING SINGLE-GAME HIGHS: RECEPTIONS—12 (two times; most recently on 9-11-16 at N.Y. Jets). YARDS—227 (9-27-15 at Baltimore). LONG—82t (10-20-13 at Detroit). TOUCHDOWNS—3 (9-13-18 vs. Baltimore).

RUSHING SINGLE-GAME HIGHS: ATTEMPTS—2 (two times; most recently on 11-25-12 vs. Oakland). YARDS—25 (12-24-11 vs. Arizona). LONG—22 (12-24-11 vs. Arizona). TOUCHDOWNS—(none).

* NOTE: Green was inactive for 15 regular-season games and on the Reserve/Injured list for one regular-season game with Cincinnati in 2019.

	POSTSEASON																	
				REC	EIVIN	IG			RUS	HING	i				SCOR	RING		
YEAR	TEAM	G-S	NO	YDS	AVG	LG	TD	ATT	YDS	AVG	LG	TD	TD	TD-R	TD-P	TD-Rt	2-PtC	PTS
2011	Cincinnati	1-1	5	47	9.4	21	0	_	_	_	_	_	0	0	0	0	0	0
2012	Cincinnati	1-1	5	80	16.0	45	0	_	_	_	_	_	0	0	0	0	0	0
2013	Cincinnati	1-1	3	34	11.3	14	0	_	_	_	_	_	0	0	0	0	0	0
2014	Cincinnati	0-0		DID N	IOT PLA	Y*			DID NO	OT PLAY	/*				DID NOT	PLAY*		
2015	Cincinnati	1-1	5	71	14.2	25t	1	_	_	_	_	_	1	0	1	0	0	6
CAREER	?	4-4	18	232	12.9	45	1	_	_	_	_	_	1	0	1	0	0	6

^{*} NOTE: Green was inactive for one postseason game with Cincinnati in 2014.

			C	AREER G	SAME-B	Y-GAME					
			F	RECEIVING				RU	SHING		
DATE	OPPONENT	NO	YDS	AVG	LG	TD	ATT	YDS	AVG	LG	TD
2011 / CI	NCINNATI										
9-11 9-18 9-25 10-2 10-9 10-16	at Cleveland at Denver SAN FRANCISCO BUFFALO at Jacksonville INDIANAPOLIS	1 10 4 4 5 5	41 124 29 118 90 51	41.0 12.4 7.3 29.5 18.0 10.2	41t 26 18 58 37t 22	1 1 0 0 1	0 0 0 1 0	0 0 0 6 0	6.0		0 0 0 0 0
10-23 10-30 11-6 11-13	— BYE — at Seattle at Tennessee PITTSBURGH	4 7 1	63 83 36	15.8 11.9 36.0	43t 23 36t	1 0 1	0 0 1	0 0 7		<u>_</u> 7	0 0 0
11-20 11-27 12-4 12-11 12-18 12-24 1-1	at Baltimore CLEVELAND at Pittsburgh HOUSTON at St. Louis ARIZONA BALTIMORE	3 6 5 6 2 2	110 87 59 115 25 26	INACTIVE 36.7 14.5 11.8 19.2 122.5 13.0	51 43 36 55 17	0 1 0 0 0	0 1 0 0 2	0 15 0 0 25 0	ACTIVE 15.0 12.5 		0 0 0 0 0
Postseas 1-7	at Houston	5	47	9.4	21	0	0	0	_	_	0

			R	RECEIVING				RUS	SHING		
DATE	OPPONENT	NO	YDS	AVG	LG	TD	ATT	YDS	AVG	LG	TD
	INCINNATI										
9-10 9-16	at Baltimore CLEVELAND	5 7	70 58	14.0 8.3	19 12	0 1	0 0	0	_	_	0 0
9-23	at Washington	9	183	20.3	73t	1	1	11	11.0	11	0
9-30 10-7	at Jacksonville MIAMI	6 9	117 65	19.5 7.2	42 18	1	0 0	0	_	_	0
10-14	at Cleveland	7	135	19.3	57t	2	Ö	0	_	_	0
10-21 10-28	PITTSBURGH — BYE —	1	8	8.0	8t	1	0	0	_	_	0
11-4	DENVER	7	99	14.1	37	1	1	6	6.0	6	0
11-11 11-18	N.Y. GIANTS at Kansas City	7 6	85 91	12.1 15.2	56t 40	1	0 0	0	_	_	0
11-25	OAKLAND	3	111	37.0	48	Ó	2	21	10.5	20	0
12-2 12-9	at San Diego DALLAS	3 9 3	85 44	9.4 14.7	16 17	0	0 0	0	_	_	0
12-13	at Philadelphia	6	57	9.5	13	1	Ô	0	_	_	0
12-23 12-30	at Pittsburgh BALTIMORE	10 2	116 26	11.6 13.0	21 17	0	0 0	0	_	_	0
Postsea	son					-					
1-5	at Houston	5	80	16.0	45	0	0	0	_	_	0
9-8	at Chicago	9	162	18.0	45t	2	0	0	_	<u>_</u>	0
9-16	PITTSBÜRGH	6	41	6.8	10	0	Ô	0	_	_	0
9-22 9-29	GREEN BAY at Cleveland	4 7	46 51	11.5 7.3	20t 16	1 0	0 0	0	_	_	0
10-6	NEW ENGLAND	5	61	12.2	18	Ŏ	Ö	0	_	_	0
10-13 10-20	at Buffalo at Detroit	6	103 155	17.2 25.8	54 82t	1	0	0	_	_	0
10-27	N.Y. JETS	3	115	38.3	53	Ö	Ö	Ö	_	_	0
10-31 11-10	at Miami at Baltimore	11 8	128 151	11.6 18.9	21 51t	0 1	0 0	0	_	_	0
11-17	CLEVELAND	2	7	3.5	4	Ó	Õ	Ö	_	_	Ö
11-24 12-1	— BYE — at San Diego	5	83	16.6	28	1	0	0	_	_	0
12-8	INDIANAPŎLIS	6	72	12.0	22	1	0	0	_	_	0
12-15 12-22	at Pittsburgh MINNESOTA	9 7	93 97	10.3 13.9	19 29t	0 2	0 0	0	_	_	0
12-29	BALTIMORE	4	61	15.3	53t	1	0	Ō	_	_	0
Postsea 1-5	SAN DIEGO	3	34	11.3	14	0	0	0	_	_	0
	INCINNATI									_	
9-7 9-14	at Baltimore ATLANTA	6	131 0	21.8	77t —	1	1 0	5 0	5.0	5 —	0 0
9-21	TENNESSEE	6	102	17.0	29	ŏ	ŏ	Ŏ	_	_	Ŏ
9-28 10-5	— BYE — at New England	5	81	16.2	35	1	0	0	_	_	0
10-12	CAROLINĂ		•	INACTIVE		·	· ·	INA	CTIVE		ŭ
10-19 10-26	at Indianapolis BALTIMORE			INACTIVE INACTIVE					ACTIVE ACTIVE		
11-2	JACKSONVILLE CLEVELAND	3	44	14.7	18t 11	1 0	1	-3	-3.0	-3	0
11-6 11-16	at New Orleans	3 6	23 127	7.7 21.2	38	1	0 0	0 0	_	_	0 0
11-23 11-30	at Houston	12 4	121 57	10.1 14.3	20 20	0	0 0	0	_	_	0
12-7	at Tampa Bay PITTSBURGH	11	224	20.4	81t	1	0	0	_	_	0 0
12-14 12-22	at Cleveland DENVER	5 0	49 0	9.8	13 —	0	0 0	0	_	_	0
12-28	at Pittsburgh	8	82	10.3	 17	0	0	0	_	_	0
Postsea 1-4	son at Indianapolis			INACTIVE				INA	ACTIVE		
	INCINNATI										
9-13	at Oakland	5 3	63	12.6	30	0	0	0	_	_	0
9-20 9-27	SAN DIEGO at Baltimore	10	45 227	15.0 22.7	23 80t	1 2	0 0	0			0
10-4	KANSAS CITY	7	82	11.7	36	0	0	0	_	_	0
10-11 10-18	SEATTLE at Buffalo	6 4	78 36	13.0 9.0	22 12	0	0 0	0	_	_	0
10-25	— BYE —					-		-			
11-1 11-5	at Pittsburgh CLEVELAND	11 4	118 53	10.7 13.3	38 18	1 0	0 0	0	_	_	0
11-16	HOUSTON	5	67	13.4	26	0	0	0	_	_	0
11-22 11-29	at Arizona ST. LOUIS	4 6	79 61	19.8 10.2	42 18t	2	0	0	_	_	0
12-6 12-13	at Cleveland PITTSBURGH	5	128	25.6 22.0	57	1	0	0	_	_	0
12-20	at San Francisco	1	132 37	37.0	66t 37	0	0	0	_	_	0
12-28 1-3	at Denver BALTIMORE	5 4	57 34	11.4	17 12	1	0	0	_	_	0
Postsea	son			8.5		ı		-	_	_	
1-9	PITTSBURGH	5	71	14.2	25t	1	0	0	_	_	0

			Pi	ECEIVING				RHG	SHING		
DATE	OPPONENT	NO	YDS	AVG	LG	TD	ATT	YDS	AVG	LG	TD
	NCINNATI										
9-11 9-18	at N.Y. Jets at Pittsburgh	12 2	180 38	15.0 19.0	54t 21	1 0	0	0 0	_	_	0
9-25	DENVER	8	77	9.6	20	Ö	Ô	Ō	_	_	0
9-29 10-9	MIAMI et Delles	10 4	173 50	17.3	51 22	1 0	0	0 0	_	_	0 0
10-9 10-16	at Dallas at New England	6	88	12.5 14.7	23	0	0	0	_	_	0
10-23	CLEVELAND	8	169	21.1	48t	1	0	0	_	_	0
10-30 11-6	WASHINGTON (London) — BYE —	9	121	13.4	40	0	0	0	_	_	0
11-14	at N.Y. Giants	7	68	9.7	21	1	0	0	_	_	0
11-20 11-27	BUFFALO at Baltimore	0	0	INACTIVE	_	0	0	0 INA	ACTIVE —	_	0
12-4	PHILADELPHIA			INACTIVE				INA	ACTIVE		
12-11 12-18	at Cleveland PITTSBURGH			INACTIVE INACTIVE					ACTIVE ACTIVE		
12-24	at Houston			INACTIVE				INA	ACTIVE		
1-1	BALTIMORE		RESE	RVE / INJURED				RESERV	E / INJURED		
2017 / CI 9-10	NCINNATI BALTIMORE	E	74	14.8	27	0	0	0			0
9-14	HOUSTON	5 5	67	13.4	50	0	0	0	_	=	0
9-24 10-1	at Green Bay	10	111 63	11.1 12.6	20	1	0	0 0	_	_	0
10-1	at Cleveland BUFFALO	5 7	189	27.0	25 77t	1	0	0	_	_	0
10-15	— BYE —	2	44	40.7	40	0	0	0			
10-22 10-29	at Pittsburgh INDIANAPOLIS	3 3	41 27	13.7 9.0	16 14	0 1	0	0	_	_	0 0
11-5	at Jacksonville	1	6	6.0	6	0	0	0	_	_	0
11-12 11-19	at Tennessee at Denver	5 4	115 50	23.0 12.5	70t 18t	1	0	0 0	_	_	0 0
11-26	CLEVELAND	5	66	13.2	18	Ö	Ō	Ō	_	_	0
12-4 12-10	PITTSBURGH CHICAGO	7 5	77 64	11.0 12.8	17 20	2	0	0 0	_	_	0
12-17	at Minnesota	2	30	15.0	16	Ö	Ö	Ō	_	_	0
12-24 12-31	DETROIT at Baltimore	6 2	81 17	13.5 8.5	18 11	0	0	0 0	_	_	0
-	NCINNATI	_		0.0		,		<u> </u>			
9-9	at Indianapolis	6	92	15.3	38t	1	0	Q	_	_	0
9-13 9-23	BALTIMORE at Carolina	6 5 5	69 58	13.8 11.6	32t 31	3 0	0	0 0	_	_	0 0
9-30	at Atlanta	4	78	19.5	38	1	0	0	_	_	0
10-7 10-14	MIAMI PITTSBURGH	6 7	112 85	18.7 21.1	23 23	0	0	0 0	_	_	0
10-21	at Kansas City	7	117	16.7	31	0	0	0	_	_	0
10-28 11-4	TAMPA BAY — BYE —	5	76	15.2	23	1	0	0	_	_	0
11-11	NEW ORLEANS			INACTIVE				INA	ACTIVE		
11-18 11-25	at Baltimore CLEVELAND			INACTIVE INACTIVE					ACTIVE ACTIVE		
12-2	DENVER	1	7	7.0	7	0	0	0	— —	_	0
12-9	at L.A. Chargers		RESE	RVE / INJURED					E / INJURED		
12-16 12-23	OAKLAND at Cleveland			ERVE / INJURED ERVE / INJURED					E / INJURED E / INJURED		
12-30	at Pittsburgh		RESE	RVE / INJURED				RESERV	E / INJURED		
	NCINNATI			INIA OTIVE				15.1.4	OTIVE		
9-8 9-15	at Seattle SAN FRANCISCO			INACTIVE INACTIVE					ACTIVE ACTIVE		
9-22	at Buffalo			INACTIVE				INA	ACTIVE		
9-30 10-6	at Pittsburgh ARIZONA			INACTIVE INACTIVE					ACTIVE ACTIVE		
10-13	at Baltimore			INACTIVE				INA	ACTIVE		
10-20 10-27	JACKSONVILLE L.A. Rams (London)			INACTIVE INACTIVE					ACTIVE ACTIVE		
11-3	— BYE — ` ´										
11-10 11-17	BALTIMORE at Oakland			INACTIVE INACTIVE					ACTIVE ACTIVE		
11-24	PITTSBURGH			INACTIVE				INA	ACTIVE		
12-1 12-8	N.Y. JETS at Cleveland			INACTIVE INACTIVE					ACTIVE ACTIVE		
12-15	NEW ENGLAND			INACTIVE				INA	ACTIVE		
12-22 12-29	at Miami CLEVELAND		RESE	INACTIVE ERVE / INJURED					ACTIVE E / INJURED		
12 20		1	INLOL	/ II 10 OI (LD		'	•	ILOLIN	_ , II 10 OI (LD		

HARRIS, CLARK

Harris enters his 12th season as Bengals' long-snapper, a position in which

he has been a paragon of reliability ... Enters 2020 with no unplayable snaps in

1559 attempts as a Bengal (840 punts, 719 placekicks) ... Handled all 131

Bengals deep snaps in 2019 (75 punts, 56 placekicks) ... At 36 years old, enters

2020 as oldest Bengal on roster (was also the oldest in '18 and '19) ... In 2017,

earned first career Pro Bowl selection, becoming first-ever Bengals long snapper to earn Pro Bowl nod ... Also strong in kick coverage, he has 33 career special

teams tackles ... Played in 117 consecutive Bengals regular-season games (123

including playoffs) after joining team in mid-2009, tied for fifth-most consecutive

games in team history; however, streak was snapped on Nov. 27, 2016 at



Height: 6-5 Weight: 250

College: Rutgers

Experience: 12th-year player in 2020

2019 games-starts: 16-0 Career games-starts: 172-0

Born: 7-10-84

Hometown: Manahawkin. N.J.

Acquired: FA'09

Baltimore (groin injury). Career transactions: Selected by Green Bay in seventh round of 2007 NFL Draft (243rd overall) ... Signed with Packers on 6-20-07 ... Waived by Packers on 9-1-07 ... Signed to Packers practice squad on 9-4-07 ... Released from Packers practice squad on 9-11-07 ... Signed to Detroit practice squad on 11-28-07 ... Signed to Lions roster on 12-31-07 ... Waived by Lions on 5-19-08 ... Re-signed with Lions as free agent on 8-19-08 ... Waived by Lions on 8-31-08 ... Signed to Houston practice squad on 9-17-08 ... Released from Texans practice squad on 9-30-08 ... Re-signed to Texans practice squad on 11-4-08 ... Signed to Texans roster on 12-3-08 ... Waived by Texans on 9-5-09 ... Signed to Texans practice squad on 9-30-09 ... Released from Texans practice squad on 10-6-09 ... Signed with Cincinnati as free agent on 10-13-09 ... Re-signed with Bengals on 3-8-13 ... Signed contract extension with Bengals on 10-16-17 ... Signed contract extension with Bengals on 11-5-18.

2019 highlights: Played all 16 games ... Handled all 131 deep snaps (75 punts, 56 placekicks) without an unplayable delivery.

Previous seasons: 2007—Did not play in regular season, opening with Green Bay practice squad and finishing on Detroit practice squad. 2008— Opened preseason with Detroit, then spent time on Houston's practice squad before being signed to Texans' roster ... Played in Games 13-16 for Houston ... Made NFL debut Dec. 7 at Green Bay and snapped for game-winning FG. 2009—Spent time on Houston's practice squad before signing with Cincinnati ... Played for Bengals in Games 6-16, plus Wild Card playoff, and handled 105 snaps (44 placekicks, 61 punts). 2010—Had no unplayable deliveries for Bengals on 135 snaps (72 punts and 63 placekicks) ... Downed two punts on Dec. 12 at Pittsburgh, including one at Steelers' eight. 2011—Played in all 16 games and in Wild Card playoff, handling all 169 long snaps (94 punts and 75 placekicks) ... Also had a special teams stop in Wild Card game on 1-7-12 at Houston. 2012—Played in all 16 Bengals games, plus Wild Card playoff, with 142 successful snaps (81 punts, 61 placekicks) ... In wins Sept. 30 at Jacksonville and Nov. 18 at Kansas City, delivered tight-angled, accurate snaps on fake punts to upback Cedric Peerman, aiding successful fourth-down

conversions and setting up Bengals TD later in each drive ... On Dec. 2 at San Diego, downed a punt at Chargers four, helping set up field position for fourth-quarter comeback win. 2013-Played in Games 1-16 and in Wild Card playoff, with 155 on-target snaps (78 punts and 77 placekicks) ... On Oct. 20 at Detroit, downed punt at Lions six-yard line late in fourth quarter, helping set up field position for eventual game winning FG. 2014—Played in Games 1-16 and postseason, with 155 successful snaps (81 punts, 74 placekicks) ... Led team with three special teams tackles in Wild Card playoff at Indianapolis ... 2015-Played in Games 1-16 and set career-high in special teams tackles (five) ... Also played in Wild Card playoff ... Two special teams stops in playoff-clinching win Nov. 20 at San Francisco. 2016—Played in 13 games (Games 1-10 and 14-16) ... Inactive for Games 11-13, due to groin injury suffered Nov. 20 vs. Buffalo ... Snapped successfully for 78 punts and 70 placekicks ... Six special teams tackles, including two Jan. 1 vs. Baltimore. 2017—Played in all 16 games ... Delivered all 143 snaps (89 punts, 54 placekicks) without an unplayable delivery ... Recorded four special teams tackles (two solo) ... Was selected to 2017 Pro Bowl by AFC coaching staff (Pittsburgh Steelers coaches). 2018—Plaved in all 16 games ... Handled all 136 deep snaps (72 punts, 64 placekicks) without an unplayable delivery ... Recorded three special teams tackles (one solo).

Pro Bowl participation: Chosen by Pittsburgh Steelers head coach Mike Tomlin as "need" player for 2017 season game at Orlando, becoming first-ever Bengals LS to earn a Pro Bowl nod (the Steelers staff coached the AFC team) ... Had four snaps in the game (one FG and three PATs), including one for the game-winning point in the AFC's 24-23 victory ... Was named one of the AFC's team captains ... During a Pro Bowl practice prior to the game, Harris set a new Guinness World Record for longest recorded snap at 36 yards, eight inches, shattering the previous record of 34 yards by Jase Whitner in Perrysburg, Ohio in 2017.

College: Was standout TE at Rutgers, also handling long-snapping duties ... Was a three-time first-team All-Big East selection ... Played 48 games from 2003-06, with 42 starts ... Finished career ranked sixth in program history in receptions (143) and receiving yards, and tied for seventh in TDs (11) ... Caught a pass in 38 straight games, registering what was third-longest streak in Big East history ... Had five career games of 100 or more receiving yards.

Personal: Hometown is Manahawkin, N.J. ... Attended Southern Regional High School ... Married (wife Jessica) with two sons, Trent and Troy ... Hobbies include video games, golf, basketball and water sports.

NOTE ABOUT NFL EXPERIENCE: Harris did not earn an accrued year of experience toward NFL free agency in 2007 or '08 because he was not on a 53-player roster, a Reserve/Injured list or a Reserve/Physically Unable to Perform list for the required minimum of six games in those seasons.

							CLAR	ΚH	ARR	IS' S'	TATI	STIC	S									
					5	SPEC	IAL TEA	MS			l l	KICKO	FF RE	TUR	RNS			PUNT	RET	URN	S	
YEAR	TEAM	G-S	ST	ΑT	TT	FF	FR-YDS	BP	BFG	BXP	NO	YDS	AVG	FC	LG	TD	NO	YDS	AVG	FC	LG	TD
2007	Green Bay Detroit	0-0 0-0					NOT PLAY						NOT P						NOT P NOT P			
2008 2009	Houston Houston	4-0 0-0	0	0	0	0 DID	0-0 NOT PLAY	* 0	0	0	-	DII	O NOT P	_ LAY*	-	_	_	— DID	— NOT P	LAY*	_	_
	Cincinnati	11-0	1	0	1	0	0-0	0	0	0	-	_	_	_	_	_	-	_	_	_	_	_
2010	Cincinnati	16-0	3	0	3	0	0-0	0	0	0	-	_	_	_	_	_	-	_	_	_	_	_
2011	Cincinnati	16-0	2	1	3	Ü	0-0	0	0	0	_	_	_	_	_	_	-	_	_	_	_	_
2012	Cincinnati	16-0	4	0	4	0	0-0	0	0	0	_	_	_	_	_	_	-	_	_	_	_	_
2013	Cincinnati	16-0	1 1	2	3	0	0-0	0	0	0	_	_	_	_	_	_	-	_	_	_	_	_
2014	Cincinnati	16-0	1 1	0	1	0	0-0	0	0	0	_	_	_	_	_	_	-	_	_	_	_	_
2015	Cincinnati	16-0	4	1	5	0	0-0	0	0	0	_	_	_	_	_	_	-	_	_	_	_	_
2016	Cincinnati	13-0	3	3	6	0	0-0	0	0	0	_	_	_	_	_	_	l –	_	_	_	_	_
2017	Cincinnati	16-0	2	2	4	0	0-0	0	0	0	I —	_	_	_	_	_	l –	_	_	_	_	_
2018	Cincinnati	16-0	1	2	3	0	0-0	0	0	0	_	_	_	_	_	_	l –	_	_	_	_	_
2019	Cincinnati	16-0	0	0	0	0	0-0	0	0	0	_	_	_	_	_	_	-	_	_	_	_	_
HOU. TO	OTALS	4-0	0	0	0	0	0-0	0	0	0	_	_	_	_	_	_	l –	_	_	_	_	
CIN. TO	TALS	168-0	22	11	33	0	0-0	0	0	0	_	_	_	_	_	_	-	_	_	_	_	_
CAREE	₹	172-0	22	11	33	0	0-0	0	0	0	_	_	_	_	_	_	-	_	_	_	_	

								Р	OST	SEAS	ON											
						SPEC	IAL TEA	MS			ŀ	KICKO)FF R	ETU	RNS	;		PUNT	RET	URN	IS	
YEAR	TEAM	G-S	ST	ΑT	TT	FF	FR-YDS	BP	BFG	BXP	NO	YDS	AVG	FC	LG	TD	NO	YDS	AVG	FC	LG	TD
2009	Cincinnati	1-0	0	0	0	0	0-0	0	0	0	_	_	_	_	_	_	_	_	_	_	_	_
2011	Cincinnati	1-0	1	0	1	0	0-0	0	0	0	_	_	_	_	_	_	_	_	_	_	_	_
2012	Cincinnati	1-0	1	0	1	0	0-0	0	0	0	_	_	_	_	_	_	_	_	_	_	_	_
2013	Cincinnati	1-0	0	0	0	0	0-0	0	0	0	_	_	_	_	_	_	_	_	_	_	_	_
2014	Cincinnati	1-0	1	2	3	0	0-0	0	0	0	_	_	_	_	_	_	_	_	_	_	_	_
2015	Cincinnati	1-0	0	0	0	0	0-0	0	0	0	-	_	_	_	_	_	l –	_	_	_	_	_
CAREE	२	6-0	3	2	5	0	0-0	0	0	0	_	_	_	_	_	_	_	_	_	_	_	

^{*} NOTE: Harris was on the practice squad for one regular-season game with Green Bay and five regular-season games with Detroit in 2007. In 2009, he was on the practice squad for one regular-season game with Houston.

OT #68



HART, BOBBY Height: 6-5

Weight: 310

College: Florida State

Experience: 6th-year player in 2020

2019 games-starts: 16-16 Career games-starts: 65-53

Born: 8-21-94

Hometown: Fort Lauderdale, Fla.

Acquired: FA'18

Hart in 2020 enters his third season in Cincinnati, after starting all 32 possible games at ROT over his first two Bengals seasons ... Was one of just four Bengals to start all 16 games in 2019, and saw action on 98.9 percent (1086 of 1098) of Cincinnati's offensive snaps, the second-highest percentage on the team ... Has blocked for 1000-yard rushing seasons by HB Joe Mixon in both of his years with the team — 1137 yards in 2019, and AFC-best 1168 yards in '18 ... Joined Cincinnati as a free agent in February 2018, after spending the previous three seasons with the N.Y. Giants ... Originally a seventh-round draft pick of the Giants out of Florida State in 2015 ... Enters 2020 having played in 65 career games, with 53 starts.

Career transactions: Selected by N.Y. Giants in seventh round of 2015 NFL Draft (226th overall) ... Signed with Giants on 5-8-15 ... Waived (injured) by Giants on 12-30-17 ... Cleared waivers and reverted to Giants Reserve/Injured list on 2-5-18 ... Waived (after being activated from Reserve/Injured) by Giants on 2-9-18 ... Signed with Cincinnati as free agent on 2-14-18 ... Re-signed with Bengals on 3-12-19.

2019 highlights: One of four Bengals to start all 16 games (all at ROT) ... Played 98.9 percent (1086 of 1098) of Cincinnati's offensive snaps, the second-highest percentage on the team ... Aided in blocking effort that guided HB Joe Mixon to his second consecutive 1000-yard rushing season (1137), while also scoring five rushing touchdowns ... Aided in blocking effort for four 100-yard rushing games by Mixon ... Part of blocking effort that helped Mixon reach 100 yards from scrimmage (93 yards rushing, 16 yards receiving) in Game 5 vs. Arizona ... Paved way for 114 rushing yards by Mixon in Game 9 vs. Baltimore ... In Game 13 at Cleveland, blocked for Mixon's 186 yards from scrimmage, the most by a Bengal since 2016; Mixon rushed for 146 yards and a TD on 23 carries (6.3) against the Browns ... Aided blocking effort in Game 14 vs. New England that helped Mixon produce 136 rushing yards on 25 carries ... In Game 16 vs. Cleveland, paved way for Mixon's career-high 162 rushing yards and two touchdowns.

Previous seasons: 2015—Played in nine games as a rookie, with one start ... Inactive for seven games ... Made NFL debut on Sept. 25 vs. Washington, seeing time on special teams ... Made first career start, at ROT, on Oct. 6 vs. N.Y. Jets. 2016—Played in 14 games, with 13 starts ... Also played in NFC Wild Card Game at Green Bay ... After not playing in first two games, started 13 straight games at ROT ... Part of Giants' blocking effort that allowed just 22 regular-season sacks (second fewest in NFL). 2017—Played in 10 games, with seven starts for the Giants ... Inactive for two games, and active-DNP for three ... Waived (injured) by Giants the day before the season finale ... As a matter of procedure, he did not clear waivers until the day after the Super Bowl, and once he did, he reverted to the Giants' Reserve/Injured list on Feb. 5 ... He again was waived by the Giants on Feb. 9 after being activated from RI. 2018—Started all 16 games at ROT ... Contributed to blocking effort for HB Joe

Mixon, who rushed for AFC-best 1168 yards and became the first Bengal to rush for 1000 yards since Jeremy Hill in 2014 ... Aided blocking effort for four 100-yard rushing games by Mixon ... On Sept. 13 vs. Baltimore, supported blocking effort for offense that scored 28 first-half points and totaled 373 net yards ... On Sept. 30 at Atlanta, aided offense's season-high 407 net yards, including 337 yards passing from QB Andy Dalton ... On Nov. 25 vs. Cleveland, supported season-high 155 yards from scrimmage for Mixon ... Assisted offense in controlling season-high time of possession (33:19) on Dec. 16 vs. Oakland, and supported Mixon's season-high 129 rushing yards.

College: Played four seasons (2011-14) at Florida State ... Three-year starter ... Started 37 career games, including 28 consecutive at ROT from 2013-14 ... Started all 14 games at ROT as a senior in 2014, helping the Seminoles to College Football Playoff appearance ... Started all 14 games at ROT for 2013 Seminoles team that won National Championship, and blocked for Heisman-Trophy-winning QB Jameis Winston ... Thrust into lineup as 17-year old true freshman in 2011 (turned 17 in preseason camp), due to injuries along line, and started season's final nine games.

Personal: Hometown is Lauderhill, Fla. ... Attended St. Thomas Aquinas High School in Fort Lauderdale ... As a senior in 2010, helped lead team to Florida Class 5A State Championship and No. 3 national ranking ... High school teammate of Bengals HB Giovani Bernard ... Played in 2011 Under Armour All-American Game ... Also participated in high school wrestling and basketball ... Sports Management major at Florida State ... Has established the Hart of Greatness Foundation, which identifies greatness in and then benefits children and young adults through educational, leadership, character and sports programs.

	BOBBY HART'S	STATISTICS	
	GAMES-S'	TARTS	
YEAR	TEAM	GAMES	STARTS
2015	N.Y. Giants	9	1
2016	N.Y. Giants	14	13
2017	N.Y. Giants	10	7
2018	Cincinnati		16
2019	Cincinnati	16	16
NYG TO	TALS	33	21
CIN. TOT	ΓALS	32	32
CAREER	2	65	53

	PUSISE	ASUN	
	GAMES-S	TARTS	
YEAR	TEAM	GAMES	STARTS
2016	N.Y. Giants	1	0
CAREER		1	0

DOSTSEASON

HENDERSON, TRAYVON



Height: 6-0 Weight: 205 College: Hawaii

Experience: 2nd-year player in 2020

2019 games-starts: 4-0 Career games-starts: 4-0

Born: 8-15-95

Hometown: Sacramento, Calif.

Acquired: CFA'18

A 2018 college free agent signee of the Bengals, Henderson began last season on Cincinnati's practice squad before joining the active roster and playing in final four games ... Contributor on special teams over final four contests. playing 64 snaps and logging one special teams tackle ... Saw limited time on defense, with just three snaps in his four games (no statistics) ... As rookie in 2018, had strong preseason and was in mix for roster spot, but suffered right knee injury (torn ACL) on run back after INT in fourth quarter of preseason finale.

Career transactions: Signed with Cincinnati as college free agent on 5-11-18 ... Waived by Bengals on 8-31-19 ... Signed to Bengals practice squad on 9-1-19 ... Signed to Bengals roster on 12-7-19.

2019 highlights: Played in four games, and had one special teams tackle ... Played in all four preseason games for the Bengals, then was waived on final cuts and signed to the practice squad ... Spent Games 1-14 on the practice squad, before being promoted to the active roster on Dec. 7 ... Made NFL regular-season debut in Game 13 at Cleveland (no statistics) ... Made special teams tackle in Game 14 vs. New England.

Previous seasons: 2018—Played in all four preseason games, with a start in preseason Game 4 ... Suffered torn ACL in right knee after making an

INT in the fourth quarter of preseason finale vs. Indianapolis ... Placed on Reserve/Injured list on Sept. 1 ... Preseason totals of 11 tackles, including a sack, along with an INT, two PDs and a special teams tackle.

College: Spent five seasons (2013-17) at Hawaii, including a redshirt year in '15 when his season ended due to injury after two games ... Played in 49 games, with 38 starts, with career totals of 237 tackles, including 18 for losses and 5.0 sacks, 22 passes defensed, nine INTs, a FF and two FRs ... Team captain as a senior in 2017, and recorded 55 tackles, including four for losses and two sacks, with one INT, one FF and three pass breakups.

Personal: Hometown is Sacramento, Calif. ... Attended Grant Union High School in Sacramento ... As a senior, totaled 113 tackles and four INTs in 10 games, and on offense caught 39 passes for 673 yards and eight TDs ... Sociology major at Hawaii ... First name is pronounced "TRAY-vahn."

NOTE ABOUT NFL EXPERIENCE: Henderson did not earn an accrued year of experience toward NFL free agency in 2019 because he was not on a 53-player roster, a Reserve/Injured list or a Reserve/Physically Unable to Perform list for the required minimum of six games.

	•					•			•	•							U					
						TRAY	10V	N HE	111	DERS	ON'S	ST	ATIS	TIC	S							
						DE	FENS	E				- II	NTERC	EPT	ONS	;		S	COR	ING		
YEAR	TEAM	G-S		ST	AT	TT	SKS- YDS	PD	FF	FR- YDS		NO	YDS	AVG	LG	TD	TI		D- Rt	TD- FRRt	s	PTS
2018	Cincinnati	0-0		_	_	DID N	IOT PLA	4Y*	^	0.0			DID NO	OT PLA	Y*			DII	TON C	PLAY*		
2019	Cincinnati	4-0		U	0	U	0-0	U	U	0-0		_	_	_	_		_			_	_	_
CAREER	}	0-0		0	0	0	0-0	0	0	0-0		_	_	_	_	_	-	-	_	_	_	_
					SPEC	CIAL TI	EAMS	;				KICK	OFF F	RETU	RNS			PUNT	RET	URN	S	
YEAR	TEAM	ST	ΑT	TT	FF	FR-YD	S BP	BF	G	ВХР	NO	YDS	AVG	FC	LG	TD	NO	YDS	AVG	FC	LG	TD
2019	Cincinnati	0	1	1	0	0-	-0 0)	0	0	_	_	_	_	_	_	_	_	_	_	_	_
CAREER	}	0	1	1	0	0-	-0 0)	0	0		_	_	_	_	_	_	_	_	_	_	

NOTE: Henderson was on the Reserve/Injured list for 16 regular-season games with Cincinnati in 2018.

HIGGINS, TEE





Height: 6-4 Weight: 216

College: Clemson

Experience: Rookie in 2020

2019 games-starts: 0-0 Career games-starts: 0-0

Born: 1-18-99

Hometown: Oak Ridge, Tenn.

Acquired: D2'20

A rookie second-round pick out of Clemson, Higgins is considered a big, physical WR with unique playmaking ability and nose for the end zone ... Played in 43 games in just three seasons at Clemson, and compiled 135 receptions for 2448 yards ... His 27 career receiving TDs are tied with DeAndre Hopkins and Sammy Watkins for most in school history ... First player in school history with double-digit TD receptions in consecutive seasons ... Also an accomplished prep basketball player who was known for highlight-reel dunks, and was finalist for Tennessee's Mr. Basketball award as junior ... Has said he models his game as a WR after A.J. Green, who he lists as his favorite NFL player growing up.

Career transactions: Selected by Cincinnati in second round of 2020 NFL Draft (33rd overall).

Head coach Zac Taylor says: "He has excellent hands and a great catch radius. In talking with their staff (at Clemson), the consistency is there every single day with him — not just from game to game, but from practice to practice. He's going to score points down the field. If the ball is in the air, it's his. And he's got that mentality where if he catches a ball on that short to intermediate stuff, he doesn't think he's going down — he's going to score. That's a trait that's hard to coach."

College highlights: Spent three seasons (2017-19) at Clemson ... Played in 43 career games, and compiled 135 receptions for 2448 yards and 27 TDs ... Receiving TDs total tied for most in school history with DeAndre Hopkins and Sammy Watkins ... First player in school history with double-digit TD receptions in consecutive seasons. **2019**—Started all 15 games ... Totaled 59 catches for team-high 1167 yards and 13 TDs, en route to first-team All-ACC honors ... Helped Clemson to 14-1 record and a berth in National Championship Game ... Gained 170 yards on seven receptions — all in the first half — at Syracuse ... Six receptions for 129 yards, including game-winning 38-yard TD, in dramatic win at North Carolina ... Tied school record with three TD catches vs. Wake Forest ... Caught three passes for 101 yards and two TDs at South

Carolina ... Named MVP of ACC Championship Game after catching nine passes for 182 yards and three TDs (tied school record) in win over Virginia ... Logged three catches for 52 yards in National Championship Game vs. LSU, and had a 36-yard rushing TD that was the lone rushing attempt of his career. 2018— Started all 15 games ... Totaled team-high 59 catches for 936 yards and teamhigh 12 TDs, en route to second-team All-ACC honors (AP) ... Helped Clemson to perfect 15-0 record and a National Championship ... Named ACC Receiver of the Week for performance at Texas A&M, after catching three passes for 123 yards, including a 64-yard TD ... Gained 53 yards on four receptions vs. Syracuse, including a critical catch from backup QB Chase Brice on fourth and six on Clemson's game-winning drive ... Caught eight passes for 119 yards vs. N.C. State, including a 46-yard TD ... Caught six passes for 62 yards and two TDs at Florida State ... Named ACC Receiver of the Week for performance against South Carolina, which included six catches for 142 yards and a TD ... Caught two TDs in ACC Championship Game vs. Pitt ... Four catches for 53 yards in CFB semifinal vs. Notre Dame, including one-handed, highlight-reel TD grab Caught three passes for 81 yards and a TD in National Championship win over Alabama. 2017-Played in 13 games as a freshman, and caught 17 passes for 345 yards (20.3 yards per catch) and two TDs.

High school: Attended Oak Ridge (Tenn.) High School ... As a senior, caught 68 passes for 1044 yards and 18 TDs, and added three scores on punt returns and another on an INT return ... Won Tennessee's Mr. Football award for the AAAAA level as both a junior and senior, and was considered one of the top WR prospects in the country ... Played in 2017 Under Armour All-American Game ... Also an outstanding prep basketball player, he averaged 15 points and 6.6 rebounds per game as a junior and was a finalist for Tennessee's Mr. Basketball award.

Personal: Hometown is Oak Ridge, Tenn. (outside Knoxville) ... Sports communication major at Clemson ... Counted A.J. Green as his favorite NFL player growing up, and says he modeled his game after Green.





Height: 6-3 Weight: 316 College: Texas

Experience: 5th-year player in 2020

2019 games-starts: 16-16 Career games-starts: 46-37

Born: 7-6-92

Hometown: Houston, Texas

Acquired: CFA'14

Slotted as a reserve OL entering 2019 training camp, Hopkins won Cincinnati's No. 1 C job with strong preseason and went on to start all 16 games ... Considered among Bengals' top performers on OL in 2019, and his strong play earned him a contract extension in December that keeps him in Cincinnati through '22 ... Missed just one play in 2019, good for a team-high 99.9 percent of offensive snaps ... Originally a Bengals college free agent signee in 2014, he battled injuries and bounced between the Bengals' roster and practice squad his first three seasons (2014-16) ... Served as Cincinnati's No. 1 RG in 2017, then served as a key reserve in '18 and started nine games at three different positions as an injury replacement ... Has played in 46 career games (37 starts) entering 2020, and has started multiple games at all three interior OL positions.

Career transactions: Signed with Cincinnati as college free agent on 5-12-14 ... Waived by Bengals on 9-5-15 ... Signed to Bengals practice squad on 9-6-15 ... Signed to Bengals roster on 1-11-16 ... Waived by Bengals on 9-3-16 ... Re-signed with Bengals on 9-4-16 ... Waived by Bengals on 9-15-16 ... Signed to Bengals practice squad on 9-16-16 ... Signed to Bengals roster on 12-31-16 ... Re-signed with Bengals as restricted free agent on 4-4-19 ... Signed contract extension with Bengals on 12-28-19.

2019 highlights: Entered training camp slotted as a reserve OL, but won Bengals' No. 1 C job with a strong preseason and went on to start all 16 games at C ... Missed just one snap all season, good for a team-high 99.9 percent of offensive snaps ... Aided in blocking effort that helped HB Joe Mixon to his second consecutive 1000-yard rushing season (1137), while also scoring five rushing touchdowns ... Played all 75 offensive snaps in Game 1 at Seattle, and aided blocking effort that helped QB Andy Dalton to career-high 418 passing yards ... Helped Mixon reach 100 yards from scrimmage (109) in Game 5 vs. Arizona ... In Game 9 vs. Baltimore, aided in the blocking effort for Mixon's 114 rushing yards ... In Game 13 at Cleveland, paved way for Mixon's 186 yards from scrimmage, including a career-high 146 yards on 23 carries (6.3 average) and a TD ... Helped a run-heavy Bengals offense in Game 14 vs. New England, when Mixon rushed 25 times for 136 yards ... In Game 16 vs. Cleveland, contributed to blocking effort that sprung Mixon for career-high 162 rushing yards and two TDs.

Previous seasons: 2014—Played in three preseason games, with one start at LG ... Suffered leg injury Aug. 24 at Arizona ... Placed on Reserve/Injured list Aug. 30. 2015—Missed first two preseason games with leg injury, but played in the last two ... On practice squad for Games 1-16 and Wild Card playoff. 2016—Inactive Sept. 11 at N.Y. Jets ... On practice squad for Games 2-15 ... Re-signed to roster prior to season finale and made NFL debut Jan. 1 vs. Baltimore, playing 10 snaps on offense and five on special teams ... Played all four preseason games, with start at LOT in Game 4. 2017—Played in 13 games, with 12 starts at RG ... Inactive Games 2-4 with a knee injury ... Served as Cincinnati's No. 1 RG, after entering season with just one game of prior NFL experience ... Assisted offense in controlling season-high time of possession (35:02) Oct. 1 at Cleveland ... On Oct. 8 vs. Buffalo, aided offense's season-high 388 net yards and QB Andy Dalton's season-high 328 yards passing ... On Nov. 26 vs. Cleveland, supported first career 100-yard rushing game for HB Joe Mixon (23-114) and team's highest net rushing total of season (152 yards) ... On Dec. 24 vs. Detroit, blocked for HB Giovani Bernard's seasonhigh 116 yards rushing and team's season-high 28 first downs. 2018—Played in 16 games, with nine starts ... Served as a key reserve on the OL, and ended up starting games at all three interior OL positions; Started at C for injured starter Billy Price in Games 3-8, started at RG in Game 9, and started at LG in Games 12-13 ... Contributed to blocking effort for HB Joe Mixon, who rushed for AFC-best 1168 yards and became the first Bengal to rush for 1000 yards since Jeremy Hill in 2014 ... On Sept. 13 vs. Baltimore, entered game at C in first quarter as replacement for injured starter Billy Price, and supported blocking effort for offense that scored 28 first-half points and totaled 373 net yards ... On Sept. 30 at Atlanta, aided offense's season-high 407 net yards, including 337 yards passing from QB Andy Dalton.

College: Played four seasons (2010-13) at Texas, appearing in 50 games with 42 starts (28 starts at LG, 14 at ROT) ... Two-time All-Big 12 selection, and earned first-team honors at G in 2013 from Associated Press, Sporting News and ESPN.com ... Started all 13 games in 2013 (12 at LG, one at ROT), and helped offense average 196.2 yards rushing yards per game while allowing just 16 sacks ... Started all 13 games at ROT as a sophomore and helped offense average 202.6 rushing yards and 392.5 yards total offense.

Personal: Hometown is Houston, Texas ... Attended North Shore High School, where he was All-American, all-state, all-area and two-time first-team all-district as a senior ... 2011 Academic All-Big 12 first team selection and named to Big 12 Commissioner's Honor Roll (Spring 2011) ... Plays saxophone and clarinet ... Other hobbies include playing Xbox ... Has served as a substitute teacher in Cincinnati during the offseason, teaching math and science in grades 5-8 ... Has performed community service with Maslow's Army (homeless relief), and serves on the organization's board ... Biology major at Texas.

NOTE ABOUT NFL EXPERIENCE: Hopkins did not earn an accrued year of experience toward NFL free agency in 2015 or '16 because he was not on a 53-player roster, a Reserve/Injured list or a Reserve/Physically Unable to Perform list for the required minimum of six games in those seasons.

	TREY HO	PKINS' STATISTICS	
	G	AMES-STARTS	
YEAR	TEAM	GAMES	STARTS
2014	Cincinnati]*	OID NOT PLAY
2015	Cincinnati	*[OID NOT PLAY
2016	Cincinnati		0
2017	Cincinnati	13	12
2018	Cincinnati	16	9
2019	Cincinnati	16	16
CAREER		46	37

	PO	STSEASON	
	GA	MES-STARTS	
YEAR	TEAM	GAMES	STARTS
2014	Cincinnati	*DID	NOT PLAY
2015	Cincinnati	*DID	NOT PLAY
CARFER		0	0

NOTE: Hopkins was on the Reserve/Injured list for 16 regular-season games and one postseason game with Cincinnati in 2014. In 2015, he was on the practice squad for 16 regular-season games and one postseason with Cincinnati.

HUBBARD, SAM



Height: 6-5 Weight: 265

College: Ohio State

Experience: 3rd-year player in 2020

2019 games-starts: 15-15 Career games-starts: 31-15

Born: 6-29-95

Hometown: Cincinnati, Ohio

Acquired: D3a'18

Cincinnati native (Archbishop Moeller High School) and 2018 Bengals thirdround draft pick enters his second season as a full-time starter at RDE ...
Ranked second on team in sacks (8.5) in 2019, led the defensive line in tackles
(76), and also had three PDs and a FF ... Has played primarily DE throughout his
career, but has also seen action at DT in nickel packages ... Enters 2020 with
three career multi-sack games ... Logged six sacks (third on team) as a rookie in
2018, and made one of season's top defensive plays when he returned a fumble
for a TD late in the fourth quarter to seal a win vs. Miami ... Played safety in high
school, where he helped Moeller to back-to-back state titles as a junior and
senior, before switching to DE at Ohio State.

Career transactions: Selected by Cincinnati in third round of 2018 NFL Draft (77th overall) ... Signed with Bengals on 6-21-18.

2019 highlights: Started 15 games at RDE ... Missed Game 13 at Cleveland due to knee injury ... Led defensive line in tackles (76), and ranked second on team in sacks (8.5) ... Also had three PDs and a FF ... Recorded two sacks of Russell Wilson for a combined 16 yards in season opener at Seattle, and recorded a team-high 10 tackles ... Had seven tackles (third on team) in Game 3 at Buffalo, and added a FF of Bills RB T.J. Yeldon (Bengals recovered) ... In Game 11 against Pittsburgh, chased down Steelers QB Devlin Hodges for a one-vard sack that helped force a Pittsburgh punt two plays later ... In Game 12 vs. the N.Y. Jets, sacked QB Sam Darnold on third down and forced a Jets punt ... In Game 14 against New England, Hubbard brought down Tom Brady for a five-yard loss on a third down, forcing a Patriots punt ... In Game 15 at Miami, grounded a fleeing Ryan Fitzpatrick in overtime to force a Dolphins punt ... Recorded six tackles and 1.5 sacks in season finale vs. Cleveland, and was part of defensive effort that held Browns RB Nick Chubb, who entered the game as the NFL's leading rusher (5.0 yards per carry, 99.6 yards per game), to just a 3.2-yard average and 41 total rushing yards.

Previous seasons: 2018—Played in all 16 games, and totaled six sacks (third on team), a FF and a FR ... Played primarily as a rotational

defensive lineman, seeing action on 508 of 1129 possible defensive snaps (45 percent) ... Primary position was DE, but also saw snaps at DT in nickel packages ... Also served as lead-blocker in goal-line situations, and helped HB Joe Mixon to one-yard TD runs in both Game 1 at Indianapolis and Game 10 at Baltimore ... Logged first career sack on Sept. 13 vs. Baltimore, downing QB Joe Flacco ... On Oct. 7 vs. Miami, recovered a Ryan Tannehill fumble (forced by DE Carlos Dunlap) late in the fourth quarter and returned it 19 yards for a TD, putting the Bengals ahead by two scores and sealing a win ... On Oct. 28 vs. Tampa Bay, sacked Buccaneers QB Jameis Winston on a third-and-14 to force a punt ... On Dec. 2 vs. Denver, sacked Broncos QB Case Keenum to force a fourth down, which resulted in a missed FG ... On Dec. 16 vs. Oakland, had two sacks of Raiders QB Derek Carr, including a strip sack (recovered by Dunlap).

College: Spent four years (2014-17) at Ohio State, with a redshirt season during the Buckeyes' national championship run in '14 ... Played in 40 career games (22 starts), and totaled 116 tackles, including 29.5 tackles for losses and 17 sacks (15th in school history), as well as one INT, three pass breakups, three FFs and two FRs ... Helped OSU to a combined record of 35-5 during his three seasons of action ... Also an accomplished student at OSU, he was a first-team Academic All-American (2016), three-time Academic All-Big Ten honoree ('15-17), and three-time OSU Scholar Athlete ('14-16).

Personal: Hometown is Cincinnati ... Attended Archbishop Moeller High School in Cincinnati ... Played safety for Crusaders, and helped team to state titles in junior (2012) and senior ('13) seasons ... Earned first-team Division I all-state honors (AP) as safety in 2013 ... Also standout lacrosse player at Moeller and was committed to play collegiately at Notre Dame, before ultimately opting for football scholarship at Ohio State ... Originally noticed by OSU head coach Urban Meyer while playing dodgeball in gym class ... Interned with then-Buckeye and current Bengals QB Joe Burrow at Goldman Sachs in New York City during summer of 2016; also interned with JPMorgan Chase in spring of '17 ... Held spring football camp for kids at Moeller to benefit Freestore Foodbank ... Graduated from Ohio State with degree in finance; minored in history.

						SAM H	IUB	BAR	RD'S S	TATI	STICS	5							
						DEFENSE					INTER	CEPT	IONS	;		SCO	RING		
YEAR	TEAM	G-S	ST	AT	TT	SKS-YDS	PD	FF	FR- YDS	NO	YDS	AVG	LG	TD	TD	TD- IntRt	TD- FRRt	s	PTS
2018	Cincinnati	16-0	27	12	39	6-37	2	1	1-19	_	_	_	_	_	1	0	1	0	6
2019	Cincinnati	15-15	46	30	76	8.5-56.5	3	1	0-0	_	_	_	_	_	0	0	0	0	0
CAREE	₹	31-15	73	42	115	14.5-93.5	5	2	1-19	_	_	_	_		1	0	1	0	6

					2019 GA	ME-BY-	GAM	E						
					DEF	ENSE				П	NTERC	EPTIO	NS	
DATE	OPPONENT	ST	AT	TT	SKS-YDS	INT-YDS	PD	FF	FR-YDS	NO	YDS	AVG	LG	TD
9-8	at Seattle	6	4	10	2-16	0-0	0	0	0-0	_	_	_	_	_
9-15	SAN FRANCISCO	2	3	5	0-0	0-0	0	0	0-0	l –	_	_	_	_
9-22	at Buffalo	5	2	7	0-0	0-0	0	1	0-0	l –	_	_	_	_
9-30	at Pittsburgh	2	3	5	0-0	0-0	0	0	0-0	l –	_	_	_	_
10-6	ARIZONA	2	3	5	1-5	0-0	0	0	0-0	_	_	_	_	_
10-13	at Baltimore	4	1	5	0-0	0-0	0	0	0-0	_	_	_	_	_
10-20	JACKSONVILLE	4	1	5	0-0	0-0	2	0	0-0	_	_	_	_	_
10-27	L.A. Rams (London)	1	1	2	0-0	0-0	0	0	0-0	_	_	_	_	_
11-3	— BYE —													
11-10	BALTIMORE	1	1	2	0-0	0-0	0	0	0-0	_	_	_	_	_
11-17	at Oakland	3	0	3	0-0	0-0	0	0	0-0	_	_	_	_	_
11-24	PITTSBURGH	4	2	6	1-1	0-0	1	0	0-0	_	_	_	_	_
12-1	N.Y. JETS	4	1	5	1-10	0-0	0	0	0-0	_	_	_	_	_
12-8	at Cleveland					CTIVE					INAC	CTIVE		
12-15	NEW ENGLAND	1	2	3	1-5	0-0	0	0	0-0	_	_	_	_	_
12-22	at Miami	4	3	7	1-10	0-0	0	0	0-0	_	_	_	_	_
12-29	CLEVELAND	3	3	6	1.5-9.5	0-0	0	0	0-0	-	_	_	_	_
TOTAL S		46	30	76	8 5-56 5	0-0	3	1	0-0	_	_	_	_	

HUBER, KEVIN



Height: 6-1 Weight: 210

College: Cincinnati

Experience: 12th-year player in 2020

2019 games-starts: 16-0 Career games-starts: 174-0

Born: 7-16-85

Hometown: Cincinnati, Ohio

Acquired: D5'09

Cincinnati native and the Bengals' longest-tenured player (12th season), Huber in 2020 is coming off of one of his most productive years as a pro ... Posted a career-high and Bengals-record 42.11-yard net average in 2019, and had 30 inside-20 kicks to just five touchbacks ... Has played in 178 of 180 possible games (including postseason) since joining Cincinnati as a fifth-round draft pick in 2009 ... Stands as Bengals' career leader in every significant punting category, including punts (843), punting yards (38,012), gross average (45.09), net average (40.0) and inside-20 punts (296) ... Also shares franchise record for longest punt (75) ... Owns Bengals' best career ratio for inside-20s to touchbacks (4.4-to-1, 296-67) ... Particularly adept at pinning opponents deep in their own territory, he owns the top five seasons in team history for most inside-20 kicks ... In 2014, he was an initial-ballot Pro Bowl selection after re-setting season records he already held for gross and net averages ... Has also been reliable holder on placekicks for his entire Bengals career.

Career transactions: Selected by Cincinnati in fifth round of 2009 NFL Draft (142nd overall) ... Signed with Bengals on 7-16-09 ... Re-signed with Bengals on 3-8-13 ... Re-signed with Bengals as unrestricted free agent on 3-15-18.

2019 highlights: Played in all 16 games ... Punted 75 times for 3394 yards (45.3 average), with 30 inside-20 kicks to just five touchbacks ... His net average (42.11) was a career-best and Bengals record ... Averaged 44.3 yards per punt in Game 1 at Seattle, including a 50-yard boot that pinned the Seahawks' offense at their own six-yard line ... Averaged 49.0 yards on three punts in Game 5 vs. Arizona, including a season-long 63-yarder ... Had a season-high four inside-20 kicks and no touchbacks in Game 11 vs. Pittsburgh Averaged a career-best 55.7 yards on three punts in season finale vs. Cleveland, tied for the second-best single-game average in Bengals history; also averaged season-best 46.0-yard net average vs. Cleveland.

Previous seasons: 2009—First kicking specialist taken in 2009 draft ... Was only the second player drafted by the Bengals who grew up in Cincinnati and attended both high school and college in the Queen City (attended McNicholas High School and the University of Cincinnati); the first such player was RB Clem Turner, a 1969 fourth-round draftee who went to Woodward High and then UC (Turner played for the Bengals only in '69, and he also played for Denver from '70-72') ... Rookie's 43.2-yard gross average tied Bengals' secondbest since 1999 ... Had 36.3 net average, and in 10 previous seasons, only once did a Bengals punter better that mark ... Had 24 inside-20 kicks and only 10 touchbacks ... Made regular-season debut Sept. 13 vs. Denver, averaging 39.7 vards on seven punts, with season-best five inside-20 ... Had two key punts in second half of Sept. 20 win at Green Bay, a 48-yarder that went out of bounds at Green Bay four and a 56-yarder to Packers 26. 2010—Averaged 42.1 yards per punt (38.2 net), with 28 inside-20s and six touchbacks ... Had only one touchback in last 11 games ... Helped Bengals control field position all day in win Sept. 26 at Carolina, as five of his six punts were downed inside-20 (tied career high), including three inside the five ... All three punts on Oct. 3 at Cleveland were inside-20s ... On Nov. 8 vs. Pittsburgh, had punt downed at Steelers' one but also suffered only career blocked punt, due to protection breakdown. 2011— Averaged 44.2 yards on career-high 91 punts, and 39.2 net was second-best for a Bengals season at that time ... Played all 16 games and in Wild Card playoff ... His 4023 total punting yards set a new Bengals record at the time, surpassing Lee Johnson's 3954 in 1993 ... Had punt downed at two-yard line Oct. 9 at Jacksonville, helping set up field position for offense's game-winning TD drive ... Averaged 45.3 yards on seven punts in key win Dec. 4 at Pittsburgh, along with season-best four inside-20s and no touchbacks. 2012-Led NFL in punts downed inside five-yard line (11) ... Averaged 46.6 gross yards and 42.0 net on 76 punts, both averages Bengals records at the time ... Had 33 inside-20 kicks and just seven touchbacks, and his plus-26 differential ranked tied for sixth in NFL ... In Bengals' playoff-clinching win Dec. 23 at Pittsburgh, averaged 52.7 yards on six punts (48.3 net), and his four inside-20s included one out of bounds at Steelers two ... In Wild Card playoff at Houston, averaged 46.6 yards on five

kicks (43.8 net), with three inside-20s and no touchbacks. 2013-Played in Games 1-14 before missing last two games and Wild Card playoff, due to jaw and neck injuries suffered Dec. 15 at Pittsburgh ... Had crucial play in Oct. 6 win vs. New England, a 57-vard punt into strong winds and heavy rain late in fourth quarter ... Named AFC Special Teams Player of the Week on Dec. 1 at San Diego, after punting for career-high gross and net averages (both 55.5), with two inside-20s, no touchbacks and no return yards allowed ... Also vs. San Diego, tied Kyle Larson's club record for longest punt (75) ... Finished season with gross average of 45.2, and his 40.5 net ranked eighth in NFL ... Had 24 inside-20 kicks, with just four touchbacks ... No touchbacks on Sept. 29 vs. Cleveland, and his three inside-20s forced Browns to start drives from their five, eight and nine-yard lines ... Had three inside-20 kicks among his five punts Oct. 13 at Buffalo, including overtime kick that pinned Bills at their seven, helping set up field position for game-winning FG ... On Oct. 20 at Detroit, had 47.0 net on four punts, with one kick downed at Lions six with 1:52 remaining, setting up field position for Bengals game winning FG. 2014—Ranked fourth in NFL in gross average (46.8) and fifth in net (42.1), re-setting records he had posted in 2012 ... Selected in initial voting for Pro Bowl, and earned first-team All-Pro honors from Sporting News ... Had 27 inside-20 kicks and six touchbacks ... On Sept. 21 vs. Tennessee averaged 49.3 gross and had three inside-20 kicks, downed at the two, 11 and four, two of which helped set up early scores ... Punted 11 times for 558 total yards Oct. 19 at Indianapolis, tying franchise record for punts in a game and setting record for yards ... Four inside-20s and no touchbacks on Nov. 23 at Houston ... In Wild Card playoff at Indianapolis, punted eight times for 47.5 gross and 43.1 net, with three inside-20s and no touchbacks. 2015—Appeared in all 16 games and in Wild Card playoff ... Averaged 53.7 gross and 47.0 net on three punts Sept. 20 vs. San Diego, with two inside-20s and one touchback ... On Oct. 4 vs. Kansas City, had longest punt of season, 67yarder downed at Chiefs' seven, and in fourth quarter had 42-yarder downed at one ... On Nov. 1 at Pittsburgh, had three inside-20s (no touchbacks), forcing Pittsburgh drive starts at five-, 17- and eight-yard lines ... Three inside-20s and no TBs in Wild Card playoff vs. Pittsburgh. 2016-Played in Games 1-16, averaging 46.3 yards gross and 39.5 net ... Posted 23 inside-20s against eight touchbacks ... On Sept. 18 at Pittsburgh, averaged 45.2 gross and 40.2 net on nine punts, with three inside-20s and no TBs ... On Oct. 30 vs. Washington in London, had season-best 52.2 gross yards on five punts ... Had a kick downed at the one for the second straight game on Nov. 20 vs. Buffalo, and had one additional inside-20, with no touchbacks ... Had his season-long punt (72 yards) on Dec. 11 at Cleveland, and one of his two inside-20s was downed at the two ... Posted season-best net average (45.3) on three kicks on Dec. 18 vs. Pittsburgh. 2017—Played in 16 games ... Punted 88 times for 4101 yards, with a 46.6-yard gross average and 40.8-yard net average ... His 4101 total punting yards set a new team record, surpassing his own mark of 4023, set in 2011 ... Recorded 32 inside-20 kicks vs. just three touchbacks ... His 32 inside-20s ranked fourth in the NFL in 2017, and were second-most in team history for a single season ... His three touchbacks tied for third-fewest in the AFC ... Recorded one special teams tackle on the season ... Had 10 games with two or more inside-20 kicks and five games with three or more ... Tied a Bengals record with six inside-20 kicks on Sept. 14 vs. Houston (record was set by Lee Johnson on 11-2-97 vs. San Diego) ... Had a season-long 63-yard punt on Nov. 12 at Tennessee. 2018—Played all 16 games ... Punted 71 times for 3119 yards, for 43.9-yard gross average and 39.4-yard net ... Passed Lee Johnson (32,196) for most punting yards in team history Oct. 14 vs. Pittsburgh ... Passed Johnson (746) for most punts in team history Dec. 2 vs. Denver ... Had seven games with at least two inside-20 kicks, including two - Sept. 13 vs. Baltimore and Oct. 14 vs. Pittsburgh - with four inside-20 kicks ... Boomed season-long 69-yard punt vs. Denver on Dec. 2.

Pro Bowl participation: Has played in one game, the 2014 season contest in Glendale, Ariz., helping Team Irvin secure victory with late 56-yard punt that pinned Team Carter at its three-yard line.

College: Played four seasons (2005-08) at Cincinnati, with 117 of his 124 punts coming in his last two campaigns ... Led the nation in net punting average

in both 2007 and '08, and as a junior in '07, his 46.9-yard gross average made him the first UC player to win the official national punting title ... Averaged 45.5 gross yards for his career, becoming eighth player in Division I/FBS history to average 45.0 yards or more for his career ... Had 47 inside-20 kicks for his career, with just 14 touchbacks ... Redshirted (did not play) in 2004.

Personal: Hometown is Cincinnati ... Attended McNicholas High School, where he was a three-time all-league selection ... Finance major at University of Cincinnati, twice earning Commissioner's Honor Roll when Bearcats played in Conference USA ... Later made the Big East All-Academic team ... Married (wife Mindi) ... The Hubers have established the Foundation for Underserved Rescues (FUR), which provides resources and support to underserved animal rescues ... Favorite hobby is golf, and also enjoys snow skiing.

						KEV	IN HU	JBEF	r's s	TATIS	STIC	S								
							PUNT	ring							SP	ECIA	L TE	AMS		
YEAR	TEAM	G-S	NO	YDS	AVG	OPP RET	RET YDS	NET	ТВ	IN-20	LG	BLK	ST	AT	TT	FF	FR- YDS	ВР	BFG	ВХР
2009 2010 2011 2012 2013 2014 2015 2016 2017 2018	Cincinnati	16-0 16-0 16-0 16-0 14-0 16-0 16-0 16-0	86 71 91 76 66 73 68 78 88 71	3713 2992 4023 3540 2982 3419 3116 3613 4101 3119	43.2 42.1 44.2 46.6 45.2 46.8 45.8 46.3 46.6 43.9	39 26 38 27 25 30 32 38 43 30	393 124 273 210 229 226 203 369 410 220	36.3 38.2 39.2 42.0 40.5 42.1 40.5 39.5 40.8 39.4	10 6 9 7 4 6 6 8 3	24 28 24 33 24 27 22 23 32 29	61 72 71 69 75 69 67 72 63 69	0 1 0 0 0 1 0	2 0 0 0 0 1 0 1	0 0 0 0 0 0 0 0 0	2 0 0 0 0 0 1 0 1 0	0 0 0 0 0 0 0 0 0	0-0 0-0 0-0 0-0 0-0 0-0 0-0 0-0	0 0 0 0 0 0 0 0 0	0 0 0 0 0 0 0 0	0 0 0 0 0 0 0 0
2019	Cincinnati	16-0	75	3394	45.3	24	136	42.1	5	30	63	Ö	ő	Ŏ	Ö	Ö	0-0	Ö	Ö	ŏ
CAREER	3	174-0	843	38,012	45.1	352	2793	40.0	67	296	75	4	4	0	4	0	0-0	0	0	0
							PASSI	NG								RU	JSHIN	IG		
YEAR	TEAM	A ⁻	TT	CMP	YDS	TI	D II	NT	LG	SKD-	YDS	RAT		AT	Т	YDS	Α	VG	LG	TD
2009 2012 2013	Cincinnati Cincinnati Cincinnati		<u></u>		=		- - -	_ _ _	=		Ξ	_			1 1 1	0 -1 0	-	0.0 1.0 0.0	0 -1 0	0 0 0
CAREER	₹		_	_	_	-	-		_		_	_			3	-1		0.3	0	0

PUNTING SINGLE-GAME HIGHS: NUMBER—11 (10-19-14 at Indianapolis). YARDS—558 (10-19-14 at Indianapolis). AVERAGE (minimum four punts)—55.5 (12-1-13 at San Diego). NET AVERAGE (minimum four punts)—55.5 (12-1-13 at San Diego). INSIDE-20s—6 (9-14-17 vs. Houston). LONG—75 (12-1-13 at San Diego).

							P	OSTS	EAS	ON										
							PUN	ΓING							SP	ECIA	L TE	AMS		
VEAD	TEAM		NO	VDC	AVC	OPP RET	RET YDS	NET	TD	IN-20	1.0	BLK	СТ	ΑТ	тт	FF	FR- YDS	ВР	DEC	DVD
YEAR	TEAM	G-S	NO	YDS	AVG	KEI		NET	TB	IN-ZU	LG	DLN	ST	AT	TT	FF	פעז	D۲	BFG	BXP
2009	Cincinnati	1-0	4	192	48.0	2	26	36.5	1	0	56	0	l —	_	_	_	_	_	_	_
2011	Cincinnati	1-0	3	145	48.3	3	12	44.3	0	1	55	0	l —	_	_	_	_	_	_	_
2012	Cincinnati	1-0	5	233	46.6	2	14	43.8	0	3	53	0	l —	_	_	_	_	_	_	_
2013	Cincinnati	0-0					DID NO	Γ PLAY*								DID NO	'ALI TC	/ *		
2014	Cincinnati	1-0	8	380	47.5	5	35	43.1	0	3	62	0	l —	_	_	_	_	_	_	_
2015	Cincinnati	1-0	6	255	42.5	2	8	41.2	0	3	51	0	–	_	_	_	_	_	_	_
CAREE	₹	5-0	26	1205	46.3	14	95	41.9	1	10	62	0	_	_	_	_	_	_	_	

^{*} NOTE: Huber was on the Reserve/Injured list for one postseason game with Cincinnati in 2013.

		C	AREE	R GAN	IE-BY	-GAM	E				
				PUNT	ING						
DATE	OPPONENT	NO	YDS	AVG	OPP RET	RET YDS	NET	ТВ	IN-20	LG	BLK
2009 / CI	INCINNATI										
9-13 9-20 9-27 10-4 10-11 10-18 10-25 11-1	DENVER at Green Bay PITTSBURGH at Cleveland at Baltimore HOUSTON CHICAGO — BYE —	7 4 5 9 4 7 1	278 185 204 406 160 335 36	39.7 46.3 40.8 45.1 40.0 47.9 36.0	3 0 0 6 2 5 0	17 0 0 120 1 47 0	37.3 41.3 36.8 31.8 39.8 41.1 36.0	0 1 1 0 0 0	5 2 1 2 1 1 0	55 61 54 57 50 58 36	0 0 0 0 0
11-1 11-8 11-15 11-22 11-29 12-6 12-13 12-20 12-27 1-3 Postseas	BALTIMORE at Pittsburgh at Oakland CLEVELAND DETROIT at Minnesota at San Diego KANSAS CITY at N.Y. Jets	5 4 6 4 7 5 7	232 166 199 252 176 287 233 289 275	46.4 41.5 49.8 42.0 44.0 41.0 46.6 41.3 39.3	3 2 3 0 2 5 3 1 4	12 30 17 0 21 60 5 4 59	40.0 34.0 40.5 38.7 33.8 32.4 37.6 35.0 26.7	1 0 1 1 1 0 2 2 0	1 1 0 4 2 0 0 0 2 2	51 50 54 52 54 48 50 55 54	0 0 0 0 0 0
1-9	vs. N.Y. Jets	4	192	48.0	2	26	36.5	1	0	56	0

				PUNT							
DATE	OPPONENT	NO	YDS	AVG	OPP RET	RET YDS	NET	ТВ	IN-20	LG	BLK
9-12	NCINNATI at New England	3	139	46.3	1	4	38.3	1	0	57	0
9-19 9-26	BALTIMOŘE at Carolina	8 6	353 249	44.1 41.5	5 0	31 0	37.8 38.2	1 1	0 5	59 51	0
10-3	at Cleveland	3	116	38.7	0	0	38.7	0	3	50	0
10-10 10-17	TAMPA BAY — BYE —	6	308	51.3	2	17	41.8	2	1	72	0
10-24 10-31	at Atlanta MIAMI	3 9	125 359	41.7 39.9	0 4	0 28	41.7 36.8	0	2	47 61	0
11-8	PITTSBURGH	4	166	41.5	1	0	33.2	0	1	50	1
11-14 11-21	at Indianapolis BUFFALO	4 2	161 71	40.3 35.5	2 0	5 0	39.0 35.5	0	4 0	52 48	0 0
11-25 12-5	at N.Y. Jets NEW ORLEANS	7 2	290 113	41.4 56.5	4 1	10 2	40.0 55.5	0	2	57 58	0
12-12	at Pittsburgh	5	217	43.4	2	1	39.2	ĺ	1	67	0
12-19 12-26	CLEVELAND SAN DIEGO	1 4	34 129	34.0 32.3	0 1	0 12	34.0 29.3	0	1 2	34 42	0
1-2	at Baltimore	4	162	40.5	3	14	37.0	Ö	1	53	Ŏ
2011 / CI 9-11	NCINNATI at Cleveland	8	382	47.8	6	58	38.0	1	2	60	0
9-18	at Denver	5	205	41.0	0	0	37.0	1	2	48	0
9-25 10-2	SAN FRANCISCO BUFFALO	7 5	317 192	45.3 38.4	3 0	19 0	39.7 38.4	1 0	3 2	59 41	0
10-9 10-16	at Jacksonville INDIANAPOLIS	7 5	334 221	47.7 44.2	3 2	3 5	44.4 43.2	1	1	71 53	0
10-23	— BYE —					_					
10-30 11-6	at Seattle at Tennessee	5 7	226 308	45.2 44.0	3 2	38 8	37.6 37.1	0 2	1 2	59 57	0
11-13	PITTSBURGH	6	276	46.0	3	15	40.2	1	1	59	0
11-20 11-27	at Baltimore CLEVELAND	7 4	270 191	38.6 47.8	3 3	6 18	37.7 43.3	0 0	2 0	56 58	0
12-4 12-11	at Pittsburgh HOUSTON	7 4	317 186	45.3 46.5	3	65 30	36.0 39.0	0	4 1	53 56	0
12-18	at St. Louis	5	169	33.8	Ó	0	33.8	Ö	0	43	0
12-24 1-1	ARIZONA BALTIMORE	5 4	215 214	43.0 53.5	2 1	-3 11	39.6 45.8	1 1	1 1	51 65	0 0
Postseas	son at Houston	3	145	48.3	3	12	44.3	0	1	55	0
	NCINNATI	J	140	40.0	<u> </u>	12	44.5	U	'	33	U
9-10 9-16	at Baltimore CLEVELAND	4	183 126	45.8 42.0	2 1	18 9	41.3 39.0	0	1	57 58	0
9-23	at Washington	4	165	41.3	1	-1	41.5	0	3	56	0
9-30 10-7	at Jacksonville MIAMI	3 6	143 243	47.7 40.5	0 3	0 15	47.7 38.0	0	2	58 55	0
10-14	at Cleveland	7	354	50.6	2	60	36.3	2	2	65	0
10-21 10-28	PITTSBURGH — BYE —	6	311	51.8	3	10	46.8	1	1	61	0
11-4 11-11	DENVER N.Y. GIANTS	4 4	206 193	51.5 48.3	2 2	2 28	46.0 41.3	1 0	2 2	60 57	0
11-18	at Kansas City	6	322	53.7	3	30	48.7	Ö	3	69	0
11-25 12-2	OAKLAND at San Diego	5 3	204 114	40.8 38.0	2 0	17 0	37.4 38.0	0	0 3	45 45	0
12-9 12-13	DALLAS at Philadelphia	3 5	136 194	45.3 38.8	2 1	4 6	44.0 33.6	0 1	1 0	50 49	0
12-23	at Pittsburgh	6	316	52.7	2	6	48.3	1	4	64	0
12-30 Postseas	BALTIMOŘE son	7	330	47.1	1	6	43.4	1	4	58	0
1-5	at Houston	5	233	46.6	2	14	43.8	0	3	53	0
9-8	NCINNATI at Chicago	4	193	48.3	2	1	48.0	0	0	53	0
9-16 9-22	PITTSBŬRGH	7 3	326	46.6	2 0	37	38.4	1	3 1	61	0
9-29	GREEN BAY at Cleveland	4	131 155	43.7 38.8	1	0 7	43.7 37.0	0	3	55 43	0
10-6 10-13	NEW ENGLAND at Buffalo	6 5	275 206	45.8 41.2	4 2	43 10	38.7 39.2	0	2	57 50	0
10-20	at Detroit	4	189	47.3	2	1	47.0	0	1	50	0
10-27 10-31	N.Y. JETS at Miami	3 4	161 154	53.7 38.5	2 0	10 0	50.3 38.5	0 0	1 4	58 50	0 0
11-10 11-17	at Baltimore CLEVELAND	6 9	223 408	37.2 45.3	3	17 25	34.3 40.3	0 1	0	49 66	0
11-24	— BYE —	-			•			•			
12-1 12-8	at San Diego INDIANAPOLIS	4 5	222 253	55.5 50.6	1 1	0 0	55.5 42.6	0 2	2 1	75 70	0 0
12-15 12-22	at Pittsburgh MINNESOTA	2	86	43.0 ESERVE /	2	78	4.0	ō	Ö	48	Ö
12-29	BALTIMORE			ESERVE /							
Postseas 1-5	son SAN DIEGO		R	ESERVE /	INJURED						
. •				/							

				PUNT	ING						
DATE	OPPONENT	NO	YDS	AVG	OPP RET	RET YDS	NET	ТВ	IN-20	LG	BLK
2014 / CIN		NO	100	AVO	KLI	103	IVL	10	114-20	LO	DLK
9-7	at Baltimore	4	151	37.8	2	2	37.3	0	3	50	0
9-14 9-21	ATLANTA TENNESSEE	4 4	171 197	42.8 49.3	1 1	7 1	41.0 49.0	0	2 3	49 55	0 0
9-28	— BYE —	•			•	-					
10-5 10-12	at New England CAROLINA	4 1	166 42	41.5 42.0	3 1	12 5	38.5 37.0	0 0	0 0	51 42	0 0
10-19	at Indianapolis	11	558	50.7	2	13	47.7	1	3	63	0
10-26 11-2	BALTIMORE JACKSONVILLE	3 5	156 252	52.0 50.4	2 2	17 10	46.3 44.4	0 1	1 4	55 58	0 0
11-6	CLEVELAND	8	398	49.8	2	15	45.4	1	2	69	0
11-16 11-23	at New Orleans at Houston	2 4	88 193	44.0 48.3	1 2	4 7	42.0 46.5	0	1 4	47 54	0 0
11-30	at Tampa Bay	6	289	48.2	3	21	41.3	1	1	59	0
12-7 12-14	PITTSBURGH at Cleveland	7 2	322 77	46.0 38.5	3 0	14 0	44.0 38.5	0 0	1 1	59 47	0 0
12-22	DENVER	5	211	42.2	3	14	31.4	2	1	51	0
12-28 Postseas	at Pittsburgh	3	148	49.3	2	84	21.3	0	0	59	0
1-4	at Indianapolis	8	380	47.5	5	35	43.1	0	3	62	0
2015 / CIN											
9-13 9-20	at Oakland SAN DIEGO	5 3	219 161	43.8 53.7	3 1	27 0	38.4 47.0	0 1	1 2	53 58	0 0
9-27	at Baltimore	3	164	54.7	2	35	43.0	Ó	1	57	0
10-4 10-11	KANSAS CITY SEATTLE	3 6	143 293	47.7 48.8	0 2	0 8	47.7 44.2	0 1	2	67 51	0
10-11	at Buffalo	3	121	40.3	0	0	44.2	0	3	52	0
10-25 11-1	— BYE — at Pittsburgh	4	136	34.0	0	0	34.0	0	3	42	0
11-1	CLEVELAND	2 7	79	39.5	1	0	26.3	0	1	43	1
11-16 11-22	HOUSTON at Arizona	7 5	288 243	41.1 48.6	1 3	10 23	39.7 44.0	0	1 0	59 57	0
11-22	ST. LOUIS	4	243 193	48.3	3	23 22	44.0 42.8	0	1	5 <i>1</i>	0
12-6	at Cleveland	1	27 96	27.0	0	0	27.0	0	0	27	0
12-13 12-20	PITTSBURGH at San Francisco	2 8	413	48.0 51.6	2 6	40	46.5 41.6	2	0	48 62	0 0
12-28 1-3	at Denver	5 7	237	47.4	2 6	20	35.4	2	1	56	0
Postseas	BALTIMORE on	1	303	43.3	О	15	41.1	U	3	53	U
1-9	PITTSBURGH	6	225	42.5	2	8	41.2	0	3	51	0
2016 / CIN 9-11		2	144	40.0	2	11	44.2	0	1	F0	0
9-11	at N.Y. Jets at Pittsburgh	3 9	407	48.0 45.2	2 5	11 45	44.3 40.2	0 0	1 3	58 55	0
9-25	DENVER	5 4	231	46.2	1	11	40.0	1	3	53	0
9-29 10-9	MIAMI at Dallas	5	184 196	46.0 39.2	3 2	13 10	42.8 33.2	0 1	1 2	50 44	0 0
10-16	at New England	4	164	41.0	3	49	28.8	0	0	52	0
10-23 10-30	CLEVELAND WASHINGTON (London)	2 5	89 261	44.5 52.5	1 2	3 23	33.0 43.6	1 1	0 1	48 61	0
11-6	— BYE —	7	220			40	40.0	^	0	-	0
11-14 11-20	at N.Y. Giants BUFFALO	7 6	336 267	48.0 44.5	4 3	40 33	42.3 39.0	0	2 2	53 54	0 0
11-27	at Baltimore	6	283	47.2	3	49	35.7	1	1	63	0
12-4 12-11	PHILADELPHIA at Cleveland	1 5	49 248	49.0 49.6	1 0	7 0	42.0 41.6	0 2	0 2	49 72	0 0
12-18	PITTSBURGH	3	141	47.0	1	5	45.3	0	1	54	0
12-24 1-1	at Houston BALTIMORE	8 5	366 247	45.8 49.4	4 3	32 38	41.8 37.8	0 1	3 1	54 63	0 0
2017 / CIN		-						·			
9-10	BALTIMORE HOUSTON	5 7	212	42.4	3	23	37.8	0	1	53	0
9-14 9-24	at Green Bay	6	334 296	47.7 49.3	3 5	15 70	45.6 37.7	0	6 1	61 58	0 0
10-1	at Cleveland	4	191	47.8	3 2	4	46.8	0	2	56	0
10-8 10-15	BUFFALO — BYE —	4	187	46.8	2	41	36.5	0	3	48	0
10-22	at Pittsburgh	5 4	250	50.0	1	7 20	48.6	0 2	2	58 60	0
10-29 11-5	INDIANAPOLIS at Jacksonville	7	197 336	49.3 48.0	1 3	20 88	34.3 35.4	0	3	60 55	0 0
11-12	at Tennessee	7	351	50.1	3	17	47.7	0	3	63	0
11-19 11-26	at Denver CLEVELAND	7 2	318 73	45.5 35.5	3 1	13 15	35.6 29.0	1 0	2 1	58 39	1 0
12-4	PITTSBURGH	5 5	246	49.2	2	7	47.8	0	3	57	0
12-10 12-17	CHICAGO at Minnesota	5 8	251 365	50.2 45.6	2 5	7 41	48.8 40.5	0 0	2 2	57 53	0 0
12-24	DETROIT	4	152	38.0	0	0	38.0	0	1	40	0
12-31	at Baltimore	8	342	42.8	6	42	37.5	0	0	55	0

				PUNT							
					OPP	RET					
DATE	OPPONENT	NO	YDS	AVG	RET	YDS	NET	TB	IN-20	LG	BLK
2018 / CIN											
9-9	at Indianapolis	2	96	48.0	1	0	48.0	0	0	50	0
9-13	BALTIMORE	6	241	40.2	1	-2	40.5	0	4	55	0
9-23	at Carolina	3	132	44.0	1	4	42.7	0	2	48	0
9-30 10-7	at Atlanta MIAMI	1	31 173	31.0 43.3	0 3	0 85	15.5 22.0	0	1 1	31 50	1
10-7 10-14	PITTSBURGH	4	270	45.3 45.0	3 2	22	41.3	0	4	63	0
10-14	at Kansas City	6 5	270 258	51.6	4	21	43.4	1	3	60	0
10-21	TAMPA BAY	6	263	43.8	1	8	42.5	Ó	3	54	0
11-4	— BYE —	U	200	40.0	'	U	72.0	U	0	54	U
11-11	NEW ORLEANS	4	157	39.3	1	2	38.8	0	1	42	0
11-18	at Baltimore	6	251	41.8	2	14	39.5	Ö	1	53	Ō
11-25	CLEVELAND	2	99	49.5	2 2	6	46.5	0	1	51	0
12-2	DENVER	7	303	43.3	3	6	39.6	1	1	69	0
12-9	at L.A. Chargers	3 5 5	132	44.0	1	0	44.0	0	3	50	0
12-16	OAKLAND	5	216	43.2	3	22	38.8	0	1	50	0
12-23	at Cleveland	5	219	43.8	2	12	37.4	1	2	51	0
12-30	at Pittsburgh	6	278	46.3	3	20	43.0	0	1	52	0
2019 / CII	-										
9-8	at Seattle	4	177	44.3	0	0	39.3	1	1	51	0
9-15	SAN FRANCISCO	5 6	226	45.2	2	4	44.4	0	1	50	0
9-22	at Buffalo	6	243	40.5	3	4	39.8	0	3	48	0
9-30 10-6	at Pittsburgh	5	205	41.0	0	0	37.0	1	1	59	0
10-6	ARIZONA at Baltimore	3 5 6	147 201	49.0 40.2	2 1	24 8	41.0 38.6	0	0 3	63 54	0
10-13	JACKSONVILLE	6	290	48.3	2	15	45.8	0	3	58	0
10-20	L.A. Rams (London)	5	208	41.6	0	0	41.6	0	3	51	0
11-3	— BYE —	0	200	41.0	U	U	71.0	U	0	01	U
11-10	BALTIMORE	1	53	53.0	1	8	45.0	0	0	53	0
11-17	at Oakland	5	225	45.0	1	Ö	45.0	Ö	3	57	Ō
11-24	PITTSBURGH	9	418	46.4	4	21	44.1	0	4	52	0
12-1	N.Y. JETS	5 2 3	238	47.6	0	0	39.6	2	3	54	0
12-8	at Cleveland	2	83	41.5	2	16	33.5	0	1	47	0
12-15	NEW ENGLAND	3	125	41.7	1	1	41.3	0	0	50	0
12-22	at Miami	8	388	48.5	4	26	45.3	0	3	59	0
12-29	CLEVELAND	3	167	55.7	1	9	46.0	1	1	60	0

IRWIN, TRENTON





Height: 6-2 Weight: 207

College: Stanford

Experience: 1st-year player in 2020

2019 games-starts: 1-0 Career games-starts: 1-0

Born: 12-10-95

Hometown: Valencia, Calif.

Acquired: FA'19

Irwin joined the Bengals' practice squad in October 2019, then was called up to the active roster late in the season and saw brief action in Game 16 (no statistics) ... Originally a college free agent signee of the Miami Dolphins in 2019; spent preseason with the Dolphins, before being waived on final cuts ... Played four seasons (2015-18) at Stanford, and saw action in 53 games (12 starts), with 152 catches, 1738 yards and five TDs.

Career transactions: Signed with Miami as college free agent on 5-10-19 ... Waived by Dolphins on 8-31-19 ... Signed to Cincinnati practice squad on 10-3-19 ... Signed to Bengals roster on 12-27-19.

2019 highlights: Played in one game ... Originally a college free agent signee of Miami on May 10 ... Played in all four preseason games for Miami, then was waived on final cuts ... Signed on Oct. 3 to Bengals' practice squad, where he spent Games 5-15 ... Promoted to active roster on Dec. 27, and made NFL debut in season finale vs. Cleveland (no statistics).

College: Spent four seasons (2015-18) at Stanford ... Appeared in

53 career games (12 starts), and caught 152 passes (10th in school history) for 1738 yards (12th in school history) and five TDs ... Also returned 22 punts for 230 yards ... As a senior in 2018, caught 60 passes for 685 yards and two TDs ... Finished college career with at least one catch in 40 consecutive games.

Personal: Hometown is Valencia, Calif. ... Attended Hart High School in Santa Clarita, Calif., where he set California state records for both career receptions (285) and receiving yards (5268), while scoring 61 total TDs ... Caught 106 passes for 10,974 yards and 22 TDs as a senior ... Growing up, he was a child actor who appeared in several commercials, the most notable of which was a national spot for Kraft Velveeta in 2010 ... Science, Tech and Society major at Stanford.

NOTE ABOUT NFL EXPERIENCE: Irwin did not earn an accrued year of experience toward NFL free agency in 2019 because he was not on a 53-player roster, a Reserve/Injured list or a Reserve/Physically Unable to Perform list for the required minimum of six games.

					Τk	REN	TON	IRWIN'	S ST	ATIS	TIC	S						
				REC	EIVIN	IG			RU:	SHING	;				SCOF	RING		
YEAR	TEAM	G-S	NO	YDS	AVG	LG	TD	ATT	YDS	AVG	LG	TD	TD	TD-R	TD-P	TD-Rt	2-PtC	PTS
2019	Cincinnati	1-0	0	0	_	_	0	_	_	_	_	_	_	_	_	_	_	_
CAREER	₹	1-0	0	0	_	_	0	_	_	_	_	_	_	_	_	_	_	_

JACKSON, WILLIAM, III



Height: 6-0 Weight: 196

College: Houston

Experience: 5th-year player in 2020

2019 games-starts: 14-13 Career games-starts: 45-34

Born: 10-27-92

Hometown: Houston, Texas

Acquired: D1'16

A 2016 Bengals first-round draft pick, Jackson enters his third season as a full-time started CB ... Battled a shoulder injury in 2019, but played in 14 games and saw action on 77.7 percent (831 of 1070) defensive snaps ... Finished season with 37 tackles, three PDs and one INT; shoulder injury landed him on Reserve/Injured prior to the season finale ... In 2018, his first season as a full-time starter, started all 16 games, saw action on 94.2 percent of defensive snaps and led Bengals in PDs (13) ... Missed rookie season in 2016 due to pectoral injury suffered early in training camp, then was eased into CB rotation in 2017.

Career transactions: Selected by Cincinnati in first round of 2016 NFL Draft (24th overall) ... Signed with Bengals on 6-10-16 ... Bengals exercised option to extend contract by one year through 2020 on 4-24-19.

2019 highlights: Played in 14 games (13 starts), while battling a shoulder injury ... Inactive for Game 7 vs. Jacksonville due to shoulder injury, then was placed on Reserve/Injured prior to the season finale ... Totaled 37 tackles, three PDs and one INT ... In Game 2 vs. San Francisco, picked off QB Jimmy Garoppolo and returned it 19 yards to set up a Cincinnati field goal attempt; according to NFL's Next Gen Stats, he reached a speed of 21.33 MPH on the runback, good for the second-fastest speed by a Bengal ball carrier in 2019 and 20th-fastest leaguewide ... Logged three tackles and a PD in Game 3 at Buffalo ... Led team with career-high 10 tackles (eight solo) in Game 12 vs. the N.Y. Jets.

Previous seasons: 2016—Suffered torn pectoral muscle tendon in practice on Aug. 1 ... Placed on Reserved/Injured list on Sept. 4 ... Was eligible to return to roster late in the season, however Bengals opted instead to activate HB Cedric Peerman due to injuries in the backfield. **2017**—Played in 15 games with five starts (Games 6 and 13-16) at RCB, filling in for injured starter Adam

Jones ... Inactive Nov. 19 at Denver with a toe injury ... Totaled 25 tackles, including one sack, and had 14 PDs (tied for the team lead) and one INT ... The INT came on Sept. 24 at Green Bay, when he jumped an Aaron Rodgers pass intended for WR Jordy Nelson and returned it 75 yards for a TD; it was only the second pick-six of Rodgers' career, and Jackson became just the 14th player in Bengals history to score on his first career INT (the first since DE Carlos Dunlap in 2012) ... According to NFL's Next Gen Stats, he reached 21.52 MPH on the runback, the fastest by a Bengal in '17 and the seventh-fastest by any NFL ball carrier ... Recorded a third-quarter sack of Titans QB Marcus Mariota on Nov. 12 at Tennessee. 2018—Started all 16 games at RCB, in first season of action as full-time starter ... Totaled 41 tackles and team-high 13 PDs (seventh in AFC) ... Saw action on 1063 of 1129 total defensive snaps (94.2 percent), second-most among Bengals defenders.

College: Played three seasons (2013-15) at Houston, after one season (2012) at Trinity Valley Community College (Athens, Texas) ... Houston career totals included eight INTs, 48 total PDs, 115 tackles, three FRs and two FFs ... Though he played only three seasons, his 40 career pass breakups were third-most in UH history ... Helped lead 2015 Cougars to a 13-1 record, tied for best in school history, and to best national ranking (eighth) since 1979 ... His five INTs in 2015 included two returned for TDs ... His Defensive MVP performance in 2015 season Peach Bowl win over Florida State included two INTs, two additional pass breakups and a career-high 10 tackles.

Personal: Hometown is Houston, Texas ... Attended Wheatley High School, where he played both WR and DB ... Earned first-team All District honors at DB as a junior and senior, and added 35 receptions for 626 yards and 10 TDs over the two seasons ... Sociology major at Houston ... Hobbies include horseback riding.

						WIL	LIA	M J	ACK	SON	Ш	'S S	TΑ	TIST	rics								
						D	EFEN	SE					IN'	TERC	EPTI	ONS			S	CORI	NG		
							SKS-			FR-									Т	D-	TD-		
YEAR	TEAM	G-S		ST	ΑT	TT	YDS	PD	FF	YDS	;	NO	1	YDS	AVG	LG	TD	TD	Int	Rt F	RRt	S	PTS
2016	Cincinnati	0-0				DIE	NOT P	LAY*						DID N	OT PLA	Y*			DII	D NOT F	PLAY*		
2017	Cincinnati	15-5		19	6	25	1-7	14	0	0-0)	1		75	75.0	75t	1	1		1	0	0	6
2018	Cincinnati	16-16		34	7	41	0-0	13	0	0-0)	0		0	_	_	0	0		0	0	0	0
2019	Cincinnati	14-13		26	11	37	0-0	3	0	0-0)	1		19	19.0	19	0	0		0	0	0	0
CAREE	₹	45-34		79	24	103	1-7	30	0	0-0)	2		94	47.0	75t	1	1		1	0	0	6
					SPE	CIAL '	TEAM	IS				KI	CK	OFF F	RETU	RNS			PUNT	RET	URN	S	
YEAR	TEAM	ST	ΑT	TT	FF	FR-	YDS E	BP E	BFG	BXP	N	O '	/DS	AVG	FC	LG	TD	NO	YDS	AVG	FC	LG	TD
2017	Cincinnati	2	0	2	0		0-0	0	0	0		_	_	_	_	_	_	1	0	0.0	0	0	0
CVDEE)	2	Λ	2	Λ		0.0	Λ	Λ	Λ								1	Λ	0.0	Λ	Λ	$\overline{}$

^{*} NOTE: Jackson was on the Reserve/Injured list for 16 regular-season games with Cincinnati in 2016.

		•			2019 GA	ME-BY-	GAM	E		•				
			l I	NTERC	EPTIO	NS								
DATE	OPPONENT	ST	AT	TT	SKS-YDS	INT-YDS	PD	FF	FR-YDS	NO	YDS	AVG	LG	TD
9-8	at Seattle	1	0	1	0-0	0-0	0	0	0-0	0	0	_	_	0
9-15	SAN FRANCISCO	0	1	1	0-0	1-19	1	0	0-0	1	19	19.0	19	0
9-22	at Buffalo	2	1	3	0-0	0-0	1	0	0-0	0	0	_	_	0
9-30	at Pittsburgh	0	2	2	0-0	0-0	0	0	0-0	0	0	_	_	0
10-6	ARIZONA	1	1	2	0-0	0-0	0	0	0-0	0	0	_	_	0
10-13	at Baltimore	2	1	3	0-0	0-0	0	0	0-0	0	0	_	_	0
10-20	JACKSONVILLE				INA	CTIVE					INAC	CTIVE		
10-27	L.A. Rams (London)	0	0	0	0-0	0-0	1	0	0-0	0	0	_	_	0
11-3	— BYE — `													
11-10	BALTIMORE	1	0	1	0-0	0-0	0	0	0-0	0	0	_	_	0
11-17	at Oakland	3	1	4	0-0	0-0	0	0	0-0	0	0	_	_	0
11-24	PITTSBURGH	3	1	4	0-0	0-0	0	0	0-0	0	0	_	_	0
12-1	N.Y. JETS	8	2	10	0-0	0-0	0	0	0-0	0	0	_	_	0
12-8	at Cleveland	2	0	2	0-0	0-0	0	0	0-0	0	0	_	_	0
12-15	NEW ENGLAND	1	1	2	0-0	0-0	0	0	0-0	0	0	_	_	0
12-22	at Miami	2	0	2	0-0	0-0	0	0	0-0	0	0	_	_	0
12-29	CLEVELAND				RESERVI	E / INJURED					RESERVE	/ INJURE	D	
TOTALS		26	11	37	0-0	1-19	3	0	0-0	1	19	19.0	19	0



JOHNSON, FRED

Height: 6-6 Weight: 325

College: Florida

Experience: 2nd-year player in 2020

2019 games-starts: 6-1 (0-0 Pitt., 6-1 Cin.)

Career games-starts: 6-1 Born: 6-5-97

Hometown: West Palm Beach, Fla.

Acquired: W(Pitt.)'19

Cincinnati acquired Johnson on waivers from Pittsburgh midway through the 2019 season, and he went on to play in six games for the Bengals (one start) ... His lone Bengals start came at LOT in the season finale vs. Cleveland, and he earned high praise from coaches for his play ... Stands at a massive 6-6, 325 pounds, and has played both G and OT during his football career ... Also lettered in prep basketball, and is touted by coaches for his movement skills ... Appeared in 44 career games (31 starts) over four seasons (2015-18) at Florida, seeing action at both RG and RT.

Career transactions: Signed with Pittsburgh as college free agent on 5-2-19 ... Waived by Steelers on 10-11-19 ... Acquired by Cincinnati on waivers from Pittsburgh on 10-14-19.

2019 highlights: Played in six games, with one start (all with Cincinnati) ... Originally a college free agent signee of Pittsburgh ... Steelers listed him at G ... Played in all four preseason games for Steelers, with two starts at RG ... Made Steelers' active roster out of training camp, and was inactive (coaches' decision) for Games 1-5 ... Waived by Steelers on Oct. 11, and acquired by Bengals on waivers on Oct. 14 ... Saw action in six of Cincinnati's final seven games ... Active DNP for Games 7-8, and inactive for Games 9 and 11 (all coaches' decisions) ... Made NFL debut in Game 10 at Oakland ... Began to see time on offense in final two games ... Saw action as a reserve LOT late in | * NOTE: Johnson was inactive for five games with Pittsburgh in 2019.

Game 15 at Miami, and helped blocking effort for Cincinnati's 23-point fourthquarter comeback ... Earned first career start (LOT) in season finale vs. Cleveland, and aided in blocking effort for HB Joe Mixon's career-high 162 rushing yards.

College: Spent four seasons (2015-18) at Florida ... Appeared in 44 career games, with 31 starts ... Switched between RG and RT throughout career.

Personal: Hometown is West Palm Beach, Fla. ... Attended Royal Palm Beach High School in West Palm Beach ... Described as a "late bloomer," his senior season was his first playing varsity football, and he helped lead team to Class 7A regional final ... Also lettered in prep basketball ... Nephew of former NBA all-star Otis Thorpe.

	FRED J	OHNSON'S STATISTI	CS	
		GAMES-STARTS		
YEAR	TEAM	G	SAMES	STARTS
2019	Pittsburgh		*DID	NOT PLAY
	Cincinnati		6	1
CAREER			6	1

G #60



JORDAN, MICHAEL

Height: 6-6 Weight: 315

College: Ohio State

Experience: 2nd-year player in 2020

2019 games-starts: 13-9 Career games-starts: 13-9

Born: 1-25-98

Hometown: Canton, Mich. Acquired: D4c'19

14 vs. New England, when Mixon rushed 25 times for 136 yards ... In Game 16 vs. Cleveland, contributed to the blocking efforts that sprung Mixon for a career-high 162 rushing yards and two touchdowns, which also tied a career high.

College: Spent three seasons (2016-18) at Ohio State, before forgoing his senior season and declaring for the NEL Draft. Played in all 41 possible

College: Spent three seasons (2016-18) at Ohio State, before forgoing his senior season and declaring for the NFL Draft ... Played in all 41 possible games as a Buckeye, and helped team to two Big Ten championships (2017 and '18), a berth in the College Football Playoff ('16) and a Rose Bowl victory ('18) ... Spent his freshman and sophomore seasons at RG, before switching to C prior to his junior season ... Enrolled at OSU in the Spring of 2016, and went on to become one of only six true freshmen to ever start an opening game for OSU, including the first true freshman to start along the OSU offensive line since Pro Football Hall of Famer Orlando Pace in 1994 ... Helped Buckeyes lead the Big Ten in rushing in both freshman (245.2 yards per game) and sophomore (243.2) seasons.

Personal: Hometown is Canton, Mich. (outside Detroit) ... Born in Fairfield, Ohio (outside Cincinnati), but later moved to South Carolina and then Michigan ... Attended Plymouth High School in Canton, where he played LT, RT and DT ... As a high school senior, earned Division 1-2 all-state honors at OT from both the AP and Detroit Free Press ... Also participated in high school wrestling and track and field (shotput and discus) ... Consumer and family financial services major at Ohio State ... In summer 2018, completed 180-hour internship with Munster Financial, a Columbus-area financial services and investment company ... Born at kickoff of Super Bowl XXXII (Green Bay vs. Denver; 1997 season).

	MICHAEL JORDAN'S ST	ATISTICS	
	GAMES-STARTS		
YEAR	TEAM	GAMES	STARTS
2019	Cincinnati	13	9
CARFER		13	9

Jordan was the youngest Bengal on the roster last year as a rookie, and despite entering training camp as a longshot for playing time, a strong preseason earned him the No. 1 LG spot to open the season ... Became the 16th Bengal rookie OL, including the seventh taken in the fourth round or later, to earn a Week 1 start, and went on to start nine games ... Served in reserve role for Games 6-11, then regained starting LG spot for Games 12-16 and earned praise from coaches for his improvement ... Considered a talented and versatile interior OL prospect over three seasons (2016-18) at Ohio State, the Bengals executed a rare draft-day trade-up to select him, moving up 13 spots in the fourth round ... Played RG for his first two seasons at OSU, before switching to C as a junior ... Born in Fairfield, Ohio (outside Cincinnati), but later moved to South Carolina and then Michigan.

Career transactions: Selected by Cincinnati in fourth round of 2019 NFL Draft (136th overall) ... Signed with Bengals on 5-10-19.

2019 highlights: Played 13 games (nine starts) ... Aided in the collective blocking efforts that guided HB Joe Mixon to his second consecutive 1000-yard rushing season (1137), while also scoring five rushing touchdowns ... Played all 75 offensive snaps in Game 1 at Seattle; aided in the blocking effort that led to QB Andy Dalton's 418 yards through the air ... Played 78 percent of the offensive snaps in Game 2 vs. San Francisco before suffering a knee injury ... Knee injury vs. San Francisco forced Jordan to the inactive list for Game 3 at Buffalo ... Returned as a starter in Game 4 at Pittsburgh and played 94 percent of offensive snaps ... Aided in the blocking effort that allowed the offense to matriculate down the field to score two late touchdowns and tie the game with 2:08 left to play in Game 5 vs. Arizona; pass protection allowed QB Andy Dalton to throw for 144 in the final 7:13 of the game ... Active/DNP in Game 6 at Baltimore while dealing with an ankle injury ... In Game 9 vs. Baltimore, aided in the blocking effort that helped Mixon gain 114 yards on the ground ... In Game 13 at Cleveland, assisted Mixon in becoming the first Bengals HB since 2016 to reach 186 yards from scrimmage. Mixon rushed for a then-career-high 146 yards on 23 carries (6.3), while scoring a TD ... Aided in the blocking efforts in Game

KAREEM, KHALID





Height: 6-4 Weight: 268

College: Notre Dame

Experience: Rookie in 2020

2019 games-starts: 0-0 Career games-starts: 0-0

Born: 4-28-98

Hometown: Detroit, Mich. Acquired: D5'20

A rookie fifth-round draft pick out of Notre Dame, Kareem has been touted by scouts as a long, athletic and technically sound lineman ... Team captain in college and the son of a high school defensive line coach, and known for his leadership, effort and intelligence on the field ... Spent four seasons (2016-19) at Notre Dame, and was a full-time starter as a 3-4 DE his final two seasons ... Appeared in 43 career games (26 starts) for the Fighting Irish, and compiled 26 career tackles for losses, including 13 sacks, with four FFs, two FRs and eight pass breakups.

Career transactions: Selected by Cincinnati in fifth round of 2020 NFL Draft (147th overall).

Defensive coordinator Lou Anarumo says: "When you're talking about the length that he has — 34 and 3/8-inch arms, 84-inch wingspan — that's rare. That can come into play in a lot of ways, like separation from O-linemen, knocking balls down at the line of scrimmage, and just his overall play and makeup as the (player)."

College highlights: Spent four seasons (2016-19) at Notre Dame, and played in 43 career games, with 26 starts ... Compiled 109 career tackles, including 26 for losses and 13 sacks, along with four FFs, two FRs and eight

pass breakups ... Full-time starter at DE his final two seasons in Fighting Irish's 3-4 defensive scheme, but also saw some time as an outside linebacker rushing the passer. 2019—Team captain ... Started all 13 games, and totaled 46 tackles, including 10 for losses and 5.5 sacks ... Also added three FFs, a FR and a pass breakup ... Had two-sack performance in win over Virginia ... Recovered a fumble in the end zone for a TD to seal win at Stanford. 2018—Started all 13 games, and totaled 42 tackles, including 10.5 for losses and 4.5 sacks, along with five pass breakups and a FF ... Named Walter Camp National Defensive Player of the Week after recording eight tackles, including 1.5 for losses and a sack, in win over No. 14 Michigan. 2017—Played in all 13 games, seeing action mostly as a reserve ... Registered 21 tackles, including 5.5 for losses and three sacks. 2016—Played in four games as a freshman (no statistics).

High school: Attended Harrison High School in Farmington Hills, Mich. (outside Detroit) ... As a senior in 2015, recorded 56 tackles, including 36 for losses and 16 sacks, along with five FFs and four pass breakups ... First-team all state (AP) as a senior and was named MLive Detroit Defensive Player of the Year

Personal: Hometown is Detroit, Mich. ... Management consulting major at Notre Dame, with a minor in studio art.

KNIPFEL, JOSH





Height: 6-6 Weight: 309

College: Iowa State

Experience: Rookie in 2020

2019 games-starts: 0-0 Career games-starts: 0-0

Born: 2-26-98

Hometown: Hampton, Iowa Acquired: CFA'20

College free agent signee spent three seasons at lowa State, and was a key player and captain on Cyclones offensive lines that paved way for record-setting offensive production ... Durable performer who started all 39 possible games over his three seasons at lowa State ... Primary position at ISU was G, but he also saw action at OT; Bengals initially list him at OT ... Helped 2019 Cyclones set school records for total offense (444.3 yards/game), TDs (53), passing yards (4047) and yards per play (6.4), all while allowing a Big 12-best 1.38 sacks per game ... Began college career in junior college ranks, before joining ISU in 2017.

Career transactions: Signed with Cincinnati as college free agent on 4-27-20.

College highlights: Played three years (2017-19) at Iowa State, after one season (16) at Iowa Western Community College ... Started all 39 possible games of ISU career ... Played primarily G, but also saw time at OT. **2019**—Started all 13 games, seeing action at RG and LT ... Team co-captain ... Helped Cyclones' offense set school records for yards/game (444.3), TDs (53), passing yards (4047) and yards per play (6.4) ... Also helped offense average

32.2 points per game, second-best in school history ... Helped protect Cyclones QB Brock Purdy, who set single-season ISU records for passing yardage, total offense and passing TDs, while being sacked just 16 times (Big 12-best 1.38 sacks/game) ... Helped pave way for freshman All-American RB Breece Hall's 95.0 rushing yards per game (second in Big 12). 2018—Started all 13 games at RG ... Helped pave the way for 1000-yard rusher David Montgomery, while protecting QB Brock Purdy en route to his school record for passing efficiency. 2017—Started all 13 games at RG in first season in ISU program ... Helped pave the way for 1000-yard season from RB David Montgomery ... Helped Cyclones average a then-school record 272.9 passing yards per game. 2016—Spent season at lowa Western Community College.

High school: Attended Hampton-Dumont High School in Hampton, lowa ... Played defensive line, and as a senior was named 2015 North Iowa Co-Defensive Player of the Year after recording 63 tackles and 8.5 sacks ... Also lettered in basketball and track and field.

Personal: Hometown is Hampton, Iowa ... History major at Iowa State.

LAWSON, CARL



Height: 6-2 Weight: 265

College: Auburn

Experience: 4th-year player in 2020

2019 games-starts: 12-2 Career games-starts: 35-3

Born: 6-29-95

Hometown: Alpharetta, Ga. **Acquired:** D4a'17

A pass-rushing specialist and one of Cincinnati's most talented young defenders, Lawson enters his fourth season with the Bengals ... Played in 12 games in 2019, one year after a suffering season-ending right knee injury (torn ACL) ... Battled a hamstring injury the first half of 2019, but production picked up second half of season, with 20 of his team-high 22 QB hits and four of his five sacks all coming in the final eight games ... Among Cincinnati's most productive defenders down the stretch in 2019, recording two sacks and nine QB hits over the final two games ... In 2017, led all NFL rookies with 8.5 sacks, a total that also tied for second-most ever by a Bengals rookie (DE Carlos Dunlap had 9.5 in 2010; DE Justin Smith had 8.5 in '01) ... Enters 2020 with 14.5 career sacks and three multi-sack games ... Listed at LB as a rookie in 2017, before making switch to DE in '18.

Career transactions: Selected by Cincinnati in fourth round of 2017 NFL Draft (116th overall) ... Signed with Bengals on 5-7-17.

2019 highlights: Played in 12 games, with two starts (LDE in Game 6 at Baltimore, RDE in Game 13 at Cleveland) ... Active DNP in Game 3 at Buffalo, and inactive for Games 4 and 7-8 (all due to hamstring injury) ... Totaled 23 tackles, including five sacks, and had a team-high 22 QB hits ... Production picked up second half of season, after recovering from hamstring injury, as 20 of his team-high 22 QB hits and four of his five sacks all came in final eight games ... Recorded an eight-yard takedown of Ravens QB Lamar Jackson in Game 6 at Baltimore ... In game 10 at Oakland, sacked Derek Carr on a third down to force a Raiders punt ... In Game 13 at Cleveland, recorded a takedown of Baker Mayfield that contributed to a Browns three-and-out ... Recorded two sacks of Mayfield, along with two additional QB hits, in season finale vs. Cleveland, and was part of defensive effort that held Browns RB Nick Chubb, who entered the game as the NFL's leading rusher (5.0 yards per carry, 99.6 yards per game), to just a 3.2-yard average and 41 total rushing yards.

Previous seasons: 2017—Played in 16 games, with one start at RDE ... Totaled 16 tackles, including 8.5 sacks ... His 8.5 sacks led all NFL rookies, ranked second on the team and was just one shy of DE Carlos Dunlap's

Bengals rookie record of 9.5, set in 2010 ... Named to Pro Football Writers of America All-Rookie team ... Recorded season-high four tackles on Sept. 24 at Green Bay, including 2.5 sacks of Packers QB Aaron Rodgers, making him second Bengal rookie ever to record at least 2.5 sacks in a game (DE Justin Smith had three in 2001) ... Recorded sack of Bills QB Tyrod Taylor in fourth quarter of one-score game on Oct. 8 vs. Buffalo ... On Oct. 29 vs. Indianapolis, sacked Colts QB Jacoby Brissett with two minutes left in fourth quarter of onepoint game ... Had 1.5 sacks on Nov. 26 vs. Cleveland, including one in the fourth guarter ... On Dec. 24 vs. Detroit, sacked Lions QB Matthew Stafford on fourth down with one minute left, giving the Bengals possession and securing a victory. 2018—Played in first seven games ... Suffered ACL tear in his right knee in Game 8 vs. Tampa Bay ... Listed as DNP in Tampa Bay game, because injury occurred on his first snap as he was rushing passer, but play was blown dead due to pre-snap penalty ... Placed on Reserve/Injured list on Nov. 5, prior to Game 10 ... Finished season with six tackles on defense, including one sack ... On Sept. 30 at Atlanta, sacked Falcons' QB Matt Ryan in the fourth quarter to force a FG attempt.

College: Played in 33 career games, with 20 starts, in four years (including redshirt year in 2014) at Auburn ... Totaled 67 tackles, including 24 TFLs (19th in Auburn history) and 14 sacks ... Two-time team captain (2015 and '16) ... Started 13 games as a redshirt-junior in 2016, with 30 tackles (13.5 TFLs, nine sacks), en route to All-SEC First Team honors (coaches) ... Torn ACL caused him to miss 2014 season (redshirt), and a hip injury in '15 opener vs. Louisville limited him the rest of that season ... As a freshman, played in all 14 games for SEC champion Auburn team that played in National Championship game, logging 20 tackles, including 7.5 TFLs, with four sacks and two FFs.

Personal: Hometown is Alpharetta, Ga. ... Attended Milton High School, where he was considered one of the top HS prospects in the country regardless of position ... Recorded 78 tackles as a senior, including 44 TFLs, with 27 sacks ... Played in the 2013 Under Armour High School All-America Game ... Also participated in wrestling and track in HS ... Father, Carl Sr., played fullback at Georgia Tech ... Communications major at Auburn.

						CARL	LAV	NSO	N'S S	TATIS	TICS								
						DEFENSE					NTER	CEPT	IONS	i		SCO	RING		
									FR-							TD-	TD-		
YEAR	TEAM	G-S	ST	ΑT	TT	SKS-YDS	PD	FF	YDS	NO	YDS	AVG	LG	TD	TD	IntRt	FRRt	S	PTS
2017	Cincinnati	16-1	10	6	16	8.5-57	0	0	0-0	_	_	_	_	_	_	_	_	_	_
2018	Cincinnati	7-0	4	2	6	1-7	0	0	0-0	_	_	_	_	_	_	_	_	_	_
2019	Cincinnati	12-2	17	6	23	5-36	0	0	0-0	_	_	_	_	_	_	_	_	_	_
CAREER	₹	35-3	31	14	45	14.5-100	0	0	0-0	_	_	_	_	_	_	_	_	_	

					2019 GA	ME-BY-	GAM	E						
			I	NTERC	EPTIO	NS								
DATE	OPPONENT	ST	AT	TT	SKS-YDS	INT-YDS	PD	FF	FR-YDS	NO	YDS	AVG	LG	TD
9-8	at Seattle	0	1	1	0-0	0-0	0	0	0-0	-	_	_	_	_
9-15 9-22	SAN FRANCISCO at Buffalo	0	1	1		0-0 OT PLAY	0	0	0-0	_		T PLAY	_	_
9-30 10-6	at Pittsburgh ARIZONA	1	1	2	INA 0-0	CTIVE 0-0	0	0	0-0		INAC	CTIVE		
10-13	at Baltimore	3	Ó	3	1-8	0-0	0	ő	0-0	_	_	_	_	_
10-20 10-27 11-3	JACKSONVILLE L.A. Rams (London) — BYE —					CTIVE CTIVE						CTIVE CTIVE		
11-10	BALTIMORE	0	0	0	0-0	0-0	0	0	0-0	_	_	_	_	_
11-17	at Oakland	2	0	2	1-4	0-0	0	0	0-0	_	_	_	_	_
11-24	PITTSBURGH	2	1	3	0-0	0-0	0	0	0-0	_	_	_	_	_
12-1	N.Y. JETS	0	0	0	0-0	0-0	0	0	0-0	_	_	_	_	_
12-8	at Cleveland	4	1	5	1-5	0-0	0	0	0-0	_	_	_	_	_
12-15	NEW ENGLAND	0	0	0	0-0	0-0	0	0	0-0	_	_	_	_	_
12-22 12-29	at Miami CLEVELAND	3	0 1	2 4	0-0 2-19	0-0 0-0	0	0	0-0 0-0	_	_	_	_	=
TOTALS		17	6	23	5-36	0-0	0	0	0-0	_	_	_	_	



LODGE, DaMARKUS

WR #81

Height: 6-2 Weight: 202

College: Mississippi

Experience: 1st-year player in 2020

2019 games-starts: 0-0 Career games-starts: 0-0

Born: 5-12-97

Hometown: Cedar Hill, Texas

Acquired: FA'19

Lodge signed in December 2019 to the Bengals' practice squad, where he spent the final three games of the regular season ... Originally a 2019 college free agent signee of Tampa Bay ... Played in all four preseason games for the Buccaneers, then was waived on final cuts ... Played four seasons (2015-18) at Ole Miss, and caught 122 career passes for 1790 yards and 14 TDs.

Career transactions: Signed with Tampa Bay as college free agent on 5-10-19 ... Waived by Buccaneers on 9-1-19 ... Signed to Cincinnati practice squad on 12-12-19 ... Signed to Bengals roster on 12-30-19.

2019 highlights: Signed with the Tampa Bay Buccaneers as a college free agent on May 10 ... Played in all four preseason games for the Buccaneers (no statistics) ... Waived on final cuts ... Signed on Dec. 12 to the Bengals' practice squad, where he spent the final three games of the regular season.

College: Spent four seasons (2015-18) at Mississippi ... Appeared in 42 games (24 starts), and caught 122 passes for 1790 yards and 14 TDs ... As a senior in 2018, caught 65 passes for 877 yards (third in SEC) ... Caught 41 passes for 698 yards and seven TDs as a junior in 2017.

Personal: Hometown is Cedar Hill, Texas (outside Dallas) ... Attended Cedar Hill High School, where he helped lead his team to back-to-back Class 6A Division II state titles, and was named offensive MVP of the championship game in both years ... Played in 2015 Under Armour All-American Game ... General studies (education, journalism, legal studies) major at Mississippi.

NOTE ABOUT NFL EXPERIENCE: Lodge did not earn an accrued year of experience toward NFL free agency in 2019 because he was not on a 53-player roster, a Reserve/Injured list or a Reserve/Physically Unable to Perform list for the required minimum of six games.

					Dal	ЛAR	KUS	LODGE	e's s'	IATI	STI	CS						
			EIVIN	IG			RU:	SHING					SCO	RING				
YEAR	TEAM	G-S	NO	YDS	AVG	LG	TD	ATT	YDS	AVG	LG	TD	TD	TD-R	TD-P	TD-Rt	2-PtC	PTS
2019	Cincinnati	0-0		DID N	NOT PLA	Υ*			DID N	OT PLAY	/*				DID NO	ΓPLAY*		
CAREE	₹	0-0	0	0	_	_	0	_	_	_	_	_	_	_		_	_	

^{*} NOTE: Lodge was on the practice squad for three games with Cincinnati in 2019.

Born: 6-25-94

Acquired: FA'19

2019 games-starts: 9-0 Career games-starts: 29-1

MABIN, GREG



Height: 6-2 Weight: 200

Experience: 4th-year player in 2020

College: lowa Hometown: Fort Lauderdale. Fla.

Mabin joined the Bengals' practice squad in September, then later moved to the active roster and played in nine games ... Had one tackle and PD on defense in 2019, along with one tackle on special teams ... Originally a college free agent signee of the Tampa Bay Buccaneers in 2017, but was waived by the Bucs after rookie minicamp ... Later joined Buffalo and then San Francisco, and spent time on the practice squads and rosters of both teams ... Enters 2020 with 29 career games played (one start), with 13 tackles, three PDs, a FF and a FR.

Career transactions: Signed with Tampa Bay as college free agent on 5-5-17 ... Waived by Buccaneers on 5-8-17 ... Signed with Buffalo as free agent on 6-1-17 ... Waived by Bills on 9-12-17 ... Signed to Bills practice squad on 9-14-17 ... Signed to Bills roster on 10-7-17 ... Waived by Bills on 10-16-17 ... Signed to San Francisco practice squad on 10-18-17 ... Signed to 49ers roster on 11-1-17 ... Waived by 49ers on 10-30-18 ... Signed to 49ers practice squad on 11-1-18 ... Signed to 49ers roster on 11-8-18 ... Re-signed with 49ers as exclusive rights player on 4-16-19 ... Waived (injured) by 49ers on 8-16-19 ... Cleared waivers and reverted to 49ers Reserve/Injured list on 8-17-19 ... Waived by 49ers from Reserve/Injured list (injury settlement) on 8-26-19 ... Signed to Cincinnati practice squad on 9-24-19 ... Signed to Bengals roster on 9-25-19 ... Waived by Bengals on 10-7-19 ... Signed to Bengals practice squad on 10-9-19 ... Signed to Bengals roster on 10-30-19 ... Re-signed with Bengals as a free agent on 3-31-20.

2019 highlights: Played in nine games (all with Cincinnati), and had one tackle and a PD on defense, plus one special teams tackle ... Opened preseason with San Francisco; was waived/Injured on Aug. 16, reverting to team's Reserve/Injured list on Aug. 17; then was waived with injury settlement on Aug. 26 ... Signed to Bengals' practice squad on Sept. 24, then signed to active roster next day ... Made Bengals debut in Game 4 at Pittsburgh, and saw limited action on special teams (no statistics) ... Inactive for Game 5, then waived on Oct. 7 and signed two days later to Cincinnati's practice squad, where he spent Games 6-8 ... Signed back to active roster on Oct. 30 ... Played in Games 9-16.

Previous seasons: 2017—Played in seven games, including six for San Francisco and one for Buffalo ... Season totals of one tackle and one PD on defense ... Originally signed as a college free agent with the Tampa Bay Buccaneers on May 5, but was waived on May 8 ... Signed as a free agent with the Buffalo Bills on June 1 ... Spent preseason with Buffalo and made the active roster out of training camp ... Waived on Sept. 12 and signed to Bills' practice squad on Sept. 14 ... Signed to Buffalo's active roster on Oct. 7, then made NFL debut the following day on Oct. 8 at Cincinnati, and had one PD ... Waived by Bills on Oct. 16, then signed to San Francisco's practice squad on Oct. 18 ... On 49ers' practice squad for Games 7-8 ... Signed to 49ers active roster on Nov. 1 (prior to Game 9) and played in six of the

team's final eight games ... Inactive for Games 14-15 due to calf injury.

2018—Played in 13 games (one start) for San Francisco ... Inactive for Games 3

and 8 (coaches' decisions) ... Totaled 11 tackles, one FF and one FR ...

Notched career-high four tackles on Sept. 30 at the L.A. Chargers, and

forced a fumble by Chargers RB Melvin Gordon ... Waived on Oct. 30 and

signed on Nov. 1 to 49ers' practice squad, where he spent Game 9 ... Promoted to 49ers' active roster on Nov. 8, and played in Games 10-16 ... Recovered fumble by Bears WR Allen Robinson in fourth guarter on Dec. 23 vs. College: Spent five seasons (2012-16) at lowa, with a redshirt year in '12

... Appeared in 36 games, with 35 starts, and totaled 144 tackles, 19 PDs, three INTs, five sacks, two FFs and two FRs ... As a senior in 2016, started nine games and registered 37 tackles, three PDs and a FF ... Made transition from WR to DB during 2013 spring practices.

Personal: Hometown is Fort Lauderdale, Fla. ... Attended Calvary Christian Academy in Fort Lauderdale, where he played WR, DB and KOR ... Caught 52 passes for 877 yards and 15 TDs as a senior, along with two INTs on defense ... Also lettered in basketball and track ... Graduated from lowa with a degree in health and human physiology.

							GRE	EG N	IΑ	BIN'S	ST	ΑТ	IST	CS									
						DE	FENS	SE					INT	TERC	EPTI	ONS			S	CORI	NG		
YEAR	TEAM	G-S		ST	AT	TT	SKS- YDS	PD	FF	FR- YDS		NC) Y	DS	AVG	LG	TD	TI		D- Rt F	TD- RRt	s	PTS
2017	Buffalo San Francisco	1-0 6-0		0	0 1	0 1	0-0 0-0	1 0	0	0-0		=	-	_	_	_	_	-	-	_	_	_	_
2018 2019	San Francisco Cincinnati	13-1 9-0		9 1	2 0	11 1	0-0 0-0	1 1	1 0	1-2) 0-0		=	-	_	_	_	_		-	_	_	_	
BUFF. T S.F. TO CIN. TO	TALS	1-0 19-1 9-0		0 9 1	0 3 0	0 12 1	0-0 0-0 0-0	1 1 1	0 1 0	0-0 1-2 0 0-0		=	- - -		=	_		-	-	_	_	=	
CAREE	₹	29-1	+	10	3	13	0-0	3	1	1-2	+	_	-	_	_	_	_	-	-	_	_	_	
				:	SPEC	CIAL T	EAM:	S				K	ICKC	FF R	ETU	RNS			PUNT	RET	URN	S	
YEAR	TEAM	ST	ΑT	TT	FF	FR-YE	S BI	Р В	FG	BXP	N	0	YDS	AVG	FC	LG	TD	NO	YDS	AVG	FC	LG	TD
2017	Buffalo San Francisco	0	0	0	0		-0 -0	0	0	0	-	_	_	_	_	_	_	_	_	_	_	_	_
2018 2019	San Francisco Cincinnati	3 1	2	5 1	0 0	Ō	-0 -0	0 0	0	0	-	_	=	=	_	=	_	_	_	_	_	=	_
BUFF. T S.F. TO		0 4	0 2	0	0	Ō	-0 -0	0	0	0	-	_	=	=	=	=	_	=	=	=	=	_	=
CIN. TO		5	2	7	0		-0 -0	0 0	0	0		<u>-</u>					_				<u>-</u>		
CAREE	₹	5	2	7	0	0	-0	0	0	0	-	_	_	_	_	_	– I	_		_	_	_	_

McTYER, TORRY



CAREER

Height: 5-11 Weight: 188

College: Nevada-Las Vegas

Experience: 4th-year player in 2020

2019 games-starts: 5-0 (0-0 K.C., 5-0 Cin.) **Career games-starts:** 27-4

Born: 4-10-95

Hometown: Los Angeles, Calif.

Acquired: FA'19

McTyer was signed off the Chiefs' practice squad as an injury replacement in September 2019, and went on to play in five games for the Bengals (two tackles) ... Used primarily for secondary and special teams depth ... Originally a college free agent signee of Miami in 2017 ... Was with Dolphins through '19 preseason, then was waived on final cuts and signed to Kansas City's practice squad on Sept. 2 ... Enters 2020 with 27 career games played (22 with Miami, five with Cincinnati), and has 32 tackles and three PDs ... McTyer's defensive backs coach in Miami in 2017 was Bengals defensive coordinator Lou Anarumo.

Career transactions: Signed with Miami as college free agent on 5-5-17 ... Waived by Dolphins on 8-31-19 ... Signed to Kansas City practice squad on 9-2-19 ... Signed with Cincinnati as free agent on 9-26-19 ... Re-signed with Bengals as a free agent on 3-23-20.

2019 highlights: Played in five games (all with Cincinnati) ... Spent preseason with Miami, was waived on final cuts, then signed Sept. 2 to Kansas City's practice squad ... Signed by the Bengals off of the Chiefs' practice squad on Sept. 26, after CB Darius Phillips went on Reserve/Injured ... Active DNP for Game 4, then played in Games 5-8 ... Made Bengals debut in Game 5 vs. Arizona (no statistics) ... Made two tackles in Game 6 vs. Jacksonville ... Inactive for Games 9-15, as CB Darqueze Dennard returned from R/PUP ... Played in season finale vs. Cleveland (no statistics).

Previous seasons: 2017—College free agent signee played in seven games for Miami ... Inactive for nine games ... Finished season with one tackle on defense and one on special teams ... Made NFL debut on Oct. 22 vs. N.Y. Jets (no statistics) ... One special teams tackle on Dec. 17 at Buffalo ... One tackle on defense on Dec. 24 vs. Kansas City. **2018**—Played in 15 games (four starts) for Miami ... Inactive for one game ... Totaled 29 tackles and three PDs ... Also had one special teams tackle Made first career start on Oct. 7 at Cincinnati, and had five tackles ... Had five tackles on Dec. 23 vs. Jacksonville.

College: Spent four seasons (2013-16) at UNLV ... Played in 49 games (22 starts), and was a regular starter his final two seasons ... Totaled 138 career tackles, a half sack, four INTs, 28 PDs and a FF ... Also returned 21 kickoffs for 404 yards (19.2 average).

Personal: Hometown is Los Angeles, Calif. ... Attended Cathedral High School in L.A., where he played DB and WR ... As a senior, totaled 30 tackles and 13 PDs as a DB, and 33 catches for 662 yards (20.1 average) and 10 TDs as a WR ... Father, Tim McTyer, was an all-conference DB for BYU from 1995-96, and played three seasons in the NFL with Philadelphia ('97-98) and Cleveland ('99) ... Interdisciplinary studies major at UNLV.

							FORF	RYN	IcT	YER'	s s	TAT	S	FICS									
						DI	EFEN:	SE					INT	ERC	EPTI	ONS			S	COR	ING		
							SKS-			FR-										D-	TD-		
YEAR	TEAM	G-S		ST	ΑT	TT	YDS	PD	FF	YDS		NO	YL	DS	AVG	LG	TD	TD	Int	Rt I	FRRt	S	PTS
2017	Miami	7-0		1	0	1	0-0	0	0	0-0		_		_	_	_	_	_		_	_		_
2018	Miami	15-4		21	8	29	0-0	3	0	0-0		_		_	_	_	_	l –		_	_	_	_
2019	Kansas City	0-0				DID	NOT PL	_AY*						on dic	T PLA	Y*			DIE) NOT	PLAY*		
	Cincinnati	5-0		2	0	2	0-0	0	0	0-0		_		_	_	_	_	_		_	_	_	_
MIA. TO	TALS	22-4		22	8	30	0-0	3	0	0-0		_		_	_	_		_		_	_	_	_
K.C. TO	TALS	0-0		0	0	0	0-0	0	0	0-0		_		_	_	_	_	l –		_	_	_	_
CIN. TO	TALS	5-0		2	0	2	0-0	0	0	0-0		_		_	_	_	_	_		_	_	_	_
CAREER	?	27-4		24	8	32	0-0	3	0	0-0		_		_	_	_	_	_		_	_	_	_
					SPE	CIAL 1	TEAM:	S				KIC	KO	FF R	ETU	RNS			PUNT	RET	URN	S	
YEAR	TEAM	ST	ΑT	TT	FF	FR-Y	DS B	P BI	FG	BXP	N	0 Y	DS	AVG	FC	LG	TD	NO	YDS	AVG	FC	LG	TD
2017	Miami	0	1	1	0		0-0	0	0	0	_	_	_	_	_	_	_	_	_	_	_	_	_
2018	Miami	1	0	1	0		0-0	0	0	0	-	_	_	_	_	_	- 1	_	_	_	_	_	_

NOTE: McTyer was on the practice squad for three regular-season games with Kansas City in 2019.

0-0

2



2019 games-starts: 16-15 Career games-starts: 44-35

Born: 7-24-96

Hometown: Oakley, Calif.

Acquired: D2'17

Height: 6-1 Weight: 220

College: Oklahoma

Experience: 4th-year player in 2020

A Bengals second-round draft selection in 2017, Mixon has developed into one of the NFL's best running backs .. Topped 1000 rushing yards in each of the last two seasons ... With two career 1000-yard seasons, joins Corey Dillon (six), Cedric Benson (three), James Brooks (three) and Rudi Johnson (three) as the only Bengals ever to top 1000 more than once ... After a slow start in 2019, ended the season with 1137 yards due to a blistering second half of the year ... 817 of his 1137 yards (72 percent) came in the final eight games of the season ... In 2018, his first year as Bengals' full-time starter, he rushed for AFC-best 1168 yards and became the first Cincinnati RB to lead the AFC in rushing yards in a season (RB Paul Robinson led the AFL in rushing as a rookie in 1968) ... Enters 2020 with 44 games (35 starts), nine 100-yard rushing performances and 16 games of at least 100 yards from scrimmage.

Career transactions: Selected by Cincinnati in second round of 2017 NFL Draft (48th overall) ... Signed with Bengals on 6-2-17.

2019 highlights: Played in all 16 games, with 15 starts ... Rushed for 1137 yards on 278 attempts (4.1), with five rushing TDs ... Caught 35 passes for 287 yards and three TDs ... Had four 100-yard rushing games, and six games with at least 100 yards from scrimmage ... Started season slow, but gained 817 of his 1137 rushing yards (72 percent) in blistering final eight games ... Topped 100 yards from scrimmage in Game 5 vs. Arizona, with 93 yards on the ground and 16 through the air, and added a receiving TD ... Rushed for 114 yards on 30 carries in Game 9 vs. Baltimore ... Topped 100 yards from scrimmage in his first career game in native Bay Area, Game 10 at Oakland, totaling 15 carries for 86 yards (5.7) and a TD, and one catch for 17 yards ... Totaled 186 yards from scrimmage in Game 13 at Cleveland, the most by a Bengal since 2016; rushed for 146 yards on 23 carries (6.3), while scoring a TD, and added 40 yards on three receptions ... In Game 14 vs. New England, rushed 25 times for 136 yards, including a 16 rushes for 83 yards in the first half alone ... Posted career-high 162 rushing yards and two TDs in season finale vs. Cleveland.

Previous seasons: 2017—Played in 14 games with seven starts ... Inactive for Games 13-14 (concussion) ... Led team in rushing yards (626) carries (178), and rushing TDs (four) ... Added 30 catches for 287 yards (9.6) ... Opened rookie season as No. 3 HB, but continued production and seasonending injury to Hill moved him into starting role by mid-season ... Finished fourth among NFL rookie RBs in rushing yards ... Had first career game of at least 100 yards from scrimmage (101) on Sept. 24 at Green Bay, with 62 yards rushing and 39 yards receiving ... Recorded first career rushing TD Oct. 8 at Buffalo, giving Bengals the lead in the fourth quarter ... Had a season-high 91 receiving yards on Oct. 29 vs. Indianapolis ... On Nov. 26 vs. Cleveland, recorded season

highs in rushing yards (114) and carries (23), while adding one rushing TD ... Had 96 rushing yards on 18 carries (5.3-yard average) Dec. 31 at Baltimore. 2018—Played in 14 games, with 13 starts ... Inactive Games 3-4 with a knee injury ... Led the AFC in rushing with 1168 yards (fourth in NFL) ... Became first Bengals player to ever lead the AFC in rushing in a season (RB Paul Robinson led the AFL in rushing in 1968) ... Was Bengals' first 1000-yard rusher since Jeremy Hill (1124) in 2014 ... Had four 100-yard rushing games, and seven games of at least 100 yards from scrimmage (most since Cedric Benson's nine in 2009) ... Totaled 149 yards on Sept. 9 at Indianapolis (95 rushing, 54 receiving), and had a rushing TD ... Totaled 115 yards (93 rushing, 22 receiving) in return to action Oct. 7 vs. Miami, after missing previous two games with knee injury ... Receiving TD vs. Miami was first of his career, and helped spark Bengals' fourth-quarter comeback win ... Rushed 21 times for 123 yards and two TDs on Oct. 28 vs. Tampa Bay, good for his first career multi-TD performance ... Totaled season-high 155 yards (89 rushing, 66 receiving) on Nov. 25 vs. Cleveland ... Rushed 26 times for 111 yards and a TD on Dec. 9 at L.A. Chargers, and caught five passes for 27 yards ... Recorded season-highs in rushes (27) and rushing yards (129) on Dec. 16 vs. Oakland, and had two rushing TDs ... Rushed for 105 yards on 13 carries (season-high 8.1 average) in season finale at Pittsburgh.

College: Played in 25 games over two seasons of action at Oklahoma (2015-16), rushing for 2027 yards on 300 carries (6.8), with 17 TDs, while sharing backfield with OU's all-time rushing leader, Semaje Perine ... Also caught 65 passes for 894 yards (13.8) and nine more TDs, along with a passing TD and kickoff return TD ... As a sophomore in 2016, named first-team All-Big 12 after rushing for team-high 1274 yards on 187 attempts (6.8), with 10 TDs, and caught 37 passes (second on team) for 538 yards (second on team) and five TDs ... Averaged 6.8 yards per carry, the fourth-best single-season mark in Sooners history ... Became first player in school history, and only FBS player in 2016, to register TDs via pass, rush, reception and kickoff return in a single season ... Set OU single-season record in 2016 for all-purpose yards (2331) and all-purpose yards per game (194.3).

Personal: Hometown is Oakley, Calif. (Bay area) ... Attended Freedom High School in Oakley, where he rushed for 1704 yards and 23 TDs as a HS senior ... Played in 2014 U.S. Army HS All-American Game ... Also played basketball and ran track in high school ... Hobbies include shopping, playing video games and working with children ... He's the youngest of six children ... Hosts an annual football camp in his hometown of Oakley ... Along with teammate A.J. Green, also hosted a summer football camp for children in Cincinnati in 2019 ... African-American studies major at Oklahoma.

					•	JOE	MIX	ON'S S	TAT	ISTIC	S							
				RU	SHING	;			REC	EIVIN	G				SCOR	RING		
YEAR	TEAM	G-S	ATT	YDS	AVG	LG	TD	NO	YDS	AVG	LG	TD	TD	TD-R	TD-P	TD-Rt	2-PtC	PTS
2017	Cincinnati	14-7	178	626	3.5	25	4	30	287	9.6	67	0	4	4	0	0	0	24
2018	Cincinnati	14-13	237	1168	4.9	51	8	43	296	6.9	21	1	9	8	1	0	0	54
2019	Cincinnati	16-15	278	1137	4.1	41	5	35	287	8.2	33	3	8	5	3	0	0	48
CAREE	R	44-35	693	2931	4.2	51	17	108	870	8.1	67	4	21	17	4	0	0	126

RUSHING SINGLE-GAME HIGHS: ATTEMPTS—30 (11-10-19 vs. Baltimore). YARDS—162 (12-29-19 vs. Cleveland). LONG—51 (12-30-18 at Pittsburgh). TOUCHDOWNS—2 (three times; most recently on 12-29-19 vs. Cleveland).

RECEIVING SINGLE-GAME HIGHS: RECEPTIONS—7 (11-25-18 vs. Cleveland). YARDS—91 (10-29-17 vs. Indianapolis). LONG—67 (10-29-17 vs. Indianapolis). TOUCHDOWNS—1 (four times; most recently on 10-27-19 vs. L.A. Rams in London).

			(CAREER G	AME-B	Y-GAME					
				RUSHING				REC	EIVING		
DATE	OPPONENT	ATT	YDS	AVG	LG	TD	NO	YDS	AVG	LG	TD
2017 / CI	NCINNATI										
9-10	BALTIMORE	8	9	1.1	8	0	3	15	5.0	9	0
9-14 9-24	HOUSTON at Green Bav	9 18	36 62	4.0 3.4	7 20	0 0	1 3	5 39	5.0 13.0	5 21	0
10-1	at Cleveland	17	29	1.7	10	Ō	4	19	4.8	10	0
10-8 10-15	BUFFALO — BYE —	15	51	3.4	12	1	0	0	_	_	Ö
10-22	at Pittsburgh	7	48	6.9	25	0	3	20	6.7	8	0
10-29 11-5	INDIANAPOLIS at Jacksonville	11 13	18 31	1.6 2.4	7 7t	0 1	3 3	91 15	30.3 5.0	67 10	0
11-5 11-12	at Tennessee	9	37	2.4 4.1	13	1	1	3	3.0	3	0 0 0 0
11-19	at Denver	20	49	2.5	8	Ò	2	0	0.0	1	Ö
11-26 12-4	CLEVELAND PITTSBURGH	23 7	114 34	5.0 4.9	19 10	1 0	3	51 8	17.0 8.0	36 8	0
12-10	CHICAGO	,	34	INACTIVE	10	U	'	IN.	ACTIVE	O	O
12-17 12-24	at Minnesota DETROIT	3	12	INACTIVE 14.0	9	0	2	20 IN	ACTIVE 10.0	10	0
12-24	at Baltimore	18	96	5.3	9 17	0	1	1	1.0	10	0
2018 / CI	NCINNATI										
9-9	at Indianapolis	17	95	5.6	27	1	5	54	10.8	21	0
9-13 9-23	BALTIMORE at Carolina	21	84	4.0 INACTIVE	21	0	1	3 IN	3.0 ACTIVE	3	0
9-30	at Atlanta			INACTIVE				IN.	ACTIVE		
10-7 10-14	MIAMI PITTSBURGH	22 11	93 64	4.2 5.8	31 17	0	3 4	22 20	7.3 5.0	18t 8	1 0
10-14	at Kansas City	13	50	3.8	20	Ó	3	1	0.3	3	0
10-28	TAMPA BAY	21	123	5.9	43	2	3	15	5.0	9	0
11-4 11-11	— BYE — NEW ORLEANS	11	61	5.5	14	0	2	24	12.0	17	0
11-18	at Baltimore	12	14	1.2	4	1	3	38	12.7	21	0
11-25 12-2	CLEVELAND DENVER	14 12	89 82	6.4 6.8	32 23	0	7 2	66 13	9.4 6.5	16 9	0 0
12-9	at L.A. Chargers	26	111	4.3	19	Ĭ	5	27	5.4	11	0
12-16 12-23	OAKLAND at Cleveland	27 17	129 68	4.8 4.0	47 20	2 0	2 2	1 10	0.5 5.0	1 11	0
12-23	at Pittsburgh	13	105	8.1	51	0	1	2	2.0	2	0
2019 / CI	NCINNATI										
9-8	at Seattle	6	10	1.7	6	0	2 3	7	3.5	10	0
9-15 9-22	SAN FRANCISCO at Buffalo	11 15	17 60	1.5 4.0	9 14	0 0	2	10 34	3.3 17.0	7 33	0
9-30	at Pittsburgh	15	62	4.1	15	0	4	1	0.3	3	0
10-6 10-13	ARIZONA at Baltimore	19 8	93 10	4.9 1.3	18 3	0 0	1 2	16 29	16.0 14.5	16 23	0
10-13	JACKSONVILLE	10	2	0.2	4	0	1	2	2.0	25 2t	1
10-27	L.A. Rams (London)	17	66	3.9	13	0	4	11	2.8	4	1
11-3 11-10	— BYE — BALTIMORE	30	114	3.8	15	0	2	37	18.5	23	0
11-17	at Oakland	15	86	5.7	30	1	1	17	17.0	17	0
11-24 12-1	PITTSBURGH N.Y. JETS	18 19	79 44	4.4 2.3	14 9	0 1	0 4	0 26	6.5	9	0
12-8	at Cleveland	23	146	6.3	26	i	3	40	13.3	24	0 0 0
12-15 12-22	NEW ENGLAND at Miami	25 21	136 50	5.4 2.4	29 9	0	3 2	20 23	6.7 11.5	11 17	0
12-22	CLEVELAND	26	162	6.2	41	2	1 1	23 14	14.0	14	0

WR #17



MORGAN, STANLEY

Height: 6-0 Weight: 205

College: Nebraska

Experience: 2nd-year player in 2020

2019 games-starts: 11-0 Career games-starts: 11-0

Born: 9-7-96

Hometown: New Orleans, La.

Acquired: CFA'19

A 2019 Bengals college free agent signee, Morgan spent the first four weeks of his rookie season on Cincinnati's practice squad before being called up to the active roster in October ... Played in 11 games in 2019, and saw light action on offense (143 snaps) and regular action on special teams (177 snaps) ... Totaled three catches for 18 yards, and five special teams tackles ... Re-wrote receiving record books in college at Nebraska, leaving with school records in career receptions (189) and receiving yards (2747), single-season receiving yards (1004 in '18) and 100-yard receiving games (five in '17), and consecutive games with a reception (38).

Career transactions: Signed with Cincinnati as college free agent on 5-10-19 ... Waived by Bengals on 8-31-19 ... Signed to Bengals practice squad on 9-1-19 ... Signed to Bengals roster on 10-2-19.

2019 highlights: Played in 11 games ... Totaled three catches for 18 yards on the season, and had five tackles on special teams ... Spent Games 1-4 on practice squad, before being called up to active roster on Oct. 2 to take place of injured WR John Ross III ... Played in Games 5-15, seeing light action on offense (143 snaps) and regular action on special teams (177 snaps) ... Inactive for season finale vs. Cleveland due to concussion ... Made NFL debut in Game 5

vs. Arizona, and made his first career catch (a six yarder from QB Andy Dalton) ... Special teams contributions picked up as season progressed, as all five of his special teams tackles came in the last four games he played.

College: Spent four seasons (2015-18) at Nebraska ... Played in 49 career games, and missed just one contest due to injury ... Re-wrote receiving record books, leaving with school records in career receptions (189) and receiving yards (2747), single-season receiving yards (1004 in '18) and 100-yard receiving games (five in '17), and consecutive games with a reception (38) ... Also tied for second in career receiving TDs (22) ... His 1004 receiving yards in 2018 made him the first-ever Nebraska player to top 1000 receiving yards.

Personal: Hometown in New Orleans, La. ... Attended St. Augustine High School in New Orleans, where as a senior he totaled 46 catches for 891 yards and eight TDs, despite missing two games with a shoulder injury ... Also lettered in basketball, and was a member of the National Honor Society ... Known for his work in the community at Nebraska, he volunteered with the Nebraska Football Road Race, Husker Heroes, Red Cross, the Lincoln Marathon and local hospital and school outreach events ... Child, youth and family studies major at Nebraska.

						STA	NLE	Y MO	ORGA	N'S S'	TATI	STI	CS								
					REC	EIVIN	G			RU	SHING	;					SCOR	ING			
YEAR	TEAM	G-S		NO	YDS	AVG	LG	TD	ATT	YDS	AVG	LG	TD		TD	TD-R	TD-P	TD-Rt	2-F	PtC	PTS
2019	Cincinnati	11-0		3	18	6.0	9	0	-	_	_	_	_		_	_	_	_		_	_
CAREER	?	11-0		3	18	6.0	9	0	_	_	_	_	_		_	_	_	_		_	
				;	SPEC	IAL TE	AMS				KICKO	FF R	ETU	RNS			PUNT	RETU	JRN:	S	
YEAR	TEAM	ST	ΑT	TT	FF	FR-YDS	ВР	BFG	BXP	NO	YDS	AVG	FC	LG	TD	NO	YDS	AVG	FC	LG	TD
2019	Cincinnati	4	1	5	0	0-0	0	0	0	_	_	_	_	_	_	_	_	_	_	_	_
CAREER	3	4	1	5	0	0-0) 0	0	0	_	_	_	_	_	_	_	_	_	_	_	

RECEIVING SINGLE-GAME HIGHS: RECEPTIONS—1 (three times; most recently on 11-10-19 vs. Baltimore). YARDS—9 (11-10-19 vs. Baltimore). LONG—9 (11-10-19 vs. Baltimore). TOUCHDOWNS—(none).

2019 GAME-BY-GAME														
			RE	CEIVING		RUSHING								
DATE	OPPONENT	NO	YDS	AVG	LG	TD	ATT	YDS	AVG	LG	TD			
9-8 9-15 9-22 9-30	at Seattle SAN FRANCISCO at Buffalo at Pittsburgh		PRAI PRAI	CTICE SQUAD CTICE SQUAD CTICE SQUAD CTICE SQUAD				PRACT PRACT	ICE SQUAD ICE SQUAD ICE SQUAD ICE SQUAD					
10-6	ARIZONA	1	6	6.0	6	0	_	_	_	_	_			
10-13	at Baltimore	0	0	_	_	0	_	_	_	_	_			
10-20	JACKSONVILLE	0	0	_	_	0	_	_	_	_	_			
10-27 11-3	L.A. Rams (London) — BYE —	1	3	3.0	3	0	_	_	_	_	_			
11-10	BALTIMORE	1	9	9.0	9	0	_	_	_	_	_			
11-17	at Oakland	0	0	_	_	0	_	_	_	_	_			
11-24	PITTSBURGH	0	0	_	_	0	_	_	_	_	_			
12-1	N.Y. JETS	0	0	_	_	0	_	_	_	_	_			
12-8	at Cleveland	0	0	_	_	0	_	_	_	_	_			
12-15	NEW ENGLAND	0	0	_	_	0	_	_	_	_	_			
12-22	at Miami	0	Ö	_	_	ŏ I	_	_	_	_	_			
12-29	CLEVELAND		ŭ	INACTIVE		,	INACTIVE							
TOTALS	•	3	18	6.0	9	0	_	_	_					

					SPEC	IAL TEA	MS				KICKO	FF R	ETU	RNS		PUNT RETURNS						
DATE	OPPONENT	ST	ΑT	TT	FF	FR-YDS	BP	BFG	BXP	NO	YDS	AVG	FC	LG	TD	NO	YDS	AVG	FC	LG	TD	
9-8 9-15 9-22 9-30	at Seattle SAN FRANCISCO at Buffalo at Pittsburgh				PRAC PRAC	CTICE SQUA CTICE SQUA CTICE SQUA CTICE SQUA	AD AD				PRA PRA	CTICE CTICE CTICE CTICE	SQUA SQUA	D D			PRAC PRAC	CTICE S CTICE S CTICE S CTICE S	QUAD QUAD))		
10-6	ARIZONA	0	0	0	0	0-0	0	0	0	-	_	_	_	_	_	_	_	_	_	_	_	
10-13	at Baltimore	0	0	0	0	0-0	0	0	0	-	_	_	_	_	_	_	_	_	_	_	_	
10-20	JACKSONVILLE	0	0	0	0	0-0	0	0	0	_	_	_	_	_	_	_	_	_	_	_	_	
10-27 11-3	L.A. Rams (London) — BYE —	0	0	0	0	0-0	0	0	0	-	_	_	_	_	_	-	_	_	_	_	_	
11-10	BALTIMORE	0	0	0	0	0-0	0	0	0	_	_	_	_	_	_	_	_	_	_	_	_	
11-17	at Oakland	0	0	0	0	0-0	0	0	0	_	_	_	_	_	_	_	_	_	_	_	_	
11-24	PITTSBURGH	0	0	0	0	0-0	0	0	0	_	_	_	_	_	_	_	_	_	_	_	_	
12-1	N.Y. JETS	1	0	1	0	0-0	0	0	0	_	_	_	_	_	_	_	_	_	_	_	_	
12-8	at Cleveland	0	0	0	0	0-0	0	0	0	_	_	_	_	_	_	_	_	_	_	_	_	
12-15	NEW ENGLAND	2	0	2	0	0-0	0	0	0	_	_	_	_	_	_	_	_	_	_	_	_	
12-22	at Miami	1	1	2	0	0-0	0	0	0	_	_	_	_	_	_	_	_	_	_	_	_	
12-29	CLEVELAND		INACTIVE									INACTIVE INACTIVE										
TOTALS		4	1	5	0	0-0	0	0	0	_	_	_	_	_	_	_	_	_	_	_	_	

PATRICK, JACQUES

HB #31

Height: 6-2 Weight: 231

College: Florida State

Experience: Rookie in 2020

2019 games-starts: 0-0 Career games-starts: 0-0 Born: 1-7-97

Hometown: Orlando, Fla.

Acquired: FA'20

At 6-3, 226 pounds, Patrick is a big, strong rusher who looks to make the leap from the XFL to NFL ... Played with XFL's Tampa Bay Vipers in early 2020, and rushed 60 times for 254 yards (4.2 average) and two TDs ... Played collegiately at Florida State University, where he played in 45 games (13 starts) and rushed 366 times for 1790 yards (4.9) and 17 TDs ... Will be classified as a rookie in 2020, as he was draft-eligible in '19 but has not previously signed an NFL contract.

Career transactions: Signed with Cincinnati as free agent (first NFL contract) on 4-17-20.

XFL highlights: Played in all five games for the XFL's Tampa Bay

Vipers in 2020 ... Rushed 60 times for 254 yards (third in XFL) and two TDs ... Rushed for season-high 108 yards and a TD on 21 carries on March 1 vs. the DC Defenders.

College: Spent four seasons (2015-18) at Florida State ... Played in 45 career games (13 starts), and rushed 366 times for 1790 yards (4.9) and 17 TDs ... Also had 47 catches for 356 yards and a TD.

Personal: Hometown is Orlando, Fla. ... Attended Timber Creek High School in Orlando, where as a senior he posted 2576 yards and 32 TDs on 276 carries, en route to Florida Gatorade Player of the Year honors ... Played in the 2015 Under Armour All-American Game ... Social science major at Florida State.

	JACQUES PATRICK'S STATISTICS																
		REC	EIVIN	1G		SCORING											
YEAR TEAM	G-S	ATT	YDS	AVG	LG	TD	NO	YDS	AVG	LG	TD	TD	TD-R	TD-P	TD-Rt	2-PtC	PTS
2019 —	0-0		DID N	OT PLA	Y*			NOT PLA	۱Y*		DID NOT PLAY*						
CAREER	0-0	0	0	_	_	0	_	_	_	_	_	_	_	_	_	_	

^{*} NOTE: Patrick was not with an NFL team in 2019.

PERINE, SAMAJE



Height: 5-11 Weight: 240

College: Oklahoma

Experience: 4th-year player in 2020

2019 games-starts: 7-0 (6-0 Cin.; 1-0 Mia.)

Career games-starts: 28-8 Born: 9-16-95

Hometown: Pflugerville, Texas

Acquired: W(Mia.)'20

Perine joined Bengals on waivers from Washington after final roster cuts last year ... Spent first six games on Cincinnati's active roster, moved to practice squad for Games 7-15, and then was signed off practice squad by Miami prior to season finale ... Re-acquired on waivers by Cincinnati in April 2020 ... Totaled four special teams tackles in six games for Cincinnati (no offensive stats) ... Originally a fourth-round draft pick (114th overall) of Washington in 2017 ... Spent his first two seasons (2017-18) with Washington, and rushed for 635 yards and TD on 183 carries, and caught 25 passes for 187 yards and another TD ... Also played on special teams for Washington, and saw time as kickoff returner ... Played collegiately at University of Oklahoma, where he shared backfield with Bengals HB Joe Mixon ... Finished college career as OU's all-time leading rusher (4122 yards) despite turning pro after three seasons, and also set NCAA's single-game rushing record as freshman in 2014 (427 yards vs. Kansas).

Career transactions: Selected by Washington in fourth round of 2017 NFL Draft (114th overall) ... Signed with Washington on 5-11-17 ... Waived by Washington on 8-31-19 ... Acquired by Cincinnati on waivers from Washington on 9-1-19 ... Waived by Bengals on 10-17-19 ... Signed to Bengals practice squad on 10-18-19 ... Signed with Miami as free agent off Bengals practice squad on 12-24-19 ... Waived by Dolphins on 4-27-20 ... Acquired by Cincinnati on waivers from Miami on 4-28-20.

2019 highlights: Played in Games 1-6 for the Bengals, and made four special teams tackles ... Saw five snaps on offense (no statistics), and saw 102 snaps on special teams ... Made Bengals debut in Game 1 at Seattle, and had one special teams tackle ... Recorded season-high two special teams stops in Game 3 at Buffalo ... Waived on Oct. 17 and signed Oct. 18 to Cincinnati's practice squad, where he spent Games 7-15 ... Signed off of Bengals' practice squad by the Miami Dolphins on Dec. 24 ... Played on offense and special teams in Dolphins' season finale at New England and had five carries for 16 yards.

Previous seasons: 2017—Played in all 16 games as a rookie, earning eight starts ... Led Washington in rushing attempts (175) and rushing yards (603) ... Scored one rushing TD, and also recorded 22 receptions for 182 yards and a receiving TD ... Also was a special teams contributor, and returned two kickoffs for 48 yards ... Made his NFL debut on Sept. 10 vs. Philadelphia, and played on special teams (recorded no statistics) ... Made his first career start on Sept. 24 vs. Oakland, and rushed 19 times for 49 yards, and caught a six-yard pass ... Helped Washington to a win over San Francisco on Oct. 15, with three catches for 24 yards and his first career TD ... Rushed 23 times for career-high 117 yards and a TD on Nov. 19 at New Orleans ... On Nov. 23 vs. the N.Y. Giants, gained 100 yards on a career-high 24 rushes. **2018**—Played in five games (Games 5-6, 8-9 and 16) for the Washington ... Totaled eight rushes for 32 yards, and caught three passes for five yards ... On Nov. 4 vs. Atlanta, he totaled 20 yards on two carries, and caught two passes for eight yards.

College: Spent three seasons (2014-16) at Oklahoma ... Played in 36 games, with 30 starts, and shared the Sooners backfield his final two seasons with Bengals HB Joe Mixon ... Finished college career as OU's all-time leading rusher (4122 yards), despite turning pro after just three seasons ... Also set the NCAA's single-game rushing record as a freshman in 2014, when he rushed for 427 yards vs. Kansas ... Finished career ranked fifth in school history in rushing TDs (49), fifth in carries (685) and sixth in all-purpose yards (4443) ... Team captain as a junior in 2016.

Personal: Hometown is Pflugerville, Texas ... Attended Hendrickson High School in Pflugerville, where he rushed for 1492 yards and 12 TDs as a senior ... As a junior, rushed for 1992 yards and 16 TDs ... Human relations major at Oklahoma ... First name is pronounced "suh-MAH-jay" and last name is pronounced "PEE-rhine."

SAMAJE PERINE'S STATISTICS																					
					Rl	JSHING)			RECEIVING SCORING											
YEAR	TEAM	G-S		ATT	YDS	AVG	LG	TD	NO	YDS	AVG	LG	TD		TD	TD-R	TD-P	TD-Rt	2-P	tC	PTS
2017 2018 2019	Washington Washington Cincinnati Miami	16-8 5-0 6-0 1-0		175 8 0 5	603 32 0 16	4.0	30 11 — 9	1 0 0 0	22 3 0 0	182 5 0	8.3 1.7 —	25 8 —	1 0 0 0		2 0 0 0	1 0 0 0	1 0 0 0	0 0 0		0 0 0	12 0 0 0
WASH. CIN. TO MIA. TO		21-8 6-0 1-0		183 0 5	635 0 16	_	30 - 9	1 0 0	25 0 0	187 0 0	7.5 — —	25 — —	1 0 0		2 0 0	1 0 0	1 0 0	0 0 0		0 0 0	12 0 0
CAREE	R	28-8		188	651	3.5	30	1	25	187	7.5	25	1		2	1	1	0		0	12
					SPECI	AL TEA	MS				KICKO	FF R	ETUR	NS			PUNT	RETU	JRNS	;	
YEAR	TEAM	ST	ΑT	TT	FF	FR-YDS	BP	BFG	BXP	NO	YDS	AVG	FC	LG	TD	NO	YDS	AVG	FC	LG	TD
2017 2019	Washington Cincinnati	0 3	0	0	0	0-0 0-0	0	0	0	2	48 0	24.0	0	28 —	0	_	_	_	_		_
CAREE	R	3	1	4	0	0-0	0	0	0	2	48	24.0	0	28	0	1 –	_	_	_	_	

2019 GAME-BY-GAME														
			R	USHING				REC	EIVING					
DATE	OPPONENT	ATT	YDS	AVG	LG	TD	NO	YDS	AVG	LG	TD			
			C	incinnati										
9-8	at Seattle	0	0	_	_	0	_	_	_	_	_			
9-15	SAN FRANCISCO	0	0	_	_	0	_	_	_	_	_			
9-22	at Buffalo	0	0	_	_	0	_	_	_	_	_			
9-30	at Pittsburgh	0	0	_	_	0	_	_	_	_	_			
10-6	ARIZONA	0	0	_	_	0	_	_	_	_	_			
10-13	at Baltimore	0	0		_	0	_	_	_	_	_			
10-20	JACKSONVILLE			CTICE SQUAD					ICE SQUAD					
10-27	L.A. Rams (London)		PRA	CTICE SQUAD				PRACT	ICE SQUAD					
11-3	— BYE —		DDA	OTIOE COLIAD				DDAGT	ICE COLLAD					
11-10 11-17	BALTIMORE at Oakland			CTICE SQUAD CTICE SQUAD					ICE SQUAD					
11-17	PITTSBURGH			CTICE SQUAD					ICE SQUAD					
12-1	N.Y. JETS			CTICE SQUAD										
12-1	at Cleveland	PRACTICE SQUAD PRACTICE SQUAD PRACTICE SQUAD PRACTICE SQUAD												
12-15	NEW ENGLAND	PRACTICE SQUAD PRACTICE SQUAD												
12-13	at Miami			CTICE SQUAD				ICE SQUAD						
12-22	at Miami			Miami				110.01	IOL OQUAD					
12-29	at New England	5	16	3.2	9	0	0	0	_	_	0			
CIN. TOT	<u> </u>	1 0	0			0								
MIA. TO		5	16	3.2	9	0		0	_	_	0			
2020 TO		 	5	16	3.2	9	0	0	0					
2020 10	IALO	I	5	10	J.Z	9	1 0	U	U	_	_			

					SPEC	IAL TEA	MS			KICKOFF RETURNS						PUNT RETURNS					
DATE	OPPONENT	ST	ΑT	TT	FF	FR-YDS	BP	BFG	BXP	NO	YDS	AVG	FC	LG	TD	NO	YDS	AVG	FC	LG	TD
					Ci	ncinnati	i														
9-8	at Seattle	1	0	1	0	0-0	0	0	0	-	_	_	_	_	_	_	_	_	_	_	_
9-15	SAN FRANCISCO	0	0	0	0	0-0	0	0	0	-	_	_	_	_	_	_	_	_	_	_	_
9-22 9-30	at Buffalo	1	1	2	0	0-0 0-0	0	Ü	0	_	_	_	_	_	_	_	_	_	_	_	_
9-30 10-6	at Pittsburgh ARIZONA	0	0	1	0	0-0	0	0	0 0		_	_	_	_	_		_	_	_	_	_
10-13	at Baltimore	Ιό	0	Ó	Ô	0-0	0	0	ő		_	_	_		_		_	_	_	_	_
10-20	JACKSONVILLE	ľ	·	·	PRAC	CTICE SQU	PRACTICE SQUAD							PRACTICE SQUAD							
10-27	L.A. Rams (London)		PRACTICE SQUAD									PRACTICE SQUAD PRACTICE SQUAD									
11-3	— BYE — `																				
11-10	BALTIMORE					CTICE SQU						CTICE						CTICE S			
11-17 11-24	at Oakland PITTSBURGH					CTICE SQU CTICE SQU						CTICE						CTICE S CTICE S			
12-1	N.Y. JETS					CTICE SQU						CTICE						TICE S			
12-8	at Cleveland					CTICE SQU						CTICE						TICE S			
12-15	NEW ENGLAND					CTICE SQU				PRACTICE SQUAD PRACTICE S											
12-22	at Miami				PRAC	CTICE SQU	AD				PRA	CTICE	SQUA	D			PRA(CTICE S	QUAD		
						Miami															
12-29	at New England	0	0	0	0	0-0	0	0	0	_	_	_	_	_	_	_	_	_	_	_	_
CIN. TOT	CIN. TOTALS			4	0	0-0	0	0	0	_	_	_	_	_	_	_	_	_	_	_	
MIA. TOT	MIA. TOTALS			0	0	0-0	0	0	0	-	_	_	_	_	_	-	_	_	_	_	_
2019 TO	3	1	4	0	0-0	0	0	0	_	_	_	_	_	_	_	_	_	_	_		

PHILLIPS, DARIUS



Height: 5-10 Weight: 190

College: Western Michigan

Experience: 3rd-year player in 2020

2019 games-starts: 8-1 Career games-starts: 23-2

Born: 6-26-95 Hometown: Detroit. Mich.

Acquired: D5c'18

A Bengals fifth-round pick in 2018, Phillips spent eight weeks on Reserve/Injured (left knee) in '19, but when healthy he turned heads with his playmaking ability and a nose for the football ... Led team in INTs (four) and tied for third in PDs (seven), despite playing in just eight games (one start) and seeing action on 108 (of possible 1070) defensive snaps ... Played in 15 games as a rookie (one start at nickel DB), and had 19 tackles, two PDs and FF ... In college, he set FBS career record with 12 total returns for TDs, tied FBS record with five career pick-sixes, and ranked sixth in FBS history with 3145 career kickoff return yards.

Career transactions: Selected by Cincinnati in fifth round of 2018 NFL Draft (170th overall) ... Signed with Bengals on 5-12-18.

2019 highlights: Played in eight games, with one start ... Suffered left knee injury in Game 3 at Buffalo, and spent Games 4-11 on Reserve/Injured ... Led team in INTs (four) and tied for third in PDs (seven), despite playing 108 (of possible 1070) defensive snaps on the season ... Served as Bengals' No. 1 kickoff returner for Games 1-3, prior to injury ... In Game 3 at Buffalo, picked off Bills QB Josh Allen and returned it 27 yards, setting up a Bengals TD drive ... Placed on Reserve/Injured (left knee) on Sept. 26, then returned to active roster on Nov. 29 ... Picked off Dolphins QB Ryan Fitzpatrick in Game 15 at Miami, and had three total PDs ... In season finale vs. Cleveland, recorded his first career multi-INT game when he picked off QB Baker Mayfield twice, including one that set up a TD drive, and also had an additional PD; also vs. Cleveland, was part of defensive effort that held Browns RB Nick Chubb, who entered the game as

the NFL's leading rusher (5.0 yards per carry, 99.6 yards per game), to just a 3.2-yard average and 41 total rushing yards.

Previous seasons: 2018—Played in 15 games, with one start at nickel DB ... Did not play Sept. 23 at Carolina ... Started in place of injured Dre Kirkpatrick Dec. 9 at L.A. Chargers ... Finished season with 19 total tackles on defense, including two PDs and one FF ... Recorded season-high five tackles along with a PD in two games — Oct. 28 vs. Tampa Bay and Dec. 23 at Cleveland ... On Oct. 14 vs. Pittsburgh, recorded a FF in the fourth quarter.

College: Spent five years (2013-17) at Western Michigan, with a redshirt season in '13 ... Played in 51 games, and totaled 127 tackles, including 13 for losses, with 47 passes defensed, 12 INTs, four FFs and three FRs ... Considered one of top playmakers in FBS history, he scored 14 career TDs in five different ways (five KOR, one PR, five INT, one FR, two receiving) ... Set FBS career record with 12 total returns for TDs, tied FBS record with five career pick-sixes, and ranked sixth in FBS history with 3145 career kickoff return yards ... In eight career games against teams from "Power Five" conferences, totaled 20 KORs for 726 yards (36.3) and three TDs, four INTs, one FF, a 67-yard FR for a TD, nine pass breakups and three TFLs ... Two-time MAC Special Teams Player of the Year (2016 and '17) ... Began career as WR, before switching to CB as a sophomore.

Personal: Hometown is Detroit, Mich. ... Attended Robichaud High School in Dearborn Heights, Mich. ... Played prep football and basketball.

						D	ARI	US	PH	LLIP	S'	ST	ATIS	TIC	S								
						DE	FEN:	SE					IN	TERC	EPTI	ONS			\$	CORI	NG		
							SKS-			FR.									Т	D-	TD-		
YEAR	TEAM	G-S		ST	ΑT	TT	YDS	PD	FF	YDS	;	I	10	YDS	AVG	LG	TD	Т	D Int	Rt F	RRt	S	PTS
2018	Cincinnati	15-1		18	1	19	0-0	2	1	0-0)		0	0	_	_	0	-	_	_	_	_	_
2019	Cincinnati	8-1		4	0	4	0-0	7	0	0-0)		4	82	20.5	28	0	-	_	_	_	_	_
CAREER	}	23-2		22	1	23	0-0	9	1	0-0)		4	82	20.5	28	0	-	_	_	_	_	
					SPEC	IAL T	EAM:	S					KICK	OFF R	ETU	RNS			PUNT	RET	URN	S	
YEAR	TEAM	ST	ΑT	TT	FF	FR-Y	S B	P E	BFG	BXP		NO	YDS	AVG	FC	LG	TD	NO	YDS	AVG	FC	LG	TD
2018	Cincinnati	1	2	3	0	C	-0	0	0	0		_	_	_	_	_	_	2	24	12.0	1	16	0
2019	Cincinnati	0	1	1	0	C	-0	0	0	0		17	373	21.9	0	37	0	3	8	2.7	1	9	0
CAREER	₹	1	3	4	0	C	-0	0	0	0		17	373	21.9	0	37	0	5	32	6.4	2	16	0

					2019 GA	ME-BY-	GAM	E						
					DEF	ENSE				II	NTERC	EPTIO	NS	
DATE	OPPONENT	ST	AT	TT	SKS-YDS	INT-YDS	PD	FF	FR-YDS	NO	YDS	AVG	LG	TD
9-8 9-15 9-22 9-30 10-6 10-13 10-20 10-27 11-3	at Seattle SAN FRANCISCO at Buffalo at Pittsburgh ARIZONA at Baltimore JACKSONVILLE L.A. Rams (London) — BYE —	0 1 0	0 0 0	0 1 0	RESERVE RESERVE RESERVE	0-0 0-0 1-27 E / INJURED E / INJURED E / INJURED E / INJURED E / INJURED	0 0 1	0 0 0	0-0 0-0 0-0		0 0 27 RESERVE RESERVE RESERVE RESERVE	/ INJURE / INJURE / INJURE	:D :D :D	0 0 0
11-10 11-17 11-24 12-1 12-8 12-15 12-22 12-29	BALTIMORE at Oakland PITTSBURGH N.Y. JETS at Cleveland NEW ENGLAND at Miami CLEVELAND	1 0 0 1 1	0 0 0 0	1 0 0 1 1	RESERVE	E / INJURED E / INJURED E / INJURED 0-0 0-0 0-0 1-0 2-55	0 0 0 3 3	0 0 0 0	0-0 0-0 0-0 0-0 0-0		RESERVE RESERVE RESERVE 0 0 0 0 0 55	/ INJURE	D	0 0 0 0
12-22	at Miami	1 1	0 0	1 1 4	0-0	1-0	3 3 7		0-0	1 2	0 0 55 82	2		27.5 28

				,	SPEC	IAL TEA	MS			ı	(ICK	FF R	ETU	RNS			PUNT	RET	URN	S	
DATE	OPPONENT	ST	ΑT	TT	FF	FR-YDS	BP	BFG	BXP	NO	YDS	AVG	FC	LG	TD	NO	YDS	AVG	FC	LG	TD
9-8 9-15 9-22 9-30 10-6 10-13 10-20 10-27	at Seattle SAN FRANCISCO at Buffalo at Pittsburgh ARIZONA at Baltimore JACKSONVILLE L.A. Rams (London)	0 0 0	0 0 0		RESER RESER	0-0 0-0 0-0 RVE / INJUF RVE / INJUF RVE / INJUF RVE / INJUF	RED RED RED	0 0 0	0 0 0	0 4 2	RESE RESE RESE	25.0 18.5 ERVE / II ERVE / II ERVE / II ERVE / II	NJURI NJURI NJURI	ED ED ED	0 0 0	0 0 0	RESEI RESEI RESEI	RVE / IN RVE / IN RVE / IN RVE / IN RVE / IN	JUREI JUREI JUREI	D D D	0 0 0
11-3 11-10 11-17 11-24 12-1 12-8 12-15 12-22 12-29	— BYE — BALTIMORE at Oakland PITTSBURGH N.Y. JETS at Cleveland NEW ENGLAND at Miami CLEVELAND	0 0 0	0 0 1 0		RESER	RVE / INJUF RVE / INJUF RVE / INJUF 0-0 0-0 0-0 0-0	RED	0 0 0	0 0 0 0	0 5 2 2	RESE	ERVE / II ERVE / II ERVE / II 	NJURI	ED	0 0 0 0	0 1 1 1 0	RESE	RVE / IN RVE / IN RVE / IN 	JURE	D	0 0 0
TOTALS	OLL VLL, UVD	0	1	1	0	0-0	0	0	0	17	373	21.9	0	37	0	3	8	2.7	1	9	0

PRATT, GERMAINE LB #57



Height: 6-3 Weight: 245

College: North Carolina State

Experience: 2nd-year player in 2020

2019 games-starts: 16-9 Career games-starts: 16-9

Born: 5-21-96

Hometown: High Point, N.C.

Acquired: D3'19

A third-round draft choice of the Bengals in 2019, Pratt played in all 16 games as a rookie and saw an increased role on defense as the season progressed ... Began season as a reserve, before moving into starting role for the final eight games ... Ranked fifth on team with 72 tackles, despite seeing action on just 40 percent (436 of 1070) of possible defensive snaps ... Spent five seasons at N.C. State (2014-18), with a redshirt year in '16, and saw action in 50 career games ... Began college career at safety, before moving to linebacker during redshirt season in 2016 ... Led team in tackles (104) and earned first-team All-ACC honors in 2018, his first season as a starting LB.

Career transactions: Selected by Cincinnati in third round of 2019 NFL Draft (72nd overall) ... Signed with Bengals on 6-27-19.

2019 highlights: Played in all 16 games (nine starts) ... Began season in reserve role, before moving into starting role for the final eight games ... Ranked fifth on team with 72 tackles, despite seeing action on just 40 percent (436 of 1070) of possible defensive snaps ... Also a contributor on special teams, with four tackles ... Made NFL debut in Game 1 at Seattle, and had one tackle ... Made his first career start in Game 6 at Baltimore, lining up as third LB, and totaled five tackles ... Led team in tackles (eight) for first time in Game 13 at

Cleveland ... Hit double-digit tackles for first time in Game 14 vs. New England ... Notched 11 tackles in Game 15 at Miami ... Recorded five tackles in season finale vs. Cleveland, and was part of defensive effort that held Browns RB Nick Chubb, who entered the game as the NFL's leading rusher (5.0 yards per carry, 99.6 yards per game), to just a 3.2-yard average and 41 total rushing yards.

College: Spent five seasons (2014-18) at North Carolina State, with a redshirt year in '16 ... Played in 50 career games, with 12 starts ... Totaled 235 career tackles, including 17.5 for losses and six sacks, with three INTs, 10 PBUs, five FFs and three FRs ... Spent his first two seasons (2014-15) as a reserve safety, before switching to linebacker for his final two seasons (2017-18) ... In 2018, his first season as a full-time starting LB, led team in tackles (104) despite missing two games and earned first-team All-ACC honors ... Team captain in 2018

Personal: Hometown is High Point, N.C. ... Attended Central High School in High Point, where he played S and WR ... All-state selection at DB as a high school senior, and was named the Piedmont Triad 4A Conference's Defensive Player of the Year ... Graduated from N.C. State with degree in parks, recreation and tourism management.

						G	=RM	IAI	NE P	RAT"	Γ'S	S S	TAT	ISTIC	S								
						DI	FEN	SE					- 11	ITERC	EPT	ONS			S	COR	ING		
YEAR	TEAM	G-S		ST	AT	TT	SKS- YDS		D FF	FR YDS			NO	YDS	AVG	LG	TD	TD	Ti Inti	_	TD- FRRt	s	PTS
2019	Cincinnati	16-9		47	25	72	0-0)	0 0	0-0)		_	_	_	_	_	_		_	_	_	_
CAREER	₹	16-9		47	25	72	0-0)	0 0) 0-()		_	_	_	_	_	_			_	_	_
					SPE	CIAL 1	EAM	IS					KICK	OFF F	RETU	RNS			PUNT	RET	URN	S	
YEAR	TEAM	ST	ΑT	TT	FF	FR-Y	DS E	BP	BFG	BXP		NO	YDS	AVG	FC	LG	TD	NO	YDS	AVG	FC	LG	TD
2019	Cincinnati	3	1	4	0		0-0	0	0	0		_	_	_	_	_	_	_	_	_	_	_	_
CAREER	₹	3	1	4	0		0-0	0	0	0		_	_	_	_	_	_	_	_		_	_	_

					2019 GA	ME-BY-	GAM	E						
					DEF	ENSE				I	NTERC	EPTIO	NS	
DATE	OPPONENT	ST	AT	TT	SKS-YDS	INT-YDS	PD	FF	FR-YDS	NO	YDS	AVG	LG	TD
9-8	at Seattle	0	1	1	0-0	0-0	0	0	0-0	_	_	_	_	_
9-15	SAN FRANCISCO	0	0	0	0-0	0-0	0	0	0-0	l –	_	_	_	_
9-22	at Buffalo	0	1	1	0-0	0-0	0	0	0-0	l –	_	_	_	_
9-30	at Pittsburgh	1	1	2	0-0	0-0	0	0	0-0	_	_	_	_	_
10-6	ARIZONA	1	0	1	0-0	0-0	0	0	0-0	-	_	_	_	_
10-13	at Baltimore	4	1	5	0-0	0-0	0	0	0-0	_	_	_	_	_
10-20	JACKSONVILLE	3	2	5	0-0	0-0	0	0	0-0	-	_	_	_	_
10-27	L.A. Rams (London)	1	0	1	0-0	0-0	0	0	0-0	-	_	_	_	_
11-3	— BYE — `													
11-10	BALTIMORE	3	1	4	0-0	0-0	0	0	0-0	-	_	_	_	_
11-17	at Oakland	2	4	6	0-0	0-0	0	0	0-0	-	_	_	_	_
11-24	PITTSBURGH	6	1	7	0-0	0-0	0	0	0-0	_	_	_	_	_
12-1	N.Y. JETS	3	2	5	0-0	0-0	0	0	0-0	_	_	_	_	_
12-8	at Cleveland	5	3	8	0-0	0-0	0	0	0-0	_	_	_	_	_
12-15	NEW ENGLAND	7	3	10	0-0	0-0	0	0	0-0	_	_	_	_	_
12-22	at Miami	9	2	11	0-0	0-0	0	0	0-0	_	_	_	_	_
12-29	CLEVELAND	2	3	5	0-0	0-0	0	0	0-0	_	_	_	_	_
TOTALS		47	25	72	0-0	0-0	0	0	0-0	_	_	_	_	

				;	SPEC	IAL TEA	MS				KICK	OFF R	ETU	RNS			PUN	ΓRET	URN	S	
DATE	OPPONENT	ST	ΑT	TT	FF	FR-YDS	BP	BFG	BXP	NO	YDS	AVG	FC	LG	TD	NO	YDS	AVG	FC	LG	TD
9-8	at Seattle	0	0	0	0	0-0	0	0	0	_	_	_	_	_	_	_	_	_	_	_	_
9-15	SAN FRANCISCO	0	0	0	0	0-0	0	0	0	l –	_	_	_	_	_	_	_	_	_	_	_
9-22	at Buffalo	0	0	0	0	0-0	0	0	0	l —	_	_	_	_	_	_	_	_	_	_	_
9-30	at Pittsburgh	0	0	0	0	0-0	0	0	0	l —	_	_	_	_	_	_	_	_	_	_	_
10-6	ARIZONA	1	0	1	0	0-0	0	0	0	_	_	_	_	_	_	_	_	_	_	_	_
10-13	at Baltimore	1	0	1	0	0-0	0	0	0	_	_	_	_	_	_	_	_	_	_	_	_
10-20	JACKSONVILLE	0	1	1	0	0-0	0	0	0	l —	_	_	_	_	_	_	_	_	_	_	_
10-27	L.A. Rams (London)	0	0	0	0	0-0	0	0	0	_	_	_	_	_	_	_	_	_	_	_	_
11-3	— BYE — `																				
11-10	BALTIMORE	0	0	0	0	0-0	0	0	0	_	_	_	_	_	_	_	_	_	_	_	_
11-17	at Oakland	0	0	0	0	0-0	0	0	0	_	_	_	_	_	_	_	_	_	_	_	_
11-24	PITTSBURGH	0	0	0	0	0-0	0	0	0	_	_	_	_	_	_	_	_	_	_	_	_
12-1	N.Y. JETS	0	0	0	0	0-0	0	0	0	_	_	_	_	_	_	_	_	_	_	_	_
12-8	at Cleveland	0	0	0	0	0-0	0	0	0	_	_	_	_	_	_	_	_	_	_	_	_
12-15	NEW ENGLAND	0	0	0	0	0-0	0	0	0	_	_	_	_	_	_	_	_	_	_	_	_
12-22	at Miami	1	0	1	0	0-0	0	0	0	_	_	_	_	_	_	_	_	_	_	_	_
12-29	CLEVELAND	0	0	0	0	0-0	0	0	0	-	_	_	_	_	_	-	_	_	_	_	_
TOTALS		3	1	4	0	0-0	0	0	0	-	_	_	_	_	_	-	_	_	_	_	

PRICE, BILLY





Height: 6-4 Weight: 310

College: Ohio State

Experience: 3rd-year player in 2020

2019 games-starts: 16-8 Career games-starts: 26-18

Born: 10-11-94

Hometown: Austintown, Ohio

Acquired: D1'18

Cincinnati's first-round pick in 2018, Price is versatile lineman who earned starts at all three interior OL positions over his first two seasons ... Played all 16 games in 2019, with eight starts (seven at LG, one at RG) ... Served as Bengals' No. 1 C as rookie in 2018, but was limited by injuries to just 10 games (all starts) ... Has helped HB Joe Mixon to back-to-back 1000-yard seasons, including AFC best 1168 rushing yards in 2018 ... Entering 2020, Bengals average 4.4 yards/rush and 103.3 yards/game in Price's 18 career starts ... Four-year starter in college at Ohio State, and started school-record 55 straight games.

Career transactions: Selected by Cincinnati in first round of 2018 NFL Draft (21st overall) ... Signed with Bengals on 5-21-18.

2019 highlights: Played in all 16 games, with eight starts (seven at LG, one at RG) ... Started at LG in place of injured Michael Jordan in Game 3 at Buffalo, then took over as No. 1 LG for Games 6-11; Started at RG in place of injured John Miller in Game 15 at Miami ... Aided in blocking effort that helped HB Joe Mixon to his second consecutive 1000-yard rushing season (1137), while also scoring five rushing touchdowns ... In Game 9 vs. Baltimore, aided in blocking effort for Mixon's 114 rushing yards ... Helped Bengals to 173 rushing yards (on 22 attempts) in Game 10 at Oakland.

Previous seasons: 2018—Played and started in 10 games at C (Game 1-2, 9-16) ... Missed Games 3-8 due to foot injury suffered in Game 2 vs. Baltimore ... Contributed to blocking for HB Joe Mixon, who rushed for AFC-best 1168 yards and became the first Bengal to rush for 1000 yards since Jeremy Hill in 2014 ... Aided blocking effort for four 100-yard rushing games by Mixon ... On Nov. 25 vs. Cleveland, supported season-high 155 yards from scrimmage for Mixon ... Assisted offense in controlling season-high time of possession (33:19) Dec. 16 vs. Oakland; supported Mixon's season-high 129 rushing yards ... Selected to All-Rookie team by Professional Football Writers of America.

College: Spent five years (2013-17) at Ohio State, with a redshirt season in '13 ... Started all 55 possible games in his OSU career, setting school record for both starts and consecutive starts (both previous records were 50, by current University of Cincinnati head coach Luke Fickell) ... Two-time team captain (2016 and '17) ... Aided blocking effort for OSU rushing offenses that led the Big Ten three times (2015-17) and ranked in the top 20 nationally all four years of his career ... After spending first three seasons at G, moved to C as a senior in 2017 ... In first season at C, won Rimington Trophy as nation's most outstanding center, was unanimous first-team All-American, won Rimington-Pace Big Ten Offensive Lineman of the Year, and was first-team All-Big Ten (coaches and media) and Academic All-Big Ten Conference ... As a redshirt freshman in 2014, started all 15 games at G and helped OSU to national title.

Personal: Hometown is Austintown, Ohio ... Attended Fitch High School in Austintown ... Played defensive line, and as a senior in 2012 was named first-team all state and Division I co-defensive player of the year in Ohio (AP) ... Helped Fitch to state playoff berths as a sophomore, junior and senior ... Also competed in track and field (discus and shotput) ... Business administration major at Ohio State, with a specialization in operations management ... Two-time Academic All-Big Ten Conference (2014 and '17), two-time OSU Scholar-Athlete ('13 and '14) ... Married (wife Taylor).

	BILLY PRICE'S	STATISTICS	
	GAMES-S	TARTS	
YEAR	TEAM	GAMES	STARTS
2018	Cincinnati	10	10
2019	Cincinnati		8
CAREER		26	18

OT #71



PRINCE, ISAIAH

Height: 6-7 Weight: 305

College: Ohio State

Experience: 2nd-year player in 2020

2019 games-starts: 4-2 (4-2 Mia., 0-0 Cin.)

Career games-starts: 4-2

Born: 7-29-97 Hometown: Greenbelt, Md.

Acquired: W(Mia.)'19

A long and athletic OT prospect at 6-7, 305 pounds, Prince joined the Bengals on waivers from Miami in December 2019 ... Inactive for all four games with Cincinnati in 2019, but enters '20 season looking to add depth at OT ... Originally a sixth-round pick of the Dolphins in 2019 ... Played in four games for the Dolphins, with two starts (one at RT, one as an extra OL) ... In college at Ohio State, played 54 games with 41 starts at RT, and earned first-team All-Big Ten honors as a senior.

Career transactions: Selected by Miami in sixth round of 2019 NFL Draft (202nd overall) ... Signed with Dolphins on 5-10-19 ... Waived by Dolphins on 12-5-19 ... Acquired by Cincinnati on waivers from Miami on 12-6-19.

2019 highlights: Played in four games (all with Miami), with two starts ... Inactive for Games 1-3 ... Made first career start (RT) in Game 4 vs. the L.A. Chargers ... Started again the following week, in Game 5 vs. Washington, as an extra OL ... Played in Games 5-6 ... Inactive for Games 7-12 ... Waived by Dolphins on Dec. 5, and acquired by Bengals on Dec. 6 ... Inactive for all four games while with Cincinnati.

College: Played four seasons (2015-18) at Ohio State, and saw action in 54 career games (41 starts at RT) ... Served as OSU's starting RT for his final three seasons ... Started 41 consecutive games to finish his career ... Team captain as a senior, and earned first-team All-Big Ten honors for Buckeye team that won the Big Ten Championship and Rose Bowl.

Personal: Hometown is Greenbelt, Md. (outside Washington D.C.) ... Attended Eleanor Roosevelt High School in Greenbelt, where he earned first-team all-state honors as a senior and helped his team to an 11-1 record ... Sport industry major at Ohio State.

	ISAIAI	H PRINCE'S STATIS	TICS	
		GAMES-STARTS		
YEAR	TEAM		GAMES	STARTS
2019	Miami		4	2
	Cincinnati		*DID	NOT PLAY
CARFER			4	2

* NOTE: Prince was inactive for four regular-season games with Cincinnati in 2019.

READER, D.J.





Height: 6-3 Weight: 347

College: Clemson

Experience: 5th-year player in 2020

2019 games-starts: 15-15 Career games-starts: 61-52

Born: 7-1-94

Hometown: Greensboro, N.C. Acquired: UFA(Hou.)'20

A coveted unrestricted free agent acquisition, Reader enters his first season in Cincinnati after spending his first four years (2016-19) with Houston ... At a massive 347 pounds, is considered a stout presence on the interior of the defensive line who excels particularly in run defense ... Enters 2020 with 61 career games played (52 starts), 154 tackles and 6.5 sacks ... Helped Texans rank No. 3 in the NFL in run defense in 2018 ... Originally a fifth-round pick of the Texans in 2016 ... Considered an impressive athlete for his size, and was a first baseman and pitcher for Clemson's nationally ranked baseball team in 2013.

Career transactions: Selected by Houston in fifth round of 2016 NFL Draft (166th overall) ... Signed with Texans on 5-6-16 ... Signed as unrestricted free agent with Cincinnati on 4-2-20.

2019 highlights: Played and started 15 games for Houston, as well as both of the Texans' playoff games ... Recorded 52 tackles and 2.5 sacks ... On Sept. 22 at the L.A. Chargers, posted 1.5 sacks of Philip Rivers ... On Oct. 6 vs. Atlanta, recorded a sack of Matt Ryan on third-and-two that forced a Falcons punt and set up Texans TD drive ... Posted career-high seven tackles on Dec. 1 vs. New England ... Started both of Houston's postseason games, and totaled seven tackles.

Previous seasons: 2016—Played in all 16 games, and his seven starts were the fifth most by a rookie in franchise history and most since J.J. Watt in 2011 ... Totaled 22 tackles, one sack and a PD ... Helped Texans lead the NFL in total defense (301.3 yards/game) ... Made NFL debut on Sept. 11 vs. Chicago, and had one tackle ... Made first career start on Oct. 30 vs. Detroit, and logged his first career tackle for a loss ... On Nov. 13 at Jacksonville, started his second career game and logged his first career sack, bringing down Blake

Bortles for an eight-yard loss in the fourth quarter ... Started both of Houston's postseason games, and had three tackles and a sack ... Sack came in Wild Card Playoff vs. Houston, when he took down Raiders QB Connor Cook. **2017**—Played and started 14 games for Houston ... Totaled 47 tackles and a sack ... His lone sack of the season came on Oct. 15 vs. Cleveland, when he took down Kevin Hogan. **2018**—Started all 16 games for Houston ... Totaled 33 tackles and two sacks ... Helped Houston rank third in the NFL in rushing defense (82.7 yards/game) and tied for fourth in points allowed (19.8) ... Notched career-high two sacks on Sept. 9 at New England, both were takedowns of Tom Brady ... Started Houston's only postseason game — Jan. 5 vs. Indianapolis — and had six tackles.

College: Spent four seasons (2012-15) at Clemson ... Spent his first three seasons as a backup, before finding position as a starter as a senior ... Finished career with 145 tackles, including nine for losses and five sacks ... Team co-captain in as a senior in 2015 ... As a freshman in Spring 2013, he played first base and pitcher on Clemson's nationally ranked baseball team that had 12 future MLB draft picks (played in seven games).

Personal: Hometown is Greensboro, N.C. ... Attended Grimsley High School in Greensboro, where as a senior he racked up 50 tackles and five sacks ... Four-year letterman in football, basketball (starting center) and baseball ... Right-handed pitcher (clocked in the 90s) and DH (batted .529 as a junior) in baseball, and was an all-region selection and team's MVP as both a junior and senior ... His mother, Felicia, played softball at North Carolina A&T from 1985-88, and his father, Glenn Ford, played football at Tennessee from 1978-80 ... Graduated from Clemson in December 2015 with a degree in communication studies.

						D.J.	RE	ADE	R'S S	TATIS	TICS								
					[DEFENS	E				NTER	CEPTI	ONS			SCO	RING		
YEAR	TEAM	G-S	ST	AT	TT	SKS- YDS	PD	FF	FR- YDS	NO	YDS	AVG	LG	TD	TD	TD- IntRt	TD- FRRt	s	PTS
2016	Houston	16-7	7	15	22	1-8	1	0	0-0	_		_	_	_		—	—	_	-
2017	Houston	14-14	23	24	47	1-2	0	Ö	0-0	_	_	_	_	_	_	_	_	_	_
2018	Houston	16-16	23	10	33	2-10	0	0	0-0	_	_	_	_	_	_	_	_	_	_
2019	Houston	15-15	28	24	52	2.5-17	0	0	0-0	_								_	
CAREER	₹	61-52	81	73	154	6.5-37	1	0	0-0	I —	_	_	_	_	I —	_	_	_	_

								POS	TSEA:	SON									
					D	EFENS	SE				INTER	CEPTI	ONS			SCC	RING		
YEAR	TEAM	G-S	ST	AT	TT	SKS- YDS	PD	FF	FR- YDS	NO	YDS	AVG	LG	TD	TD	TD- IntRt	TD- FRRt	S	PTS
2016 2018	Houston Houston	2-2 1-1	2	1	3	1-6 0-0	0	0	0-0 0-0	_	_	_	_	_	_	_	_	_	_
2019	Houston	2-2	4	3	7	0-0	Ö	Ö	0-0	_	_	_	=	_		_	_	=	_
CARFFI	R	5-5	9	7	16	1-6	0	0	0-0	_					_			_	

			201	9 REC	GULAR-SE	EASON (AMI	E-BY-	GAME					
					DEF	ENSE				I	NTERC	EPTIO	NS	
DATE	OPPONENT	ST	AT	TT	SKS-YDS	INT-YDS	PD	FF	FR-YDS	NO	YDS	AVG	LG	TD
					Hou	ıston								
9-9	at New Orleans	1	0	1	0-0	0-0	0	0	0-0	l –	_	_	_	_
9-15	JACKSONVILLE	3	2	5	0-0	0-0	0	0	0-0	-	_	_	_	_
9-22	at L.A. Chargers	1	2	3	1.5-12	0-0	0	0	0-0	-	_	_	_	_
9-29	CAROLINA	2	4	6	0-0	0-0	0	0	0-0	-	_	_	_	_
10-6	ATLANTA	3	1	4	1-5	0-0	0	0	0-0	-	_	_	_	_
10-13	at Kansas City	3	0	3	0-0	0-0	0	0	0-0	-	_	_	_	_
10-20	at Indianapolis	2	0	2	0-0	0-0	0	0	0-0	-	_	_	_	_
10-27	OAKLANĎ	0	1	1	0-0	0-0	0	0	0-0	-	_	_	_	_
11-3	at Jacksonville (London)	2	0	2	0-0	0-0	0	0	0-0	-	_	_	_	_
11-10	— BYE —													
11-17	at Baltimore	2	3	5	0-0	0-0	0	0	0-0	-	_	_	_	_
11-21	INDIANAPOLIS	1	2	3	0-0	0-0	0	0	0-0	-	_	_	_	_
12-1	NEW ENGLAND	3	4	7	0-0	0-0	0	0	0-0	-	_	_	_	_
12-8	DENVER	2	2	4	0-0	0-0	0	0	0-0	-	_	_	_	_
12-15	at Tennessee	1	2	3	0-0	0-0	0	0	0-0	-	_	_	_	_
12-21	at Tampa Bay	2	1	3	0-0	0-0	0	0	0-0	-	_	_	_	_
12-29	TENNËSSEÉ	1			INA	CTIVE					INAC	CTIVE		
TOTALS		28	24	52	2.5-17	0-0	0	0	0-0	_	_	_	_	

REDMOND, ALEX



Height: 6-5 Weight: 320

College: UCLA

Experience: 4th-year player in 2020

2019 games-starts: 3-2 Career games-starts: 23-17

Born: 1-18-95

Hometown: Cerritos, Calif.

Acquired: CFA'16

A 2016 CFA signee of the Bengals, Redmond is a powerful 320-pound interior offensive lineman who has been credited by coaches for his toughness and nasty streak ... Opened 2019 with a four-game suspension, then returned to lineup for three games (two starts at RG) before suffering season-ending left elbow injury in pregame warmups of Game 11 vs. Pittsburgh ... Served as Cincinnati's No. 1 RG in 2018, and was key part of run-blocking effort that helped HB Joe Mixon to AFC-best 1168 rushing yards ... Spent all of 2017 on Bengals' roster and played in five games, after spending his rookie season in '16 on Cincinnati's practice squad ... In 2017, saw eight snaps on defense as NT in goal line situations (no statistics).

Career transactions: Signed with Cincinnati as a college free agent on 5-6-16 ... Waived by Bengals on 9-3-16 ... Signed to Bengals practice squad on 9-4-16 ... Signed to Bengals roster on 1-2-17 ... Re-signed with Bengals as exclusive rights player on 4-10-19 ... Re-signed with Bengals as restricted free agent on 4-8-20.

2019 highlights: Played in three games (two starts at RG) ... Spent preseason with Bengals, then was placed on Reserve/Suspended by Commissioner list on final cuts (Aug. 31), due to violation of NFL's policy on performance-enhancing substances ... Spent Games 1-4 on RSBC, then was granted a one-week roster exemption on Oct. 1 and returned to active roster on Oct. 7, prior to Game 6 ... Played as a reserve in Game 6 at Baltimore, then started at RG in Games 7-8 in place of injured John Miller ... Suffered season-ending left elbow injury in pregame warmups of Game 11 vs. Pittsburgh, and was placed on Reserve/Injured on Nov. 29.

Previous seasons: 2016—On practice squad for Games 1-16 ... Played in first two preseason games and missed the last two, due to an injury. 2017—Played in five games (no starts) ... Inactive for Games 1-2 and 5-12 (coaches' decisions) ... Active/DNP on Sept. 24 at Green Bay ... Rotated equally with Christian Westerman at LG in Games 15-16; as Bengals shuffled OL due to injuries ... On Dec. 24 vs. Detroit, helped block for HB Giovani Bernard's season-high 116 yards rushing and team's season-high 28 first downs ... Was used on defensive line as NT in goal-line situations in two games, Dec. 10 vs. Chicago and Dec. 17 at Minnesota. 2018—Played and started in 15 games at RG ... Inactive Game 9 vs. New Orleans with hamstring injury ... Contributed to blocking effort for HB Joe Mixon, who rushed for AFC-best 1168 yards and

became the first Bengal to rush for 1000 yards since Jeremy Hill in 2014 ... Aided blocking effort for four 100-yard rushing games by Mixon ... On Sept. 13 vs. Baltimore, supported blocking effort for offense that scored 28 first-half points and totaled 373 net yards ... On Sept. 30 at Atlanta, aided offense's season-high 407 net yards, including 337 yards passing from QB Andy Dalton ... On Nov. 25 vs. Cleveland, supported season-high 155 yards from scrimmage for Mixon ... Assisted offense in controlling season-high time of possession (33:19) on Dec. 16 vs. Oakland, and supported Mixon's season-high 129 rushing yards.

College: Played three seasons for UCLA (2013-15), seeing action in 33 games (31 starts) ... Helped lead Bruins to three bowl appearances and pair of 10-win seasons ... His three seasons at UCLA coincided with those of RB Paul Perkins, whose 3488 rushing yards (5.6 average) rank third in school history ... In '15, blocked for 1343 rushing yards by Perkins and was part of pass protection unit that surrendered just 14 sacks, second-lowest total in school history ... In '14, supported Perkins for UCLA-record 1572 rushing yards (6.3-yard average) ... Started all 13 games at RG in '13, matching school record for true freshman.

Personal: Hometown is Cerritos, Calif. (outside Los Angeles) ... Attended Los Alamitos (Calif.) High School, where he was team captain for a pair of league championship teams and also a team captain in wrestling ... Named as high school's Male Athlete of the Year as a senior ... Enjoys paintball and poetry.

NOTE ABOUT NFL EXPERIENCE: Redmond did not earn an accrued year of experience toward NFL free agency in 2016 because he was not on a 53-player roster, a Reserve/Injured list or a Reserve/Physically Unable to Perform list for the required minimum of six games.

	ALEX REDMOND'S	STATISTICS	
	GAMES-STA	ARTS	
YEAR	TEAM	GAMES	STARTS
2016	Cincinnati		NOT PLAY
2017	Cincinnati		0
2018	Cincinnati	15	15
2019	Cincinnati	3	2
CAREER		23	17

NOTE: Redmond was on the practice squad for 16 regular-season games with Cincinnati in 2016.

ROSE, WINSTON





Height: 6-0 Weight: 180

College: New Mexico

Experience: 1st-year player in 2020

2019 games-starts: 0-0 Career games-starts: 0-0

Born: 11-29-93

Hometown: Inglewood, Calif.

Acquired: FA'20

Considered one of the top corners in the Canadian Football League over the last three seasons (2017-19), Rose looks to make a successful jump to the NFL in 2020 ... Signed with the Bengals two days after the NFL's '19 regular season concluded ... Earned CFL All Star honors in 2019 as a member of the Winnipeg Blue Bombers, and recorded a league-best nine INTs (one pick-six) while helping his team win the 107th Grey Cup ... Spent the 2018 season with the B.C. Lions and tied for the CFL lead with five INTs ... Played collegiately at New Mexico State from 2013-15 ... Played briefly with the Rams and Colts during the 2016 offseason and preseason, before pursing a CFL career.

Career NFL transactions: Signed with L.A. Rams as college free agent on 5-6-16 ... Waived by Rams on 5-11-16 ... Signed with Indianapolis as free agent on 5-18-16 ... Waived by Colts on 8-29-16 ... Signed with Cincinnati as free agent on 12-31-19.

2019 highlights: Played in all 18 games for the CFL's Winnipeg Blue Bombers, and helped team win the 107th Grey Cup ... Earned CFL All Star honors after recording 58 tackles and a league-best nine INTs, including one he returned for a TD.

Previous seasons: 2016—Signed as a college free agent with the L.A. Rams, but was waived after rookie minicamp ... Spent preseason with

Indianapolis Colts and played in first four preseason games (including Hall of Fame Game) ... Waived by Colts prior to preseason finale ... Pursued career in Canadian Football League, and joined the Toronto Argonauts' practice roster. 2017—Played in four games for the Ottawa Redblacks, and totaled 21 tackles. 2018—Appeared in all 18 regular-season games (15 starts) for the B.C. Lions, and totaled 32 tackles, five INTs (tied for CFL lead) and four PDs ... Also had eight special teams tackles.

College: Played three seasons (2013-15) at New Mexico State ... Played in 23 career games for the Aggies, and recorded 94 tackles, five INTs, two TFLs eight PDs and a FF ... Spent first two collegiate seasons (2011-12) at Los Angeles Valley College, where he collected three career INTs (two pick-sixes) and a FR.

Personal: Hometown is Inglewood, Calif. ... Attended St. Genevieve High School in Panorama City, Calif., where he played both DB and WR ... Individualized studies major at New Mexico State.

NOTE ABOUT NFL EXPERIENCE: Rose did not earn an accrued year of experience toward NFL free agency from 2016, '17, '18 or '19 because he was not on a 53-player roster, a Reserve/Injured list or a Reserve/Physically Unable to Perform list for the required minimum of six games in those seasons.

						WINS	TO	N RC	DSE'S	STAT	ISTIC	S							
					D	EFENS	ŝΕ				INTER	CEPTI	ONS			SCO	RING		
YEAR	TEAM	G-S	ST	AT	TT	SKS- YDS	PD	FF	FR- YDS	NO	YDS	AVG	LG	TD	TD	TD- IntRt	TD- FRRt	s	PTS
2016	_	0-0			DID	NOT PL	AY*				DID N	OT PLA	Υ*			DID NO	T PLAY*		
2017 2018	_	0-0				NOT PL						IOT PLA					T PLAY*		
2018	_	0-0				NOT PL						IOT PLA					T PLAY*		
2019	_	0-0			DID	NOT PL	AY*				DID N	IOT PLA	·Υ*			DID NO	T PLAY*		
CAREER	₹	0-0	0	0	0	0-0	0	0	0-0	_	_		_		_	_	_		_

^{*} NOTE: Rose was not on an NFL roster during any regular season from 2016-19.





Height: 5-11 Weight: 194

College: Washington

Experience: 4th-year player in 2020

2019 games-starts: 8-8 Career games-starts: 24-20

Born: 11-27-95

Hometown: Long Beach, Calif.

Acquired: D1'17

A first-round pick of the Bengals in 2017, Ross has struggled with injuries throughout his career, but when healthy he's shown big-play ability and a nose for the end zone ... Ranked third in the NFL in receiving yards through first three weeks of 2019, before a sternoclavicular injury landed him on Reserve/Injured for eight weeks ... Returned for the final four contests, and finished with 28 catches on the season for 506 yards and three TDs in eight total games (all starts) ... In 2018, he tied for team lead in receiving TDs (seven), despite battling a groin injury for much of the season ... Rookie season in 2017 was derailed by shoulder and knee injuries, as he saw only 17 offensive snaps all season ... Ran a 4.22-second 40-yard dash at the 2017 NFL Scouting Combine, considered to be a combine record.

Career transactions: Selected by Cincinnati in first round of 2017 NFL Draft (ninth overall) ... Signed with Bengals on 5-7-17.

2019 highlights: Played and started eight games (Games 1-4 and 13-16) ... Totaled 28 catches for 506 yards, and scored three TDs ... Spent Games 5-12 on Reserve/Injured, due to sternoclavicular injury suffered in Game 4 at Pittsburgh ... Logged career-highs in catches (seven), receiving yards (158) and receiving TDs (two) in breakout performance in Game 1 at Seattle; performance was highlighted by TD catches of 33 and 55 yards in the first half ... Caught four passes for 112 yards in Game 2 vs. San Francisco, including careerlong 66-yard TD catch-and-run in the fourth quarter ... Through first three weeks of NFL season, he ranked third league wide in receiving yards (292) and tied for second in catches of at least 20 yards (six) ... Suffered sternoclavicular injury the next game (Week 4 at Pittsburgh) and spent the next eight weeks on Reserve/Injured ... Returned to practice on designation (while still on R/I) on Nov. 13, then returned to active roster on Dec. 3, prior to Game 13 ... Returned to action in Game 13 at Cleveland, playing 49 percent of offensive snaps and catching two passes for 28 yards ... Caught six passes for 84 yards in Game 15 at Miami, helping Bengals overcome 23-point fourth-quarter deficit to force OT.

Previous seasons: 2017—Played in three games with one start, and saw action on only 17 offensive snaps as rookie season was derailed by injuries ... Missed offseason program while recovering from shoulder surgery, then suffered knee injury in preseason finale and was inactive for Game 1 ... Made NFL debut in Game 2 vs. Houston and had one rush for 12 yards, but he

fumbled on the play (Texans recovered) ... Re-aggravated knee injury in practice the following week and was inactive for Games 3-6 ... Returned to action in Games 7 and 9, but saw only limited offensive action as coaches eased him into offense (no statistics) ... Inactive for Games 8 and 10-12 (coaches' decisions) ... Placed on Reserve/Injured list on Dec. 6 with a shoulder injury. 2018—Played in 13 games with 11 starts at WR ... Groin injury rendered him inactive for Games 5-6 and 8, and limited him much of the rest of the season ... Caught 21 passes for 210 yards and seven TDs (tied for team lead) ... Caught TDs on 33.3 percent of his receptions, the highest percentage in the NFL in 2018 and tied with TE Bob Trumpy in 1976 (seven TDs, 21 catches) and WR Isaac Curtis in 1974 (10 TDs, 30 receptions) for highest TD percentage for a season in Bengals history ... Five of his seven TDs in 2018 came from the 10-yard line or closer ... Scored TD on his first career NFL catch — a three-yarder — on Sept. 9 at Indianapolis ... Caught a season long 39-yard TD on Sept. 30 at Atlanta and finished the game with two catches for 52 yards ... On Nov. 11 vs. New Orleans, caught two passes for 39 yards and a TD ... On Nov. 18 at Baltimore, caught two passes for 27 yards and a TD — a 22-yarder in the third quarter.

College: Spent four seasons (2013-16) at Washington, with a redshirt year in '15 due to a knee injury ... Saw time on offense (WR), defense (CB) and special teams (KOR, PR) during his career, before playing primarily WR and KOR in 2016 ... Considered one of college football's most explosive players, with five career scoring plays of 90 yards or longer ... Totaled 114 receptions, 1729 receiving yards and 22 receiving TDs over three seasons of action ... Set school record with four career kickoff returns for TDs ... As a third-year junior in 2016, recorded 17 receiving TDs, good for third in FBS, and the second-highest single-season total in both Washington and Pac 12 history ... Caught third-most passes (81) in a season in UW history, and had fourth-most receiving yards (1150) ... As a sophomore in 2014, saw extensive time on offense, defense and special teams, with three starts at WR and four at CB.

Personal: Hometown is Long Beach, Calif. ... Attended Jordan High School in Long Beach, where he played WR, CB, PR and KOR ... Named the Moore League Offensive Player of the Year as a HS senior in 2012, and was Co-Player of the Year as a junior ... Also ran track in HS ... Played under coach Snoop Dogg, a famous rapper in the music industry, in the Snoop Youth Football League; has maintained a relationship with the star over the years ... American ethnic studies major at Washington.

					J	ОНІ	N ROS	ss III's	STA	TIST	ICS							
				REC	EIVIN	IG			RUS	SHING	;				SCOR	RING		
YEAR	TEAM	G-S	NO	YDS	AVG	LG	TD	ATT	YDS	AVG	LG	TD	TD	TD-R	TD-P	TD-Rt	2-PtC	PTS
2017	Cincinnati	3-1	0	0	_	_	0	1	12	12.0	12	0	0	0	0	0	0	0
2018	Cincinnati	13-11	21	210	21.0	39t	7	4	9	2.3	7	0	7	0	7	0	0	42
2019	Cincinnati	8-8	28	506	18.1	66t	3	3	4	1.3	5	0	3	0	3	0	0	18
CAREE	२	24-20	49	716	14.6	66t	10	8	25	3.1	12	0	10	0	10	0	0	60

RECEIVING SINGLE-GAME HIGHS: RECEPTIONS—7 (9-8-19 at Seattle). YARDS—158 (9-8-19 at Seattle). LONG—66t (9-15-19 vs. San Francisco). TOUCHDOWNS—2 (9-8-19 at Seattle).

RUSHING SINGLE-GAME HIGHS: ATTEMPTS—2 (12-22-19 at Miami). YARDS—12 (9-14-17 vs. Houston). LONG—12 (9-14-17 vs. Houston). TOUCHDOWNS—(none).

				CAREER GA	ME-E	BY-GAME				
				RECEIVING				RUSHING		
DATE	OPPONENT	NO	YDS	AVG	LG	TD	ATT	YDS AVG	LG	TD
2017 / CI	NCINNATI									
9-10 9-14 9-24 10-1 10-8	BALTIMORE HOUSTON at Green Bay at Cleveland BUFFALO	0	0	INACTIVE INACTIVE INACTIVE INACTIVE	-	0	1	INACTIVE 12 12.0 INACTIVE INACTIVE INACTIVE	12	0
10-15 10-22 10-29 11-5 11-12 11-19	— BYE — at Pittsburgh INDIANAPOLIS at Jacksonville at Tennessee at Denver	0	0	INACTIVE INACTIVE INACTIVE	_ _	0	0	0 INACTIVE — INACTIVE — INACTIVE —	_ _	0
11-19 11-26 12-4 12-10 12-17 12-24 12-31	al Deliver CLEVELAND PITTSBURGH CHICAGO at Minnesota DETROIT at Baltimore		RE:	INACTIVE INACTIVE INACTIVE SERVE / INJURED SERVE / INJURED SERVE / INJURED SERVE / INJURED				IINACTIVE INACTIVE INACTIVE RESERVE / INJURE RESERVE / INJURE RESERVE / INJURE RESERVE / INJURE	D D	
2018 / CI	NCINNATI									
9-9 9-13 9-23 9-30 10-7	at Indianapolis BALTIMORE at Carolina at Atlanta MIAMI	1 1 3 2	3 8 16 52	3.0 8.0 5.3 26.0 INACTIVE	3t 8 9 39t	1 0 0 1	0 1 0 0	0 — -3 -3.0 0 — 0 INACTIVE	-3 -	0 0 0 0
10-14 10-21 10-28 11-4	PITTSBURGH at Kansas City TAMPA BAY — BYE —	0	0	INACTIVE — INACTIVE	-	0	0	0 INACTIVE — INACTIVE	_	0
11-4 11-11 11-18 11-25 12-2 12-9 12-16 12-23 12-30	NEW ORLEANS at Baltimore CLEVELAND DENVER at L.A. Chargers OAKLAND at Cleveland at Pittsburgh	2 2 3 2 2 1 1 1	39 27 31 13 11 6 3	19.5 13.5 10.3 6.5 5.5 6.0 3.0 1.0	37 22t 17 9 6t 6 3t	1 1 0 1 0 1 0	0 0 0 1 0 1 1	0 — 0 — 2 2.0 0 — 3 3.0 7 7.0 0 —		0 0 0 0 0 0
2019 / CI	NCINNATI									
9-8 9-15 9-22 9-30 10-6 10-13 10-20 10-27 11-3	at Seattle SAN FRANCISCO at Buffalo at Pittsburgh ARIZONA at Baltimore JACKSONVILLE L.A. Rams (London) — BYE —	7 4 2 3	RE RE	22.6 28.0 11.0 12.0 SERVE / INJURED SERVE / INJURED SERVE / INJURED SERVE / INJURED	55t 66t 15 14	2 1 0 0	0 0 0 0	0 — 0 — 0 — 0 — RESERVE / INJURE RESERVE / INJURE RESERVE / INJURE RESERVE / INJURE	D D	0 0 0 0
11-3 11-10 11-17 11-24 12-1 12-8 12-15 12-22 12-29	— BYE — BALTIMORE at Oakland PITTSBURGH N.Y. JETS at Cleveland NEW ENGLAND at Miami CLEVELAND	2 2 6 2	RE:	SERVE / INJURED SERVE / INJURED SERVE / INJURED SERVE / INJURED 14.0 12.0 14.0 21.0	24 20 34 28	0 0 0	0 0 2 1	RESERVE / INJURE RESERVE / INJURE RESERVE / INJURE RESERVE / INJURE 0 — 0 — 6 3.0 -2 -2.0	D D	0 0 0 0

SAMPLE, DREW



Height: 6-5 Weight: 258

College: Washington

Experience: 2nd-year player in 2020

2019 games-starts: 9-2 Career games-starts: 9-2

Born: 4-16-96

Hometown: Bellevue, Wash. Acquired: D2'19

A second-round draft pick of the Bengals in 2019, Sample was praised by coaches for his progression before a right ankle injury ended his rookie season after nine games ... Considered a well-rounded TE prospect with the ability to contribute as both a pass-catcher and blocker ... Played in nine games as a rookie, starting two of them as a second TE, and caught five passes for 30 yards ... In college at Washington, he played in 51 games (40 starts), and caught 46 total passes for 487 yards and five TDs ... Was a key part of the blocking effort for Washington's run-heavy offense, and helped Huskies RB Myles Gaskin top 1200 rushing yards and score double-digit TDs in each of his four seasons.

Career transactions: Selected by Cincinnati in second round of 2019 NFL Draft (52nd overall) ... Signed with Bengals on 5-16-19.

2019 highlights: Played in nine games (two starts), and saw action on 105 offensive snaps ... Caught five passes for 30 yards ... Also saw action on 92 snaps on special teams (no statistics) ... Made NFL debut in season opener in his native Seattle, and saw limited action on offense and special teams (no

statistics) ... Caught first NFL pass in Game 2 vs. San Francisco — a 21-yarder from Andy Dalton in the fourth quarter ... Suffered right ankle injury in Game 9 vs. Baltimore, causing him to be inactive for Games 10-12 ... Bengals held out hope he could return late in season, but his rookie year ultimately ended when he was placed on Reserve/Injured on Dec. 7.

College: Spent five seasons (2014-18) at Washington, with a redshirt year in '14 ... Appeared in 51 career games, with 40 starts ... Caught 46 career passes for 487 yards and five TDs ... Key part of blocking effort that helped Washington RB Myles Gaskin top 1200 rushing yards and scored double-digit TDs in each of his four seasons.

Personal: Hometown is Bellevue, Wash. ... Attended Newport High School in Bellevue, Wash., where he totaled 21 career catches for 496 yards and 11 TDs ... Five of his eight catches at Newport went for TDs as a senior ... Also lettered in high school basketball as a junior and senior ... Graduated from Washington in June 2018 with degree in communications; also received a sales certificate from Washington's business school.

					D	RE\	N SAI	MPLE'S	STA	TIST	ICS							
				REC	EIVIN	IG			RUS	SHING	;				SCOF	RING		
YEAR	TEAM	G-S	NO	YDS	AVG	LG	TD	ATT	YDS	AVG	LG	TD	TD	TD-R	TD-P	TD-Rt	2-PtC	PTS
2019	Cincinnati	9-2	5	30	6.0	21	0	_	_	_	_	_	_	_	_	_	_	_
CAREE			5	30	6.0	21	0	_	_	_	_	_	_	_	_	_	_	

RECEIVING SINGLE-GAME HIGHS: RECEPTIONS—2 (9-15-19 vs. San Francisco). YARDS—25 (9-15-19 vs. San Francisco). LONG—21 (9-15-19 vs. San Francisco). TOUCHDOWNS—(none).

				2019 GA	ME-BY	-GAME					
			RI	CEIVING				RU	SHING		
DATE	OPPONENT	NO	YDS	AVG	LG	TD	ATT	YDS	AVG	LG	TD
9-8 9-15 9-22 9-30 10-6 10-13 10-20 10-27	at Seattle SAN FRANCISCO at Buffalo at Pittsburgh ARIZONA at Baltimore JACKSONVILLE L.A. Rams (London)	0 2 0 0 0 1 1	0 25 0 0 0 -1 3	12.5 — — — -1.0 3.0	21 -1 3	0 0 0 0 0 0	- - - - -	- - - - - -	_ _ _ _	_ _ _ _ _	- - - - -
11-3 11-10 11-17 11-24 12-1 12-8 12-15 12-22 12-29	— BYE — BALTIMORE at Oakland PITTSBURGH N.Y. JETS at Cleveland NEW ENGLAND at Miami CLEVELAND	1	RESE RESE RESE RESE	3.0 INACTIVE INACTIVE INACTIVE RVE / INJURE RVE / INJURE RVE / INJURE RVE / INJURE	D D	0	_	IN, IN, RESER\ RESER\ RESER\	ACTIVE ACTIVE ACTIVE /E / INJURED /E / INJURED /E / INJURED /E / INJURED	_	_
TOTALS		5	30	6.0	21	0	_	_	_	_	_

96

SCHRECK, MASON

IE #86

Height: 6-5 Weight: 252

College: Buffalo

Experience: 3rd-year player in 2020

2019 games-starts: 2-0 Career games-starts: 8-0

Born: 11-4-93

Hometown: Medina, Ohio Acquired: D7'17

A 2017 seventh-round pick of the Bengals, Schreck spent the first 11 games of 2019 on Cincinnati's practice squad before being called up to the roster and playing in two games ... Saw limited action on offense and special teams (no statistics) ... Made Bengals' roster out of 2018 training camp and played in six of first seven games (no statistics), before suffering a torn ACL in his left knee in Game 7 at Kansas City ... Spent entire rookie season in 2017 on the Reserve/Injured list, after suffering a left knee injury in the team's third preseason game.

Career transactions: Selected by Cincinnati in seventh round of 2017 NFL Draft (251st overall) ... Signed with Bengals on 5-15-17 ... Waived by Bengals on 8-31-19 ... Signed to Bengals practice squad on 9-1-19 ... Signed to Bengals roster on 11-30-19.

2019 highlights: Spent Games 1-11 on Cincinnati's practice squad, before being called up to active roster on Nov. 30 ... Played in two games (Games 12 and 14) ... Played four snaps on offense and 19 snaps on special teams (no statistics).

Previous seasons: 2017—Suffered left knee injury in Bengals' third preseason game and was placed on Reserve/Injured list on Sept. 2 ... Played in

three preseason games, and had one catch for seven yards. **2018**—Played six of Bengals' first seven games (no stats) ... Inactive for Game 4 at Atlanta ... Suffered a season-ending left knee injury on Oct. 21 at Kansas City, and was placed on Reserve/Injured list on Oct. 23.

College: Spent five years (2012-16) in Buffalo program, with at redshirt season in '12 ... Played in 46 games with 20 starts, and totaled 108 catches for 1120 yards and six TDs ... Started all 12 games as a fifth-year senior in 2016, leading the team in receptions (59), receiving yards (651) and receiving TDs (four), and earning second-team All-MAC honors (coaches) ... His 651 receiving yards as a senior were the most ever by a TE in school history.

Personal: Hometown is Medina, Ohio (outside Cleveland) ... Attended Medina High School, where he was a three-year starter at QB and started at center on the basketball team ... Business administration major at Buffalo ... Married (wife Ally).

NOTE ABOUT NFL EXPERIENCE: Schreck did not earn an accrued year of experience toward NFL free agency in 2019 because he was not on a 53-player roster, a Reserve/Injured list or a Reserve/Physically Unable to Perform list for the required minimum of six games.

					MA	SOI	N SCI	HRECK	'S ST	ATIS	П	S						
				REC	EIVIN	IG			RUS	HING					SCO	RING		
YEAR	TEAM	G-S	NO	YDS	AVG	LG	TD	ATT	YDS	AVG	LG	TD	TD	TD-R	TD-P	TD-Rt	2-PtC	PTS
2017	Cincinnati	0-0		DID N	IOT PLA	Υ*			DID N	OT PLAY	/*				DID NO	ΓPLAY*		
2018	Cincinnati	6-0	0	0	_	_	0	_	_	_	_	_	-	_	_	_	_	_
2019	Cincinnati	2-0	0	0	_	_	0	_	_	_	_	_	-	_	_	_	_	_
CAREE	₹	8-0	0	0	_	_	0	_	_	_	_	_	_	_	_	_	_	_

^{*} NOTE: Schreck was on the Reserve/Injured list for 16 regular-season games with Cincinnati in 2017.

LB #45

SHELDON, BRADY Height: 6-5

Weight: 231

College: Ferris State

Experience: 1st-year player in 2020

2019 games-starts: 1-0 Career games-starts: 3-0

Born: 2-23-93

Hometown: Novi, Mich. Acquired: FA'19

Sheldon joined Bengals' practice squad in November 2019, then was signed to active roster for team's final two games ... Originally a college free agent signee of Oakland in 2017; later spent time on Browns' and Packers' practice squads ... Has played in three career NFL games (no statistics) — final two games for Oakland in 2017, and the season finale for Cincinnati in '19.

Career transactions: Signed with Oakland as college free agent on 7-14-17 ... Waived by Raiders on 9-2-17 ... Signed to Raiders practice squad on 11-21-17 ... Signed to Raiders roster on 12-22-17 ... Waived by Raiders on 6-12-18 ... Acquired by Cleveland on waivers from Oakland on 6-13-18 ... Waived by Browns on 9-1-18 ... Signed to Browns practice squad on 9-4-18 ... Released by Browns from practice squad on 10-30-18 ... Signed to Green Bay practice squad on 11-6-18 ... Signed to Packers roster on 12-31-18 ... Waived by Packers on on 8-31-19 ... Signed to Packers practice squad on 9-1-19 ... Released by Packers from practice squad on 10-1-19 ... Signed to Cincinnati practice squad on 11-5-19 ... Signed to Bengals roster on 12-17-19.

2019 highlights: Played in one game for Cincinnati (no statistics) ... Spent preseason with Green Bay, was waived on final cuts on Aug. 31, then signed to Packers' practice squad on Sept. 1 ... Spent Games 1-4 on Packers' practice squad before being released on Oct. 1 ... Signed on Nov. 5 to Bengals' practice squad, where he spent Games 9-14 ... Promoted to active roster on Dec. 17 ... Inactive for Game 15 at Miami, then made Bengals debut in season finale vs. Cleveland (no statistics).

Previous seasons: 2017—Signed as a college free agent with the Oakland Raiders on July 14 ... Waived on final cuts on Sept. 2 ... Signed to

Oakland's practice squad on Nov. 21 ... Promoted to Raiders' active roster on Dec. 22 ... Made NFL debut on Dec. 25 at Philadelphia, seeing action on special teams ... Also played in Raiders' season finale at the L.A. Chargers. 2018—Waived by Oakland on June 12, and claimed by Cleveland on June 13 ... Played in three preseason games for the Browns, then was waived on final cuts ... Signed Sept. 4 to Browns' practice squad, where he spent Games 1-8 ... Released from Browns practice squad on Oct. 30 ... Signed Nov. 6 to Green Bay's practice squad, where he spent the remainder of the season.

College: Spent six seasons at Ferris State (2011-16), with a medical redshirt in '11, and another redshirt season in '14 ... Played in 33 games, with 23 starts at LB ... Totaled 111 career tackles, including 10 for losses and a sack, along with 11 PDs and an INT ... Helped the Bulldogs to the NCAA Division II playoffs in back-to-back seasons (2015-16), including an appearance in the national semifinals in '16 ... As a senior, played in 14 games (11 starts), and posted 54 tackles, including 2.5 for losses and a sack, along with three PDs.

Personal: Hometown is Novi, Mich. (outside Detroit) ... Attended Novi High School, where he played S and was an all-conference selection as a senior in 2010 ... Also lettered in basketball and track ... Graduated from Ferris State with a degree in supply chain management.

NOTE ABOUT NFL EXPERIENCE: Sheldon did not earn an accrued year of experience toward NFL free agency in 2017, '18 or '19 because he was not on a 53-player roster, a Reserve/Injured list or a Reserve/Physically Unable to Perform list for the required minimum of six games in those seasons.

					E	RAD'	Y SI	11	DON'S	STAT	ISTI	CS							
					D	EFENS	E				NTER	CEPTI	ONS			SCC	RING		
YEAR	TEAM	G-S	ST	AT	TT	SKS- YDS	PD	FF	FR- YDS	NO	YDS	AVG	LG	TD	TD	TD- IntRt	TD- FRRt	s	PTS
2017 2018 2019	Oakland Cleveland Green Bay Green Bay	2-0 0-0 0-0 0-0	0	0	DID	0-0 NOT PL NOT PL NOT PL	AY*	0	0-0	_	DID N	— NOT PLA NOT PLA NOT PLA	Y*	_	_	DID NO	— OT PLAY* OT PLAY* OT PLAY*	-	_
	Cincinnatí	1-0	0	0	0	0-0	0	0	0-0	_	_	_	_	_	_	_	_	_	_
OAK. TO CLE. TO G.B. TO CIN. TO	TALS TALS	2-0 0-0 0-0 1-0	0 0 0 0	0 0 0	0 0 0	0-0 0-0 0-0 0-0	0 0 0	0 0 0	0-0 0-0 0-0 0-0	-								_ _ _	
CAREE	R	3-0	0	0	0	0-0	0	0	0-0	_	_	_	_	_	_	_	_	_	

^{*} NOTE: Sheldon was on the practice squad for eight regular-season games with Cleveland and eight regular-season games with Green Bay in 2018. In 2019, he was on the practice squad for four regular-season games with Green Bay.

CB #38



SIMS, LeSHAUN

Height: 6-0 Weight: 203

College: Southern Utah

Experience: 5th-year player in 2020

2019 games-starts: 14-2 Career games-starts: 56-11

Born: 9-18-93

Hometown: Las Vegas, Nev. Acquired: UFA(Tenn.)'20

Sims signed with the Bengals as an unrestricted free agent in 2020, after spending his first four seasons (2016-19) with the Tennessee Titans ... Brings tough, physical playing style, and is known as a willing tackler ... Enters 2020 with 56 career games played (11 starts), 115 tackles, eight PDs, two INTs and one FF ... Has been a particularly productive player on special teams, with 20 career ST tackles and three fumble recoveries ... Originally a fifth-round pick of the Titans in 2018.

Career transactions: Selected by Tennessee in fifth round of 2016 NFL Draft (157th overall) ... Signed with Titans on 5-9-16 ... Signed as unrestricted free agent with Cincinnati on 3-31-20.

2019 highlights: Played in 14 regular-season games (two starts) and all three playoff games for Tennessee team that reached the AFC Championship Game ... Totaled 29 tackles and two PDs on defense, and six tackles on special teams ... Also added an 11-yard punt return ... Thrust into larger defensive role on Nov. 11 vs. Kansas City, and recorded career-high 11 tackles ... No statistics on defense during postseason, but recorded four tackles on special teams.

Previous seasons: 2016—Played in 13 games (two starts) as a rookie for Tennessee ... Totaled 18 tackles, three PDs and an INT ... Also had four tackles on special teams ... Made NFL debut on Oc.t 2 at Houston, and recorded one special teams tackle ... On Oct. 27, recovered a muffed punt by Marqise Lee that led to a Titans FG drive ... Recovered another muffed punt on Nov. 13 vs. Green Bay ... Made first career INT on Dec. 18 at Kansas City, picking off Alex Smith ... Made first career start on Dec. 24 at Jacksonville and posted four tackles before leaving the game with an injury. **2017**—Played in 13

games (five starts) for Tennessee ... Placed on Reserve/injured (hamstring) on Dec. 22 ... Totaled career-high 30 tackles, along with an INT, three PDs and a FF ... Also had six tackles on special teams ... Made two tackles and forced a fumble (offense recovered) on Sept. 17 at Jacksonville ... On Sept. 24 vs. Seattle, tallied two tackles and two PDs, including one on third-and-10 that forced a Seahawks punt ... Logged two tackles on Dec. 3 vs. Houston, and his INT of Tom Savage in the end zone helped seal a win late in the fourth quarter ... Did not play in postseason for Titans. 2018—Played in all 16 games (two starts) for Tennessee ... Totaled 18 tackles on defense and four on special teams ... Snuffed out a fake punt on Sept. 23 at Jacksonville, stopping the runner short of a first down ... Tied career-high with six tackles on Dec. 22 vs. Washington.

College: Spent five seasons (2011-15) at Southern Utah, with a redshirt year in '11 ... Played in 47 games (46 starts), and started every game his final three seasons ... Career totals include 220 tackles, eight INTs, 27 PDs, one FF and five FRs.

Personal: Hometown is Las Vegas, Nev. ... Attended Andre Agassi Preparatory Academy in Las Vegas, where he earned second-team all-state honors as a senior as both a WR and DB ... Was the first-ever student at his high school to earn an athletic scholarship to college (school was founded in 2001) ... His freshman year was the school's first with a football program, and they played eight-man football; they moved to 11-man football his sophomore season, and won a league title his senior season ... Earned the nickname "Swis" in college after the nameplate on his jersey was mistakenly upside down in his first career game ... Graduated from Southern Utah in April 2016 with a degree in exercise science

						L	eSŀ	IAU	N S	SIMS'	STA	TIST	rics									
						DEF	ENS	E				IN	TERC	EPTI	ONS			S	CORI	NG		
							KS-			FR-									D-	TD-		
YEAR	TEAM	G-S		ST	ΑT	TT Y	/DS	PD	FF	YDS		NO	YDS	AVG	LG	TD	TD) Int	Rt F	RRt	S	PTS
2016	Tennessee	13-2		17	1	18	0-0	3	0	0-0		1	0	0.0	0	0	_		_	_	_	_
2017	Tennessee	13-5		27	3	30	0-0	3	1	0-0		1	0	0.0	0	0	_		_	_	_	_
2018	Tennessee	16-2		13	5	18	0-0	0	0	0-0		0	0	_	_	0	_		_	_	_	_
2019	Tennessee	14-2		22	7	29	0-0	2	0	0-0		0	0			0	_			_	_	
CAREER	₹	56-11		79	16	95	0-0	8	1	0-0		2	0	0.0	0	0	-		_	_	_	_
	SPECIAL TEAMS KICKOFF RETURNS PUNT RETURNS																					
YEAR	TEAM	ST	ΑT	TT	FF	FR-YDS	ВР	BF	G	BXP	NO	YDS	AVG	FC	LG	TD	NO	YDS	AVG	FC	LG	TD
2016	Tennessee	2	2	4	0	2-0	0		0	0	_	_	_	_	_	_	0	0	_	0	_	0
2017	Tennessee	4	2	6	0	0-0	0		0	0	_	_	_	_	_	_ I	0	0	_	0	_	0
2018	Tennessee	2	2	4	0	0-0	-		0	0	_	_	_	_	_	- I	0	0	_	0	_	0
2019	Tennessee	2	4	6	0	0-0	0		0	0	_	_	_	_	_	-	1	11	11.0	0	11	0
CAREER	CAREER 10 10 20 0 2-0 0 0 1 11 11.0 0 11 0																					
								F	209	STSEA	SO	N										

								P	os	TSE	ASO	N										
						DEF	ENS	E				II	ITERC	EPT	ONS	;		S	COR	NG		
YEAR	TEAM	G-S		ST	AT	TT ;	SKS- YDS	PD	FF	FR- YDS		NO	YDS	AVG	LG	TD	TD	Ti Inti	-	TD- FRRt	s	PTS
2017	Tennessee	0-0				DID N	OT PLA	4 ۲*					DID NO	OT PLA	Υ*			DIE	NOT I	PLAY*		
2019	Tennessee	3-0		0	0	0	0-0	0	0	0-0		_	_	_	_	_	_		_	_	_	
CAREER	₹	3-0		0	0	0	0-0	0	0	0-0		_	_	_	_	_	-		_	_	_	_
					SPEC	CIAL TE	EAMS	;				KICK	OFF F	RETU	RNS		I	PUNT	RET	URN	S	
YEAR	TEAM	ST	ΑT	TT	FF	FR-YD	S BP	BF	G I	ВХР	NO	YDS	AVG	FC	LG	TD	NO	YDS	AVG	FC	LG	TD
2019	Tennessee	3	1	4	0	0-	0 0)	0	0	_	_	_	_	_	_	_	_	_	_	_	_
CAREER	₹	3	1	4	0	0-	0 0)	0	0	_		_	_	_	_	_	_	_	_	_	_

^{*} NOTE: Sims was on the Reserve/Injured list for two postseason games with Tennessee in 2017.

			201	9 REC	GULAR-SE	ASON C	AME	E-BY-	GAME					
					DEF	ENSE				I	NTERC	EPTIO	NS	
DATE	OPPONENT	ST	AT	TT	SKS-YDS	INT-YDS	PD	FF	FR-YDS	NO	YDS	AVG	LG	TD
					Tenn	essee								
9-8	at Cleveland	0	0	0	0-0	0-0	0	0	0-0	_	_	_	_	_
9-15	INDIANAPOLIS	0	0	0	0-0	0-0	0	0	0-0	_	_	_	_	_
9-19	at Jacksonville	0	0	0	0-0	0-0	0	0	0-0	_	_	_	_	_
9-29	at Atlanta	0	0	0	0-0	0-0	0	0	0-0	_	_	_	_	_
10-6	BUFFALO	0	0	0	0-0	0-0	0	0	0-0	_	_	_	_	_
10-13	at Denver	0	0	0	0-0	0-0	0	0	0-0	_	_	_	_	_
10-20	L.A. CHARGERS	0	0	0	0-0	0-0	0	0	0-0	_	_	_	_	_
10-27	TAMPA BAY	2	2	4	0-0	0-0	1	0	0-0	_	_	_	_	_
11-3	at Carolina	0	0	0	0-0	0-0	0	0	0-0	_	_	_	_	_
11-10	KANSAS CITY	9	2	11	0-0	0-0	0	0	0-0	_	_	_	_	_
11-17	— BYE —													
11-24	JACKSONVILLE	3	1	4	0-0	0-0	0	0	0-0	_			_	_
12-1	at Indianapolis					CTIVE						CTIVE		
12-8	at Oakland					CTIVE	_	_			INAC	CTIVE		
12-15	HOUSTON	3	1	4	0-0	0-0	0	0	0-0	_	_	_	_	_
12-22	NEW ORLEANS	5	1	6	0-0	0-0	1	0	0-0	_	_	_	_	_
12-29	at Houston	0	0	0	0-0	0-0	0	0	0-0		_	_	_	
TOTALS		22	7	29	0-0	0-0	2	0	0-0	_	_	_	_	_
			CDE	CIAL T	EAMC		VIC	VOEE	DETIIDNG		DILLINIT	DETIL	DNC	

				:	SPEC	IAL TEA	MS			l l	KICKO	OFF R	ETU	RNS			PUNT	RET	URN	S	
DATE	OPPONENT	ST	ΑT	TT	FF	FR-YDS	BP	BFG	BXP	NO	YDS	AVG	FC	LG	TD	NO	YDS	AVG	FC	LG	TD
					Te	nnessee	•														
9-8	at Cleveland	0	0	0	0	0-0	0	0	0	_	_	_	_	_	_	0	0	_	0	_	0
9-15	INDIANAPOLIS	0	1	1	0	0-0	0	0	0	_	_	_	_	_	_	0	0	_	0	_	0
9-19	at Jacksonville	0	0	0	0	0-0	0	0	0	_	_	_	_	_	_	0	0	_	0	_	0
9-29	at Atlanta	1	0	1	0	0-0	0	0	0	_	_	_	_	_	_	0	0	_	0	_	0
10-6	BUFFALO	0	0	0	0	0-0	0	0	0	_	_	_	_	_	_	0	0	_	0	_	0
10-13	at Denver	0	0	0	0	0-0	0	0	0	_	_	_	_	_	_	0	0	_	0	_	0
10-20	L.A. CHARGERS	0	0	0	0	0-0	0	0	0	_	_	_	_	_	_	0	0	_	0	_	0
10-27	Tampa Bay	0	0	0	0	0-0	0	0	0	_	_	_	_	_	_	0	0	_	0	_	0
11-3	at Carolina	0	0	0	0	0-0	0	0	0	_	_	_	_	_	_	0	0	_	0	_	0
11-10	KANSAS CITY	0	1	1	0	0-0	0	0	0	_	_	_	_	_	_	0	0	_	0	_	0
11-17	— BYE —																				
11-24	JACKSONVILLE	1	1	2	0	0-0	0	0	0	_	_	_	_	_	_	0	0	_	0	_	0
12-1	at Indianapolis					NACTIVE						INACTI						NACTIV			
12-8	at Oakland					NACTIVE						INACTI	VE					NACTIV	Έ		
12-15	HOUSTON	0	0	0	0	0-0	0	0	0	_	_	_	_	_	_	1	11	11.0	0	11	0
12-22	NEW ORLEANS	0	0	0	0	0-0	0	0	0	_	_	_	_	_	_	0	0	_	0	_	0
12-29	at Houston	0	1	1	0	0-0	0	0	0	_	_	_	_	_	_	0	0	_	0	_	0
TOTALS		2	4	6	0	0-0	0	0	0	_	_	_	_	_	_	1	11	11.0	0	11	0



SPEARS, MARCEL, JR.



Height: 6-0 Weight: 221

College: Iowa State

Experience: Rookie in 2020

2019 games-starts: 0-0 Career games-starts: 0-0

Born: 5-29-97

Hometown: Olathe, Kan. **Acquired:** CFA'20

A college free agent signee, Spears was praised by scouts for his tenacious playing style, energy and leadership ... Three-year starter with career totals of 272 tackles, including 24.5 for losses and six sacks, and four INTs (two returned for TDs), two FFs and a FR ... After redshirting in 2015 and playing primarily on special teams in '16, he started all 39 possible games his final three years ... Team co-captain as a senior, and led team in tackles (92) en route to second team All-Big 12 honors (AP).

Career transactions: Signed with Cincinnati as college free agent on 4-27-20.

College highlights: Spent five seasons (2015-19) at lowa State, with a redshirt year in '15 ... Played in 50 career games, with starts in 39 straight contests to end his career ... Career totals of 272 tackles, including 24.5 for losses and six sacks, with four INTs (two returned for TDs), two FFs and a FR ... Had six career double-digit tackle games, and led team in tackles in eight contests. **2019**—Started all 13 games ... Team co-captain ... Second team All-Big 12 (AP) ... Posted team-high 92 tackles, including eight for losses and 2.5 sacks, along with seven pass breakups ... Tallied 10 tackles and a sack vs. Oklahoma ... Had seven tackles and two pass breakups vs. Notre Dame. **2018**—

Started all 13 games ... Totaled 69 tackles, including eight for losses and 2.5 sacks, along with two INTs and a FF ... Earned Big 12 Defensive Player of the Week honors after picking off two passes (one pick-six) against Texas Tech. 2017—Played his first season as a starter, and started all 13 games ... Second team Academic All-Big 12 ... Averaged 8.2 tackles per game, and had 8.5 tackles for losses and a sack ... Won Big 12's Defensive Player of the Week award in back-to-back weeks behind INTs that sealed victories — 61-yard pick-six against Texas Tech, a pick with 1:16 remaining vs. TCU ... Posted career-high 17 tackles against rival lowa. 2016—Played in 11 games, primarily on special teams. 2015—Did not play (redshirt).

High school: Attended Olathe (Kan.) North High School ... Three-year starter who finished career with 337 tackles, seven sacks and four INTs ... Also saw action at RB, and had 20 rushes for 206 yards and three TDs as a senior ... Also participated in wresting and track and field — finished second at states in shot put as a junior ... Member of the National Honor Society.

Personal: Hometown is Olathe, Kan. (outside Kansas City) ... Graduated from Iowa State in Spring of 2019 with degree in kinesiology and health.

SU'A-FILO, XAVIER



Height: 6-4 Weight: 310

College: UCLA

Experience: 7th-year player in 2020

2019 games-starts: 11-4 Career games-starts: 75-53

Born: 1-1-91

Hometown: American Fork, Utah Acquired: UFA(Dall.)'20

A veteran interior offensive lineman known for his athleticism, Su'a Filo signed with the Bengals as an unrestricted free agent in 2020 ... Spent 2014-17 with the Houston Texans, before joining the Dallas Cowboys for '18-19 ... Has played in 75 career games, with 53 starts ... Thrust into starting action for the Cowboys in both 2018 and '19, after beginning both seasons as a reserve ... Helped Dallas' offense rank in the top 10 in rushing each of the last two seasons, including 2019 team that led the NFL in total offense (431.5 yards/game) and allowed the second-fewest sacks (23) in the league ... Originally a Texans second-round pick out of UCLA in 2014.

Career transactions: Selected by Houston in second round of 2014 NFL Draft (33rd overall) ... Signed with Texans on 6-18-14 ... Signed as unrestricted free agent with Tennessee on 4-3-18 ... Contract terminated by Titans on 9-1-18 ... Signed as free agent with Dallas on 9-11-18 ... Signed as unrestricted free agent with Cincinnati on 3-19-20.

2019 highlights: Played in 11 games (four starts) for Dallas ... Active/DNP for Games 7-9 and 11 ... Began season as a reserve, before being thrust into starting LG role for Games 10 and 13-15 due to injuries to starting LG Connor Williams ... Suffered lower leg injury on in Game 15 at Philadelphia, and was placed on Reserve/Injured on Dec. 24 ... Part of blocking effort that helped Dallas lead the NFL in total offense (431.5), and rank fifth in rushing yards per game (134.6) and second in passing yards per game (296.9) ... Also contributed to Dallas offensive line that allowed the second-fewest sacks (23) in the NFL.

Previous seasons: 2014—Played in 13 games (one start) as a rookie for Houston ... Inactive for Games 14-16 ... Helped Texans rank fifth in the NFL in rushing (135.1 yards per game) ... Made NFL debut on Sept. 7 vs. Washington ... Made first career start (at RG) on Oct. 9 at Indianapolis. 2015— Played in 11 games (nine starts, all at LG) for Houston; also started Houston's only playoff game ... Inactive for Games 1-3 and 6 ... Began season as a reserve, before taking over starting LG role midway through the season (Games 7 and 9-16). 2016—Played in 16 games (15 starts, all at LG) for Houston, and started both of the Texans' playoff games ... Helped Houston rank eighth in the NFL in rushing offense (116.2 yards/game). 2017—Started all 16 games for Houston ... Helped team average 115.1 rushing yards per game. 2018—Signed with Tennessee as an unrestricted free agent in March, but was released at final cuts and picked up by Dallas after Week 1 ... Played and started eight games for the Cowboys ... Inactive for Games 2-8, before taking over as the starting LG for the final eight games in place of injured starter Connor Williams ... Helped Cowboys to 7-1 record and over final eight games, as they claimed the NFC East crown ... Helped Cowboys RB Ezekiel Elliott to four 100-yard rushing performances over the last eight games ... On Dec. 9 vs. Philadelphia, aided in blocking effort for Cowboys-record 45:33 time of possession and 32 first downs,

along with a 400-yard passing performance by Dak Prescott, 100-yard rushing performance by Elliott and 200-yard receiving performance by WR Amari Cooper - another franchise first ... Did not play in postseason for Dallas.

College: Played three seasons (2009, '12-13) at UCLA ... Was not with the program from 2010-11, while serving a two-year Mormon mission ... Declared for the NFL draft with one year of eligibility remaining ... Started 40 career games at UCLA (21 at LG, 19 at LT) ... As a junior in 2013, started all 13 games (seven at LG, six at LT) and was named second-team All American and first-team All-Pac 12 ... As a sophomore in 2012, his first season back after twoyear mission, he started all 14 games at LG and helped pave way for Johnathan Franklin's single-season school record for rushing yardage.

Personal: Hometown is American Fork, Utah ... Attended Timpview High School in Provo, Utah, where he helped team to three consecutive state championships (2006-08) and a state-record 36 consecutive wins ... Class 4A first-team all-state performer as both a junior and senior, and was named Utah State 4A Offensive Player of the Year as a senior in 2008 ... He and his wife, Heather, have a daughter, Taven, and a son, Lennox ... History major at UCLA, with a minor in Spanish.

	XAVIER SU'A-F	ILO'S STATISTICS	
	GAME	S-STARTS	
YEAR	TEAM	GAMES	STARTS
2014	Houston	13	1
2015		11	9
2016	Houston	16	15
2017	Houston	16	16
2018		8	8
2019	Dallas	11	4
HOU. TO	TALS	56	41
DALL. TO	DTALS	19	12
CAREER	1	75	53

		POSTSEASON	
		GAMES-STARTS	
YEAR	TEAM	GAMES	STARTS
2015	Houston	1	1
2016		2	2
2018	Dallas	*[DID NOT PLAY
HOU. TOT	ALS	3	3
DALL. TO	ΓALS	0	0
CAREER		3	3

NOTE: Su's-Filo was inactive for one postseason game and active/DNP in one postseason game with Dallas in 2018.

SWANN, ISIAH





Height: 5-11 Weight: 188

College: Dartmouth

Experience: Rookie in 2020

2019 games-starts: 0-0 Career games-starts: 0-0

Born: 12-31-98

Hometown: Queen Creek, Ariz.

Acquired: CFA'20

A Bengals college free agent signee out of Dartmouth, Swann was arguably the most productive defender on the FCS level over the last two seasons ... Touted by scouts for his instincts and exemplary production ... Finished college career with school-record 17 INTs, including four pick-sixes ... One of the most accomplished and decorated defensive backs in Dartmouth's long football history, he was the 2018 Ivy League Defensive Player of the Year, a two-time Associated Press FCS All-American and a three-time All-Ivy League team selection ... Led all of Division I in 2018 with nine INTs, and then picked off an Ivy League-best four passes in '19 despite missing the first three games ... Team captain as a senior.

Career transactions: Signed with Cincinnati as college free agent on 4-27-20.

College highlights: Spent four seasons (2016-19) at Dartmouth, and saw action in 37 career games (29 starts) ... Closed out career as arguably the top defensive back in Dartmouth's long history, with school-record 17 career INTs, including four he returned for TDs ... Other career totals include 141 tackles, a sack, 49 PDs, a FF, FR and a blocked PAT. **2019**—Played in seven games (missed first three contests) ... Team captain ... Posted four INTs (led Ivy

League) and 15 PDs ... Second team All-America honors (AP), and first team All-Ivy League ... Notched season-high nine tackles, broke up a pass and returned an INT 17 yards for a TD in win over Columbia ... Logged a career-high five PDs and added a 69-yard pick-six against Cornell in his final home game ... His walk-off INT in the end zone with 17 seconds left against Brown sealed a victory and clinched the Ivy League title. 2018—Started all 10 games ... Led all Division I players with nine INTs (school record), and ranked third nationally with 18 PDs First team All-Ivy League ... Recorded three INTs in win at Holy Cross ... Returned an INT 54 yards for a TD in win at Yale. 2017—Played in 10 games (six starts), and had two INTs and eight PDs ... His 47-yard pick-six against Yale sparked a 21-point comeback win over Yale. 2016—Played in all 10 games as a freshman, and earned starting job for final six contests ... Totaled 44 tackles, a sack, eight PDs and two INTs.

High school: Attended Chandler (Ariz.) High School ... As a senior, recorded four INTs and nine PDs to help team to 11-2 record and state runner-up finish.

Personal: Hometown is Queen Creek, Ariz. (outside Phoenix) ... Environmental studies major at Dartmouth.



2019 games-starts: 12-10 Career games-starts: 19-10

> Born: 2-3-97 Hometown: Irmo. S.C.

Acquired: D7c'18

Weight: 228 College: Florida State **Experience:** 3rd-year player in 2020

A big-bodied pass-catcher who joined the Bengals as a seventh-round pick in 2018, Tate was having a breakout year in '19 before a left knee injury ended his season in December ... Totaled 40 catches for 575 yards and a TD, and earned praise from coaches for solid play and reliability ... Known for wide catch radius, and has a knack for making acrobatic catches ... Made Cincinnati's active roster out of training camp as a rookie in 2018, played in seven games, and totaled four catches for 35 yards.

Career transactions: Selected by Cincinnati in seventh round of 2018 NFL Draft (253rd overall) ... Signed with Bengals on 5-14-18 ... Waived by Bengals on 10-18-18 ... Signed to Bengals practice squad on 10-19-18 ... Signed to Bengals roster on 11-5-18.

2019 highlights: Played in 12 games (10 starts) ... Was inactive for Game 1 due to knee injury suffered in preseason Game 3 ... Spent Games 14-16 on Reserve/Injured, after suffering a left knee injury in Game 13 at Cleveland ... Established himself as a reliable offensive weapon for Cincinnati, with career highs in catches (40) and receiving yards (575), and had one TD ... Receiving yardage total was second-most on team ... Breakout performance came in Game 3 at Buffalo, when he led team with career-high six catches for 88 yards ... Once again led the team in receiving in Game 4 at Pittsburgh, with four catches for 50 yards ... Scored first career TD in Game 5 vs. Arizona — a two-yard reception from Andy Dalton in the fourth quarter that brought the Bengals to within seven

points ... Had career-high 91 receiving yards on five catches in Game 6 at Baltimore ... Had five catches for 65 yards in Game 8 vs. L.A. Rams (London).

Previous seasons: 2018—Made Bengals' active roster out of training camp, and went on to play in seven games ... Inactive for Games 1-6 and 12 ... Spent Games 7-8 on practice squad, then re-signed to active roster and played in seven of final eight games, in large part due to late-season injuries to WRs A.J. Green and Tyler Boyd ... Totaled four receptions for 35 yards on the season, and had one special teams tackle ... Made professional debut Nov. 11 vs. New Orleans (no statistics) ... Caught first career pass Nov. 18 at Baltimore from QB Andy Dalton.

College: Spent three seasons (2015-17) at Florida State, and entered NFL Draft after junior year ... Totaled 65 receptions for 957 yards and 16 TDs ... All but one of his career TD receptions came from inside the red zone ... As a junior in 2017, recorded 40 receptions for 548 yards and 10 TDs (led ACC), despite playing through injuries...

Personal: Hometown is Irmo, S.C. ... Attended Paul R. Wharton High School in Tampa, Fla. ... Missed majority of senior season with an injury, but did have 11 catches for 123 yard, along with an INT on defense ... As a junior, caught 49 passes for 815 yards and five TDs ... Also an all-county selection on the basketball team ... Social science major at Florida State.

							A	UD	EN T	ATE'S	STAT	TIST	ICS									
						REC	EIVIN	G			RU:	SHING	;					SCOR	ING			
YEAR	TEAM	G-S			NO	YDS	AVG	LG	TD	ATT	YDS	AVG	LG	TD		TD	TD-R	TD-P	TD-Rt	2-Pt	C I	PTS
2018	Cincinnati	7-0			4	35	8.8	15	0	_	_	_	_	_		0	0	0	0		0	0
2019	Cincinnati	12-10			40	575	14.4	33	1	_	_	_	_	_		1	0	1	0		0	6
CAREER	₹	19-10			44	610	13.9	33	1	_	_	_	_	_		1	0	1	0		0	6
						SPECI	AL TE	AMS				CICKC)FF R	ETUR	NS			PUN1	retu	IRNS		
YEAR	TEAM	ST	. ,	ΑT	TT	FF	FR-YDS	BP	BFG	BXP	NO	YDS	AVG	FC	LG	TD	NO	YDS	AVG	FC	LG	TD
2018	Cincinnati	C		1	1	0	0-0	0	0	0	_	_	_	_	_	_	_	_	_	_	_	_
CAREE)	1	1	1	1	Λ	0-0	Λ	٥	۸												

RECEIVING SINGLE-GAME HIGHS: RECEPTIONS—6 (9-22-19 at Buffalo). YARDS—91 (10-13-19 at Baltimore). LONG—33 (10-20-19 vs. Jacksonville). TOUCHDOWNS—1 (10-6-19 vs. Arizona).

				2019 GA	ME-BY	-GAME					
			RI	ECEIVING				RU	SHING		
DATE	OPPONENT	NO	YDS	AVG	LG	TD	ATT	YDS	AVG	LG	TD
9-8	at Seattle			INACTIVE				INA	ACTIVE		
9-15	SAN FRANCISCO	1	6	6.0	6	0	_	_	_	_	_
9-22	at Buffalo	6	88	14.7	32 23	0	_	_	_	_	_
9-30	at Pittsburgh	4	50	12.5	23	0	_	_	_	_	_
10-6	ARIZONA	3	26	8.7	15	1	_	_	_	_	_
10-13	at Baltimore	5	91	18.2	29 33	0	_	_	_	_	_
10-20	JACKSONVILLE	3	65	21.7	33	0	_	_	_	_	_
10-27	L.A. Rams (London)	5	65	13.0	27	0	_	_	_	_	_
11-3	— BYE —										
11-10	BALTIMORE	3	36	12.0	15	0	_	_	_	_	_
11-17	at Oakland	4	56	14.0	20	0	_	_	_	_	_
11-24	PITTSBURGH	1	10	10.0	10	0	_	_	_	_	_
12-1	N.Y. JETS	4	66	16.5	19	0	_	_	_	_	_
12-8	at Cleveland	1	16	16.0	16	0	_	_	_	_	_
12-15	NEW ENGLAND			RVE / INJURE					E / INJURED		
12-22	at Miami			RVE / INJURE					E / INJURED		
12-29	CLEVELAND		RESE	RVE / INJURE	D			RESERV	E / INJURED		
TOTALS		40	575	14.4	33	1	-	_	_	_	_

THOMAS, MIKE





Height: 6-1 Weight: 189

College: Southern Mississippi

Experience: 5th-year player in 2020

2019 games-starts: 16-0 Career games-starts: 40-1

Born: 8-16-94

Hometown: Chicago, III. Acquired: UFA(LARams)'20

Thomas signed with the Bengals as an unrestricted free agent in 2020, after spending his first four seasons with the L.A. Rams ... Used by the Rams as a key special teams contributor and rotational receiver ... Has 10 career receptions for 144 yards, along with nine tackles and a FF on special teams ... Has also seen action at KOR, with 10 returns for 195 yards ... Originally a sixth-round draft pick of the Rams in 2016 ... Brings familiarity with Bengals head coach Zac Taylor, who was Rams assistant wide receivers coach in 2017.

Career transactions: Selected by L.A. Rams in sixth round of 2016 NFL Draft (206th overall) ... Signed with Rams on 6-10-16 ... Signed as unrestricted free agent with Cincinnati on 3-24-20.

2019 highlights: Played in all 16 games ... Caught two passes for 14 yards ... Recorded two tackles on special teams, along with one punt return for three yards.

Previous seasons: 2016—Played in 15 games as a rookie ... Inactive Dec. 24 vs. San Francisco ... Caught three passes for 37 yards ... Also had six tackles and a FF on special teams, along with nine kickoff returns for 180 yards ... Returned career-high six kickoffs for 118 yards, including career-long 41-yarder ... Caught first career pass (16 yards from Jared Goff) on Dec. 11 vs. Atlanta. 2017—Played in eight games (one start) ... Spent first four games on

Reserve/Suspended by Commissioner list for violating the NFL policy on performance enhancing substances ... Spent Game 5 on roster exemption, and was inactive for Games 7-9 ... Totaled five catches for 93 yards ... Had a tackle and a blocked punt on special teams, along with one kickoff return ... On Dec. 10 vs. Philadelphia, blocked a Donnie Jones punt, which was scooped up by the Rams' Blake Countess and returned 16 yards for a TD ... Made first career start on Dec. 31 vs. San Francisco, and notched career-highs in receptions (three) and receiving yards (75), and had a career long 50-yard catch ... Inactive for Wild Card Playoff vs. Atlanta. **2018**—Played in one game (no statistics) ... Saw action in Game 1, inactive for Game 2, then placed on Reserve/Injured prior to Game 3 (Sept. 18).

College: Spent two seasons (2014-15) at Southern Mississippi, after beginning his career at College of Dupage ('12) outside Chicago and Dodge City Community College ('13) in Kansas ... As a senior at Southern Miss, hauled in 71 catches for school-record 1391 yards and 14 TDs ... Had eight 100-yard receiving games as a senior, and caught a TD in each of his final 10 games.

Personal: Hometown is Chicago, Ill. ... Attended DuSable High School on the south side of Chicago, where he scored a 29 combined TDs as a junior and senior ... Interdisciplinary Studies major at Southern Mississippi.

						ИIK	= 1111	OMAS'	STAT	IST	CS							
				REC	EIVIN	IG			RUS	SHING	;				SCOR	RING		
YEAR	TEAM	G-S	NO	YDS	AVG	LG	TD	ATT	YDS	AVG	LG	TD	TD	TD-R	TD-P	TD-Rt	2-PtC	PTS
2016	L.A. Rams	15-0	3	37	12.3	16	0	_	_	_	_	_	_	_	_	_	_	_
2017	L.A. Rams	8-1	5	93	18.6	50	0	_	_	_	_	_	_	_	_	_	_	_
2018	L.A. Rams	1-0	0	0	_	_	0	_	_	_	_	_	_	_	_	_	_	_
2019	L.A. Rams	16-0	2	14	7.0	9	0	_	_	_	_	_	_	_	_	_	_	_
CAREE	R	40-1	10	144	14.4	50	0	_	_	_	_	_	_	_	_	_	_	
					_													

					SPEC	CIAL TEA	MS			1	KICK	OFF R	ETU	RNS			PUNT	RET	URN	S	
YEAR	TEAM	ST	ΑT	TT	FF	FR-YDS	BP	BFG	BXP	NO	YDS	AVG	FC	LG	TD	NO	YDS	AVG	FC	LG	TD
2016	L.A. Rams	6	0	6	1	0-0	0	0	0	9	180	20.0	0	41	0	0	0	_	0	_	0
2017	L.A. Rams	1	0	1	0	0-0	1	0	0	1	15	15.0	0	15	0	0	0	_	0	_	0
2019	L.A. Rams	2	0	2	0	0-0	0	0	0	0	0	_	0	_	0	1	3	3.0	0	3	0
CAREE	R	9	0	9	1	0-0	1	0	0	10	195	19.5	0	41	0	1	3	3.0	0	3	0

RECEIVING SINGLE-GAME HIGHS: RECEPTIONS—3 (for L.A. Rams; 12-31-17 vs. San Francisco). YARDS—75 (for L.A. Rams; 12-31-17 vs. San Francisco). LONG—50 (for L.A. Rams; 12-31-17 vs. San Francisco). TOUCHDOWNS—(none).

KICKOFF RETURN SINGLE-GAME HIGHS: RETURNS—6 (for L.A. Rams; 12-11-16 vs. Atlanta). YARDS—118 (for L.A. Rams; 12-11-16 vs. Atlanta). LONG—41 (for L.A. Rams; 12-11-16 vs. Atlanta). TOUCHDOWNS—(none).

PUNT RETURN SINGLE-GAME HIGHS: RETURNS—1 (for L.A. Rams; 10-20-19 at Atlanta). YARDS—3 (for L.A. Rams; 10-20-19 at Atlanta). LONG—3 (for L.A. Rams; 10-20-19 at Atlanta). TOUCHDOWNS—(none).

							PC	DSTSE/	ASON									
				RU	SHING	}				SCOF	RING							
YEAR	TEAM	G-S	NO	NO YDS AVG LG TD					YDS	AVG	LG	TD	TD	TD-R	TD-P	TD-Rt	2-PtC	PTS
2017 2018	L.A. Rams L.A. Rams	0-0 0-0			NOT PLAY NOT PLAY					OT PLA					DID NOT			
CAREE	AREER 0-0 0				_	_	0	_	_	_	_	_	_	_	_	_	_	_

^{*} NOTE: Thomas was inactive for one postseason game with the L.A. Rams in 2017. In 2018, he was on the Reserve/Injured list for three postseason games with the L.A. Rams.

TUPOU, JOSH

DT #91



Height: 6-3 Weight: 345

College: Colorado

Experience: 4th-year player in 2020

2019 games-starts: 16-7 Career games-starts: 23-7

Born: 5-2-94

Hometown: Long Beach, Calif.

Acquired: CFA'17

A massive 345-pound space-eater on the interior of the defensive line, Tupou originally signed with Cincinnati as a CFA in 2017 and has since worked his way into the regular D-line rotation ... Played in all 16 games in 2019, and saw action on 43.6 percent of defensive snaps (446 of 1070) ... Totaled 27 tackles and a FF, and was considered a major component in the Bengals' run defense ... Played six games in 2018 before a pectoral injury landed him on Reserve/Injured ... Spent time on both the roster and practice squad as a rookie in 2017, playing in one game.

Career transactions: Signed with Cincinnati as college free agent on 5-5-17 ... Waived by Bengals on 9-2-17 ... Signed to Bengals practice squad on 9-3-17 ... Signed to Bengals roster on 11-11-17 ... Waived by Bengals on 11-21-17 ... Signed to Bengals practice squad on 11-22-17 ... Signed to Bengals roster on 12-6-17 ... Re-signed with Bengals as exclusive rights player on 3-21-19 ... Re-signed with Bengals as restricted free agent on 5-1-20.

2019 highlights: Played in all 16 games (seven starts) ... Saw action on 43.6 percent (446 of 1070) of defensive snaps on the season ... Totaled 27 tackles and a FF ... Notched four tackles in Game 6 at Baltimore ... Totaled four tackles in Game 7 vs. Jacksonville ... Recorded season-high seven tackles in Game 10 at Oakland, and forced a fumble (Bengals recovered) on Raiders RB Josh Jacobs inside the red zone in the first quarter ... Logged four tackles in Game 14 vs. New England ... Had just one tackle in season finale vs. Cleveland,

but was part of defensive effort that held Browns RB Nick Chubb, who entered the game as the NFL's leading rusher (5.0 yards per carry, 99.6 yards per game), to just a 3.2-yard average and 41 total rushing yards.

Previous seasons: 2017—Played in one game ... Was on Cincinnati's practice squad for Game 1-8, 11 and 12 ... Inactive for Games 10, 13-16 (coaches' decisions) ... Played 19 snaps on defense on Nov. 12 at Tennessee (no statistics). 2018—Played in six games, and totaled nine tackles ... Inactive Games 1-2, 5 and 7 ... Had a season-high five tackles on Nov. 11 vs. New Orleans ... Placed on Reserved/Injured list on Nov. 22 with pectoral injury.

College: Played four seasons (2012-14 and '16) at Colorado, with a redshirt year in '15 ... Played in 46 career games, with 45 starts ... Started all 14 games as a fifth-year senior in 2016 and helped Colorado field one of college football's top defenses (ranked No. 13 nationally, giving up just 323.8 yards per game) ... Totaled 49 tackles, including seven TFLs, with 1.5 sacks.

Personal: Hometown is Long Beach, Calif. (Greater Los Angeles) ... Graduated from Buena Park High School, where as a senior he totaled 78 tackles, with five sacks and four FFs ... Played both G and DT at Buena Park ... Communications major at Colorado ... Uncle, Viliami Maumau, played at Colorado from 1994-97 and in the NFL with the Denver Broncos ... Last name is pronounced "TEW-po."

						JOS	ΗТ	UPC	U'S S	TATIS	TICS	5							
					D	EFENS	E				INTER	CEPTI	ONS			SCC	RING		
						SKS-			FR-							TD-	TD-		
YEAR	TEAM	G-S	ST	ΑT	TT	YDS	PD	FF	YDS	NO	YDS	AVG	LG	TD	TD	IntRt	FRRt	S	PTS
2017	Cincinnati	1-0	0	0	0	0-0	0	0	0-0	_	_	_	_	_	_	_	_	_	_
2018	Cincinnati	6-0	6	3	9	0-0	0	0	0-0	_	_	_	_	_	_	_	_	_	_
2019	Cincinnati	16-7	14	13	27	0-0	0	1	0-0	_	_	_	_	_	_	_	_	_	_
CAREE	₹	23-7	20	16	36	0-0	0	1	0-0	_	_	_	_	_	_	_	_	_	

					2019 GA	ME-BY-	GAM	E						
					DEF	ENSE				I	NTERC	EPTIO	NS	
DATE	OPPONENT	ST	AT	TT	SKS-YDS	INT-YDS	PD	FF	FR-YDS	NO	YDS	AVG	LG	TD
9-8	at Seattle	0	0	0	0-0	0-0	0	0	0-0	_	_	_	_	_
9-15	SAN FRANCISCO	0	2	2	0-0	0-0	0	0	0-0	-	_	_	_	_
9-22	at Buffalo	1	0	1	0-0	0-0	0	0	0-0	_	_	_	_	_
9-30	at Pittsburgh	1	0	1	0-0	0-0	0	0	0-0	_	_	_	_	_
10-6	ARIZONA	0	0	0	0-0	0-0	0	0	0-0	_	_	_	_	_
10-13	at Baltimore	2	2	4	0-0	0-0	0	0	0-0	_	_	_	_	_
10-20	JACKSONVILLE	0	4	4	0-0	0-0	0	0	0-0	l –	_	_	_	_
10-27	L.A. Rams (London)	0	0	0	0-0	0-0	0	0	0-0	-	_	_	_	_
11-3	— BYE — `	1 .												
11-10	BALTIMORE	0	2	2	0-0	0-0	0	0	0-0	_	_	_	_	_
11-17	at Oakland	5	2	7	0-0	0-0	0	1	0-0	_	_	_	_	_
11-24	PITTSBURGH	0	0	0	0-0	0-0	0	0	0-0	_	_	_	_	_
12-1	N.Y. JETS	0	0	0	0-0	0-0	0	0	0-0	_	_	_	_	_
12-8	at Cleveland	1	0	1	0-0	0-0	0	0	0-0	_	_	_	_	_
12-15	NEW ENGLAND	3	1	4	0-0	0-0	0	0	0-0	_	_	_	_	_
12-22	at Miami	0	0	0	0-0	0-0	0	0	0-0	_	_	_	_	_
12-29	CLEVELAND	1	0	1	0-0	0-0	0	0	0-0	_	_	_	_	_
TOTALS		14	13	27	0-0	0-0	0	1	0-0	_	_	_	_	



Height: 6-6 Weight: 260

College: Auburn

Experience: 6th-year player in 2020

2019 games-starts: 16-16 Career games-starts: 61-43

Born: 1-14-93

Hometown: Suwanee. Ga.

Acquired: D5'15

Originally a fifth-round pick of the Bengals in 2015, Uzomah has developed into one of Cincinnati's most dependable offensive players ... Enters 2020 with streaks of 46 consecutive games played and 29 straight starts ... Saw action on 58.7 percent (644 of 1098) of offensive snaps in 2019, and caught 27 passes for 242 yards and two TDs ... Had breakout season in 2018, with career-highs in catches (43), receiving yards (439) and receiving TDs (three) ... Earned contract extension the following offseason that keeps him in Cincinnati through the 2021 season ... Also a contributor on special teams throughout his career, he still saw 157 special teams snaps in 2019 despite his expanded offensive role.

Career transactions: Selected by Cincinnati in fifth round of 2015 NFL Draft (157th overall) ... Signed with Bengals on 5-14-15 ... Re-signed with Bengals as unrestricted free agent on 3-14-19.

2019 highlights: Was one of four Bengals to start all 16 games ... Saw action on 58.7 percent (644 of 1098) of offensive snaps, and caught 27 passes for 242 yards and two TDs ... Was part of blocking effort that helped HB Joe Mixon to 1137 rushing yards ... Caught four passes for career-high 66 yards in Game 1 at Seattle, including a 36-yard catch in the second guarter that moved Bengals into Seahawks territory and set up a 33-yard TD pass to WR John Ross III on the next play ... Caught five passes for 51 yards in Game 12 vs. N.Y. Jets ... Caught an eight-yard TD from Andy Dalton midway through the fourth quarter in Game 15 vs. Miami; the TD cut Miami's lead to 16 points and was the first score in Cincinnati's dramatic 23-point fourth-quarter comeback that forced OT ... Caught a 15-yard TD from Dalton to open the Bengals' scoring in Game 16 vs. Cleveland.

Previous seasons: 2015—Rookie played in Games 12-16, after being on roster but inactive for Games 1-11 ... Also played in Wild Card playoff ... Logged one reception for four yards and a special teams tackle ... Made NFL debut Dec. 6 at Cleveland, and had a four-yard reception from Andy Dalton to Cleveland 21 on a fourth-and-two play in fourth quarter, helping set up a FG ... Had 11 offensive snaps and 15 on special teams on Dec. 20 at San Francisco ... Played 24 offensive snaps and 19 on special teams Dec. 28 at Denver, seeing extra action on offense due to injuries to Tyler Eifert and Ryan Hewitt. 2016-Played 10 games (Games 1-7, 9, and 15-16), with eight starts ... Inactive for Game 8 (coaches' decision) and Games 10-14 (calf) ... Posted 25 receptions for

234 yards and one TD ... On Sept. 11 at N.Y. Jets, caught two-for-59, including 54-yarder that set up Bengals' first score (FG) ... Caught five-for-28 on Dec. 24 at Houston, returning to action after missing five games with a calf injury ... Had first career TD catch Jan. 1 vs. Baltimore, a one-varder that put Bengals ahead 14-3 in first quarter. 2017—Played in 14 games with four starts ... Inactive for Games 1-2 with an ankle injury ... Totaled 10 receptions for 92 yards (9.2 average) and one TD ... Added 12 special teams tackles, which ranked second on the team ... On Dec. 17 at Minnesota, recorded season-highs in receptions (four) and receiving vards (24) ... Caught his lone TD of the season on Dec. 24 vs. Detroit — a one-yard reception in the third quarter that gave Cincinnati a three-point lead ... Had a season-long 21-yard reception on Oct. 8 vs. Buffalo. 2018-Played in all 16 games, with 15 starts at TE ... One of four TEs on Bengals' roster to begin season, the other three all suffered season-ending injuries by Game 8 ... Saw increased time on offense, in large part due to other TEs' injuries, and recorded career-highs in receptions (43), receiving yards (439), and receiving TDs (3) ... Finished third on team in receptions and receiving yards only behind WRs Tyler Boyd and A.J. Green ... Caught six passes for 54 yards on Oct. 14 vs. Pittsburgh ... Two catches for 13 yards and a TD on Oct. 21 at Kansas City ... Caught six passes for 39 yards on Nov. 25 vs. Cleveland ... Caught four passes for 49 yards and a TD on Dec. 23 at Cleveland.

College: Played four seasons (2011-14) at Auburn, seeing action in 49 games with 13 starts ... Played in 13 games with five starts as a senior, recording 11 receptions for 145 yards and three TDs ... As a junior, played in 13 games with five starts for BCS National Championship Game qualifiers ... Recorded 11 receptions for 154 yards and three TDs as a junior, including TD catch in 34-28 win over Alabama and game-winning 11-yard TD with 0:10 remaining vs. Mississippi State ... Earned '13 second-team All-Southeastern Conference honors from Associated Press ... As a freshman, threw a four-yard TD pass to fellow TE Philip Lutzenkirchen on a trick play at Georgia.

Personal: Hometown is Suwanee, Ga. ... Attended North Gwinnett High School in Sugar Hill, Ga., where he was listed as nation's No. 8 tight end by Scout.com, and he also saw action at QB and WR ... Led North Gwinnett to 11-1 record as a junior, passing for 1750 yards and 15 TDs while also rushing for 800 yards and 10 more TDs ... Enjoys solving puzzles ... Marketing major at Auburn ... Last name is pronounced "yew-ZAH-mah."

						C	.J. l	JZOI	/AH'S	STA	IST	CS								
					REC	EIVIN	G			RU:	SHING	;					SCOR	ING		
YEAR	TEAM	G-S		NO	YDS	AVG	LG	TD	ATT	YDS	AVG	LG	TD	TI) TI	D-R	TD-P	TD-Rt	2-PtC	PTS
2015 2016 2017 2018 2019	Cincinnati Cincinnati Cincinnati Cincinnati	5-0 10-8 14-4 16-15 16-16		1 25 10 43 27	4 234 92 439 242	4.0 9.4 9.2 10.2 9.0	4 54 21 29 36	0 1 1 3 2	- - - -	_ _ _ _	_ _ _ _	_ _ _ _	_ _ _ _) 1 1 3 2	0 0 0 0	0 1 1 3 2	0 0 0 0	0 0 0 0	0 6 6 18 12
CAREEF	{	61-43	ı	106	1011 SPEC	9.5 AL TE /	54 AMS	/	_	_	- KICKO	FF R	— ETUR	NS NS	/ 	U	PUNT	RETU	(IRNS	42
YEAR	TEAM	ST	ΑT	TT	FF	FR-YDS	BP	BFG	ВХР	NO	YDS	AVG		LG TI)	NO	YDS	AVG	FC L	3 TD
2015 2017 2019	Cincinnati Cincinnati Cincinnati	1 9 0	1 3 1	2 12 1	0 0 0	0-0 0-0 0-0	0 0 0	0 0 0	0 0 0	_	=	=	=	= =	- -	=	=	=	= :	

0 RECEIVING SINGLE-GAME HIGHS: RECEPTIONS—6 (two times; most recently on 11-25-18 vs. Cleveland). YARDS—66 (9-8-19 at Seattle). LONG—54 (9-11-16 at N.Y. Jets). TOUCHDOWNS—1 (seven times; most recently on 12-29-19 vs. Cleveland).

0-0

							PC)STSE	ASON				POSTSEASON														
				REC	EIVIN	G			RUS	SHING	;				SCOF	RING											
YEAR	TEAM	G-S	NO	YDS	AVG	LG	TD	ATT	YDS	AVG	LG	TD	TD	TD-R	TD-P	TD-Rt	2-PtC	PTS									
2015	Cincinnati	1-0	0	0	_	_	0	_	_	_	_	_	_	_	_	_	_	_									
CAREE	3	1-0	0	0	_	_	0	_	_	_	_	_	_	_	_	_	_										

			C	AREER C	SAME-B	Y-GAME					
DATE	OPPONENT	NO	YDS	ECEIVING AVG	LG	TD	ATT	RUSI YDS	HING AVG	LG	TD
	NCINNATI		.20	7.10			7111	120	7.10	20	
9-13 9-20 9-27 10-4 10-11 10-18 10-25	at Oakland SAN DIEGO at Baltimore KANSAS CITY SEATTLE at Buffalo — BYE —			INACTIVE INACTIVE INACTIVE INACTIVE INACTIVE				INAC INAC INAC INAC INAC INAC	TIVE TIVE TIVE		
11-1 11-5 11-16 11-22 11-29 12-6	at Pittsburgh CLEVELAND HOUSTON at Arizona ST. LOUIS at Cleveland	1	4	INACTIVE INACTIVE INACTIVE INACTIVE INACTIVE 4.0	4	0	_	INAC INAC INAC INAC	TIVE TIVE TIVE		
12-13 12-20 12-28 1-3 Postseas	PITTSBURGH at San Francisco at Denver BALTIMORE	0 0 0 0	0 0 0 0	 - - -	- - -	0 0 0 0	_ _ _ _	_ _ _	_ _ _	_ _ _ _	_ _ _
1-9	PITTSBURGH	0	0			0	_	_			
9-11 9-18 9-25 9-29 10-9 10-16 10-23 10-30	ACINNATI at N.Y. Jets at Pittsburgh DENVER MIAMI at Dallas at New England CLEVELAND WASHINGTON (London)	2 3 2 4 5 1 0	59 9 31 45 43 6	29.5 3.0 15.5 11.3 8.6 6.0 	54 5 22 19 14 6	0 0 0 0 0 0	- - - - - -	 INAC	 	- - - - - -	=
11-6 11-14 11-20 11-27 12-4 12-11 12-18 12-24	— BYE — at N.Y. Giants BUFFALO at Baltimore PHILADELPHIA at Cleveland PITTSBURGH at Houston	0	0 28 13	INACTIVE INACTIVE INACTIVE INACTIVE INACTIVE INACTIVE 5.6	 8 7	0	_	INAC INAC INAC INAC INAC	TIVE TIVE TIVE	_	-
1-1 2017 / CI	BALTIMORE NCINNATI	3	13	4.3	7	1	_	_	_	_	_
9-10 9-14 9-24 10-1 10-8 10-15 10-22 10-29 11-5 11-12 11-19 11-26 12-4 12-10 12-17 12-24 12-31	BALTIMORE HOUSTON at Green Bay at Cleveland BUFFALO — BYE — at Pittsburgh INDIANAPOLIS at Jacksonville at Tennessee at Denver CLEVELAND PITTSBURGH CHICAGO at Minnesota DETROIT at Baltimore NCINNATI	0 1 1 1 0 0 0 0 0 1 0 4 1	0 11 21 7 0 0 0 0 0 21 0 24 1 7	INACTIVE INACTIVE — 11.0 21.0 7.0 — — — — — — 21.0 — 6.0 1.0 7.0		0 0 0 0 0 0 0 0 0 0	- - - - - - - - - - - - - - - - - - -	INAC INAC —			
9-9	at Indianapolis	1	4	4.0	4	0	_	_	_	_	_
9-13 9-23 9-30 10-7 10-14 10-21 10-28 11-4	BALTIMORE at Carolina at Atlanta MIAMI PITTSBURGH at Kansas City TAMPA BAY — BYE —	3 2 1 2 6 2 0	45 19 6 43 54 13 0	15.0 9.5 6.0 21.5 9.0 6.5	29 18 6 25 13 9	0 1 0 0 0 1	- - - - -	_ _ _ _	_ _ _ _ _ _	_ _ _ _ _ _	_ _ _ _ _
11-11 11-18 11-25 12-2 12-9 12-16 12-23 12-30	NEW ORLEANS at Baltimore CLEVELAND DENVER at L.A. Chargers OAKLAND at Cleveland at Pittsburgh	3 3 6 5 3 1 4 1	23 41 39 33 37 27 49 6	7.7 13.7 6.5 6.6 12.3 27.0 12.3 6.0	10 20 13 20 24 27 14t 6	0 0 0 0 0 0 1	- - - - - - -	_ _ _ _ _	_ _ _ _ _	_ _ _ _ _	-

			RI	ECEIVING			RU	SHING			
DATE	OPPONENT	NO	YDS	AVG	LG	TD	ATT	YDS	AVG	LG	TD
2019 / CI	NCINNATI										
9-8	at Seattle	4	66	16.5	36	0	_	_	_	_	_
9-15	SAN FRANCISCO	0	0	_	_	0	-	_	_	_	_
9-22	at Buffalo	0	0	_	_	0	_	_	_	_	_
9-30	at Pittsburgh	0	0	_	_	0	_		_	_	_
10-6	ARIZONA	2	16	8.0	8	0	_	_	_	_	_
10-13	at Baltimore	2	26	13.0	22	0	-	_	_	_	_
10-20	JACKSONVILLE	0	0	_	_	0	_		_	_	_
10-27	L.A. Rams (London)	1	4	4.0	4	0	-	_	_	_	_
11-3	— BYE — `										
11-10	BALTIMORE	0	0	_	_	0	-	_	_	_	_
11-17	at Oakland	2	5	2.5	3	0	-	_	_	_	_
11-24	PITTSBURGH	0	0	_	_	0	-	_	_	_	_
12-1	N.Y. JETS	5	51	10.2	16	0	-	_	_	_	_
12-8	at Cleveland	1	4	4.0	4	0	-	_	_	_	_
12-15	NEW ENGLAND	1	8	8.0	8	0	-	_	_	_	_
12-22	at Miami	4	37	9.3	17	1	-		_	_	_
12-29	CLEVELAND	l 5	25	5.0	15t	1	I —	_	_	_	_



WASHINGTON, SCOTTY

WR #14

Height: 6-5 Weight: 217

College: Wake Forest

Experience: Rookie in 2020

2019 games-starts: 0-0 Career games-starts: 0-0

Born: 7-26-97

Hometown: Washington, D.C.

Acquired: CFA'20

A college free agent signee out of Wake Forest, Washington is touted by scouts for his size (6-5, 217), body control and ball skills ... Production was limited by injuries in three of his four college seasons, but when healthy he proved to be a reliable target ... Finished career with 110 catches, 1676 receiving yards and 13 TDs ... Was on pace for a career year in 2019, before an ankle injury ended his season with five games remaining.

Career transactions: Signed with Cincinnati as college free agent on 4-27-20.

College highlights: Spent five years (2015-19) at Wake Forest, with a redshirt season in '15 ... Played in 43 career games (25 starts), and totaled 110 catches for 1676 yards and 13 TDs ... Posted five career 100-yard receiving games. **2019**—Started eight games, before an ankle injury on Nov. 2 vs. N.C. State ended his season with five games remaining ... Finished season with 35 catches for 607 yards and career-high seven TDs ... Posted seven catches for career-high 158 yards and two TDs at Rice ... Caught career-high

nine passes for 141 yards vs. Elon. **2018**—Played in 11 games, with four starts ... Preseason injury kept him out of the first two games, and limited him thereafter ... Production picked up midway through the season, and he finished with 20 catches for 243 yards and three TDs ... Sealed a win with an INT on "Hail Mary" by Ryan Finley at N.C. State. **2017**—Played in all 13 games (11 starts) in his only full, injury free season ... Notched career-highs in receptions (45) and receiving yards (711), and added three TDs ... Posted career-high nine catches for 138 yards, including a 50-yard TD, in Belk Bowl win over Texas A&M. **2016**—Played in 11 games (two starts) as a redshirt freshman ... Posted 10 catches for 115 yards. **2015**—Did not play (redshirt).

High school: Attended St. John's College High School in Washington D.C. ... As a senior, caught 19 passes for 422 yards and two TDs.

Personal: Hometown is Washington, D.C. ... His father, Tony, played college basketball at St. Francis (Pa.) University ... Communication major at Wake Forest.

WAYNES, TRAE



Height: 6-0 Weight: 190

College: Michigan State

Experience: 6th-year player in 2020

2019 games-starts: 14-14 Career games-starts: 74-53

Born: 7-25-92

Hometown: Kenosha, Wis. Acquired: UFA(Minn.)'20

A coveted unrestricted free agent acquisition in March, Waynes enters his first season in Cincinnati after spending his first five years (2015-19) with Minnesota ... Helped Vikings rank in the top five in both total defense and passing defense in three of his four seasons with the team ... Considered a sure tackler on the perimeter, and ranked in the top four among Vikings defenders in solo tackles in all but one of his seasons with the team ... Enters 2020 with 74 career games played (53 starts), 236 tackles, a sack, seven INTs and two FFs ... Originally a first-round draft pick of the Vikings in 2015.

Career transactions: Selected by Minnesota in first round of 2015 NFL Draft (11th overall) ... Signed with Vikings on 5-8-15 ... Vikings exercised option to extend contract by one year through 2019 on 4-30-18 ... Signed as unrestricted free agent with Cincinnati on 3-26-20.

2019 highlights: Played in and started 14 games, along with both playoff games ... Inactive Nov. 10 at Dallas, and active/DNP on Dec. 29 vs. Chicago ... Totaled 58 tackles, eight PDs, an INT, two FFs and a FR ... Forced a fumble (Vikings recovered) by Devonta Freeman in season opener vs. Atlanta, setting up Vikings TD drive ... Made fourth-quarter INT of Matthew Stafford on Oct. 20 vs. Detroit ... Had FF and FR (on separate plays) on Dec. 15 at the L.A. Chargers; he returned his FR 20 yards to Chargers' 10-yard line, setting up Vikings TD ... Totaled two tackles and a PD in Vikings' two playoff games.

Previous seasons: 2015—Played in 15 games (one start), and Wild Card Playoff vs. Seattle ... Totaled 22 tackles and four PDs ... Led Vikings in special teams tackles (eight) ... Made first career start on Dec. 10 at Arizona, and had four tackles ... Intercepted Seahawks QB Russell Wilson in Wild Card Playoff vs. Seattle. 2016—Played in 15 games (eight starts) ... Totaled 47 tackles, 11 PDs and three INTs ... Helped Vikings rank No. 3 in the NFL in both total defense (314.9 yards/game) and passing defense (207.9) ... Also had three special teams tackles ... Posted 12 tackles (11 solo) and two PDs on Sept. 11 at

Tennessee ... Recorded his first career regular-season INT on Sept. 18 vs. Green Bay, helping to seal a Vikings victory ... Tallied six tackles and picked off Cam Newton on Sept. 25 at Carolina ... Intercepted Mitchell Trubisky and added two additional PDs on Jan 1 vs. Chicago. 2017—Started all 16 games and both playoff games, in his first year as a full-time starter ... Helped Vikings reach NFC Championship Game ... Posted career-high 65 tackles, a sack, 11 PDs and two INTs ... Helped Vikings rank No. 1 in the NFL in total defense (275.9 yards/game), and No. 2 in passing defense (192.4) and rushing defense (83.6) ... Four tackles and an INT on Sept. 24 vs. Tampa Bay ... Totaled seven tackles, including one for a loss, along with an INT and additional PD on Oct. 15 vs. Green Bay ... Made first career sack on Dec. 23 at Green Bay ... Tallied five tackles and a PD in NFC Divisional Game vs. Minnesota, in his first career playoff start ... Recorded three tackles and a PD in NFC Championship Game at Philadelphia. 2018—Played in and started 14 games ... Recorded 55 tackles, eight PDs and an INT ... Helped Vikings rank fourth in the NFL in total defense (309.7 yards/game) and third in passing defense (196.3) ... Notched an INT and a career-high four PDs on Oct. 21 at the N.Y. Jets.

College: Spent four years (2011-14) at Michigan State, with a redshirt season in 2011 ... Played in 36 career games (27 starts), and was a key component of Spartans defenses that ranked in the top 10 nationally in total defense his final two seasons ... Recorded 101 career tackles, six INTs (three each in 2013 and '14), and 13 pass breakups.

Personal: Hometown is Kenosha, Wisc. ... Attended Mary D. Bradford High School in Kenosha, where as a senior, he was a first-team all-state selection despite missing three games due to injury ... High school teammates with Broncos RB Melvin Gordon ... Also a standout in baseball and track ... Played in the outfield in baseball, and in 2010 led his team in home runs (three) and finished second in batting average (.452) ... Finished third in the state 100-meter dash in 2011, with a time of 10.7 seconds.

				(-,	_						- ,									
							RA	E WA	YNE	;' S	STA	TIST	ICS									
						DEF	ENS	E				IN	TERC	EPTI	ONS			S	COR	NG		
YEAR	TEAM	G-S		ST	AT		KS- YDS	PD I	FI F YD	R-)S		NO	YDS	AVG	LG	TD	TE	TI) Intl	_	TD- FRRt	s	PTS
2015	Minnesota	15-1		20	2	22	0-0	4		-0		0	0	_		0			_	_	_	_
2016	Minnesota	15-8		40	7	47	0-0	11	0 0	-0		3	4	1.3	4	Ö	_		_	_	_	_
2017	Minnesota	16-16		57	8	65	1-4	11		-0		2	21	10.5	18	0	_		_	_	_	_
2018	Minnesota	14-14		34	10	44	0-0	8	-	-0		1	24	24.0	24	0	_		_	_	_	_
2019	Minnesota	14-14		56	2	58	0-0	8		20		1	0	0.0	0	0	_			_	_	
CAREER	₹	74-53		207	29	236	1-4	42	2 1-2	20		7	49	7.0	24	0	_		_	_	_	_
					SPE	CIAL TE	AMS	;			ا	KICK	OFF R	ETU	RNS			PUNT	RET	URN	S	
YEAR	TEAM	ST	ΑT	TT	FF	FR-YDS	BP	BFG	BXP		NO	YDS	AVG	FC	LG	TD	NO	YDS	AVG	FC	LG	TD
2015	Minnesota	6	2	8	0	0-0) 0	0	0		_	_	_	_	_	_	_	_	_	_	_	_
2016	Minnesota	0		_	_	_	_	_	-	_	_	_	_	_	_							
CAREER	?	8	3	11	0	0-0) () 0	0	7	_	_	_	_	_	_	_	_	_	_	_	
								P	STS	EA	SON	N N										

									POS	STSE	ASC	N										
						D	EFENS	SE .				II	NTER	CEPTI	ONS			S	COR	ING		
YEAR	TEAM	G-S		ST	AT	TT	SKS- YDS	PD	FF	FR- YDS		NO	YDS	AVG	LG	TD	TD	T[IntF		TD- FRRt	s	PTS
2015 2017 2019	Minnesota Minnesota Minnesota	1-0 2-2 2-2		1 6 2	0 1 0	1 7 2	0-0 0-0 0-0	2 2 1	0 0 0	0-0 0-0 0-0		1 0 0	24 0 0	24.0 —	24 — —	0 0 0		-	- - -	_	_	=
CAREE	₹	5-4		9	1 SDE	10	0-0	5	0	0-0		1	24 (OFF	24.0	24	0	1 -	- PUNT	- DET	—	_ e	_
YEAR	TEAM	ST	ΑT	TT	FF	FR-1			FG	ВХР	NC				LG	TD	NO	YDS	AVG		LG	TD
2015	Minnesota	1	1	2	0		0-0	0	0	0	_	_			_	_	_	_	_	_	_	_
CAREE	₹	1	1	2	0		0-0	0	0	0	_	_			_	_	_	_	_	_	_	

			201	9 REC	GULAR-SE	EASON (AMI	E-BY-	GAME					
					DEF	ENSE				П	NTERCI	EPTIO	NS	
DATE	OPPONENT	ST	AT	TT	SKS-YDS	INT-YDS	PD	FF	FR-YDS	NO	YDS	AVG	LG	TD
					Minn	esota								
9-8 9-15 9-22 9-29 10-6 10-13 10-20	ATLANTA at Green Bay OAKLAND at Chicago at N.Y. Giants PHILADELPHIA at Detroit	2 3 8 4 4 2	1 0 0 0 0	3 8 4 4 2	0-0 0-0 0-0 0-0 0-0 0-0 0-0	0-0 0-0 0-0 0-0 0-0 0-0 1-0	0 1 0 1 1	1 0 0 0 0	0-0 0-0 0-0 0-0 0-0 0-0 0-0	0 0 0 0 0	0 0 0 0			0 0 0 0 0
10-24 11-3 11-10	WASHINGTON at Kansas City at Dallas	1 4	1 0	2 4	0-0 0-0	0-0 0-0 CTIVE	1	0	0-0 0-0	0	0 0 INAC	TIVE	<u>-</u>	0
11-17 11-24 12-2 12-8 12-15 12-22 12-29	DENVER — BYE — at Seattle DETROIT at L.A. Chargers GREEN BAY CHICAGO	5 4 8 3 4	0 0 0 0	5 4 8 3 4	0-0 0-0 0-0 0-0 0-0 DID No	0-0 0-0 0-0 0-0 0-0 OT PLAY	1 0 0 0 0	0 0 0 1 0	0-0 0-0 0-0 1-20 0-0	0 0 0 0	0 0 0 0 0 DID NO	— — — — — OT PLAY	- - - -	0 0 0 0
TOTALS		56	2	58	0-0	1-0	8	2	1-20	1	0	0.0	0	0

WHALEY, DEVWAH





Height: 5-10 Weight: 211

College: Arkansas

Experience: Rookie in 2020

2019 games-starts: 0-0 Career games-starts: 0-0

Born: 11-3-97

Hometown: Beaumont, Texas

Acquired: CFA'20

A college free agent signee out of Arkansas, Whaley looks to make the leap to an NFL roster after being a regular contributor for four seasons in the powerful Southeastern Conference ... Saw action in 44 career games for the Razorbacks, and totaled 388 carries for 1807 yards and 16 TDs ... Also a threat in the receiving game, he caught 38 career passes for 423 yards and a TD.

Career transactions: Signed with Cincinnati as college free agent on 4-27-20.

College highlights: Spent four seasons (2016-19) at Arkansas ... Saw action in 44 career games (15 starts), and totaled 388 rushes for 1807 yards and 16 TDs ... Also added 38 receptions for 423 yards and a score. **2019**—Played in 12 games ... Rushed 69 times for 278 yards and four TDs, and added 16 catches for 141 yards. **2018**—Played in seven games (four starts) ... Was Razorbacks' leading rusher before concussion and ankle injury caused him to miss a combined five contests ... Finished season with 82 rushes for 383

yards and two TDs, along with eight receptions for 87 yards ... Posted careerhigh 165 rushing yards and a TD on 26 carries against Colorado State. **2017**—Played in 12 games, with 11 starts ... Rushed for 559 yards and career-high seven TDs on 127 carries ... Also added eight catches for 56 yards and a TD ... Scored a TD in each of the Razorbacks' final six games. **2016**—Played in all 13 games as a true freshman, and was a regular contributor to the offense ... Totaled 110 carries for 602 yards (5.5 average) and three TDs, and added six catches for 139 yards through the air ... Had breakout game vs. Alcorn State with 135 rushing yards, including a 75-yard dash on his first touch ... Compiled 135 total yards (66 rushing, 69 receiving) vs. No. 11 Florida.

High school: Attended Central Senior High School in Beaumont, Texas ... As a senior, rushed for 1701 yards and 23 TDs ... Played in the 2016 Under Armour All-American Game.

Personal: Hometown is Beaumont, Texas ... Recreation and sport management major at Arkansas.

WILCOX, MITCHELL



Height: 6-4 Weight: 247

College: South Florida

Experience: Rookie in 2020

2019 games-starts: 0-0 Career games-starts: 0-0

Born: 11-7-96

Hometown: Tarpon Springs, Fla.

Acquired: CFA'20

A college free agent signee out of USF, Wilcox is touted as a complete TE prospect who can contribute as a pass-catcher, blocker and on special teams ... Three-time all-conference selection who wrapped up career as the top receiving TE in school history ... Owns every USF career and single-season receiving record for tight ends ... Also a regular contributor in the run-blocking game, and helped pave the way for three 1000-yard rushers (2016-18) ... Racked up 100 career catches for 1326 yards and 11 TDs ... Also had eight career ST tackles.

Career transactions: Signed with Cincinnati as college free agent on 4-27-20.

College highlights: Spent five years (2015-19) at South Florida, with a redshirt season in '15 ... Left with every USF career and single-season receiving record for tight ends ... Played in 49 career games (40 starts), and caught 100 passes for 1326 yards and 11 TDs (all USF records for TEs) ... Also a contributor on special teams, and had eight career ST tackles. 2019—Started all 12 games ... Recorded 28 catches for 350 yards and five TDs (school record). 2018—Played and started 12 games ... Set single-season records for both receptions (43) and receiving yards (540) by a TE, and scored two TDs ... Also a key part of blocking effort that helped RB Jordan Cronkrite top 1000 rushing vards ... Posted career highs in catches (eight) and receiving yards (109) at Illinois (both USF records for a TE) ... Had seven catches for 90 yards at Cincinnati, including a 38-yard TD. 2017—Played in 12 games (eight starts) ... Totaled 17 catches for 158 yards and two TDs. 2016—Played in all 13 games (eight starts) as a freshman, and emerged as the team's top TE ... Totaled 12 catches for 278 yards (23.2 yards/catch) and two TDs ... Helped team set school records for TDs (77) and total offense (6650 yards). 2015-Did not play (redshirt).

High school: Attended Tarpon Springs (Fla.) High School ... Posted 21 catches for 347 yards and three TDs as a senior, while adding 61 tackles on defense.

Personal: Hometown is Tarpon Springs, Fla. (outside Tampa) ... Marketing major at USF.

WILLIAMS, JONAH



Height: 6-5 Weight: 305

College: Alabama

Experience: 2nd-year player in 2020

2019 games-starts: 0-0 Career games-starts: 0-0

Born: 11-17-97 Hometown: Folsom, Calif.

Acquired: D1'19

The Bengals' 2019 first-round pick missed his entire rookie season due to a left shoulder injury (torn labrum), but is now fully healthy and enters the '20 season slotted as Cincinnati's No. 1 LOT ... Suffered injury late in 2019 OTAs and had surgery in June, but was around the facility every day to attend regular meetings ... Spent entire 2019 season on Reserve/Physically Unable to Perform list, but was able to return to practice in December after being cleared for full contact ... Never missed a game in three seasons (2016-18) at Alabama, starting all 44 possible contests before declaring for the NFL Draft ... Earned starting RT job as a true freshman (15 starts), then switched to LT for his sophomore and junior campaigns (29 starts) ... Bengals coaches say he can also play G, but the team views him mainly as an OT ... Helped Crimson Tide to national title game appearances in each of his three seasons with the program, including a national championship victory in 2017 season. ... Earned multiple All-American honors as a junior in 2018, and was the winner of the SEC's Jacobs Blocking Trophy, awarded by league coaches to the conference's top offensive lineman.

Career transactions: Selected by Cincinnati in first round of 2019 NFL Draft (11th overall) ... Signed with Bengals on 5-16-19.

2019 highlights: Did not play in preseason or regular season ... Suffered left shoulder injury (torn labrum) in OTA practice on May 30, and had surgery in June ... Spent all 16 games on Reserve/Physically Unable to Perform list ... Returned to practice on Dec. 12, but remained on R/PUP for the remainder of the season.

College: Spent three seasons (2016-18) at Alabama ... Started all 44 possible games of his college career (15 at RT, 29 at LT) ... Played RT as a freshman, before switching to LT prior to sophomore season ... Helped Crimson Tide to national title game appearances in each of his three seasons with the program, including a national championship victory in 2017 season ... Earned multiple All-American honors as a junior in 2018, and was the winner of the SEC's Jacobs Blocking Trophy, awarded by league coaches to the conference's top offensive lineman ... Opted to forgo his final year of eligibility and enter the 2019 draft.

Personal: Hometown is Folsom, Calif. (outside Sacramento) ... Raised in Atlanta, then his family moved to Folsom following his freshman year in high school ... Attended Folsom High School as a junior and senior, and helped team to California Division I state championship as a junior in 2014 ... Attended Marist School in Atlanta as a freshman, then moved to California and attended Davis Senior High School as a sophomore ... Marketing major at Alabama.

	JONAH WILLIAMS' STATIS	STICS	
	GAMES-STARTS		
YEAR	TEAM	GAMES	STARTS
2019	Cincinnati	*1 DID	NOT PLAY
CAREER		0	0

NOTE: Williams was on the Reserve/Physically Unable to Perform list for 16 regularseason games with Cincinnati in 2019.

WILLIAMS, SHAWN



Height: 6-0 Weight: 212

College: Georgia

Experience: 8th-year player in 2020

2019 games-starts: 16-15 Career games-starts: 106-61

Born: 5-13-91

Hometown: Damascus, Ga.

Acquired: D3'13

Bengals' 2013 third-round draft pick has developed into one of Cincinnati's most vocal leaders and valuable defenders ... Has held Cincinnati's No. 1 SS role the last four seasons, but coaches credit his position versatility and effectiveness against the run ... Led team with 112 tackles (career-high) in 2019, and added a sack, INT and three PDs ... Started all 16 games, and saw action on 93.6 percent of defensive snaps (second on team) ... Also saw action on 143 special teams snaps, despite central role on defense, and recorded two special teams tackles ... In 2018, led Bengals with five INTs (second in AFC), and ranked second in tackles (108) ... Enters 2020 as Bengals' active INT leader, with 11 (all-time leader Ken Riley had 65) ... Also enters 2020 with streak of 35 consecutive games played, dating back to late 2017.

Career transactions: Selected by Cincinnati in third round of 2013 NFL Draft (84th overall) ... Signed with Bengals on 5-24-13 ... Signed contract extension with Bengals on 5-17-16.

2019 highlights: Played in all 16 games (15 starts) ... Recorded team-high 112 tackles, and added three PDs, an INT and a sack ... Saw action on 93.6 percent of defensive snaps (second on team) ... Also saw action on 143 special teams snaps, despite central role on defense, and recorded two special teams tackles ... Recorded team-high nine tackles in Game 3 at Buffalo ... Was second on the team with nine tackles in Game 4 at Pittsburgh ... Tied for the team lead with 13 tackles in Game 5 vs. Arizona ... Made nine tackles in Game 10 at Oakland ... In Game 11 vs. Pittsburgh, picked off Steelers QB Mason Rudolph at the Bengals' three-yard line on third-and-nine, thwarting a Pittsburgh scoring opportunity ... Logged 13 tackles in Game 15 at Miami, including a three-yard sack of Ryan Fitzpatrick ... Made three tackles in season finale vs. Cleveland, and was part of defensive effort that held Browns RB Nick Chubb, who entered the game as the NFL's leading rusher (5.0 yards per carry, 99.6 yards per game), to just a 3.2-yard average and 41 total rushing yards.

Previous seasons: 2013—Had seven of his team-leading 14 special teams tackles over the final six games ... Tied for team lead with two special teams tackles Oct. 13 at Buffalo ... Two tackles on defense Oct. 27 vs. N.Y. Jets ... Tipped a Spencer Lanning punt Nov. 17 vs. Cleveland, with ball traveling only nine yards, and offense responded with 38-yard TD drive for 14-13 lead ... Also had two special teams tackles vs. Cleveland ... Two special teams tackles on Dec. 1 at San Diego, and again had two on Dec. 8 vs. Indianapolis ... One special teams stop in Wild Card playoff vs. San Diego. 2014-Played in Games 1-16 and in Wild Card playoff, seeing action primarily on special teams ... Ranked tied for third in special teams tackles (nine), and also had a special teams FR ... On Nov. 6 vs. Cleveland, had one special teams tackle and a recovery of a Jim Leonhard fumble on a punt return ... On Nov. 16 at New Orleans, teamed with LB Rey Maualuga in stopping Saints FB Erik Lorig on fourth-and-goal play from the one ... One special teams tackle in Wild Card playoff at Indianapolis. 2015-Played in Games 1-16, with four starts, and in Wild Card playoff ... In regular season, had 28 tackles, two INTs, five total PDs and four special teams tackles ... Made game-changing play with his first pro INT

on Nov. 1 at Pittsburgh, snagging Ben Roethlisberger pass with diving catch at Pittsburgh 45 in fourth quarter, setting up Bengals' game-deciding TD drive ... On Dec. 20 at San Francisco, ended a 49ers threat in fourth guarter with INT of Blaine Gabbert pass at Bengals one ... Five tackles and PD in Wild Card playoff vs. Pittsburgh. 2016-Started at SS in Games 1-10 and 12-16 ... Inactive for Game 11 due to hamstring injury ... Ranked third on team in tackles (81), tied for the team lead in INTs (three), with five PDs and a sack ... Team-high nine tackles (tied for his season high) on Oct. 16 at New England ... Logged five tackles, as well as a four-yard sack of Kevin Hogan, on Oct. 23 vs. Cleveland ... Also vs. Cleveland, had a 14-yard INT but fumbled ball back to Browns during return ... Two tackles Nov. 20 vs. Buffalo, but exited in second quarter with hamstring injury ... Had INT Dec. 4 vs. Philadelphia, picking off Carson Wentz pass deflected by George Iloka in fourth quarter ... Thwarted a first-and-goal chance from the two for Baltimore on Jan. 1, intercepting Joe Flacco pass in end zone to protect 17-3 second-quarter lead. 2017—Started all 11 games he played ... Was inactive for Game 1 with an elbow injury, and Games 9 and 11-13 with a hamstring injury ... Totaled 49 tackles on defense, including two TFLs ... Added one INT, two FRs and three PDs ... Recorded season-high seven tackles on Oct. 22 at Pittsburgh ... Recovered a fumble from Jaguars RB T.J. Yeldon on Jacksonville's opening drive on Nov. 5 at Jacksonville ... Recovered a fumble from Broncos RB C.J. Anderson in the fourth quarter of a one-score game on Nov. 19 at Denver, with the Bengals scoring a TD on the resulting possession ... Intercepted Vikings QB Teddy Bridgewater in the fourth guarter on Dec. 17 at Minnesota. 2018—Started all 16 games at SS, and saw action on 995 of 1129 possible defensive snaps (88.1 percent) ... Finished second on the team with 108 tackles, behind rookie FS Jessie Bates III (111) ... Led the team with five INTs, which was also second in the AFC ... Tied for second on the team with nine PDs ... On Sept. 13 vs. Baltimore, recorded an INT and forced a key fumble on Ravens QB Joe Flacco late in the fourth quarter, sealing a Bengals win ... Had a season-high 13 tackles on Oct. 21 at Kansas City ... On Oct. 28 vs. Tampa Bay, intercepted Buccaneers' QB Jameis Winston and had two PDs ... On Nov. 18 at Baltimore, had a team high 11 tackles and an INT ... On Dec. 30 at Pittsburgh, intercepted Steelers' QB Ben Roethlisberger and returned it 58 yards for his first career TD.

College: Played four seasons (2009-12) at Georgia ... Rose to team captain and was known as "quarterback of the defense" ... Played 13-14 games each season, and 27 of his 30 starts came in last two campaigns ... Totaled 209 career tackles, including 170 over last two seasons, and had 23 special teams stops ... His run-stuffing ability was such that coaches started him at inside LB for one game as junior ... Ranked second on team with 98 tackles as senior, helping lead Bulldogs to 12-2 season and Capital One Bowl win over Nebraska.

Personal: Hometown is Damascus, Ga. ... Attended Early County High School in Blakely, Ga., where he played S, WR and LB ... Earned First-Team Class AA All-State honors from Atlanta Journal-Constitution as a senior, despite playing on a team that struggled to a 1-9 record ... Lettered in prep basketball as a power forward and center ... Consumer Economics major at Georgia.

					5	SHAW	NN	/ILL	IAMS'	STAT	ISTIC	CS							
					D	EFENS	E				NTER	CEPTI	ONS			SCO	RING		
YEAR	TEAM	G-S	ST	AT	TT	SKS- YDS	PD	FF	FR- YDS	NO	YDS	AVG	LG	TD	TD	TD- IntRt	TD- FRRt	s	PTS
2013	Cincinnati	16-0	1	1	2	0-0	0	0	0-0	0	0	_	_	0	0	0	0	0	0
2014	Cincinnati	16-0	0	1	1	0-0	0	0	0-0	0	0	_	_	0	0	0	0	0	0
2015	Cincinnati	16-4	22	6	28	0-0	5	0	0-0	2	14	7.0	14	0	0	0	0	0	0
2016	Cincinnati	15-15	59	22	81	1-4	5	0	0-0	3	14	4.7	13	0	0	0	0	0	0
2017	Cincinnati	11-11	34	15	49	0-0	3	0	2-0	1	7	7.0	7	0	0	0	0	0	0
2018	Cincinnati	16-16	79	29	108	1-0	9	1	0-0	5	131	26.2	58t	1	1	1	0	0	6
2019	Cincinnati	16-15	79	33	112	1-3	3	0	0-0	1	12	12.0	12	0	0	0	0	0	0
CAREE	₹	106-61	274	107	381	3-7	25	1	2-0	12	178	14.8	58t	1	1	1	0	0	6

				;	SPEC	IAL TEA	MS				KICK	OFF R	ETU	RNS			PUNT	RET	URN	S	
YEAR	TEAM	ST	ΑT	TT	FF	FR-YDS	BP	BFG	BXP	NO	YDS	AVG	FC	LG	TD	NO	YDS	AVG	FC	LG	TD
2013	Cincinnati	8	6	14	0	0-0	0	0	0	l –	_	_	_	_	_	_	_	_	_	_	_
2014	Cincinnati	6	3	9	0	1-0	0	0	0	l –	_	_	_	_	_	_	_	_	_	_	_
2015	Cincinnati	3	1	4	0	0-0	0	0	0	l –	_	_	_	_	_	_	_	_	_	_	_
2018	Cincinnati	2	0	2	0	0-0	0	0	0	l –	_	_	_	_	_	_	_	_	_	_	_
2019	Cincinnati	1	1	2	0	0-0	0	0	0	-	_	_	_	_	_	_	_	_	_	_	_
CAREER	₹	20	11	31	0	1-0	0	0	0	-	_	_	_	_	_	_	_	_	_	_	

					•		,	P	OS'	TSE	ASO	N								,	•	
						DEF	ENS	E				II.	ITERO	EPTI	ONS			S	CORI	NG		
							KS-			FR-								TD		TD-		
YEAR	TEAM	G-S		ST	ΑT	TT	YDS	PD	FF	YDS		NO	YDS	AVG	LG	TD	TD	IntF	Rt F	RRt	S	PTS
2013	Cincinnati	1-0		0	0	0	0-0	0	0	0-0		_	_	_	_	_	_	-	_	_	_	_
2014	Cincinnati	1-0		0	0	0	0-0	0	0	0-0		_	_	_	_	_	I –	-	_	_	_	_
2015	Cincinnati	1-0		5	0	5	0-0	0	1	0-0		_	_	_	_	_	I –	-	_	_	_	_
CAREER	₹	3-0		5	0	5	0-0	0	1	0-0		_	_	_	_	_	_	-	_	_	_	
					SPE	CIAL TE	AMS	;				KICK	OFF F	RETU	RNS			PUNT	RET	URN	S	
YEAR	TEAM	ST	ΑT	TT	FF	FR-YDS	BP	BF	G E	BXP	NO	YDS	AVG	FC	LG	TD	NO	YDS	AVG	FC	LG	TD
2013	Cincinnati	0	1	1	0	0-0	0 (0	0	_	_	_	_	_	_	_	_	_	_	_	_
2014	Cincinnati	0	1	1	0	0-0	0	1	0	0	_	_	_	· –	_	_	_	_	_	_	_	
CAREER	3	0	2	2	0	0-0) 0		0	0	_		_	_	_		_		_	_	_	_

					2019 GA	ME-BY-	SAM	E						
					DEF	ENSE				II.	NTERC	EPTIO	NS	
DATE	OPPONENT	ST	AT	TT	SKS-YDS	INT-YDS	PD	FF	FR-YDS	NO	YDS	AVG	LG	TD
9-8	at Seattle	2	2	4	0-0	0-0	0	0	0-0	0	0	_	_	0
9-15	SAN FRANCISCO	8	1	9	0-0	0-0	0	0	0-0	0	0	_	_	0
9-22	at Buffalo	6	3	9	0-0	0-0	0	0	0-0	0	0	_	_	0
9-30	at Pittsburgh	5	4	9	0-0	0-0	0	0	0-0	0	0	_	_	0
10-6	ARIZONA	11	2	13	0-0	0-0	0	0	0-0	0	0	_	_	0
10-13	at Baltimore	4	2	6	0-0	0-0	0	0	0-0	0	0	_	_	0
10-20	JACKSONVILLE	7	1	8	0-0	0-0	0	0	0-0	0	0	_	_	0
10-27	L.A. Rams (London)	5	1	6	0-0	0-0	1	0	0-0	0	0	_	_	0
11-3	— BYE —													
11-10	BALTIMORE	6	1	7	0-0	0-0	1	0	0-0	0	0	_	_	0
11-17	at Oakland	4	5	9	0-0	0-0	0	0	0-0	0	0	_	_	0
11-24	PITTSBURGH	1	2	3	0-0	1-12	1	0	0-0	1	12	12.0	12	0
12-1	N.Y. JETS	2	1	3	0-0	0-0	0	0	0-0	0	0	_	_	0
12-8	at Cleveland	5	2	7	0-0	0-0	0	0	0-0	0	0	_	_	0
12-15	NEW ENGLAND	2	1	3	0-0	0-0	0	0	0-0	0	0	_	_	0
12-22	at Miami	8	5	13	1-3	0-0	0	0	0-0	0	0	_	_	0
12-29	CLEVELAND	3	0	3	0-0	0-0	0	0	0-0	0	0	_	_	0
TOTALS		79	33	112	1-3	1-12	3	0	0-0	1	12	12.0	12	0

				5	SPEC	IAL TEA	MS			I	KICK	OFF R	ETU	RNS			PUN	r RET	URN	S	
DATE	OPPONENT	ST	ΑT	TT	FF	FR-YDS	BP	BFG	BXP	NO	YDS	AVG	FC	LG	TD	NO	YDS	AVG	FC	LG	TD
9-8	at Seattle	0	0	0	0	0-0	0	0	0	_	_	_	_	_	_	_	_	_	_	_	_
9-15	SAN FRANCISCO	0	0	0	0	0-0	0	0	0	l —	_	_	_	_	_	_	_	_	_	_	_
9-22	at Buffalo	0	0	0	0	0-0	0	0	0	l —	_	_	_	_	_	_	_	_	_	_	_
9-30	at Pittsburgh	0	0	0	0	0-0	0	0	0	l —	_	_	_	_	_	_	_	_	_	_	_
10-6	ARIZONA	0	0	0	0	0-0	0	0	0	l —	_	_	_	_	_	_	_	_	_	_	_
10-13	at Baltimore	0	0	0	0	0-0	0	0	0	l —	_	_	_	_	_	_	_	_	_	_	_
10-20	JACKSONVILLE	0	0	0	0	0-0	0	0	0	l —	_	_	_	_	_	_	_	_	_	_	_
10-27 11-3	L.A. Rams (London)	0	0	0	0	0-0	0	0	0	l —	_	_	_	_	_	_	_	_	_	_	_
11-3	— BYE — `																				
11-10	BALTIMORE	0	0	0	0	0-0	0	0	0	l —	_	_	_	_	_	_	_	_	_	_	_
11-17	at Oakland	0	0	0	0	0-0	0	0	0	_	_	_	_	_	_	_	_	_	_	_	_
11-24	PITTSBURGH	0	0	0	0	0-0	0	0	0	_	_	_	_	_	_	_	_	_	_	_	_
12-1	N.Y. JETS	0	0	0	0	0-0	0	0	0	_	_	_	_	_	_	_	_	_	_	_	_
12-8	at Cleveland	0	1	1	0	0-0	0	0	0	_	_	_	_	_	_	_	_	_	_	_	_
12-15	NEW ENGLAND	0	0	0	0	0-0	0	0	0	_	_	_	_	_	_	_	_	_	_	_	_
12-22	at Miami	0	0	0	0	0-0	0	0	0	_	_	_	_	_	_	_	_	_	_	_	_
12-29	CLEVELAND	1	0	1	0	0-0	0	0	0	_	_	_	_	_	_	-	_	_	_	_	_
TOTALS		1	1	2	0	0-0	0	0	0	_	_	_	_	_	_	_	_	_	_	_	

WILLIAMS, TRAYVEON Height: 5-8 Weight: 206

College: Texas A&M

Experience: 2nd-year player in 2020

2019 games-starts: 11-0 Career games-starts: 11-0

Born: 10-18-97

Hometown: Houston, Texas

Acquired: D6a'19

A Bengals sixth-round draft selection in 2019, Williams played in 11 games as a rookie and saw limited action (no statistics) ... Played seven snaps on offense, and 124 snaps on special teams ... Had productive college career in three seasons (2016-18) at Texas A&M, with 3615 yards and 34 TDs on the ground, and 561 yards and one TD through the air ... As a junior in 2018, he led the SEC in rushing yards (1760) and TDs (18), while ranking second among SEC running backs in receptions (27) and third in receiving yards (278).

Career transactions: Selected by Cincinnati in sixth round of 2019 NFL Draft (182nd overall) ... Signed with Bengals on 5-10-19.

2019 highlights: Played in final 11 games of season as rookie (no statistics) ... Inactive for Games 1-2 and 4-5, and active/DNP in Game 4 ... Saw action on seven snaps on offense, and 124 snaps on special teams.

College: Spent three seasons (2016-18) at Texas A&M and appeared in 38 career games, before declaring for the NFL Draft ... Career totals were 600 rushes for 3615 yards (6.0 average) and 34 TDs, along with 66 catches for 561 yards and one TD ... Also returned 11 career kickoffs for 265 yards (24.1) ... Led SEC in rushing yards (1760) and TDs (18) as a junior in 2018, en route to first-team All-SEC honors (AP and coaches) ... Topped 100 rushing yards in nine of his 13 games as a junior, and topped 200 yards

Personal: Hometown is Houston, Texas ... Attended C.E. King High School in Houston, where as a senior he rushed for 1409 yards and 20 TDs ... As a junior, rushed 240 times for 2391 yards (10.0 average) and 25 TDs ... Recreation, parks, tourism and science (RPTS) major at Texas A&M, with a minor in business ... First name is pronounced "TRAY-vee-ahn."

					FRAY	VE	ON W	ILLIA	MS' S	TAT	IST	ICS						
				RU	SHING	}			REC	EIVIN	IG				SCOF	RING		
YEAR	TEAM	G-S	ATT	YDS	AVG	LG	TD	NO	YDS	AVG	LG	TD	TD	TD-R	TD-P	TD-Rt	2-PtC	PTS
2019	Cincinnati	11-0	0	0	_	_	0	_	_	_	_	_	-	_	_	_	_	_
CAREE	₹	11-0	0	0	_	_	0	–	_	_	_	_	1 –	_	_	_		

WR #15





Height: 6-3 Weight: 204

College: Troy

Experience: 2nd-year player in 2020

2019 games-starts: 10-2 Career games-starts: 10-2

Born: 6-20-97

Hometown: Meridian, Miss. Acquired: CFA'19

A 2019 Bengals college free agent signee, Willis has been praised by coaches for his natural WR skills and at times last season saw a significant role on offense ... Made the active roster out of training camp, and became just the 11th Bengals rookie WR ever to start a season opener, and the first to do so without being drafted ... Moved to reserve role after two games, before bouncing between the practice squad and roster for the remainder of the season ... Finished with nine catches for 82 yards ... Played two seasons (2017-18) at Troy, after beginning his college career at East Mississippi Community College ('15-16) ... While at EMCC, was featured on the first two seasons of the popular Netflix series 'Last Chance U.'

Career transactions: Signed with Cincinnati as college free agent on 5-10-19 ... Waived by Bengals on 10-23-19 ... Signed to Bengals practice squad on 10-24-19 ... Signed to Bengals roster on 11-15-19 ... Waived by Bengals on 12-3-19 ... Signed to Bengals practice squad on 12-4-19 ... Signed to Bengals roster on 12-10-19.

2019 highlights: Played in 10 games (two starts), and caught nine passes for 82 yards ... Spent Games 8-9 and 13 on Cincinnati's practice squad, and 14-16 on the inactive list (coaches' decisions) ... Made the active roster out

of training camp, then became just the 11th Bengals rookie WR ever to start a season opener, and the first to do so as an undrafted player ... Made NFL debut with a start in Game 1 at Seattle, and had three catches for 30 yards ... Recorded season-highs in catches (four) and receiving yards (38) in Game 5 vs. Arizona ... Signed to practice squad on Oct. 24, then called back up to active roster on Nov. 15 ... Played in Games 10-12 (no statistics) ... Returned to Bengals' practice squad on Dec. 4, then signed back to active roster on Dec. 10 after season-ending injury to WR Auden Tate.

College: Spent two seasons (2017-18) at Troy, after playing his first two seasons (2015-16) at East Mississippi Community College ... Played in 24 games over his two seasons at Troy, and totaled 98 catches for 1496 yards and 13 TDs ... While at EMCC, was featured on the first two seasons of the popular Netflix show 'Last Chance U.'

Personal: Hometown is Meridian, Miss. ... Attended Southeast Lauderdale High School in Meridian, where he had three straight 1000-yard receiving seasons ... As a senior, caught 48 passes for 1154 yards and 17 TDs, en route to MHSAA 3A All-State First Team honors ... Also a standout on the school's basketball team ... Broadcast journalism major at Troy.

					D	AM	ION V	VILLIS'	STA	TIST	ICS							
				REC	EIVIN	IG			RUS	SHING	;				SCOF	RING		
YEAR	TEAM	G-S	NO	YDS	AVG	LG	TD	ATT	YDS	AVG	LG	TD	TD	TD-R	TD-P	TD-Rt	2-PtC	PTS
2019	Cincinnati	10-2	9	82	9.1	17	0	_	_	_	_	_	_	_	_	_	_	_
CAREE	3	10-2	9	82	9.1	17	0	_	_	_	_	_	_	_	_	_	_	

RECEIVING SINGLE-GAME HIGHS: RECEPTIONS—4 (10-6-19 vs. Arizona). YARDS—38 (10-6-19 vs. Arizona). LONG—17 (9-8-19 at Seattle). TOUCHDOWNS—(none).

		DAMIO	N WILLIS	s' 2019 (GAME-E	BY-GAME	STATIST	ICS			
			RE	CEIVING				RU	SHING		
DATE	OPPONENT	NO	YDS	AVG	LG	TD	ATT	YDS	AVG	LG	TD
9-8	at Seattle	3	30	10.0	17	0	_	_	_	_	_
9-15	SAN FRANCISCO	1	6	6.0	6	0	_	_	_	_	_
9-22	at Buffalo	0	0	_	_	0	_	_	_	_	_
9-30	at Pittsburgh	1	8	8.0	8	0	_	_	_	_	_
10-6	ARIZONA	4	38	9.5	12	0	_	_	_	_	_
10-13	at Baltimore	0	0	_	_	0	_	_	_	_	_
10-20	JACKSONVILLE	0	0		_	0	_		 .	_	_
10-27	L.A. Rams (London)		PRA	CTICE SQUAD)			PRACT	ICE SQUAD		
11-3	— BYE —										
11-10	BALTIMORE	l _	PRA	CTICE SQUAD)	_		PRACT	ICE SQUAD		
11-17	at Oakland	0	0	_	_	0	_	_	_	_	_
11-24	PITTSBURGH	0	0	_	_	0	_	_	_	_	_
12-1	N.Y. JETS	0	0		_	0	_	_		_	_
12-8	at Cleveland			CTICE SQUAD)				ICE SQUAD		
12-15	NEW ENGLAND			INACTIVE					ACTIVE		
12-22	at Miami			INACTIVE					ACTIVE		
12-29	CLEVELAND			INACTIVE				INA	ACTIVE		
TOTALS		9	82	9.1	17	0	I –	_	_	_	_

S #40

WILSON, BRANDON



Height: 5-10 Weight: 200

College: Houston

Experience: 4th-year player in 2020

2019 games-starts: 12-2 Career games-starts: 36-2

Born: 7-27-94

Hometown: Shreveport, La. Acquired: D6b'17

Acquired. Dob 17

A sixth-round pick of the Bengals in 2017, Wilson burst onto the scene in '19 as one of the NFL's top young kickoff returners ... Finished with an NFL-best 31.3-yard average on kickoff returns (minimum 20 attempts); taken to the thousandth decimal place however, his season average (31.250) fell just shy of Adam Jones' Bengals record (31.259) from 2014 ... Served as Bengals' No. 1 KOR for just eight games — spent first four games as a reserve KOR, and then spent final four games on Reserve/Injured (right hand) ... During his 92-yard KOR for a TD in Game 6 at Baltimore, was clocked by NFL's Next Gen Stats at 22.03 MPH, the third-fastest ball carrier in the NFL in 2019 and the fastest by a Bengal since NGS' launch in 2016 ... Saw time on defense mainly as a rotational DB, and recorded 18 tackles and two FFs ... Also considered a key cog on Bengals' special teams coverage units throughout his career, and ranked tied for third on team in special teams tackles (six) in 2019.

Career transactions: Selected by Cincinnati in sixth round of 2017 NFL Draft (207th overall) ... Signed with Bengals on 5-15-17 ... Waived on 9-2-17 ... Signed to Bengals practice squad on 9-3-17 ... Signed to Bengals roster on 11-11-17 ... Re-signed with Bengals on 3-11-19 ... Re-signed with Bengals as restricted free agent on 4-26-20.

2019 highlights: Played in 12 games (two starts) ... Spent just eight games as Bengals' No. 1 KOR, but his 20 returns for 625 yards were good for an NFL-best 31.3-yard average (minimum 20 attempts) ... Taken to the thousandth decimal place however, his 31.250 average fell just shy of Adam Jones' Bengalsrecord 31.259 average from 2014 ... Tied for NFL lead with four KORs of more than 40 yards ... Played 183 snaps on defense, seeing time mainly as a rotational DB, and recorded 18 tackles and two FFs ... Also had six special teams tackles on the season, which tied for third on the team ... Spent Games 1-4 as reserve KOR behind CB Darius Phillips ... Thrust into KOR duty in Game 5 vs. Arizona after Phillips left game with an injury, and had three returns for 97 yards, including a 52-yarder on his first return to set up a Bengals FG drive ... Returned opening kickoff 92 yards for a TD in Game 6 at Baltimore, the first Bengals KOR for a TD since Bernard Scott in 2009, and the first-ever KOR for a TD by a Bengal to start a game ... The NFL's Next Gen Stats service, which tracks players' speed by using GPS, clocked his KOR at 22.03 MPH, the third-

fastest by an NFL ball carrier in 2019, and the fastest by a Bengal since NGS' launch in '16 ... Totaled season-high 142 KOR yards (47.3 average) at Baltimore, and also forced a fumble by Ravens TE Mark Andrews that the Bengals recovered and turned into a FG drive ... In Game 4 at Pittsburgh, he stopped Steelers RBs for no gain on consecutive plays — a third-and-one and fourth-and-one — to give Cincinnati the ball back ... Injured his right hand while making a tackle in Game 12 vs. N.Y. Jets, and was placed on Reserve/Injured on Dec. 6.

Previous seasons: 2017—Played in eight games (no starts) ... Waived on final cuts on Sept. 2, then signed the following day to practice squad, where he spent first eight games of season ... Signed to 53-player roster prior to Game 9 ... Despite playing just half the season, finished tied for fourth on the team with five special teams tackles. **2018**—Played in all 16 games ... Saw action on 54 defensive snaps, and had two tackles ... Played 62.2 percent of special teams snaps, the third-highest percentage on the team, and his nine special teams tackles were second on the team ... Recorded season-high four special teams tackles on Nov. 18 at Baltimore.

College: Played four years at Houston (2013-16), with a redshirt year in 2012 ... Considered one of the top playmakers in college football, he scored eight career TDs in six different ways (two rushing, two kickoff returns, a missed FG return, fumble return, INT return and blocked FG return) ... Saw extended time at RB, in addition to his normal duties as a CB and kickoff returner ... Totaled 81 career tackles, including 17 TFLs and four sacks, with five pass breakups and three FRs ... Also had 44 kick returns for 1121 yards and two TDs ... Career offensive totals of 41 rushes for 194 yards (4.7) and two TDs, and 11 receptions for 101 yards ... In 2016, led Houston in tackles in upset win over Oklahoma and made one of college football's signature plays of the year, when he returned a missed FG 109 yards for a TD.

Personal: Hometown is Shreveport, La. ... Attended Calvary Academy in Shreveport, where he rushed for 1800 yards and 21 TDs as a senior, and totaled another 500 yards and six more scores receiving ... Sports administration major at Houston.

						В	RANC	ON	WI	LSO	N'S	ST	ΛT	STI	CS								
						D	EFENS	SE					IN	TERC	EPT	ONS			S	COR	NG		
YEAR	TEAM	G-S		ST	ΑT	TT	SKS- YDS	PD	FF	FR- YDS		NC) Y	/DS	AVG	LG	TD	TD	-	D- Rt	TD- FRRt	s	PTS
2017 2018 2019	Cincinnati Cincinnati Cincinnati	8-0 16-0 12-2		0 0 11	0 2 7	0 2 18	0-0 0-0 0-0	0 0 0	0 0 2	0-0 0-0 0-0		=			_	_	_	0 0 *1		0 0 0	0 0 0	0 0 0	0 0 6
CAREER	₹	36-2		11	9	20	0-0	0	2	0-0				_	_	_	_	*1		0	0	0	6
					SPE	CIAL	TEAM	S				K	CKC	OFF R	RETU	RNS			PUNT	RET	URN	S	
YEAR	TEAM	ST	ΑT	TT	FF	FR-	YDS BI	P BI	-G	BXP	N	0	YDS	AVG	FC	LG	TD	NO	YDS	AVG	FC	LG	TD
2017	Cincinnati	4	1	5	0		0-0	0	0	0		0	0	_	•	_	0	_	_	_	_	_	_

^{*} NOTE: Wilson scored a touchdown on a kickoff return with Cincinnati in 2019.

2019 CAREER

						2	2019	GA	ME-B	Y-G	AME										\Box
								DEF	ENSE							II	NTERC	EPTI	ONS		
DATE	OPPONENT		ST		ΑT	TT	SKS-	YDS	INT-YD	S	PD	FF	FR-Y	DS		NO	YDS	AVO		.G	TD
9-8 9-15 9-22 9-30 10-6 10-13 10-20 10-27 11-3	at Seattle SAN FRANCISCO at Buffalo at Pittsburgh ARIZONA at Baltimore JACKSONVILLE L.A. Rams (London) — BYE —		0 1 1 3 0 4 0 0		0 0 0 0 0 0 2	0 1 1 3 0 4 2 0		0-0 0-0 0-0 0-0 0-0 0-0 0-0	0- 0- 0- 0- 0- 0- 0-	.0 .0 .0 .0 .0	0 0 0 0 0 0	0 0 1 0 0 1 0	()-0)-0)-0)-0)-0)-0)-0				- - - - -	- - - -		
11-10 11-17 11-24 12-1 12-8 12-15 12-22 12-29	BALTIMORE at Oakland PITTSBURGH N.Y. JETS at Cleveland NEW ENGLAND at Miami CLEVELAND		0 0 0 2		3 1 1 0	3 1 1 2	RE RE	SERVE SERVE SERVE	0- 0- 0- 0- / INJUREI / INJUREI / INJURE	0 0 0 0 D D	0 0 0 0	0 0 0 0	()-0)-0)-0)-0		F	RESERVI RESERVI RESERVI RESERVI	E / INJU E / INJU	IRED IRED		=
TOTALS		 	11		7	18 IAL TE	NAC.	0-0	0-	.()	0	2 OFF F)-0	1	_	PUNT	DET	-		_
DATE	OPPONENT	ST	AT	TT	FF	FR-YDS		BFG	ВХР	NC			FC	LG	TD	NO	YDS	AVG	FC	LG	TD
9-8 9-15 9-22 9-30 10-6 10-13 10-20 10-27 11-3	at Seattle SAN FRANCISCO at Buffalo at Pittsburgh ARIZONA at Baltimore JACKSONVILLE L.A. Rams (London) — BYE —	0 2 0 0 0 0 0	0 0 0 0 1 0 0	0 2 0 0 1 0 0	0 0 0 0 0 0	0-0 0-0 0-0 0-0 0-0 0-0 0-0	0 0 0 0 0 0	0 0 0 0 0 0	0 0 0 0 0 0		0 0 0 0 0 0 0 0 142 3 98) —) —) —) — 7 32.3 2 47.3 3 32.7	0 0 0 0 0 0	 52 92t 61	0 0 0 0 0 0 1 0	- - - - - -		- - - - - -			- - - - - - -
11-3 11-10 11-17 11-24 12-1 12-8 12-15 12-22 12-29 TOTALS	BALTIMORE at Oakland PITTSBURGH N.Y. JETS at Cleveland NEW ENGLAND at Miami CLEVELAND	0 1 0 0	0 0 1 1	0 1 1 1 1	RESE!	0-0 0-0 0-0 0-0 RVE / INJU RVE / INJU RVE / INJU 0-0	RED RED	0 0 0 0	0 0 0	20	2 58 4 94 2 41 RE: RE: RE:	3 29.0 23.5 20.5 SERVE / SERVE / SERVE /	INJUR INJUR	ED ED	0 0 0 0	_ _ _ _	RESEF RESEF	 RVE / IN RVE / IN RVE / IN	JUREI JUREI)	=======================================

WILSON, LOGAN

LB #55

Height: 6-2 Weight: 241

College: Wyoming

Experience: Rookie in 2020

2019 games-starts: 0-0 Career games-starts: 0-0

Born: 7-8-96

Hometown: Casper, Wyoming

Acquired: D3'20

A rookie third-round pick of the Bengals, Wilson is touted by scouts as a three-down LB with speed (4.63-second 40-yard dash at the combine), instincts and playmaking ability ... Played WR and DB in high school before switching to LB at Wyoming during redshirt season in 2015, then went on to start all 52 possible games at LB over the next four years ... Also considered a leader, and was a three-time team captain (voted by teammates) ... Among the most productive LBs in college football, he racked up 421 career tackles, including 17 games with double-digit tackles and three 100-tackle seasons (2017-19) ... Considered particularly strong in pass coverage, he had 10 career INTs, including two pick-sixes ... Also returned two fumbles for TDs ... Played for the North team at the 2020 Senior Bowl, while the Bengals' staff coached the South squad, but Zac Taylor said he made an impression during a night of "crossover meetings" where players met with opposing coaches.

Career transactions: Selected by Cincinnati in third round of 2020 NFL Draft (65th overall) ... Signed with Bengals on 7-21-20.

Head coach Zac Taylor says: "He's a guy we had highly rated. Our defensive staff was certainly holding their breath hoping he'd be there (at pick No. 65). We got to know him at the Senior Bowl. He played on the other team there, but he certainly stood out and impressed us, and we got to know him. We followed him over the next four months, and really just felt like he was a great fit for all the things we've been talking about in this building. He's a three-down player, he's physical, he can run, and he's got the right mentality."

College highlights: Spent five seasons (2015-19) at Wyoming, with a redshirt year in '15 ... Started all 52 possible games in his career, and was voted by teammates as a team captain for each of his final three seasons ... Totaled 421 career tackles (fourth in Mountain West Conference history), including 35 for losses and seven sacks, with 17 pass breakups, 10 INTs (two pick-sixes), four FFs and four FRs (two returned for TDs) ... Topped 100 tackles in each of his final three seasons, and had 17 career games with double-digit

tackles ... Also an accomplished student, he was a four-time Academic All-Mountain West selection. 2019—Started all 13 games ... Team captain ... One of six finalists for Butkus Award (nation's top LB) ... Totaled 105 tackles, including 8.5 for losses and one sack, with seven pass breakups, four INTs and a FF ... Leader on Wyoming defense that ranked No. 11 in FBS in scoring defense (17.8 points/game), No. 11 in rushing defense (107.1 yards per game) and No. 6 in red-zone defense (68.9 percent) ... Logged 13 tackles in upset win over Missouri ... Had 10 tackles at Boise State. 2018—Started all 12 games at MLB ... Team captain ... Totaled team-high 103 tackles, including 11 for losses and two sacks, with two pass breakups and two INTs ... Had 12-tackle performances against both Washington State and Colorado State. 2017—Started all 13 games ... Team captain ... Totaled career-high 119 tackles (led team), including eight for losses and a sack, with a pass breakup, an INT, two FFs and a FR ... Posted career-high 14 tackles twice — against Hawaii and Colorado State ... Returned fumble 18 yards for a TD vs. Texas State ... Posted 11 tackles vs. Oregon. 2016—Started all 14 games as a redshirt freshman, in his first-ever action at LB ... Totaled 94 tackles, including 7.5 for losses and three sacks, with seven pass breakups, three INTs, a FF and three FRs ... Scored two TDs on the season — a 27-yard pick-six at Eastern Michigan, and a FR in the end zone against UNLV ... Named MW Defensive Player of the Week for performance against Utah State, with seven tackles, an INT (56-yard return) and a FR. 2015-Did not play

High school: Attended Natrona County High School in Casper, Wyo. ... Wyoming Coaches Association Class 4A all-state selection as a WR and DB his final two seasons, and as a punter his final three seasons (unanimous as a senior in 2014) ... As a senior, caught 29 passes for 493 yards and seven TDs at WR, had six INTs as a DB, and averaged 43.7 yards on 27 punts ... Helped team to undefeated seasons and 4A state titles as both a sophomore and senior.

Personal: Hometown is Casper, Wyo. ... Kinesiology and health promotion major at Wyoming.

DT #95



WREN, RENELL

Height: 6-5 Weight: 318

College: Arizona State

Experience: 2nd-year player in 2020

2019 games-starts: 11-2 Career games-starts: 11-2

Born: 10-23-95

Hometown: St. Louis, Mo. Acquired: D4b'19

A Bengals fourth-round pick in 2019, Wren added depth to the interior of the defensive line as a rookie before a left hip injury ended his season in December ... Played in 11 games (two starts) as a rookie, and finished with eight tackles Used mainly as a rotational interior defensive lineman last year, but he saw his playing time gradually increase before the injury ... Played in 42 games during career at Arizona State, and totaled 81 tackles, including 14.5 for losses and three sacks, along with one INT, six PDs and a FF ... Played mostly at nose tackle in college, but Bengals played him at multiple positions along the interior of the DL.

Career transactions: Selected by Cincinnati in fourth round of 2019 NFL Draft (125th overall) ... Signed with Bengals on 5-10-19.

2019 highlights: Played in 11 games (two starts) ... Inactive for Games 2 and 5 (coaches' decisions); On Reserve/Injured for Games 14-16 ... Finished rookie season with eight tackles ... Made NFL debut in season opener at Seattle (no statistics) ... Made first career tackle in Game 4 at Pittsburgh — a

takedown of Steelers RB Jaylen Samuels ... Made first career start in Game 11 vs. Pittsburgh, and had one tackle ... Finished with one tackle in each of his final four contests (Games 10-13) ... Suffered left hip injury in practice on Dec. 11, and was placed on Reserve/Injured on Dec. 14.

College: Spent five seasons (2014-18) at Arizona State, with a redshirt year in '14, and played 42 career games ... Totaled 81 career tackles, including 14.5 for losses and three sacks, along with one INT, six PDs and a FF ... Primarily played nose guard ... As a senior in 2018, totaled 43 tackles, including 4.5 for losses and a sack, along with two PDs ... Team captain as a senior.

Personal: Hometown is St. Louis, Mo. ... Attended Lutheran High School North in St. Louis, where he earned first-team all-state honors as a senior ... Also played center on the basketball team ... Graduated from Arizona State in spring 2018 with degree in interdisciplinary studies ... First name is pronounced "reh-NELL" and last name is pronounced "RENN."

					REN	=	WR	EN'S	STATI	STIC	S							
				D	EFENS	E				NTER	CEPTI	ONS			SCO	RING		
YEAR TEAM	G-S	ST	ΑT	TT	SKS- YDS	PD	FF	FR- YDS	NO	YDS	AVG	LG	TD	TD	TD- IntRt	TD- FRRt	S	PTS
2019 Cincinnati	11-2	4	4	8	0-0	0	0	0-0	_	_	_	_	_	_	_	_	_	_
CAREER	11-2	4	4	8	0-0	0	0	0-0	_	_	_	_	_	_	_	_	_	

			•		2019 GA	ME-BY-	GAM	E				•		Ü
					DEF	ENSE				I	NTERC	EPTIO	NS	
DATE	OPPONENT	ST	ΑT	TT	SKS-YDS	INT-YDS	PD	FF	FR-YDS	NO	YDS	AVG	LG	TD
9-8 9-15	at Seattle SAN FRANCISCO	0	0	0	0-0 INA	0-0 CTIVE	0	0	0-0	_	— INAC	TIVE	_	_
9-22	at Buffalo	0	0	0	0-0	0-0	0	0	0-0 0-0	l –	_	_	_	_
9-30 10-6	at Pittsburgh ARIZONA	1	0	1	0-0 INA	0-0 CTIVE	0	0	0-0	_	— INAC	TIVE	_	_
10-13	at Baltimore	1	0	1	0-0	0-0	0	0	0-0	_	_	_	_	_
10-20	JACKSONVILLE	0	1	1	0-0	0-0	0	0	0-0	_	_	_	_	_
10-27 11-3	L.A. Rams (London) — BYE —	1	0	1	0-0	0-0	0	0	0-0 0-0	_	_	_	_	_
11-10	BALTIMORE	0	0	0	0-0	0-0	0	0	0-0	_	_	_	_	_
11-17	at Oakland	0	1	1	0-0	0-0	0	0	0-0	_	_	_	_	_
11-24	PITTSBURGH	1	0	1	0-0	0-0	0	0	0-0	_	_	_	_	_
12-1	N.Y. JETS	0	1	1	0-0	0-0	Ó	0	0-0	_	_	_	_	_
12-8	at Cleveland	0	1	1	0-0	0-0	Ô	0	0-0 0-0	_	_	_	_	_
12-15 12-22 12-29	NEW ENGLAND at Miami CLEVELAND		•	-	RESERVE / INJURED RESERVE / INJURED RESERVE / INJURED					F	RESERVE RESERVE RESERVE	/ INJURE	D	
TOTALS		4	4	8	0-0	0-0	0	0	0-0	_	_	_	_	_





2019 STANDINGS

AMERICAN FOOT	BALL	CON	FEREN	ICE		NATIONAL FOOTB	ALL (CON	FEREN	CE	
EAST DIVISION V	V L	Т	PCT.	PF	PA	EAST DIVISION W	L	Т	PCT.	PF	PA
New England Patriots1	2 4	0	.750	420	225	Philadelphia Eagles9	7	0	.563	385	354
*-Buffalo Bills1		0	.625	314	259	Dallas Cowboys8	8	0	.500	434	321
New York Jets		0	.438	276	359	New York Giants4	12	0	.250	341	451
Miami Dolphins	5 11	0	.313	306	494	Washington Redskins3	13	0	.188	266	435
NORTH DIVISION V	V L	. Т	PCT.	PF	PA	NORTH DIVISION W	L	T	PCT.	PF	PA
#-Baltimore Ravens1	4 2	0	.875	531	282	Green Bay Packers13	3	0	.813	376	313
Pittsburgh Steelers			.500	289	303	*-Minnesota Vikings10	6	0	.625	407	303
Cleveland Browns		-	.375	335	393	Chicago Bears8	8	0	.500	280	298
Cincinnati Bengals	2 14	0	.125	279	420	Detroit Lions3	12	1	.219	341	423
SOUTH DIVISION V	V L	. Т	PCT.	PF	PA	SOUTH DIVISION W	L	T	PCT.	PF	PA
Houston Texans1	0 6	0	.625	378	385	New Orleans Saints13	3	0	.813	458	341
*-Tennessee Titans	9 7	0	.563	402	331	Atlanta Falcons7	9	0	.438	381	399
Indianapolis Colts			.438	361	373	Tampa Bay Buccaneers7	9	0	.438	458	449
Jacksonville Jaguars	6 10	0	.375	300	397	Carolina Panthers5	11	0	.313	340	470
WEST DIVISION V	V L	Т	PCT.	PF	PA	WEST DIVISION W	L	Т	PCT.	PF	PA
Kansas City Chiefs1	2 4	0	.750	451	308	#-San Francisco 49ers13	3	0	.813	479	310
Denver Broncos		0	.438	282	316	*-Seattle Seahawks11	5	0	.688	405	398
Oakland Raiders		0	.438	313	419	Los Angeles Rams9	7	0	.563	394	364
Los Angeles Chargers	5 11	0	.313	337	345	Arizona Cardinals5	10	1	.344	361	442

^{*-}Wild Card qualifier; #-Clinched home-field advantage throughout playoffs.

NOTES:

- Denver finished ahead of Oakland based on better winning percentage against common opponents (Broncos .510 vs. Raiders .482).
- Kansas City was seeded ahead of New England based on head-to-head victory.
- Atlanta finished ahead of Tampa Bay based on division record (Falcons 4-2 vs. Buccaneers 2-4).
- San Francisco was seeded ahead of Green Bay and New Orleans based on head-to-head sweep.
- Green Bay was seeded ahead of New Orleans based on conference record (Packers 10-2 vs. Saints 9-3).

PLAYOFF SEEDINGS:

FLAIGH	JEEDINGS.
<u>AFC</u>	NFC
 Baltimore 	 San Francisco
Kansas City	Green Bay
New England	New Orleans
4. Houston	Seattle
Buffalo	Minnesota
6 Tennessee	6 Philadelphia

POSTSEASON AT A GLANCE

Home team in CAPS.

AFC Wild Card Playoff Games HOUSTON 22, Buffalo 19 Tennessee 20, NEW ENGLAND 13

AFC Divisional Playoff Games Tennessee 28, BALTIMORE 12 KANSAS CITY 51, Houston 31

AFC Championship Game KANSAS CITY 35, Tennessee 24 NFC Wild Card Playoff Games Minnesota 26, NEW ORLEANS 20 Seattle 17, PHILADELPHIA 9

NFC Divisional Playoff Games SAN FRANCISCO 27, Minnesota 10 GREEN BAY 28, Seattle 23

NFC Championship Game SAN FRANCISCO 37, Green Bay 20

 $\label{eq:SuperBowl} \textbf{Super Bowl LIV at Hard Rock Stadium, Miami Gardens, Fla.}$

KANSAS CITY 31, San Francisco 20

DATE	W-L	SCOR	E	OPP	ONE	NT	A ⁻	TTENE	ANCE
9-8-19	L	20-2			eattle		_		68,710
9-15-19	Ļ	17-4				VCISC()		50,666
9-22-19 9-30-19	L	17-2 3-2			uffalo ttsbur	ah			69,448 57,959
10-6-19	i	23-2			ZONA	yıı			46,012
10-13-19	Ĺ	17-2			altimo	re			70,051
10-20-19	Ē	17-2				VILLE			42,784
10-27-19	L	10-2	24	vs. L	.A. Ra	ams (at	Lon	idon)	83,720
11-3-19		40			YE —	-			45.040
11-10-19 11-17-19	L L	13-4 10-1			TIMOI akland				45,918 51,921
11-17-19	Ĺ	10-1			SBUF				47.423
12-1-19	W	22-			JETS				39,804
12-8-19	L	19-2			evela				67,431
12-15-19	L	13-3				LAND			57,066
12-22-19	L		38 (OT)) at M					60,968
12-29-19	W	33-2	23	CLE	VELA				47,759
TEAM ST						IGALS	(OPPO	NENTS
TOTAL FIRS									328 124
Passing.									183
Penalty									21
3rd Dow	n: Made	-Att			8	80-222			89-209
3rd Dow									42.6
4th Dowr									5-10
4th Down	n Pct					20.10			50.0 30:41
TOTAL NET									6299
Avg. Per									393.7
Total Pla	ys					1049			1034
Avg. Per	Play					4.9			6.1
NET YARDS	RUSH	ING				1517			2382
Avg. Per Total Ru									148.9 504
NET YARDS									3917
Avg. Per									244.8
Sacked-	Yards Lo	ost			4	48-342			31-204
Gross Ya	ards					3994			4121
AttCom								4	99-308
Completi									61.7
Had Inter	ceptea				7	10 5-453		6	11 69-44.5
Net Punt	ina Ava				7	5-42.1			69-40.4
PENALTIES:	-YARDS	3			(93-761			22-988
FUMBLES-B	ALLS L	T2O				25-14			11-5
TOUCHDOV									47
Rushing						9			17
Passing. Returns.									25 5
SCORE E					2	3	4	ОТ	PTS
BENGALS					87	36	90	0	279
OPPONENT					132	96	91	3	420
SCORING			rd-r	TD-P T	D-Rt	K-PAT		FG S	PTS
Randy Bulloo			0	0	0	24-25	27	7-31 (
Joe Mixon			5	3	0	_		_ (
Tyler Boyd Andy Dalton			0 4	5 0	0	_		_ (
Tyler Eifert			0	3	0			_ (
John Ross II	I	3	Ö	3	Ö	_		_ (
C.J. Uzomał	1	2	0	2	0	_		_ () 12
Cethan Carte	er	1	0	1	0	_		_ (
Auden Tate .			0	1	0	_		– (
Brandon Wils			0	0	1	_		— (
(team) BENGALS		<u> —</u> 28	9	18	1	24-25	27	7-31 ²	
OPPONENT			17	25	5	44-45)-34 (
Two-poi									

Two-point conversions: Andy Dalton 1 (1 R), Tyler Eifert (1 P). BENGALS 2-3 (1-1 R, 1-2 P), OPPONENTS 2-2 (0-0 R, 2-2 P).

Sacks-yards: Carlos Dunlap 9-63, Sam Hubbard 8.5-66.5, Carl Lawson 5-36, Geno Atkins 4.5-23.5, Andrew Billings 1-13, Dre Kirkpatrick 1-9, Shawn Williams 1-3, Nick Vigil 1-0. BENGALS 31-204, OPPONENTS 48-342.

Fumbles-lost: Andy Dalton 8-4, Ryan Finley 4-3, Alex Erickson 4-2, Tyler Boyd 2-2, Giovani Bernard 2-1, Trey Hopkins 2-0, John Ross III 1-1, Auden Tate 1-1, Brandon Wilson 1-0. BENGALS 24-13, OPPONENTS 11-5.

	11-	CO	KDF	74	4			
RUSHING			ATT	YDS		AVG	LG	TD
Joe Mixon Giovani Bernard Ryan Finley Andy Dalton			53 10	1137 170 77 73		4.1 3.2 7.7 2.3	41 25 24 17	5 0 0 4
Alex Erickson Tyler Boyd			5 4	33 23		6.6 5.8	17 10	0
John Ross III BENGALS OPPONENTS			385	4 1517 2382		1.3 3.9 4.7	5 41 57	0 9 17
RECEIVING			REC	YDS		AVG	LG	TD
Tyler Boyd Alex Erickson Tyler Eifert Auden Tate Joe Mixon Giovani Bernard John Ross III. C.J. Uzomah Damion Willis Drew Sample Stanley Morgan Cethan Carter Andy Dalton BENGALS OPPONENTS			43 40 35 30 28 27 9 5 3	1046 529 436 575 287 234 506 242 82 30 18 13 -4 3994 4121		11.6 12.3 10.1 14.4 8.2 7.8 18.1 9.0 6.0 6.5 -4.0 11.2 13.4	47 52 27 33 33 35 66t 36 17 21 9 8t -4 66t 79t	5 0 3 1 3 0 3 2 0 0 0 1 0 18 25
INTERCEPTIO	ONS		NO	YDS		AVG	LG	TD
Darius Phillips Jessie Bates III Nick Vigil William Jackson III. Shawn Williams B.W. Webb BENGALS OPPONENTS			3 1 1 1 1	82 33 34 19 12 1 181 314		20.5 11.0 34.0 19.0 12.0 1.0 16.5 19.6	28 20 34 19 12 1 34 89t	0 0 0 0 0 0 0 4
PUNTING	NO	YDS	AVG	NET	ТВ	IN-20) LG	BLK.
Kevin Huber BENGALS OPPONENTS	75 69	3394 3394 3073	45.3 45.3 44.5	42.1 42.1 40.4	5 5 6	30 30 23	63 65	0 0 0
PUNT RETUR		NO	FC	YDS		AVG	LG	
Alex Erickson Darius Phillips Tyler Boyd BENGALS OPPONENTS		3 1 29	16 1 0 17 30	157 8 -1 164 136		6.3 2.7 -1.0 5.7 5.7	17 9 -1 17 17	0 0 0 0
KICKOFF RET			NO	YDS		AVG	LG	TD
Brandon Wilson Darius Phillips Alex Erickson Giovani Bernard BENGALS OPPONENTS			17 4 1 42	625 373 79 14 1091 401		31.3 21.9 19.8 14.0 26.0 21.1	92t 37 26 14 92t 47	1 0 0 0 1
FIELD GOALS	;	1-19	9 20)-29	30-3	39	40-49	50+
Randy Bullock BENGALS OPPONENTS Randy Bulloc		0- 0-	0 10 0 12)-10)-10 2-12	6 8-	-6 10	10-12 10-12 9-10	1-3 1-3 1-2
(000 400 000) (0	100	10, 4011	00) (4	,, (JZV	VL, (57 07,	(400),	(200),

(23G, 48G, 23G), (22G), (38G), (28G), (42G, 39G), (53WL, 40G), (27G), (24G, 48WR, 47G), (34G, 44G, 28G, 46G), (34G, 48G), (20G, 57G), (47G, 46G).

Opponents: (—), (33G, 38G, 39WR), (34G, 45G, 62WL), (29G, 49G), (37WR, 23G, 20G, 22G, 31G), (40G, 49G, 21G), (21G, 29G, 37G, 26G), (23G), (—), (20G), (26G, 47G, 26G), (42G, 39G), (53G, 31G), (40G, 46G), (47WL, 37G), (42G).

DEFENSE* ST	AT	TT	SKS-YDS	INT-YDS	PD	FF	FR-YDS
Shawn Williams79	33	112	1-3	1-12	3	0	0-0
Nick Vigil60	51	111	1-0	1-34	5	1	2-13
Jessie Bates III71		100	0-0	3-33	9	1	1-0
Sam Hubbard46	30	76	8.5-56.5	0-0	3	1	0-0
Germaine Pratt47	25	72	0-0	0-0	0	0	0-0
Carlos Dunlap39	24	63	9-63	0-0	8	2	0-0
Preston Brown26	26	52	0-0	0-0	0	1	1-0
Geno Atkins18	29	47	4.5-23.5	0-0	0	0	0-0
B.W. Webb30		37	0-0	1-1	7	0	0-0
William Jackson III 26	11	37	0-0	1-19	3	0	0-0
Darqueze Dennard25		37	0-0	0-0	5	0	0-0
Andrew Billings18		35	1-13	0-0	0	0	0-0
Dre Kirkpatrick27		33	1-9	0-0	4	0	1-11
Josh Tupou14		27	0-0	0-0	0	1	0-0
Carl Lawson17		23	5-36	0-0	0	0	0-0
Brandon Wilson 11		18	0-0	0-0	0	2	0-0
Tony McRae13		15	0-0	0-0	1	0	0-0
Andrew Brown10		14	0-0	0-0	0	0	0-0
Clayton Fejedelem 12		13	0-0	0-0	0	0	0-0
Renell Wren4		8	0-0	0-0	0	0	0-0
Ryan Glasgow1		7	0-0	0-0	0	0	0-0
Jordan Evans2		6	0-0	0-0	1	0	0-0
Anthony Zettel3		5	0-0	0-0	0	0	0-0
Darius Phillips4		4	0-0	4-82	7	0	0-0
Hardy Nickerson3		4	0-0	0-0	0	0	0-0
LaRoy Reynolds2		3	0-0	0-0	1	0	0-0
Torry McTyer2		2	0-0	0-0	0	0	0-0
Kerry Wynn		2	0-0	0-0	0	0	0-0
Greg Mabin1	0	1	0-0	0-0	1	0	0-0
==				ED 1/D0		-	

SPECIAL TEAMS*	ST	ΑT	TT	FF	FR-YDS	BP	BFG	BXP
Cethan Carter	4	3	7	0	0-0	0	0	0
Tony McRae	4	3	7	0	0-0	0	0	0
Jordan Evans	4	2	6	0	0-0	0	0	0
Brandon Wilson	3	3	6	0	0-0	0	0	0
Stanley Morgan	4	1	5	0	0-0	0	0	0
Samaje Perine		1	4	0	0-0	0	0	0
Germaine Pratt	3	1	4	0	0-0	0	0	0
LaRoy Reynolds	3	0	3	0	0-0	0	0	0
Hardy Nickerson		0	2	0	0-0	0	0	0
Preston Brown	1	1	2	0	0-0	0	0	0
Clayton Fejedelem		1	2	0	0-0	0	0	0
Shawn Williams	1	1	2	0	0-0	0	0	0
Greg Mabin	1	0	1	0	0-0	0	0	0
Trayvon Henderson		1	1	0	0-0	0	0	0
		1	1	0	0-0	0	0	0
C.J. Uzomah	0	1	1	0	0-0	0	0	0
Kerry Wynn	0	1	1	0	0-0	0	0	0
Hardy Nickerson Preston Brown Clayton Fejedelem Shawn Williams Greg Mabin Trayvon Henderson Darius Phillips C.J. Uzomah	3 1 1 1 1 0	0 1 1 1	3 2 2	0 0 0 0 0 0 0 0	0-0 0-0 0-0 0-0 0-0 0-0 0-0 0-0	0 0 0 0 0 0	0 0 0 0 0 0 0	0 0 0 0 0 0 0 0

PASSING A	ATT.	CMP	YDS	CMP%	YDS/ATT	TD	TD%	INT	INT%	LG	SKD-YDS	RAT
Andy Dalton5	528	314	3494	59.5	6.62	16	3.0	14	2.7	66t	37-249	78.3
Ryan Finley	. 87	41	474	47.1	5.45	2	2.3	2	2.3	47	11-93	62.1
Alex Erickson	1	1	26	100.0	26.00	0	0.0	0	0.0	26	0-0	118.8
BENGALS 6	616	356	3994	57.8	6.48	18	2.9	16	2.6	66t	48-342	76.2
OPPONENTS4	499	308	4121	61.7	8.26	25	5.0	11	2.2	79t	31-204	95.4

^{*} NOTE: All defensive statistics above are press box statistics produced at the games.

2019 GAME-BY-GAME TEAM STATISTICS

				O	FFENSE						
DATE	OPPONENT	YDS	RUSH-YDS	PASS YDS	COMP-ATT	TD-P/INT	SKD-YDS	1D	3D-CONV	F-FL	POSS
Sept. 8	at Seattle	429	14-34	395	35-51	2/0	5-23	22	6-15	4-3	35:50
Sept. 15	SAN FRANCISCO	316	19-25	291	26-42	2/1	4-20	14	9-18	1-0	27:41
Sept. 22	at Buffalo	306	19-66	240	20-36	1/2	2-10	17	3-11	2-2	23:06
Sept. 30	at Pittsburgh	175	19-73	102	21-37	0/1	8-69	16	4-14	2-1	30:14
Oct. 6	ARIZONA	370	23-108	262	27-38	2/0	1-0	21	5-12	1-0	28:57
Oct. 13	at Baltimore	250	14-33	217	21-39	0/1	2-18	18	5-11	0-0	20:18
Oct. 20	JACKSONVILLE	291	20-33	258	22-43	1/3	2-18	21	5-12	1-1	21:43
Oct. 27	vs. L.A. Rams (London)	401	22-104	297	32-52	1/0	5-32	24	6-18	0-0	32:43
Nov. 3	— BYE —										
Nov. 10	BALTIMORE	307	40-157	150	16-30	1/1	2-17	21	7-15	3-2	36:11
Nov. 17	at Oakland	246	22-173	73	13-31	0/1	5-42	16	3-13	1-1	24:38
Nov. 24	PITTSBURGH	244	21-86	158	12-26	1/0	4-34	11	2-12	4-2	25:35
Dec. 1	N.Y. JETS	277	25-44	233	22-37	1/0	1-10	18	5-14	2-0	31:41
Dec. 8	at Cleveland	451	31-179	272	23-39	0/1	2-16	27	3-12	1-0	34:31
Dec. 15	NEW ENGLAND	315	32-164	151	17-31	1/4	0-0	19	4-13	1-1	32:51
Dec. 22	at Miami	430	25-59	371	33-56	4/0	4-25	25	4-18	1-1	33:36
Dec. 29	CLEVELAND	361	39-179	182	16-28	1/1	1-8	22	9-14	1-0	34:41
TOTALS		5169	385-1517	3652	356-616	18/16	48-342	312	80-222	25-14	29:19

				DE	EFENSE						
DATE	OPPONENT	YDS	RUSH-YDS	PASS YDS	COMP-ATT	TD-P/INT	SKD-YDS	1D	3D-CONV	F-FL	POSS
Sept. 8	at Seattle	232	25-72	160	14-20	2/0	4-35	12	4-12	1-1	24:10
Sept. 15	SAN FRANCISCO	571	42-259	312	18-26	3/1	0-0	27	5-9	0-0	32:19
Sept. 22	at Buffalo	416	36-175	241	23-36	1/1	1-2	25	5-13	3-1	36:54
Sept. 30	at Pittsburgh	326	25-66	260	27-31	2/0	0-0	20	3-9	1-1	29:46
Oct. 6	ARIZONA	514	38-266	248	20-32	0/0	1-5	26	6-13	0-0	31:03
Oct. 13	at Baltimore	497	43-269	228	21-33	0/0	1-8	26	9-15	1-1	39:42
Oct. 20	JACKSONVILLE	460	44-216	244	15-32	1/0	2-11	22	4-16	1-0	38:17
Oct. 27	vs. L.A. Rams (London)	470	26-98	372	17-31	2/0	0-0	19	7-13	0-0	27:17
Nov. 3	— BYE —										
Nov. 10	BALTIMORE	379	23-136	243	18-22	3/1	1-0	20	4-6	0-0	23:49
Nov. 17	at Oakland	386	34-113	273	25-29	1/1	3-19	20	7-15	1-1	35:22
Nov. 24	PITTSBURGH	338	38-159	179	13-27	1/1	3-24	16	5-16	0-0	34:25
Dec. 1	N.Y. JETS	271	17-62	209	28-48	0/0	4-30	15	7-17	0-0	28:19
Dec. 8	at Cleveland	333	27-146	187	11-24	0/2	1-5	17	7-12	0-0	25:29
Dec. 15	NEW ENGLAND	291	32-175	116	15-29	2/0	2-12	19	6-14	1-0	27:09
Dec. 22	at Miami	502	34-96	406	31-52	4/1	2-13	29	6-16	1-0	36:24
Dec. 29	CLEVELAND	313	20-74	239	12-27	3/3	6-40	15	4-13	1-0	25:19
TOTALS		6299	504-2382	3917	308-499	25/11	31-204	328	89-209	11-5	30:41

2019 BEST PERFORMANCES

REGULAR SEASON

RUSHING YARDS	PASS COMPLETIONS
 162 — Joe Mixon, Dec. 29 vs. Cleveland 146 — Joe Mixon, Dec. 8 at Cleveland 136 — Joe Mixon, Dec. 15 vs. New England 	 35 — Andy Dalton, Sept. 8 at Seattle 33 — Andy Dalton, Dec. 22 at Miami 32 — Andy Dalton, Oct. 27 vs. L.A. Rams (London, England)
RUSHING ATTEMPTS	LONGEST PASSES
 30 — Joe Mixon, Nov. 10 vs. Baltimore 29 — Joe Mixon, Dec. 15 vs. New England 26 — Joe Mixon, Dec. 29 vs. Cleveland 	66 — Andy Dalton to John Ross III, Sept. 15 vs. San Francisco (TD) 55 — Andy Dalton to John Ross III, Sept. 8 at Seattle (TD) 52 — Andy Dalton to Alex Erickson, Oct. 27 vs. L.A. Rams (London, England)
LONGEST RUSHES	YARDS FROM SCRIMMAGE
 41 — Joe Mixon, Dec. 29 vs. Cleveland 30 — Joe Mixon, Nov. 17 at Oakland 29 — Joe Mixon, Dec. 15 vs. New England 	186 — Joe Mixon, Dec. 8 at Cleveland 176 — Joe Mixon, Dec. 29 vs. Cleveland 158 — John Ross III, Sept. 8 at Seattle
RECEPTIONS	LONGEST KICKOFF RETURNS
 10 — Tyler Boyd, Sept. 15 vs. San Francisco 10 — Tyler Boyd, Oct. 6 vs. Arizona 9 — Tyler Boyd, Dec. 22 at Miami 	92 — Brandon Wilson, Oct. 13 at Baltimore (TD) 61 — Brandon Wilson, Oct. 20 vs. Jacksonville 52 — Brandon Wilson, Oct. 6 vs. Arizona
RECEIVING YARDS	LONGEST PUNT RETURNS
 158 — John Ross III, Sept. 8 at Seattle 137 — Alex Erickson, Oct. 20 vs. Jacksonville 128 — Tyler Boyd, Dec. 22 at Miami 	 17 — Alex Erickson, Dec. 22 at Miami 16 — Alex Erickson, Dec. 22 at Miami 15 — Alex Erickson, Nov. 17 at Oakland
PASSING YARDS	TOTAL TACKLES*
418 — Andy Dalton, Sept. 8 at Seattle 396 — Andy Dalton, Dec. 22 at Miami 329 — Andy Dalton, Oct. 27 vs. L.A. Rams (London, England)	14 — Preston Brown, Sept. 15 vs. San Francisco 13 — (four times)
	SOLO TACKLES*
PASS ATTEMPTS 56 — Andy Dalton, Dec. 22 at Miami 52 — Andy Dalton, Oct. 27 vs. L.A. Rams (London, England) 51 — Andy Dalton, Sept. 8 at Seattle	11 — Shawn Williams, Oct. 6 vs. Arizona 9 — Nick Vigil, Oct. 13 at Baltimore 9 — Germaine Pratt, Dec. 22 at Miami

*NOTE: The defensive statistics above are press box statistics produced at the games.

2019 STARTING LINEUPS

OFFENSE

DATE	OPPONENT	WR	LOT	LG	С	RG	ROT	TE	WR		WR	QB	НВ
Sept. 8 Sept. 15	at Seattle SAN FRANCISCO	D.Willis D.Willis	Smith Smith	Jordan Jordan	Hopkins Hopkins	J.Miller J.Miller	Hart Hart	Uzomah Uzomah	T.Boy		Ross Ross	Dalton Dalton	Mixon Mixon
Sept. 22	at Buffalo	Tate	Smith	Price	Hopkins	J.Miller	Hart	Uzomah	T.Boy		Ross	Dalton	Mixon
Sept. 30	at Pittsburgh	Tate	Smith	Jordan	Hopkins	J.Miller	Hart	Uzomah	T.Boy	/d	Ross	Dalton	Mixon
Oct. 6	ARIZONA	Tate	Smith	Jordan	Hopkins	J.Miller	Hart	Uzomah	T.Boy		Eifert(2ndTE)	Dalton	Mixon
Oct. 13	at Baltimore	Tate	Jerry	Price	Hopkins	J.Miller	Hart	Uzomah	T.Boy		Sample(2ndTE)	Dalton	Mixon
Oct. 20	JACKSONVILLE	Tate	Jerry	Price	Hopkins	Redmon		Uzomah	T.Boy		Sample(2ndTE)	Dalton	Mixon
Oct. 27 Nov. 3	vs. L.A. Rams* — BYE —	Tate	Jerry	Price	Hopkins	Redmon	d Hart	Uzomah	T.Boy	/d	Eifert(2ndTE)	Dalton	Mixon
Nov. 3	BALTIMORE	Tate	Jerry	Price	Hopkins	J.Miller	Hart	Uzomah	T.Boy	/d	Erickson	Finley	Mixon
Nov. 17	at Oakland	Tate	Jerry	Price	Hopkins	J.Miller	Hart	Uzomah	T.Boy		Bernard(2ndHB)	Finley	Mixon
Nov. 24	PITTSBURGH	Tate	Glenn	Price	Hopkins	J.Miller	Hart	Uzomah	T.Boy		Erickson	Finley	Bernard
Dec. 1	N.Y. JETS	Tate	Glenn	Jordan	Hopkins .	J.Miller	Hart	Uzomah	T.Boy	/d	Erickson	Dalton	Mixon
Dec. 8	at Cleveland	Ross	Glenn	Jordan	Hopkins	J.Miller	Hart	Uzomah	T.Boy		Eifert(2ndTE)	Dalton	Mixon
Dec. 15	NEW ENGLAND	Ross	Glenn	Jordan	Hopkins	J.Miller	Hart	Uzomah		(2ndTE)	Erickson	Dalton	Mixon
Dec. 22	at Miami	Ross	Glenn	Jordan	Hopkins	Price	Hart	Uzomah	T.Boy		Erickson	Dalton	Mixon
Dec. 29	CLEVELAND	Ross	Johnson	Jordan	Hopkins	J.Miller	Hart	Uzomah	T.Boy	/a	Erickson	Dalton	Mixon
						EFEN:							
DATE	OPPONENT	LDE	NT	DT	RDE	LB	LB	NCB		СВ	СВ	S	S
Sept. 8	at Seattle	Dunlap	Glasgow	Atkins	Hubbard		P.Brown	\ A / - I- I-					
			•					Webb		Kirkpatrio		S.William	
Sept. 15	SAN FRANCISCO	Dunlap	Glasgow	Atkins	Hubbard	Vigil	P.Brown	Webb	IDT)	Kirkpatrio	k Jackson	S.William	s Bates
Sept. 15 Sept. 22	SAN FRANCISCO at Buffalo	Dunlap Dunlap	Glasgow Billings	Atkins Atkins	Hubbard Hubbard	Vigil Vigil	P.Brown P.Brown	Webb Tupou(2nd	dDT)	Kirkpatrio Kirkpatrio	k Jackson k Jackson	S.William S.William	s Bates s Bates
Sept. 15 Sept. 22 Sept. 30	SAN FRANCISCO at Buffalo at Pittsburgh	Dunlap Dunlap Dunlap	Glasgow Billings Billings	Atkins Atkins Atkins	Hubbard Hubbard Hubbard	Vigil Vigil Vigil	P.Brown P.Brown P.Brown	Webb Tupou(2nd Webb	dDT)	Kirkpatric Kirkpatric Kirkpatric	k Jackson k Jackson k Jackson	S.William S.William S.William	s Bates s Bates s Bates
Sept. 15 Sept. 22 Sept. 30 Oct. 6	SAN FRANCISCO at Buffalo at Pittsburgh ARIZONA	Dunlap Dunlap Dunlap Dunlap	Glasgow Billings Billings Billings	Atkins Atkins Atkins Atkins	Hubbard Hubbard Hubbard Hubbard	Vigil Vigil Vigil Vigil	P.Brown P.Brown P.Brown P.Brown	Webb Tupou(2nd Webb Webb	,	Kirkpatric Kirkpatric Kirkpatric Kirkpatric	k Jackson k Jackson k Jackson k Jackson	S.William S.William S.William S.William	s Bates s Bates s Bates s Bates
Sept. 15 Sept. 22 Sept. 30 Oct. 6 Oct. 13	SAN FRANCISCO at Buffalo at Pittsburgh ARIZONA at Baltimore	Dunlap Dunlap Dunlap Dunlap Lawson	Glasgow Billings Billings Billings Billings	Atkins Atkins Atkins Atkins Atkins	Hubbard Hubbard Hubbard Hubbard Hubbard	Vigil Vigil Vigil Vigil Vigil	P.Brown P.Brown P.Brown P.Brown P.Brown	Webb Tupou(2nd Webb Webb Pratt(3rdL	,	Kirkpatric Kirkpatric Kirkpatric Kirkpatric Kirkpatric	k Jackson k Jackson k Jackson k Jackson k Jackson	S.William S.William S.William	s Bates s Bates s Bates s Bates Bates
Sept. 15 Sept. 22 Sept. 30 Oct. 6	SAN FRANCISCO at Buffalo at Pittsburgh ARIZONA	Dunlap Dunlap Dunlap Dunlap	Glasgow Billings Billings Billings	Atkins Atkins Atkins Atkins	Hubbard Hubbard Hubbard Hubbard	Vigil Vigil Vigil Vigil Vigil Vigil	P.Brown P.Brown P.Brown P.Brown	Webb Tupou(2nd Webb Webb	,	Kirkpatric Kirkpatric Kirkpatric Kirkpatric	k Jackson k Jackson k Jackson k Jackson	S.William S.William S.William S.William Wilson	s Bates s Bates s Bates s Bates Bates s Bates
Sept. 15 Sept. 22 Sept. 30 Oct. 6 Oct. 13 Oct. 20	SAN FRANCISCO at Buffalo at Pittsburgh ARIZONA at Baltimore JACKSONVILLE	Dunlap Dunlap Dunlap Dunlap Lawson A.Brown	Glasgow Billings Billings Billings Billings Billings	Atkins Atkins Atkins Atkins Atkins Atkins	Hubbard Hubbard Hubbard Hubbard Hubbard Hubbard	Vigil Vigil Vigil Vigil Vigil Vigil	P.Brown P.Brown P.Brown P.Brown P.Brown P.Brown P.Brown	Webb Tupou(2nd Webb Webb Pratt(3rdL McRae	,	Kirkpatric Kirkpatric Kirkpatric Kirkpatric Kirkpatric Webb	k Jackson k Jackson k Jackson k Jackson k Jackson Dennard	S.William S.William S.William S.William Wilson S.William	s Bates s Bates s Bates s Bates Bates s Bates
Sept. 15 Sept. 22 Sept. 30 Oct. 6 Oct. 13 Oct. 20 Oct. 27 Nov. 3 Nov. 10	SAN FRANCISCO at Buffalo at Pittsburgh ARIZONA at Baltimore JACKSONVILLE vs. L.A. Rams* — BYE — BALTIMORE	Dunlap Dunlap Dunlap Dunlap Lawson A.Brown Dunlap	Glasgow Billings Billings Billings Billings Billings Billings	Atkins Atkins Atkins Atkins Atkins Atkins Atkins	Hubbard Hubbard Hubbard Hubbard Hubbard Hubbard Hubbard	Vigil Vigil Vigil Vigil Vigil Vigil Vigil	P.Brown P.Brown P.Brown P.Brown P.Brown P.Brown P.Brown P.Brown P.Brown	Webb Tupou(2nd Webb Webb Pratt(3rdL McRae McRae Tupou(2nd	B)	Kirkpatric Kirkpatric Kirkpatric Kirkpatric Kirkpatric Webb Webb	k Jackson k Jackson k Jackson k Jackson k Jackson Dennard Jackson Wilson(3rdS)	S.William S.William S.William S.William Wilson S.William S.William	s Bates s Bates s Bates s Bates Bates s Bates s Bates s Bates
Sept. 15 Sept. 22 Sept. 30 Oct. 6 Oct. 13 Oct. 20 Oct. 27 Nov. 3 Nov. 10 Nov. 17	SAN FRANCISCO at Buffalo at Pittsburgh ARIZONA at Baltimore JACKSONVILLE vs. L.A. Rams* — BYE — BALTIMORE at Oakland	Dunlap Dunlap Dunlap Dunlap Lawson A.Brown Dunlap Dunlap	Glasgow Billings Billings Billings Billings Billings Billings Billings Billings	Atkins Atkins Atkins Atkins Atkins Atkins Atkins Atkins	Hubbard Hubbard Hubbard Hubbard Hubbard Hubbard Hubbard Hubbard	Vigil Vigil Vigil Vigil Vigil Vigil Vigil Vigil	P.Brown P.Brown P.Brown P.Brown P.Brown P.Brown P.Brown P.Brown P.Brown P.Tatt Pratt	Webb Tupou(2nd Webb Webb Pratt(3rdL McRae McRae Tupou(2nd Tupou(2nd	B) dDT) dDT)	Kirkpatric Kirkpatric Kirkpatric Kirkpatric Kirkpatric Webb Webb Webb	kk Jackson kk Jackson kk Jackson kk Jackson Dennard Jackson Wilson(3rdS) Jackson	S.William S.William S.William S.William Wilson S.William S.William S.William S.William	s Bates s Bates s Bates s Bates Bates s Bates s Bates s Bates
Sept. 15 Sept. 22 Sept. 30 Oct. 6 Oct. 13 Oct. 20 Oct. 27 Nov. 3 Nov. 10 Nov. 17 Nov. 24	SAN FRANCISCO at Buffalo at Pittsburgh ARIZONA at Baltimore JACKSONVILLE vs. L.A. Rams* — BYE — BALTIMORE at Oakland PITTSBURGH	Dunlap Dunlap Dunlap Lawson A.Brown Dunlap Dunlap Dunlap Dunlap Dunlap Dunlap	Glasgow Billings Billings Billings Billings Billings Billings Billings Billings Billings	Atkins Atkins Atkins Atkins Atkins Atkins Atkins Atkins Atkins Tupou	Hubbard Hubbard Hubbard Hubbard Hubbard Hubbard Hubbard Hubbard Hubbard	Vigil	P.Brown P.Brown P.Brown P.Brown P.Brown P.Brown P.Brown P.Brown P.Tatt Pratt Pratt	Webb Tupou(2nd Webb Webb Pratt(3rdL McRae McRae Tupou(2nd Tupou(2nd Wren(2nd)	B) HDT) HDT) DT)	Kirkpatric Kirkpatric Kirkpatric Kirkpatric Kirkpatric Webb Webb Webb Dennard Dennard	kk Jackson kk Jackson kk Jackson kk Jackson Dennard Jackson Wilson(3rdS) Jackson Jackson	S.William S.William S.William S.William Wilson S.William S.William S.William S.William S.William	s Bates
Sept. 15 Sept. 22 Sept. 30 Oct. 6 Oct. 13 Oct. 20 Oct. 27 Nov. 3 Nov. 10 Nov. 17 Nov. 24 Dec. 1	SAN FRANCISCO at Buffalo at Pittsburgh ARIZONA at Baltimore JACKSONVILLE vs. L.A. Rams* — BYE — BALTIMORE at Oakland PITTSBURGH N.Y. JETS	Dunlap Dunlap Dunlap Lawson A.Brown Dunlap Dunlap Dunlap Dunlap Dunlap Dunlap Dunlap Dunlap Dunlap	Glasgow Billings Billings Billings Billings Billings Billings Billings Billings Billings Billings	Atkins Atkins Atkins Atkins Atkins Atkins Atkins Atkins Tupou Tupou	Hubbard Hubbard Hubbard Hubbard Hubbard Hubbard Hubbard Hubbard Hubbard Hubbard	Vigil	P.Brown	Webb Tupou(2nd Webb Webb Pratt(3rdL McRae McRae Tupou(2nd Tupou(2nd Wren(2nd) Wren(2nd)	B) HDT) HDT) DT)	Kirkpatric Kirkpatric Kirkpatric Kirkpatric Kirkpatric Webb Webb Webb Dennard Dennard Webb	kk Jackson kk Jackson kk Jackson kk Jackson Dennard Jackson Wilson(3rdS) Jackson Jackson Jackson	S.William S.William S.William S.William Wilson S.William S.William S.William S.William S.William S.William	s Bates
Sept. 15 Sept. 22 Sept. 30 Oct. 6 Oct. 13 Oct. 20 Oct. 27 Nov. 3 Nov. 10 Nov. 17 Nov. 24 Dec. 1 Dec. 8	SAN FRANCISCO at Buffalo at Pittsburgh ARIZONA at Baltimore JACKSONVILLE vs. L.A. Rams* — BYE — BALTIMORE at Oakland PITTSBURGH N.Y. JETS at Cleveland	Dunlap Dunlap Dunlap Lawson A.Brown Dunlap Dunlap Dunlap Dunlap Dunlap Dunlap Dunlap Dunlap Dunlap Dunlap Dunlap	Glasgow Billings Billings Billings Billings Billings Billings Billings Billings Billings Billings Billings	Atkins Atkins Atkins Atkins Atkins Atkins Atkins Atkins Tupou Tupou Atkins	Hubbard Hubbard Hubbard Hubbard Hubbard Hubbard Hubbard Hubbard Hubbard Hubbard Hubbard Lawson	Vigil	P.Brown	Webb Tupou(2nd Webb Webb Pratt(3rdL McRae McRae Tupou(2nd Tupou(2nd Wren(2nd) Wren(2nd) Dennard	B) HDT) HDT) DT)	Kirkpatric Kirkpatric Kirkpatric Kirkpatric Kirkpatric Webb Webb Webb Dennard Dennard Webb Webb	kk Jackson kk Jackson kk Jackson kk Jackson Dennard Jackson Wilson(3rdS) Jackson Jackson Jackson Jackson Jackson	S.William S.William S.William S.William Wilson S.William S.William S.William S.William S.William S.William S.William S.William	s Bates
Sept. 15 Sept. 22 Sept. 30 Oct. 6 Oct. 13 Oct. 20 Oct. 27 Nov. 3 Nov. 10 Nov. 17 Nov. 24 Dec. 1 Dec. 8 Dec. 15	SAN FRANCISCO at Buffalo at Pittsburgh ARIZONA at Baltimore JACKSONVILLE vs. L.A. Rams* — BYE — BALTIMORE at Oakland PITTSBURGH N.Y. JETS at Cleveland NEW ENGLAND	Dunlap Dunlap Dunlap Lawson A.Brown Dunlap Dunlap Dunlap Dunlap Dunlap Dunlap Dunlap Dunlap Dunlap Dunlap Dunlap Dunlap Dunlap Dunlap	Glasgow Billings Billings Billings Billings Billings Billings Billings Billings Billings Billings Billings Billings	Atkins Atkins Atkins Atkins Atkins Atkins Atkins Atkins Tupou Tupou Atkins Atkins	Hubbard Hubbard Hubbard Hubbard Hubbard Hubbard Hubbard Hubbard Hubbard Hubbard Hubbard Hubbard Hubbard Hubbard Hubbard	Vigil	P.Brown P.Brow P.Brown P.Brown P.Brown P.Brown P.Brown P.Brown P.Brown P.Brown	Webb Tupou(2nd Webb Webb Pratt(3rdL McRae McRae Tupou(2nd Tupou(2nd Wren(2nd) Wren(2nd) Dennard Dennard	B) dDT) dDT) DT)	Kirkpatric Kirkpatric Kirkpatric Kirkpatric Kirkpatric Webb Webb Webb Dennard Dennard Webb Webb	kk Jackson kk Jackson kk Jackson kk Jackson Dennard Jackson Wilson(3rdS) Jackson Jackson Jackson Jackson Jackson Jackson Jackson Jackson	S.William S.William S.William S.William Wilson S.William S.William S.William S.William S.William S.William S.William S.William S.William	s Bates
Sept. 15 Sept. 22 Sept. 30 Oct. 6 Oct. 13 Oct. 20 Oct. 27 Nov. 3 Nov. 10 Nov. 17 Nov. 24 Dec. 1 Dec. 8	SAN FRANCISCO at Buffalo at Pittsburgh ARIZONA at Baltimore JACKSONVILLE vs. L.A. Rams* — BYE — BALTIMORE at Oakland PITTSBURGH N.Y. JETS at Cleveland	Dunlap Dunlap Dunlap Lawson A.Brown Dunlap Dunlap Dunlap Dunlap Dunlap Dunlap Dunlap Dunlap Dunlap Dunlap Dunlap	Glasgow Billings Billings Billings Billings Billings Billings Billings Billings Billings Billings Billings	Atkins Atkins Atkins Atkins Atkins Atkins Atkins Atkins Tupou Tupou Atkins	Hubbard Hubbard Hubbard Hubbard Hubbard Hubbard Hubbard Hubbard Hubbard Hubbard Hubbard Lawson	Vigil	P.Brown	Webb Tupou(2nd Webb Webb Pratt(3rdL McRae McRae Tupou(2nd Tupou(2nd Wren(2nd) Wren(2nd) Dennard	B) HDT) HDT) DT) DT)	Kirkpatric Kirkpatric Kirkpatric Kirkpatric Kirkpatric Webb Webb Webb Dennard Dennard Webb Webb	kk Jackson kk Jackson kk Jackson kk Jackson Dennard Jackson Wilson(3rdS) Jackson Jackson Jackson Jackson Jackson	S.William S.William S.William S.William Wilson S.William S.William S.William S.William S.William S.William S.William S.William	s Bates

2019 PARTICIPATION CHART

LEGEND

(NOTE: Position designation indicates start.)

- reserve/physically unable to perform list played as a substitute RPUP **PSI** - practice squad/injured list . DNP RNFI - reserve/non-football injury list **REX** did not play roster exemption inactive list RNF-I reserve/non-football illness list - reserve/injured player designated for return practice squad (IPP = Intl. Player Pathway) PS **RSBC** - reserve/suspended by commissioner list eligible to practice while on a reserve list

RI — reserve/injured list | RSBT — reserve/suspended by team list | NWT — not with team

Cin. 12 JAX. @Cle. CLE. NAME G-S @Sea. S.F. @Buff. @Pitt. ARIZ. @Balt. @LAR BALT. @Oak. PITT. NYJ N.E. @Mia. Akinmoladun, Freedom.. NWT NWT NWT NWT NWT 2-0 NWT NWT NWT NWT NWT PS DNP Р 0-0 RI RI RI ŘΙ . RI Anderson, Rodney, RΙ RI RI RI RI RI RI RI RΙ RΙ RI Atkins, Geno.. .16-14 DT Bates, Jessie, III. S PS S NWT S PS NWT NWT PS Bellamy, Davin... 0-0 16-2 ΗB Bernard, Giovani... 2ndHB Billings, Andrew NT ΝT ΝT NT NT ΝT NT NT NT NT NT PS/IPP PS/IPP PS/IPP PS/IPP PS/IPP PS/IPP PS/IPP PS/IPP PS/IPF PS/IPP PS/IPI PS/IPF Böhringer, Moritz 0-0PS/IPF PS/IPF PS/IPP PS/IPP NWT Boyd, Dino .. 0-0 PS WR Boyd, Tyler. .16-15 Brown, Andrew ĽΒ ĹΒ iв LB P iв ĹΒ NWT NWT NWT NWT NWT Brown Preston 9-8 ΙB ΙB NWT NWT Bullock, Randy... .16-0 Carter, Cethan .. 15-0 PS NWT PS NWT PS NWT Chesley, Anthony. PS PS PS PS NWT Cooper, Pharoh .1-0 IL QB NWT NWT NWT NWT NWT NWT NWT NWT NWT DNP Dalton, Andv... 13-13 QΒ QB QB QB QB QB DNP DNP QB QB QB PS RPUP Dawkins, Noah PS RPUP NWT RPUP CB DNP Dennard, Darqueze . RPUP **RPUP RPUP** СВ CB NCB NCB Dolegala, Jake. 0-0 Driskel, Jeff... RΙ NWT Dugas, O'Shea 0-0 RI LDE RI LDE RI LDE RI LDE Dunlap, Carlos.. Eifert, Tyler...... LDE 14-14 2ndTE .16-4 2ndTE 2ndTE 2ndTE Ellis, Jordan. PS PS PS NWT WR P WR P Erickson, Alex P P WR WR WR WR þ Evans Jordan 16-0 Fejedelem, Clayton..... 16-0 NWT DNP Finch, Sharif NWT DNP PS P Finley, Ryan. DNP DNP PS DNP DNP DNF DNP QB PS ΩR QB PS DNP DNP DNP DNP DNP Franks, Jordan, 0-0PS PS NT PS PS PS PS PS PS PS PS PS NT P RI RI RI RI RI RI RI ŘΙ Glasgow, Ryan .. Glenn, Cordy ... IL IL ΙL **RSBT** IL LOT LOT LOT LOT LOT Green, A.J. 0-0IL P IL P RI P Harris Clark 16-0 Hart, Bobby..... Henderson, Trayvon... ROT PS ROT PS ROT PS ROT PS ROT . ROT ROT ROT ROT PS ROT ROT P ROT ROT ROT ROT ROT PS PS PS PS Ċ C RDE C RDE C RDE Hopkins, Trey 16-16 C C RDE P RDE Hubbard, Sam. IL P 15 - 15Huber, Kevin... PS CB PS CB P Irwin, Trenton. NWT NWT NWT NWT PS CB PS PS CB PS. PS CB PS CB PS CB PS CB PS CB P Ρ . RI Jackson William III 14-13 CB CB CB CB P DNP LOT LOT LOT LOT LOT Jerry, John... ΙĹ P LG RI Johnson, Fred. NWT NWT NWT NWT NWT NWT DNP IL P P P LOT ĹG LG CB LG CB LG CB İG İG LG RI Jordan, Michael 13_9 I G IL CB DNP DNP Kirkpatrick, Dre.. RI RI СB . RI RI .6-6 CB IL RΙ P PS P DNP Lawson, Carl... NWT NWT Lodge, DaMarkus NWT NWT NWT NWT PS P PS P NWT NWT NWT NWT NWT NWT NWT PS P PS NCB Mabin, Greg... 9-0 NWT NWT NWT NCB 16-2 McRae, Tony . NWT DNP P RG McTyer, Torry ... NWT NWT IL RG IL RG ΙL IL RG PS HB IL RG IL RG RG PS . RG RG PS P Miller, John RG RG RG Ш RG PS PS PS HB PS PS Miller, Wyatt. PS PS PS PS PS PS NWT .0-0Mixon, Joe .. .16-15 НВ HB HB HB HB HB HB HB HB HB HB HB HB PS PS PS PS P P PS P P PS PS PS PS PS PS Morgan, Stanley P PS PS PS PS PS. Nickerson, Hardy 7-0 . PS . PS . PS . PS . PS . PS NWT Perine. Samaie .6-0 P RI . RI . RI RI RI Phillips, Darius.. СВ LB LG Pratt, Germaine LB LB LB LB ĹG ĹG İG RG Р Price. Billy.. 16-8 LG I G LG NWT NWT RG NWT NWT NWT NWT . NWT NWT NWT NWT NWT NWT ΙL Prince, Isaiah. .0-0IL Redmond, Alex RSBC RSBC RSBC RSBC REX DNP RI RΙ RI RG Reynolds, LaRoy .15-0NWT WR WR WR RI P RI RI RI RI^ RI/ RI^ WR WR WR WR Ross, John, III. RI WR Sample, Drew .. 2ndTE 2ndTE RI RI RI RI PS RI Schreck, Mason. PS PS RI PS PS PS RI PS PS PS RI IL RI Scott, Niles 0-0 RΙ RI RI RI RΙ RΙ RΙ RΙ RI RΙ RΙ NWT NWT PS PS NWT NWT NWT NWT NWT NWT PS Sheldon, Brady .1-0 PS PS LOT PS DNP NWT NWT Smith, Andre... LOT LOT LOT LOT DNP NWT NWT NWT Sutherland, Keaton... NWT NWT 1-0 NWT PS NWT NWT NWT NWT NWT NWT NWT NWT NWT NWT . WR Tate, Auden Thompson, Cody ... WR 12-10 WR WR WR WR WR WR WR WR RΙ RΙ NWT . NWT PS DT . PS PS NWT NWT NWT NWT NWT NWT .0-0 NWT NWT PS DT 2ndDT 2ndDT 2ndDT 2ndDT Tupou, Josh.. 2ndDT ΤE ΤE ΤE ΤE Uzomah, C.J.. 16-16 ΤE TE TF ΤE ΤE ΤE TΕ NWT NWT NWT NWT NWT NWT NWT NWT NWT NWT NWT NWT NWT NWT PS Vedvik, Kaare ... 0-0 PS .16-16 LB ĹB Vigil, Nick.... LB LB LB LB LB LB LB LB LB LB LB LB LB LB Webb, B.W. NCB NCB NCB CB CB CB CB CB IL RPUP RPUP RPLIP RPLIP RPUR RPUE **RPLIP** RPUP RPUP RPUP RPUP Williams, Jonah 0-0 RPUP **RPLIP** RPUR **RPI IP RPLIP** Williams, Shawn .. .16 - 15S S S S S S Williams, Trayveon . DNP Willis, Damion ... WR WR PS NWT IL NWT NWT NWT NWT NWT NWT NWT NWT NWT NWT Willis Jordan 0-0 IL P NWT NWT NWT NWT .12-2 Wilson, Brandon 3rdS RI RI RI P Wren, Renell..... 2ndDT 2ndDT RI RI RI RI 2-0 RI RI P RI RI RI P RΙ NWT .4-0 NWT NWT NWT NWT NWT NWT NWT Zettel. Anthony Р

2019-20 TRANSACTIONS

(TRANSACTIONS FROM 9-3-18 THROUGH 6-27-19 ARE IN BENGALS' 2019 MEDIA GUIDE)

(TRANSACTIONS FROM 9-3-18 THROUGH 6	-27-19 ARE IN BENGALS' 2019 MEDIA GUIDE)
June 27, 2019 — Signed LB Germaine Pratt (D3).	Oct. 14, 2019 — Acquired OT/G Fred Johnson on waivers from Pittsburgh;
July 15, 2019 — Placed G Clint Boling on the Reserve/Retired list.	Placed DE Kerry Wynn on the Reserve/Injured list.
July 23, 2019 — Signed WR Tyler Boyd* to a contract extension.	Oct. 16, 2019 — Announced that CB Darqueze Dennard
July 25, 2019 — Signed OT Andre Smith (FA) and LS Dan Godsil	(Reserve/Physically Unable to Perform list) was eligible to
(CFA-Indiana); Waived WR Kermit Whitfield .	return to practice.
July 26, 2019 — Signed DE Immanuel Turner (FA); Waived HB Darrin Hall.	
	Perine.
July 30, 2019 — Signed CB Tony Lippett (FA); Waived LB Chris Worley.	
Aug. 8, 2019 — Placed DT Niles Scott on the Reserve/Injured list.	Oct. 18, 2019 — Placed OT Cordy Glenn on the Reserve/Suspended by
Aug. 13, 2019 — Waived OT Kent Perkins (left squad).	Club list; Activated CB Darqueze Dennard
Aug. 14, 2019 — Acquired DT Dare Odeyingbo on waivers from Tampa Bay.	
Aug. 26, 2019 — Signed C Kirk Barron (FA).	roster; Signed HB Samaje Perine (FA) to the practice
Aug. 30, 2019 — Waived the following 11 players: LB Curtis Akins, C Kirk	squad; Released OT Dino Boyd from the practice squad.
Barron, S Demetrious Cox, LS Dan Godsil, CB Tony	Oct. 21, 2019 — Waived DE Anthony Zettel ; Announced that the one-game
Lippett, DT Dare Odeyingbo, DT Christian Ringo (injury	suspension of OT Cordy Glenn had ended, returning him to
settlement), LB Sterling Sheffield, DE Immanuel Turner,	the 53-player roster.
K Tristan Vizcaino and G Christian Westerman.	Oct. 23, 2019 — Re-signed DE Anthony Zettel; Waived WR Damion Willis.
Aug. 31, 2019 — Placed the following two players on the Reserve/Injured list:	Oct. 24, 2019 — Signed WR Damion Willis to the practice squad; Released
HB Rodney Anderson and QB Jeff Driskel; Placed the	CB Anthony Chesley from the practice squad.
following two players on the Reserve/Physically Unable to	Oct. 30, 2019 — Signed CB Greg Mabin off the practice squad; Placed
Perform list: CB Darqueze Dennard and OT Jonah	DT Ryan Glasgow on the Reserve/Injured list.
Williams; Terminated the contract of G John Jerry; Waived	
the following 21 players: TE Moritz Böhringer, CB Jordan	Nov. 12, 2019 — Waived LB Preston Brown.
Brown, WR Ventell Bryant, CB Anthony Chesley,	Nov. 13, 2019 — Announced that WR John Ross III was designated for
WR Cody Core, LB Deshaun Davis, LB Noah Dawkins,	return from the Reserve/Injured list and eligible to practice.
HB Jordan Ellis, OT Justin Evans, HB Quinton Flowers,	Nov. 15, 2019 — Signed LB Hardy Nickerson and WR Damion Willis off the
TE Jordan Franks, CB Davontae Harris, S Trayvon	practice squad; Placed CB Dre Kirkpatrick on the
Henderson, LB Malik Jefferson, S Tyree Kinnel, C Brad	Reserve/Injured list.
Lundblade, WR Stanley Morgan, CB KeiVarae Russell,	Nov. 19, 2019 — Signed DE Freedom Akinmoladun and WR Cody
TE Mason Schreck, WR Hunter Sharp (injury settlement)	Thompson to the practice squad.
and G Keaton Sutherland; G Alex Redmond placed by the	
NFL on the Reserve/Suspended by Commissioner list.	return from the Reserve/Injured list and eligible to practice.
Sept. 1, 2019 — Acquired the following two players on waivers: WR Pharoh	Nov. 29, 2019 — Activated CB Darius Phillips to the 53-player roster from
Cooper from the Arizona Cardinals and HB Samaje Perine	the Reserve/Injured list; Placed G Alex Redmond on the
from the Washington Redskins; Waived WR Josh Malone	Reserve/Injured list.
and LB Hardy Nickerson ; Signed the following nine players	
to the practice squad: TE Moritz Böhringer, CB Anthony	Waived OT Andre Smith.
Chesley, LB Noah Dawkins, HB Jordan Ellis, TE Jordan	Dec. 3, 2019 — Activated WR John Ross III to the 53-player roster from the
Franks, S Trayvon Henderson, WR Stanley Morgan,	Reserve/Injured list; Waived WR Damion Willis.
TE Mason Schreck and G Keaton Sutherland.	Dec. 4, 2019 — Signed WR Damion Willis to the practice squad.
Sept. 2, 2019 — Signed G John Jerry (FA); Placed OT O'Shea Dugas on	Dec. 6, 2019 — Acquired OT Isaiah Prince on waivers from Miami; Placed
the Reserve/Injured list; Signed OT Wyatt Miller (FA) to the	S Brandon Wilson the Reserve/Injured list.
practice squad.	Dec. 7, 2019 — Signed S Trayvon Henderson from the practice squad;
Sept. 3, 2019 — Signed HB Giovani Bernard* to a contract extension;	Placed TE Drew Sample on the Reserve/Injured list.
Signed LB Hardy Nickerson (FA) to the practice squad.	Dec. 10, 2019 — Signed WR Damion Willis to the 53-player roster; Placed
Sept. 10, 2019 — Signed LB LaRoy Reynolds (FA); Waived DE Jordan	WR Auden Tate on the Reserve/Injured list.
Willis.	Dec. 12, 2019 — Announced that OT Jonah Williams (Reserve/Physically
Sept. 11, 2019 — Waived QB Jeff Driskel from the Reserve/Injured list (injury	Unable to Perform list) was eligible to return to practice;
settlement).	Signed WR DaMarkus Lodge (FA) to the practice squad.
Sept. 17, 2019 — Signed G Keaton Sutherland off the practice squad;	Dec. 14, 2019 — Signed DE Freedom Akinmoladun from the practice
Waived WR Pharoh Cooper ; Signed OT Dino Boyd (FA) to	
the practice squad.	Dec. 16, 2019 — Signed P Kaare Vedvik (FA) to the practice squad.
Sept. 24, 2019 — Signed CB Greg Mabin (FA) to the practice squad;	Dec. 17, 2019 — Signed LB Brady Sheldon off the practice squad; Waived
Released HB Jordan Ellis from the practice squad.	DE Anthony Zettel
Sept. 25, 2019 — Signed CB Greg Mabin off the practice squad; Waived	Dec. 23, 2019 — Acquired LB Sharif Finch on waivers from Tennessee;
G Keaton Sutherland.	Placed WR A.J. Green on the Reserve/Injured list.
Sept. 26, 2019 — Signed CB Torry McTyer (FA); Placed CB Darius Phillips	Dec. 24, 2019 — Waived LB Sharif Finch (failed physical); OT Wyatt Miller
on the Reserve/Injured list.	signed off the practice squad by Dallas; HB Samaje Perine
Sept. 27, 2019 — Signed DE Davin Bellamy (FA) to the practice squad.	signed off the practice squad by Miami.
Oct. 1, 2019 — Announced that the NFL granted G Alex Redmond	Dec. 27, 2019 — Signed TE Jordan Franks and WR Trenton Irwin off the
(Reserve/Suspended by Commissioner list) a one-week	practice squad; Placed CB William Jackson III on the
roster exemption upon the completion of a suspension for	Reserve/Injured list.
Games 1-4.	Dec. 28, 2019 — Signed C Trey Hopkins * to a contract extension.
Oct. 2, 2019 — Signed WR Stanley Morgan off the practice squad; Placed	Dec. 30, 2019 — Signed TE Moritz Böhringer and WR DaMarkus Lodge to
WR John Ross III on the Reserve/Injured list.	the Reserve/Future list; Acquired CB Tony Brown on
Oct. 3, 2019 — Signed WR Trenton Irwin (FA) to the practice squad.	waivers from Green Bay (rights to be awarded on Feb. 3).
Oct. 7, 2019 — The roster exemption for G Alex Redmond expired,	Dec. 31, 2019 — Signed CB Winston Rose (FA) to the Reserve/Future list.
returning him to the active roster; Waived CB Greg Mabin .	Jan. 6, 2020 — Signed LS Dan Godsil to the Reserve/Future list; The
Oct. 9, 2019 — Signed ČB Greg Mabin to the practice squad; LB Noah Dawkins signed off the practice squad by Tampa Bay.	practice squad contracts expired for LB Davin Bellamy , WR Cody Thompson and P Kaare Vedvik .

March 12, 2020 — Signed CB **Tony Brown*** to a contract extension. March 13, 2020 — Terminated the contract of OT Cordy Glenn.

March 16, 2020 — Designated WR A.J. Green as franchise player; Announced that tender offers were made to four potential restricted free agents: TE Cethan Carter, G Alex Redmond, DT Josh

Tupou and S Brandon Wilson.

March 18, 2020 —

Terminated the contracts of G John Miller and CB B.W. Webb (prior to the start of free agency); The contract expired of WR A.J. Green (designated franchise player); The contracts expired for the following eight players, rendering them unrestricted free agents: DT Andrew Billings, CB Darqueze Dennard, TE Tyler Eifert, S Clayton Fejedelem, G/OT John Jerry, LB LaRoy Reynolds, LB Nick Vigil and DE Kerry Wynn; The contracts expired for the following four players (offered tenders), rendering them restricted free agents: TE Cethan Carter, G Alex Redmond, DT Josh Tupou and S Brandon Wilson: The contracts expired for the following four potential restricted free agents (not offered tenders), rendering them free agents: CB Greg Mabin, CB Tony McRae, CB Torry McTyer and LB Hardy Nickerson; The contract expired for the following potential exclusive rights player (not offered tender), rendering him a free agent: DT Niles Scott.

March 19, 2020 — Signed G Xavier Su'a-Filo (UFA-Dall.). March 23, 2020 — Re-signed Torry McTyer (UFA-Cin.).

March 24, 2020 — Signed WR Mike Thomas (UFA-LARams). March 25, 2020 — Signed LB Josh Bynes (UFA-Balt.).

March 26, 2020 — Signed S Vonn Bell (UFA-N.O.) and CB Trae Waynes (UFA-Minn.).

March 27, 2020 -Signed CB Mackensie Alexander (UFA-Minn.).

Signed CB LeShaun Sims (UFA-Tenn.); Terminated the March 31, 2020 contract of CB Dre Kirkpatrick; Re-signed CB Greg

Mabin (FA).

April 2, 2020 Signed DT D.J. Reader (UFA-Hou.). April 8, 2020 Re-signed G Alex Redmond (RFA-Cin.).

Re-signed TE Cethan Carter (RFA-Cin.); Signed April 17, 2020 HB Jacques Patrick (FA).

April 23, 2020 Selected one player in the annual NFL Draft: QB Joe Burrow of Louisiana State in Round 1 (first overall).

April 24, 2020 Selected two players in the annual NFL Draft: WR Tee Higgins of Clemson in Round 2 (33rd overall) and LB Logan Wilson of Wyoming in Round 3 (65th).

Selected four players in the annual NFL Draft: LB Akeem April 25, 2020 Davis-Gaither of Appalachian State in Round 4 (107th overall), DE Khalid Kareem of Notre Dame in Round 5 (147th), OT/G Hakeem Adeniji of Kansas in Round 6 (180th) and LB Markus Bailey of Purdue in Round 7 (215th).

April 26, 2020 Re-signed S Brandon Wilson (RFA-Cin.).

April 27, 2020 Signed the following seven college free agents: DT Trey Dishon (CFA-Kansas State), OT Josh Knipfel (CFA-lowa State), LB Marcel Spears Jr. (CFA-lowa State), CB Isiah Swann (CFA-Dartmouth), WR Scotty Washington (CFA-Wake Forest), HB Devwah Whaley (CFA-Arkansas), and TE Mitchell Wilcox (CFA-South Florida).

Acquired LB Austin Calitro on waivers from Jacksonville; April 28, 2020 Acquired HB Samaje Perine on waivers from Miami; Signed the following three college free agents: DT Tyler Clark (CFA-Georgia), G Clay Cordasco (CFA-Oregon State), and DE **Kendall Futrell** (CFA-East Carolina).

April 30, 2020 Terminated the contract of QB Andy Dalton. May 1, 2020 Re-signed DT Josh Tupou (RFA-Cin.).

July 17, 2020 Re-signed WR **A.J. Green** (designated franchise player).

Signed the following four draft picks: OT/G Hakeem July 21, 2020 Adeniji (D6), LB Markus Bailey (D7), LB Akeem Davis-Gaither (D4) and LB Logan Wilson (D3).

NOTE: Signed a new contract before finishing the final season(s) of existing contract.

GAME SUMMARIES 2019

WEEK 1, GAME 1

Seattle Seahawks 21, Cincinnati Bengals 20 Sunday, Sept. 8, 2019 at CenturyLink Field

Cincinnati outgained Seattle by 196 net yards (395-161), recorded 10 more first downs (22-12) and held more than a 10-minute advantage in time of possession (35:50-24:10), but the Bengals ultimately were inefficient in converting yards into points and lost their first game under new head coach Zac Taylor. The Bengals scored just one FG in three trips inside the Seahawks' red zone in the game. And in the third quarter alone, three times Cincinnati reached Seattle's 36-yard line or farther (36, 27 and 12) and came away with no points (the drives ended on a fumble, a missed FG and a turnover on downs). Seattle, however, scored TDs on three of their four drives into Cincinnati territory overall, including two TDs on their only two trips inside the Bengals' red-zone. QB Andy Dalton had career highs in yards (418) and completions (35) in 51 attempts, tossed two long TDs to WR John Ross III, and had a 106.5 passer rating. Ross had career highs in catches (seven) and receiving yards (158), and his TDs came on passes of 55 and 33 yards. The Bengals' defense enjoyed a solid game overall, recording four sacks and holding the Seahawks, who led the NFL in rushing in 2018, to just 72 yards on the ground. Seahawks QB Russell Wilson, however, stung the Bengals with a 44-yard TD pass to WR Tyler Lockett on the first play of the fourth quarter for what ultimately were the game's winning points.

SCORE BY PERIODS	1	2	3	4	OT	PTS.
CincinnatiSeattle		14 14	0	3 7	=	20 21
TEAM — SCORING PLAY					QTF	RLEFT
Cin. — R.Bullock 38 field goal Sea. — C.Carson 1 run (J.Myers kic Cin. — J.Ross 33 pass from A.Daltc Sea. — C.Carson 10 pass from R.W Cin. — J.Ross 55 pass from A.Daltc Sea. — T.Lockett 44 pass from R.W Cin. — R.Bullock 27 field goal	k) on (R.Bu ilson (J. on (R.Bu Ison (J.	ıllock kick) Myers kick ıllock kick) Myers kick))			2-6:36 2-5:12 2-0:52 2-0:07 4-14:53
Missed FGs: R.Bullock (45WL).	Atten	dance:	68.710. °	Γime: ℑ	3:12.	

TEAM STATISTICS	CIN.	SEA.
First downs	22	12
Third down conversions-attempts	6-15	4-12
Total net yards	429	232
Net yards rushing	34	72
Net yards passing	395	160
Pass attempts-completions-interceptions	51-35-0	20-14-0
Sacks against-yards lost	5-23	4-35
Punts-average		8-47.0
Punt returns-yards	4-34	0-0
Kickoff returns-yards	0-0	1-21
Penalties-yards	7-57	8-55
Fumbles-lost		1-1
Time of possession	35:50	24:10

RUSHING												
CIN.	ATT	YDS	LG	TD	SEA.	ATT	YDS	LG	TD			
G.Bernard	7	21	11	0	C.Carson	15	46	21	1			
J.Mixon	6	10	6	0	R.Penny	6	18	5	0			
T.Boyd TOTALS	1	3	3	0	R.Wilson	4	8	5	0			
TOTÁLS	14	34	11	0	TOTALS	25	72	21	1			
				PAS	SING							

TOTALS	14	34	11	0	TOTALS	25	72	21	1				
				PAS	SING								
CIN.	ATT	CMP	YDS	TD-I	SEA.	ATT	CMP	YDS	TD-I				
A.Dalton TOTALS	51 51	35 35	418 418	2-0 2-0	R.Wilson TOTALS	20 20	14 14	195 195	2-0 2-0				
RECEIVING													
CIN.	NO	YDS	LG	TD	SEA.	NO	YDS	LG	TD				
T.Boyd	8	60	14	0	C.Carson	6	34	11	1				
J.Ross	7	158	55t	2	D.Metcalf	4	89	42	0				
T.Eifert	5	27	7	0	N.Vannett	2	16	11	0				
C.Uzomah	4	66	36	0	T.Lockett	1	44	44t	1				
A.Erickson	4	28	13	0									
D.Willis	3	30	17	0									
G.Bernard	2	42	35	0									
J.Mixon	2	7	10	0									

DEFENSE

TOTALS

55

418

35

TOTALS

Cincinnati (press box stats) — ST-AT-TT: S.Hubbard 6-4-10, C.Dunlap 4-3-7, N.Vigil 2-5-7, D.Kirkpatrick 5-0-5, J.Bates 2-3-5, S.Williams 2-2-4, P.Brown 1-3-4, G.Atkins 0-2-2, C.Fejedelem 1-0-1, W.Jackson 1-0-1, A.Billings 0-1-1, R.Glasgow 0-1-1, C.Lawson 0-1-1, G.Pratt 0-1-1, B.Webb 0-1-1, K.Wynn 0-1-1. **SKS.-YDS.:** S.Hubbard 2-16, C.Dunlap 1-10, D.Kirkpatrick 1-9. INT.-YDS.: None. PD: None. FF: P.Brown. FR-YDS.: D.Kirkpatrick

Seattle (press box stats) — **ST-AT-TT:** T.Flowers 9-1-10, B.Wagner 7-1-8, M.Kendricks 5-2-7, Q.Jefferson 2-4-6, K.Wright 2-3-5, B.McDougald 4-0-4, Shaqui.Griffin 3-0-3, T.Thompson 1-2-3, B.Mone 0-3-3, U.Amadi 2-0-2, P.Ford 2-0-2, B.Jackson 2-0-2, J.Clowney 1-1-2, R.Green 1-1-2, A.Woods 1-1-2, SKS.-YDS.: Q.Jefferson 2-14, J.Clowney 1-2, R.Green 1-0. INT.-YDS.: None. PD: Q.Jefferson 2, J.Clowney 1, T.Flowers 1, Shaqui.Griffin 1, M.Kendricks 1. FF: R.Green 1, B.McDougald 1. FR-YDS.: A.Woods 1-5, T.Flowers 1-0.

WEEK 2, GAME 2

San Francisco 49ers 41, Cincinnati Bengals 17 Sunday, Sept. 15, 2019 at Paul Brown Stadium

The game started poorly right away for Cincinnati — a penalty erased a kickoff return, followed by a sack, then by a fumble on QB-RB exchange for no gain, then a failed thirddown conversion attempt, and then a punt that barely made it to midfield. And, largely, the game was all downhill from there for the Bengals. The 49ers scored TDs on three of their first four drives to jump out to a 21-7 first-half lead and never looked back. San Francisco beat the Cincinnati soundly on both sides of the ball, outgaining the Bengals in total net yards 572-316, including 259-25 rushing. There were some individual positives for Cincinnati, as WR Tyler Boyd had 10 catches for 122 yards, and WR John Ross III had four catches for 112 yards and a TD. The 49ers improved to 2-0. The Bengals fell to 0-2.

		•	_	•		•	
San Francisco		14	10	10	7	_	41
Cincinnati		7	3	0	7	_	17
TEAM — SCO	RING PLAY					QTF	RLEFT
S.F. — M.Goodw	in 38 pass from J	J.Garoppol	o (R.Gou	ld kick)			1-11:21
Cin. — T.Eifert 1	pass from A.Dalt	on (R.Bullo	ock kick)				1-6:43
S.F. — R.Mostert							
S.F. — J.Wilson 2	2 run (R.Gould ki	ck)					2-10:09
Cin. — R.Bullock							
S.F. — R.Gould 3							
S.F. — D.Samuel							
S.F. — R.Gould 3	38 field goal						3-4:34
S.F. — J.Wilson 4	l run (R.Gould ki	ck)					4-14:56
Cin. — J.Ross 66	pass from A.Da	lton (R.Bull	lock kick)				4-0:45
Missed FGs: F	R.Gould (39WR),	R.Bullock	(52WL). A	Attenda	ance: {	50,666.	

Time: 2:59.

SCORE BY PERIODS

First downs	14
Third down conversions-attempts5-9	8-17
Total net yards571	316
I Net vards rushing	25
Net yards passing312	291
Pass attempts-completions-interceptions	42-26-1
Sacks against-yards lost0-0	4-20
Punts-average2-37.5	5-45.2
Punt returns-yards2-4	0-0
Kickoff returns-vards 1-13	5-114
Penalties-yards 9-75	7-60
Fumbles-lost0-0	1-0
Time of possession	27:41

RUSHING													
S.F.	ATT	YDS	LG	TD	CIN.	ATT	YDS	LG	TD				
M.Breida	12	121	34	0	J.Mixon	11	17	9	0				
R.Mostert	13	83	20	0	G.Bernard	6	6	5 2	0				
J.Wilson	10	34	14	2	A.Dalton	2	2	2	0				
J.Garoppolo	4	8	9	0									
D.Samuel	2	/	5 6	0									
K.Juszczyk TOTALS	42	6 259	о 34	0	TOTALS	19	25	9	0				
1017120		200	•										
PASSING													
S.F.	ATT	CMP	YDS	TD-I	CIN.	ATT	CMP	YDS	TD-I				
J.Garoppolo	25	17	296	3-1	A.Dalton	42	26	311	2-1				
D.Pettis	_1	.1	16	0-0									
TOTALS	26	18	312	3-1	TOTALS	42	26	311	2-1				
			F	RECE	EIVING								
S.F.	NO	YDS	LG	TD	CIN.	NO	YDS	LG	TD				
D.Samuel	5	86	39	1	T.Boyd	10	122	47	0				
M.Goodwin	3	77	38t	1	J.Ross	4	112	66t	1				
R.Mostert	3	68	39t	1	J.Mixon	3	10	7	0				
G.Kittle	3	54	36	0	T.Eifert	3 2	9	8	1				
M.Breida	1	11	11	0	D.Sample	2	25	21	0				
R.James	1	7	7	0	A.Erickson	1	14	14	0				
K.Juszczyk	1	5	5	0	G.Bernard	1	/	7	0				

TOTALS DEFENSE

D.Willis

A.Tate

Õ

3

312 39t

18

0

0 2

6 6

6 6

26 311 66t

San Francisco (press box stats) — ST-AT-TT: F.Warner 4-3-7, K.Williams 3-4-7, K.Alexander 3-3-6, R.Blair 4-1-5, A.Witherspoon 3-2-5, J.Tartt 2-3-5, T.Moore 2-2-4, R.Sherman 2-2-4, A.Armstead 2-1-3, D.Reed 2-1-3, S.Thomas 2-1-3, D.Greenlaw 1-2-3, S.Day 1-1-2, D.Buckner 1-0-1, A.Al-Shaair 0-1-1, D.Ford 0-1-1. SKS.-YDS.: A.Armstead 1-8, D.Buckner 1-6, R.Blair 1-5, S.Thomas 1-1. INT.-YDS.: K.Alexander 1-0. PD: K.Alexander 3, D.Reed 2, A.Witherspoon 2, J.Taylor 1. FF: None. FR-YDS.: None.

Cincinnati (press box stats) — ST-AT-TT: P.Brown 4-10-14, J.Bates 8-3-11, S.Williams 8-1-9, D.Kirkpatrick 5-1-6, C.Dunlap 2-4-6, S.Hubbard 2-3-5, G.Atkins 1-4-5, A.Billings 1-1-2, J.Tupou 0-2-2, N.Vigil 0-2-2, R.Glasgow 1-0-1, B.Webb 1-0-1, D.Phillips 1-0-1, B.Wilson 1-0-1, W.Jackson 0-1-1, C.Lawson, 0-1-1, K.Wynn 0-1-1. **SKS.-YDS.:** None. INT.-YDS.: W.Jackson 1-19. PD: D.Kirkpatrick 1, W.Jackson 1. FF: None. FR-YDS.: None.

K Bourne

TOTALS

195 44t

WEEK 3, GAME 3

Buffalo Bills 21, Cincinnati Bengals 17 Sunday, Sept. 22, 2019 at New Era Field

Cincinnati's offense stalled for nearly the entirety of the first two quarters en route to a 14-0 halftime deficit, and the early ineffectiveness ultimately doomed the Bengals' late efforts for a comeback win against an undefeated Buffalo team in a stadium packed with rowdy Bills fans. The Bengals, who failed to produce a first down until the two-minute warning of the first half, had just 76 total net yards at intermission. Still, when they kickstarted their offense in the second half, the Bengals scored 17 unanswered points to take a 17-14 lead with just under five minutes left. The Bills, however, responded with a late seven-play, 78-yard drive, which was highlighted by a 49-yard pass from QB Josh Allen to TE Dawson Knox in which Knox stiff-armed and bulldozed his way deep into Bengals territory, and ended in a one-yard TD run by RB Frank Gore. QB Andy Dalton drove the Bengals 42 yards to the Bills' 28-yard line with 20 seconds left, but his next pass bounced off the outstretched hand of WR Auden Tate and was intercepted by Buffalo CB Tre'Davious White to seal the Bills' win. The Bengals fell to 0-3, while the Bills

improved to 3-0.						
SCORE BY PERIODS	1	2	3	4	ОТ	PTS.
Cincinnati Buffalo		0 6	7 0	10 7	=	17 21
TEAM — SCORING PLAY					QTI	RLEFT
Buff. — D.Knox 1 pass from J.Allen (J. Buff. — S.Hauschka 34 field goal	(R.Bu	ıllock kick)				2-10:29 2-2:11 3-5:50 4-12:27 4-4:54
TEAM STATISTICS				C	IN.	BUFF.

TEAM STATISTICS CIN.	BUFF.
First downs	25
Third down conversions-attempts	5-13
Total net yards	416
Net yards rushing	175
Net yards passing	241
Pass attempts-completions-interceptions	36-23-1
Sacks against-yards lost	1-2
Punts-average 6-40.5	5-34.6
Punt returns-yards2-8	3-4
Kickoff returns-yards2-37	1-23
Penalties-yards	7-55
Fumbles-lost 2-2	3-1
Time of possession	36:54

	RUSHING													
CIN.	ATT	YDS	LG	TD	BUFF.	ATT	YDS	LG	TD					
J.Mixon	15	60	14	0	F.Gore	14	76	22	1					
G.Bernard	3	5	4	0	J.Allen	9	46	11	0					
A.Dalton	1	1	1t	1	T.Yeldon	8	30	10	0					
					I.McKenzie	3	10	8	0					
					D.Knox	1	9	9	0					
					J.Brown	1	4	4	0					
TOTALS	19	66	14	1	TOTALS	36	175	22	1					
				DAS	SING									

CIN.	ATT	CMP	YDS	TD-I	BUFF.	ATT	CMP	YDS	TD-I				
A.Dalton	36	20	250	1-2	J.Allen	36	23	243	1-1				
TOTALS	36	20	250	1-2	TOTALS	36	23	243	1-1				
RECEIVING													
CIN.	NO	YDS	LG	TD	BUFF.	NO	YDS	LG	TD				
A.Tate	6	88	32	0	C.Beasley	8	48	10	0				
T.Boyd	6	67	26	0	J.Brown *	4	51	27	0				
J.Mixon	2	34	33	1	D.Knox	3	67	49	1				
J.Ross	2	22	15	0	Z.Jones	2	33	23	0				
G.Bernard	2	7	5	0	T.Yeldon	2	19	12	0				
T.Eifert	1	18	18	0	F.Gore	2	13	13	0				
A.Erickson	1	13	13	0	I.McKenzie T.Sweeney	1	9	9	0				
TOTALS	20	249	33	1	TOTALS	23	243	49	1				

DEFENSE

Cincinnati (press box stats) — ST-AT-TT: S.Williams 6-3-9, J.Bates 6-2-8, S.Hubbard 5-2-7, D.Kirkpatrick 5-1-6, G.Atkins 4-2-6, A.Billings 3-2-5, N.Vigil 3-2-5, P.Brown 4-0-4, T.McRae 4-0-4, A.Brown 2-1-3, W.Jackson 2-1-3, C.Dunlap 2-0-2, C.Fejedelem 2-0-2, L.Reynolds 1-0-1, J.Tupou 1-0-1, B.Wilson 1-0-1, G.Pratt 0-1-1. SKS.-YDS.: G.Atkins 1-2. INT.-YDS.: D.Phillips 1-27. PD: W.Jackson 1, D.Kirkpatrick 1, D.Phillips 1. FF: S.Hubbard 1, B.Wilson 1. FR-YDS.: P.Brown 1-0.

Buffalo (press box stats) — ST-AT-TT: J. Poyer 9-1-10, M. Milano 5-0-5, M. Hyde 4-1-5, S. Neal 4-0-4, J. Phillips 3-0-3, T. Edmunds 2-1-3, K. Johnson 2-1-3, L. Alexander 2-0-2, L. Wallace 2-0-2, T. White 2-0-2, S. Lawson 1-0-1, S. Lotulelei 1-0-1, E. Oliver 1-0-1. SKS-YDS.: J. Phillips 1-8, K. Johnson 1-2. INT.-YDS.: T. White 2-1, PD: L. Alexander 2, M. S. C T.White 2, T.Edmunds 1, J.Hughes 1, T.Murphy 1. FF: M.Hyde 1. FR-YDS.: M.Milano 1-0, J.Poyer 1-0.

WEEK 4, GAME 4

Pittsburgh Steelers 27, Cincinnati Bengals 3 Monday night, Sept. 30, 2019 at Heinz Field

A FG by K Randy Bullock gave Cincinnati a 3-0 lead after one quarter of the 100th meeting between the Bengals and Steelers, but Pittsburgh scored 27 unanswered points in the final three quarters and cruised to a dominant 27-3 win on Monday Night Football. Both teams entered the matchup 0-3, and the Steelers were without QB Ben Roethlisberger (Reserve/Injured; elbow) for the first time in a game against the Bengals since 2003. But Roethlisberger's replacement, QB Mason Rudolph, filled in admirably, completing 24 of 28 passes for 229 yards, two TDs and no INTs (124.6 passer rating). His top two targets were RBs James Conner and Jaylen Samuels, who combined for 16 catches for 140 yards and one TD receiving. Samuels also added another TD rushing. Bengals QB Andy Dalton was sacked eight times, the most in his nine-year career, and Cincinnati's offense gained just 175 total net yards. It was the eighth straight win in the series for the Steelers, who improved to 1-3. The Bengals fell to 0-4.

SCC	RE BY PERIODS	1	2	3	4	OT	PTS.
	nnatiurgh		0 10	0 14	0 3	=	3 27
TEA	M — SCORING PLAY					QTF	RLEFT
Pitt. Pitt. Pitt. Pitt. Pitt.	R.Bullock 28 field goal J.Conner 21 pass from M.R C.Boswell 29 field goal J.Samuels 2 run (C.Boswell D.Johnson 43 pass from M. C.Boswell 49 field goal sed FGs: None. Attenda	udolph (0 kick) Rudolph	C.Boswell (C.Boswe	kick)			2-10:32 2-0:58 3-10:36 3-9:24
TEA	M STATISTICS				CII	٧.	PITT.

TEAM STATISTICS	CIN.	PITT.
First downs	16	20
Third down conversions-attempts	4-14	3-9
Total net yards	175	326
Net yards rushing	73	66
Net yards passing	102	260
Pass attempts-completions-interceptions	37-21-1	31-27-0
Sacks against-yards lost	8-69	0-0
Punts-average		2-49.5
Punt returns-yards	0-0	0-0
Kickoff returns-yards	2-44	0-0
Penalties-yards		4-37
Fumbles-lost	2-1	1-1
Time of possession	30:14	29:46
BUCHING		

				RUS	HING				
CIN.	ATT	YDS	LG	TD	PITT.	ATT	YDS	LG	TD
J.Mixon	15	62	15	0	J.Conner	10	42	21	0
A.Dalton	3	8	4	0	J.Samuels	10	26	13	1
G.Bernard	1	3	3	0	B.Snell	2	1	1	0
					M.Rudolph	3	-3	-1	0
TOTALS	19	73	15	0	TOTALS	25	66	21	1
				DAS	SING				

					FAU	01140				
	CIN.	ATT	CMP	YDS	TD-I	PITT.	ATT	CMP	YDS	TD-I
	A.Dalton	37	21	171	0-1	M.Rudolph J.Samuels	28 3	24 3	229 31	2-0 0-0
	TOTALS	37	21	171	0-1	TOTALS	31	27	260	2-0
	CIN.	NO	YDS	LG	TD	PITT.	NO	YDS	LG	TD
-	A.Tate	4	50	23	0	J.Conner	8	83	21t	1
-	G.Bernard	4	16	11	0	J.Samuels	8	57	14	0
	J.Mixon	4	1	3	0	D.Johnson	6	77	43t	1
	J.Ross	3	36	14	0	J.Smith-Schuster	3	15	9	0
	T David	2	22	4 -	^	NI \ / 11	^	20	17	^

N.Vannett T.Boyd 28 T.Eifert 27 14 0 8 8 0 D Willis 21 171 23 n **TOTALS TOTALS** 27 260 43t 2

Cincinnati (press box stats) — ST-AT-TT: N.Vigil 8-3-11, S.Williams 5-4-9, P.Brown 5-2-7, D.Kirkpatrick 5-1-6, J.Bates 4-2-6, S.Hubbard 2-3-5, B.Wilson 3-0-3, A.Billings 2-1-3, B.Webb 2-0-2, G.Pratt 1-1-2, L.Reynolds 1-1-2, G.Atkins 0-2-2, W.Jackson 0-2-2, J.Tupou 1-0-1, R.Wren 1-0-1. SKS.-YDS.: None. INT.-YDS.: None. PD: None. FF: N.Vigil 1. FR-YDS.: J.Bates 1-0.

DEFENSE

Pittsburgh (press box stats) — ST-AT-TT: M.Barron 8-3-11, D.Bush 6-3-9, B.Dupree 5-1-6, C.Heyward 4-2-6, M.Hilton 4-1-5, M.Fitzpatrick 2-2-4, Te.Edmunds 1-3-4, J.Haden 3-0-3, J.Hargrave 2-1-3, S.Nelson 2-1-3, C.Sutton 1-1-2, T.Watt 1-1-2, T.Alualu 1-0-1, J.Elliott 1-0-1, S.Tuitt 1-0-1, O.Adeniyi 0-1-1. **SKS.-YDS.**: C.Heyward 2.5-23, T.Watt 1.5-9, B.Dupree 1-11, D.Bush 1-9, J.Hargrave 1-9, T.Alualu 1-8. **INT.-YDS.**: M.Barron 1-0. PD: M.Hilton 2, M.Barron 1, D.Bush 1, J.Haden 1, C.Sutton 1. FF: B.Dupree 1, C.Heyward 1. FR-YDS.: T.Watt 1-0.

WEEK 5, GAME 5

Arizona Cardinals 26, Cincinnati Bengals 23 Sunday, Oct. 6, 2019 at Paul Brown Stadium

Behind 23-9 midway through the fourth quarter, the Bengals rallied to tie the game on a 42-yard TD pass from QB Andy Dalton to WR Tyler Boyd with 1:41 remaining. But Cardinals rookie QB and No. 1 overall draft pick Kyler Murray led Arizona on a six-play, 62yard drive that ended with a Zane Gonzalez FG as time expired, and Arizona escaped Paul Brown Stadium with a 26-23 win. Despite allowing 514 total yards, including 266 rushing yards and a 7.0-yard rushing average, the Bengals' defense was stout in the red zone, keeping the game close by allowing the Cardinals just one TD on six trips inside the 20. Despite not having two of his top three receivers — John Ross III and A.J. Green, both out due to injury - Dalton completed 71.1 percent of his passes (27 of 38) and leaned heavily on Boyd, who totaled 10 receptions for 123 yards and a TD. The Bengals fell to 0-5, while Arizona improved to 1-3-1.

SCO	ORE BY PERIODS	1	2	3	4	OT	PTS.
	nannati		6 3	0 3	13 14	=	26 23
TE	AM — SCORING PLAY					QTF	RLEFT
Cin. Ariz. Ariz. Cin. Ariz. Cin. Ariz. Cin. Cin. Ariz.	R. Bullock 23 field goal	ez kicl R.Bull	k)ock kick)				1-3:40 2-5:09 2-3:27 2-0:00 3-8:34 4-13:25 4-7:13 4-4:08 4-2:00
Mis	sed FGs: Z.Gonzalez (37WR).	Atte	endance	± 46,012	2. Time	3:03.	

TEAM STATISTICS A	RIZ.	CIN.
First downs	. 26	21
Third down conversions-attempts	3-13	5-12
Total net yards	514	370
Net yards rushing		108
Net yards passing	248	262
Pass attempts-completions-interceptions	20-0	38-27-0
Sacks against-yards lost	. 1-5	1-0
Punts-average 3-	50.0	3-49.0
Punt returns-yards	2-24	2-9
Kickoff returns-yards	2-52	3-97
Penalties-yards	2-96	7-60
Fumbles-lost	0-0	1-0
Time of possession	1:03	28:57
BUGUNA		

	RUSHING												
ARIZ.	ATT	YDS	LG	TD	CIN.	ATT	YDS	LG	TD				
K.Murray	10	93	24	1	J.Mixon	19	93	18	0				
D.Johnson	17	91	17	0	G.Bernard	2	10	9	0				
C.Edmonds	8	68	37t	1	A.Dalton	2	5	5	0				
A.Isabella	2	11	6	0									
K.Johnson	1	3	3	0									
TOTALS	38	266	37t	2	TOTALS	23	108	18	0				
PASSING													

CMD VDC

ARIZ.	AII	CMP	YDS	ID-I	CIN.	AII	CMP	YDS	ID-I				
K.Murray TOTALS	32 32	20 20	253 253	0-0 0-0	A.Dalton TOTALS	38 38	27 27	262 262	2-0 2-0				
TOTALO	02	20						202	20				
RECEIVING													
ARIZ.	NO	YDS	LG	TD	CIN.	NO	YDS	LG	TD				
L.Fitzgerald	6	58	17	0	T.Boyd	10	123	42t	1				
D.Johnson	3	65	24	0	D.Willis	4	38	12	0				
K.Johnson	3	22	9	0	A.Tate	3	26	15	1				
C.Edmonds	3	18	8	0	G.Bernard	3	16	7	0				
P.Cooper	2	33	28	0	C.Uzomah	2	16	8	0				
C.Clay	1	27	27	0	T.Eifert	2	14	7	0				
T.Sherfield	1	23	23	0	J.Mixon	1	16	16	0				
M.Williams	1	7	7	0	A.Erickson	1	7	7	0				
					S.Morgan	1	6	6	0				
TOTALS	20	253	28	0	TOTALS	27	262	42	2				

DEFENSE

Arizona (press box stats) — ST-AT-TT: B.Murphy 8-1-9, J.Thompson 5-3-8, J.Bullard 5-2-7, J.Hicks 3-3-6, H.Reddick 2-4-6, T.Brock 4-0-4, B.Baker 2-2-4, Cha.Jones 1-3-4, K.Peterson 2-1-3, D.Thompson 2-1-3, C.Marsh 1-1-2, C.Peters 1-1-2, Z.Kerr 1-0-1, R.Gunter 0-1-1, B.Reed 0-1-1. SKS.-YDS.: Cha.Jones 1-0. INT.-YDS.: None. PD: J.Hicks 1, B.Murphy 1, H.Reddick 1. FF: None. FR-YDS.: None.

Cincinnati (press box stats) — ST-AT-TT: S.Williams 11-2-13, N.Vigil 6-7-13, D.Kirkpatrick 6-2-8, J.Bates 3-3-6, P.Brown 2-4-6, S.Hubbard 2-3-5, C.Dunlap 2-2-4, G.Atkins 1-3-4, R.Glasgow 0-4-4, B.Webb 2-0-2, W.Jackson 1-1-2, C.Lawson 1-1-2, A.Billings 1-0-1, A.Brown 1-0-1, C.Fejedelem 1-0-1, G.Pratt 1-0-1. SKS.-YDS.: S.Hubbard 1-5. INT.-YDS.: None. PD: D.Kirkpatrick 2. B.Webb 2. FF: None. FR-YDS.: None. 1-5. INT.-YDS.: None. PD: D.Kirkpatrick 2, B.Webb 2. FF: None. FR-YDS.: None.

WEEK 6, GAME 6

Baltimore Ravens 23, Cincinnati Bengals 17 Sunday, Oct. 13, 2019 at M&T Bank Stadium

Cincinnati raced to literally the fastest start in team history when S Brandon Wilson took the opening kickoff 92 yards for a score, becoming the first Bengal ever to begin a game returning a kickoff for a TD. But the Ravens answered, scoring on their first three possessions to take a 17-7 lead, and they never looked back. Baltimore, which amassed 497 total yards, leaned heavily on a ground attack that gained 269 yards on 43 rushes and earned a 19-minute edge in time of possession (39:42 to 20:18). The Ravens were led by QB Lamar Jackson, whose 152 rushing yards were the third-most ever in a game by a QB. Cincinnati's rushing offense, on the other hand, struggled to find traction and totaled just 33 yards on 14 attempts. But the game was kept close, and the visiting Reported guild to yards on 14 attempts. But the game was kept close, and the visiting Bengals pulled to within six with 1:28 remaining when QB Andy Dalton capped a 12-play, 48-yard drive with his 21st career TD (a Bengals QB record). Wilson recovered the ensuing onside kick attempt, but it was ruled that the kick did not travel the required 10 yards, and the Ravens were able to run out the clock. Cincinnati fell to 0-6, while Baltimore improved to 4-2.

SCORE BY BEBIODS

KE DI PEKIUDO			3	4	UI	FIO.
nnati	7	3		7	_	17
nore	. 14	3	3	3	_	23
M — SCORING PLAY					QTF	RLEFT
- B.Wilson 92 kickoff return (R.E	Bulloc	k kick)				1-14:48
 L.Jackson 21 run (J.Tucker kie 	ck)					1-11:28
 M.Ingram 1 run (J.Tucker kick))					1-4:01
J.Tucker 40 field goal	, 					2-14:48
 R.Bullock 22 field goal 						2-0:36
J.Tucker 49 field goal						3-0:02
J.Tucker 21 field goal						4-3:46
sed FGs: None. Attendand	:e: 7	0,051. Tin	ne: 3:12) 		
	Inati	nati	nati	nati	nati	nati

TEAM STATISTICS	CIN.	BALT.
First downs	18	26
Third down conversions-attempts		9-15
Total net yards	250	497
Net yards rushing	33	269
Net yards passing	217	228
Pass attempts-completions-interceptions	39-21-1	33-21-0
Sacks against-yards lost	2-18	1-8
Punts-average	5-40.2	2-42.0
Punt returns-yards	0-0	1-8
Kickoff returns-yards	3-142	0-0
Penalties-yards	4-20	10-81
Fumbles-lost	0-0	1-1
Time of possession	20:18	39:42

RUSHING

CIN.	ATT	YDS	LG	TD	BALT.	ATT	YDS	LG	TD
A.Erickson	1	17	17	0	L.Jackson	19	152	36	1
J.Mixon	8	10	3	0	M.Ingram	13	52	12	1
G.Bernard	4	4		0	G.Edwards	6	34	25	0
A.Dalton	. 1	2	2t	1	J.Hill	5	31	12	0
TOTALS	14	33	17	1	TOTALS	43	269	36	2
				PAS	SING				
CIN.	ATT	CMP	YDS	TD-I	BALT.	ATT	CMP	YDS	TD-I
A.Dalton	39	21	235	0-1	L.Jackson	33	21	236	0-0
TOTALS	39	21	235	0-1	TOTALS	33	21	236	0-0
			ı	RECE	IVING				
CIN.	NO	YDS	LG	TD	BALT.	NO	YDS	LG	TD
A.Tate	5	91	29	0	M.Andrews	6	99	39	0
A.Erickson	4	47	21	0	W.Snead	3 2 2 2 2	18	10	0
T.Boyd	3 2 2 2	10	5	0	M.Boykin	2	28	18	
J.Mixon	2	29	23	0	S.Roberts	2	23	16	0
C.Uzomah	2	26	22	0	M.Ingram	2	22	11	0
G.Bernard	2	20	14	0	N.Boyle	2	18	9	
T.Eifert D.Sample	1	13 -1	7 -1	0	C.Moore P.Ricard	2	18 6	13 6	0
D.Sample	- 1	-1	-1	U	H.Hurst	1	4	4	0
TOTALS	21	235	29	0	TOTALS	21	236	39	0
				DEF	ENSE				

Cincinnati (press box stats) — **ST-AT-TT**: N.Vigil 9-4-13, J.Bates 6-2-8, P.Brown 4-2-6, S.Williams 4-2-6, S.Hubbard 4-1-5, G.Pratt 4-1-5, B.Wilson 4-0-4, J.Tupou 2-2-4, C.Fejedelem 3-0-3, C.Lawson 3-0-3, W.Jackson 2-1-3, T.McRae 2-0-2, T.McTyer 2-0-2, D.Kirkpatrick 1-1-2, B.Webb 1-1-2, A.Billings 1-0-1, A.Brown 1-0-1, R.Wren 1-0-1. **SKS**-YDS.: C.Lawson 1-8. INT.-YDS.: None. PD: J.Bates 1, L.Reynolds 1, N.Vigil 1. FF: B.Wilson 1. FR-YDS.: N.Vigil 1-7.

Baltimore (press box stats) — **ST-AT-TT**: M.Canady 10-0-10, B.Carr 3-0-3, C.Clark 3-0-3, P.McPhee 3-0-3, J.Bynes 2-1-3, E.Thomas 2-0-2, L.Fort 1-1-2, J.Ward 1-1-2, C.Wormley 1-1-2, J.Bethel 1-0-1, T.Bowser 1-0-1, E.Elliott 1-0-1, M.Humphrey 1-0-1, M.Judon 1-0-1, A.Levine 1-0-1, M.Pierce 1-0-1, Z.Sieler 1-0-1, B.Williams 1-0-1. SKS.-YDS.: T.Bowser 1-9, M.Judon 1-9, INT.-YDS.: M.Humphrey 1-14. PD: M.Humphrey 2, J.Bynes 1, M.Canady 1, D.Elliott 1, J.Ferguson 1, L.Fort 1, P.Ricard 1. FF: None. FR-YDS.: None.

CMD VDC

WEEK 7, GAME 7

Jacksonville Jaguars 27, Cincinnati Bengals 17 Sunday, Oct. 20, 2019 at Paul Brown Stadium

Cincinnati led 7-6 at halftime and 10-9 after three quarters, but the visiting Jaguars scored 18 fourth-quarter points to depart Paul Brown Stadium with a win, leaving the Bengals still in search of their first victory. The Jaguars gained 460 net yards, including 216 rushing, but Cincinnati's defense proved stout in the red zone and held Jacksonville to just one TD on six trips inside the 20. Bengals QB Andy Dalton threw three fourth-quarter INTs, including one in the red zone and another that was returned for a TD. The Bengals' offense struggled to find traction in the ground game, as HBs Giovani Bernard and Joe Mixon were held to a combined two yards on 14 carries, and the Jaguars had nearly a 17-minute advantage in time of possession (38:17 to 21:43). Jacksonville improved to 3-4, while Cincinnati fell to 0-7.

SCC	DRE BY PERIODS	1	2	3	4	OT	PTS.
	sonville		6	3	18	_	27
Cincil	nnati	U	1	3	- 1		17
TEA	M — SCORING PLAY					QTF	RLEFT
Jax.	J.Lambo 21 field goal						. 2-6:30
Cin.	 J.Mixon 2 pass from A.Dalton 	(R.Bul	lock kick)				2-1:25
Jax.	J.Lambo 29 field goal	· •••••					. 2-0:04
Jax.	J.Lambo 37 field goal						3-6:52
Cin.	— R.Bullock 38 field goal						
Jax.	 K.Cole 2 pass from G.Minshev 						
Jax.	 Y.Ngakoue 23 interception retu 						
Jax.	J.Lambo 26 field goal						
Cin.	 A.Dalton 1 run (R.Bullock kick) 	١					4-0:23

Missed FGs: None. Attendance: 42,784. Time: 3:17.

TEAM STATISTICS JAX.	CIN.
First downs	21
Third down conversions-attempts	5-12
Total net yards	291
Net yards rushing	33
Net vards passing	258
Pass attempts-completions-interceptions	43-22-3
Sacks against-yards lost	2-18
Punts-average 6-42.2	6-48.3
Punt returns-yards2-15	1-5
Kickoff returns-yards0-0	3-98
Penalties-yards11-130	6-50
Fumbles-lost1-0	1-1
Time of possession	21:43

	RUSHING												
JAX.	ATT	YDS	LG	TD	CIN.	ATT	YDS	LG	TD				
L.Fournette	29	131	20	0	A.Dalton	4	33	17	1				
G.Minshew	9	48	20	0	J.Mixon	10	2	4	0				
D.Chark	1	20	20	0	G.Bernard	4	0	2	0				
D.Westbrook	2	14	8	0	A.Erickson	2	-2	9	0				
R.Armstead	3	3	6	0									
TOTALS	44	216	20	0	TOTALS	20	33	17	1				
	DASSING												

	FACCING											
JAX.	ATT	CMP	YDS	TD-I	CIN.	ATT	CMP	YDS	TD-I			
G.Minshew TOTALS	32 32		255 255		A.Dalton TOTALS	43 43		276 276				
RECEIVING												

	RECEIVING												
JAX.	NO	YDS	LG	TD	CIN.	NO	YDS	LG	TD				
D.Westbrook	6	103	33	0	A.Erickson	8	137	48	0				
C.Conley	3	83	47	0	T.Boyd	5	55	19	0				
D.Chark (3	53	33	0	A.Taťe	3	65	33	0				
L.Fournette	2	14	10	0	T.Eifert	2	10	6	0				
K.Cole	1	2	2t	1	G.Bernard	2	4	4	0				
					D.Sample	1	3	3	0				
					J.Mixon	1	2	2t	1				
TOTALS	15	255	47	1	TOTALS	22	276	48	1				

DEFENSE

Jacksonville (press box stats) — ST-AT-TT: A.Bouye 6-0-6, J.Wilson 4-1-5, M.Jack 3-2-5, D.Alexander 2-2-4, D.Hayden 3-0-3, T.Bryan 2-1-3, C.Campbell 2-1-3, R.Harrison 2-1-3, T.Herndon 2-1-3, A.Jones 2-0-2, Y.Ngakoue 2-0-2, Q.Williams 2-0-2, M.Dareus 1-0-1. SKS.-YDS.: J.Allen 1-11, A.Jones 1-7. INT.-YDS.: R.Harrison 1-35, Y.Ngakoue 1-23, M.Jack 1-14. PD: R.Harrison 2, T.Herndon 2, M.Jack 2, A.Bouye 1, M.Dareus 1, Y.Ngakoue 1. FF: D.Hayden 1. FR-YDS.: R.Harrison 2, M.Jack 2, A.Bouye 1, M.Dareus 1, Y.Ngakoue 1. FF: D.Hayden 1. FR-YDS.: R.Harrison 8.4.12, N.Vigil 4.5.0

Cincinnati (press box stats) — ST-AT-TT: J.Bates 8-4-12, N.Vigil 4-5-9, S.Williams 7-1-8, G.Atkins 4-2-6, D.Dennard 5-0-5, S.Hubbard 4-1-5, A.Brown 3-2-5, G.Pratt 3-2-5, T.McRae 3-1-4, J.Tupou 0-4-4, B.Webb 2-1-3, P.Brown 0-3-3, B.Wilson 0-2-2, A.Billings 1-0-1, R.Glasgow 0-1-1, R.Wren 0-1-1. SKS.-YDS.: G.Atkins 2-11. INT.-YDS.: None. PD: D.Dennard 2, S.Hubbard 2, B.Webb 2. FF: None. FR-YDS.: None.

WEEK 8, GAME 8

Los Angeles Rams 24, Cincinnati Bengals 10 Sunday, Oct. 27, 2019 at Wembley Stadium (London, England)

The Bengals traveled to London, England, as part of the NFL's International Series, and took on head coach Zac Taylor's former team, the L.A. Rams. The two teams traded scores for much of the first half, before Rams WR Cooper Kupp caught a 65-yard TD on a double-reverse pass that gave L.A. a one-score edge at the break. But while the Bengals' defense managed to hold the Rams to just seven second-half points, the offense struggled after halftime and was held scoreless in the final two periods en route to the defeat. Cincinnati couldn't find an answer for Kupp, whose 220 receiving yards tied for the third-most ever in a game by a Bengals opponent. Bengals QB Andy Dalton tossed his 197th career TD, tying former QB Ken Anderson for most in team history. Then, with :08 remaining and the game out of reach, Dalton connected with WR Auden Tate for what would've been the record-setter, but a replay review overturned the ruling on the field of a catch and nullified the score. Los Angeles improved to 5-3, while Cincinnati fell to 0-8. On Tuesday following the game, Taylor announced that rookie Ryan Finley would take over as the team's starting QB in the Bengals' next game after the bye.

	0	U	U		,			
SCORE BY	PERIODS	;	1	2	3	4	OT	PTS.
Cincinnati Los Angeles				10 14	0 7	0	_	10 24
TEAM — S	CORING P	LAY					QTF	RLEFT
LARams — G.	Zuerlein 23 field	d goal						1-6:41
Cin. $-R$.	Bullock 28 field	goal						2-14:57
LARams — J.f	Reynolds 31 pa	ss from .	J.Goff (G	.Zuerlein	kick)			2-10:43
Cin. — J.I								
LARams — C.								
LARams — T.								
		_	,					

Missed FGs: None. Attendance: 83,720. Time: 3:05.

TEAM STATISTICS	CIN.	LARams
First downs		19
Third down conversions-attempts	6-18	7-13
Total net yards	401	470
Net yards rushing	104	98
Net yards passing	297	372
Pass attempts-completions-interceptions	52-32-0	31-17-0
Sacks against-yards lost		0-0
Punts-average	5-41.6	5-44.4
Punt returns-yards	1-0	0-0
Kickoff returns-yards	0-0	1-14
Penalties-vards	6-40	9-59
Fumbles-lost	0-0	0-0
Time of possession		27:17
BUSHING		

	RUSHING											
CIN.	ATT	YDS	LG	TD	LARams	ATT	YDS	LG	TD			
J.Mixon	17	66	13	0	D.Henderson	11	49	15	0			
G.Bernard	3	31	25	0	T.Gurley	10	44	20	1			
A.Dalton	1	4	4	0	R.Woods	4	6	6	0			
T.Boyd	1	3	3	0	J.Reynolds	1	-1	-1	0			
TOTÁLS	22	104	25	0	TOTALS	26	98	20	1			
	PASSING											
CIN.	ATT	CMP	YDS	TD-I	LARams	ATT	CMP	YDS	TD-I			

A.Dalton TOTALS	52 52	32 32	329 329	1-0 1-0	J.Goff TOTALS	31 31	17 17	372 372	2-0 2-0				
RECEIVING													
CIN.	NO	YDS	LG	TD	LARams	NO	YDS	LG	TD				
A.Erickson	6	97	52	0	C.Kupp	7	220	65t	1				
T.Eifert	6	74	27	0	J.Reynolds	3	73	31t	1				
T.Boyd	6	65	22	0	R.Woods	2	36	31	0				
A.Tate	5	65	27	0	D.Henderson	2	20	14	0				
J.Mixon	4	11	4	1	G.Everett	2	15	11	0				
G.Bernard	2	14	11	0	T.Higbee	1	8	8	0				
C.Uzomah	1	4	4	0	•								
S.Morgan	1	3	3	0									
A.Dalton	1	-4	-4	0									
TOTALS	32	329	52	1	TOTALS	17	372	65t	2				

DEFENSE

Cincinnati (press box stats) — ST-AT-TT: J.Bates 7-0-7, S.Williams 5-1-6, T.McRae 4-1-5, N.Vigil 3-2-5, P.Brown 3-1-4, C.Dunlap 3-0-3, A.Zettel 3-0-3, A.Brown 2-0-2, B.Webb 2-0-2, S.Hubbard 1-1-2, G.Atkins 1-0-1, G.Pratt 1-0-1, R.Wren 1-0-1. SKS.-YDS.: None. INT.-YDS.: None. PD: J.Bates 1, C.Dunlap 1, W.Jackson 1, T.McRae 1, N.Vigil 1, S.Williams 1. FF: None. FR-YDS.: None.

Los Angeles Rams (press box stats) — ST-AT-TT: T.Rapp 9-3-12, C.Littleton 4-4-8, J.Ramsey 6-1-7, M.Christian 6-0-6, E.Weddle 6-0-6, M.Brockers 4-1-5, D.Fowler 3-1-4, A.Donald 3-0-3, T.Hill 3-0-3, S.Ebukam 2-1-3, D.Williams 2-0-2, O.Okoronkwo 1-1-2, M.Fox 1-0-1, S.Joseph 1-0-1, N.Robey 1-0-1. SKS.-YDS.: D.Fowler 1.5-13.5, O.Okoronkwo 1.5-8, A.Donald 1-3, M.Brockers 0.5-4.5, C.Littleton 0.5-3. INT.-YDS.: None. PD: N.Robey 2, M.Christian 1, S.Ebukam 1, T.Hill 1, T.Rapp 1. FF: None. FR-YDS.: None.

COORE BY REDIONS

BALT.

WEEK 10, GAME 9

Baltimore Ravens 49, Cincinnati Bengals 13 Sunday, Nov. 10, 2019 at Paul Brown Stadium

The Ravens scored TDs on five of their first six possessions and cruised to an easy 49-13 win at Paul Brown Stadium. Rookie QB Ryan Finley made his first career start, replacing longtime starter Andy Dalton, who was assigned to a reserve role the previous week during the team's bye. Finley played mostly well, passing for 167 yards and a TD against a stout Ravens defense, however he made two costly mistakes — an INT that was returned 89 yards for a TD, and a fumble that was returned 33 yards for a TD. The Ravens were led by second-year QB Lamar Jackson, who became just the third player ever to post a perfect 158.3 passer rating in a game (minimum 15 attempts) against the Bengals (also Oilers QB Chris Chandler in 1995, and Rams QB Kurt Warner in '99). Jackson also impressed with his feet, stunning fans with a 47-yard TD run that featured a highlight-reel spin move. The Bengals fell to 0-9, while the Ravens improved to 7-2.

200	JKE BY PEKIUDS	1	2	3	4	UI	P15.
	nore		14	21	0	_	49
Cinci	nnati	0	10	0	3	_	13
TE	${\sf AM} - {\sf SCORING}$ PLAY					QTF	RLEFT
Balt.	 M.Andrews 2 pass from L. 	Jackson (J	l.Tucker k	(ick)			1-12:18
Balt.	 M.Ingram 1 run (J.Tucker) 	kick)					1-3:54
Cin.	 R.Bullock 42 field goal 						2-13:34
Balt.	 M.Andrews 17 pass from L 	Jackson (J.Tucker	kick)			2-9:28
Balt.	 M.Peters 89 interception re 	eturn (J.Tu	cker kick) [′]			2-3:42
Cin.							
Balt.	 L.Jackson 47 run (J.Tucke 	r kick)					3-8:08
Balt.	 M.Brown 20 pass from L.J 	acksón (J.	Tucker ki	ck)			3-5:13
Balt.	 T.Bowser 33 fumble return 	ı (J.Tucker	kick)				3-2:14
Cin.			······				4-2:29
Mis	sed FGs: None. Attenda	ance: 45	,918. Ti i	me: 2:50).		

TEAM STATISTICS BALT.	CIN.
First downs	21
Third down conversions-attempts 4-6	7-15
Total net yards	307
Net yards rushing	157
Net yards passing	150
Net yards passing	30-16-1
Sacks against-yards lost	2-17
Punts-average	1-53.0
Punt returns-yards1-8	0-0
Kickoff returns-yards1-18	3-95
Penalties-yards	1-5
Fumbles-lost0-0	3-2
Time of possession	36:11

	RUSHING											
BALT.	ATT	YDS	LG	TD	CIN.	ATT	YDS	LG	TD			
L.Jackson	7	65	47t	1	J.Mixon	30	114	15	0			
M.Ingram	9	34	9	1	R.Finley	5	22	16	0			
G.Edwards	4	17	8	0	A.Erickson	1	13	13	0			
J.Hill	3	11	8	0	G.Bernard	4	8	8	0			
R.Griffin	0	9	9	0								
TOTALS	23	136	47t	2	TOTALS	40	157	16	0			
	PASSING											

CIN.

ATT CMP YDS TD-I

ATT CMP YDS TD-I

L.Jackson R.Griffin	17 5	15 3	223 20	3-0 0-1	R.Finley	30	16	167	1-1
TOTALS	22	18	243	3-1	TOTALS	30	16	167	1-1
			R	RECE	IVING				
BALT.	NO	YDS	LG	TD	CIN.	NO	YDS	LG	TD
M.Andrews	6	53	19	2	T.Boyd	6	62	24	0
M.Brown	4	80	49	1	A.Taťe	3	36	15	0
N.Boyle	4	78	35	0	J.Mixon	2	37	23	0
H.Hurst	2	20	14	0	T.Eifert	2	20	14	1
W.Snead	2	12	7	0	S.Morgan	1	9	9	0
					D.Sample	1	3	3	0
					G.Bernard	1	0	0	0
TOTALS	18	243	49	3	TOTALS	16	167	24	1

DEFENSE

Baltimore (press box stats) — **ST-AT-TT**: J.Bynes 2-7-9, C.Clark 5-2-7, B.Williams 1-6-7, M.Judon 6-0-6, M.Peters 5-1-6, M.Humphrey 3-2-5, P.Ricard 3-1-4, C.Wormley 3-1-4, J.Ferguson 2-2-4, B.Carr 3-0-3, P.Onwuasor 2-1-3, J.Smith 2-1-3, L.Fort 1-2-3, B.Jackson 1-1-2, E.Thomas 1-1-2, T.Bowser 0-2-2, Z.Sieler 1-0-1, J.Ward 1-0-1. **SKS.-YDS**.: P.Ricard 1-10, C.Wormley 1-7. **INT.-YDS**.: M.Peters 1-89. **PD**: M.Humphrey 2, T.Bowser 1, B.Carr 1, M.Peters 1, J.Smith 1. **FF**: C.Clark 1, P.Ricard 1. **FR-YDS**.: T.Bowser 1-33, E.Thomas 1-6.

Cincinnati (press box stats) — ST-AT-TT: J.Bates 7-1-8, S.Williams 6-1-7, N.Vigil 1-4-5, P.Brown 3-1-4, G.Pratt 3-1-4, A.Billings 1-2-3, B.Wilson 0-3-3, D.Dennard 1-1-2, C.Dunlap 1-1-2, S.Hubbard 1-1-2, J.Tupou 0-2-2, W.Jackson 1-0-1, B.Webb 1-0-1, G.Atkins 0-1-1, A.Zettel 0-1-1. SKS.-YDS.: N.Vigil 1-0. INT.-YDS.: J.Bates 1-20. PD: J.Bates 1, J.Evans 1, S.Williams 1. FF: None. FR-YDS.: None.

WEEK 11, GAME 10

Oakland Raiders 17, Cincinnati Bengals 10 Sunday, Nov. 17, 2019 at Oakland-Alameda County Coliseum

With the Raiders moving from Oakland to Las Vegas after the 2019 season, the Bengals made perhaps their final trip to the Oakland-Alameda County Coliseum. A TD by Bay-area native Joe Mixon gave the Bengals a 7-0 lead after one quarter, but Oakland outscored Cincinnati 17-3 in the final three periods to earn the win. The Bengals did have two potential game-tying drives late in the fourth quarter, but they turned the ball over on downs and then threw what amounted to a game-sealing INT. Bengals QB Ryan Finley struggled in his first career road start and completed just 41.9 percent of his passes, along with an INT, lost fumble and five sacks. The Bengals fell to 0-10, matching their 1993 season for the worst start in team history. The loss was also their 12th straight dating back to 2018, the longest losing streak in team history. The Raiders improved to 6-4.

	-	-	ık III le		tory. The Raiders II				
SCORE BY	PERIC	DS		1	2 3	4	01	Τ	PTS.
Cincinnati				7	0 3	0	_	_	10
Oakland				0	14 0	3	_	-	17
TEAM — S	CORIN	G PL	AY					QTRI	EFT
				k)					
Oak — F Mc	reau 2 na	ss from	n D Ca	rr (D C	arlson kick)			2	-6:50
Oak — D.Ca	arr 3 run (C) Carls	on kick	() ()				2	-1:37
Cin. — R.Bu	Illock 40 fie	eld goa	l	.,				3	-7:25
Oak. — D.Ca	arlson 20 fi	eld ao	al					4	-9:12
					ndance: 51,921				
TEAM STA		•					CIN.	(OAK.
First downs							16		20
									7-15
									386
Net vards rush	ina						. 173		113
Net yards pass	sing						73		273
Pass attempts-	-completion	ns-inte	rceptic	ns		31	-13-1	29	-25-1
Sacks against-	yards lost						5-42		3-19
								5	-43.2
									1-0
Kickoff returns-	-yards						2-58		0-0
Penalties-yards	S						4-40		7-42
Fumbles-lost							1-1	,	1-1
Time of posses	ssion						24:38		35:22
					HING				
CIN.	ATT	YDS	LG	TD	OAK.	ATT	YDS	LG	TD
J.Mixon	15	86	30	1	J.Jacobs	23	112	21	0
R.Finley	3	47	24	0	A.Ingold	1	3	3	0
G.Bernard	3	30	18	0	D.Carr	5	1	3t	1
T.Boyd	1	10	10	0	J.Richard	2	0	4	0
					D.Washington	2	-1	1	0
TOTALS	22	173	30	1	D.Waller TOTALS	1 34	-2 113	-2 21	0 1
TOTALS	22	1/3	30			34	113	21	- 1
				_	SING				
CIN.	ATT	CMP		TD-I	OAK.	ATT	CMP		TD-I
R.Finley	31	13	115	0-1	D.Carr	29	25	292	1-1
TOTALS	31	13	115	0-1	TOTALS	29	25	292	1-1
					IVING				
CIN.	NO	YDS	LG	TD	OAK.	NO	YDS	LG	TD
A.Tate	4	56	20	0	D.Waller	5	78	32	0
T.Eifert	3 2	21	18	0	H.Renfrow	5 4	66	27	0
C.Uzomah	2 1	5	.3	0	T.Williams	4	82	24	0
J.Mixon		17	17	0	Z.Jones	3	25	13	0
G.Bernard	1	16	16	0	J.Jacobs	3	12	7	0
A.Erickson	1 1	0	0	0	D.Washington	3 3 2 2	14	8	0
T.Boyd	1	0	0	0	F.Moreau		8	6	1
TOTALS	13	115	20	0	J.Richard TOTALS	1 25	7 292	7 32	0 1
TOTALS	13	115	20			25	292	32	- 1
					ENSE				
Cincin	nati (pre	ss bo	x stats	s) — 3	ST-AT-TT: N.Vigil	6-6-12,	D.Deni	nard 4	1-5-9,
S Williams 4-5	-9 I Time	u 5-2-	7 IR	atas 3	-4-7 C. Dunlan 2-4	-6 G Pr	att 2_4_	6 G A	Atkine

Cincinnati (press box stats) — ST-AT-TT: N.Vigil 6-6-12, D.Dennard 4-5-9, S.Williams 4-5-9, J.Tupou 5-2-7, J.Bates 3-4-7, C.Dunlap 2-4-6, G.Pratt 2-4-6, G.Atkins 2-3-5, W.Jackson 3-1-4, S.Hubbard 3-0-3, C.Lawson 2-0-2, B.Webb 2-0-2, A.Billings 1-1-2, H.Nickerson 1-1-2, J.Evans 0-1-1, B.Wilson 0-1-1, R.Wren 0-1-1, SKS.-YDS.: G.Atkins 1.5-10.5, C.Lawson 1-4, C.Dunlap 0.5-4.5. INT.-YDS.: J.Bates 1-4. PD: J.Bates 1. FF: J.Tupou 1. FR-YDS.: N.Vigil 1-6.

Oakland (press box stats) — ST-AT-TT: D.Swearinger 5-2-7, T.Mullen 5-0-5, M.Crosby 4-1-5, E.Harris 4-0-4, C.Riley 4-0-4, T.Whitehead 3-1-4, N.Morrow 3-0-3, J.Mauro 2-1-3, N.Lawson 2-0-2, D.Worley 2-0-2, C.Ferrell 1-0-1, M.Hurst 1-0-1, D.Jordan 1-0-1, J.Hankins 0-1-1. SKS.-YDS.: M.Crosby 4-42, D.Jordan 1-0. INT.-YDS.: T.Mullen 1-0. PD: T.Mullen 2, D.Worley 2, C.Ferrell 1, E.Harris 1, I.Johnson 1, N.Morrow 1, C.Riley 1, T.Whitehead 1. FF: M.Crosby 1. FR-YDS.: M.Hurst 1-0.

WEEK 12, GAME 11

Pittsburgh Steelers 16, Cincinnati Bengals 10 Sunday, Nov. 24, 2019 at Paul Brown Stadium

In the first Bengals-Steelers matchup in 16 years that featured neither Andy Dalton or Ben Roethlisberger, the 32nd-ranked Bengals defense played stout and helped Cincinnati to a 7-3 lead at halftime. In the third quarter, Pittsburgh benched starting QB Mason Rudolph in favor of rookie college free agent Devlin Hodges, who tossed a 79-yard TD to WR James Washington on his third pass attempt. The Bengals and starting QB Ryan Finley couldn't muster an answer, and were held to just three points in the second half. Cincinnati's best scoring opportunity came on a 72-yard drive in the fourth quarter, but that ended when WR Tyler Boyd, who had a game-high 101 receiving yards, lost a fumble on the Steelers' six-yard line. Finley struggled in his third start, completing just 12 of his 26 passes (46 percent) for 192 yards and a TD, while also losing a fumble. On Monday after the game, Bengals head coach Zac Taylor announced that QB Andy Dalton would return to the starting role, after serving as a reserve for three games. Pittsburgh improved to 6-5, while Cincinnati fell to 0-11, the worst start in team history.

SCC	DRE BY PERIODS	1	2	3	4	OT	PTS.
Pittsb	ourgh	0	3	7	6	_	16
Cinci	nnăti	0	7	3	0	_	10
TEA	M — SCORING PLAY					QTF	RLEFT
Pitt.	- C.Boswell 26 field goal						. 2-3:21
Cin.	 T.Boyd 15 pass from R.Finle 	ey (R.Bull	lock kick).				. 2-1:55
Pitt.	 J.Washington 79 pass from 	Ď.Hodge	s (C.Bosw	vell kick).			3-11:10

— C.Boswell 26 field goal4-3:18

Missed FGs: None. Attendance: 47,423. Time: 3:08.

Cin.

TOTALS

TEAM STATISTICS PIT	T. CIN.
First downs	16 11
Third down conversions-attempts5-	16 2-12
Total net yards	38 244
Net yards rushing	
Net yards passing	79 158
Pass attempts-completions-interceptions	3-1 26-12-0
Sacks against-yards lost	24 4-34
Punts-average 7-45	
Punt returns-yards4-	21 4-18
Kickoff returns-yards1-	16 4-94
Penalties-yards10-	77 7-79
Fumbles-lost)-0 4-2
Time of possession	25 25:35
BUGUNA	

				RUS	HING				
PITT.	ATT	YDS	LG	TD	CIN.	ATT	YDS	LG	TD
B.Snell	21	98	21	0	J.Mixon	18	79	14	0
K.Whyte	6	43	21	0	R.Finley	2	8	7	0
Tr.Edmunds	2	7	5	0	G.Bernard	1	-1	-1	0
J.Samuels	2	6	4	0					
M.Rudolph	4	4	3	0					
D.Hodges	3	1	5	0					
TOTAĽS	38	159	21	0	TOTALS	21	86	14	0
				DAG	CINC				

PITT.	ATT	CMP	YDS	TD-I	CIN.	ATT	CMP	YDS	TD-I
M.Rudolph	16	8	85	0-1	R.Finley	26	12	192	1-0
D.Hodges	11	5	118	1-0	TOTALO	00	40	400	4.0
TOTALS	27	13	203	1-1	TOTALS	26	12	192	1-0
			ı	RECE	IVING				
PITT.	NO	YDS	LG	TD	CIN.	NO	YDS	LG	TD
J.Washington	3	98	79t	1	T.Boyd	5	101	47	1
D.Johnson	3	29	14	0	G.Bernard	3	31	14	0
J.Samuels	2	26	11	0	A.Erickson	2	43	30	0
D.Cain	1	35	35	0	A.Tate	1	10	10	0
T.Jones	1	9	9	0	T.Eifert	1	7	7	0
B.Snell	1	5	5	0					
V.McDonald	1	1	1	0					

1 **DEFENSE**

TOTALS

203 79

Pittsburgh (press box stats) — ST-AT-TT: M.Barron 2-4-6, C.Heyward 2-4-6, M.Fitzpatrick 1-5-6, Te.Edmunds 3-2-5, D.Bush 3-1-4, J.Hargrave 2-2-4, M.Hilton 2-1-3, S.Nelson 2-1-3, B.Dupree 2-0-2, J.Haden 2-0-2, T.Watt 2-0-2, A.Chickillo 1-1-2, V.Williams 1-1-2, I.Buggs 0-1-1, C.Sutton 0-1-1, SKS.-YDS.: M.Barron 1-9, T.Watt 1-9, B.Dupree 1-8, C.Heyward 1-8. INT.-YDS.: None. PD: J.Haden 3, M.Hilton 3, S.Nelson 1, T.Watt 1. FF: D.Bush 1, B.Dupree 1, T.Watt 1. FR-YDS.: M.Fitzpatrick 1-36, B.Dupree 1-0.

Cincinnati (press box stats) — ST-AT-TT: G.Pratt 6-1-7, N.Vigil 4-3-7, S.Hubbard 4-2-6, C.Dunlap 2-4-6, D.Dennard 3-2-5, J.Bates 4-0-4, W.Jackson 3-1-4, B.Webb 3-1-4, A.Billings 1-3-4, C.Lawson 2-1-3, G.Atkins 1-2-3, S.Williams 1-2-3, J.Evans 1-1-2, N.Nickerson 1-0-1, R.Wren 1-0-1, B.Wilson 0-1-1. SKS.-YDS.: A.Billings 1-13, C.Dunlap 1-10, S.Hubbard 1-1. INT.-YDS.: S.Williams 1-12. PD: D.Dennard 1, C.Dunlap 1. S.Hubbard

10, S.Hubbard 1-1. INT.-YDS.: S.Williams 1-12. PD: D.Dennard 1, C.Dunlap 1, S.Hubbard S.Williams 1. FF: None. FR-YDS.: None.

WEEK 13, GAME 12

Cincinnati Bengals 22, N.Y. Jets 6 Sunday, Dec. 1, 2019 at Paul Brown Stadium

After starting the season 0-11, the Bengals put together a dominant performance for their first win of the year, and the first career win for Zac Taylor as head coach. The visiting Jets, who had scored exactly 34 points in each of the three previous weeks (all wins), were held to just two FGs by a Bengals defense that entered the contest ranked 27th in points allowed. The Bengals applied constant pressure to Jets QB Sam Darnold and sacked him four times, including three by DE Carlos Dunlap, while holding the Jets' offense out of the red zone altogether. Bengals QB Andy Dalton returned to the starting lineup, after serving in a reserve role behind rookie Ryan Finley the previous three weeks, and passed former QB Ken Anderson for first place all-time in both career completions and TD passes by a Bengal (Anderson had 197 TD passes, and 2654 completions). The Bengals improved to

1-11, while the J	1-11, while the Jets fell to 4-8.										
SCORE BY	PERI	ODS		1	2 3	4	0	Т	PTS.		
N.Y. Jets					3 0	0	_	-	6		
Cincinnati				7	10 5	0			22		
TEAM — SO								QTR			
NYJ — S.Fick											
Cin. — T.Boyo Cin. — R.Bullo	ı 17 pas ock 24 fi	s from . eld goa	A.Daiti I	on (R.I	Builock Rick)			1 2	-1:12 -9:13		
Cin. — J.Mixo	n 5 run	(R.Bullo	ock kic	k)				2	-1:46		
NYJ — S.Fick	en 39 fie	ld goal						2	-0:04		
Cin. — NYJ po Cin. — R.Bullo	enalized	tor hol	ding in	end z	one for Cincinnati	team sate	ty	3	-5:46		
					ndance: 39,80				-1.15		
TEAM STAT			, , , , , , , , , , , , , , , , , , ,	A110	114411661 00,00	, I IIIIC	NYJ		CIN.		
	_								18		
Third down conv	ersions-	attemp	ts				7-17		5-14		
Total net yards	~						. 271		277 44		
Net yards rushing	g						209		233		
Pass attempts-co	ompletio	ns-inte	rceptic	ns		48	-28-0	37	-22-0		
Sacks against-ya	ards lost						4-30	_	1-10		
Punts-average						ხ	-41.5 ∩₋∩	5	-47.6 0-0		
Kickoff returns-va	ards						2-32		3-50		
Penalties-yards						10)-106		2-15		
Fumbles-lost	ion						0-0 08-10		2-0 31:41		
Time of possess					HING		20.10	`	71.71		
NYJ	ATT	YDS	LG	TD	CIN.	ATT	YDS	LG	TD		
L.Bell	10	32	7	0	J.Mixon	19	44	9	<u>טו</u>		
B.Powell	4	14	6	0	G.Bernard	1	4	4	Ó		
S.Darnold	2	9	7	0	A.Dalton	5	-4	2	0		
T.Montgomery TOTALS	1 17	7 62	7 7	0	TOTALS	25	44	9	1		
TOTALS	17	02	,		SING	25	44	9			
NIV I	ATT	CMD	VDC			ATT	CMD	VDC	TDI		
NYJ S.Darnold	48	CMP 28	239	TD-I 0-0	CIN. A.Dalton	ATT 37	22 22	243	TD-I		
TOTALS	48	28	239	0-0	TOTALS	37	22	243	1-0		
			ı	RECI	EIVING						
NYJ	NO	YDS	LG	TD	CIN.	NO	YDS	LG	TD		
R.Anderson	7	101	20	0	T.Boyd	5	59	17t	1		
R.Griffin	5	30	9	0	C.Uzomah	5	51	16	0		
L.Bell D.Thomas	4	35 23	11 12	0	A.Tate J.Mixon	4 4	66 26	19 9	0		
V.Smith	3 2 2	23 8	9	0	A.Erickson	2	20	15	0		
	- 4	U	Ü	v							

DEFENSE N.Y. Jets (press box stats) — ST-AT-TT: J.Burgess 7-2-9, M.Canady 6-2-8, A.Maulet 5-1-6, N.Hewitt 2-2-4, B.Poole 3-0-3, H.Anderson 1-2-3, J.Jenkins 1-2-3, S.McLendon 1-2-3, Q.Williams 2-0-2, F.Fatukasi 1-1-2, M.Maye 1-1-2, J.Willis 0-2-2, B.Austin 1-0-1, B.Copeland 1-0-1, J.Adams 0-1-1. SKS.-YDS.: S.McLendon 1-10. INT.-

0

0

9 9 Õ

5 5 0

239 20

28

G.Bernard

TOTALS

22

243 19

VDS.: None. PD: B.Austin 1, M.Canady 1, A.Maulet 1, FF: None. FR-YDS.: None. Cincinnati (press box stats) — ST-AT-TT: W.Jackson 8-2-10, C.Dunlap 6-1-7, J.Bates 4-3-7, S.Hubbard 4-1-5, G.Pratt 3-2-5, N.Vigil 3-2-5, G.Atkins 1-3-4, B.Webb 3-0-3, S.Williams 2-1-3, D.Dennard 2-0-2, B.Wilson 2-0-2, A.Brown 1-0-1, J.Evans 1-0-1, D.Phillips 1-0-1, R.Wren 0-1-1. SKS.-YDS.: C.Dunlap 3-20, S.Hubbard 1-10. INT.-YDS.: None. PD: J.Bates 1, D.Dennard 1, C.Dunlap 1, FF: None. FR-YDS.: None.

B.Powell

D.Brown

B.Berrios T.Montgomery TOTALS

192 47 1

WEEK 14, GAME 13

Cleveland Browns 27, Cincinnati Bengals 19 Sunday, Dec. 8, 2019 at FirstEnergy Stadium

For just the second time in history, a Bengals-Browns matchup featured two rookie head coaches (Cincinnati's Zac Taylor and Cleveland's Freddie Kitchens) who were facing both each other and their Ohio rival for the first time in the same game. The visiting Bengals gained 451 yards, HB Joe Mixon rushed for a career-high 146 yards and a TD, Cincinnati was plus-one in turnovers, and Browns QB Baker Mayfield was held to just a 38.9 passer rating. But mistakes and situational football doomed the Bengals, who scored just one TD on five trips inside the red zone, converted just three of 12 third downs, threw a pick-six, and committed eight penalties for 99 yards. Trailing by eight points in the fourth quarter, Bengals S Jessie Bates III seemingly set Cincinnati up for a potential game-tying TD when he intercepted a Mayfield pass on Cleveland's 18-yard line. But replay review ruled that there was defensive pass interference on the play, allowing the Browns to continue to drive for a FG. Cincinnati countered with its own late FG, but failed to recover an onside kick with 12 seconds left. The Bengals fell to 1-12; the Browns improved to 6-7.

SCC	ORE BY PERIODS	1	2	3	4	OT	PTS.
	nnati		7	.3	3	_	19
Cleve	eland	7	7	10	3	_	27
TE#	M — SCORING PLAY					QTF	RLEFT
Cin.	- R.Bullock 34 field goal						1-10:56
Cle.	 D.Ward 61 interception return 	(A.Sei	ibert kick).				1-5:36
Cin.	R.Bullock 44 field goal						
Cin.	 J.Mixon 1 run (R.Bullock kick) 						
Cle.	 B.Mayfield 7 run (A.Seibert ki 						
Cle.	 K.Hunt 3 run (A.Seibert kick) 						
Cin.	— R.Bullock 28 field goal						
Cle.	 A.Seibert 53 field goal 						3-0:16
Cle.	 A.Seibert 31 field goal 						
Cin.	 R.Bullock 46 field goal 						4-0:12

Missed FGs: None. Attendance: 67,431. Time: 3:15.

TEAM STATISTICS	CIN.	CLE.
First downs	27	17
Third down conversions-attempts	3-12	7-12
Total net yards	451	333
Net yards rushing	179	146
Net yards passing	272	187
Pass attempts-completions-interceptions	39-23-1	24-11-2
Sacks against-yards lost	2-16	1-5
Punts-average	2-41.5	2-41.5
Punt returns-yards	1-0	2-16
Kickoff returns-yards	5-114	2-47
Penalties-yards	8-99	6-30
Fumbles-lost		0-0
Time of possession	34:31	25:29

RUSHING											
CIN.	ATT	YDS	LG	TD	CLE.	ATT	YDS	LG	TD		
J.Mixon	23	146	26	1	N.Chubb	15	106	57	0		
G.Bernard	4	15	13	0	K.Hunt	9	28	7	1		
A.Dalton	3	11	6	0	B.Mayfield	2	13	7t	1		
T.Boyd	1	7	7	0	G.Gilbert	1	-1	-1	0		
TOTÁLS	31	179	26	1	TOTALS	27	146	57	2		
PASSING											
CIN.	ATT	CMP	YDS	TD-I	CLE.	ATT	CMP	YDS	TD-I		

				PAS	SING				
CIN.	ATT	CMP	YDS	TD-I	CLE.	ATT	CMP	YDS	TD-I
A.Dalton A.Erickson	38 1	22 1	262 26	0-1 0-0	B.Mayfield	24	11	192	0-2
TOTALS	39	23	288	0-1	TOTALS	24	11	192	0-2
RECEIVING									
CIN.	NO	YDS	LG	TD	CLE.	NO	YDS	LG	TD
T.Boyd	5	75	21	0	J.Landry	4	76	34	0
A.Erickson	5	45	12	0	K.Hunt	2	40	29	0
T.Eifert	4	49	17	0	O.Beckham	2	39	21	0
J.Mixon	3	40	24	0	R.Seals-Jones	1	22	22	0
G.Bernard	2	31	26	0	N.Chubb	1	11	11	0
J.Ross	2	28	24	0	D.Njoku	1	4	4	0
A.Tate	1	16	16	0	,				
C.Uzomah	1	4	4	0					
TOTALS	23	288	26	0	TOTALS	11	192	34	0

DEFENSE

Cincinnati (press box stats) — ST-AT-TT: G.Pratt 5-3-8, S.Williams 5-2-7, C.Dunlap 5-0-5, C.Lawson 4-1-5, N.Vigil 2-2-4, C.Fejedelem 2-0-2, W.Jackson 2-0-2, J.Bates 1-1-2, D.Dennard 1-1-2, G.Mabin 1-0-1, J.Tupou 1-0-1, G.Atkins 0-1-1, A.Brown 0-1-1, J.Evans 0-1-1, R.Wren 0-1-1, A.Zettel 0-1-1. SKS.-YDS.: C.Lawson 1-5. INT.-YDS.: N.Vigil 1-34, J.Bates 1-9. PD: J.Bates 3, C.Dunlap 2, N.Vigil 2, D.Dennard 1, B.Webb 1. FF: None. FR-YDS.: None.

Cleveland (press box stats) — ST-AT-TT: L.Ogunjobi 4-5-9, S.Redwine 6-2-8, J.Schobert 4-4-8, S.Richardson 4-3-7, T.Carrie 4-2-6, M.Wilson 3-3-6, D.Randall 4-1-5, D.Ward 4-1-5, G.Williams 4-0-4, J.Burris 2-1-3, E.Ankou 1-0-1, S.Takitaki 1-0-1, B.Bryant 0-1-1, B.Cox 0-1-1, P.Gustin 0-1-1, C.Thomas 0-1-1. SKS.-YDS.: S.Richardson 1-8, B.Cox 0-5-4, L.Ogunjobi 0.5-4. INT.-YDS.: D.Ward 1-61. PD: D.Ward 2, S.Redwine 1, M.Wilson 1. FF: T.Carrie 1. FR-YDS.: None.

WEEK 15, GAME 14

New England Patriots 34, Cincinnati Bengals 13 Sunday, Dec. 15, 2019 at Paul Brown Stadium

The visiting Patriots entered the game with the NFL's No. 1 ranked defense in both yards and points allowed, but the Bengals were able to control most of the first half with a powerful rushing attack, along with solid defense of their own. Cincinnati HB Joe Mixon looked dominant with 99 yards from scrimmage in the first two quarters, and the Bengals' defense applied constant pressure to Patriots QB Tom Brady, sacking him twice and logging three additional QB hits in the first half. At day's end, however, the Patriots won the turnover battle 5-0, picking off Bengals QB Andy Dalton four times. A 13-10 Patriots halftime lead ballooned to 27-10 midway through the third quarter, and the Patriots tacked on another fourth-quarter TD for the final 21-point win margin. Mixon finished with 25 rushes for 136 yards and three receptions for 20 yards for Cincinnati. The Patriots improved to 11-3, while the Bengals fell to 1-13.

SCORE BY PERIODS	1	2	3	4	01	PIS.
New England	7	_	0.1			
Cincinnati	10	0	0	3	_	13
TEAM — SCORING PLAY	7				QT	RLEFT
N.E. — J.White 23 pass from T.Br	ady (N.Folk	kick)				1-11:44
Cin. — C.Carter 8 pass from A.Da	alton (R.Bul	lock kick)			1-6:13
Cin. — R.Bullock 34 field goal			,			1-0:14
N.E. — N.Folk 40 field goal						2-3:51
N.E. — N.Folk 46 field goal						2-0:05
N.E. — N.Harry 7 pass from T.Bra	dy (N.Folk	kick)				3-11:17
N.E. — S.Gilmore 64 interception	return (N.F.	olk kick).				3-7:21
Cin. — R.Bullock 48 field goal						4-6:33
N.E. — R.Burkhead 33 run (N.Fol	k kick)					4-5:31
Missed FGs: None. Attenda	ance: 57,	,066. Ti	me: 3:05	j.		
TEAM STATISTICS				N.	E.	CIN.

TEAM STATISTICS	N.E.	CIN.
First downs	19	19
Third down conversions-attempts	6-14	4-13
Total net yards	291	315
Net yards rushing	175	164
Net vards passing	116	151
Pass attempts-completions-interceptions	.29-15-0	31-17-4
Sacks against-yards lost	2-12	0-0
Punts-average	5-48.2	3-41.7
Punt returns-yards	1-1	2-9
Kickoff returns-yards	2-42	2-36
Penalties-yards	4-30	5-25
Fumbles-lost	1-0	1-1
Time of possession	27:12	32:48
DIISHING		

TD

CIN

ΛTT

17

151

VDS IG TD

8

24

6 0

VDS IC

N.E.	AII	เบจ	LG	עו	CIN.	AII	פעז	LG	עו			
S.Michel	19	89	12	0	J.Mixon	25	136	29	0			
R.Burkhead	6	53	33t	1	G.Bernard	5	27	17	0			
N.Harry	2	22	12	0	A.Dalton	2	1	2	0			
J.Whité	3	13	13	0								
T.Brady	2	-2	-1	0								
TOTALS	32	175	33	1	TOTALS	32	164	29	0			
				PAS	SING							
N.E.	ATT	CMP	YDS	TD-I	CIN.	ATT	CMP	YDS	TD-I			
T.Brady	29	15	128	2-0	A.Dalton	31	17	151	1-4			
TOTALS	29	15	128	2-0	TOTALS	31	17	151	1-4			
RECEIVING												
N.E.	NO	YDS	LG	TD	CIN.	NO	YDS	LG	TD			
J.White	3	49	23t	1	T.Eifert	3	44	24	0			
M.LaCosse	3	22	14	0	T.Boyd	3	26	16	0			
N.Harry	2	15	8	1	J.Mixon	3	20	11	0			
M.Sanu	2	13	7	0	J.Ross	2	24	20	0			
J.Edelman	2	9	11	0	C.Carter	2	13	8t	1			
R Burkhead	2	6	4	0	G Bernard	2	10	9	0			

New England (press box stats) — **ST-AT-TT**: J.Bentley 4-4-8, D.Wise 3-4-7, D.Shelton 2-4-6, J.Collins 2-3-5, T.Brooks 2-2-4, J.Jackson 3-0-3, A.Butler 2-1-3, J.Simon 2-1-3, E.Roberts 2-1-3, D.McCourty 1-2-3, L.Guy 0-3-3, D.Hightower 0-3-3, P.Chung 2-0-2, S.Gilmore 2-0-2, K.Van Noy 1-1-2, C.Winovich 0-2-2, J.Joônes 1-0-1, D.Harmon 1-0-1. **SKS.-YDS.**: None. **INT.-YDS.**: S.Gilmore 2-64, J.Jackson 2-13. **PD**: S.Gilmore 4, Lackson 3 A Butler 1, Logiling 1, Epi-None, EP.VPS - None.

n

C.Uzomah

A.Erickson

TOTALS

J.Jackson 3, A.Butler 1, J.Collins 1. FF: None. FR-YDS.: None.

Cincinnati (press box stats) — ST-AT-TT: G.Pratt 7-3-10, A.Billings 4-3-7, C.Dunlap 3-3-6, N.Vigil 4-1-5, J.Bates 4-0-4, D.Dennard 3-1-4, J.Tupou 3-1-4, B.Webb 3-0-3, S.Williams 2-1-3, S.Hubbard 1-2-3, W.Jackson 1-1-2, G.Atkins 1-1-2, J.Evans 0-1-1. SKS.-YDS.: C.Dunlap 1-7, S.Hubbard 1-5. INT.-YDS.: None. PD: C.Dunlap 1, B.Webb 1. FF: C.Dunlap 1. FR-YDS.: None.

NE

S.Michel

TOTALS

15

128 23t 2

SCORE BY PERIODS

Cin.

WEEK 16, GAME 15

Miami Dolphins 38, Cincinnati Bengals 35 (OT) Sunday, Dec. 22, 2019 at Hard Rock Stadium

The host Dolphins held a comfortable lead for much of the game and were ahead by as many as 23 points midway through the fourth quarter, but a furious Bengals comeback sent the game into OT. Cincinnati became the first team in NFL history to score 16 points in the game's final 29 seconds, thanks to a pair of Andy Dalton TD passes (and two-point conversions) and a successful onside kick by K Randy Bullock, who earlier in the contest booted a Bengals-record 57-yard FG. But Cincinnati's momentum stalled in OT, and Miami kicked at 37-yard FG as time expired to escape with a 38-35 win. Cincinnati fell to 1-14 and clinched the No. 1 pick in the 2020 NFL Draft, while Miami improved to 4-11.

	nnati0	6	6	23	0		
Miam	i14	1	1	1	3	38	
TEA	M — SCORING PLAY				QTR.	-LEFT	
Mia.	 C.Wilkins 1 pass from R.Fitzpatrick (J.S 	Sanders	s kick)			1-8:32	
	 D.Parker 7 pass from R.Fitzpatrick (J.S 						
	R.Bullock 20 field goal	2-10:49					
Mia.	 M.Gesicki 31 pass from R.Fitzpatrick (I.Sande	ers kick)		2-2:20		
	R.Bullock 57 field goal						
Mia.	 M.Gesicki 13 pass from R.Fitzpatrick (I.Sande	ers kick)			3-8:24	
Cin.	 T.Boyd 34 pass from A.Dalton (pass fa 	iled)				3-3:38	
	— M.Gaskin 2 run (J.Sanders kick)				4	-11:12	
Cin.	 C.Uzomah 8 pass from A.Dalton (Bullo 	ck kick))			4-6:11	

T.Boyd 3 pass from A.Dalton (A.Dalton-T.Eifert pass)
 T.Eifert 25 pass from A.Dalton (A.Dalton run)
 J.Sanders 37 field goal
 5-0:00

Missed FGs: J.Sanders (47WL). Attendance: 60,968. Time: 4:00.

TEAM STATISTICS CIN.	MIA.
First downs	29
Third down conversions-attempts	6-16
Total net yards	502
Net yards rushing	96
Net yards passing	406
Pass attempts-completions-interceptions	52-31-1
Sacks against-yards lost 4-25	2-13
Punts-average	6-49.0
Punt returns-yards4-42	4-26
Kickoff returns-yards2-50	2-28
Penalties-yards	6-47
Fumbles-lost1-1	1-0
Time of possession	36:24

				KU5	HING				
CIN.	ATT	YDS	LG	TD	MIA.	ATT	YDS	LG	TD
J.Mixon	21	50	9	0	M.Gaskin	16	55	15	1
J.Ross	2	6	5	0	P.Laird	8	17	7	0
G.Bernard	2	3	3	0	R.Fitzpatrick	5	9	15	0
					A.Wilson	1	9	9	0
					D.Turner	4	6	5	0
TOTALS	25	59	9	0	TOTALS	34	96	15	1
				PAS	SING				

	1 About											
CIN.	ATT	CMP	YDS	TD-I	MIA.	ATT	CMP	YDS	TD-I			
A.Dalton TOTALS	56 56		396 396		R.Fitzpatrick TOTALS	52 52		419 419				
RECEIVING												

CIN.	NO	YDS	LG	TD	MIA.	NO	YDS	LG	TD
T.Boyd	9	128	34t	2	A.Wilson	7	79	35	0
J.Ross	6	84	34	0	M.Gesicki	6	82	31t	2
A.Erickson	6	55	19	0	D.Parker	5	111	51	1
T.Eifert	4	57	25t	1	I.Ford	5	68	28	0
C.Uzomah	4	37	17	1	A.Hurns	2	41	27	0
J.Mixon	2	23	17	0	D.Smythe	2	18	13	0
G.Bernard	2	12	9	0	C.Walford	1	15	15	0
					M.Gaskin	1	3	3	0
					P.Laird	1	1	1	0
					C.Wilkins	1	1	1t	1
TOTALS	33	396	34	4	TOTALS	31	419	51	4

DEFENSE

Cincinnati (press box stats) — ST-AT-TT: S.Williams 8-5-13, G.Pratt 9-2-11, D.Dennard 6-2-8, B.Webb 5-2-7, S.Hubbard 4-3-7, J.Bates 3-1-4, C.Dunlap 3-1-4, N.Vigil 2-2-4, C.Fejedelem 2-1-3, A.Billings 1-2-3, W.Jackson 2-0-2, C.Lawson 2-0-2, H.Nickerson 1-0-1, D.Phillips 1-0-1, SKS.-YDS.: S.Hubbard 1-10, S.Williams 1-3. INT.-YDS.: D.Phillips 1-0. PD: D.Phillips 3, J.Bates 1, C.Dunlap 1, G.Mabin 1, N.Vigil 1. FF: J.Bates 1. FR-YDS.: None

Miami (press box stats) — ST-AT-TT: J.Baker 7-5-12, Z.Sieler 3-4-7, D.Godchaux 2-4-6, C.Munson 4-1-5, T.Harris 3-2-5, N.Brooks 3-1-4, N.Needham 3-1-4, E.Rowe 3-1-4, A.Colbert 2-2-4, M.Hartage 2-2-4, C.Wilkins 3-0-3, T.Hayes 2-1-3, J.Wiltz 2-1-3, A.Van Ginkel 2-0-2, J.Jenkins 1-1-2, V.Biegel 0-2-2, L.Stephens 1-0-1, SKS.-YDS.: Z.Sieler 1-8, C.Wilkins 1-5, V.Biegel 0.5-6, T.Harris 0.5-6, J.Baker 0.5-0, D.Godchaux 0.5-0. INT.-YDS.: None. PD: Z.Sieler 2, J.Baker 1, N.Brooks 1, A.Colbert 1, T.Hayes 1, N.Needham 1. FF: T.Harris 1. FR-YDS.: A.Van Ginkel 1-0.

WEEK 17, GAME 16

Cincinnati Bengals 33, Cleveland Browns 23 Sunday, Dec. 29, 2019 at Paul Brown Stadium

The Bengals finished their 2019 regular season with a win over the visiting Browns thanks to an offense that benefited from a noteworthy effort by HB Joe Mixon, who rushed for a career-high 162 yards and two TDs. The defense sacked Browns QB Baker Mayfield six times, 2.5 of which came from DE Carlos Dunlap, who was named AFC Defensive Player of the Week for his performance (Dunlap had five total tackles, as well as one pass defensed and one forced fumble). The unit also intercepted Mayfield three times, including two picks by CB Darius Phillips, a reserve who was thrust into a starting role due to injuries at the position. Mayfield was held to just 44.4 percent passing (12 of 27), while Cleveland's RB Nick Chubb, who entered the game ranked first in the NFL in individual rushing yards, was limited to just 41 yards on 13 carries. The Bengals improved to 2-14, while the Browns fell to 6-10.

SCORE BY PERIODS

Cleveland. 7 9 0 7 — 23 TEAM — SCORING PLAY QTRLEFT Cle. D. Ratley 46 pass from B.Mayfield (A.Seibert kick). 1-13:32 1-13:32 1-13:32 1-13:32 1-14:45 1-9:53 1-9:53 1-14:45 1-14:45 1-14:45 1-14:45 1-15:45 1-10:06 1-10:06 1-10:06 1-10:06 1-10:06 1-10:06 1-10:06 1-10:06 1-10:06 1-10:06 1-10:06 1-15:06								-						
TEAM — SCORING PLAY QTRLEFT Cle. D.Ratley 46 pass from B.Mayfield (A.Seibert kick). 1-13:32 Cin. C.Uzomah 15 pass from A.Dalton (R.Bullock kick). 1-9:53 Cin. J.Mixon 3 run (kick failed). 1-4:45 Cin. A.Dalton 5 run (R.Bullock kick). 2-10:06 Cle. A.Seibert 42 field goal. 2-6:53 Cle. J.Landry 56 pass from B.Mayfield (kick failed). 2-1:52 Cin. R.Bullock 47 field goal. 3-9:04 Cin. J.Mixon 2 run (R.Bullock kick). 4-14:16 Cle. O.Beckham 20 pass from B.Mayfield (A.Seibert kick). 4-7:16 Cin. R.Bullock 46 field goal. 4-1:55	Cleve	eland	7	9	0		_	23						
Cle. — D.Ratley 46 pass from B.Mayfield (A.Seibert kick). 1-13:32 Cin. — C.Uzomah 15 pass from A.Dalton (R.Bullock kick). 1-9:53 Cin. — J.Mixon 3 run (kick failed). 1-4:45 Cin. — A.Dalton 5 run (R.Bullock kick). 2-10:06 Cle. — A.Seibert 42 field goal. 2-6:53 Cle. — J.Landry 56 pass from B.Mayfield (kick failed). 2-1:52 Cin. — R.Bullock 47 field goal. 3-9:04 Cin. — J.Mixon 2 run (R.Bullock kick). 4-14:16 Cle. — O.Beckham 20 pass from B.Mayfield (A.Seibert kick). 4-7:16 Cin. — R.Bullock 46 field goal. 4-1:55	Cinci	nnati	13	1	3	10	_							
Cin. — C.Uzomah 15 pass from A.Dalton (R.Bullock kick) 1-9:53 Cin. — J.Mixon 3 run (kick failed) 1-4:45 Cin. — A.Dalton 5 run (R.Bullock kick) 2-10:06 Cle. — A.Seibert 42 field goal 2-6:53 Cle. — J.Landry 56 pass from B.Mayfield (kick failed) 2-1:52 Cin. — R.Bullock 47 field goal 3-9:04 Cin. — J.Mixon 2 run (R.Bullock kick) 4-14:16 Cle. — O.Beckham 20 pass from B.Mayfield (A.Seibert kick) 4-7:16 Cin. — R.Bullock 46 field goal 4-1:55	TE/	M — SCORING F	PLAY				QTR	LEFT						
Cin. — C.Uzomah 15 pass from A.Dalton (R.Bullock kick) 1-9:53 Cin. — J.Mixon 3 run (kick failed) 1-4:45 Cin. — A.Dalton 5 run (R.Bullock kick) 2-10:06 Cle. — A.Seibert 42 field goal 2-6:53 Cle. — J.Landry 56 pass from B.Mayfield (kick failed) 2-1:52 Cin. — R.Bullock 47 field goal 3-9:04 Cin. — J.Mixon 2 run (R.Bullock kick) 4-14:16 Cle. — O.Beckham 20 pass from B.Mayfield (A.Seibert kick) 4-7:16 Cin. — R.Bullock 46 field goal 4-1:55	Cle.	 D.Ratley 46 pass free 	om B.Mayfield (A.S	eibert ki	ck)		1	-13:32						
Cin. — J.Mixon 3 run (kick failed) 1-4:45 Cin. — A Dalton 5 run (R. Bullock kick) 2-10:06 Cle. — A. Seibert 42 field goal 2-6:53 Cle. — J. Landry 56 pass from B.Mayfield (kick failed) 2-1:52 Cin. — R. Bullock 47 field goal 3-9:04 Cin. — J. Mixon 2 run (R. Bullock kick) 4-14:16 Cle. — O. Beckham 20 pass from B. Mayfield (A. Seibert kick) 4-7:16 Cin. — R. Bullock 46 field goal 4-1:55	Cin.	 C.Uzomah 15 pass 	from A.Dalton (R.B	ullock ki	ck)			1-9:53						
Cle. — A.Seibert 42 field goal. 2-6:53 Cle. — J.Landry 56 pass from B.Mayfield (kick failed) 2-1:52 Cin. — R.Bullock 47 field goal 3-9:04 Cin. — J.Mixon 2 run (R Bullock kick) 4-14:16 Cle. — O.Beckham 20 pass from B.Mayfield (A.Seibert kick) 4-7:16 Cin. — R.Bullock 46 field goal 4-1:55	Cin.													
Cle. J.Landry 56 pass from B.Mayfield (kick failed) 2-1:52 Cin. R.Bullock 47 field goal 3-9:04 Cin. J.Mixon 2 run (R.Bullock kick) 4-14:16 Cle. O.Beckham 20 pass from B.Mayfield (A.Seibert kick) 4-7:16 Cin. R.Bullock 46 field goal 4-1:55	Cin.	— A.Dalton 5 run (R.B	ullock kick)				2	2-10:06						
Cin. — R.Bullock 47 field goal 3-9:04 Cin. — J.Mixon 2 run (R.Bullock kick) 4-14:16 Cle. — O.Beckham 20 pass from B.Mayfield (A.Seibert kick) 4-7:16 Cin. — R.Bullock 46 field goal 4-1:55	Cle.	 A.Seibert 42 field gr 	oal					2-6:53						
Cin. — J.Mixon 2 run (R.Bullock kick) 4-14:16 Cle. — O.Beckham 20 pass from B.Mayfield (A.Seibert kick) 4-7:16 Cin. — R.Bullock 46 field goal 4-1:55	Cle.	 J.Landry 56 pass free 	om B.Mayfield (kick	failed)				2-1:52						
Cle. — O.Beckham 20 pass from B.Mayfield (A.Seibert kick)	Cin.													
Cin. — R.Bullock 46 field goal4-1:55	Cin.	— J.Mixon 2 run (R.Bi	ıllock kick)				4	I-14:16						
· · · · · · · · · · · · · · · · · · ·	Cle.	 O.Beckham 20 pass 	s from B.Mayfield (/	4.Seiber	t kick)			4-7:16						
Missed FGs: None. Attendance: 47,759. Time: 3:00.	Cin.	 R.Bullock 46 field g 	oal					4-1:55						
	Mis	· · · · · · · · · · · · · · · · · · ·												

Third down conversions-attempts 4-13 9-14 Total net yards 313 36' Net yards rushing 74 17' Net yards passing 239 182 Pass attempts-completions-interceptions 27-12-3 28-16-' Sacks against-yards lost 6-40 1-6 Punts-average 4-51.8 3-55.5 Punt returns-yards 1-9 2-' Kickoff returns-yards 3-95 3-6C Penalties-yards 4-33 3-20	TEAM STATISTICS CLE.	CIN.
Total net yards 313 36' Net yards rushing 74 17' Net yards passing 239 182 Pass attempts-completions-interceptions 27-12-3 28-16-' Sacks against-yards lost 6-40 1-5 Punts-average 4-51.8 3-55.7 Punt returns-yards 1-9 2-' Kickoff returns-yards 3-95 3-60 Penalties-yards 4-33 3-20	First downs	22
Net yards rushing 74 175 Net yards passing 239 182 Pass attempts-completions-interceptions 27-12-3 28-16-7 Sacks against-yards lost 6-40 1-5 Punts-average 4-51.8 3-55. Punt returns-yards 1-9 2-7 Kickoff returns-yards 3-95 3-62 Penalties-yards 4-33 3-20	Third down conversions-attempts4-13	9-14
Net yards rushing 74 175 Net yards passing 239 182 Pass attempts-completions-interceptions 27-12-3 28-16-7 Sacks against-yards lost 6-40 1-5 Punts-average 4-51.8 3-55.7 Punt returns-yards 1-9 2-7 Kickoff returns-yards 3-95 3-62 Penalties-yards 4-33 3-20	Total net vards	361
Net yards passing. 239 182 Pass attempts-completions-interceptions 27-12-3 28-16-7 Sacks against-yards lost 6-40 1-5 Punts-average 4-51.8 3-55.7 Punt returns-yards 1-9 2-7 Kickoff returns-yards 3-95 3-62 Penalties-yards 4-33 3-20	Net yards rushing	179
Pass attempts-completions-interceptions 27-12-3 28-16-7 Sacks against-yards lost 6-40 1-6 Punts-average 4-51.8 3-55. Punt returns-yards 1-9 2-7 Kickoff returns-yards 3-95 3-62 Penalties-yards 4-33 3-20	Net vards passing 239	182
Sacks against-yards lost 6-40 1-6 Punts-average 4-51.8 3-55. Punt returns-yards 1-9 2-7 Kickoff returns-yards 3-95 3-62 Penalties-yards 4-33 3-20	Pass attempts-completions-interceptions	28-16-1
Punts-average 4-51.8 3-55.7 Punt returns-yards 1-9 2-7 Kickoff returns-yards 3-95 3-62 Penalties-yards 4-33 3-20	Sacks against-yards lost	1-8
Kickoff returns-yards 3-95 3-62 Penalties-yards 4-33 3-20	Punts-average 4-51.8	3-55.7
Kickoff returns-yards 3-95 3-62 Penalties-yards 4-33 3-20	Punt returns-yards1-9	2-1
Penalties-yards 4-33 3-20	Kickoff returns-vards 3-95	3-62
Fumbles-lost1-0 1-0	Penalties-yards4-33	3-20
	Fumbles-lost 1-0	1-0
Time of possession	Time of possession	34:41

					KU2	HING				
l	CLE.	ATT	YDS	LG	TD	CIN.	ATT	YDS	LG	TD
-	N.Chubb	13	41	8	0	J.Mixon	26	162	41	2
-	B.Mayfield	4	29	11	0	A.Dalton	8	10	7	1
	K.Hunt	3	4	5	0	A.Erickson	1	5	5	0
						G.Bernard	3	4	5	0
						J.Ross	1	-2	-2	0
	TOTALS	20	74	11	0	TOTALS	39	179	41	3
PASSING										
П	CLE.	ATT	CMP	YDS	TD-I	CIN.	ATT	CMP	YDS	TD-I

270

TOTALS	27	12	279	3-3	TOTALS	28	16	190	1-1
			R	RECE	IVING				
CLE.	NO	YDS	LG	TD	CIN.	NO	YDS	LG	TD
O.Beckham	3	81	36	1	T.Boyd	5	59	22	0
K.Hunt	3	32	11	0	C.Uzomah	5	25	15t	1
J.Landry	2	82	56t	1	J.Ross	2	42	28	0
D.Ratley	2	64	46t	1	T.Eifert	2	34	25	0
K.Hodge	1	19	19	0	A.Erickson	1	16	16	0
N.Chubb	1	1	1	0	J.Mixon	1	14	14	0
TOTALS	12	279	56t	3	TOTALS	16	190	28	1

Cleveland (press box stats) — ST-AT-TT: M.Wilson 6-3-9, J.Schobert 5-3-8, D.Ward 6-0-6, L.Ogunjobi 5-1-6, B.Cox 3-1-4, P.Gustin 3-1-4, S.Redwine 2-2-4, J.Zimmer 1-3-4, S.Richardson 1-2-3, G.Williams 1-2-3, D.Randall 0-3-3, J.Burris 1-1-2, C.Thomas 0-2-2, O.Vernon 0-2-2, E.Ankou 1-0-1, E.Murray 0-1-1, S.Takitaki 0-1-1. SKS.-YDS.: D.Randall 0.5-4, O.Vernon 0.5-4. INT.-YDS.: D.Ward 1-0. PD: J.Burris 2, D.Randall 2, D.Ward 2. FF: None. FR-YDS.: None.

DEFENSE

Cincinnati (press box stats) — ST-AT-TT: S.Hubbard 3-3-6, C.Dunlap 4-1-5, G.Atkins 2-3-5, G.Pratt 2-3-5, C.Lawson 3-1-4, N.Vigil 3-1-4, B.Webb 3-1-4, S.Williams 3-0-3, A.Billings 1-1-2, J.Bates 1-0-1, C.Fejedelem 1-0-1, D.Phillips 1-0-1, J.Tupou 1-0-1. SKS.-YDS.: C.Dunlap 2.5-11.5, C.Lawson 2-19, S.Hubbard 1.5-9.5. INT.-YDS:: D.Phillips 2-55, B.Webb 1-1. PD: D.Phillips 3, C.Dunlap 1, B.Webb 1. FF: C.Dunlap 1. FR-YDS.: None

2019 PRESEASON STATISTICS

1-2 1-2

0-0

1-2 1-2 2-3 0-1

													11.	CO	ΝĽ		၁			
DATE	W-L	SCORE			ONEN		AT	TEND			RUSI				ATT	YDS		AVG	LG	TD
8-10-19	L	17-38			ansas (69,8			Ellis				95		3.3	16	0
8-15-19	W	23-13			ashing				37,1			n Flowers .				69		4.6	19	0
8-22-19 8-29-19	L L	23-25 6-13			GIAN				34,8			skel				17 12		8.5 4.0	13 7	0
				INDI	ANAP				,			olegala , Anderson				12		4.0 0.7	8	0
TEAM S	STATIS	TICS			BEN	GALS	C	PPON	NEN1	TS		y Anderson on Williams				9		1.3	4	1
TOTAL FIF	RST DOW	NS				72			-	67		i Bernard				7		1.8	4	0
Rushin	ng					12				18		ickson				6		6.0	6	ő
	ng									46		kon				3		3.0	3	Ö
	ty									3		ALS				227		3.0	19	1
	own: Made								19-		OPPOI	NENTS			95	326	6	3.4	47	5
	own Pct own: Made-									8.0 1-3	RECI	EIVING			REC	YDS	;	AVG	LG	TD
	wn Pct									3.3		Bryant			.14	154	ı	11.0	34	0
POSSESS									28:			ore				160		12.3	39	Ö
TOTAL NE									12			Ellis				80		6.2	13	1
	er Game								312			Willis				118		13.1	33	1
Total F	Plays					258			2	229	Auden	Tate			8	68		8.5	26	1
	Per Play									5.5		alone				73		10.4	21	1
NET YARD										326		ickson				42		6.0	12	0
	Per Game									1.5		Morgan				63		12.6	19	0
Total F NET YARI	Rushes									95 93		y Anderson				58 51		11.6	18 18	0
									230			oyd				35		10.2 7.0	18	0
Avy. r	er Game d-Yards Lo					11,60				บ.ช -58		Franks Sharp				35 42		7.0 10.5	16	0
	Yards									-56 981		Schreck				34		8.5	18	0
	ompletions								125-			ample				24		6.0	10	1
	letion Pct.									0.0		n Flowers .				13		3.3	7	Ó
	tercepted.									2		omah				55		18.3	28	1
PUNTS-AV	VG				2	1-42.2			19-46	6.7	Cethan	Carter			3	20)	6.7	9	0
Net Pu	unting Avg.				2 [.]	1-35.1		1	19-38	8.8	Trayve	on Williams	s		2	21	ĺ	10.5	13	Ō
PENALTIE									33-2			i Bernard				6		6.0	6	0
FUMBLES										5-4		ALS				1117		9.6	39	6
TOUCHDO										11	06601	NENTS			75	981		13.1	55t	4
	ng ng									5 4	INTE	RCEPT	IONS		NO	YDS	;	AVG	LG	TD
	19 18									2		Nickerson.				9		9.0	9	0
SCORE	BY PE	RIODS		1	2	3	4	OT	P	TS		Phillips				0		0.0 4.5	0 9	0
BENGALS				-	12	10	33	0		69		NENTS				163		4.5 54.3	96t	1
OPPONEN					31	20	22	0		89		TING	NO		AVG	NET	тв	IN-20		BLK.
SCORII			-R TD-		D-Rt			FG S		TS				887	42.2		1	IN-20		BLK.
Tristan Viz	_		0	0	0	3-3		4-7 0		15		luber LS		887 887	42.2	35.1 35.1	1	6		0
Randy Bul			0	0	0	3-3 3-4		4-7 U		6		NENTS		888	42.2	35.1	1	9		0
Jordan Elli			0	1	0	_	-	— O		6										
Alex Ericks			0	0	1	_	-	— 0)	6		T RETU		NO	FC	YDS		AVG	LG	TD
	ne		0	1	0	_	-	_ 0)	6		ickson			2	113		22.6	75t	1
Drew Sam	nple	1	0	1	0	_	-	_ 0		6		Phillips			0		2	0.5	2	0
Auden Tat			0	1	0	_	-	— 0		6		Sharp			1	14		7.0	11	0
C.J. Uzom			0	1	0	_	-	— 0		6		n Flowers .			1		2	2.0	2	0
Trayveon \			1	0	0	_		— 0		6		ae Harris			0 4	13	0	0.0 10.1	0 75t	0 1
Damion W			0	1	0	_		_ 0		6		ALS NENTS			3	129		10.1	68t	1
BENGALS OPPONEN			1 5	6 4	1	6-7 9-10		5-8 0 4-6 0		69 89							_			
Two-po			-									OFF RE			NO	YDS		AVG	LG	TD
OPPONEN				OHE. L	BEING	ALS U	-1 (0)-U rx,	U-1 i	۲),	Josh M	alone Phillips			4	97 128		24.3 32.0	31 40	0
Sacks-			,	≀ Imm	ranuel	Turne	ar 1 !	5-16 /	∆ndr	ωw		Morgan				72		24.0	30	0
Brown 1.5												Bryant				22		22.0	22	0
Germaine									VIO .	٠,		ickson				16		16.0	16	ő
Fumble				,					.v∩nt	tap		Sharp				22		22.0	22	Ö
Harris 1-1,										lac	BENGA	ALS			14	357		25.5	40	0
1141110 1 .,	, recurrey .	1100100	1-0. D.L.	140/12	.0 0 0.		J. 1L.	1100			OPPOI	NENTS			11	311		28.3	50	0
											FIEL	D GOAL	_S	1-19	9 20	0-29	30-	39 4	10-49	50+
												\/::		0.1		4.4			4.0	4.0

DEFENSE* S	т	ΑT	TT	Sł	(S-Y	DS	INT-YDS	PD	FF	FR	-YDS
Tony McRae1	11	5	16		(0-0	0-0	1	0		0-0
Deshaun Davis		3	12			1-6	0-0	1	0		0-0
Trayvon Henderson	.7	4	11		(0-0	0-0	0	0		0-0
Jordan Evans		1	10		(0-0	0-0	0	0		0-0
Davontae Harris		1	9		(0-0	0-0	0	0		0-0
Shawn Williams		1	9		(0-0	0-0	0	0		0-0
Demetrious Cox	.7	2	9		(0-0	0-0	0	0		0-0
Andrew Brown	.5	3	8		1.5-	-11	0-0	0	0		0-0
Josh Tupou		4	8		- (0-0	0-0	1	0		0-0
Kerry Wynn		4	8		2-	-18	0-0	Ó	Ō		1-0
Germaine Pratt		2	7		0.	5-0	0-0	1	0		0-0
Malik Jefferson		3	7			0-0	0-0	0	0		0-0
Hardy Nickerson		Ĩ.	6		(0-0	1-7	1	Ō		0-0
Jordan Brown		0	5		(0-0	0-0	0	0		0-0
Anthony Chesley		1	5		(0-0	0-0	2	0		0-0
Tony Lippett		1	5		(0-0	0-0	0	Ō		0-0
Darius Phillips		1	5		(0-0	1-0	3	0		0-0
Jordan Willis		2	5		1.	5-0	0-0	Ō	1		0-0
Jessie Bates III		4	5			0-0	0-0	Ō	0		0-0
Tyree Kinnel		0	4			0-0	0-0	2	0		0-0
Brandon Wilson		1	4		(0-0	0-0	0	0		0-0
Renell Wren		2	4			0-0	0-0	1	Õ		0-0
Ryan Glasgow		1	3			0-0	0-0	0	0		0-0
Dare Odeyingbo		1	3			0-0	0-0	Ö	0		0-0
Preston Brown		ò	2			0-0	0-0	Ö	Õ		0-0
Sam Hubbard		Õ	2			0-0	0-0	0	Õ		0-0
William Jackson III		Õ	2			0-0	0-0	1	Õ		0-0
Nick Vigil		Õ	2			0-0	0-0	ò	0		0-0
B.W. Webb		Õ	2			0-0	0-0	1	Õ		0-0
Noah Dawkins		1	2			0-0	0-0	0	Õ		0-0
Immanuel Turner		- i	2		1.5-		0-0	Ö	Õ		0-0
Curtis Akins		0	1			0-0	0-0	Ö	0		0-0
Carlos Dunlap		Õ	1			0-0	0-0	Ö	Õ		0-0
Carl Lawson		Ŏ	1			1-7	0-0	ŏ	1		0-0
SPECIAL TEAM				٩T	TT	FF	FR-YDS	BP		FG	BXP
Darius Phillips				0	3	0	0-0	0	_	0	0
Deshaun Davis				1	3	0	0-0	0		0	0
				2	3		2-0				0
Dan Godsil				0	2	0	0-0	0		0	0
Anthony Chesley Davontae Harris				1	2	1	0-0	0		0	0
				1	2	0					0
Malik Jefferson				0	1	0	0-0 0-0	0		0	0
Cethan Carter					1	0					
Demetrious Cox				0	1	-	0-0	0		0	0
Jordan Evans				0		0	0-0	0		0	0
Clayton Fejedelem				0	1	0	0-0	0		0	0
Clark Harris				0	1	0	0-0	0		0	0
Trayvon Henderson				0	1	0	0-0	0		0	0
Mason Schreck				0	1	0	1-0	0		0	0
Kerry Wynn				0	1	0	0-0	0		0	0
Noah Dawkins				1	1	0	0-0	0		0	0
Josh Malone			. 0	1	1	0	0-0	0		0	0

RAT 99.3 100.1 88.4 47.8 89.7 Ryan Finley Jake Dolegala. 414 347 220 136 1117 73.4 69.8 67.9 48.1 67.4 6.47 6.55 4-17 5-39 0-0 2-13 11-69 64 53 47 37 19 13 116 75 1.6 33 39 28 16 39 55t 4.7 3.8 Andy Dalton. Jeff Driskel... 7.86 5.04 6.49 3.6 0.0 3.5 3.2 3.6 3.7 1.7 1.6 . 28 .. 27 .. 27 172 0 BENGALS OPPONENTS. 60.0 9-58 88.8

Tristan Vizcaino.

Randy Bullock.

BENGALS

.0-0

0-0

..0-0 ..0-0

Bengals: (47G), (46WR, 57G), (50G), (22G, 55LU, 37WL 38G).

Randy Bullock: (—), (—), (50G), (—).

Tristan Vizcaino: (47G), (46WR, 57G), (—), (22G, 55LU, 37WL

1-1

0-0

1-1 0-0

1-2

0-0

1-2 3-3

Opponents: (35G), (50SH), (41G), (45WR, 30G, 36G). **PASSING** YDS

^{*} NOTE: All defensive statistics above are press box statistics produced at the games.

2019 PRESEASON PARTICIPATION CHART

LEGEND


(NOTE: Position designation indicates start.) played as a substitute
 did not play P DNP

NWT REX # not with teamroster exemptionunsigned

RI — reserve/injured list
RPUP — reserve/physically unable to perform list
— reserve/non-football injury list

NAME	P HB DNP P DNP DT DNP DNP P P P DNP WR SS DNP P P DNP P DNP P DNP DNP P DNP DNP D
Akins, Curtis. 3-0 P DNP P Anderson, Rodney 2-1 DNP DNP P Atkins, Geno 1-0 DNP DNP P Atkins, Geno 1-0 DNT NWT NWT Barron, Kirk 1-0 NWT NWT NWT Barron, Kirk 1-0 NWT NWT NWT Bernard, Giovani 2-1 DNP P HB Billings, Andrew 4-4 NT NT NT Böhringer, Moritz 1-0 P DNP DNP Brown, Andrew 4-0 P P P Brown, Jordan 4-0 P P P Brown, Preston 3-3 MLB	P HB DNP P DNP DT DNP DNP P DNP P WR DNP P WR SS DNP P P DNP P DNP P DNP P DNP P DNP P DNP DN
Anderson, Rodney 2-1 DNP DNP P Alkins, Geno 1-0 DNP DNP P Alkins, Geno 1-0 DNP DNP P Barron, Kirk 1-0 NWT NWT NWT Barton, Kirk 1-0 NWT NWT NWT Bernard, Giovani 2-1 DNP P HB Billings, Andrew 4-4 NT NT NT NT Böringer, Moritz 1-0 P DNP DNP DNP Boyd, Tyler 3-2 WR WR P P P DNP P	HB DNP P DNP DNP DT DNP DNP DNP P P DNP WR DNP P P WR SS DNP P DNP OB DNP E DNP E DNP E DNP F DNP E DNP F DNP F DNP F DNP F DNP F DNP F DNP F DNP F DNP
Atkins, Geno. 1-0 DNP DNP DNP PBarron, Kirk. P Barron, Kirk. 1-0 NWT NWT NWT NWT NWT NWT NWT NWT NWT NWT	P DNP DNP P P DNP P P DNP P P DNP P P DNP P P DNP DN
Bates, Jessie, III 3-3 FS FS FS Bernard, Giovani 2-1 DNP P HB Bernard, Giovani 2-1 DNP P HB Billings, Andrew 4-4 NT NT NT Börnd, Andrew 4-0 P DNP DNP Brown, Andrew 4-0 P P P Brown, Jordan 4-0 P P P Brown, Preston 3-3 MLB MLB MLB Bryant, Ventell 4-1 P P P Bullock, Randy 3-0 P P P Carter, Cethan 3-0 P P P Chesley, Anthony 4-0 P P P Cox, Demetrious 4-1 P P P Cox, Demetrious 4-1 P P P Dalton, Andy 3-3 QB QB QB Davis, Deshaun 4-0	DNP DNP DNP DNP P P DNP WR DNP P WR SS DNP P DNP OB DNP DNP DNP DNP DNP DNP DNP DNP DNP DNP
Bernard, Giovani 2-1 DNP P HB Billings, Andrew 4-4 NT NT NT Böhringer, Moritz 1-0 P DNP DNP Börney, Moritz 1-0 P DNP DNP Boyd, Tyler. 3-2 WR WR P Brown, Jordan. 4-0 P P P Brown, Preston 3-3 MLB MLB MLB Bryant, Ventell 4-1 P P P Bullock, Randy. 3-0 P DNP P Carter, Cethan 3-0 P DNP P Chesley, Anthony. 4-0 P P P Cox, Cody 4-3 WR WR P Cox, Demetrious 4-1 P P P Dalton, Andy. 3-3 QB QB QB Davis, Deshaun 4-0 P P P Dawis, Deshaun 4-0 <td< td=""><td>DNP DT DNP DNP P P DNP WR DNP P WR SS DNP P DNP DNP DNP DNP DNP DNP DNP DNP D</td></td<>	DNP DT DNP DNP P P DNP WR DNP P WR SS DNP P DNP DNP DNP DNP DNP DNP DNP DNP D
Böhringer, Moritz 1-0 P DNP DNP Boyd, Tyler. 3-2 WR WR P Brown, Andrew 4-0 P P P Brown, Jordan. 4-0 P P P Brown, Preston 3-3 MLB MLB MLB Bryant, Ventell 4-1 P P P Bullock, Randy. 3-0 P DNP P Carter, Cethan 3-0 P DNP P Chesley, Anthony. 4-0 P P P Core, Cody. 4-3 WR WR P Cox, Demetrious. 4-1 P P P Dalton, Andy. 3-3 QB QB QB Davis, Deshaun 4-0 P P P Dennard, Darqueze 0-0 DNP DNP DNP Dennard, Darqueze 0-0 DNP DNP DNP Dugas, O'Shea 3-0	DNP DNP P P DNP WR DNP P WR SS DNP P DNP OB DNP DNP DNP DNP DNP DNP DNP DNP DNP DNP
Boyd, Tyler. 3-2 WR WR P Brown, Andrew 4-0 P P P Brown, Jordan 4-0 P P P Brown, Preston 3-3 MLB MLB MLB Bryant, Ventell 4-1 P P P Byant, Ventell 4-1 P P P Bullock, Randy. 3-0 P DNP P Carter, Cethan 3-0 P DNP P Chesley, Anthony. 4-0 P P P Core, Cody. 4-3 WR WR P Cox, Demetrious 4-1 P P P Dalton, Andy. 3-3 QB QB QB Davis, Deshaun 4-0 P P P Dawis, Deshaun 4-0 P P P Dennard, Darqueze 0-0 DNP DNP DNP Dolegala, Jake 2-1 DNP	DNP P DNP WR DNP P WR SS DNP P DNP DNP DNP DNP DNP DNP DNP P
Brown, Jordan. 4-0 P P P Brown, Preston 3-3 MLB MLP P	P DNP WR DNP P WR SS DNP P DNP QB DNP DNP DNP DNP P DNP P DNP P DNP P DNP P
Brown, Preston 3-3 MLB MLB MLB Bryant, Ventell 4-1 P P P Bryant, Ventell 4-1 P P P Bullock, Randy 3-0 P DNP P Carter, Cethan 3-0 P DNP P Chesley, Anthony 4-0 P P P Cox, Demetrious 4-1 P P P Dalton, Andy 3-3 QB QB QB Davis, Deshaun 4-0 P P P Dawis, Deshaun 4-0 P P P Dennard, Darqueze 0-0 DNP DNP DNP Dolegala, Jake 2-1 DNP DNP DNP Diskel, Jeff 2-0 P P P Dunlap, Carlos 3-3 LDE LDE LDE Eifert, Tyler 2-1 DNP P P P P Eiriest, Tyler	DNP WR DNP P WR SS DNP P ONP ONP DNP DNP DNP DNP DNP DNP DNP DNP DNP D
Bryant, Ventell 4-1 P P P Bullock, Randy 3-0 P P P Carter, Cethan 3-0 P DNP P Chesley, Anthony 4-0 P P P Core, Cody 4-3 WR WR P Cox, Demetrious 4-1 P P P Dalton, Andy 3-3 QB QB QB Dawis, Deshaun 4-0 P P P Dawkins, Noah 4-0 P P P Dennard, Darqueze 0-0 DNP DNP DNP Diskel, Jeff 2-0 P P P DNP Dugas, O'Shea 3-0 P P P DNP Dunlap, Carlos 3-3 LDE LDE LDE Eifert, Tyler 2-1 DNP P P Eilis, Jordan 4-0 P P P Erickson, Alex <t< td=""><td>DNP P P WR SS DNP P DNP QB DNP DNP DNP DNP DNP DNP P</td></t<>	DNP P P WR SS DNP P DNP QB DNP DNP DNP DNP DNP DNP P
Carter, Cethan 3-0 P DNP P Chesiey, Anthony. 4-0 P P P P Core, Cody 4-3 WR WR P P P P P P P D P P D P D P D P D <td< td=""><td>P P WR SS DNP P DNP QB DNP DNP DNP DNP DNP</td></td<>	P P WR SS DNP P DNP QB DNP DNP DNP DNP DNP
Chesley, Anthony. 4-0 P P P Core, Cody. 4-3 WR WR P Cox, Demetrious. 4-1 P P P Dalton, Andy. 3-3 QB QB QB Davis, Deshaun. 4-0 P P P P Dawkins, Noah. 4-0 P P P P P P P P P P DNP P P DNP PN P P P P P P	P WR SS DNP P DNP QB DNP DNP DNP DNP
Cox, Demetrious 4-1 P P P Dalton, Andy 3-3 QB QB QB Davis, Deshaun 4-0 P P P P Dawkins, Noah 4-0 P P P P P Dennard, Darqueze 0-0 DNP DNP DNP DNP DNP DNP DNP P P DNP Finels, Use Use Use Use Use Use Use Use Use Use	SS DNP P P DNP QB DNP DNP DNP DNP
Dalton, Andy 3-3 QB QB QB Davis, Deshaun 4-0 P P P Dawkins, Noah 4-0 P P P Dennard, Darqueze 0-0 DNP DNP DNP Dolegala, Jake 2-1 DNP DNP DNP Driskel, Jeff 2-0 P P P DNP Dugas, O'Shea 3-0 P P P P Dunlap, Carlos 3-3 LDE LDE LDE LDE LIDE LDE LDE </td <td>DNP P P DNP QB DNP DNP DNP DNP DNP P</td>	DNP P P DNP QB DNP DNP DNP DNP DNP P
Dawkins, Noah. 4-0 P P P Dennard, Darqueze. 0-0 DNP DNP DNP Dolegala, Jake. 2-1 DNP DNP P Diriskel, Jeff. 2-0 P P DNP Dugas, O'Shea 3-0 P P P Dunlap, Carlos. 3-3 LDE LDE LDE Eifert, Tyler 2-1 DNP P P Ellis, Jordan. 4-0 P P P Erickson, Alex 3-0 P P P Evans, Jordan. 4-4 WLB WLB WLB Evans, Justin. 4-1 P P P Fejedelem, Clayton. 1-0 P DNP DNP Finley, Ryan. 3-0 P P P Franks, Jordan. 3-0 P DNP P Glasgow, Ryan. 3-3 DT DT DT Glenn, Cordy. 2-2	DNP QB DNP DNP DNP DNP E DNP
Dennard, Darqueze. 0-0 DNP DNP DNP Dolegala, Jake. 2-1 DNP DNP DNP Driskel, Jeff. 2-0 P P P DNP Dugas, O'Shea 3-0 P P P P Dunlap, Carlos. 3-3 LDE LDE LDE LDE Eifert, Tyler 2-1 DNP P P P 2ndTE Ellis, Jordan. 4-0 P <td>DNP QB DNP DNP DNP DNP P</td>	DNP QB DNP DNP DNP DNP P
Driskel, Jeff 2-0 P P DNP Dugas, O'Shea 3-0 P P P P Dunlap, Carlos 3-3 LDE LDE LDE Eifert, Tyler 2-1 DNP P 2ndTE Ellis, Jordan 4-0 P P P Erckson, Alex 3-0 P P P P Evans, Jordan 4-4 WLB WLB WLB WLB Evans, Justin 4-1 P P P P Fejedelem, Clayton 1-0 P DNP DNP DNP Finley, Ryan 3-0 P P P P Flowers, Quinton 4-0 P P P P Flowers, Quinton 3-0 P DNP P P P Glasgow, Ryan 3-3 DT DT<	DNP DNP DNP E DNP P
Dugas, O'Shea 3-0 P P P Dunlap, Carlos 3-3 LDE LDE LDE Eifert, Tyler 2-1 DNP P P Ellis, Jordan 4-0 P P P Erickson, Alex 3-0 P P P Evans, Jordan 4-4 WLB WLB WLB Evans, Justin 4-1 P P P Fejedelem, Clayton 1-0 P DNP DNP Finley, Ryan 3-0 P P P Franks, Jordan 3-0 P DNP P Glasgow, Ryan 3-3 DT DT DT Glenn, Cordy 2-2 LOT LOT DNP Godsil, Dan 4-0 P P P	DNP DNP DNP P
Dunilap, Carlos 3-3 LDE LDE LDE Eifert, Tyler 2-1 DNP P 2-dTE Ellis, Jordan 4-0 P P P Erickson, Alex 3-0 P P P Evans, Jordan 4-4 WLB WLB WLB Evans, Justin 4-1 P P P Feigedelem, Clayton 1-0 P DNP DNP Finley, Ryan 3-0 P P P Fromks, Jordan 3-0 P DNP P Franks, Jordan 3-0 P DNP P Glasgow, Ryan 3-3 DT DT DT Glenn, Cordy 2-2 LOT LOT DNP Godsil, Dan 4-0 P P P	DNP P
Ellis, Jordan 4-0 P P P Erickson, Alex 3-0 P P P Evans, Jordan 4-4 WLB WLB WLB Evans, Justin 4-1 P P P Fejedelem, Clayton 1-0 P DNP DNP Finley, Ryan 3-0 P P P Flowers, Quinton 4-0 P P P Franks, Jordan 3-0 P DNP P Glasgow, Ryan 3-3 DT DT DT Glenn, Cordy 2-2 LOT LOT DNP Godsil, Dan 4-0 P P P	P
Erickson, Alex 3-0 P P P Evans, Jordan 4-4 WLB WLD WLD WLD	DNP
Evans, Justin 4-1 P P P Fejedelem, Clayton 1-0 P DNP DNP Finley, Ryan 3-0 P P P Flowers, Quinton 4-0 P P P Franks, Jordan 3-0 P DNP P Glasgow, Ryan 3-3 DT DT DT Glenn, Cordy 2-2 LOT LOT DNP Godsil, Dan 4-0 P P P	
Fejedelem, Clayton 1-0 P DNP DNP Finley, Ryan 3-0 P P P Flowers, Quinton 4-0 P P P Franks, Jordan 3-0 P DNP P Glasgow, Ryan 3-3 DT DT DT Glenn, Cordy 2-2 LOT LOT DNP Godsil, Dan 4-0 P P P	LB ROT
Flowers, Quinton. 4-0 P P P Franks, Jordan. 3-0 P DNP P Glasgow, Ryan. 3-3 DT DT DT Glenn, Cordy. 2-2 LOT LOT DNP Godsil, Dan. 4-0 P P P	DNP
Franks, Jordan 3-0 P DNP P Glasgow, Ryan 3-3 DT DT DT Glenn, Cordy 2-2 LOT LOT DNP Godsil, Dan 4-0 P P P	DNP P
Glenn, Cordy	P
Godsil, Dan4-0 P P	DNP
	DNP P
Green, A.J0-0 DNP DNP DNP	DNP
Harris, Clark	DNP nklDB
Hart, Bobby3-3 ROT ROT ROT	DNP
Henderson, Trayvon 4-0 P P P Hopkins, Trey 3-1 P C P	P DNP
Hubbard, Sam3-3 RDE RDE RDE	DNP
Huber, Kevin 4-0 P P P Jackson, William, III 2-2 DNP RCB RCB	P DNP
Jefferson, Malik3-0 P P P	DNP
Jerry, John 4-2 LG P P Jordan, Michael 3-2 P LG LG	LOT DNP
Kinnel, Tyree4-0 P P	Р
Kirkpatrick, Dre 1-1 LCB DNP DNP Lawson, Carl 1-0 DNP DNP P	DNP DNP
Lippett, Tony4-0 P P	Р
Lundblade, Brad4-1 P P P Malone, Josh4-3 WR WR P	RG WR
McRae, Tony4-1 P P	RCB
Miller, John 3-3 RG RG RG Mixon, Joe 1-1 DNP HB DNP	DNP DNP
Morgan, Stanley2-0 P P DNP	DNP
Nickerson, Hardy 4-0 P P P Odevinabo, Dare 2-0 NWT DNP P	P P
Odeyingbo, Dare	NWT
Phillips, Darius	LCB
Pratt, Germaine 4-1 P P Price, Billy 3-2 C P C	LB DNP
Redmond, Alex2-1 DNP DNP P	LG
Ringo, Christian 1-0 P DNP DNP Ross, John, III 0-0 DNP DNP DNP	DNP DNP
Russell, KeiVarae0-0 DNP DNP DNP	DNP
Sample, Drew 3-1 P P DNP Schreck, Mason 4-0 P P P	TE P
Scott, Niles0-0 RI RI RI	RI
Sharp, Hunter 2-0 P DNP P Sheffield, Sterling 4-0 P P P	DNP P
Smith, Andre3-1 P P LOT	DNP
Sutherland, Keaton4-1 P P P Tate, Auden3-1 P P WR	C DNP
Tupou, Josh4-1 P P	NT
Turner, Immanuel 4-0 P P P Uzomah, C.J. 3-3 TE TE TE	P DNP
Vigil, Nick3-3 SLB SLB SLB	DNP
Vizcaino, Tristan 4-0 P P P Webb, B.W. 3-3 RCB LCB LCB	P DNP
Westerman, Christian1-0 P DNP DNP	DNP
Williams, Jonah0-0 DNP DNP DNP	DNP
Williams, Shawn 3-3 SS SS Williams, Trayveon 2-1 HB P DNP	DNP DNP
Willis, Damion3-1 P P WR	DNP
Willis, Jordan4-1 P P P Wilson, Brandon4-1 P P P	RDE FS
Wren, Renell3-0 DNP P	Р
Wynn, Kerry3-1 DNP P P	LDE





RECORDS

REGULAR-SEASON INDIVIDUAL RECORDS

The following are regular-season records. Postseason records can be found in the postseason portion of the team history section.

	found in ti	he postseason portion of the team history section.
		SERVICE
		MOST SEASONS
15 Ken Rile 14 Reggie \ 13 Jim Bree 13 Anthony 13 Joe Wal	y Williams ech Munoz ter	
		GAMES PLAYED/CAREER
206 Reggie \ 192 Ken And 188 Tim Krui	Williams lerson mrie Munoz	1969-83 1976-89 1971-86 1983-94 1980-92
149 Pat McIr 137 Reggie \ 122 Tim Krui 117 Tony Mc	nson nally Williams mrie cGee	
117 Clark Ha	arris	
		SCORING
		TOTAL POINTS
CAREER	1151 779 718 660 549	Jim Breech 1980-92 Shayne Graham 2003-09 Mike Nugent 2010-16 Doug Pelfrey 1993-99 Horst Muhlmann 1969-74
SEASON (total)	132 131 130 122 121	Mike Nugent 2011 Shayne Graham 2005 Shayne Graham 2007 Shayne Graham 2004 Doug Pelfrey 1995
SEASON (average per team game)	8.25 8.19 8.13 7.93 7.71	Mike Nugent (132 points/16 games) 2011 Shayne Graham (131 points/16 games) 2005 Shayne Graham (130 points/16 games) 2007 Horst Muhlmann (111 points/14 games) 1972 Horst Muhlmann (108 points/14 games) 1970
GAME	24 24 24 21 19 19	Larry KinnebrewOct. 28, 1984 at Houston Oilers Corey DillonDec. 4, 1997 vs. Tennessee Marvin JonesOct. 27, 2013 vs. N.Y. Jets Shayne GrahamNov. 11, 2007 at Baltimore Ravens Horst MuhlmannNov. 8, 1970 at Buffalo Horst MuhlmannDec. 17, 1972 at Houston Oilers
040550	70	TOUCHDOWNS
CAREER	70 66 64 64 63	Pete Johnson 1977-83 Chad Johnson 2001-10 James Brooks 1984-91 Carl Pickens 1992-99 A.J. Green 2011-19
SEASON	17 16 15 15 14 14	Carl Pickens 1995 Pete Johnson 1981 Pete Johnson 1979 Ickey Woods 1988 Pete Johnson 1983 James Brooks 1988
GAME	4 4 4 3	Larry Kinnebrew
		ES WITH AT LEAST ONE TOUCHDOWN
CONSECUTIVE	10 9 8 6 6	Carl Pickens Nov. 27, 1994-Oct. 1, 1995 A.J. Green Sept. 16, 2012-Nov. 18, 2012 T.J. Houshmandzadeh Sept. 10-Nov. 4, 2007 Stan Fritts Nov. 17, 1975-Dec. 21, 1975 Rudi Johnson Nov. 6-Dec. 18, 2005

	PC	DINTS AFTER TOUCHDOWNS
CAREER	476 248 247 201 189	Jim Breech 1980-92 Shayne Graham 2003-09 Mike Nugent 2010-16 Doug Pelfrey 1993-99 Horst Muhlmann 1969-74
SEASON	56 52 50 49 48 48	Jim Breech 1988 Mike Nugent 2013 Jim Breech 1986 Jim Breech 1981 Jim Breech 1985 Mike Nugent 2015
GAME	8 7	Jim BreechOct. 29, 1989 vs. Tampa Bay (seven times; most recently Mike Nugent, Oct. 27, 2013 vs. N.Y. Jets)
CO	NSECU	TIVE POINTS AFTER TOUCHDOWNS
	158 103 101 86 69	Shayne Graham Sept. 7, 2003-Nov. 26, 2006 Doug Pelfrey Sept. 18, 1994-Oct. 5, 1997 Horst Muhlmann Oct. 19, 1969-Nov. 19, 1972 Mike Nugent Sept. 22, 2013-Sept. 13, 2015 Mike Nugent Oct. 9, 2011-Sept. 22, 2013
		FIELD GOALS
CAREER	225 177 157 153 120	Jim Breech 1980-92 Shayne Graham 2003-09 Mike Nugent 2010-16 Doug Pelfrey 1993-99 Horst Muhlmann 1969-74
SEASON (total)	33 31 29 28 28	Mike Nugent 2011 Shayne Graham 2007 Doug Pelfrey 1995 Doug Pelfrey 1994 Shayne Graham 2005
SEASON (average per team game)	2.06 1.94 1.93 1.81 1.78	Mike Nugent (33 field goals/16 games) 2011 Shayne Graham (31 field goals/16 games) 2007 Horst Muhlmann (27 field goals/14 games) 1972 Doug Pelfrey (29 field goals/16 games) 1995 Horst Muhlmann (25 field goals/14 games) 1970
GAME	7 6 5	Shayne Graham
	C	ONSECUTIVE FIELD GOALS
	21 17 15 14 14	Shayne Graham 2007 Shayne Graham 2005-06 Mike Nugent 2014 Mike Nugent 2010-11 Randy Bullock 2017-18
		LONGEST FIELD GOALS
	57 55 55 54 54 54 54 54	Randy Bullock Dec. 22, 2019 at Miami Chris Bahr. Sept. 23, 1979 vs. Houston Oilers Mike Nugent Nov. 25, 2012 vs. Oakland Doug Pelfrey Dec. 24, 1994 vs. Philadelphia Neil Rackers Sept. 8, 2002 vs. San Diego Mike Nugent Sept. 12, 2010 at New England Mike Nugent Oct. 20, 2013 at Detroit Mike Nugent Oct. 31, 2013 at Miami
CAREER	86.76	Shayne Graham (177 made/204 att.)
NOTE: Minimui	86.25 81.77 77.27 71.88 64.52	Randy Bullock (69 made/80 att.) 2016-19 Mike Nugent (157 made/192 att.) 2010-16 Doug Pelfrey (153 made/198 att.) 1993-99 Jim Breech (225 made/313 att.) 1980-92 Horst Muhlmann (120 made/186 att.) 1969-74
SEASON	91.18	Shavne Graham (31 made/34 att.)
	90.00 88.00 87.50 87.50	Randy Bullock (18 made/20 att.)
O.L. Williminu	יי סווס מנוס	mpt per gamoo in oodoon.

1-19 YARDS 96 NOTE: Minimum 25 20-29 YARDS 100 96 94 78 NOTE: Minimum 25 30-39 YARDS 90 85 NOTE: Minimum 25 40-49 YARDS 84 83 76 NOTE: Minimum 25 50+ YARDS 47 43	.55 Hd. attempts00 Mi.667 Sh. 12 Do. 31 Jin 1.13 Cl. attempts28 Sh. 445 Mi.84 Jin 1.3 Do. attempts00 Ra. 33 Sh. 35 Do. 1.55 Jin attempts06 Do. 7.75 Sh. 1.11 Mi.667 Cl. attempts.	ike Nugent (47 made/47 att.) 2010-16 hayne Graham (58 made/60 att.) 2003-09 oug Pelfrey (48 made/51 att.) 1993-99 m Breech (84 made/91 att.) 1980-92 hris Bahr (25 made/32 att.) 2003-09 ike Nugent (47 made/55 att.) 2010-16 m Breech (83 made/99 att.) 1980-92 oug Pelfrey (50 made/64 att.) 1993-99 andy Bullock (21 made/25 att.) 2016-19 hayne Graham (45 made/54 att.) 2003-09 ike Nugent (53 made/69 att.) 2010-16 oug Pelfrey (43 made/69 att.) 1993-99 m Breech (46 made/91 att.) 1993-99 m Breech (46 made/91 att.) 1993-99 hayne Graham (seven made/16 att.) 1993-99 hayne Graham (seven made/16 att.) 1993-99 ike Nugent (eight made/19 att.) 1993-99 ike Nugent (eight made/19 att.) 1993-99 ike Nugent (eight made/19 att.) 1993-99 ike Nugent (eight made/19 att.) 1993-99
NOTE: Minimum 25 20-29 YARDS 100 96 94 92 NOTE: Minimum 25 30-39 YARDS 90 85 NOTE: Minimum 25 40-49 YARDS 84 83 76 NOTE: Minimum 25 NOTE: Minimum 25 NOTE: Minimum 10	attempts. .00 M67 SH12 Do31 Jin31 Jin31 Jin31 Jin32 SH45 M84 Jin13 Do4ttempts00 Ri .33 SH81 Mi .35 Do55 Jin55 Jin75 SH11 M67 CI .4ttempts.	ike Nugent (47 made/47 att.)
96 94 92 78 807E: Minimum 25 30-39 YARDS 90 85 83 78 NOTE: Minimum 25 40-49 YARDS 84 83 76 69 NOTE: Minimum 25 50+ YARDS 47 43 NOTE: Minimum 10	.67 Sh. 12 Do12 Do131 Jin .13 Ch attempts128 Sh. 45 Mi .84 Jin .13 Do. attempts100 Rattempts13 Do133 Sh81 Mi .35 Do155 Jin attempts106 Do75 Sh75 Sh11 Mi .67 Ch attempts.	hayne Ğraham (58 made/60 att.) 2003-09 oug Pelfrey (48 made/51 att.) 1993-99 m Breech (84 made/91 att.) 1980-92 hris Bahr (25 made/32 att.) 2003-09 ike Nugent (47 made/55 att.) 2010-16 m Breech (83 made/99 att.) 1980-92 oug Pelfrey (50 made/64 att.) 1993-99 andy Bullock (21 made/25 att.) 2016-19 hayne Graham (45 made/54 att.) 2016-19 hayne Graham (45 made/54 att.) 1993-99 m Breech (46 made/91 att.) 1993-99 m Breech (46 made/91 att.) 1993-99 m Breech (46 made/91 att.) 1993-99 hayne Graham (seven made/16 att.) 2003-09 ike Nugent (eight made/17 att.) 1993-99 hayne Graham (seven made/16 att.) 2003-09 ike Nugent (eight made/19 att.) 1993-99 hayne Graham (seven made/16 att.) 1993-99 hayne Graham (seven made/16 att.) 1993-99 hayne Graham (seven made/12 att.) 1993-99
94 92 78 NOTE: Minimum 25 30-39 YARDS 90 85 87 NOTE: Minimum 25 40-49 YARDS 84 83 76 69 NOTE: Minimum 25 50+ YARDS 47 43 42 41 NOTE: Minimum 10	.67 Sh. 12 Do12 Do131 Jin .13 Ch attempts128 Sh. 45 Mi .84 Jin .13 Do. attempts100 Rattempts13 Do133 Sh81 Mi .35 Do155 Jin attempts106 Do75 Sh75 Sh11 Mi .67 Ch attempts.	hayne Ğraham (58 made/60 att.) 2003-09 oug Pelfrey (48 made/51 att.) 1993-99 m Breech (84 made/91 att.) 1980-92 hris Bahr (25 made/32 att.) 2003-09 ike Nugent (47 made/55 att.) 2010-16 m Breech (83 made/99 att.) 1980-92 oug Pelfrey (50 made/64 att.) 1993-99 andy Bullock (21 made/25 att.) 2016-19 hayne Graham (45 made/54 att.) 2016-19 hayne Graham (45 made/54 att.) 1993-99 m Breech (46 made/91 att.) 1993-99 m Breech (46 made/91 att.) 1993-99 m Breech (46 made/91 att.) 1993-99 hayne Graham (seven made/16 att.) 2003-09 ike Nugent (eight made/17 att.) 1993-99 hayne Graham (seven made/16 att.) 2003-09 ike Nugent (eight made/19 att.) 1993-99 hayne Graham (seven made/16 att.) 1993-99 hayne Graham (seven made/16 att.) 1993-99 hayne Graham (seven made/12 att.) 1993-99
92 78 NOTE: Minimum 25 30-39 YARDS 90 85 83 77 NOTE: Minimum 25 40-49 YARDS 84 83 76 69 NOTE: Minimum 25 50+ YARDS 47 43 NOTE: Minimum 10	.31 Jin	m Breech (84 made/91 att.)
NOTE: Minimum 25 30-39 YARDS 90 85 83 83 76 84 84 84 84 84 84 84 8	1.13 Cl attempts. 1.28 Sh.45 Mi.84 Jiri.13 Do attempts. 1.00 Ra.33 Sh.81 Mi.35 Do 1.55 Jiri attempts. 1.06 Do 1.75 Sh.11 Mi.667 Cl attempts.	hris Bahr (Ż5 made/32 att.)
NOTE: Minimum 25 30-39 YARDS 90 85 83 78 78 NOTE: Minimum 25 40-49 YARDS 84 83 76 69 50 NOTE: Minimum 25 50+ YARDS 47 43 42 41 NOTE: Minimum 10	attempts. 28 Sh .45 Mi .84 Jiii .13 Do attempts00 Ra .33 Sh .81 Mi .35 Do .55 Jii attempts. 06 Do .75 Sh .11 Mi .67 Cl attempts.	hayne Graham (65 made/72 att.) 2003-09 ike Nugent (47 made/55 att.) 2010-16 m Breech (83 made/99 att.) 1980-92 oug Pelfrey (50 made/64 att.) 1993-99 andy Bullock (21 made/25 att.) 2016-19 hayne Graham (45 made/54 att.) 2003-09 ike Nugent (53 made/69 att.) 2010-16 oug Pelfrey (43 made/62 att.) 1993-99 m Breech (46 made/91 att.) 1980-92 oug Pelfrey (eight made/17 att.) 1993-99 ike Nugent (eight made/17 att.) 2003-09 ike Nugent (eight made/19 att.) 2003-09 ike Nugent (eight made/19 att.) 2003-09 ike Nugent (eight made/12 att.) 1976-79
30-39 YARDS 90 85 83 78 NOTE: Minimum 25 40-49 YARDS 84 87 87 87 87 87 87 87 87 87 87 87 87 87	.28 SH .45 Mi .84 Jin .13 Do attempts. .00 Ra .33 SH .81 Mi .35 Do .155 Jin attempts. .75 SH .11 Mi .67 Cl attempts.	ike Nugent (47 made/55 att.) 2010-16 m Breech (83 made/99 att.) 1980-92 oug Pelfrey (50 made/64 att.) 2016-19 andy Bullock (21 made/25 att.) 2016-19 hayne Graham (45 made/54 att.) 2003-09 ike Nugent (53 made/69 att.) 2010-16 oug Pelfrey (43 made/62 att.) 1993-99 m Breech (46 made/91 att.) 1980-92 oug Pelfrey (eight made/17 att.) 1993-99 hayne Graham (seven made/16 att.) 2003-09 ike Nugent (eight made/19 att.) 2010-16
85 83 78 NOTE: Minimum 25 40-49 YARDS 84 69 50 NOTE: Minimum 25 50+ YARDS 47 43 41 NOTE: Minimum 10	.45 Mi.84 Jiri.13 Do attempts00 Ra.33 St.81 Mi.35 Do .55 Jiri attempts06 Do .775 St.11 Mi.667 Cl attempts.	ike Nugent (47 made/55 att.) 2010-16 m Breech (83 made/99 att.) 1980-92 oug Pelfrey (50 made/64 att.) 2016-19 andy Bullock (21 made/25 att.) 2016-19 hayne Graham (45 made/54 att.) 2003-09 ike Nugent (53 made/69 att.) 2010-16 oug Pelfrey (43 made/62 att.) 1993-99 m Breech (46 made/91 att.) 1980-92 oug Pelfrey (eight made/17 att.) 1993-99 hayne Graham (seven made/16 att.) 2003-09 ike Nugent (eight made/19 att.) 2010-16
83 78 NOTE: Minimum 25 40-49 YARDS 84 83 76 65 NOTE: Minimum 25 50+ YARDS 47 43 42 41 NOTE: Minimum 10	.84 Jii. .13 Do attempts. .00 Ra. .33 Sh. .81 Mi. .35 Do .55 Jii attempts. .06 Do .775 Sh. .11 Mi. .67 Cl attempts.	m Breech (83 made/99 att.)
NOTE: Minimum 25 40-49 YARDS 84 83 76 69 NOTE: Minimum 25 50+ YARDS 47 NOTE: Minimum 10	1.13 Do attempts. .00 Ra.133 St. 81 M. 1.35 Do 1.55 Jii attempts. .06 Do 1.75 St. 1.11 M. 67 Cl attempts.	oug Pelfrey (50 made/64 att.)
NOTE: Minimum 25 40-49 YARDS 84 83 76 69 50 NOTE: Minimum 25 50+ YARDS 47 43 42 41 NOTE: Minimum 10	attempts. .00 Ra .33 St .81 Mt .35 Do .55 Jin attempts. .06 Do .75 St .11 Mt .67 Ct attempts.	andy Bullock (21 made/25 att.)
83 76 69 NOTE: Minimum 25 50+ YARDS 47 43 42 41 NOTE: Minimum 10	.33 St .81 Mi .35 Do .55 Jin .attempts. .06 Do .75 St .11 Mi .67 Ct attempts.	hayne Graham (45 made/54 att.) 2003-09 ike Nugent (53 made/69 att.) 2010-16 oug Pelfrey (43 made/62 att.) 1993-99 m Breech (46 made/91 att.) 1980-92 oug Pelfrey (eight made/17 att.) 1993-99 hayne Graham (seven made/16 att.) 2003-09 ike Nugent (eight made/19 att.) 2010-16 hris Bahr (five made/12 att.) 1976-79
83 76 69 NOTE: Minimum 25 50+ YARDS 47 43 42 41 NOTE: Minimum 10	.33 St .81 Mi .35 Do .55 Jin .attempts. .06 Do .75 St .11 Mi .67 Ct attempts.	hayne Graham (45 made/54 att.) 2003-09 ike Nugent (53 made/69 att.) 2010-16 oug Pelfrey (43 made/62 att.) 1993-99 m Breech (46 made/91 att.) 1980-92 oug Pelfrey (eight made/17 att.) 1993-99 hayne Graham (seven made/16 att.) 2003-09 ike Nugent (eight made/19 att.) 2010-16 hris Bahr (five made/12 att.) 1976-79
869 500 NOTE: Minimum 25 50+ YARDS 47 43 42 41 NOTE: Minimum 10	5.81 Mi 1.35 Do 1.55 Jin 1.66 Do 1.75 Sh 1.11 Mi 1.67 Ch 1.4 attempts.	ike Nugent (53 made/69 att.) 2010-16 oug Pelfrey (43 made/62 att.) 1993-99 m Breech (46 made/91 att.) 1980-92 oug Pelfrey (eight made/17 att.) 1993-99 hayne Graham (seven made/16 att.) 2003-09 ike Nugent (eight made/19 att.) 2010-16 hris Bahr (five made/12 att.) 1976-79
50 NOTE: Minimum 25 50+ YARDS 47 43 42 41 NOTE: Minimum 10	1.35 Do 1.55 Jin 1.06 Do 1.75 Sh 1.11 Mi 1.67 Ch 1.4tempts.	oug Pelfrey (43 made/62 att.)
NOTE: Minimum 25 50+ YARDS 47 43 42 41 NOTE: Minimum 10	attempts. 7.06 Do 8.75 St 8.11 Mi 9.67 Ct attempts.	oug Pelfrey (eight made/17 att.)
50+ YARDS 47 43 42 41 NOTE: Minimum 10	7.06 Do 5.75 Sh 2.11 Mi .67 Ch attempts.	oug Pelfrey (eight made/17 att.)
43 42 41 NOTE: Minimum 10	1.75 St 1.11 Mi 1.67 Ct 1.4ttempts.	hayne Graham (seven made/16 att.)
42 41 NOTE: Minimum 10	1.75 St 1.11 Mi 1.67 Ct 1.4ttempts.	hayne Graham (seven made/16 att.)
NOTE: Minimum 10	l.11 Mi .67 Ch attempts.	ike Nugent (eight made/19 att.)
NOTE: Minimum 10	attempts.	
	,,,,,,,,,,,,,,,,,,,,,,,,,,,,,,,,,,,,,,,	
CAREER		
CAREER		SAFETIES
		eggie Williams
	2 Al	fred Williams1991-94
		RUSHING
		AL RUSHING ATTEMPTS
		orey Dillon1997-2003
		udi Johnson
		ete Johnson
		edric Benson
		udi Johnson2004
		udi Johnson
		udi Johnson
		edric Benson 2010
GAME	43 Rı	udi JohnsonNov. 9, 2003 vs. Houston Texans
GAIVIE		orey Dillon
	38 Pe	ete Johnson
		edric BensonDec. 21, 2008 at Cleveland
	37 Ce	edric BensonOct. 25, 2009 vs. Chicago
		RUSHING YARDS
CAREER 8	061 Co	orey Dillon1997-2003
		ames Brooks 1984-91
		udi Johnson 2001-07
		ete Johnson
4	176 Ce	edric Benson2008-11
SEASON 14	458 Rı	udi Johnson2005
14	454 Rı	udi Johnson2004
		orey Dillon2000
		orey Dillon2001
1;		orey Dillon2002
GAME :	278 Co	orey Dillon Oct. 22, 2000 vs. Denver
	246 Co	orey Dillon Dec. 4, 1997 vs. Tennessee
		orey Dillon Dec. 3, 2000 vs. Arizona
		udi Johnson Nov. 28, 2004 vs. Cleveland
		ames Brooks Dec. 23, 1990 vs. Houston Oilers
		YARDS PER RUSHING ATTEMPT
		ames Brooks (6447 yards/1344 att.)
		ssex Johnson (3070 yards/675 att.)
		orey Dillon (8061 yards/1865 att.)
		iovani Bernard (3281 yards/797 att.)
		eremy Hill (2873 yards/704 att.)
		rchie Griffin (2808 yards/691 att.)
4	.06 Ar	ronio Omini (2000 yarus/03 i ad.) 1970-03

		RUSHING TOUCHD	OWNS
CAREER	64 48 45 37 37	Rudi Johnson Corey Dillon Larry Kinnebrew	
SEASON	15 14 14 12 12 12 12	Pete Johnson Pete Johnson Pete Johnson Rudi Johnson	
GAME	4 3	(many times; most recer Kansas City)	Dec. 4, 1997 vs. Tennessee ttly Jeremy Hill, Oct. 4, 2015 vs.
		LONGEST RUSH	
	96-td 89-td 87-td 86-td 85-td	Giovani Bernard Paul Robinson Essex Johnson	Oct. 28, 2001 at Detroit Oct. 12, 2014 vs. Carolina Oct. 27, 1968 at Oakland Dec. 5, 1971 at Cleveland Dec. 22, 2014 vs. Denver
		MOST 100-YARD G	
CAREER	28 19 17 15 14	Corey Dillon	1997-2003 2001-07 1984-91 2008-11 1977-83
SEASON	65555555555	Ickey Woods	2009 1988 1989 1999 2000 2002 2004 2006 2014
CONSECUTIVE	4 3 3 3 3 3	Pete Johnson Corey Dillon Corey Dillon BenJarvus Green-Ellis	
		PASSING	
	T	OTAL PASSING AT	
CAREER	4475 4449 3564 3217 2221	Andy Dalton Boomer Esiason Carson Palmer	
SEASON	586 586 581 575 567	Andy Dalton	2010 2013 2001 2001 2007 1995
GAME	68 56 56 54 54	Ken Anderson Andy Dalton Boomer Esiason	Dec. 30, 2001 vs. Pittsburgh (OT)

		COMPLETIONS
CAREER	2757	Andy Dalton
	2654	Ken Anderson
	2024 2015	Carson Palmer
	1240	Jeff Blake
SEASON	373	Carson Palmer200
(total)	364	Andy Dalton2016
,	363	Andy Dalton2013
	362	Carson Palmer
	345	Carson Palmer
SEASON (average per	24.22 23.31	Ken Anderson (218 comp./nine games)
team game)	22.75	Andy Dalton (364 comp./16 games)
tou gao,	22.69	Andy Dalton (363 comp./16 games)
	22.63	Carson Palmer (362 comp./16 games)2010
GAME	40	Ken Anderson Dec. 20, 1982 at San Diego
	37	Carson PalmerNov. 18, 2007 vs. Arizona
	36 35	Carson Palmer Oct. 24, 2010 at Atlanta Jon Kitna Dec. 30, 2001 vs. Pittsburgh (OT
	35	Andy DaltonSept. 8, 2019 at Seattle
		COMPLETION PERCENTAGE
CAREER	62.92	Carson Palmer (2024 comp./3217 att.)
	61.97	Andy Dalton (2757 comp./4449 att.)
	59.31	Ken Anderson (2654 comp./4475 att.)
	59.11	Jon Kitna (1009 comp./1707 att.)
	56.54 56.36	Boomer Esiason (2015 comp./3564 att.)
NOTE: Minimu		
SEASON	70.55	Ken Anderson (218 comp./309 att.)
	67.78	Carson Palmer (345 comp./509 att.)200
	66.67	Ken Anderson (198 comp./297 att.)
	66.06	Andy Dalton (255 comp./386 att.)
	64.94 64.87	Ken Anderson (213 comp./328 att.)
NOTE: Minimu		npts per games in season.
GAME	90.91	Ken Anderson (20/22)Nov. 10, 1974 vs. Pittsburgl
	87.10	Ken Anderson (27/31) Jan. 2, 1983 at Houston Oilers
	86.96	Turk Schonert (20/23)Nov. 25, 1984 vs. Atlanta
	84.21 83.33	Carson Palmer (32/38)
	83.33	Andy Dalton (25/30)
NOTE: Minimu	um 20 atten	npts.
		PASSING YARDS
CAREER	32,838	Ken Anderson
	31,594	Andy Dalton
	27,149 22,694	Boomer Esiason
	15,134	Jeff Blake 1994-99
SEASON	4293	Andy Dalton2013
(total)	4206	Andy Dalton 2016
/	4131	Carson Palmer200
	4035	Carson Palmer
	3970	Carson Palmer2010
SEASON	277.22	Ken Anderson (2495 yards/nine games)
(average per team game)	268.31 262.88	Andy Dalton (4293 yards/16 games)2013 Andy Dalton (4206 yards/16 games)2010
wam game)	258.19	Carson Palmer (4131 yards/16 games)201
	252.19	Carson Palmer (4035 yards/16 games)2006
NOTE: Minimu	um average	of 14 attempts per games in season.
GAME	490	Boomer EsiasonOct. 7, 1990 at L.A. Rams (OT
	447 440	Ken Anderson
		Carson Palmer
	425	
	425 418	Andy DaitonSept. 8, 2019 at Seattle
	418	GE YARDS PER PASSING ATTEMPT
	418	GE YARDS PER PASSING ATTEMPT
CAREER	418 AVERA (7.62 7.34	GE YARDS PER PASSING ATTEMPT Boomer Esiason (27,149 yards/3564 att.) 1984-92, 9 Ken Anderson (32,838 yards/4475 att.) 1971-86
	418 AVERA 7.62 7.34 7.10	BOME YARDS PER PASSING ATTEMPT Boomer Esiason (27,149 yards/3564 att.)
	418 AVERA (7.62 7.34 7.10 7.05	BOME YARDS PER PASSING ATTEMPT Boomer Esiason (27,149 yards/3564 att.)
	418 AVERA 7.62 7.34 7.10	Boomer Esiason (27,149 yards/3564 att.)
CAREER	418 AVERA 7.62 7.34 7.10 7.05 6.81 6.62	Boomer Esiason (27,149 yards/3564 att.)
	418 AVERA 7.62 7.34 7.10 7.05 6.81 6.62	BE YARDS PER PASSING ATTEMPT Boomer Esiason (27,149 yards/3564 att.)
CAREER NOTE: Minimu	418 AVERAC 7.62 7.34 7.10 7.05 6.81 6.62 um 500 atte 9.41 9.21	Be Yards PER PASSING ATTEMPT Boomer Esiason (27,149 yards/3564 att.)
CAREER NOTE: Minimu	418 AVERA (7.62 7.34 7.10 7.05 6.81 6.62 <i>um</i> 500 atte 9.41 9.21 8.44	Boomer Esiason (27,149 yards/3564 att.)
CAREER NOTE: Minimu	418 AVERAC 7.62 7.34 7.10 7.05 6.81 6.62 um 500 atte 9.41 9.21	Be Yards PER PASSING ATTEMPT Boomer Esiason (27,149 yards/3564 att.)

CAREER 204 Andy Dalton 2011-1 197 Ken Anderson 1971-8 187 Boomer Esiason 1984-92 9 154 Carson Palmer 2003-1 1984-92 9 3			TOUCHDOW	N PASSES
SEASON 33 Andy Dalton 201	CAREER	197 187 154	Andy Dalton Ken Anderson Boomer Esiason Carson Palmer	
28	SEASON	33	Andy Dalton	2013
Carson Palmer		28 28	Boomer Esiason Boomer Esiason	
Section				
PASSES HAD INTERCEPTED	GAME	5 5 5	Boomer Esiason Boomer Esiason Carson Palmer	Dec. 21, 1986 vs. N.Y. Jets Oct. 29, 1989 vs. Tampa Bay Oct. 25, 2009 vs. Chicago
CAREER			•	
SEASON 22	CAREER	160 131 118 100	Ken Anderson Boomer Esiason Andy Dalton Carson Palmer	1971-86 1984-92, 97 2011-19 2003-10
20	SEASON	22	Ken Anderson Boomer Esiason	
## CAREER 87.5 Andy Dalton Andy Dalton Andy Dalton 2011-1 ## 86.9 Carson Palmer 2003-1 ## 81.9 Ken Anderson 1984-92.9 ## 81.9 Virgil Carter 1970-7 ## 80.9 Virgil Carter 1970-7 ## 81.9 Virgil Carter 1970-7 ## 80.9 Virgil Carter 1970-7 ## 80.9 Virgil Carter 1970-7 ## 80.0 106.3 Andy Dalton 201 ## 80.0 201 201 201 ## 80.0 201 201 201 201 ## 80.0 201 201 201 201 201 ## 80.0 201 201 201 201 201 ## 80.0 201 201 201 201 201 ## 80.0 201 201 201 201 201 201 ## 80.0 201 201 201 201 201 201 ## 80.0 201 201 201 201 201 201 ## 80.0 201 201 201 201 201 201 201 ## 80.0 201 201 201 201 201 201 201 ## 80.0 201 201 201 201 201 201 201 ## 80.0 201 201 201 201 201 201 201 ## 80.0 201 2		20 20	Carson Palmer Carson Palmer	
CAREER 87.5 Andy Dalton 2011-1 86.9 Carson Palmer 2003-1 83.1 Boomer Esiason 1984-92, 9 81.9 Ken Anderson 1971-8 79.3 Jeff Blake 1994-9 74.9 Virgil Carter 1970-7 NOTE: Minimum 500 attempts SEASON 106.3 Andy Dalton 201 101.1 Carson Palmer 200 98.4 Ken Anderson 198 97.4 Boomer Esiason 198 95.7 Ken Anderson 198 95.7 Ken Anderson 197 NOTE: Minimum 14 attempts per games in season LONGEST PASSES 94-td Ken Anderson to Billy Brooks Nov. 13, 1977 at Minnesot 90-td Virgil Carter to Speedy Thomas Sept. 19, 1971 vs. Philadelphi 88-td Jeff Blake to Darnay Scott Sept. 19, 1971 vs. Philadelphi 88-td Blake to Darnay Scott Sept. 19, 1971 vs. Philadelphi 86-td Boomer Esiason Nov. 6, 1988	GAME		(many times; most	Oct. 16, 1988 at New England trecently Andy Dalton, Dec. 15, 2019 vs.
86.9 Carson Palmer 2003-1				
SEASON	CAREER	86.9 83.1 81.9 79.3	Carson Palmer Boomer Esiason Ken Anderson Jeff Blake	
SEASON	NOTE: Minim	14.9 num 500 atter	nnto	
SEASON S Boomer Esiason 1984-92, 9 19 SEASON S Boomer Esiason 1994-9 4 Ken Anderson to Billy Brooks Nov. 13, 1977 at Minnesot Sept. 19, 1971 vs. Philadelphi Set. 2003-1 8 3 4 Boomer Esiason 1984-92, 9 19 Ken Anderson 1984-92, 9 19 Ken Anderson 1994-9		101.1 98.4 97.4 95.7	Andy Dalton	2015 2005 1981 1988 1974
94-td Ken Anderson to Billy Brooks Nov. 13, 1977 at Minnesot 90-td Virgil Carter to Speedy Thomas Sept. 19, 1971 vs. Philadelphi 88-td Jeff Blake to Darnay Scott Sept. 17, 1995 at Seattl 86-td Boomer Esiason to Eddie Brown Nov. 6, 1988 vs. Pittsburg MOST 300-YARD GAMES CAREER 28 Andy Dalton 2011-1 23 Boomer Esiason 1984-92, 9 19 Ken Anderson 1971-8 17 Carson Palmer 2003-1 8 Jeff Blake 1994-9 SEASON 5 Boomer Esiason 198 5 Carson Palmer 200 5 Andy Dalton 201 4 Ken Anderson 198 4 Boomer Esiason 198 4 Boomer Esiason 198 4 Carson Palmer 201 4 Andy Dalton 201 5 Ken Anderson 1984 (Games 6-9 3	NOTE: Minim	num 14 attem		
90-td Normal Sept. Virgil Carter to Speedy Thomas Sept. 19, 1971 vs. Philadelphi Sept. 17, 1995 at Seattl. 86-td Boomer Esiason to Eddie Brown Nov. 6, 1988 vs. Pittsburg Andy Dalton to Brandon LaFell Dec. 24, 2016 at Houston Texan MOST 300-YARD GAMES CAREER 28 Andy Dalton 2011-1 23 Boomer Esiason 1984-92, 9 19 Ken Anderson 1971-8 17 Carson Palmer 2003-1 8 Jeff Blake 1994-9 SEASON 5 Boomer Esiason 198 5 Carson Palmer 200 5 Andy Dalton 201 4 Ken Anderson 198 4 Boomer Esiason 201 4 Andy Dalton 201 4 Andy Dalton 201 4 Andy Dalton 201 4 Andy Dalton 2013 (Games 6-9 3 Ken Anderson 1984 (Games 1-3 3 Andy Dalton 2015 (Games 3-5	91-td Kan I	Anderson to P		
CAREER 28 Andy Dalton 2011-1 23 Boomer Esiason 1984-92, 9 19 Ken Anderson 1971-8 17 Carson Palmer 2003-1 8 Jeff Blake 1994-9 SEASON 5 Boomer Esiason 198 5 Carson Palmer 200 5 Andy Dalton 201 4 Ken Anderson 198 4 Boomer Esiason 198 4 Boomer Esiason 198 4 Boomer Esiason 201 4 Andy Dalton 201 4 Andy Dalton 201 4 Andy Dalton 201 CONSECUTIVE 4 Andy Dalton 2013 (Games 6-9 3 Ken Anderson 1984 (Games 1-3 3 Andy Dalton 2015 (Games 3-5	90-td Virgil 88-td Jeff B 86-td Boom	Carter to Spe Blake to Darna ner Esiason to	edy Thomas y Scott Eddie Brown	Sept. 19, 1971 vs. Philadelphia Sept. 17, 1995 at Seattle Nov. 6, 1988 vs. Pittsburgh
23 Boomer Esiason 1984-92, 9 19 Ken Anderson 1971-8 17 Carson Palmer 2003-1 8 Jeff Blake 1994-9 SEASON 5 Boomer Esiason 198 5 Carson Palmer 200 5 Andy Dalton 201 4 Ken Anderson 198 4 Boomer Esiason 198 4 Boomer Esiason 198 4 Carson Palmer 201 4 Andy Dalton 201 4 Andy Dalton 201 CONSECUTIVE 4 Andy Dalton 2013 (Games 6-9 3 Ken Anderson 1984 (Games 1-3 3 Andy Dalton 2015 (Games 3-5				
5 Carson Palmer 200 5 Andy Dalton 201 4 Ken Anderson 198 4 Boomer Esiason 198 4 Boomer Esiason 198 4 Carson Palmer 201 4 Andy Dalton 201 4 Andy Dalton 201 4 Andy Dalton 201 CONSECUTIVE 4 Andy Dalton 2013 (Games 6-9 3 Ken Anderson 1984 (Games 1-3 3 Andy Dalton 2015 (Games 3-5	CAREER	23 19 17	Boomer Esiason Ken Anderson Carson Palmer	
CONSECUTIVE 4 Andy Dalton 2013 (Games 6-9 3 Ken Anderson 1984 (Games 1-3 3 Andy Dalton 2015 (Games 3-5	SEASON	5 5 4 4 4 4 4 4	Carson Palmer Andy Dalton Ken Anderson Boomer Esiason Carson Palmer Andy Dalton	2007 2013 1982 1985 2010 2015 2016
	CONSECUTI	3	Andy Dalton Ken Anderson Andy Dalton	

1 0		
		RECEIVING
		TOTAL RECEPTIONS
CAREER	751 602 530 507 417	Chad Johnson 2001-10 A.J. Green 2011-19 Carl Pickens 1992-99 T.J. Houshmandzadeh 2001-08 Cris Collinsworth 1981-88
SEASON	112 100 99 98 97 97	T.J. Houshmandzadeh 2007 Carl Pickens 1996 Carl Pickens 1995 A.J. Green 2013 Chad Johnson 2005 A.J. Green 2012
GAME	13 12	Carl Pickens
		RECEIVING YARDS
CAREER	10,783 8907 7101 6887 6698	Chad Johnson 2001-10 A.J. Green 2011-19 Isaac Curtis 1973-84 Carl Pickens 1992-99 Cris Collinsworth 1981-88
SEASON	1440 1432 1426 1369 1355	Chad Johnson 2007 Chad Johnson 2005 A.J. Green 2013 Chad Johnson 2006 Chad Johnson 2003
GAME	260 227 224 222 216	Chad Johnson
	AVE	RAGE YARDS PER RECEPTION
CAREER	17.07 16.90 16.68 16.06 15.48	Isaac Curtis (7101 yards/416 rec.) 1973-84 Eddie Brown (6134 yards/363 rec.) 1985-91 Tim McGee (4703 yards/282 rec.) 1986-92, 94-95 Cris Collinsworth (6698 yards/417 rec.) 1981-88 Darnay Scott (5975 yards/386 rec.) 1994-2001
NOTE: Minim	um 100 rece	ptions.
SEASON NOTE: Minim	24.02 22.57 21.38 21.23 21.10 um 30 recep	Eddie Brown (1273 yards/53 rec.) 1988 Bob Trumpy (835 yards/37 rec.) 1969 Eric Crabtree (855 yards/40 rec.) 1969 Isaac Curtis (934 yards/44 rec.) 1975 Isaac Curtis (633 yards/30 rec.) 1974 #fions 1974
		RECEIVING TOUCHDOWNS
CAREER	66 63 63 53 41	Chad Johnson 2001-10 Carl Pickens 1992-99 A.J. Green 2011-19 Isaac Curtis 1973-84 Eddie Brown 1985-91
SEASON	17 13 12 12 11 11	Carl Pickens 1995 Tyler Eifert 2015 Carl Pickens 1996 T.J. Houshmandzadeh 2007 Carl Pickens 1994 A.J. Green 2012 A.J. Green 2013
GAME	4 3	Marvin Jones
		LONGEST RECEPTIONS
90-td Speed 88-td Darna 86-td Eddie	dy Thomas fr by Scott from Brown from	Ken Anderson

CAREER	33 31 20 19 18	A.J. Green 2011-19 Chad Johnson 2001-10 Isaac Curtis 1973-84 Carl Pickens 1992-99 Cris Collinsworth 1981-88
SEASON	6555555555	A.J. Green 2013 Eddie Brown 1988 Tim McGee 1989 Carl Pickens 1994 Carl Pickens 1995 Chad Johnson 2002 Chad Johnson 2003 Chad Johnson 2007 A.J. Green 2012 A.J. Green 2014
CONSECUTIV	E 5 4 3 3 3 3 3	A.J. Green 2013 (Games 6-10) Carl Pickens 1994 (Games 10-13) Isaac Curtis 1973 (Games 13-14) to '74 (Game 1) Chad Johnson 2002 (Games 9-11) Chad Johnson 2006 (Games 9-11) T.J. Houshmandzadeh 2007 (Games 3-5)
		PUNTING TOTAL PUNTS
CAREER	843 746 700 379 285	Kevin Huber 2009-19 Lee Johnson 1988-98 Pat McInally 1976-85 Kyle Larson 2004-08 Dave Lewis 1970-73
SEASON	100 94 91 91 90	Kyle Larson 2008 Daniel Pope 2000 Pat McInally 1978 Kevin Huber 2011 Lee Johnson 1993
GAME	11 11 11 11	Lee Johnson
CAREER	38,012 32,196 29,307 15,900 12,447	Kevin Huber 2009-19 Lee Johnson 1988-98 Pat McInally 1976-85 Kyle Larson 2004-08 Dave Lewis 1970-73
SEASON (total)	4101 4023 3954 3945 3919	Kevin Huber. 2017 Kevin Huber. 2011 Lee Johnson. 1993 Kyle Larson 2008 Pat McInally 1978
SEASON (average per team game)	260.79 256.31 251.44 247.13 246.56	Dave Lewis (3651 yards/14 games) 1970 Kevin Huber (4101 yards/16 games) 2017 Kevin Huber (4023 yards/16 games) 2011 Lee Johnson (3954 yards/16 games) 1993 Kyle Larson (3945 yards/16 games) 2008
GAME	558 483 480 474 465	Kevin Huber
OAREER		VERAGE YARDS PER PUNT
CAREER NOTE: Minimu	45.09 43.67 43.16 41.95 41.87 41.46	Kevin Huber (38,012 yards/843 punts) 2009-19 Dave Lewis (12,447 yards/285 punts) 1970-73 Lee Johnson (32,196 yards/746 punts) 1988-98 Kyle Larson (15,900 yards/379 punts) 2004-08 Pat McInally (29,307 yards/700 punts) 1976-85 Dale Livingston (5805 yards/140 punts) 1968-69
SEASON NOTE: Minimu	46.84 46.60 46.58 46.32 46.22	Kevin Huber (3419 yards/73 punts) 2014 Kevin Huber (4101 yards/88 punts) 2017 Kevin Huber (3540 yards/76 punts) 2012 Kevin Huber (3613 yards/78 punts) 2016 Dave Lewis (3651 yards/79 punts) 1970
GAME NOTE: Minimu	63.00 55.67 55.67 55.50 55.00	Will Brice (189 yds./three punts)Sept. 12, 1999 at Tennessee Pat McInally (167 yds./three punts)Sept. 27, 1981 vs. Buff. (OT) Kevin Huber (167 yds./three punts)Dec. 29, 2019 vs. Cleveland Kevin Huber (222 yds./four punts)Dec. 1, 2013 at San Diego Lee Johnson (220 yds./four punts)Oct. 24, 1993 at Houston Oilers
	•	

MOST 100-YARD GAMES

(Regulai-seas	ori iriaivid	uai recoras, continue	eu)
		NET YARDS PI	ER PUNT
		(SINCE 19	976)
CAREER	40.00 35.74 35.28 33.96 32.36	Kyle Larson Lee Johnson Pat McInally Nick Harris	2009-19 2004-08 1988-98 1976-85 2001-03
NOTE: Minimum	100 punt	S.	
NOTE: Minimum GAME	42.11 42.10 41.97 40.80 40.50 40 punts 55.5 51.3 50.3 49.0	Kevin Huber	
NOTE: Minimum	three pur		<u> </u>
		INSIDE-20 P	PUNTS
		(SINCE 19	976)
CAREER	296 186 157 109 37	Lee Johnson Pat McInally Kyle Larson	
SEASON	33 32 30 29 28	Kevin Huber Kevin Huber Kevin Huber	2012 2017 2019 2018 2018 2008
GAME	6 5 5 5 5	Kevin Huber Pat McInally Pat McInally Kevin Huber Kevin Huber	Nov. 2, 1997 vs. San Diego Sept. 14, 2017 vs. Houston Texans Oct. 5, 1980 at Green Bay Oct. 21, 1984 vs. Cleveland Sept. 13, 2009 vs. Denver Sept. 26, 2010 at Carolina
	75 75 73 72 72 72	Kevin Huber Brad Costello Will Brice Kevin Huber	UNTS Oct. 9, 2005 at Jacksonville Dec. 1, 2013 at San Diego Dec. 13, 1998 at Indianapolis Sept. 12, 1999 at Tennessee Oct. 10, 2010 vs. Tampa Bay Dec. 11, 2016 at Cleveland
		PUNT RET	URNS
CAREER	153 140 130 112 98	Mike Martin Lemar Parrish Alex Erickson	2011-15 2011-15 1983-89 1970-77 2016-19 2010-17
SEASON	51 43 40 39 36	Patrick Robinson Quan Cosby Alex Erickson Brandon Tate	2011 1993 2009 2017 2013
GAME	7 7 7 6	Craig Yeast Brandon Tate	

		PUNT RETURN YARDS	
CAREER	1411 1381 1201 1115 842	Brandon Tate	
SEASON	543 474 376 338 336	Brandon Tate	
GAME	126 114 106 100 95	T.J. Houshmandzadeh	Sept. 20, 2009 at Green Bay Oct. 8, 1972 vs. Denver Sept. 20, 1992 at Green Bay .Oct. 6, 1974 vs. Washington
		AGE YARDS PER PUNT F	
CAREER NOTE: Minim	11.38 9.99 9.86 9.74 9.64 9.24	Adam Jones (1115 yards/98 ret.) Quan Cosby (699 yards/70 ret.) Mike Martin (1381 yards/140 ret.) Peter Warrick (526 yards/54 ret.) Corey Sawyer (482 yards/50 ret.) Lemar Parrish (1201 yards/130 ret	
SEASON NOTE: Minim	18.778 15.667 12.045 11.850 11.808 um 1.25 retu	Lemar Parrish (338 yards/18 ret.). Mike Martin (376 yards/24 ret.) Adam Jones (265 yards/22 ret.) Quan Cosby (474 yards/40 ret.) Corey Sawyer (307 yards/26 ret.) per game in season.	
		RETURNS FOR TOUCH	DOWNS
CAREER	4 2 2 2	Lemar Parrish	
SEASON	2 2 1	Lemar Parrish Craig Yeast (many times; most recently Adam of	1999
GAME	1	(many times; most recently Adan Cleveland) ONGEST PUNT RETURN	
	95-td 90-td 86-td 86 82-td		Sept. 20, 1992 at Green Bay Oct. 6, 1974 vs. Washington I, 1999 vs. Baltimore Ravens Nov. 25, 2001 at Cleveland t. 25, 1994 at Houston Oilers
		KICKOFF RETURNS	S
	1	OTAL KICKOFF RETURI	NS
CAREER	146 145 136 122 115	Tremain Mack	
SEASON	64 59 56 55 53	Tab Perry. Glenn Holt Bernard Scott Deacon Turner Brandon Bennett	
GAME	8 8 7	Eric Bieniemy	lov. 20, 2005 vs. Indianapolis adon Tate, Oct. 5, 2014 at
445		KICKOFF RETURN YARD	
CAREER	3583 3517 2961 2752 2601	Tremain Mack	
SEASON	1562 1432 1382 1257 1231	Tab Perry Glenn Holt Tremain Mack Bernard Scott Brandon Bennett	
GAME	228 212 206 201 197	Brandon Bennett	Nov. 1, 1998 vs. Denver Nov. 15, 2009 at Pittsburgh .Oct. 26, 1997 at N.Y. Giants

(Regular-seas	(Regular-season individual records, continued)			
	ΔVERAG	SE YARDS PER KICKOFF RETURN		
CAREER NOTE: Minimul	26.35 24.77 24.66 24.54 24.48 24.27	Adam Jones (1344 yards/51 ret.) 2010-17 Alex Erickson (2601 yards/105 ret.) 2016-19 Lemar Parrish (1504 yards/61 ret.) 1970-77 Tremain Mack (3583 yards/146 ret.) 1997-2000 Bernard Scott (1787 yards/73 ret.) 2009-12 Glenn Holt (2961 yards/122 ret.) 2006-08		
SEASON	31.26 31.25 27.93 27.10 26.23	Adam Jones (844 yards/27 ret.) 2014 Brandon Wilson (625 yards/20 ret.) 2019 Alex Erickson (810 yards/20 ret.) 2016 Tremain Mack (1382 yards/51 ret.) 1999 Alex Erickson (1049 yards/40 ret.) 2018 ms per games in season.		
NOTE. William		FF RETURNS FOR TOUCHDOWNS		
CAREER	2	Tremain Mack		
SEASON	1	(many times; most recently Brandon Wilson, 2019)		
GAME	1	(many times; most recently Brandon Wilson, Oct. 13, 2019 at at Baltimore Ravens)		
	LO	NGEST KICKOFF RETURNS		
	102-td 100-td 99-td 98-td 97-td 97-td 97			
		INTERCEPTIONS		
		TOTAL INTERCEPTIONS		
CAREER	65 33 31 26 25	Ken Riley 1969-83 Louis Breeden 1978-87 David Fulcher 1986-92 Leon Hall 2007-15 Lemar Parrish 1970-77		
SEASON	10	Deltha O'Neal2005		

	97-ta 97-td 97	Tremain Mack Sept. 27, 1998 at Baltimore Ravens Adam Jones Oct. 12, 2014 vs. Carolina
		INTERCEPTIONS
		TOTAL INTERCEPTIONS
CAREER	65 33 31 26 25	Ken Riley 1969-83 Louis Breeden 1978-87 David Fulcher 1986-92 Leon Hall 2007-15 Lemar Parrish 1970-77
SEASON	10 9 8 8 8 8	Deltha O'Neal 2005 Ken Riley 1976 Ken Riley 1983 David Fulcher 1989 Ashley Ambrose 1996 Tory James 2004 Reggie Nelson 2015
GAME	33333333	Lemar ParrishDec. 17, 1972 at Houston OilersKen RileyDec. 12, 1976 at N.Y. JetsLouis BreedenDec. 14, 1980 at Chicago (OT)Ken RileyNov. 28, 1982 vs. L.A. RaidersDavid FulcherOct. 1, 1989 at Kansas CityDavid FulcherDec. 17, 1989 vs. Houston OilersDeltha O'NealSept. 18, 2005 vs. MinnesotaLeon HallDec. 21, 2008 at Cleveland

	INT	ERCEPTION RETURN YARDS
CAREER	596 558 354 333 305	Ken Riley 1969-83 Louis Breeden 1978-87 Lemar Parrish 1970-77 Reggie Nelson 2010-15 Ray Griffin 1978-84
SEASON	167 145 141 131 126	Ray Griffin. 1979 Louis Breeden 1981 Ken Riley 1976 Shawn Williams 2018 Darryl Williams 1993
GAME	107 102 102 101 97	James Francis Nov. 22, 1992 vs. Detroit Louis Breeden Nov. 8, 1981 at San Diego Artrell Hawkins Nov. 3, 2002 at Houston Texans Dre Kirkpatrick Nov. 19, 2017 at Denver Darryl Williams Nov. 7, 1993 vs. Pittsburgh
	LONG	EST INTERCEPTION RETURNS
	102-td 102-td 101 97-td 96-td	Louis Breeden Nov. 8, 1981 at San Diego Artrell Hawkins Nov. 3, 2002 at Houston Texans Dre Kirkpatrick Nov. 19, 2017 at Denver Darryl Williams Nov. 7, 1993 vs. Pittsburgh Ray Griffin Nov. 11, 1979 vs. San Diego
IN.	TERCEP'	TION RETURNS FOR TOUCHDOWNS
CAREER	5 4 3 3 3 3 3	Ken Riley 1969-83 Lemar Parrish 1970-77 Ray Griffin 1978-84 James Griffin 1983-85 James Francis 1990-98 Johnathan Joseph 2006-10 Leon Hall 2007-15
SEASON	2 2 2 2 2	Lemar Parrish 1972 Tommy Casanova 1976 Scott Perry 1978 Ray Griffin 1980 Ken Riley 1983
GAME	2	Lemar ParrishDec. 17, 1972 at Houston Oilers
		SACKS
		TOTAL SACKS
		(SINCE 1976)
CAREER	83.5 81.5 75.5 62.5 59.0	Eddie Edwards 1977-88 Carlos Dunlap 2010-19 Geno Atkins 2010-19 Reggie Williams 1976-89 Ross Browner 1978-86
SEASON	22.0 13.5 13.0 12.5 12.0	Coy Bacon 1976 Carlos Dunlap 2015 Eddie Edwards 1983 Geno Atkins 2012 Eddie Edwards 1980
GAME	5.0 5.0 4.0 3.5 3.0	Eddie Edwards

REGULAR-SEASON TEAM RECORDS

		WINS/LOSSES		
		GAMES WON		
SEASON	12 12 12 11 11	1981 1988 2015 1975 2005 2013		
	HIGI	HEST WINNING PERCENTAGE		
SEASON	.786 .750 .750 .750 .714 .714	1975 (11-3) 1981 (12-4) 1988 (12-4) 2015 (12-4) 1973 (10-4) 1976 (10-4)		
ALL CAMES		ONSECUTIVE GAMES WON		
ALL GAMES	8 8 7	1970 (Games 8-14) and 1971 (Game 1) 2015 (Games 1-8) 1973 (Games 9-14) and 1974 (Game 1)		
ONE SEASON	8 7 6 6 6	2015 (Games 1-8) 1970 (Games 8-14) 1973 (Games 9-14) 1975 (Games 1-6) 1988 (Games 1-6)		
HOME GAME	S 11 10 9 9 8	2012 (one), 2013 (eight) and 2014 (two) 1988 (eight) and 1989 (two) 1975 (three) and 1976 (six) 2012 (one) and 2013 (eight) 1973 (seven) and 1974 (one)		
ROAD GAME	S 5 4	2008 (one) and 2009 (four) (seven times; most recently 2015)		
SEASON	14	GAMES LOST 2002		
JEAGUN	14 14 13	2002 2019 (four times; most recently 1998)		
LOWEST WINNING PERCENTAGE				
.1:	25 (2-14) 25 (2-14) 88 (3-13)	2002 2019 (four times; most recently 1998)		
		ONSECUTIVE GAMES LOST		
ALL GAMES	13 11 10 9 9	2018 (Games 15-16) and 2019 (Games 1-11) 1992 (Game 16) and 1993 (Games 1-10) 2010 (Games 4-13) 1977 (Game 14) and 1978 (Games 1-8) 1993 (Game 16) and 1994 (Games 1-8) 1998 (Games 6-14)		
HOME GAME	S 11 7 6 6	1998 (five) and 1999 (six) 2002 1987 1992 (one) and 1993 (five)		
ROAD GAME	\$ 15 13 10 10	1992 (three), 1993 (eight) and 1994 (four) 2018 (five) and 2019 (eight) 1979 (eight) and 1980 (two) 1990 (two) and 1991 (eight)		
ONE SEASON	11 10 10 9 8	2019 (Games 1-11) 1993 (Games 1-10) 2010 (Games 4-13) 1998 (Games 6-14) (four times; most recently 2008, Games 1-8)		

		SCORING
		POINTS SCORED
SEASON	448 441 430 421 421	1988 1985 2013 1981 2005
GAME	61 61 58 56 55	Dec. 17, 1972 at Houston Oilers Dec. 17, 1989 vs. Houston Oilers Nov. 28, 2004 vs. Cleveland Oct. 29, 1989 vs. Tampa Bay Nov. 6, 1983 at Houston Oilers
HALF	45 41 38 38	Dec. 17, 1972 at Houston Oilers 2nd half Dec. 21, 1975 vs. San Diego 1st half Dec. 20, 1970 vs. Boston 1st half Nov. 20, 1983 vs. Houston Oilers 1st half
QUARTER	31 28 28 28 27 27 27	Nov. 17, 2013 vs. Cleveland 2nd quarter Dec. 17, 1972 at Houston Oilers 4th quarter Oct. 23, 1988 vs. Houston Oilers 1st quarter Nov. 19, 1989 vs. Detroit 2nd quarter Oct. 5, 1986 at Green Bay 2nd quarter Dec. 21, 1975 vs. San Diego 1st quarter nest point total in a third quarter is 21 (five times), most recently
Dec. 17, 1989 vs		
054001		TOUCHDOWNS
SEASON	59 54 53 52 51 51	1988 2013 1985 1989 1981 1986
GAME	8 8 7	Oct. 29, 1989 vs. Tampa Bay Dec. 17, 1989 vs. Houston Oilers (eight times; most recently Oct. 27, 2013 vs. N.Y. Jets)
		RUSHING TOUCHDOWNS
SEASON	27 24 24 23 23	1988 1983 1986 1979 1997
GAME	5 5 4	Nov. 6, 1983 at Houston Oilers Oct. 23, 1988 vs. Houston Oilers (eight times; most recently Oct. 4, 2015 vs. Kansas City)
		PASSING TOUCHDOWNS
SEASON	33 32 32 31 31	2013 1989 2005 1985 2015
GAME	6 6 5 5 5 5	Oct. 29, 1989 vs. Tampa Bay Sept. 16, 2007 at Cleveland Dec. 21, 1986 vs. N.Y. Jets Dec. 17, 1989 vs. Houston Oilers Oct. 25, 2009 vs. Chicago Oct. 27, 2013 vs. N.Y. Jets
CEACON		DINTS AFTER TOUCHDOWNS
SEASON	56 52 50 50 49 49	1988 2013 1986 1989 1981 1985
GAME	8 7	Oct. 29, 1989 vs. Tampa Bay (seven times; most recently Oct. 27, 2013 vs. N.Y. Jets)

(Regular-sea	(Regular-season team records — scoring, continued)				
	FIELD GOALS				
SEASON (total)	33 31 30 29 28 28 28	2011 2007 2012 1995 1994 2005 2016			
SEASON (average per team game)	2.06 1.94 1.93 1.88 1.81 1.79	2011 (33 field goals/16 games) 2007 (31 field goals/16 games) 1972 (27 field goals/14 games) 2012 (30 field goals/16 games) 1995 (29 field goals/16 games) 1970 (25 field goals/14 games)			
GAME	7 6 5	Nov. 11, 2007 at Baltimore Ravens Nov. 6, 1994 at Seattle (OT) (eight times; most recently Sept. 29, 2016 vs. Miami)			
SEASON	3 2	1993 (four times; most recently 1995)			
GAME	1	(many times; most recently Nov. 27, 2016 at Baltimore Ravens)			
		OFFENSE FIRST DOWNS			
SEASON	361 351 348 348 344	1981 1988 1986 1989 1985			
GAME	35 35 34 34 34 34	Dec. 17, 1989 vs. Houston Oilers Oct. 30, 2016 vs. Washington (OT) [at London, England] Nov. 17, 1975 vs. Buffalo Dec. 7, 1975 at Philadelphia Nov. 27, 1988 vs. Buffalo Dec. 4, 1997 vs. Tennessee			
	0.400	TOTAL NET YARDS			
SEASON	6490 6101 6057 5968 5900	1986 1989 1988 1981 1985			
GAME	621 584 584 582 571	Dec. 21, 1986 vs. N.Y. Jets Dec. 7, 1986 at New England Dec. 17, 1989 vs. Houston Oilers Oct. 7, 1990 at L.A. Rams (OT) Nov. 22, 1981 vs. Denver			
SEASON	2710	NET YARDS RUSHING 1988			
OLAGON	2533 2483 2329 2314	1986 1989 1979 2000			
GAME	407 300 292 279 276	Oct. 22, 2000 vs. Denver Dec. 7, 1986 at New England Dec. 3, 2000 vs. Arizona Dec. 12, 1999 vs. Cleveland Dec. 4, 1997 vs. Tennessee			
SEASON	563	RUSHING ATTEMPTS 1988			
JEROON .	560 542 540 538	1979 1983 1984 1987			
GAME	61 57 55 55 55	Oct. 11, 1987 at Seattle Nov. 9, 2003 vs. Houston Texans Oct. 14, 1973 vs. Pittsburgh Dec. 4, 1977 at Kansas City Dec. 4, 1983 at Pittsburgh			
SEASON	4.862	E YARDS PER RUSHING ATTEMPT 1986 (2533 yards/521 att.)			
GEAGUN	4.602 4.813 4.694 4.685 4.675	1986 (2535 yards/521 att.) 1988 (2710 yards/563 att.) 1989 (2483 yards/529 att.) 2018 (1682 yards/359 att.) 2000 (2314 yards/495 att.)			

		NET YARDS PASSING
SEASON (total)	4136 4012 3995 3957 3942	2013 2007 1981 1986 2016
SEASON (average per team game)	259.89 258.50 250.75 249.69 247.31	1982 (2339 yards/nine games) 2013 (4136 yards/16 games) 2007 (4012 yards/16 games) 1981 (3995 yards/16 games) 1986 (3957 yards/16 games)
GAME	483 447 441 417 416	Oct. 7, 1990 at L.A. Rams (OT) Nov. 19, 1989 vs. Detroit Nov. 17, 1975 vs. Buffalo Nov. 12, 2006 vs. San Diego Dec. 21, 1986 vs. N.Y. Jets
		PASSING ATTEMPTS
SEASON	619 602 591 590 587	2019 2001 2002 2010 2013
GAME	68 56 56 54 54	Dec. 30, 2001 vs. Pittsburgh (OT) Dec. 20, 1982 at San Diego Dec. 22, 2019 at Miami (OT) Dec. 25, 1989 at Minnesota Sept. 18, 2016 at Pittsburgh
		COMPLETIONS
SEASON	373 365 364 364 362	2007 2010 2013 2016 2005
GAME	40 37 36 35 35	Dec. 20, 1982 at San Diego Nov. 18, 2007 vs. Arizona Oct. 24, 2010 at Atlanta Dec. 30, 2001 vs. Pittsburgh (OT) Sept. 8, 2019 at Seattle
CEACON		PASSES HAD INTERCEPTED
SEASON	30 26 25 23 22	1978 2001 1980 1990 (four times; most recently 2004)
GAME	5	(six times; most recently Nov. 25, 2001 at Cleveland)
		FEWEST SACKS ALLOWED
SEASON (total)	17 21 23 24 24	2007 2005 2014 1972 1973
SEASON (average per team game)	1.06 1.31 1.44 1.56 1.56	2007 (17 sacks/16 games) 2005 (21 sacks/16 games) 2014 (23 sacks/16 games) 1995 (25 sacks/16 games) 2011 (25 sacks/16 games)
CEACON	62	MOST SACKS ALLOWED
SEASON (total)	63 57 53 53 52	1979 1969 1993 1998 2000
0F400N	4.07	1969 (57 sacks/14 games) 1979 (63 sacks/16 games)
(average per team game)	3.94 3.31 3.31 3.25	1993 (53 sacks/16 games) 1998 (53 sacks/16 games) 2000 (52 sacks/16 games)
(average per	3.31 3.31	1993 (53 sacks/16 games) 1998 (53 sacks/16 games)

	DEFENSE			
		FEWEST POINTS ALLOWED		
SEASON (total)	177 210 229 231 235	1982 (strike season with nine games) 1976 1972 1973 1977		
SEASON (average per team game)	15.00 16.36 16.50 16.79 17.44	1976 (210 points/14 games) 1972 (229 points/14 games) 1973 (231 points/14 games) 1977 (235 points/14 games) 2015 (279 points;/16 games)		
GAME	0	(many times; most recently Dec. 14, 2014 at Cleveland)		
		MOST POINTS ALLOWED		
SEASON	460 456 455 452 437	1999 2002 2018 1998 1985		
GAME	52 51 51 51 50	Dec. 8, 2002 at Carolina Sept. 9, 1979 at Buffalo Sept. 16, 2007 at Cleveland Nov. 11, 2018 vs. New Orleans Dec. 20, 1982 at San Diego		
HALF	42 41 36 36	Nov. 12, 2006 vs. San Diego (2nd half) Sept. 9, 1979 at Buffalo (2nd half) Nov. 19, 1995 vs. Pittsburgh (2nd half) Dec. 8, 2002 at Carolina (2nd half)		
		VEST FIRST DOWNS ALLOWED		
GAME	5 6 7 8 8 8	Dec. 14, 2014 at Cleveland Oct. 14, 1973 vs. Pittsburgh Dec. 12, 1976 at N.Y. Jets Sept. 26, 1976 vs. Green Bay Nov. 30, 1969 at Buffalo Dec. 20, 1970 vs. Boston Nov. 28, 1971 vs. San Diego Sept. 29, 2016 vs. Miami		
	М	OST FIRST DOWNS ALLOWED		
GAME	34 34 33 33 33	Dec. 20, 1982 at San Diego Oct. 13, 1985 vs. N.Y. Giants Nov. 24, 1968 vs. Oakland Oct. 21, 2018 at Kansas City Nov. 11, 2018 vs. New Orleans		
		ST TOTAL NET YARDS ALLOWED		
SEASON (total)	2893 3552 3670 3705 3906	1982 (strike season with nine games) 1972 1976 1973 1971		
SEASON (average per team game)	253.71 262.14 264.64 270.44 279.00	1972 (3552 yards/14 games) 1976 (3670 yards/14 games) 1973 (3705 yards/14 games) 1983 (4327 yards/16 games) 1971 (3906 yards/14 games)		
GAME	36 72 107 130 137	Sept. 26, 1976 vs. Green Bay Dec. 12, 1976 at N.Y. Jets Dec. 14, 2014 at Cleveland Nov. 28, 1971 vs. San Diego Sept. 17, 1972 at New England		


	1100	TOTAL MET VARRO ALLOWER
OFACON		T TOTAL NET YARDS ALLOWED
SEASON (total)	6618 6349 6299	2018 1995 2019
	5911 5763	1979 1998
SEASON	413.63	2018 (6618 yards/16 games)
(average per	396.81	1995 (6349 yards/16 games)
team game)	393.69 381.21	2019 (6299 yards/16 games) 1969 (5337yards/14 games)
	369.44	1979 (5911 yards/16 games)
GAME	661	Dec. 20, 1982 at San Diego
	604 595	Nov. 24, 1968 vs. Oakland Nov. 19, 2006 at New Orleans
	576	Oct. 28, 2018 vs. Tampa Bay
	571	Sept. 15, 2019 vs. San Francisco
GAME	11	Dec. 12, 1999 vs. Cleveland
GAIVIE	22	Dec. 23, 1990 vs. Houston Oilers
	25	Sept. 19, 2004 vs. Miami
	26 27	Sept. 19, 1982 at Pittsburgh (OT) Oct. 13, 1985 vs. N.Y. Giants
	27	Sept. 15, 1996 vs. New Orleans
	MOST	NET YARDS RUSHING ALLOWED
GAME	313 309	Oct. 26, 1969 at Kansas City Dec. 7, 1969 at Oakland
	293	Nov. 12, 1972 vs. Oakland
	281	Dec. 22, 1985 at New England
	275	Oct. 7, 2001 at Pittsburgh
GAME	-35	T NET YARDS PASSING ALLOWED Sept. 26, 1976 vs. Green Bay
OANL	-4	Oct. 4, 1981 at Houston Oilers
	3	Sept. 15, 1974 vs. Cleveland Dec. 12, 1976 at N.Y. Jets
	8 19	Nov. 24, 1991 vs. L.A. Raiders
	MOST	NET YARDS PASSING ALLOWED
GAME	504	Nov. 19, 2006 at New Orleans
	486 450	Dec. 20, 1982 at San Diego Oct. 28, 2018 vs. Tampa Bay
	446	Oct. 30, 2016 vs. Washington (OT) [at London, England]
	443	Oct. 13, 1985 vs. New York Giants
0540011	0.4	INTERCEPTIONS
SEASON	34 31	1996 2005
	27	1971
	26 25	1976 1984
GAME	6	
GAIVIE	6	Nov. 28, 1971 vs. San Diego Dec. 12, 1976 at N.Y. Jets
		SACKS
SEASON	51	2012
(total)	48 46	2001 1976
	45	1992
	45	2011
SEASON	3.29	1976 (46 sacks/14 games)
(average per team game)	3.19 3.07	2012 (51 sacks/16 games) 1973 (43 sacks/14 games)
J)	3.00	2001 (48 sacks/16 games)
	2.81 2.81	1992 (45 sacks/16 games) 2011 (45 sacks/16 games)
GAME	8	Oct. 16, 1994 at Pittsburgh
	U	
OAME	8 7	Dec. 9, 2001 vs. Jacksonville (nine times; most recently Sept. 10, 2006 at Kansas City)

		PENALTIES
	FEW	EST PENALTIES INCURRED
SEASON	55 56 69	1969 1968 1982 (strike season with nine games) 1998 1970
	МО	ST PENALTIES INCURRED
SEASON	118 114 114 111	
GAME	16 16	Sept. 18, 2005 vs. Minnesota Oct. 6, 1985 vs. N.Y. Jets Nov. 7, 1999 at Seattle (three times; most recently Nov. 21, 1999 vs. Baltimore Ravens)

		FEWEST PENALTY YARDS INCURRED					
	SEASON (total)	475 556 586 591 618	1982 (strike season with nine games) 1969 1968 2008 1994				
	SEASON (average per team game)	36.94 38.63 38.75 39.19 39.71	2008 (591 yards/16 games) 1994 (618 yards/16 games) 1998 (620 yards/16 games) 1990 (627 yards/16 games) 1969 (556 yards/14 games)				
	MOST PENALTY YARDS INCURRED						
	SEASON (total)	1027 1027 1000 957 956	1999 2017 2013 2018 1978				
)	SEASON (average per team game)	65.79 64.19 64.19 62.50 61.36	1971 (921 yards/14 games) 1999 (1027 yards/16 games) 2017 (1027 yards/16 games) 2013 (1000 yards/16 games) 1977 (859 yards/14 games)				
	GAME	173 134 133 132 127	Dec. 4, 2017 vs. Pittsburgh Nov. 10, 2013 at Baltimore Ravens (OT) Oct. 1, 1978 at San Francisco Nov. 1, 1987 vs. Houston Oilers Nov. 21, 1999 vs. Baltimore Ravens				

OPPONENTS INDIVIDUAL RECORDS

		OPPUNENTS INDI	ATI	יטע	AL NECONDS
		SCORING			LONGEST PASSES
		TOTAL POINTS	99-td 94-td	Jeff Garc	ia to Andre' Davis
GAME	24	Roland Hooks, Sept. 9, 1979 at Buffalo (four rushing TDs)	87-td	Jerry Rho	ome to Charlie JoinerDec. 13. 1970 at Houston Oil
	24	Az-Zahir Hakim, Oct. 3, 1999 vs. St. Louis Rams (three receiving TDs/one punt return TD)	87-td	Kvle Orto	on to Brandon Stokley
	24	LaDainian Tomlinson, Nov. 12, 2006 vs. San Diego (four rushing TDs)	84-td 84-td	Jay Schr	oeder to Willie GaultNov. 5, 1989 at L.A. Raid
		TOUCHDOWNS		, , , ,	RECEIVING
GAME	4 Roland Hooks, Sept. 9, 1979 at Buffalo (four rushing TDs) 4 Az-Zahir Hakim. Oct. 3, 1999 vs. St. Louis Rams (three receiving				TOTAL RECEPTIONS
	4	Az-Zahir Hakim, Oct. 3, 1999 vs. St. Louis Rams (three receiving TDs/one punt return TD)	GAME	14	Jimmy Smith, Jan. 2, 2000 at Jacksonville (165 receiving yards)
	4	LaDainian Tomlinson, Nov. 12, 2006 vs. San Diego (four rushing TDs)	0,	13	Art Monk, Dec. 15, 1985 at Washington (230 receiving yards)
		FIELD GOALS		13 13	Hines Ward, Nov. 30, 2003 at Pittsburgh (149 receiving yards) Steve Smith, Sept. 27, 2015 at Baltimore Ravens (186 receiving yards
GAME	7 6	Cairo Santos, Oct. 4, 2015 vs. Kansas City (seven for seven) Chris Boswell, Dec. 18, 2016 vs. Pittsburgh (six for six)		12	Mark Bavaro, Oct. 13, 1985 vs. N.Y. Giants (176 receiving yards)
	5	(nine times; most recently Chris Boswell, Oct. 22, 2017 at Pittsburgh		12	Jack Doyle, Oct. 29, 2017 vs. Indianapolis (121 receiving yards)
		[five for five])	CAME	000	RECEIVING YARDS
	CO.	LONGEST FIELD GOALS	GAME	260 230	Wes Chandler, Dec. 20, 1982 at San Diego (10 receptions) Art Monk, Dec. 15, 1985 at Washington (13 receptions)
	60 59	Steve Cox, Oct. 21, 1984 vs. Cleveland Michael Badgley, Dec. 9, 2018 at L.A. Chargers		220	James Lofton, Oct. 21, 1991 at Buffalo (eight receptions)
	58	Robbie Gould, Sept. 8, 2013 at Chicago		220 201	Cooper Kupp, Oct. 27, 2019 vs. L.A. Rams at London (seven receptions Roddy White, Oct. 24, 2010 at Atlanta (11 receptions)
	57 56	Justin Tucker, Nov. 27, 2016 at Baltimore Ravens Josh Lambo, Nov. 5, 2017 at Jacksonville			RECEIVING TOUCHDOWNS
	56	Justin Tucker, Nov. 18, 2018 at Baltimore Ravens	GAME		Warren Wells, Dec. 7, 1969 at Oakland
		RUSHING		3 3	Roger Carr, Sept. 19, 1976 at Baltimore Colts Haywood Jeffires, Oct. 11, 1992 vs. Houston Oilers
		TOTAL RUSHING ATTEMPTS		3	Haywood Jeffires, Nov. 14, 1993 vs. Houston Oilers
GAME	45	Jamie Morris, Dec. 17, 1988 vs. Washington (OT) (152 rushing yards)		3 3	Az-Zahir Hakim, Oct. 3, 1999 vs. St. Louis Rams Steve Heiden, Nov. 28, 2004 vs. Cleveland
	41 40	Franco Harris, Oct. 17, 1976 at Pittsburgh (143 rushing yards) Adrian Murrell, Sept. 28, 1997 vs. N.Y. Jets (156 rushing yards)		3	Marvin Harrison, Dec. 18, 2006 at Indianapolis
	40	RUSHING YARDS		3	Stevie Johnson, Nov. 21, 2010 vs. Buffalo
GAME	227	Priest Holmes, Nov. 22, 1998 vs. Baltimore Ravens (36 attempts)			PUNTING
	216 215	Jamal Lewis, Sept. 16, 2007 at Cleveland (27 attempts)			TOTAL PUNTS
	202	Terrell Davis, Sept. 21, 1997 at Denver (27 attempts) Earl Campbell, Oct. 26, 1980 at Houston Oilers (27 attempts)	GAME	12 12	Bill Van Heusen, Oct. 6, 1968 at Denver (532 punting yards) Josh Miller, Oct. 15, 2000 at Pittsburgh (526 punting yards)
	201	Larry Johnson, Jan. 1, 2006 at Kansas City (26 attempts)		12	LONGEST PUNTS
		RUSHING TOUCHDOWNS		76	Lee Johnson, Sept. 9, 2001 vs. New England
GAME	4 4	Roland Hooks, Sept. 9, 1979 at Buffalo LaDainian Tomlinson, Nov. 12, 2006 vs. San Diego		74	Dan Pastorini, Oct. 24, 1976 at Houston Oilers
	3	(many times; most recently Larry Johnson, Jan. 1, 2006 at Kansas City)		74 74	Brad Wing, Dec. 7, 2014 vs. Pittsburgh Brett Kern, Nov. 12, 2017 at Tennessee
	00.44	LONGEST RUSHES			PUNT RETURNS
	92-td 88	Bo Jackson, Nov. 5, 1989 at L.A. Raiders Bo Jackson, Dec. 16, 1990 at L.A. Raiders			PUNT RETURN YARDS
	80-td	Warren McVea, Oct. 26, 1969 at Kansas City	GAME	153	Steve Smith, Dec. 8, 2002 at Carolina (three returns)
		PASSING		127 120	Billy "White Shoes" Johnson, Oct. 5, 1975 at Houston Oilers (six return Josh Cribbs, Oct. 4, 2009 at Cleveland (OT) (six returns)
		TOTAL PASSING ATTEMPTS		120	LONGEST PUNT RETURNS
GAME	63	Elvis Grbac, Sept. 23, 2001 vs. Baltimore Ravens (33 completions)		95-td	Lamont Brightful, Nov. 10, 2002 at Baltimore Ravens
	62 62	Phil Simms, Oct. 13, 1985 vs. N.Y. Giants (40 completions) Joe Flacco, Sept. 7, 2014 at Baltimore Ravens (35 completions)		92-td	Eric Metcalf, Sept. 4, 1994 vs. Cleveland Jermaine Lewis, Sept. 27, 1998 at Baltimore Ravens
	60	Carson Wentz, Dec. 4, 2016 vs. Philadelphia (36 completions)			Steve Smith, Dec. 8, 2002 at Carolina
	58	Donovan McNabb, Nov. 16, 2008 vs. Philadelphia (OT) (28 completions)			KICKOFF RETURNS
GAME	40	Phil Simms, Oct. 13, 1985 vs. N.Y. Giants (62 attempts)			KICKOFF RETURN YARDS
O/AIIIL	39	Andrew Luck, Sept. 9, 2018 at Indianapolis (53 attempts)	GAME	229	Desmond Howard, Oct. 28, 2001 at Detroit (five returns)
	38 37	Kirk Cousins, Oct. 30, 2016 vs. Washington (OT) (London, Eng.) (56 att.) Drew Brees, Nov. 19, 2006 at New Orleans (52 attempts)		220	Terrence McGee, Dec. 24, 2005 vs. Buffalo (five returns)
	36	Carson Wentz, Dec. 4, 2016 vs. Philadelphia (60 attempts)		212	Richard Alston, Nov. 28, 2004 vs. Cleveland (10 returns)
		PASSING YARDS		105-td	LONGEST KICKOFF RETURNS Mercury Morris, Sept. 14, 1969 vs. Miami
GAME	513 510	Phil Simms, Oct. 13, 1985 vs. N.Y. Giants (40 comp./62 att.) Drew Brees, Nov. 19, 2006 at New Orleans (37 comp./52 att.)		105-td	Trindon Holliday, Nov. 4, 2012 vs. Denver
	458	Kirk Cousins, Oct. 30, 2016 vs. Wash. (OT) (London, Eng.) (38 comp./56 att.)		103-td	Bob Gresham, Sept. 23, 1973 vs. Houston Oilers Derrick Mason, Nov. 18, 2001 vs. Tennessee
	450 437	Dan Marino, Oct. 1, 1995 vs. Miami (33 comp./48 att.) Jeff Garcia, Dec. 5, 1999 vs. San Francisco (33 comp./49 att.)		100-td	Max Anderson, Sept. 22, 1968 vs. Buffalo
	TOUCHDOWN PASSES			100-td	Jon Vaughn, Dec. 20, 1992 vs. New England
GAME	5	Warren Moon, Oct. 14, 1990 at Houston Oilers			INTERCEPTIONS
	5	Jim Kelly, Oct. 21, 1991 at Buffalo			TOTAL INTERCEPTIONS
	5 5	Warren Moon, Oct. 11, 1992 vs. Houston Oilers Kelly Holcomb, Nov. 28, 2004 vs. Cleveland	GAME	3	Mike Wagner, Oct. 28, 1973 at Pittsburgh Lee Roy Jordan, Nov. 4, 1973 at Dallas
	5	Derek Anderson, Sept. 16, 2007 at Cleveland		3	Anthony Leonard, Oct. 1, 1978 at San Francisco
		PASSES HAD INTERCEPTED		3	Todd Scott, Sept. 27, 1992 vs. Minnesota Antrel Rolle, Nov. 18, 2007 vs. Arizona
GAME	5 5	Daryle Lamonica, Nov. 2, 1969 vs. Oakland (44 passes) Daunte Culpepper, Sept. 18, 2005 vs. Minnesota (37 passes)		3	LONGEST INTERCEPTION RETURNS
	5	Kyle Orton, Sept. 25, 2005 at Chicago (39 passes)		98-td	
	5	Brett Favre, Oct. 30, 2005 vs. Green Bay (39 passes)		94-td	Brent Grimes, Oct. 31, 2013 at Miami
					Marcus Peters, Nov. 10, 2019 vs. Baltimore Ravens Kelvin Hayden, Dec. 7, 2008 at Indianapolis
			i	บ - เน	North Hayach, Dec. 1, 2000 at Hulahapulia
					Phillip Buchanon, Sept. 14, 2003 at Oakland



TEAM HISTORY

TEAM CHRONOLOGY

PRE-1966

Paul Brown had left the Cleveland Browns following the 1962 season, with an NFL coaching record of 115-49-6 and three league championships. He had also won four titles with the Browns in the All-America Football Conference, before they joined the NFL. But Brown was ousted from Cleveland by Art Modell, who had bought the Browns franchise in 1961. Despite Brown's founder's status with the Cleveland club, he had never been majority owner, and Modell showed Brown the door while telling the already legendary coach, "This can never be my team as long as you are here." It was a compliment, in a fashion, but it was a bitter blow to pro football's legendary innovator. Brown sought to return to the game, with operational control of a franchise, and in 1965 his son Mike completed a study on pro football expansion. The study recommended Cincinnati as a potential site. Later that year, Paul Brown met with Ohio Governor James Rhodes, who agreed to support a push for a second team for the state.

1966

Faced with serious concerns from the Reds baseball team regarding Crosley Field, as well as with growing civic support to push for pro football, Cincinnati's city council approved the construction of a dual-purpose downtown riverfront stadium, with seating capacity of more than 50,000.

1967

Cincinnati was awarded an American Football League expansion franchise on May 24, and on Sept. 26, the league's ownership decision came down in favor of the group led by Paul Brown. The franchise was to begin play in 1968, but it acquired its first player late in '67, trading two draft picks to the Miami Dolphins for QB John Stofa. And what would the team's nickname be? A Cincinnati newspaper poll showed much sentiment among Queen City fans for the name "Buckeyes," but Brown nixed that idea. Brown said that the name "belonged to Ohio State," and he added that the Buckeyes weren't all that popular in Kentucky, Indiana and West Virginia, which he considered part of a regional fan base for his team. Ownership instead chose the nickname "Bengals," with Brown making the announcement at an Oct. 26 news conference. The tiger theme was familiar to Brown, who had enjoyed great success with the Massillon (Ohio) High School Tigers early in his coaching career. Also, "Bengals" had been the nickname of a Cincinnati pro football franchise of the late 1930s and early '40s, and Brown had three members of that original Bengals team at his news conference. Brown cited a "precedence for reviving old team nicknames," noting that the Baltimore Colts and Buffalo Bills carried the same nicknames as previous unrelated pro teams in their towns. As for how the original 1930s team came to be known as Bengals, one school of thought associated the name with a hugely popular mid-'30s movie called "The Lives of a Bengal Lancer." The movie dealt not with tigers, but with the exploits of British soldiers in colonial India. That concept was clearly in Paul Brown's mind some 32 years after the movie's 1935 nomination for Best Picture, because Brown said at the nickname news conference, "We mean the tigers, not the lancers." But whatever connection may have been made between the original team and the movie, it seems to have been more a case of coincidence than design. The original Bengals indisputably used tiger images in promoting the team. And Hal Pennington, who coached and managed the team after his 1934 graduation from Xavier University as a multi-sport star, said in a '67 interview that he named the team to represent a tiger theme. Pennington said he was sitting in his mother's kitchen when he was struck by a product or advertisement — he couldn't remember exactly what — whose trademark included the name "Bengal" and a tiger-head image. "The (tiger) picture was so animated, it inspired me," Pennington recalled. "I just figured 'Bengals' would be a good name for the team."

1968

The Bengals fielded their first team, with an agreement to play two seasons at Nippert Stadium, on the University of Cincinnati campus, during construction of the as-yet-unnamed downtown stadium. The Bengals were placed as the fifth team the AFL's Western Division, bringing league membership to 10. They were awarded 40 veteran players in the AFL allocation draft, but the draft was not generous to Cincinnati, allowing existing teams wide latitude to protect the best talent. Of the 40 selections, only 16 ever played for Cincinnati, and only three would play as many as four seasons. G Pat Matson of Oregon, obtained from the Denver Broncos, would play the most Bengals seasons (seven) of any of the expansion draft signees. In the college draft, the Bengals selected Tennessee

center Bob Johnson as their first pick. Johnson would go on to play 12 Bengals seasons, with an AFL All-Star game selection. The Bengals played their first preseason game on Aug. 3 at Nippert, losing 38-14 to Kansas City before a crowd of 21,682. Jon Stofa was the starting QB against the Chiefs. In the regular season, the Bengals lost their opener at San Diego, with rookie Dewey Warren as starting QB, but Cincinnati won its next two, posting double-digit margins at home over Denver and Buffalo. The team would win only once more, however, finishing 3-11. Though Warren, a sixth-round draft choice from Tennessee, took the first regular-season snap at QB, Stofa and future Bengals head coach Sam Wyche also saw significant time at QB during the season. Regular-season home attendance averaged 25,766. Rookie RB Paul Robinson led the AFL in rushing with 1023 yards and was named AFL Rookie of the Year.

1969

The team selected QB Greg Cook of the University of Cincinnati with its first draft pick (fifth overall), and Cook was an immediate sensation. He led the second-year club to a 3-0 start, including victories over AFL powerhouses Oakland and Kansas City. "If (Cook) stays with it, I've got myself another Otto Graham," Paul Brown said. But Cook suffered a shoulder injury in Cincinnati's Game 3 win over Kansas City, and though he returned to play later in the season, winning the AFL passing title and league Offensive Rookie of the Year honors, he never fully recovered from the injury. The Chillicothe, Ohio native would play in only one more game after '69, and likely more than any other Bengals player, he has inspired thoughts of "what might have been." Cook's average-yards-per-pass-attempt in '69 was 9.41, still a team record through 2019 and the oldest surviving mark in the franchise record book. Although the team faltered after Cook's injury, finishing 4-9-1, Brown was named AFL Coach of the Year, and LB Bill Bergey, the team's second-round draft pick, was named AFL Defensive Rookie of the Year. Local support for the Bengals grew steadily, and on Oct. 7, the club announced that the remainder of the home season at Nippert Stadium was sold out. On Nov. 9, the Bengals played the franchise's first game on an artificial surface, tying Houston 31-31 at the Astrodome. The club experienced a tragedy on the morning of Sept. 15, day of the season opener, when LB Frank Buncom of Southern California, a 29-year-old about to enter his eighth NFL season, was found dead at the team hotel, due to a blood clot that had reached a lung.

1970

The year was a highly significant one for the Bengals, in both a football and a civic sense. On the football side, the Bengals moved into the NFL as part of the league's merger with the AFL. Paul Brown's quest in returning to pro football, following his ouster from Cleveland by Art Modell in 1962, had always been about re-joining the NFL. So when the Bengals began play in the AFL in 1968, it was key for Brown to know that the '70 NFL-AFL merger was already approved. There was much debate and controversy over exactly how the leagues would combine. The Bengals pushed strongly for a full merger, with the 26 clubs divided into two 13-team conferences. Other interests sought to keep the 16 NFL teams and 10 AFL teams in separate conferences of unequal size. But the fullmerger view prevailed, with the NFL's Baltimore Colts, Cleveland Browns and Pittsburgh Steelers agreeing to join the 10 AFL teams in the new American Football Conference (AFC). The remaining 13 NFL teams formed the National Conference. The Bengals were part of a four-team AFC Central Division, joined by Cleveland, Pittsburgh and the AFL Houston Oilers. Thus was born the twiceannual "Battle of Ohio" between the Bengals and Browns. The Bengals started horribly on the field, losing six of their first seven games, but they roared to life in winning their last seven and claimed the first AFC Central title at 8-6, by a game over Cleveland. The Bengals became, at that time, the youngest franchise (third year of existence) to reach the NFL playoffs. Baltimore squelched the Bengals 17-0 in the first round of the playoffs, but that Colts club would go on to win Super Bowl V, and Brown won the Associated Press NFL Coach of the Year award. On the civic side, 1970 was the debut season for Cincinnati's dual-sport downtown stadium, which would be the Bengals' home through 1999. It was announced on Jan. 9 that the facility was officially named "Cincinnati Riverfront Stadium," but in popular usage the name soon became just "Riverfront Stadium." Though seating capacity for football varied, due to whether the Reds' home baseball season was still on, the new stadium roughly doubled the capacity of Nippert Stadium. The Bengals first played at Riverfront on Aug. 8, defeating Washington in a preseason game. The first regular-season game was on Sept. 20, a 31-21 win over Oakland, with QB and future Bengals head coach

Sam Wyche scoring the new facility's first regular-season football points, on a five-yard TD run in the first quarter. The club averaged 58,251 home attendance in the regular season. The baseball Reds had begun their tenure at Riverfront with a game vs. Atlanta on June 30.

1971

The Bengals went 5-0-1 in preseason and opened the regular season with high hopes of defending their AFC Central Division title. They started off with a 37-14 rout of Philadelphia at home, but they lost the next seven and finished at 4-10. The puzzling outfit stumbled despite outgaining foes by more than 25 yards per game and posting a plus-16 turnover differential. Six of their losses came by four points or less. QB Sam Wyche, who would become Bengals head coach in 1984, was traded in May to Washington, and Virgil Carter was the starting QB for most of the season. But Carter missed some time with injuries, allowing for the debut of third-round draft pick Ken Anderson, who immediately attracted notice as a prospect of great promise. Anderson could not turn the '71 season around, but it was the start of a 16-year career (longest in Bengals history through 2019) that would end with him holding all the team's major passing records at that time. The first of Anderson's career 197 Bengals TD passes was a five-yarder to WR Eric Crabtree in the fourth quarter of a 20-17 loss on Oct. 3 at Green Bay. On Nov. 28, the Bengals posted the first shutout in franchise history, 31-0 at home over San Diego. Regular-season home attendance was strong in Riverfront Stadium's second year, as the average of 59,266 would not be topped until the 2003 season at Paul Brown Stadium. Cincinnati's Dave Lewis won his second consecutive NFL punting title, averaging 44.8 yards.

1972

The team rallied from the disappointment of 1971 to finish 8-6 for the second time in three seasons. It wasn't enough for a second playoff berth in three years, but Coach Paul Brown said at season's end that the Bengals had met his goal of becoming a "fully competitive" NFL franchise by Year Five. (The Bengals would back up those words by going 38-18 over the next four seasons.) Besides the drama of a playoff bid that ended with a loss to Cleveland in Game 13, the season's major storyline was the battle between veteran Virgil Carter and second-year Ken Anderson for the No. 1 QB spot. Anderson got Brown's nod in preseason, but Carter took the job back for Game 9 vs. Oakland, after Anderson had struggled in a 40-17 loss to Pittsburgh. Carter was injured in the Oakland game, however, and Anderson started Game 10, a 20-19 upset loss to a Baltimore team that had won only twice. Carter started in a Game 11 win at Chicago, but passed for only 120 yards with two INTs, and Anderson was reinstalled at No. 1 for a Game 12 win vs. the Giants. Anderson started the crucial Game 13 vs. Cleveland, but he was sidelined with an injury, and the Browns sealed a 27-24 win when Carter suffered an INT by LB Billy Andrews on a short pass to Cleveland's goal line with 0:36 to play. Anderson came back to start the play-for-pride season finale, directing a 61-17 romp at Houston, and Anderson would not again be seriously challenged until 1984, when at age 35 he was bothered by injuries and began to give way to Boomer Esiason. DT Mike Reid, Cincinnati's top pick from the 1970 draft, was the only Bengal named to the Pro Football Writers' first-team All-Pro squad, but rookie S Tommy Casanova also made a big impression and was voted by his teammates as the club's MVP. The 61 points scored at Houston stands through 2019 as a club record. It has been matched once since, in a 61-7 win vs. the same Houston franchise in 1989.

1973

The Bengals claimed their second AFC Central title in the division's four-year existence, winning their last six games after a 4-4 start and claiming the crown over 10-4 Pittsburgh via conference-record tiebreaker. The Bengals' rivalry with the Steelers heated up in '73, with Pittsburgh QB Terry Bradshaw saying, "I'd really rather beat Cincinnati than anybody." The Bengals and Steelers split their two season meetings. In postseason, the Bengals lost 34-16 at Miami, which would go on to win Super Bowl VIII. It marked the second time in two playoff appearances that the Bengals were eliminated by the team that would go on to win it all. Though the schedule at this time remained at just 14 games, the Bengals missed by just 15 total yards having two 1000-yard rushers. Veteran Essex Johnson had 997 yards, and bruising 12th-round draft choice Boobie Clark had 988. Clark was named AFC Rookie of the Year. Through 2019, only seven teams in NFL history have had two 1000-yard rushers in a season (Bengals not among them), and four of those instances came in 16-game seasons. The '73 offense was further improved by WR Isaac Curtis, a first-round draft pick who would go on to play 12 excellent seasons for Cincinnati. The NFL's rules on home television blackouts were changed for 1973, with blackouts

lifted on games sold out 72 hours in advance, and the Sept. 24 game vs. Houston — a 24-10 Bengals victory — became the first Bengals home contest with live local TV. Paul Brown turned 65 on Sept. 7, but retirement was not on his mind. He would go on to serve through 1975 as head coach, and he would remain the Bengals' chief executive until his death in 1991 at age 82.

1974

A break-even (7-7) season for Cincinnati included the individual highlight of QB Ken Anderson winning the first of his four NFL passing titles. He posted a league-best 95.7 rating, with 213 completions in 328 attempts (64.9 percent) for 2667 yards, with 18 TDs and 10 INTs. In a Nov. 10 win vs. Pittsburgh, Anderson set a Bengals record (still standing through 2019) for completion percentage, ringing up a 90.9 by connecting on 20-of-22. Through 2019, that's sixth-best in NFL history (minimum 20 attempts). CB Lemar Parrish led the NFL in punt returns, with an 18.8-yard average that remains through '19 as the franchise record. The Bengals were 7-4 through 11 games, but were still a game and a half behind first-place Pittsburgh, and Cincinnati lost its last three contests. The Bengals swept the "Battle of Ohio" series vs. Cleveland for the first time, winning 33-7 at home in the season opener and 34-24 at Cleveland in Game 5. The campaign was preceded by a tumultuous offseason. Labor unrest roiled the league scene well into the preseason. The NFL Players Association called a strike, but not all players were on board, and most teams welcomed willing veterans into training camps. The Bengals were at the top in terms of veterans reporting to camp. Early preseason games were played with large numbers of rookies and other new personnel, however, and the Bengals offered fans refunds to those games. Most fans kept their tickets. The strike effort dwindled as preseason neared its end, and the regular season opened normally. Prior to preseason, the Bengals were in the thick of an NFL battle against player raids by the new World Football League, as they disputed the WFL Philadelphia franchise's signing of star LB Bill Bergey to a contract to begin in 1976, even though Bergey still was obligated to the Bengals through 1975. The Bengals lost that battle in court, but the decision wound up being moot. Bergey's offers from the unstable new league eventually fell through, and on July 10 of '74, Cincinnati traded Bergey to Philadelphia's NFL team, the Eagles, for first-round draft choices in 1976 and '77, plus a second-rounder in '77.

1975

In their final season with Paul Brown as head coach, the Bengals opened with six straight wins and went on to post an 11-3 record. Their .786 winning percentage stands through 2019 as the best in franchise history, and their plusdifferential in yards per game (81.2, on 361.4 offensively vs. 280.2 defensively) also stands through '19 as a franchise record. The team also set a franchise record for fumble recoveries per game (1.57, on 22 total). But two of Cincinnati's losses were to AFC Central Division rival Pittsburgh, and the Steelers took the division title at 12-2, setting up their drive to the Super Bowl X championship. The Bengals qualified as the AFC Wild Card team for the playoffs, but had to play on the road at Oakland, which also had finished 11-3, and the Raiders prevailed, 31-28, withstanding a Bengals rally from a 31-14 deficit. QB Ken Anderson won the second of his four NFL passing championships, with a 93.9 rating, and he was also named Dodge NFL Man of the Year, an award reflecting both athletic and civic achievement. Attempts to revive the injury-plagued career of iconic QB Greg Cook ended on July 9, when the Bengals allowed Kansas City to claim Cook on waivers. Cook played in preseason for the Chiefs but did not reach the regular season with the club. The Bengals opened the preseason in the Hall of Fame game at Canton, Ohio, playing Washington on Aug. 2 on a day when the on-field temperature was estimated at 105, believed to be the hottest conditions ever (through 2019) for any Bengals game. Labor unrest forced the preseason to unfold under another strike threat, but it was averted just before the regular season began. The Bengals defense was strong despite the pre-training camp loss of Pro Bowl DT Mike Reid, who retired at age 26 to pursue a career in music. The last player still with the Bengals from the 1968 expansion draft, G Pat Matson, was traded to Green Bay on Sept. 10. Prior to the season, Paul Brown hired Kim Wood as the first "strength coach" in franchise history, citing the need for a more comprehensive year-round conditioning program for players. Wood would serve in the job through 2002.

1976

On Jan. 1, Paul Brown announced his retirement as head coach, while remaining general manager and overall chief executive. Brown had coached 41 seasons at various levels of football, with a career including dominance at the high school level, a national championship at Ohio State, and an AAFC and NFL dynasty with the Cleveland Browns. Brown also led the expansion Bengals into the playoffs in their third season (1970), making them the "youngest franchise" in

league history at that time to reach postseason. His overall coaching record was 342-126-15, for a winning percentage of .724. Brown named Bill "Tiger" Johnson, Bengals offensive line coach since the franchise's inception, as his successor as head coach. Johnson led the team to a 10-4 record, tied with Pittsburgh atop the AFC Central, but the Steelers won a tiebreaker (head-to-head sweep) for the division title, and the Bengals lost out to 11-3 New England for what was then a lone AFC Wild Card spot in the playoffs. The Bengals' .714 winning percentage is the highest (through 2019) of any Cincinnati team not to make the playoffs. The Bengals entered the final regular-season weekend tied with Pittsburgh at 9-4, but the Steelers clinched the playoff spot with a Saturday win against Houston. The Bengals were playing only for pride the following day when they swamped the N.Y. Jets 42-3 in what was to be the last Jets appearance by Hall of Fame QB Joe Namath. The Bengals acquired defensive end Coy Bacon in a March 31 trade with San Diego for WR Charlie Joiner, and Bacon contributed 22.0 sacks, still the Bengals record through 2019, and by a margin of 9.0. The team had 46 sacks, and its average of 3.29 per game is still the franchise record though 2019. Also still a record through '19 is the club's average yield of only 15.0 points per game. CB Ken Riley led the AFC with nine INTs. In the first round of the draft, Cincinnati selected HB Archie Griffin, the two-time Heisman Trophy winner from Ohio State, and Griffin went on to play for the Bengals through 1983.

1977

Head coach Bill Johnson posted a second straight winning record (8-6), but the team missed the playoffs, one game behind AFC Central champion Pittsburgh. The Bengals logged a huge win in Game 15, beating Pittsburgh 17-10 in a Saturday afternoon contest at frigid Riverfront Stadium (temperatures hovering between five and 10 degrees). The game left the teams tied for the division lead, and the Bengals were assured of winning a season-end tiebreaker, based on better point differential in their 1-1 season split with the Steelers. But on the final weekend, Pittsburgh won 10-9 over San Diego, and the Bengals fell 21-16 at Houston. The Oilers tied the Bengals' 8-6 record and officially took second place in a tiebreaker, but Houston also missed the postseason. The Bengals rallied into contention after a 2-3 start that included a season-opening loss to underdog Cleveland, the first time the Bengals had lost in a season opener played at home, following six straight wins in that situation. On Nov. 13 at Minnesota, QB Ken Anderson and WR Billy Brooks teamed up for a 94-yard TD pass, which stands through 2019 as the longest pass play in franchise history. The season ended the NFL's 17-year run (1961-77) of playing a 14-game regular-season schedule.

1978

The Bengals and the NFL played the first year with a 16-game schedule, and it was a long 16 for Cincinnati. QB Ken Anderson missed the first four games with a broken bone in his right hand, and Bill Johnson resigned as head coach following an 0-5 start. Among the first four games, Cincinnati's losing margins included one point (vs. Kansas City), three points (in overtime at Cleveland) and two points (vs. New Orleans). Johnson was replaced as head coach by Homer Rice, who had joined the staff for '78 as quarterbacks coach. The team dropped to a 1-12 mark before rallying to win the last three games. The Bengals closed the year with a 48-16 rout of Cleveland, a 32-point winning margin that stood until 2015 as Cincinnati's largest in the Battle of Ohio series. Prior to the season. CB Lemar Parrish and DE Coy Bacon were traded to Washington for the Redskins' first-round draft pick in 1979 (used to select RB Charles Alexander). Two Pro Bowlers, TE Bob Trumpy and S Tommy Casanova, retired prior to the season. On July 26, Paul Brown's eldest son, Robin, died of cancer at age 46, and Paul Brown had to cancel plans to be the presenter for Weeb Ewbank at Ewbank's Pro Football Hall of Fame induction. The Ben-Gals cheerleaders were in the news in '78. They attracted considerable new attention, going away from their "malt shop" look to a more revealing uniform, described at the time as "chic, smart and sexy, but not vulgar."

1979

Fullback Pete Johnson powered his way to 15 TDs, a club record at the time. But the team finished 4-12 in its only full season under head coach Homer Rice, who was released the day after the Dec. 16 season finale. The team struggled despite a plus-15 mark in turnover differential (44 takeaways, 29 giveaways). On Dec. 28, Rice was replaced by former Cleveland Browns head coach Forrest Gregg, who resigned as head coach of the CFL Toronto Argonauts to take the job. During the season, controversy flared over the publication of "PB: The Paul Brown Story," an autobiography written by Brown in collaboration with sportswriter Jack Clary. The book included lengthy and explicit criticism of

Cleveland Browns owner Art Modell, who had fired Brown as Cleveland head coach after the 1962 season. Modell made a formal complaint to the league office, charging Brown with violating league policy on public criticism of other teams' management. Brown eventually was fined \$10,000 by Pete Rozelle, whose appointment as NFL Commissioner in 1960 had been spearheaded by Brown. After paying his fine, Brown told reporters, "I have sent (Rozelle) his check, but I stand by the book as written. His (Rozelle's) action is not based on any judgment on the facts I have presented." Prior to the season, on Jan. 17, the Bengals created the coaching staff's first full-time position in charge of special teams, hiring Frank Gansz. On Nov. 14, after an injury to C Blair Bush, C Bob Johnson was coaxed out of retirement and played the remainder of the season. Johnson was the team's original No. 1 draft pick in 1968, and when he hung up his cleats for good after the '79 season, it marked the final departure of the last player who had been on the inaugural '68 club. On Sept. 23 vs. Houston, Bengal Chris Bahr kicked a 55-yard FG, which would stand alone as longest in franchise history for 33 years, until Mike Nugent tied it in 2012.

1980

Forrest Gregg managed only a 6-10 record in his first season as head coach, but he was laying the groundwork for a trip to the Super Bowl the following year. The first building block in that plan was the drafting of Southern California OT Anthony Munoz with the No. 3 overall selection. Munoz, who 18 years later would be a first-ballot Hall-of-Fame inductee, having played his entire career with Cincinnati, was enthusiastically endorsed by Gregg as Cincinnati's top choice. Gregg's deciding moment came when he was accidently knocked to the ground by an errant Munoz forearm while working Munoz out in a supposedly "light-contact" drill on a scouting trip. Gregg himself was a Hall of Fame OT, inducted in 1977. After drafting Munoz, the Bengals endured a high-profile and acrimonious contract negotiation with Munoz agent Mike Trope. But Munoz was signed just before training camp, hyped as "the NFL's first million-dollar offensive tackle," and he started all season at LOT. Gregg instituted notably tougher discipline policies on Bengals players and became the first Cincinnati head coach to insist players wear sport coats and ties on road trips. But on the field, QB Ken Anderson was injury-plagued and wound up splitting time with Jack Thompson on an offense whose 244 total points ranked last in the AFC. Gregg notched two of his wins against defending league champion Pittsburgh, but his club lost twice to eventual AFC Central champ Cleveland, which had fired him as head coach after the 1977 campaign.

1981

The Bengals began the year with a dramatically redesigned uniform, highlighted by their now-signature striped helmets, and they ended the season in the Super Bowl, losing a heartbreaking 26-21 decision to San Francisco. The Bengals were favored in Super Bowl XVI at Pontiac, Mich., but they finished minus-three in turnover differential and fell short in trying to erase a 20-0 halftime deficit. Still, it was a foundational year for Bengals-mania in the Tri-State. Coach Forrest Gregg's second Bengals edition won the AFC Central Division title by four games, with a 12-4 record, and they won home playoff games over Buffalo and San Diego. Cincinnati's 27-7 "Freezer Bowl" AFC Championship win over the Chargers was played in conditions of minus-59 wind chill, still the lowest in NFL history through 2019. (The recorded temperature was minus-nine, second lowest in league history). Attendance at the Freezer Bowl was 46,302, more than creditable considering the weather, and attendance at the game is such a point of pride among longtime fans, it's said jokingly that more than 10 times that number of 46,302 now claim to have been in the stands. QB Ken Anderson earned NFL Most Valuable Player honors with a league-best and career-high passer rating of 98.4. With 29 TD passes and just 10 INTs, Anderson posted a 2.9-to-1 ratio, best in franchise history until 2015. TE Dan Ross and rookie WR Cris Collinsworth had big receiving years. Ross' 71 receptions was a club record to that point. FB Pete Johnson rumbled for a then club-record 1077 rushing yards, with 12 TDs. Future Hall of Fame OT Anthony Munoz played his second season and earned his first of what would be a Bengals-record 11 Pro Bowl berths. Defensively, the front line trio of DEs Ross Browner and Eddie Edwards and DT Wilson Whitley were in the fourth of their five seasons starting together. An outstanding veteran LB corps of Jim LeClair, Reggie Williams, Glenn Cameron and Bo Harris finished 1-4 in tackles. CB Ken Riley, by far the franchise's all-time INT leader, was in the 13th of his 15-season Bengals career. For QB Anderson, getting to his eventual season accolades was no easy journey. The year began with Anderson trade rumors (nothing materialized), and Anderson went through preseason in an open competition with Jack Thompson, the franchise's No. 1 draft pick from 1979. Anderson became sure of the seasonopening job only when Thompson became unavailable, due to an injury in the final preseason contest. Anderson fared poorly in the season opener vs. Seattle

and was benched in favor of Turk Schonert. But although Schonert was a hero that day, leading a wild come-from-behind win, Anderson was re-installed by Gregg the following week and went on to his memorable season. Cincinnati swooned over rookie WR Collinsworth, who produced the franchise's first 1000yard receiving season (1009) and displayed a magnetic personality that by year's end infected fans far beyond the Queen City. In December, Collinsworth became the first Bengals player featured on a Sports Illustrated cover. The offense had four Pro Bowlers (Anderson, Collinsworth, Johnson and Munoz), and the special teams had one (P Pat McInally), but the defense had none. Paul Brown was named NFL Executive of the Year by The Sporting News. Tickets for Super Bowl XVI were only \$40 face value. It was also an historic year for technology in the Bengals organization. On Sept. 25, it was confirmed to media that the club had bought and installed its first office-wide computer system, with "several terminals available for the ticket office and other business needs." As noted above, the new uniforms for 1981 featured tiger-striped helmets, and they made quite a splash. The design was chosen by Paul Brown, who said he wanted the helmet to be "instantly recognizable even from a distance." The bold look sparked debate among fans, and the Cincinnati Enquirer quoted a source from NFL Properties as saying "the design was not our first choice" among several presented to the Bengals. "But," the Enquirer source continued, "these helmets will definitely get recognized." Indeed, they have become an institution, still distinctive among NFL headgear after 36 years.

1982

The Bengals finished a strike-shortened season at 7-2, tied for the secondbest record in the AFC. QB Ken Anderson was at the height of his Cincinnati prowess, winning his fourth NFL passing title (95.3 rating). Anderson stands through 2019 as the only Bengal to win more than two major NFL season titles of any variety. Anderson's 70.55 completion percentage was an NFL season record at the time, and through '19 it still stands as sixth-best in league history. Anderson also set a standing Bengals season record for passing yards per game, at 277.2 Isaac Curtis and Cris Collinsworth were in their second year as a Cadillac duo at wide receiver, helping Anderson to his high marks. But a players' strike began after Week 2 and lasted 57 days, until Nov. 17. Games scheduled in Weeks 3-9 wound up being canceled, and Week 10 games were rescheduled for Jan. 2, a week after the regular season had been scheduled to end. They were the first NFL regular-season games not played in the calendar year of the season. The defending AFC champion Bengals split their first two games, and when play resumed after the strike, they established themselves as again one of the top clubs in the conference, winning four straight to stand at 5-1. Cincinnati was 6-1 in its seven post-strike games, the only loss being a memorable 50-34 Monday night shootout at San Diego. In that game, Anderson set a Bengals record for completions (40) that still stands through 2019, but the Chargers' 661 yards net offense stands as the most ever allowed by the Bengals, and Chargers WR Wes Chandler set a still-standing Cincinnati opponents' record with 260 receiving yards. Buoyed by the previous season's AFC championship and the strong regular-season finish, Bengals fans had high hopes of a second straight Super Bowl appearance as the playoffs began. But in one of the most stunning losses in Bengals history, Cincinnati opened an expanded playoff format by falling 44-17 to the underdog N.Y. Jets at Riverfront Stadium. The Jets' point total stands through 2019 as the most ever in the playoffs against the Bengals. and Freeman McNeil's 202 rushing yards also still stand as a Bengals opponent playoff record. Four Bengals went to the Pro Bowl — Anderson, WR Cris Collinsworth, OT Anthony Munoz and TE Dan Ross. The nine regular-season games played were the fewest in the NFL since 1934, the year before the league adopted standard number of games for all teams. Bengals players were among the first to vote as a team to end the strike, doing so Nov. 11 in a meeting at the club's Spinney Field practice facility.

1983

It was a tumultuous year from start to finish as the Bengals posted a 7-9 record, dropping from the postseason picture after going 19-6 over the previous two regular seasons. In January, the new United States Football League announced that it would begin play in the spring of 1984, and the USFL roiled the '83 offseason by pursuing contracts with NFL players and coaches, including a number of Bengals. G Dave Lapham and TE Dan Ross signed "future contracts" with the new league for 1984, and they would indeed go there, but they played out their Bengals contracts for Cincinnati in '83. The biggest stunner to Cincinnati fans came June 27, when star WR Cris Collinsworth signed a future contract to begin in 1985 with the USFL Tampa Bay Bandits. But over an extended period of angst in Bengals Nation, extending into February 1985, Collinsworth and Bandits

owner John Bassett never fully consummated their deal. Collinsworth wound up playing his full pro football career (through 1988) with the Bengals. In July, offensive coordinator Lindy Infante signed a future deal as head coach of the USFL Jacksonville Bulls, and rather than let him coach in Cincinnati under his '83 contract, the Bengals fired him for breach of contract. On June 2, once highly-touted QB Jack Thompson was traded to the Tampa Bay Bucs for a 1984 first-round draft choice. On July 26, Bengals DE Ross Browner and FB Pete Johnson were among the first four NFL players ever suspended by the NFL for illegal drug activity. They missed all of training camp and Games 1-4 of the regular season. The team lost six of its first seven games, and in Game 6, a Monday night Riverfront Stadium visit by Pittsburgh, Steelers DE Keith Gary inflicted a severe neck sprain on QB Ken Anderson, bringing him down with a visually sickening twist of the face mask. Though Gary would in the end be only fined by the NFL (not suspended), the play proved to be key in raising NFL awareness that QBs were often in vulnerable positions and needed more rules protection. "It's fortunate (the play) was on national television," said Paul Brown. "Maybe now it won't be repeated." Anderson missed the next three games. On Nov. 20 vs. Houston, an obscure rookie drafted in the 10th round made his first NFL start, as an injury replacement. The player was Tim Krumrie, who would take over as full-time starter the next season and become one of the best defensive linemen and most admired players in franchise history. The Bengals rallied to finish 6-3 over their last nine games, and coach Forrest Gregg was under contract through 1984. But on Dec. 24, Gregg resigned with the team's blessing to take the head coaching job in Green Bay, where he had played his way into the Hall of Fame as an offensive tackle. On Dec. 29, the Bengals replaced Gregg with Indiana University head coach Sam Wyche, a former Bengals QB who five years later would join Gregg as the only other Bengal coach to take the team to the Super Bowl. Despite their disappointing season, the Bengals led the NFL in total defense under Gregg and coordinator Hank Bullough, allowing only 270.4 yards per game. The performance stands through 2019 as the club's only No. 1 defensive ranking.

1984

Rookie head coach Sam Wyche took the Bengals on a wild ride that ended just short of a playoff berth. The team rose from an 0-5 start to finish 8-8, winning its last four. After routing Buffalo 52-21 in a 1 p.m. ET season finale, the Bengals needed the 11-4 L.A. Raiders to win at home over 8-7 Pittsburgh in a 4 p.m. game. That result would have produced a Bengals-Steelers tie for the AFC Central title, and the Bengals would have been declared champions via tiebreaker. But the Steelers dashed Cincinnati's hopes in a 13-7 win over the Raiders, as Wyche and a number of invited media members watched on television at the coach's home. Wyche juggled his quarterbacks all season, due to injuries and/or coaching decisions. Ken Anderson began and finished the year as No. 1, starting nine games, but rookie Boomer Esiason started four and veteran Turk Schonert started three. Esiason made the first of his eventual 123 Bengals starts on Oct. 7 vs. Houston, in a battle of 0-5 teams. Esiason didn't dazzle, passing for 159 yards with no TDs and two INTs, but the Bengals won 13-3, and Esiason would finish 3-1 in his four starts on the year. Prior to the season, it was a big year for Cincinnati in the trade department. The Bengals entered April holding the No. 1 overall pick in the draft, via their 1983 trade of QB Jack Thompson to Tampa Bay. But with the top prospect, Brigham Young QB Steve Young, having signed with the USFL Los Angeles Express, the Bengals traded the pick on April 5 to New England, gaining the Nos. 16 and 28 spots in round one. The Bengals selected DE Pete Koch of Maryland at No. 16 and G Brian Blados of North Carolina at No. 28. The Patriots used the No. 1 pick on Nebraska WR Irving Fryar. On May 29, the Bengals made arguably the best straight player-for-player trade in franchise history, sending FB Pete Johnson to San Diego for RB James Brooks. Johnson would prove to be on the downside of his career, while Brooks would have a stellar Bengals tenure through 1991. The year 1984 was, and remains through 2019, the second time in club history for the Bengals to have three first-round draft picks (first year was 1977). With their own first-round '84 selection, the Bengals chose LB Ricky Hunley of Arizona, but Hunley became (and remains through 2019) the only Bengals first-rounder never to sign with Cincinnati. Hunley's stalemated contract negotiations set a Bengals record for length, and on Oct. 9, he was traded to Denver for three future selections, two of which brought Cincinnati productive WR Tim McGee (first round 1986) and Pro Bowl S David Fulcher (third round 1986).

1985

The 7-9 Bengals scored 441 points in Sam Wyche's second season as head coach, a club record at the time. But their 437 points allowed also was a record to that point. Rookie WR Eddie Brown, who had surprisingly been available with the No. 13 pick in the '85 draft, missed the first 18 days of training camp due to

contract talks, but he wound up as Associated Press NFL Rookie of the Year after catching 53 passes for 942 yards and eight TDs. Bengals icon Ken Anderson opened the season as the starting QB, but the 15th-year vet was supplanted in Game 3 by second-year pro Boomer Esiason, who went on to pass for 27 TDs and just 12 INTs while posting a 93.2 passer rating. The team rebounded from an 0-3 start to stand 7-7 after a rousing 50-24 win over Dallas, and a playoff berth was clearly within range in an AFC Central Division race in which no team was able to dominate. But in Game 15, the Bengals lost 27-24 at Washington after leading 24-7, and their only hope for the playoffs entering the final weekend was via tiebreaker in a possible three-way deadlock with Pittsburgh and Cleveland. The day before their season finale at New England, they were eliminated — and Cleveland became division champion — when Pittsburgh lost a Saturday game to the N.Y. Giants. Prior to and during the season, the team had a number of high-profile personnel issues. Star WR Cris Collinsworth, who had stunned Cincinnati fans in 1983 by signing a "future contract" with the United States Football League's Tampa Bay Bandits, was to join the Bandits for their 1985 spring season. But after a soap-opera series of "will he go or will he stay?" events, Collinsworth re-signed with Cincinnati on Feb. 27. WR Isaac Curtis, a premier Bengal for 12 years, was released in July and shortly thereafter announced his retirement from pro football. DE Ross Browner went to Houston of the USFL in the spring, but he re-signed with Cincinnati in late August. TE Dan Ross, another ex-Bengal who had gone to the USFL, was re-acquired by Cincinnati in late August but was traded to Seattle in October.

1986

The '86 team was the second Bengals club, and the last one through 2019, to win 10 or more games and not make the playoffs. They lost their chance for a division title when they were bombed 34-3 by eventual champ Cleveland in Game 15 at Riverfront Stadium, but they stayed alive for a Wild Card berth to the very end. After swamping the N.Y. Jets 52-21 on the season's final Sunday, they were set to qualify with a Miami win over visiting New England on Monday night. But as many Bengals players gathered to watch at a popular Cincinnati night spot, the Patriots won 34-27, taking the AFC East title by a game over the Jets and eliminating Cincinnati from postseason. The 10-6 Jets and 10-6 Chiefs took the Wild Card spots over the Bengals via tiebreaker, with better records against AFC foes. In his first full season as Bengals starting QB, Boomer Esiason passed for a then-club-record 3959 yards, and RB James Brooks posted a club record that still stands through 2019 for yards from scrimmage (1773, on 1087 rushing and 686 receiving). LB Reggie Williams won the prestigious NFL Man of the Year award, for his combined football and community efforts. In late July, the NFL completed successful defense of a multi-million-dollar antitrust suit filed by the United States Football League. The courts ruled technically in favor of the USFL, but awarded only a token \$1 in damages. "(The suit) could have been catastrophic to the NFL," Bengals assistant GM Mike Brown told reporters. "We are glad to see it end in what we consider a complete victory." In '86, the NFL began the regular use of instant replay officiating and stepped up its drug-testing program, two measures that were supported by the Bengals. After a year of instant replay, however, the Bengals would join a minority of teams that unsuccessfully opposed its continuation.

1987

The Bengals entered the season with big plans, after finishing 10-6 in 1986, but their aspirations were to be dashed. They started 1-1, but the loss was an exceedingly painful one, as Cincinnati lost to San Francisco despite having a lead and the ball with :06 to play. After that loss, the NFL players' union went on strike. Games scheduled for Week 3 were canceled, and the next three games were played primarily by replacement players. Cincinnati went 1-2 in the three "replacement games." The replacement-player strategy led to picketing by Bengals veterans outside the team's practice facility, but replacement ball was effective in breaking the strike. A total of 85 NFL veterans crossed picket lines to play in the first replacement games, and though the Bengals were a stronger union team than many, LB Reggie Williams was among the 85. The flow increased after the first replacement weekend, though the Bengals had only one additional defection from the strike ranks, DE Eddie Edwards. But veterans agreed leaguewide to return for Game 6 and beyond, without a settlement to their labor issues. The "real Bengals," however, could not get it back together again, posting a 2-8 record after their return, for a 4-11 overall team finish. The season ended with widespread speculation that fourth-year head coach Sam Wyche would be replaced, but Bengals general manager Paul Brown announced

Dec. 30 that the club would honor the final year of Wyche's five-year contract. Brown termed the 1987 season "an aberration" for which Wyche should not take the brunt of blame, and looking ahead to 1988, Brown told media, "We have a team with talent, and yours truly does not consider this to be a rebuilding year." Brown and Wyche, of course, were to be vindicated as the Bengals would go on on to win the 1988 AFC Championship. One bright spot from '87 was the first Pro Bowl berth for NT Tim Krumrie, the 10th-round '83 draft choice who had already earned status as a key player and fan favorite. Prior to the '87 campaign, Bengals Nation saw the end of an era, as QB Ken Anderson announced his retirement on June 2. The 1986 season had been Anderson's 16th as a Bengal, a term that stands through 2019 as the longest in franchise history. Anderson had participated in the team's spring minicamp, but he changed his mind about a 17th season following a late May exam that showed reduced strength in his right (throwing) shoulder. "The doc told me, 'You're starting to wear out a little bit,' " Anderson said, "and there is life after football. I want to make sure that I can continue to play golf and otherwise enjoy that life."

1988

Snubbed on the NFL's prime-time TV schedule after a 4-11 season, the Bengals staged one of the biggest turnarounds in NFL history, posting a 12-4 record. They clinched the AFC home field advantage for the playoffs, and they won games at Riverfront Stadium over Seattle and Buffalo before losing a dramatic Super Bowl XXIII by 20-16 to San Francisco at Joe Robbie Stadium in Miami. In the Super Bowl, the Bengals took a 16-13 lead on a 40-yard Jim Breech FG with 3:20 remaining, but the 49ers drove 92 yards in 11 plays to seize victory with 0:34 to play, on a 10-yard pass from Joe Montana to John Taylor. The Bengals suffered two dramatic player losses for the Super Bowl, as troubled FB Stanley Wilson missed the Sunday game due to a Saturday night drug relapse, and Pro Bowl NT Tim Krumrie suffered a broken leg early in the first quarter, with TV cameras catching the fracture in grim detail. NFL Commissioner Pete Rozelle called Super Bowl XXIII the most exciting to that point in history of the game, which had recently suffered from very lopsided results. (The five previous winners had an average victory margin of 27.6 points). Nine Bengals were selected for the Pro Bowl, a club record that still stands through 2019. FB Ickey Woods did not make the Pro Bowl, but in his only full season of a career later derailed by injuries, he rushed for 1066 yards and a club-record 15 rushing TDs. His "Ickey Shuffle" dance became an iconic TD celebration nationally and would bring him widespread notice for many years, despite the brevity of his playing career. Sam Wyche, whose continued status as head coach was questioned by many entering the season, was named NFL Coach of the Year by the Pro Football Writers Association. But the more prestigious coaching award, from Associated Press, went to Mike Ditka of Chicago, whose team lost 28-3 in the NFC Championship game. Cincinnati's two playoff wins were fraught with high-level controversy over Wyche's hurry-up "no huddle" offense. In the Divisional game, Seattle players transparently feigned injuries to buy time for situational defensive substitutions, and that flap, raised to a higher level by comments from Buffalo coach Marv Levy, led the NFL to ban the no-huddle for the AFC Championship game against the Bills. But the Bengals dispatched Buffalo 21-10 without their full bag of tricks, and the NFL later admitted its ban was a mistake. The Bengals were allowed to use the no-huddle in the Super Bowl. In developments prior to the season, the Ben-Gals cheerleading squad was reinstated after a year's absence — "We heard from the fans that they wanted them back," said assistant general manager Mike Brown — and LB Reggie Williams on June 16 became the first (and still only) Bengal to serve on Cincinnati City Council, appointed by the Charter Party to a seat from which Charterite Arn Bortz had retired. In January of '88, Williams had received the "Sportsman of the Year" award from Sports Illustrated, and he was presented the award by President Reagan in a ceremony at the White House.

1989

The defending AFC champions showed the ability to be among the NFL's most powerful teams, winning games by scores of 41-10, 56-23, 42-7 and 61-7. But injuries and inconsistencies defined the season, and Cincinnati finished 8-8 and out of the playoffs despite outscoring foes by 404-285. The plus-119 point differential stands through 2019 as the biggest plus in NFL history by a team without a winning record. The Bengals had a chance to claim a Wild Card berth in the final game of the league's regular season, a Monday night (Christmas night) match in Minnesota. But the Vikings, needing a win to clinch the NFL Central title, prevailed by 29-21. The Bengals started 4-1 but lost four of their next five. Colorful and controversial head coach Sam Wyche helped keep fans' emotions high as he sparred throughout the season with division rivals Cleveland and Houston. Wyche took repeated issue with rowdy crowd behavior in

Cleveland Stadium's "Dawg Pound," and when Bengals fans threw snowballs on the field during a Dec. 10 home game vs. Seattle, Wyche grabbed a public address microphone and scolded the crowd, saying "You don't live in Cleveland, you live in Cincinnati." The next week, in the highest-drama moment of Wyche's long feud with Houston coach Jerry Glanville, Wyche eschewed running out the clock in the final minute despite holding a 58-7 lead over the Oilers. He called for a FG and got a 61-7 conquest, then blasted Glanville as a "phony" in his postgame news conference. Prior to the season, iconic Bengals WR Cris Collinsworth was released in final cuts. On Sept. 17 vs. Pittsburgh, 1988 rookie sensation Ickey Woods suffered a knee injury that would play a big part in shortcircuiting his career. Woods would play only two more partial seasons (1990 and '91). On May 11, the long-troubled saga of Bengals FB Stanley Wilson ended when Wilson was permanently barred from the NFL by Commissioner Pete Rozelle. NFL fans had been shocked in March when Rozelle announced his impending retirement. Rozelle, noted often as the most successful sports commissioner in United States history, had been boosted into the job in 1960 as an unknown compromise candidate supported by the Bengals' Paul Brown. Rozelle was replaced by Paul Tagliabue on Oct. 26. The '89 draft stands through 2019 as the only one in which Cincinnati did not exercise a first-round choice. Slated originally to have the next-to-last selection in round one, the Bengals traded down with Atlanta and made RB Eric Ball their first selection, with the seventh pick of Round 2. LB Reggie Williams retired with the end of the season, his 14th as a Bengal. In November, Williams was elected to Cincinnati City Council, after having already served five months as an appointed replacement to fill a Charter Party vacancy.

1990

The Bengals weathered a season with the only five-game road trip in franchise history, finishing 9-7 and claiming the AFC Central title out of a threeway tie with Houston and Pittsburgh. Cincinnati finished first based on best headto-head record against the other two teams (3-1). Houston earned a Wild Card berth, and Pittsburgh missed postseason, based on the Oilers topping the Steelers in the tiebreaker of record against all AFC opponents. The Bengals had no assurance of making the playoffs entering the season's final day, but they earned the division title by beating Cleveland in an afternoon game, combined with a Houston victory over Pittsburgh that night. The Bengals had stayed in the race in Week 15 by pounding Houston 40-20 at Riverfront Stadium, and they pounded the Oilers again at home in the Wild Card round of the playoffs, prevailing 41-14. Cincinnati was eliminated the next week in the Divisional round at Los Angeles, falling 20-10 to the Raiders. In the L.A. game, Raiders RB Bo Jackson, the dual-sport superstar, suffered a hip injury in the third quarter when tackled by Bengals LB Kevin Walker. Though the tackle looked routine and the injury was not initially considered serious, it proved to be a hip dislocation that ended Jackson's pro football career. He never would play in another NFL game, and in baseball, he would not again appear in as many as 100 games in a season. The Bengals had to play five straight regular-season games on the road because their scheduled Oct. 14 home game against Houston was moved to Houston, due to a stadium conflict with Reds postseason baseball play. The Reds in fact did not wind up playing at home on Oct. 14, but the schedule change had to be made in advance — on the basis of the baseball game being possible — because Riverfront Stadium's baseball/football conversion process was too cumbersome to allow a late decision. The Bengals schedule had called for two road games prior to Oct. 14 and two road games after Oct. 14. The Bengals finished 2-3 on the trip, and their scheduled Dec. 23 game at Houston was moved to Cincinnati. In the second of the five straight road games, a 34-31 overtime win against the L.A. Rams at Anaheim Stadium, Boomer Esiason passed for 490 yards, a team record that still stands through 2019. Esiason passed for only 412 yards before the overtime, however, leaving Ken Anderson's 447 in 1975 vs. Buffalo as the highest club total in regulation time. Prior to the season, offensive coordinator Bruce Coslet left the Bengals to become head coach of the N.Y. Jets, and in the Sept. 9 regular-season opener, at Riverfront, the Bengals beat the Jets 25-20.

1991

Paul Brown, the Bengals' founder and first head coach, and a member of the Pro Football Hall of Fame, died on Aug. 5 at age 82, at his Cincinnati home. The cause of his death was complications from pneumonia. His funeral was held Aug. 7 in his hometown of Massillon, Ohio. Among those in attendance were NFL Commissioner Paul Tagliabue, former commissioner Pete Rozelle, numerous team owners and eight Hall of Famers. Pall bearers included former

Bengals Ken Anderson, Reggie Williams and Dave Lapham. As directed by Brown during his final days, the current coaches and players remained at work in training camp at Wilmington, Ohio during the days after Brown's death. But head coach Sam Wyche, a private pilot, flew his own plane from Wilmington to Massillon during a short break in his camp schedule. At the funeral, Pete Rozelle said: "Whether they know it or not, nearly everyone in the game of football has been affected by Paul Brown. His wealth of ideas changed the game." Brown's son Mike, a key figure in both bringing the Bengals to Cincinnati and in operating the club, took over as chief executive. The season, a major disappointment at 3-13, would be the eighth and final one for Wyche as Bengals coach. Following a Dec. 24 end-of-season meeting between Wyche and Mike Brown, the team announced that Wyche had unexpectedly resigned. Wyche interpreted events as his being fired, but there was no disagreement that his tenure had ended. On Dec. 27, the Bengals announced that WRs coach Dave Shula was promoted to replace Wyche. Shula, the son of legendary coach Don Shula, became at age 32 the second-youngest head coach in NFL history. (Harland Svare took over the L.A. Rams in 1962 at age 31). Mike Brown and Wyche went on to maintain cordial relations, and a disagreement over compensation for Wyche from his 1992 contract was later settled amicably. Wyche would go on to join the Tampa Bay Buccaneers as head coach from 1992-95. Prior to the season, the NFL announced new guidelines for media locker room access, action that had been sparked in large part by Wyche repeatedly expressing concern over the propriety of having female reporters in the locker room. Though the NFL maintained full access for all reporters, teams were instructed to screen shower areas from view, provide robes or extra-large towels to all players, and provide separate post-game interview areas for head coaches and key players.

1992

In the franchise's 25th anniversary season, the team started 2-0 under new head coach Dave Shula, with wins at Seattle and vs. the L.A. Raiders. And they seemed a lock to go 3-0 the next week against an 0-2 Green Bay team under rookie head coach Mike Holmgren, leading almost all the way. But a little-known Packers QB, Brett Favre, made the first splash of what would become one of the NFL's greatest careers. Favre directed a 21-point fourth guarter for a 24-23 win. A second-year pro at the time, playing in only his fourth game, Favre had come off the bench to replace injured starter Don Majkowski in the first quarter. Favre's two TD passes, including a 35-yarder to unheralded WR Kittrick Taylor with 0:13 to play, were the first two of a total that would rise to an NFL-record 508. The Green Bay game was the start of a five-game losing streak for Cincinnati, and the team finished 5-11. The year was marked by news involving many of the franchise's biggest names. All-Pro OT Anthony Munoz, with 11 Pro Bowl selections on his resume, was limited to eight games by injuries and announced his retirement prior to playing in the season finale. Another Bengals icon, QB Boomer Esiason, was benched in favor of '92 top draft pick David Klingler after the team fell to 4-7. Esiason asked to be traded as the season ended, and the club said it would try to accommodate him. Early '92 was the end of the line for Ickey Woods, Cincinnati's 1988 rookie RB sensation. Woods had seen some action in '90 and '91, after suffering a season-ending '89 left knee injury, but his '91 year included a significant right knee injury, and he was waived after failing to show well in the '92 spring minicamp. WR Eddie Brown, a standout performer from 1985-91, saw his NFL career essentially ended by a ruptured disc in his neck discovered early in training camp. Brown underwent surgery and missed the season. He gained free agency after the season, but found the market slow and wound up re-signing with the Bengals. He was released in final 1993 preseason cuts and did not play again in the NFL. Through 1991, Brown ranked third in Bengals history in receiving yards (6134) and held club records for receiving yards in a game (216) and a season (1273). Bright spots in '92 included WR Carl Pickens, named Associated Press NFL Rookie of the Year, and RB Harold Green, whose 1170 rushing yards were second-most in club history to that point. After the season finale, the Bengals hired team QB legend Ken Anderson as QBs coach. In the Game 3 loss at Green Bay, Bengals rookie Pickens turned in a 95-yard punt return for a TD, the longest punt return through 2019 in Bengals history.

1993

The difficult road toward the eventual 2000 completion of Paul Brown Stadium began in earnest in November of '93. At that time, Bengals president Mike Brown, with support from NFL Commissioner Paul Tagliabue, sounded the call that Riverfront Stadium had become economically obsolete in the changing world of pro football. Brown warned that absent real progress on improving the Bengals' stadium situation, the club might be forced to consider moving. The first step toward a solution came in December, when the club agreed to stay at least

through 1998, in exchange for a deal to partially renovate Riverfront and amend the team's lease. It was also stated that civic leaders would explore construction of a new stadium by the "early 2000s." The Bengals played their first season since 1984 without QB Boomer Esiason, who was traded to the N.Y. Jets in March for a third-round 1993 draft pick. David Klingler, Cincinnati's first-round 1992 selection, had taken over at QB at the end of 1992. Klingler directed lateseason victories in '93 over the Rams and Falcons, but the bottom line was a 3-13 finish. Klingler had missed three games at midseason, due to back problems, but veteran backup Jay Schroeder had been unable to right the ship. The '93 season was the most defense-dominated in Bengals history (through 2019), as Cincinnati and its foes averaged total combined points of only 31.6 per game. Preseason cuts had seen the Bengals release longtime kicker Jim Breech in favor of rookie Doug Pelfrey of Kentucky, a Greater Cincinnati native (Fort Thomas, Ky.) who would play for the team through 1999. Breech through 2019 is still Cincinnati's all-time leading scorer (1151). Breech started his Bengals career in 1980, after one season with Oakland, and through '19 he ranks fourth in NFL history in consecutive games played scoring at least one point (186). Changing public attitudes on smoking impacted Bengals fans in April, as Cincinnati City Council enacted a ban on smoking in seating areas at Riverfront Stadium, to take effect in 1994.

1994

A shot of "Blake-mania" livened a 3-13 overall season. Due to injuries to QBs David Klingler and Donald Hollas, late-August waiver pickup Jeff Blake got a chance to start on Oct. 30 against Dallas, the two-time defending Super Bowl champions. Blake couldn't engineer the season's first win, but he threw for two TDs and had the Bengals up 20-17 until late in the third quarter of an eventual 23-20 loss. Blake went on to lead wins the next two weeks, at Seattle and vs. Houston. He remained the starter despite Klingler's return to health, and finished the year as a huge fan favorite, leading the NFL in pass completions of 50 or more yards (eight). In a nationally televised Oct. 2 Sunday night game at Riverfront, Miami's Don Shula and Cincinnati's Dave Shula became the first father and son to oppose one another as head coaches in North American major pro sports. The Dolphins won, 23-7. The Bengals closed the season with a unique comeback, beating Philadelphia 33-30 when Doug Pelfrey kicked two FGs in the last :03 of the fourth quarter. He connected from 22 yards at :03 to tie the score, then kicked a 54-yarder at :01, after the Bengals kickoff team recovered an Eagles muff at the Philadelphia 37. Though there is no official NFL record for multiple FGs in the waning seconds of a game, the Elias Sports Bureau confirms that from 1970 through 2019, no other player has kicked two in the last :03. On May 5, the Bengals signed Ohio State DT Dan Wilkinson, the first overall pick in the '94 draft. Wilkinson was the first player ever drafted No. 1 overall by the Bengals (later to be joined in 1995 by RB Ki-Jana Carter and in 2003 by QB Carson Palmer). In December, fan favorite Tim Krumrie, a two-time Pro Bowler, announced his retirement, effective at season's end. Krumrie was honored by the team at the regular-season finale, and shortly after the season he was hired to the coaching staff. He served as a defensive assistant in 1995 and was promoted to defensive line coach in 1996. The two-point conversion was added to NFL rules prior to the '94 season, with the Bengals among 23 teams voting in favor, and in the first preseason game, when Cincinnati played against Tampa Bay and former head coach Sam Wyche, a Buccaneers two-point conversion was the deciding play in a 17-16 Tampa Bay win. Much debate and some controversy continued through the year as the Bengals and baseball's Reds negotiated with Cincinnati leaders about the need for a new stadium, or even two. As co-tenants with the Bengals at Riverfront, the Reds balked at parts of an agreement the Bengals had reached in 1993 for interim improvements at Riverfront, and in an attempt to resolve issues, a city/county Stadium Task Force was formed, led by Cincinnati mayor Roxanne Qualls and Hamilton County Commission president Guy Guckenberger. The Bengals meanwhile agreed to share the cost of major improvements to Spinney Field, the team's city-owned practice facility.

1995

The Bengals were alive in the playoff race through Game 14, but were eliminated in a 26-10 loss at Cleveland in Game 15. The Dec. 17 Browns game was the last home game for Cleveland prior to the franchise's controversial move to Baltimore. The Bengals' 7-9 finish included a 2-0 start and wins in four of the last seven games, but Cincinnati lost six of seven in a midseason stretch, including a 26-23 home loss to Miami in "Shula Bowl II," as Bengals head coach

Dave Shula opposed his father, Don, for the second straight year. The Bengals closed the season by erasing a 21-point deficit in a 27-24 win vs. Minnesota, tying the largest comeback to win in club history. Jeff Blake held serve on the No. 1 QB job he had gained in 1994, keeping David Klingler in a backup role, and both Blake and WR Carl Pickens earned Pro Bowl berths. Pickens set a franchise record for TDs (17, all receiving) that stands through 2019. (In receiving TDs only, no other Bengals player through '19 has had more than 12.) The Bengals had retained Pickens for 1995 by matching a free agency offer he received from Arizona. The Bengals suffered a severe blow in preseason game three on Aug. 17 at Detroit, as RB Ki-Jana Carter of Penn State, the top overall pick in the '95 draft, was lost for the season to a severe knee injury. Carter, who had missed the first two preseason games with an ankle sprain, was lost at Detroit on his third Cincinnati carry. The Bengals had traded with Carolina to gain Carter as an offensive centerpiece, moving up in the first round for the first time in franchise history. Carter would come back to play seven NFL seasons, four of those for Cincinnati, but he never matched his college form at the pro level and closed with only 1144 career rushing yards. The year of 1995 was filled with issues regarding the Bengals' need for a new stadium. A lack of progress on the local front led club president Mike Brown to explore the possibility of a move to Baltimore, pressed by a deadline on Baltimore's end. But Brown repeatedly professed he had no desire to move the team unless forced to by an untenable local situation. On June 28, just minutes before a Bengals-set deadline, Cincinnati City Council voted 5-4 to approve a Hamilton County plan from Commissioner Bob Bedinghaus to raise the county sales tax by one percent to fund two new stadiums. In the end that proposal was scaled down to a one-half percent hike, funding stadiums and also providing homeowners with property tax relief. But after the County Commission voted to implement the tax, forces opposed to the increase successfully petitioned to make approval subject to a public referendum to be held in March of 1996. In October, Mike Brown announced that the Bengals for 1996 would move most of their front-office operation from Riverfront Stadium to the team's new practice facility building at Spinney Field.

1996

Progress continued to be forged on the Bengals' efforts to secure their future in Cincinnati with a new stadium. The biggest step came on March 19, when Hamilton County voters approved by 61-to-39 percent a measure to fund new Bengals and Reds stadiums with a half-cent sales tax increase. The vote came after vigorous public debate, and the Cincinnati Post termed it a "landslide victory" for backers of the issue. On Sept. 10, the Bengals reached preliminary agreement with Hamilton County on a 30-year lease, for an as-yet unnamed and un-sited stadium. The Bengals pushed vigorously for a riverfront site, opposing proposals to build in the Broadway Commons area just northeast of downtown. Both public polls and experts' recommendations indicated a preference for a riverfront site, but the question remained undecided as the year ended. The new stadium's name also remained undecided, but early public response showed strong support for naming it after Bengals founder Paul Brown. On Sept. 9, Riverfront Stadium was re-named Cinergy Field, as the energy utility Cinergy reached a \$6 million naming rights deal with Hamilton County to cover the stadium's remaining years of use. On the field, the team lost six of its first seven games, but Cincinnati's fortunes took a U-turn after offensive coordinator Bruce Coslet was promoted to head coach on Oct. 21, replacing the released Dave Shula. Coslet directed the team to a 7-2 finish, including a 5-0 mark at Cineray Field. The Bengals stayed alive for the playoffs until the next-to-last week of the season, when despite defeating Houston they were eliminated due to results elsewhere. Coslet, signed only through '96 when he took over as head coach, was extended on Dec. 14 through 2000. A signature win for Coslet came Nov. 3 at Baltimore, when the Bengals rallied from a 21-3 deficit to win 24-21. The 18-point deficit stands through 2019 as largest ever overcome by the Bengals in a road win. WR Carl Pickens, who in 1995 had become the first Bengal to lead the AFC in receptions, led the conference again with 100, the first Bengal to hit the century mark. The defense had 34 INTs, a club record that stands through 2019. CB Ashley Ambrose, a veteran free agent in his first Bengals season, led the team with eight INTs and went to the Pro Bowl along with Pickens.

1997

On Feb. 13, the Bengals and Hamilton County reached tentative agreement on a western riverfront site for a new football stadium. The Bengals yielded to County wishes for a site one block farther west than the club's preferred spot, supporting the goal of opening central riverfront space for development of other attractions and neighborhoods between a football and a baseball stadium

(though the baseball site had yet to be agreed upon.). A drawback for the development of the more western football site was that some of the needed land was not owned by the county, and that would lead to future delays, as well as higher costs than the Bengals' preferred site. On May 29, the 30-year Bengals lease was completed and signed. It was announced on May 29 that the facility would be named Paul Brown Stadium, with the Bengals agreeing to cover \$5 million for the loss of potential corporate naming rights. On April 29, the Bengals received a favorable ruling in a tax case that had threatened the viability of the franchise. In United States Tax Court in Chicago, Judge John O. Colvin ruled that the heirs of the late Paul Brown were not liable for \$40 million sought by the Internal Revenue Service, due to a dispute over Paul Brown's acquisition of team shares held formerly by John Sawyer. The Cincinnati Enquirer editorial page opined that the Bengals had been spared an unfair "ambush by the IRS." The football team opened training camp in a state-of-the-art new facility at Georgetown (Ky.) College, after 29 seasons of training at Wilmington (Ohio) College. On April 5, the Bengals had re-signed QB Boomer Esiason as a veteran No. 2 to back up Jeff Blake. Esiason had gone on to play for the Jets and Cardinals since playing for the Bengals from 1984-92. The team was struggling with a 2-7 record on Nov. 9 at Indianapolis when Blake was sidelined with a concussion, and the 36-year-old Esiason entered the game in the third quarter and led a comeback victory. The Bengals lost the next week at Pittsburgh with Blake as the starter, and Esiason was named starter for the final five games. The Bengals were 4-1 in his starts, and they scored 42 points in the start he lost. Esiason did not have enough pass attempts to qualify for a Bengals-record season passer rating, or for the NFL passing title, but he finished the season with a 106.9 rating. The team finished the season 7-9. It was the last Bengals hurrah for Esiason, who retired after the season to take a broadcasting job with ABC's Monday Night Football. The '97 season saw the debut of HB Corey Dillon, a second-round draft choice who stands through 2019 as the club's all-time leading rusher (8061 yards). On Dec. 4 vs. Tennessee at Cinergy Field, Dillon rushed for 246 yards and four TDs, breaking Jim Brown's NFL record for rushing yards in a game by a rookie (237) and tying the Bengals record for TDs and points in a game. Dillon's four TDs and 24 points remain tied for the Bengals record through 2019.

1998

On Jan. 24, Bengals OT Anthony Munoz (1980-92) was voted to the Pro Football Hall of Fame. Munoz was part of a five-member induction class, and he and Chicago Bears LB Mike Singletary became the 47th and 48th players among the then-194 members to be elected in their first year of eligibility. The official induction ceremony took place Aug. 1, at the Hall in Canton, Ohio. NFL labor events had led to Munoz gaining free agent status after announcing his retirement following the 1992 season, and he had signed with Tampa Bay (and his former Bengals head coach, Sam Wyche) as a free agent in '93. But Munoz gave up the comeback bid after suffering a shoulder injury in training camp, and because he was not with the Bucs in the regular season, he is recognized in the Hall as having played only for the Bengals. Plans for the Bengals' new stadium hit a serious snag in January of '98, due to a dispute between Hamilton County and the city over the county acquiring 12.5 acres of city land that it needed to build at its preferred western riverfront site. As the stalemate dragged on, the Bengals announced that if no agreement was reached by Jan. 31, the club would no longer be bound by the lease it had signed in spring of 1997. Tension continued to build until, at 1:15 a.m. on Feb. 1, City Council forged a past-the-11th-hour agreement to accept a county proposal. On April 25, officials from the county, city and the Bengals joined in a public groundbreaking for Paul Brown Stadium construction, with plans for the facility to be ready for the 2000 season. The news on the field was not so encouraging, as the team dipped to 3-13 in its second full season under head coach Bruce Coslet. QB Boomer Esiason, who had a sensational late-season return to the starting job in 1997, after four seasons playing elsewhere, announced prior to the season that he was retiring to join ABC's Monday Night Football as a broadcaster. The Bengals signed former Steeler Neil O'Donnell to compete with Jeff Blake for the starting QB job. O'Donnell won the job in training camp, but the team lost nine straight after beating Pittsburgh in Game 5. Blake started Games 14 and 15 before being injured, and the season ended with no clear starter in sight for 1999. HB Corey Dillon rushed for 1130 yards, becoming the first Bengal (and still through 2019 the only Bengal) to top 1000 in each of his first two Cincinnati seasons. In the season opener vs. Tennessee, injury-plagued HB Ki-Jana Carter, top overall pick in the 1995 draft, suffered a season-ending wrist fracture. DT Dan Wilkinson, drafted No. 1 overall by the Bengals in 1994, saw a rather stormy Cincinnati

career end prior to the season, when he was traded to Washington for picks in the first and third rounds of the '98 draft. The Bengals used the picks to obtain LB Brian Simmons (first round) and G Mike Goff (third round).

1999

For the first year since the idea's original proposal in 1993, plans for the Bengals' new stadium proceeded with only minor issues. The rise of the seating bowl of Paul Brown Stadium was watched by citizens throughout the year. However, past issues — particularly a delay in Hamilton County's acquisition of needed land from the city — put construction on a very tight schedule to meet the goal of an August, 2000, inaugural game. On the field in '99, veteran Jeff Blake and rookie first-round draft choice Akili Smith would end up sharing QB duties during a 4-12 season. Blake was benched after an 0-4 start, and Smith started and won his NFL debut, 18-17 on Oct. 10 at Cleveland. The game marked the renewal of the "Battle of Ohio" series, as the Browns returned to play as an expansion team. Cleveland had spent three years without NFL football after the Browns moved to Baltimore for the 1996 season. The Bengals did not win again until Game 12, however, and Smith suffered a season-ending ankle injury in Game 9 vs. Jacksonville. Blake engineered three straight wins in Games 12-14, but the team lost the final two. HB Corev Dillon rushed for 1200 yards and went to the Pro Bowl along with KOR Tremain Mack, whose 27.1-yard average was the team record until Adam Jones surpassed it in 2014.

2000

The Paul Brown Stadium era began on Aug. 19, as the Bengals christened Cincinnati's new football showplace with a 24-20 preseason win over the Chicago Bears. WR Peter Warrick scored the first Bengals preseason points in PBS on a 14-yard end-around run in the first quarter. In the stadium's Grand Opening regular-season game Sept. 10 vs. Cleveland, before a Cincinnati sports record crowd of 64,006 (since surpassed by the Bengals). The Browns won, 24-7. Rookie WR Ron Dugans scored the first Bengals regular-season points in PBS on a four-yard TD pass from Akili Smith. The '00 Bengals drew four other crowds which exceeded the pre-PBS record for a sports crowd in Cincinnati, but the Browns game stood as the new record at year's end. On Sept. 25, following an 0-3 start to the season, Bruce Coslet resigned as head coach and was replaced by assistant head coach/defensive coordinator Dick LeBeau, who was named interim head coach. The team finished 4-9 under LeBeau, including 4-6 in the final 10 games and a 2-2 mark in the final four. On Dec. 20, LeBeau signed a multi-year contract to begin in 2001. LeBeau's first victory, on Oct. 22 vs. Denver, featured a then NFL-record 278 rushing yards by Corey Dillon, who went on to set a Bengals record (since broken) of 1435 yards for the season, earning his second straight trip to the Pro Bowl. Against Denver, Dillon broke a 1977 record of 275 yards set by Chicago's Walter Payton. It was an all-ornothing day for Dillon, as he was stopped on 10 of his 22 carries for one or fewer yards, but he had five runs of 30-plus, including TD runs of 65 and 41 yards. "It seemed like a high school game," Dillon said of his numbers. Dillon's 278 stood as the NFL record until Sept. 14, 2003, when Baltimore's Jamal Lewis had a 295-yard game vs. Cleveland, and Dillon's total ranks fourth in league history through 2019. The Denver game was Cincinnati's first regular-season win at Paul Brown Stadium. Akili Smith opened the year as starting QB, but the offense stalled, and he was replaced after a Nov. 5 loss at Dallas by veteran 2000 free agent signee Scott Mitchell. Prior to the season, on June 1, the Bengals released HB Ki-Jana Carter, their injury-plagued 1995 top draft pick. On July 20, Cincinnati released talented but malcontent WR Carl Pickens. Pickens' departure had left Darnay Scott set to take over as the No. 1 wideout, but Scott suffered a broken leg in training camp on Aug. 1 and missed the season.

2001

The Bengals got off to a 4-3 start in Dick LeBeau's first full season as head coach, but they did not win again until the final two games, finishing 6-10. The defense finished No. 9 in the NFL, but the offense ranked 23rd. The early season was played amidst the tragedy of the Sept. 11 terrorist attacks in New York and Washington D.C. All of the NFL's Week 2 games, scheduled for Sept. 16-17, were postponed until the first weekend in January, the weekend after the regular season had been scheduled to end. The Bengals resumed play on Sept. 23, moving to 2-0 with a win over Baltimore at Paul Brown Stadium, and by that time stadium security procedures had been strengthened, including a ban on "coolers, backpacks and oversize purses." Also, the Federal Aviation Administration moved to ban aircraft from operating within three miles of outdoor venues with events in progress. Free agent signee Jon Kitna took over as the starting QB, winning a training camp battle with Scott Mitchell and Akili Smith. The '01 season featured the Bengals' first visit to Pittsburgh's new Heinz Field, on Oct. 7. On

Oct. 28 at Detroit, a 31-27 Bengals win featured a 96-yard TD run by HB Corey Dillon, which stands through 2019 as the longest scrimmage play in Bengals history. The '01 season was the first for flamboyant WR Chad Johnson, who through 2019 is Cincinnati's all-time leader in receptions (751) and receiving yards (10,783). Johnson, a second-round draft pick from Oregon State, put up only modest rookie numbers, missing four games with a collarbone fracture, but he publicly pleaded with coaches and medical staff to let him come back sooner from the injury, and he promised, "I'm going to make a lot of noise here early." On Oct. 14, the Bengals re-set their own record for the largest crowd ever at a Cincinnati sports event, as 64,217 fans watched a 24-14 win over Cleveland.

2002

The Bengals began the season in a new division, the AFC North, as the NFL realigned into eight four-team divisions. The Bengals were successful in efforts to keep longtime rivals Cleveland and Pittsburgh as division foes, and the Baltimore Ravens completed the four-team lineup. The Bengals entered the season after an encouraging 2001 finish. But despite some noteworthy individual performances, the team sunk to the worst record (2-14) in franchise history. The team was hit hard by injuries, losing the league's second-highest number of games by starters. The offense got off to a very slow start with free agent signee Gus Frerotte at QB. The offense perked up noticeably after the 2001 starter, Jon Kitna, returned to the No. 1 QB role. For the first time since 1989, Cincinnati had a 3000-yard passer (Kitna), a 1000-yard rusher (Corey Dillon) and a 1000-yard receiver (Chad Johnson). On Nov. 10 at Baltimore, Johnson had the first of his 31 games of 100 receiving yards, second-most in team history (seven catches, 110 yards). On Oct. 27 vs. Tennessee, Dillon raised his Bengals career rushing total to 6542 yards, passing James Brooks (6447) into the all-time franchise lead that he still holds through 2019 with 8061 yards. The Bengals set a team record for pass completions with 350 (since surpassed). But the team was 0-7 before getting a win at expansion Houston. The defense was inconsistent, and with nine TDs allowed on special teams or by the offense, the Bengals as a team allowed the second-most points (456) in club history. On Dec. 30, it was announced that head coach Dick LeBeau would not be retained for 2003.

2003

The Bengals launched a new era on Jan. 14, when Marvin Lewis was hired as the ninth head coach in franchise history. "We've turned over a new leaf," said Bengals president Mike Brown. Lewis went on to coach a franchise-record 16 seasons with the Bengals and became the team's all-time leader in wins (131). At the time of his hiring, Lewis was the eighth African-American to be named an NFL head coach. Architect of the Baltimore Ravens' record-setting Super Bowl defense in 2000, Lewis received a broad mandate from Bengals ownership to implement his program, and the team finished 8-8, six games better than the 2-14 Bengals of 2002. Though the Bengals missed the playoffs — eliminated on the final weekend of the season — their six-game improvement was the biggest of any NFL team from '02 to '03. It was also the second-biggest one-year improvement in Bengals history. Lewis finished second to Bill Belichick, coach of the World Champion New England Patriots, in Associated Press voting for NFL Coach of the Year. The season included the four largest pro sports crowds in Cincinnati history (to that time), topped by 65,362 on Dec. 28 vs. Cleveland, and the highlight game was a 24-19 win on Nov. 16 over an unbeaten (9-0) Kansas City team. The Chiefs game started what would be a Bengals-record streak of 57 consecutive home sellouts in regular season and postseason. WR Chad Johnson, who led the AFC with 1355 receiving yards, signed a five-year contract extension in November. Prior to the season, the Bengals had the No. 1 overall pick in the NFL Draft for the third time in team history, and the club chose Southern California QB Carson Palmer. Palmer was signed on April 24, just before the actual draft, as the Bengals took the option to execute an early signing. Palmer did not play as a rookie, as veteran Jon Kitna was the only NFL QB to play every offensive snap for his team, but Palmer would go on to set numerous Bengals passing records, beginning his playing career in 2004. QB Akili Smith, an unsuccessful first-round QB choice in 1999, was released on June 2. In an ironic twist for longtime Bengals followers, the club prior to the season hired Ricky Hunley as LBs coach. Hunley was a Bengals first-round draft choice as a player (LB) in 1984, but he never signed with Cincinnati, staging the longest holdout in franchise history before being traded to Denver on Oct. 9, 1984.

2004

In their second season under head coach Marvin Lewis, the Bengals continued their rebuilding process, posting a second straight 8-8 record. All eight

regular-season games at Paul Brown Stadium were sellouts — the first sold-out regular season since 1992 at Riverfront Stadium — and the total regular-season attendance of 524,248 put the team over the half-million mark for the first time. The team's break-even finish was a creditable performance, given that injuries were severe (18 players were placed on season-ending medical reserve lists) and that second-year QB Carson Palmer was seeing his first NFL playing time. Palmer, the 2003 first overall NFL draft pick, had not played as a rookie while backing up Jon Kitna. Palmer started the first 13 games before missing the final three with a knee strain. HB Rudi Johnson rushed for a club-record 1454 yards (a mark he later broke), and the team had four players named to the Pro Bowl, its highest total since 1990. The Pro Bowl quartet was Rudi Johnson, WR Chad Johnson, OT Willie Anderson and CB Tory James. K Shayne Graham set a club record with 122 points (since surpassed by Mike Nugent). Home games were played on a new, synthetic FieldTurf surface, on which installation was complete in early July. PBS had grass fields from 2000-03, but durability and maintenance issues dictated a switch. The team also made its first significant uniform change since 1981. The signature striped helmet was not changed, but the jersey design was modernized, black pants were added as a regular option to white pants, and a special-occasion orange jersey was added for up to two games per year. The team wore orange iersevs for the first time in franchise history in a 26-3 win vs. Dallas on Nov. 7. On Nov. 28, the Bengals played in what remains through 2019 as the second-highest scoring game in NFL history, a 58-48 home win over Cleveland (106 total points). The game stands through '19 as the only one in which the Bengals have scored in double figures in all four quarters (14-13-14-17). Prior to the season, HB Corey Dillon, the club's all-time rushing yards leader, was traded to New England for a second-round 2005 draft choice (Bengals chose S Madieu Williams).

2005

In head coach Marvin Lewis' third season, the Bengals returned to the playoffs, winning the AFC North Division title with an 11-5 record. But Cincinnati lost 31-17 to Pittsburgh in a Wild Card round playoff game, the first postseason game at Paul Brown Stadium, and QB Carson Palmer's postseason was regrettably short. Palmer, who posted a 101.1 regular-season passer rating, a Bengals record at the time, was lost to a serious knee injury on the club's second offensive snap in the playoff game, downed by former Bengal Kimo von Oelhoffen. On the play, Palmer had launched a 66-yard completion to WR Chris Henry. In the regular season, the team won its first four games, including an 88-29 point margin in the first three. The Bengals clinched the division title in Game 14, with a 41-17 victory at Detroit. A number of club individual singleseason records were set, including two that still stand through 2019 — 1458 rushing yards by HB Rudi Johnson and 10 INTs by CB Deltha O'Neal. Five Bengals were voted to the Pro Bowl, the largest Cincinnati contingent since the 1989 team placed six. The five were Palmer, O'Neal, OT Willie Anderson, K Shayne Graham and WR Chad Johnson. The season's home crowds included the top four attendance figures in franchise history to that time, headed by 66,104 for the Bengals-Steelers game on Oct. 23. Two notable Bengals "voices" passed away in '05. Phil Samp, the team's radio play-by-play man from 1968-90, died on March 10, and Tom Kinder Sr., the stadium public address announcer from 1968-2004, died on April 10.

2006

For the first time since 1992, the Bengals sold out all games before the season began, and a waiting list was established for new season ticket buyers. The regular-season attendance mark was 527,870, for an average of 65,984, and both the total and the averages stand through 2019 as club records. Also prior to the season, it was also announced that head coach Marvin Lewis had signed a contract extension through 2010. Lewis completed his fourth season by joining Paul Brown as the only Bengals head coaches to go four straight seasons without a losing record, but though the team remained in contention until the final weekend, it missed the '06 playoffs with an 8-8 mark. The Bengals lost their last three games after standing 8-5. A win in either of the two final games could have secured a playoff berth, but Cincinnati lost 24-23 in Game 15 at Denver when an errant PAT snap foiled a chance to force overtime, and the Bengals lost the season finale in overtime vs. Pittsburgh, after record-setting K Shayne Graham missed a 39-yard FG try on the final play of regulation. QB Carson Palmer, sidelined with a major knee injury in the 2005 postseason, made good on his bid to play the full 2006 regular season, starting every game. He set a club record to that point with 4035 passing yards, and he boldfaced his status as the cornerstone of the roster by winning the Most Valuable Player Award in the Pro Bowl on Feb. 10, 2007. He stands through 2019 as the only Bengal to win the award. The season was a particularly notable one for flamboyant WR Chad Johnson. In March, NFL owners voted to clamp down on player end-zone

celebrations, an art that Johnson had been increasingly expanding in production value. In April, Johnson was signed to a contract extension through 2011. He was featured on a Sports Illustrated cover in October, and for the season he became the only Bengal (through 2019) to lead the NFL in receiving yards, with 1369. Johnson set a still-standing Bengals record for receiving yards in a game, with 260 on Nov. 12 vs. San Diego, and with 190 the next week at New Orleans, he set an NFL record at the time for receiving yards in consecutive games (450). Also in '06, Johnson became the first player to lead the AFC or NFC in receiving yards for a fourth consecutive season. In February, federal judge S. Arthur Spiegel dismissed a Hamilton County lawsuit against the Bengals regarding the Paul Brown Stadium lease, ending two years of legal disputes. In March, the Bengals and Buffalo Bills were the only NFL teams to vote against a new Collective Bargaining Agreement with the players, deeming it unsound, and as time would pass, numerous owners and analysts would in hindsight praise the Cincinnati-Buffalo stance. The 2006 agreement, in some views, ultimately led to the conditions that caused a lockout of players from March through July of 2011. The Bengals in '06 were among a number of teams responding to concerns about rowdy fan behavior at NFL games. The club installed and staffed a "Jerk Line" that fans could call during games to report problems. LB David Pollack, Cincinnati's top draft choice in 2005, suffered what would prove to be a careerending neck fracture in the home opener vs. Cleveland. Pollack was never paralyzed and made a full recovery, but after some consideration of a comeback, he ultimately decided against it and moved into a successful career as a sports broadcaster.

2007

In a Harris Interactive survey released in February, Paul Brown Stadium was the only football stadium to make a list of "America's Favorite 150 Buildings and Structures." PBS ranked 101st on the list, whose range included all manner of major structures, including skyscrapers, museums, churches, hotels and even bridges. (The Empire State Building ranked first). Among all sports venues, only Wrigley Field (31) and the old Yankee Stadium (84) ranked higher than PBS. For the second straight season, the Bengals sold out all games before the season began. The team entered the season with high expectations, with its first two home games selected for ESPN Monday Night Football. But the season's first half ended with a disappointing 2-6 record, and a second-half rally lifted the club only to 7-9, the first losing season for head coach Marvin Lewis. WR T.J. Houshmandzadeh tied for the league receptions title (112), setting a club record that still stands through 2019 and becoming the only Bengal ever to gain a share of the league lead. WR Chad Johnson broke his own team receiving yards record with 1440, a season mark that stands through 2019, and K Shayne Graham set two marks that stand through '19 — season field-goal percentage (91.2 on 31-of-34) and FGs in a game (seven). Graham was seven-for-seven on Nov. 11 at Baltimore, scoring all of Cincinnati's points in a 21-7 win. On Sept. 16 at Cleveland, QB Carson Palmer set a Bengals game record (still standing through 2019) with six TD passes, but the Bengals lost in a 51-45 shootout to the underdog Browns, starting a four-game losing streak that followed a season opening Monday night win vs. Baltimore. On Oct. 28 vs. Pittsburgh, the team established a franchise record for single-game attendance, recording a figure of 66,188. That number stands through 2019 as the largest crowd ever to attend a sports event in Cincinnati, and other Bengals crowds at Paul Brown Stadium more than fill out the other spots on the all-time Cincinnati top 10.

2008

With a club-record 23 players sent to the Reserve/Injured list, the Bengals struggled to a 4-11-1 finish. And that list of 23 did not include the biggest missing name, QB Carson Palmer, who stayed on the roster all season but played in only four games due to an elbow injury. Ryan Fitzpatrick replaced Palmer at QB. The team partly salvaged the season, going 4-3-1 in the campaign's second half, but that was after an 0-8 start. Though the offense was near record lows in many statistical categories, the defense was promising under new coordinator Mike Zimmer, rising to a No. 12 NFL yardage ranking, the team's best since 2001. For the third straight year, all home games were declared sold out before the season began. The Bengals' 13-13 tie on Nov. 16 vs. Philadelphia was the NFL's first deadlock since 2002, and some players on both teams would admit that they had been expecting the contest to continue when the 15-minute overtime ended scoreless, not realizing that NFL games still could end in ties. It was the first overtime tie in Bengals history. The Bengals had played one other tie, at Houston in 1969, but that game went just the regulation four quarters, as

overtime was not yet in the rules. On Aug. 29, star WR Chad Johnson legally changed his name to Chad Ochocinco, a Spanish reference to his uniform number (85). But he was not permitted to have the new name on his jersey until 2009, after he had fulfilled contractual obligations regarding the purchase of existing licensed "Johnson" merchandise. In 2012, while with the Miami Dolphins, Ochocinco would change his name back to Johnson, and the league subsequently determined that in all future references in league material, the player would be known as Johnson, regardless of the year involved. The 2008 preseason ended with dramatic final cuts, as those released included three Bengals with six Pro Bowls among them — OT Willie Anderson, HB Rudi Johnson and CB Deltha O'Neal. On May 19, the Bengals waived talented but troubled LB Odell Thurman, who had been a rookie sensation in 2005. Thurman had not played in 2006 or '07, suspended by the NFL for various behavior issues, and on May 19 Bengals coach Marvin Lewis said the team "had not seen the right steps taken" by Thurman to justify another chance to play for Cincinnati. Thurman would not play again anywhere in the NFL.

2009

Rebounding from the disappointment of injury-plagued 2008, the Bengals won their second division championship under coach Marvin Lewis, finishing with a 10-6 record. Their march to the AFC North title included a 6-0 mark in division games, marking the only time in franchise history (through 2019) for Cincinnati to sweep its division opponents. The Bengals were eliminated in the first round of the playoffs, however, losing 24-14 to the visiting N.Y. Jets, who went on to reach the AFC Championship Game. The Bengals weathered tragedy en route to the title. On Oct. 8, Vikki Zimmer, wife for 27 years to Bengals defensive coordinator Mike Zimmer, died unexpectedly in Cincinnati. And on Dec. 17, WR Chris Henry died in North Carolina from injuries suffered in a Dec. 16 fall from a moving pickup truck. Henry was not with the team at the time, recuperating from a forearm fracture suffered Nov. 8 vs. Baltimore. The Bengals chartered a plane for the entire team to attend Henry's funeral in New Orleans on Dec. 22, and NFL Commissioner Roger Goodell also attended. On the field in '09, the Bengals were led by their defense, which continued rapid improvement under coordinator Zimmer. The Bengals finished fourth in the NFL in fewest yards allowed (301.4 per game). The team suffered a stunning home loss to Denver in the season opener, on a wildly improbable late play, but Cincinnati rebounded to win its next four. The Bengals led Denver 7-6 with less than a minute to play, but the Broncos won 12-7 on an 87-yard TD pass that was deflected by the Bengals defense to Denver's Brandon Stokley, who was not the intended receiver. The play stands through 2019 as the NFL's longest game-winning TD play from scrimmage in the final minute of the fourth quarter. On Oct. 4, Shayne Graham's 31-yard FG beat the Browns 23-20 in the longest Bengals game not to end in a tie. Graham's winning kick came with :04 remaining in overtime. On Oct. 25 vs. Chicago, Bengals HB Cedric Benson vaulted into the NFL rushing lead with a 189-yard game against Chicago, the team with which he had debuted unsuccessfully as a high first-round draft choice. The Bengals won 45-10 in a game nicknamed the "Benson Bowl," and NFL Network reported that Benson's rushing total was the most by a player against his former team in league history, with research going back to 1950. Long known for his mischievous on-field antics, WR Chad Johnson logged his last significant zany move as a Bengal on Nov. 8 vs. Baltimore, when he playfully offered a dollar bill to the officiating crew as they were discussing a ruling. The NFL was not amused, and Johnson was fined \$20,000. In Games 10-12, for the only time in franchise history (through 2019), the Bengals got 100-yard rushing games from three different players in a span of three games (Bernard Scott at Oakland, Larry Johnson vs. Cleveland and Cedric Benson vs. Detroit). It was the first such instance in the NFL since 1993. Benson set a Bengals individual record for 100-yard rushing games in a season (six), and the club set a mark with eight individual 100-yard rushers. Both marks stand through 2019.

2010

Following a 2009 division championship, the team never jelled despite having veteran talent, including that of high-profile free agent WR Terrell Owens. After a 2-1 start, the Bengals tied a dubious team one-season record by losing 10 in a row. Wins in two of the last three games did little to ease the dissatisfaction. Head coach Marvin Lewis ended the season with an expired contract, but two days after the season finale, it was announced that Lewis had signed to return for a franchise-record ninth season in 2011, a wise move given that the next five Bengals teams would make the playoffs. In '10, Owens and WR Chad Johnson combined for 139 receptions for 1814 yards and 13 TDs, and Cedric Benson rushed for 1111 yards while Carson Palmer passed for 3970. But the team could not deliver in the clutch. Opponents scored eight TDs on returns

(INTs, fumbles, kicks), and the Bengals were minus-eight in turnover differential. Injuries played a part, as the Bengals were forced to place 17 players on the Reserve/Injured list, and nine were veteran defensive players who would have started or seen significant action if healthy. The season was the last one in stripes for Chad Johnson, who completed the year with franchise career record records (still standing through 2019) for receptions (751), receiving yards (10,783) and receiving TDs (66). The club recorded a franchise-record 57th consecutive sellout (regular and postseason) for a Monday night game on Nov. 8 vs. Pittsburgh, but the streak ended when the Nov. 21 Buffalo game failed to sell out. The Bengals played five preseason games, their most since 1988, as the club was selected to open the NFL preseason against Dallas in the Pro Football Hall of Fame Game on Aug. 8 at Canton, Ohio. On Aug. 7, former Bengals assistant coach and head coach Dick LeBeau was inducted into the Hall of Fame. LeBeau, who spent 18 years on the Cincinnati coaching staff, also had a stellar playing career as a DB with the Detroit Lions, and after leaving Cincinnati he became a successful defensive coordinator with Pittsburgh.

2011

Shortly after re-signing for a Bengals-record ninth season as head coach, Marvin Lewis had a message for Bengals fans upset over the 2010 team's 4-12 record. "I will fix us," Lewis pledged, and the record would bear him out. Lewis led a young team — the AFC's youngest as of Week 1 — to a 9-7 record and a Wild Card playoff berth. Cincinnati lost at Houston in the Wild Card game. The young Bengals squad was not able to work with the coaching staff until late July, due to a player lockout over labor issues that had begun in March. The lockout ended just as training camps were due to open, with the announcement of a new NFL Collective Bargaining Agreement. But Cincinnati's players had staged numerous workouts on their own during the lockout, and two veteran leaders -DT Domata Peko and OT Andrew Whitworth — were accorded great credit for helping the team hang together in preparation for its surprise season. The Bengals defied widespread last-place predictions from preseason analysts by putting new offensive pieces together quickly. Working in the scheme of new offensive coordinator Jay Gruden, the club's top two draft picks — WR A.J. Green and QB Andy Dalton — became the first rookie QB-WR duo in NFL history to make the Pro Bowl. K Mike Nugent, from nearby Centerville, Ohio, set club records (still standing through 2019) for points (132) and FGs (33) in a season. The defense, in its fourth season under coordinator Mike Zimmer, ranked seventh in the NFL. DT Geno Atkins, a fourth-round 2010 draft pick, began emerging as one of the best draft steals in franchise history, tying for the NFL lead in sacks (7.5) among interior linemen and earning his first Pro Bowl berth. Dalton's success at QB led to the Bengals trading holdout veteran QB Carson Palmer to Oakland on Oct. 18, and Cincinnati received Oakland's firstround 2012 draft choice and second-round '13 draft choice. The picks were used on CB Dre Kirkpatrick (2012) and HB Giovani Bernard (2013). On July 29, the Bengals traded talented but problematic Chad Johnson, their all-time leader in receptions (751) and receiving yards (10,783), to New England for a fifth-round and a sixth-round draft choice. Cincinnati used the picks to draft WRs Marvin Jones (2012) and Cobi Hamilton (2013). Johnson would make only 15 more NFL catches, released by New England in June of 2012 and released by Miami the following August, Lewis closed the year with 69 career victories, passing Sam Wyche (64) for most by a Bengals head coach. Through 2010, Lewis had been tied with Wyche and Paul Brown for most seasons as Bengals head coach (eight).

2012

The Bengals brought training camp to downtown Cincinnati, holding camp at the club's home facility for the first time. The team had trained for 29 seasons at Wilmington (Ohio) College and for the next 15 at Georgetown (Ky.) College. Changes in the NFL's Collective Bargaining Agreement helped drive the change, as the Bengals joined a majority of NFL teams which had switched to their home bases. With the new CBA reducing the amount of time players could be on the practice field, it was thought that their increased non-field time could be much better used at Paul Brown Stadium, where medical and classroom facilities were far superior to any remote camp site. Plans for a second straight playoff season seemed to have gone awry when the team lost four straight after a 3-1 start, standing 3-5 at the season's halfway point. But the Bengals stormed back to go 7-1 in the second half and clinched a Wild Card postseason berth with a 10-6 record. The only loss in the final eight games came by one point, 20-19 to Dallas,

on a Cowboys FG at the final gun. Of 131 NFL teams to post 3-5 starts between 1990-2012, the Bengals were one of only nine to reach the playoffs, and the 7-1 finish tied the 1981 Cincinnati Super Bowl team for best second-half record in a 16-game season. Cincinnati lost at Houston in the first round of the playoffs for the second straight year, but it was the first time for the Bengals to reach postseason two years in a row since 1981-82. The Bengals clinched their playoff berth with a 13-10 win at Pittsburgh in Game 15, at the same time eliminating the rival Steelers from contention. CB Leon Hall got the only Bengals TD against the Steelers, on a 17-yard INT return. The defense ranked sixth in the NFL in fewest yards allowed (319.7 per game), and it collected a team-record 51 sacks (though the 1976 team, in a 14-game season, had a higher average of sacks per game). All-Pro DT Geno Atkins led the sack parade with 12.5, third-most in club history and most on the season by a margin of 4.5 among NFL interior linemen. WR A.J. Green scored at least one TD in nine straight games (Games 2-10), a Bengals record for within one season. He became only the second NFL player in a 48year span to have at least one receiving TD in nine straight games in a season, joining Hall of Famer Jerry Rice. P Kevin Huber posted averages of 46.6 gross and 42.0 net, club records that he reset in 2014. New technology lessened the need of the 2012 team for notebooks and attention to bulletin boards, as the Bengals became one of the first NFL clubs to issue players tablets, for easy distribution of schedules, video and other key information. Shortly after the end of the season, Bengals RBs coach Jim Anderson announced his retirement. Anderson had joined the Bengals staff in 1984, and his 29 seasons stand through 2019 as a franchise record for most total seasons on the Cincinnati coaching staff. During his last six seasons, Anderson had the most consecutive years with his team of any position coach in the NFL.

2013

Coach Marvin Lewis led the Bengals to their third straight playoff appearance — a franchise first. Cincinnati won its third AFC North Division title under Lewis, posting an 11-5 record and clinching the crown with a 42-14 rout of Minnesota in Game 15. The Bengals went 8-0 at home for the second time in club history (also 1988), and they were among only five NFL clubs to reach the postseason each year from 2011-13. They were in the postseason for the fourth time in five years, among only six teams to qualify four or more times in that span. For the third straight season, however, the playoffs ended all too soon for Cincinnati, as San Diego prevailed 27-10 in a first round game at Paul Brown Stadium. The 2013 team played three overtime games, most in a season in franchise history. They won the first OT contest, but lost in OT in consecutive weeks in Games 9 and 10. It was the first time in franchise history for the team to play two straight OT games. The consecutive losses dropped the team's record to 6-4, but Lewis' club closed the season with five wins in the last six games. QB Andy Dalton set franchise records for passing yards (4293) and TD passes in a season (33), and he became one of only five QBs in NFL history to pilot a playoff club in his first three seasons in the league. WR A.J. Green was named to the Pro Bowl for the third time in his three-year career, and he set club records for most 100-yard receiving games in a season (six) and most consecutive 100-yard receiving games (five). Second-year WR Marvin Jones also posted a club mark, becoming the first Bengal with four TD receptions in a game (Oct. 27 vs. N.Y. Jets). Jones accomplished his feat in the franchise's 700th regular-season game. Green (11) and Jones (10) became the first Bengals duo to each hit double figures in TD receptions in a season. Marvin Lewis earned a "coaching-tree" compliment after the season when, in an NFL rarity, each of his coordinators signed as NFL head coaches. Offensive coordinator Jay Gruden went to Washington, and defensive boss Mike Zimmer went to Minnesota. Also in the TV realm, the Bengals in 2013 agreed for the second time in five years to be featured during preseason on the all-access" HBO series, "Hard Knocks." The club allowed virtually unfettered access to team activities to crews from NFL Films. Though many NFL clubs have shied from invitations to be a Hard Knocks team, the Bengals won the AFC North title for the second straight time after doing the show, as they also won after doing Hard Knocks in 2009.

2014

Head coach Marvin Lewis led the Bengals to a 10-5-1 record and a Wild Card playoff berth, and to new heights in terms of consistent success for the franchise. Lewis had the team in postseason for the fourth straight year, extending the club-record of three set in 2013 — and the team established a new club mark with a third straight season of double-digit wins. The season ended when an injury-depleted team lost 26-10 at Indianapolis in a Wild Card playoff game, but the Bengals stood as one of only four NFL teams to have made the playoffs four straight years. Lewis' club record for head coaching victories was

extended to 100 in the season's final win, a Monday night playoff clincher in Week 16 vs. Denver. The Bengals tied a franchise record with four regularseason games in prime time on national TV. WR A.J. Green was voted to a fourth straight Pro Bowl, joining WR Isaac Curtis as the only Bengals selected in each of their first four seasons, and CB Adam Jones became the first Bengal to win an NFL kickoff return title, averaging a franchise-record 31.3 yards. In the year's biggest off-field story, DT Devon Still touched hearts across the nation with his openness regarding his daughter Leah being diagnosed with cancer. The Bengals worked to have sales of Still's No. 75 jersey benefit pediatric cancer research, and nearly 15,000 jerseys were sold to buyers near and far. At the Nov. 6 home game vs. Cleveland, Cincinnati Children's Hospital Medical Center was presented with a check for \$1.3 million. During training camp, the team signed QB Andy Dalton to a six-year contract extension, running through 2020. On April 17, the club continued its leading role in development of the Cincinnati downtown riverfront, announcing an agreement with Hamilton County that helped pave the way for General Electric to bring a major office facility to the emerging Banks neighborhood between Paul Brown Stadium and the Reds' Great American Ball Park. Fans at home games in 2014 enjoyed the benefits of the first state-of-the-art WiFi system throughout PBS.

2015

The Bengals extended their franchise record for consecutive playoff seasons to five and stood as one of only four NFL teams to qualify those five consecutive years. But it was one of the more bittersweet seasons in club history. The team got off to an 8-0 start, setting a franchise record for most consecutive wins within a season and tying the mark for most wins regardless of seasons. The 12-4 finish tied Cincinnati records for most wins in a season and best winning percentage in a 16-game season. QB Andy Dalton was a huge key to it all, winning the AFC passing title with a Bengals-record 106.3 rating. But Dalton suffered a thumb injury in Game 13 vs. Pittsburgh and missed the remainder of the campaign, including a dramatic 18-16 loss to Pittsburgh in the first round of the playoffs. Backup QB AJ McCarron, who went 2-1 as a starter in the last three regular season games, rallied the Bengals in the playoff game from a 15-0 deficit after three quarters to a 16-15 lead with 1:50 to play. But the Steelers came back for a winning FG after recovering a fumble by Bengals HB Jeremy Hill deep in Pittsburgh territory. The Bengals' 2015 accomplishments also included a No. 2 NFL finish in scoring defense (17.4), the highest in club history. The club's most singular game accomplishment came Oct. 11 vs. Seattle, when the Bengals overcame a 17-point fourth-quarter deficit (24-7) to win 27-24 in overtime. The last time any NFL team had won a regular season or postseason game after trailing by 17 in the fourth quarter had been Week 15 of 2010, and Cincinnati's win ended a streak of 427 consecutive games in which teams trailing by 17-plus in the fourth quarter had lost. By the end of the postseason, the game stood as the only win for such a trailing team in the previous 536 instances.

2016

For the first time in six seasons, the Bengals missed the playoffs, and their 6-9-1 record came with plenty of reason to think what else might have been. Cincinnati's last five losses came by a total of 16 points, and a general lack of production in the fourth quarter was highlighted by the team suffering from crucial missed place kicks as no Bengals team had suffered in recent years. Injuries also were a worse-than-usual factor, but head coach Marvin Lewis said simply, "Your record is what you earn. We have to do a better job in so many ways (in 2017)." The most notable injury was a hamstring strain that cost WR A.J. Green all but two snaps of the last seven games. Through nine games, Green's totals of 66 receptions and 964 yards had him on pace to set club season records in both categories by wide margins. DE Carlos Dunlap had a remarkable 15 passes defensed, leading the team by five in becoming the first DL to lead the team in the category, and Dunlap led all NFL defensive linemen by seven. DE Geno Atkins led all NFL interior linemen in sacks (nine), claiming at least a piece of that crown for the fourth time in his seven seasons. Green, Dunlap and Atkins were among five Bengals in the Pro Bowl, joined also by QB Andy Dalton and OT Andrew Whitworth. The Bengals took part for the first time in the NFL's International Series, playing Washington to a 27-all tie on Oct. 30 at London's Wembley Stadium. The Bengals officially were named the home team in the game, as the team played only seven games at Paul Brown Stadium, but it was the first regular-season game in franchise history played at a neutral site. The tie against Washington was notable because it was Cincinnati's third tie in nine seasons (2008-16). Only eight other NFL teams played even one tie in that span, with the remaining 23 playing none. A notable statistic for the season was rookie WR Alex Erickson, a college free agent signee from Wisconsin, leading the AFC with a 27.9-yard kickoff return average, second-highest in team history.

2017

The Bengals in 2017 celebrated their 50th season by creating a commemorative 50th logo for team uniforms and apparel, introducing special signage throughout the stadium and the city, and honoring Bengals legends at halftime of each home game. On the field, the Bengals finished the season in third place of the AFC North Division at 7-9 and missed the playoffs for the second consecutive year. The offense failed to score a TD in the team's first two games, which included a 20-0 shutout at home in the opener vs. Baltimore and 13-9 loss to Houston on national TV on Thursday Night Football. Offensive coordinator Ken Zampese was fired on Sept. 15, and QBs coach Bill Lazor was named as his replacement. Despite the adjustment, the Bengals ended the season ranked last in the NFL in total offense, averaging just 280.5 yards per game. The team allowed 40 sacks and produced just a 3.6-yard average per rush. The Bengals' defense was on the field for 184 more plays than the offense (1146 to 962), the equivalent of nearly three extra games of action. That perhaps contributed to additional injuries to defensive players, as the Bengals relied heavily upon backups as the season progressed. The defense, which ranked No. 2 in the NFL through Week 6, fell to No. 18 by the end of the season. After a 33-7 loss vs. Chicago in Week 14 and a 34-7 loss at Minnesota in Week 15 dropped their record to 5-9, the Bengals rebounded to win their final two games of the season and knock both of their opponents — Detroit and Baltimore — out of playoff contention. The Bengals' win in the season finale came in dramatic fashion, as the team stunned the Ravens at Baltimore with a knockout TD in the final minute to eliminate the Ravens from the playoffs. QB Andy Dalton hit WR Tyler Boyd for a 49-yard score on fourth down with 44 seconds left to give the Bengals the win. The win helped elevate Buffalo to the playoffs for the first time since 1999, and Bills fans showed their appreciation of Dalton's lastminute heroics by donating heavily to his charity. Bills backers made a large number of \$17 contributions (\$1 for each of the 17 consecutive non-playoff seasons for the Bills), and in the end, more than \$450,000 in donations were made to the Andy and Jordan Dalton Foundation. LB Carl Lawson led all NFL rookies in sacks (8.5) in 2017, and DT Geno Atkins led all NFL interior linemen in sacks (nine). Bengals co-founder Pete Brown, 74, died on Dec. 12. Brown, who was senior vice president of player personnel, had worked in the mid-1960s with his father, Paul, and brother, Mike, to bring pro football to Cincinnati. Two days after the season ended, Bengals head coach Marvin Lewis signed a two-year extension through 2019. Offensive line coach Paul Alexander, the second-longest tenured assistant in Bengals history at 24 seasons, departed for the Dallas Cowboys after his contract was not renewed by Cincinnati.

2018

The Bengals raced to a 4-1 start and stood 5-3 at the mid-way point of the season, but a 1-7 finish left them with a 6-10 final record and last-place finish in the AFC North. The season was marred by a wave of injuries that crippled the team. Of the 53 players on the roster for the regular-season opener at Indianapolis, 22 missed at least two games due to injury. Fourteen of those 22 players ended the season on Reserve/Injured, including starters QB Andy Dalton, WR A.J. Green, WR Tyler Boyd and TE Tyler Eifert, as well as other major contributors, including DE Carl Lawson and TE Tyler Kroft. Cincinnati's defense struggled from the outset, and through nine games was allowing a league-worst 454.6 net yards per game, which at the time was on pace to set an NFL record for yards allowed in a season. The Bengals fired first-year defensive coordinator Teryl Austin on Nov. 12, the day after a 51-14 home loss to New Orleans, and head coach Marvin Lewis assumed defensive coordinator duties for the season's final seven games. The Bengals' defense showed improvement under Lewis, but still finished last in the NFL at 413.6 net yards allowed per game. Second-year HB Joe Mixon rushed for 1168 yards and became the first Bengal ever to lead the AFC in rushing in a season (though RB Paul Robinson led the AFL in rushing in 1968). Boyd enjoyed a breakout season, and his 1028 receiving yards made him the first Bengal other than Green to hit the century mark in 10 seasons (Chad Johnson, 2009). On Oct. 7 vs. Miami, Green's 112 receiving yards gave him his 32nd 100-yard game, passing WR Chad Johnson (31) for most in team history. Rookie S Jessie Bates III totaled a team-best 111 tackles on defense, making him only the sixth Bengals rookie ever to lead the team in tackles. On Dec. 31, the day after the season finale, the Bengals and head coach Marvin Lewis mutually decided to part ways after 16 seasons. Lewis ended his career with a 131-122-3 regular season record (131-129-3 including postseason). His total of 131 career victories is the most in team history and at the time ranked tied for 24th in NFL history.

On Feb. 4, the Bengals hired L.A. Rams quarterbacks coach Zac Taylor as the Cincinnati's 10th head coach. His first season was marked by injuries to key players and early-season team struggles which led to a franchise-worst 0-11 start. The Bengals finished the year at 2-14, which (through 2019) matched the worst record in team history (the 2002 club also finished 2-14). Cincinnati's hopes for success took three significant hits before the end of the first preseason game. Rookie OT Jonah Williams, the Bengals' first-round pick who had been slated to start at LOT, was lost for the season in June OTAs due to a shoulder injury (he returned to practice late in the year, but did not see game action). Then on July 27, in the team's first training camp practice, which was held at Welcome Stadium in Dayton as part of the NFL's 100th season celebration, perennial All-Pro WR A.J. Green went down with an ankle injury that ended up costing him the entire season. Making matters worse, OT Cordy Glenn, who was to replace Williams at LOT, suffered a concussion in the preseason opener at Kansas City

and did not return to game action until late November. After the team had progressed to an 0-8 start, Taylor announced during the team's bye week that he would be benching longtime starting QB Andy Dalton in favor of rookie Ryan Finley. The experiment turned out to be short-lived, as Cincinnati's offense managed just 33 points over the next three games (all losses). Dalton returned to the starting role on Dec. 1 vs. the N.Y. Jets and led the Bengals to their first win of the season. During that game, Dalton passed Ken Anderson for most career completions and TD passes in team history (Anderson had 2654 completions and 197 TD passes). Cincinnati secured the No. 1 overall pick in the 2020 NFL Draft with a Dec. 22 loss at Miami, but the game will perhaps be remembered most for the Bengals' dramatic 23-point fourth-quarter comeback that featured 16 points in the final 29 seconds to force OT. The game also included a 57-yard FG from K Randy Bullock, the longest in team history. Cincinnati wrapped up its season with a convincing 33-23 win over Cleveland at Paul Brown Stadium. After that contest, fans lined the stands surrounding the Bengals' tunnel and chanted Dalton's name as he exited the field from what was believed to be his final game with the team.

REGULAR SEASON AND POSTSEASON

All-time regular-season record: 359-441-4 (219-180-2 home, 140-260-1 road, 0-1-1 neutral) All-time postseason record: 5-14 (5-5 home, 0-7 road, 0-2 neutral) (All games listed are Sunday afternoon games unless noted otherwise. Opponents are capitalized for games in which the Bengals were the home team,

	including those	games	piayeu	at n e ut	ral sites. The two regular-season	, neutrai	-site gairies were piaj	yeu iii i	London,	Liigiaii	u III 2010 aliu 19.)
			1968	8					197	2	
3-11-0	(2-5 HOME, 1-6 RO	AD)			5TH IN AFL WEST	8-6-0	(4-3 HOME, 4-3 ROA	D)			3RD IN AFC CENTRAL
			COACH:	PAUL BR	OWN		ı	HEAD (COACH:	PAUL BR	OWN
DATE	OPPONENT	W-L	SCORE	ATT.	STADIUM/NOTES	DATE	OPPONENT	W-L	SCORE	ATT.	STADIUM/NOTES
Sept. 6	at San Diego Chargers		13-29	33,687		Sept. 17			31-7	60,999	Schaefer Stadium
Sept. 15 Sept. 22			24-10 34-23	25,049 24,045	Nippert Stadium Nippert Stadium	Sept. 24				54,292 81,564	Riverfront Stadium Cleveland Stadium
Sept. 29			10-31	28,642	Nippert Stadium	Oct. 1 Oct. 8	at Cleveland Browns DENVER BRONCOS			55,812	Riverfront Stadium
Oct. 6	at Denver Broncos	L	7-10	41,257	Bears Stadium	Oct. 15	at Kansas City Chiefs	W	23-16	79.068	Arrowhead Stadium
Oct. 13	at Kansas City Chiefs	L	3-13	47,096	Municipal Stadium	Oct. 22	at L.A. Rams	L	12-15	73,385	Los Angeles Coliseum
Oct. 20 Oct. 27	MIAMI DOLPHINSat Oakland Raiders			25,942 37,083	Nippert Stadium Oakland Coliseum	Oct. 29 Nov. 5	HOUSTON OILERSat Pittsburgh Steelers			59,409 50,350	Riverfront Stadium Three Rivers Stadium
Nov. 3	HOUSTON OILERS			24,012		Nov. 12	OAKLAND RAIDERS	L	14-20	59,485	Riverfront Stadium
Nov. 10	KANSAS CITY CHIEFS	L	9-16	25,537	Nippert Stadium	Nov. 19	BALTIMORE COLTS	L	19-20	49,512	Riverfront Stadium
Nov. 17	at Miami Dolphins OAKLAND RAIDERS	W	38-21		Orange Bowl Nippert Stadium	Nov. 26	at Chicago Bears	W	13-3	55,701	Soldier Field
Nov. 24 Dec. 1	at Boston Patriots		0-34 14-33			Dec. 3 Dec. 9	N.Y. GIANTS CLEVELAND BROWNS	VV	13-10 24-27	59,523 59,524	Riverfront Stadium Riverfront Stadium/Saturday afternoon
Dec. 8	at N.Y. Jets	L	14-27	61,111		Dec. 17	at Houston Oilers			32,482	Astrodome
Dec. 15	— BYE —					REGULA	AR-SEASON TOTALS	8-6-0			Regular-season home att.: 397,557
REGULA	AR-SEASON TOTALS	3-11-0	215-329	_	Regular-season home att.: 180,343				197		,
			1969	9		10-4-0	(7-0 HOME, 3-4 ROA	AD)	107		1ST IN AFC CENTRAL
4-9-1 (4-3 HOME, 0-6-1 RO	AD)			5TH IN AFL WEST	10-4-0			COACH:	PAUL BR	
	H	HEAD (COACH:	PAUL BR	OWN	DATE	OPPONENT		SCORE		STADIUM/NOTES
DATE	OPPONENT	W-L	SCORE	ATT.	STADIUM/NOTES		at Denver Broncos			49,059	Mile High Stadium
	MIAMI DOLPHINS		27-21	25,335		Sept. 23	HOUSTON OILERS	W	24-10	51,823	Riverfront Stadium
Sept. 21			34-20		Nippert Stadium	Sept. 30	at San Diego Chargers	W	20-13	46,733	San Diego Stadium
Sept. 28 Oct. 4	KANSAS CITY CHIEFS at San Diego Chargers		24-19 14-21	27,812 52,748	Nippert Stadium San Diego Stadium/Saturday night	Oct. 7 Oct. 14	at Cleveland Browns PITTSBURGH STEELERS.	L	10-17 19-7	70,805 55,819	Cleveland Stadium Riverfront Stadium
Oct. 12	N.Y. JETS		7-21	27,927	Nippert Stadium	Oct. 14	KANSAS CITY CHIEFS	W W	14-6	56,397	Riverfront Stadium
Oct. 19	DENVER BRONCOS			27,920	Nippert Stadium	Oct. 28	at Pittsburgh Steelers	L	13-20	45,761	Three Rivers Stadium
Oct. 26	at Kansas City Chiefs	L	22-42	50,934	Municipal Stadium	Nov. 4	at Dallas Cowboys	L	10-38	54,944	Texas Stadium
Nov. 2 Nov. 9	OAKLAND RAIDERS at Houston Oilers		31-17 31-31	27,927 45,298	Nippert Stadium Astrodome	Nov. 11	at Buffalo Bills			76,927	Rich Stadium
Nov. 16	BOSTON PATRIOTS	L	14-25	25,913		Nov. 18 Nov. 25	N.Y. JETS ST. LOUIS CARDINALS		20-14 42-24	55,745 50,918	Riverfront Stadium Riverfront Stadium
Nov. 23	at N.Y. Jets	L	7-40	62,128	Shea Stadium	Dec. 2	MINNESOTA VIKINGS	W	27-0	57,859	Riverfront Stadium
Nov. 30	at Buffalo Bills	Ļ	13-16	35,122	War Memorial Stadium	Dec. 9	CLEVELAND BROWNS	W	34-17	58,266	Riverfront Stadium
Dec. 7 Dec. 14	at Oakland Raiders at Denver Broncos		17-37 16-27	54,427	Oakland Coliseum Mile High Stadium		at Houston Oilers			21,955	Astrodome
	R-SEASON TOTALS		280-367		Regular-season home att.: 189,077	REGULA	AR-SEASON TOTALS		286-231 DIVISIONAL		Regular-season home att.: 386,827
TRE GOE	IN CENCON TOTALS	101	1970		rtogalar oddoorriome ale 100,077	Dec. 23	at Miami Dolphins				r Orange Bowl
0.00			ΙĘΛ	•			•				· ·
■: # 5 # 1 # 1	5-2 HOME 3-4 DOA	וח			1ST IN AEC CENTRAL				197	4.	
8-6-0 (5-2 HOME, 3-4 ROAI		OACH:	PAUL BR	1ST IN AFC CENTRAL	7-7-0	4-3 HOME. 3-4 ROA	D)	1974	4	3RD IN AFC CENTRAL
	ı	HEAD (COACH: SCORE		OWN	7-7-0	(4-3 HOME, 3-4 ROA)		1974 COACH:		3RD IN AFC CENTRAL
DATE	OPPONENT	HEAD (SCORE 31-21		OWN STADIUM/NOTES	7-7-0 (HEAD (
DATE Sept. 20 Sept. 27	OPPONENT OAKLAND RAIDERSat Detroit Lions	W-L W	31-21 3-38	ATT. 56,616 58,202	OWN STADIUM/NOTES Riverfront Stadium Tiger Stadium	DATE	ı	HEAD (W-L	COACH:	PAUL BR	OWN
DATE Sept. 20 Sept. 27 Oct. 4	OPPONENT OAKLAND RAIDERS at Detroit Lions HOUSTON OILERS	W-L W L	31-21 3-38 13-20	ATT. 56,616 58,202 55,094	OWN STADIUM/NOTES Riverfront Stadium Tiger Stadium Riverfront Stadium	DATE Sept. 15 Sept. 22	OPPONENT CLEVELAND BROWNS SAN DIEGO CHARGERS	W-L W	COACH: SCORE 33-7 17-20	PAUL BR ATT. 53,113 51,178	OWN STADIUM/NOTES Riverfront Stadium Riverfront Stadium
DATE Sept. 20 Sept. 27 Oct. 4 Oct. 11	OPPONENT OAKLAND RAIDERS	W-L 	31-21 3-38 13-20 27-30	ATT. 56,616 58,202 55,094 83,520	OWN STADIUM/NOTES Riverfront Stadium Tiger Stadium Riverfront Stadium Cleveland Stadium	DATE Sept. 15 Sept. 22 Sept. 29	OPPONENT CLEVELAND BROWNS SAN DIEGO CHARGERS at San Francisco 49ers	W-L W L	COACH: SCORE 33-7 17-20 21-3	PAUL BR ATT. 53,113 51,178 49,895	OWN STADIUM/NOTES Riverfront Stadium Riverfront Stadium Candlestick Park
DATE Sept. 20 Sept. 27 Oct. 4	OPPONENT OAKLAND RAIDERS	W-L 	31-21 3-38 13-20	ATT. 56,616 58,202 55,094	OWN STADIUM/NOTES Riverfront Stadium Tiger Stadium Riverfront Stadium	DATE Sept. 15 Sept. 22 Sept. 29 Oct. 6	OPPONENT CLEVELAND BROWNS SAN DIEGO CHARGERS at San Francisco 49ers WASHINGTON REDSKINS	W-L W L W	SCORE 33-7 17-20 21-3 28-17	PAUL BR ATT. 53,113 51,178 49,895 56,175	OWN STADIUM/NOTES Riverfront Stadium Riverfront Stadium Candlestick Park Riverfront Stadium
DATE Sept. 20 Sept. 27 Oct. 4 Oct. 11 Oct. 18 Oct. 25 Nov. 2	OPPONENT OAKLAND RAIDERS	W-L 	31-21 3-38 13-20 27-30 19-27 0-20 10-21	56,616 58,202 55,094 83,520 57,265 50,415 38,968	OWN STADIUM/NOTES Riverfront Stadium Tiger Stadium Riverfront Stadium Cleveland Stadium Riverfront Stadium Riverfront Stadium RFK Stadium Three Rivers Stadium/Monday night	DATE Sept. 15 Sept. 22 Sept. 29	OPPONENT CLEVELAND BROWNS SAN DIEGO CHARGERS at San Francisco 49ers WASHINGTON REDSKINS at Cleveland Browns at Oakland Raiders	W-L 	SCORE 33-7 17-20 21-3 28-17 34-24 27-30	PAUL BR ATT. 53,113 51,178 49,895	OWN STADIUM/NOTES Riverfront Stadium Riverfront Stadium Candlestick Park
DATE Sept. 20 Sept. 27 Oct. 4 Oct. 11 Oct. 18 Oct. 25 Nov. 2 Nov. 8	OPPONENT OAKLAND RAIDERS	W-L 	31-21 3-38 13-20 27-30 19-27 0-20 10-21 43-14	56,616 58,202 55,094 83,520 57,265 50,415 38,968 43,587	OWN STADIUM/NOTES Riverfront Stadium Tiger Stadium Riverfront Stadium Cleveland Stadium Riverfront Stadium Riverfront Stadium RFK Stadium Three Rivers Stadium/Monday night War Memorial Stadium	DATE Sept. 15 Sept. 22 Sept. 29 Oct. 6 Oct. 13 Oct. 20 Oct. 27	OPPONENT CLEVELAND BROWNS SAN DIEGO CHARGERS at San Francisco 49ers WASHINGTON REDSKINS at Cleveland Browns at Oakland Raiders HOUSTON OILERS.	W-L 	33-7 17-20 21-3 28-17 34-24 27-30 21-34	PAUL BR ATT. 53,113 51,178 49,895 56,175 70,897 51,821 55,434	OWN STADIUM/NOTES Riverfront Stadium Riverfront Stadium Candlestick Park Riverfront Stadium Cleveland Stadium Oakland Coliseum Riverfront Stadium
DATE Sept. 20 Sept. 27 Oct. 4 Oct. 11 Oct. 18 Oct. 25 Nov. 2 Nov. 8 Nov. 15	OPPONENT OAKLAND RAIDERS at Detroit Lions HOUSTON OILERS at Cleveland Browns KANSAS CITY CHIEFS at Washington Redskins at Pittsburgh Steelers at Buffalo Bills CLEVELAND BROWNS	W-L	31-21 3-38 13-20 27-30 19-27 0-20 10-21 43-14 14-10	56,616 58,202 55,094 83,520 57,265 50,415 38,968 43,587 60,007	OWN STADIUM/NOTES Riverfront Stadium Tiger Stadium Riverfront Stadium Cleveland Stadium Riverfront Stadium RFK Stadium RFK Stadium Three Rivers Stadium/Monday night War Memorial Stadium Riverfront Stadium	DATE Sept. 15 Sept. 22 Sept. 29 Oct. 6 Oct. 13 Oct. 20 Oct. 27 Nov. 3	OPPONENT CLEVELAND BROWNS SAN DIEGO CHARGERS at San Francisco 49ers WASHINGTON REDSKINS at Cleveland Browns at Oakland Raiders HOUSTON OILERS at Baltimore Colts	W-L 	33-7 17-20 21-3 28-17 34-24 27-30 21-34 24-14	PAUL BR ATT. 53,113 51,178 49,895 56,175 70,897 51,821 55,434 36,110	OWN STADIUM/NOTES Riverfront Stadium Riverfront Stadium Candlestick Park Riverfront Stadium Cleveland Stadium Oakland Coliseum Riverfront Stadium Memorial Stadium
DATE Sept. 20 Sept. 27 Oct. 4 Oct. 11 Oct. 18 Oct. 25 Nov. 2 Nov. 8	OPPONENT OAKLAND RAIDERS	W-LLLLLLLLLLLL	31-21 3-38 13-20 27-30 19-27 0-20 10-21 43-14	56,616 58,202 55,094 83,520 57,265 50,415 38,968 43,587	OWN STADIUM/NOTES Riverfront Stadium Tiger Stadium Riverfront Stadium Cleveland Stadium Riverfront Stadium Riverfront Stadium RFK Stadium Three Rivers Stadium/Monday night War Memorial Stadium	DATE Sept. 15 Sept. 22 Sept. 29 Oct. 6 Oct. 13 Oct. 20 Oct. 27 Nov. 3 Nov. 10	OPPONENT CLEVELAND BROWNS SAN DIEGO CHARGERS. at San Francisco 49ers WASHINGTON REDSKINS at Cleveland Browns at Oakland Raiders HOUSTON OILERS at Baltimore Colts PITTSBURGH STEELERS.	W-L W W W W 	SCORE 33-7 17-20 21-3 28-17 34-24 27-30 21-34 24-14 17-10	PAUL BR ATT. 53,113 51,178 49,895 56,175 70,897 51,821 55,434 36,110 57,532	OWN STADIUM/NOTES Riverfront Stadium Riverfront Stadium Candlestick Park Riverfront Stadium Cleveland Stadium Oakland Coliseum Riverfront Stadium Memorial Stadium Riverfront Stadium
DATE Sept. 20 Sept. 27 Oct. 4 Oct. 11 Oct. 18 Oct. 25 Nov. 2 Nov. 8 Nov. 15 Nov. 22 Nov. 22 Nov. 29 Dec. 6	OPPONENT OAKLAND RAIDERS at Detroit Lions HOUSTON OILERS at Cleveland Browns KANSAS CITY CHIEFS at Washington Redskins at Pittsburgh Steelers at Buffalo Bills CLEVELAND BROWNS PITTSBURGH STEELERS NEW ORLEANS SAINTS. at San Diego Chargers	### HEAD C	31-21 3-38 13-20 27-30 19-27 0-20 10-21 43-14 14-10 34-7 26-6 17-14	56,616 58,202 55,094 83,520 57,265 50,415 38,968 43,587 60,007 59,276 59,342 41,461	OWN STADIUM/NOTES Riverfront Stadium Tiger Stadium Riverfront Stadium Cleveland Stadium Riverfront Stadium RFK Stadium RFK Stadium Three Rivers Stadium/Monday night War Memorial Stadium Riverfront Stadium Riverfront Stadium Riverfront Stadium Riverfront Stadium San Diego Stadium	DATE Sept. 15 Sept. 22 Sept. 29 Oct. 6 Oct. 13 Oct. 20 Oct. 27 Nov. 3	OPPONENT CLEVELAND BROWNS SAN DIEGO CHARGERS at San Francisco 49ers. WASHINGTON REDSKINS at Cleveland Browns at Oakland Raiders HOUSTON OILERS at Baltimore Colts PITTSBURGH STEELERS at Houston Oilers KANSAS CITY CHIEFS	W-L W W-L W W W W W W W W W W W W W W W	33-7 17-20 21-3 28-17 34-24 27-30 21-34 24-14 17-10 3-20 33-6	PAUL BR ATT. 53,113 51,178 49,895 56,175 70,897 51,821 55,434 36,110 57,532 44,054	OWN STADIUM/NOTES Riverfront Stadium Riverfront Stadium Candlestick Park Riverfront Stadium Cleveland Stadium Oakland Coliseum Riverfront Stadium Memorial Stadium
DATE Sept. 20 Sept. 27 Oct. 4 Oct. 11 Oct. 18 Oct. 25 Nov. 2 Nov. 8 Nov. 15 Nov. 22 Nov. 29 Dec. 6 Dec. 13	OPPONENT OAKLAND RAIDERS	### HEAD (### W-L ### W-L ### L ### L ### L ### L ### L ### W ### ###	31-21 3-38 13-20 27-30 19-27 0-20 10-21 43-14 14-10 34-7 26-6 17-14 30-20	56,616 58,202 55,094 83,520 57,265 50,415 38,968 43,587 60,007 59,276 59,342 41,461 34,435	OWN STADIUM/NOTES Riverfront Stadium Tiger Stadium Riverfront Stadium Cleveland Stadium Riverfront Stadium Riverfront Stadium RFK Stadium Three Rivers Stadium/Monday night War Memorial Stadium Riverfront Stadium Riverfront Stadium Riverfront Stadium Riverfront Stadium Riverfront Stadium Riverfront Stadium San Diego Stadium Astrodome	DATE Sept. 15 Sept. 22 Sept. 29 Oct. 6 Oct. 13 Oct. 20 Oct. 27 Nov. 3 Nov. 10 Nov. 17 Nov. 24 Dec. 2	OPPONENT CLEVELAND BROWNS SAN DIEGO CHARGERS at San Francisco 49ers WASHINGTON REDSKINS at Cleveland Browns at Oakland Raiders HOUSTON OILERS at Baltimore Colts PITTSBURGH STEELERS at Houston Oilers KANSAS CITY CHIEFS at Miami Dolphins	W-L W-L W-C W-C W-C W-C W-C W-C W-C W-C W-C W-C	SCORE 33-7 17-20 21-3 28-17 34-24 27-30 21-34 24-14 17-10 3-20 33-6 3-24	PAUL BR ATT. 53,113 51,178 49,895 56,175 70,897 51,821 55,434 36,110 57,532 44,054 49,777 71,962	OWN STADIUM/NOTES Riverfront Stadium Riverfront Stadium Candlestick Park Riverfront Stadium Cleveland Stadium Oakland Coliseum Riverfront Stadium Memorial Stadium Riverfront Stadium Astrodome Riverfront Stadium Orange Bowl/Monday night
DATE Sept. 20 Sept. 27 Oct. 4 Oct. 11 Oct. 18 Oct. 25 Nov. 2 Nov. 8 Nov. 15 Nov. 22 Nov. 29 Dec. 6 Dec. 13 Dec. 20	OPPONENT OAKLAND RAIDERS. at Detroit Lions. HOUSTON OILERS. at Cleveland Browns. KANSAS CITY CHIEFS. at Washington Redskins. at Pittsburgh Steelers. at Buffalo Bills. CLEVELAND BROWNS PITTSBURGH STEELERS NEW ORLEANS SAINTS. at San Diego Chargers at Houston Oilers BOSTON PATRIOTS	W-L W-L L L L L L W W W W W W W W W W W	31-21 3-38 13-20 27-30 19-27 0-20 10-21 43-14 14-10 34-7 26-6 17-14 30-20 45-7	56,616 58,202 55,094 83,520 57,265 50,415 38,968 43,587 60,007 59,276 59,342 41,461 34,435 60,157	OWN STADIUM/NOTES Riverfront Stadium Tiger Stadium Riverfront Stadium Cleveland Stadium Riverfront Stadium Riverfront Stadium RFK Stadium Three Rivers Stadium/Monday night War Memorial Stadium Riverfront Stadium Riverfront Stadium Riverfront Stadium Riverfront Stadium Riverfront Stadium San Diego Stadium Astrodome Riverfront Stadium Riverfront Stadium	DATE Sept. 15 Sept. 22 Sept. 29 Oct. 6 Oct. 13 Oct. 20 Oct. 27 Nov. 3 Nov. 10 Nov. 17 Nov. 24 Dec. 2 Dec. 8	OPPONENT CLEVELAND BROWNS SAN DIEGO CHARGERS at San Francisco 49ers WASHINGTON REDSKINS at Cleveland Browns at Oakland Raiders HOUSTON OILERS at Baltimore Colts PITTSBURGH STEELERS. at Houston Oilers KANSAS CITY CHIEFS at Miami Dolphins DETROIT LIONS	W-L W-L W-C W-C W-C W-C W-C W-C W-C W-C W-C W-C	SCORCH: 33-7 17-20 21-3 28-17 34-24 27-30 21-34 24-14 17-10 3-20 33-6 3-24 19-23	PAUL BR ATT. 53,113 51,178 49,895 56,175 70,897 51,821 55,434 36,110 57,532 44,054 49,777 71,962 45,159	OWN STADIUM/NOTES Riverfront Stadium Riverfront Stadium Candlestick Park Riverfront Stadium Cleveland Stadium Cleveland Stadium Oakland Coliseum Riverfront Stadium Memorial Stadium Riverfront Stadium Riverfront Stadium Riverfront Stadium Riverfront Stadium Riverfront Stadium Riverfront Stadium Riverfront Stadium Riverfront Stadium Cange Bowl/Monday night Riverfront Stadium
DATE Sept. 20 Sept. 27 Oct. 4 Oct. 11 Oct. 18 Oct. 25 Nov. 2 Nov. 8 Nov. 15 Nov. 22 Nov. 29 Dec. 6 Dec. 13 Dec. 20	OPPONENT OAKLAND RAIDERS	### HEAD (### W-L ### W-L ### L ### L ### L ### L ### W ### W ### W ### W ### W ### 8-6-0	31-21 3-38 13-20 27-30 19-27 0-20 10-21 43-14 14-10 34-7 26-6 17-14 30-20 45-7	56,616 58,202 55,094 83,520 57,265 50,415 38,968 43,587 60,007 59,276 59,342 41,461 34,435 60,157	OWN STADIUM/NOTES Riverfront Stadium Tiger Stadium Riverfront Stadium Cleveland Stadium Riverfront Stadium RFK Stadium RFK Stadium Three Rivers Stadium/Monday night War Memorial Stadium Riverfront Stadium Riverfront Stadium Riverfront Stadium Riverfront Stadium Riverfront Stadium Riverfront Stadium Riverfront Stadium Riverfront Stadium Riverfront Stadium Riverfront Stadium Riverfront Stadium Regular-season home att.: 407,757	DATE Sept. 15 Sept. 22 Sept. 29 Oct. 6 Oct. 13 Oct. 20 Oct. 27 Nov. 3 Nov. 10 Nov. 17 Nov. 24 Dec. 2 Dec. 8 Dec. 14	OPPONENT CLEVELAND BROWNS SAN DIEGO CHARGERS at San Francisco 49ers. WASHINGTON REDSKINS at Cleveland Browns at Oakland Raiders HOUSTON OILERS at Baltimore Colts PITTSBURGH STEELERS. at Houston Oilers KANSAS CITY CHIEFS at Maimi Dolphins DETROIT LIONS at Pittsburgh Steelers	W-L	SCOACH: SCORE 33-7 17-20 21-3 28-17 34-24 27-30 21-34 24-14 17-10 3-20 33-6 3-24 19-23 3-27	PAUL BR ATT. 53,113 51,178 49,895 56,175 70,897 51,821 55,434 36,110 57,532 44,054 49,777 71,962 45,159 42,878	STADIUM/NOTES Riverfront Stadium Riverfront Stadium Candlestick Park Riverfront Stadium Cleveland Stadium Cleveland Stadium Oakland Coliseum Riverfront Stadium Memorial Stadium Memorial Stadium Riverfront Stadium Riverfront Stadium Riverfront Stadium Riverfront Stadium Riverfront Stadium Riverfront Stadium Riverfront Stadium Orange Bowl/Monday night Riverfront Stadium Three Rivers Stadium/Saturday afternoon
DATE Sept. 20 Sept. 27 Oct. 4 Oct. 11 Oct. 18 Oct. 25 Nov. 2 Nov. 8 Nov. 15 Nov. 22 Dec. 6 Dec. 13 Dec. 20 REGULA	OPPONENT OAKLAND RAIDERS. at Detroit Lions. HOUSTON OILERS. at Cleveland Browns. KANSAS CITY CHIEFS. at Washington Redskins. at Pittsburgh Steelers. at Buffalo Bills. CLEVELAND BROWNS PITTSBURGH STEELERS NEW ORLEANS SAINTS. at San Diego Chargers at Houston Oilers BOSTON PATRIOTS	W-L W-L L L L W W W K W W W W W W 8-6-0 AFC D	31-21 3-38 13-20 27-30 19-27 0-20 10-21 43-14 14-10 34-7 26-6 17-14 30-20 45-7 312-255	56,616 58,202 55,094 83,520 57,265 50,415 38,968 43,587 60,007 59,276 59,342 41,435 60,157	OWN STADIUM/NOTES Riverfront Stadium Tiger Stadium Riverfront Stadium Cleveland Stadium Riverfront Stadium RFK Stadium RFK Stadium Three Rivers Stadium/Monday night War Memorial Stadium Riverfront Stadium Riverfront Stadium Riverfront Stadium Riverfront Stadium Riverfront Stadium Riverfront Stadium Riverfront Stadium Riverfront Stadium Riverfront Stadium Riverfront Stadium Riverfront Stadium Regular-season home att.: 407,757	DATE Sept. 15 Sept. 22 Sept. 29 Oct. 6 Oct. 13 Oct. 20 Oct. 27 Nov. 3 Nov. 10 Nov. 17 Nov. 24 Dec. 2 Dec. 8 Dec. 14	OPPONENT CLEVELAND BROWNS SAN DIEGO CHARGERS at San Francisco 49ers WASHINGTON REDSKINS at Cleveland Browns at Oakland Raiders HOUSTON OILERS at Baltimore Colts PITTSBURGH STEELERS. at Houston Oilers KANSAS CITY CHIEFS at Miami Dolphins DETROIT LIONS	W-L	SCOACH: 33-7 17-20 21-3 28-17 34-24 27-30 21-34 24-14 17-10 3-20 33-6 3-24 19-23 3-27 283-259	PAUL BR ATT. 53,113 51,178 49,897 56,175 70,897 51,821 55,434 36,110 57,532 44,054 49,777 71,962 45,159 42,878	OWN STADIUM/NOTES Riverfront Stadium Riverfront Stadium Candlestick Park Riverfront Stadium Cleveland Stadium Cleveland Stadium Oakland Coliseum Riverfront Stadium Memorial Stadium Riverfront Stadium Riverfront Stadium Riverfront Stadium Riverfront Stadium Riverfront Stadium Riverfront Stadium Riverfront Stadium Riverfront Stadium Cange Bowl/Monday night Riverfront Stadium
DATE Sept. 20 Sept. 27 Oct. 4 Oct. 11 Oct. 18 Oct. 25 Nov. 2 Nov. 8 Nov. 15 Nov. 22 Dec. 6 Dec. 13 Dec. 20 REGULA	OPPONENT OAKLAND RAIDERS at Detroit Lions. HOUSTON OILERS	W-L W-L L L L W W W K W W W W W W 8-6-0 AFC D	31-21 3-38 13-20 27-30 19-27 0-20 10-21 43-14 14-10 34-7 26-6 17-14 30-20 45-7 312-255	56,616 58,202 55,094 83,520 57,265 50,415 38,968 43,587 60,007 59,276 59,342 41,461 60,157 — PLAYOF 51,127	OWN STADIUM/NOTES Riverfront Stadium Tiger Stadium Riverfront Stadium Cleveland Stadium Riverfront Stadium RFK Stadium RFK Stadium RFK Stadium And Stadium RFK Stadium RFK Stadium Riverfront Stadium Riverfront Stadium Riverfront Stadium Riverfront Stadium Riverfront Stadium Riverfront Stadium Riverfront Stadium Riverfront Stadium Riverfront Stadium Riverfront Stadium Riverfront Stadium Riverfront Stadium Regular-season home att.: 407,757 FF	DATE Sept. 15 Sept. 22 Sept. 29 Oct. 6 Oct. 13 Oct. 20 Oct. 27 Nov. 3 Nov. 10 Nov. 17 Nov. 24 Dec. 2 Dec. 8 Dec. 14 REGULA	OPPONENT CLEVELAND BROWNS SAN DIEGO CHARGERS at San Francisco 49ers WASHINGTON REDSKINS at Cleveland Browns at Oakland Raiders HOUSTON OILERS at Baltimore Colts PITTSBURGH STEELERS. at Houston Oilers tANSAS CITY CHIEFS at Miami Dolphins DETROIT LIONS at Pittsburgh Steelers R-SEASON TOTALS	W-L	SCOACH: SCORE 33-7 17-20 21-3 28-17 34-24 27-30 21-34 24-14 17-10 3-20 33-6 3-24 19-23 3-27	PAUL BR ATT. 53,113 51,178 49,897 56,175 70,897 51,821 55,434 36,110 57,532 44,054 49,777 71,962 45,159 42,878	STADIUM/NOTES Riverfront Stadium Riverfront Stadium Candlestick Park Riverfront Stadium Cleveland Stadium Cleveland Stadium Cleveland Stadium Oakland Coliseum Riverfront Stadium Memorial Stadium Memorial Stadium Riverfront Stadium Riverfront Stadium Riverfront Stadium Riverfront Stadium Riverfront Stadium Orange Bowl/Monday night Riverfront Stadium Three Rivers Stadium/Saturday afternoon Regular-season home att.: 368,368
DATE Sept. 20 Sept. 27 Oct. 4 Oct. 11 Oct. 18 Oct. 25 Nov. 2 Nov. 8 Nov. 22 Nov. 29 Dec. 6 Dec. 13 Dec. 20 REGULA	OPPONENT OAKLAND RAIDERS at Detroit Lions. HOUSTON OILERS	W-L W-L L L L W W W W W W W W W W R-6-0 AFC D	31-21 3-38 13-20 27-30 19-27 0-20 10-21 43-14 14-10 34-7 26-6 17-14 30-20 45-7 312-255	56,616 58,202 55,094 83,520 57,265 50,415 38,968 43,587 60,007 59,276 59,342 41,461 60,157 — PLAYOF 51,127	OWN STADIUM/NOTES Riverfront Stadium Tiger Stadium Riverfront Stadium Cleveland Stadium Riverfront Stadium RFK Stadium RFK Stadium RFK Stadium And Stadium RFK Stadium RFK Stadium Riverfront Stadium Riverfront Stadium Riverfront Stadium Riverfront Stadium Riverfront Stadium Riverfront Stadium Riverfront Stadium Riverfront Stadium Riverfront Stadium Riverfront Stadium Riverfront Stadium Riverfront Stadium Regular-season home att.: 407,757 FF	DATE Sept. 15 Sept. 22 Sept. 29 Oct. 6 Oct. 13 Oct. 20 Oct. 27 Nov. 3 Nov. 10 Nov. 17 Nov. 24 Dec. 2 Dec. 8 Dec. 14 REGULA	OPPONENT CLEVELAND BROWNS SAN DIEGO CHARGERS at San Francisco 49ers. WASHINGTON REDSKINS at Cleveland Browns at Oakland Raiders HOUSTON OILERS at Baltimore Colts PITTSBURGH STEELERS. at Houston Oilers KANSAS CITY CHIEFS at Maimi Dolphins DETROIT LIONS at Pittsburgh Steelers	W-L	SCOACH: 33-7 17-20 21-3 28-17 34-24 27-30 21-34 24-14 17-10 3-20 33-6 3-24 19-23 3-27 283-259	PAUL BR ATT. 53,113 51,178 49,897 56,175 70,897 51,821 55,434 36,110 57,532 44,054 49,777 71,962 45,159 42,878	STADIUM/NOTES Riverfront Stadium Riverfront Stadium Candlestick Park Riverfront Stadium Cleveland Stadium Cleveland Stadium Oakland Coliseum Riverfront Stadium Memorial Stadium Memorial Stadium Riverfront Stadium Riverfront Stadium Riverfront Stadium Riverfront Stadium Riverfront Stadium Riverfront Stadium Riverfront Stadium Orange Bowl/Monday night Riverfront Stadium Three Rivers Stadium/Saturday afternoon
DATE Sept. 20 Sept. 27 Oct. 4 Oct. 11 Oct. 18 Oct. 25 Nov. 2 Nov. 8 Nov. 22 Nov. 29 Dec. 6 Dec. 13 Dec. 20 REGULA	OPPONENT OAKLAND RAIDERS	W-L W-L W-C L L L L W W W W W W AFC 0 AFC D	31-21 3-38 13-20 27-30 19-27 0-20 10-21 43-14 14-10 34-7 26-6 17-14 30-20 45-7 312-255	ATT. 56,616 58,202 55,094 83,520 57,265 50,415 38,968 43,587 60,077 59,276 59,342 41,461 34,435 60,157 — PLAYOF 51,127	OWN STADIUM/NOTES Riverfront Stadium Tiger Stadium Riverfront Stadium Cleveland Stadium Riverfront Stadium Riverfront Stadium RFK Stadium Three Rivers Stadium/Monday night War Memorial Stadium Riverfront Stadium Riverfront Stadium Riverfront Stadium Riverfront Stadium Riverfront Stadium Regular-season home att.: 407,757 F Memorial/Saturday afternoon	DATE Sept. 15 Sept. 22 Sept. 29 Oct. 6 Oct. 13 Oct. 20 Oct. 27 Nov. 3 Nov. 10 Nov. 17 Nov. 24 Dec. 2 Dec. 8 Dec. 14 REGULA	OPPONENT CLEVELAND BROWNS SAN DIEGO CHARGERS. at San Francisco 49ers WASHINGTON REDSKINS at Cleveland Browns. at Oakland Raiders HOUSTON OILERS at Baltimore Colts PITTSBURGH STEELERS. at Houston Oilers KANSAS CITY CHIEFS at Miami Dolphins DETROIT LIONS at Pittsburgh Steelers R-SEASON TOTALS	W-L	SCOACH: 33-7 17-20 21-3 28-17 34-24 27-30 21-34 24-14 17-10 3-20 33-6 3-24 19-23 3-27 283-259	PAUL BR ATT. 53,113 51,178 49,895 56,175 70,897 51,821 55,434 36,110 40,54 49,777 49,777 42,878	STADIUM/NOTES Riverfront Stadium Riverfront Stadium Candlestick Park Riverfront Stadium Cleveland Stadium Cleveland Stadium Oakland Coliseum Riverfront Stadium Memorial Stadium Memorial Stadium Riverfront Stadium Riverfront Stadium Riverfront Stadium Riverfront Stadium Riverfront Stadium Three Rivers Stadium/Saturday afternoon Regular-season home att.: 368,368 2ND IN AFC CENTRAL (WILD CARD QUALIFIER)
DATE Sept. 20 Sept. 27 Oct. 4 Oct. 11 Oct. 18 Oct. 25 Nov. 2 Nov. 8 Nov. 22 Nov. 29 Dec. 6 Dec. 13 Dec. 20 REGULA	OPPONENT OAKLAND RAIDERS	W-L W-L L L L L W W M W W W W W AFC D AFC D AAD)	31-21 3-38 13-20 27-30 19-27 0-20 10-21 43-14 14-10 34-7 26-6 17-14 30-20 45-7 312-25 IVISIONAL 0-17	ATT. 56,616 58,202 55,094 83,520 57,265 50,415 38,968 43,587 60,007 59,276 59,342 41,461 34,435 60,157 — PLAYOF 51,127	OWN STADIUM/NOTES Riverfront Stadium Tiger Stadium Riverfront Stadium Cleveland Stadium Riverfront Stadium Riverfront Stadium RFK Stadium Three Rivers Stadium/Monday night War Memorial Stadium Riverfront Stadium Riverfront Stadium Riverfront Stadium Riverfront Stadium Riverfront Stadium Regular-season home att.: 407,757 F Memorial/Saturday afternoon	DATE Sept. 15 Sept. 22 Sept. 29 Oct. 6 Oct. 13 Oct. 20 Oct. 27 Nov. 3 Nov. 10 Nov. 17 Nov. 24 Dec. 2 Dec. 8 Dec. 14 REGULA	OPPONENT CLEVELAND BROWNS SAN DIEGO CHARGERS at San Francisco 49ers WASHINGTON REDSKINS at Cleveland Browns at Oakland Raiders HOUSTON OILERS at Baltimore Colts PITTSBURGH STEELERS. at Houston Oilers KANSAS CITY CHIEFS at Miami Dolphins DETROIT LIONS at Pittsburgh Steelers R-SEASON TOTALS (6-1 HOME, 5-2 RO) OPPONENT	W-L W-L W-C W-C W-C W-C W-C W-C	33-7 17-20 21-3 28-17 34-24 27-30 21-34 24-14 17-10 3-20 33-6 3-24 19-23 3-27 283-259 1971	PAUL BR ATT. 53,113 51,178 49,895 56,175 70,897 51,821 55,434 36,110 57,532 44,054 49,777 71,962 45,159 42,878 — PAUL BR	STADIUM/NOTES Riverfront Stadium Riverfront Stadium Candlestick Park Riverfront Stadium Cleveland Stadium Cleveland Stadium Oakland Coliseum Riverfront Stadium Riverfront Stadium Memorial Stadium Memorial Stadium Riverfront Stadium Astrodome Riverfront Stadium Astrodome Riverfront Stadium Astrodome Riverfront Stadium Crange Bowl/Monday night Riverfront Stadium Three Rivers Stadium/Saturday afternoon Regular-season home att.: 368,368 2ND IN AFC CENTRAL (WILD CARD QUALIFIER) OWN STADIUM/NOTES
DATE Sept. 20 Sept. 27 Oct. 4 Oct. 11 Oct. 18 Oct. 25 Nov. 2 Nov. 8 Nov. 15 Nov. 22 Nov. 29 Dec. 6 Dec. 13 Dec. 20 REGULA Dec. 26 DATE Sept. 19	OPPONENT OAKLAND RAIDERS	W-L W-L W-C L L L W W W W W W W AFC D AFC D W-L W-L W-L W W W W W W W W W W W W W	31-21 3-38 13-20 27-30 19-27 0-20 10-21 43-14 14-10 34-7 26-6 17-14 30-20 45-7 312-255 IVISIONAL 0-17 1977 COACH: SCORE 37-14	ATT. 56,616 58,202 55,094 83,520 57,265 50,415 38,968 43,587 60,007 59,276 59,342 41,461 34,435 60,157 — PLAYOF 51,127 PAUL BR ATT. 55,880	OWN STADIUM/NOTES Riverfront Stadium Tiger Stadium Cleveland Stadium Riverfront Stadium Riverfront Stadium Riverfront Stadium Three Rivers Stadium/Monday night War Memorial Stadium Riverfront Stadium Riverfront Stadium Riverfront Stadium Riverfront Stadium Riverfront Stadium Riverfront Stadium Riverfront Stadium Reynland Reynland Reynland Regular-season home att.: 407,757 F Memorial/Saturday afternoon 4TH IN AFC CENTRAL OWN STADIUM/NOTES Riverfront Stadium	DATE Sept. 15 Sept. 22 Sept. 29 Oct. 6 Oct. 13 Oct. 20 Oct. 27 Nov. 3 Nov. 10 Nov. 17 Nov. 24 Dec. 2 Dec. 8 Dec. 14 REGULA 11-3-0 DATE Sept. 21	OPPONENT CLEVELAND BROWNS SAN DIEGO CHARGERS. at San Francisco 49ers WASHINGTON REDSKINS at Cleveland Browns at Oakland Raiders HOUSTON OILERS at Baltimore Colts PITTSBURGH STEELERS. at Houston Oilers KANSAS CITY CHIEFS at Miami Dolphins DETROIT LIONS at Pittsburgh Steelers R-SEASON TOTALS OPPONENT CLEVELAND BROWNS	W-L	33-7 17-20 28-17 34-24 27-30 21-34 24-14 17-10 3-20 33-6 3-24 19-23 3-27 283-259 1974 COACH: SCORE 24-17	PAUL BR ATT. 53,113 51,178 49,895 56,175 70,897 51,821 55,434 36,110 57,532 44,054 49,777 71,962 45,159 42,878 PAUL BR ATT. 52,874	STADIUM/NOTES Riverfront Stadium Riverfront Stadium Candlestick Park Riverfront Stadium Cleveland Stadium Cleveland Stadium Oakland Coliseum Riverfront Stadium Memorial Stadium Memorial Stadium Riverfront Stadium Astrodome Riverfront Stadium Astrodome Riverfront Stadium Orange Bowl/Monday night Riverfront Stadium Three Rivers Stadium/Saturday afternoon Regular-season home att.: 368,368 2ND IN AFC CENTRAL (WILD CARD QUALIFIER) OWN STADIUM/NOTES Riverfront Stadium
DATE Sept. 20 Sept. 27 Oct. 4 Oct. 11 Oct. 18 Oct. 25 Nov. 2 Nov. 8 Nov. 15 Nov. 22 Nov. 29 Dec. 13 Dec. 20 REGULA Dec. 26 DATE Sept. 19 Sept. 26	OPPONENT OAKLAND RAIDERS	W-L W-C W-L W-C W-C W-C W-C W-C	31-21 3-38 13-20 27-30 19-27 0-20 10-21 43-14 14-10 34-7 26-6 17-14 30-20 45-7 312-255 IVISIONAL 0-17 197	ATT. 56,616 58,202 55,094 83,520 57,265 50,415 38,968 43,587 60,007 59,276 59,342 41,461 34,435 60,157 PLAYOF 51,127 PAUL BR ATT. 55,880 48,448	OWN STADIUM/NOTES Riverfront Stadium Tiger Stadium Riverfront Stadium Cleveland Stadium Riverfront Stadium RFK Stadium RFK Stadium RFK Stadium RFK Stadium Riverfront Stadium Riverfront Stadium Riverfront Stadium Riverfront Stadium Riverfront Stadium Riverfront Stadium Riverfront Stadium Riverfront Stadium Riverfront Stadium Riverfront Stadium Astrodome Riverfront Stadium Astrodome Riverfront Stadium Astrodome Riverfront Stadium Astrodome Riverfront Stadium Regular-season home att.: 407,757 F Memorial/Saturday afternoon 4TH IN AFC CENTRAL OWN STADIUM/NOTES Riverfront Stadium Three Rivers Stadium	DATE Sept. 15 Sept. 22 Sept. 29 Oct. 6 Oct. 13 Oct. 20 Oct. 27 Nov. 3 Nov. 10 Nov. 17 Nov. 24 Dec. 2 Dec. 8 Dec. 14 REGULA DATE Sept. 21 Sept. 28	OPPONENT CLEVELAND BROWNS SAN DIEGO CHARGERS. at San Francisco 49ers WASHINGTON REDSKINS at Cleveland Browns. at Oakland Raiders HOUSTON OILERS at Baltimore Colts PITTSBURGH STEELERS. at Houston Oilers KANSAS CITY CHIEFS at Miami Dolphins DETROIT LIONS at Pittsburgh Steelers R-SEASON TOTALS OG-1 HOME, 5-2 ROA OPPONENT CLEVELAND BROWNS at New Orleans Saints	W-L	33-7 17-20 21-3 28-17 34-24 27-30 21-34 24-134 17-10 3-20 33-6 3-24 19-23 3-27 283-259 197(COACH: SCORE 24-17 21-0	PAUL BR ATT. 53,113 51,178 49,895 56,175 70,897 51,821 55,434 36,110 57,532 44,054 49,777 49,777 — PAUL BR ATT. 52,874 52,531	STADIUM/NOTES Riverfront Stadium Candlestick Park Riverfront Stadium Candlestick Park Riverfront Stadium Cleveland Stadium Oakland Coliseum Riverfront Stadium Memorial Stadium Memorial Stadium Riverfront Stadium Riverfront Stadium Riverfront Stadium Riverfront Stadium Riverfront Stadium Orange Bowl/Monday night Riverfront Stadium Three Rivers Stadium/Saturday afternoon Regular-season home att.: 368,368 ZND IN AFC CENTRAL (WILD CARD QUALIFIER) OWN STADIUM/NOTES Riverfront Stadium Louisiana Superdome
DATE Sept. 20 Sept. 27 Oct. 4 Oct. 11 Oct. 18 Oct. 25 Nov. 2 Nov. 8 Nov. 15 Nov. 22 Nov. 29 Dec. 6 Dec. 13 Dec. 20 REGULA Dec. 26 DATE Sept. 19 Sept. 26 Oct. 3	OPPONENT OAKLAND RAIDERS	W-L W-L W-C W-C W-C W-C W-C W-C	31-21 3-38 13-20 27-30 19-27 0-20 0-20 10-21 43-14 14-10 34-7 26-6 17-14 30-20 45-7 312-255 IVISIONAL 0-17 1977 COACH: SCORE 37-14 10-21 17-20	ATT. 56,616 58,202 55,094 83,520 57,265 50,415 38,968 43,587 60,007 59,276 59,342 41,461 — PLAYOF 51,127 PAUL BR ATT. 55,880 48,448 48,448 56,263	OWN STADIUM/NOTES Riverfront Stadium Tiger Stadium Riverfront Stadium Cleveland Stadium Riverfront Stadium Riverfront Stadium Riverfront Stadium RFK Stadium Three Rivers Stadium/Monday night War Memorial Stadium Riverfront Stadium Riverfront Stadium Riverfront Stadium Riverfront Stadium Astrodome Riverfront Stadium Regular-season home att.: 407,757 F Memorial/Saturday afternoon 4TH IN AFC CENTRAL OWN STADIUM/NOTES Riverfront Stadium Three Rivers Stadium Lambeau Field	DATE Sept. 15 Sept. 22 Sept. 29 Oct. 6 Oct. 13 Oct. 20 Oct. 27 Nov. 3 Nov. 10 Nov. 17 Nov. 24 Dec. 2 Dec. 8 Dec. 14 REGULA 11-3-0 DATE Sept. 28 Oct. 5 Oct. 5	OPPONENT CLEVELAND BROWNS SAN DIEGO CHARGERS at San Francisco 49ers WASHINGTON REDSKINS at Cleveland Browns at Oakland Raiders HOUSTON OILERS at Baltimore Colts PITTSBURGH STEELERS. at Houston Oilers KANSAS CITY CHIEFS at Miami Dolphins DETROIT LIONS at Pittsburgh Steelers NR-SEASON TOTALS OPPONENT CLEVELAND BROWNS at New Orleans Saints at New Orleans Saints at New Orleans Saints at New Orleans Saints at New Orleans Saints	W-L W-L W-C W-C W-C W-C W-C W-C W-C W-C W-C W-C	33-7 17-20 21-3 28-17 34-24 27-30 21-34 24-14 17-10 32-0 33-6 33-6 33-27 283-259 1972 COACH: SCORE 24-17 21-19	PAUL BR ATT. 53,113 51,178 49,895 56,175 70,897 51,821 55,434 36,110 57,532 44,054 49,777 45,159 42,878 PAUL BR ATT. 52,874 52,531 45,321	STADIUM/NOTES Riverfront Stadium Candlestick Park Riverfront Stadium Candlestick Park Riverfront Stadium Cleveland Stadium Oakland Coliseum Riverfront Stadium Riverfront Stadium Memorial Stadium Memorial Stadium Riverfront Stadium Astrodome Riverfront Stadium Astrodome Riverfront Stadium Astrodome Riverfront Stadium Astrodome Riverfront Stadium Three Rivers Stadium/Saturday afternoon Regular-season home att.: 368,368 2ND IN AFC CENTRAL (WILD CARD QUALIFIER) OWN STADIUM/NOTES Riverfront Stadium Louisiana Superdome Astrodome
DATE Sept. 20 Sept. 27 Oct. 4 Oct. 11 Oct. 18 Oct. 25 Nov. 2 Nov. 8 Nov. 15 Nov. 22 Nov. 29 Dec. 13 Dec. 20 REGULA Dec. 26 DATE Sept. 19 Sept. 26	OPPONENT OAKLAND RAIDERS	W-L AD) HEAD (W-L W W W W W W W W W W W HEAD (W-L W W L L L L L L L L L L L	31-21 3-38 13-20 27-30 19-27 0-20 10-21 43-14 14-10 34-7 26-6 17-14 30-20 45-7 312-255 IVISIONAL 0-17 197	ATT. 56,616 58,202 55,094 83,520 57,265 50,415 38,968 43,587 60,007 59,276 59,342 41,461 34,435 60,157 PLAYOF 51,127 PAUL BR ATT. 55,880 48,448	OWN STADIUM/NOTES Riverfront Stadium Tiger Stadium Riverfront Stadium Cleveland Stadium Riverfront Stadium RFK Stadium Three Rivers Stadium/Monday night War Memorial Stadium Riverfront Stadium Riverfront Stadium Riverfront Stadium Riverfront Stadium Riverfront Stadium Riverfront Stadium Regular-season home att.: 407,757 F Memorial/Saturday afternoon 4TH IN AFC CENTRAL OWN STADIUM/NOTES Riverfront Stadium Three Rivers Stadium Lambeau Field Riverfront Stadium	DATE Sept. 15 Sept. 22 Sept. 29 Oct. 6 Oct. 13 Oct. 20 Oct. 27 Nov. 3 Nov. 10 Nov. 17 Nov. 24 Dec. 2 Dec. 8 Dec. 14 REGULA 11-3-0 DATE Sept. 21 Sept. 28 Oct. 5 Oct. 12 Oct. 12	OPPONENT CLEVELAND BROWNS SAN DIEGO CHARGERS. at San Francisco 49ers WASHINGTON REDSKINS at Cleveland Browns. at Oakland Raiders HOUSTON OILERS at Baltimore Colts PITTSBURGH STEELERS. at Houston Oilers. KANSAS CITY CHIEFS at Miami Dolphins DETROIT LIONS at Pittsburgh Steelers R-SEASON TOTALS OPPONENT CLEVELAND BROWNS at New Orleans Saints at Houston Oilers. NEW ENGLAND PATRIOTS OAKLAND RAIDERS	W-L	33-7 17-20 21-3 28-17 34-24 27-30 21-34 24-13 417-10 3-20 33-6 3-24 19-23 3-27 283-259 197(COACH: SCORE 24-17 21-19 27-10 14-10	PAUL BR ATT. 53,113 51,178 49,895 56,175 70,897 51,821 55,434 36,110 57,532 44,054 49,777 49,777 — PAUL BR ATT. 52,874 52,531	STADIUM/NOTES Riverfront Stadium Candlestick Park Riverfront Stadium Candlestick Park Riverfront Stadium Cleveland Stadium Oakland Coliseum Riverfront Stadium Memorial Stadium Memorial Stadium Riverfront Stadium Riverfront Stadium Riverfront Stadium Astrodome Riverfront Stadium Three Rivers Stadium/Saturday afternoon Regular-season home att.: 368,368 ZND IN AFC CENTRAL (WILD CARD QUALIFIER) OWN STADIUM/NOTES Riverfront Stadium Louisiana Superdome Astrodome Riverfront Stadium Riverfront Stadium Riverfront Stadium Riverfront Stadium Riverfront Stadium Riverfront Stadium Riverfront Stadium Riverfront Stadium Riverfront Stadium Riverfront Stadium Riverfront Stadium Riverfront Stadium Riverfront Stadium
DATE Sept. 20 Cot. 4 Oct. 11 Oct. 18 Oct. 25 Nov. 2 Nov. 8 Nov. 15 Nov. 22 Nov. 8 Dec. 13 Dec. 20 REGULA Dec. 26 DATE Sept. 19 Sept. 26 Oct. 3 Oct. 10 Oct. 17 Oct. 24	OPPONENT OAKLAND RAIDERS	W-L W-L W-C W-C W-C W-C W-C W-C	31-21 3-38 13-20 27-30 19-27 0-20 0-20 10-21 43-14 14-10 34-7 26-6 17-14 30-20 45-7 312-252 IVISIONAL 0-17 197 COACH: SCORE 37-14 10-21 17-20 13-23 24-27 27-31	ATT. 56,616 58,202 55,094 83,520 57,265 50,415 38,968 43,587 60,007 59,276 59,342 41,461 34,435 60,157 PLAYOF 51,127 PAUL BR ATT. 55,880 48,448 56,263 60,099 60,284 54,699	STADIUM/NOTES Riverfront Stadium Tiger Stadium Riverfront Stadium Riverfront Stadium Riverfront Stadium Riverfront Stadium Riverfront Stadium RFK Stadium Three Rivers Stadium/Monday night War Memorial Stadium Riverfront Stadium Riverfront Stadium Riverfront Stadium Riverfront Stadium Regular-season home att.: 407,757 F Memorial/Saturday afternoon 4TH IN AFC CENTRAL OWN STADIUM/NOTES Riverfront Stadium Lambeau Field Riverfront Stadium Lambeau Field Riverfront Stadium Riverfront Stadium Calland Coliseum	DATE Sept. 15 Sept. 22 Sept. 29 Oct. 6 Oct. 13 Oct. 20 Oct. 27 Nov. 3 Nov. 10 Nov. 17 Nov. 24 Dec. 2 Dec. 8 Dec. 14 REGULA 11-3-0 DATE Sept. 28 Oct. 5 Oct. 12 Oct. 12 Oct. 19 Oct. 26	OPPONENT CLEVELAND BROWNS SAN DIEGO CHARGERS at San Francisco 49ers WASHINGTON REDSKINS at Cleveland Browns at Oakland Raiders HOUSTON OILERS at Baltimore Colts PITTSBURGH STEELERS at Houston Oilers KANSAS CITY CHIEFS at Miami Dolphins DETROIT LIONS at Pittsburgh Steelers IR-SEASON TOTALS OPPONENT CLEVELAND BROWNS at New Orleans Saints at Houston Oilers NEW ENGLAND PATRIOTS OAKLAND RAIDERS at Atlanta Falcons	W-L W-L W-C W-C W-C W-C W-C W-C	33-7 17-20 21-3 28-17 34-24 27-30 21-34 24-14 17-10 3-20 33-6 3-24 19-23 3-27 283-259 197- COACH: SCORE 24-17 21-19 27-10 14-110 21-14	PAUL BR ATT. 53,113 51,178 49,895 56,175 70,897 51,821 55,434 36,110 57,532 44,054 49,777 45,159 42,878 PAUL BR ATT. 52,874 52,531 45,321 51,220 48,122 48,122 48,181	STADIUM/NOTES Riverfront Stadium Candlestick Park Riverfront Stadium Candlestick Park Riverfront Stadium Caleveland Stadium Oakland Coliseum Riverfront Stadium Memorial Stadium Memorial Stadium Riverfront Stadium Astrodome Riverfront Stadium Astrodome Riverfront Stadium Three Rivers Stadium/Saturday afternoon Regular-season home att.: 368,368 2ND IN AFC CENTRAL (WILD CARD QUALIFIER) OWN STADIUM/NOTES Riverfront Stadium Louisiana Superdome Astrodome Riverfront Stadium Riverfront Stadium Riverfront Stadium Riverfront Stadium Riverfront Stadium Riverfront Stadium Riverfront Stadium Atlanta-Fulton County Stadium
DATE Sept. 20 Sept. 27 Oct. 47 Oct. 11 Oct. 18 Oct. 25 Nov. 2 Nov. 8 Nov. 15 Nov. 22 Nov. 29 Dec. 6 Dec. 13 Dec. 20 REGULA Dec. 26 DATE Sept. 19 Sept. 19 Sept. 26 Oct. 31 Oct. 17 Oct. 24 Oct. 31	OPPONENT OAKLAND RAIDERS. at Detroit Lions. HOUSTON OILERS. at Cleveland Browns. KANSAS CITY CHIEFS. at Washington Redskins. at Pittsburgh Steelers. at Buffalo Bills. CLEVELAND BROWNS PITTSBURGH STEELERS NEW ORLEANS SAINTS. at San Diego Chargers at Houston Oilers. BOSTON PATRIOTS. IR-SEASON TOTALS at Baltimore Colts OPPONENT PHILADELPHIA EAGLES. at Pittsburgh Steelers. at Green Bay Packers. MIAMI DOLPHINS CLEVELAND BROWNS at Oakland Raiders. at Houston Oilers.	### HEAD C ### W-L ### W ### ###	31-21 3-38 13-20 27-30 19-27 0-20 10-21 43-14 14-10 34-7 26-6 17-14 30-20 45-7 312-255 IVISIONAL 0-17 197 COACH: SCORE 37-14 10-21 17-20 13-23 24-27 27-31 6-10	ATT. 56,616 58,202 55,094 83,520 57,265 50,415 38,968 43,587 60,007 59,276 59,342 41,461 34,435 60,157 PLAYOF 51,127 PAUL BR ATT. 55,880 48,448 56,263 48,448 56,263 37,947	STADIUM/NOTES Riverfront Stadium Tiger Stadium Riverfront Stadium Cleveland Stadium Riverfront Stadium Riverfront Stadium RFK Stadium Three Rivers Stadium/Monday night War Memorial Stadium Riverfront Stadium Riverfront Stadium Riverfront Stadium Riverfront Stadium Riverfront Stadium Regular-season home att.: 407,757 F Memorial/Saturday afternoon 4TH IN AFC CENTRAL OWN STADIUM/NOTES Riverfront Stadium Three Rivers Stadium Lambeau Field Riverfront Stadium Riverfront Stadium Riverfront Stadium Riverfront Stadium Lambeau Field Riverfront Stadium Riverfront Stadium Riverfront Stadium Riverfront Stadium Riverfront Stadium Riverfront Stadium Astrodome	DATE Sept. 15 Sept. 22 Sept. 29 Oct. 6 Oct. 13 Oct. 20 Oct. 27 Nov. 3 Nov. 10 Nov. 17 Nov. 24 Dec. 2 Dec. 8 Dec. 14 REGULA 11-3-0 DATE Sept. 21 Sept. 28 Oct. 5 Oct. 12 Oct. 19 Oct. 26 Nov. 2	OPPONENT CLEVELAND BROWNS SAN DIEGO CHARGERS at San Francisco 49ers WASHINGTON REDSKINS at Cleveland Browns at Oakland Raiders HOUSTON OILERS at Baltimore Colts PITTSBURGH STEELERS. at Houston Oilers KANSAS CITY CHIEFS at Miami Dolphins DETROIT LIONS at Pittsburgh Steelers R-SEASON TOTALS OPPONENT CLEVELAND BROWNS at New Orleans Saints at Houston Oilers NEW ENGLAND PATRIOTS OAKLAND RAIDERS at Atlanta Falcons PITTSBURGH STEELERS	W-L	33-7 17-20 21-3 28-17 34-24 27-30 21-34 24-14 17-10 3-20 33-6 3-24 19-23 3-27 283-259 1974 COACH: SCORE 24-17 21-0 21-19 27-10 14-10 21-14 24-30	PAUL BR ATT. 53,113 51,178 49,895 56,175 70,897 51,821 55,434 36,110 57,532 44,054 49,777 71,962 45,159 42,878 PAUL BR ATT. 52,874 52,531 45,321 51,220 48,122 45,811 58,418	STADIUM/NOTES Riverfront Stadium Riverfront Stadium Cleveland Stadium Cleveland Stadium Cleveland Stadium Cleveland Stadium Cleveland Stadium Riverfront Stadium Riverfront Stadium Riverfront Stadium Riverfront Stadium Astrodome Riverfront Stadium Astrodome Riverfront Stadium Astrodome Riverfront Stadium Three Rivers Stadium/Saturday afternoon Regular-season home att.: 368,368 2ND IN AFC CENTRAL (WILD CARD QUALIFIER) OWN STADIUM/NOTES Riverfront Stadium Louisiana Superdome Astrodome Riverfront Stadium Riverfront Stadium Riverfront Stadium Riverfront Stadium Riverfront Stadium Riverfront Stadium Riverfront Stadium Riverfront Stadium Riverfront Stadium Riverfront Stadium Riverfront Stadium Riverfront Stadium Riverfront Stadium Riverfront Stadium Riverfront Stadium
DATE Sept. 20 Sept. 27 Oct. 4 Oct. 11 Oct. 18 Oct. 25 Nov. 2 Nov. 28 Nov. 20 Nov. 20 REGULA Dec. 20 REGULA Dec. 26 Dec. 13 Dec. 20 Cot. 3 Oct. 10 Oct. 17 Oct. 24 Oct. 31 Nov. 7	OPPONENT OAKLAND RAIDERS	W-L W-C W-C W-C W-C W-C W-C W-C	31-21 3-38 13-20 27-30 19-27 0-20 10-21 43-14 14-10 34-7 26-6 17-14 30-20 45-7 312-255 IVISIONAL 0-17 197 COACH: SCORE 37-14 10-21 17-20 13-23 12-27 27-31 6-10 6-9	ATT. 56,616 58,202 55,094 83,520 57,265 50,415 38,968 43,587 60,007 59,276 59,342 41,461 34,435 60,157 PLAYOF 51,127 PAUL BR ATT. 55,880 60,099 48,448 56,263 60,099 37,947 59,604	OWN STADIUM/NOTES Riverfront Stadium Tiger Stadium Riverfront Stadium Cleveland Stadium Riverfront Stadium RFK Stadium RFK Stadium RFK Stadium RFK Stadium Riverfront Stadium Riverfront Stadium Riverfront Stadium Riverfront Stadium Riverfront Stadium Riverfront Stadium Riverfront Stadium Riverfront Stadium Riverfront Stadium Astrodome Riverfront Stadium Astrodome Riverfront Stadium Astrodome Riverfront Stadium Regular-season home att.: 407,757 F Memorial/Saturday afternoon 4TH IN AFC CENTRAL OWN STADIUM/NOTES Riverfront Stadium Three Rivers Stadium Lambeau Field Riverfront Stadium Riverfront Stadium Riverfront Stadium Astrodome Riverfront Stadium Astrodome Riverfront Stadium Astrodome Riverfront Stadium	DATE Sept. 15 Sept. 22 Sept. 29 Oct. 6 Oct. 13 Oct. 20 Oct. 27 Nov. 3 Nov. 10 Nov. 17 Nov. 24 Dec. 2 Dec. 8 Dec. 14 REGULA 11-3-0 DATE Sept. 21 Sept. 28 Oct. 5 Oct. 12 Oct. 19 Oct. 20 Nov. 2 Nov. 2 Nov. 2 Nov. 2	OPPONENT CLEVELAND BROWNS SAN DIEGO CHARGERS. at San Francisco 49ers WASHINGTON REDSKINS at Cleveland Browns. at Oakland Raiders HOUSTON OILERS at Baltimore Colts PITTSBURGH STEELERS. at Houston Oilers. KANSAS CITY CHIEFS at Miami Dolphins DETROIT LIONS at Pittsburgh Steelers R-SEASON TOTALS OPPONENT CLEVELAND BROWNS at New Orleans Saints at Houston Oilers. NEW ENGLAND PATRIOTS OAKLAND RAIDERS at Atlanta Falcons. PITTSBURGH STEELERS. at Denver Broncos	W-L	33-7 17-20 21-3 28-17 34-24 27-30 21-34 24-13 17-10 3-20 33-6 3-24 19-23 3-27 283-259 197(COACH: SCORE 24-17 21-19 27-10 21-19 27-10 21-14 24-10 21-14 21-14 21-14	PAUL BR ATT. 53,113 51,178 49,895 56,175 70,897 51,821 55,434 36,110 57,532 44,054 49,777 71,962 45,159 42,878 PAUL BR ATT. 52,874 45,2531 45,321 51,220 48,122 45,811 58,418	STADIUM/NOTES Riverfront Stadium Candlestick Park Riverfront Stadium Candlestick Park Riverfront Stadium Cleveland Stadium Oakland Coliseum Riverfront Stadium Memorial Stadium Memorial Stadium Riverfront Stadium Riverfront Stadium Astrodome Riverfront Stadium Orange Bowl/Monday night Riverfront Stadium Three Rivers Stadium/Saturday afternoon Regular-season home att.: 368,368 ZND IN AFC CENTRAL (WILD CARD QUALIFIER) OWN STADIUM/NOTES Riverfront Stadium Louisiana Superdome Astrodome Riverfront Stadium Riverfront Stadium Riverfront Stadium Atlanta-Fulton County Stadium Riverfront Stadium Riverfront Stadium Mile High Stadium Mile High Stadium Mile High Stadium
DATE Sept. 20 Cot. 4 Oct. 11 Oct. 18 Oct. 25 Nov. 2 Nov. 8 Nov. 15 Nov. 22 Nov. 29 Dec. 6 Dec. 13 Dec. 20 REGULA Dec. 26 DATE Sept. 19 Sept. 26 Oct. 37 Oct. 41 Oct. 17 Oct. 24 Oct. 31 Nov. 7 Nov. 14	OPPONENT OAKLAND RAIDERS	W-L W-L W-L W-C W-C W-C W-C W-C	31-21 3-38 13-20 27-30 19-27 0-20 0-20 10-21 43-14 14-10 34-7 26-6 17-14 30-20 45-7 312-252 iVISIONAL 0-17 197* COACH: SCORE 37-14 10-21 17-20 13-23 24-27 27-31 6-10 6-9 24-10	ATT. 56,616 58,202 55,094 83,520 57,265 50,415 38,968 43,587 60,597 59,276 59,342 41,461 34,435 60,157 PLAYOF 51,127 PAUL BR ATT. 55,880 48,448 48,448 56,263 60,099 60,284 46,699 37,947 59,604 51,200	STADIUM/NOTES Riverfront Stadium Tiger Stadium Riverfront Stadium Riverfront Stadium Riverfront Stadium Riverfront Stadium Riverfront Stadium RFK Stadium Three Rivers Stadium/Monday night War Memorial Stadium Riverfront Stadium Riverfront Stadium Riverfront Stadium Riverfront Stadium Regular-season home att.: 407,757 FMEMORIAN STADIUM/NOTES Riverfront Stadium REQUIAT-SEASON STADIUM/NOTES Riverfront Stadium Lambeau Field Riverfront Stadium Lambeau Field Riverfront Stadium Oakland Coliseum Astrodome Riverfront Stadium Oakland Coliseum Astrodome Riverfront Stadium Riverfront Stadium Riverfront Stadium Oakland Coliseum Astrodome Riverfront Stadium Riverfr	DATE Sept. 15 Sept. 22 Sept. 29 Oct. 6 Oct. 13 Oct. 20 Oct. 27 Nov. 3 Nov. 10 Nov. 17 Nov. 24 Dec. 2 Dec. 8 Dec. 14 REGULA 11-3-0 DATE Sept. 21 Sept. 28 Oct. 5 Oct. 12 Oct. 19 Oct. 26 Nov. 2	OPPONENT CLEVELAND BROWNS. SAN DIEGO CHARGERS. at San Francisco 49ers WASHINGTON REDSKINS at Cleveland Browns at Oakland Raiders HOUSTON OILERS at Baltimore Colts PITTSBURGH STEELERS. at Houston Oilers KANSAS CITY CHIEFS at Miami Dolphins. DETROIT LIONS at Pittsburgh Steelers R-SEASON TOTALS OPPONENT CLEVELAND BROWNS at Houston Oilers NEW Orleans Saints at Houston Oilers NEW ENGLAND PATRIOTS OAKLAND RAIDERS at Atlanta Falcons PITTSBURGH STEELERS at Denver Broncos. BUFFALO BILLS at Cleveland Browns	W-L W-L W-L W-C W-C W-C W-C W-C W-C W-C W-C W-C W-C	33-7 17-20 28-17 34-24 27-30 21-34 24-14 17-10 3-20 33-6 32-7 283-259 1972 COACH: SCORE 24-17 21-0 21-19 27-10 14-10 21-14 24-30 17-16 33-24 23-35	PAUL BR ATT. 53,113 51,178 49,895 56,175 70,897 51,821 55,434 36,110 57,532 44,054 49,777 71,962 45,159 42,878 PAUL BR ATT. 52,874 52,531 45,321 51,220 48,122 45,811 58,418	STADIUM/NOTES Riverfront Stadium Riverfront Stadium Cleveland Stadium Cleveland Stadium Cleveland Stadium Cleveland Stadium Cleveland Stadium Riverfront Stadium Riverfront Stadium Riverfront Stadium Riverfront Stadium Astrodome Riverfront Stadium Astrodome Riverfront Stadium Astrodome Riverfront Stadium Three Rivers Stadium/Saturday afternoon Regular-season home att.: 368,368 2ND IN AFC CENTRAL (WILD CARD QUALIFIER) OWN STADIUM/NOTES Riverfront Stadium Louisiana Superdome Astrodome Riverfront Stadium Riverfront Stadium Riverfront Stadium Riverfront Stadium Riverfront Stadium Riverfront Stadium Riverfront Stadium Riverfront Stadium Riverfront Stadium Riverfront Stadium Riverfront Stadium Riverfront Stadium Riverfront Stadium Riverfront Stadium Riverfront Stadium
DATE Sept. 20 Sept. 27 Oct. 4 Oct. 11 Oct. 18 Oct. 25 Nov. 2 Nov. 8 Nov. 15 Nov. 22 Nov. 29 Dec. 6 Dec. 13 Dec. 20 REGULA Dec. 26 DATE Sept. 19 Sept. 26 Oct. 3 Oct. 10 Oct. 17 Oct. 24 Oct. 31 Nov. 7 Nov. 14 Nov. 21 Nov. 28	OPPONENT OAKLAND RAIDERS	### HEAD C ### W-L ### W-L ### W-L ### W-L ### W-L ### W-L ### W-L ### W-L ### L ##	31-21 3-38 13-20 27-30 19-27 0-20 10-21 43-14 14-10 34-7 26-6 17-14 30-20 45-7 312-255 IVISIONAL 0-17 197 COACH: SCORE 37-14 10-21 17-20 13-23 13-23 16-10 6-9 24-10 28-13 31-0	ATT. 56,616 58,202 55,094 83,520 57,265 50,415 38,968 43,587 60,007 59,276 59,342 41,461 34,435 60,157 PAUL BR ATT. 55,880 60,099 48,448 56,263 60,099 37,947 59,604 51,200 59,580	OWN STADIUM/NOTES Riverfront Stadium Tiger Stadium Riverfront Stadium Cleveland Stadium Riverfront Stadium RFK Stadium Three Rivers Stadium/Monday night War Memorial Stadium Riverfront Stadium Riverfront Stadium Riverfront Stadium Riverfront Stadium Riverfront Stadium Riverfront Stadium Riverfront Stadium Riverfront Stadium Astrodome Riverfront Stadium Astrodome Riverfront Stadium Regular-season home att.: 407,757 F Memorial/Saturday afternoon 4TH IN AFC CENTRAL OWN STADIUM/NOTES Riverfront Stadium Three Rivers Stadium Lambeau Field Riverfront Stadium Riverfront Stadium Riverfront Stadium Astrodome Riverfront Stadium Mile High Stadium Riverfront Stadium Mile High Stadium Riverfront Stadium Riverfront Stadium Riverfront Stadium Riverfront Stadium Riverfront Stadium Riverfront Stadium Riverfront Stadium Riverfront Stadium Riverfront Stadium Riverfront Stadium Riverfront Stadium Riverfront Stadium Riverfront Stadium Riverfront Stadium Riverfront Stadium Riverfront Stadium	DATE Sept. 15 Sept. 22 Sept. 29 Oct. 6 Oct. 13 Oct. 20 Nov. 10 Nov. 17 Nov. 24 Dec. 2 Dec. 8 Dec. 14 REGULA 11-3-0 DATE Sept. 21 Sept. 28 Oct. 5 Oct. 12 Nov. 2 Nov. 3 Nov. 17 Nov. 24 Nov. 24 Nov. 29 Nov. 17 Nov. 23 Nov. 30	OPPONENT CLEVELAND BROWNS SAN DIEGO CHARGERS at San Francisco 49ers WASHINGTON REDSKINS at Cleveland Browns. at Oakland Raiders HOUSTON OILERS at Baltimore Colts PITTSBURGH STEELERS. at Houston Oilers. KANSAS CITY CHIEFS at Miami Dolphins DETROIT LIONS. at Pittsburgh Steelers R-SEASON TOTALS OPPONENT CLEVELAND BROWNS at New Orleans Saints at Houston Oilers. NEW ENGLAND PATRIOTS OAKLAND RAIDERS at Atlanta Falcons. PITTSBURGH STEELERS. at Denver Broncos BUFFALO BILLS. at Cleveland Browns hOUSTON OILERS	W-L W-L W-C W-C W-C W-C W-C W-C	33-7 17-20 21-3 28-17 34-24 27-30 21-34 24-14 17-10 3-20 3-3-6 3-24 19-23 3-27 283-259 197(COACH: SCORE 24-17 21-19 27-10 21-19 27-10 21-14 24-30 21-14 24-30 21-16 33-24 23-35 23-19	PAUL BR ATT. 53,113 51,178 49,895 56,175 70,897 51,821 55,434 36,110 57,532 44,054 49,777 71,962 45,159 42,878 PAUL BR ATT. 52,874 45,2531 45,321 51,220 48,122 45,811 58,418 49,919 56,666 56,427 46,128	STADIUM/NOTES Riverfront Stadium Candlestick Park Riverfront Stadium Candlestick Park Riverfront Stadium Cleveland Stadium Oakland Coliseum Riverfront Stadium Memorial Stadium Astrodome Riverfront Stadium Astrodome Riverfront Stadium Astrodome Riverfront Stadium Three Rivers Stadium/Saturday afternoon Regular-season home att.: 368,368 ZND IN AFC CENTRAL (WILD CARD QUALIFIER) OWN STADIUM/NOTES Riverfront Stadium Louisiana Superdome Astrodome Riverfront Stadium
DATE Sept. 20 Cot. 4 Oct. 11 Oct. 18 Oct. 25 Nov. 2 Nov. 2 Nov. 22 Nov. 29 Dec. 6 Dec. 13 Dec. 20 REGULA Dec. 26 DATE Sept. 19 Sept. 26 Oct. 37 Oct. 41 Oct. 11 Nov. 7 Nov. 14 Nov. 21 Nov. 28 Dec. 5	OPPONENT OAKLAND RAIDERS	W-L AD) HEAD C W-L W W W W W W B-6-0 AFC D W-L W L L L W W W W W W W W W	31-21 3-38 13-20 27-30 19-27 0-20 0-20 10-21 43-14 14-10 34-7 26-6 17-14 30-20 45-7 312-252 iVISIONAL 0-17 197 COACH: SCORE 37-14 10-21 17-20 13-23 24-27 27-31 6-10 6-9 24-10 28-13 31-0 27-31	ATT. 56,616 58,202 55,094 83,520 57,265 50,415 38,968 43,587 69,276 59,342 41,461 34,435 60,157 PLAYOF 51,127 PLAYOF 648,448 848,448 48,448 48,66,263 60,099 60,284 48,699 37,947 59,604 59,390 59,380 82,705	STADIUM/NOTES Riverfront Stadium Tiger Stadium Riverfront Stadium Riverfront Stadium Riverfront Stadium Riverfront Stadium Riverfront Stadium RFK Stadium Three Rivers Stadium/Monday night War Memorial Stadium Riverfront Stadium Riverfront Stadium Riverfront Stadium Riverfront Stadium Regular-season home att.: 407,757 FMEMORIAN STADIUM/NOTES Riverfront Stadium Lambeau Field Riverfront Stadium Lambeau Field Riverfront Stadium Cakland Coliseum Astrodome Riverfront Stadium	DATE Sept. 15 Sept. 22 Sept. 29 Oct. 6 Oct. 13 Oct. 20 Oct. 27 Nov. 3 Nov. 10 Nov. 17 Nov. 24 Dec. 2 Dec. 8 Dec. 14 REGULA 11-3-0 DATE Sept. 28 Oct. 5 Oct. 12 Oct. 12 Oct. 12 Oct. 19 Nov. 23 Nov. 30 Nov.	OPPONENT CLEVELAND BROWNS SAN DIEGO CHARGERS. at San Francisco 49ers WASHINGTON REDSKINS at Cleveland Browns at Oakland Raiders HOUSTON OILERS at Baltimore Colts PITTSBURGH STEELERS at Houston Oilers KANSAS CITY CHIEFS at Miami Dolphins DETROIT LIONS at Pittsburgh Steelers IR-SEASON TOTALS OPPONENT CLEVELAND BROWNS at New Orleans Saints at Houston Oilers NEW ENGLAND PATRIOTI OAKLAND RAIDERS at Atlanta Falcons PITTSBURGH STEELERS at Denver Broncos. BUFFALO BILLS at Cleveland Browns HOUSTON OILERS at Philadelphila Eagles	W-L W-L W-C W-C W-C W-C W-C W-C	33-7 17-20 28-17 34-24 27-30 21-34 24-14 17-10 3-20 33-6 3-24 19-23 33-7 283-259 1974 COACH: SCORE 24-17 21-19 27-10 14-10 21-14 24-30 17-16 33-24 23-35 23-19 31-0	PAUL BR 417. 53,113 51,178 49,895 56,175 70,897 51,821 55,434 36,110 57,532 44,054 49,777 45,159 42,878 ATT. 52,874 52,531 51,220 48,122 48,124 54,811 58,418 49,919 56,666 56,427 46,128	STADIUM/NOTES Riverfront Stadium Candlestick Park Riverfront Stadium Candlestick Park Riverfront Stadium Cleveland Stadium Oakland Coliseum Riverfront Stadium Memorial Stadium Astrodome Riverfront Stadium Astrodome Riverfront Stadium Astrodome Riverfront Stadium Three Rivers Stadium/Saturday afternoon Regular-season home att.: 368,368 2ND IN AFC CENTRAL (WILD CARD QUALIFIER) OWN STADIUM/NOTES Riverfront Stadium Louisiana Superdome Astrodome Riverfront Stadium
DATE Sept. 20 Sept. 27 Oct. 4 Oct. 11 Oct. 18 Oct. 28 Nov. 2 Nov. 29 Dec. 6 Dec. 13 Dec. 20 REGULA Dec. 26 DATE Sept. 19 Sept. 20 Oct. 31 Oct. 11 Oct. 11 Oct. 12 Oct. 13 Oct. 10 Oct. 17 Oct. 24 Oct. 31 Nov. 7 Nov. 14 Nov. 21 Nov. 28 Dec. 5 Dec. 12	OPPONENT OAKLAND RAIDERS. at Detroit Lions. HOUSTON OILERS. at Cleveland Browns. KANSAS CITY CHIEFS. at Washington Redskins. at Pittsburgh Steelers. at Buffalo Bills. PITTSBURGH STEELERS. NEW ORLEANS SAINTS. at San Diego Chargers. at Houston Oilers. BOSTON PATRIOTS. AR-SEASON TOTALS at Baltimore Colts. (3-4 HOME, 1-6 RO) OPPONENT PHILADELPHIA EAGLES. at Pittsburgh Steelers. at Green Bay Packers. MIAMI DOLPHINS. CLEVELAND BROWNS. at Oakland Raiders at Houston Oilers. ATLANTA FALCONS. AT LANTA FALCONS. AT LANTA FALCONS. AT LONGERS. SAN DIEGO CHARGERS. at Cleveland Browns. PITTSBURGH STEELERS.	MEAD (W-L W-L L L L W W W W W W W AFC D AFC D W-L W W W W W W W W L L L L L	31-21 3-38 13-20 27-30 19-27 0-20 10-21 43-14 14-10 34-7 26-6 17-14 30-20 45-7 312-255 IVISIONAL 0-17 197 COACH: SCORE 37-14 10-21 17-20 13-23 24-27 27-31 6-10 6-9 24-10 28-13 31-0 27-31 13-21	ATT. 56,616 58,202 55,094 83,520 57,265 50,415 38,968 43,587 60,007 59,276 59,342 41,435 60,157 — PLAYOF 51,127 PAUL BR ATT. 55,880 48,448 56,263 60,099 60,284 56,263 60,099 37,947 59,604 51,200 59,390 59,580 82,705 60,022	STADIUM/NOTES Riverfront Stadium Tiger Stadium Riverfront Stadium Cleveland Stadium Riverfront Stadium Riverfront Stadium RFK Stadium Three Rivers Stadium/Monday night War Memorial Stadium Riverfront Stadium Riverfront Stadium Riverfront Stadium Riverfront Stadium Riverfront Stadium San Diego Stadium Astrodome Riverfront Stadium Regular-season home att.: 407,757 F Memorial/Saturday afternoon 4TH IN AFC CENTRAL OWN STADIUM/NOTES Riverfront Stadium Three Rivers Stadium Lambeau Field Riverfront Stadium	DATE Sept. 15 Sept. 22 Sept. 29 Oct. 6 Oct. 13 Oct. 20 Nov. 10 Nov. 17 Nov. 24 Dec. 2 Dec. 8 Dec. 14 REGULA 11-3-0 DATE Sept. 21 Sept. 28 Oct. 5 Oct. 12 Nov. 2 Nov. 3 Nov. 17 Nov. 24 Nov. 24 Nov. 29 Nov. 17 Nov. 23 Nov. 30	OPPONENT CLEVELAND BROWNS SAN DIEGO CHARGERS. at San Francisco 49ers WASHINGTON REDSKINS at Cleveland Browns at Oakland Raiders HOUSTON OILERS at Baltimore Colts PITTSBURGH STEELERS at Houston Oilers KANSAS CITY CHIEFS at Miami Dolphins DETROIT LIONS at Pittsburgh Steelers IR-SEASON TOTALS OPPONENT CLEVELAND BROWNS at New Orleans Saints at Houston Oilers NEW ENGLAND PATRIOTS OAKLAND RAIDERS at Atlanta Falcons PITTSBURGH STEELERS at Atlanta Falcons PITTSBURGH STEELERS at Cleveland Browns HOUSTON OILERS at Cleveland Browns HOUSTON OILERS at Philadelphia Eagles	W-L W-L W-C W-C W-C W-C W-C W-C	SCORE 33-7 17-20 28-17 34-24 27-30 21-34 24-14 17-10 3-20 33-6 33-6 33-27 283-259 1972 COACH: SCORE 24-17 21-0 21-19 27-10 14-10 21-14 24-30 17-16 33-24 23-35 23-19 31-0 14-35	PAUL BR 47. 53,113 51,178 49,895 56,175 70,897 51,821 55,434 36,110 57,532 44,054 49,777 45,159 42,878 PAUL BR ATT. 52,874 52,531 45,321 51,220 48,122 48,122 48,112 49,919 56,666 56,427 46,128 56,684 56,848	STADIUM/NOTES Riverfront Stadium Candlestick Park Riverfront Stadium Candlestick Park Riverfront Stadium Cleveland Stadium Oakland Coliseum Riverfront Stadium Memorial Stadium Astrodome Riverfront Stadium Astrodome Riverfront Stadium Astrodome Riverfront Stadium Three Rivers Stadium/Saturday afternoon Regular-season home att.: 368,368 ZND IN AFC CENTRAL (WILD CARD QUALIFIER) OWN STADIUM/NOTES Riverfront Stadium Louisiana Superdome Astrodome Riverfront Stadium
DATE Sept. 20 Sept. 27 Oct. 4 Oct. 11 Oct. 18 Oct. 25 Nov. 2 Nov. 8 Nov. 15 Nov. 22 Nov. 29 Dec. 6 Dec. 13 Dec. 20 REGULA Dec. 26 DATE Sept. 19 Sept. 26 Oct. 3 Oct. 10 Oct. 21 Nov. 7 Nov. 14 Nov. 21 Nov. 28 Dec. 5 Dec. 12 Dec. 19	OPPONENT OAKLAND RAIDERS at Detroit Lions HOUSTON OILERS at Cleveland Browns KANSAS CITY CHIEFS at Washington Redskins at Pittsburgh Steelers at Buffalo Bills. CLEVELAND BROWNS PITTSBURGH STEELERS NEW ORLEANS SAINTS at San Diego Chargers at Houston Oilers BOSTON PATRIOTS RR-SEASON TOTALS at Baltimore Colts (3-4 HOME, 1-6 RO.) OPPONENT PHILADELPHIA EAGLES at Fittsburgh Steelers at Green Bay Packers MIAMI DOLPHINS CLEVELAND BROWNS at Oakland Raiders at Houston Oilers ATLANTA FALCONS at Denver Broncos HOUSTON OILERS SAN DIEGO CHARGERS at Cleveland Browns PITTSBURGH STEELERS at N.Y. Jets	MEAD (W-L W-L L L L W W W W W W W AFC D AFC D W-L W W W W W W W W L L L L L	31-21 3-38 13-20 27-30 19-27 0-20 10-21 43-14 14-10 34-7 26-6 17-14 30-20 45-7 312-255 IVISIONAL 0-17 197 COACH: SCORE 37-14 10-21 17-20 13-23 24-27 27-31 6-10 6-9 24-10 28-13 31-0 27-31 13-21 21-35	ATT. 56,616 58,202 55,094 83,520 57,265 50,415 38,968 43,587 60,007 59,276 59,342 41,461 34,435 60,157 PLAYOF 51,127 PAUL BR ATT. 55,880 48,448 56,263 48,448 56,263 37,947 59,604 51,200 59,580 82,705 60,022 63,151	STADIUM/NOTES Riverfront Stadium Tiger Stadium Riverfront Stadium Riverfront Stadium Riverfront Stadium Riverfront Stadium RFK Stadium RFK Stadium RFK Stadium RFK Stadium Riverfront Stadium Riverfront Stadium Riverfront Stadium Riverfront Stadium Riverfront Stadium Riverfront Stadium Riverfront Stadium Riverfront Stadium Astrodome Riverfront Stadium Regular-season home att.: 407,757 FF Memorial/Saturday afternoon ATH IN AFC CENTRAL OWN STADIUM/NOTES Riverfront Stadium Three Rivers Stadium Lambeau Field Riverfront Stadium Riverfront Stadi	DATE Sept. 15 Sept. 22 Sept. 29 Oct. 6 Oct. 13 Oct. 20 Nov. 10 Nov. 17 Nov. 24 Dec. 2 Dec. 8 Dec. 14 REGULA 111-3-0 DATE Sept. 28 Oct. 5 Oct. 12 Oct. 19 Oct. 26 Nov. 2 Nov. 9 Nov. 17 Nov. 24 Nov. 9 Nov. 17 Nov. 23 Nov. 30 Dec. 7 Dec. 13 Dec. 21	OPPONENT CLEVELAND BROWNS SAN DIEGO CHARGERS at San Francisco 49ers WASHINGTON REDSKINS at Cleveland Browns at Oakland Raiders HOUSTON OILERS at Baltimore Colts PITTSBURGH STEELERS at Houston Oilers KANSAS CITY CHIEFS DETROIT LIONS at Pittsburgh Steelers R-SEASON TOTALS OPPONENT CLEVELAND BROWNS at New Orleans Saints at Houston Oilers NEW ENGLAND PATRIOTS OAKLAND RAIDERS at Atlanta Falcons PITTSBURGH STEELERS at Houston Oilers NEW ENGLAND PATRIOTS OAKLAND RAIDERS at Atlanta Falcons PITTSBURGH STEELERS at Denver Broncos BUFFALO BILLS at Cleveland Browns HOUSTON OILERS at Philadelphia Eagles at Pittsburgh Steelers at Pittsburgh Steelers at Pittsburgh Steelers	MEAD (W-L W-L W-C W-C W-C W-C W-C W-C	SCORE 33-7 17-20 28-17 34-24 27-30 21-34 24-14 17-10 3-20 33-6 33-6 33-27 283-259 1972 COACH: SCORE 24-17 21-0 21-19 27-10 14-10 21-14 24-30 17-16 33-24 23-35 23-19 31-0 14-35	PAUL BR 47. 53,113 51,178 49,895 56,175 70,897 51,821 55,434 36,110 57,532 44,054 49,777 45,159 42,878 PAUL BR ATT. 52,874 52,531 45,321 51,220 48,122 48,122 48,112 49,919 56,666 56,427 46,128 56,684 56,848	STADIUM/NOTES Riverfront Stadium Riverfront Stadium Cleveland Stadium Cleveland Stadium Cleveland Stadium Cleveland Stadium Cleveland Stadium Riverfront Stadium Riverfront Stadium Riverfront Stadium Astrodome Riverfront Stadium Astrodome Riverfront Stadium Astrodome Riverfront Stadium Astrodome Riverfront Stadium Three Rivers Stadium/Saturday afternoon Regular-season home att.: 368,368 2ND IN AFC CENTRAL (WILD CARD QUALIFIER) OWN STADIUM/NOTES Riverfront Stadium Louisiana Superdome Astrodome Riverfront Stadium
DATE Sept. 20 Sept. 27 Oct. 4 Oct. 11 Oct. 18 Oct. 25 Nov. 2 Nov. 8 Nov. 15 Nov. 22 Nov. 29 Dec. 6 Dec. 13 Dec. 20 REGULA Dec. 26 DATE Sept. 19 Sept. 26 Oct. 3 Oct. 10 Oct. 21 Nov. 7 Nov. 14 Nov. 21 Nov. 28 Dec. 5 Dec. 12 Dec. 19	OPPONENT OAKLAND RAIDERS. at Detroit Lions. HOUSTON OILERS. at Cleveland Browns. KANSAS CITY CHIEFS. at Washington Redskins. at Pittsburgh Steelers. at Buffalo Bills. PITTSBURGH STEELERS. NEW ORLEANS SAINTS. at San Diego Chargers. at Houston Oilers. BOSTON PATRIOTS. AR-SEASON TOTALS at Baltimore Colts. (3-4 HOME, 1-6 RO) OPPONENT PHILADELPHIA EAGLES. at Pittsburgh Steelers. at Green Bay Packers. MIAMI DOLPHINS. CLEVELAND BROWNS. at Oakland Raiders at Houston Oilers. ATLANTA FALCONS. AT LANTA FALCONS. AT LANTA FALCONS. AT LONGERS. SAN DIEGO CHARGERS. at Cleveland Browns. PITTSBURGH STEELERS.	### HEAD C ### W-L ### W-L ### W-L ### W-L ### W-L ### W-L ### W-L ### L 31-21 3-38 13-20 27-30 19-27 0-20 10-21 43-14 14-10 34-7 26-6 17-14 30-20 45-7 312-255 IVISIONAL 0-17 197 COACH: SCORE 37-14 10-21 17-20 13-23 24-27 27-31 6-10 6-9 24-10 28-13 31-0 27-31 13-21	ATT. 56,616 58,202 55,094 83,520 57,265 50,415 38,968 43,587 60,007 59,276 59,342 41,461 34,435 60,157 PLAYOF 51,127 PAUL BR ATT. 55,880 48,448 56,263 48,448 56,263 37,947 59,604 51,200 59,580 82,705 60,022 63,151	STADIUM/NOTES Riverfront Stadium Tiger Stadium Riverfront Stadium Cleveland Stadium Riverfront Stadium Riverfront Stadium RFK Stadium Three Rivers Stadium/Monday night War Memorial Stadium Riverfront Stadium Riverfront Stadium Riverfront Stadium Riverfront Stadium Riverfront Stadium San Diego Stadium Astrodome Riverfront Stadium Regular-season home att.: 407,757 F Memorial/Saturday afternoon 4TH IN AFC CENTRAL OWN STADIUM/NOTES Riverfront Stadium Three Rivers Stadium Lambeau Field Riverfront Stadium	DATE Sept. 15 Sept. 22 Sept. 29 Oct. 6 Oct. 13 Oct. 20 Oct. 27 Nov. 3 Nov. 10 Nov. 17 Nov. 24 Dec. 2 Dec. 8 Dec. 14 REGULA 11-3-0 DATE Sept. 28 Oct. 5 Oct. 12 Oct. 12 Oct. 12 Oct. 12 Oct. 12 Oct. 19 Oct. 26 Nov. 2 Nov. 3 Nov. 30 Dec. 7 Dec. 13 Dec. 21 REGULA	OPPONENT CLEVELAND BROWNS SAN DIEGO CHARGERS. at San Francisco 49ers WASHINGTON REDSKINS at Cleveland Browns at Oakland Raiders HOUSTON OILERS at Baltimore Colts PITTSBURGH STEELERS at Houston Oilers KANSAS CITY CHIEFS at Miami Dolphins DETROIT LIONS at Pittsburgh Steelers IR-SEASON TOTALS OPPONENT CLEVELAND BROWNS at New Orleans Saints at Houston Oilers NEW ENGLAND PATRIOTS OAKLAND RAIDERS at Atlanta Falcons PITTSBURGH STEELERS at Atlanta Falcons PITTSBURGH STEELERS at Cleveland Browns HOUSTON OILERS at Philadelphia Eagles at Philadelphia Eagles at Philadelphia Eagles at Pittsburgh Steelers SAN DIEGO CHARGERS IR-SEASON TOTALS	W-L W-L W-C W-C W-C W-C W-C W-C	33-7 17-20 21-3 28-17 34-24 27-30 21-34 24-14 17-10 3-20 33-6 3-24 19-23 3-27 283-259 1976 COACH: SCORE 24-17 21-0 21-19 27-10 14-10 21-14 24-30 17-16 33-24 23-35 23-19 31-0 14-35 47-17 340-246 DIVISIONAL	PAUL BR 47. 53,113 51,178 49,895 56,175 70,897 51,821 55,434 36,110 49,719 42,878 PAUL BR ATT. 52,874 52,531 45,321 51,220 48,122 48,122 48,124 49,919 56,666 56,427 46,128 48,889 46,474 48,889 46,474 PLAYOF	STADIUM/NOTES Riverfront Stadium Candlestick Park Riverfront Stadium Caleveland Stadium Oakland Coliseum Riverfront Stadium Oakland Coliseum Riverfront Stadium Memorial Stadium Astrodome Riverfront Stadium Astrodome Riverfront Stadium Astrodome Riverfront Stadium Three Rivers Stadium/Saturday afternoon Regular-season home att.: 368,368 2ND IN AFC CENTRAL (WILD CARD QUALIFIER) OWN STADIUM/NOTES Riverfront Stadium Louisiana Superdome Astrodome Riverfront Stadium Riv	
DATE Sept. 20 Sept. 27 Oct. 4 Oct. 11 Oct. 18 Oct. 25 Nov. 2 Nov. 8 Nov. 15 Nov. 22 Nov. 29 Dec. 6 Dec. 13 Dec. 20 REGULA Dec. 26 DATE Sept. 19 Sept. 26 Oct. 3 Oct. 10 Oct. 21 Nov. 7 Nov. 14 Nov. 21 Nov. 28 Dec. 5 Dec. 12 Dec. 19	OPPONENT OAKLAND RAIDERS at Detroit Lions HOUSTON OILERS at Cleveland Browns KANSAS CITY CHIEFS at Washington Redskins at Pittsburgh Steelers at Buffalo Bills. CLEVELAND BROWNS PITTSBURGH STEELERS NEW ORLEANS SAINTS at San Diego Chargers at Houston Oilers BOSTON PATRIOTS IR-SEASON TOTALS at Baltimore Colts (3-4 HOME, 1-6 RO OPPONENT PHILADELPHIA EAGLES at Green Bay Packers MIAMI DOLPHINS CLEVELAND BROWNS at Goaldand Raiders at Houston Oilers ATLANTA FALCONS at Denver Broncos HOUSTON OILERS SAN DIEGO CHARGERS at Cleveland Browns PITTSBURGH STEELERS at N.Y. Jets	### HEAD C ### W-L ### W-L ### W-L ### W-L ### W-L ### W-L ### W-L ### L 31-21 3-38 13-20 27-30 19-27 0-20 10-21 43-14 14-10 34-7 26-6 17-14 30-20 45-7 312-255 IVISIONAL 0-17 197 COACH: SCORE 37-14 10-21 17-20 13-23 24-27 27-31 6-10 6-9 24-10 28-13 31-0 27-31 13-21 21-35	ATT. 56,616 58,202 55,094 83,520 57,265 50,415 38,968 43,587 60,007 59,276 59,342 41,461 34,435 60,157 PLAYOF 51,127 PAUL BR ATT. 55,880 48,448 56,263 48,448 56,263 37,947 59,604 51,200 59,580 82,705 60,022 63,151	STADIUM/NOTES Riverfront Stadium Tiger Stadium Riverfront Stadium Riverfront Stadium Riverfront Stadium Riverfront Stadium RFK Stadium RFK Stadium RFK Stadium RFK Stadium Riverfront Stadium Riverfront Stadium Riverfront Stadium Riverfront Stadium Riverfront Stadium Riverfront Stadium Riverfront Stadium Riverfront Stadium Astrodome Riverfront Stadium Regular-season home att.: 407,757 FF Memorial/Saturday afternoon ATH IN AFC CENTRAL OWN STADIUM/NOTES Riverfront Stadium Three Rivers Stadium Lambeau Field Riverfront Stadium Riverfront Stadi	DATE Sept. 15 Sept. 22 Sept. 29 Oct. 6 Oct. 13 Oct. 20 Oct. 27 Nov. 3 Nov. 10 Nov. 17 Nov. 24 Dec. 2 Dec. 8 Dec. 14 REGULA 11-3-0 DATE Sept. 28 Oct. 5 Oct. 12 Oct. 12 Oct. 12 Oct. 12 Oct. 12 Oct. 19 Oct. 26 Nov. 2 Nov. 3 Nov. 30 Dec. 7 Dec. 13 Dec. 21 REGULA	OPPONENT CLEVELAND BROWNS SAN DIEGO CHARGERS at San Francisco 49ers WASHINGTON REDSKINS at Cleveland Browns at Oakland Raiders HOUSTON OILERS at Baltimore Colts. PITTSBURGH STEELERS. at Houston Oilers KANSAS CITY CHIEFS at Miami Dolphins DETROIT LIONS at Pittsburgh Steelers R-SEASON TOTALS OPPONENT CLEVELAND BROWNS at New Orleans Saints at Houston Oilers NEW ENGLAND PATRIOTS OAKLAND RAIDERS at Aldanta Falcons PITTSBURGH STEELERS. at Denver Broncos. BUFFALO BILLS at Cleveland Browns. HOUSTON OILERS at Pittsburgh Steelers SAN DIEGO CHARGERS	W-L W-L W-C W-C W-C W-C W-C W-C	33-7 17-20 21-3 28-17 34-24 27-30 21-34 24-14 17-10 3-20 33-6 3-24 19-23 3-27 283-259 1976 COACH: SCORE 24-17 21-0 21-19 27-10 14-10 21-14 24-30 17-16 33-24 23-35 23-19 31-0 14-35 47-17 340-246 DIVISIONAL	PAUL BR 47. 53,113 51,178 49,895 56,175 70,897 51,821 55,434 36,110 49,719 42,878 PAUL BR ATT. 52,874 52,531 45,321 51,220 48,122 48,122 48,124 49,919 56,666 56,427 46,128 48,889 46,474 48,889 46,474 PLAYOF	STADIUM/NOTES Riverfront Stadium Candlestick Park Riverfront Stadium Candlestick Park Riverfront Stadium Cleveland Stadium Oakland Coliseum Riverfront Stadium Memorial Stadium Astrodome Riverfront Stadium Astrodome Riverfront Stadium Astrodome Riverfront Stadium Three Rivers Stadium/Saturday afternoon Regular-season home att.: 368,368 2ND IN AFC CENTRAL (WILD CARD QUALIFIER) OWN STADIUM/NOTES Riverfront Stadium Louisiana Superdome Astrodome Riverfront Stadium Regular-season home att.: 359,902	

					6-10-0	(3-5 HOME, 3-5 ROA				4TH IN AFC CENTRAL
		197	6		D. 1 TT			OACH: F		
10-4-0	(6-1 HOME, 4-3 ROAD)			2ND IN AFC CENTRAL	DATE	OPPONENT		SCORE	ATT.	
		COACH:			Sept. 7 Sept. 14	TAMPA BAY BUCCANEERS at Miami Dolphins			43,211 38,322	Riverfront Stadium Orange Bowl
DATE		L SCORE		STADIUM/NOTES	Sept. 21	PITTSBURGH STEELERS	W	30-28	52,490	Riverfront Stadium
	DENVER BRONCOS at Baltimore Colts		53,464 50,374	Riverfront Stadium Memorial Stadium	Sept. 28 Oct. 5	HOUSTON OILERSat Green Bay Packers			50,413 55,006	Riverfront Stadium Lambeau Field
Sept. 13			44,103		Oct. 12	at Pittsburgh Steelers			53,668	Three Rivers Stadium
Oct. 3	at Cleveland Browns	V 45-24	75,817	Cleveland Stadium	Oct. 19	MINNESOTA VIKINGS	W	14-0	44,487	Riverfront Stadium
Oct. 10 Oct. 17	TAMPA BAY BUCCANEERS		49,700	Riverfront Stadium Three Rivers Stadium	Oct. 26	at Houston OilersSAN DIEGO CHARGERS	L	. 3-23	49,189	Astrodome
Oct. 17	at Pittsburgh Steelersat Houston Oilers		45,499		Nov. 2 Nov. 9	at Oakland Raiders			46,406 44.132	Riverfront Stadium Oakland Coliseum
Oct. 31	CLEVELAND BROWNS	V 21-6	54,776	Riverfront Stadium	Nov. 16	BUFFALO BILLS	L	. 0-14	40,836	Riverfront Stadium
Nov. 8	L.A. RAMS			Riverfront Stadium/Monday night	Nov. 23	at Cleveland Browns			79,253	Cleveland Stadium
Nov. 14 Nov. 21	HOUSTON OILERSat Kansas City Chiefs		53,243 46,259	Riverfront Stadium Arrowhead Stadium	Nov. 30 Dec. 7	at Kansas City Chiefs BALTIMORE COLTS			41,594 35,651	Arrowhead Stadium Riverfront Stadium
Nov. 28	PITTSBURGH STEELERS	L 3-7	55,142		Dec. 14	at Chicago Bears			48,808	Soldier Field/*OT
Dec. 6	at Oakland Raiders	L 20-35	52,430		Dec. 21	CLEVELAND BROWNS			50,058	Riverfront Stadium
Dec. 12	at N.Y. Jets		31,067	Shea Stadium	REGULA	R-SEASON TOTALS	6-10-0	244-312	_	Regular-season home att.: 363,552
REGULA	R-SEASON TOTALS 10-4		_	Regular-season home att.: 362,908				198	1	
		197	7		12-4-0	(6-2 HOME, 6-2 ROA	D)			1ST IN AFC CENTRAL
8-6-0 (5-2 HOME, 3-4 ROAD)			2ND IN AFC CENTRAL		HE	AD C	OACH: F	ORREST (GREGG
		COACH:			DATE	OPPONENT	W-L	SCORE	ATT.	STADIUM/NOTES
DATE		L SCORE		STADIUM/NOTES	Sept. 6	SEATTLE SEAHAWKS			41,177	Riverfront Stadium
	CLEVELAND BROWNS SEATTLE SEAHAWKS		52,847 45,579	Riverfront Stadium Riverfront Stadium	Sept. 13 Sept. 20		VV	31-30 17-20	49,454 52,170	Shea Stadium Riverfront Stadium
Oct. 2	at San Diego Chargers		40,352	San Diego Stadium	Sept. 27		W	*27-24	46,418	Riverfront Stadium/*OT
Oct. 9	at Green Bay Packers	V 17-7	53,653	Milwaukee County Stadium	Oct. 4	at Houston Oilers	L	. 10-17	44,350	Astrodome
Oct. 17	at Pittsburgh Steelers	L 14-20	47,950	Three Rivers Stadium/Monday night	Oct. 11	at Baltimore Colts			33,060	Memorial Stadium
Oct. 23 Oct. 30	DENVER BRONCOS		54,395 53,194	Riverfront Stadium Riverfront Stadium/*OT	Oct. 18 Oct. 25	PITTSBURGH STEELERS at New Orleans Saints			57,090 46,336	Riverfront Stadium Louisiana Superdome
Nov. 6	at Cleveland Browns	V 10-7	81,932		Nov. 1	HOUSTON OILERS	W	34-21	54,736	Riverfront Stadium
Nov. 13	at Minnesota Vikings	L 10-42	45,371	Metropolitan Stadium	Nov. 8	at San Diego Chargers	W	40-17	51,259	San Diego Jack Murphy Stadium
Nov. 20	MIAMI DOLPHINS		46,733	Riverfront Stadium	Nov. 15	L.A. RAMS DENVER BRONCOS	W	24-10	56,836	Riverfront Stadium
Nov. 27 Dec. 4	N.Y. GIANTSat Kansas City Chiefs		32,705 38,488	Riverfront Stadium Arrowhead Stadium	Nov. 22 Nov. 29	at Cleveland Browns			57,207 75,186	Riverfront Stadium Cleveland Stadium
Dec. 4 Dec. 10	PITTSBURGH STEELERS		36,133		Dec. 6	SAN FRANCISCO 49ERS	L	3-21	56,796	Riverfront Stadium
Dec. 18	at Houston Oilers			Astrodome	Dec. 13	at Pittsburgh Steelers				Three Rivers Stadium
REGULA	R-SEASON TOTALS 8-6	0 238-235	_	Regular-season home att.: 321,586	Dec. 20	at Atlanta Falcons				Atlanta-Fulton County Stadium
		197	8		REGULA	R-SEASON TOTALS		421-304		Regular-season home att.: 422,430
4-12-0	(3-5 HOME, 1-7 ROAD)	101		4TH IN AFC CENTRAL	Jan. 3	BUFFALO BILLS		Divisionai 28-21		F Riverfront Stadium
- 12 0	HEAD COACHES	BILL JOHN	ISON (0-5)		oun. o	DOI 171EO DIEEO		FC CHAMPI		Tavornon oldalam
DATE		L SCORE		STADIUM/NOTES	Jan. 10	SAN DIEGO CHARGERS				Riverfront/"Freezer Bowl" (-59° wind chill)
Sept. 3	KANSAS CITY CHIEFS		41,810	Riverfront Stadium		SUPER	BOWL	. XVI (AT PO		
	at Cleveland Browns		72,691	Cleveland Stadium/*OT	Jan. 24	SAN FRANCISCO 49ERS	L			Pontiac Silverdome
	PITTSBURGH STEELERS		50,260	Riverfront Stadium				198	2	
Sent 24										
	NEW ORLEANS SAINTS			Riverfront Stadium	7-2-0 (4-0 HOME, 3-2 ROAD))			3RD IN AFC
Oct. 1	at San Francisco 49ers	L 12-28	41,107	Candlestick Park	7-2-0 (·				UPER BOWL TOURNAMENT QUALIFIER)
Oct. 1 Oct. 9 Oct. 15	at San Francisco 49ers at Miami Dolphins NEW ENGLAND PATRIOTS	L 12-28 L 0-21 L 3-10	41,107 54,729 48,699	Candlestick Park Orange Bowl/Monday night Riverfront Stadium		HE	AD C	OACH: F	ORREST	UPER BOWL TOURNAMENT QUALIFIER) GREGG
Oct. 1 Oct. 9 Oct. 15 Oct. 22	at San Francisco 49ers at Miami Dolphins NEW ENGLAND PATRIOTS at Buffalo Bills	L 12-28 L 0-21 L 3-10 L 0-5	41,107 54,729 48,699 47,754	Candlestick Park Orange Bowl/Monday night Riverfront Stadium Rich Stadium	DATE	HE. OPPONENT	AD C	OACH: F	ORREST (UPER BOWL TOURNAMENT QUALIFIER) GREGG STADIUM/NOTES
Oct. 1 Oct. 9 Oct. 15 Oct. 22 Oct. 29	at San Francisco 49ersat Miami Dolphins NEW ENGLAND PATRIOTSat Buffalo Bills HOUSTON OILERS	L 12-28 L 0-21 L 3-10 L 0-5 V 28-13	41,107 54,729 48,699 47,754 50,532	Candlestick Park Orange Bowl/Monday night Riverfront Stadium Rich Stadium Riverfront Stadium	DATE Sept. 12	OPPONENT HOUSTON OILERS	AD C	OACH: F SCORE 27-6	ORREST (ATT. 52,268	UPER BOWL TOURNAMENT QUALIFIER) GREGG STADIUM/NOTES Riverfront Stadium
Oct. 1 Oct. 9 Oct. 15 Oct. 22	at San Francisco 49ers at Miami Dolphins NEW ENGLAND PATRIOTS at Buffalo Bills	L 12-28 L 0-21 L 3-10 L 0-5 V 28-13 L 13-22	41,107 54,729 48,699 47,754 50,532	Candlestick Park Orange Bowl/Monday night Riverfront Stadium Rich Stadium Riverfront Stadium	DATE Sept. 12 Sept. 19	HE OPPONENT HOUSTON OILERS at Pittsburgh Steelers — PLA	W-L W-L W AYERS	OACH: F SCORE 27-6 *20-26	ORREST (ATT. 52,268 53,973	UPER BOWL TOURNAMENT QUALIFIER) SREGG STADIUM/NOTES Riverfront Stadium Three Rivers Stadium/*OT
Oct. 1 Oct. 9 Oct. 15 Oct. 22 Oct. 29 Nov. 5 Nov. 13 Nov. 19	at San Francisco 49ers	L 12-28 L 0-21 L 3-10 L 0-5 V 28-13 L 13-22 L 21-34 L 6-7	41,107 54,729 48,699 47,754 50,532 43,639 51,374 47,578	Candlestick Park Orange Bowl/Monday night Riverfront Stadium Rich Stadium Riverfront Stadium San Diego Stadium Riverfront Stadium Riverfront Stadium San Diego Stadium Three Rivers Stadium/Monday night	DATE Sept. 12 Sept. 19	OPPONENT HOUSTON OILERSat Pittsburgh Steelers	W-L W-L W AYERS	OACH: F SCORE 27-6 *20-26	ORREST (ATT. 52,268 53,973	UPER BOWL TOURNAMENT QUALIFIER) GREGG STADIUM/NOTES Riverfront Stadium Three Rivers Stadium/*OT PT. 20 — Monday night/game canceled due to
Oct. 1 Oct. 9 Oct. 15 Oct. 22 Oct. 29 Nov. 5 Nov. 13 Nov. 19 Nov. 26	at San Francisco 49ers	L 12-28 L 0-21 L 3-10 L 0-5 V 28-13 L 13-22 L 21-34 L 6-7 L 10-17	41,107 54,729 48,699 47,754 50,532 43,639 51,374 47,578 43,245	Candlestick Park Orange Bowl/Monday night Riverfront Stadium Rich Stadium Riverfront Stadium San Diego Stadium Riverfront Stadium Riverfront Stadium/Monday night Three Rivers Stadium Astrodome	DATE Sept. 12 Sept. 19 Sept. 27	HE. OPPONENT HOUSTON OILERSat Pittsburgh Steelers	W-L W-L W AYERS	OACH: F SCORE 27-6 *20-26	ORREST (ATT. 52,268 53,973 EGINS, SE	UPER BOWL TOURNAMENT QUALIFIER) SREGG STADIUM/NOTES Riverfront Stadium Three Rivers Stadium/*OT PT. 20 — Monday night/game canceled due to players' strike
Oct. 1 Oct. 9 Oct. 15 Oct. 22 Oct. 29 Nov. 5 Nov. 13 Nov. 19 Nov. 26 Dec. 3	at San Francisco 49ers at Miami Dolphins NEW ENGLAND PATRIOTS at Buffalo Bills HOUSTON OILERS at San Diego Chargers OAKLAND RAIDERS at Pittsburgh Steelers at Houston Oilers ATLANTA FALCONS	L 12-28 L 0-21 L 3-10 L 0-5 V 28-13 L 13-22 L 21-34 L 6-7 L 10-17 V 37-7	41,107 54,729 48,699 47,754 50,532 43,639 51,374 47,578 43,245 25,336	Candlestick Park Orange Bowl/Monday night Riverfront Stadium Rich Stadium Riverfront Stadium San Diego Stadium Riverfront Stadium Riverfront Stadium Riverfront Stadium Riverfront Stadium Astrodome Riverfront Stadium	DATE Sept. 12 Sept. 19 Sept. 27 Oct. 3	HE. OPPONENT HOUSTON OILERS	W-L W-L L AYERS	OACH: F SCORE 27-6 *20-26 STRIKE BE	ORREST (ATT. 52,268 53,973 EGINS, SE	UPER BOWL TOURNAMENT QUALIFIER) SREGG STADIUM/NOTES Riverfront Stadium Three Rivers Stadium/*OT PT. 20 — Monday night/game canceled due to players' strike Game canceled due to players' strike
Oct. 1 Oct. 9 Oct. 15 Oct. 22 Oct. 29 Nov. 5 Nov. 13 Nov. 19 Nov. 26	at San Francisco 49ers	L 12-28 L 0-21 L 3-10 L 0-5 V 28-13 L 13-22 L 21-34 L 6-7 L 10-17 V 37-7 V 20-19	41,107 54,729 48,699 47,754 50,532 43,639 51,374 47,578 43,245 25,336	Candlestick Park Orange Bowl/Monday night Riverfront Stadium Rich Stadium Riverfront Stadium San Diego Stadium Riverfront Stadium Riverfront Stadium/Monday night Three Rivers Stadium Astrodome	DATE Sept. 12 Sept. 19 Sept. 27 Oct. 3 Oct. 10 Oct. 17	HE. OPPONENT HOUSTON OILERS	AD C W-L W L AYERS'	OACH: F SCORE 27-6 *20-26 STRIKE BE	ORREST (ATT. 52,268 53,973 EGINS, SE	UPER BOWL TOURNAMENT QUALIFIER) SREGG STADIUM/NOTES Riverfront Stadium Three Rivers Stadium/*OT PT. 20 — Monday night/game canceled due to players' strike Game canceled due to players' strike Game canceled due to players' strike Game canceled due to players' strike
Oct. 1 Oct. 9 Oct. 15 Oct. 29 Oct. 29 Nov. 5 Nov. 13 Nov. 19 Nov. 26 Dec. 3 Dec. 11 Dec. 17	at San Francisco 49ers	L 12-28 L 0-21 L 3-10 L 0-5 V 28-13 L 13-22 L 21-34 L 6-7 L 10-17 V 37-7 V 20-19 V 48-16	41,107 54,729 48,699 47,754 50,532 43,639 51,374 47,578 43,245 25,336 47,471	Candlestick Park Orange Bowl/Monday night Riverfront Stadium Rich Stadium Riverfront Stadium San Diego Stadium Swerfront Stadium San Fiego Stadium Siverfront Stadium/Monday night Three Rivers Stadium Astrodome Riverfront Stadium Los Angeles Coliseum/Monday night Riverfront Stadium	DATE Sept. 12 Sept. 19 Sept. 27 Oct. 3 Oct. 10 Oct. 17 Oct. 24	HE. OPPONENT HOUSTON OILERS	AD C	OACH: F SCORE 27-6 *20-26 STRIKE BE	ORREST (ATT. 52,268 53,973 EGINS, SE	JPER BOWL TOURNAMENT QUALIFIER) SREGG STADIUM/NOTES Riverfront Stadium Three Rivers Stadium/*OT PT. 20 — Monday night/game canceled due to players' strike Game canceled due to players' strike
Oct. 1 Oct. 9 Oct. 15 Oct. 29 Oct. 29 Nov. 5 Nov. 13 Nov. 19 Nov. 26 Dec. 3 Dec. 11 Dec. 17	at San Francisco 49ers	L 12-28 L 0-21 L 3-10 L 0-5 V 28-13 L 13-22 L 21-34 L 6-7 L 10-17 V 37-7 V 20-19 V 48-16	41,107 54,729 48,699 47,754 50,532 43,639 51,374 47,578 43,245 25,336 47,471 46,985	Candlestick Park Orange Bowl/Monday night Riverfront Stadium Rich Stadium Riverfront Stadium San Diego Stadium Swerfront Stadium Siverfront Stadium/Monday night Three Rivers Stadium Astrodome Riverfront Stadium Los Angeles Coliseum/Monday night Riverfront Stadium	DATE Sept. 12 Sept. 19 Sept. 27 Oct. 3 Oct. 10 Oct. 17 Oct. 24 Oct. 31	HE. OPPONENT HOUSTON OILERS	W-L	OACH: F SCORE 27-6 *20-26 STRIKE BE	ORREST (ATT. 52,268 53,973 EGINS, SE	UPER BOWL TOURNAMENT QUALIFIER) SREGG STADIUM/NOTES Riverfront Stadium Three Rivers Stadium/*OT PT. 20 — Monday night/game canceled due to players' strike Game canceled due to players' strike
Oct. 1 Oct. 9 Oct. 15 Oct. 22 Oct. 29 Nov. 5 Nov. 13 Nov. 19 Nov. 26 Dec. 3 Dec. 11 Dec. 17	at San Francisco 49ers	L 12-28 L 0-21 L 3-10 L 0-5 V 28-13 L 13-22 L 21-34 L 6-7 L 10-17 V 37-7 V 20-19 V 48-16	41,107 54,729 48,699 47,754 50,532 43,639 51,374 47,578 43,245 25,336 47,471 46,985	Candlestick Park Orange Bowl/Monday night Riverfront Stadium Rich Stadium Riverfront Stadium San Diego Stadium Riverfront Stadium Siverfront Stadium Riverfront Stadium/Monday night Three Rivers Stadium Astrodome Riverfront Stadium Los Angeles Coliseum/Monday night Riverfront Stadium Regular-season home att.: 355,451	DATE Sept. 12 Sept. 19 Sept. 27 Oct. 3 Oct. 10 Oct. 17 Oct. 24	HE. OPPONENT HOUSTON OILERS	MAD C	OACH: F SCORE 27-6 *20-26 STRIKE BE	ORREST (ATT. 52,268 53,973 EGINS, SE	JPER BOWL TOURNAMENT QUALIFIER) SREGG STADIUM/NOTES Riverfront Stadium Three Rivers Stadium/*OT PT. 20 — Monday night/game canceled due to players' strike Game rescheduled due to players' strike Game rescheduled due to players' strike
Oct. 1 Oct. 9 Oct. 15 Oct. 22 Oct. 29 Nov. 5 Nov. 13 Nov. 19 Nov. 26 Dec. 3 Dec. 11 Dec. 17	at San Francisco 49ers	L 12-28 L 0-21 L 3-10 L 0-5 V 28-13 L 13-22 L 21-34 L 6-7 L 10-17 V 37-7 V 20-19 V 48-16 0 252-284	41,107 54,729 48,699 47,754 50,532 43,639 51,374 47,578 43,245 25,336 47,471 46,985	Candlestick Park Orange Bowl/Monday night Riverfront Stadium Rich Stadium Riverfront Stadium San Diego Stadium Swerfront Stadium Sterior Stadium Riverfront Stadium/Monday night Three Rivers Stadium Astrodome Riverfront Stadium Los Angeles Coliseum/Monday night Riverfront Stadium Regular-season home att.: 355,451	DATE Sept. 12 Sept. 19 Sept. 27 Oct. 3 Oct. 10 Oct. 17 Oct. 24 Oct. 31 Nov. 7 Nov. 14	HE. OPPONENT HOUSTON OILERS	MAD C W-L W AYERS'	OACH: F: SCORE 27-6 20-26 STRIKE BE	ORREST (ATT. 52,268 53,973 EGINS, SE	UPER BOWL TOURNAMENT QUALIFIER) SREGG STADIUM/NOTES Riverfront Stadium Three Rivers Stadium/*OT PT. 20 — Monday night/game canceled due to players' strike Game rescheduled due to players' strike Same rescheduled due to players' strike Same rescheduled due to players' strike
Oct. 1 Oct. 9 Oct. 15 Oct. 22 Oct. 29 Nov. 5 Nov. 13 Nov. 19 Nov. 26 Dec. 3 Dec. 11 Dec. 17 REGULA	at San Francisco 49ers. at Miami Dolphins. NEW ENGLAND PATRIOTS. at Buffalo Bills. HOUSTON OILERS. at San Diego Chargers. OAKLAND RAIDERS. at Pittsburgh Steelers. at Houston Oilers. ATLANTA FALCONS. at LA. Rams. CLEVELAND BROWNS. R-SEASON TOTALS. 4-12 (4-4 HOME, 0-8 ROAD) HEAI	L 12-28 L 0-21 L 3-100 L 0-5 V 28-13 L 13-22 L 13-24 L 6-7 L 10-17 V 37-7 V 20-19 V 48-16 0 252-284 197	41,107 54,729 48,699 47,754 50,532 43,639 51,374 47,578 43,245 25,336 47,471 46,985	Candlestick Park Orange Bowl/Monday night Riverfront Stadium Rich Stadium Riverfront Stadium Riverfront Stadium San Diego Stadium San Diego Stadium Riverfront Stadium/Monday night Three Rivers Stadium Astrodome Riverfront Stadium Los Angeles Coliseum/Monday night Riverfront Stadium Regular-season home att.: 355,451	DATE Sept. 12 Sept. 19 Sept. 27 Oct. 3 Oct. 10 Oct. 17 Oct. 24 Oct. 31 Nov. 7	HE. OPPONENT HOUSTON OILERS	W-L W-L AYERS'	OACH: FF SCORE 27-6 *20-26 STRIKE BE	ORREST (ATT. 52,268 53,973 EGINS, SE	JPER BOWL TOURNAMENT QUALIFIER) SREGG STADIUM/NOTES Riverfront Stadium Three Rivers Stadium/*OT PT. 20 — Monday night/game canceled due to players' strike Game rescheduled due to players' strike Game rescheduled due to players' strike
Oct. 1 Oct. 9 Oct. 15 Oct. 22 Oct. 29 Nov. 5 Nov. 13 Nov. 19 Nov. 26 Dec. 3 Dec. 11 Dec. 17 REGULA	at San Francisco 49ers. at Miami Dolphins NEW ENGLAND PATRIOTS at Buffalo Bills HOUSTON OILERS at San Diego Chargers. OAKLAND RAIDERS at Pittsburgh Steelers at Houston Oilers ATLANTA FALCONS at LA. Rams CLEVELAND BROWNS R-SEASON TOTALS 4-12 (4-4 HOME, 0-8 ROAD) HEAI OPPONENT W-	L 12-28 L 0-21 L 3-10 L 0-5 L	41,107 54,729 48,699 47,754 50,532 43,639 51,374 47,578 43,245 25,336 47,471 46,985	Candlestick Park Orange Bowl/Monday night Riverfront Stadium Rich Stadium Rich Stadium San Diego Stadium Riverfront Stadium Riverfront Stadium Riverfront Stadium Riverfront Stadium Riverfront Stadium Astrodome Riverfront Stadium Los Angeles Coliseum/Monday night Riverfront Stadium Regular-season home att.: 355,451 4TH IN AFC CENTRAL RICE STADIUM/NOTES	DATE Sept. 12 Sept. 19 Sept. 27 Oct. 3 Oct. 10 Oct. 17 Oct. 24 Oct. 31 Nov. 7 Nov. 14 Nov. 21 Nov. 22 Dec. 5	HE. OPPONENT HOUSTON OILERS	W-L W-L AYERS'	OACH: FT SCORE 27-6 20-26 25 STRIKE BE 20-26 25 STRIKE BE 20-26 25 STRIKE BE 20-26 25 STRIKE ENDS of 18-14 31-17 20-17 20-17 20-17	ORREST (ATT. 52,268 53,973 EGINS, SE	UPER BOWL TOURNAMENT QUALIFIER) SREGG STADIUM/NOTES Riverfront Stadium Three Rivers Stadium/*OT PT. 20 — Monday night/game canceled due to players' strike Game rescheduled due to players' strike 'S, NOV. 17 — Veterans Stadium Riverfront Stadium Memorial Stadium
Oct. 1 Oct. 9 Oct. 15 Oct. 22 Oct. 25 Nov. 13 Nov. 19 Nov. 26 Dec. 3 Dec. 17 REGULA 4-12-0 DATE Sept. 2 Sept. 9	at San Francisco 49ers at Miami Dolphins NEW ENGLAND PATRIOTS at Buffalo Bills HOUSTON OILERS at San Diego Chargers OAKLAND RAIDERS at Pittsburgh Steelers at Houston Oilers ATLANTA FALCONS at L.A. Rams CLEVELAND BROWNS R-SEASON TOTALS 4-12 4-4 HOME, 0-8 ROAD) HEAI OPPONENT at Denver Broncos at Duffalo Bills 4-12 at Denver Broncos at Duffalo Bills	L 12-28 L 0-21 L 3-10 L 0-5 V 28-13 L 21-34 L 6-7 L 10-17 V 37-7 V 20-19 V 48-16 O 252-284 197 COACH L SCORE L 0-24-51	41,107 54,729 48,699 47,754 50,532 43,639 51,374 47,578 43,245 25,336 47,471 46,985 	Candlestick Park Orange Bowl/Monday night Riverfront Stadium Rich Stadium Rich Stadium San Diego Stadium Riverfront Stadium Stan Diego Stadium Riverfront Stadium/Monday night Three Rivers Stadium Astrodome Riverfront Stadium Los Angeles Coliseum/Monday night Riverfront Stadium Regular-season home att.: 355,451 4TH IN AFC CENTRAL RICE STADIUM/NOTES Mile High Stadium Rich Stadium	DATE Sept. 12 Sept. 19 Sept. 27 Oct. 3 Oct. 10 Oct. 17 Oct. 24 Oct. 31 Nov. 7 Nov. 14 Nov. 21 Nov. 28 Dec. 5 Dec. 12	HE OPPONENT HOUSTON OILERS	MAD C W-LW L AYERS'	OACH: FF SCORE 27-6 20-26 STRIKE BE	ORREST (ATT. 52,268 53,973 EGINS, SE	UPER BOWL TOURNAMENT QUALIFIER) REGG STADIUM/NOTES Riverfront Stadium Three Rivers Stadium/*OT PT. 20 — Monday night/game canceled due to players' strike Game rescheduled due to players' strike S, NOV. 17 — Veterans Stadium Riverfront Stadium Memorial Stadium Riverfront Stadium
Oct. 1 Oct. 9 Oct. 15 Oct. 22 Oct. 22 Oct. 29 Nov. 5 Nov. 13 Nov. 19 Nov. 26 Dec. 3 Dec. 11 Dec. 17 REGULA	at San Francisco 49ers at Miami Dolphins NEW ENGLAND PATRIOTS at Buffalo Bills HOUSTON OILERS at San Diego Chargers OAKLAND RAIDERS at Pittsburgh Steelers at Houston Oilers ATLANTA FALCONS at LA. Rams CLEVELAND BROWNS R-SEASON TOTALS 4-12 (4-4 HOME, 0-8 ROAD) HEAI OPPONENT W. at Denver Broncos at Buffalo Bills NEW ENGLAND PATRIOTS NEW ENGLAND PATRIOTS	L 12-28 L 0-21 L 3-10 L 0-5 L	41,107 54,729 48,699 47,754 50,532 43,639 51,374 47,578 43,245 25,336 47,471 46,985 	Candlestick Park Orange Bowl/Monday night Riverfront Stadium Rich Stadium Rich Stadium Riverfront Stadium Riverfront Stadium Riverfront Stadium Riverfront Stadium Riverfront Stadium Riverfront Stadium Astrodome Riverfront Stadium Los Angeles Coliseum/Monday night Riverfront Stadium Regular-season home att.: 355,451 4TH IN AFC CENTRAL RICE STADIUM/NOTES Mile High Stadium Rich Stadium Riverfront Stadium Riverfront Stadium	DATE Sept. 12 Sept. 19 Sept. 27 Oct. 3 Oct. 10 Oct. 17 Oct. 24 Oct. 31 Nov. 7 Nov. 14 Nov. 21 Nov. 25 Dec. 5 Dec. 12 Dec. 20	HE. OPPONENT HOUSTON OILERS	W-L	OACH: F SCORE 27-6 20-26 STRIKE BE	ORREST (ATT. 52,268 53,973 EGINS, SE	UPER BOWL TOURNAMENT QUALIFIER) SREGG STADIUM/NOTES Riverfront Stadium Three Rivers Stadium/*OT PT. 20 — Monday night/game canceled due to players' strike Game rescheduled due to players' strike S, NOV. 17 — Veterans Stadium Riverfront Stadium Memorial Stadium Riverfront Stadium S.D. Jack Murphy Stadium/Monday night
Oct. 1 Oct. 20 Oct. 15 Oct. 22 Oct. 25 Nov. 13 Nov. 19 Nov. 26 Dec. 3 Dec. 11 Dec. 17 REGULA DATE Sept. 2 Sept. 9 Sept. 16 Sept. 23	at San Francisco 49ers at Miami Dolphins NEW ENGLAND PATRIOTS at Buffalo Bills HOUSTON OILERS at San Diego Chargers OAKLAND RAIDERS at Pittsburgh Steelers at Houston Oilers ATLANTA FALCONS at LA. Rams CLEVELAND BROWNS	L 12-28 L 0-21 L 3-10 L 0-5 V 28-13 L 13-22 L 21-34 L 6-7 V 20-19 V 48-16 O 252-284 197 COACH L SCORE L 0-10 L 24-51 L 14-20 L	41,107 54,729 48,699 47,754 50,532 43,639 51,374 47,578 43,245 25,336 47,471 46,985 — 9 E HOMER ATT. 74,788 43,504 41,805 45,615	Candlestick Park Orange Bowl/Monday night Riverfront Stadium Rich Stadium Rich Stadium Riverfront Stadium San Diego Stadium Riverfront Stadium Riverfront Stadium Riverfront Stadium Astrodome Riverfront Stadium Los Angeles Coliseum/Monday night Riverfront Stadium Regular-season home att.: 355,451 ATH IN AFC CENTRAL RICE STADIUM/NOTES Mile High Stadium Rich Stadium Riverfront Stadium Riverfront Stadium Riverfront Stadium Riverfront Stadium Riverfront Stadium Riverfront Stadium Riverfront Stadium Riverfront Stadium	DATE Sept. 12 Sept. 19 Sept. 27 Oct. 3 Oct. 10 Oct. 17 Oct. 24 Oct. 31 Nov. 7 Nov. 14 Nov. 21 Nov. 28 Dec. 5 Dec. 12	HE OPPONENT HOUSTON OILERS	AD C W-L W AYERS' AYERS' W W W W W W W W W W	OACH: FT SCORE 27-6 20-26 25TRIKE BE 25 25 25 25 25 25 25 25 25 25 25 25 25	ORREST (ATT. 52,268 53,973 EGINS, SE	UPER BOWL TOURNAMENT QUALIFIER) REGG STADIUM/NOTES Riverfront Stadium Three Rivers Stadium/*OT PT. 20 — Monday night/game canceled due to players' strike Game rescheduled due to players' strike S, NOV. 17 — Veterans Stadium Riverfront Stadium Memorial Stadium Riverfront Stadium
Oct. 1 Oct. 20 Oct. 15 Oct. 22 Oct. 25 Nov. 13 Nov. 19 Nov. 26 Dec. 3 Dec. 11 Dec. 17 REGULA DATE Sept. 2 Sept. 9 Sept. 16 Sept. 23	at San Francisco 49ers at Miami Dolphins NEW ENGLAND PATRIOTS at Buffalo Bills HOUSTON OILERS at San Diego Chargers OAKLAND RAIDERS at Pittsburgh Steelers at Houston Oilers ATLANTA FALCONS at LA. Rams CLEVELAND BROWNS R-SEASON TOTALS 4-12 (4-4 HOME, 0-8 ROAD) HEAI OPPONENT W. at Denver Broncos at Buffalo Bills NEW ENGLAND PATRIOTS NEW ENGLAND PATRIOTS	L 12-28 L 0-21 L 3-100 L 0-5 V 28-13 L 13-22 L 21-34 L 6-7 V 20-19 V 48-16 O 252-284 L 0-10 L 24-51 L 14-20 L 27-338 L 13-38 L 3-38 L 3	41,107 54,729 48,699 47,754 50,532 43,639 51,374 47,578 43,245 25,336 47,471 46,985 	Candlestick Park Orange Bowl/Monday night Riverfront Stadium Rich Stadium Rich Stadium San Diego Stadium Riverfront Stadium Stadium Riverfront Stadium/Monday night Three Rivers Stadium Astrodome Riverfront Stadium Los Angeles Coliseum/Monday night Riverfront Stadium Regular-season home att.: 355,451 4TH IN AFC CENTRAL RICE STADIUM/NOTES Mile High Stadium Rich Stadium Riverfront Stadium Riverfront Stadium Riverfront Stadium Riverfront Stadium Riverfront Stadium Riverfront Stadium Riverfront Stadium Riverfront Stadium/*OT Texas Stadium	DATE Sept. 12 Sept. 19 Sept. 27 Oct. 3 Oct. 10 Oct. 17 Oct. 24 Oct. 31 Nov. 7 Nov. 14 Nov. 21 Nov. 25 Dec. 12 Dec. 20 Dec. 26 Jan. 2	HE. OPPONENT HOUSTON OILERS. at Pittsburgh Steelers	AD C W-L W AYERS' AYERS' W W W W W W W W W W	OACH: FF SCORE 27-6 20-26 STRIKE BB	ORREST (ATT. 52,268 53,973 EGINS, SE	UPER BOWL TOURNAMENT QUALIFIER) SREGG STADIUM/NOTES Riverfront Stadium Three Rivers Stadium/*OT PT. 20 — Monday night/game canceled due to players' strike Game rescheduled due to players' strike S, NOV. 17 — Veterans Stadium Riverfront Stadium Riverfront Stadium S.D. Jack Murphy Stadium/Monday night Riverfront Stadium Astrodome/rescheduled from Nov. 14
Oct. 1 Oct. 9 Oct. 15 Oct. 22 Oct. 25 Nov. 13 Nov. 19 Nov. 26 Dec. 3 Dec. 11 Dec. 17 REGULA 4-12-0 DATE Sept. 2 Sept. 9 Sept. 16 Sept. 23 Sept. 30 Oct. 7 Oct. 14	at San Francisco 49ers at Miami Dolphins NEW ENGLAND PATRIOTS at Buffalo Bills HOUSTON OILERS at San Diego Chargers OAKLAND RAIDERS at Pittsburgh Steelers at Houston Oilers ATLANTA FALCONS at LA. Rams CLEVELAND BROWNS R-SEASON TOTALS 4-12 (4-4 HOME, 0-8 ROAD) HEAI OPPONENT	L 12-28 L 0-21 L 3-10 L 0-5 V 28-13 L 13-22 L 21-34 L 6-7 V 28-16 V 28-16 V 28-16 L 0-10 L 24-51 L 14-20 L 14-20 L 13-38 L 13-38 L 7-10 V 34-10	41,107 54,729 48,699 47,754 50,532 43,6339 51,374 47,578 43,245 25,336 47,471 46,985 — 9 **********************************	Candlestick Park Orange Bowl/Monday night Riverfront Stadium Rich Stadium Rich Stadium San Diego Stadium Riverfront Stadium Riverfront Stadium Riverfront Stadium Riverfront Stadium Astrodome Riverfront Stadium Los Angeles Coliseum/Monday night Riverfront Stadium Regular-season home att.: 355,451 ATH IN AFC CENTRAL RICE STADIUM/NOTES Mile High Stadium Rich Stadium Riverfront Stadium Riverfront Stadium Riverfront Stadium Riverfront Stadium Riverfront Stadium Riverfront Stadium Riverfront Stadium Riverfront Stadium Riverfront Stadium Riverfront Stadium Riverfront Stadium Riverfront Stadium Riverfront Stadium Riverfront Stadium Riverfront Stadium Riverfront Stadium Riverfront Stadium Riverfront Stadium Riverfront Stadium	DATE Sept. 12 Sept. 19 Sept. 27 Oct. 3 Oct. 10 Oct. 17 Oct. 24 Oct. 31 Nov. 7 Nov. 14 Nov. 21 Nov. 25 Dec. 12 Dec. 20 Dec. 26 Jan. 2	HE OPPONENT HOUSTON OILERS	W-L L L L L L L L L L L L L L L L L L L	OACH: F SCORE 27-6 *20-26 *TRIKE BE	ORREST (ATT. 52,268 53,973 EGINS, SE	UPER BOWL TOURNAMENT QUALIFIER) SREGG STADIUM/NOTES Riverfront Stadium Three Rivers Stadium/*OT PT. 20 — Monday night/game canceled due to players' strike Game rescheduled due to players' strike S, NOV. 17 — Veterans Stadium Riverfront Stadium Memorial Stadium S.D. Jack Murphy Stadium/Monday night Riverfront Stadium Astrodome/rescheduled from Nov. 14 Regular-season home att.: 215,233 TOURNAMENT)
Oct. 1 Oct. 9 Oct. 15 Oct. 22 Oct. 29 Nov. 25 Nov. 13 Nov. 19 Nov. 26 Dec. 3 Dec. 11 Dec. 17 REGULA 4-12-0 DATE Sept. 2 Sept. 9 Sept. 16 Sept. 23 Sept. 30 Oct. 7 Oct. 17 Oct. 17 Oct. 12	at San Francisco 49ers at Miami Dolphins NEW ENGLAND PATRIOTS at Buffalo Bills HOUSTON OILERS at San Diego Chargers OAKLAND RAIDERS at Pittsburgh Steelers at Houston Oilers ATLANTA FALCONS at LA Rams CLEVELAND BROWNS R-SEASON TOTALS 4-12 (4-4 HOME, 0-8 ROAD) HEAI OPPONENT W at Denver Broncos at Buffalo Bills NEW ENGLAND PATRIOTS HOUSTON OILERS at Dallas Cowboys KANSAS CITY CHIEFS PITTSBURGH STEELERS at Cleveland Browns	L 12-28 L 0-21 L 3-100 L 0-5 V 28-13 L 13-22 L 21-34 L 6-7 V 20-19 V 48-16 O 252-284 L 0-10 L 24-51 L 14-20 L 27-28 L 7-10 V 34-10 L 27-28 U 34-10 L 27-28 U 34-10 L 27-28 U 34-10 L 27-28 U 34-10 L 27-28 U 34-10 U 3	41,107 54,729 48,699 47,754 50,532 43,639 51,374 47,578 43,245 25,336 47,471 46,985 — S HOMER ATT. 74,788 43,504 41,805 45,6115 63,179 40,041 52,3811 75,181	Candlestick Park Orange Bowl/Monday night Riverfront Stadium Rich Stadium Rich Stadium Riverfront Stadium San Diego Stadium Riverfront Stadium Riverfront Stadium/Monday night Three Rivers Stadium Astrodome Riverfront Stadium Los Angeles Coliseum/Monday night Riverfront Stadium Regular-season home att.: 355,451 ATH IN AFC CENTRAL RICE STADIUM/NOTES Mile High Stadium Riverfront Stadium	DATE Sept. 12 Sept. 19 Sept. 27 Oct. 3 Oct. 10 Oct. 17 Oct. 24 Oct. 31 Nov. 7 Nov. 14 Nov. 21 Nov. 25 Dec. 12 Dec. 20 Dec. 26 Jan. 2	HE OPPONENT HOUSTON OILERS	### AND COMPANY AN	OACH: F SCORE 27-6 *20-26 *TRIKE BE	ORREST (ATT. 52,268 53,973 EGINS, SE	UPER BOWL TOURNAMENT QUALIFIER) SREGG STADIUM/NOTES Riverfront Stadium Three Rivers Stadium/*OT PT. 20 — Monday night/game canceled due to players' strike Game rescheduled due to players' strike Game rescheduled uper to players' strike Game rescheduled uper to players' strike Game rescheduled due to players' strike Game rescheduled due to players' strike Game rescheduled due to players' strike Game rescheduled due to players' strike Game rescheduled due to players' strike Game rescheduled due to players' strike Game rescheduled due to players' strike Game rescheduled due to players' strike Game rescheduled due to players' strike Game canceled due to p
Oct. 1 Oct. 9 Oct. 15 Oct. 22 Oct. 22 Oct. 29 Nov. 5 Nov. 13 Nov. 19 Nov. 26 Dec. 3 Dec. 11 Dec. 17 REGULA 4-12-0 DATE Sept. 2 Sept. 9 Sept. 16 Sept. 23 Oct. 37 Oct. 14 Oct. 21 Oct. 28	at San Francisco 49ers at Miami Dolphins NEW ENGLAND PATRIOTS at Buffalo Bills HOUSTON OILERS at Pittsburgh Steelers at Houston Oilers ATLANTA FALCONS at LA. Rams CLEVELAND BROWNS R-SEASON TOTALS 4-12 (4-4 HOME, 0-8 ROAD) HEAI OPPONENT WAT DENVER BY BY BY BY BY BY BY BY BY BY BY BY BY	L 12-28 L 20-21 L 3-10 L 0-5 L 28-13 L 13-22 L 21-34 L 6-7 L 10-17 V 37-7 V 48-16 0 252-284 L 24-51 L 14-20 L 27-30 L 13-38 L	41,107 54,729 48,699 47,754 50,532 43,639 51,374 47,578 43,245 25,336 47,471 46,985 — 9 **HOMER ATT. 74,788 43,504 41,805 45,615 63,179 40,041 52,381 75,119 42,036	Candlestick Park Orange Bowl/Monday night Riverfront Stadium Rich Stadium Rich Stadium San Diego Stadium Riverfront Stadium/Monday night Three Rivers Stadium Astrodome Riverfront Stadium/Monday night Riverfront Stadium Los Angeles Coliseum/Monday night Riverfront Stadium Regular-season home att.: 355,451 4TH IN AFC CENTRAL RICE STADIUM/NOTES Mile High Stadium Rich Stadium Riverfront Stadium	DATE Sept. 12 Sept. 19 Sept. 27 Oct. 3 Oct. 10 Oct. 17 Oct. 24 Oct. 31 Nov. 7 Nov. 14 Nov. 21 Nov. 28 Dec. 5 Dec. 12 Dec. 20 Dec. 26 Jan. 2 REGULA	HE OPPONENT HOUSTON OILERS. at Pittsburgh Steelers	### AND COMPANY AN	OACH: FT 27-6 27-6 27-6 27-6 27-6 27-6 27-6 27-6	ORREST (ATT. 52,268 53,973 EGINS, SE	UPER BOWL TOURNAMENT QUALIFIER) SREGG STADIUM/NOTES Riverfront Stadium Three Rivers Stadium/*OT PT. 20 — Monday night/game canceled due to players' strike Game rescheduled due to players' strike S, NOV. 17 — Veterans Stadium Riverfront Stadium Memorial Stadium S.D. Jack Murphy Stadium/Monday night Riverfront Stadium Astrodome/rescheduled from Nov. 14 Regular-season home att.: 215,233 TOURNAMENT)
Oct. 1 Oct. 9 Oct. 15 Oct. 22 Oct. 29 Nov. 25 Nov. 13 Nov. 19 Nov. 26 Dec. 3 Dec. 11 Dec. 17 REGULA 4-12-0 DATE Sept. 2 Sept. 9 Sept. 16 Sept. 23 Sept. 30 Oct. 7 Oct. 17 Oct. 17 Oct. 12	at San Francisco 49ers at Miami Dolphins NEW ENGLAND PATRIOTS at Buffalo Bills HOUSTON OILERS at San Diego Chargers OAKLAND RAIDERS at Pittsburgh Steelers at Houston Oilers ATLANTA FALCONS at LA Rams CLEVELAND BROWNS R-SEASON TOTALS 4-12 (4-4 HOME, 0-8 ROAD) HEAI OPPONENT W at Denver Broncos at Buffalo Bills NEW ENGLAND PATRIOTS HOUSTON OILERS at Dallas Cowboys KANSAS CITY CHIEFS PITTSBURGH STEELERS at Cleveland Browns	L 12-28 L 0-21 L 3-10 L 0-5 V 28-13 L 13-22 L 21-34 L 6-7 V 20-19 V 48-16 0 252-284 L 197 COACH L SCORE L 0-10 L 24-51 L 14-20 L 14-20 L 13-38 L 13-38 L 28-38 L 3-10 L 28-38 L 28-38 L 28-38 L 38-38 L 28-38 L 38-38 L 28-38 L 38-38 L 28-38 L 38-38	41,107 54,729 48,699 47,754 50,532 43,6339 51,374 47,578 43,245 25,336 47,471 46,985 — 9 ### HOMER ATT. 74,788 43,504 41,805 63,179 40,041 52,381 75,119 42,036 37,740	Candlestick Park Orange Bowl/Monday night Riverfront Stadium Rich Stadium Rich Stadium San Diego Stadium Riverfront Stadium/Monday night Three Rivers Stadium Astrodome Riverfront Stadium/Monday night Riverfront Stadium Los Angeles Coliseum/Monday night Riverfront Stadium Regular-season home att.: 355,451 4TH IN AFC CENTRAL RICE STADIUM/NOTES Mile High Stadium Rich Stadium Riverfront Stadium	DATE Sept. 12 Sept. 19 Sept. 27 Oct. 3 Oct. 10 Oct. 17 Oct. 24 Oct. 31 Nov. 7 Nov. 14 Nov. 21 Nov. 28 Dec. 5 Dec. 12 Dec. 20 Dec. 26 Jan. 2 REGULA Jan. 9	HE OPPONENT HOUSTON OILERS	AD CC W-L L L L L W-YERS' W-W W-W W-W W-W W-W L L L L L	OACH: F SCORE 27-6 *20-26 *TRIKE BE	ORREST (ATT. 52,268 53,973 EGINS, SE	UPER BOWL TOURNAMENT QUALIFIER) SREGG STADIUM/NOTES Riverfront Stadium Three Rivers Stadium/*OT PT. 20 — Monday night/game canceled due to players' strike Game rescheduled due to players' strike Game rescheduled due to players' strike (S, NOV. 17 — Veterans Stadium Riverfront Stadium Memorial Stadium S.D. Jack Murphy Stadium/Monday night Riverfront Stadium Astrodome/rescheduled from Nov. 14 Regular-season home att.: 215,233 TOURNAMENT) Riverfront Stadium
Oct. 1 Oct. 9 Oct. 15 Oct. 22 Oct. 22 Oct. 29 Nov. 5 Nov. 13 Nov. 19 Nov. 26 Dec. 3 Dec. 11 Dec. 17 REGULA 4-12-0 DATE Sept. 2 Sept. 9 Sept. 16 Sept. 23 Sept. 30 Oct. 7 Oct. 14 Oct. 21 Nov. 14 Nov. 11 Nov. 18	at San Francisco 49ers at Miami Dolphins NEW ENGLAND PATRIOTS at Buffalo Bills HOUSTON OILERS at Partisburgh Steelers at Plant Francisco AKLAND RAIDERS at Pittsburgh Steelers at Houston Oilers ATLANTA FALCONS at LA. Rams CLEVELAND BROWNS R-SEASON TOTALS 4-12 (4-4 HOME, 0-8 ROAD) HEAI OPPONENT WAT DENVER BY BY BY BY BY BY BY BY BY BY BY BY BY	L 12-28 L 2-28 L 3-10 L 0-5 L 3-10 L 0-5 L 2-13-2 L 21-34 L 6-7 L 10-17 V 37-7 V 48-16 0 252-284 L 24-5 L 2	41,107 54,729 48,699 47,754 50,532 43,639 51,374 47,578 43,245 25,336 47,471 46,985 — — — — — — — — — — — — — — — — — — —	Candlestick Park Orange Bowl/Monday night Riverfront Stadium Rich Stadium Rich Stadium Rich Stadium San Diego Stadium Riverfront Stadium/Monday night Three Rivers Stadium Astrodome Riverfront Stadium/Monday night Riverfront Stadium Los Angeles Coliseum/Monday night Riverfront Stadium Regular-season home att.: 355,451 4TH IN AFC CENTRAL RICE STADIUM/NOTES Mile High Stadium Rich Stadium Riverfront Stadium	DATE Sept. 12 Sept. 19 Sept. 27 Oct. 3 Oct. 10 Oct. 17 Oct. 24 Oct. 31 Nov. 7 Nov. 14 Nov. 21 Nov. 28 Dec. 5 Dec. 12 Dec. 20 Dec. 26 Jan. 2 REGULA Jan. 9	HE OPPONENT HOUSTON OILERS. at Pittsburgh Steelers	AD C W-L	OACH: F SCORE 27-6 *20-26 *TRIKE BE ** ** ** ** ** ** ** ** ** ** ** ** **	ORREST (ATT. 52,268 53,973 EGINS, SE	UPER BOWL TOURNAMENT QUALIFIER) SREGG STADIUM/NOTES Riverfront Stadium Three Rivers Stadium/*OT PT. 20 — Monday night/game canceled due to players' strike Game canceled due to players' strike Same rescheduled due to players' strike S, NOV. 17 — Veterans Stadium Riverfront Stadium Memorial Stadium Riverfront Stadium S.D. Jack Murphy Stadium/Monday night Riverfront Stadium Astrodome/rescheduled from Nov. 14 Regular-season home att.: 215,233 TOURNAMENT) Riverfront Stadium
Oct. 1 Oct. 9 Oct. 15 Oct. 22 Oct. 29 Nov. 13 Nov. 19 Nov. 26 Dec. 3 Dec. 17 REGULA 4-12-0 DATE Sept. 2 Sept. 2 Sept. 30 Oct. 7 Oct. 14 Oct. 21 Oct. 21 Oct. 21 Nov. 11 Nov. 18 Nov. 25	at San Francisco 49ers at Miami Dolphins NEW ENGLAND PATRIOTS at Buffalo Bills HOUSTON OILERS at San Diego Chargers. OAKLAND RAIDERS at Pittsburgh Steelers at Houston Oilers ATLANTA FALCONS at LA. Rams CLEVELAND BROWNS R-SEASON TOTALS 4-12 (4-4 HOME, 0-8 ROAD) HEAI OPPONENT W at Denver Broncos at Buffalo Bills NEW ENGLAND PATRIOTS HOUSTON OILERS at Dallas Cowboys KANSAS CITY CHIEFS PITTSBURGH STEELERS at Cleveland Browns PHILADELPHIA EAGLES at Baltimore Colts SAN DIEGO CHARGERS at Houston Oilers ST. LOUIS CARDINALS	L 12-28 L 0-21 L 3-10 L 0-5 L 3-10 L 0-5 L 13-22 L 21-34 L 6-7 L 10-17 V 37-7 V 20-19 V 48-16 0 252-284 197 COACH L SCORE L 0-10 L 24-51 L 14-20 L 14-	41,107 54,729 48,699 47,754 50,532 43,639 51,374 47,578 43,245 25,336 47,471 46,985 — 9 **********************************	Candlestick Park Orange Bowl/Monday night Riverfront Stadium Rich Stadium Rich Stadium Riverfront Stadium San Diego Stadium Riverfront Stadium Riverfront Stadium Riverfront Stadium Riverfront Stadium Astrodome Riverfront Stadium Los Angeles Coliseum/Monday night Riverfront Stadium Regular-season home att.: 355,451 ATH IN AFC CENTRAL RICE STADIUM/NOTES Mile High Stadium Rich Stadium Riverfront Stadium Astrodome Riverfront Stadium	DATE Sept. 12 Sept. 19 Sept. 27 Oct. 3 Oct. 10 Oct. 17 Oct. 24 Oct. 31 Nov. 7 Nov. 14 Nov. 21 Nov. 28 Dec. 5 Dec. 12 Dec. 20 Dec. 26 Jan. 2 REGULA Jan. 9	HE OPPONENT HOUSTON OILERS. at Pittsburgh Steelers	AD C W-L	OACH: FT 27-6 27-6 27-6 27-6 27-6 27-6 27-6 27-6	ORREST (ATT. 52,268 53,973 EGINS, SE	UPER BOWL TOURNAMENT QUALIFIER) SREGG STADIUM/NOTES Riverfront Stadium Three Rivers Stadium/*OT PT. 20 — Monday night/game canceled due to players' strike Game canceled due to players' strike Same rescheduled due to players' strike S, NOV. 17 — Veterans Stadium Riverfront Stadium Memorial Stadium Riverfront Stadium S.D. Jack Murphy Stadium/Monday night Riverfront Stadium Astrodome/rescheduled from Nov. 14 Regular-season home att.: 215,233 TOURNAMENT) Riverfront Stadium 3RD IN AFC CENTRAL GREGG
Oct. 1 Oct. 9 Oct. 15 Oct. 22 Oct. 22 Oct. 29 Nov. 5 Nov. 13 Nov. 19 Nov. 26 Dec. 3 Dec. 11 Dec. 17 REGULA 4-12-0 DATE Sept. 2 Sept. 9 Sept. 16 Sept. 23 Sept. 30 Oct. 7 Oct. 14 Oct. 21 Nov. 14 Nov. 11 Nov. 18	at San Francisco 49ers at Miami Dolphins NEW ENGLAND PATRIOTS at Buffalo Bills HOUSTON OILERS at Partisburgh Steelers at Plant Francisco AKLAND RAIDERS at Pittsburgh Steelers at Houston Oilers ATLANTA FALCONS at LA. Rams CLEVELAND BROWNS R-SEASON TOTALS 4-12 (4-4 HOME, 0-8 ROAD) HEAI OPPONENT WAT DENVER BY BY BY BY BY BY BY BY BY BY BY BY BY	L 12-28 L 0-21 L 3-10 L 0-5 V 28-13 L 13-22 L 21-34 L 6-7 V 20-19 V 48-16 O 252-284 L 0-10 L 24-51 L 13-38 L 28-38 L 28-38 L 28-38 L 24-26 L 17-37	41,107 54,729 48,699 47,754 50,532 43,639 51,374 47,578 43,245 25,336 47,471 46,985 — 9 ### HOMER ATT. 74,788 43,504 41,805 63,179 40,041 52,381 75,119 42,036 37,740 40,782 49,829 25,103 46,521	Candlestick Park Orange Bowl/Monday night Riverfront Stadium Rich Stadium Rich Stadium Rich Stadium San Diego Stadium Riverfront Stadium/Monday night Three Rivers Stadium Astrodome Riverfront Stadium/Monday night Riverfront Stadium Los Angeles Coliseum/Monday night Riverfront Stadium Regular-season home att.: 355,451 4TH IN AFC CENTRAL RICE STADIUM/NOTES Mile High Stadium Rich Stadium Riverfront Stadium	DATE Sept. 12 Sept. 19 Sept. 27 Oct. 3 Oct. 10 Oct. 17 Oct. 24 Oct. 31 Nov. 7 Nov. 14 Nov. 21 Nov. 22 Dec. 5 Dec. 12 Dec. 20 Dec. 20 Dec. 26 Jan. 2 REGULA Jan. 9	HE OPPONENT HOUSTON OILERS	AD C W-L W-L W-L W-YERS' W-L W-L W-L W-L W-L W-L W-L W-L W-L W-L	OACH: FT SCORE 27-6 *20-26 *20-26 *5TRIKE BE	ORREST (ATT. 52,268 53,973 EGINS, SE	UPER BOWL TOURNAMENT QUALIFIER) SREGG STADIUM/NOTES Riverfront Stadium Three Rivers Stadium/*OT PT. 20 — Monday night/game canceled due to players' strike Game rescheduled up players' strike Game rescheduled due to players' strike Game rescheduled due to players' strike Game rescheduled due to players' strike Game rescheduled due to players' strike Game rescheduled due to players' strike Game rescheduled due to players' strike Game rescheduled due to players' strike Game rescheduled due to players' strike Game rescheduled due to players' strike Game canceled due to players' stri
Oct. 1 Oct. 9 Oct. 15 Oct. 22 Oct. 22 Oct. 29 Nov. 5 Nov. 13 Nov. 19 Nov. 26 Dec. 3 Dec. 17 REGULA 4-12-0 DATE Sept. 2 Sept. 30 Oct. 7 Oct. 14 Oct. 28 Nov. 4 Nov. 11 Nov. 18 Nov. 25 Dec. 2 Dec. 9 Dec. 16	at San Francisco 49ers at Miami Dolphins NEW ENGLAND PATRIOTS at Buffalo Bills HOUSTON OILERS at San Diego Chargers. OAKLAND RAIDERS at Pittsburgh Steelers at Houston Oilers ATLANTA FALCONS at LA. Rams CLEVELAND BROWNS R-SEASON TOTALS 4-12 (4-4 HOME, 0-8 ROAD) HEAI OPPONENT WAT Denver Broncos at Buffalo Bills NEW ENGLAND PATRIOTS HOUSTON OILERS at Dallas Cowboys KANSAS CITY CHIEFS PITTSBURGH STEELERS at Cleveland Browns PHILADELPHIA EAGLES at Baltimore Colts SAN DIEGO CHARGERS at Houston Oilers ST. LOUIS CARDINALS at Pittsburgh Steelers at Ittsburgh Steelers at Ittsburgh Steelers at Houston Oilers ST. LOUIS CARDINALS at Pittsburgh Steelers at Ittsburgh Steelers at Washington Redskins CLEVELAND BROWNS	L 12-28 L 0-21 L 3-10 L 0-5 L 3-10 L 0-5 L	41,107 54,729 48,699 47,754 50,532 43,639 51,374 47,578 43,245 25,336 47,471 46,985 — 9 ### HOMER ATT. 74,788 43,504 41,805 63,179 40,041 52,381 75,119 42,036 37,740 40,782 49,829 25,103 46,521	Candlestick Park Orange Bowl/Monday night Riverfront Stadium Rich Stadium Rich Stadium San Diego Stadium Riverfront Stadium/Monday night Three Rivers Stadium Astrodome Riverfront Stadium/Monday night Riverfront Stadium Los Angeles Coliseum/Monday night Riverfront Stadium Regular-season home att.: 355,451 4TH IN AFC CENTRAL RICE STADIUM/NOTES Mile High Stadium Rich Stadium Riverfront Stadium	DATE Sept. 12 Sept. 19 Sept. 27 Oct. 3 Oct. 10 Oct. 17 Oct. 24 Oct. 31 Nov. 7 Nov. 14 Nov. 21 Nov. 28 Dec. 5 Dec. 12 Dec. 20 Dec. 26 Jan. 2 REGULA Jan. 9 DATE Sept. 4 Sept. 11	HE OPPONENT HOUSTON OILERS	AD C W-L W-L W-YERS' W-W W-W W-W W-W W-C W-L L L L L L L L L L L L L L L L L L L	OACH: FF SCORE 27-6 20-26 STRIKE BB 18-14 31-17 23-10 34-50 24-10 34-50 24-10 34-50 24-10 34-50 24-10 34-50 24-10 34-50 24-10 34-50 24-10 36-10	ORREST (ATT. 52,268 53,973 EGINS, SE	UPER BOWL TOURNAMENT QUALIFIER) SREGG STADIUM/NOTES Riverfront Stadium Three Rivers Stadium/*OT PT. 20 — Monday night/game canceled due to players' strike Game rescheduled due to players' strike S, NOV. 17 — Veterans Stadium Riverfront Stadium S.D. Jack Murphy Stadium/Monday night Riverfront Stadium Strournament Stadium Strournament Strournament STADIUM/NOTES Riverfront Stadium Riverfront Stadium Riverfront Stadium Riverfront Stadium Riverfront Stadium Riverfront Stadium Riverfront Stadium Riverfront Stadium Riverfront Stadium
Oct. 1 Oct. 9 Oct. 15 Oct. 22 Oct. 22 Oct. 29 Nov. 5 Nov. 13 Nov. 19 Nov. 26 Dec. 3 Dec. 17 REGULA 4-12-0 DATE Sept. 2 Sept. 30 Oct. 7 Oct. 14 Oct. 28 Nov. 4 Nov. 11 Nov. 18 Nov. 25 Dec. 2 Dec. 9 Dec. 16	at San Francisco 49ers at Miami Dolphins NEW ENGLAND PATRIOTS at Buffalo Bills HOUSTON OILERS at San Diego Chargers. OAKLAND RAIDERS at Pittsburgh Steelers at Houston Oilers ATLANTA FALCONS at LA. Rams CLEVELAND BROWNS R-SEASON TOTALS 4-12 (4-4 HOME, 0-8 ROAD) HEAI OPPONENT W at Denver Broncos at Buffalo Bills NEW ENGLAND PATRIOTS HOUSTON OILERS at Dallas Cowboys KANSAS CITY CHIEFS PITTSBURGH STEELERS at Beltimore Colts SAN DIEGO CHARGERS at Houston Oilers ST. LOUIS CARDINALS at Pittsburgh Steelers at Washington Redskins at Washington Redskins	L 12-28 L 0-21 L 3-10 L 0-5 L 3-10 L 0-5 L	41,107 54,729 48,699 47,754 50,532 43,639 51,374 47,578 43,245 25,336 47,471 46,985 = HOMER ATT. 74,788 43,504 41,805 45,615 63,179 40,041 52,381 75,119 42,036 37,740 40,782 49,829 25,103 46,521 52,882	Candlestick Park Orange Bowl/Monday night Riverfront Stadium Riverfront Stadium Riverfront Stadium Riverfront Stadium Riverfront Stadium Riverfront Stadium Riverfront Stadium Riverfront Stadium Riverfront Stadium Riverfront Stadium Los Angeles Coliseum/Monday night Riverfront Stadium Regular-season home att.: 355,451 4TH IN AFC CENTRAL RICE STADIUM/NOTES Mile High Stadium Riverfront Stadiu	DATE Sept. 12 Sept. 19 Sept. 27 Oct. 3 Oct. 10 Oct. 17 Oct. 24 Oct. 31 Nov. 7 Nov. 14 Nov. 21 Nov. 25 Dec. 12 Dec. 26 Jan. 2 REGULA Jan. 9 T-9-0 (DATE Sept. 4 Sept. 11 Sept. 15	HE OPPONENT HOUSTON OILERS at Pittsburgh Steelers	W-L L L L L L L L L L L L L L L L L L L	OACH: F SCORE 27-6 20-26 20-26 STRIKE BB 18-14 18-14 19-18 18-14 19-18 18-14 19-18 18-14 19-18 18-14 19-18 18-14 19-18 18-14 19-18 18-14 19-18 18-14 19-18 18-14 19-18 18-14 19-18 18-14 19-18 18-14 19-18 18-14 19-18 18-14 19-18 18-14 19-18 18-14 19-18 18-18 1	ORREST (ATT. 52,268 53,973 EGINS, SE	UPER BOWL TOURNAMENT QUALIFIER) GREGG STADIUM/NOTES Riverfront Stadium Three Rivers Stadium/*OT PT. 20 — Monday night/game canceled due to players' strike Game canceled due to players' strike Same canceled due to players' strike Game canceled due to players' strike Game canceled due to players' strike Game rescheduled ue to players' strike Ry NOV. 17 — Veterans Stadium Riverfront Stadium Riverfront Stadium Astrodome/rescheduled from Nov. 14 Regular-season home att.: 215,233 TOURNAMENT) Riverfront Stadium 3RD IN AFC CENTRAL GREGG STADIUM/NOTES Riverfront Stadium Riverfront Stadium Riverfront Stadium Riverfront Stadium Riverfront Stadium Riverfront Stadium Riverfront Stadium Riverfront Stadium Riverfront Stadium
Oct. 1 Oct. 9 Oct. 15 Oct. 22 Oct. 22 Oct. 29 Nov. 5 Nov. 13 Nov. 19 Nov. 26 Dec. 3 Dec. 17 REGULA 4-12-0 DATE Sept. 2 Sept. 30 Oct. 7 Oct. 14 Oct. 28 Nov. 4 Nov. 11 Nov. 18 Nov. 25 Dec. 2 Dec. 9 Dec. 16	at San Francisco 49ers at Miami Dolphins NEW ENGLAND PATRIOTS at Buffalo Bills HOUSTON OILERS at San Diego Chargers. OAKLAND RAIDERS at Pittsburgh Steelers at Houston Oilers ATLANTA FALCONS at LA. Rams CLEVELAND BROWNS R-SEASON TOTALS 4-12 (4-4 HOME, 0-8 ROAD) HEAI OPPONENT WAT Denver Broncos at Buffalo Bills NEW ENGLAND PATRIOTS HOUSTON OILERS at Dallas Cowboys KANSAS CITY CHIEFS PITTSBURGH STEELERS at Cleveland Browns PHILADELPHIA EAGLES at Baltimore Colts SAN DIEGO CHARGERS at Houston Oilers ST. LOUIS CARDINALS at Pittsburgh Steelers at Ittsburgh Steelers at Ittsburgh Steelers at Houston Oilers ST. LOUIS CARDINALS at Pittsburgh Steelers at Ittsburgh Steelers at Washington Redskins CLEVELAND BROWNS	L 12-28 L 0-21 L 3-10 L 0-5 L 3-10 L 0-5 L	41,107 54,729 48,699 47,754 50,532 43,639 51,374 47,578 43,245 25,336 47,471 46,985 E HOMER ATT. 74,788 43,504 41,805 45,615 63,179 40,041 52,381 75,119 42,036 37,740 40,782 49,829 25,103 46,521 52,882 42,183	Candlestick Park Orange Bowl/Monday night Riverfront Stadium Riverfront Stadium Riverfront Stadium Riverfront Stadium Riverfront Stadium Riverfront Stadium Riverfront Stadium Riverfront Stadium Riverfront Stadium Riverfront Stadium Los Angeles Coliseum/Monday night Riverfront Stadium Regular-season home att.: 355,451 4TH IN AFC CENTRAL RICE STADIUM/NOTES Mile High Stadium Riverfront Stadium	DATE Sept. 12 Sept. 19 Sept. 27 Oct. 3 Oct. 10 Oct. 17 Oct. 24 Oct. 31 Nov. 7 Nov. 14 Nov. 21 Nov. 28 Dec. 5 Dec. 12 Dec. 20 Dec. 26 Jan. 2 REGULA Jan. 9 DATE Sept. 4 Sept. 11	HE OPPONENT HOUSTON OILERS at Pittsburgh Steelers — PL/ at Cleveland Browns. MIAMI DOLPHINS at New England Patriots at N.Y. Giants. DALLAS COWBOYS — PITSBURGH STEELERS. WASHINGTON REDSKINS at Houston Oilers. — PLAYER at Philadelphia Eagles L.A. RAIDERS. at Baltimore Colts CLEVELAND BROWNS at San Diego Chargers SEATTLE SEAHAWKS. at Houston Oilers. R-SEASON TOTALS FIRST-ROUN N.Y. JETS. 4-4 HOME, 3-5 ROAD HE OPPONENT L.A. RAIDERS. BUFFALO BILLS at Cleveland Browns.	AD C W-L L L L L L L L L L L L L L L L L L L	OACH: F SCORE 27-6 20-26 20-26 STRIKE BB	ORREST (ATT. 52,268 53,973 EGINS, SE	UPER BOWL TOURNAMENT QUALIFIER) SREGG STADIUM/NOTES Riverfront Stadium Three Rivers Stadium/*OT PT. 20 — Monday night/game canceled due to players' strike Game rescheduled due to players' strike S, NOV. 17 — Veterans Stadium Riverfront Stadium S.D. Jack Murphy Stadium/Monday night Riverfront Stadium Strournament Stadium Strournament Strournament STADIUM/NOTES Riverfront Stadium Riverfront Stadium Riverfront Stadium Riverfront Stadium Riverfront Stadium Riverfront Stadium Riverfront Stadium Riverfront Stadium Riverfront Stadium
Oct. 1 Oct. 9 Oct. 15 Oct. 22 Oct. 22 Oct. 29 Nov. 5 Nov. 13 Nov. 19 Nov. 26 Dec. 3 Dec. 17 REGULA 4-12-0 DATE Sept. 2 Sept. 30 Oct. 7 Oct. 14 Oct. 28 Nov. 4 Nov. 11 Nov. 18 Nov. 25 Dec. 2 Dec. 9 Dec. 16	at San Francisco 49ers at Miami Dolphins NEW ENGLAND PATRIOTS at Buffalo Bills HOUSTON OILERS at San Diego Chargers. OAKLAND RAIDERS at Pittsburgh Steelers at Houston Oilers ATLANTA FALCONS at LA. Rams CLEVELAND BROWNS R-SEASON TOTALS 4-12 (4-4 HOME, 0-8 ROAD) HEAI OPPONENT WAT Denver Broncos at Buffalo Bills NEW ENGLAND PATRIOTS HOUSTON OILERS at Dallas Cowboys KANSAS CITY CHIEFS PITTSBURGH STEELERS at Cleveland Browns PHILADELPHIA EAGLES at Baltimore Colts SAN DIEGO CHARGERS at Houston Oilers ST. LOUIS CARDINALS at Pittsburgh Steelers at Ittsburgh Steelers at Ittsburgh Steelers at Houston Oilers ST. LOUIS CARDINALS at Pittsburgh Steelers at Ittsburgh Steelers at Washington Redskins CLEVELAND BROWNS	L 12-28 L 0-21 L 3-10 L 0-5 L 3-10 L 0-5 L	41,107 54,729 48,699 47,754 50,532 43,639 51,374 47,578 43,245 25,336 47,471 46,985 E HOMER ATT. 74,788 43,504 41,805 45,615 63,179 40,041 52,381 75,119 42,036 37,740 40,782 49,829 25,103 46,521 52,882 42,183	Candlestick Park Orange Bowl/Monday night Riverfront Stadium Riverfront Stadium Riverfront Stadium Riverfront Stadium Riverfront Stadium Riverfront Stadium Riverfront Stadium Riverfront Stadium Riverfront Stadium Riverfront Stadium Los Angeles Coliseum/Monday night Riverfront Stadium Regular-season home att.: 355,451 4TH IN AFC CENTRAL RICE STADIUM/NOTES Mile High Stadium Riverfront Stadium	DATE Sept. 12 Sept. 19 Sept. 27 Oct. 3 Oct. 10 Oct. 17 Oct. 24 Oct. 31 Nov. 7 Nov. 14 Nov. 21 Nov. 25 Dec. 12 Dec. 20 Dec. 26 Jan. 2 REGULA Jan. 9 7-9-0 (DATE Sept. 4 Sept. 11 Sept. 15 Sept. 25 Oct. 2 Oct. 10	HE OPPONENT HOUSTON OILERS at Pittsburgh Steelers		OACH: F SCORE 27-6 20-26 20-26 STRIKE BB 18-14 18-14 19-18 18-14 19-18 18-14 19-18 OACH: F SCORE 10-20 6-10 7-17 23-17 3	ORREST (ATT. 52,268 53,973 EGINS, SE	UPER BOWL TOURNAMENT QUALIFIER) GREGG STADIUM/NOTES Riverfront Stadium Three Rivers Stadium/*OT PT. 20 — Monday night/game canceled due to players' strike Game canceled due to players' strike Same canceled due to players' strike Game canceled due to players' strike Game rescheduled due to players' strike S, NOV. 17 — Veterans Stadium Riverfront Stadium Astrodome/rescheduled from Nov. 14 Regular-season home att.: 215,233 TOURNAMENT) Riverfront Stadium SRD IN AFC CENTRAL GREGG STADIUM/NOTES Riverfront Stadium Riverfront Stadium Riverfront Stadium Riverfront Stadium Riverfront Stadium Riverfront Stadium Riverfront Stadium Riverfront Stadium Riverfront Stadium Riverfront Stadium Riverfront Stadium Riverfront Stadium Riverfront Stadium Riverfront Stadium/Monday night
Oct. 1 Oct. 9 Oct. 15 Oct. 22 Oct. 22 Oct. 29 Nov. 5 Nov. 13 Nov. 19 Nov. 26 Dec. 3 Dec. 17 REGULA 4-12-0 DATE Sept. 2 Sept. 30 Oct. 7 Oct. 14 Oct. 28 Nov. 4 Nov. 11 Nov. 18 Nov. 25 Dec. 2 Dec. 9 Dec. 16	at San Francisco 49ers at Miami Dolphins NEW ENGLAND PATRIOTS at Buffalo Bills HOUSTON OILERS at San Diego Chargers. OAKLAND RAIDERS at Pittsburgh Steelers at Houston Oilers ATLANTA FALCONS at LA. Rams CLEVELAND BROWNS R-SEASON TOTALS 4-12 (4-4 HOME, 0-8 ROAD) HEAI OPPONENT WAT Denver Broncos at Buffalo Bills NEW ENGLAND PATRIOTS HOUSTON OILERS at Dallas Cowboys KANSAS CITY CHIEFS PITTSBURGH STEELERS at Cleveland Browns PHILADELPHIA EAGLES at Baltimore Colts SAN DIEGO CHARGERS at Houston Oilers ST. LOUIS CARDINALS at Pittsburgh Steelers at Ittsburgh Steelers at Ittsburgh Steelers at Houston Oilers ST. LOUIS CARDINALS at Pittsburgh Steelers at Ittsburgh Steelers at Washington Redskins CLEVELAND BROWNS	L 12-28 L 0-21 L 3-10 L 0-5 L 3-10 L 0-5 L	41,107 54,729 48,699 47,754 50,532 43,639 51,374 47,578 43,245 25,336 47,471 46,985 E HOMER ATT. 74,788 43,504 41,805 45,615 63,179 40,041 52,381 75,119 42,036 37,740 40,782 49,829 25,103 46,521 52,882 42,183	Candlestick Park Orange Bowl/Monday night Riverfront Stadium Riverfront Stadium Riverfront Stadium Riverfront Stadium Riverfront Stadium Riverfront Stadium Riverfront Stadium Riverfront Stadium Riverfront Stadium Riverfront Stadium Los Angeles Coliseum/Monday night Riverfront Stadium Regular-season home att.: 355,451 4TH IN AFC CENTRAL RICE STADIUM/NOTES Mile High Stadium Riverfront Stadium	DATE Sept. 12 Sept. 19 Sept. 27 Oct. 3 Oct. 10 Oct. 17 Oct. 24 Oct. 31 Nov. 7 Nov. 14 Nov. 21 Nov. 28 Dec. 5 Dec. 12 Dec. 20 Dec. 26 Jan. 2 REGULA Jan. 9 T-9-0 (DATE Sept. 4 Sept. 11 Sept. 15 Sept. 25 Oct. 2 Oct. 10 Oct. 16	DPONENT HOUSTON OILERS	AD C W-L L L L L L L L L L L L L L L L L L L	OACH: F 27-6 20-2	ORREST (ATT. 52,268 53,973 EGINS, SE	UPER BOWL TOURNAMENT QUALIFIER) SREGG STADIUM/NOTES Riverfront Stadium Three Rivers Stadium/*OT PT. 20 — Monday night/game canceled due to players' strike Game rescheduled due to players' strike Game rescheduled due to players' strike Riverfront Stadium Memorial Stadium Riverfront Stadium S.D. Jack Murphy Stadium/Monday night Riverfront Stadium Astrodome/rescheduled from Nov. 14 Regular-season home att.: 215,233 TOURNAMENT) Riverfront Stadium
Oct. 1 Oct. 9 Oct. 15 Oct. 22 Oct. 22 Oct. 29 Nov. 5 Nov. 13 Nov. 19 Nov. 26 Dec. 3 Dec. 17 REGULA 4-12-0 DATE Sept. 2 Sept. 30 Oct. 7 Oct. 14 Oct. 28 Nov. 4 Nov. 11 Nov. 18 Nov. 25 Dec. 2 Dec. 9 Dec. 16	at San Francisco 49ers at Miami Dolphins NEW ENGLAND PATRIOTS at Buffalo Bills HOUSTON OILERS at San Diego Chargers. OAKLAND RAIDERS at Pittsburgh Steelers at Houston Oilers ATLANTA FALCONS at LA. Rams CLEVELAND BROWNS R-SEASON TOTALS 4-12 (4-4 HOME, 0-8 ROAD) HEAI OPPONENT WAT Denver Broncos at Buffalo Bills NEW ENGLAND PATRIOTS HOUSTON OILERS at Dallas Cowboys KANSAS CITY CHIEFS PITTSBURGH STEELERS at Cleveland Browns PHILADELPHIA EAGLES at Baltimore Colts SAN DIEGO CHARGERS at Houston Oilers ST. LOUIS CARDINALS at Pittsburgh Steelers at Ittsburgh Steelers at Ittsburgh Steelers at Houston Oilers ST. LOUIS CARDINALS at Pittsburgh Steelers at Ittsburgh Steelers at Washington Redskins CLEVELAND BROWNS	L 12-28 L 0-21 L 3-10 L 0-5 L 3-10 L 0-5 L	41,107 54,729 48,699 47,754 50,532 43,639 51,374 47,578 43,245 25,336 47,471 46,985 E HOMER ATT. 74,788 43,504 41,805 45,615 63,179 40,041 52,381 75,119 42,036 37,740 40,782 49,829 25,103 46,521 52,882 42,183	Candlestick Park Orange Bowl/Monday night Riverfront Stadium Riverfront Stadium Riverfront Stadium Riverfront Stadium Riverfront Stadium Riverfront Stadium Riverfront Stadium Riverfront Stadium Riverfront Stadium Riverfront Stadium Los Angeles Coliseum/Monday night Riverfront Stadium Regular-season home att.: 355,451 4TH IN AFC CENTRAL RICE STADIUM/NOTES Mile High Stadium Riverfront Stadium	DATE Sept. 12 Sept. 27 Oct. 3 Oct. 10 Oct. 17 Oct. 24 Oct. 31 Nov. 7 Nov. 14 Nov. 21 Nov. 28 Dec. 5 Dec. 12 Dec. 20 Dec. 26 Jan. 2 REGULA Jan. 9 DATE Sept. 45 Sept. 25 Oct. 2 Oct. 10 Oct. 16 Oct. 12	HE OPPONENT HOUSTON OILERS. at Pittsburgh Steelers	AD C W-L L L L L L L L L L L L L L L L L L L	OACH: FF 27-6 27-6 20-26 STRIKE BE 27-6 20-26 STRIKE BE 18-14 31-17 23-10 34-50 24-10 34-50 23-27 232-177 YOFF (SUPI) 17-44 19:8 OACH: F SCORE 10-20 6-10 7-17 23-17 31-34 14-24 17-24 28-21	ORREST (ATT. 52,268 53,973 EGINS, SE	UPER BOWL TOURNAMENT QUALIFIER) SREGG STADIUM/NOTES Riverfront Stadium Three Rivers Stadium/*OT PT. 20 — Monday night/game canceled due to players' strike Game rescheduled due to players' strike Game rescheduled due to players' strike Game rescheduled from Powers' strike Tourner Stadium Riverfront Stadium S.D. Jack Murphy Stadium/Monday night Riverfront Stadium S.D. Jack Murphy Stadium/Monday night Riverfront Stadium S.D. Jack Murphy Stadium/Monday night Riverfront Stadium S.D. Jack Murphy Stadium/Monday night Riverfront Stadium
Oct. 1 Oct. 9 Oct. 15 Oct. 22 Oct. 22 Oct. 29 Nov. 5 Nov. 13 Nov. 19 Nov. 26 Dec. 3 Dec. 17 REGULA 4-12-0 DATE Sept. 2 Sept. 30 Oct. 7 Oct. 14 Oct. 28 Nov. 4 Nov. 11 Nov. 18 Nov. 25 Dec. 2 Dec. 9 Dec. 16	at San Francisco 49ers at Miami Dolphins NEW ENGLAND PATRIOTS at Buffalo Bills HOUSTON OILERS at San Diego Chargers. OAKLAND RAIDERS at Pittsburgh Steelers at Houston Oilers ATLANTA FALCONS at LA. Rams CLEVELAND BROWNS R-SEASON TOTALS 4-12 (4-4 HOME, 0-8 ROAD) HEAI OPPONENT WAT Denver Broncos at Buffalo Bills NEW ENGLAND PATRIOTS HOUSTON OILERS at Dallas Cowboys KANSAS CITY CHIEFS PITTSBURGH STEELERS at Cleveland Browns PHILADELPHIA EAGLES at Baltimore Colts SAN DIEGO CHARGERS at Houston Oilers ST. LOUIS CARDINALS at Pittsburgh Steelers at Ittsburgh Steelers at Ittsburgh Steelers at Houston Oilers ST. LOUIS CARDINALS at Pittsburgh Steelers at Ittsburgh Steelers at Washington Redskins CLEVELAND BROWNS	L 12-28 L 0-21 L 3-10 L 0-5 L 3-10 L 0-5 L	41,107 54,729 48,699 47,754 50,532 43,639 51,374 47,578 43,245 25,336 47,471 46,985 E HOMER ATT. 74,788 43,504 41,805 45,615 63,179 40,041 52,381 75,119 42,036 37,740 40,782 49,829 25,103 46,521 52,882 42,183	Candlestick Park Orange Bowl/Monday night Riverfront Stadium Riverfront Stadium Riverfront Stadium Riverfront Stadium Riverfront Stadium Riverfront Stadium Riverfront Stadium Riverfront Stadium Riverfront Stadium Riverfront Stadium Los Angeles Coliseum/Monday night Riverfront Stadium Regular-season home att.: 355,451 4TH IN AFC CENTRAL RICE STADIUM/NOTES Mile High Stadium Riverfront Stadium	DATE Sept. 12 Sept. 19 Sept. 27 Oct. 3 Oct. 10 Oct. 17 Oct. 24 Oct. 31 Nov. 7 Nov. 14 Nov. 21 Nov. 28 Dec. 5 Dec. 12 Dec. 20 Dec. 26 Jan. 2 REGULA Jan. 9 T-9-0 (DATE Sept. 4 Sept. 11 Sept. 15 Sept. 25 Oct. 2 Oct. 10 Oct. 16	DPONENT HOUSTON OILERS		OACH: F SCORE 27-6 20-26 20-26 STRIKE BB 18-14 18-14 19-18 18-14 19-18 18-14 19-18 18-14 19-18 18-14 19-18 18-14 19-18 18-14 19-18 18-14 19-18 18-14 19-18 18-14 19-18 18-14 19-18 18-14 19-18 18-14 19-18 18-14 19-18 18-18 1	ORREST (ATT. 52,268 53,973 EGINS, SE	UPER BOWL TOURNAMENT QUALIFIER) SREGG STADIUM/NOTES Riverfront Stadium Three Rivers Stadium/*OT PT. 20 — Monday night/game canceled due to players' strike Game rescheduled due to players' strike Game rescheduled due to players' strike Riverfront Stadium Memorial Stadium Riverfront Stadium S.D. Jack Murphy Stadium/Monday night Riverfront Stadium Astrodome/rescheduled from Nov. 14 Regular-season home att.: 215,233 TOURNAMENT) Riverfront Stadium
Oct. 1 Oct. 9 Oct. 15 Oct. 22 Oct. 22 Oct. 29 Nov. 5 Nov. 13 Nov. 19 Nov. 26 Dec. 3 Dec. 17 REGULA 4-12-0 DATE Sept. 2 Sept. 30 Oct. 7 Oct. 14 Oct. 28 Nov. 4 Nov. 11 Nov. 18 Nov. 25 Dec. 2 Dec. 9 Dec. 16	at San Francisco 49ers at Miami Dolphins NEW ENGLAND PATRIOTS at Buffalo Bills HOUSTON OILERS at San Diego Chargers. OAKLAND RAIDERS at Pittsburgh Steelers at Houston Oilers ATLANTA FALCONS at LA. Rams CLEVELAND BROWNS R-SEASON TOTALS 4-12 (4-4 HOME, 0-8 ROAD) HEAI OPPONENT WAT Denver Broncos at Buffalo Bills NEW ENGLAND PATRIOTS HOUSTON OILERS at Dallas Cowboys KANSAS CITY CHIEFS PITTSBURGH STEELERS at Cleveland Browns PHILADELPHIA EAGLES at Baltimore Colts SAN DIEGO CHARGERS at Houston Oilers ST. LOUIS CARDINALS at Pittsburgh Steelers at Ittsburgh Steelers at Huston Oilers ST. LOUIS CARDINALS at Pittsburgh Steelers at Ittsburgh Steelers at Huston Oilers ST. LOUIS CARDINALS at Pittsburgh Steelers at Huston Oilers ST. LOUIS CARDINALS at Pittsburgh Steelers at Washington Redskins CLEVELAND BROWNS	L 12-28 L 0-21 L 3-10 L 0-5 L 3-10 L 0-5 L	41,107 54,729 48,699 47,754 50,532 43,639 51,374 47,578 43,245 25,336 47,471 46,985 E HOMER ATT. 74,788 43,504 41,805 45,615 63,179 40,041 52,381 75,119 42,036 37,740 40,782 49,829 25,103 46,521 52,882 42,183	Candlestick Park Orange Bowl/Monday night Riverfront Stadium Riverfront Stadium Riverfront Stadium Riverfront Stadium Riverfront Stadium Riverfront Stadium Riverfront Stadium Riverfront Stadium Riverfront Stadium Riverfront Stadium Los Angeles Coliseum/Monday night Riverfront Stadium Regular-season home att.: 355,451 4TH IN AFC CENTRAL RICE STADIUM/NOTES Mile High Stadium Riverfront Stadium	DATE Sept. 12 Sept. 19 Sept. 27 Oct. 3 Oct. 10 Oct. 17 Oct. 24 Oct. 31 Nov. 7 Nov. 14 Nov. 21 Nov. 28 Dec. 5 Dec. 12 Dec. 20 Dec. 26 Jan. 2 REGULA Jan. 9 T-9-0 (DATE Sept. 45 Sept. 15 Sept. 25 Oct. 2 Oct. 10 Oct. 16 Oct. 23 Oct. 30 Nov. 6 Nov. 13	HE OPPONENT HOUSTON OILERS. at Pittsburgh Steelers	AD C W-L L L L L L L L L L L L L L L L L L L L	OACH: FF 23-20-26 27-6-20-26 27-6-20-26 27-7-20-26 27-7-20-26 28-21	ORREST (ATT. 52,268 53,973 EGINS, SE	UPER BOWL TOURNAMENT QUALIFIER) SREGG STADIUM/NOTES Riverfront Stadium Three Rivers Stadium/*OT PT. 20 — Monday night/game canceled due to players' strike Game rescheduled due to players' strike S, NOV. 17 — Veterans Stadium Riverfront Stadium S.D. Jack Murphy Stadium/Monday night Riverfront Stadium S.D. Jack Murphy Stadium/Monday night Riverfront Stadium S.D. Jack Murphy Stadium/Monday night Riverfront Stadium S.D. Jack Murphy Stadium/Monday night Riverfront Stadium
Oct. 1 Oct. 9 Oct. 15 Oct. 22 Oct. 22 Oct. 29 Nov. 5 Nov. 13 Nov. 19 Nov. 26 Dec. 3 Dec. 17 REGULA 4-12-0 DATE Sept. 2 Sept. 30 Oct. 7 Oct. 14 Oct. 28 Nov. 4 Nov. 11 Nov. 18 Nov. 25 Dec. 2 Dec. 9 Dec. 16	at San Francisco 49ers at Miami Dolphins NEW ENGLAND PATRIOTS at Buffalo Bills HOUSTON OILERS at San Diego Chargers. OAKLAND RAIDERS at Pittsburgh Steelers at Houston Oilers ATLANTA FALCONS at LA. Rams CLEVELAND BROWNS R-SEASON TOTALS 4-12 (4-4 HOME, 0-8 ROAD) HEAI OPPONENT WAT Denver Broncos at Buffalo Bills NEW ENGLAND PATRIOTS HOUSTON OILERS at Dallas Cowboys KANSAS CITY CHIEFS PITTSBURGH STEELERS at Cleveland Browns PHILADELPHIA EAGLES at Baltimore Colts SAN DIEGO CHARGERS at Houston Oilers ST. LOUIS CARDINALS at Pittsburgh Steelers at Ittsburgh Steelers at Huston Oilers ST. LOUIS CARDINALS at Pittsburgh Steelers at Ittsburgh Steelers at Huston Oilers ST. LOUIS CARDINALS at Pittsburgh Steelers at Huston Oilers ST. LOUIS CARDINALS at Pittsburgh Steelers at Washington Redskins CLEVELAND BROWNS	L 12-28 L 0-21 L 3-10 L 0-5 L 3-10 L 0-5 L	41,107 54,729 48,699 47,754 50,532 43,639 51,374 47,578 43,245 25,336 47,471 46,985 E HOMER ATT. 74,788 43,504 41,805 45,615 63,179 40,041 52,381 75,119 42,036 37,740 40,782 49,829 25,103 46,521 52,882 42,183	Candlestick Park Orange Bowl/Monday night Riverfront Stadium Riverfront Stadium Riverfront Stadium Riverfront Stadium Riverfront Stadium Riverfront Stadium Riverfront Stadium Riverfront Stadium Riverfront Stadium Riverfront Stadium Los Angeles Coliseum/Monday night Riverfront Stadium Regular-season home att.: 355,451 4TH IN AFC CENTRAL RICE STADIUM/NOTES Mile High Stadium Riverfront Stadium	DATE Sept. 12 Sept. 19 Sept. 27 Oct. 3 Oct. 10 Oct. 17 Oct. 24 Nov. 21 Nov. 21 Nov. 25 Dec. 12 Dec. 20 Dec. 26 Jan. 2 REGULA Jan. 9 7-9-0 (DATE Sept. 4 Sept. 11 Sept. 15 Sept. 25 Oct. 2 Oct. 10 Oct. 16 Oct. 23 Nov. 6 Nov. 13 Nov. 20	HE OPPONENT HOUSTON OILERS at Pittsburgh Steelers	AD C W-L L L L L L L L L L L L L L L L L L L	OACH: F SCORE 27-6 20-26 20-26 STRIKE BB 18-14 18-14 19-18 18-14 19-18 18-14 19-18 18-14 19-18 18-14 19-18 18-14 19-18 18-14 19-18 18-19 1	ORREST (ATT. 52,268 53,973 EGINS, SE AT 57 DAY 65,172 53,330 23,598 54,305 55,330 26,522 ER BOWL 57,560 3 ORREST (ATT. 50,968 48,104 56,086 74,305 50,047 753,349 39,706 44,711 46,375	UPER BOWL TOURNAMENT QUALIFIER) SREGG STADIUM/NOTES Riverfront Stadium Three Rivers Stadium/*OT PT. 20 — Monday night/game canceled due to players' strike Game canceled due to players' strike Same canceled due to players' strike Game canceled due to players' strike Game canceled due to players' strike Same canceled due to players' strike Game canceled due to players' strike Game canceled due to players' strike Same canceled due to players' strike Game canceled due to players' strike Game canceled due to players' strike Same canceled due to players' strike Game
Oct. 1 Oct. 9 Oct. 15 Oct. 22 Oct. 22 Oct. 29 Nov. 5 Nov. 13 Nov. 19 Nov. 26 Dec. 3 Dec. 17 REGULA 4-12-0 DATE Sept. 2 Sept. 30 Oct. 7 Oct. 14 Oct. 28 Nov. 4 Nov. 11 Nov. 18 Nov. 25 Dec. 2 Dec. 9 Dec. 16	at San Francisco 49ers at Miami Dolphins NEW ENGLAND PATRIOTS at Buffalo Bills HOUSTON OILERS at San Diego Chargers. OAKLAND RAIDERS at Pittsburgh Steelers at Houston Oilers ATLANTA FALCONS at LA. Rams CLEVELAND BROWNS R-SEASON TOTALS 4-12 (4-4 HOME, 0-8 ROAD) HEAI OPPONENT WAT Denver Broncos at Buffalo Bills NEW ENGLAND PATRIOTS HOUSTON OILERS at Dallas Cowboys KANSAS CITY CHIEFS PITTSBURGH STEELERS at Cleveland Browns PHILADELPHIA EAGLES at Baltimore Colts SAN DIEGO CHARGERS at Houston Oilers ST. LOUIS CARDINALS at Pittsburgh Steelers at Ittsburgh Steelers at Huston Oilers ST. LOUIS CARDINALS at Pittsburgh Steelers at Ittsburgh Steelers at Huston Oilers ST. LOUIS CARDINALS at Pittsburgh Steelers at Huston Oilers ST. LOUIS CARDINALS at Pittsburgh Steelers at Washington Redskins CLEVELAND BROWNS	L 12-28 L 0-21 L 3-10 L 0-5 L 3-10 L 0-5 L	41,107 54,729 48,699 47,754 50,532 43,639 51,374 47,578 43,245 25,336 47,471 46,985 E HOMER ATT. 74,788 43,504 41,805 45,615 63,179 40,041 52,381 75,119 42,036 37,740 40,782 49,829 25,103 46,521 52,882 42,183	Candlestick Park Orange Bowl/Monday night Riverfront Stadium Riverfront Stadium Riverfront Stadium Riverfront Stadium Riverfront Stadium Riverfront Stadium Riverfront Stadium Riverfront Stadium Riverfront Stadium Riverfront Stadium Los Angeles Coliseum/Monday night Riverfront Stadium Regular-season home att.: 355,451 4TH IN AFC CENTRAL RICE STADIUM/NOTES Mile High Stadium Riverfront Stadium	DATE Sept. 12 Sept. 19 Sept. 27 Oct. 3 Oct. 10 Oct. 17 Oct. 24 Oct. 31 Nov. 7 Nov. 14 Nov. 21 Nov. 28 Dec. 5 Dec. 12 Dec. 20 Dec. 26 Jan. 2 REGULA Jan. 9 T-9-0 (DATE Sept. 4 Sept. 11 Sept. 15 Sept. 25 Oct. 2 Oct. 10 Oct. 16 Oct. 23 Oct. 30 Nov. 20 Nov. 6 Nov. 13 Nov. 20 Nov. 28	DPONENT HOUSTON OILERS. at Pittsburgh Steelers	AD C W-L L L W W W L L L W W W L L L L L L L	OACH: F 27-6 20-2	ORREST (ATT. 52,268 53,973 EGINS, SE	UPER BOWL TOURNAMENT QUALIFIER) SREGG STADIUM/NOTES Riverfront Stadium Three Rivers Stadium/*OT PT. 20 — Monday night/game canceled due to players' strike Game rescheduled due to players' strike Game rescheduled form Nov. 17 Veterans Stadium Riverfront Stadium Riverfront Stadium S.D. Jack Murphy Stadium/Monday night Riverfront Stadium Astrodome/rescheduled from Nov. 14 Regular-season home att.: 215,233 TOURNAMENT) Riverfront Stadium
Oct. 1 Oct. 9 Oct. 15 Oct. 22 Oct. 22 Oct. 29 Nov. 5 Nov. 13 Nov. 19 Nov. 26 Dec. 3 Dec. 17 REGULA 4-12-0 DATE Sept. 2 Sept. 30 Oct. 7 Oct. 14 Oct. 28 Nov. 4 Nov. 11 Nov. 18 Nov. 25 Dec. 2 Dec. 9 Dec. 16	at San Francisco 49ers at Miami Dolphins NEW ENGLAND PATRIOTS at Buffalo Bills HOUSTON OILERS at San Diego Chargers. OAKLAND RAIDERS at Pittsburgh Steelers at Houston Oilers ATLANTA FALCONS at LA. Rams CLEVELAND BROWNS R-SEASON TOTALS 4-12 (4-4 HOME, 0-8 ROAD) HEAI OPPONENT WAT Denver Broncos at Buffalo Bills NEW ENGLAND PATRIOTS HOUSTON OILERS at Dallas Cowboys KANSAS CITY CHIEFS PITTSBURGH STEELERS at Cleveland Browns PHILADELPHIA EAGLES at Baltimore Colts SAN DIEGO CHARGERS at Houston Oilers ST. LOUIS CARDINALS at Pittsburgh Steelers at Ittsburgh Steelers at Huston Oilers ST. LOUIS CARDINALS at Pittsburgh Steelers at Ittsburgh Steelers at Huston Oilers ST. LOUIS CARDINALS at Pittsburgh Steelers at Huston Oilers ST. LOUIS CARDINALS at Pittsburgh Steelers at Washington Redskins CLEVELAND BROWNS	L 12-28 L 0-21 L 3-10 L 0-5 L 3-10 L 0-5 L	41,107 54,729 48,699 47,754 50,532 43,639 51,374 47,578 43,245 25,336 47,471 46,985 E HOMER ATT. 74,788 43,504 41,805 45,615 63,179 40,041 52,381 75,119 42,036 37,740 40,782 49,829 25,103 46,521 52,882 42,183	Candlestick Park Orange Bowl/Monday night Riverfront Stadium Riverfront Stadium Riverfront Stadium Riverfront Stadium Riverfront Stadium Riverfront Stadium Riverfront Stadium Riverfront Stadium Riverfront Stadium Riverfront Stadium Los Angeles Coliseum/Monday night Riverfront Stadium Regular-season home att.: 355,451 4TH IN AFC CENTRAL RICE STADIUM/NOTES Mile High Stadium Riverfront Stadium	DATE Sept. 12 Sept. 19 Sept. 27 Oct. 3 Oct. 10 Oct. 17 Oct. 24 Oct. 31 Nov. 7 Nov. 14 Nov. 21 Dec. 20 Dec. 26 Jan. 2 REGULA Jan. 9 7-9-0 (DATE Sept. 4 Sept. 11 Sept. 15 Sept. 25 Oct. 2 Oct. 20 Nov. 28 Nov. 20 N	HE OPPONENT HOUSTON OILERS at Pittsburgh Steelers	AD C	OACH: F SCORE 27-6 20-26	ORREST (ATT. 52,268 53,973 EGINS, SE AT 57 DAY 65,172 53,330 23,598 54,305 51,296 55,330 26,522 ER BOWL 57,560 3 ORREST (ATT. 50,956 ATT. 50,956 ATT. 50,956 ATT. 50,956 ATT. 50,956 ATT. 50,956 ATT. 50,956 ATT. 50,956 ATT. 50,956 ATT. 50,956 ATT. 50,956 ATT. 50,956 ATT. 50,956 ATT. 50,956 50,933 48,104 44,114 46,375 74,560 55,832 55,832 45,728	UPER BOWL TOURNAMENT QUALIFIER) SREGG STADIUM/NOTES Riverfront Stadium Three Rivers Stadium/*OT PT. 20 — Monday night/game canceled due to players' strike Game canceled due to players' strike Same canceled due to players' strike Same canceled due to players' strike Game canceled due to players' strike S, NOV. 17 — Veterans Stadium Riverfront Stadium Riverfront Stadium S.D. Jack Murphy Stadium/Monday night Riverfront Stadium Astrodome/rescheduled from Nov. 14 Regular-season home att.: 215,233 TOURNAMENT) Riverfront Stadium
Oct. 1 Oct. 9 Oct. 15 Oct. 22 Oct. 22 Oct. 29 Nov. 5 Nov. 13 Nov. 19 Nov. 26 Dec. 3 Dec. 17 REGULA 4-12-0 DATE Sept. 2 Sept. 30 Oct. 7 Oct. 14 Oct. 28 Nov. 4 Nov. 11 Nov. 18 Nov. 25 Dec. 2 Dec. 9 Dec. 16	at San Francisco 49ers at Miami Dolphins NEW ENGLAND PATRIOTS at Buffalo Bills HOUSTON OILERS at San Diego Chargers. OAKLAND RAIDERS at Pittsburgh Steelers at Houston Oilers ATLANTA FALCONS at LA. Rams CLEVELAND BROWNS R-SEASON TOTALS 4-12 (4-4 HOME, 0-8 ROAD) HEAI OPPONENT WAT Denver Broncos at Buffalo Bills NEW ENGLAND PATRIOTS HOUSTON OILERS at Dallas Cowboys KANSAS CITY CHIEFS PITTSBURGH STEELERS at Cleveland Browns PHILADELPHIA EAGLES at Baltimore Colts SAN DIEGO CHARGERS at Houston Oilers ST. LOUIS CARDINALS at Pittsburgh Steelers at Ittsburgh Steelers at Huston Oilers ST. LOUIS CARDINALS at Pittsburgh Steelers at Ittsburgh Steelers at Huston Oilers ST. LOUIS CARDINALS at Pittsburgh Steelers at Huston Oilers ST. LOUIS CARDINALS at Pittsburgh Steelers at Washington Redskins CLEVELAND BROWNS	L 12-28 L 0-21 L 3-10 L 0-5 L 3-10 L 0-5 L	41,107 54,729 48,699 47,754 50,532 43,639 51,374 47,578 43,245 25,336 47,471 46,985 E HOMER ATT. 74,788 43,504 41,805 45,615 63,179 40,041 52,381 75,119 42,036 37,740 40,782 49,829 25,103 46,521 52,882 42,183	Candlestick Park Orange Bowl/Monday night Riverfront Stadium Riverfront Stadium Riverfront Stadium Riverfront Stadium Riverfront Stadium Riverfront Stadium Riverfront Stadium Riverfront Stadium Riverfront Stadium Riverfront Stadium Los Angeles Coliseum/Monday night Riverfront Stadium Regular-season home att.: 355,451 4TH IN AFC CENTRAL RICE STADIUM/NOTES Mile High Stadium Riverfront Stadium	DATE Sept. 12 Sept. 19 Sept. 27 Oct. 3 Oct. 10 Oct. 17 Oct. 24 Oct. 31 Nov. 7 Nov. 14 Nov. 21 Dec. 26 Dec. 26 Dec. 26 Jan. 2 REGULA Jan. 9 T-9-0 (DATE Sept. 4 Sept. 11 Sept. 15 Sept. 25 Oct. 2 Oct. 10 Oct. 16 Oct. 23 Oct. 30 Nov. 6 Nov. 13 Nov. 20 Nov. 28 Dec. 4 Dec. 4 Dec. 17	HE OPPONENT HOUSTON OILERS at Pittsburgh Steelers — PL/ at Cleveland Browns. MIAMI DOLPHINS at N.Y. Giants. DALLAS COWBOYS. PITTSBURGH STEELERS. WASHINGTON REDSKINS. at Houston Oilers. — PLAYER at Philadelphia Eagles LA. RAIDERS. at Baltimore Colts CLEVELAND BROWNS at San Diego Chargers SEATTLE SEAHAWKS. at Houston Oilers. R-SEASON TOTALS FIRST-ROUN N.Y. JETS. 4-4 HOME, 3-5 ROAD HE OPPONENT LA. RAIDERS. at Cleveland Browns. at Tampa Bay Buccaneers. BALTIMORE COLTS. PITTSBURGH STEELERS at Denver Broncos CLEVELAND BROWNS at San Signey Search	AD C W-L L L L L L L L L L L L L L L L L L L	OACH: F SCORE 27-6 20-26 20-26 STRIKE BB	ORREST (ATT. 52,268 53,973 EGINS, SE AT 57 DAY 65,172 53,330 23,598 54,305 51,296 55,330 26,522 ER BOWL 57,560 3 ORREST (ATT. 50,956 46,839 79,700 56,023 48,104 56,086 74,305 50,047 53,349 39,706 44,711 46,375 74,506 55,832	UPER BOWL TOURNAMENT QUALIFIER) SREGG STADIUM/NOTES Riverfront Stadium Three Rivers Stadium/*OT PT. 20 — Monday night/game canceled due to players' strike Game canceled due to players' strike Same rescheduled from players' strike Game rescheduled from Nov. 17 Veterans Stadium Riverfront Stadium S.D. Jack Murphy Stadium/Monday night Riverfront Stadium S.D. Jack Murphy Stadium/Monday night Riverfront Stadium S.D. Jack Murphy Stadium/Monday night Riverfront Stadium S.D. Jack Murphy Stadium/Monday night Riverfront Stadium Riverfr
Oct. 1 Oct. 9 Oct. 15 Oct. 22 Oct. 22 Oct. 29 Nov. 5 Nov. 13 Nov. 19 Nov. 26 Dec. 3 Dec. 17 REGULA 4-12-0 DATE Sept. 2 Sept. 30 Oct. 7 Oct. 14 Oct. 28 Nov. 4 Nov. 11 Nov. 18 Nov. 25 Dec. 2 Dec. 9 Dec. 16	at San Francisco 49ers at Miami Dolphins NEW ENGLAND PATRIOTS at Buffalo Bills HOUSTON OILERS at San Diego Chargers. OAKLAND RAIDERS at Pittsburgh Steelers at Houston Oilers ATLANTA FALCONS at LA. Rams CLEVELAND BROWNS R-SEASON TOTALS 4-12 (4-4 HOME, 0-8 ROAD) HEAI OPPONENT WAT Denver Broncos at Buffalo Bills NEW ENGLAND PATRIOTS HOUSTON OILERS at Dallas Cowboys KANSAS CITY CHIEFS PITTSBURGH STEELERS at Cleveland Browns PHILADELPHIA EAGLES at Baltimore Colts SAN DIEGO CHARGERS at Houston Oilers ST. LOUIS CARDINALS at Pittsburgh Steelers at Ittsburgh Steelers at Huston Oilers ST. LOUIS CARDINALS at Pittsburgh Steelers at Ittsburgh Steelers at Huston Oilers ST. LOUIS CARDINALS at Pittsburgh Steelers at Huston Oilers ST. LOUIS CARDINALS at Pittsburgh Steelers at Washington Redskins CLEVELAND BROWNS	L 12-28 L 0-21 L 3-10 L 0-5 L 3-10 L 0-5 L	41,107 54,729 48,699 47,754 50,532 43,639 51,374 47,578 43,245 25,336 47,471 46,985 E HOMER ATT. 74,788 43,504 41,805 45,615 63,179 40,041 52,381 75,119 42,036 37,740 40,782 49,829 25,103 46,521 52,882 42,183	Candlestick Park Orange Bowl/Monday night Riverfront Stadium Riverfront Stadium Riverfront Stadium Riverfront Stadium Riverfront Stadium Riverfront Stadium Riverfront Stadium Riverfront Stadium Riverfront Stadium Riverfront Stadium Los Angeles Coliseum/Monday night Riverfront Stadium Regular-season home att.: 355,451 4TH IN AFC CENTRAL RICE STADIUM/NOTES Mile High Stadium Riverfront Stadium	DATE Sept. 12 Sept. 19 Sept. 27 Oct. 3 Oct. 10 Oct. 17 Oct. 24 Oct. 31 Nov. 7 Nov. 14 Nov. 21 Dec. 26 Dec. 26 Dec. 26 Jan. 2 REGULA Jan. 9 T-9-0 (DATE Sept. 4 Sept. 11 Sept. 15 Sept. 25 Oct. 2 Oct. 10 Oct. 16 Oct. 23 Oct. 30 Nov. 6 Nov. 13 Nov. 20 Nov. 28 Dec. 4 Dec. 4 Dec. 17	HE OPPONENT HOUSTON OILERS at Pittsburgh Steelers	AD C	OACH: F SCORE 27-6 20-26 20-26 STRIKE BB	ORREST (ATT. 52,268 53,973 EGINS, SE AT 57 DAY 65,172 53,330 23,598 54,305 51,296 55,330 26,522 ER BOWL 57,560 3 ORREST (ATT. 50,956 ATT. 50,956 ATT. 50,956 ATT. 50,956 ATT. 50,956 ATT. 50,956 ATT. 50,956 ATT. 50,956 ATT. 50,956 ATT. 50,956 ATT. 50,956 ATT. 50,956 ATT. 50,956 ATT. 50,956 50,933 48,104 44,114 46,375 74,560 55,832 55,832 45,728	UPER BOWL TOURNAMENT QUALIFIER) SREGG STADIUM/NOTES Riverfront Stadium Three Rivers Stadium/*OT PT. 20 — Monday night/game canceled due to players' strike Game canceled due to players' strike Same canceled due to players' strike Same canceled due to players' strike Game canceled due to players' strike S, NOV. 17 — Veterans Stadium Riverfront Stadium Riverfront Stadium S.D. Jack Murphy Stadium/Monday night Riverfront Stadium Astrodome/rescheduled from Nov. 14 Regular-season home att.: 215,233 TOURNAMENT) Riverfront Stadium

	-					12-4-0	(8-0 HOME, 4-4 ROA	D)			1ST IN AFC CENTRAL
			1984	4					COACH:		
8-8-0 (5-3 HOME, 3-5 ROAD))			2ND IN AFC CENTRAL	DATE	OPPONENT		SCORE	ATT.	STADIUM/NOTES
	н	EAD	COACH:	SAM WY	CHE	Sept. 4	PHOENIX CARDINALS		21-14	50,404	Riverfront Stadium
DATE	OPPONENT	W-L	SCORE	ATT.	STADIUM/NOTES	Sept. 11 Sept. 18	at Philadelphia Eagles at Pittsburgh Steelers		28-24 17-12	66,459 56.647	Veterans Stadium Three Rivers Stadium
Sept. 2	at Denver Broncos			74,178	Mile High Stadium	Sept. 25	CLEVELAND BROWNS		24-17	54,943	Riverfront Stadium
Sept. 9	KANSAS CITY CHIEFS			47,111	Riverfront Stadium	Oct. 2	at L.A. Raiders		45-21	42,594	Los Angeles Coliseum
	at N.Y. Jets L.A. RAMS			64,193 45,406	Giants Stadium Riverfront Stadium	Oct. 9	N.Y. JETS		36-19	57,482	Riverfront Stadium
Oct. 1	at Pittsburgh Steelers			57,098	Three Rivers Stadium/Monday night	Oct. 16 Oct. 23	at New England Patriots HOUSTON OILERS		21-27 44-21	59,969 54,659	Foxboro Stadium Riverfront Stadium
Oct. 7	HOUSTON OILERS	W	13-3	43,637	Riverfront Stadium	Oct. 30	at Cleveland Browns		16-23	79,147	Cleveland Stadium
Oct. 14	at New England Patriots	L		48,154	Sullivan Stadium	Nov. 6	PITTSBURGH STEELERS		42-7	56,403	Riverfront Stadium
Oct. 21 Oct. 28	CLEVELAND BROWNSat Houston Oilers	VV	12-9 31-13	50,667 34,010	Riverfront Stadium Astrodome	Nov. 13	at Kansas City Chiefs		28-31	34,614	Arrowhead Stadium
Nov. 4	at San Francisco 49ers			58,324	Candlestick Park	Nov. 20 Nov. 27	at Dallas Cowboys BUFFALO BILLS		38-24 35-21	37,865 58,672	Texas Stadium Riverfront Stadium
Nov. 11	PITTSBURGH STEELERS		22-20	52,497	Riverfront Stadium	Dec. 4	SAN DIEGO CHARGERS	W	27-10		Riverfront Stadium
Nov. 18	SEATTLE SEAHAWKS			50,280	Riverfront Stadium	Dec. 11	at Houston Oilers	L	6-41	50,269	Astrodome
Nov. 25	ATLANTA FALCONS		35-14	44,678	Riverfront Stadium	Dec. 17	WASHINGTON REDSKINS	W	*20-17	52,157	Riverfront Stadium/Sat. afternoon/*OT
Dec. 2 Dec. 9	at Cleveland Brownsat New Orleans Saints		*20-17 24-21	51,774 40,855	Cleveland Stadium/*OT Louisiana Superdome	REGULA	R-SEASON TOTALS	12-4-0	448-329	_	Regular-season home att.: 441,586
Dec. 16	BUFFALO BILLS	W	52-21	55,771					DIVISIONAL		
REGULA	R-SEASON TOTALS	8-8-0	339-339		Regular-season home att.: 390,047	Dec. 31	SEATTLE SEAHAWKS				Riverfront Stadium/Saturday afternoon
			198		ga.a coaca	Jan. 8	BUFFALO BILLS		C CHAMPI		Riverfront Stadium
700/	FAHOME ACROAD		190	•	OND IN ACC CENTRAL	ouri. o			L XXIII (AT		
7-9-0 (5-3 HOME, 2-6 ROAD)		004011	0.4.4.14.0	2ND IN AFC CENTRAL	Jan. 22	San Francisco 49ers				Joe Robbie Stadium/Sunday night
DATE			COACH:						1989	9	
DATE	OPPONENT		SCORE		STADIUM/NOTES	8-8-0 (5-3 HOME, 3-5 ROAD	,	100	•	4TH IN AFC CENTRAL
Sept. 8 Sept. 15	SEATTLE SEAHAWKSat St. Louis Cardinals			51,625 46,321	Riverfront Stadium Busch Stadium	0-0-0	·	-	COACH:	SAM WAS	
	SAN DIEGO CHARGERS			52.270	Riverfront Stadium	DATE	OPPONENT		SCORE		STADIUM/NOTES
	at Pittsburgh Steelers			59,541	Three Rivers Stadium/Monday night				14-17	ATT.	
Oct. 6	N.Y. JETS			51,785	Riverfront Stadium		at Chicago Bears PITTSBURGH STEELERS		41-10	64,730 53,885	Soldier Field Riverfront Stadium
Oct. 13	N.Y. GIANTSat Houston Oilers				Riverfront Stadium		CLEVELAND BROWNS		21-14	55,996	Riverfront Stadium/Monday night
Oct. 20 Oct. 27	PITTSBURGH STEELERS			35,590 55,421	Astrodome Riverfront Stadium	Oct. 1	at Kansas City Chiefs	W	21-17	61,165	Arrowhead Stadium
Nov. 3	at Buffalo Bills		23-17	25,640	Rich Stadium	Oct. 8	at Pittsburgh Steelers		26-16	52,785	Three Rivers Stadium
Nov. 10	CLEVELAND BROWNS	W		57,293	Riverfront Stadium	Oct. 15 Oct. 22	MIAMI DOLPHINSINDIANAPOLIS COLTS		13-20 12-23	58,184 57.642	Riverfront Stadium Riverfront Stadium
Nov. 17	at L.A. Raiders			52,501	Los Angeles Coliseum	Oct. 29	TAMPA BAY BUCCANEERS	W	56-23	57,225	Riverfront Stadium
Nov. 24 Dec. 1	at Cleveland Browns HOUSTON OILERS			74,439 46,140	Cleveland Stadium Riverfront Stadium	Nov. 5	at L.A. Raiders	L	7-28	51,080	Los Angeles Coliseum
Dec. 8	DALLAS COWBOYS		50-24	56,936	Riverfront Stadium	Nov. 13	at Houston Oilers		24-26	60,694	Astrodome/Monday night
Dec. 15	at Washington Redskins		24-27	50,544	RFK Stadium	Nov. 19 Nov. 26	DETROIT LIONSat Buffalo Bills		42-7 7-24	55,720 80,074	Riverfront Stadium Rich Stadium
Dec. 22	at New England Patriots			57,953	Sullivan Stadium	Dec. 3	at Cleveland Browns		21-0	76,236	Cleveland Stadium
REGULA	R-SEASON TOTALS	7-9-0	441-437	_	Regular-season home att.: 424,582	Dec. 10	SEATTLE SEAHAWKS		17-24	54,744	Riverfront Stadium
			1980	6		Dec. 17	HOUSTON OILERS		61-7	47,510	Riverfront Stadium
10-6-0	(6-2 HOME, 4-4 ROAI	D)			2ND IN AFC CENTRAL		at Minnesota Vikings		21-29	58,829	Metrodome/Monday night
			COACH:	SAM WY		REGULA	R-SEASON TOTALS	8-8-0	404-285	_	Regular-season home att.: 440,906
DATE	OPPONENT								1990	0	
DATE Sept 7	OPPONENT at Kansas City Chiefs	W-L	SCORE	ATT.	STADIUM/NOTES	9-7-0 (5-3 HOME, 4-4 ROAD)	199	0	1ST IN AFC CENTRAL
Sept. 7 Sept. 14	at Kansas City Chiefs BUFFALO BILLS	W-L L	14-24 *36-33		STADIUM/NOTES Arrowhead Stadium Riverfront Stadium/*OT	9-7-0 (·	-	1990 COACH:		
Sept. 7 Sept. 14 Sept. 18	at Kansas City Chiefs BUFFALO BILLS at Cleveland Browns	W-L W	14-24 *36-33 30-13	ATT. 43,430 52,714 78,779	STADIUM/NOTES Arrowhead Stadium Riverfront Stadium/*OT Cleveland Stadium/Thursday night	9-7-0 (·	IEAD (
Sept. 7 Sept. 14 Sept. 18 Sept. 28	at Kansas City Chiefs	W-L W W	14-24 *36-33 30-13 7-44	ATT. 43,430 52,714 78,779 55,146	STADIUM/NOTES Arrowhead Stadium Riverfront Stadium/*OT Cleveland Stadium/Thursday night Riverfront Stadium		OPPONENT	HEAD (COACH:	SAM WY	CHE
Sept. 7 Sept. 14 Sept. 18 Sept. 28 Oct. 5	at Kansas City Chiefs	W-L W W W	14-24 *36-33 30-13 7-44 34-28	43,430 52,714 78,779 55,146 51,230	STADIUM/NOTES Arrowhead Stadium Riverfront Stadium/*OT Cleveland Stadium/Inursday night Riverfront Stadium Milwaukee County Stadium	DATE Sept. 9 Sept. 16	OPPONENT N.Y. JETSat San Diego Chargers	W -L W	COACH: SCORE 25-20 21-16	SAM WY ATT. 56,467 48,098	CHE STADIUM/NOTES Riverfront Stadium San Diego Jack Murphy Stadium
Sept. 7 Sept. 14 Sept. 18 Sept. 28	at Kansas City Chiefs	W-L W W L W	14-24 *36-33 30-13 7-44 34-28 24-22	ATT. 43,430 52,714 78,779 55,146	STADIUM/NOTES Arrowhead Stadium Riverfront Stadium/*OT Cleveland Stadium/Thursday night Riverfront Stadium	DATE Sept. 9 Sept. 16 Sept. 23	OPPONENT N.Y. JETSat San Diego Chargers NEW ENGLAND PATRIOTS	W-L W W	COACH: SCORE 25-20 21-16 41-7	SAM WY ATT. 56,467 48,098 56,470	CHE STADIUM/NOTES Riverfront Stadium San Diego Jack Murphy Stadium Riverfront Stadium
Sept. 7 Sept. 14 Sept. 18 Sept. 28 Oct. 5 Oct. 13 Oct. 19 Oct. 26	at Kansas City Chiefs	W-L W W W W W	14-24 *36-33 30-13 7-44 34-28 24-22 31-28 9-30	43,430 52,714 78,779 55,146 51,230 54,283 53,844 50,815	Arrowhead Stadium Riverfront Stadium/*OT Cleveland Stadium/Thursday night Riverfront Stadium/Thursday night Riverfront Stadium Milwaukee County Stadium Riverfront Stadium/Monday night Riverfront Stadium Three Rivers Stadium	DATE Sept. 9 Sept. 16 Sept. 23 Oct. 1	OPPONENT N.Y. JETS	W-L W W W	COACH: SCORE 25-20 21-16 41-7 16-31	SAM WY ATT. 56,467 48,098 56,470 60,135	CHE STADIUM/NOTES Riverfront Stadium San Diego Jack Murphy Stadium Riverfront Stadium Kingdome/Monday night
Sept. 7 Sept. 14 Sept. 18 Sept. 28 Oct. 5 Oct. 13 Oct. 19 Oct. 26 Nov. 2	at Kansas City Chiefs	W-L W W W W W	14-24 *36-33 30-13 7-44 34-28 24-22 31-28 9-30 24-17	43,430 52,714 78,779 55,146 51,230 54,283 53,844 50,815 52,423	Arrowhead Stadium Riverfront Stadium/*OT Cleveland Stadium/Thursday night Riverfront Stadium/Inursday night Riverfront Stadium Milwaukee County Stadium Riverfront Stadium/Monday night Riverfront Stadium Three Rivers Stadium Pontiac Silverdome	DATE Sept. 9 Sept. 16 Sept. 23	OPPONENT N.Y. JETS	W-L W W W	COACH: SCORE 25-20 21-16 41-7 16-31	SAM WY ATT. 56,467 48,098 56,470	CHE STADIUM/NOTES Riverfront Stadium San Diego Jack Murphy Stadium Riverfront Stadium
Sept. 7 Sept. 14 Sept. 18 Sept. 28 Oct. 5 Oct. 13 Oct. 19 Oct. 26 Nov. 2 Nov. 9	at Kansas City Chiefs	W-LWWWWWWWWWWWWW	*36-33 30-13 7-44 34-28 24-22 31-28 9-30 24-17 28-32	43,430 52,714 78,779 55,146 51,230 54,283 53,844 50,815 52,423 32,130	Arrowhead Stadium Riverfront Stadium/*OT Cleveland Stadium/Thursday night Riverfront Stadium/Thursday night Riverfront Stadium Milwaukee County Stadium Riverfront Stadium/Monday night Riverfront Stadium Three Rivers Stadium Pontiac Silverdome Astrodome	DATE Sept. 9 Sept. 16 Sept. 23 Oct. 1 Oct. 7	OPPONENT N.Y. JETS	W-L W W V L	COACH: SCORE 25-20 21-16 41-7 16-31 *34-31	SAM WY ATT. 56,467 48,098 56,470 60,135 62,619 53,501 78,567	CHE STADIUM/NOTES Riverfront Stadium San Diego Jack Murphy Stadium Riverfront Stadium Kingdome/Monday night Anaheim Stadium/*OT Astrodome Cleveland Stadium/Monday night
Sept. 7 Sept. 14 Sept. 18 Sept. 28 Oct. 5 Oct. 13 Oct. 19 Oct. 26 Nov. 2 Nov. 9 Nov. 16	at Kansas City Chiefs	W-LWWWWWWWWWW	*36-33 30-13 7-44 34-28 24-22 31-28 9-30 24-17 28-32	ATT. 43,430 52,714 78,779 55,146 51,230 54,283 53,844 50,815 52,423 32,130 54,410	Arrowhead Stadium Riverfront Stadium/*OT Cleveland Stadium/Thursday night Riverfront Stadium/Thursday night Riverfront Stadium Milwaukee County Stadium Riverfront Stadium/Monday night Riverfront Stadium Three Rivers Stadium Pontiac Silverdome Astrodome Riverfront Stadium	DATE Sept. 9 Sept. 16 Sept. 23 Oct. 1 Oct. 7 Oct. 14 Oct. 22 Oct. 28	OPPONENT N.Y. JETS at San Diego Chargers NEW ENGLAND PATRIOTS at Seattle Seahawks at L.A. Rams at Houston Oilers	W-L W W W L W	COACH: SCORE 25-20 21-16 41-7 16-31 *34-31 17-48 34-13 17-38	56,467 48,098 56,470 60,135 62,619 53,501 78,567 53,214	CHE STADIUM/NOTES Riverfront Stadium San Diego Jack Murphy Stadium Riverfront Stadium Kingdome/Monday night Anaheim Stadium/"OT Astrodome Cleveland Stadium/Monday night Atlanta-Fulton County Stadium/Sun. night
Sept. 7 Sept. 14 Sept. 18 Sept. 28 Oct. 5 Oct. 13 Oct. 19 Oct. 26 Nov. 2 Nov. 9 Nov. 16 Nov. 23 Nov. 30	at Kansas City Chiefs	W-LWWWWWWWWWWW	14-24 *36-33 30-13 7-44 34-28 24-22 31-28 9-30 24-17 28-32 34-7 24-20 28-34	ATT. 43,430 52,714 78,779 55,146 51,230 54,283 53,844 50,815 52,423 32,130 54,410 53,003 58,705	Arrowhead Stadium Riverfront Stadium/*OT Cleveland Stadium/Thursday night Riverfront Stadium/Thursday night Riverfront Stadium Milwaukee County Stadium Riverfront Stadium/Monday night Riverfront Stadium Three Rivers Stadium Pontiac Silverdome Astrodome Riverfront Stadium Riverfront Stadium Riverfront Stadium Mile High Stadium Mile High Stadium	DATE Sept. 9 Sept. 16 Sept. 23 Oct. 1 Oct. 7 Oct. 14 Oct. 22 Oct. 28 Nov. 4	OPPONENT N.Y. JETS	W-L W W W L W	COACH: SCORE 25-20 21-16 41-7 16-31 *34-31 17-48 34-13	56,467 48,098 56,470 60,135 62,619 53,501 78,567 53,214	CHE STADIUM/NOTES Riverfront Stadium San Diego Jack Murphy Stadium Riverfront Stadium Kingdome/Monday night Anaheim Stadium/*OT Astrodome Cleveland Stadium/Monday night
Sept. 7 Sept. 14 Sept. 18 Sept. 28 Oct. 5 Oct. 13 Oct. 19 Oct. 26 Nov. 2 Nov. 9 Nov. 16 Nov. 23 Nov. 30 Dec. 7	at Kansas City Chiefs	W-LWWWWWWWWWWWW	14-24 *36-33 30-13 7-44 34-28 24-22 31-28 9-30 24-17 28-32 34-7 24-20 28-34 31-7	ATT. 43,430 52,714 78,779 55,146 51,230 54,283 53,844 50,815 52,423 32,130 54,410 53,003 58,705 60,633	Arrowhead Stadium Riverfront Stadium/*OT Cleveland Stadium/Thursday night Riverfront Stadium/Thursday night Riverfront Stadium Miwaukee County Stadium Riverfront Stadium/Monday night Riverfront Stadium Three Rivers Stadium Pontiac Silverdome Astrodome Riverfront Stadium Riverfront Stadium Riverfront Stadium Mile High Stadium Sullivan Stadium Sullivan Stadium	DATE Sept. 9 Sept. 16 Sept. 23 Oct. 1 Oct. 7 Oct. 14 Oct. 22 Oct. 28	OPPONENT N.Y. JETS at San Diego Chargers NEW ENGLAND PATRIOTS at Seattle Seahawks at L.A. Rams at Houston Oilers	W-LWWWW	COACH: SCORE 25-20 21-16 41-7 16-31 *34-31 17-48 34-13 17-38	56,467 48,098 56,470 60,135 62,619 53,501 78,567 53,214	CHE STADIUM/NOTES Riverfront Stadium San Diego Jack Murphy Stadium Riverfront Stadium Kingdome/Monday night Anaheim Stadium/"OT Astrodome Cleveland Stadium/Monday night Atlanta-Fulton County Stadium/Sun. night
Sept. 7 Sept. 14 Sept. 18 Sept. 28 Oct. 5 Oct. 13 Oct. 19 Oct. 26 Nov. 2 Nov. 9 Nov. 16 Nov. 23 Nov. 3 Dec. 7 Dec. 14	at Kansas City Chiefs	W-LWWWWWWWWWWWWWWWWWWWWWWWWW	\$CORE 14-24 *36-33 30-13 7-44 34-28 24-22 31-28 9-30 24-17 28-32 34-7 24-20 28-34 31-7 3-34	43,430 52,714 78,779 55,146 51,230 54,283 53,844 50,815 52,423 32,130 54,410 53,005 60,633 58,705 60,633 58,062	Arrowhead Stadium Riverfront Stadium/*OT Cleveland Stadium/Thursday night Riverfront Stadium/Thursday night Riverfront Stadium/Monday night Riverfront Stadium/Monday night Riverfront Stadium/Monday night Riverfront Stadium/Monday night Riverfront Stadium Pontiac Silverdome Astrodome Riverfront Stadium Riverfront Stadium Riverfront Stadium Riverfront Stadium Riverfront Stadium Riverfront Stadium Riverfront Stadium Riverfront Stadium Riverfront Stadium	DATE Sept. 9 Sept. 16 Sept. 23 Oct. 1 Oct. 7 Oct. 14 Oct. 22 Oct. 28 Nov. 4 Nov. 11 Nov. 18 Nov. 25	OPPONENT N.Y. JETS	W-L	COACH: SCORE 25-20 21-16 41-7 16-31 *34-31 17-48 34-13 17-38 7-21 27-3 20-34	SAM WY ATT. 56,467 48,098 56,470 60,135 62,619 53,501 78,567 53,214 60,067 60,064 60,051	CHE STADIUM/NOTES Riverfront Stadium San Diego Jack Murphy Stadium Riverfront Stadium Kingdome/Monday night Anaheim Stadium/*OT Astrodome Cleveland Stadium/Monday night Atlanta-Fulton County Stadium/Sun. night Riverfront Stadium Riverfront Stadium/Sunday night Riverfront Stadium/Sunday night Riverfront Stadium/Sunday night Riverfront Stadium/Sunday night Riverfront Stadium/Sunday night
Sept. 7 Sept. 14 Sept. 18 Sept. 28 Oct. 5 Oct. 13 Oct. 19 Oct. 26 Nov. 2 Nov. 9 Nov. 16 Nov. 23 Nov. 3 Dec. 7 Dec. 14 Dec. 21	at Kansas City Chiefs	W-LWWWWWWWWWWWWWWW	14-24 *36-33 30-13 7-44 34-28 24-22 31-28 9-30 24-17 28-32 34-7 24-20 28-34 31-7 3-34 52-21	43,430 52,714 78,779 55,146 51,230 54,283 53,844 50,815 52,423 32,130 54,410 53,003 58,705 60,633 58,062 51,619	Arrowhead Stadium Riverfront Stadium/*OT Cleveland Stadium/Thursday night Riverfront Stadium/Thursday night Riverfront Stadium Milwaukee County Stadium Riverfront Stadium/Monday night Riverfront Stadium Three Rivers Stadium Pontiac Silverdome Astrodome Riverfront Stadium Riverfront Stadium Mile High Stadium Sullivan Stadium Sullivan Stadium Riverfront Stadium Riverfront Stadium Riverfront Stadium Riverfront Stadium Riverfront Stadium Riverfront Stadium Riverfront Stadium	DATE Sept. 9 Sept. 16 Sept. 23 Oct. 1 Oct. 7 Oct. 14 Oct. 22 Oct. 28 Nov. 4 Nov. 11 Nov. 18 Nov. 25 Dec. 2	OPPONENT N.Y. JETS at San Diego Chargers NEW ENGLAND PATRIOTS at Seattle Seahawks at Houston Oilers	W-L	COACH: SCORE 25-20 21-16 41-7 16-31 *34-31 *17-48 34-13 17-38 7-21 27-3 20-34 16-12	58,467 48,098 56,470 60,135 62,619 53,501 78,567 53,214 60,067 60,064 60,051 58,200	CHE STADIUM/NOTES Riverfront Stadium San Diego Jack Murphy Stadium Riverfront Stadium Kingdome/Monday night Anaheim Stadium/*OT Astrodome Cleveland Stadium/Monday night Atlanta-Fulton County Stadium/Sun. night Riverfront Stadium Riverfront Stadium Three Rivers Stadium Three Rivers Stadium
Sept. 7 Sept. 14 Sept. 18 Sept. 28 Oct. 5 Oct. 13 Oct. 19 Oct. 26 Nov. 2 Nov. 9 Nov. 16 Nov. 23 Nov. 3 Dec. 7 Dec. 14 Dec. 21	at Kansas City Chiefs	W-LWWWWWWWWWWWWWWWWWWWWWWWWW	14-24 *36-33 30-13 7-44 34-28 24-22 31-28 9-30 24-17 28-32 34-7 24-20 28-34 31-7 3-34 52-21	43,430 52,714 78,779 55,146 51,230 54,283 53,844 50,815 52,423 32,130 54,410 53,003 58,705 60,633 58,062 51,619	Arrowhead Stadium Riverfront Stadium/*OT Cleveland Stadium/Thursday night Riverfront Stadium/Thursday night Riverfront Stadium/Monday night Riverfront Stadium/Monday night Riverfront Stadium/Monday night Riverfront Stadium Three Rivers Stadium Pontiac Silverdome Astrodome Riverfront Stadium Riverfront Stadium Mile High Stadium Sullivan Stadium Riverfront Stadium Riverfront Stadium Riverfront Stadium Riverfront Stadium Riverfront Stadium	DATE Sept. 9 Sept. 16 Sept. 23 Oct. 1 Oct. 7 Oct. 14 Oct. 22 Oct. 28 Nov. 4 Nov. 11 Nov. 18 Nov. 25 Dec. 2 Dec. 9	OPPONENT N.Y. JETS. at San Diego Chargers NEW ENGLAND PATRIOTS at Seattle Seahawks. at L.A. Rams. at Houston Oilers. at Cleveland Browns. at Atlanta Falcons. NEW ORLEANS SAINTS — BYE.— PITTSBURGH STEELERS INDIANAPOLIS COLTS at Pittsburgh Steelers SAN FRANCISCO 49ERS	W-L 	COACH: SCORE 25-20 21-16 41-7 16-31 *34-31 17-38 34-13 17-38 7-21 27-3 20-34 16-12 *17-20	SAM WY ATT. 56,467 48,098 56,470 60,135 53,501 78,567 53,214 60,067 60,064 60,051 58,200 60,084	CHE STADIUM/NOTES Riverfront Stadium San Diego Jack Murphy Stadium Riverfront Stadium Kingdome/Monday night Anaheim Stadium/*OT Astrodome Cleveland Stadium/Monday night Atlanta-Fulton County Stadium/Sun. night Riverfront Stadium Riverfront Stadium Three Rivers Stadium Riverfront Stadium Riverfront Stadium Riverfront Stadium Riverfront Stadium Riverfront Stadium Riverfront Stadium
Sept. 7 Sept. 14 Sept. 18 Sept. 28 Oct. 5 Oct. 13 Oct. 26 Nov. 2 Nov. 16 Nov. 23 Nov. 30 Dec. 7 Dec. 14 Dec. 21	at Kansas City Chiefs	W-L	14-24 *36-33 30-13 7-44 34-28 24-22 31-28 9-30 24-17 28-32 34-7 24-20 28-34 31-7 3-34 52-21	43,430 52,714 78,779 55,146 51,230 54,283 53,844 50,815 52,423 32,130 54,410 53,003 58,705 60,633 58,062 51,619	Arrowhead Stadium Riverfront Stadium/*OT Cleveland Stadium/Thursday night Riverfront Stadium/Thursday night Riverfront Stadium/Monday night Riverfront Stadium/Monday night Riverfront Stadium/Monday night Riverfront Stadium Pontiac Silverdome Astrodome Riverfront Stadium Riverfront Stadium Mile High Stadium Stadium Riverfront Stadium Riverfront Stadium Riverfront Stadium Riverfront Stadium Riverfront Stadium Riverfront Stadium Riverfront Stadium Riverfront Stadium Regular-season home att.: 433,081	DATE Sept. 9 Sept. 16 Sept. 23 Oct. 1 Oct. 7 Oct. 14 Oct. 22 Oct. 28 Nov. 4 Nov. 11 Nov. 18 Nov. 25 Dec. 2	OPPONENT N.Y. JETS at San Diego Chargers NEW ENGLAND PATRIOTS at Seattle Seahawks at Houston Oilers	W-L	COACH: SCORE 25-20 21-16 41-7 16-31 *34-31 *17-48 34-13 17-38 7-21 27-3 20-34 16-12	58,467 48,098 56,470 60,135 62,619 53,501 78,567 53,214 60,067 60,064 60,051 58,200	CHE STADIUM/NOTES Riverfront Stadium San Diego Jack Murphy Stadium Riverfront Stadium Kingdome/Monday night Anaheim Stadium/*OT Astrodome Cleveland Stadium/Monday night Atlanta-Fulton County Stadium/Sun. night Riverfront Stadium Riverfront Stadium Three Rivers Stadium Three Rivers Stadium
Sept. 7 Sept. 14 Sept. 18 Sept. 28 Oct. 5 Oct. 13 Oct. 26 Nov. 2 Nov. 16 Nov. 23 Nov. 30 Dec. 7 Dec. 14 Dec. 21	at Kansas City Chiefs	W-LWWWWWWWWWWWWWWWWWWW	14-24 *36-33 30-13 7-44 34-28 24-22 24-22 31-28 9-30 24-17 28-32 34-7 24-20 28-34 31-7 31-7 24-20 28-34 31-7 409-394	43,430 52,714 78,779 55,146 51,230 54,283 53,844 50,815 52,423 32,130 54,410 53,003 58,705 60,633 58,062 51,619	Arrowhead Stadium Riverfront Stadium/*OT Cleveland Stadium/*Thursday night Riverfront Stadium/Thursday night Riverfront Stadium Milwaukee County Stadium Milwaukee County Stadium Riverfront Stadium/Monday night Riverfront Stadium Pontiac Silverdome Astrodome Riverfront Stadium Riverfront Stadium Mile High Stadium Riverfront Stadium Riverfront Stadium Riverfront Stadium Riverfront Stadium Riverfront Stadium Riverfront Stadium Riverfront Stadium Regular-season home att.: 433,081	Sept. 9 Sept. 16 Sept. 23 Oct. 1 Oct. 7 Oct. 14 Oct. 22 Oct. 28 Nov. 4 Nov. 11 Nov. 18 Nov. 25 Dec. 9 Dec. 13 Dec. 23	OPPONENT N.Y. JETS at San Diego Chargers NEW ENGLAND PATRIOTS at Seattle Seahawks at LA. Rams at Houston Oilers at Cleveland Browns at Atlanta Falcons NEW ORLEANS SAINTS — BYE — PITTSBURGH STEELERS INDIANAPOLIS COLTS at Pittsburgh Steelers SAN FRANCISCO 49ERS at L.A. Raiders HOUSTON OILERS CLEVELAND BROWNS	W-L W-L W W W L W L W L W L W W W W W W	COACH: SCORE 25-20 21-16 41-7 16-31 *34-31 17-38 34-13 17-38 7-21 27-3 20-34 16-12 *17-20 7-24	56,467 48,098 56,470 60,135 62,619 53,501 78,567 53,214 60,067 60,064 60,051 58,200 60,084 54,132	CHE STADIUM/NOTES Riverfront Stadium San Diego Jack Murphy Stadium Riverfront Stadium Kingdome/Monday night Anaheim Stadium/*OT Astrodome Cleveland Stadium/Monday night Atlanta-Fulton County Stadium/Sun. night Riverfront Stadium Riverfront Stadium Three Rivers Stadium Riverfront Stadium Riverfront Stadium Riverfront Stadium County Stadium Riverfront Stadium Riverfront Stadium Riverfront Stadium Riverfront Stadium Riverfront Stadium Riverfront Stadium Riverfront Stadium
Sept. 7 Sept. 14 Sept. 18 Sept. 28 Oct. 5 Oct. 13 Oct. 19 Oct. 26 Nov. 9 Nov. 16 Nov. 23 Nov. 30 Dec. 7 Dec. 12 REGULAI	at Kansas City Chiefs	W-L	14-24 *36-33 30-13 7-44 34-28 24-22 31-28 9-30 24-17 28-32 34-7 24-20 28-34 31-7 24-20 409-394 198	43,430 52,714 78,779 55,146 51,230 54,283 33,844 50,815 52,423 32,130 54,410 53,003 58,705 60,633 58,705 60,633 58,062 51,619	Arrowhead Stadium Riverfront Stadium/*OT Cleveland Stadium/*Thursday night Riverfront Stadium/Thursday night Riverfront Stadium/Monday night Riverfront Stadium/Monday night Riverfront Stadium/Pontiac Silverdome Astrodome Riverfront Stadium Riverfront Stadium Mile High Stadium Riverfront Stadium Riverfront Stadium Riverfront Stadium Riverfront Stadium Riverfront Stadium Riverfront Stadium Riverfront Stadium Riverfront Stadium Riverfront Stadium Riverfront Stadium Riverfront Stadium Riverfront Stadium Regular-season home att.: 433,081	Sept. 9 Sept. 16 Sept. 23 Oct. 1 Oct. 7 Oct. 14 Oct. 22 Oct. 28 Nov. 4 Nov. 11 Nov. 18 Nov. 25 Dec. 9 Dec. 13 Dec. 23	OPPONENT N.Y. JETS at San Diego Chargers NEW ENGLAND PATRIOTS at Seattle Seahawks at L.A. Rams at Houston Oilers at Cleveland Browns at Atlanta Falcons NEW ORLEANS SAINTS BYE PITTSBURGH STEELERS INDIANAPOLIS COLTS at Pittsburgh Steelers SAN FRANCISCO 49ERS. at L.A. Raiders at L.A. Raiders HOUSTON OILERS	W-L	25-20 21-16 41-7 16-31 *34-31 17-38 34-13 17-38 7-21 27-3 20-34 16-12 *17-20 7-24 40-20 21-14	SAM WY ATT. 56,467 48,098 56,470 60,135 62,619 53,501 78,567 53,214 60,064 60,064 60,064 58,200 60,084 54,132 60,044 60,041	CHE STADIUM/NOTES Riverfront Stadium San Diego Jack Murphy Stadium Riverfront Stadium Kingdome/Monday night Anaheim Stadium/'OT Astrodome Cleveland Stadium/Monday night Atlanta-Fulton County Stadium/Sun. night Riverfront Stadium Riverfront Stadium Three Rivers Stadium Riverfront Stadium/'OT Los Angeles Coliseum Riverfront Stadium Regular-season home att.: 473,288
Sept. 7 Sept. 14 Sept. 18 Sept. 28 Oct. 5 Oct. 19 Oct. 26 Nov. 9 Nov. 16 Nov. 30 Dec. 7 Dec. 12 REGULAI	at Kansas City Chiefs	W-L	14-24 *36-33 30-13 7-44 34-28 24-22 31-28 9-30 24-17 24-87 24-87 24-80 28-34 31-7 3-34 52-21 409-394 1983 COACH: SCORE	ATT. 43,430 52,714 78,779 55,146 51,230 54,283 53,844 50,815 52,423 32,130 54,410 53,003 58,703 58,703 56,633 58,062 511,619 ASAM WY ATT.	Arrowhead Stadium Riverfront Stadium/"OT Cleveland Stadium/"Thursday night Riverfront Stadium/Inursday night Riverfront Stadium/Monday night Riverfront Stadium/Monday night Riverfront Stadium Pontiac Silverdome Astrodome Riverfront Stadium Riverfront Stadium Riverfront Stadium Riverfront Stadium Riverfront Stadium Riverfront Stadium Riverfront Stadium Riverfront Stadium Riverfront Stadium Riverfront Stadium Riverfront Stadium Riverfront Stadium Riverfront Stadium Riverfront Stadium Riverfront Stadium Riverfront Stadium Regular-season home att.: 433,081	DATE Sept. 9 Sept. 16 Sept. 23 Oct. 1 Oct. 7 Oct. 14 Oct. 22 Oct. 28 Nov. 4 Nov. 11 Nov. 18 Nov. 25 Dec. 2 Dec. 9 Dec. 16 Dec. 23 Dec. 30 REGULA	OPPONENT N.Y. JETS	W-L	25-20 21-16 41-7 16-31 *34-31 17-48 34-13 17-38 7-21 27-3 20-34 16-12 *17-20 7-24 40-20 21-14 360-352 VILLO CARD	SAM WY ATT. 56,467 48,098 56,470 60,135 62,619 53,501 78,567 53,214 60,064 60,064 60,051 58,200 60,084 60,044 60,041	CHE STADIUM/NOTES Riverfront Stadium San Diego Jack Murphy Stadium Riverfront Stadium Kingdome/Monday night Anaheim Stadium/*OT Astrodome Cleveland Stadium/Monday night Atlanta-Fulton County Stadium/Sun. night Riverfront Stadium Riverfront Stadium Riverfront Stadium Three Rivers Stadium Riverfront Stadium Riverfront Stadium Riverfront Stadium Riverfront Stadium Riverfront Stadium Riverfront Stadium Riverfront Stadium Riverfront Stadium Riverfront Stadium Riverfront Stadium Riverfront Stadium Riverfront Stadium Riverfront Stadium Riverfront Stadium Riverfront Stadium Regular-season home att.: 473,288 F
Sept. 7 Sept. 14 Sept. 18 Sept. 28 Oct. 5 Oct. 19 Oct. 26 Nov. 2 Nov. 9 Nov. 16 Nov. 23 Nov. 30 Dec. 7 Dec. 14 Dec. 21 REGULAI	at Kansas City Chiefs	W-L	\$\$ core 14-24 \$ 36-33 \$ 30-13 \$ 7-44 \$ 34-28 \$ 9-30 \$ 24-17 \$ 28-32 \$ 34-7 \$ 24-20 \$ 28-34 \$ 31-7 \$ 3-34 \$ 52-21 \$ 409-394 \$ \$ coach \$ \$ core \$ \$ core \$ \$ core \$ \$ 23-21 \$ \$ \$ core \$ \$ co	ATT. 43,430 52,714 78,779 55,146 51,230 54,283 53,844 50,815 52,423 32,130 54,410 53,003 58,705 60,633 58,062 51,619 — SAM WY ATT. 59,387	Arrowhead Stadium Riverfront Stadium/*OT Cleveland Stadium/Thursday night Riverfront Stadium/Thursday night Riverfront Stadium/Monday night Riverfront Stadium/Monday night Riverfront Stadium/Monday night Riverfront Stadium Three Rivers Stadium Pontiac Silverdome Astrodome Riverfront Stadium Riverfront Stadium Riverfront Stadium Riverfront Stadium Riverfront Stadium Riverfront Stadium Riverfront Stadium Riverfront Stadium Riverfront Stadium Riverfront Stadium Riverfront Stadium Rogular-season home att.: 433,081 ATH IN AFC CENTRAL CHE STADIUM/NOTES Hoosier Dome	Sept. 9 Sept. 16 Sept. 23 Oct. 1 Oct. 7 Oct. 14 Oct. 22 Oct. 28 Nov. 4 Nov. 11 Nov. 18 Nov. 25 Dec. 9 Dec. 13 Dec. 23	OPPONENT N.Y. JETS at San Diego Chargers NEW ENGLAND PATRIOTS at Seattle Seahawks at LA. Rams at Houston Oilers at Cleveland Browns at Atlanta Falcons NEW ORLEANS SAINTS — BYE — PITTSBURGH STEELERS INDIANAPOLIS COLTS at Pittsburgh Steelers SAN FRANCISCO 49ERS at L.A. Raiders HOUSTON OILERS CLEVELAND BROWNS	W-L	25-20 21-16 41-7 16-31 *34-31 17-48 34-13 17-38 7-21 27-3 20-34 16-12 *17-20 7-24 40-20 21-14 360-352 VILL D CARE 41-14	SAM WY ATT. 56,467 48,098 56,470 60,135 62,619 53,501 78,567 53,214 60,067 60,064 60,051 58,200 60,084 54,132 60,044 60,041 PLAYOF 60,012	CHE STADIUM/NOTES Riverfront Stadium San Diego Jack Murphy Stadium Riverfront Stadium Kingdome/Monday night Anaheim Stadium/*OT Astrodome Cleveland Stadium/Monday night Atlanta-Fulton County Stadium/Sun. night Riverfront Stadium/Sunday night Riverfront Stadium/Sunday night Riverfront Stadium/Sunday night Riverfront Stadium Three Rivers Stadium Riverfront Stadium/*OT Los Angeles Coliseum Riverfront Stadium Regular-season home att.: 473,288 F Riverfront Stadium
Sept. 7 Sept. 14 Sept. 18 Sept. 28 Oct. 5 Oct. 19 Oct. 26 Nov. 2 Nov. 9 Nov. 16 Nov. 23 Nov. 30 Dec. 7 Dec. 14 Dec. 21 REGULAI	at Kansas City Chiefs	W-L W W W W W W W W W W W W W W W W W W	14-24 *36-33 30-13 7-44 34-28 24-22 24-22 31-28 9-30 24-17 28-32 34-7 24-20 28-34 31-7 24-20 409-394 1933 COACH: SCORE 23-21 26-27	ATT. 43,430 52,714 78,779 55,146 51,230 54,283 53,844 50,815 52,423 32,130 54,410 53,003 58,705 60,633 58,062 51,619 ————————————————————————————————————	Arrowhead Stadium Riverfront Stadium/*OT Cleveland Stadium/*Thursday night Riverfront Stadium/Thursday night Riverfront Stadium/Monday night Riverfront Stadium/Monday night Riverfront Stadium/Monday night Riverfront Stadium Pontiac Silverdome Astrodome Riverfront Stadium Riverfront Stadium Mile High Stadium Stadium Riverfront Stadium Riverfront Stadium Riverfront Stadium Riverfront Stadium Riverfront Stadium Riverfront Stadium Riverfront Stadium Regular-season home att.: 433,081 4TH IN AFC CENTRAL CHE STADIUM/NOTES Hoosier Dome Riverfront Stadium	Sept. 9 Sept. 16 Sept. 23 Oct. 1 Oct. 7 Oct. 14 Oct. 22 Oct. 28 Nov. 4 Nov. 11 Nov. 18 Nov. 2 Dec. 2 Dec. 9 Dec. 16 Dec. 23 Dec. 30	OPPONENT N.Y. JETS at San Diego Chargers NEW ENGLAND PATRIOTS at Seattle Seahawks at LA. Rams at Houston Oilers at Cleveland Browns at Atlanta Falcons NEW ORLEANS SAINTS — BYE — PITTSBURGH STEELERS INDIANAPOLIS COLTS at Pittsburgh Steelers SAN FRANCISCO 49ERS at L.A. Raiders HOUSTON OILERS CLEVELAND BROWNS R-SEASON TOTALS HOUSTON OILERS	W-L W	25-20 21-16 41-7 16-31 34-31 17-48 34-13 17-38 7-21 27-3 20-34 16-12 *17-20 7-24 40-20 21-14 360-352 VILLD CARD 41-14 DIVISIONAL	SAM WY ATT. 56,467 48,098 56,470 60,135 62,619 53,501 78,567 53,214 60,064 60,051 58,200 60,084 54,132 — PLAYOF 60,012 PLAYOF	CHE STADIUM/NOTES Riverfront Stadium San Diego Jack Murphy Stadium Riverfront Stadium Kingdome/Monday night Anaheim Stadium/*OT Astrodome Cleveland Stadium/Monday night Atlanta-Fulton County Stadium/Sun. night Riverfront Stadium Riverfront Stadium Three Rivers Stadium Riverfront Stadium Riverfront Stadium Riverfront Stadium Riverfront Stadium Riverfront Stadium Riverfront Stadium Riverfront Stadium Riverfront Stadium Riverfront Stadium Riverfront Stadium Riverfront Stadium Riverfront Stadium Regular-season home att.: 473,288 F Riverfront Stadium F
Sept. 7 Sept. 14 Sept. 18 Sept. 28 Oct. 5 Oct. 19 Oct. 26 Nov. 2 Nov. 9 Nov. 16 Nov. 23 Nov. 30 Dec. 7 Dec. 14 Dec. 21 REGULAI	at Kansas City Chiefs	W-L W W W W W W L L W W L W W L W W L W W L W W L W W L W W L W W L W W L W W W	\$\$\text{SCORE}\$ 14-24 *36-33 30-13 7-44 34-28 9-30 24-17 28-32 34-7 24-20 28-34 31-7 3-34 52-21 409-394 193 \$\$\text{COACH:}\$ \$\$\text{SCORE}\$ 23-21 26-27 \$\$\text{STRIKE BE}\$	ATT. 43,430 52,714 78,779 55,146 51,230 54,283 53,844 50,815 52,423 32,130 54,410 53,003 58,705 60,633 58,062 51,619 SAM WY ATT. 59,387 53,498 GGINS, SE	Arrowhead Stadium Riverfront Stadium/*OT Cleveland Stadium/Thursday night Riverfront Stadium/Thursday night Riverfront Stadium/Thursday night Riverfront Stadium Milwaukee County Stadium Riverfront Stadium/Monday night Riverfront Stadium Pontiac Silverdome Astrodome Riverfront Stadium Riverfront Stadium Riverfront Stadium Riverfront Stadium Riverfront Stadium Riverfront Stadium Riverfront Stadium Riverfront Stadium Regular-season home att.: 433,081 4TH IN AFC CENTRAL CHE STADIUM/NOTES Hoosier Dome Riverfront Stadium PT. 22 — Game canceled due to players' strike	Sept. 9 Sept. 16 Sept. 23 Oct. 1 Oct. 7 Oct. 14 Oct. 22 Oct. 28 Nov. 4 Nov. 11 Nov. 18 Nov. 2 Dec. 2 Dec. 9 Dec. 16 Dec. 23 Dec. 30	OPPONENT N.Y. JETS	W-L W	25-20 21-16 41-7 16-31 134-31 17-48 34-13 17-38 7-21 27-34 20-34 16-12 17-20 7-24 40-20 21-14 360-352 VILLD CARD 41-14 DIVISIONAL	SAM WY ATT. 56,467 48,098 56,470 60,135 62,619 53,501 78,567 53,214 60,064 60,051 58,200 60,084 54,132 60,044 60,041 PLAYOF 60,012 PLAYOF 92,045	CHE STADIUM/NOTES Riverfront Stadium San Diego Jack Murphy Stadium Riverfront Stadium Kingdome/Monday night Anaheim Stadium/*OT Astrodome Cleveland Stadium/Monday night Atlanta-Fulton County Stadium/Sun. night Riverfront Stadium/Sunday night Riverfront Stadium/Sunday night Riverfront Stadium/Sunday night Riverfront Stadium Three Rivers Stadium Riverfront Stadium/*OT Los Angeles Coliseum Riverfront Stadium Regular-season home att.: 473,288 F Riverfront Stadium
Sept. 7 Sept. 14 Sept. 18 Sept. 18 Sept. 28 Oct. 5 Oct. 19 Oct. 26 Nov. 9 Nov. 16 Nov. 30 Dec. 7 Dec. 12 REGULAI	at Kansas City Chiefs	W-L W W W W W W L L W W L W W L W W L W W L W W L W W L W W L W W L W W L W W W	14-24 *36-33 30-13 7-44 34-28 24-22 24-22 31-28 9-30 24-17 28-32 34-7 24-20 28-34 31-7 24-20 409-394 1933 COACH: SCORE 23-21 26-27	ATT. 43,430 52,714 78,779 55,146 51,230 54,283 53,844 50,815 52,423 32,130 54,410 53,003 58,705 60,633 58,062 51,619 SAM WY ATT. 59,387 53,498 GGINS, SE	Arrowhead Stadium Riverfront Stadium/*OT Cleveland Stadium/*TOT Cleveland Stadium/*TOT Cleveland Stadium/*TOT Cleveland Stadium/*DT Riverfront Stadium/Monday night Riverfront Stadium/Monday night Riverfront Stadium/Monday night Riverfront Stadium Pontiac Silverdome Astrodome Riverfront Stadium Riverfront Stadium Mile High Stadium Stadium Riverfront Stadium Riverfront Stadium Riverfront Stadium Riverfront Stadium Riverfront Stadium Riverfront Stadium Regular-season home att.: 433,081 ### IN AFC CENTRAL CHE #### STADIUM/NOTES Hoosier Dome Riverfront Stadium PT. 22 — Game canceled due to players' strike Riverfront Stadium/strike replacement	Sept. 9 Sept. 16 Sept. 23 Oct. 1 Oct. 7 Oct. 14 Oct. 22 Oct. 28 Nov. 4 Nov. 11 Nov. 18 Nov. 25 Dec. 2 Dec. 9 Dec. 16 Dec. 23 Dec. 30 REGULA	OPPONENT N.Y. JETS at San Diego Chargers NEW ENGLAND PATRIOTS at Seattle Seahawks at La. Rams at Houston Oilers at Cleveland Browns at Atlanta Falcons NEW ORLEANS SAINTS — BYE — PITTSBURGH STEELERS INDIANAPOLIS COLTS at Pittsburgh Steelers SAN FRANCISCO 49ERS. at L.A. Raiders HOUSTON OILERS CLEVELAND BROWNS R-SEASON TOTALS HOUSTON OILERS HOUSTON OILERS at L.A. Raiders	W-L W-C W-C W-C W-C W-C W-C W-C	25-20 21-16 41-7 16-31 34-31 17-48 34-13 17-38 7-21 27-3 20-34 16-12 *17-20 7-24 40-20 21-14 360-352 VILLD CARD 41-14 DIVISIONAL	SAM WY ATT. 56,467 48,098 56,470 60,135 62,619 53,501 78,567 53,214 60,064 60,051 58,200 60,084 54,132 60,044 60,041 PLAYOF 60,012 PLAYOF 92,045	CHE STADIUM/NOTES Riverfront Stadium San Diego Jack Murphy Stadium Riverfront Stadium Kingdome/Monday night Anaheim Stadium/*OT Astrodome Cleveland Stadium/Monday night Atlanta-Fulton County Stadium/Sun. night Riverfront Stadium Riverfront Stadium Three Rivers Stadium Riverfront Stadium Three Rivers Stadium Riverfront Stadium Riverfront Stadium Riverfront Stadium Riverfront Stadium Riverfront Stadium Riverfront Stadium Riverfront Stadium Riverfront Stadium Riverfront Stadium Riverfront Stadium Riverfront Stadium Riverfront Stadium Regular-season home att.: 473,288 F Riverfront Stadium F Los Angeles Coliseum
Sept. 7 Sept. 14 Sept. 18 Sept. 18 Sept. 28 Oct. 5 Oct. 13 Oct. 19 Oct. 26 Nov. 9 Nov. 16 Nov. 30 Dec. 7 Dec. 12 REGULAI 2-11-0 DATE Sept. 13 Sept. 20 Sept. 27 Oct. 4	at Kansas City Chiefs	W-L W W L W W W W W W W W W W W W W U-C-C-C-C-C-C-C-C-C-C-C-C-C-C-C-C-C-C-C	14-24 *36-33 30-13 7-44 34-28 24-22 31-28 9-30 24-17 28-32 34-7 24-20 28-34 31-7 3-34 409-394 193 COACH: SCORE 23-21 26-27 STRIKE BE 9-10	ATT. 43,430 52,714 78,779 55,146 51,230 54,283 33,844 50,815 52,423 32,130 54,410 53,003 58,705 60,633 58,705 60,633 58,705 61,619 ASAM WY ATT. 59,387 53,498 GGINS, SE	Arrowhead Stadium Riverfront Stadium/*OT Cleveland Stadium/*Thursday night Riverfront Stadium/*Intursday night Riverfront Stadium/Monday night Riverfront Stadium/Monday night Riverfront Stadium Pontiac Silverdome Astrodome Riverfront Stadium Riverfront Stadium Riverfront Stadium Riverfront Stadium Riverfront Stadium Riverfront Stadium Riverfront Stadium Riverfront Stadium Riverfront Stadium Riverfront Stadium Riverfront Stadium Riverfront Stadium Riverfront Stadium Riverfront Stadium Regular-season home att.: 433,081 4TH IN AFC CENTRAL CHE STADIUM/NOTES Hoosier Dome Riverfront Stadium PT. 22 — Game canceled due to players' strike Riverfront Stadium/strike replacement game	Sept. 9 Sept. 16 Sept. 23 Oct. 1 Oct. 7 Oct. 14 Oct. 22 Oct. 28 Nov. 4 Nov. 11 Nov. 18 Nov. 25 Dec. 2 Dec. 9 Dec. 16 Dec. 23 Dec. 30 REGULA	OPPONENT N.Y. JETS at San Diego Chargers NEW ENGLAND PATRIOTS at Seattle Seahawks at La. Rams at Houston Oilers at Cleveland Browns at Atlanta Falcons NEW ORLEANS SAINTS BYE PITTSBURGH STEELERS INDIANAPOLIS COLTS at Pittsburgh Steelers SAN FRANCISCO 49ERS at La. Raiders HOUSTON OILERS HOUSTON OILERS at LA. Raiders HOUSTON OILERS at LA. Raiders	W-L	25-20 21-16 41-7 16-31 *34-31 17-38 34-13 17-38 7-21 27-3 20-34 416-12 *17-20 21-14 360-352 VILD CARD 41-14 DIVISIONAL 10-20	SAM WY ATT. 56,467 48,098 56,470 60,135 62,619 53,501 78,567 53,214 60,064 60,051 58,200 60,084 54,132 60,044 60,041 — PLAYOF 60,012 PLAYOF 92,045	CHE STADIUM/NOTES Riverfront Stadium San Diego Jack Murphy Stadium Riverfront Stadium Kingdome/Monday night Anaheim Stadium/*OT Astrodome Cleveland Stadium/Monday night Atlanta-Fulton County Stadium/Sun. night Riverfront Stadium Riverfront Stadium Three Rivers Stadium Riverfront Stadium/*OT Los Angeles Coliseum Riverfront Stadium Riverfront Stadium Regular-season home att.: 473,288 F Riverfront Stadium F Los Angeles Coliseum F Los Angeles Coliseum Riverfront Stadium
Sept. 7 Sept. 14 Sept. 18 Sept. 28 Oct. 5 Oct. 19 Oct. 26 Nov. 2 Nov. 9 Nov. 16 Nov. 23 Nov. 30 Dec. 7 Dec. 14 Dec. 21 REGULAI	at Kansas City Chiefs	W-L	14-24 *36-33 30-13 7-44 34-28 9-30 24-17 28-32 34-7 24-20 28-34 31-7 3-34 52-21 409-394 193 COACH: SCORE 23-21 26-27 STRIKE BE 9-10 17-10	ATT. 43,430 52,714 78,779 55,146 51,230 54,283 53,844 50,815 52,423 32,130 54,410 53,003 58,705 60,633 58,062 51,619 SAM WY ATT. 59,387 53,498 GGINS, SE 18,074 31,739	Arrowhead Stadium Riverfront Stadium/*OT Cleveland Stadium/*ToT Cleveland Stadium/*ToT Cleveland Stadium/*ToT Cleveland Stadium/*ToT Stadium Milwaukee County Stadium Riverfront Stadium Monday night Riverfront Stadium Pontiac Silverdome Astrodome Riverfront Stadium Riverfront Stadium Riverfront Stadium Riverfront Stadium Riverfront Stadium Riverfront Stadium Riverfront Stadium Riverfront Stadium Riverfront Stadium Riverfront Stadium Riverfront Stadium Riverfront Stadium Riverfront Stadium Regular-season home att.: 433,081 ### IN AFC CENTRAL CHE **STADIUM/NOTES** Hoosier Dome Riverfront Stadium PT. 22 — Game canceled due to players' strike Riverfront Stadium/strike replacement game Kingdome/strike replacement game	DATE Sept. 9 Sept. 16 Sept. 23 Oct. 1 Oct. 7 Oct. 14 Oct. 22 Oct. 28 Nov. 4 Nov. 11 Nov. 18 Nov. 25 Dec. 9 Dec. 16 Dec. 23 Dec. 30 REGULA Jan. 6 Jan. 13	OPPONENT N.Y. JETS at San Diego Chargers NEW ENGLAND PATRIOTS at Seattle Seahawks at La. Rams at Houston Oilers at Cleveland Browns at Atlanta Falcons NEW ORLEANS SAINTS BYE PITTSBURGH STEELERS INDIANAPOLIS COLTS at Pittsburgh Steelers SAN FRANCISCO 49ERS at La. Raiders HOUSTON OILERS CLEVELAND BROWNS R-SEASON TOTALS HOUSTON OILERS at L.A. Raiders	W-LWWWWWWL	25-20 21-16 41-7 16-31 *34-31 17-48 34-13 17-38 7-21 27-3 20-34 16-12 *17-20 7-24 40-20 21-14 360-352 VILD CARD 41-14 DIVISIONAL 10-20	SAM WY ATT. 56,467 48,098 56,470 60,135 62,619 53,501 78,567 53,214 60,067 60,064 60,051 58,200 60,084 54,132 60,044 60,041 — PLAYOF 60,012 PLAYOF 92,045	CHE STADIUM/NOTES Riverfront Stadium San Diego Jack Murphy Stadium Riverfront Stadium Kingdome/Monday night Anaheim Stadium/*OT Astrodome Cleveland Stadium/Monday night Atlanta-Fulton County Stadium/Sun. night Riverfront Stadium Riverfront Stadium Riverfront Stadium Three Rivers Stadium Riverfront Stadium/*OT Los Angeles Coliseum Riverfront Stadium Riverfront Stadium Regular-season home att.: 473,288 F Riverfront Stadium F Los Angeles Coliseum Riverfront Stadium Regular-season home att.: 473,288 F Riverfront Stadium F Los Angeles Coliseum ATH IN AFC CENTRAL CHE
Sept. 7 Sept. 14 Sept. 18 Sept. 18 Sept. 28 Oct. 5 Oct. 13 Oct. 19 Oct. 26 Nov. 9 Nov. 16 Nov. 30 Dec. 7 Dec. 12 REGULAI 2-11-0 DATE Sept. 13 Sept. 20 Sept. 27 Oct. 4	at Kansas City Chiefs	W-L	14-24 *36-33 30-13 7-44 34-28 24-22 24-22 31-28 9-30 24-17 28-32 34-7 24-20 24-20 24-20 24-20 24-20 24-20 28-34 31-7 31-7 34-7 24-20 24-20 28-34 31-7 31-7 31-7 31-7 31-7 31-7 31-7 31-7	ATT. 43,430 52,714 78,779 55,146 51,230 54,283 53,844 50,815 52,423 32,130 54,410 53,003 58,705 60,633 58,705 51,619 ATT. 59,387 53,498 GINS, SE 18,074 31,739 AT 24 DAV	Arrowhead Stadium Riverfront Stadium/*OT Cleveland Stadium/*Thursday night Riverfront Stadium/*Intursday night Riverfront Stadium/Monday night Riverfront Stadium/Monday night Riverfront Stadium Pontiac Silverdome Astrodome Riverfront Stadium Riverfront Stadium Riverfront Stadium Riverfront Stadium Riverfront Stadium Riverfront Stadium Riverfront Stadium Riverfront Stadium Riverfront Stadium Riverfront Stadium Riverfront Stadium Riverfront Stadium Riverfront Stadium Riverfront Stadium Regular-season home att.: 433,081 4TH IN AFC CENTRAL CHE STADIUM/NOTES Hoosier Dome Riverfront Stadium PT. 22 — Game canceled due to players' strike Riverfront Stadium/strike replacement game	DATE Sept. 9 Sept. 16 Sept. 23 Oct. 1 Oct. 7 Oct. 14 Oct. 22 Oct. 28 Nov. 4 Nov. 11 Nov. 18 Nov. 25 Dec. 2 Dec. 9 Dec. 16 Dec. 23 Dec. 30 REGULA Jan. 6 Jan. 13	OPPONENT N.Y. JETS	W-L W-C W-C W-C W-C W-C W-C W-C	25-20 21-16 41-7 16-31 *34-31 17-48 34-13 17-38 7-21 27-3 20-34 16-12 *17-20 7-24 40-20 21-14 360-352 VILD CARD 41-14 DIVISIONAL 10-20 19-9	SAM WY ATT. 56,467 48,098 56,470 60,135 62,619 53,501 78,567 53,214 60,067 60,064 60,051 58,200 60,084 60,091 PLAYOF 60,012 PLAYOF 92,045	CHE STADIUM/NOTES Riverfront Stadium San Diego Jack Murphy Stadium Riverfront Stadium Kingdome/Monday night Anaheim Stadium/*OT Astrodome Cleveland Stadium/Monday night Atlanta-Fulton County Stadium/Sun. night Riverfront Stadium Riverfront Stadium Riverfront Stadium Three Rivers Stadium Riverfront Stadium Riverfront Stadium Riverfront Stadium Riverfront Stadium Riverfront Stadium Riverfront Stadium Riverfront Stadium Riverfront Stadium Riverfront Stadium Riverfront Stadium Riverfront Stadium Riverfront Stadium Riverfront Stadium Riverfront Stadium Regular-season home att.: 473,288 F Riverfront Stadium F Los Angeles Coliseum 4TH IN AFC CENTRAL CHE STADIUM/NOTES
Sept. 7 Sept. 14 Sept. 18 Sept. 18 Sept. 28 Oct. 5 Oct. 19 Oct. 26 Nov. 2 Nov. 9 Nov. 16 Nov. 23 Nov. 30 Dec. 7 Dec. 12 REGULAI Part 1-0 Sept. 13 Sept. 20 Oct. 11 Oct. 18	at Kansas City Chiefs	W-L	14-24 *36-33 30-13 7-44 34-28 9-30 24-17 28-32 34-7 24-20 28-34 31-7 3-34 52-21 409-394 COACH: SCORE 23-21 26-27 STRIKE BE 9-10 17-10 IKE ENDS # 0-34	ATT. 43,430 52,714 78,779 55,146 51,230 54,283 53,844 50,815 52,423 32,130 54,410 53,003 58,705 60,633 58,062 51,619 SAM WY ATT. 59,387 53,498 GGINS, SE 18,074 31,739 XT 24 DAY 40,179	Arrowhead Stadium Riverfront Stadium/*OT Cleveland Stadium/*TOT Cleveland Stadium/*TOT Cleveland Stadium/*Tot Stadium/*Tot Stadium Milwaukee County Stadium Riverfront Stadium Monday night Riverfront Stadium Pontiac Silverdome Astrodome Riverfront Stadium Riverfront Stadium Mile High Stadium Sullivan Stadium Riverfront Stadium Riverfront Stadium Riverfront Stadium Riverfront Stadium Riverfront Stadium Riverfront Stadium Riverfront Stadium Riverfront Stadium Riverfront Stadium Regular-season home att.: 433,081 4TH IN AFC CENTRAL CHE STADIUM/NOTES Hoosier Dome Riverfront Stadium PT. 22 — Game canceled due to players' strike Riverfront Stadium/strike replacement game Kingdome/strike replacement game Kingdome/strike replacement game Kinverfront Stadium/strike replacement game Riverfront Stadium/strike replacement game	DATE Sept. 9 Sept. 16 Sept. 23 Oct. 1 Oct. 7 Oct. 14 Oct. 22 Oct. 28 Nov. 4 Nov. 11 Nov. 18 Nov. 25 Dec. 2 Dec. 9 Dec. 16 Dec. 23 Dec. 30 REGULA Jan. 6 Jan. 13 DATE Sept. 1	OPPONENT N.Y. JETS. at San Diego Chargers NEW ENGLAND PATRIOTS at Seattle Seahawks at L.A. Rams at Cleveland Browns at Atlanta Falcons NEW ORLEANS SAINTS BYE — PITTSBURGH STEELERS INDIANAPOLIS COLTS at Pittsburgh Steelers SAN FRANCISCO 49ERS at L.A. Raiders HOUSTON OILERS CLEVELAND BROWNS. R-SEASON TOTALS HOUSTON OILERS at L.A. Raiders HOUSTON OILERS CLEVELAND BROWNS. R-SEASON TOTALS HOUSTON OILERS 4 L.A. Raiders HOUSTON OILERS THOUSTON OILERS 4 L.A. Raiders HOUSTON OILERS THOUSTON OILERS 4 L.A. Raiders DOPPONENT at Denver Broncos	W-L	25-20 21-16 41-7 16-31 *34-31 17-48 34-13 17-38 7-21 27-3 20-34 16-12 *17-20 7-24 40-20 21-14 30-32 VILD CARD 41-14 10-20 19-9 COACH: SCORE 14-45	SAM WY ATT. 56,467 48,098 56,470 60,135 62,619 53,501 78,567 53,214 60,064 60,051 58,200 60,084 54,132 60,044 60,041 PLAYOF 60,012 PLAYOF 92,045 SAM WY ATT. 72,855	CHE STADIUM/NOTES Riverfront Stadium San Diego Jack Murphy Stadium Riverfront Stadium Kingdome/Monday night Anaheim Stadium/*OT Astrodome Cleveland Stadium/Monday night Atlanta-Fulton County Stadium/Sun. night Riverfront Stadium/Sunday night Riverfront Stadium/Sunday night Riverfront Stadium/Sunday night Riverfront Stadium/Sunday night Riverfront Stadium/Sunday night Riverfront Stadium Three Rivers Stadium Riverfront Stadium/*OT Los Angeles Coliseum Riverfront Stadium Regular-season home att.: 473,288 F Riverfront Stadium F Los Angeles Coliseum 4TH IN AFC CENTRAL CHE STADIUM/NOTES Mile High Stadium
Sept. 7 Sept. 14 Sept. 18 Sept. 18 Sept. 28 Oct. 5 Oct. 19 Oct. 26 Nov. 2 Nov. 9 Nov. 16 Nov. 23 Nov. 30 Dec. 7 Dec. 14 Dec. 21 REGULAI 4-11-0 Sept. 13 Sept. 20 Sept. 27 Oct. 18 Oct. 18	at Kansas City Chiefs BUFFALO BILLS at Cleveland Browns. CHICAGO BEARS at Green Bay Packers. PITTSBURGH STEELERS. HOUSTON OILERS at Pittsburgh Steelers at Houston Oilers SEATTLE SEAHAWKS MINNESOTA VIKINGS at Denver Broncos at New England Patriots CLEVELAND BROWNS N.Y. JETS R-SEASON TOTALS 41-7 HOME, 3-4 ROAL HOPPONENT at Indianapolis Colts SAN FRANCISCO 49ERS — PLA at L.A. Rams SAN DIEGO CHARGERS at Seattle Seahawks — PLAYER: CLEVELAND BROWNS at Seattle Seahawks — PLAYER: CLEVELAND BROWNS at PLAYER: CLEVELAND BROWNS at Seattle Seahawks — PLAYER: CLEVELAND BROWNS at PITTSBURGH at PLAYER: CLEVELAND BROWNS at PITTSBURGH at PLAYER: CLEVELAND BROWNS at Pittsburgh Steelers	W-L	14-24 *36-33 30-13 7-44 34-28 24-22 24-22 31-28 9-30 24-17 28-32 34-7 24-20 28-34 31-7 24-20 409-394 193 COACH: SCORE 23-21 409-394 193 KE ENDS A 0-34 20-23	ATT. 43,430 52,714 78,779 55,146 51,230 54,283 53,844 50,815 52,423 32,130 54,410 53,003 58,705 60,633 58,705 51,619 ATT. 59,387 53,498 GINS, SE 18,074 31,739 AT 24 DAV 40,179 53,692	Arrowhead Stadium Riverfront Stadium/*OT Cleveland Stadium/*Thursday night Riverfront Stadium/Thursday night Riverfront Stadium/Monday night Riverfront Stadium/Monday night Riverfront Stadium/Monday night Riverfront Stadium Pontiac Silverdome Astrodome Riverfront Stadium Riverfront Stadium Mile High Stadium Stiverfornt Stadium Riverfront Stadium Regular-season home att.: 433,081 4TH IN AFC CENTRAL CHE STADIUM/NOTES Hoosier Dome Riverfront Stadium PT. 22 — Game canceled due to players' strike Riverfront Stadium/strike replacement game Kingdome/strike replacement game S, OCT. 15 — Riverfront Stadium/strike replacement game Three Rivers Stadium	DATE Sept. 9 Sept. 16 Sept. 23 Oct. 1 Oct. 7 Oct. 14 Oct. 22 Oct. 28 Nov. 41 Nov. 11 Nov. 18 Nov. 25 Dec. 2 Dec. 20 Dec. 30 REGULA Jan. 6 Jan. 13 DATE Sept. 1 Sept. 8	OPPONENT N.Y. JETS at San Diego Chargers NEW ENGLAND PATRIOTS at Seattle Seahawks at L.A. Rams at Houston Oilers at Cleveland Browns at Atlanta Falcons NEW ORLEANS SAINTS — BYE — PITTSBURGH STEELERS INDIANAPOLIS COLTS at Pittsburgh Steelers SAN FRANCISCO 49ERS at L.A. Raiders HOUSTON OILERS CLEVELAND BROWNS R-SEASON TOTALS HOUSTON OILERS 4 L.A. Raiders 4 L.A. Raiders 4 L.A. Raiders 4 DEPONENT 4 L.A. Raiders 5 L.A. Raiders 4 L.A. Raiders 4 L.A. Raiders 5 L.A. Raiders 6 L.A. Raiders 6 L.A. Raiders 6 L.A. Raiders 6 L.A. Raiders 6 L.A. Raiders 6 L.A. Raiders 6 L.A. Raiders 6 L.A. Raiders 6 L.A. Raiders 6 L.A. Raiders 6 L.A. Raiders 6 L.A. Raiders 6 L.A. Raiders 7 L.A. Raiders 8 L.A. Raiders 8 L.A. Raiders 9 L.A. Raiders 10 L.A. Raiders 11 L.A. Raiders 12 L.A. Raiders 13 L.A. Raiders 14 L.A. Raiders 15 L.A. Raiders 16 L.A. Raiders 17 L.A. Raiders 17 L.A. Raiders 18 L.A. Raiders 18 L.A. Raiders 19 L.A. Raiders 10 L.A. Raiders 10 L.A. Raiders 10 L.A. Raiders 10 L.A. Raiders 10 L.A. Raiders 11 L.A. Raiders 11 L.A.	W-L W-C W-C W-C W-C W-C W-C W-C	25-20 21-16 41-7 16-31 17-48 34-13 17-38 7-21 27-3 20-34 16-12 *17-20 7-24 40-20 21-14 360-352 WILD CARD OIVISIONAL 10-20 19-9 COACH: SCORE 14-45 7-30	ATT. 56,467 48,098 56,470 60,135 62,619 53,501 78,567 53,214 60,064 60,051 58,200 60,084 54,132 60,044 60,041 PLAYOF 92,045 SAM WY ATT. 72,855 56,463	CHE STADIUM/NOTES Riverfront Stadium San Diego Jack Murphy Stadium Riverfront Stadium Kingdome/Monday night Anaheim Stadium/*OT Astrodome Cleveland Stadium/Monday night Atlanta-Fulton County Stadium/Sun. night Riverfront Stadium/Sunday night Riverfront Stadium/ToT Stadium/Sunday night Riverfront Stadium/Sunday night Riverfront Stadium/ToT Los Angeles Coliseum Riverfront Stadium Regular-season home att.: 473,288 F Riverfront Stadium F Los Angeles Coliseum F Los Angeles Coliseum STADIUM/NOTES Mile High Stadium Riverfront Stadium Riverfront Stadium Riverfront Stadium Riverfront Stadium Riverfront Stadium Riverfront Stadium
Sept. 7 Sept. 14 Sept. 18 Sept. 18 Sept. 28 Oct. 5 Oct. 13 Oct. 19 Oct. 26 Nov. 9 Nov. 30 Dec. 7 Dec. 14 Dec. 21 REGULAI Sept. 13 Sept. 13 Sept. 20 Oct. 11 Oct. 18	at Kansas City Chiefs	W-L	14-24 *36-33 30-13 7-44 34-28 24-22 31-28 9-30 24-17 28-32 34-7 24-20 28-34 31-7 3-34 409-394 193 COACH: SCORE 23-21 26-27 STRIKE BE 9-10 IKE ENDS A 0-34 20-23 29-31	ATT. 43,430 52,714 78,779 55,146 51,230 54,283 32,130 54,410 53,003 38,705 60,633 58,705 60,633 58,705 60,633 58,705 60,633 60,632 51,619 — 7 ATT. 59,387 53,498 GGINS, SE — 18,074 31,739 31,739 53,692 52,700	Arrowhead Stadium Riverfront Stadium/*OT Cleveland Stadium/*Thursday night Riverfront Stadium/*Introday night Riverfront Stadium/Monday night Riverfront Stadium/Monday night Riverfront Stadium Three Rivers Stadium Pontiac Silverdome Astrodome Riverfront Stadium Riverfront Stadium Mile High Stadium Riverfront Stadium Riverfront Stadium Riverfront Stadium Riverfront Stadium Riverfront Stadium Riverfront Stadium Riverfront Stadium Riverfront Stadium Riverfront Stadium Riverfront Stadium Regular-season home att.: 433,081 4TH IN AFC CENTRAL CHE STADIUM/NOTES Hoosier Dome Riverfront Stadium PT. 22 — Game canceled due to players' strike Riverfront Stadium/strike replacement game Kingdome/strike replacement game Kingdome/strike replacement game Three Rivers Stadium Riverfront Stadium/strike replacement	DATE Sept. 9 Sept. 16 Sept. 23 Oct. 1 Oct. 7 Oct. 14 Oct. 22 Oct. 28 Nov. 4 Nov. 11 Nov. 18 Nov. 25 Dec. 2 Dec. 9 Dec. 16 Dec. 23 Dec. 30 REGULA Jan. 6 Jan. 13 DATE Sept. 1 Sept. 1 Sept. 1 Sept. 1 Sept. 1 Sept. 15	OPPONENT N.Y. JETS. at San Diego Chargers NEW ENGLAND PATRIOTS at Seattle Seahawks at L.A. Rams at Cleveland Browns at Atlanta Falcons NEW ORLEANS SAINTS BYE — PITTSBURGH STEELERS INDIANAPOLIS COLTS at Pittsburgh Steelers SAN FRANCISCO 49ERS at L.A. Raiders HOUSTON OILERS CLEVELAND BROWNS. R-SEASON TOTALS HOUSTON OILERS at L.A. Raiders HOUSTON OILERS CLEVELAND BROWNS. R-SEASON TOTALS HOUSTON OILERS 4 L.A. Raiders HOUSTON OILERS THOUSTON OILERS 4 L.A. Raiders HOUSTON OILERS THOUSTON OILERS 4 L.A. Raiders DOPPONENT at Denver Broncos	W-L W-C W-C W-C W-C W-C W-C W-C	25-20 21-16 41-7 16-31 *34-31 17-48 34-13 17-38 7-21 27-3 20-34 16-12 *17-20 7-24 40-20 21-14 30-32 VILD CARD 41-14 10-20 19-9 COACH: SCORE 14-45	SAM WY ATT. 56,467 48,098 56,470 60,135 62,619 53,501 78,567 53,214 60,064 60,051 58,200 60,084 54,132 60,044 60,041 PLAYOF 60,012 PLAYOF 92,045 SAM WY ATT. 72,855	CHE STADIUM/NOTES Riverfront Stadium San Diego Jack Murphy Stadium Riverfront Stadium Kingdome/Monday night Anaheim Stadium/*OT Astrodome Cleveland Stadium/Monday night Atlanta-Fulton County Stadium/Sun. night Riverfront Stadium/Sunday night Riverfront Stadium/Sunday night Riverfront Stadium/Sunday night Riverfront Stadium/Sunday night Riverfront Stadium/Sunday night Riverfront Stadium Three Rivers Stadium Riverfront Stadium/*OT Los Angeles Coliseum Riverfront Stadium Regular-season home att.: 473,288 F Riverfront Stadium F Los Angeles Coliseum 4TH IN AFC CENTRAL CHE STADIUM/NOTES Mile High Stadium
Sept. 7 Sept. 14 Sept. 18 Sept. 18 Sept. 28 Oct. 5 Oct. 19 Oct. 26 Nov. 2 Nov. 9 Nov. 16 Nov. 23 Nov. 30 Dec. 7 Dec. 14 Dec. 21 REGULAI 4-11-0 Sept. 13 Sept. 20 Sept. 27 Oct. 18 Oct. 18	at Kansas City Chiefs BUFFALO BILLS at Cleveland Browns. CHICAGO BEARS at Green Bay Packers. PITTSBURGH STEELERS. HOUSTON OILERS at Pittsburgh Steelers at Houston Oilers SEATTLE SEAHAWKS MINNESOTA VIKINGS at Denver Broncos at New England Patriots CLEVELAND BROWNS N.Y. JETS R-SEASON TOTALS 41-7 HOME, 3-4 ROAL HOPPONENT at Indianapolis Colts SAN FRANCISCO 49ERS — PLA at L.A. Rams SAN DIEGO CHARGERS at Seattle Seahawks — PLAYER: CLEVELAND BROWNS at Seattle Seahawks — PLAYER: CLEVELAND BROWNS at PLAYER: CLEVELAND BROWNS at Seattle Seahawks — PLAYER: CLEVELAND BROWNS at PITTSBURGH at PLAYER: CLEVELAND BROWNS at PITTSBURGH at PLAYER: CLEVELAND BROWNS at Pittsburgh Steelers	W-L	14-24 *36-33 30-13 7-44 34-28 9-30 24-17 24-17 24-17 24-20 28-34 31-7 3-34 52-21 409-394 193 COACH: SCORE 23-21 26-27 STRIKE BE 9-10 17-10 IKE ENDS A 0-34 20-23 29-31 14-20	ATT. 43,430 52,714 78,779 55,146 51,230 54,283 53,844 50,815 52,423 32,130 54,410 53,003 58,705 60,633 58,705 51,619 ATT. 59,387 53,498 GINS, SE 18,074 31,739 AT 24 DAV 40,179 53,692	Arrowhead Stadium Riverfront Stadium/*OT Cleveland Stadium/*Thursday night Riverfront Stadium/Thursday night Riverfront Stadium/Monday night Riverfront Stadium/Monday night Riverfront Stadium/Monday night Riverfront Stadium Pontiac Silverdome Astrodome Riverfront Stadium Riverfront Stadium Mile High Stadium Stiverfornt Stadium Riverfront Stadium Regular-season home att.: 433,081 4TH IN AFC CENTRAL CHE STADIUM/NOTES Hoosier Dome Riverfront Stadium PT. 22 — Game canceled due to players' strike Riverfront Stadium/strike replacement game Kingdome/strike replacement game S, OCT. 15 — Riverfront Stadium/strike replacement game Three Rivers Stadium	DATE Sept. 9 Sept. 16 Sept. 23 Oct. 1 Oct. 7 Oct. 14 Oct. 22 Oct. 28 Nov. 4 Nov. 11 Nov. 18 Nov. 25 Dec. 2 Dec. 9 Dec. 16 Dec. 23 Dec. 30 REGULA Jan. 6 Jan. 13 Sept. 8 Sept. 15 Sept. 25 Sept. 29 Sept. 29	OPPONENT N.Y. JETS at San Diego Chargers NEW ENGLAND PATRIOTS at Seattle Seahawks at L.A. Rams at Houston Oilers at Cleveland Browns at Atlanta Falcons NEW ORLEANS SAINTS — BYE — PITTSBURGH STEELERS INDIANAPOLIS COLTS at Pittsburgh Steelers SAN FRANCISCO 49ERS at L.A. Raiders HOUSTON OILERS CLEVELAND BROWNS R-SEASON TOTALS HOUSTON OILERS at L.A. Raiders 4 L.A. Raiders C3-5 HOME, 0-8 ROA H OPPONENT at Denver Broncos HOUSTON OILERS at Cleveland Browns WASHINGTON REDSKINS — BYE Thomas Andrews AT HOUSTON REDSKINS BYE BYE BYE BYE BYE BYE BYE BYE BYE Thomas Andrews AT HOUSTON REDSKINS BYE BYE BYE BYE BYE BYE BYE BYE BYE BYE BYE	W-L W-C W-C W-C W-C W-C W-C W-C	25-20 21-16 41-7 16-31 *34-31 17-48 34-13 17-38 7-21 27-3 20-34 16-12 *17-20 21-14 360-352 WILD CARD UILD	ATT. 56,467 48,098 56,470 60,135 62,619 53,501 78,567 53,214 60,064 60,051 58,200 60,084 54,132 60,044 60,041 PLAYOF 92,045 ATT. 72,855 56,463 78,269 52,038	CHE STADIUM/NOTES Riverfront Stadium San Diego Jack Murphy Stadium Riverfront Stadium Kingdome/Monday night Anaheim Stadium/*OT Astrodome Cleveland Stadium/Monday night Atlanta-Fulton County Stadium/Sun. night Riverfront Stadium/Sunday night Riverfront Stadium/Sunday night Riverfront Stadium/Sunday night Riverfront Stadium/*OT Los Angeles Coliseum Riverfront Stadium Regular-season home att.: 473,288 F Riverfront Stadium F Los Angeles Coliseum STADIUM/NOTES Mile High Stadium Riverfront Stadium Riverfront Stadium F Los Angeles Coliseum
Sept. 7 Sept. 14 Sept. 18 Sept. 18 Sept. 28 Oct. 5 Oct. 13 Oct. 19 Oct. 26 Nov. 9 Nov. 30 Dec. 7 Dec. 14 Dec. 21 REGULAI Sept. 13 Sept. 20 Sept. 27 Oct. 4 Oct. 11 Oct. 18 Oct. 25 Nov. 8 Nov. 8 Nov. 15 Nov. 9	at Kansas City Chiefs	W-L	14-24 *36-33 30-13 7-44 34-28 24-22 31-28 9-30 24-17 28-32 34-7 24-20 28-34 31-7 34-7 24-20 409-394 193 COACH: SCORE 23-31 409-394 193 17-10 KE ENDS & 0-34 20-23 29-31 14-20 16-30	ATT. 43,430 52,714 78,779 55,146 51,230 54,283 32,130 54,410 53,003 58,705 60,633 58,705 60,633 58,705 60,633 58,062 51,619 — 7 SAAM WY ATT. 59,387 53,498 GGINS, SE — 18,074 31,739 40,179 53,692 52,700 53,840 25,758 59,910	Arrowhead Stadium Riverfront Stadium/*OT Cleveland Stadium/*Thursday night Riverfront Stadium/*Introday night Riverfront Stadium/Monday night Riverfront Stadium/Monday night Riverfront Stadium/Monday night Riverfront Stadium/Monday night Riverfront Stadium Pontiac Silverdome Astrodome Riverfront Stadium Riverfront Stadium Riverfront Stadium Riverfront Stadium Riverfront Stadium Riverfront Stadium Riverfront Stadium Riverfront Stadium Riverfront Stadium Riverfront Stadium Regular-season home att.: 433,081 ATH IN AFC CENTRAL CHE STADIUM/NOTES Hoosier Dome Riverfront Stadium PT. 22 — Game canceled due to players' strike Riverfront Stadium/strike replacement game Kingdome/strike replacement game Kingdome/strike replacement game Three Rivers Stadium Riverfront Stadium	DATE Sept. 9 Sept. 16 Sept. 23 Oct. 1 Oct. 7 Oct. 14 Oct. 22 Oct. 28 Nov. 4 Nov. 11 Nov. 18 Nov. 25 Dec. 2 Dec. 9 Dec. 16 Dec. 23 Dec. 30 REGULA Jan. 6 Jan. 13 3-13-0 DATE Sept. 1 Sept. 1 Sept. 1 Sept. 2 Sept. 22 Sept. 29 Oct. 6	OPPONENT N.Y. JETS	W-L W-L W-W W-W W-W W-W W-W W-W	COACH: SCORE 25-20 21-16 41-7 16-31 *34-31 17-48 34-13 17-38 7-21 27-3 20-34 16-12 *17-20 7-24 40-20 21-14 360-352 VILD CARD 41-14 DIVISIONAL 10-20 1993 COACH: SCORE 14-45 7-34 7-13	8 SAM WY ATT. 56,467 48,098 56,470 60,135 62,619 53,501 78,567 53,214 60,067 60,064 60,051 58,200 60,084 54,132 60,044 60,012 PLAYOF 60,012 PLAYOF 92,045 8 SAM WY ATT. 72,855 56,463 78,269 52,038 60,010	CHE STADIUM/NOTES Riverfront Stadium San Diego Jack Murphy Stadium Riverfront Stadium Kingdome/Monday night Anaheim Stadium/*OT Astrodome Cleveland Stadium/Monday night Atlanta-Fulton County Stadium/Sun. night Riverfront Stadium/Sunday night Riverfront Stadium/Sunday night Riverfront Stadium/Sunday night Riverfront Stadium Riverfront Stadium Riverfront Stadium Riverfront Stadium Riverfront Stadium Riverfront Stadium Riverfront Stadium Riverfront Stadium Riverfront Stadium F Regular-season home att.: 473,288 F Riverfront Stadium F Los Angeles Coliseum 4TH IN AFC CENTRAL CHE STADIUM/NOTES Mile High Stadium Riverfront Stadium Riverfront Stadium Riverfront Stadium Riverfront Stadium Riverfront Stadium Riverfront Stadium Riverfront Stadium Riverfront Stadium Riverfront Stadium Riverfront Stadium Riverfront Stadium Riverfront Stadium Riverfront Stadium
Sept. 7 Sept. 14 Sept. 18 Sept. 18 Sept. 28 Oct. 5 Oct. 19 Oct. 26 Nov. 9 Nov. 30 Dec. 7 Dec. 12 REGULAI Pac. 21 REGULAI Oct. 11 Oct. 18 Oct. 25 Nov. 8 Nov. 30 Dec. 7 Dec. 11 REGULAI Value 20 Sept. 27 Oct. 4 Oct. 11 Oct. 18 Nov. 8 Nov. 15 Nov. 8 Nov. 15 Nov. 29	at Kansas City Chiefs	W-L	14-24 *36-33 30-13 7-44 34-28 9-30 24-17 24-87 24-80 28-34 31-7 3-34 409-394 1933 COACH: SCORE 23-21 24-29 STRIKE BE 9-10 17-10 IKE ENDS A 0-34 20-23 29-31 14-20 16-10 16-30 20-27	ATT. 43,430 52,714 78,779 55,146 51,230 54,283 53,844 50,815 52,423 32,130 54,410 53,003 56,062 511,619 ATT. 59,387 55,1498 GINS, SE 18,074 31,739 XT 24 DAV 40,179 53,692 52,700 53,840 25,758 59,910 41,135	Arrowhead Stadium Riverfront Stadium/*OT Cleveland Stadium/*OT Cleveland Stadium/*Thursday night Riverfront Stadium/*DT Stadium Milwaukee County Stadium Riverfront Stadium/Monday night Riverfront Stadium Pontiac Silverdome Astrodome Riverfront Stadium Riverfront Stadium Mile High Stadium Riverfront Stadium Riverfront Stadium Riverfront Stadium Riverfront Stadium Riverfront Stadium Riverfront Stadium Riverfront Stadium Riverfront Stadium Riverfront Stadium Riverfront Stadium Riverfront Stadium Riverfront Stadium Riverfront Stadium Riverfront Stadium PT. 22 — Game canceled due to players' strike Riverfront Stadium/strike replacement game Kingdome/strike replacement game Kingdome/strike replacement game Three Rivers Stadium Riverfront Stadium/strike replacement game Riverfront Stadium Giants Stadium Riverfront Stadium Giants Stadium	DATE Sept. 9 Sept. 16 Sept. 23 Oct. 1 Oct. 7 Oct. 14 Oct. 22 Oct. 28 Nov. 4 Nov. 11 Nov. 18 Nov. 25 Dec. 2 Dec. 9 Dec. 16 Dec. 23 Dec. 30 REGULA Jan. 6 Jan. 13 DATE Sept. 1 Sept. 8 Sept. 15 Sept. 22 Sept. 29 Oct. 6 Oct. 13	OPPONENT N.Y. JETS at San Diego Chargers NEW ENGLAND PATRIOTS at Seattle Seahawks at L.A. Rams at Cleveland Browns at Atlanta Falcons NEW ORLEANS SAINTS BYE — PITTSBURGH STEELERS INDIANAPOLIS COLTS at Pittsburgh Steelers SAN FRANCISCO 49ERS at L.A. Raiders HOUSTON OILERS CLEVELAND BROWNS R-SEASON TOTALS HOUSTON OILERS at L.A. Raiders HOUSTON OILERS at L.A. Raiders HOUSTON OILERS at L.A. Raiders HOUSTON OILERS at L.A. Raiders HOUSTON OILERS at L.A. Raiders HOUSTON OILERS at L.A. Raiders BYE SEASON TOTALS HOUSTON OILERS AT Denver Broncos HOUSTON OILERS SEATILE SEAHAWKS at Dallas Cowboys	W-L	COACH: SCORE 25-20 21-16 41-7 16-31 *34-31 17-48 34-13 17-38 3-20-34 16-12 *17-20 7-24 40-20 21-14 360-352 VILD CARR 41-14 INVISIONAL 10-20 1939 COACH: SCORE 14-45 7-30 13-14 27-34 7-13 23-35	SAM WY ATT. 56,467 48,098 56,470 60,135 62,619 53,501 78,567 53,214 60,064 60,051 58,200 60,084 54,132 60,044 60,041 PLAYOF 60,012 PLAYOF 92,045 SAM WY ATT. 72,855 56,463 78,269 52,038 60,010 63,275	CHE STADIUM/NOTES Riverfront Stadium San Diego Jack Murphy Stadium Riverfront Stadium Kingdome/Monday night Anaheim Stadium/*OT Astrodome Cleveland Stadium/Monday night Atlanta-Fulton County Stadium/Sun. night Riverfront Stadium/Sunday night Riverfront Stadium/Sunday night Riverfront Stadium/Sunday night Riverfront Stadium/ Riverfront Stadium/*OT Los Angeles Coliseum Riverfront Stadium Regular-season home att.: 473,288 F Riverfront Stadium F Los Angeles Coliseum 4TH IN AFC CENTRAL CHE STADIUM/NOTES Mile High Stadium Riverfront Stadium Riverfront Stadium Riverfront Stadium Riverfront Stadium F Los Angeles Coliseum 4TH IN AFC CENTRAL CHE STADIUM/NOTES Mile High Stadium Riverfront Stadium
Sept. 7 Sept. 14 Sept. 18 Sept. 18 Sept. 28 Oct. 5 Oct. 19 Oct. 26 Nov. 2 Nov. 9 Nov. 30 Dec. 7 Dec. 14 Dec. 21 REGULAI 4-11-0 Sept. 13 Sept. 20 Sept. 27 Oct. 4 Oct. 18 Oct. 25 Nov. 1 Nov. 3 Nov. 30 Dec. 6	at Kansas City Chiefs	W-L	14-24 *36-33 30-13 7-44 34-28 24-22 31-28 9-30 24-17 28-32 34-7 24-20 24-20 24-20 24-20 24-20 24-20 24-20 24-20 24-20 24-20 28-34 31-7 31-7 31-7 31-7 31-7 31-7 31-7 31-7	ATT. 43,430 52,714 78,779 55,146 51,230 54,283 32,130 54,410 53,003 58,705 60,633 58,705 60,633 58,705 51,619 — 7 ATT. 59,387 53,498 GINS, SE 18,074 31,739 AT 24 DA\ 40,179 53,692 52,700 53,840 25,758 59,910 41,135 46,489	Arrowhead Stadium Riverfront Stadium/*OT Cleveland Stadium/*Thursday night Riverfront Stadium/Horday night Riverfront Stadium/Monday night Riverfront Stadium/Monday night Riverfront Stadium/Monday night Riverfront Stadium Pontiac Silverdome Astrodome Riverfront Stadium Riverfront Stadium Mile High Stadium Stiverfornt Stadium Riverfront Stadium Regular-season home att.: 433,081 4TH IN AFC CENTRAL CHE STADIUM/NOTES Hoosier Dome Riverfront Stadium/strike replacement game Kingdome/strike replacement game 'S, OCT. 15 — Riverfront Stadium/strike replacement game Three Rivers Stadium Riverfront Stadium	DATE Sept. 9 Sept. 16 Sept. 23 Oct. 1 Oct. 7 Oct. 14 Oct. 22 Oct. 28 Nov. 4 Nov. 11 Nov. 18 Nov. 25 Dec. 2 Dec. 9 Dec. 16 Dec. 23 Dec. 30 REGULA Jan. 6 Jan. 13 3-13-0 DATE Sept. 1 Sept. 1 Sept. 1 Sept. 2 Sept. 22 Sept. 29 Oct. 6	OPPONENT N.Y. JETS. at San Diego Chargers NEW ENGLAND PATRIOTS at Seattle Seahawks at L.A. Rams. at Cleveland Browns at Atlanta Falcons NEW ORLEANS SAINTS. — BYE — PITTSBURGH STEELERS. INDIANAPOLIS COLTS. at Pittsburgh Steelers. SAN FRANCISCO 49ERS. at L.A. Raiders. HOUSTON OILERS. CLEVELAND BROWNS R-SEASON TOTALS HOUSTON OILERS. at L.A. Raiders. HOUSTON OILERS. CLEVELAND BROWNS R-SEASON TOTALS HOUSTON OILERS. at L.A. Raiders. HOUSTON OILERS. at L.A. Raiders. HOUSTON OILERS. at L.A. Raiders. HOUSTON OILERS. at L.A. Raiders. BUEVELAND BROWNS R-SEASON TOTALS HOUSTON OILERS. at Leveland Browns. WASHINGTON REDSKINS. — BYE — SEATTLE SEAHAWKS. at Dallas Cowboys. at Buffalo Bills.	W-L W-C W-C W-C W-C W-C W-C W-C	COACH: SCORE 25-20 21-16 41-7 16-31 *34-31 17-48 34-13 17-38 7-21 27-3 20-34 16-12 *17-20 7-24 40-20 21-14 360-352 VILD CARD 41-14 DIVISIONAL 10-20 1993 COACH: SCORE 14-45 7-34 7-13	**SAM WY** **ATT.** 56,467 48,098 56,470 60,135 62,619 53,501 78,567 53,214 60,067 60,064 60,051 58,200 60,084 54,132 60,044 60,041 **PPAYOF 92,045 **SAM WY** **ATT.** 72,855 56,463 78,269 52,038 60,010 63,275 80,131	CHE STADIUM/NOTES Riverfront Stadium San Diego Jack Murphy Stadium Riverfront Stadium Kingdome/Monday night Anaheim Stadium/*OT Astrodome Cleveland Stadium/Monday night Atlanta-Fulton County Stadium/Sun. night Riverfront Stadium/Sunday night Riverfront Stadium/Sunday night Riverfront Stadium/Sunday night Riverfront Stadium Riverfront Stadium Riverfront Stadium Riverfront Stadium Riverfront Stadium Riverfront Stadium Riverfront Stadium Riverfront Stadium Riverfront Stadium F Regular-season home att.: 473,288 F Riverfront Stadium F Los Angeles Coliseum 4TH IN AFC CENTRAL CHE STADIUM/NOTES Mile High Stadium Riverfront Stadium Riverfront Stadium Riverfront Stadium Riverfront Stadium Riverfront Stadium Riverfront Stadium Riverfront Stadium Riverfront Stadium Riverfront Stadium Riverfront Stadium Riverfront Stadium Riverfront Stadium Riverfront Stadium
Sept. 7 Sept. 14 Sept. 18 Sept. 18 Sept. 28 Oct. 5 Oct. 19 Oct. 26 Nov. 9 Nov. 30 Dec. 7 Dec. 12 REGULAI Pac. 21 REGULAI Oct. 11 Oct. 18 Oct. 25 Nov. 8 Nov. 30 Dec. 7 Dec. 11 REGULAI Value 20 Sept. 27 Oct. 4 Oct. 11 Oct. 18 Nov. 8 Nov. 15 Nov. 8 Nov. 15 Nov. 29	at Kansas City Chiefs	W-L	14-24 *36-33 30-13 7-44 34-28 24-22 31-28 9-30 24-17 28-32 34-7 24-20 28-34 31-7 34-7 24-20 409-394 193 COACH: SCORE 23-21 409-394 193 17-10 KE ENDS & 0-34 20-23 29-31 14-20 16-30 20-27 *30-27 *30-27 *30-27 *30-24-38	ATT. 43,430 52,714 78,779 55,146 51,230 54,283 53,844 50,815 52,423 32,130 54,410 53,003 56,062 511,619 ATT. 59,387 55,387 51,519 18,074 31,739 41,739 40,179 53,692 52,700 53,840 25,758 59,910 41,135	Arrowhead Stadium Riverfront Stadium/*OT Cleveland Stadium/*OT Cleveland Stadium/*Thursday night Riverfront Stadium/*DT Stadium Milwaukee County Stadium Riverfront Stadium/Monday night Riverfront Stadium Pontiac Silverdome Astrodome Riverfront Stadium Riverfront Stadium Mile High Stadium Riverfront Stadium Riverfront Stadium Riverfront Stadium Riverfront Stadium Riverfront Stadium Riverfront Stadium Riverfront Stadium Riverfront Stadium Riverfront Stadium Riverfront Stadium Riverfront Stadium Riverfront Stadium Riverfront Stadium Riverfront Stadium PT. 22 — Game canceled due to players' strike Riverfront Stadium/strike replacement game Kingdome/strike replacement game Kingdome/strike replacement game Three Rivers Stadium Riverfront Stadium/strike replacement game Riverfront Stadium Giants Stadium Riverfront Stadium Giants Stadium	DATE Sept. 9 Sept. 16 Sept. 23 Oct. 1 Oct. 7 Oct. 14 Oct. 22 Oct. 28 Nov. 4 Nov. 11 Nov. 18 Nov. 25 Dec. 2 Dec. 9 Dec. 16 Dec. 23 Dec. 30 REGULA Jan. 6 Jan. 13 DATE Sept. 1 Sept. 8 Sept. 15 Sept. 22 Sept. 29 Oct. 6 Oct. 13 Oct. 21 Oct. 27 Nov. 3	OPPONENT N.Y. JETS	W-L	COACH: SCORE 25-20 21-16 41-7 16-31 *34-31 17-48 34-13 17-38 7-21 27-3 20-34 16-12 *17-20 40-20 27-24 40-20 21-16 SCORE 14-45 7-30 13-14 27-34 23-35 16-35 3-35 16-35 3-35 23-21	SAM WY ATT. 56,467 48,098 56,470 60,135 62,619 53,501 78,567 53,214 60,064 60,051 58,200 60,084 54,132 60,044 60,041 PLAYOF 60,012 PLAYOF 92,045 SAM WY ATT. 72,855 56,463 78,269 52,038 60,010 63,275 80,131 58,634 55,077	CHE STADIUM/NOTES Riverfront Stadium San Diego Jack Murphy Stadium Riverfront Stadium Kingdome/Monday night Anaheim Stadium/*OT Astrodome Cleveland Stadium/Monday night Atlanta-Fulton County Stadium/Sun. night Riverfront Stadium/Sunday night Riverfront Stadium/Sunday night Riverfront Stadium/Sunday night Riverfront Stadium/ToT Los Angeles Coliseum Riverfront Stadium Riverfront Stadium Regular-season home att.: 473,288 F Riverfront Stadium F Los Angeles Coliseum F Los Angeles Coliseum Riverfront Stadium Regular-season home att.: 473,288 F Riverfront Stadium F Los Angeles Coliseum ATH IN AFC CENTRAL CHE STADIUM/NOTES Mile High Stadium Riverfront Stadium/Sunday night Cleveland Stadium Riverfront Stadium
Sept. 7 Sept. 14 Sept. 18 Sept. 18 Sept. 28 Oct. 5 Oct. 19 Oct. 26 Nov. 9 Nov. 16 Nov. 23 Dec. 7 Dec. 12 REGULAI Sept. 13 Sept. 20 Sept. 27 Oct. 4 Oct. 11 Oct. 18 Nov. 8 Nov. 15 Nov. 8 Nov. 15 Nov. 29 Dec. 6 Dec. 12 Dec. 6 Dec. 12 Dec. 13 Dec. 14	at Kansas City Chiefs	W-L	14-24 *36-33 30-13 7-44 34-28 24-22 31-28 9-30 24-17 28-32 34-7 24-20 28-34 31-7 34-7 24-20 409-394 193 COACH: SCORE 23-21 409-394 193 17-10 KE ENDS & 0-34 20-23 29-31 14-20 16-30 20-27 *30-27 *30-27 *30-27 *30-24-38	ATT. 43,430 52,714 78,779 78,779 755,146 51,230 54,283 32,130 54,410 53,093 58,705 60,633 58,705 60,633 58,705 51,619 — 7 ATT. 59,387 53,498 GGINS, SE — 18,074 31,739 40,179 53,692 52,700 53,840 25,758 46,489 77,331	Arrowhead Stadium Riverfront Stadium/*OT Cleveland Stadium/*Thursday night Riverfront Stadium/*DT Cleveland Stadium/*Intursday night Riverfront Stadium/Monday night Riverfront Stadium/Monday night Riverfront Stadium/Monday night Riverfront Stadium Pontiac Silverdome Astrodome Riverfront Stadium Riverfront Stadium Riverfront Stadium Riverfront Stadium Riverfront Stadium Riverfront Stadium Riverfront Stadium Riverfront Stadium Riverfront Stadium Riverfront Stadium Riverfront Stadium Riverfront Stadium Riverfront Stadium Riverfront Stadium Riverfront Stadium PT. 22 Game canceled due to players' strike Riverfront Stadium PT. 22 Game canceled due to players' strike Riverfront Stadium/Strike replacement game Kingdome/strike replacement game Kingdome/strike replacement game Three Rivers Stadium Riverfront Stadium	DATE Sept. 9 Sept. 16 Sept. 23 Oct. 1 Oct. 7 Oct. 14 Oct. 22 Oct. 28 Nov. 4 Nov. 11 Nov. 18 Nov. 25 Dec. 2 Dec. 9 Dec. 16 Dec. 23 Dec. 30 REGULA Jan. 6 Jan. 13 3-13-0 DATE Sept. 1 Sept. 8 Sept. 12 Sept. 29 Oct. 6 Oct. 13 Oct. 21 Oct. 27 Nov. 3 Nov. 10	OPPONENT N.Y. JETS at San Diego Chargers NEW ENGLAND PATRIOTS at Seattle Seahawks at L.A. Rams at Houston Oilers at Cleveland Browns at Atlanta Falcons NEW ORLEANS SAINTS BYE — PITTSBURGH STEELERS INDIANAPOLIS COLTS at Pittsburgh Steelers SAN FRANCISCO 49ERS at L.A. Raiders HOUSTON OILERS CLEVELAND BROWNS. R-SEASON TOTALS HOUSTON OILERS AT LA. Raiders HOUSTON OILERS THOUSTON OILERS AT LA. Raiders HOUSTON OILERS THOUSTON OILERS AT LA. Raiders OPPONENT at Denver Broncos HOUSTON OILERS AT DEIVENIENS BYE — SEATTLE SEAHAWKS at Cleveland Browns MASHINGTON REDSKINS BYE — SEATTLE SEAHAWKS at Dallas Cowboys at Buffalo Bills at Houston Oilers CLEVELAND BROWNS PITTSBURGH STEELERS	W-L W-C W-C W-C W-C W-C W-C W-C	COACH: SCORE 25-20 21-16 41-7 16-31 *34-31 17-48 34-13 17-38 7-21 27-3 20-34 16-12 *17-20 7-24 40-20 21-14 360-352 WILD CARCH UILD CARCH SINGLE 14-14 DIVISIONAL 10-20 1999 COACH: SCORE 14-45 7-30 13-14 27-34 23-35 16-35 3-35 23-21 *27-33	8 SAM WY ATT. 56,467 48,098 56,470 60,135 62,619 53,501 78,567 53,214 60,064 60,061 58,200 60,084 54,132 60,044 60,041 PLAYOF 92,045 1 SAM WY ATT. 72,855 56,463 78,269 52,038 60,010 63,275 80,131 58,634 55,077 55,503	CHE STADIUM/NOTES Riverfront Stadium San Diego Jack Murphy Stadium Riverfront Stadium Kingdome/Monday night Anaheim Stadium/"OT Astrodome Cleveland Stadium/Monday night Altanta-Fulton County Stadium/Sun. night Riverfront Stadium/Sunday night Riverfront Stadium/Sunday night Riverfront Stadium/TOT Los Angeles Coliseum Riverfront Stadium Regular-season home att.: 473,288 Fixerfront Stadium F Los Angeles Coliseum Stiverfront Stadium Regular-season home att.: 473,288 F Riverfront Stadium F Los Angeles Coliseum Riverfront Stadium Riverfront Stadium F Los Angeles Coliseum Riverfront Stadium F Los Angeles Coliseum Riverfront Stadium F Los Angeles Coliseum Riverfront Stadium
Sept. 7 Sept. 14 Sept. 18 Sept. 18 Sept. 28 Oct. 5 Oct. 19 Oct. 26 Nov. 2 Nov. 30 Dec. 7 Dec. 12 REGULAI Page. 21 Page. 21 Oct. 11 Oct. 18 Oct. 25 Nov. 3 Oct. 11 Oct. 18 Oct. 25 Nov. 15 Nov. 30 Dec. 6 Dec. 13 Dec. 6 Dec. 13 Dec. 6 Dec. 19 Dec. 6 Dec. 27	at Kansas City Chiefs	W-L	14-24 *36-33 30-13 7-44 34-28 9-30 24-17 24-17 24-17 24-17 24-17 24-20 28-34 31-7 3-34 409-394 1933 COACH: SCORE 23-21 409-394 1933 29-31 14-20 16-10 16-10 16-10 16-10 16-10 16-10 16-10 16-10 16-10 16-10 16-10 16-10 16-10 16-10 16-10 16-10 16-10 16-10 20-27 *30-27 24-34 24-34 17-21	ATT. 43,430 52,714 78,779 55,146 51,230 54,283 53,844 50,815 52,423 32,130 54,410 53,003 56,062 511,619 ATT. 59,387 53,498 GINS, — 18,074 31,739 41,749 40,179 53,692 52,700 53,840 25,758 59,910 41,135 46,489 77,331 43,424	Arrowhead Stadium Riverfront Stadium/*OT Cleveland Stadium/*Thursday night Riverfront Stadium/*Thursday night Riverfront Stadium Miwaukee County Stadium Riverfront Stadium/Monday night Riverfront Stadium Pontiac Silverdome Astrodome Riverfront Stadium Riverfront Stadium Riverfront Stadium Riverfront Stadium Riverfront Stadium Riverfront Stadium Riverfront Stadium Riverfront Stadium Riverfront Stadium Riverfront Stadium Riverfront Stadium Riverfront Stadium Riverfront Stadium Riverfront Stadium Riverfront Stadium Riverfront Stadium PT. 22 — Game canceled due to players' strike Riverfront Stadium/PT. 22 Game canceled due to players' strike Riverfront Stadium/strike replacement game Kingdome/strike replacement game YS, OCT. 15 — Riverfront Stadium/strike replacement game Three Rivers Stadium Riverfront Stadium	DATE Sept. 9 Sept. 16 Sept. 23 Oct. 1 Oct. 7 Oct. 14 Oct. 22 Oct. 28 Nov. 4 Nov. 11 Nov. 18 Nov. 25 Dec. 9 Dec. 16 Dec. 23 Dec. 30 REGULA Jan. 6 Jan. 13 3-13-0 DATE Sept. 1 Sept. 8 Sept. 15 Sept. 22 Sept. 29 Oct. 6 Oct. 13 Oct. 21 Nov. 3 Nov. 10 Nov. 17	OPPONENT N.Y. JETS	W-L W-L W-W W-W W-W W-W W-W W-W	COACH: SCORE 25-20 21-16 41-7 16-31 *34-31 17-48 34-13 17-34 34-13 17-34 16-12 *17-20 7-24 40-20 21-14 360-352 VILD CARD 41-14 300-352 VILD CARD 41-14 50IVISIONAL 10-20 1990 COACH: SCORE 14-45 7-30 13-14 27-34 7-13 23-35 16-35 23-21 *27-33 10-17	8 SAM WY ATT. 56,467 48,098 56,470 60,135 62,619 53,501 78,567 53,214 60,067 60,064 60,051 58,200 60,084 54,132 60,044 60,012 PLAYOF 60,012 PLAYOF 60,012 PLAYOF 92,045 3 SAM WY ATT. 72,855 56,463 78,269 52,038 60,010 63,275 80,131 58,634 55,077 55,503 63,189	CHE STADIUM/NOTES Riverfront Stadium San Diego Jack Murphy Stadium Riverfront Stadium Kingdome/Monday night Anaheim Stadium/*OT Astrodome Cleveland Stadium/Monday night Atlanta-Fulton County Stadium/Sun. night Riverfront Stadium/Sunday night Riverfront Stadium/Sunday night Riverfront Stadium Riverfront Stadium Riverfront Stadium Riverfront Stadium Riverfront Stadium Riverfront Stadium Riverfront Stadium Riverfront Stadium Riverfront Stadium Riverfront Stadium Riverfront Stadium Riverfront Stadium F Los Angeles Coliseum F Riverfront Stadium F Regular-season home att.: 473,288 F Riverfront Stadium F Los Angeles Coliseum F Los Angeles Coliseum F Los Angeles Coliseum Riverfront Stadium Riverfront Stadium Riverfront Stadium Riverfront Stadium Riverfront Stadium Riverfront Stadium Riverfront Stadium Riverfront Stadium Rich Stadium Riverfront Stadium
Sept. 7 Sept. 14 Sept. 18 Sept. 18 Sept. 28 Oct. 5 Oct. 19 Oct. 26 Nov. 2 Nov. 30 Dec. 7 Dec. 12 REGULAI Page. 21 Page. 21 Oct. 11 Oct. 18 Oct. 25 Nov. 3 Oct. 11 Oct. 18 Oct. 25 Nov. 15 Nov. 30 Dec. 6 Dec. 13 Dec. 6 Dec. 13 Dec. 6 Dec. 19 Dec. 6 Dec. 27	at Kansas City Chiefs	W-L	14-24 *36-33 30-13 7-44 34-28 9-30 24-17 24-17 24-17 24-17 24-17 24-20 28-34 31-7 3-34 409-394 1933 COACH: SCORE 23-21 409-394 1933 29-31 14-20 16-10 16-10 16-10 16-10 16-10 16-10 16-10 16-10 16-10 16-10 16-10 16-10 16-10 16-10 16-10 16-10 16-10 16-10 20-27 *30-27 24-34 24-34 17-21	ATT. 43,430 52,714 78,779 55,146 51,230 54,283 53,844 50,815 52,423 32,130 54,410 53,003 56,062 511,619 ATT. 59,387 53,498 GINS, — 18,074 31,739 41,744 40,179 53,692 52,700 53,840 25,758 59,910 41,135 46,489 77,331 46,489 77,331 44,424 49,775	Arrowhead Stadium Riverfront Stadium/*OT Cleveland Stadium/*Thursday night Riverfront Stadium/*Interstadium Milwaukee County Stadium Riverfront Stadium/Monday night Riverfront Stadium/Monday night Riverfront Stadium Pontiac Silverdome Astrodome Riverfront Stadium Mile High Stadium Riverfront Stadium Mile High Stadium Riverfront Stadium Riverfront Stadium Riverfront Stadium Riverfront Stadium Riverfront Stadium Riverfront Stadium Riverfront Stadium Riverfront Stadium Riverfront Stadium Riverfront Stadium Riverfront Stadium Riverfront Stadium Riverfront Stadium PT. 22 — Game canceled due to players' strike Riverfront Stadium/strike replacement game Kingdome/strike replacement game Kingdome/strike replacement game Three Rivers Stadium Riverfront Stadium/strike replacement game Riverfront Stadium Riverf	DATE Sept. 9 Sept. 16 Sept. 23 Oct. 1 Oct. 7 Oct. 14 Oct. 22 Oct. 28 Nov. 4 Nov. 11 Nov. 18 Nov. 25 Dec. 2 Dec. 9 Dec. 16 Dec. 23 Dec. 30 REGULA Jan. 6 Jan. 13 DATE Sept. 1 Sept. 8 Sept. 15 Sept. 22 Sept. 29 Oct. 6 Oct. 13 Oct. 21 Oct. 21 Oct. 21 Nov. 10 Nov. 17 Nov. 24	OPPONENT N.Y. JETS. at San Diego Chargers. NEW ENGLAND PATRIOTS at Seattle Seahawks at L.A. Rams. at Houston Oilers. at Cleveland Browns. at Atlanta Falcons. NEW ORLEANS SAINTS. BYE — PITTSBURGH STEELERS. INDIANAPOLIS COLTS. at Pittsburgh Steelers. SAN FRANCISCO 49ERS. at L.A. Raiders. HOUSTON OILERS. CLEVELAND BROWNS. R-SEASON TOTALS HOUSTON OILERS. at L.A. Raiders. HOUSTON OILERS. at L.A. Raiders. HOUSTON OILERS. at L.A. Raiders. HOUSTON OILERS. at L.A. Raiders. HOUSTON OILERS. AT Denver Broncos. HOUSTON OILERS. at Cleveland Browns. WASHINGTON REDSKINS. BYE — SEATTLE SEAHAWKS. at Dallas Cowboys at Buffalo Bills. at Houston Oilers. CLEVELAND BROWNS. PITTSBURGH STEELERS. at Philadelphia Eagles. L.A. RAIDERS.	W-L	COACH: SCORE 25-20 21-16 41-7 16-31 *34-31 17-48 34-13 17-38 7-21 27-3 20-34 16-12 *17-20 40-20 27-24 40-20 27-24 40-20 21-16 SCORE 14-45 7-30 13-14 27-34 7-13 23-35 16-35 3-35 23-21 *27-33 10-17 14-38	**SAM WY** **ATT.** 56,467 48,098 56,470 60,135 62,619 53,501 78,567 53,214 60,064 60,061 58,200 60,084 60,041	CHE STADIUM/NOTES Riverfront Stadium San Diego Jack Murphy Stadium Riverfront Stadium Kingdome/Monday night Anaheim Stadium/*OT Astrodome Cleveland Stadium/Monday night Atlanta-Fulton County Stadium/Sun. night Riverfront Stadium/Sunday night Riverfront Stadium/Sunday night Riverfront Stadium/TOT Los Angeles Coliseum Riverfront Stadium F Ragular-season home att.: 473,288 F Riverfront Stadium
Sept. 7 Sept. 14 Sept. 18 Sept. 18 Sept. 28 Oct. 5 Oct. 19 Oct. 26 Nov. 2 Nov. 30 Dec. 7 Dec. 12 REGULAI Page. 21 Page. 21 Oct. 11 Oct. 18 Oct. 25 Nov. 3 Oct. 11 Oct. 18 Oct. 25 Nov. 15 Nov. 30 Dec. 6 Dec. 13 Dec. 6 Dec. 13 Dec. 6 Dec. 19 Dec. 6 Dec. 27	at Kansas City Chiefs	W-L	14-24 *36-33 30-13 7-44 34-28 9-30 24-17 24-17 24-17 24-17 24-17 24-20 28-34 31-7 3-34 409-394 1933 COACH: SCORE 23-21 409-394 1933 29-31 14-20 16-10 16-10 16-10 16-10 16-10 16-10 16-10 16-10 16-10 16-10 16-10 16-10 16-10 16-10 16-10 16-10 16-10 16-10 20-27 *30-27 24-34 24-34 17-21	ATT. 43,430 52,714 78,779 55,146 51,230 54,283 53,844 50,815 52,423 32,130 54,410 53,003 56,062 511,619 ATT. 59,387 53,498 GINS, — 18,074 31,739 41,744 40,179 53,692 52,700 53,840 25,758 59,910 41,135 46,489 77,331 46,489 77,331 44,424 49,775	Arrowhead Stadium Riverfront Stadium/*OT Cleveland Stadium/*Thursday night Riverfront Stadium/*Interstadium Milwaukee County Stadium Riverfront Stadium/Monday night Riverfront Stadium/Monday night Riverfront Stadium Pontiac Silverdome Astrodome Riverfront Stadium Mile High Stadium Riverfront Stadium Mile High Stadium Riverfront Stadium Riverfront Stadium Riverfront Stadium Riverfront Stadium Riverfront Stadium Riverfront Stadium Riverfront Stadium Riverfront Stadium Riverfront Stadium Riverfront Stadium Riverfront Stadium Riverfront Stadium Riverfront Stadium PT. 22 — Game canceled due to players' strike Riverfront Stadium/strike replacement game Kingdome/strike replacement game Kingdome/strike replacement game Three Rivers Stadium Riverfront Stadium/strike replacement game Riverfront Stadium Riverf	DATE Sept. 9 Sept. 16 Sept. 23 Oct. 1 Oct. 7 Oct. 14 Oct. 22 Oct. 28 Nov. 4 Nov. 11 Nov. 18 Nov. 25 Dec. 9 Dec. 16 Dec. 23 Dec. 30 REGULA Jan. 6 Jan. 13 3-13-0 DATE Sept. 1 Sept. 8 Sept. 15 Sept. 22 Sept. 29 Oct. 6 Oct. 13 Oct. 21 Nov. 3 Nov. 10 Nov. 17	OPPONENT N.Y. JETS	W-L W-W W-W W-W W-W W-W W-W W-W	COACH: SCORE 25-20 21-16 41-7 16-31 *34-31 17-48 34-13 17-34 7-21 27-3 20-34 16-12 *17-20 7-24 40-20 21-14 360-352 VILD CARD 41-14 DIVISIONAL 10-20 1990 COACH: SCORE 14-45 7-30 13-14 27-34 7-13 23-35 16-35 23-21 *27-33 10-17 14-38 27-24 43-37	8 SAM WY ATT. 56,467 48,098 56,470 60,135 62,619 53,501 78,567 53,214 60,067 60,064 60,051 58,200 60,084 54,132 60,044 60,012 PLAYOF 60,012 PLAYOF 60,012 PLAYOF 92,045 3 SAM WY ATT. 72,855 56,463 78,269 52,038 60,010 63,275 80,131 58,634 55,077 55,503 63,189	CHE STADIUM/NOTES Riverfront Stadium San Diego Jack Murphy Stadium Riverfront Stadium Kingdome/Monday night Anaheim Stadium/*OT Astrodome Cleveland Stadium/Monday night Atlanta-Fulton County Stadium/Sun. night Riverfront Stadium Riverfront Stadium/Sunday night Riverfront Stadium Riverfront Stadium Riverfront Stadium Riverfront Stadium Riverfront Stadium Riverfront Stadium Riverfront Stadium Riverfront Stadium Riverfront Stadium Riverfront Stadium Riverfront Stadium Riverfront Stadium Riverfront Stadium F Los Angeles Coliseum F Riverfront Stadium F Regular-season home att.: 473,288 F Riverfront Stadium F Los Angeles Coliseum F Los Angeles Coliseum F Los Angeles Coliseum Riverfront Stadium Riverfront St
Sept. 7 Sept. 14 Sept. 18 Sept. 18 Sept. 28 Oct. 5 Oct. 19 Oct. 26 Nov. 2 Nov. 30 Dec. 7 Dec. 12 REGULAI Page. 21 Page. 21 Oct. 11 Oct. 18 Oct. 25 Nov. 3 Oct. 11 Oct. 18 Oct. 25 Nov. 15 Nov. 30 Dec. 6 Dec. 13 Dec. 6 Dec. 13 Dec. 6 Dec. 19 Dec. 6 Dec. 27	at Kansas City Chiefs	W-L	14-24 *36-33 30-13 7-44 34-28 9-30 24-17 24-17 24-17 24-17 24-17 24-20 28-34 31-7 3-34 409-394 1933 COACH: SCORE 23-21 409-394 1933 29-31 14-20 16-10 16-10 16-10 16-10 16-10 16-10 16-10 16-10 16-10 16-10 16-10 16-10 16-10 16-10 16-10 16-10 16-10 16-10 20-27 *30-27 24-34 24-34 17-21	ATT. 43,430 52,714 78,779 55,146 51,230 54,283 53,844 50,815 52,423 32,130 54,410 53,003 56,062 511,619 ATT. 59,387 53,498 GINS, — 18,074 31,739 41,744 40,179 53,692 52,700 53,840 25,758 59,910 41,135 46,489 77,331 46,489 77,331 44,424 49,775	Arrowhead Stadium Riverfront Stadium/*OT Cleveland Stadium/*Thursday night Riverfront Stadium/*Interstadium Milwaukee County Stadium Riverfront Stadium/Monday night Riverfront Stadium/Monday night Riverfront Stadium Pontiac Silverdome Astrodome Riverfront Stadium Mile High Stadium Riverfront Stadium Mile High Stadium Riverfront Stadium Riverfront Stadium Riverfront Stadium Riverfront Stadium Riverfront Stadium Riverfront Stadium Riverfront Stadium Riverfront Stadium Riverfront Stadium Riverfront Stadium Riverfront Stadium Riverfront Stadium Riverfront Stadium PT. 22 — Game canceled due to players' strike Riverfront Stadium/strike replacement game Kingdome/strike replacement game Kingdome/strike replacement game Three Rivers Stadium Riverfront Stadium/strike replacement game Riverfront Stadium Riverf	DATE Sept. 9 Sept. 16 Sept. 23 Oct. 1 Oct. 7 Oct. 14 Oct. 22 Oct. 28 Nov. 4 Nov. 11 Nov. 18 Nov. 25 Dec. 2 Dec. 9 Dec. 16 Dec. 23 Dec. 30 REGULA Jan. 6 Jan. 13 DATE Sept. 1 Sept. 1 Sept. 1 Sept. 22 Sept. 29 Oct. 6 Oct. 13 Oct. 21 Oct. 21 Oct. 21 Oct. 21 Oct. 21 Oct. 21 Oct. 21 Oct. 21 Oct. 21 Dec. 9 Dec. 1 Dec. 9 Dec. 1 Dec. 9 Dec. 1 Dec. 9 Dec. 1 Dec. 9 Dec. 1	OPPONENT N.Y. JETS	March Marc	COACH: SCORE 25-20 21-16 41-7 16-31 *34-31 17-48 34-13 17-38 7-21 27-3 20-34 16-12 *17-20 40-20 21-14 360-352 VILD CARD 41-14 30IVISIONAL 10-20 19-39 COACH: SCORE 14-45 7-30 13-14 27-34 7-13 23-35 16-35 23-21 *27-33 10-17 14-38 27-24 13-37 10-17	**SAM WY** **ATT.** 56,467 48,098 56,470 60,135 62,619 53,501 78,567 53,214 60,064 60,061 58,200 60,084 60,041	CHE STADIUM/NOTES Riverfront Stadium San Diego Jack Murphy Stadium Riverfront Stadium Kingdome/Monday night Anaheim Stadium/*OT Astrodome Cleveland Stadium/Monday night Atlanta-Fulton County Stadium/Sun. night Riverfront Stadium/Sunday night Riverfront Stadium/Sunday night Riverfront Stadium/*OT Los Angeles Coliseum Riverfront Stadium F Los Angeles Coliseum ATH IN AFC CENTRAL CHE STADIUM/NOTES Mile High Stadium Riverfront
Sept. 7 Sept. 14 Sept. 18 Sept. 18 Sept. 28 Oct. 5 Oct. 19 Oct. 26 Nov. 2 Nov. 30 Dec. 7 Dec. 12 REGULAI Page. 21 Page. 21 Oct. 11 Oct. 18 Oct. 25 Nov. 3 Oct. 11 Oct. 18 Oct. 25 Nov. 15 Nov. 30 Dec. 6 Dec. 13 Dec. 6 Dec. 13 Dec. 6 Dec. 19 Dec. 6 Dec. 27	at Kansas City Chiefs	W-L	14-24 *36-33 30-13 7-44 34-28 9-30 24-17 24-17 24-17 24-17 24-17 24-20 28-34 31-7 3-34 409-394 1933 COACH: SCORE 23-21 409-394 1933 29-31 14-20 16-10 16-10 16-10 16-10 16-10 16-10 16-10 16-10 16-10 16-10 16-10 16-10 16-10 16-10 16-10 16-10 16-10 16-10 20-27 *30-27 24-34 24-34 17-21	ATT. 43,430 52,714 78,779 55,146 51,230 54,283 53,844 50,815 52,423 32,130 54,410 53,003 56,062 511,619 ATT. 59,387 53,498 GINS, — 18,074 31,739 41,744 40,179 53,692 52,700 53,840 25,758 59,910 41,135 46,489 77,331 46,489 77,331 44,424 49,775	Arrowhead Stadium Riverfront Stadium/*OT Cleveland Stadium/*Thursday night Riverfront Stadium/*Interstadium Milwaukee County Stadium Riverfront Stadium/Monday night Riverfront Stadium/Monday night Riverfront Stadium Pontiac Silverdome Astrodome Riverfront Stadium Mile High Stadium Riverfront Stadium Mile High Stadium Riverfront Stadium Riverfront Stadium Riverfront Stadium Riverfront Stadium Riverfront Stadium Riverfront Stadium Riverfront Stadium Riverfront Stadium Riverfront Stadium Riverfront Stadium Riverfront Stadium Riverfront Stadium Riverfront Stadium PT. 22 — Game canceled due to players' strike Riverfront Stadium/strike replacement game Kingdome/strike replacement game Kingdome/strike replacement game Three Rivers Stadium Riverfront Stadium/strike replacement game Riverfront Stadium Riverf	DATE Sept. 9 Sept. 16 Sept. 23 Oct. 1 Oct. 7 Oct. 14 Oct. 22 Oct. 28 Nov. 4 Nov. 11 Nov. 18 Nov. 25 Dec. 2 Dec. 9 Dec. 16 Dec. 23 Dec. 30 REGULA Jan. 6 Jan. 13 DATE Sept. 1 Sept. 8 Sept. 12 Sept. 29 Oct. 6 Oct. 13 Oct. 21 Oct. 27 Nov. 3 Nov. 10 Nov. 17 Nov. 24 Dec. 1 Dec. 1 Dec. 1 Dec. 1 Dec. 1 Dec. 1 Dec. 1 Dec. 1 Dec. 20 Dec. 15 Dec. 1 Dec. 1 Dec. 1 Dec. 1 Dec. 1 Dec. 20	OPPONENT N.Y. JETS. at San Diego Chargers. NEW ENGLAND PATRIOTS at Seattle Seahawks. at L.A. Rams. at Houston Oilers. at Cleveland Browns. at Atlanta Falcons. NEW ORLEANS SAINTS. — BYE — PITSBURGH STEELERS. INDIANAPOLIS COLTS. at Pittsburgh Steelers. SAN FRANCISCO 49ERS. at L.A. Raiders. HOUSTON OILERS. CLEVELAND BROWNS. R-SEASON TOTALS HOUSTON OILERS. at L.A. Raiders. HOUSTON OILERS. at L.A. Raiders. HOUSTON OILERS. at L.A. Raiders. HOUSTON OILERS. at L.A. Raiders. HOUSTON OILERS. at L.A. Raiders. HOUSTON OILERS. at Leveland Browns at Cleveland Browns WASHINGTON REDSKINS. — BYE — SEATTLE SEAHAWKS. at Dallas Cowboys at Buffalo Bills. at Houston Oilers. CLEVELAND BROWNS PITSBURGH STEELERS. at Philadelphia Eagles. L.A. RAIDERS. N.Y. GIANTS. at Miami Dolphins. at at Pittsburgh Steelers. NEW ENGLAND PATRIOTS	W-L	COACH: SCORE 25-20 21-16 41-7 16-31 *34-31 17-48 34-13 17-38 34-31 17-48 34-13 17-34 16-12 *17-20 7-24 40-20 21-14 360-32 VILD CARRE 41-14 DIVISIONAL 10-20 1919 COACH: SCORE 14-45 7-30 13-14 27-34 7-13 23-35 16-35 3-35 16-35 3-35 16-35 3-35 16-35 3-35 16-35 3-35 16-35 3-35 16-35 3-35 16-35 3-35 16-35 3-35 16-35 3-35 16-35 3-35 16-35 3-35 16-35 3-35 16-35 3-35 16-35 3-35 16-35 3-37 10-17 14-38 27-24 13-37 10-17	**SAM WY** **ATT.** 56,467 48,098 56,470 60,135 62,619 53,501 78,567 53,214 60,064 60,051 58,200 60,084 54,132 60,044 60,041 **PLAYOF 60,012 **PLAYOF 92,045 **SAM WY** **ATT.** 72,855 56,463 78,269 52,038 60,010 63,275 80,131 58,634 65,077 55,503 63,189 52,044 45,063 60,616 635,420 46,394	CHE STADIUM/NOTES Riverfront Stadium San Diego Jack Murphy Stadium Riverfront Stadium Kingdome/Monday night Anaheim Stadium/OT Astrodome Cleveland Stadium/Monday night Atlanta-Fulton County Stadium/Sun. night Riverfront Stadium/Sunday night Riverfront Stadium/Sunday night Riverfront Stadium/Sunday night Riverfront Stadium/OT Los Angeles Coliseum Riverfront Stadium Regular-season home att.: 473,288 F Riverfront Stadium F Los Angeles Coliseum F Los Angeles Coliseum ATH IN AFC CENTRAL CHE STADIUM/NOTES Mile High Stadium Riverfront Stadium
Sept. 7 Sept. 14 Sept. 18 Sept. 18 Sept. 28 Oct. 5 Oct. 19 Oct. 26 Nov. 2 Nov. 30 Dec. 7 Dec. 12 REGULAI Page. 21 Page. 21 Oct. 11 Oct. 18 Oct. 25 Nov. 3 Oct. 11 Oct. 18 Oct. 25 Nov. 15 Nov. 30 Dec. 6 Dec. 13 Dec. 6 Dec. 13 Dec. 6 Dec. 19 Dec. 6 Dec. 27	at Kansas City Chiefs	W-L	14-24 *36-33 30-13 7-44 34-28 9-30 24-17 24-17 24-17 24-17 24-17 24-20 28-34 31-7 3-34 409-394 1933 COACH: SCORE 23-21 409-394 1933 29-31 14-20 16-10 16-10 16-10 16-10 16-10 16-10 16-10 16-10 16-10 16-10 16-10 16-10 16-10 16-10 16-10 16-10 16-10 16-10 20-27 *30-27 24-34 24-34 17-21	ATT. 43,430 52,714 78,779 55,146 51,230 54,283 53,844 50,815 52,423 32,130 54,410 53,003 56,062 511,619 ATT. 59,387 53,498 GINS, — 18,074 31,739 41,744 40,179 53,692 52,700 53,840 25,758 59,910 41,135 46,489 77,331 46,489 77,331 44,424 49,775	Arrowhead Stadium Riverfront Stadium/*OT Cleveland Stadium/*Thursday night Riverfront Stadium/*Thursday night Riverfront Stadium Milwaukee County Stadium Riverfront Stadium Monday night Riverfront Stadium Pontiac Silverdome Astrodome Riverfront Stadium Riverfront Stadium Mile High Stadium Riverfront Stadium Riverfront Stadium Riverfront Stadium Riverfront Stadium Riverfront Stadium Riverfront Stadium Riverfront Stadium Riverfront Stadium Riverfront Stadium Riverfront Stadium Riverfront Stadium Riverfront Stadium Riverfront Stadium Riverfront Stadium PT. 22 — Game canceled due to players' strike Riverfront Stadium/strike replacement game Kingdome/strike replacement game Kingdome/strike replacement game S, OCT. 15 — Riverfront Stadium/strike replacement game Riverfront Stadium Riverf	DATE Sept. 9 Sept. 16 Sept. 23 Oct. 1 Oct. 7 Oct. 14 Oct. 22 Oct. 28 Nov. 4 Nov. 11 Nov. 18 Nov. 25 Dec. 2 Dec. 9 Dec. 16 Dec. 23 Dec. 30 REGULA Jan. 6 Jan. 13 DATE Sept. 1 Sept. 8 Sept. 12 Sept. 29 Oct. 6 Oct. 13 Oct. 21 Oct. 27 Nov. 3 Nov. 10 Nov. 17 Nov. 24 Dec. 1 Dec. 1 Dec. 1 Dec. 1 Dec. 1 Dec. 1 Dec. 1 Dec. 1 Dec. 20 Dec. 15 Dec. 1 Dec. 1 Dec. 1 Dec. 1 Dec. 1 Dec. 20	OPPONENT N.Y. JETS. at San Diego Chargers. NEW ENGLAND PATRIOTS at Seattle Seahawks. at L.A. Rams. at Houston Oilers. at Cleveland Browns. at Atlanta Falcons. NEW ORLEANS SAINTS. — BYE — PITSBURGH STEELERS. INDIANAPOLIS COLTS. at Pittsburgh Steelers. SAN FRANCISCO 49ERS. at L.A. Raiders. HOUSTON OILERS. CLEVELAND BROWNS. R-SEASON TOTALS HOUSTON OILERS. at L.A. Raiders. HOUSTON OILERS. at L.A. Raiders. HOUSTON OILERS. at L.A. Raiders. HOUSTON OILERS. at L.A. Raiders. HOUSTON OILERS. at L.A. Raiders. HOUSTON OILERS. at Leveland Browns at Cleveland Browns WASHINGTON REDSKINS. — BYE — SEATTLE SEAHAWKS. at Dallas Cowboys at Buffalo Bills. at Houston Oilers. CLEVELAND BROWNS PITSBURGH STEELERS. at Philadelphia Eagles. L.A. RAIDERS. N.Y. GIANTS. at Miami Dolphins. at at Pittsburgh Steelers. NEW ENGLAND PATRIOTS	W-L	COACH: SCORE 25-20 21-16 41-7 16-31 *34-31 17-48 34-13 17-38 7-21 27-3 20-34 16-12 *17-20 40-20 21-14 360-352 VILD CARD 41-14 30IVISIONAL 10-20 19-39 COACH: SCORE 14-45 7-30 13-14 27-34 7-13 23-35 16-35 23-21 *27-33 10-17 14-38 27-24 13-37 10-17	**SAM WY** **ATT.** 56,467 48,098 56,470 60,135 62,619 53,501 78,567 53,214 60,064 60,061 58,200 60,084 60,041	CHE STADIUM/NOTES Riverfront Stadium San Diego Jack Murphy Stadium Riverfront Stadium Kingdome/Monday night Anaheim Stadium/*OT Astrodome Cleveland Stadium/Monday night Atlanta-Fulton County Stadium/Sun. night Riverfront Stadium/Sunday night Riverfront Stadium/Sunday night Riverfront Stadium/*OT Los Angeles Coliseum Riverfront Stadium F Los Angeles Coliseum ATH IN AFC CENTRAL CHE STADIUM/NOTES Mile High Stadium Riverfront

		400			8-8-0 (6-2 HOME, 2-6 ROAD		JAVE CHIII	I A (1.6) E	RUCE COSLET (7-2)
E 44.0	(2 F HOME 2 C BOAD)	1992	2	ATH IN ACC CENTRAL	DATE	OPPONENT		SCORE		STADIUM/NOTES
5-11-0	(3-5 HOME, 2-6 ROAD)	COACH:	DAVE C	4TH IN AFC CENTRAL	Sept. 1	at St. Louis Rams		16-26		Trans World Dome
DATE		SCORE		STADIUM/NOTES	Sept. 8	at San Diego Chargers	L	14-27	55,880	San Diego Jack Murphy Stadium
Sept. 6	at Seattle Seahawks W	21-3	57,350	Kingdome		NEW ORLEANS SAINTS — BYE —	W	30-15	45,412	Cinergy Field
Sept. 13	L.A. RAIDERSW	*24-21	54,240	Riverfront Stadium/*OT	Sept. 29	DENVER BRONCOS		10-14	51,798	Cinergy Field
Sept. 20	at Green Bay PackersL MINNESOTA VIKINGSL		57,272 53,847	Lambeau Field Riverfront Stadium	Oct. 6	HOUSTON OILERS			44,680	Cinergy Field/Sunday night/*OT
Oct. 4	— BYE —	1-42	55,047	Riveriioni Stadium	Oct. 13 Oct. 20	at Pittsburgh Steelers at San Francisco 49ers		10-20 21-28	58,875 63,218	Three Rivers Stadium 3Com Park
Oct. 11	HOUSTON OILERSL		54,254	Riverfront Stadium	Oct. 27	JACKSONVILLE JAGUARS.	W	28-21	45,890	Cinergy Field
Oct. 19 Oct. 25	at Pittsburgh SteelersL at Houston OilersL		55,411 58,701	Three Rivers Stadium/Monday night Astrodome	Nov. 3 Nov. 10	at Baltimore Ravens PITTSBURGH STEELERS	W	24-21 34-24	60,743 57,265	Memorial Stadium Cinergy Field
Nov. 1	CLEVELAND BROWNSW	30-10	54,765	Riverfront Stadium	Nov. 17	at Buffalo Bills		17-31	75,549	Rich Stadium
Nov. 8 Nov. 15	at Chicago BearsW at N.Y. JetsL		56,120 60,196	Soldier Field/Sunday night/*OT Giants Stadium	Nov. 24	ATLANTA FALCONS	W	41-31	44,868	Cinergy Field
Nov. 13	DETROIT LIONSL		48,574	Riverfront Stadium	Dec. 1 Dec. 8	at Jacksonville Jaguars BALTIMORE RAVENS	L W	27-30 21-14	57,408 43,022	Jacksonville Municipal Stadium Cinergy Field
Nov. 29	PITTSBURGH STEELERSL	9-21	54,253	Riverfront Stadium	Dec. 15	at Houston Oilers	W	21-13	15,131	Astrodome
Dec. 6 Dec. 13	at Cleveland BrownsL at San Diego ChargersL	21-37 10-27	68,368 50,579	Cleveland Stadium San Diego Jack Murphy Stadium	Dec. 22	INDIANAPOLIS COLTS		31-24		Cinergy Field
Dec. 20	NEW ENGLAND PATRIOTS W	20-10	45,355	Riverfront Stadium	REGULA	R-SEASON TOTALS	8-8-0	372-369		Regular-season home att.: 382,324
Dec. 27	INDIANAPOLIS COLTSL	17-21	47,837	Riverfront Stadium				199	7	
REGULA	AR-SEASON TOTALS 5-11-0	274-364	_	Regular-season home att.: 413,125	7-9-0 (6-2 HOME, 1-7 ROAD				4TH IN AFC CENTRAL
		199	3		DATE			OACH:		
3-13-0	(3-5 HOME, 0-8 ROAD)			4TH IN AFC CENTRAL	DATE Aug. 21	OPPONENT		SCORE 24-21		STADIUM/NOTES Cinergy Field
		COACH:			Aug. 31 Sept. 7	ARIZONA CARDINALS at Baltimore Ravens		10-23		Memorial Stadium
DATE		SCORE		STADIUM/NOTES	Sept. 14	— BYE —				
Sept. 5 Sept. 12	at Cleveland BrownsL INDIANAPOLIS COLTSL		75,508 50,299	Cleveland Stadium Riverfront Stadium		at Denver Broncos N.Y. JETS			73,871 57,209	Mile High Stadium Cinergy Field
Sept. 19	at Pittsburgh SteelersL	7-34	53,682	Three Rivers Stadium	Oct. 5	at Jacksonville Jaguars				ALLTEL Stadium
	SEATTLE SEAHAWKSL	10-19	46,880	Riverfront Stadium	Oct. 12	at Tennessee Oilers	L	7-30	17,071	Liberty Bowl (Memphis)
Oct. 3 Oct. 10	BYE — at Kansas City ChiefsL	15-17	75,394	Arrowhead Stadium	Oct. 19 Oct. 26	PITTSBURGH STEELERS at N.Y. Giants			60,020 72,584	Cinergy Field Giants Stadium
Oct. 17	CLEVELAND BROWNSL	17-28	55,647	Riverfront Stadium	Nov. 2	SAN DIEGO CHARGERS		38-31	53,754	Cinergy Field
Oct. 24	at Houston OilersL	12-28	50,039	Astrodome	Nov. 9	at Indianapolis Colts		28-13	58,473	RCA Dome
Oct. 31 Nov. 7	— BYE — PITTSBURGH STEELERSL	16-24	51.202	Riverfront Stadium	Nov. 16 Nov. 23	at Pittsburgh Steelers JACKSONVILLE JAGUARS.	L	3-20 31-26	55,226 55,158	Three Rivers Stadium Cinergy Field
Nov. 14	HOUSTON OILERSL	3-38	42,347	Riverfront Stadium	Nov. 30	at Philadelphia Eagles	L	42-44	66,623	Veterans Stadium
Nov. 21 Nov. 28	at N.Y. JetsL L.A. RAIDERSW		64,264 43,272	Giants Stadium	Dec. 4	TENNESSEE OILERS	W	41-14	49,086	Cinergy Field/Thursday night
Dec. 5	at San Francisco 49ersL	8-21	60,039	Riverfront Stadium Candlestick Park/Sunday night	Dec. 14 Dec. 21	DALLAS COWBOYS BALTIMORE RAVENS		31-24 16-14	50,917	Cinergy Field Cinergy Field
Dec. 12	at New England PatriotsL	2-7	29,794	Foxboro Stadium		R-SEASON TOTALS		355-405		Regular-season home att.: 439,831
Dec. 19 Dec. 26	L.A. RAMŠW ATLANTA FALCONSW	15-3 21-17	36,612 27,014	Riverfront Stadium Riverfront Stadium				199		
Jan. 2	at New Orleans SaintsL	13-20		Louisiana Superdome	3-13-0	(1-7 HOME, 2-6 ROA	ום	133	•	5TH IN AFC CENTRAL
DECI II A	D CEACON TOTAL C 2.42.0			D " 050.070	0 .0 0	(1 1 110 mz, z 0 100 A				OTHER AND GENTLAND
NEGGE	AR-SEASON TOTALS 3-13-0	187-319	_	Regular-season home att.: 353,273		HE		OACH:	BRUCE CO	DSLET
KEGOLA	R-SEASON TOTALS 3-13-0	187-319 199 4		Regular-season home att.: 353,273	DATE	OPPONENT HE	AD C	OACH: E		OSLET STADIUM/NOTES
	(2-6 HOME, 1-7 ROAD)			3RD IN AFC CENTRAL	Sept. 6	OPPONENT TENNESSEE OILERS	W-L	SCORE 14-23	ATT. 55,848	STADIUM/NOTES Cinergy Field
	(2-6 HOME, 1-7 ROAD)		4	3RD IN AFC CENTRAL	Sept. 6 Sept. 13	OPPONENT TENNESSEE OILERSat Detroit Lions	W-L L	\$CORE 14-23 *34-28	ATT. 55,848 66,354	STADIUM/NOTES Cinergy Field Pontiac Silverdome/*OT
	(2-6 HOME, 1-7 ROAD) HEAD OPPONENT W-L	1994 COACH: SCORE	DAVE SH	3RD IN AFC CENTRAL	Sept. 6 Sept. 13 Sept. 20	OPPONENT TENNESSEE OILERS	W-L L W	14-23 *34-28 6-13	ATT. 55,848 66,354 56,346	STADIUM/NOTES Cinergy Field
3-13-0 DATE Sept. 4	(2-6 HOME, 1-7 ROAD) HEAD OPPONENT CLEVELAND BROWNSL	1994 COACH: SCORE 20-28	DAVE SE ATT. 52,778	3RD IN AFC CENTRAL HULA STADIUM/NOTES Riverfront Stadium	Sept. 6 Sept. 13 Sept. 20 Sept. 27	OPPONENT TENNESSEE OILERSat Detroit LionsGREEN BAY PACKERSat Baltimore Ravens	W-L L W	14-23 *34-28 6-13	ATT. 55,848 66,354	STADIUM/NOTES Cinergy Field Pontiac Silverdome/*OT Cinergy Field
3-13-0 DATE Sept. 4 Sept. 11	(2-6 HOME, 1-7 ROAD) HEAD OPPONENT CLEVELAND BROWNSL at San Diego ChargersL	1994 COACH: SCORE 20-28 10-27	DAVE SE ATT. 52,778 53,217	3RD IN AFC CENTRAL HULA STADIUM/NOTES Riverfront Stadium San Diego Jack Murphy Stadium	Sept. 6 Sept. 13 Sept. 20 Sept. 27 Oct. 4	OPPONENT TENNESSEE OILERS	W-L L W L	14-23 *34-28 6-13 24-31	ATT . 55,848 66,354 56,346 68,154	STADIUM/NOTES Cinergy Field Pontiac Silverdome/*OT Cinergy Field Ravens Stadium at Camden Yards/ Sunday night
3-13-0 DATE Sept. 4 Sept. 11 Sept. 18 Sept. 25	(2-6 HOME, 1-7 ROAD)	1994 COACH: SCORE 20-28 10-27 28-31 13-20	DAVE SI ATT. 52,778 53,217 46,640 44,253	3RD IN AFC CENTRAL HULA STADIUM/NOTES Riverfront Stadium San Diego Jack Murphy Stadium Riverfront Stadium Astrodome	Sept. 6 Sept. 13 Sept. 20 Sept. 27 Oct. 4 Oct. 11 Oct. 18	OPPONENT TENNESSEE OILERS	W-LWL	14-23 *34-28 6-13 24-31 25-20 14-44	55,848 66,354 56,346 68,154 59,979 33,288	Cinergy Field Pontiac Silverdome/*OT Cinergy Field Ravens Stadium at Camden Yards/ Sunday night Cinergy Field Vanderbilt Stadium
3-13-0 DATE Sept. 4 Sept. 11 Sept. 18 Sept. 25 Oct. 2	(2-6 HOME, 1-7 ROAD) HEAD	1994 COACH: SCORE 20-28 10-27 28-31 13-20	DAVE SI ATT. 52,778 53,217 46,640	3RD IN AFC CENTRAL HULA STADIUM/NOTES Riverfront Stadium San Diego Jack Murphy Stadium Riverfront Stadium	Sept. 6 Sept. 13 Sept. 20 Sept. 27 Oct. 4 Oct. 11 Oct. 18 Oct. 25	OPPONENT TENNESSEE OILERS	W-LLL	14-23 *34-28 6-13 24-31 25-20 14-44 10-27	55,848 66,354 56,346 68,154 59,979 33,288 40,089	Cinergy Field Pontiac Silverdome/*OT Cinergy Field Ravens Stadium at Camden Yards/ Sunday night Cinergy Field Vanderbilt Stadium Network Associates Coliseum
3-13-0 DATE Sept. 4 Sept. 11 Sept. 18 Sept. 25	(2-6 HOME, 1-7 ROAD)	1992 COACH: SCORE 20-28 10-27 28-31 13-20 7-23	4. DAVE SI ATT. 52,778 53,217 46,640 44,253 55,056 55,353	3RD IN AFC CENTRAL HULA STADIUM/NOTES Riverfront Stadium San Diego Jack Murphy Stadium Riverfront Stadium Astrodome Riverfront Stadium/Sunday night Three Rivers Stadium	Sept. 6 Sept. 13 Sept. 20 Sept. 27 Oct. 4 Oct. 11 Oct. 18	OPPONENT TENNESSEE OILERS	W-LLL	14-23 *34-28 6-13 24-31 25-20 14-44 10-27 26-33	55,848 66,354 56,346 68,154 59,979 33,288 40,089 59,974	Cinergy Field Pontiac Silverdome/*OT Cinergy Field Ravens Stadium at Camden Yards/ Sunday night Cinergy Field Vanderbilt Stadium
3-13-0 DATE Sept. 4 Sept. 11 Sept. 18 Sept. 25 Oct. 2 Oct. 9 Oct. 16 Oct. 23	(2-6 HOME, 1-7 ROAD)	1992 COACH: SCORE 20-28 10-27 28-31 13-20 7-23 10-14 13-37	4. DAVE SI ATT. 52,778 53,217 46,640 44,253 55,056 55,353 77,588	3RD IN AFC CENTRAL HULA STADIUM/NOTES Riverfront Stadium San Diego Jack Murphy Stadium Riverfront Stadium Astrodome Riverfront Stadium/Sunday night Three Rivers Stadium Cleveland Stadium	Sept. 6 Sept. 13 Sept. 20 Sept. 27 Oct. 4 Oct. 11 Oct. 18 Oct. 25 Nov. 1 Nov. 8 Nov. 15	OPPONENT TENNESSEE OILERS	W-LL	14-23 *34-28 6-13 24-31 25-20 14-44 10-27 26-33 11-24 3-24	55,848 66,354 56,346 68,154 59,979 33,288 40,089 59,974 67,040 64,232	Cinergy Field Pontiac Silverdome/*OT Cinergy Field Ravens Stadium at Camden Yards/ Sunday night Cinergy Field Vanderbilt Stadium Network Associates Coliseum Cinergy Field ALLTEL Stadium Metrodome
3-13-0 DATE Sept. 4 Sept. 11 Sept. 18 Sept. 25 Oct. 2 Oct. 9 Oct. 16 Oct. 23 Oct. 30	(2-6 HOME, 1-7 ROAD) HEAD OPPONENT CLEVELAND BROWNS L at San Diego Chargers L NEW ENGLAND PATRIOTS L at Houston Oilers L MIAMI DOLPHINS L BYE at Pittsburgh Steelers t Cleveland Browns L At Cleveland Browns L DALLAS COWBOYS L	1992 COACH: SCORE 20-28 10-27 28-31 13-20 7-23 10-14 13-37 20-23	DAVE SI ATT. 52,778 53,217 46,640 44,253 55,056 55,353 77,588 57,096	3RD IN AFC CENTRAL HULA STADIUM/NOTES Riverfront Stadium San Diego Jack Murphy Stadium Riverfront Stadium Astrodome Riverfront Stadium/Sunday night Three Rivers Stadium Cleveland Stadium Riverfront Stadium Riverfront Stadium	Sept. 6 Sept. 13 Sept. 20 Sept. 27 Oct. 4 Oct. 11 Oct. 18 Oct. 25 Nov. 1 Nov. 8 Nov. 15 Nov. 22	OPPONENT TENNESSEE OILERS	W-LL	14-23 *34-28 6-13 24-31 25-20 14-44 10-27 26-33 11-24 3-24 13-20	55,848 66,354 56,346 68,154 59,979 33,288 40,089 59,974 67,040 64,232 52,571	Cinergy Field Pontiac Silverdome/*OT Cinergy Field Ravens Stadium at Camden Yards/ Sunday night Cinergy Field Vanderbit Stadium Network Associates Coliseum Cinergy Field ALLTEL Stadium Metrodome Cinergy Field Cinergy Field
3-13-0 DATE Sept. 4 Sept. 11 Sept. 18 Sept. 25 Oct. 20 Oct. 9 Oct. 16 Oct. 23 Oct. 30 Nov. 6 Nov. 13	(2-6 HOME, 1-7 ROAD)	199. COACH: SCORE 20-28 10-27 28-31 13-20 7-23 10-14 13-37 20-23 *20-17 34-31	DAVE SI ATT. 52,778 53,217 46,640 44,253 55,056 55,353 77,586 46,630 54,908	3RD IN AFC CENTRAL HULA STADIUM/NOTES Riverfront Stadium San Diego Jack Murphy Stadium Riverfront Stadium Astrodome Riverfront Stadium/Sunday night Three Rivers Stadium Cleveland Stadium Riverfront Stadium Riverfront Stadium Kingdome/"OT Riverfront Stadium	Sept. 6 Sept. 13 Sept. 20 Sept. 27 Oct. 4 Oct. 11 Oct. 18 Oct. 25 Nov. 1 Nov. 8 Nov. 15	OPPONENT TENNESSEE OILERS	W-LL	14-23 *34-28 6-13 24-31 25-20 14-44 10-27 26-33 11-24 3-24	55,848 66,354 56,346 68,154 59,979 33,288 40,089 59,974 67,040 64,232 52,571 55,432 54,359	Cinergy Field Pontiac Silverdome/*OT Cinergy Field Ravens Stadium at Camden Yards/ Sunday night Cinergy Field Vanderbilt Stadium Network Associates Coliseum Cinergy Field ALLTEL Stadium Metrodome Cinergy Field Cinergy Field Cinergy Field Cinergy Field Cinergy Field Cinergy Field
3-13-0 DATE Sept. 4 Sept. 11 Sept. 18 Sept. 25 Oct. 2 Oct. 9 Oct. 13 Oct. 23 Oct. 30 Nov. 6 Nov. 13 Nov. 20	(2-6 HOME, 1-7 ROAD) HEAD OPPONENT CLEVELAND BROWNS L at San Diego Chargers L NEW ENGLAND PATRIOTS L at Houston Oilers L MIAMI DOLPHINS L BYE at Cleveland Browns L DALLAS COWBOYS L at Seattle Seahawks W HOUSTON OILERS W INDIANAPOLIS COLTS W-	199. COACH: SCORE 20-28 10-27 28-31 13-32 7-23 10-14 13-37 20-23 *20-17 34-31 13-17	DAVE SI ATT. 52,778 53,217 46,640 44,253 55,056 55,353 77,588 57,056 46,630 54,908 55,566	3RD IN AFC CENTRAL HULA STADIUM/NOTES Riverfront Stadium San Diego Jack Murphy Stadium Riverfront Stadium Astrodome Riverfront Stadium/Sunday night Three Rivers Stadium Cleveland Stadium Riverfront Stadium Kingdome/"OT Riverfront Stadium Riverfront Stadium Riverfront Stadium Riverfront Stadium Riverfront Stadium	Sept. 6 Sept. 13 Sept. 20 Sept. 27 Oct. 4 Oct. 11 Oct. 18 Oct. 25 Nov. 1 Nov. 8 Nov. 15 Nov. 22 Nov. 22 Nov. 20 Dec. 6 Dec. 13	OPPONENT TENNESSEE OILERS	W-LLLLLL	14-23 *34-28 6-13 24-31 24-31 25-20 14-44 10-27 26-33 11-24 3-24 13-20 17-34 20-33 26-39	55,848 66,354 56,346 68,154 59,979 33,288 40,089 59,974 67,040 64,232 52,571 55,435 55,179	Cinergy Field Pontiac Silverdome/*OT Cinergy Field Ravens Stadium at Camden Yards/ Sunday night Cinergy Field Vanderbit Stadium Network Associates Coliseum Cinergy Field ALLTEL Stadium Metrodome Cinergy Field Cinergy Field Cinergy Field Cinergy Field Cinergy Field Cinergy Field Cinergy Field Cinergy Field Cinergy Field Cinergy Field Cinergy Field Cinergy Field RCA Dome
3-13-0 DATE Sept. 4 Sept. 11 Sept. 18 Sept. 25 Oct. 20 Oct. 9 Oct. 16 Oct. 23 Oct. 30 Nov. 6 Nov. 13	(2-6 HOME, 1-7 ROAD)	199. COACH: SCORE 20-28 10-27 28-31 13-20 7-23 10-14 13-37 20-23 *20-17 34-31 13-17 13-15	DAVE SI ATT. 52,778 53,217 46,640 44,253 55,056 55,353 77,586 46,630 54,908	3RD IN AFC CENTRAL HULA STADIUM/NOTES Riverfront Stadium San Diego Jack Murphy Stadium Riverfront Stadium Astrodome Riverfront Stadium/Sunday night Three Rivers Stadium Cleveland Stadium Riverfront Stadium Riverfront Stadium Kingdome/"OT Riverfront Stadium	Sept. 6 Sept. 13 Sept. 20 Sept. 27 Oct. 4 Oct. 11 Oct. 18 Oct. 25 Nov. 1 Nov. 8 Nov. 15 Nov. 22 Nov. 29 Dec. 6 Dec. 13 Dec. 20	OPPONENT TENNESSEE OILERS	W-LLL	\$\$\text{SCORE}\$ 14-23 *34-28 6-13 24-31 25-20 14-44 10-27 26-33 11-24 3-24 13-20 17-34 20-33 26-39 25-24	55,848 66,354 56,346 68,154 59,979 33,288 40,089 59,974 67,040 64,232 52,571 55,432 54,359 52,017	Cinergy Field Pontiac Silverdome/*OT Cinergy Field Ravens Stadium at Camden Yards/ Sunday night Cinergy Field Vanderbilt Stadium Network Associates Coliseum Cinergy Field ALLTEL Stadium Metrodome Cinergy Field Cinergy Field Cinergy Field Cinergy Field Cinergy Field Cinergy Field RCA Dome Three Rivers Stadium
3-13-0 DATE Sept. 4 Sept. 11 Sept. 18 Sept. 25 Oct. 2 Oct. 9 Oct. 16 Oct. 23 Oct. 30 Nov. 6 Nov. 13 Nov. 27 Dec. 4	(2-6 HOME, 1-7 ROAD) HEAD OPPONENT CLEVELAND BROWNS L at San Diego Chargers L NEW ENGLAND PATRIOTS L at Houston Oilers L MIAMI DOLPHINS L — BYE — at Pittsburgh Steelers L at Cleveland Browns L DALLAS COWBOYS L at Seattle Seahawks W HOUSTON OILERS WINDIANAPOLIS COLTS L at Denver Broncos L THE STEELERS L AT N.Y. Giants L N.Y. Giants L L DALLAS COWBOYS L L DALLAS COWBOYS L L THOUSTON OILERS WINDIANAPOLIS COLTS L L L THE STEELERS L L L THE STEELERS L L L L TOPPONENT L L L L L L L L L L L L L L L L L L L	1990 COACH: SCORE 20-28 10-27 28-31 13-20 7-23 10-14 13-37 20-23 *20-17 34-31 13-17 13-15 15-38 20-27	DAVE SI ATT. 52,778 53,217 46,640 44,253 55,056 55,353 77,588 57,096 46,630 54,908 55,566 69,714 53,401 67,530	3RD IN AFC CENTRAL HULA STADIUM/NOTES Riverfront Stadium San Diego Jack Murphy Stadium Riverfront Stadium Astrodome Riverfront Stadium/Sunday night Three Rivers Stadium Cleveland Stadium Riverfront Stadium	Sept. 6 Sept. 13 Sept. 20 Sept. 27 Oct. 4 Oct. 11 Oct. 18 Oct. 25 Nov. 1 Nov. 8 Nov. 15 Nov. 22 Nov. 29 Dec. 6 Dec. 13 Dec. 20 Dec. 20	OPPONENT TENNESSEE OILERS	W-LLL	25-20 14-44 10-27 26-33 11-24 3-24 13-20 17-34 20-33 26-39 25-24 0-35	55,848 66,354 56,346 68,154 59,979 33,288 40,089 59,974 67,040 64,232 52,571 55,432 54,359 52,017 49,826	Cinergy Field Pontiac Silverdome/*OT Cinergy Field Ravens Stadium at Camden Yards/ Sunday night Cinergy Field Vanderbilt Stadium Network Associates Coliseum Cinergy Field ALLTEL Stadium Metrodome Cinergy Field Cinergy Field Cinergy Field Cinergy Field Cinergy Field RCA Dome Three Rivers Stadium Cinergy Field
3-13-0 DATE Sept. 4 Sept. 11 Sept. 18 Sept. 25 Oct. 2 Oct. 9 Oct. 16 Oct. 23 Nov. 6 Nov. 13 Nov. 20 Nov. 27 Dec. 4 Dec. 11 Dec. 18	(2-6 HOME, 1-7 ROAD)	1990 COACH: SCORE 20-28 10-27 28-31 13-20 7-23 10-14 13-37 20-23 *20-17 34-31 13-17 13-15 15-38 20-27 7-28	DAVE SI ATT. 52,778 53,217 46,640 44,253 55,056 55,353 77,588 57,096 46,630 54,908 69,714 53,401 67,530 50,110	ARD IN AFC CENTRAL HULA STADIUM/NOTES Riverfront Stadium San Diego Jack Murphy Stadium Riverfront Stadium Astrodome Riverfront Stadium/Sunday night Three Rivers Stadium Cleveland Stadium Riverfront Stadium Kingdome/*OT Riverfront Stadium Riverfront Stadium Mile High Stadium Riverfront Stadium Riverfront Stadium Giants Stadium Riverfront Stadium Riverfront Stadium Riverfront Stadium Riverfront Stadium Riverfront Stadium Riverfront Stadium Riverfront Stadium Riverfront Stadium Riverfront Stadium Riverfront Stadium Sun Devil Stadium Sun Devil Stadium	Sept. 6 Sept. 13 Sept. 20 Sept. 27 Oct. 4 Oct. 11 Oct. 18 Oct. 25 Nov. 1 Nov. 8 Nov. 15 Nov. 22 Nov. 29 Dec. 6 Dec. 13 Dec. 20 Dec. 20	OPPONENT TENNESSEE OILERS	W-L	25-20 14-44 10-27 26-33 11-24 3-24 13-20 17-34 20-33 26-39 25-24 0-35 268-452	55,848 66,354 56,346 68,154 59,979 33,288 40,089 59,974 67,040 64,232 52,571 55,432 54,359 55,179 52,017 49,826	Cinergy Field Pontiac Silverdome/*OT Cinergy Field Ravens Stadium at Camden Yards/ Sunday night Cinergy Field Vanderbilt Stadium Network Associates Coliseum Cinergy Field ALLTEL Stadium Metrodome Cinergy Field Cinergy Field Cinergy Field Cinergy Field Cinergy Field Cinergy Field RCA Dome Three Rivers Stadium
DATE Sept. 4 Sept. 11 Sept. 18 Sept. 25 Oct. 2 Oct. 9 Oct. 16 Oct. 23 Oct. 30 Nov. 13 Nov. 20 Nov. 17 Dec. 18 Dec. 11 Dec. 118 Dec. 24	(2-6 HOME, 1-7 ROAD) HEAD	1990 COACH: SCORE 20-28 10-27 28-31 13-20 7-23 10-14 13-37 20-23 *20-17 34-31 13-15 15-38 20-27 7-7-28 33-30	DAVE SI ATT. 52,778 53,217 46,640 44,253 55,056 55,353 77,588 57,096 46,630 54,908 55,566 69,714 53,401 67,530	ARD IN AFC CENTRAL HULA STADIUM/NOTES Riverfront Stadium San Diego Jack Murphy Stadium Riverfront Stadium Astrodome Riverfront Stadium/Sunday night Three Rivers Stadium Cleveland Stadium Kingdome/'OT Riverfront Stadium Riverfront Stadium Riverfront Stadium Riverfront Stadium Riverfront Stadium Riverfront Stadium Riverfront Stadium Riverfront Stadium Side High Stadium Riverfront Stadium Riverfront Stadium Riverfront Stadium Riverfront Stadium Riverfront Stadium San Devil Stadium Riverfront Stadium	Sept. 6 Sept. 13 Sept. 20 Sept. 27 Oct. 4 Oct. 11 Oct. 18 Oct. 25 Nov. 15 Nov. 29 Dec. 6 Dec. 13 Dec. 20 Dec. 27 REGULA	OPPONENT TENNESSEE OILERS		\$\text{SCORE}\$ 14-23 *34-28 6-13 24-31 25-20 14-44 10-27 26-33 11-24 3-24 13-20 17-34 20-33 26-39 25-24 0-35	55,848 66,354 56,346 68,154 59,979 33,288 40,089 59,974 67,040 64,232 52,571 55,432 54,359 55,179 52,017 49,826	Cinergy Field Pontiac Silverdome/*OT Cinergy Field Ravens Stadium at Camden Yards/ Sunday night Cinergy Field Vanderbilt Stadium Network Associates Coliseum Cinergy Field ALLTEL Stadium Metrodome Cinergy Field Cinergy Field Cinergy Field Cinergy Field Cinergy Field Cinergy Field Cinergy Field RCA Dome Three Rivers Stadium Cinergy Field Regular-season home att.: 444,335
DATE Sept. 4 Sept. 11 Sept. 18 Sept. 25 Oct. 2 Oct. 9 Oct. 16 Oct. 23 Oct. 30 Nov. 13 Nov. 20 Nov. 27 Dec. 4 Dec. 11 Dec. 18 Dec. 24	(2-6 HOME, 1-7 ROAD)	1990 COACH: SCORE 20-28 10-27 28-31 13-20 7-23 10-14 13-37 20-23 *20-17 34-31 13-15 15-38 20-27 7-7-28 33-30 276-406	DAVE SI ATT. 52,778 53,217 46,640 44,253 55,056 55,353 77,588 57,588 54,630 54,908 55,566 69,714 53,401 67,530 50,110 39,923	ARD IN AFC CENTRAL HULA STADIUM/NOTES Riverfront Stadium San Diego Jack Murphy Stadium Riverfront Stadium Astrodome Riverfront Stadium/Sunday night Three Rivers Stadium Cleveland Stadium Riverfront Stadium Kingdome/*OT Riverfront Stadium Riverfront Stadium Mile High Stadium Riverfront Stadium Riverfront Stadium Giants Stadium Riverfront Stadium Riverfront Stadium Riverfront Stadium Riverfront Stadium Riverfront Stadium Riverfront Stadium Riverfront Stadium Riverfront Stadium Riverfront Stadium Riverfront Stadium Sun Devil Stadium Sun Devil Stadium	Sept. 6 Sept. 13 Sept. 20 Sept. 27 Oct. 4 Oct. 11 Oct. 18 Oct. 25 Nov. 15 Nov. 29 Dec. 6 Dec. 13 Dec. 20 Dec. 27 REGULA	OPPONENT TENNESSEE OILERS	W-L W-L W-L W-L W-L W-L W-L W-L W-L W-L	25-20 14-44 10-27 26-33 11-24 3-24 13-20 17-34 20-33 26-39 25-24 0-35 268-452	55,848 66,354 56,346 68,154 59,979 33,288 40,089 59,974 67,040 64,232 52,571 55,132 54,359 55,179 52,017 49,826	Cinergy Field Pontiac Silverdome/*OT Cinergy Field Ravens Stadium at Camden Yards/ Sunday night Cinergy Field Vanderbilt Stadium Network Associates Coliseum Cinergy Field ALLTEL Stadium Metrodome Cinergy Field Cinergy Field Cinergy Field Cinergy Field RCA Dome Three Rivers Stadium Cinergy Field Regular-season home att.: 444,335
DATE Sept. 4 Sept. 11 Sept. 18 Sept. 25 Oct. 2 Oct. 9 Oct. 16 Oct. 23 Oct. 30 Nov. 6 Nov. 13 Nov. 20 Nov. 27 Dec. 4 Dec. 11 Dec. 18 Dec. 24 REGULA	(2-6 HOME, 1-7 ROAD)	1990 COACH: SCORE 20-28 10-27 28-31 13-20 7-23 10-14 13-37 20-23 *20-17 34-31 13-15 15-38 20-27 7-7-28 33-30	DAVE SI ATT. 52,778 53,217 46,640 44,253 55,056 55,353 77,588 57,588 54,630 54,908 55,566 69,714 53,401 67,530 50,110 39,923	ARD IN AFC CENTRAL HULA STADIUM/NOTES Riverfront Stadium San Diego Jack Murphy Stadium Riverfront Stadium Astrodome Riverfront Stadium/Sunday night Three Rivers Stadium Cleveland Stadium Riverfront Stadium Kingdome/'OT Riverfront Stadium Riverfront Stadium Mile High Stadium Riverfront Stadium Riverfront Stadium Riverfront Stadium Riverfront Stadium Riverfront Stadium Riverfront Stadium Riverfront Stadium Riverfront Stadium Riverfront Stadium Riverfront Stadium Riverfront Stadium Riverfront Stadium Riverfront Stadium Riverfront Stadium Riverfront Stadium Riverfront Stadium Riverfront Stadium/Saturday afternoon Regular-season home att.: 415,368	Sept. 6 Sept. 13 Sept. 20 Sept. 27 Oct. 4 Oct. 11 Oct. 18 Oct. 25 Nov. 15 Nov. 29 Dec. 6 Dec. 13 Dec. 20 Dec. 27 REGULA	OPPONENT TENNESSEE OILERS	W-L L WW-L L WW-L L L L L L L L L L L L	25-20 14-44 10-27 26-33 11-24 3-24 13-20 17-34 20-33 26-39 25-24 0-35 268-452	55,848 66,354 56,346 68,154 59,979 33,288 40,089 59,974 67,040 64,232 52,571 55,432 54,359 55,179 52,017 49,826	Cinergy Field Pontiac Silverdome/*OT Cinergy Field Ravens Stadium at Camden Yards/ Sunday night Cinergy Field Vanderbilt Stadium Network Associates Coliseum Cinergy Field ALLTEL Stadium Metrodome Cinergy Field Cinergy Field Cinergy Field Cinergy Field RCA Dome Three Rivers Stadium Cinergy Field Regular-season home att.: 444,335
DATE Sept. 4 Sept. 11 Sept. 18 Sept. 25 Oct. 2 Oct. 9 Oct. 16 Oct. 23 Oct. 30 Nov. 6 Nov. 13 Nov. 20 Nov. 27 Dec. 4 Dec. 11 Dec. 18 Dec. 24 REGULA	(2-6 HOME, 1-7 ROAD)	199. COACH: SCORE 20-28 10-27 28-31 13-20 7-23 10-14 13-37 20-23 *20-17 34-31 13-17 13-15 15-38 20-27 7-28 33-30 276-406	DAVE SI ATT. 52,778 53,217 46,640 44,253 55,056 55,353 77,588 57,056 46,630 54,908 55,561 69,761 63,401 67,530 50,110 39,923	ARD IN AFC CENTRAL AULA STADIUM/NOTES Riverfront Stadium San Diego Jack Murphy Stadium Riverfront Stadium Astrodome Riverfront Stadium/Sunday night Three Rivers Stadium Cleveland Stadium Riverfront Stadium Kingdome/*OT Riverfront Stadium Riverfront Stadium Riverfront Stadium Riverfront Stadium Riverfront Stadium Riverfront Stadium Riverfront Stadium Riverfront Stadium Riverfront Stadium Riverfront Stadium Riverfront Stadium Riverfront Stadium Riverfront Stadium Riverfront Stadium Riverfront Stadium Riverfront Stadium Riverfront Stadium Riverfront Stadium Riverfront Stadium/Saturday afternoon Regular-season home att.: 415,368	Sept. 6 Sept. 13 Sept. 20 Sept. 27 Oct. 4 Oct. 11 Oct. 18 Oct. 25 Nov. 1 Nov. 8 Nov. 15 Nov. 22 Nov. 29 Dec. 6 Dec. 13 Dec. 20 Dec. 27 REGULA	OPPONENT TENNESSEE OILERS	W-L	25-20 14-44 10-27 26-33 11-24 3-24 13-20 17-34 20-33 25-24 0-35 268-452 1993 CORE SCORE	55,848 66,354 56,346 68,154 59,979 33,288 40,089 59,974 67,040 64,232 52,571 55,432 52,571 55,432 54,359 55,179 55,179 55,179 55,179 55,179 55,179 55,179 55,179 55,179 55,179 55,179 55,179 55,179 55,179 55,179 55,179 56,272	Cinergy Field Pontiac Silverdome/*OT Cinergy Field Ravens Stadium at Camden Yards/ Sunday night Cinergy Field Vanderbit Stadium Network Associates Coliseum Cinergy Field ALLTEL Stadium Metrodome Cinergy Field Cinergy Field Cinergy Field Cinergy Field Cinergy Field Cinergy Field Cinergy Field RCA Dome Three Rivers Stadium Cinergy Field Regular-season home att.: 444,335 STH IN AFC CENTRAL DSLET STADIUM/NOTES Adelphia Coliseum
DATE Sept. 4 Sept. 11 Sept. 18 Sept. 25 Oct. 2 Oct. 9 Oct. 16 Oct. 23 Oct. 30 Nov. 13 Nov. 20 Nov. 27 Dec. 4 Dec. 11 Dec. 18 Dec. 24 REGULA	(2-6 HOME, 1-7 ROAD)	1990 COACH: SCORE 20-28 10-27 28-31 13-20 7-23 10-14 13-37 20-23 *20-17 34-31 13-17 13-15 15-38 20-27 7-28 33-30 276-406	DAVE SI ATT. 52,778 53,217 46,640 44,253 55,056 55,353 77,588 57,056 46,630 54,908 55,566 69,761 453,401 67,530 50,110	ARD IN AFC CENTRAL HULA STADIUM/NOTES Riverfront Stadium San Diego Jack Murphy Stadium Riverfront Stadium Astrodome Riverfront Stadium/Sunday night Three Rivers Stadium Cleveland Stadium Riverfront Stadium Kingdome/*OT Riverfront Stadium Riverfront Stadium Riverfront Stadium Riverfront Stadium Riverfront Stadium Riverfront Stadium Bile High Stadium Riverfront Stadium Riv	Sept. 6 Sept. 13 Sept. 20 Sept. 27 Oct. 4 Oct. 11 Oct. 18 Oct. 25 Nov. 12 Nov. 29 Dec. 6 Dec. 13 Dec. 20 Dec. 27 REGULA	OPPONENT TENNESSEE OILERS	W-L L L L L L L L L L L L L L L L L L L	\$\$\frac{14.23}{34.28}\$\$ (6.13) 24.31\$\$ 25-20 14.44 10.27 26.33 11.24 3.24 13.20 17.34 20.33 26.39 25.24 0.35 26.39 26.39 26.35 26.35 26.35 36.36	55,848 66,354 56,346 68,154 59,979 33,288 40,089 59,974 67,040 64,232 52,571 55,432 54,359 55,179 49,826 58,700 58,700 59,700 50	Cinergy Field Pontiac Silverdome/*OT Cinergy Field Pontiac Silverdome/*OT Cinergy Field Ravens Stadium at Camden Yards/ Sunday night Cinergy Field Vanderbilt Stadium Network Associates Coliseum Cinergy Field ALLTEL Stadium Metrodome Cinergy Field Cinergy Field Cinergy Field Cinergy Field RCA Dome Three Rivers Stadium Cinergy Field Regular-season home att.: 444,335 STH IN AFC CENTRAL DSLET STADIUM/NOTES Adelphia Coliseum Cinergy Field Cinergy Field CINERGY FIELD CONTRACT CON
DATE Sept. 4 Sept. 11 Sept. 18 Sept. 25 Oct. 2 Oct. 9 Oct. 16 Oct. 23 Oct. 30 Nov. 6 Nov. 13 Nov. 20 Nov. 27 Dec. 4 Dec. 11 Dec. 18 Dec. 24 REGULA	(2-6 HOME, 1-7 ROAD)	199. COACH: SCORE 20-28 10-27 28-31 13-20 7-23 10-14 13-37 20-23 *20-17 34-31 13-17 13-15 15-38 20-27 7-28 33-30 276-406	DAVE SI ATT. 52,778 53,217 46,640 44,253 55,056 55,353 77,588 57,096 46,630 54,908 55,566 69,514 53,401 67,530 50,110 39,923 DAVE SI ATT.	ARD IN AFC CENTRAL AULA STADIUM/NOTES Riverfront Stadium San Diego Jack Murphy Stadium Riverfront Stadium Astrodome Riverfront Stadium/Sunday night Three Rivers Stadium Cleveland Stadium Riverfront Stadium Kingdome/*OT Riverfront Stadium Riverfront Stadium Riverfront Stadium Riverfront Stadium Riverfront Stadium Riverfront Stadium Riverfront Stadium Riverfront Stadium Riverfront Stadium Riverfront Stadium Riverfront Stadium Riverfront Stadium Riverfront Stadium Riverfront Stadium Riverfront Stadium Riverfront Stadium Riverfront Stadium Riverfront Stadium Riverfront Stadium/Saturday afternoon Regular-season home att.: 415,368	Sept. 6 Sept. 13 Sept. 20 Sept. 27 Oct. 4 Oct. 11 Oct. 18 Oct. 25 Nov. 12 Nov. 29 Dec. 6 Dec. 13 Dec. 20 Dec. 27 REGULA	OPPONENT TENNESSEE OILERS	W-L	25-20 14-44 10-27 26-33 11-24 3-24 13-20 17-34 20-33 25-24 0-35 268-452 1993 CORE SCORE	55,848 66,354 56,346 68,154 59,979 33,288 40,089 59,974 67,040 64,232 52,571 55,432 52,571 55,432 54,359 55,179 55,179 55,179 55,179 55,179 55,179 55,179 55,179 55,179 55,179 55,179 55,179 55,179 55,179 55,179 55,179 56,272	Cinergy Field Pontiac Silverdome/*OT Cinergy Field Ravens Stadium at Camden Yards/ Sunday night Cinergy Field Vanderbit Stadium Network Associates Coliseum Cinergy Field ALLTEL Stadium Metrodome Cinergy Field Cinergy Field Cinergy Field Cinergy Field RCA Dome Three Rivers Stadium Cinergy Field RCA Dome Three Rivers Stadium Cinergy Field Coliseum Cinergy Field Cinergy Field Cinergy Field Coliseum Cinergy Field Cinergy Field Cinergy Field Cinergy Field Cinergy Field Cinergy Field Cinergy Field Cinergy Field Cinergy Field Cinergy Field Coliseum Cinergy Field Coliseum Cinergy Field Cinergy Field Cinergy Field Coliseum Cinergy Field Cinergy F
3-13-0 DATE Sept. 4 Sept. 11 Sept. 18 Sept. 25 Oct. 2 Oct. 9 Oct. 16 Oct. 23 Oct. 30 Nov. 6 Nov. 13 Nov. 20 Nov. 27 Dec. 4 Dec. 11 Dec. 18 Dec. 24 REGULA 7-9-0 DATE Sept. 3 Sept. 10	(2-6 HOME, 1-7 ROAD)	1990 COACH: SCORE 20-28 10-27 28-31 13-20 7-23 10-14 13-37 20-23 *20-17 34-31 13-17 7-28 33-30 276-406 1990 COACH: **24-21 24-17	DAVE SI ATT. 52,778 53,217 46,640 44,253 55,056 55,353 77,588 57,588 54,908 55,566 69,714 53,401 67,530 50,110 39,923 DAVE SI 42,445 48,318	ARD IN AFC CENTRAL HULA STADIUM/NOTES Riverfront Stadium San Diego Jack Murphy Stadium Riverfront Stadium Astrodome Riverfront Stadium Astrodome Riverfront Stadium Cleveland Stadium Kingdome/*OT Riverfront Stadium Kingdome/*OT Riverfront Stadium Mile High Stadium Riverfront Stadium Riverfront Stadium Riverfront Stadium Riverfront Stadium Riverfront Stadium Riverfront Stadium Riverfront Stadium Riverfront Stadium Riverfront Stadium Sun Devil Stadium Riverfront Stadi	Sept. 6 Sept. 13 Sept. 20 Sept. 27 Oct. 4 Oct. 11 Oct. 18 Oct. 25 Nov. 12 Nov. 22 Nov. 29 Dec. 6 Dec. 13 Dec. 20 Dec. 27 REGULA	OPPONENT TENNESSEE OILERS	EAD C W-L L W-L W-C W-C W-C W-C W-C W-	25-20 14-44 10-23 24-31 25-20 14-44 10-27 26-33 11-24 3-24 13-20 17-34 20-33 26-39 25-24 0-35 268-452 1930 COACH: E SCORE 35-36 7-34 3-27 10-38 18-17	55,848 66,354 56,346 68,154 59,979 33,288 40,089 59,974 67,040 64,232 52,571 55,432 54,359 52,017 49,826 	Cinergy Field Pontiac Silverdome/*OT Cinergy Field Pontiac Silverdome/*OT Cinergy Field Ravens Stadium at Camden Yards/ Sunday night Cinergy Field Vanderbilt Stadium Network Associates Coliseum Cinergy Field ALLTEL Stadium Metrodome Cinergy Field Cinergy Field Cinergy Field Cinergy Field RCA Dome Three Rivers Stadium Cinergy Field Regular-season home att.: 444,335 STH IN AFC CENTRAL DSLET STADIUM/NOTES Adelphia Coliseum Cinergy Field Ericsson Stadium Cinergy Field Cinergy Field Cinergy Field Coliseum Cinergy Field Coliseum Cinergy Field Cinergy Field Cinergy Field Cinergy Field Cinergy Field Cinergy Field Cinergy Field Cinergy Field Cinergy Field Cinergy Field Cinergy Field Cinergy Field Cinergy Field Cinergy Field Cinergy Field Cinergy Field Cinergy Field
DATE Sept. 4 Sept. 11 Sept. 18 Sept. 25 Oct. 2 Oct. 9 Oct. 16 Oct. 23 Oct. 30 Nov. 20 Nov. 13 Nov. 20 Nov. 27 Dec. 4 Dec. 11 Dec. 18 Dec. 24 REGULA T-9-0 DATE Sept. 3 Sept. 10 Sept. 17	(2-6 HOME, 1-7 ROAD)	1990 COACH: SCORE 20-28 10-27 28-31 13-20 7-23 10-14 13-37 20-23 *20-17 34-31 13-17 13-15 15-38 20-27 7-28 33-30 276-406 1990 COACH: **SCORE	DAVE SI ATT. 52,778 53,217 46,640 44,253 55,056 55,353 77,588 57,096 46,630 54,908 55,566 69,761 67,530 50,110 39,923 DAVE SI 42,445 48,318 48,348 39,492	ARD IN AFC CENTRAL HULA STADIUM/NOTES Riverfront Stadium San Diego Jack Murphy Stadium Riverfront Stadium Astrodome Riverfront Stadium/Sunday night Three Rivers Stadium Cleveland Stadium Riverfront Stadium Kingdome/*OT Riverfront Stadium Riverfront Stadium Riverfront Stadium Riverfront Stadium Riverfront Stadium Riverfront Stadium Riverfront Stadium Riverfront Stadium Riverfront Stadium Riverfront Stadium Riverfront Stadium Riverfront Stadium Riverfront Stadium Riverfront Stadium Riverfront Stadium Riverfront Stadium/Saturday afternoon Regular-season home att.: 415,368 2ND IN AFC CENTRAL HULA STADIUM/NOTES RCA Dome/*OT Riverfront Stadium Kingdome	Sept. 6 Sept. 13 Sept. 20 Oct. 4 Oct. 11 Oct. 18 Oct. 25 Nov. 25 Nov. 25 Nov. 29 Dec. 6 Dec. 13 Dec. 20 Dec. 27 REGULA 4-12-0 DATE Sept. 12 Sept. 19 Sept. 26 Oct. 3 Oct. 10 Oct. 17	OPPONENT TENNESSEE OILERS	W-L	25-20 14-23 34-28 6-13 24-31 25-20 14-44 10-27 26-33 11-24 13-20 17-34 20-33 26-39 25-24 0-35 268-452 19-93 COACH: E SCORE 35-36 7-34 3-27 10-38 18-17 3-317	55,848 66,354 56,346 68,154 59,979 33,288 40,7040 64,232 52,571 55,4359 55,179 52,017 49,826 ATT. 65,272 47,669 45,481 73,048 59,669	Cinergy Field Pontiac Silverdome/*OT Cinergy Field Ravens Stadium at Camden Yards/ Sunday night Cinergy Field Vanderbit Stadium Network Associates Coliseum Cinergy Field ALLTEL Stadium Metrodome Cinergy Field Cinergy Field Cinergy Field Cinergy Field RCA Dome Three Rivers Stadium Cinergy Field Regular-season home att.: 444,335 STH IN AFC CENTRAL DSLET STADIUM/NOTES Adelphia Coliseum Cinergy Field Cinergy Field Cinergy Field Cicregy Field
DATE Sept. 4 Sept. 11 Sept. 18 Sept. 25 Oct. 2 Oct. 9 Oct. 16 Oct. 23 Oct. 30 Nov. 6 Nov. 13 Nov. 20 Nov. 27 Dec. 4 Dec. 11 Dec. 18 Dec. 24 REGULA 7-9-0 DATE Sept. 3 Sept. 10 Sept. 17 Sept. 24 Oct. 1	(2-6 HOME, 1-7 ROAD)	1990 COACH: SCORE 20-28 10-27 28-31 13-20 7-23 10-14 13-37 20-23 *20-17 34-31 13-17 7-28 33-30 276-406 1990 COACH: **SCORE **24-21 24-17 21-24 28-38 20-25	DAVE SI ATT. 52,778 53,217 46,640 44,253 55,056 55,353 77,588 64,630 54,908 55,566 69,714 53,401 67,530 50,110 39,923 — DAVE SI ATT. 42,445 48,318 39,492 46,332 52,671	ARD IN AFC CENTRAL HULA STADIUM/NOTES Riverfront Stadium San Diego Jack Murphy Stadium Riverfront Stadium Astrodome Riverfront Stadium Astrodome Riverfront Stadium Cleveland Stadium Kingdome/*OT Riverfront Stadium Kingdome/*OT Riverfront Stadium Mile High Stadium Riverfront Stadium	Sept. 6 Sept. 13 Sept. 20 Sept. 27 Oct. 4 Oct. 11 Oct. 18 Oct. 25 Nov. 12 Nov. 22 Nov. 29 Dec. 6 Dec. 13 Dec. 20 Dec. 27 REGULA	OPPONENT TENNESSEE OILERS	W-L	25-20 14-44 10-23 24-31 25-20 14-44 10-27 26-33 11-24 3-24 13-20 17-34 20-33 26-39 25-24 0-35 268-452 1930 COACH: E SCORE 35-36 7-34 3-27 10-38 18-17	55,848 66,354 56,346 68,154 59,979 33,288 40,089 59,974 67,040 64,232 52,571 55,432 52,571 55,432 54,359 55,179 52,017 49,826 61,269 47,660 61,269 47,660 61,269 45,481 73,048 59,669 55,996	Cinergy Field Pontiac Silverdome/*OT Cinergy Field Pontiac Silverdome/*OT Cinergy Field Ravens Stadium at Camden Yards/ Sunday night Cinergy Field Vanderbilt Stadium Network Associates Coliseum Cinergy Field ALLTEL Stadium Metrodome Cinergy Field Cinergy Field Cinergy Field Cinergy Field RCA Dome Three Rivers Stadium Cinergy Field Regular-season home att.: 444,335 STH IN AFC CENTRAL DSLET STADIUM/NOTES Adelphia Coliseum Cinergy Field Ericsson Stadium Cinergy Field Cinergy Field Cinergy Field Coliseum Cinergy Field Coliseum Cinergy Field Cinergy Field Cinergy Field Cinergy Field Cinergy Field Cinergy Field Cinergy Field Cinergy Field Cinergy Field Cinergy Field Cinergy Field Cinergy Field Cinergy Field Cinergy Field Cinergy Field Cinergy Field Cinergy Field
DATE Sept. 4 Sept. 11 Sept. 18 Sept. 25 Oct. 2 Oct. 9 Oct. 16 Oct. 23 Oct. 30 Nov. 20 Nov. 13 Nov. 20 Nov. 27 Dec. 4 Dec. 11 Dec. 18 Dec. 24 REGULA T-9-0 DATE Sept. 3 Sept. 10 Sept. 17 Sept. 24 Oct. 1 Oct. 8	(2-6 HOME, 1-7 ROAD)	1990 COACH: SCORE 20-28 10-27 28-31 13-20 7-23 10-14 13-37 20-23 *20-17 34-31 13-17 7-28 33-30 276-406 1990 COACH: **SCORE **24-21 24-17 21-24 28-38 20-25	DAVE SI ATT. 52,778 53,217 46,640 44,253 55,056 55,353 77,588 64,630 54,908 55,566 69,714 53,401 67,530 50,110 39,923 — DAVE SI ATT. 42,445 48,318 39,492 46,332 52,671	ARD IN AFC CENTRAL HULA STADIUM/NOTES Riverfront Stadium San Diego Jack Murphy Stadium Riverfront Stadium Astrodome Riverfront Stadium/Sunday night Three Rivers Stadium Cleveland Stadium Riverfront Stadium Kingdome/"OT Riverfront Stadium Riverfront Stadium Riverfront Stadium Mile High Stadium Riverfront Stadium Riverfront Stadium Riverfront Stadium Riverfront Stadium Sun Devil Stadium Riverfront Stadium Riverfront Stadium Riverfront Stadium Riverfront Stadium Riverfront Stadium Riverfront Stadium/Saturday afternoon Regular-season home att.: 415,368 2ND IN AFC CENTRAL HULA STADIUM/NOTES RCA Dome/"OT Riverfront Stadium Kingdome Riverfront Stadium	Sept. 6 Sept. 13 Sept. 20 Sept. 27 Oct. 4 Oct. 11 Oct. 18 Oct. 25 Nov. 15 Nov. 29 Dec. 6 Dec. 13 Dec. 20 Dec. 27 REGULA DATE Sept. 12 Sept. 19 Sept. 26 Oct. 3 Oct. 17 Oct. 24 Oct. 24 Oct. 27 Nov. 7	OPPONENT TENNESSEE OILERS	W-L	25-20 14-44 10-27 10-27 13-24 13-20 17-34 20-33 26-39 25-24 0-35 268-452 1930 COACH: E SCORE 35-36 7-34 3-27 10-38 18-17 10-31 10-31 10-31 10-31	55,848 66,354 56,346 68,154 59,979 33,288 40,7040 64,232 52,571 55,4359 54,359 55,179 52,017 49,826 ATT. 65,272 47,660 45,481 73,048 59,669 55,996 49,138 66,303	Cinergy Field Pontiac Silverdome/*OT Cinergy Field Ravens Stadium at Camden Yards/ Sunday night Cinergy Field Vanderbit Stadium Network Associates Coliseum Cinergy Field ALLTEL Stadium Metrodome Cinergy Field Cinergy Field Cinergy Field Cinergy Field RCA Dome Three Rivers Stadium Cinergy Field RCA Dome Three Rivers Stadium Cinergy Field STH IN AFC CENTRAL DSLET STADIUM/NOTES Adelphia Coliseum Cinergy Field Cinergy Field Cinergy Field Cinergy Field Cinergy Field Cinergy Field Cinergy Field Cinergy Field Cinergy Field Cinergy Field Cinergy Field Cinergy Field Cinergy Field Cinergy Field Cinergy Field Cinergy Field Cinergy Field Cinergy Field Cinergy Field Kingdome
3-13-0 DATE Sept. 4 Sept. 11 Sept. 18 Sept. 25 Oct. 2 Oct. 9 Oct. 16 Oct. 23 Nov. 20 Nov. 13 Nov. 20 Nov. 27 Dec. 4 Dec. 11 Dec. 18 Dec. 24 REGULA 7-9-0 DATE Sept. 3 Sept. 10 Sept. 17 Sept. 24 Oct. 1 Oct. 8 Oct. 15	(2-6 HOME, 1-7 ROAD) HEAD OPPONENT CLEVELAND BROWNS L at San Diego Chargers L NEW ENGLAND PATRIOTS L HOUSTON OilerS L HISBURGH SteelerS L At Cleveland Browns L At Cleveland Browns L ALLAS COWBOYS L L Seattle Seahawks W HOUSTON OILERS W HOUSTON OILERS L AT NY, Giants L AT NY, Giants L CHILADELPHIA EAGLES W R-SEASON TOTALS 3-13-0 OPPONENT W-L At Indianapolis Colts W JACKSONVILLE JAGUARS W AT Seattle Seahawks L HOUSTON OILERS W W-L AT Indianapolis Colts W JACKSONVILLE JAGUARS W AT Seattle Seahawks L HOUSTON OILERS L MIAMI DOLPHINS L AT Tampa Bay Buccaneers L HT SAM L T Tampa Bay Buccaneers L HEAD L BYE HEAD L HEAD L HEAD L HEAD L HEAD L HISBURGH STEELERS L L L L HILADELPHIA EAGLES W JACKSONVILLE JAGUARS W AT Seattle Seahawks L HOUSTON OILERS L MIAMI DOLPHINS L L AT Tampa Bay Buccaneers L BYE BYE L BYE L BYE L BYE L BYE L L L L L L L L L L L L L L L L L L L	1990 COACH: SCORE 20-28 10-27 28-31 13-20 7-23 10-14 13-37 20-23 *20-17 34-31 13-17 13-15 15-38 20-27 7-28 33-30 276-406 1993 COACH: SCORE *24-21 24-17 21-24-17 21-24-17 21-24-17 21-24-17 21-24-17 21-24-19 28-38 23-26 16-19	1 DAVE SI ATT. 52,778 53,217 46,640 44,253 55,056 55,353 77,586 66,30 54,908 55,566 69,714 53,401 67,530 50,110 39,923 — DAVE SI ATT. 42,445 48,318 39,493 52,671 41,732	ARD IN AFC CENTRAL HULA STADIUM/NOTES Riverfront Stadium San Diego Jack Murphy Stadium Riverfront Stadium Astrodome Riverfront Stadium/Sunday night Three Rivers Stadium Cleveland Stadium Riverfront Stadium Kingdome/"OT Riverfront Stadium Riverfront Stadium Riverfront Stadium Riverfront Stadium Riverfront Stadium Riverfront Stadium Riverfront Stadium Sun Devil Stadium Riverfront Stadium Riverfront Stadium Riverfront Stadium Riverfront Stadium Riverfront Stadium Riverfront Stadium Riverfront Stadium Riverfront Stadium Riverfront Stadium Riverfront Stadium STADIUM/NOTES RCA Dome/*OT Riverfront Stadium Riverfront Stadium Riverfront Stadium Riverfront Stadium Riverfront Stadium Riverfront Stadium Riverfront Stadium Riverfront Stadium Riverfront Stadium Riverfront Stadium Riverfront Stadium Riverfront Stadium Riverfront Stadium Riverfront Stadium	Sept. 6 Sept. 13 Sept. 20 Sept. 27 Oct. 4 Oct. 11 Oct. 18 Oct. 25 Nov. 1 Nov. 22 Nov. 29 Dec. 6 Dec. 13 Dec. 20 Dec. 27 REGULA DATE Sept. 12 Sept. 19 Sept. 26 Oct. 31 Oct. 17 Oct. 17 Oct. 18 Oct. 25 Oct. 31 Nov. 18 Nov. 29 Dec. 6 Dec. 13 Dec. 20 Dec. 27 REGULA	OPPONENT TENNESSEE OILERS	W-L	25-20 14-44 10-27 26-33 11-24 3-24-31 25-20 14-44 10-27 26-33 11-24 3-24 13-20 17-34 20-33 26-39 25-24 0-35 268-452 1939 COACH: E SCORE 35-36 7-34 3-27 10-38 18-17 3-17 10-31 10-41 20-37 14-24	55,848 66,354 56,346 68,154 59,979 33,288 40,089 59,974 67,040 64,232 52,571 55,432 52,571 55,432 54,359 55,179 52,017 49,826 61,269 49,482 47,481 73,048 59,669 49,138 66,303 46,017	Cinergy Field Pontiac Silverdome/*OT Cinergy Field Ravens Stadium at Camden Yards/ Sunday night Cinergy Field Vanderbit Stadium Network Associates Coliseum Cinergy Field ALLTEL Stadium Metrodome Cinergy Field Cinergy Field Cinergy Field Cinergy Field RCA Dome Three Rivers Stadium Cinergy Field Regular-season home att.: 444,335 STH IN AFC CENTRAL CINETY STADIUM/NOTES Adelphia Coliseum Cinergy Field Ericsson Stadium Cinergy Field Cleveland Browns Stadium Cinergy Field Cleveland Browns Stadium Cinergy Field
DATE Sept. 4 Sept. 11 Sept. 18 Sept. 25 Oct. 2 Oct. 9 Oct. 16 Oct. 23 Oct. 30 Nov. 20 Nov. 13 Nov. 20 Nov. 27 Dec. 4 Dec. 11 Dec. 18 Dec. 24 REGULA 7-9-0 DATE Sept. 3 Sept. 10 Sept. 17 Sept. 24 Oct. 1 Oct. 8 Oct. 15 Oct. 19 Oct. 29	(2-6 HOME, 1-7 ROAD) HEAD OPPONENT CLEVELAND BROWNS L at San Diego Chargers L NEW ENGLAND PATRIOTS L AT HOUSTON Oilers L DALLAS COWBOYS L AT COWBOYS L DALLAS COWBOYS L DALLAS COWBOYS L DALLAS COWBOYS L DALLAS COWBOYS L DALLAS COWBOYS L DALLAS COWBOYS L DALLAS COWBOYS L AT Seattle Seahawks W HOUSTON OILERS L AT N.Y. Giants L AT Arizona Cardinals L AT Arizona Cardinals L AT ARIZONA CARDINAL SAN SAN SAN SAN SAN SAN SAN SAN SAN SAN	1990 COACH: SCORE 20-28 10-27 28-31 13-20 7-23 10-14 13-37 20-23 *20-17 34-31 13-15 15-38 20-27 7-728 33-30 276-406 1993 COACH: SCORE *24-21 24-17 21-24 28-38 23-26 16-19 *27-9 *26-29	DAVE SI ATT. 52,778 53,217 46,640 44,253 55,056 55,353 77,588 57,588	ARD IN AFC CENTRAL HULA STADIUM/NOTES Riverfront Stadium San Diego Jack Murphy Stadium Riverfront Stadium Astrodome Riverfront Stadium/Sunday night Three Rivers Stadium Cleveland Stadium Riverfront Stadium Kingdome/*OT Riverfront Stadium Riverfront Stadium Mile High Stadium Riverfront Stadium Ri	Sept. 6 Sept. 13 Sept. 20 Oct. 4 Oct. 11 Oct. 18 Oct. 25 Nov. 15 Nov. 29 Dec. 6 Dec. 13 Dec. 20 Dec. 27 REGULA 4-12-0 DATE Sept. 19 Sept. 19 Sept. 26 Oct. 3 Oct. 17 Oct. 17 Oct. 24 Oct. 24 Oct. 24 Oct. 24 Oct. 24 Oct. 24 Oct. 24 Oct. 28 Oct. 17 Oct. 24 Oct. 27 Nov. 29	OPPONENT TENNESSEE OILERS	W-L	25-20 14-44 10-27 10-26-33 11-24 3-24 13-20 17-34 20-33 26-39 25-24 0-35 268-452 1990 COACH: E SCORE 35-36 7-34 3-27 10-38 18-17 10-31 10-41 120-37 14-24 31-34 27-20	ATT. 55,848 66,354 56,346 68,154 59,979 33,288 40,7040 64,232 52,571 55,4359 55,179 52,017 49,826 ATT. 65,272 47,660 45,481 73,048 59,669 55,996 49,138 66,303 46,017 43,279 50,907	Cinergy Field Pontiac Silverdome/*OT Cinergy Field Ravens Stadium at Camden Yards/ Sunday night Cinergy Field Vanderbit Stadium Network Associates Coliseum Cinergy Field ALLTEL Stadium Metrodome Cinergy Field Cinergy Field Cinergy Field Cinergy Field RCA Dome Three Rivers Stadium Cinergy Field RCA Dome Three Rivers Stadium Cinergy Field Cinergy Fiel
3-13-0 DATE Sept. 4 Sept. 11 Sept. 18 Sept. 25 Oct. 2 Oct. 9 Oct. 16 Oct. 23 Nov. 20 Nov. 13 Nov. 20 Nov. 27 Dec. 4 Dec. 11 Dec. 18 Dec. 24 REGULA 7-9-0 DATE Sept. 3 Sept. 10 Sept. 17 Sept. 24 Oct. 1 Oct. 8 Oct. 15 Oct. 19 Oct. 29 Nov. 5	(2-6 HOME, 1-7 ROAD) HEAD OPPONENT CLEVELAND BROWNS L at San Diego Chargers L NEW ENGLAND PATRIOTS L at Houston Oilers L HISBURGH Steelers L at Cleveland Browns L DALLAS COWBOYS L L Seatile Seahawks W HOUSTON OILERS W HOUSTON OILERS L DALLAS COWBOYS L L Seatile Seahawks W HOUSTON OILERS W WINDIANAPOLIS COLTS L L PITTSBURGH STEELERS L L AT Arizona Cardinals L PHILADELPHIA EAGLES W WR-SEASON TOTALS 3-13-0 (3-5 HOME, 4-4 ROAD) HEAD OPPONENT At Indianapolis Colts W JACKSONVILLE JAGUARS W L SEASON TOTALS W L HOUSTON OILERS MIAMI DOLPHINS L L AT Tampa Bay Buccaneers L BYE AT ITSBURGH STEELERS W L L HOUSTON OILERS W L HOUSTON OILERS MIAMI DOLPHINS L L L TTHISBURGH STEELERS W L L HUSTON OILERS L MIAMI DOLPHINS L L L TTHISBURGH STEELERS W L L HUSTON OILERS L MIAMI DOLPHINS L L L L TITISBURGH STEELERS W L L HUSTON OILERS L MIAMI DOLPHINS L L L L L L L L L L L L L L L L L L L	1990 COACH: SCORE 20-28 10-27 28-31 13-20 7-23 10-14 13-37 20-23 *20-17 34-31 13-17 13-15 15-38 20-27 7-28 33-30 276-406 1999 COACH: SCORE *24-21 24-17 21-24 28-38 23-26 16-19 27-9 *26-29 17-20	1 DAVE SI ATT. 52,778 53,217 46,640 44,253 55,056 55,353 77,588 57,096 46,630 54,908 55,566 69,714 53,401 67,530 50,110 39,923 — 50 ATT. 42,445 48,318 39,492 44,322 56,684 58,639 51,265 51,265 51,265	ARD IN AFC CENTRAL HULA STADIUM/NOTES Riverfront Stadium San Diego Jack Murphy Stadium Riverfront Stadium Astrodome Riverfront Stadium/Sunday night Three Rivers Stadium Cleveland Stadium Riverfront Stadium Kingdome/"OT Riverfront Stadium Riverfront Stadium Riverfront Stadium Riverfront Stadium Riverfront Stadium Riverfront Stadium Riverfront Stadium Sun Devil Stadium Riverfront Stadium Riverfront Stadium Riverfront Stadium Riverfront Stadium Riverfront Stadium Riverfront Stadium Riverfront Stadium Riverfront Stadium STADIUM/NOTES RCA Dome/*OT Riverfront Stadium Riverfront Stadium Riverfront Stadium Riverfront Stadium Riverfront Stadium Three Rivers Stadium/Thursday night Riverfront Stadium Three Rivers Stadium/"OT Riverfront Stadium	Sept. 6 Sept. 13 Sept. 20 Sept. 27 Oct. 4 Oct. 11 Oct. 18 Oct. 25 Nov. 1 Nov. 22 Nov. 29 Dec. 6 Dec. 13 Dec. 20 Dec. 27 REGULA DATE Sept. 12 Sept. 19 Sept. 26 Oct. 31 Nov. 1 Nov. 22 Nov. 29 Nov. 29 Nov. 29 Nov. 29 Nov. 29 Dec. 6 Dec. 13 Dec. 20 Dec. 27 REGULA	OPPONENT TENNESSEE OILERS	W-L	25-20 14-44 10-27 26-33 11-24 3-24 13-20 17-34 20-33 26-39 25-24 0-35 268-452 1939 COACH: E SCORE 35-36 7-34 3-27 10-38 18-17 3-17 10-31 10-41 20-37 14-24 31-34 27-20 44-30	55,848 66,354 56,346 68,154 59,979 33,288 40,089 59,974 67,040 64,232 52,571 55,432 52,571 55,432 54,359 55,179 52,017 49,826 61,269 61	Cinergy Field Pontiac Silverdome/*OT Cinergy Field Ravens Stadium at Camden Yards/ Sunday night Cinergy Field Vanderbit Stadium Network Associates Coliseum Cinergy Field ALLTEL Stadium Metrodome Cinergy Field Cinergy Field Cinergy Field Cinergy Field RCA Dome Three Rivers Stadium Cinergy Field Regular-season home att.: 444,335 STH IN AFC CENTRAL CINERAL
DATE Sept. 4 Sept. 11 Sept. 18 Sept. 25 Oct. 2 Oct. 9 Oct. 16 Oct. 23 Oct. 30 Nov. 20 Nov. 13 Nov. 20 Nov. 27 Dec. 4 Dec. 11 Dec. 18 Dec. 24 REGULA 7-9-0 DATE Sept. 3 Sept. 10 Sept. 17 Sept. 24 Oct. 1 Oct. 8 Oct. 15 Oct. 19 Oct. 29	(2-6 HOME, 1-7 ROAD) HEAD OPPONENT CLEVELAND BROWNS L at San Diego Chargers L NEW ENGLAND PATRIOTS L AT HOUSTON Oilers L DALLAS COWBOYS L AT COWBOYS L DALLAS COWBOYS L DALLAS COWBOYS L DALLAS COWBOYS L DALLAS COWBOYS L DALLAS COWBOYS L DALLAS COWBOYS L DALLAS COWBOYS L AT Seattle Seahawks W HOUSTON OILERS L AT N.Y. Giants L AT Arizona Cardinals L AT Arizona Cardinals L AT ARIZONA CARDINAL SAN SAN SAN SAN SAN SAN SAN SAN SAN SAN	1990 COACH: SCORE 20-28 10-27 28-31 13-20 7-23 10-14 13-37 20-23 *20-17 34-31 13-15 15-38 20-27 7-728 33-30 276-406 1990 COACH: SCORE *24-21 24-17 21-24 28-38 23-26 16-19 *27-9 *26-29	DAVE SI ATT. 52,778 53,217 46,640 44,253 55,056 55,353 77,588 57,588	ARD IN AFC CENTRAL HULA STADIUM/NOTES Riverfront Stadium San Diego Jack Murphy Stadium Riverfront Stadium Astrodome Riverfront Stadium/Sunday night Three Rivers Stadium Cleveland Stadium Riverfront Stadium Kingdome/"OT Riverfront Stadium Riverfront Stadium Mile High Stadium Riverfront Stadium Riverfront Stadium Sun Devil Stadium Riverfront Stadium Riverfront Stadium Sun Devil Stadium Riverfront Stadium Three Rivers Stadium/"OT Riverfront Stadium/"OT Riverfront Stadium Astrodome	Sept. 6 Sept. 13 Sept. 20 Sept. 27 Oct. 4 Oct. 11 Oct. 18 Oct. 25 Nov. 1 Nov. 22 Nov. 29 Dec. 6 Dec. 13 Dec. 20 Dec. 27 REGULA DATE Sept. 12 Sept. 19 Sept. 26 Oct. 31 Nov. 1 Nov. 22 Nov. 29 Nov. 29 Nov. 29 Nov. 29 Nov. 29 Dec. 6 Dec. 13 Dec. 20 Dec. 27 REGULA	OPPONENT TENNESSEE OILERS	W-L	25-20 14-44 10-27 10-26-33 11-24 3-24 13-20 17-34 20-33 26-39 25-24 0-35 268-452 1990 COACH: E SCORE 35-36 7-34 3-27 10-38 18-17 10-31 10-41 120-37 14-24 31-34 27-20	55,848 66,354 56,346 68,154 59,979 33,288 40,089 59,974 67,040 64,232 52,571 55,432 52,571 55,432 54,359 55,179 52,017 49,826 61,269 61	Cinergy Field Pontiac Silverdome/*OT Cinergy Field Ravens Stadium at Camden Yards/ Sunday night Cinergy Field Vanderbit Stadium Network Associates Coliseum Cinergy Field ALLTEL Stadium Metrodome Cinergy Field Cinergy Field Cinergy Field Cinergy Field RCA Dome Three Rivers Stadium Cinergy Field RCA Dome Three Rivers Stadium Cinergy Field Cinergy Fiel
3-13-0 DATE Sept. 4 Sept. 11 Sept. 18 Sept. 25 Oct. 2 Oct. 9 Oct. 16 Oct. 23 Nov. 6 Nov. 13 Nov. 27 Dec. 4 Dec. 11 Dec. 18 Dec. 24 REGULA 7-9-0 DATE Sept. 3 Sept. 10 Sept. 17 Sept. 24 Oct. 1 Oct. 8 Oct. 15 Oct. 19 Oct. 29 Nov. 5 Nov. 12 Nov. 12 Nov. 12 Nov. 12 Nov. 12 Nov. 12 Nov. 12 Nov. 12 Nov. 26	(2-6 HOME, 1-7 ROAD) HEAD OPPONENT CLEVELAND BROWNS L at San Diego Chargers L NEW ENGLAND PATRIOTS L HOUSTON Oilers L HISBURGH Steelers L At Cleveland Browns L At Cleveland Browns L ALLAS COWBOYS L L Seattle Seahawks W HOUSTON OILERS W HOUSTON OILERS L AT NY, Giants L AT NY, Giants L AT NY, Giants L CHILADELPHIA EAGLES W WR-SEASON TOTALS 3-13-0 (3-5 HOME, 4-4 ROAD) HEAD OPPONENT At Indianapolis Colts L HUSSON VILLE JAGUARS W AT Seattle Seahawks L HOUSTON OILERS W JACKSONVILLE JAGUARS W AT Seattle Seahawks L HOUSTON OILERS L MIAMI DOLPHINS L AT Tampa Bay Buccaneers L TITSBURGH STEELERS L AT TAMPA SEASON OPPONENT W-L AT TAMPA SEASON L AT TAMPA SEASON L AT TAMPA SEASON L AT TAMPA SEASON L AT TAMPA SEASON L AT TAMPA SEASON L AT TAMPA SEASON L AT TAMPA SEASON L AT TAMPA SEASON L AT TAMPA SEASON L AT TAMPA SEASON L AND SE	1990 COACH: SCORE 20-28 10-27 28-31 13-20 7-23 10-14 13-37 20-23 *20-17 34-31 13-17 13-15 15-38 20-27 7-28 33-30 276-406 1999 COACH: SCORE *24-21 24-17 21-24 28-38 23-26 16-19 27-9 *26-29 17-20 32-25 31-49 17-13	1 DAVE SI ATT. 52,778 53,217 46,640 44,253 55,056 55,353 77,586 56,971 46,630 54,908 55,566 69,714 53,401 67,530 50,110 39,923 	3RD IN AFC CENTRAL HULA STADIUM/NOTES Riverfront Stadium San Diego Jack Murphy Stadium Riverfront Stadium Astrodome Riverfront Stadium/Sunday night Three Rivers Stadium Cleveland Stadium Riverfront Stadium Kingdome/"OT Riverfront Stadium Riverfront Stadium Riverfront Stadium Riverfront Stadium Riverfront Stadium Riverfront Stadium Riverfront Stadium Riverfront Stadium Sun Devil Stadium Riverfront Stadium Riverfront Stadium Riverfront Stadium Riverfront Stadium Riverfront Stadium Riverfront Stadium Riverfront Stadium Riverfront Stadium Sun Devil Stadium Riverfront Stadium Riverfront Stadium Riverfront Stadium Riverfront Stadium Riverfront Stadium Three Rivers Stadium/"OT Riverfront Stadium Astrodome Riverfront Stadium Astrodome Riverfront Stadium Jacksonville Municipal Stadium Jacksonville Municipal Stadium	Sept. 6 Sept. 13 Sept. 20 Sept. 27 Oct. 4 Oct. 11 Oct. 18 Oct. 25 Nov. 22 Nov. 29 Dec. 6 Dec. 13 Dec. 20 Dec. 27 REGULA DATE Sept. 12 Sept. 19 Sept. 26 Oct. 17 Oct. 24 Oct. 31 Nov. 21 Nov. 22 Nov. 29 Dec. 6 Dec. 13 Dec. 20 Dec. 27 REGULA	OPPONENT TENNESSEE OILERS	W-L	\$\$\frac{14-23}{34-28}\$\$ (613) 24-31\$\$ \text{25-20} (14-44) 10-27 (26-33) 11-24 (31-20) 17-34 (20-33) 25-24 (0-35) 268-452\$\$ **OACH: E** **OACH: E**	55,848 66,354 56,346 68,154 59,979 33,288 40,089 59,974 67,040 64,232 52,571 55,4359 55,179 52,017 49,826 	Cinergy Field Pontiac Silverdome/*OT Cinergy Field Ravens Stadium at Camden Yards/ Sunday night Cinergy Field Vanderbit Stadium Network Associates Coliseum Cinergy Field ALLTEL Stadium Metrodome Cinergy Field Cinergy Field Cinergy Field Cinergy Field RCA Dome Three Rivers Stadium Cinergy Field Regular-season home att.: 444,335 STH IN AFC CENTRAL CSLET STADIUM/NOTES Adelphia Coliseum Cinergy Field Cinery
DATE Sept. 4 Sept. 11 Sept. 18 Sept. 25 Oct. 2 Oct. 9 Oct. 16 Oct. 23 Oct. 30 Nov. 6 Nov. 13 Nov. 20 Dec. 11 Dec. 18 Dec. 24 REGULA 7-9-0 DATE Sept. 3 Sept. 10 Sept. 17 Sept. 24 Oct. 1 Oct. 8 Oct. 15 Oct. 19 Oct. 29 Nov. 5 Nov. 12 Nov. 19 Nov. 26 Dec. 3	C2-6 HOME, 1-7 ROAD	1990 COACH: SCORE 20-28 10-27 28-31 13-20 7-23 10-14 13-37 20-23 *20-17 34-31 13-15 15-38 20-27 7-28 33-30 276-406 1993 COACH: SCORE *24-21 24-17 21-24 28-38 23-26 16-19 27-9 *26-29 17-20 32-25 31-49 17-13 10-24	1 DAVE SI 52,778 53,217 46,640 44,253 55,056 55,353 77,588 66,30 54,908 55,566 69,714 53,401 67,53 40,008 50,110 39,923 — 1 DAVE SI ATT. 42,445 48,318 39,492 46,332 52,671 41,732 56,684 58,639 51,266 68,249 68,249 68,249 68,630 68,249 68,630 6	ARD IN AFC CENTRAL HULA STADIUM/NOTES Riverfront Stadium San Diego Jack Murphy Stadium Riverfront Stadium Astrodome Riverfront Stadium/Sunday night Three Rivers Stadium Cleveland Stadium Kingdome/"OT Riverfront Stadium Kingdome/"OT Riverfront Stadium Mile High Stadium Riverfront Stadium Sun Devil Stadium Sun Devil Stadium Riverfront Stadium Riverfront Stadium Sun Devil Stadium Riverfront Stadium Astrodome Riverfront Stadium Astrodome Riverfront Stadium Astrodome Riverfront Stadium Astrodome Riverfront Stadium Astrodome Riverfront Stadium Astrodome Riverfront Stadium Alacksonville Municipal Stadium Lambeau Field	Sept. 6 Sept. 13 Sept. 20 Sept. 27 Oct. 4 Oct. 11 Oct. 18 Oct. 25 Nov. 1 Nov. 8 Nov. 15 Nov. 22 Nov. 29 Dec. 6 Dec. 13 Dec. 20 Dec. 27 REGULA DATE Sept. 12 Sept. 19 Sept. 26 Oct. 31 Nov. 7 Nov. 7 Nov. 7 Nov. 7 Nov. 22 Sept. 19 Sept. 26 Oct. 31 Dec. 20 Dec. 27 REGULA	OPPONENT TENNESSEE OILERS	EAD C W-L	\$\$\frac{14-23}{34-28}\$\$ (613) 24-31\$\$ \text{25-20} (14-44) 10-27 (26-33) 11-24 (3-24) 13-20 (17-34) 20-35 (26-39) 25-24 (0-35) 268-452\$\$ **OACH: E **SCORE **SCORE **SCORE **SCORE 35-36 7-34 3-27 10-38 18-17 3-17 10-31 10-41 20-37 10-41 20-37 14-24 31-34 27-20 44-30 44-28 0-22 7-24	55,848 66,354 56,346 68,154 59,979 33,288 40,089 59,974 67,040 64,232 52,571 55,432 52,571 55,179 52,017 49,826 ————————————————————————————————————	Cinergy Field Pontiac Silverdome/*OT Cinergy Field Ravens Stadium at Camden Yards/ Sunday night Cinergy Field Vanderbit Stadium Network Associates Coliseum Cinergy Field ALLTEL Stadium Metrodome Cinergy Field Cinergy Field Cinergy Field Cinergy Field RCA Dome Three Rivers Stadium Cinergy Field Regular-season home att.: 444,335 STH IN AFC CENTRAL CINETY STADIUM/NOTES Adelphia Coliseum Cinergy Field Ciner
3-13-0 DATE Sept. 4 Sept. 11 Sept. 18 Sept. 25 Oct. 2 Oct. 9 Oct. 16 Oct. 23 Nov. 6 Nov. 13 Nov. 27 Dec. 4 Dec. 11 Dec. 18 Dec. 24 REGULA 7-9-0 DATE Sept. 3 Sept. 10 Sept. 17 Sept. 24 Oct. 1 Oct. 8 Oct. 15 Oct. 19 Oct. 29 Nov. 5 Nov. 12 Nov. 12 Nov. 12 Nov. 12 Nov. 12 Nov. 12 Nov. 12 Nov. 12 Nov. 12 Nov. 12 Nov. 10 Dec. 3 Dec. 10 Dec. 17	(2-6 HOME, 1-7 ROAD) HEAD OPPONENT CLEVELAND BROWNS L at San Diego Chargers L NEW ENGLAND PATRIOTS L at Houston Oilers L HISBURGH Steelers L at Cleveland Browns L AT Cleveland Browns L AT Cleveland Browns L DALLAS COWBOYS L L Seattle Seahawks W HOUSTON OILERS WINDIANAPOLIS COLTS L AT PITTSBURGH STEELERS L AT AIZONA CARRIGHTS L AT AIZONA CARRIGHTS WINDIANAPOLIS COLTS L L PITTSBURGH STEELERS L AT AIZONA CARRIGHTS WINGRES WINGR WINGR WINGR WINGR WINGR WINGR WINGR WINGR WINGR WINGR WINGR WI	1990 COACH: SCORE 20-28 10-27 28-31 13-20 7-23 10-14 13-37 20-23 *20-17 34-31 13-17 13-15 15-38 32-02 7-28 33-30 276-406 1990 COACH: SCORE *24-21 24-17 21-24 16-19 27-9 *26-29 17-20 32-25 31-49 17-13 10-24 16-10 10-26	1 DAVE SI ATT. 52,778 53,217 46,640 44,253 55,056 55,353 77,386 56,971 46,630 54,908 55,566 69,714 53,401 67,530 50,110 39,923 	ARD IN AFC CENTRAL HULA STADIUM/NOTES Riverfront Stadium San Diego Jack Murphy Stadium Riverfront Stadium Astrodome Riverfront Stadium/Sunday night Three Rivers Stadium Cleveland Stadium Riverfront Stadium Riverfront Stadium Riverfront Stadium Riverfront Stadium Riverfront Stadium Riverfront Stadium Riverfront Stadium Riverfront Stadium Riverfront Stadium Riverfront Stadium Sun Devil Stadium Riverfront Stadium Riverfront Stadium Sun Devil Stadium Riverfront Stadium Riverfront Stadium Riverfront Stadium Riverfront Stadium Riverfront Stadium Riverfront Stadium Riverfront Stadium Riverfront Stadium Riverfront Stadium Riverfront Stadium Riverfront Stadium Astrodome Riverfront Stadium Astrodome Riverfront Stadium Jacksonville Municipal Stadium Lambeau Field Riverfront Stadium Lambeau Field Riverfront Stadium Lambeau Field Riverfront Stadium Lambeau Field Riverfront Stadium Lambeau Field Riverfront Stadium Lambeau Field Riverfront Stadium Lambeau Field Riverfront Stadium Lambeau Field Riverfront Stadium Lambeau Field Riverfront Stadium Lambeau Field Riverfront Stadium Lambeau Field Riverfront Stadium Lambeau Field Riverfront Stadium Lambeau Field Riverfront Stadium Lendent Stadium Cleveland Stadium	Sept. 6 Sept. 13 Sept. 20 Sept. 27 Oct. 4 Oct. 11 Oct. 18 Oct. 25 Nov. 1 Nov. 8 Nov. 15 Nov. 22 Nov. 29 Dec. 6 Dec. 13 Dec. 20 Dec. 27 REGULA DATE Sept. 12 Sept. 19 Sept. 26 Oct. 31 Nov. 7 Nov. 7 Nov. 7 Nov. 7 Nov. 22 Sept. 19 Sept. 26 Oct. 31 Dec. 20 Dec. 27 REGULA	OPPONENT TENNESSEE OILERS	EAD C W-L	\$\$\frac{14-23}{34-28}\$\$ (613) 24-31\$\$ \text{25-20} (14-44) 10-27 (26-33) 11-24 (31-20) 17-34 (20-33) 25-24 (0-35) 268-452\$\$ **OACH: E** **OACH: E**	55,848 66,354 56,346 68,154 59,979 33,288 40,089 59,974 67,040 64,232 52,571 55,432 52,571 55,179 52,017 49,826 ————————————————————————————————————	Cinergy Field Pontiac Silverdome/*OT Cinergy Field Ravens Stadium at Camden Yards/ Sunday night Cinergy Field Vanderbit Stadium Network Associates Coliseum Cinergy Field ALLTEL Stadium Metrodome Cinergy Field Cinergy Field Cinergy Field Cinergy Field RCA Dome Three Rivers Stadium Cinergy Field Regular-season home att.: 444,335 STH IN AFC CENTRAL CSLET STADIUM/NOTES Adelphia Coliseum Cinergy Field Cinery
3-13-0 DATE Sept. 4 Sept. 11 Sept. 18 Sept. 25 Oct. 2 Oct. 9 Oct. 16 Oct. 23 Nov. 6 Nov. 13 Nov. 20 Nov. 27 Dec. 4 Dec. 11 Dec. 18 Dec. 24 REGULA 7-9-0 DATE Sept. 3 Sept. 10 Sept. 17 Sept. 24 Oct. 1 Oct. 29 Nov. 12 Nov. 19 Nov. 26 Dec. 3 Dec. 10 Dec. 17 Dec. 24	(2-6 HOME, 1-7 ROAD) HEAD OPPONENT CLEVELAND BROWNS L at San Diego Chargers L NEW ENGLAND PATRIOTS L AT HOUSTON Oilers L DALLAS COWBOYS L AT COWBOYS L AT COWBOYS L DALLAS COWBOYS L DALLAS COWBOYS L DALLAS COWBOYS L DALLAS COWBOYS L DALLAS COWBOYS L C AT COWBOYS L DALLAS COWBOYS L C AT COWBOYS L AT COWBOYS L AT COWBOYS L AT COWBOYS L AT COWBOYS L AT COWBOYS L AT COWBOYS L AT COWBOYS L AT TAMPA BAY BY C AT COWBOYS L AT TAMPA BAY BY C AT TAMPA BAY BY E AT TAMPA BAY BY E AT THISBURGH STEELERS L AT HOUSTON OILERS L AT HOUSTON OILERS L AT HOUSTON DIERS L AT L AT COWBOYS L AT COWBOY L AT COWBOY L AT COWBOY L AT COWBOY L AT COWBOY L AT COWBOY L AT COWBOY L AT COWBOY L AT COWBOY L AT COWBOY L AT COWBOY L AT COWBOY L AT COWBOY L AT COWBOY L AT COWBOY L AT COWBOY L AT COWBOY L AT COWB	1990 COACH: SCORE 20-28 10-27 28-31 13-20 7-23 10-14 13-37 20-23 *20-17 34-31 13-15 15-38 20-27 7-28 33-30 276-406 1999 COACH: **24-21 24-17 21-24 41-7 21-24 28-38 23-26 16-19 27-9 **26-29 17-20 32-25 31-49 17-13 10-24 16-10 10-26 27-24	1 DAVE SI ATT. 52,778 53,217 46,640 44,253 55,056 55,353 77,588 57,096 46,630 54,908 55,566 69,714 53,401 67,530 50,110 39,923 	3RD IN AFC CENTRAL HULA STADIUM/NOTES Riverfront Stadium San Diego Jack Murphy Stadium Riverfront Stadium Astrodome Riverfront Stadium Astrodome Riverfront Stadium Cleveland Stadium Kingdome/OT Riverfront Stadium Kingdome/OT Riverfront Stadium Mile High Stadium Riverfront Stadium Riverfront Stadium Riverfront Stadium Riverfront Stadium Riverfront Stadium Riverfront Stadium Riverfront Stadium Riverfront Stadium Riverfront Stadium Riverfront Stadium Riverfront Stadium Riverfront Stadium Riverfront Stadium Riverfront Stadium Three Rivers Stadium Three Rivers Stadium Three Rivers Stadium Three Rivers Stadium/Thursday night Riverfront Stadium Three Rivers Stadium/Thursday night Riverfront Stadium Astrodome Riverfront Stadium Astrodome Riverfront Stadium Jacksonville Municipal Stadium Lambeau Field Riverfront Stadium Lambeau Field Riverfront Stadium	Sept. 6 Sept. 13 Sept. 20 Sept. 27 Oct. 4 Oct. 11 Oct. 18 Oct. 25 Nov. 1 Nov. 8 Nov. 15 Nov. 22 Nov. 29 Dec. 6 Dec. 13 Dec. 20 Dec. 27 REGULA DATE Sept. 12 Sept. 19 Sept. 26 Oct. 31 Nov. 7 Nov. 7 Nov. 7 Nov. 7 Nov. 22 Sept. 19 Sept. 26 Oct. 31 Dec. 20 Dec. 27 REGULA	OPPONENT TENNESSEE OILERS	EAD C W-L	\$\$\frac{14-23}{34-28}\$\$ (613) 24-31\$\$ \text{25-20} (14-44) 10-27 (26-33) 11-24 (3-24) 13-20 (17-34) 20-35 (26-39) 25-24 (0-35) 268-452\$\$ **OACH: E **SCORE **SCORE **SCORE **SCORE 35-36 7-34 3-27 10-38 18-17 3-17 10-31 10-41 20-37 10-41 20-37 14-24 31-34 27-20 44-30 44-28 0-22 7-24	55,848 66,354 56,346 68,154 59,979 33,288 40,089 59,974 67,040 64,232 52,571 55,432 52,571 55,179 52,017 49,826 ————————————————————————————————————	Cinergy Field Pontiac Silverdome/*OT Cinergy Field Ravens Stadium at Camden Yards/ Sunday night Cinergy Field Vanderbit Stadium Network Associates Coliseum Cinergy Field ALLTEL Stadium Metrodome Cinergy Field Cinergy Field Cinergy Field Cinergy Field RCA Dome Three Rivers Stadium Cinergy Field Regular-season home att.: 444,335 STH IN AFC CENTRAL CINETY STADIUM/NOTES Adelphia Coliseum Cinergy Field Ciner

			_			5-3 HOME, 3-5 ROAD	-		AAA DA AAA I	3RD IN AFC NORTH
4.40.0	(2 - 1 - 2 - 2 - 2 - 2 - 2 - 2 - 2 - 2 -	200	0		DATE	OPPONENT		SCORE		STADIUM/NOTES
4-12-0	(3-5 HOME, 1-7 ROAD)	DUIDE OO	OLET (0.0	5TH IN AFC CENTRAL		at N.Y. Jets		24-31	77,230	The Meadowlands
DATE	HEAD COACHES:	SCORE	,	,, ,	Sept. 19	MIAMI DOLPHINS	W	16-13	65,705	Paul Brown Stadium/Sunday night
Sept. 3	OPPONENT W-L — BYE —	SCURE	AII.	STADIUM/NOTES		BALTIMORE RAVENS		9-23		Paul Brown Stadium
	CLEVELAND BROWNSL	7-24	64,006	Paul Brown Stadium	Oct. 3 Oct. 10	at Pittsburgh Steelers — BYE —	L	17-28	62,402	Heinz Field
Sept. 17	at Jacksonville JaguarsL	0-13	45,653	ALLTEL Stadium	Oct. 17	at Cleveland Browns	L	17-34	73,263	Cleveland Browns Stadium
Sept. 24			68,481	PSINet Stadium	Oct. 25	DENVER BRONCOS		23-10	65,806	Paul Brown Stadium/Monday night
Oct. 1 Oct. 8	MIAMI DOLPHINSL TENNESSEE TITANSL		61,535 63,406	Paul Brown Stadium Paul Brown Stadium	Oct. 31 Nov. 7	at Tennessee Titans DALLAS COWBOYS		20-27 26-3	68,932 65,721	The Coliseum Paul Brown Stadium
Oct. 15	at Pittsburgh SteelersL	0-15	54,328	Three Rivers Stadium	Nov. 14	at Washington Redskins		17-10		FedExField
Oct. 22	DENVER BRONCOSW		61,603	Paul Brown Stadium	Nov. 21	PITTSBURGH STEELERS	L	14-19		Paul Brown Stadium
Oct. 29 Nov. 5	at Cleveland Browns W BALTIMORE RAVENSL		73,118 54.759	Cleveland Browns Stadium Paul Brown Stadium	Nov. 28 Dec. 5	CLEVELAND BROWNS at Baltimore Ravens		58-48 27-26		Paul Brown Stadium M&T Bank Stadium
Nov. 12	at Dallas CowboysL	6-23	62,170	Texas Stadium	Dec. 3	at New England Patriots	L	28-35		Gillette Stadium
Nov. 19	at New England PatriotsL	13-16	60,292		Dec. 19	BUFFALO BILLS	L	17-33	65,378	Paul Brown Stadium
Nov. 26 Dec. 3	PITTSBURGH STEELERSL ARIZONA CARDINALSW		63,925 50,289	Paul Brown Stadium Paul Brown Stadium	Dec. 26	N.Y. GIANTS		23-22		Paul Brown Stadium
Dec. 3	at Tennessee TitansL		68.498	Adelphia Coliseum	Jan. 2	at Philadelphia Eagles		38-10		Lincoln Financial Field
Dec. 17	JACKSONVILLE JAGUARS W	17-14	50,469	Paul Brown Stadium	REGULA	R-SEASON TOTALS	8-8-0	374-372	_	Regular-season home att.: 524,248
Dec. 24	at Philadelphia EaglesL	7-16	64,902	Veterans Stadium				200	5	
REGULA	R-SEASON TOTALS 4-12-0	185-359	_	Regular-season home att.: 469,992	11-5-0	(5-3 HOME, 6-2 ROA				1ST IN AFC NORTH
		200 ⁻	1					OACH:		
6-10-0	(4-4 HOME, 2-6 ROAD)			6TH IN AFC CENTRAL	DATE	OPPONENT		SCORE		STADIUM/NOTES
	HEAD	COACH:	DICK LE	BEAU		at Cleveland Browns		27-13		Cleveland Browns Stadium
DATE	OPPONENT W-L	SCORE	ATT.	STADIUM/NOTES	Sept. 18 Sept. 25	MINNESOTA VIKINGS at Chicago Bears		37-8 24-7	65,763 62 045	Paul Brown Stadium Soldier Field
Sept. 9	NEW ENGLAND PATRIOTS W	23-17	51,521	Paul Brown Stadium	Oct. 2	HOUSTON TEXANS	W	16-10		Paul Brown Stadium
Sept. 16	at Tennessee Titans**—	_	_	**Sept. 16-17 NFL games not played due	Oct. 9	at Jacksonville Jaguars	L	20-23		ALLTEL Stadium/Sunday night
				to Sept. 11 terrorist attacks/all games rescheduled for Jan. 6	Oct. 16 Oct. 23	at Tennessee Titans PITTSBURGH STEELERS	W	31-23 13-27		The Coliseum Paul Brown Stadium
Sept. 23	BALTIMORE RAVENSW	21-10	51,121	Paul Brown Stadium	Oct. 23	GREEN BAY PACKERS		21-14		Paul Brown Stadium Paul Brown Stadium
Sept. 30	at San Diego ChargersL	14-28	56,048	Qualcomm Stadium	Nov. 6	at Baltimore Ravens		21-14		M&T Bank Stadium
Oct. 7	at Pittsburgh SteelersL		62,335		Nov. 13	— BYE —		07 :-	05.00-	D. 10
Oct. 14 Oct. 21	CLEVELAND BROWNSW CHICAGO BEARSL		64,217 63,408	Paul Brown Stadium Paul Brown Stadium	Nov. 20 Nov. 27	INDIANAPOLIS COLTS BALTIMORE RAVENS		37-45 42-29	65,995 65,680	Paul Brown Stadium Paul Brown Stadium
Oct. 28	at Detroit Lions		69,343	Pontiac Silverdome	Dec. 4	at Pittsburgh Steelers		38-31		Heinz Field
Nov. 4	— BYE —		,		Dec. 11	CLEVELAND BROWNS	W	23-20		Paul Brown Stadium
Nov. 11	at Jacksonville JaguarsL	13-30	57,161	ALLTEL Stadium	Dec. 18	at Detroit Lions		41-17		Ford Field
Nov. 18 Nov. 25	TENNESSEE TITANSL at Cleveland BrownsL			Paul Brown Stadium Cleveland Browns Stadium	Dec. 24 Jan. 1	BUFFALO BILLS at Kansas City Chiefs		27-37 3-37	65,485 77,211	Paul Brown Stadium/Saturday afternoon Arrowhead Stadium
Dec. 2	TAMPA BAY BUCCANEERSL		52,135	Paul Brown Stadium/*OT		R-SEASON TOTALS		421-350		Regular-season home att.: 526,469
Dec. 9	JACKSONVILLE JAGUARSL		44,920	Paul Brown Stadium	REGULA	K-SEASON TOTALS		VILD CARD	H AYOF	
Dec. 16 Dec. 23	at N.Y. JetsL at Baltimore RavensL		77,745 68,987	Giants Stadium PSINet Stadium	Jan. 8	PITTSBURGH STEELERS		17-31		Paul Brown Stadium
Dec. 23 Dec. 30	PITTSBURGH STEELERS W		63,751	Paul Brown Stadium/*OT				200		
Jan. 6	at Tennessee Titans**W		68,798	Adelphia Coliseum/**Rescheduled from	0 0 0 /	4-4 HOME, 4-4 ROAD	• •	200	•	2ND IN AFC NORTH
				Sept. 16	0-0-0	· · · · · · · · · · · · · · · · · · ·	•			
						H	FAD C	OACH:	MARVINI	-WIS
REGULA	AR-SEASON TOTALS 6-10-0			Regular-season home att.: 454,938	DATE			SCORF		
REGULA	R-SEASON TOTALS 6-10-0	226-309 200 2		Regular-season home att.: 454,938	DATE Sept. 10	OPPONENT	W-L	SCORE	ATT.	STADIUM/NOTES
	(1-7 HOME, 1-7 ROAD)	200	2	4TH IN AFC NORTH	Sept. 10 Sept. 17	OPPONENT at Kansas City Chiefs CLEVELAND BROWNS	W-L W	23-10 34-17	ATT. 77,956 66,072	STADIUM/NOTES Arrowhead Stadium Paul Brown Stadium
2-14-0	(1-7 HOME, 1-7 ROAD) HEAD	2002 COACH:	2 DICK LEE	4TH IN AFC NORTH	Sept. 10 Sept. 17 Sept. 24	OPPONENT at Kansas City Chiefs CLEVELAND BROWNS at Pittsburgh Steelers	W-L W W	23-10 34-17 28-20	ATT. 77,956 66,072 64,922	STADIUM/NOTES Arrowhead Stadium Paul Brown Stadium Heinz Field
2-14-0 DATE	(1-7 HOME, 1-7 ROAD) HEAD OPPONENT W-L	2002 COACH: SCORE	DICK LEE	4TH IN AFC NORTH BEAU STADIUM/NOTES	Sept. 10 Sept. 17	OPPONENT at Kansas City Chiefs CLEVELAND BROWNS	W-L W W	23-10 34-17	ATT. 77,956 66,072 64,922	STADIUM/NOTES Arrowhead Stadium Paul Brown Stadium
2-14-0 DATE Sept. 8	(1-7 HOME, 1-7 ROAD) HEAD OPPONENT W-L SAN DIEGO CHARGERS	2002 COACH: SCORE 6-34	DICK LEE ATT. 53,705	4TH IN AFC NORTH BEAU STADIUM/NOTES Paul Brown Stadium	Sept. 10 Sept. 17 Sept. 24 Oct. 1 Oct. 8 Oct. 15	at Kansas City Chiefs	W-L W W W	23-10 34-17 28-20 13-38	ATT. 77,956 66,072 64,922 66,035	STADIUM/NOTES Arrowhead Stadium Paul Brown Stadium Heinz Field Paul Brown Stadium Raymond James Stadium
2-14-0 DATE Sept. 8 Sept. 15	(1-7 HOME, 1-7 ROAD) HEAD OPPONENT	2002 COACH: SCORE 6-34 7-20	DICK LEE ATT. 53,705 73,358	4TH IN AFC NORTH BEAU STADIUM/NOTES Paul Brown Stadium Cleveland Browns Stadium	Sept. 10 Sept. 17 Sept. 24 Oct. 1 Oct. 8 Oct. 15 Oct. 22	OPPONENT at Kansas City Chiefs CLEVELAND BROWNS AT PItSburgh Steelers NEW ENGLAND PATRIOTS BYE T Tampa Bay Buccaneers CAROLINA PANTHERS	W-L W W L L	23-10 34-17 28-20 13-38 13-14 17-14	77,956 66,072 64,922 66,035 65,732 65,964	STADIUM/NOTES Arrowhead Stadium Paul Brown Stadium Heinz Field Paul Brown Stadium Raymond James Stadium Paul Brown Stadium
2-14-0 DATE Sept. 8 Sept. 15	(1-7 HOME, 1-7 ROAD) HEAD OPPONENT W-L SAN DIEGO CHARGERS L at Cleveland Browns L at Allanta Falcons L	2002 COACH: SCORE 6-34 7-20 3-30	DICK LEE ATT. 53,705	4TH IN AFC NORTH BEAU STADIUM/NOTES Paul Brown Stadium	Sept. 10 Sept. 17 Sept. 24 Oct. 1 Oct. 8 Oct. 15 Oct. 22 Oct. 29	at Kansas City Chiefs	W-L W W L L	23-10 34-17 28-20 13-38 13-14 17-14 27-29	77,956 66,072 64,922 66,035 65,732 65,964 65,978	STADIUM/NOTES Arrowhead Stadium Paul Brown Stadium Heinz Field Paul Brown Stadium Raymond James Stadium Paul Brown Stadium Paul Brown Stadium
2-14-0 DATE Sept. 8 Sept. 15 Sept. 22 Sept. 29 Oct. 6	(1-7 HOME, 1-7 ROAD) HEAD OPPONENT W-L SAN DIEGO CHARGERSL at Cleveland BrownsL at Atlanta FalconsL TAMPA BAY BUCCANEERSL at Indianapolis ColtsL	2002 COACH: SCORE 6-34 7-20 3-30 7-35 21-28	DICK LEE ATT. 53,705 73,358 68,129 57,234 56,570	ATH IN AFC NORTH BEAU STADIUM/NOTES Paul Brown Stadium Cleveland Browns Stadium Georgia Dome/Sunday night Paul Brown Stadium RCA Dome	Sept. 10 Sept. 17 Sept. 24 Oct. 1 Oct. 8 Oct. 15 Oct. 22 Oct. 29 Nov. 5	at Kansas City Chiefs	W-L W W L L	23-10 34-17 28-20 13-38 13-14 17-14 27-29 20-26 41-49	77,956 66,072 64,922 66,035 65,732 65,964 65,978 70,792	STADIUM/NOTES Arrowhead Stadium Paul Brown Stadium Heinz Field Paul Brown Stadium Raymond James Stadium Paul Brown Stadium Paul Brown Stadium M&T Bank Stadium
2-14-0 DATE Sept. 8 Sept. 15 Sept. 22 Sept. 29 Oct. 6 Oct. 13	(1-7 HOME, 1-7 ROAD) HEAD OPPONENT W-L SAN DIEGO CHARGERS. L at Cleveland Browns L at Allanta Falcons L TAMPA BAY BUCCANEERS. L at Indianapolis Colts L PITTSBURGH STEELERS L	2002 COACH: SCORE 6-34 7-20 3-30 7-35	DICK LEE ATT. 53,705 73,358 68,129 57,234	4TH IN AFC NORTH BEAU STADIUM/NOTES Paul Brown Stadium Cleveland Browns Stadium Georgia Dome/Sunday night Paul Brown Stadium	Sept. 10 Sept. 17 Sept. 24 Oct. 1 Oct. 8 Oct. 15 Oct. 22 Oct. 29 Nov. 5 Nov. 12 Nov. 19	at Kansas City Chiefs CLEVELAND BROWNS at Pittsburgh Steelers NEW ENGLAND PATRIOTS — BYE — at Tampa Bay Buccaneers. CAROLINA PANTHERS. ATLANTA FALCONS	W-L W W L L L L	23-10 34-17 28-20 13-38 13-14 17-14 27-29 20-26 41-49 31-16	ATT. 77,956 66,072 64,922 66,035 65,732 65,964 65,978 70,792 65,917 68,001	STADIUM/NOTES Arrowhead Stadium Paul Brown Stadium Heinz Field Paul Brown Stadium Raymond James Stadium Paul Brown Stadium Paul Brown Stadium Paul Brown Stadium Paul Brown Stadium M&T Bank Stadium Paul Brown Stadium Louisiana Superdome
2-14-0 DATE Sept. 8 Sept. 15 Sept. 22 Sept. 29 Oct. 6	(1-7 HOME, 1-7 ROAD) HEAD OPPONENT W-L SAN DIEGO CHARGERSL at Cleveland BrownsL at Atlanta FalconsL TAMPA BAY BUCCANEERSL at Indianapolis ColtsL	2002 COACH: SCORE 6-34 7-20 3-30 7-35 21-28 7-34	DICK LEE ATT. 53,705 73,358 68,129 57,234 56,570	ATH IN AFC NORTH BEAU STADIUM/NOTES Paul Brown Stadium Cleveland Browns Stadium Georgia Dome/Sunday night Paul Brown Stadium RCA Dome	Sept. 10 Sept. 17 Sept. 24 Oct. 1 Oct. 8 Oct. 15 Oct. 22 Oct. 29 Nov. 5 Nov. 12 Nov. 19 Nov. 26	at Kansas City Chiefs CLEVELAND BROWNS at Pittsburgh Steelers NEW ENGLAND PATRIOTS — BYE— at Tampa Bay Buccaneers CAROLINA PANTHERS ATLANTA FALCONS at Baltimore Ravens SAN DIEGO CHARGERS at New Orleans Saints at Cleveland Browns	W-L W W L L L L L	23-10 34-17 28-20 13-38 13-14 17-14 27-29 20-26 41-49 31-16 30-0	ATT. 77,956 66,072 64,922 66,035 65,732 65,964 65,978 70,792 65,917 68,001 72,926	STADIUM/NOTES Arrowhead Stadium Paul Brown Stadium Heinz Field Paul Brown Stadium Raymond James Stadium Paul Brown Stadium Paul Brown Stadium Paul Brown Stadium Paul Brown Stadium Cusiana Superdome Cleveland Browns Stadium
2-14-0 DATE Sept. 8 Sept. 15 Sept. 22 Sept. 29 Oct. 6 Oct. 13 Oct. 20 Oct. 27 Nov. 3	(1-7 HOME, 1-7 ROAD)	2002 COACH: SCORE 6-34 7-20 3-30 7-35 21-28 7-34 24-30 38-3	DICK LEE ATT. 53,705 73,358 68,129 57,234 56,570 63,900 52,822 69,827	4TH IN AFC NORTH BEAU STADIUM/NOTES Paul Brown Stadium Cleveland Browns Stadium Georgia Dome/Sunday night Paul Brown Stadium RCA Dome Paul Brown Stadium Paul Brown Stadium Reliant Stadium	Sept. 10 Sept. 17 Sept. 24 Oct. 1 Oct. 8 Oct. 15 Oct. 22 Oct. 29 Nov. 5 Nov. 12 Nov. 19	at Kansas City Chiefs CLEVELAND BROWNS at Pittsburgh Steelers NEW ENGLAND PATRIOTS BYE T Tampa Bay Buccaneers CAROLINA PANTHERS ATLANTA FALCONS at Baltimore Ravens SAN DIEGO CHARGERS at New Orleans Saints at Cleveland Browns BALTIMORE RAVENS	W-L W L L L L L L L	23-10 34-17 28-20 13-38 13-14 17-14 27-29 20-26 41-49 31-16 30-0 13-7	ATT. 77,956 66,072 64,922 66,035 65,732 65,964 65,978 70,792 65,917 68,001 72,926 65,973	STADIUM/NOTES Arrowhead Stadium Paul Brown Stadium Heinz Field Paul Brown Stadium Raymond James Stadium Paul Brown Stadium Paul Brown Stadium Paul Brown Stadium M&T Bank Stadium Paul Brown Stadium Louisiana Superdome Cleveland Browns Stadium Paul Brown Stadium Paul Brown Stadium Louisiana Superdome Cleveland Browns Stadium Paul Brown Stadium/Thursday night
2-14-0 DATE Sept. 8 Sept. 15 Sept. 29 Oct. 6 Oct. 13 Oct. 20 Oct. 27 Nov. 3 Nov. 10	(1-7 HOME, 1-7 ROAD) HEAD OPPONENT W-L SAN DIEGO CHARGERS. L at Cleveland Browns. L at Atlanta Falcons L TAMPA BAY BUCCANEERS. L at Indianapolis Colts. L PITTSBURGH STEELERS. L BYE — TENNESSEE TITANS. L at Houston Texans. W at Baltimore Ravens. L	2000 COACH: SCORE 6-34 7-20 3-30 7-35 21-28 7-34 24-30 38-3 27-38	DICK LEG ATT. 53,705 73,358 68,129 57,234 56,570 63,900 52,822 69,827 69,024	ATH IN AFC NORTH BEAU STADIUM/NOTES Paul Brown Stadium Cleveland Brown Stadium Georgia Dome/Sunday night Paul Brown Stadium RCA Dome Paul Brown Stadium Paul Brown Stadium Reliant Stadium Ravens Stadium Ravens Stadium	Sept. 10 Sept. 17 Sept. 24 Oct. 1 Oct. 8 Oct. 15 Oct. 22 Oct. 29 Nov. 5 Nov. 12 Nov. 19 Nov. 30 Dec. 10 Dec. 18	at Kansas City Chiefs CLEVELAND BROWNS at Pittsburgh Steelers NEW ENGLAND PATRIOTS — BYE — at Tampa Bay Buccaneers CAROLINA PANTHERS ATLANTA FALCONS at Baltimore Ravens SAN DIEGO CHARGERS at New Orleans Saints at Cleveland Browns BALTIMORE RAVENS OAKLAND RAIDERS at Indianapolis Colts	W-L W L L L L L L W L W L	23-10 34-17 28-20 13-38 13-14 17-14 27-29 20-26 41-49 31-16 30-0 13-7 27-10 16-34	77,956 66,072 64,922 66,035 65,732 65,964 65,978 70,792 65,917 68,001 72,926 65,973 65,882 57,292	Arrowhead Stadium Paul Brown Stadium Heinz Field Paul Brown Stadium Raymond James Stadium Paul Brown Stadium Paul Brown Stadium Paul Brown Stadium M&T Bank Stadium Paul Brown Stadium Paul Brown Stadium Paul Brown Stadium Paul Brown Stadium Paul Brown Stadium Paul Brown Stadium Paul Brown Stadium Paul Brown Stadium Paul Brown Stadium Paul Brown Stadium Paul Brown Stadium
2-14-0 DATE Sept. 8 Sept. 15 Sept. 22 Sept. 29 Oct. 6 Oct. 13 Oct. 20 Oct. 27 Nov. 3	(1-7 HOME, 1-7 ROAD)	2000 COACH: SCORE 6-34 7-20 3-30 7-35 21-28 7-34 24-30 38-3 27-38 20-27	DICK LEG ATT. 53,705 73,358 68,129 57,234 56,570 63,900 52,822 69,827 69,024 64,060	ATH IN AFC NORTH BEAU STADIUM/NOTES Paul Brown Stadium Cleveland Browns Stadium Georgia Dome/Sunday night Paul Brown Stadium RCA Dome Paul Brown Stadium Paul Brown Stadium Radiant Stadium Ravens Stadium Paul Brown Stadium Paul Brown Stadium	Sept. 10 Sept. 17 Sept. 24 Oct. 1 Oct. 8 Oct. 15 Oct. 22 Oct. 29 Nov. 5 Nov. 12 Nov. 19 Nov. 30 Dec. 10 Dec. 11 Dec. 24	at Kansas City Chiefs CLEVELAND BROWNS AT PITSUP Steelers NEW ENGLAND PATRIOTS BYE — at Tampa Bay Buccaneers. CAROLINA PANTHERS ATLANTA FALCONS at Baltimore Ravens SAN DIEGO CHARGERS at New Orleans Saints at Cleveland Browns BALTIMORE RAVENS OAKLAND RAIDERS. at Indianapolis Colts at Denver Broncos.	W-L W W W W W W W W W W W W W W W W W W	23-10 34-17 28-20 13-38 13-14 17-14 27-29 20-26 41-49 31-16 30-0 13-7 27-10 16-34 23-24	ATT. 77,956 66,072 64,922 66,035 65,732 65,964 65,978 70,792 65,917 68,001 72,926 65,973 65,882 57,292 75,759	STADIUM/NOTES Arrowhead Stadium Paul Brown Stadium Heinz Field Paul Brown Stadium
DATE Sept. 8 Sept. 15 Sept. 22 Sept. 29 Oct. 6 Oct. 13 Oct. 20 Oct. 27 Nov. 3 Nov. 10 Nov. 17 Nov. 24 Dec. 1	(1-7 HOME, 1-7 ROAD) HEAD OPPONENT W-L SAN DIEGO CHARGERS. L at Cleveland Browns. L at Atlanta Falcons. L TAMPA BAY BUCCANEERS. L at Indianapolis Colts. L PITTSBURGH STEELERS. L BYE — TENNESSEE TITANS. L at Houston Texans. W at Baltimore Ravens. L cLEVELAND BROWNS. L at Pittsburgh Steelers. L at Pittsburgh Steelers. L BALTIMORE RAVENS. L	2000 COACH: SCORE 6-34 7-20 3-30 7-35 21-28 7-34 24-30 38-3 27-38 20-27 21-29 23-27	DICK LEE ATT. 53,705 73,358 68,129 57,234 56,570 63,900 52,822 69,827 69,024 64,060 60,473 44,878	ATH IN AFC NORTH BEAU STADIUM/NOTES Paul Brown Stadium Cleveland Brown Stadium Georgia Dome/Sunday night Paul Brown Stadium RCA Dome Paul Brown Stadium Paul Brown Stadium Paul Brown Stadium Ravens Stadium Ravens Stadium Paul Brown Stadium Paul Brown Stadium Paul Brown Stadium Paul Brown Stadium Paul Brown Stadium Paul Brown Stadium Paul Brown Stadium	Sept. 10 Sept. 17 Sept. 24 Oct. 1 Oct. 8 Oct. 15 Oct. 22 Oct. 29 Nov. 5 Nov. 12 Nov. 19 Nov. 26 Nov. 30 Dec. 10 Dec. 18 Dec. 24	at Kansas City Chiefs CLEVELAND BROWNS at Pittsburgh Steelers NEW ENGLAND PATRIOTS BYE — at Tampa Bay Buccaneers. CAROLINA PANTHERS ATLANTA FALCONS at Baltimore Ravens SAN DIEGO CHARGERS at New Orleans Saints at Cleveland Browns BALTIMORE RAVENS OAKLAND RAIDERS at Indianapolis Colts at Denver Broncos. PITTSBURGH STEELERS.	W-L W W W L W W W W W W W W W W W W W W	23-10 34-17 28-20 13-38 13-14 17-14 27-29 20-26 41-49 31-16 30-0 13-7 27-10 16-34 23-24 *17-23	77,956 66,072 64,922 66,035 65,732 65,964 65,978 70,792 65,917 68,001 7,992 65,973 65,882 57,292 65,292 65,973 66,049	Arrowhead Stadium Paul Brown Stadium Heinz Field Paul Brown Stadium Paul Brown Stadium Paul Brown Stadium Paul Brown Stadium Paul Brown Stadium Paul Brown Stadium M&T Bank Stadium Paul Brown Stadium Louisiana Superdome Cleveland Browns Stadium Paul Brown Stadium Roul Brown Stadium Paul Brown Stadium Paul Brown Stadium Roul Brown Stadium
2-14-0 DATE Sept. 8 Sept. 12 Sept. 22 Oct. 6 Oct. 20 Oct. 27 Nov. 3 Nov. 10 Nov. 17 Nov. 24 Dec. 1 Dec. 8	(1-7 HOME, 1-7 ROAD) HEAD OPPONENT SAN DIEGO CHARGERS	2000; COACH: SCORE 6-34 7-20 3-30 7-35 21-28 7-34 24-30 38-3 27-38 20-27 21-29 23-27 31-52	DICK LEI ATT. 53,705 73,358 68,129 57,234 56,570 63,900 52,822 69,827 69,024 64,060 60,473 44,878 66,799	ATH IN AFC NORTH BEAU STADIUM/NOTES Paul Brown Stadium Cleveland Browns Stadium Georgia Dome/Sunday night Paul Brown Stadium RCA Dome Paul Brown Stadium Reliant Stadium Reliant Stadium Paul Brown Stadium Paul Brown Stadium Paul Brown Stadium Paul Brown Stadium Paul Brown Stadium Paul Brown Stadium Heinz Field Paul Brown Stadium Ericsson Stadium	Sept. 10 Sept. 17 Sept. 24 Oct. 1 Oct. 8 Oct. 15 Oct. 22 Oct. 29 Nov. 5 Nov. 12 Nov. 19 Nov. 26 Nov. 30 Dec. 10 Dec. 18 Dec. 24	at Kansas City Chiefs CLEVELAND BROWNS AT PITSUP Steelers NEW ENGLAND PATRIOTS BYE — at Tampa Bay Buccaneers. CAROLINA PANTHERS ATLANTA FALCONS at Baltimore Ravens SAN DIEGO CHARGERS at New Orleans Saints at Cleveland Browns BALTIMORE RAVENS OAKLAND RAIDERS. at Indianapolis Colts at Denver Broncos.	W-L W W W W W W W W W W W W W W W W W W	23-10 34-17 28-20 13-38 13-14 17-14 27-29 20-26 41-49 31-16 30-0 13-7 27-10 16-34 23-24 *17-23	ATT. 77,956 66,072 64,922 66,035 65,796 65,978 70,792 65,917 68,001 72,926 65,973 65,882 57,292 75,759 66,049	STADIUM/NOTES Arrowhead Stadium Paul Brown Stadium Heinz Field Paul Brown Stadium
2-14-0 DATE Sept. 8 Sept. 15 Sept. 22 Sept. 29 Oct. 6 Oct. 13 Oct. 20 Oct. 27 Nov. 3 Nov. 10 Nov. 17 Nov. 24 Dec. 1 Dec. 8 Dec. 15	(1-7 HOME, 1-7 ROAD) HEAD OPPONENT W-L SAN DIEGO CHARGERS. L at Cleveland Browns. L at Allanta Falcons. L TAMPA BAY BUCCANEERS. L at Indianapolis Colts. L PITTSBURGH STEELERS. L at Houston Texans. L at Houston Texans. L at Houston Texans. L at Pittsburgh Steelers. L at Pittsburgh Steelers. L at Pittsburgh Steelers. L at Pittsburgh Steelers. L at Carolina Panthers. L BALTIMORE RAVENS. L at Carolina Panthers. L JACKSONVILLE JAGUARS. L	2000 COACH: SCORE 6-34 7-20 3-30 7-35 21-28 7-34 24-30 38-3 27-38 20-27 21-29 23-27 31-52 15-29	DICK LEE ATT. 53,705 73,358 68,129 57,234 56,570 63,900 52,822 69,827 69,024 64,060 60,473 44,878 66,799 42,092	ATH IN AFC NORTH BEAU STADIUM/NOTES Paul Brown Stadium Cleveland Browns Stadium Georgia Dome/Sunday night Paul Brown Stadium RCA Dome Paul Brown Stadium Ravens Stadium Ravens Stadium Paul Brown Stadium Heinz Field Paul Brown Stadium Paul Brown Stadium Paul Brown Stadium Paul Brown Stadium Paul Brown Stadium Paul Brown Stadium Paul Brown Stadium Paul Brown Stadium	Sept. 10 Sept. 17 Sept. 24 Oct. 4 Oct. 8 Oct. 15 Oct. 22 Oct. 29 Nov. 5 Nov. 12 Nov. 19 Nov. 26 Nov. 30 Dec. 10 Dec. 18 Dec. 24 Dec. 31	ATLANTA FALCONS at New Orders at New Consum	W-LWWLLLLWWWWWWWWLLLLRW	23-10 34-17 28-20 13-38 13-14 17-14 27-29 20-26 41-49 31-16 30-0 13-7 27-10 16-34 23-24 *17-23	ATT. 77,956 66,072 64,922 66,035 65,796 65,978 70,792 65,917 68,001 72,926 65,973 65,882 57,292 75,759 66,049	Arrowhead Stadium Paul Brown Stadium Heinz Field Paul Brown Stadium Paul Brown Stadium Raymond James Stadium Paul Brown Stadium Paul Brown Stadium M&T Bank Stadium Paul Brown Stadium M&T Bank Stadium Paul Brown Stadium Paul Brown Stadium Louisiana Superdome Cleveland Browns Stadium Paul Brown Stadium RCA Dome/Monday night INVESCO Field at Mile High Paul Brown Stadium/"OT Regular-season home att.: 527,870
2-14-0 DATE Sept. 8 Sept. 12 Sept. 22 Sept. 29 Oct. 6 Oct. 20 Oct. 27 Nov. 3 Nov. 10 Nov. 17 Nov. 24 Dec. 1 Dec. 8	(1-7 HOME, 1-7 ROAD) HEAD OPPONENT SAN DIEGO CHARGERS	2000 COACH: SCORE 6-34 7-20 3-30 7-35 21-28 7-34 24-30 38-3 27-38 20-27 21-29 23-27 31-52 15-29	DICK LEI ATT. 53,705 73,358 68,129 57,234 56,570 63,900 52,822 69,827 69,024 64,060 60,473 44,878 66,799	ATH IN AFC NORTH BEAU STADIUM/NOTES Paul Brown Stadium Cleveland Browns Stadium Georgia Dome/Sunday night Paul Brown Stadium RCA Dome Paul Brown Stadium Reliant Stadium Reliant Stadium Paul Brown Stadium Paul Brown Stadium Paul Brown Stadium Paul Brown Stadium Paul Brown Stadium Paul Brown Stadium Heinz Field Paul Brown Stadium Ericsson Stadium	Sept. 10 Sept. 17 Sept. 24 Oct. 4 Oct. 8 Oct. 15 Oct. 22 Oct. 29 Nov. 5 Nov. 12 Nov. 19 Nov. 26 Nov. 30 Dec. 10 Dec. 18 Dec. 24 Dec. 31	ATLANTA FALCONS at New Orlans Browns at Baltimore Ravens ATLANTA FALCONS at Baltimore Ravens at Baltimore Ravens at Cleveland Browns at Baltimore Ravens at Cleveland Browns at Cleveland Browns at Cleveland Browns at Indianapolis Colts at Denver Broncos PITTSBURGH STEELERS R-SEASON TOTALS	W-LWWWLLLLWWWWWWWWWWWWWWWWWWW	23-10 34-17 28-20 13-38 13-14 17-14 27-29 20-26 41-49 31-16 30-0 13-7 27-10 16-34 23-24 *17-23 373-331	ATT. 77,956 66,072 64,922 66,035 65,732 65,964 65,978 70,792 65,917 68,001 72,926 65,973 65,882 57,292 75,759 66,049	STADIUM/NOTES Arrowhead Stadium Paul Brown Stadium Heinz Field Paul Brown Stadium Raymond James Stadium Paul Brown Stadium Paul Brown Stadium Paul Brown Stadium M&T Bank Stadium M&T Bank Stadium Louisiana Superdome Cleveland Brown Stadium Paul Brown Stadium Paul Brown Stadium Louisiana Superdome Cleveland Browns Stadium Paul Brown Stadium/Pusday night Paul Brown Stadium/Portel Brown Stadium RCA Dome/Monday night INVESCO Field at Mile High Paul Brown Stadium/*OT Regular-season home att.: 527,870
2-14-0 DATE Sept. 8 Sept. 12 Sept. 29 Oct. 6 Oct. 27 Nov. 3 Nov. 10 Nov. 17 Nov. 24 Dec. 15 Dec. 22 Dec. 29	(1-7 HOME, 1-7 ROAD) HEAD OPPONENT W-L SAN DIEGO CHARGERS. L at Cleveland Browns. L at Atlanta Falcons. L TAMPA BAY BUCCANEERS. L at Indianapolis Colts. L PITTSBURGH STEELERS. L — BYE — TENNESSEE TITANS. L at Houston Texans. W at Baltimore Ravens. L CLEVELAND BROWNS. L at Pittsburgh Steelers. L BALTIMORE RAVENS. L at Carolina Panthers. L JACKSONVILLE JAGUARS. L NEW ORLEANS SAINTS. W at Buffalo Bills. L	2000; COACH: SCORE 6.34 7-20 3-30 7-35 21-28 7-34 24-30 38-3 27-38 20-27 21-29 23-27 31-52 15-29 20-13	DICK LET ATT. 53,705 73,358 68,129 57,234 56,570 63,900 52,822 69,827 69,024 64,060 60,473 44,878 66,799 42,092 43,544	ATH IN AFC NORTH BEAU STADIUM/NOTES Paul Brown Stadium Cleveland Browns Stadium Georgia Dome/Sunday night Paul Brown Stadium RCA Dome Paul Brown Stadium Paul Brown Stadium Reliant Stadium Ravens Stadium Ravens Stadium Paul Brown Stadium Heinz Field Paul Brown Stadium Paul Brown Stadium Paul Brown Stadium Paul Brown Stadium Paul Brown Stadium Paul Brown Stadium Paul Brown Stadium Paul Brown Stadium Paul Brown Stadium	Sept. 10 Sept. 17 Sept. 24 Oct. 18 Oct. 18 Oct. 22 Oct. 29 Nov. 5 Nov. 12 Nov. 19 Nov. 26 Nov. 30 Dec. 10 Dec. 18 Dec. 24	ATLANTA FALCONS at New Orlands Saints at Cleveland BROWNS at Pittsburgh Steelers NEW ENGLAND PATRIOTS BYE at Tampa Bay Buccaneers CAROLINA PANTHERS ATLANTA FALCONS at Baltimore Ravens SAN DIEGO CHARGERS at New Orleans Saints at Cleveland Browns BALTIMORE RAVENS OAKLAND RAIDERS at Indianapolis Colts at Denver Broncos PITTSBURGH STEELERS R-SEASON TOTALS 5-3 HOME, 2-6 ROAD H	W-L	23-10 34-17 28-20 13-38 13-14 17-14 27-29 20-26 41-49 31-16 30-0 13-7 27-10 16-34 23-24 *17-23 373-331	ATT. 77,956 66,072 64,922 66,035 65,732 65,964 65,978 70,792 65,917 68,001 72,926 65,973 65,882 57,292 75,759 66,049	STADIUM/NOTES Arrowhead Stadium Paul Brown Stadium Heinz Field Paul Brown Stadium Raymond James Stadium Paul Brown Stadium Paul Brown Stadium Paul Brown Stadium M&T Bank Stadium M&T Bank Stadium Louisiana Superdome Cleveland Browns Stadium Paul Brown Stadium Louisiana Superdome Cleveland Browns Stadium Paul Brown Stadium RCA Dome/Monday night INVESCO Field at Mile High Paul Brown Stadium/*OT Regular-season home att.: 527,870 3RD IN AFC NORTH EWIS
2-14-0 DATE Sept. 8 Sept. 12 Sept. 29 Oct. 6 Oct. 27 Nov. 3 Nov. 10 Nov. 17 Nov. 24 Dec. 15 Dec. 22 Dec. 29	(1-7 HOME, 1-7 ROAD) HEAD OPPONENT W-L SAN DIEGO CHARGERS. L at Cleveland Browns. L at Atlanta Falcons. L TAMPA BAY BUCCANEERS. L at Indianapolis Colts. L PITTSBURGH STEELERS. L — BYE — TENNESSEE TITANS. L at Houston Texans. W at Baltimore Ravens. L CLEVELAND BROWNS. L at Pittsburgh Steelers. L BALTIMORE RAVENS. L at Carolina Panthers. L JACKSONVILLE JAGUARS. L NEW ORLEANS SAINTS. W at Buffalo Bills. L	2000; COACH: SCORE 6-34 7-20 3-30 7-35 21-28 7-34 24-30 38-3 38-3 38-3 20-27 21-29 23-27 31-52 15-29 20-13 9-27 279-456	DICK LEE ATT. 53,705 73,386 68,129 57,234 56,570 63,900 52,822 69,827 69,024 64,060 60,473 44,878 66,799 42,092 43,544 47,850	ATH IN AFC NORTH BEAU STADIUM/NOTES Paul Brown Stadium Cleveland Brown Stadium Georgia Dome/Sunday night Paul Brown Stadium RCA Dome Paul Brown Stadium Paul Brown Stadium Reliant Stadium Ravens Stadium Ravens Stadium Paul Brown Stadium Heinz Field Paul Brown Stadium Heinz Field Paul Brown Stadium Paul Brown Stadium Paul Brown Stadium Paul Brown Stadium Paul Brown Stadium Paul Brown Stadium Ralph Wilson Stadium	Sept. 10 Sept. 17 Sept. 24 Oct. 12 Oct. 8 Oct. 12 Oct. 29 Nov. 5 Nov. 19 Nov. 26 Nov. 30 Dec. 10 Dec. 18 Dec. 24 Dec. 31 REGULA	OPPONENT at Kansas City Chiefs CLEVELAND BROWNS at Pittsburgh Steelers NEW ENGLAND PATRIOTS — BYE — at Tampa Bay Buccaneers. CAROLINA PANTHERS ATLANTA FALCONS at Baltimore Ravens SAN DIEGO CHARGERS at New Orleans Saints at Cleveland Browns BALTIMORE RAVENS OAKLAND RAIDERS at Indianapolis Colts at Denver Broncos PITTSBURGH STEELERS R-SEASON TOTALS 5-3 HOME, 2-6 ROAD POPPONENT	W-L	23-10 34-17 28-20 13-38 13-14 17-14 27-29 20-26 41-49 31-16 30-0 13-7 27-10 16-34 23-24 *17-23 373-331 200 COACH: SCORE	ATT. 77,956 66,072 64,922 66,035 65,732 65,964 65,978 70,792 68,001 72,926 65,973 65,882 57,292 75,759 66,049 MARVIN L ATT.	STADIUM/NOTES Arrowhead Stadium Paul Brown Stadium Heinz Field Paul Brown Stadium Raymond James Stadium Paul Brown Stadium Paul Brown Stadium Paul Brown Stadium Paul Brown Stadium M&T Bank Stadium Paul Brown Stadium Louisiana Superdome Cleveland Browns Stadium Paul Brown Stadium Paul Brown Stadium RCA Dome/Monday night INVESCO Field at Mile High Paul Brown Stadium/*OT Regular-season home att.: 527,870 3RD IN AFC NORTH EWIS STADIUM/NOTES
2-14-0 DATE Sept. 8 Sept. 15 Sept. 29 Oct. 6 Oct. 13 Oct. 20 Oct. 27 Nov. 17 Nov. 24 Dec. 8 Dec. 15 Dec. 22 Dec. 29 REGULA	(1-7 HOME, 1-7 ROAD) HEAD OPPONENT	2000; COACH: SCORE 6-34 7-20 3-30 7-35 21-28 7-34 24-30 38-3 27-38 20-27 21-29 23-27 31-52 15-29 20-13 9-27	DICK LEE ATT. 53,705 73,386 68,129 57,234 56,570 63,900 52,822 69,827 69,024 64,060 60,473 44,878 66,799 42,092 43,544 47,850	ATH IN AFC NORTH BEAU STADIUM/NOTES Paul Brown Stadium Cleveland Brown Stadium Georgia Dome/Sunday night Paul Brown Stadium RCA Dome Paul Brown Stadium Paul Brown Stadium Reliant Stadium Ravens Stadium Ravens Stadium Paul Brown Stadium Heinz Field Paul Brown Stadium Paul Brown Stadium Paul Brown Stadium Paul Brown Stadium Paul Brown Stadium Paul Brown Stadium Paul Brown Stadium Paul Brown Stadium Regular-season home att.: 422,235	Sept. 10 Sept. 17 Sept. 24 Oct. 15 Oct. 22 Oct. 29 Nov. 5 Nov. 12 Nov. 19 Nov. 30 Dec. 10 Dec. 10 Dec. 24 Dec. 31 REGULA	ATLANTA FALCONS	W-LWLLLWLWLWWWWWWWLLLBWWWWWW	23-10 34-17 28-20 13-38 13-14 17-14 27-29 20-26 41-49 31-16 30-0 13-7 27-10 417-23 373-331 200 COACH: SCORE 27-20	ATT. 77,956 66,072 64,922 66,035 65,732 65,964 65,978 70,792 65,917 68,001 72,926 65,973 65,882 57,292 75,759 66,049 — 7 MARVIN L ATT. 66,093	STADIUM/NOTES Arrowhead Stadium Paul Brown Stadium Heinz Field Paul Brown Stadium Paul Brown Stadium Paul Brown Stadium Paul Brown Stadium Paul Brown Stadium Paul Brown Stadium Paul Brown Stadium Paul Brown Stadium Paul Brown Stadium Paul Brown Stadium Paul Brown Stadium Paul Brown Stadium Paul Brown Stadium Paul Brown Stadium Paul Brown Stadium Paul Brown Stadium Paul Brown Stadium RCA Dome/Monday night INVESCO Field at Mile High Paul Brown Stadium/"OT Regular-season home att.: 527,870 3RD IN AFC NORTH EWIS STADIUM/NOTES Paul Brown Stadium/Monday night
2-14-0 DATE Sept. 8 Sept. 15 Sept. 29 Oct. 6 Oct. 13 Oct. 20 Oct. 27 Nov. 17 Nov. 24 Dec. 8 Dec. 15 Dec. 22 Dec. 29 REGULA	HEAD OPPONENT W-L SAN DIEGO CHARGERS. L at Cleveland Browns. L at Atlanta Falcons. L TAMPA BAY BUCCANEERS. L at Indianapolis Colts. L PITTSBURGH STEELERS. L — BYE — TENNESSEE TITANS. L at Houston Texans. W at Baltimore Ravens. L CLEVELAND BROWNS. L at Pittsburgh Steelers. L at Pittsburgh Steelers. L at Carolina Panthers. L tat Carolina Panthers. L JACKSONVILLE JAGUARS. L NEW ORLEANS SAINTS. W at Buffalo Bills. L UR-SEASON TOTALS 2-14-0	2000 COACH: SCORE 6-34 7-20 3-30 7-35 21-28 7-34 24-30 38-3 27-38 20-27 21-29 23-27 31-52 15-29 20-13 9-27 279-456	DICK LEE ATT. 53,705 73,358 68,129 57,234 56,570 63,900 52,822 69,827 69,024 64,060 60,473 44,878 66,799 42,092 43,544 47,850	ATH IN AFC NORTH BEAU STADIUM/NOTES Paul Brown Stadium Cleveland Browns Stadium Georgia Dome/Sunday night Paul Brown Stadium RCA Dome Paul Brown Stadium Reliant Stadium Reliant Stadium Ravens Stadium Ravens Stadium Paul Brown Stadium Heinz Field Paul Brown Stadium Heinz Field Paul Brown Stadium Faul Brown Stadium Raynens Stadium Raynens Stadium Raynens Stadium Raynens Stadium Raynens Stadium Raynens Stadium Raynens Stadium Raynens Stadium Raynens Stadium Raynens Stadium Raynens Stadium Raynens Stadium Raynens Stadium Regular-season home att.: 422,235	Sept. 10 Sept. 17 Sept. 24 Oct. 4 Oct. 8 Oct. 15 Oct. 22 Oct. 29 Nov. 5 Nov. 12 Nov. 19 Nov. 26 Nov. 30 Dec. 10 Dec. 18 Dec. 24 Dec. 31 REGULA	OPPONENT at Kansas City Chiefs CLEVELAND BROWNS at Pittsburgh Steelers NEW ENGLAND PATRIOTS — BYE — at Tampa Bay Buccaneers. CAROLINA PANTHERS ATLANTA FALCONS. at Baltimore Ravens SAN DIEGO CHARGERS at New Orleans Saints at Cleveland Browns BALTIMORE RAVENS OAKLAND RAIDERS at Indianapolis Colts at Denver Broncos. PITTSBURGH STEELERS. R-SEASON TOTALS THOPPONENT BALTIMORE RAVENS OPPONENT BALTIMORE RAVENS THOPPONENT BALTIMORE RAVENS AT LORD TOTALS	W-LWWLLWLWWW	23-10 34-17 28-20 13-38 13-14 17-14 27-29 20-26 41-49 31-16 30-0 13-7 27-10 16-34 23-24 *17-23 373-331 200 **********************************	ATT. 77,956 66,072 64,922 66,035 65,732 65,964 65,978 70,792 65,917 68,001 72,926 75,759 66,049 MARVIN L ATT. 66,093 72,801	STADIUM/NOTES Arrowhead Stadium Paul Brown Stadium Heinz Field Paul Brown Stadium Paul Brown Stadium Paul Brown Stadium Paul Brown Stadium M&T Bank Stadium Paul Brown Stadium Paul Brown Stadium Paul Brown Stadium Cleveland Browns Stadium Paul Brown Stadium Paul Brown Stadium Cleveland Browns Stadium Paul Brown Stadium RCA Dome/Monday night INVESCO Field at Mile High Paul Brown Stadium/"OT Regular-season home att.: 527,870 3RD IN AFC NORTH EWIS STADIUM/NOTES Paul Brown Stadium/Monday night Cleveland Browns Stadium
2-14-0 DATE Sept. 8 Sept. 12 Sept. 29 Oct. 6 Oct. 13 Oct. 20 Oct. 27 Nov. 3 Nov. 10 Nov. 17 Nov. 24 Dec. 1 Dec. 8 Dec. 15 Dec. 22 Dec. 29 REGULA	HEAD OPPONENT W-L SAN DIEGO CHARGERS. L at Cleveland Browns. L at Atlanta Falcons. L TAMPA BAY BUCCANEERS. L at Indianapolis Colts. L PITTSBURGH STEELERS. L — BYE — TENNESSEE TITANS. L at Houston Texans. W at Baltimore Ravens. L cLeveland Browns. L at Pittsburgh Steelers. L at Pittsburgh Steelers. L at Carolina Panthers. L at Carolina Panthers. L JACKSONVILLE JAGUARS. L NEW ORLEANS SAINTS. W at Buffalo Bills. L UR-SEASON TOTALS 2-14-0 (5-3 HOME, 3-5 ROAD) HEAD (6)	2000 COACH: SCORE 6-34 7-20 3-30 7-35 21-28 7-34 24-30 38-3 20-27 21-29 23-27 31-52 15-29 20-13 9-27 279-456 2000 COACH:	DICK LEE ATT. 53,705 73,358 68,129 57,234 56,570 63,900 52,822 69,827 69,024 64,060 60,473 44,878 66,799 42,092 43,544 47,850	ATH IN AFC NORTH BEAU STADIUM/NOTES Paul Brown Stadium Cleveland Browns Stadium Georgia Dome/Sunday night Paul Brown Stadium RCA Dome Paul Brown Stadium Reliant Stadium Ravens Stadium Ravens Stadium Ravens Stadium Paul Brown Stadium Heinz Field Paul Brown Stadium Heinz Field Paul Brown Stadium Ravens Stadium Ravens Stadium Ravens Stadium Ravens Stadium Raul Brown Stadium Raul Brown Stadium Ralph Wilson Stadium Regular-season home att.: 422,235	Sept. 10 Sept. 17 Sept. 24 Oct. 15 Oct. 22 Oct. 29 Nov. 5 Nov. 12 Nov. 19 Nov. 30 Dec. 10 Dec. 10 Dec. 24 Dec. 31 REGULA	OPPONENT at Kansas City Chiefs CLEVELAND BROWNS at Pittsburgh Steelers NEW ENGLAND PATRIOTS — BYE — at Tampa Bay Buccaneers. CAROLINA PANTHERS ATLANTA FALCONS. at Baltimore Ravens SAN DIEGO CHARGERS at New Orleans Saints at Cleveland Browns BALTIMORE RAVENS OAKLAND RAIDERS at Indianapolis Colts at Denver Broncos. PITTSBURGH STEELERS. R-SEASON TOTALS THOPPONENT BALTIMORE RAVENS OPPONENT BALTIMORE RAVENS THOPPONENT BALTIMORE RAVENS AT LORD TOTALS	W-LWWLLWLLWWLLWWLLWWLLWWLLWWWWLLLWWLLL	23-10 34-17 28-20 13-38 13-14 17-14 27-29 20-26 41-49 31-16 30-0 13-7 27-10 417-23 373-331 200 COACH: SCORE 27-20	ATT. 77,956 66,072 64,922 66,035 65,732 65,964 65,978 70,792 68,001 72,926 65,978 65,882 57,292 75,759 66,049 ATT. 66,093 72,801 68,110	STADIUM/NOTES Arrowhead Stadium Paul Brown Stadium Heinz Field Paul Brown Stadium Paul Brown Stadium Paul Brown Stadium Paul Brown Stadium Paul Brown Stadium Paul Brown Stadium Paul Brown Stadium Paul Brown Stadium Paul Brown Stadium Paul Brown Stadium Paul Brown Stadium Paul Brown Stadium Paul Brown Stadium Paul Brown Stadium Paul Brown Stadium Paul Brown Stadium Paul Brown Stadium RCA Dome/Monday night INVESCO Field at Mile High Paul Brown Stadium/"OT Regular-season home att.: 527,870 3RD IN AFC NORTH EWIS STADIUM/NOTES Paul Brown Stadium/Monday night
2-14-0 DATE Sept. 8 Sept. 12 Sept. 22 Sept. 29 Oct. 6 Oct. 13 Oct. 27 Nov. 3 Nov. 10 Nov. 17 Nov. 24 Dec. 1 Dec. 8 Dec. 15 Dec. 22 REGULA B-8-0 DATE	HEAD OPPONENT W-L SAN DIEGO CHARGERS	2000 COACH: SCORE 6-34 7-20 3-30 7-35 21-28 7-34 24-30 38-3 27-38 20-27 21-29 23-27 31-52 15-29 20-27 21-29 23-27 279-456 2000 COACH: SCORE	DICK LEE ATT. 53,705 73,358 68,129 57,234 56,570 63,900 52,822 69,827 69,024 64,060 60,473 44,878 64,092 43,544 47,850 — MARVIN L ATT.	ATH IN AFC NORTH BEAU STADIUM/NOTES Paul Brown Stadium Cleveland Browns Stadium Georgia Dome/Sunday night Paul Brown Stadium RCA Dome Paul Brown Stadium Reliant Stadium Reliant Stadium Ravens Stadium Paul Brown Stadium Paul Brown Stadium Paul Brown Stadium Paul Brown Stadium Ficsson Stadium Paul Brown Stadium Reliant Field Paul Brown Stadium Reliant Stadium Ralph Wilson Stadium Ralph Wilson Stadium Regular-season home att.: 422,235 2ND IN AFC NORTH EWIS STADIUM/NOTES	Sept. 10 Sept. 17 Sept. 24 Oct. 4 Oct. 8 Oct. 15 Oct. 22 Oct. 29 Nov. 5 Nov. 12 Nov. 19 Nov. 26 Nov. 30 Dec. 10 Dec. 18 Dec. 24 Dec. 31 REGULA	ATLANTA FALCONS. at New Orders. ATLANTA FALCONS. at New Orders. ATLANTA FALCONS. at New Orders. ATLANTA FALCONS. at New Orders. ATLANTA FALCONS. at New Orders. ATLANTA FALCONS. at New Orders. SAN DIEGO CHARGERS. at New Orders Saints. at Cleveland Browns. BALTIMORE RAVENS. OAKLAND RAIDERS. ATLANTA FALCONS. BALTIMORE RAVENS. PITTSBURGH STEELERS. R-SEASON TOTALS. DPPONENT BALTIMORE RAVENS. at Cleveland Browns. at Seattle Seahawks. NEW ENGLAND PATRIOTS BYE.	W-L	23-10 34-17 28-20 13-38 13-14 17-14 27-29 20-26 41-49 31-16 30-0 13-7 27-10 16-34 23-24 *17-23 373-331 200 COACH: COACH: COCK 27-20 45-51 21-24 13-34	ATT. 77,956 66,072 64,922 66,035 65,732 65,964 65,978 70,792 65,917 68,001 72,926 65,973 65,882 57,292 75,759 66,049 MARVIN L ATT. 66,093 72,801 68,110 66,113	STADIUM/NOTES Arrowhead Stadium Paul Brown Stadium Heinz Field Paul Brown Stadium Paul Brown Stadium Paul Brown Stadium Paul Brown Stadium M&T Bank Stadium Paul Brown Stadium Paul Brown Stadium Paul Brown Stadium Paul Brown Stadium Paul Brown Stadium Paul Brown Stadium Paul Brown Stadium Paul Brown Stadium Paul Brown Stadium RCA Dome/Monday night INVESCO Field at Mile High Paul Brown Stadium/"OT Regular-season home att:: 527,870 3RD IN AFC NORTH EWIS STADIUM/NOTES Paul Brown Stadium/Monday night Cleveland Browns Stadium Qwest Field Paul Brown Stadium/Monday night
2-14-0 DATE Sept. 8 Sept. 15 Sept. 22 Sept. 29 Oct. 6 Oct. 13 Oct. 20 Oct. 20 Nov. 10 Nov. 17 Nov. 24 Dec. 1 Dec. 8 Dec. 15 Dec. 22 Dec. 29 REGULA B-8-0 DATE Sept. 7	HEAD OPPONENT W-L SAN DIEGO CHARGERS. L at Cleveland Browns. L at Aldianta Falcons. L TAMPA BAY BUCCANEERS. L at Indianapolis Colts. L PITTSBURGH STEELERS. L at Houston Texans. W at Baltimore Ravens. L CLEVELAND BROWNS. L at PIttsburgh Steelers. L BALTIMORE RAVENS. L BALTIMORE RAVENS. L INCEVIEW STEELERS. L BALTIMORE RAVENS. L CLEVELAND BROWNS. L AT PITTSBURGH STEELERS. L BALTIMORE RAVENS. L BALTIMORE RAVENS. L INEW ORLEANS SAINTS. W at Buffalo Bills. L NEW ORLEANS SAINTS. W AT BUFFALOR STEELERS. L SR-SEASON TOTALS 2-14-0 (5-3 HOME, 3-5 ROAD) HEAD (OPPONENT W-L DENVER BRONCOS. L	2000 COACH: SCORE 6-34 7-20 3-30 7-35 21-28 24-30 38-3 27-38 20-27 21-29 23-27 31-52 15-29 20-13 9-27 279-456 2000 COACH: SCORE 10-30	DICK LEE ATT. 53,705 73,358 68,129 57,234 56,570 63,900 52,822 69,827 69,024 64,060 60,473 44,878 66,799 43,544 47,850 — MARVIN L ATT. 63,820	ATH IN AFC NORTH BEAU STADIUM/NOTES Paul Brown Stadium Cleveland Browns Stadium Cleveland Browns Stadium Georgia Dome/Sunday night Paul Brown Stadium RCA Dome Paul Brown Stadium Reliant Stadium Reliant Stadium Ravens Stadium Paul Brown Stadium Heinz Field Paul Brown Stadium Paul Brown Stadium Paul Brown Stadium Paul Brown Stadium Paul Brown Stadium Paul Brown Stadium Regular-season home att.: 422,235 ZND IN AFC NORTH EWIS STADIUM/NOTES Paul Brown Stadium	Sept. 10 Sept. 17 Sept. 24 Oct. 18 Oct. 12 Oct. 29 Nov. 5 Nov. 12 Nov. 19 Nov. 26 Nov. 30 Dec. 10 Dec. 18 Dec. 24 Dec. 31 REGULA	ATLANTA FALCONS at New Orlands Saints at Cleveland Browns BALTIMORE RAVENS AT LANTA FALCONS at Baltimore Ravens at Cleveland Browns BALTIMORE RAVENS OAKLAND RAIDERS BALTIMORE RAVENS ATLANTA FALCONS at Baltimore Ravens BALTIMORE RAVENS OAKLAND RAIDERS ATLANTA FALCONS AT LANTA FALCONS AT BALTIMORE RAVENS OAKLAND RAIDERS BALTIMORE RAVENS OAKLAND RAIDERS R-SEASON TOTALS TOPPONENT BALTIMORE RAVENS AT Denver Broncos PITTSBURGH STEELERS BALTIMORE RAVENS AT DENVER BALTIMORE RAVENS AT DENVER BALTIMORE RAVENS AT CORPONENT BALTIMORE RAVENS AT CIVIL BALTIMORE RAVENS AT	W-LWWLLWLLWWWWWLLWWWWWLLLLLLLLLLLL	23-10 34-17 28-20 13-38 13-14 17-14 27-29 20-26 41-49 31-16 30-0 13-7 27-10 16-34 23-24 *17-23 373-331 200 COACH: SCORE 27-20 45-51 21-24 13-34 20-27	ATT. 77,956 66,072 64,922 66,035 65,732 65,964 65,978 70,792 65,917 68,001 72,926 75,759 66,049 — ATT. 66,093 72,801 66,113 76,846	Arrowhead Stadium Paul Brown Stadium Heinz Field Paul Brown Stadium Paul Brown Stadium Paul Brown Stadium Paul Brown Stadium Paul Brown Stadium Paul Brown Stadium M&T Bank Stadium Paul Brown Stadium Paul Brown Stadium Paul Brown Stadium Louisiana Superdome Cleveland Browns Stadium Paul Brown Stadium Paul Brown Stadium Paul Brown Stadium Paul Brown Stadium RCA Dome/Monday night INVESCO Field at Mile High Paul Brown Stadium/*OT Regular-season home att.: 527,870 3RD IN AFC NORTH EWIS STADIUM/NOTES Paul Brown Stadium/Monday night Cleveland Browns Stadium Qwest Field Paul Brown Stadium/Monday night Cleveland Browns Stadium Qwest Field Paul Brown Stadium/Monday night Arrowhead Stadium/Monday night
2-14-0 DATE Sept. 8 Sept. 12 Sept. 29 Oct. 6 Oct. 13 Oct. 20 Oct. 27 Nov. 3 Nov. 10 Nov. 17 Nov. 24 Dec. 1 Dec. 8 Dec. 15 Dec. 22 REGULA B-8-0 DATE Sept. 7 Sept. 14 Sept. 21	HEAD OPPONENT SAN DIEGO CHARGERS L at Cleveland Browns L at Atlanta Falcons L TAMPA BAY BUCCANEERS L at Indianapolis Colts HITTSBURGH STEELERS L BYE TENNESSEE TITANS L AT HOUSTON SIEDERS L CLEVELAND BROWNS L AT PITTSBURGH STEELERS L CLEVELAND BROWNS L AT PITTSBURGH STEELERS L CLEVELAND BROWNS L AT PITTSBURGH STEELERS L AGROWNS L AT PITTSBURGH STEELERS L AGROWNS L AT PITTSBURGH SAINTS WAT CARROWNS L AT CAR	2000 COACH: SCORE 6-34 7-20 3-30 7-35 21-28 7-34 24-30 38-3 20-27 21-29 23-27 31-52 15-29 20-13 9-27 279-456 2000 COACH: SCORE 10-30 20-32 10-17	DICK LEE ATT. 53,705 73,358 68,129 57,234 56,570 63,900 52,822 69,827 69,024 64,060 60,473 44,878 66,799 42,092 43,544 47,850 ATT. 63,820 50,135 64,596	ATH IN AFC NORTH BEAU STADIUM/NOTES Paul Brown Stadium Cleveland Browns Stadium Georgia Dome/Sunday night Paul Brown Stadium RCA Dome Paul Brown Stadium Reliant Stadium Reliant Stadium Ravens Stadium Ravens Stadium Paul Brown Stadium Heinz Field Paul Brown Stadium Ficsson Stadium Paul Brown Stadium Raylb Field Paul Brown Stadium Raylb Field Regular-season home att.: 422,235 2ND IN AFC NORTH EWIS STADIUM/NOTES Paul Brown Stadium Network Associates Coliseum Paul Brown Stadium	Sept. 10 Sept. 17 Sept. 24 Oct. 4 Oct. 8 Oct. 15 Oct. 22 Oct. 29 Nov. 5 Nov. 12 Nov. 19 Nov. 26 Nov. 30 Dec. 10 Dec. 18 Dec. 24 Dec. 31 REGULA	ATLANTA FALCONS	W-LWWW	23-10 34-17 28-20 13-38 13-14 17-14 27-29 20-26 41-49 31-16 30-0 13-7 27-10 16-34 23-24 *17-23 373-331 200 COACH: COACH: COCK 27-20 45-51 21-24 13-34	ATT. 77,956 66,072 64,922 66,035 65,732 65,964 65,978 70,792 65,917 68,001 72,926 65,973 65,882 57,292 75,759 66,049 MARVIN L ATT. 66,093 72,801 68,110 66,113	STADIUM/NOTES Arrowhead Stadium Paul Brown Stadium Heinz Field Paul Brown Stadium Paul Brown Stadium Paul Brown Stadium Paul Brown Stadium M&T Bank Stadium Paul Brown Stadium M&T Bank Stadium Paul Brown Stadium Paul Brown Stadium Paul Brown Stadium Paul Brown Stadium Paul Brown Stadium Paul Brown Stadium Paul Brown Stadium Paul Brown Stadium RCA Dome/Monday night INVESCO Field at Mile High Paul Brown Stadium/"OT Regular-season home att: 527,870 3RD IN AFC NORTH EWIS STADIUM/NOTES Paul Brown Stadium/Monday night Cleveland Browns Stadium Qwest Field Paul Brown Stadium/Monday night
2-14-0 DATE Sept. 8 Sept. 15 Sept. 22 Sept. 29 Oct. 6 Oct. 13 Oct. 20 Oct. 27 Nov. 10 Nov. 17 Nov. 24 Dec. 1 Dec. 8 Dec. 15 Dec. 22 Dec. 29 REGULA B-8-0 DATE Sept. 7 Sept. 14 Sept. 21 Sept. 28	HEAD OPPONENT W-L SAN DIEGO CHARGERS. L at Cleveland Browns. L at Aldanta Falcons. L TAMPA BAY BUCCANEERS. L at Indianapolis Colts. L PITTSBURGH STEELERS. L at Houston Texans. W at Baltimore Ravens. L LCLEVELAND BROWNS. L at PIttsburgh Steelers. L BALTIMORE RAVENS. L BALTIMORE RAVENS. L UREVELAND BROWNS. L AT ORDINATION STEELERS. L BALTIMORE RAVENS. L UREVELAND BROWNS. L AT ORDINATION STEELERS. L NEW ORLEANS SAINTS. W at Buffalo Bills. L UR-SEASON TOTALS 2-14-0 (5-3 HOME, 3-5 ROAD) HEAD (OPPONENT W-L DENVER BRONCOS. L at Oakland Raiders. L PITTSBURGH STEELERS. L at Cleveland Browns. W	2000 COACH: SCORE 6-34 7-20 3-30 7-35 21-28 24-30 38-3 27-38 20-27 21-29 23-27 31-52 15-29 20-13 9-27 279-456 2000 COACH: SCORE 10-30 20-23 10-11 21-14	DICK LEE ATT. 53,705 73,358 68,129 57,234 56,570 63,900 52,822 69,827 69,024 64,060 60,473 44,878 66,799 42,092 43,544 47,850 MARVIN L ATT. 63,820 50,135 64,596 64,596 73,428	ATH IN AFC NORTH BEAU STADIUM/NOTES Paul Brown Stadium Cleveland Browns Stadium Cleveland Browns Stadium RCA Dome Paul Brown Stadium Reliant Stadium Reliant Stadium Ravens Stadium Ravens Stadium Paul Brown Stadium Paul Brown Stadium Paul Brown Stadium Paul Brown Stadium Paul Brown Stadium Paul Brown Stadium Paul Brown Stadium Paul Brown Stadium Paul Brown Stadium Paul Brown Stadium Paul Brown Stadium Paul Brown Stadium Paul Brown Stadium Paul Brown Stadium Regular-season home att.: 422,235 ZND IN AFC NORTH EWIS STADIUM/NOTES Paul Brown Stadium Network Associates Coliseum Paul Brown Stadium Cleveland Browns Stadium	Sept. 10 Sept. 17 Sept. 24 Oct. 4 Oct. 8 Oct. 12 Oct. 29 Nov. 5 Nov. 12 Nov. 19 Nov. 26 Nov. 30 Dec. 10 Dec. 18 Dec. 24 Dec. 31 REGULA 7-9-0 (Dec. 18 Sept. 10 Sept. 16 Sept. 10 Oct. 7 Oct. 14 Oct. 21 Oct. 21 Oct. 24 Oct. 24 Oct. 24	ATLANTA FALCONS at New Orders AT Cleveland Browns BY BY BY BY BY BY BY BY BY B	W-LWWLWLWLWWWWWWWLL	23-10 34-17 28-20 13-38 13-14 17-14 27-29 20-26 41-49 31-16 30-0 13-7 27-10 16-34 23-24 *17-23 373-331 200 COACH: SCORE 27-20 45-51 21-24 13-34 20-27 38-31 13-24 21-33	ATT. 77,956 66,072 64,922 66,035 65,732 65,964 65,978 70,792 65,917 68,001 72,926 75,759 66,049 — ATT. 66,039 72,801 66,113 76,846 65,868 66,188 66,188	Arrowhead Stadium Paul Brown Stadium Heinz Field Paul Brown Stadium Paul Brown Stadium Paul Brown Stadium Paul Brown Stadium Paul Brown Stadium Paul Brown Stadium M&T Bank Stadium Paul Brown Stadium Paul Brown Stadium Paul Brown Stadium Louisiana Superdome Cleveland Browns Stadium Paul Brown Stadium Paul Brown Stadium Paul Brown Stadium Paul Brown Stadium RCA Dome/Monday night INVESCO Field at Mile High Paul Brown Stadium/*OT Regular-season home att.: 527,870 3RD IN AFC NORTH EWIS STADIUM/NOTES Paul Brown Stadium/Monday night Cleveland Browns Stadium Qwest Field Paul Brown Stadium/Monday night Arrowhead Stadium Paul Brown Stadium
2-14-0 DATE Sept. 8 Sept. 12 Sept. 29 Oct. 6 Oct. 13 Oct. 20 Oct. 27 Nov. 24 Dec. 1 Dec. 8 Dec. 15 Dec. 29 REGULA B-8-0 DATE Sept. 7 Sept. 14 Sept. 21 Sept. 28 Oct. 50	HEAD OPPONENT W-L SAN DIEGO CHARGERS. L at Cleveland Browns. L at Atlanta Falcons. L TAMPA BAY BUCCANEERS. L at Indianapolis Colts. L PITTSBURGH STEELERS. L BYE — TENNESSEE TITANS. L at Houston Texans. W at Baltimore Ravens. L LCLEVELAND BROWNS. L at Pittsburgh Steelers. L BALTIMORE RAVENS. L at Carolina Panthers. L JACKSONVILLE JAGUARS. L NEW ORLEANS SAINTS. W at Buffalo Bills. L UR-SEASON TOTALS 2-14-0 OPPONENT DENVER BRONCOS. L at Oakland Raiders. L DITTSBURGH STEELERS. L at Cleveland Browns. L L L L L L L L L L L L L L L L L L L	2000 COACH: SCORE 6-34 7-20 3-30 7-35 21-28 24-30 38-3 27-38 20-27 21-29 23-27 31-52 15-29 20-13 9-27 279-456 2000 COACH: SCORE 10-30 20-23 10-11 21-14	DICK LEE ATT. 53,705 73,358 68,129 57,234 56,570 63,900 52,822 69,827 69,024 64,060 60,473 44,878 66,799 42,092 43,544 47,850 MARVIN L ATT. 63,820 50,135 64,596 64,596 73,428	ATH IN AFC NORTH BEAU STADIUM/NOTES Paul Brown Stadium Cleveland Browns Stadium Georgia Dome/Sunday night Paul Brown Stadium RCA Dome Paul Brown Stadium Reliant Stadium Reliant Stadium Ravens Stadium Ravens Stadium Paul Brown Stadium Heinz Field Paul Brown Stadium Ficsson Stadium Paul Brown Stadium Raylb Field Paul Brown Stadium Raylb Field Regular-season home att.: 422,235 2ND IN AFC NORTH EWIS STADIUM/NOTES Paul Brown Stadium Network Associates Coliseum Paul Brown Stadium	Sept. 10 Sept. 17 Sept. 24 Oct. 18 Oct. 12 Oct. 29 Nov. 5 Nov. 12 Nov. 19 Nov. 26 Nov. 30 Dec. 10 Dec. 18 Dec. 24 Dec. 31 REGULA 7-9-0 (DATE Sept. 10 Sept. 16 Sept. 23 Oct. 1 Oct. 7 Oct. 14 Oct. 21 Oct. 24 Nov. 30 Nov. 30	ATLANTA FALCONS	W-LWWWW	23-10 34-17 28-20 13-38 13-14 17-14 27-29 20-26 41-49 31-16 30-0 13-7 27-10 21-24 *17-23 373-331 200 COACH: SCORE 27-20 45-51 21-24 13-34 20-27 38-31 13-24 21-37 21-7	ATT. 77,956 66,072 64,922 66,035 65,732 65,964 65,978 70,792 65,917 68,001 72,926 65,973 65,882 57,292 75,759 66,049 — 7 MARVIN L ATT. 66,093 72,801 66,113 76,846 65,868 66,188 70,743 71,130	STADIUM/NOTES Arrowhead Stadium Paul Brown Stadium Heinz Field Paul Brown Stadium Paul Brown Stadium Paul Brown Stadium Paul Brown Stadium Paul Brown Stadium Paul Brown Stadium Paul Brown Stadium Paul Brown Stadium Paul Brown Stadium Paul Brown Stadium Paul Brown Stadium Paul Brown Stadium Paul Brown Stadium Paul Brown Stadium Paul Brown Stadium Paul Brown Stadium Paul Brown Stadium RCA Dome/Monday night INVESCO Field at Mile High Paul Brown Stadium/*OT Regular-season home att.: 527,870 3RD IN AFC NORTH EWIS STADIUM/NOTES Paul Brown Stadium/Monday night Cleveland Browns Stadium Qwest Field Paul Brown Stadium/Monday night Arrowhead Stadium Paul Brown Stadium
2-14-0 DATE Sept. 8 Sept. 15 Sept. 22 Sept. 29 Oct. 6 Oct. 13 Oct. 20 Oct. 27 Nov. 10 Nov. 17 Nov. 24 Dec. 1 Dec. 8 Dec. 15 Dec. 22 Dec. 29 REGULA B-8-0 DATE Sept. 7 Sept. 14 Sept. 21 Sept. 28	HEAD OPPONENT W-L SAN DIEGO CHARGERS. L at Cleveland Browns. L at Aldanta Falcons. L TAMPA BAY BUCCANEERS. L at Indianapolis Colts. L PITTSBURGH STEELERS. L at Houston Texans. W at Baltimore Ravens. L LEVELAND BROWNS. L at PITISBURGH STEELERS. L BALTIMORE RAVENS. L BALTIMORE RAVENS. L CLEVELAND BROWNS. L AT ORDING STEELERS. L BALTIMORE RAVENS. L BALTIMORE RAVENS. L NEW ORLEANS SAINTS. W at Buffalo Bills. L NR-SEASON TOTALS 2-14-0 OPPONENT DENVER BRONCOS. L at Oakland Raiders. L PITTSBURGH STEELERS. L at Cleveland Browns. W at Buffalo Bills. L L BUffalo Bills. L DENVER BRONCOS. L AT Oakland Raiders. L AT Cleveland Browns. W at Buffalo Bills. L L BYE — BYE — BALTIMORE RAVENS. W AT BUTTAL BURGH STEELERS. L AT Cleveland Browns. W AT BUTTAL BURGH STEELERS. L BALTIMORE RAVENS. W	2000 COACH: SCORE 6-34 7-30 3-30 7-35 21-28 24-30 38-3 27-38 20-27 21-29 23-27 31-52 15-29 20-13 9-27 279-456 2000 COACH: SCORE 10-30 20-23 10-17 21-14 *16-22 34-26	DICK LEE ATT. 53,705 73,358 68,129 57,234 56,570 63,900 52,822 69,827 69,024 64,060 60,473 44,878 66,799 42,092 43,544 47,850 MARVIN L ATT. 63,820 50,135 64,596 64,596 64,596 65,553	ATH IN AFC NORTH BEAU STADIUM/NOTES Paul Brown Stadium Cleveland Browns Stadium Cleveland Browns Stadium Georgia Dome/Sunday night Paul Brown Stadium RCA Dome Paul Brown Stadium Reliant Stadium Reliant Stadium Ravens Stadium Paul Brown Stadium Paul Brown Stadium Paul Brown Stadium Paul Brown Stadium Paul Brown Stadium Paul Brown Stadium Paul Brown Stadium Paul Brown Stadium Paul Brown Stadium Paul Brown Stadium Paul Brown Stadium Regular-season home att.: 422,235 ZND IN AFC NORTH EWIS STADIUM/NOTES Paul Brown Stadium Network Associates Coliseum Paul Brown Stadium Cleveland Browns Stadium Ralph Wilson Stadium/*OT Paul Brown Stadium/*OT	Sept. 10 Sept. 17 Sept. 24 Oct. 1 Oct. 8 Oct. 15 Oct. 22 Oct. 29 Nov. 5 Nov. 12 Nov. 19 Nov. 26 Nov. 30 Dec. 10 Dec. 18 Dec. 24 Dec. 31 REGULA T-9-0 (ATLANTA FALCONS. at New Ordens BALTIMORE RAVENS. DAY OPPONENT BALTIMORE RAVENS. AT HOME, 2-6 ROAD HOPPONENT BALTIMORE RAVENS. at Cleveland Browns. BALTIMORE RAVENS. ATLANTA FALCONS. at New Orleans Saints. at Cleveland Browns. BALTIMORE RAVENS. PITTSBURGH STEELERS. R-SEASON TOTALS THE SEASON THE SEASON TOTALS THE SEASON THE SE	W-LWW	23-10 34-17 28-20 13-38 13-14 17-14 27-29 20-26 41-49 31-16 30-0 13-7 27-10 16-34 *17-23 373-331 200 COACH: COACH	ATT. 77,956 66,072 64,922 66,035 65,732 65,964 65,978 70,792 65,917 68,001 72,926 65,973 65,882 57,292 75,759 66,049 ATT. ATT. 66,093 72,801 68,110 66,113 76,846 65,868 60,188 70,745 71,130 65,403	STADIUM/NOTES Arrowhead Stadium Paul Brown Stadium Heinz Field Paul Brown Stadium/NoTE STADIUM/NOTES Paul Brown Stadium/Monday night Cleveland Browns Stadium Qwest Field Paul Brown Stadium/Monday night Arrowhead Stadium Paul Brown Stadium Paul Brown Stadium Paul Brown Stadium Paul Brown Stadium Ralph Wilson Stadium Ralph Wilson Stadium MaT Bank Stadium Paul Brown Stadium Paul Brown Stadium Paul Brown Stadium Paul Brown Stadium Paul Brown Stadium Paul Brown Stadium Paul Brown Stadium
2-14-0 DATE Sept. 8 Sept. 12 Sept. 29 Oct. 6 Oct. 13 Oct. 20 Oct. 27 Nov. 3 Nov. 10 Nov. 17 Dec. 8 Dec. 15 Dec. 22 Dec. 29 REGULA B-8-0 DATE Sept. 7 Sept. 14 Sept. 28 Oct. 5 Oct. 12 Oct. 19 Oct. 26	HEAD OPPONENT W-L SAN DIEGO CHARGERS. L at Cleveland Browns. L at Atlanta Falcons L TAMPA BAY BUCCANEERS. L at Indianapolis Colts. L PITTSBURGH STEELERS L BYE — TENNESSEE TITANS. L at Houston Texans. W at Baltimore Ravens. L LCLEVELAND BROWNS. L at Pittsburgh Steelers. L BALTIMORE RAVENS. L AT Carolina Panthers. L JACKSONVILLE JAGUARS. L NEW ORLEANS SAINTS. W at Buffalo Bills L NR-SEASON TOTALS 2-14-0 OPPONENT DENVER BRONCOS. L at Cakland Raiders. L PITTSBURGH STEELERS. L at Cakland Raiders. L L ENGRESE SEE TITANS. L AR-SEASON TOTALS L BALTIMORE RAVENS. L L BALTIMORE RAVENS. L L BUTTSBURGH STEELERS. L AT Cakland Raiders. L L BITTSBURGH STEELERS. L AT CIVIL RESEASON. W AT BUTTSBURGH STEELERS. L BALTIMORE RAVENS. W SEATTLE SEAHAWKS. W SEATTLE SEAHAWKS. W	2000 COACH: SCORE 6.34 7-20 3-30 7-35 21-28 7-34 24-30 38-3 27-38 20-27 21-29 23-27 31-52 15-29 20-13 9-27 279-456 2000 COACH: SCORE 10-30 20-23 10-17 21-14 *16-22 34-26 27-24	DICK LEE ATT. 53,705 73,358 68,129 57,234 56,570 63,900 52,822 69,827 69,024 64,060 60,473 44,878 66,799 42,092 43,544 47,850 ATT. 63,820 63,820 64,596 73,428 72,615 53,553 52,131	ATH IN AFC NORTH BEAU STADIUM/NOTES Paul Brown Stadium Cleveland Browns Stadium Cleveland Browns Stadium Georgia Dome/Sunday night Paul Brown Stadium RCA Dome Paul Brown Stadium Reliant Stadium Ravens Stadium Ravens Stadium Paul Brown Stadium Heinz Field Paul Brown Stadium Paul Brown Stadium Paul Brown Stadium Paul Brown Stadium Paul Brown Stadium Paul Brown Stadium Paul Brown Stadium Regular-season home att.: 422,235 ZND IN AFC NORTH EWIS STADIUM/NOTES Paul Brown Stadium Network Associates Coliseum Paul Brown Stadium Cleveland Browns Stadium Ralph Wilson Stadium Ralph Wilson Stadium Paul Brown Stadium Paul Brown Stadium Ralph Wilson Stadium Ralph Wilson Stadium Paul Brown Stadium Ralph Wilson Stadium Paul Brown Stadium	Sept. 10 Sept. 17 Sept. 24 Oct. 18 Oct. 12 Oct. 29 Nov. 5 Nov. 12 Nov. 19 Nov. 26 Nov. 30 Dec. 10 Dec. 18 Dec. 24 Dec. 31 REGULA 7-9-0 (DATE Sept. 10 Sept. 16 Sept. 23 Oct. 1 Oct. 7 Oct. 14 Oct. 21 Oct. 24 Nov. 30 Nov. 30	at Kansas City Chiefs CLEVELAND BROWNS at Pittsburgh Steelers NEW ENGLAND PATRIOTS — BYE — at Tampa Bay Buccaneers. CAROLINA PANTHERS ATLANTA FALCONS at Baltimore Ravens SAN DIEGO CHARGERS at New Orleans Saints at Cleveland Browns BALTIMORE RAVENS OAKLAND RAIDERS at Indianapolis Colts at Indianapolis Colts at Denver Broncos PITTSBURGH STEELERS R-SEASON TOTALS DPONENT BALTIMORE RAVENS at Cleveland Browns at Seattle Seahawks NEW ENGLAND PATRIOTS BYE — at Kansas City Chiefs NY JETS PITTSBURGH STEELERS at Buffalo Bills at Baltimore Ravens ARIZONA CARDINALS TENNESSEE TITANS at Pittsburgh Steelers at Pittsburgh Steelers at Pittsburgh Steelers at Pittsburgh Steelers	W-LWWWW	23-10 34-17 28-20 13-38 13-14 17-14 27-29 20-26 41-49 31-16 30-0 13-7 27-10 21-24 *17-23 373-331 200 COACH: SCORE 27-20 45-51 21-24 13-34 20-27 38-31 13-24 21-37 21-7	ATT. 77,956 66,072 64,922 66,035 65,732 65,964 65,978 70,792 65,917 68,001 72,926 65,973 65,882 57,292 75,759 66,049 ————————————————————————————————————	STADIUM/NOTES Arrowhead Stadium Paul Brown Stadium Heinz Field Paul Brown Stadium Paul Brown Stadium Paul Brown Stadium Paul Brown Stadium Paul Brown Stadium Paul Brown Stadium Paul Brown Stadium Paul Brown Stadium Paul Brown Stadium Paul Brown Stadium Paul Brown Stadium Paul Brown Stadium Paul Brown Stadium Paul Brown Stadium Paul Brown Stadium Paul Brown Stadium Paul Brown Stadium RCA Dome/Monday night INVESCO Field at Mile High Paul Brown Stadium/*OT Regular-season home att.: 527,870 3RD IN AFC NORTH EWIS STADIUM/NOTES Paul Brown Stadium/Monday night Cleveland Browns Stadium Qwest Field Paul Brown Stadium/Monday night Arrowhead Stadium Paul Brown Stadium
2-1.4-0 DATE Sept. 8 Sept. 18 Sept. 22 Sept. 29 Oct. 6 Oct. 13 Oct. 20 Oct. 27 Nov. 3 Nov. 10 Nov. 17 Nov. 24 Dec. 15 Dec. 22 Dec. 29 REGULA 8-8-0 DATE Sept. 7 Sept. 14 Sept. 21 Sept. 28 Oct. 5 Oct. 12 Oct. 19 Oct. 26 Nov. 2	HEAD OPPONENT SAN DIEGO CHARGERS. L at Cleveland Browns. L at Atlanta Falcons L TAMPA BAY BUCCANEERS. L at Indianapolis Colts. L PITTSBURGH STEELERS. L HOW L AT BALTIMORE RAVENS. L AT PITSBURGH STEELERS. L HOW L AT BALTIMORE RAVENS. L AT PITSBURGH STEELERS. L HOW L AT PITSBURGH STEELERS. L HOW L AT PITSBURGH STEELERS. L AT HOUSTON TEAM AT BALTIMORE RAVENS. L AT CAROLINITE JAGUARS. L AT CAROLINITE JAGUARS. L AT CAROLINITE JAGUARS. L AT BURGH STEELERS. L AT CAROLINITE JAGUARS. L AT BURGH STEELERS. L AT CAROLINITE JAGUARS. L AT BURGH STEELERS. L AT CAROLINITE JAGUARS. L BEND COPPONENT HEAD (OPPONENT U-L DENVER BRONCOS. L AT CAROLINITE JAGUARS. L PITTSBURGH STEELERS. L AT CAROLINITE JAGUARS. L BYE. B BALTIMORE RAVENS. W SEATTLE SEAHAWKS. W AT ATIZONA CAROLINIS. W SEATTLE SEAHAWKS. W AT ATIZONA CAROLINIS. L	2000 COACH: SCORE 6-34 7-20 3-30 7-35 21-28 7-34 24-30 38-3 38-3 27-38 20-27 21-29 23-27 31-52 20-13 9-27 279-456 COACH: SCORE 10-30 20-23 10-17 21-14 *16-22 34-26 27-24 14-17	DICK LEI ATT. 53,705 73,358 68,129 57,234 56,570 63,900 52,822 69,827 69,024 64,060 60,473 44,878 66,799 42,092 43,544 47,850 MARVIN L ATT. 63,820 50,135 64,596 73,428 72,615 53,531 23,531	ATH IN AFC NORTH BEAU STADIUM/NOTES Paul Brown Stadium Cleveland Brown Stadium Georgia Dome/Sunday night Paul Brown Stadium RCA Dome Paul Brown Stadium Reliant Stadium Ravens Stadium Ravens Stadium Paul Brown Stadium Heinz Field Paul Brown Stadium Heinz Field Paul Brown Stadium Paul Brown Stadium Paul Brown Stadium Ralph Wilson Stadium Regular-season home att.: 422,235 ZND IN AFC NORTH EWIS STADIUM/NOTES Paul Brown Stadium Paul Brown Stadium Regvar Stadium Paul Brown Stadium Regular-season home att.: 472,235 Paul Brown Stadium Regvar Stadium Paul Brown Stadium Paul Brown Stadium Paul Brown Stadium Paul Brown Stadium Paul Brown Stadium Paul Brown Stadium Ralph Wilson Stadium/PoT Paul Brown Stadium Paul Brown Stadium Paul Brown Stadium Paul Brown Stadium Paul Brown Stadium Paul Brown Stadium Paul Brown Stadium Paul Brown Stadium Sun Devil Stadium	Sept. 10 Sept. 17 Sept. 24 Oct. 1 Oct. 8 Oct. 15 Oct. 22 Oct. 29 Nov. 5 Nov. 12 Nov. 20 Nov. 30 Dec. 10 Dec. 18 Dec. 24 Dec. 31 REGULA T-9-0 (DATE Sept. 10 Sept. 23 Oct. 1 Oct. 7 Oct. 14 Oct. 21 Nov. 18 Nov. 25 Dec. 2 Dec. 2 Dec. 2 Dec. 2 Dec. 2 Dec. 2	ATLANTA FALCONS. at New Ordens Carbon Browns at Indianapolis Colts. at Indianapolis Colts. at Cleveland Browns at New England Partions ATLANTA FALCONS. at Baltimore Ravens. SAN DIEGO CHARGERS. at New Orleans Saints at Cleveland Browns. BALTIMORE RAVENS. OAKLAND RAIDERS. at Indianapolis Colts. at Indianapolis Colts. at Indianapolis Colts. at Indianapolis Colts. BALTIMORE RAVENS. PITTSBURGH STEELERS. R-SEASON TOTALS THOPPONENT BALTIMORE RAVENS. at Cleveland Browns. at Seattle Seahawks. NEW ENGLAND PATRIOTS. BYE. PITS. PITTSBURGH STEELERS. AT LIGHT SEATER. W-L	23-10 34-17 28-20 13-38 13-14 17-14 27-29 20-26 41-49 31-16 30-0 13-7 27-10 16-34 *17-23 373-331 200 COACH: SCORE 27-20 45-51 21-24 13-34 20-27 38-31 13-24 21-33 21-7 27-35 35-6 10-24 19-10	ATT. 77,956 66,072 64,922 66,035 65,732 65,964 65,978 70,792 65,917 68,001 72,901 65,973 65,882 57,295 66,049 MARVIN L ATT. 66,093 72,801 68,110 66,113 76,846 65,868 61,88 70,745 71,130 65,489 58,849 58,849 58,489 58,489	STADIUM/NOTES Arrowhead Stadium Paul Brown Stadium Heinz Field Paul Brown Stadium Paul Brown Stadium Paul Brown Stadium Paul Brown Stadium Paul Brown Stadium Paul Brown Stadium Paul Brown Stadium Paul Brown Stadium Paul Brown Stadium Paul Brown Stadium Paul Brown Stadium Paul Brown Stadium Paul Brown Stadium Paul Brown Stadium Paul Brown Stadium Paul Brown Stadium Paul Brown Stadium Paul Brown Stadium Paul Brown Stadium/*OT Regular-season home att:: 527,870 STADIUM/NOTES Paul Brown Stadium/Monday night Cleveland Brown Stadium Qwest Field Paul Brown Stadium/Monday night Arrowhead Stadium Paul Brown Stadium	
2-14-0 DATE Sept. 8 Sept. 15 Sept. 29 Oct. 6 Oct. 13 Oct. 20 Oct. 27 Nov. 3 Nov. 10 Nov. 17 Nov. 24 Dec. 15 Dec. 22 Dec. 29 REGULA B-8-0 DATE Sept. 14 Sept. 28 Oct. 5 Oct. 12 Oct. 19 Oct. 26	HEAD OPPONENT W-L SAN DIEGO CHARGERS. L at Cleveland Browns. L at Atlanta Falcons L TAMPA BAY BUCCANEERS. L at Indianapolis Colts. L PITTSBURGH STEELERS L BYE — TENNESSEE TITANS. L at Houston Texans. W at Baltimore Ravens. L LCLEVELAND BROWNS. L at Carolina Panthers. L BALTIMORE RAVENS. L INCENTIAN SAINTS. W AT BALTIMORE RAVENS. L L NEW ORLEANS SAINTS. W AT BUITSBURGH STEELERS. L AR-SEASON TOTALS OPPONENT DENVER BRONCOS. L at Cakland Raiders. L PITTSBURGH STEELERS. L at Cakland Raiders. L L BLATIMORE RAVENS. L AT CAKLAND REPAIR AT CALL BLATIMORE RAVENS. W SEATTILE SEAHAWKS. W	2000 COACH: SCORE 6.34 7-20 3-30 7-35 21-28 7-34 24-30 38-3 27-38 20-27 21-29 23-27 31-52 15-29 20-13 9-27 279-456 2000 COACH: SCORE 10-30 20-23 10-17 21-14 *16-22 34-26 27-24	DICK LEE ATT. 53,705 73,358 68,129 57,234 56,570 63,900 52,822 69,827 69,024 64,060 60,473 44,878 66,799 42,092 43,544 47,850 ATT. 63,820 63,820 64,596 73,428 72,615 53,553 52,131	ATH IN AFC NORTH BEAU STADIUM/NOTES Paul Brown Stadium Cleveland Browns Stadium Georgia Dome/Sunday night Paul Brown Stadium RCA Dome Paul Brown Stadium Reliant Stadium Ravens Stadium Paul Brown Stadium Ravens Stadium Paul Brown Stadium Paul Brown Stadium Paul Brown Stadium Paul Brown Stadium Paul Brown Stadium Paul Brown Stadium Paul Brown Stadium Regular-season home att.: 422,235 ZND IN AFC NORTH EWIS STADIUM/NOTES Paul Brown Stadium Network Associates Coliseum Paul Brown Stadium Cleveland Browns Stadium Cleveland Browns Stadium Ralph Wilson Stadium Paul Brown Stadium Cleveland Browns Stadium Ralph Wilson Stadium Paul Brown Stadium Paul Brown Stadium Paul Brown Stadium Paul Brown Stadium Paul Brown Stadium Paul Brown Stadium Paul Brown Stadium Paul Brown Stadium Paul Brown Stadium Paul Brown Stadium	Sept. 10 Sept. 17 Sept. 24 Oct. 4 Oct. 8 Oct. 12 Oct. 22 Oct. 29 Nov. 5 Nov. 12 Nov. 19 Nov. 26 Nov. 30 Dec. 10 Dec. 18 Dec. 24 Dec. 31 REGULA 7-9-0 (Ct. 7 Oct. 14 Oct. 21 Oct. 21 Oct. 22 Oct. 14 Oct. 21 Oct. 21 Nov. 18 Nov. 30 Dec. 22 Dec. 24 Dec. 24 Dec. 25 Dec. 26 Dec. 26 Dec. 27 Dec. 27 D	ATLANTA FALCONS. at Norman Browns. at Norman Browns. at Pittsburgh Steelers. NEW ENGLAND PATRIOTS. BYE. at Tampa Bay Buccaneers. CAROLINA PANTHERS. ATLANTA FALCONS. at Baltimore Ravens. SAN DIEGO CHARGERS. at New Orleans Saints. at Cleveland Browns. BALTIMORE RAVENS. OAKLAND RAIDERS. at Indianapolis Colts. at Denver Broncos. PITTSBURGH STEELERS. R-SEASON TOTALS TENNESSE TITANS. at Buffalo Bills. at Baltimore Ravens. Atlanda Particular Baltimore Ravens. At Cleveland Browns. at Seattle Seahawks. NEW ENGLAND PATRIOTS. BYE. at Kansas City Chiefs. N.Y. JETS. PITTSBURGH STEELERS. at Buffalo Bills. at Baltimore Ravens. AtlZONA CARDINALS. TENNESSEE TITANS. at Pittsburgh Steelers. ST. LOUIS RAMS. at San Francisco 49ers. at San Francisco 49ers.	W-L	23-10 34-17 28-20 13-38 13-14 17-14 27-29 20-26 41-49 31-16 30-0 13-7 27-10 16-34 23-24 *17-23 373-331 200 COACH: SCORE 27-20 45-51 21-24 13-34 20-27 38-31 13-24 21-33 21-7 27-35-6 10-24 19-10 13-20	ATT. 77,956 66,072 64,922 66,035 65,732 65,964 65,978 70,792 65,917 68,001 72,926 65,973 65,882 57,292 75,759 66,049 — 7 MARVIN L ATT. 66,093 72,801 66,113 76,846 65,868 66,188 68,053	Arrowhead Stadium Paul Brown Stadium Heinz Field Paul Brown Stadium Paul Brown Stadium Paul Brown Stadium Paul Brown Stadium Paul Brown Stadium Paul Brown Stadium M&T Bank Stadium Paul Brown Stadium Paul Brown Stadium Paul Brown Stadium Paul Brown Stadium Paul Brown Stadium Paul Brown Stadium Paul Brown Stadium Paul Brown Stadium RCA Dome/Monday night INVESCO Field at Mile High Paul Brown Stadium/OT Regular-season home att.: 527,870 3RD IN AFC NORTH EWIS STADIUM/NOTES Paul Brown Stadium/Monday night Cleveland Browns Stadium Qwest Field Paul Brown Stadium/Monday night Arrowhead Stadium Paul Brown Stadium
2-14-0 DATE Sept. 8 Sept. 18 Sept. 22 Sept. 29 Oct. 6 Oct. 13 Oct. 20 Oct. 27 Nov. 3 Nov. 10 Nov. 17 Nov. 24 Dec. 15 Dec. 22 Dec. 29 REGULA 8-8-0 DATE Sept. 7 Sept. 14 Sept. 21 Sept. 28 Oct. 5 Oct. 12 Oct. 19 Oct. 26 Nov. 9 Nov. 16 Nov. 2 Nov. 9 Nov. 16 Nov. 23	HEAD OPPONENT W-L SAN DIEGO CHARGERS. L at Cleveland Browns. L at Atlanta Falcons L TAMPA BAY BUCCANEERS. L at Indianapolis Colts. L PITTSBURGH STEELERS. L — BYE — TENNESSEE TITANS. L at Houston Texans. W at Baltimore Ravens. L cLeveland Browns. L at Pittsburgh Steelers. L BALTIMORE RAVENS. L at Carolina Panthers L JACKSONVILLE JAGUARS. L NEW ORLEANS SAINTS. W at Buffalo Bills. L IR-SEASON TOTALS 2-14-0 OPPONENT DENVER BRONCOS. L at Cleveland Browns. L at Cleveland Browns. L BEL DENVER BRONCOS. L at Cleveland Browns. L AT Cleveland Browns. L BUTTSBURGH STEELERS. L AT Cleveland Browns. W at Buffalo Bills L IIITSBURGH STEELERS. L AT Cleveland Browns. W at Arizona Cardinals. L HOUSTON TEXANS. W KANSAS CITY CHIEFS. W at San Diego Chargers. W	2000 COACH: SCORE 6-34 7-20 3-30 7-35 21-28 7-34 24-30 38-3 38-3 27-38 20-27 21-29 23-27 31-52 15-29 20-13 9-27 279-456 2000 COACH: SCORE 10-30 20-23 10-17 21-14 *16-22 34-26 27-24 14-17 34-27 24-19 34-27	DICK LEI ATT. 53,705 73,358 68,129 57,234 56,570 63,900 52,822 69,827 69,024 64,060 60,473 44,7850 — 3 MARVIN L ATT. 63,820 50,135 54,596 73,428 72,615 53,553 52,131 50,437 64,923 52,069	ATH IN AFC NORTH BEAU STADIUM/NOTES Paul Brown Stadium Cleveland Brown Stadium Georgia Dome/Sunday night Paul Brown Stadium RCA Dome Paul Brown Stadium Reliant Stadium Reliant Stadium Ravens Stadium Ravens Stadium Paul Brown Stadium Heinz Field Paul Brown Stadium Paul Brown Stadium Paul Brown Stadium Paul Brown Stadium Paul Brown Stadium Regular-season home att.: 422,235 ZND IN AFC NORTH EWIS STADIUM/NOTES Paul Brown Stadium	Sept. 10 Sept. 17 Sept. 24 Oct. 18 Oct. 22 Oct. 29 Nov. 5 Nov. 12 Nov. 19 Nov. 26 Nov. 30 Dec. 10 Dec. 18 Dec. 24 Dec. 31 REGULA 7-9-0 (Sept. 16 Sept. 10 Sept. 10 Sept. 23 Oct. 1 Oct. 24 Nov. 11 Nov. 18 Nov. 11 Nov. 18 Nov. 19 Dec. 2 Dec. 2 Dec. 2 Dec. 2 Dec. 2 Dec. 2	ATLANTA FALCONS. AT CAROLINA PANTHERS. ATLANTA FALCONS. AT CAROLINA PANTHERS. ATLANTA FALCONS. AT BUB CONS. AT CAROLINA PANTHERS. ATLANTA FALCONS. A	W-LWWWW	23-10 34-17 28-20 13-38 13-14 17-14 27-29 20-26 41-49 31-16 30-0 13-7 27-10 13-7 27-10 23-24 *17-23 373-331 200 COACH: SCORE 27-20 45-51 21-24 13-34 20-27 38-31 13-24 21-33 21-7 27-35 35-6 10-24 19-10 13-20 19-14	ATT. 77,956 66,072 64,922 66,035 65,732 65,964 65,978 70,792 65,917 68,001 72,926 65,973 65,882 57,292 75,759 66,049 — 7 MARVIN L ATT. 66,093 72,801 66,113 76,846 65,868 66,188 70,743 65,489 71,1430 65,489 65,403 65,489 66,143 66,023	STADIUM/NOTES Arrowhead Stadium Paul Brown Stadium Heinz Field Paul Brown Stadium/PoT STADIUM/NOTES Paul Brown Stadium/Monday night Cleveland Browns Stadium Qwest Field Paul Brown Stadium/Monday night Arrowhead Stadium Paul Brown Stadium Paul Brown Stadium Paul Brown Stadium Paul Brown Stadium Paul Brown Stadium Paul Brown Stadium Paul Brown Stadium Paul Brown Stadium Paul Brown Stadium Paul Brown Stadium Paul Brown Stadium Paul Brown Stadium Heinz Field/Sunday night Paul Brown Stadium Monster Park/Saturday night Paul Brown Stadium Monster Park/Saturday night Paul Brown Stadium
2-14-0 DATE Sept. 8 Sept. 15 Sept. 29 Oct. 6 Oct. 13 Oct. 20 Oct. 27 Nov. 3 Nov. 10 Nov. 17 Nov. 24 Dec. 1 Dec. 8 Dec. 15 Dec. 22 Dec. 29 REGULA B-8-0 DATE Sept. 7 Sept. 14 Sept. 24 Sept. 24 Sept. 25 Oct. 12 Oct. 5 Oct. 12 Oct. 26 Nov. 9 Nov. 16 Nov. 23 Nov. 30 Nov. 30	HEAD OPPONENT W-L SAN DIEGO CHARGERS. L at Cleveland Browns. L at Aldianta Falcons. L TAMPA BAY BUCCANEERS. L at Indianapolis Colts. L PITTSBURGH STEELERS. L at Houston Texans. W at Baltimore Ravens. L CLEVELAND BROWNS. L at PIttsburgh Steelers. L BALTIMORE RAVENS. L BALTIMORE RAVENS. L AT Carolina Panthers. L JACKSONVILLE JAGUARS. L NEW ORLEANS SAINTS. W at Buffalo Bills. L NR-SEASON TOTALS 2-14-0 (5-3 HOME, 3-5 ROAD) HEAD (OPPONENT W-L DENVER BRONCOS. L at Oakland Raiders. L PITTSBURGH STEELERS. L at Cleveland Browns. W at Buffalo Bills. L TENNER BRONCOS. L AT CAROLING STEELERS. L AT CLEVELAND BROWNS. W AT SAINTS SEASON W-L BY-BALTIMORE RAVENS. W AT SAINTS SEASON W-L BY-BALTIMORE RAVENS. W AT ATIZONA CARDINGS. W AT SAINTS SEAHAWKS. W AT ATIZONA CARDINGS. W AT SAINTS SEAHAWKS. W AT ATIZONA CARDINGS. W AT SAINTS SEAHAWKS. W AT SAINTS SEAH	2000 COACH: SCORE 6-34 7-30 3-30 7-35 21-28 24-30 38-3 27-38 20-27 21-29 23-27 31-52 15-29 20-13 9-27 279-456 2000 COACH: SCORE 10-30 20-23 10-17 21-14 *16-22 34-26 27-24 14-19 34-27 24-19 34-27 24-20	DICK LEE ATT. 53,705 73,358 68,129 57,234 56,570 63,900 52,822 69,827 69,024 64,060 60,473 44,878 66,799 42,092 43,544 47,850 — 3 MARVIN L ATT. 63,820 50,135 64,596 64,596 64,596 64,596 55,131 23,531 23,531 23,531 23,531 23,531 23,531 23,531 23,531 23,531	ATH IN AFC NORTH BEAU STADIUM/NOTES Paul Brown Stadium Cleveland Browns Stadium Georgia Dome/Sunday night Paul Brown Stadium RCA Dome Paul Brown Stadium Reliant Stadium Ravens Stadium Paul Brown Stadium Ravens Stadium Paul Brown Stadium Paul Brown Stadium Paul Brown Stadium Paul Brown Stadium Paul Brown Stadium Paul Brown Stadium Paul Brown Stadium Paul Brown Stadium Paul Brown Stadium Regular-season home att.: 422,235 ZND IN AFC NORTH EWIS STADIUM/NOTES Paul Brown Stadium Cleveland Browns Stadium Cleveland Brown Stadium Paul Brown Stadium Cleveland Brown Stadium Paul Brown Stadium	Sept. 10 Sept. 17 Sept. 24 Oct. 1 Oct. 8 Oct. 15 Oct. 22 Oct. 29 Nov. 5 Nov. 12 Nov. 19 Nov. 26 Nov. 30 Dec. 10 Dec. 18 Dec. 24 Dec. 31 REGULA T-9-0 (DATE Sept. 10 Sept. 10 Sept. 23 Oct. 1 Oct. 7 Oct. 14 Oct. 28 Nov. 18 Nov. 25 Dec. 23 Dec. 18 Dec. 24 Dec. 31 Dec. 18 Sept. 23 Oct. 1 Oct. 7 Oct. 14 Oct. 27 Oct. 14 Oct. 27 Dec. 28 Nov. 4 Nov. 18 Nov. 25 Dec. 2 Dec. 2 Dec. 3 Dec. 15 Dec. 2 Dec. 15 Dec. 23 Dec. 3 Dec. 15	at Kansas City Chiefs CLEVELAND BROWNS at Pittsburgh Steelers NEW ENGLAND PATRIOTS BYE — at Tampa Bay Buccaneers. CAROLINA PANTHERS ATLANTA FALCONS at Baltimore Ravens SAN DIEGO CHARGERS at New Orleans Saints at Cleveland Browns BALTIMORE RAVENS OAKLAND RAIDERS at Indianapolis Colts at Indianapolis Colts at Denver Broncos PITTSBURGH STEELERS R-SEASON TOTALS THOMORE RAVENS at Cleveland Browns at Seattle Seahawks NEW ENGLAND PATRIOTS BYE — at Kansas City Chiefs NY JETS PITTSBURGH STEELERS at Buffalo Bills NY JETS PITTSBURGH STEELERS at Buffalo Bills AT SAINGERS ARIZONA CARDINALS TENNESSEE TITANS at Pittsburgh Steelers ST. LOUIS RAMS at Saar Francisco 49ers CLEVELAND BROWNS at Mamin Dolphins	W-L	23-10 34-17 28-20 13-38 13-14 17-14 27-29 20-26 41-49 31-16 30-0 13-7 27-10 16-34 *17-23 373-331 200 COACH: SCORE 27-20 45-51 21-24 13-34 20-27 38-31 13-24 21-37 27-35 35-6 10-24 19-10 13-20 19-14 38-25	ATT. 77,956 66,072 64,922 66,035 65,732 65,964 65,978 70,792 65,917 68,001 72,926 65,973 65,882 57,292 75,759 66,049 — 7 MARVIN L ATT. 66,093 72,801 66,113 76,846 66,188 70,745 71,130 65,403 65,403 65,403 65,403 65,403 66,023 70,461	STADIUM/NOTES Arrowhead Stadium Paul Brown Stadium Heinz Field Paul Brown Stadium Paul Brown Stadium Paul Brown Stadium Paul Brown Stadium Paul Brown Stadium Paul Brown Stadium Paul Brown Stadium Paul Brown Stadium Paul Brown Stadium Paul Brown Stadium Paul Brown Stadium Paul Brown Stadium Paul Brown Stadium Paul Brown Stadium Paul Brown Stadium Paul Brown Stadium Paul Brown Stadium Paul Brown Stadium/Thursday night INVESCO Field at Mile High Paul Brown Stadium/ToT Regular-season home att.: 527,870 3RD IN AFC NORTH EWIS STADIUM/NOTES Paul Brown Stadium/Monday night Cleveland Browns Stadium Qwest Field Paul Brown Stadium/Monday night Arrowhead Stadium Paul Brown Stadium Paul Brown Stadium Paul Brown Stadium Paul Brown Stadium Paul Brown Stadium Paul Brown Stadium Paul Brown Stadium Paul Brown Stadium Paul Brown Stadium Paul Brown Stadium Paul Brown Stadium Paul Brown Stadium Paul Brown Stadium Paul Brown Stadium Monster Park/Saturday night Paul Brown Stadium Dolphin Stadium
2-14-0 DATE Sept. 8 Sept. 18 Sept. 29 Oct. 6 Oct. 13 Oct. 20 Oct. 27 Nov. 3 Nov. 10 Nov. 17 Nov. 24 Dec. 1 5 Dec. 22 Dec. 29 REGULA B-8-0 DATE Sept. 7 Sept. 14 Sept. 21 Sept. 28 Oct. 5 Oct. 12 Oct. 12 Oct. 12 Oct. 26 Nov. 2 Nov. 2 Nov. 30 Dec. 7	HEAD OPPONENT W-L SAN DIEGO CHARGERS. L at Cleveland Browns. L at Atlanta Falcons L TAMPA BAY BUCCANEERS. L at Indianapolis Colts. L PITTSBURGH STEELERS. L BYE — TENNESSEE TITANS. L at Houston Texans. W at Baltimore Ravens. L LCLEVELAND BROWNS. L at Carolina Panthers. L BALTIMORE RAVENS. L at Carolina Panthers. L JACKSONVILLE JAGUARS. L NEW ORLEANS SAINTS. W at Buffalo Bills L JR-SEASON TOTALS 2-14-0 OPPONENT V-L DENVER BRONCOS L at Cakland Raiders L PITTSBURGH STEELERS. L at Cleveland Browns. W at Buffalo Bills L BYE — BALTIMORE RAVENS. L BALTIMORE RAVENS. L AT Cakland Raiders L PITTSBURGH STEELERS L at Cleveland Browns. W at Buffalo Bills L BYE — BALTIMORE RAVENS. W SEATTLE SEAHAWKS W AT Arizona Cardinals. L HOUSTON TEXANS. W KANSAS CITY CHIEFS. W at San Diego Chargers. W at Pittsburgh Steelers. W at Baltimore Ravens. L	2000 COACH: SCORE 6.34 7-20 3-30 7-35 21-28 7-34 24-30 38-3 27-38 20-27 21-29 23-27 31-52 15-29 20-13 9-27 279-456 2000 COACH: SCORE 10-30 20-23 10-17 21-14 *16-22 34-26 27-24 14-17 34-27 24-19 34-27 24-19 34-27 24-19 34-27 24-19 34-27 24-19 34-27 24-19 34-27 24-19 34-27 24-19 34-27 24-19 34-27 24-19 34-27 24-19 34-27 24-19 34-27 24-19 34-27 24-29 13-31	DICK LEE ATT. 53,705 73,358 68,129 57,234 56,570 63,900 52,822 69,827 69,024 64,060 60,473 44,878 66,799 42,092 43,544 47,850 MARVIN L ATT. 63,820 50,135 64,596 73,456 52,131 23,531 50,437 64,923 52,069 58,797 69,468	ATH IN AFC NORTH BEAU STADIUM/NOTES Paul Brown Stadium Cleveland Browns Stadium Cleveland Browns Stadium RCA Dome Paul Brown Stadium Reliant Stadium Reliant Stadium Ravens Stadium Ravens Stadium Ravens Stadium Ravens Stadium Paul Brown Stadium Heinz Field Paul Brown Stadium Paul Brown Stadium Paul Brown Stadium Paul Brown Stadium Paul Brown Stadium Regular-season home att.: 422,235 ZND IN AFC NORTH EWIS STADIUM/NOTES Paul Brown Stadium Network Associates Coliseum Paul Brown Stadium Cleveland Browns Stadium Ralph Wilson Stadium Paul Brown Stadium Cleveland Browns Stadium Paul Brown Stadium Ralph Wilson Stadium/*OT Paul Brown Stadium	Sept. 10 Sept. 17 Sept. 24 Oct. 1 Oct. 8 Oct. 15 Oct. 22 Oct. 29 Nov. 5 Nov. 12 Nov. 19 Nov. 26 Nov. 30 Dec. 10 Dec. 18 Dec. 24 Dec. 31 REGULA T-9-0 (DATE Sept. 10 Sept. 10 Sept. 23 Oct. 1 Oct. 7 Oct. 14 Oct. 28 Nov. 18 Nov. 25 Dec. 23 Dec. 18 Dec. 24 Dec. 31 Dec. 18 Sept. 23 Oct. 1 Oct. 7 Oct. 14 Oct. 27 Oct. 14 Oct. 27 Dec. 28 Nov. 4 Nov. 18 Nov. 25 Dec. 2 Dec. 2 Dec. 3 Dec. 15 Dec. 2 Dec. 15 Dec. 23 Dec. 3 Dec. 15	ATLANTA FALCONS. AT CAROLINA PANTHERS. ATLANTA FALCONS. AT CAROLINA PANTHERS. ATLANTA FALCONS. AT BUB CONS. AT CAROLINA PANTHERS. ATLANTA FALCONS. A	W-LWWWW	23-10 34-17 28-20 13-38 13-14 17-14 27-29 20-26 41-49 31-16 30-0 13-7 27-10 13-7 27-10 23-24 *17-23 373-331 200 COACH: SCORE 27-20 45-51 21-24 13-34 20-27 38-31 13-24 21-33 21-7 27-35 35-6 10-24 19-10 13-20 19-14	ATT. 77,956 66,072 64,922 66,035 65,732 65,964 65,978 70,792 65,917 68,001 72,926 65,973 65,882 57,292 75,759 66,049 — 7 MARVIN L ATT. 66,093 72,801 66,113 76,846 65,868 66,188 70,743 65,489 71,1430 65,489 65,403 65,489 66,143 66,023	STADIUM/NOTES Arrowhead Stadium Paul Brown Stadium Heinz Field Paul Brown Stadium/Nonday night EWIS STADIUM/NOTES Paul Brown Stadium/Monday night Cleveland Brown Stadium Qwest Field Paul Brown Stadium Paul Brown Stadium Paul Brown Stadium Paul Brown Stadium Paul Brown Stadium Paul Brown Stadium Paul Brown Stadium Paul Brown Stadium Paul Brown Stadium Paul Brown Stadium Paul Brown Stadium Paul Brown Stadium Paul Brown Stadium Heinz Field/Sunday night Paul Brown Stadium Monster Park/Saturday night Paul Brown Stadium Monster Park/Saturday night Paul Brown Stadium
2-14-0 DATE Sept. 8 Sept. 15 Sept. 29 Oct. 6 Oct. 13 Oct. 20 Oct. 27 Nov. 3 Nov. 10 Nov. 17 Nov. 24 Dec. 1 Dec. 8 Dec. 15 Dec. 22 Dec. 29 REGULA B-8-0 DATE Sept. 7 Sept. 14 Sept. 24 Sept. 24 Sept. 25 Oct. 12 Oct. 5 Oct. 12 Oct. 26 Nov. 9 Nov. 16 Nov. 23 Nov. 30 Nov. 30	HEAD OPPONENT W-L SAN DIEGO CHARGERS. L at Cleveland Browns. L at Aldianta Falcons. L TAMPA BAY BUCCANEERS. L at Indianapolis Colts. L PITTSBURGH STEELERS. L at Houston Texans. W at Baltimore Ravens. L CLEVELAND BROWNS. L at PIttsburgh Steelers. L BALTIMORE RAVENS. L BALTIMORE RAVENS. L AT Carolina Panthers. L JACKSONVILLE JAGUARS. L NEW ORLEANS SAINTS. W at Buffalo Bills. L NR-SEASON TOTALS 2-14-0 (5-3 HOME, 3-5 ROAD) HEAD (OPPONENT W-L DENVER BRONCOS. L at Oakland Raiders. L PITTSBURGH STEELERS. L at Cleveland Browns. W at Buffalo Bills. L TENNER BRONCOS. L AT CAROLING STEELERS. L AT CLEVELAND BROWNS. W AT SAINTS SEASON W-L BY-BALTIMORE RAVENS. W AT SAINTS SEASON W-L BY-BALTIMORE RAVENS. W AT ATIZONA CARDINGS. W AT SAINTS SEAHAWKS. W AT ATIZONA CARDINGS. W AT SAINTS SEAHAWKS. W AT ATIZONA CARDINGS. W AT SAINTS SEAHAWKS. W AT SAINTS SEAH	2000 COACH: SCORE 6-34 7-20 3-30 3-7-35 21-28 7-34 24-30 38-3 38-3 27-38 20-27 21-29 23-27 31-52 15-29 20-13 9-27 279-456 2000 COACH: SCORE 10-30 20-23 10-17 21-14 *16-22 34-26 27-24 14-17 34-27 24-19 34-27 24-19 34-27 24-20 13-31 41-38	DICK LEE ATT. 53,705 73,358 68,129 57,234 56,570 63,900 52,822 69,827 69,024 64,060 60,473 44,878 66,799 42,092 43,544 47,850 — 3 MARVIN L ATT. 63,820 50,135 64,596 64,596 64,596 64,596 55,131 23,531 23,531 23,531 23,531 23,531 23,531 23,531 23,531 23,531	ATH IN AFC NORTH BEAU STADIUM/NOTES Paul Brown Stadium Cleveland Browns Stadium Georgia Dome/Sunday night Paul Brown Stadium RCA Dome Paul Brown Stadium Reliant Stadium Ravens Stadium Paul Brown Stadium Ravens Stadium Paul Brown Stadium Paul Brown Stadium Paul Brown Stadium Paul Brown Stadium Paul Brown Stadium Paul Brown Stadium Paul Brown Stadium Paul Brown Stadium Paul Brown Stadium Regular-season home att.: 422,235 ZND IN AFC NORTH EWIS STADIUM/NOTES Paul Brown Stadium Cleveland Browns Stadium Cleveland Brown Stadium Paul Brown Stadium Cleveland Brown Stadium Paul Brown Stadium	Sept. 10 Sept. 17 Sept. 24 Oct. 1 Oct. 8 Oct. 15 Oct. 22 Oct. 29 Nov. 5 Nov. 12 Nov. 19 Nov. 26 Nov. 30 Dec. 10 Dec. 18 Dec. 24 Dec. 31 REGULA T-9-0 (DATE Sept. 10 Sept. 10 Sept. 23 Oct. 1 Oct. 7 Oct. 14 Oct. 28 Nov. 18 Nov. 25 Dec. 23 Dec. 18 Dec. 24 Dec. 31 Dec. 18 Sept. 23 Oct. 1 Oct. 7 Oct. 14 Oct. 27 Oct. 14 Oct. 27 Dec. 28 Nov. 4 Nov. 18 Nov. 25 Dec. 2 Dec. 2 Dec. 3 Dec. 15 Dec. 2 Dec. 15 Dec. 23 Dec. 3 Dec. 15	at Kansas City Chiefs CLEVELAND BROWNS at Pittsburgh Steelers NEW ENGLAND PATRIOTS BYE — at Tampa Bay Buccaneers. CAROLINA PANTHERS ATLANTA FALCONS at Baltimore Ravens SAN DIEGO CHARGERS at New Orleans Saints at Cleveland Browns BALTIMORE RAVENS OAKLAND RAIDERS at Indianapolis Colts at Indianapolis Colts at Denver Broncos PITTSBURGH STEELERS R-SEASON TOTALS THOMORE RAVENS at Cleveland Browns at Seattle Seahawks NEW ENGLAND PATRIOTS BYE — at Kansas City Chiefs NY JETS PITTSBURGH STEELERS at Buffalo Bills NY JETS PITTSBURGH STEELERS at Buffalo Bills AT SAINGERS ARIZONA CARDINALS TENNESSEE TITANS at Pittsburgh Steelers ST. LOUIS RAMS at Saar Francisco 49ers CLEVELAND BROWNS at Mamin Dolphins	W-L	23-10 34-17 28-20 13-38 13-14 17-14 27-29 20-26 41-49 31-16 30-0 13-7 27-10 16-34 *17-23 373-331 200 COACH: SCORE 27-20 45-51 21-24 13-34 20-27 38-31 13-24 21-37 27-35 35-6 10-24 19-10 13-20 19-14 38-25	ATT. 77,956 66,072 64,922 66,035 65,732 65,964 65,978 70,792 65,917 68,001 72,926 65,973 65,882 57,292 75,759 66,049 — 7 MARVIN L ATT. 66,093 72,801 66,113 76,846 66,188 70,745 71,130 65,403 65,403 65,403 65,403 65,403 66,023 70,461	STADIUM/NOTES Arrowhead Stadium Paul Brown Stadium Heinz Field Paul Brown Stadium Paul Brown Stadium Paul Brown Stadium Paul Brown Stadium Paul Brown Stadium Paul Brown Stadium Paul Brown Stadium Paul Brown Stadium Paul Brown Stadium Paul Brown Stadium Paul Brown Stadium Paul Brown Stadium Paul Brown Stadium Paul Brown Stadium Paul Brown Stadium Paul Brown Stadium Paul Brown Stadium Paul Brown Stadium/Thursday night INVESCO Field at Mile High Paul Brown Stadium/ToT Regular-season home att.: 527,870 3RD IN AFC NORTH EWIS STADIUM/NOTES Paul Brown Stadium/Monday night Cleveland Browns Stadium Qwest Field Paul Brown Stadium/Monday night Arrowhead Stadium Paul Brown Stadium Paul Brown Stadium Paul Brown Stadium Paul Brown Stadium Paul Brown Stadium Paul Brown Stadium Paul Brown Stadium Paul Brown Stadium Paul Brown Stadium Paul Brown Stadium Paul Brown Stadium Paul Brown Stadium Paul Brown Stadium Paul Brown Stadium Monster Park/Saturday night Paul Brown Stadium Dolphin Stadium
2-14-0 DATE Sept. 8 Sept. 18 Sept. 29 Oct. 6 Oct. 13 Oct. 20 Oct. 27 Nov. 24 Dec. 8 Dec. 15 Dec. 22 Dec. 29 REGULA B-8-0 DATE Sept. 7 Sept. 14 Sept. 21 Sept. 20 Ct. 12 Oct. 19 Oct. 26 Nov. 2 Nov. 2 Nov. 9 Nov. 10 Nov. 2 Nov. 2 Nov. 10 Nov. 2 Nov. 2 Nov. 10 Nov. 2 Nov. 10 Nov. 2 Nov. 10 Nov. 2 Nov. 10 Nov. 2 Nov. 10 Nov. 2 Nov. 10 Nov. 2 Nov. 10 Nov. 2 Nov. 10 Nov. 2 Nov. 10 Nov. 2 Nov. 10 Nov. 2 Nov. 10 Nov. 10 Nov. 2 Nov. 10 Nov. 10 Nov. 2 Nov. 10 Nov.	HEAD OPPONENT SAN DIEGO CHARGERS. L at Cleveland Browns. L at Atlanta Falcons. L TAMPA BAY BUCCANEERS. L at Indianapolis Colts. L TIMPA BAY BUCCANEERS. L at Indianapolis Colts. L TENNESSEE TITANS. L at Houston Texans. W at Baltimore Ravens. L CLEVELAND BROWNS. L at Pittsburgh Steelers. L BALTIMORE RAVENS. L AT Carolina Panthers. L JACKSONVILLE JAGUARS. L NEW ORLEANS SAINTS. W at Buffalo Bills. L UR-SEASON TOTALS 2-14-0 OPPONENT UR-SEASON TOTALS 2-14-0 DENVER BRONCOS. L at Calveland Browns. W at Cleveland Browns. W at San Diego Chargers. L HOUSTON TEXANS. W AKANSAS CITY CHIEFS. W at San Diego Chargers. W at Baltimore Ravens. L SAN FRANCISCO 49ERS. W AN FRANCISCO 49ERS. W AN FRANCISCO 49ERS. W AT BILLIENT SAN SERVERS. L SAN FRANCISCO 49ERS. W AT SAN FRANCISCO 49ERS. W AT SAN FRANCISCO 49ERS. W SENTILE SEAN SERVEN. L SAN FRANCISCO 49ERS. W AT SAN FRANCISCO 49ERS. W AT SAN FRANCISCO 49ERS. W SEATTLE SEAN SERVEN. L SAN FRANCISCO 49ERS. W AT SAN FRANCISCO 49ERS. W AT SAN FRANCISCO 49ERS. W AT SAN FRANCISCO 49ERS. W AT SAN FRANCISCO 49ERS. W AT SAN FRANCISCO 49ERS. W	2000 COACH: SCORE 6-34 7-20 3-30 3-7-35 21-28 7-34 24-30 38-3 38-3 27-38 20-27 21-29 23-27 31-52 15-29 20-13 9-27 279-456 2000 COACH: SCORE 10-30 20-23 10-17 21-14 *16-22 34-26 27-24 14-17 34-27 24-19 34-27 24-19 34-27 24-20 13-31 41-38	DICK LEE ATT. 53,705 73,358 68,129 57,234 56,570 63,900 52,822 69,827 69,024 64,060 60,473 44,878 66,799 42,092 43,544 47,850 — 3 MARVIN L ATT. 63,820 50,135 64,596 64,596 73,428 72,615 53,553 52,131 23,531 23,531 23,531 23,531 23,531 64,926 66,061	ATH IN AFC NORTH BEAU STADIUM/NOTES Paul Brown Stadium Cleveland Brown Stadium Georgia Dome/Sunday night Paul Brown Stadium RCA Dome Paul Brown Stadium Reliant Stadium Reliant Stadium Ravens Stadium Ravens Stadium Paul Brown Stadium Heinz Field Paul Brown Stadium Paul Brown Stadium Paul Brown Stadium Paul Brown Stadium Paul Brown Stadium Paul Brown Stadium Regular-season home att.: 422,235 2ND IN AFC NORTH EWIS STADIUM/NOTES Paul Brown Stadium Relph Wilson Stadium Cleveland Brown Stadium Cleveland Brown Stadium Ralph Wilson Stadium Paul Brown Stadium Paul Brown Stadium Stadium Cleveland Brown Stadium Ralph Wilson Stadium Sun Devil Stadium Paul Brown Stadium Paul Brown Stadium Paul Brown Stadium Paul Brown Stadium Paul Brown Stadium Paul Brown Stadium Paul Brown Stadium Paul Brown Stadium Paul Brown Stadium Paul Brown Stadium Paul Brown Stadium Paul Brown Stadium Paul Brown Stadium Paul Brown Stadium Paul Brown Stadium Paul Brown Stadium Paul Brown Stadium Paul Brown Stadium Paul Brown Stadium	Sept. 10 Sept. 17 Sept. 24 Oct. 1 Oct. 8 Oct. 15 Oct. 22 Oct. 29 Nov. 5 Nov. 12 Nov. 19 Nov. 26 Nov. 30 Dec. 10 Dec. 18 Dec. 24 Dec. 31 REGULA T-9-0 (DATE Sept. 10 Sept. 10 Sept. 23 Oct. 1 Oct. 7 Oct. 14 Oct. 28 Nov. 18 Nov. 25 Dec. 23 Dec. 18 Dec. 24 Dec. 31 Dec. 18 Sept. 23 Oct. 1 Oct. 7 Oct. 14 Oct. 27 Oct. 14 Oct. 27 Dec. 28 Nov. 4 Nov. 18 Nov. 25 Dec. 2 Dec. 2 Dec. 3 Dec. 15 Dec. 2 Dec. 15 Dec. 23 Dec. 3 Dec. 15	at Kansas City Chiefs CLEVELAND BROWNS at Pittsburgh Steelers NEW ENGLAND PATRIOTS BYE — at Tampa Bay Buccaneers. CAROLINA PANTHERS ATLANTA FALCONS at Baltimore Ravens SAN DIEGO CHARGERS at New Orleans Saints at Cleveland Browns BALTIMORE RAVENS OAKLAND RAIDERS at Indianapolis Colts at Indianapolis Colts at Denver Broncos PITTSBURGH STEELERS R-SEASON TOTALS THOMORE RAVENS at Cleveland Browns at Seattle Seahawks NEW ENGLAND PATRIOTS BYE — at Kansas City Chiefs NY JETS PITTSBURGH STEELERS at Buffalo Bills NY JETS PITTSBURGH STEELERS at Buffalo Bills AT SAINGERS ARIZONA CARDINALS TENNESSEE TITANS at Pittsburgh Steelers ST. LOUIS RAMS at Saar Francisco 49ers CLEVELAND BROWNS at Mamin Dolphins	W-L	23-10 34-17 28-20 13-38 13-14 17-14 27-29 20-26 41-49 31-16 30-0 13-7 27-10 16-34 *17-23 373-331 200 COACH: SCORE 27-20 45-51 21-24 13-34 20-27 38-31 13-24 21-37 27-35 35-6 10-24 19-10 13-20 19-14 38-25	ATT. 77,956 66,072 64,922 66,035 65,732 65,964 65,978 70,792 65,917 68,001 72,926 65,973 65,882 57,292 75,759 66,049 — 7 MARVIN L ATT. 66,093 72,801 66,113 76,846 66,188 70,745 71,130 65,403 65,403 65,403 65,403 65,403 66,023 70,461	STADIUM/NOTES Arrowhead Stadium Paul Brown Stadium Heinz Field Paul Brown Stadium Paul Brown Stadium Paul Brown Stadium Paul Brown Stadium Paul Brown Stadium Paul Brown Stadium Paul Brown Stadium Paul Brown Stadium Paul Brown Stadium Paul Brown Stadium Paul Brown Stadium Paul Brown Stadium Paul Brown Stadium Paul Brown Stadium Paul Brown Stadium Paul Brown Stadium Paul Brown Stadium Paul Brown Stadium/OT Regular-season home att.: 527,870 STADIUM/NOTES Paul Brown Stadium/Monday night Cleveland Browns Stadium Qwest Field Paul Brown Stadium/Monday night Arrowhead Stadium Paul Brown Stadium Monster Park/Saturday night Paul Brown Stadium Dolphin Stadium
2-14-0 DATE Sept. 8 Sept. 15 Sept. 22 Sept. 29 Oct. 6 Oct. 13 Oct. 20 Oct. 27 Nov. 10 Nov. 17 Nov. 24 Dec. 1 Dec. 8 Dec. 15 Dec. 22 Dec. 29 REGULA B-8-0 DATE Sept. 7 Sept. 14 Sept. 21 Sept. 22 Oct. 19 Oct. 26 Nov. 2 Nov. 10 Oct. 26 Nov. 2 Nov. 10 Oct. 26 Nov. 2 Nov. 16 Nov. 2 Nov. 16 Nov. 2 Nov. 16 Nov. 2 Nov. 16 Nov. 2 Nov. 16 Nov. 2 Dec. 14 Dec. 21 Dec. 22	HEAD OPPONENT W-L SAN DIEGO CHARGERS L at Cleveland Browns L at Aldanta Falcons L TAMPA BAY BUCCANEERS L at Indianapolis Colts L PITTSBURGH STEELERS L HOUSTON TEXANS L AT PITTSBURGH STEELERS L HOUSTON TEXANS L AT PITTSBURGH STEELERS L BALTIMORE RAVENS L AT PITTSBURGH STEELERS L BALTIMORE RAVENS L AT CAROLINE STEELERS L BALTIMORE RAVENS L AT CAROLINE STEELERS L BALTIMORE RAVENS L AT CAROLINE STEELERS L BREAD OR STEELERS L NEW ORLEANS SAINTS W AT BUITSBURGH STEELERS L AT CLEVELAND BRONCOS L AT OAGNATION TO STEELERS L AT CLEVELAND SAINTS SEELERS L AT CLEVELAND SAINTS W AT BUITGH STEELERS L AT CLEVELAND SAINTS W AT SAINTS SEELERS L AT CLEVELAND SAINTS W AT SAINTS SEELERS L HOUSTON TEXANS W AT ATIZONA CAROLINE SEAHAWKS W AT ATIZONA CAROLINE SEAHAWKS W AT ATIZONA CAROLINE SEAHAWKS W AT SAINT SEAHAWKS	2000 COACH: SCORE 6.34 7-20 3-30 7-35 21-28 24-30 38-3 27-38 20-27 21-29 23-27 31-52 20-13 9-27 279-456 2000 COACH: SCORE 10-30 20-23 10-17 21-14 *16-22 34-26 27-24 14-17 24-19 34-27 24-19 34-27 24-20 13-31 41-38 10-27 14-22	DICK LEE ATT. 53,705 73,358 68,129 57,234 56,570 63,900 52,822 69,827 69,024 64,060 60,473 44,878 66,799 42,092 43,544 47,850 — 3 MARVIN L ATT. 63,820 50,135 64,596 64,596 73,428 72,615 53,553 52,131 23,531 23,531 23,531 23,531 23,531 64,926 66,061	ATH IN AFC NORTH BEAU STADIUM/NOTES Paul Brown Stadium Cleveland Browns Stadium Georgia Dome/Sunday night Paul Brown Stadium RCA Dome Paul Brown Stadium Reliant Stadium Ravens Stadium Paul Brown Stadium Ravens Stadium Paul Brown Stadium Paul Brown Stadium Paul Brown Stadium Paul Brown Stadium Paul Brown Stadium Paul Brown Stadium Paul Brown Stadium Paul Brown Stadium Regular-season home att.: 422,235 2ND IN AFC NORTH EWIS STADIUM/NOTES Paul Brown Stadium Cleveland Browns Stadium Cleveland Brown Stadium Cleveland Brown Stadium Cleveland Brown Stadium Paul Brown Stadium Cleveland Brown Stadium Cleveland Brown Stadium Paul Brown Stadium	Sept. 10 Sept. 17 Sept. 24 Oct. 1 Oct. 8 Oct. 15 Oct. 22 Oct. 29 Nov. 5 Nov. 12 Nov. 19 Nov. 26 Nov. 30 Dec. 10 Dec. 18 Dec. 24 Dec. 31 REGULA T-9-0 (DATE Sept. 10 Sept. 10 Sept. 23 Oct. 1 Oct. 7 Oct. 14 Oct. 28 Nov. 18 Nov. 25 Dec. 23 Dec. 18 Dec. 24 Dec. 31 Dec. 18 Sept. 23 Oct. 1 Oct. 7 Oct. 14 Oct. 27 Oct. 14 Oct. 27 Dec. 28 Nov. 4 Nov. 18 Nov. 25 Dec. 2 Dec. 2 Dec. 3 Dec. 15 Dec. 2 Dec. 15 Dec. 23 Dec. 3 Dec. 15	at Kansas City Chiefs CLEVELAND BROWNS at Pittsburgh Steelers NEW ENGLAND PATRIOTS BYE — at Tampa Bay Buccaneers. CAROLINA PANTHERS ATLANTA FALCONS at Baltimore Ravens SAN DIEGO CHARGERS at New Orleans Saints at Cleveland Browns BALTIMORE RAVENS OAKLAND RAIDERS at Indianapolis Colts at Indianapolis Colts at Denver Broncos PITTSBURGH STEELERS R-SEASON TOTALS THOMORE RAVENS at Cleveland Browns at Seattle Seahawks NEW ENGLAND PATRIOTS BYE — at Kansas City Chiefs NY JETS PITTSBURGH STEELERS at Buffalo Bills NY JETS PITTSBURGH STEELERS at Buffalo Bills AT SAINGERS ARIZONA CARDINALS TENNESSEE TITANS at Pittsburgh Steelers ST. LOUIS RAMS at Saar Francisco 49ers CLEVELAND BROWNS at Mamin Dolphins	W-L	23-10 34-17 28-20 13-38 13-14 17-14 27-29 20-26 41-49 31-16 30-0 13-7 27-10 16-34 *17-23 373-331 200 COACH: SCORE 27-20 45-51 21-24 13-34 20-27 38-31 13-24 21-37 27-35 35-6 10-24 19-10 13-20 19-14 38-25	ATT. 77,956 66,072 64,922 66,035 65,732 65,964 65,978 70,792 65,917 68,001 72,926 65,973 65,882 57,292 75,759 66,049 — 7 MARVIN L ATT. 66,093 72,801 66,113 76,846 66,188 70,745 71,130 65,403 65,403 65,403 65,403 65,403 66,023 70,461	STADIUM/NOTES Arrowhead Stadium Paul Brown Stadium Heinz Field Paul Brown Stadium Paul Brown Stadium Paul Brown Stadium Paul Brown Stadium Paul Brown Stadium Paul Brown Stadium Paul Brown Stadium Paul Brown Stadium Paul Brown Stadium Paul Brown Stadium Paul Brown Stadium Paul Brown Stadium Paul Brown Stadium Paul Brown Stadium Paul Brown Stadium Paul Brown Stadium Paul Brown Stadium Paul Brown Stadium/OT Regular-season home att.: 527,870 STADIUM/NOTES Paul Brown Stadium/Monday night Cleveland Browns Stadium Qwest Field Paul Brown Stadium/Monday night Arrowhead Stadium Paul Brown Stadium Monster Park/Saturday night Paul Brown Stadium Dolphin Stadium

		000			10-6-0	(4-4 HOME, 6-2 ROAD	')			2ND IN AFC NORTH (WILD CARD QUALIFIER)
4444	(2.4.4 HOME 4.7 BOAD)	200	5	2DD IN ACC NORTH				COACH:	MARVIN L	
4-11-1	(3-4-1 HOME, 1-7 ROAD)	OACH:	MΔR\/INI I	3RD IN AFC NORTH	DATE	OPPONENT		SCORE	ATT.	
DATE		SCORE		STADIUM/NOTES		at Baltimore Ravens		13-44 34-27	71,064 63.036	M&T Bank Stadium/Monday night Paul Brown Stadium
Sept. 7	at Baltimore RavensL		70.978	M&T Bank Stadium	Sept. 23	at Washington Redskins		38-31	80,060	FedExField
Sept. 14	TENNESSEE TITANSL	7-24	64,540	Paul Brown Stadium	Sept. 30	at Jacksonville Jaguars	W	27-10		EverBank Field
	at N.Y. GiantsL		79,276	Giants Stadium/*OT	Oct. 7 Oct. 14	MIAMI DOLPHINSat Cleveland Browns			61,162 67,060	Paul Brown Stadium Cleveland Browns Stadium
Oct. 5	CLEVELAND BROWNSL at Dallas CowboysL		65,541 62,655	Paul Brown Stadium Texas Stadium	Oct. 14	PITTSBURGH STEELERS		17-24	63,411	Paul Brown Stadium/Sunday night
Oct. 12	at N.Y. JetsL	14-26	78,161	The Meadowlands	Oct. 28	— BYE —				
Oct. 19	PITTSBURGH STEELERSL		65,860	Paul Brown Stadium	Nov. 4 Nov. 11	DENVER BRONCOS N.Y. GIANTS		23-31 31-13	63,623 56,614	Paul Brown Stadium Paul Brown Stadium
Oct. 26	at Houston TexansL	6-35	70,112	Reliant Stadium/rescheduled from Nov. 9 due to damage caused by Hurricane Ike	Nov. 11	at Kansas City Chiefs		28-6	63.336	Arrowhead Stadium
Nov. 2	JACKSONVILLE JAGUARS W	21-19	64,238	Paul Brown Stadium	Nov. 25	OAKLAND RÁIDERS	W	34-10	56,503	Paul Brown Stadium
Nov. 9	- BYE -	*10.10	04.000	D 10 01 11 110T	Dec. 2 Dec. 9	at San Diego Chargers DALLAS COWBOYS		20-13 19-20	54,980	Qualcomm Stadium Paul Brown Stadium
Nov. 16 Nov. 20	PHILADELPHIA EAGLES T at Pittsburgh Steelers L	*13-13 10-27	64,633 59,854	Paul Brown Stadium/*OT Heinz Field/Thursday night	Dec. 3	at Philadelphia Eagles			69,144	Lincoln Financial Field/Thursday night
Nov. 30	BALTIMORE RAVENSL		63,871	Paul Brown Stadium	Dec. 23	at Pittsburgh Steelers	W	13-10	63,236	Heinz Field
Dec. 7	at Indianapolis ColtsL	3-35		Lucas Oil Stadium	Dec. 30	BALTIMORE RAVENS				Paul Brown Stadium
Dec. 14 Dec. 21	WASHINGTON REDSKINS W at Cleveland Browns W	20-13 14-0	63,996 72,361	Paul Brown Stadium Cleveland Browns Stadium	REGULA		10-6-0			Regular-season home att.: 489,504
Dec. 28	KANSAS CITY CHIEFS W	16-6	63,984	Paul Brown Stadium	Jan. 5	at Houston Texans		VILD CARE 13-19		Reliant Stadium/Saturday afternoon
REGULA	R-SEASON TOTALS 4-11-1	204-364	_	Regular-season home att.: 516,663	our o	at Hodoton Foxarion	2	201		riolan station state and anomosis
		2009	9		11.5.0	(8-0 HOME, 3-5 ROAD) I	ZU I	_	1ST IN AFC NORTH
10-6-0	(6-2 HOME, 4-4 ROAD)			1ST IN AFC NORTH	11-5-0			OACH:	MARVIN L	
	· · · · · · · · · · · · · · · · · · ·	OACH:	MARVIN L		DATE	OPPONENT		SCORE		STADIUM/NOTES
DATE		SCORE		STADIUM/NOTES	Sept. 8	at Chicago Bears	L		62,213	Soldier Field
	DENVER BRONCOSL	7-12		Paul Brown Stadium		PITTSBURGH STEELERS		20-10	64,585	Paul Brown Stadium/Monday night
Sept. 20	at Green Bay PackersW	31-24		Lambeau Field	Sept. 22 Sept. 29	GREEN BAY PACKERS at Cleveland Browns		34-30 6-17	64,633 71,481	Paul Brown Stadium FirstEnergy Stadium
	PITTSBURGH STEELERS W	23-20		Paul Brown Stadium	Oct. 6	NEW ENGLAND PATRIOTS		13-6	64,259	Paul Brown Stadium
Oct. 4 Oct. 11	at Cleveland Browns W at Baltimore Ravens W	*23-20 17-14	69,844 71,161	Cleveland Browns Stadium/*OT M&T Bank Stadium	Oct. 13	at Buffalo Bills	W	*27-24	67,739	Ralph Wilson Stadium/*OT
Oct. 18	HOUSTON TEXANSL	17-28		Paul Brown Stadium	Oct. 20	at Detroit Lions			63,207	Ford Field
Oct. 25	CHICAGO BEARS W	45-10	64,900	Paul Brown Stadium	Oct. 27 Oct. 31	N.Y. JETSat Miami Dolphins			62,576 52,388	Paul Brown Stadium Sun Life Stadium/Thursday night/*OT
Nov. 1 Nov. 8	— BYE — BALTIMORE RAVENS W	17-7	64 212	Paul Brown Stadium	Nov. 10	at Baltimore Ravens	L	*17-20	70,992	M&T Banks Stadium/*OT
	at Pittsburgh SteelersW	18-12	65,392	Heinz Field	Nov. 17	CLEVELAND BROWNS	W	41-20	63,856	Paul Brown Stadium
Nov. 22	at Oakland RaidersL	17-20	34,112	Oakland Coliseum	Nov. 24 Dec. 1	— BYE — at San Diego Chargers	W	17-10	61,536	Qualcomm Stadium
Nov. 29	CLEVELAND BROWNS W	16-7	64,553	Paul Brown Stadium	Dec. 1	INDIANAPOLIS COLTS	W		62,507	Paul Brown Stadium
Dec. 6 Dec. 13	DETROIT LIONSW at Minnesota VikingsL	23-13 10-30	62,545 63,854	Paul Brown Stadium Hubert H. Humphrey Metrodome	Dec. 15	at Pittsburgh Steelers	L	20-30	45,873	Heinz Field/Sunday night
Dec. 20	at San Diego ChargersL	24-27	68,889	Qualcomm Stadium	Dec. 22	MINNESOTA VIKINGS		42-14 34-17	61,555	Paul Brown Stadium Paul Brown Stadium
Dec. 27	KANSAS ČITY CHĪEFSW	17-10	64,333	Paul Brown Stadium	Dec. 29	BALTIMORE RAVENSR-SEASON TOTALS		430-305	02,400	Regular-season home att.: 506,377
Jan. 3	at N.Y. Jets	0-37	79,106	The Meadowlands/Sun. night (flexed from 1)	REGULA			430-305 NILD CARE		
REGULA		305-291 VILD CARD		Regular-season home att.: 512,032	Jan. 5	SAN DIEGO CHARGERS				Paul Brown Stadium
Jan. 9	N.Y. JETSL			Paul Brown Stadium/Saturday afternoon				201	4	
			00,000	r dar Brown Gladiani Galarday antonioon				201		
		201		r dai Bronn otadiani oddarda) ditomoon	10-5-1	(5-2-1 HOME, 5-3 ROA	AD)	201		2ND IN AFC NORTH
	(3-5 HOME, 1-7 ROAD)			4TH IN AFC NORTH	10-5-1	· · · · · · · · · · · · · · · · · · ·				(WILD CARD QUALIFIER)
	(3-5 HOME, 1-7 ROAD)		0	4TH IN AFC NORTH		HE	AD C	OACH:	MARVIN I	(WILD CARD QUALIFIER) LEWIS
4-12-0 DATE	(3-5 HOME, 1-7 ROAD) HEAD (OPPONENT W-L	2010 COACH: I	MARVIN L	4TH IN AFC NORTH	DATE	HE OPPONENT	AD C	SCORE	MARVIN I	(WILD CARD QUALIFIER)
4-12-0 DATE Sept. 12	(3-5 HOME, 1-7 ROAD) HEAD (OPPONENT W-L at New England PatriotsL	2010 COACH: I SCORE 24-38	MARVIN L ATT. 68,756	4TH IN AFC NORTH EWIS STADIUM/NOTES Gillette Stadium	DATE Sept. 7 Sept. 14	OPPONENT at Baltimore RavensATLANTA FALCONS	W-L W	SCORE 23-16 24-10	MARVIN I ATT. 70,925 58,574	(WILD CARD QUALIFIER) EWIS STADIUM/NOTES M&T Bank Stadium Paul Brown Stadium
4-12-0 DATE Sept. 12 Sept. 19	(3-5 HOME, 1-7 ROAD) HEAD (OPPONENT W-L at New England PatriotsL BALTIMORE RAVENSL	201(COACH: 1 SCORE 24-38 15-10	MARVIN L ATT. 68,756 64,071	4TH IN AFC NORTH EWIS STADIUM/NOTES Gillette Stadium Paul Brown Stadium	DATE Sept. 7 Sept. 14 Sept. 21	OPPONENT at Baltimore Ravens ATLANTA FALCONS. TENNESSEE TITANS	W-L W	SOACH: SCORE 23-16	MARVIN I ATT. 70,925 58,574	(WILD CARD QUALIFIER) EWIS STADIUM/NOTES M&T Bank Stadium
4-12-0 DATE Sept. 12 Sept. 19	(3-5 HOME, 1-7 ROAD) HEAD (OPPONENT W-L at New England PatriotsL	2010 COACH: 1 SCORE 24-38 15-10 20-7	MARVIN L ATT. 68,756	4TH IN AFC NORTH EWIS STADIUM/NOTES Gillette Stadium	DATE Sept. 7 Sept. 14 Sept. 21	HE OPPONENT at Baltimore Ravens ATLANTA FALCONS TENNESSEE TITANS — BYE —	W-L W W	COACH: SCORE 23-16 24-10 33-7	MARVIN I ATT. 70,925 58,574	(WILD CARD QUALIFIER) EWIS STADIUM/NOTES M&T Bank Stadium Paul Brown Stadium Paul Brown Stadium
4-12-0 DATE Sept. 12 Sept. 19 Sept. 26 Oct. 3 Oct. 10	(3-5 HOME, 1-7 ROAD) HEAD (OPPONENT W-L at New England Patriots L BALTIMORE RAVENS W at Carolina Panthers W at Cleveland Browns L TAMPA BAY BUCCANEERS LL	2010 COACH: SCORE 24-38 15-10 20-7 20-23	MARVIN L ATT. 68,756 64,071 72,887 66,731	4TH IN AFC NORTH EWIS STADIUM/NOTES Gillette Stadium Paul Brown Stadium Bank of America Stadium	DATE Sept. 7 Sept. 14 Sept. 21 Sept. 28 Oct. 5 Oct. 12	OPPONENT at Baltimore Ravens ATLANTA FALCONS TENNESSEE TITANS BYE at New England Patriots CAROLINA PANTHERS	W-L W W W	SCORE 23-16 24-10 33-7 17-43 *37-37	MARVIN I ATT. 70,925 58,574 56,743 68,756 57,053	(WILD CARD QUALIFIER) EWIS STADIUM/NOTES M&T Bank Stadium Paul Brown Stadium Paul Brown Stadium Gillette Stadium/Sunday night Paul Brown Stadium/*OT
4-12-0 DATE Sept. 12 Sept. 19 Sept. 26 Oct. 3 Oct. 10 Oct. 17	(3-5 HOME, 1-7 ROAD) HEAD (OPPONENT W-L at New England Patriots L BALTIMORE RAVENS W at Carolina Panthers W at Cleveland Browns L TAMPA BAY BUCCANEERS L BYE BYE CANEERS L BYE BYE CANEERS L	2010 SCORE: 24-38 15-10 20-7 20-23 21-24	MARVIN L ATT. 68,756 64,071 72,887 66,731 63,888	4TH IN AFC NORTH EWIS STADIUM/NOTES Gillette Stadium Paul Brown Stadium Bank of America Stadium Cleveland Browns Stadium Paul Brown Stadium	DATE Sept. 7 Sept. 14 Sept. 21 Sept. 28 Oct. 5 Oct. 12 Oct. 19	OPPONENT at Baltimore Ravens ATLANTA FALCONS. TENNESSEE TITANS — BYE — at New England Patriots CAROLINA PANTHERS at Indianapolis Colts	W-L WWW	SCOACH: SCORE 23-16 24-10 33-7 17-43 *37-37 0-27	MARVIN I ATT. 70,925 58,574 56,743 68,756 57,053 66,539	(WILD CARD QUALIFIER) EWIS STADIUM/NOTES M&T Bank Stadium Paul Brown Stadium Paul Brown Stadium Gillette Stadium/Sunday night Paul Brown Stadium/*OT Lucas Oil Stadium
4-12-0 DATE Sept. 12 Sept. 19 Sept. 26 Oct. 3 Oct. 10 Oct. 17	(3-5 HOME, 1-7 ROAD) HEAD (OPPONENT W-L at New England Patriots. L BALTIMORE RAVENS. W at Carolina Panthers. W at Cleveland Browns. L TAMPA BAY BUCCANEERS. L —BYE — at Atlanta Falcons. L	2010 SCORE 24-38 15-10 20-7 20-23 21-24 32-39	MARVIN L ATT. 68,756 64,071 72,887 66,731 63,888 67,665	4TH IN AFC NORTH EWIS STADIUM/NOTES Gillette Stadium Paul Brown Stadium Bank of America Stadium Cleveland Browns Stadium Paul Brown Stadium Georgia Dome	DATE Sept. 7 Sept. 14 Sept. 21 Sept. 28 Oct. 5 Oct. 12 Oct. 19 Oct. 26	HE OPPONENT at Baltimore Ravens ATLANTA FALCONS. TENNESSEE TITANS — BYE — at New England Patriots CAROLINA PANTHERS at Indianapolis Colts BALTIMORE RAVENS	W-L WWWW	SCOACH: SCORE 23-16 24-10 33-7 17-43 *37-37 0-27 27-24	MARVIN I 70,925 58,574 56,743 68,756 57,053 66,539 55,711	(WILD CARD QUALIFIER) EWIS STADIUM/NOTES M&T Bank Stadium Paul Brown Stadium Paul Brown Stadium Gillette Stadium/Sunday night Paul Brown Stadium/*OT Lucas Oil Stadium Paul Brown Stadium
4-12-0 DATE Sept. 12 Sept. 19 Sept. 26 Oct. 3 Oct. 17 Oct. 24 Oct. 31 Nov. 8	(3-5 HOME, 1-7 ROAD) HEAD (OPPONENT W-L at New England Patriots L BALTIMORE RAVENS W at Carolina Panthers W at Cleveland Browns L TAMPA BAY BUCCANEERS L — BYE — at Atlanta Falcons L MIAMI DOLPHINS L PITTSBURGH STEELERS L	2010 SCORE: 24-38 15-10 20-7 20-23 21-24 32-39 14-22 21-27	MARVIN L 68,756 64,071 72,887 66,731 63,888 67,665 63,179 65,626	4TH IN AFC NORTH EWIS STADIUM/NOTES Gillette Stadium Paul Brown Stadium Bank of America Stadium Cleveland Browns Stadium Paul Brown Stadium Georgia Dome Paul Brown Stadium Paul Brown Stadium Paul Brown Stadium	DATE Sept. 7 Sept. 14 Sept. 21 Sept. 28 Oct. 5 Oct. 12 Oct. 19	OPPONENT at Baltimore Ravens ATLANTA FALCONS. TENNESSEE TITANS — BYE — at New England Patriots CAROLINA PANTHERS at Indianapolis Colts BALTIMORE RAVENS JACKSONVILLE JAGUARS CLEVELAND BROWNS	W-L W W L L L	23-16 24-10 33-7 17-43 *37-37 0-27 27-24 33-23 3-24	MARVIN I ATT. 70,925 58,574 56,743 68,756 57,053 66,539 55,711 60,057 65,871	(WILD CARD QUALIFIER) EWIS STADIUM/NOTES M&T Bank Stadium Paul Brown Stadium Paul Brown Stadium Gillette Stadium/Sunday night Paul Brown Stadium Paul Brown Stadium Paul Brown Stadium Paul Brown Stadium Paul Brown Stadium Paul Brown Stadium
4-12-0 DATE Sept. 12 Sept. 19 Sept. 30 Oct. 10 Oct. 17 Oct. 23 Nov. 8 Nov. 14	(3-5 HOME, 1-7 ROAD) HEAD (OPPONENT W-L at New England Patriots. L BALTIMORE RAVENS. W at Carolina Panthers. W at Cleveland Browns. L TAMPA BAY BUCCANEERS. L —BYE — at Atlanta Falcons L MIAMI DOLPHINS. L PITTSBURGH STEELERS. L at Indianapolis Colts. L	201 SCORE: 24-38 15-10 20-7 20-23 21-24 32-39 14-22 21-27 17-23	MARVIN L 68,756 64,071 72,887 66,731 63,888 67,665 63,179 65,626 67,404	4TH IN AFC NORTH EWIS STADIUM/NOTES Gillette Stadium Paul Brown Stadium Cleveland Browns Stadium Cleveland Brown Stadium Georgia Dome Paul Brown Stadium Paul Brown Stadium Lucas Oil Stadium	DATE Sept. 7 Sept. 14 Sept. 21 Sept. 28 Oct. 5 Oct. 12 Oct. 19 Oct. 26 Nov. 2 Nov. 6 Nov. 16	HE OPPONENT at Baltimore Ravens ATLANTA FALCONS. TENNESSEE TITANS. —— BYE —— at New England Patriots. CAROLINA PANTHERS at Indianapolis Colts BALTIMORE RAVENS. JACKSONVILLE JAGUARS CLEVELAND BROWNS. at New Orleans Saints.	W-L W W L L L W L	23-16 24-10 33-7 17-43 *37-37 0-27 27-24 33-23 3-24 27-10	MARVIN I 70,925 58,574 56,743 68,756 57,053 66,539 55,711 60,057 65,871 73,073	(WILD CARD QUALIFIER) EWIS STADIUM/NOTES M&T Bank Stadium Paul Brown Stadium Paul Brown Stadium Gillette Stadium/Sunday night Paul Brown Stadium/*OT Lucas Oil Stadium Paul Brown Stadium Paul Brown Stadium Paul Brown Stadium Paul Brown Stadium Paul Brown Stadium Paul Brown Stadium Paul Brown Stadium Paul Brown Stadium Paul Brown Stadium Paul Brown Stadium
Q-12-0 DATE Sept. 12 Sept. 19 Sept. 26 Oct. 3 Oct. 17 Oct. 24 Oct. 31 Nov. 8 Nov. 14 Nov. 21	(3-5 HOME, 1-7 ROAD) HEAD (OPPONENT W-L at New England Patriots. L BALTIMORE RAVENS. W at Carolina Panthers. W at Cleveland Browns. L TAMPA BAY BUCCANEERS. L BYE — at Atlanta Falcons. L MIAMI DOLPHINS. L PITTSBURGH STEELERS. L at Indianapolis Colts. L BUFFALO BILLS. L	2011 COACH: SCORE 24-38 15-10 20-7 20-23 21-24 32-39 14-22 21-27 17-23 31-49	MARVIN L 68,756 64,071 72,887 66,731 63,888 67,665 63,179 65,626 67,404 55,654	4TH IN AFC NORTH EWIS STADIUM/NOTES Gillette Stadium Paul Brown Stadium Cleveland Browns Stadium Cleveland Browns Stadium Paul Brown Stadium Georgia Dome Paul Brown Stadium Paul Brown Stadium/Monday night Lucas Oil Stadium Paul Brown Stadium Paul Brown Stadium	Sept. 7 Sept. 14 Sept. 21 Sept. 28 Oct. 5 Oct. 12 Oct. 19 Oct. 26 Nov. 2 Nov. 6 Nov. 16 Nov. 23	HE OPPONENT at Baltimore Ravens ATLANTA FALCONS TENNESSEE TITANS BYE at New England Patriots CAROLINA PANTHERS at Indianapolis Colts BALTIMORE RAVENS JACKSONVILLE JAGUARS CLEVELAND BROWNS at New Orleans Saints at Houston Texans	W-L W W L T L W W	COACH: SCORE 24-10 33-7 17-43 *37-37 0-27 27-24 33-23 3-24 27-10 22-13	MARVIN I ATT. 70,925 58,574 56,743 68,756 57,053 66,539 55,711 60,057 65,871 73,073 71,777	(WILD CARD QUALIFIER) EWIS STADIUM/NOTES M&T Bank Stadium Paul Brown Stadium Paul Brown Stadium Gillette Stadium/Sunday night Paul Brown Stadium/*OT Lucas Oil Stadium Paul Brown Stadium
DATE Sept. 12 Sept. 19 Sept. 26 Oct. 3 Oct. 10 Oct. 17 Oct. 24 Oct. 31 Nov. 14 Nov. 21 Nov. 25 Dec. 5	(3-5 HOME, 1-7 ROAD) HEAD (OPPONENT W-L at New England Patriots. L BALTIMORE RAVENS. W at Carolina Panthers. W at Carolina Panthers. L TAMPA BAY BUCCANEERS. L ABYE — at Atlanta Falcons. L MIAMI DOLPHINS. L PITTSBURGH STEELERS L at Indianapolis Colts. L BUFFALO BILLS. L at N.Y. Jets. L NEW ORLEANS SAINTS. L	2011 COACH: SCORE 24-38 15-10 20-7 20-23 21-24 32-39 14-22 21-27 17-23 31-49 10-26 30-34	MARVIN L 68,756 64,071 72,887 66,731 63,888 67,665 63,179 65,626 67,404 55,654 78,903 59,963	ATH IN AFC NORTH EWIS STADIUM/NOTES Gillette Stadium Paul Brown Stadium Cleveland Browns Stadium Cleveland Browns Stadium Paul Brown Stadium Georgia Dome Paul Brown Stadium Paul Brown Stadium Paul Brown Stadium Paul Brown Stadium Paul Brown Stadium Paul Brown Stadium Paul Brown Stadium Paul Brown Stadium Paul Brown Stadium Paul Brown Stadium Paul Brown Stadium	DATE Sept. 7 Sept. 14 Sept. 21 Sept. 28 Oct. 5 Oct. 12 Oct. 19 Oct. 26 Nov. 2 Nov. 6 Nov. 16	HE OPPONENT at Baltimore Ravens ATLANTA FALCONS. TENNESSEE TITANS. —— BYE —— at New England Patriots. CAROLINA PANTHERS at Indianapolis Colts BALTIMORE RAVENS. JACKSONVILLE JAGUARS. CLEVELAND BROWNS at New Orleans Saints. at Houston Texans. at Tampa Bay Buccaneers. PITTSBURGH STEELERS.	W-L W-L W W W L T W W W W W W	23-16 24-10 33-7 17-43 *37-37 0-27 27-24 33-23 3-24 27-10 22-13 14-13	MARVIN I 70,925 58,574 56,743 68,756 57,053 66,539 55,711 60,057 65,871 73,073	(WILD CARD QUALIFIER) EWIS STADIUM/NOTES M&T Bank Stadium Paul Brown Stadium Paul Brown Stadium Gillette Stadium/Sunday night Paul Brown Stadium/*OT Lucas Oil Stadium Paul Brown Stadium Paul Brown Stadium Paul Brown Stadium Paul Brown Stadium Paul Brown Stadium Paul Brown Stadium Paul Brown Stadium Paul Brown Stadium Paul Brown Stadium Paul Brown Stadium
4-12-0 DATE Sept. 12 Sept. 19 Sept. 26 Oct. 3 Oct. 10 Oct. 24 Oct. 31 Nov. 8 Nov. 14 Nov. 21 Nov. 25 Dec. 5 Dec. 12	(3-5 HOME, 1-7 ROAD) HEAD (OPPONENT W-L at New England Patriots. L BALTIMORE RAVENS. W at Carolina Panthers. W at Cleveland Browns. L TAMPA BAY BUCCANEERS. L BYE — at Atlanta Falcons. L MIAMI DOLPHINS. L PITTSBURGH STEELERS. L at Indianapolis Colts. L BUFFALO BILLS. L at NY, Jets. L NEW ORLEANS SAINTS. L at Pittsburgh Steelers. L at Pittsburgh Steelers. L	2010 SCORE: 24-38 15-10 20-7 20-23 21-24 32-39 14-22 21-27 17-23 31-49 10-26 30-34 7-23	MARVIN L 68,756 64,071 72,887 66,731 63,888 67,665 63,179 67,404 55,654 78,903 57,501	ATH IN AFC NORTH EWIS STADIUM/NOTES Gillette Stadium Paul Brown Stadium Bank of America Stadium Cleveland Browns Stadium Paul Brown Stadium Georgia Dome Paul Brown Stadium/Monday night Lucas Oil Stadium Paul Brown Stadium Paul Brown Stadium Paul Brown Stadium Paul Brown Stadium Paul Brown Stadium New Meadowlands/Thursday night Paul Brown Stadium Heinz Field	DATE Sept. 7 Sept. 14 Sept. 21 Sept. 28 Oct. 5 Oct. 12 Oct. 19 Oct. 26 Nov. 2 Nov. 6 Nov. 16 Nov. 23 Nov. 30 Dec. 7 Dec. 14	HE OPPONENT at Baltimore Ravens ATLANTA FALCONS TENNESSEE TITANS —BYE— at New England Patriots CAROLINA PANTHERS at Indianapolis Colts BALTIMORE RAVENS JACKSONVILLE JAGUARS CLEVELAND BROWNS at New Orleans Saints at Houston Texans. at Tampa Bay Buccaneers PITTSBURGH STEELERS at Cleveland Browns at Cleveland Browns	W-L W-L W W W W W W W W W W W	20ACH: SCORE 23-16 24-10 33-7 17-43 *37-37 0-27 27-24 33-23 3-24 27-10 22-13 14-13 21-42 30-0	MARVIN L 70,925 58,574 56,743 68,756 57,053 66,539 55,711 60,057 65,871 73,073 71,777 56,340 67,431	(WILD CARD QUALIFIER) EWIS STADIUM/NOTES M&T Bank Stadium Paul Brown Stadium Paul Brown Stadium Gillette Stadium/Sunday night Paul Brown Stadium/*OT Lucas Oil Stadium Paul Brown Stadium Paul Brown Stadium Paul Brown Stadium Paul Brown Stadium Paul Brown Stadium Paul Brown Stadium Paul Brown Stadium Paul Brown Stadium Paul Brown Stadium Paul Brown Stadium Paul Brown Stadium Raymond James Stadium Paul Brown Stadium FirstEnergy Stadium
4-12-0 DATE Sept. 12 Sept. 19 Sept. 26 Oct. 30 Oct. 10 Oct. 17 Oct. 24 Oct. 31 Nov. 8 Nov. 14 Nov. 25 Dec. 5 Dec. 12 Dec. 19	(3-5 HOME, 1-7 ROAD) HEAD (OPPONENT W-L at New England Patriots L BALTIMORE RAVENS W at Carolina Panthers W at Cleveland Browns L TAMPA BAY BUCCANEERS L — BYE — at Atlanta Falcons L MIAMI DOLPHINS L PITTSBURGH STEELERS L at Indianapolis Colts. L BUFFALO BILLS L at N.Y Jets L NEW ORLEANS SAINTS L AT PIttsburgh Steelers L CLEVELAND BROWNS W-L	2010 SCORE: 24-38 15-10 20-7 20-23 21-24 32-39 14-22 21-27 17-23 31-49 10-26 30-34 7-23 19-17	MARVIN L 68,756 64,071 72,887 66,731 63,888 67,665 63,179 65,626 67,404 55,654 78,903 59,963 57,501 56,342	ATH IN AFC NORTH EWIS STADIUM/NOTES Gillette Stadium Paul Brown Stadium Bank of America Stadium Cleveland Browns Stadium Paul Brown Stadium Georgia Dome Paul Brown Stadium Paul Brown Stadium Paul Brown Stadium Paul Brown Stadium Paul Brown Stadium Heans Dis Stadium Paul Brown Stadium New Meadowlands/Thursday night Paul Brown Stadium Heinz Field Paul Brown Stadium Heinz Field Paul Brown Stadium	DATE Sept. 7 Sept. 14 Sept. 21 Sept. 28 Oct. 5 Oct. 12 Oct. 19 Oct. 26 Nov. 6 Nov. 16 Nov. 23 Nov. 30 Dec. 7 Dec. 14 Dec. 22	HE OPPONENT at Baltimore Ravens ATLANTA FALCONS TENNESSEE TITANS BYE at New England Patriots CAROLINA PANTHERS at Indianapolis Colts BALTIMORE RAVENS JACKSONVILLE JAGUARS CLEVELAND BROWNS at New Orleans Saints at Tampa Bay Buccaneers PITTSBURGH STEELERS at Cleveland Browns DENVER BRONCOS DENVER BRONCOS	W-L W-L W W W W W W W W W W W W W	SOACH: SCORE 23-16 24-10 33-7 17-43 *37-37 0-27 27-24 33-23 3-24 27-10 22-13 14-13 21-42 30-0 37-28	MARVIN I ATT. 70,925 58,574 56,743 68,756 57,053 66,539 55,711 60,057 65,871 73,073 71,777 56,340 65,512 67,431 66,107	(WILD CARD QUALIFIER) EWIS STADIUM/NOTES M&T Bank Stadium Paul Brown Stadium Paul Brown Stadium Gillette Stadium/Sunday night Paul Brown Stadium/*OT Lucas Oil Stadium Paul Brown Stadium Paul Brown Stadium Paul Brown Stadium/Thursday night Mercedes-Benz Superdome NRG Stadium Raymond James Stadium Paul Brown Stadium Paul Brown Stadium Paul Brown Stadium Paul Brown Stadium Paul Brown Stadium Paul Brown Stadium Paul Brown Stadium
4-12-0 DATE Sept. 12 Sept. 19 Sept. 26 Oct. 3 Oct. 10 Oct. 24 Oct. 31 Nov. 8 Nov. 14 Nov. 21 Nov. 25 Dec. 5 Dec. 12	(3-5 HOME, 1-7 ROAD) HEAD (OPPONENT W-L at New England Patriots. L BALTIMORE RAVENS. W at Carolina Panthers. W at Cleveland Browns. L TAMPA BAY BUCCANEERS. L BYE — at Atlanta Falcons. L MIAMI DOLPHINS. L PITTSBURGH STEELERS. L at Indianapolis Colts. L BUFFALO BILLS. L at NY, Jets. L NEW ORLEANS SAINTS. L at Pittsburgh Steelers. L at Pittsburgh Steelers. L	2010 SCORE: 24-38 15-10 20-7 20-23 21-24 32-39 14-22 21-27 17-23 31-49 10-26 30-34 7-23	MARVIN L 68,756 64,071 72,887 66,731 63,888 67,665 63,179 67,404 55,654 78,903 57,501	ATH IN AFC NORTH EWIS STADIUM/NOTES Gillette Stadium Paul Brown Stadium Bank of America Stadium Cleveland Browns Stadium Paul Brown Stadium Georgia Dome Paul Brown Stadium/Monday night Lucas Oil Stadium Paul Brown Stadium Paul Brown Stadium Paul Brown Stadium Paul Brown Stadium Paul Brown Stadium New Meadowlands/Thursday night Paul Brown Stadium Heinz Field	DATE Sept. 7 Sept. 14 Sept. 21 Sept. 28 Oct. 5 Oct. 12 Oct. 12 Oct. 26 Nov. 2 Nov. 6 Nov. 16 Nov. 23 Nov. 30 Dec. 7 Dec. 14 Dec. 22 Dec. 28	HE OPPONENT at Baltimore Ravens ATLANTA FALCONS. TENNESSEE TITANS — BYE — at New England Patriots CAROLINA PANTHERS at Indianapolis Colts BALTIMORE RAVENS JACKSONVILLE JAGUARS CLEVELAND BROWNS at New Orleans Saints at Houston Texans. at Tampa Bay Buccaneers PITTSBURGH STEELERS at Cleveland Browns DENVER BRONCOS. at Pittsburgh Steelers	W-L W W W W W W W W W W W W W W W W W W	SOACH: SCORE 23-16 24-10 33-7 17-43 *37-37 0-27 27-24 33-23 3-24 27-10 22-13 14-13 21-42 30-0 37-28 17-27	MARVIN I ATT. 70,925 58,574 56,743 68,756 57,053 66,539 55,711 60,057 65,871 73,073 71,777 56,340 65,512 67,431 66,107 64,697	(WILD CARD QUALIFIER) EWIS STADIUM/NOTES M&T Bank Stadium Paul Brown Stadium Paul Brown Stadium Gilletle Stadium/Sunday night Paul Brown Stadium/OT Lucas Oil Stadium Paul Brown Stadium Paul Brown Stadium Paul Brown Stadium Paul Brown Stadium Paul Brown Stadium Paul Brown Stadium Raymond Stadium Raymond Stadium Paul Brown Stadium Paul Brown Stadium Paul Brown Stadium Paul Brown Stadium Paul Brown Stadium Paul Brown Stadium Paul Brown Stadium Paul Brown Stadium Paul Brown Stadium Paul Brown Stadium Paul Brown Stadium Paul Brown Stadium Paul Brown Stadium Paul Brown Stadium Paul Brown Stadium/Ronday night Heinz Field/Sunday night (flexed from 1)
4-12-0 DATE Sept. 12 Sept. 19 Sept. 26 Oct. 3 Oct. 10 Oct. 24 Oct. 31 Nov. 21 Nov. 21 Nov. 25 Dec. 12 Dec. 19 Dec. 26 Jan. 2	(3-5 HOME, 1-7 ROAD) HEAD (OPPONENT W-L at New England Patriots. L BALTIMORE RAVENS. W at Carolina Panthers. W at Carolina Panthers. L TAMPA BAY BUCCANEERS. L BYE— at Atlanta Falcons. L MIAMI DOLPHINS. L PITTSBURGH STEELERS L at Indianapolis Colts. L BUFFALO BILLS L at N.Y. Jets. L NEW ORLEANS SAINTS. L at Pittsburgh Steelers. L CLEVELAND BROWNS. W SAN DIEGO CHARGERS. W	2010 SCOACH: I SCORE 24-38 15-10 20-7 20-23 21-24 32-39 14-22 21-27 17-23 31-49 10-26 30-34 7-23 19-17 34-20 7-13	MARVIN L ATT. 68,756 64,071 72,887 66,731 63,888 67,665 63,179 65,626 67,404 55,654 78,903 57,501 56,342 56,342 71,088	ATH IN AFC NORTH EWIS STADIUM/NOTES Gillette Stadium Paul Brown Stadium Bank of America Stadium Cleveland Browns Stadium Paul Brown Stadium Paul Brown Stadium Georgia Dome Paul Brown Stadium/Monday night Lucas Oil Stadium Paul Brown Stadium Heinz Field Paul Brown Stadium Heinz Field Paul Brown Stadium Paul Brown Stadium Paul Brown Stadium Paul Brown Stadium Paul Brown Stadium Paul Brown Stadium Paul Brown Stadium Paul Brown Stadium Paul Brown Stadium Paul Brown Stadium	DATE Sept. 7 Sept. 14 Sept. 21 Sept. 28 Oct. 5 Oct. 12 Oct. 12 Oct. 26 Nov. 2 Nov. 6 Nov. 16 Nov. 23 Nov. 30 Dec. 7 Dec. 14 Dec. 22 Dec. 28	HE OPPONENT at Baltimore Ravens ATLANTA FALCONS. TENNESSEE TITANS. —— BYE —— at New England Patriots. CAROLINA PANTHERS at Indianapolis Colts BALTIMORE RAVENS. JACKSONVILLE JAGUARS. CLEVELAND BROWNS at New Orleans Saints. at Houston Texans. at Tampa Bay Buccaneers. PITTSBURGH STEELERS. at Cleveland Browns. DENVER BRONCOS. at Pittsburgh Steelers. R-SEASON TOTALS	W-L W W W W W W W W W W W W W W W W W W	SOACH: SCORE 23-16 24-10 33-7 17-43 *37-37 0-27 27-24 33-23 3-24 27-10 22-13 14-13 21-42 30-0 37-28	MARVIN I ATT. 70,925 58,574 56,743 68,756 57,053 66,539 55,711 60,057 65,871 73,073 71,777 56,340 65,512 67,431 66,107 64,697	(WILD CARD QUALIFIER) EWIS STADIUM/NOTES M&T Bank Stadium Paul Brown Stadium Paul Brown Stadium Paul Brown Stadium Gillette Stadium/'OT Lucas Oil Stadium Paul Brown Stadium Paul Brown Stadium Paul Brown Stadium Paul Brown Stadium Paul Brown Stadium Paul Brown Stadium Paul Brown Stadium Paul Brown Stadium Faul Brown Stadium Raymond James Stadium Paul Brown Stadium
4-12-0 DATE Sept. 12 Sept. 19 Sept. 26 Oct. 3 Oct. 10 Oct. 24 Oct. 31 Nov. 21 Nov. 21 Nov. 25 Dec. 12 Dec. 19 Dec. 26 Jan. 2	(3-5 HOME, 1-7 ROAD) HEAD (OPPONENT W-L at New England Patriots. L BALTIMORE RAVENS. W at Carolina Panthers W at Cleveland Browns. L TAMPA BAY BUCCANEERS. L BYE— at Atlanta Falcons L MIAMI DOLPHINS. L PITTSBURGH STEELERS L at Indianapolis Colts. L BUFFALO BILLS L at N.Y. Jets L NEW ORLEANS SAINTS. L NEW ORLEANS SAINTS. L AT PITSBURGH STEELERS L AT HISTORY SAINTS. L LEVELAND BROWNS. W SAN DIEGO CHARGERS W at Baltimore Ravens. L	2010 SCOACH: 1 SCORE 24-38 15-10 20-7 20-23 21-24 32-39 14-22 21-27 17-23 31-49 10-26 30-34 7-23 19-17 34-20 7-13	MARVIN L ATT. 68,756 64,071 72,887 66,731 63,888 67,665 63,179 65,626 67,404 55,654 78,903 57,501 56,342 54,194 71,088	ATH IN AFC NORTH EWIS STADIUM/NOTES Gillette Stadium Paul Brown Stadium Cleveland Browns Stadium Cleveland Browns Stadium Paul Brown Stadium Georgia Dome Paul Brown Stadium Paul Brown Stadium Paul Brown Stadium Paul Brown Stadium Paul Brown Stadium Paul Brown Stadium Paul Brown Stadium Paul Brown Stadium Paul Brown Stadium Paul Brown Stadium Heinz Field Paul Brown Stadium Paul Brown Stadium Paul Brown Stadium Paul Brown Stadium Paul Brown Stadium Paul Brown Stadium Paul Brown Stadium Paul Brown Stadium Paul Brown Stadium Paul Brown Stadium	DATE Sept. 7 Sept. 14 Sept. 21 Sept. 28 Oct. 5 Oct. 12 Oct. 12 Oct. 26 Nov. 2 Nov. 6 Nov. 16 Nov. 23 Nov. 30 Dec. 7 Dec. 14 Dec. 22 Dec. 28	HE OPPONENT at Baltimore Ravens ATLANTA FALCONS. TENNESSEE TITANS —BYE— at New England Patriots CAROLINA PANTHERS at Indianapolis Colts BALTIMORE RAVENS. JACKSONVILLE JAGUARS CLEVELAND BROWNS at New Orleans Saints at Houston Texans. at Tampa Bay Buccaneers. PITTSBURGH STEELERS. at Cleveland Browns DENVER BRONCOS. at Pittsburgh Steelers R-SEASON TOTALS	W-L	20ACH: SCORE 23-16 24-10 33-7 17-43 *37-37 0-27 27-24 33-23 3-24 27-10 22-13 14-13 21-42 30-0 37-28 17-27 365-344 WILD CARE	MARVIN I ATT. 70,925 58,574 56,743 68,756 57,053 66,597 55,711 60,057 65,871 71,777 56,340 65,512 67,431 66,107 64,697 DPLAYOF 63,385	(WILD CARD QUALIFIER) EWIS STADIUM/NOTES M&T Bank Stadium Paul Brown Stadium Paul Brown Stadium Paul Brown Stadium/*OT Lucas Oil Stadium Paul Brown Stadium Paul Brown Stadium Paul Brown Stadium Paul Brown Stadium Paul Brown Stadium Paul Brown Stadium Paul Brown Stadium Paul Brown Stadium Paul Brown Stadium Faul Brown Stadium Raymond James Stadium Paul Brown Stadium
4-12-0 DATE Sept. 12 Sept. 19 Sept. 26 Oct. 3 Oct. 10 Oct. 24 Oct. 31 Nov. 24 Nov. 21 Nov. 25 Dec. 12 Dec. 19 Dec. 26 Jan. 2 REGULA	(3-5 HOME, 1-7 ROAD) HEAD (OPPONENT W-L at New England Patriots. L BALTIMORE RAVENS. W at Carolina Panthers W at Cleveland Browns. L TAMPA BAY BUCCANEERS. L BYE— at Atlanta Falcons L MIAMI DOLPHINS. L PITTSBURGH STEELERS L at Indianapolis Colts. L BUFFALO BILLS L at N.Y. Jets L NEW ORLEANS SAINTS. L NEW ORLEANS SAINTS. L AT PITSBURGH STEELERS L AT HISTORY SAINTS. L LEVELAND BROWNS. W SAN DIEGO CHARGERS W at Baltimore Ravens. L	2010 SCOACH: 1 SCORE 24-38 15-10 20-7 20-23 21-24 32-39 14-22 21-27 17-23 31-49 10-26 30-34 7-23 19-17 34-20 7-13	MARVIN L ATT. 68,756 64,071 72,887 66,731 63,888 67,665 63,179 65,626 67,404 55,654 78,903 57,501 56,342 54,194 71,088	ATH IN AFC NORTH EWIS STADIUM/NOTES Gillette Stadium Paul Brown Stadium Bank of America Stadium Cleveland Browns Stadium Paul Brown Stadium Georgia Dome Paul Brown Stadium Paul Brown Stadium/Monday night Lucas Oil Stadium Paul Brown Stadium Paul Brown Stadium New Meadowlands/Thursday night Paul Brown Stadium Heinz Field Paul Brown Stadium Regular-season home att.: 482,917	DATE Sept. 7 Sept. 14 Sept. 21 Sept. 28 Oct. 5 Oct. 12 Oct. 19 Oct. 26 Nov. 2 Nov. 6 Nov. 16 Nov. 23 Nov. 30 Dec. 7 Dec. 14 Dec. 22 Dec. 28 REGULA	HE OPPONENT at Baltimore Ravens ATLANTA FALCONS TENNESSEE TITANS — BYE— at New England Patriots CAROLINA PANTHERS at Indianapolis Colts BALTIMORE RAVENS JACKSONVILLE JAGUARS CLEVELAND BROWNS at New Orleans Saints at Houston Texans at Tampa Bay Buccaneers PITTSBURGH STEELERS. at Cleveland Browns DENVER BRONCOS at Pittsburgh Steelers R-SEASON TOTALS	W-L	20ACH: SCORE 23-16 24-10 33-7 17-43 *37-37 0-27 27-24 33-23 3-24 27-10 22-13 14-13 21-42 30-0 37-28 17-27 365-344 WILD CARE	MARVIN I ATT. 70,925 58,574 56,743 68,756 57,053 66,597 55,711 60,057 65,871 71,777 56,340 65,512 67,431 66,107 64,697 DPLAYOF 63,385	(WILD CARD QUALIFIER) STADIUM/NOTES M&T Bank Stadium Paul Brown Stadium Paul Brown Stadium Gillette Stadium/Sunday night Paul Brown Stadium/"OT Lucas Oil Stadium Paul Brown Stadium Paul Brown Stadium Paul Brown Stadium Paul Brown Stadium Paul Brown Stadium/Thursday night Mercedes-Benz Superdome NRG Stadium Raymond James Stadium Paul Brown Stadium FirstEnergy Stadium Paul Brown Stadium Paul Brown Stadium Paul Brown Stadium Paul Brown Stadium Paul Brown Stadium Paul Brown Stadium Paul Brown Stadium Paul Brown Stadium Paul Brown Stadium/Nonday night Heinz Field/Sunday night (flexed from 1) Regular-season home att.: 485,628
4-12-0 DATE Sept. 12 Sept. 19 Sept. 26 Oct. 3 Oct. 10 Oct. 24 Oct. 31 Nov. 24 Nov. 21 Nov. 25 Dec. 12 Dec. 19 Dec. 26 Jan. 2 REGULA	(3-5 HOME, 1-7 ROAD) HEAD (OPPONENT W-L at New England Patriots L BALTIMORE RAVENS. W at Carolina Panthers W at Cleveland Browns L TAMPA BAY BUCCANEERS. L — BYE — at Atlanta Falcons L MIAMI DOLPHINS L PITTSBURGH STEELERS L at Indianapolis Colts. L BUFFALO BILLS. L at NY. Jets L at Pittsburgh Steelers L at Pittsburgh Steelers L CLEVELAND BROWNS W SAN DIEGO CHARGERS W at Baltimore Ravens L R-SEASON TOTALS 4-12-0	2010 SCORCH: 4-38 15-10 20-7 20-23 21-24 32-39 14-22 21-27 17-23 31-49 10-26 30-34 7-23 19-17 34-20 7-13 322-395 2011	MARVIN L 68,756 64,071 72,887 66,731 63,888 67,665 63,179 65,626 67,404 55,654 78,903 59,963 57,501 56,541 71,088	ATH IN AFC NORTH EWIS STADIUM/NOTES Gillette Stadium Paul Brown Stadium Bank of America Stadium Cleveland Browns Stadium Paul Brown Stadium Paul Brown Stadium Georgia Dome Paul Brown Stadium/Monday night Lucas Oil Stadium Paul Brown Stadium Paul Brown Stadium Heinz Field Paul Brown Stadium Heinz Field Paul Brown Stadium Regular-season home att.: 482,917 3RD IN AFC NORTH (WILD CARD QUALIFIER)	DATE Sept. 7 Sept. 14 Sept. 21 Sept. 28 Oct. 5 Oct. 12 Oct. 19 Oct. 26 Nov. 6 Nov. 16 Nov. 16 Nov. 30 Dec. 7 Dec. 14 Dec. 22 Dec. 28 REGULA Jan. 4	OPPONENT at Baltimore Ravens ATLANTA FALCONS. TENNESSEE TITANS — BYE — at New England Patriots CAROLINA PANTHERS at Indianapolis Colts BALTIMORE RAVENS JACKSONVILLE JAGUARS CLEVELAND BROWNS at New Orleans Saints at Houston Texans at Tampa Bay Buccaneers. PITTSBURGH STEELERS at Cleveland Browns DENVER BRONCOS at Pittsburgh Steelers R-SEASON TOTALS at Indianapolis Colts	W-L W W W W W W W W W W W W W W W W W W	SOACH: SCORE 23-16 24-10 33-7 17-43 *37-37 0-27 27-24 33-23 27-10 22-13 14-13 21-42 30-0 37-28 17-27 365-344 WILLD CARE 10-2R6	MARVIN L ATT. 70,925 58,574 56,743 68,756 57,053 66,539 55,711 60,057 65,871 73,073 71,777 76,340 65,512 67,431 66,107 64,697 D PLAYOP 63,385	(WILD CARD QUALIFIER) EWIS STADIUM/NOTES M&T Bank Stadium Paul Brown Stadium Paul Brown Stadium Gillette Stadium/Sunday night Paul Brown Stadium/OT Lucas Oil Stadium Paul Brown Stadium Paul Brown Stadium Paul Brown Stadium Paul Brown Stadium Paul Brown Stadium/Thursday night Mercedes-Benz Superdome NRG Stadium Raymond James Stadium Paul Brown Stadiu
4-12-0 DATE Sept. 12 Sept. 19 Sept. 26 Oct. 3 Oct. 10 Oct. 17 Oct. 24 Oct. 31 Nov. 8 Nov. 14 Nov. 25 Dec. 5 Dec. 12 Dec. 19 Dec. 26 Jan. 2 REGULA	(3-5 HOME, 1-7 ROAD) HEAD (OPPONENT W-L at New England Patriots L BALTIMORE RAVENS W at Carolina Panthers W at Cleveland Browns L TAMPA BAY BUCCANEERS L —BYE — at Atlanta Falcons L MIAMI DOLPHINS L PITTSBURGH STEELERS L at Indianapolis Colts L BUFFALO BILLS L at NY, Jets L AT NY, Jets L AT PITSBURGH STEELERS L AT NY Jets L AT NY Jets L AT PITSBURGH STEELERS L AT NY Jets L AT PITSBURGH STEELERS L AT NY Jets L AT NY Jets L AT PITSBURGH STEELERS L AT NY Jets L AT PITSBURGH STEELERS L AT HOLD GROWNS W SAN DIEGO CHARGERS W AT BAITIMORE AT PITSBURGH STEELERS L AT PITSBURGH STEELERS L AT PITSBURGH STEELERS L AT NY JETS L AT PITSBURGH STEELERS L AT NY JETS L AT PITSBURGH STEELERS L AT NY JETS L AT PITSBURGH STEELERS L AT NY JETS L AT PITSBURGH STEELERS L AT NY JETS L AT NY JETS L AT PITSBURGH STEELERS L AT NY JETS L AT	2010 COACH: SCORE 24-38 15-10 20-7 20-23 21-24 32-39 14-22 21-27 17-23 31-49 10-26 30-34 7-23 19-17 34-20 7-13 322-395 2017	MARVIN L ATT. 68,756 64,071 72,887 66,731 63,888 67,665 63,179 65,626 67,404 55,654 78,903 59,963 57,501 56,541 71,088	ATH IN AFC NORTH EWIS STADIUM/NOTES Gillette Stadium Paul Brown Stadium Bank of America Stadium Cleveland Browns Stadium Paul Brown Stadium Georgia Dome Paul Brown Stadium/Monday night Lucas Oil Stadium Paul Brown Stadium Paul Brown Stadium Paul Brown Stadium Paul Brown Stadium Paul Brown Stadium Regnum Stadium Regnum Stadium Regnum Stadium Paul Brown Stadium Regular-season home att.: 482,917 3RD IN AFC NORTH (WILD CARD QUALIFIER)	DATE Sept. 7 Sept. 14 Sept. 21 Sept. 28 Oct. 5 Oct. 12 Oct. 19 Oct. 26 Nov. 2 Nov. 6 Nov. 16 Nov. 23 Nov. 30 Dec. 7 Dec. 14 Dec. 22 Dec. 28 REGULA Jan. 4	OPPONENT at Baltimore Ravens ATLANTA FALCONS. TENNESSEE TITANS — BYE — at New England Patriots CAROLINA PANTHERS AT Indianapolis Colts BALTIMORE RAVENS JACKSONVILLE JAGUARS CLEVELAND BROWNS at New Orleans Saints at Houston Texans at Tampa Bay Buccaneers. PITTSBURGH STEELERS at Cleveland Browns. DENVER BRONCOS. at Pittsburgh Steelers R-SEASON TOTALS at Indianapolis Colts (6-2 HOME, 6-2 ROAL HE	W-L W W W W W W W W W W W W W W W W W W	SOACH: SCORE 23-16 24-10 33-7 17-43 *37-37 0-27 27-24 27-10 22-13 14-13 21-42 30-0 37-28 17-27 365-344 WILD CARL 10-26 2011	MARVIN L ATT. 70,925 58,574 56,743 68,756 57,053 66,539 55,711 60,057 65,871 73,073 71,777 56,340 65,512 67,431 66,107 64,697 D PLAYOF 63,385	(WILD CARD QUALIFIER) EWIS STADIUM/NOTES M&T Bank Stadium Paul Brown Stadium Paul Brown Stadium Paul Brown Stadium/*OT Lucas Oil Stadium Paul Brown Stadium Paul Brown Stadium Paul Brown Stadium Paul Brown Stadium Paul Brown Stadium Paul Brown Stadium Paul Brown Stadium Paul Brown Stadium Paul Brown Stadium Faul Brown Stadium Faul Brown Stadium Paul B
4-12-0 DATE Sept. 12 Sept. 19 Sept. 26 Oct. 3 Oct. 10 Oct. 24 Oct. 31 Nov. 21 Nov. 25 Dec. 5 Dec. 12 Dec. 19 Dec. 26 Jan. 2 REGULA 9-7-0 ((3-5 HOME, 1-7 ROAD) HEAD (OPPONENT W-L at New England Patriots. L BALTIMORE RAVENS. W at Carolina Panthers. W at Cleveland Browns. L TAMPA BAY BUCCANEERS. L —BYE — at Atlanta Falcons. L MIAMI DOLPHINS. L PITTSBURGH STEELERS. L at Indianapolis Colts. L BUFFALO BILLS. L at N.Y, Jets. L NEW ORLEANS SAINTS. L AT NITSBURGH STEELERS. L AT NY, Jets. L NEW ORLEANS SAINTS. L AT PITSBURGH STEELERS. L REW ORLEANS SAINTS. L AT PITSBURGH STEELERS. L AT PITSBURGH STEELERS. L AT NY, Jets. L REW ORLEANS SAINTS. L AT PITSBURGH STEELERS. L AT PITSBURGH STEELERS. L AT NY, JETS. L	2011 SCOACH: I SCORE 24-38 15-10 20-7 20-23 21-24 32-39 14-22 21-27 17-23 31-49 10-26 30-34 7-23 19-17 34-20 7-13 322-395 2011	MARVIN L 68,756 64,071 72,887 66,731 63,888 67,665 63,179 65,626 67,404 55,654 78,903 59,963 57,501 56,342 54,194 71,088	ATH IN AFC NORTH EWIS STADIUM/NOTES Gillette Stadium Paul Brown Stadium Bank of America Stadium Cleveland Browns Stadium Paul Brown Stadium Paul Brown Stadium Paul Brown Stadium Paul Brown Stadium/Monday night Lucas Oil Stadium Paul Brown Stadium Paul Brown Stadium Heinz Field Paul Brown Stadium Heinz Field Paul Brown Stadium Paul Brown Stadium Paul Brown Stadium Paul Brown Stadium Paul Brown Stadium Paul Brown Stadium Paul Brown Stadium Paul Brown Stadium Paul Brown Stadium Paul Brown Stadium Paul Brown Stadium Paul Brown Stadium Regular-season home att.: 482,917 3RD IN AFC NORTH (WILD CARD QUALIFIER) EWIS STADIUM/NOTES	DATE Sept. 7 Sept. 14 Sept. 21 Sept. 28 Oct. 5 Oct. 12 Oct. 12 Oct. 26 Nov. 2 Nov. 6 Nov. 16 Nov. 23 Nov. 30 Dec. 7 Dec. 14 Dec. 22 Dec. 28 REGULA Jan. 4 DATE	OPPONENT at Baltimore Ravens ATLANTA FALCONS. TENNESSEE TITANS. ————————————————————————————————————	W-L W W W W W W W W W W W W W W W W W W	SOACH: SCORE 23-16 24-10 33-7 17-43 *37-37 0-27 27-24 33-23 3-24 27-10 22-13 14-13 21-42 30-0 37-28 37-28 37-28 17-27 365-344 WILD CARC 10-26 2011 COACH: SCORE	MARVIN L ATT. 70,925 58,574 56,743 68,756 57,053 66,539 55,711 60,057 65,871 67,431 66,107 64,697 64,697 64,697 64,697 64,697 64,697 64,697 64,697 64,697 64,697	(WILD CARD QUALIFIER) EWIS STADIUM/NOTES M&T Bank Stadium Paul Brown Stadium Paul Brown Stadium Paul Brown Stadium/*OT Lucas Oil Stadium Paul Brown Stadium Paul Brown Stadium Paul Brown Stadium Paul Brown Stadium Paul Brown Stadium Paul Brown Stadium Paul Brown Stadium Paul Brown Stadium Rercedes-Benz Superdome NRG Stadium Raymond James Stadium Paul Brown Stadium Paul
4-12-0 DATE Sept. 12 Sept. 19 Sept. 26 Oct. 3 Oct. 10 Oct. 17 Oct. 24 Oct. 31 Nov. 28 Nov. 14 Nov. 21 Dec. 19 Dec. 26 Jan. 2 REGULA DATE Sept. 11	(3-5 HOME, 1-7 ROAD) HEAD (OPPONENT W-L at New England Patriots. L BALTIMORE RAVENS. W at Carolina Panthers. W at Cleveland Browns. L TAMPA BAY BUCCANEERS. L BYE— at Atlanta Falcons. L MIAMI DOLPHINS. L PITTSBURGH STEELERS. L at Indianapolis Colts. L BUFFALO BILLS. L at N.Y. Jets. L NEW ORLEANS SAINTS. L at Pittsburgh Steelers. L at Pittsburgh Steelers. L at Pittsburgh Steelers. L AT PITTSBURGH STEELERS. L AT N.Y. Jets. L NEW ORLEANS SAINTS. L AT PITTSBURGH STEELERS. L AT PITTSBURGH STEELERS. L AT NEW ORLEANS SAINTS. L AT PITTSBURGH STEELERS. L AT NEW ORLEANS SAINTS. L AT PITTSBURGH STEELERS. W AT BILLS. L AT PITTSBURGH STEELERS. L AT NEW ORLEANS SAINTS. L AT PITTSBURGH STEELERS. L AT NEW ORLEANS SAINTS. L AT PITTSBURGH STEELERS. L AT NEW ORLEANS SAINTS.	2011 SCOACH: SCORE 24-38 15-10 20-7 20-23 21-24 32-39 14-22 21-27 17-23 31-49 10-26 30-34 7-23 19-17 34-20 7-13 322-395 2011 COACH: SCORE 27-17	MARVIN L ATT. 68,756 64,071 72,887 66,731 63,888 67,665 63,179 65,626 67,404 55,654 78,903 57,501 56,342 54,194 71,088	ATH IN AFC NORTH EWIS STADIUM/NOTES Gillette Stadium Paul Brown Stadium Paul Brown Stadium Cleveland Browns Stadium Paul Brown Stadium Paul Brown Stadium Paul Brown Stadium Paul Brown Stadium Paul Brown Stadium Paul Brown Stadium Paul Brown Stadium Paul Brown Stadium Paul Brown Stadium Paul Brown Stadium Paul Brown Stadium Heinz Field Paul Brown Stadium Paul Brown Stadium Regular-season home att.: 482,917 3RD IN AFC NORTH (WILD CARD QUALIFIER) EWIS STADIUM/NOTES Cleveland Browns Stadium	DATE Sept. 7 Sept. 14 Sept. 21 Sept. 28 Oct. 5 Oct. 12 Oct. 19 Oct. 26 Nov. 2 Nov. 6 Nov. 16 Nov. 23 Nov. 30 Dec. 7 Dec. 14 Dec. 22 Dec. 28 REGULA Jan. 4 12-4-0 DATE Sept. 13	HE OPPONENT at Baltimore Ravens ATLANTA FALCONS	W-L W-L W-C W-C W-C W-C W-C W-C	20ACH: SCORE 23-16 24-10 33-7 17-43 *37-37 0-27 27-24 33-23 3-24 27-10 22-13 14-13 21-42 30-0 37-28 17-27 365-344 WILD CARE 10-26 2011 COACH: SCORE 33-13	MARVIN I ATT. 70,925 58,574 56,743 68,756 57,053 66,539 65,871 73,073 71,777 56,340 65,512 67,431 66,107 64,697 D PLAYOP 63,385 MARVIN I ATT. 54,500	(WILD CARD QUALIFIER) STADIUM/NOTES M&T Bank Stadium Paul Brown Stadium Paul Brown Stadium Paul Brown Stadium/*OT Lucas Oil Stadium Paul Brown Stadium Paul Brown Stadium Paul Brown Stadium Paul Brown Stadium Paul Brown Stadium Paul Brown Stadium Paul Brown Stadium Paul Brown Stadium Paul Brown Stadium Paul Brown Stadium Paul Brown Stadium Paul Brown Stadium Paul Brown Stadium Paul Brown Stadium FirstEnergy Stadium Paul Brown Stadium Paul Brown Stadium Faul Brown Stadium As Tabla Stadium 1ST IN AFC NORTH EWIS STADIUM/NOTES O.co Coliseum
4-12-0 DATE Sept. 12 Sept. 19 Sept. 26 Oct. 3 Oct. 10 Oct. 24 Oct. 31 Nov. 21 Nov. 25 Dec. 5 Dec. 12 Dec. 19 Dec. 26 Jan. 2 REGULA DATE Sept. 11 Sept. 11 Sept. 18 Sept. 25	(3-5 HOME, 1-7 ROAD) HEAD (OPPONENT W-L at New England Patriots. L BALTIMORE RAVENS. W at Carolina Panthers. W at Cleveland Browns. L TAMPA BAY BUCCANEERS. L —BYE — at Atlanta Falcons. L MIAMI DOLPHINS L PITTSBURGH STEELERS. L at Indianapolis Colts. L BUFFALO BILLS. L at N.Y. Jets. L NEW ORLEANS SAINTS. L at Pittsburgh Steelers. L CLEVELAND BROWNS. W SAN DIEGO CHARGERS. W at Baltimore Ravens. L R-SEASON TOTALS 4-12-0 HEAD (OPPONENT W-L at Cleveland Browns. W at Denver Broncos. L SAN FRANCISCO 49ERS. L SAN FRANCISCO 49ERS. L L SAN FRANCISCO 49ERS. L	2011 SCOACH: L SCORE 24-38 15-10 20-7 20-23 21-24 32-39 14-22 21-27 17-23 31-49 10-26 30-34 7-23 19-17 34-20 7-13 322-395 2011 SCOACH: L SCORE 27-17 22-24 8-13	MARVIN L 68,756 64,071 72,887 66,731 63,888 67,665 63,179 65,656 67,404 55,654 78,903 59,963 57,501 56,342 54,194 71,088	ATH IN AFC NORTH EWIS STADIUM/NOTES Gillette Stadium Paul Brown Stadium Bank of America Stadium Cleveland Browns Stadium Paul Brown Stadium Paul Brown Stadium Paul Brown Stadium Paul Brown Stadium/Monday night Lucas Oil Stadium Paul Brown Stadium Paul Brown Stadium Paul Brown Stadium Paul Brown Stadium Paul Brown Stadium Heinz Field Paul Brown Stadium Paul Brown Stadium Paul Brown Stadium Paul Brown Stadium Paul Brown Stadium Paul Brown Stadium Paul Brown Stadium Regular-season home att.: 482,917 3RD IN AFC NORTH (WILD CARD QUALIFIER) EWIS STADIUM/NOTES Cleveland Browns Stadium Sport Authority Field at Mile High Paul Brown Stadium	DATE Sept. 7 Sept. 14 Sept. 21 Sept. 28 Oct. 5 Oct. 12 Oct. 12 Oct. 26 Nov. 2 Nov. 6 Nov. 16 Nov. 23 Nov. 30 Dec. 7 Dec. 14 Dec. 22 Dec. 28 REGULA Jan. 4 DATE	HE OPPONENT at Baltimore Ravens ATLANTA FALCONS. TENNESSEE TITANS —BYE— at New England Patriots CAROLINA PANTHERS at Indianapolis Colts BALTIMORE RAVENS JACKSONVILLE JAGUARS CLEVELAND BROWNS at New Orleans Saints at Houston Texans. at Tampa Bay Buccaneers. PITTSBURGH STEELERS. at Cleveland Browns DENVER BRONCOS. at Pittsburgh Steelers R-SEASON TOTALS at Indianapolis Colts (6-2 HOME, 6-2 ROAL OPPONENT at Oakland Raiders.	W-L	SOACH: SCORE 23-16 24-10 33-7 17-43 *37-37 0-27 27-24 33-23 3-24 27-10 22-13 14-13 21-42 30-0 37-28 37-28 37-28 17-27 365-344 WILD CARC 10-26 2011 COACH: SCORE	MARVIN L ATT. 70,925 58,574 56,743 68,756 57,053 66,539 55,711 60,057 65,871 67,431 66,107 64,697 64,697 64,697 64,697 64,697 64,697 64,697 64,697 64,697 64,697	(WILD CARD QUALIFIER) STADIUM/NOTES M&T Bank Stadium Paul Brown Stadium Paul Brown Stadium Paul Brown Stadium/*OT Lucas Oil Stadium Paul Brown Stadium/*OT Lucas Oil Stadium Paul Brown Stadium Paul Brown Stadium Paul Brown Stadium Paul Brown Stadium Paul Brown Stadium Raymond James Stadium Paul Brown Stadium Paul Brown Stadium Paul Brown Stadium Paul Brown Stadium Paul Brown Stadium Paul Brown Stadium Paul Brown Stadium Paul Brown Stadium Paul Brown Stadium Paul Brown Stadium Paul Brown Stadium Paul Brown Stadium Paul Brown Stadium/Monday night Heinz Field/Sunday night (flexed from 1) Regular-season home att.: 485,628 F Lucas Oil Stadium 1ST IN AFC NORTH EWIS STADIUM/NOTES
4-12-0 DATE Sept. 12 Sept. 19 Sept. 26 Oct. 3 Oct. 10 Oct. 24 Oct. 31 Nov. 21 Nov. 25 Dec. 12 Dec. 19 Dec. 26 Jan. 2 REGULA P-7-0 (DATE Sept. 11 Sept. 18 Sept. 18 Sept. 25 Oct. 25 Oct. 27 Oct. 2	(3-5 HOME, 1-7 ROAD) HEAD (OPPONENT W-L at New England Patriots. L BALTIMORE RAVENS. W at Carolina Panthers W at Cleveland Browns L TAMPA BAY BUCCANEERS. L —BYE — at Atlanta Falcons L MIAMI DOLPHINS L PITTSBURGH STEELERS L at Indianapolis Colts. L at NY. Jets L NEW ORLEANS SAINTS. L NEW ORLEANS SAINTS. L CLEVELAND BROWNS. W SAN DIEGO CHARGERS W at Baltimore Ravens L R-SEASON TOTALS 4-12-0 HEAD (OPPONENT W-L at Cleveland Browns W-L at Cleveland Browns W-L at Cleveland Browns W-L at Cleveland Browns W-L at Cleveland Browns W-L at Cleveland Browns W-L at Cleveland Browns W-L at Cleveland Browns W-L at Cleveland Browns W-L at Cleveland Browns W-L at Cleveland Browns W-L at Cleveland Browns W-L at Cleveland Browns W-L at Cleveland Browns W-L at Cleveland Browns W-L at Cleveland Browns W-L buffalo Bills W-L BUFFALO BILLS W-L BUFFA	2011 SCOACH: 1 SCORE 24-38 15-10 20-7 20-23 21-24 32-39 14-22 21-27 17-23 31-49 10-26 30-34 7-23 31-91 322-395 201 COACH: 1 SCORE 27-17 22-24 8-13 23-20	MARVIN L ATT. 68,756 64,071 72,887 66,731 63,888 67,665 63,179 65,626 67,404 55,654 78,903 57,501 56,342 57,501 56,342 71,088 — MARVIN L ATT. 67,321 73,281 43,363 41,142	ATH IN AFC NORTH EWIS STADIUM/NOTES Gillette Stadium Paul Brown Stadium Bank of America Stadium Cleveland Browns Stadium Paul Brown Stadium Paul Brown Stadium Paul Brown Stadium Paul Brown Stadium Paul Brown Stadium Paul Brown Stadium Paul Brown Stadium New Meadowlands/Thursday night Paul Brown Stadium Heinz Field Paul Brown Stadium Paul Brown Stadium Regular-season home att.: 482,917 3RD IN AFC NORTH (WILD CARD QUALIFIER) EWIS STADIUM/NOTES Cleveland Browns Stadium Sport Authority Field at Mile High Paul Brown Stadium Paul Brown Stadium	DATE Sept. 7 Sept. 14 Sept. 21 Sept. 28 Oct. 5 Oct. 12 Oct. 19 Oct. 26 Nov. 2 Nov. 6 Nov. 16 Nov. 23 Nov. 30 Dec. 7 Dec. 14 Dec. 22 Dec. 28 REGULA Jan. 4 12-4-0 DATE Sept. 13 Sept. 20 Sept. 27 Oct. 4	OPPONENT at Baltimore Ravens ATLANTA FALCONS TENNESSEE TITANS —BYE— at New England Patriots CAROLINA PANTHERS at Indianapolis Colts BALTIMORE RAVENS JACKSONVILLE JAGUARS CLEVELAND BROWNS at New Orleans Saints at Houston Texans at Tampa Bay Buccaneers PITTSBURGH STEELERS at Cleveland Browns DENVER BRONCOS at Pittsburgh Steelers R-SEASON TOTALS at Indianapolis Colts (6-2 HOME, 6-2 ROAD HE OPPONENT at Oakland Raiders SAN DIEGO CHARGERS at Baltimore Ravens KANSAS CITY CHIEFS	W-L W-W W-W W-W W-W W-W W-W W-W W-W W-W	20ACH: SCORE 23-16 24-10 33-7 17-43 *37-37 0-27 27-24 33-23 3-24 27-10 22-13 14-13 21-42 30-0 37-28 17-27 365-344 WILD CARL 10-26 2011 COACH: SCORE 33-13 24-19 28-24 36-21	MARVIN I ATT. 70,925 58,574 56,743 68,756 57,053 66,539 55,711 60,057 65,871 73,073 71,777 56,340 61,107 64,697 D PLAYOP 63,385 MARVIN I ATT. 54,500 57,579 70,970 57,498	(WILD CARD QUALIFIER) STADIUM/NOTES M&T Bank Stadium Paul Brown Stadium Paul Brown Stadium Paul Brown Stadium Paul Brown Stadium Paul Brown Stadium Paul Brown Stadium Paul Brown Stadium Paul Brown Stadium Paul Brown Stadium Paul Brown Stadium Paul Brown Stadium Paul Brown Stadium Paul Brown Stadium Paul Brown Stadium Paul Brown Stadium Paul Brown Stadium Paul Brown Stadium Paul Brown Stadium Paul Brown Stadium FirstEnergy Stadium Paul Brown Stadium/Monday night Heinz Field/Sunday night (flexed from 1) Regular-season home att.: 485,628 F Lucas Oil Stadium 1ST IN AFC NORTH EWIS STADIUM/NOTES O.co Coliseum Paul Brown Stadium Paul Brown Stadium Parl Brown Stadium Parl Brown Stadium Parl Brown Stadium Parl Brown Stadium Parl Brown Stadium Parl Brown Stadium Parl Brown Stadium Parl Brown Stadium
4-12-0 DATE Sept. 12 Sept. 19 Sept. 26 Oct. 3 Oct. 10 Oct. 17 Oct. 24 Oct. 31 Nov. 8 Nov. 14 Nov. 25 Dec. 5 Dec. 19 Dec. 26 Jan. 2 REGULA 9-7-0 (DATE Sept. 11 Sept. 18 Sept. 25 Oct. 2 Oct. 9	(3-5 HOME, 1-7 ROAD) HEAD (OPPONENT W-L at New England Patriots L BALTIMORE RAVENS. W at Carolina Panthers W at Cleveland Browns L TAMPA BAY BUCCANEERS L BYE — at Atlanta Falcons L MIAMI DOLPHINS L PITTSBURGH STEELERS L at Indianapolis Colts. L BUFFALO BILLS. L at N.Y. Jets L AT PITSBURGH STEELERS L CLEVELAND BROWNS W SAN DIEGO CHARGERS W at Baltimore Ravens L R-SEASON TOTALS 4-12-0 OPPONENT W-L at Cleveland Browns W at Cleveland Browns W-L at Cleveland Browns W-L at Cleveland Browns W-L at Cleveland Browns W-L at Cleveland Browns L SAN FRANCISCO 49ERS L BUFFALO BILLS. W at Jacksonville Jaguars W-L at Jacksonville Jaguars W-L	2011 SCORE: 24-38 15-10 20-7 20-23 21-24 32-39 14-22 21-27 17-23 31-49 10-26 30-34 7-23 31-9-17 34-20 7-13 322-395 2011 COACH: 1 SCORE 27-17 22-24 8-13 23-20 30-20	MARVIN L 68,756 64,071 72,887 66,731 63,888 67,665 63,179 65,626 67,404 55,654 78,903 59,963 57,501 71,088 MARVIN L ATT. 67,321 73,281 43,363 41,142 41,799	ATH IN AFC NORTH EWIS STADIUM/NOTES Gillette Stadium Paul Brown Stadium Bank of America Stadium Cleveland Browns Stadium Paul Brown Stadium Paul Brown Stadium Paul Brown Stadium Paul Brown Stadium/Monday night Lucas Oil Stadium Paul Brown Stadium New Meadowlands/Thursday night Paul Brown Stadium New Meadowlands/Thursday night Paul Brown Stadium New Meadowlands/Thursday night Paul Brown Stadium Rejular Field Paul Brown Stadium Regular-season home att.: 482,917 3RD IN AFC NORTH (WILD CARD QUALIFIER) EWIS STADIUM/NOTES Cleveland Browns Stadium Sport Authority Field at Mile High Paul Brown Stadium	DATE Sept. 7 Sept. 14 Sept. 21 Sept. 28 Oct. 5 Oct. 12 Oct. 19 Oct. 26 Nov. 16 Nov. 2 Nov. 6 Nov. 10 Nov. 23 Nov. 30 Dec. 7 Dec. 14 Dec. 22 Dec. 28 REGULA Jan. 4 12-4-0 DATE Sept. 13 Sept. 20 Sept. 27 Oct. 4 Oct. 14 Oct. 14	OPPONENT at Baltimore Ravens ATLANTA FALCONS. TENNESSEE TITANS —BYE— at New England Patriots CAROLINA PANTHERS AT InIMORE RAVENS JACKSONVILLE JAGUARS CLEVELAND BROWNS at New Orleans Saints at Houston Texans at Tampa Bay Buccaneers. PITTSBURGH STEELERS at Cleveland Browns. DENVER BRONCOS at Pittsburgh Steelers R-SEASON TOTALS at Indianapolis Colts (6-2 HOME, 6-2 ROAL HE OPPONENT at Oakland Raiders SAN DIEGO CHARGERS at Baltimore Ravens KANSAS CITY CHIEFS SEATTILE SEAHAWKS	W-L	SOACH: SCORE 23-16 24-10 33-7 17-43 *37-37 0-27 27-24 33-23 3-24 27-10 22-13 21-42 30-0 37-28 17-27 365-344 WILD CARE 2011 COACH: SCORE 33-13 24-19 28-24 36-21 27-24	MARVIN L ATT. 70,925 58,574 56,743 68,756 57,053 66,539 55,711 60,057 65,871 73,073 71,777 56,340 65,512 67,431 66,107 64,697 — D PLAYOF 63,385 5 MARVIN L ATT. 54,509 70,970 57,579 70,970 57,970 57,970	(WILD CARD QUALIFIER) EWIS STADIUM/NOTES M&T Bank Stadium Paul Brown Stadium Paul Brown Stadium Gillette Stadium/Sunday night Paul Brown Stadium/OT Lucas Oil Stadium Paul Brown Stadium Paul Brown Stadium Paul Brown Stadium Paul Brown Stadium Paul Brown Stadium/Thursday night Mercedes-Benz Superdome NRG Stadium Raymond James Stadium Paul Brown Stadium Paul Brown Stadium Paul Brown Stadium Paul Brown Stadium Paul Brown Stadium Paul Brown Stadium Stadium Paul Brown Stadium STEIN AFC NORTH EWIS STADIUM/NOTES O.co Coliseum Paul Brown Stadium M&T Bank Stadium Paul Brown Stadium M&T Bank Stadium Paul Brown Stadium Paul Brown Stadium Paul Brown Stadium Paul Brown Stadium Paul Brown Stadium Paul Brown Stadium Paul Brown Stadium Paul Brown Stadium Paul Brown Stadium Paul Brown Stadium Paul Brown Stadium Paul Brown Stadium Paul Brown Stadium Paul Brown Stadium
4-12-0 DATE Sept. 12 Sept. 19 Sept. 26 Oct. 3 Oct. 10 Oct. 24 Oct. 31 Nov. 21 Nov. 25 Dec. 12 Dec. 19 Dec. 26 Jan. 2 REGULA P-7-0 (DATE Sept. 11 Sept. 18 Sept. 18 Sept. 25 Oct. 25 Oct. 27 Oct. 2	(3-5 HOME, 1-7 ROAD) HEAD (OPPONENT W-L at New England Patriots. L BALTIMORE RAVENS. W at Carolina Panthers W at Cleveland Browns L TAMPA BAY BUCCANEERS. L —BYE — at Atlanta Falcons L MIAMI DOLPHINS L PITTSBURGH STEELERS L at Indianapolis Colts. L at NY. Jets L NEW ORLEANS SAINTS. L NEW ORLEANS SAINTS. L CLEVELAND BROWNS. W SAN DIEGO CHARGERS W at Baltimore Ravens L R-SEASON TOTALS 4-12-0 HEAD (OPPONENT W-L at Cleveland Browns W-L at Cleveland Browns W-L at Cleveland Browns W-L at Cleveland Browns W-L at Cleveland Browns W-L at Cleveland Browns W-L at Cleveland Browns W-L at Cleveland Browns W-L at Cleveland Browns W-L at Cleveland Browns W-L at Cleveland Browns W-L at Cleveland Browns W-L at Cleveland Browns W-L at Cleveland Browns W-L at Cleveland Browns W-L at Cleveland Browns W-L buffalo Bills W-L BUFFALO BILLS W-L BUFFA	2011 SCOACH: 1 SCORE 24-38 15-10 20-7 20-23 21-24 32-39 14-22 21-27 17-23 31-49 10-26 30-34 7-23 31-91 322-395 201 COACH: 1 SCORE 27-17 22-24 8-13 23-20	MARVIN L 68,756 64,071 72,887 66,731 63,888 67,665 63,179 65,626 67,404 55,654 78,903 59,963 57,501 71,088 MARVIN L ATT. 67,321 73,281 43,363 41,142 41,799	ATH IN AFC NORTH EWIS STADIUM/NOTES Gillette Stadium Paul Brown Stadium Bank of America Stadium Cleveland Browns Stadium Paul Brown Stadium Paul Brown Stadium Paul Brown Stadium Paul Brown Stadium Paul Brown Stadium Paul Brown Stadium Paul Brown Stadium New Meadowlands/Thursday night Paul Brown Stadium Heinz Field Paul Brown Stadium Paul Brown Stadium Regular-season home att.: 482,917 3RD IN AFC NORTH (WILD CARD QUALIFIER) EWIS STADIUM/NOTES Cleveland Browns Stadium Sport Authority Field at Mile High Paul Brown Stadium Paul Brown Stadium	DATE Sept. 7 Sept. 14 Sept. 21 Sept. 28 Oct. 5 Oct. 12 Oct. 19 Oct. 26 Nov. 2 Nov. 6 Nov. 16 Nov. 23 Nov. 30 Dec. 7 Dec. 14 Dec. 22 Dec. 28 REGULA Jan. 4 12-4-0 DATE Sept. 13 Sept. 20 Sept. 27 Oct. 4	OPPONENT at Baltimore Ravens ATLANTA FALCONS TENNESSEE TITANS —BYE— at New England Patriots CAROLINA PANTHERS at Indianapolis Colts BALTIMORE RAVENS JACKSONVILLE JAGUARS CLEVELAND BROWNS at New Orleans Saints at Houston Texans at Tampa Bay Buccaneers PITTSBURGH STEELERS at Cleveland Browns DENVER BRONCOS at Pittsburgh Steelers R-SEASON TOTALS at Indianapolis Colts (6-2 HOME, 6-2 ROAD HE OPPONENT at Oakland Raiders SAN DIEGO CHARGERS at Baltimore Ravens KANSAS CITY CHIEFS	W-L	20ACH: SCORE 23-16 24-10 33-7 17-43 *37-37 0-27 27-24 33-23 3-24 27-10 22-13 14-13 21-42 30-0 37-28 17-27 365-344 WILD CARL 10-26 2011 COACH: SCORE 33-13 24-19 28-24 36-21	MARVIN I ATT. 70,925 58,574 56,743 68,756 57,053 66,539 55,711 60,057 65,871 73,073 71,777 56,340 61,107 64,697 D PLAYOP 63,385 MARVIN I ATT. 54,500 57,579 70,970 57,498	(WILD CARD QUALIFIER) STADIUM/NOTES M&T Bank Stadium Paul Brown Stadium Paul Brown Stadium Paul Brown Stadium Paul Brown Stadium Paul Brown Stadium Paul Brown Stadium Paul Brown Stadium Paul Brown Stadium Paul Brown Stadium Paul Brown Stadium Paul Brown Stadium Paul Brown Stadium Paul Brown Stadium Paul Brown Stadium Paul Brown Stadium Paul Brown Stadium Paul Brown Stadium Paul Brown Stadium Paul Brown Stadium FirstEnergy Stadium Paul Brown Stadium/Monday night Heinz Field/Sunday night (flexed from 1) Regular-season home att.: 485,628 F Lucas Oil Stadium 1ST IN AFC NORTH EWIS STADIUM/NOTES O.co Coliseum Paul Brown Stadium Paul Brown Stadium Parl Brown Stadium Parl Brown Stadium Parl Brown Stadium Parl Brown Stadium Parl Brown Stadium Parl Brown Stadium Parl Brown Stadium Parl Brown Stadium
4-12-0 DATE Sept. 12 Sept. 19 Sept. 26 Oct. 3 Oct. 10 Oct. 17 Oct. 24 Oct. 31 Nov. 8 Nov. 14 Nov. 25 Dec. 5 Dec. 19 Dec. 26 Jan. 2 REGULA 9-7-0 (DATE Sept. 11 Sept. 18 Sept. 25 Oct. 2 Oct. 9 Oct. 16 Oct. 30 Oct. 30	(3-5 HOME, 1-7 ROAD) HEAD (OPPONENT W-L at New England Patriots L BALTIMORE RAVENS. W at Carolina Panthers W at Cleveland Browns L TAMPA BAY BUCCANEERS L — BYE — at Atlanta Falcons L MIAMI DOLPHINS L TITSBURGH STEELERS L at Indianapolis Colts. L BUFFALO BILLS. L at N.Y. Jets L AT PITSBURGH STEELERS L CEVELAND BROWNS W AN DIEGO CHARGERS W at Baltimore Ravens L CR-SEASON TOTALS 4-12-0 14-4 HOME, 5-3 ROAD) HEAD (OPPONENT W-L at Cleveland Browns W at Denver Broncos L SAN FRANCISCO 49ERS L BUFFALO BILLS. W at Jacksonville Jaguars W INDIANAPOLIS COLTS W — BYE — at Seattle Seahawks W WINDIANAPOLIS COLTS W — BYE —	2011 SCOACH: 24-38 15-10 20-7 20-23 21-24 32-39 14-22 21-27 17-23 31-49 10-26 30-34 7-23 31-9-17 34-20 7-13 322-395 COACH: SCORE 27-17 22-24 8-13 23-20 27-17 34-12	MARVIN L 68,756 64,071 72,887 66,731 63,888 67,665 63,179 65,626 67,404 55,654 78,903 59,963 57,501 71,088 MARVIN L ATT. 67,321 73,281 43,363 41,142 61,799 52,068 66,004	ATH IN AFC NORTH EWIS STADIUM/NOTES Gillette Stadium Paul Brown Stadium Bank of America Stadium Cleveland Browns Stadium Paul Brown Stadium Paul Brown Stadium Paul Brown Stadium Paul Brown Stadium/Monday night Lucas Oil Stadium Paul Brown Stadium New Meadowlands/Thursday night Paul Brown Stadium New Meadowlands/Thursday night Paul Brown Stadium Paul Brown Stadium Paul Brown Stadium Rejular Field Paul Brown Stadium Regular-season home att.: 482,917 STADIUM/NOTES Cleveland Browns Stadium Sport Authority Field at Mile High Paul Brown Stadium Paul Brown Stadium Paul Brown Stadium Paul Brown Stadium Paul Brown Stadium Paul Brown Stadium CenturyLink Field CenturyLink Field	DATE Sept. 7 Sept. 14 Sept. 21 Sept. 28 Oct. 5 Oct. 12 Oct. 19 Oct. 26 Nov. 16 Nov. 2 Nov. 6 Nov. 16 Nov. 23 Nov. 30 Dec. 7 Dec. 14 Dec. 22 Dec. 28 REGULA Jan. 4 12-4-0 DATE Sept. 13 Sept. 20 Sept. 27 Oct. 41 Oct. 18 Oct. 25 Nov. 1	OPPONENT at Baltimore Ravens ATLANTA FALCONS. TENNESSEE TITANS —BYE— at New England Patriots CAROLINA PANTHERS AT Inidore RAVENS JACKSONVILLE JAGUARS CLEVELAND BROWNS at New Orleans Saints at Houston Texans at Tampa Bay Buccaneers. PITTSBURGH STEELERS at Cleveland Browns DENVER BRONCOS at Pittsburgh Steelers R-SEASON TOTALS at Indianapolis Colts (6-2 HOME, 6-2 ROAL HE OPPONENT at Oakland Raiders SAN DIEGO CHARGERS at Baltimore Ravens KANSAS CITY CHIEFS SEATTLE SEAHAWKS at Buffalo Bills — BYE— at Pittsburgh Steelers	W-L WW-L WW-WW-WW-WW-WW-WW-WW-WW-WW-WW-WW-WW-WW-	SOACH: SCORE 23-16 24-10 33-7 17-43 *37-37 0-27 27-24 33-23 3-24 27-10 22-13 21-42 30-03 37-28 17-27 365-344 WILD CAB 10-26 2011 COACH: SCORE 33-13 24-19 28-24 36-21 127-24 34-21	MARVIN L ATT. 70,925 58,574 56,743 68,756 57,053 66,539 55,711 60,057 65,871 73,073 71,777 56,340 65,512 67,431 66,107 64,697 — D PLAYOF 63,385 5 MARVIN L ATT. 54,500 67,579 70,970 57,498 65,004 69,593	(WILD CARD QUALIFIER) EWIS STADIUM/NOTES M&T Bank Stadium Paul Brown Stadium Paul Brown Stadium Paul Brown Stadium Gillette Stadium/Sunday night Paul Brown Stadium/OT Lucas Oil Stadium Paul Brown Stadium Paul Brown Stadium Paul Brown Stadium/Thursday night Mercedes-Benz Superdome NRG Stadium Raymond James Stadium Paul Brown Stadium Paul Brown Stadium Paul Brown Stadium Paul Brown Stadium Paul Brown Stadium Paul Brown Stadium Stadium Paul Brown Stadium IST IN AFC NORTH EWIS STADIUM/NOTES O.co Coliseum Paul Brown Stadium M&T Bank Stadium Paul Brown Stadium M&T Bank Stadium Paul Brown Stadium Paul Brown Stadium Paul Brown Stadium Paul Brown Stadium Paul Brown Stadium Paul Brown Stadium Paul Brown Stadium Paul Brown Stadium Heinz Field
4-12-0 DATE Sept. 12 Sept. 19 Sept. 26 Oct. 3 Oct. 10 Oct. 17 Oct. 24 Oct. 31 Nov. 14 Nov. 25 Dec. 5 Dec. 12 Dec. 19 Dec. 26 Jan. 2 REGULA 9-7-0 (DATE Sept. 11 Sept. 18 Sept. 25 Oct. 2 Oct. 2 Oct. 9 Oct. 16 Oct. 23 Oct. 16 Oct. 23 Oct. 30 Nov. 6	(3-5 HOME, 1-7 ROAD) HEAD (OPPONENT W-L at New England Patriots L BALTIMORE RAVENS W at Carolina Panthers W at Cleveland Browns L TAMPA BAY BUCCANEERS L — BYE — at Atlanta Falcons L MIAMI DOLPHINS L PITTSBURGH STEELERS L at Indianapolis Colts L BUFFALO BILLS L at NY, Jets L AT NY, Jets L AF PITSBURGH STEELERS L AT PITSBURGH STEELERS L AT NY, Jets L NEW ORLEANS SAINTS L AT PITSBURGH STEELERS L AT PITSBURGH STEELERS L AT NY, Jets L NEW ORLEANS SAINTS L AT PITSBURGH STEELERS L AT PITSBURGH STEELERS L AT NY, Jets L A	2011 SCOACH: SCORE 24-38 15-10 20-7 20-23 21-24 32-39 14-22 21-27 17-23 31-49 10-26 30-34 7-23 319-17 34-20 7-13 322-395 2011 SCORE 27-17 22-24 8-13 23-20 30-20 27-17 34-12 24-17	MARVIN L ATT. 68,756 64,071 72,887 66,731 63,888 67,665 63,179 65,626 67,404 55,654 78,903 59,963 57,501 54,194 71,088 MARVIN L ATT. 67,321 73,281 73,281 73,281 73,281 66,004 66,143	ATH IN AFC NORTH EWIS STADIUM/NOTES Gillette Stadium Paul Brown Stadium Bank of America Stadium Cleveland Browns Stadium Paul Brown Stadium Paul Brown Stadium Paul Brown Stadium Paul Brown Stadium Paul Brown Stadium Paul Brown Stadium Paul Brown Stadium Paul Brown Stadium Paul Brown Stadium Paul Brown Stadium Paul Brown Stadium Heinz Field Paul Brown Stadium Regular-season home att.: 482,917 3RD IN AFC NORTH (WILD CARD QUALIFIER) EWIS STADIUM/NOTES Cleveland Browns Stadium Paul Brown Stadium Paul Brown Stadium Sport Authority Field at Mile High Paul Brown Stadium Paul Brown Stadium Paul Brown Stadium Paul Brown Stadium CenturyLink Field Paul Brown Stadium CenturyLink Field LP Field	DATE Sept. 7 Sept. 14 Sept. 21 Sept. 28 Oct. 5 Oct. 12 Oct. 12 Oct. 26 Nov. 2 Nov. 6 Nov. 16 Nov. 23 Nov. 30 Dec. 7 Dec. 14 Dec. 22 Dec. 28 REGULA Jan. 4 12-4-0 DATE Sept. 13 Sept. 20 Osept. 27 Oct. 4 Oct. 11 Oct. 18 Oct. 25 Nov. 1 Nov. 5	HE OPPONENT at Baltimore Ravens ATLANTA FALCONS. TENNESSEE TITANS —BYE— at New England Patriots. CAROLINA PANTHERS. at Indianapolis Colts BALTIMORE RAVENS. JACKSONVILLE JAGUARS. CLEVELAND BROWNS. at New Orleans Saints. at Houston Texans. at Tampa Bay Buccaneers. PITTSBURGH STEELERS. at Cleveland Browns. DENVER BRONCOS. at Pittsburgh Steelers. R-SEASON TOTALS at Indianapolis Colts. (G-2 HOME, G-2 ROAL HE OPPONENT at Oakland Raiders. SAN DIEGO CHARGERS at Baltimore Ravens KANSAS CITY CHIEFS SEATTLE SEAHAWKS at Buffalo Bills. — BYE— at Pittsburgh Steelers. CLEVELAND BROWNS.	W-L	SOACH: SCORE 23-16 24-10 33-7 17-43 *37-37 0-27 27-24 33-23 27-10 22-13 14-13	MARVIN L ATT. 70,925 58,574 56,743 68,756 57,053 66,539 55,711 60,057 65,871 73,073 71,777 56,340 66,107 — D PLAYOF 63,385 5 MARVIN L ATT. 54,500 57,579 70,970 57,498 65,004 69,593 64,750 65,816	(WILD CARD QUALIFIER) EWIS STADIUM/NOTES M&T Bank Stadium Paul Brown Stadium Paul Brown Stadium/*OT Lucas Oil Stadium Paul Brown Stadium/*OT Lucas Oil Stadium Paul Brown Stadium Paul Brown Stadium Paul Brown Stadium Paul Brown Stadium Paul Brown Stadium Paul Brown Stadium Raymond James Stadium Paul Brown Stadium Paul Brown Stadium Paul Brown Stadium Paul Brown Stadium Paul Brown Stadium Paul Brown Stadium Paul Brown Stadium Paul Brown Stadium Paul Brown Stadium Regular-season home att.: 485,628 F Lucas Oil Stadium STADIUM/NOTES O.co Coliseum Paul Brown Stadium Heinz Field Paul Brown Stadium Heinz Field Paul Brown Stadium
4-12-0 DATE Sept. 12 Sept. 19 Sept. 26 Oct. 3 Oct. 10 Oct. 24 Oct. 31 Nov. 21 Nov. 25 Dec. 19 Dec. 26 Jan. 2 REGULA 9-7-0 (DATE Sept. 11 Sept. 11 Sept. 18 Sept. 25 Oct. 2 Oct. 9 Oct. 16 Oct. 23 Oct. 30 Nov. 6 Nov. 13	(3-5 HOME, 1-7 ROAD) HEAD (OPPONENT W-L at New England Patriots. L BALTIMORE RAVENS. W at Carolina Panthers. W at Cleveland Browns. L TAMPA BAY BUCCANEERS. L BYE— at Atlanta Falcons. L MIAMI DOLPHINS. L PITTSBURGH STEELERS. L at Indianapolis Colts. L BUFFALO BILLS. L at N.Y. Jets. L NEW ORLEANS SAINTS. L AT PITSBURGH STEELERS. L CLEVELAND BROWNS. W SAN DIEGO CHARGERS. W at Baltimore Ravens. L R-SEASON TOTALS 4-12-0 HEAD (OPPONENT W-L at Cleveland Browns. W SAN FRANCISCO 49ERS. L BUFFALO BILLS. W at Jacksonville Jaguars. W INDIANAPOLIS COLTS. W — BYE— at Seattle Seahawks. W at Tennessee Titans. W PITTSBURGH STEELERS. L W PITTSBURGH STEELERS. L W PITTSBURGH STEELERS. L W PITTSBURGH STEELERS. L	2011 SCOACH: 1 SCORE 24-38 15-10 20-7 20-23 21-24 32-39 14-22 21-27 17-23 31-49 10-26 30-34 7-23 31-49 10-26 SCOACH: 1 SCORE 27-17 22-24 8-13 23-20 30-20 27-17 34-12 24-17 17-24	MARVIN L ATT. 68,756 64,071 72,887 66,731 63,888 67,665 63,179 65,626 67,404 55,654 78,903 57,501 56,342 71,088 MARVIN L ATT. 67,321 73,281 43,363 41,142 61,799 52,068 66,004 69,143 63,262	ATH IN AFC NORTH EWIS STADIUM/NOTES Gillette Stadium Paul Brown Stadium Sank of America Stadium Cleveland Browns Stadium Paul Brown Stadium Paul Brown Stadium Paul Brown Stadium Paul Brown Stadium/Monday night Lucas Oil Stadium Paul Brown Stadium Paul Brown Stadium Paul Brown Stadium Paul Brown Stadium New Meadowlands/Thursday night Paul Brown Stadium Heinz Field Paul Brown Stadium Regular-season home att.: 482,917 3RD IN AFC NORTH (WILD CARD QUALIFIER) EWIS STADIUM/NOTES Cleveland Browns Stadium Sport Authority Field at Mile High Paul Brown Stadium Paul Brown Stadium Paul Brown Stadium Paul Brown Stadium Paul Brown Stadium CenturyLink Field Paul Brown Stadium CenturyLink Field Paul Brown Stadium	DATE Sept. 7 Sept. 14 Sept. 21 Sept. 21 Sept. 20 Cot. 19 Oct. 26 Nov. 2 Nov. 6 Nov. 30 Dec. 7 Dec. 14 Dec. 22 Dec. 28 REGULA Jan. 4 12-4-0 DATE Sept. 13 Sept. 20 Sept. 27 Oct. 4 Oct. 11 Oct. 18 Oct. 25 Nov. 1 Nov. 5 Nov. 1 Nov. 5 Nov. 1	OPPONENT at Baltimore Ravens ATLANTA FALCONS. TENNESSEE TITANS —BYE— at New England Patriots CAROLINA PANTHERS at Indianapolis Colts BALTIMORE RAVENS. JACKSONVILLE JAGUARS CLEVELAND BROWNS at New Orleans Saints at Houston Texans. at Tampa Bay Buccaneers. PITTSBURGH STEELERS. at Cleveland Browns. DENVER BRONCOS. at Pittsburgh Steelers R-SEASON TOTALS at Indianapolis Colts (6-2 HOME, 6-2 ROAL OPPONENT at Oakland Raiders. SAN DIEGO CHARGERS at Baltimore Ravens KANSAS CITY CHIEFS. SEATTLE SEAHAWKS at Buffalo Bills. — BYE — at Pittsburgh Steelers CLEVELAND BROWNS HOUSTON TEXANS.	W-L	20ACH: SCORE 23-16 24-10 33-7 17-43 *37-37 0-27 27-24 33-23 3-24 27-10 22-13 14-13 21-42 30-0 37-28 17-27 365-344 WILD CARR 10-26 2011 COACH: SCORE 33-13 24-19 28-24 36-21 *27-24 34-21 16-10 31-10 6-10	MARVIN I ATT. 70,925 58,574 56,743 68,756 57,053 66,595 55,711 60,057 65,871 66,107 64,697 — DPLAYOR 63,385 MARVIN I ATT. 54,500 57,579 70,970 57,498 65,004 69,593 64,750 65,816 61,381	(WILD CARD QUALIFIER) EWIS STADIUM/NOTES M&T Bank Stadium Paul Brown Stadium Paul Brown Stadium Paul Brown Stadium/*OT Lucas Oil Stadium Paul Brown Stadium/*OT Lucas Oil Stadium Paul Brown Stadium/Thursday night Paul Brown Stadium/Thursday night Mercedes-Benz Superdome NRG Stadium Raymond James Stadium Paul Brown Stadium/Monday night Heinz Field/Sunday night (flexed from 1) Regular-season home att.: 485,628 F Lucas Oil Stadium 1ST IN AFC NORTH EWIS STADIUM/NOTES O.co Coliseum Paul Brown Stadium Heinz Field Paul Brown Stadium/Thursday night Paul Brown Stadium/Thursday night Paul Brown Stadium/Monday night
4-12-0 DATE Sept. 12 Sept. 19 Sept. 26 Oct. 3 Oct. 10 Oct. 17 Oct. 24 Oct. 31 Nov. 14 Nov. 25 Dec. 5 Dec. 12 Dec. 19 Dec. 26 Jan. 2 REGULA 9-7-0 (DATE Sept. 11 Sept. 18 Sept. 25 Oct. 2 Oct. 2 Oct. 9 Oct. 16 Oct. 23 Oct. 16 Oct. 23 Oct. 30 Nov. 6	(3-5 HOME, 1-7 ROAD) HEAD (OPPONENT W-L at New England Patriots L BALTIMORE RAVENS. W at Carolina Panthers W t at Cleveland Browns L TAMPA BAY BUCCANEERS L — BYE — at Atlanta Falcons L MIAMI DOLPHINS L PITTSBURGH STEELERS L at Indianapolis Colts. L BUFFALO BILLS L at NY. Jets L AT NY. Jets L AT PITSBURGH STEELERS L at PITSBURGH STEELERS L AT NY. Jets L ENEW ORLEANS SAINTS L AT PITSBURGH STEOMYNS W SAN DIEGO CHARGERS W AT BAILIMORE ALL ALL ALL ALL ALL ALL ALL ALL ALL ALL	2011 SCOACH: 24-38 15-10 20-7 20-23 21-24 32-39 14-22 21-27 17-23 31-49 10-26 30-34 7-23 319-17 34-20 7-13 322-395 2011 SCORE 27-17 22-24 8-13 23-20 30-20 27-17 34-12 24-17 17-24 24-31 23-20	MARVIN L ATT. 68,756 64,071 72,887 66,731 63,888 67,665 63,179 66,7404 55,654 78,903 59,963 57,501 55,501 57,501 57,321 73,281 73,281 73,281 61,799 52,068 66,004 69,143 63,262 71,320 71,320 48,260	ATH IN AFC NORTH EWIS STADIUM/NOTES Gillette Stadium Paul Brown Stadium Bank of America Stadium Cleveland Browns Stadium Paul Brown Stadium Paul Brown Stadium Georgia Dome Paul Brown Stadium/Monday night Lucas Oil Stadium Paul Brown Stadium New Meadowlands/Thursday night Paul Brown Stadium Paul Brown Stadium Paul Brown Stadium Paul Brown Stadium Paul Brown Stadium Paul Brown Stadium Paul Brown Stadium Regular-season home att.: 482,917 3RD IN AFC NORTH (WILD CARD QUALIFIER) EWIS STADIUM/NOTES Cleveland Brown Stadium Paul Brown Stadium Paul Brown Stadium Celveland Brown Stadium Paul Brown Stadium CenturyLink Field Paul Brown Stadium CenturyLink Field Paul Brown Stadium Paul Brown Stadium Barn Bank Stadium Paul Brown Stadium Paul Brown Stadium Paul Brown Stadium Paul Brown Stadium Paul Brown Stadium Paul Brown Stadium Paul Brown Stadium Paul Brown Stadium Paul Brown Stadium Paul Brown Stadium Paul Brown Stadium	DATE Sept. 7 Sept. 14 Sept. 21 Sept. 28 Oct. 5 Oct. 12 Oct. 12 Oct. 26 Nov. 2 Nov. 6 Nov. 16 Nov. 23 Nov. 30 Dec. 7 Dec. 14 Dec. 22 Dec. 28 REGULA Jan. 4 12-4-0 DATE Sept. 13 Sept. 20 Osept. 27 Oct. 4 Oct. 11 Oct. 18 Oct. 25 Nov. 1 Nov. 5	HE OPPONENT at Baltimore Ravens ATLANTA FALCONS. TENNESSEE TITANS —BYE— at New England Patriots. CAROLINA PANTHERS. at Indianapolis Colts BALTIMORE RAVENS. JACKSONVILLE JAGUARS. CLEVELAND BROWNS. at New Orleans Saints. at Houston Texans. at Tampa Bay Buccaneers. PITTSBURGH STEELERS. at Cleveland Browns. DENVER BRONCOS. at Pittsburgh Steelers. R-SEASON TOTALS at Indianapolis Colts. (G-2 HOME, G-2 ROAL HE OPPONENT at Oakland Raiders. SAN DIEGO CHARGERS at Baltimore Ravens KANSAS CITY CHIEFS SEATTLE SEAHAWKS at Buffalo Bills. —BYE— at Pittsburgh Steelers CLEVELAND BROWNS HOUSTON TEXANS. at Arizona Cardinals ST. LOUIS RAMS.	W-L W-W W-W W-W W-W W-W W-W W-W W-W W-W	SOACH: SCORE 23-16 24-10 33-7 17-43 *37-37 0-27 27-24 33-23 24-13 14-13 21-42 30-0 37-28 17-27 365-344 WILD CARE 2011 COACH: SCORE 33-13 24-19 28-24 36-21 16-10 31-10 6-10 31-34	MARVIN L ATT. 70,925 58,574 56,743 68,756 57,053 66,539 55,711 60,057 756,340 65,512 67,431 66,107 64,697 D PLAYOF 63,385 5 MARVIN L ATT. 54,500 65,610 67,579 70,970 57,498 65,004 69,593 64,750 65,816 61,381 64,745	(WILD CARD QUALIFIER) EWIS STADIUM/NOTES M&T Bank Stadium Paul Brown Stadium Paul Brown Stadium/*OT Lucas Oil Stadium Paul Brown Stadium/*OT Lucas Oil Stadium Paul Brown Stadium/*DT Paul Brown Stadium/*DT Paul Brown Stadium Paul Brown Stadium Paul Brown Stadium/*David Brown Stadium Paul Brown Stadium Paul Brown Stadium Paul Brown Stadium Paul Brown Stadium Paul Brown Stadium Paul Brown Stadium Paul Brown Stadium Paul Brown Stadium Paul Brown Stadium Paul Brown Stadium Regular-season home att.: 485,628 F Lucas Oil Stadium STADIUM/NOTES O.co Coliseum Paul Brown Stadium Heinz Field Paul Brown Stadium Heinz Field Paul Brown Stadium
### A-12-0 DATE Sept. 12 Sept. 19 Sept. 26 Oct. 3 Oct. 10 Oct. 24 Oct. 31 Nov. 21 Nov. 25 Dec. 5 Dec. 12 Dec. 19 DATE Sept. 11 Sept. 11 Sept. 11 Sept. 18 Sept. 25 Oct. 2 Oct. 9 Oct. 10 Nov. 23 Nov. 20 Nov. 21 Nov. 21 Nov. 22 Oct. 9 Oct. 16 Oct. 16 Oct. 23 Oct. 30 Nov. 20 Nov. 21 Nov. 21 Nov. 22 Nov. 22 Oct. 9 Oct. 16 Oct. 16 Oct. 23 Oct. 30 Nov. 20 Nov. 20 Nov. 27 Dec. 4	(3-5 HOME, 1-7 ROAD) HEAD (OPPONENT W-L at New England Patriots. L BALTIMORE RAVENS. W at Carolina Panthers. W at Cleveland Browns. L TAMPA BAY BUCCANEERS. L BYE — at Atlanta Falcons. L MIAMI DOLPHINS. L PITTSBURGH STEELERS. L at Indianapolis Colts. L BUFFALO BILLS. L at N.Y. Jets. L NEW ORLEANS SAINTS. L NEW ORLEANS SAINTS. L AT PITSBURGH STEELERS. L AT PITSBURGH STEELERS. L AT PITSBURGH STEELERS. L AT PITSBURGH STEAD HEAD (OPPONENT L AT Cleveland Browns. W AT Cleveland Browns. W AT Cleveland Browns. W BUFFALO BILLS. W AT CLEVELAND BROWNS. W SAN FRANCISCO 49ERS. L BUFFALO BILLS. W AT ACKNOWNILL SAINTS. L BUFFALO BILLS. W AT SAN FRANCISCO 49ERS. L BUFFALO BILLS. W AT ACKNOWNILL SAINTS. W AT SAN FRANCISCO 49ERS. L BUFFALO BILLS. W AT SAN FRANCISCO 49ERS. L BUFFALO BILLS. W AT SAS SEATHER SAINTS. W AT SAS SEATHER SAINTS. W AT SAS SEATHER SAINTS. W AT SAN FRANCISCO 49ERS. L BUFFALO BILLS. W AT SAS SEATHS SEATHER SAINTS. W AT SAS SEATHER SEATHER SAINTS. W AT SAS SEATHER SEATHER SAINTS. W AT TENNESSEE TITANS. L AT BAILTSTANDARD SEELERS. L AT BAILTSTANDARD SEELERS. L AT BAILTSTANDARD SEELERS. L AT PITTSBURGH STEELERS. L AT PITTSBU	2011 SCOACH: I SCORE 24-38 15-10 20-7 20-23 21-24 32-39 14-22 21-27 17-23 31-49 10-26 30-34 7-23 31-49 10-26 SCOACH: I SCORE 27-17 22-24 8-13 23-20 30-20 27-17 34-12 24-17 17-24 24-31 23-20 7-35	MARVIN L ATT. 68,756 64,071 72,887 66,731 63,888 67,665 63,179 65,626 67,404 55,654 78,903 57,501 564,194 71,088 ATT. 67,321 73,281 43,363 41,142 61,799 52,086 66,004 69,143 63,262 71,320 48,260 63,697	ATH IN AFC NORTH EWIS STADIUM/NOTES Gillette Stadium Paul Brown Stadium Bank of America Stadium Cleveland Browns Stadium Paul Brown Stadium Paul Brown Stadium Georgia Dome Paul Brown Stadium/Monday night Lucas Oil Stadium Paul Brown Stadium/Monday night Lucas Oil Stadium Paul Brown Stadium Paul Brown Stadium Heinz Field Paul Brown Stadium Paul Brown Stadium Paul Brown Stadium Paul Brown Stadium Regular-season home att.: 482,917 STADIUM/NOTES Cleveland Browns Stadium Sport Authority Field at Mile High Paul Brown Stadium Paul Brown Stadium Paul Brown Stadium Paul Brown Stadium CerturyLink Field Paul Brown Stadium CenturyLink Field Paul Brown Stadium M&T Bank Stadium M&T Bank Stadium Paul Brown Stadium M&T Bank Stadium Paul Brown Stadium M&T Bank Stadium Paul Brown Stadium M&T Bank Stadium Paul Brown Stadium M&T Bank Stadium Paul Brown Stadium M&T Bank Stadium Paul Brown Stadium Paul Brown Stadium Paul Brown Stadium Paul Brown Stadium Paul Brown Stadium Paul Brown Stadium Paul Brown Stadium Paul Brown Stadium Paul Brown Stadium Paul Brown Stadium Paul Brown Stadium Paul Brown Stadium Paul Brown Stadium Paul Brown Stadium Paul Brown Stadium Paul Brown Stadium Paul Brown Stadium	DATE Sept. 7 Sept. 14 Sept. 21 Sept. 21 Sept. 20 Cot. 19 Oct. 26 Nov. 2 Nov. 6 Nov. 16 Nov. 23 Nov. 30 Dec. 7 Dec. 14 Dec. 22 Dec. 28 REGULA Jan. 4 12-4-0 DATE Sept. 13 Sept. 20 Sept. 27 Oct. 4 Oct. 11 Oct. 18 Nov. 5 Nov. 1 Nov. 5 Nov. 1 Nov. 5 Nov. 1 Nov. 5 Nov. 1 Nov. 5 Nov. 1 Nov. 22 Nov. 29 Dec. 26	OPPONENT at Baltimore Ravens ATLANTA FALCONS. TENNESSEE TITANS —BYE— at New England Patriots CAROLINA PANTHERS at Indianapolis Colts BALTIMORE RAVENS. JACKSONVILLE JAGUARS CLEVELAND BROWNS at New Orleans Saints at Houston Texans. at Tampa Bay Buccaneers. PITTSBURGH STEELERS. at Cleveland Browns. DENVER BRONCOS. at Pittsburgh Steelers R-SEASON TOTALS at Indianapolis Colts (6-2 HOME, 6-2 ROAL OPPONENT at Oakland Raiders. SAN DIEGO CHARGERS ANASAS CITY CHIEFS. SEATTLE SEAHAWKS at Buffalo Bills. — BYE — at Pittsburgh Steelers CLEVELAND BROWNS HOUSTON TEXANS at Arizona Cardinals ST. LOUIS RAMS. at Cleveland Browns.	W-L	COACH: SCORE 23-16 24-10 33-7 17-43 *37-37 0-27 27-24 33-23 3-24 27-10 22-13 14-13 21-42 30-0 37-28 17-27 365-344 WILD CARR 10-26 2011 COACH: SCORE 33-13 24-19 28-24 36-21 *27-24 34-21 16-10 31-10 6-10 31-34 31-7 37-3	MARVIN I ATT. 70,925 58,574 56,743 68,756 57,053 66,593 66,593 55,711 60,057 65,871 66,107 64,697 D PLAYOF 63,385 5 MARVIN I ATT. 54,500 57,579 75,498 65,004 69,593 64,750 65,816 61,381 64,745 61,022 64,775	(WILD CARD QUALIFIER) EWIS STADIUM/NOTES M&T Bank Stadium Paul Brown Stadium Paul Brown Stadium Paul Brown Stadium/*OT Lucas Oil Stadium Paul Brown Stadium/*OT Lucas Oil Stadium Paul Brown Stadium/Thursday night Mercedes-Benz Superdome NRG Stadium Raymond James Stadium Paul Brown Stadium/Monday night Mercedes-Benz Superdome NRG Stadium Raymond James Stadium Paul Brown Stadium Paul Brown Stadium/Monday night Heinz Field/Sunday night (flexed from 1) Regular-season home att.: 485,628 F Lucas Oil Stadium 1ST IN AFC NORTH EWIS STADIUM/NOTES O.co Coliseum Paul Brown Stadium *OT Ralph Wilson Stadium/*Inursday night Paul Brown Stadium/*Inursday night
4-12-0 DATE Sept. 19 Sept. 19 Sept. 26 Oct. 3 Oct. 10 Oct. 17 Oct. 24 Oct. 31 Nov. 8 Nov. 14 Nov. 21 Dec. 19 Dec. 26 Jan. 2 REGULA 9-7-0 (DATE Sept. 11 Sept. 18 Sept. 25 Oct. 2 Oct. 30 Nov. 6 Nov. 13 Nov. 27 Dec. 4 Dec. 11	(3-5 HOME, 1-7 ROAD) HEAD (OPPONENT W-L at New England Patriots L BALTIMORE RAVENS. W at Carolina Panthers W at Cleveland Browns L TAMPA BAY BUCCANEERS L — BYE — at Atlanta Falcons L MIAMI DOLPHINS L PITTSBURGH STEELERS L at Indianapolis Colts. L BUFFALO BILLS. L at N.Y. Jets L AT PITSBURGH STEELERS L L EW ORLEANS SAINTS L at Pittsburgh Steelers L CLEVELAND BROWNS W SAN DIEGO CHARGERS W at Baltimore Ravens L 4-4 HOME, 5-3 ROAD) HEAD (OPPONENT W-L at Cleveland Browns W-L at Cleveland Browns W-L at Cleveland Browns W-L at Cleveland Browns W-L at Cleveland Browns W-L at Cleveland Browns W-L at Cleveland Browns W-L at Cleveland Browns W-L at Cleveland Browns W-L at Cleveland Browns W-L at Cleveland Browns W-L at Cleveland Browns W-L at Cleveland Browns W-L at Cleveland Browns W-L at Cleveland Browns W-L at Seattle Seahawks W-R at Jacksonville Jaguars W-R at Seattle Seahawks W-R at Seattle Seahawks W-R at Pittsburgh Steelers L at Baltimore Ravens L cleveland Browns W-R at Pittsburgh Steelers L at Pittsburgh Steelers L at Pittsburgh Steelers L cleveland Browns L cleveland Browns W-R at Pittsburgh Steelers L at Pittsburgh Steelers L cleveland Browns L cleveland Browns W-R at Pittsburgh Steelers L cleveland Browns L cleveland Browns W-R at Pittsburgh Steelers L cleveland Browns L cleveland Browns L cleveland Browns W-R at Pittsburgh Steelers L cleveland Browns L cleveland	2011 SCOACH: 24-38 15-10 20-7 20-23 21-24 32-39 14-22 21-27 17-23 31-49 10-26 30-34 7-23 31-9-17 34-20 7-13 322-395 COACH: COACH: 32-395 COACH: 32-395 32-395 32-395 34-12 24-17 17-24 41-17 17-24 24-17 17-24 24-31 23-20 7-35 19-20	MARVIN L ATT. 68,756 64,071 72,887 66,731 63,888 67,665 63,179 65,626 67,404 55,654 78,903 59,963 57,501 ATT. 67,321 73,281 43,363 41,142 61,799 52,068 66,004 69,143 63,262 71,320 48,260 63,697 41,202	ATH IN AFC NORTH EWIS STADIUM/NOTES Gillette Stadium Paul Brown Stadium Bank of America Stadium Cleveland Browns Stadium Paul Brown Stadium Paul Brown Stadium Paul Brown Stadium Paul Brown Stadium/Monday night Lucas Oil Stadium Paul Brown Stadium/Monday night Lucas Oil Stadium New Meadowlands/Thursday night Paul Brown Stadium New Meadowlands/Thursday night Paul Brown Stadium Paul Brown Stadium Paul Brown Stadium Paul Brown Stadium Paul Brown Stadium Regular-season home att.: 482,917 STADIUM/NOTES Cleveland Browns Stadium Sport Authority Field at Mile High Paul Brown Stadium Paul Brown Stadium Paul Brown Stadium CenturyLink Field LP Field Paul Brown Stadium	DATE Sept. 7 Sept. 14 Sept. 21 Sept. 28 Oct. 5 Oct. 12 Oct. 19 Oct. 26 Nov. 16 Nov. 2 Nov. 6 Nov. 16 Nov. 22 Dec. 14 Dec. 22 Dec. 28 REGULA Jan. 4 12-4-0 DATE Sept. 13 Sept. 20 Sept. 27 Oct. 41 Oct. 18 Oct. 25 Nov. 16 Nov. 5 Nov. 16 Nov. 22 Nov. 29 Dec. 6 Dec. 13	OPPONENT at Baltimore Ravens ATLANTA FALCONS. TENNESSEE TITANS —BYE— at New England Patriots CAROLINA PANTHERS at Indianapolis Colts BALTIMORE RAVENS JACKSONVILLE JAGUARS CLEVELAND BROWNS at New Orleans Saints at Houston Texans. at Tampa Bay Buccaneers. PITTSBURGH STEELERS at Cleveland Browns DENVER BRONCOS. at Pittsburgh Steelers R-SEASON TOTALS at Indianapolis Colts (6-2 HOME, 6-2 ROAL HE OPPONENT at Oakland Raiders. SAN DIEGO CHARGERS at Baltimore Ravens KANSAS CITY CHIEFS. SEATTLE SEAHAWKS at Buffalo Bills. —BYE— at Pittsburgh Steelers CLEVELAND BROWNS HOUSTON TEXANS at Arizona Cardinals ST. LOUIS RAMS at Cleveland Browns. PITTSBURGH STEELERS.	W-L	SOACH: SCORE 23-16 24-10 33-7 17-43 *37-37 0-27 27-24 33-23 3-24 27-10 22-13 21-42 30-0 37-28 17-27 365-344 WILD CACH: SCORE 33-13 24-19 28-24 36-21 16-10 31-10 6-10 31-34 31-7 37-3 37-3 37-3 37-3 37-3 37-3 37-3	MARVIN L ATT. 70,925 58,574 56,743 68,756 57,053 66,539 55,711 60,057 756,340 65,512 67,431 66,107 64,697 D PLAYOF 63,385 5 MARVIN L ATT. 54,500 65,512 66,107 64,697 70,970 57,498 65,044 69,593 64,750 65,816 61,381 64,745 61,022 64,775	(WILD CARD QUALIFIER) EWIS STADIUM/NOTES M&T Bank Stadium Paul Brown Stadium Paul Brown Stadium Paul Brown Stadium/*OT Lucas Oil Stadium Paul Brown Stadium/*DT Paul Brown Stadium/*DT Paul Brown Stadium/*DT Paul Brown Stadium/*DT Paul Brown Stadium/*Drusday night Mercedes-Benz Superdome NRG Stadium Raymond James Stadium Paul Brown Stadium Paul Brown Stadium Paul Brown Stadium Paul Brown Stadium Paul Brown Stadium Paul Brown Stadium Stadium/*Double of the Stadium Paul Brown Stadium Paul Brown Stadium STEIN AFC NORTH EWIS STADIUM/NOTES O.co Coliseum Paul Brown Stadium M&T Bank Stadium Paul Brown Stadium Paul Brown Stadium Heinz Field Paul Brown Stadium Heinz Field Paul Brown Stadium/*OT Ralph Wilson Stadium Heinz Field Paul Brown Stadium/Monday night U. of Phoenix Stadium/Monday night Paul Brown Stadium/Monday night Paul Brown Stadium/Form Stadium Paul Brown Stadium/Form Stadium Paul Brown Stadium/Form Stadium Paul Brown Stadium/Form Stadium Paul Brown Stadium/Form Stadium Paul Brown Stadium/Form Stadium Paul Brown Stadium/Form Stadium Paul Brown Stadium Paul Brown Stadium Paul Brown Stadium Paul Brown Stadium Paul Brown Stadium Paul Brown Stadium Paul Brown Stadium Paul Brown Stadium Paul Brown Stadium Paul Brown Stadium Paul Brown Stadium
### A-12-0 DATE Sept. 12 Sept. 19 Sept. 26 Oct. 3 Oct. 17 Oct. 24 Oct. 31 Nov. 8 Nov. 14 Nov. 25 Dec. 12 Dec. 19 Dec. 26 Jan. 2 REGULA P-7-0 (DATE Sept. 18 Sept. 25 Oct. 2 Oct. 30 Nov. 6 Nov. 13 Nov. 27 Dec. 4 Dec. 11 Dec. 18	(3-5 HOME, 1-7 ROAD) HEAD (OPPONENT W-L at New England Patriots L BALTIMORE RAVENS. W at Carolina Panthers W t at Cleveland Browns L TAMPA BAY BUCCANEERS L — BYE — at Atlanta Falcons L MIAMI DOLPHINS L PITTSBURGH STEELERS L at Indianapolis Colts. L BUFFALO BILLS L at NY. Jets L AT NY. Jets L AT PITSBURGH STEELERS L at PITSBURGH STEELERS L AT PITSBURGH STEELERS L AT NY. Jets L NEW ORLEANS SAINTS L AT PITSBURGH STEOMYNS W SAN DIEGO CHARGERS W AT BALTIMORY SAINTS L AT PITSBURGH STEAD A-12-0 HEAD (OPPONENT L AT Cleveland Browns L AT Cleveland Browns W AT L Cleveland Browns W AT L CLEVELAND BROWNS W W INDIANAPOLIS COLTS W INDIANAPOLIS COLTS W HEAD (BUFFALO BILLS W AT JACKSONVILL SW AT TENNESSE TITELERS L AT SEATION TETELERS L AT SEATION STEELERS L AT SEATION S	2011 SCOACH: SCORE 24-38 15-10 20-7 20-23 21-24 32-39 14-22 21-27 17-23 31-49 10-26 30-34 7-23 19-17 34-20 7-13 322-395 2011 SCORE 27-17 22-24 8-13 23-20 30-20 27-17 34-12 24-17 17-24 24-31 23-20 7-35 19-20 20-13	MARVIN L ATT. 68,756 64,071 72,887 66,731 63,888 67,665 63,179 66,7404 55,654 78,903 59,963 57,501 55,501 57,501 54,194 71,088 MARVIN L ATT. 67,321 73,281 73,281 61,799 52,068 66,004 69,143 63,262 71,320 68,697 41,202 56,431	ATH IN AFC NORTH EWIS STADIUM/NOTES Gillette Stadium Paul Brown Stadium Bank of America Stadium Cleveland Browns Stadium Paul Brown Stadium Paul Brown Stadium Paul Brown Stadium Paul Brown Stadium/Monday night Lucas Oil Stadium Paul Brown Stadium New Meadowlands/Thursday night Paul Brown Stadium Paul Brown Stadium Paul Brown Stadium Paul Brown Stadium Paul Brown Stadium Paul Brown Stadium Regular-season home att.: 482,917 3RD IN AFC NORTH (WILD CARD QUALIFIER) EWIS STADIUM/NOTES Cleveland Brown Stadium Paul Brown Stadium Paul Brown Stadium CenturyLink Field Paul Brown Stadium CenturyLink Field LP Field Paul Brown Stadium	DATE Sept. 7 Sept. 14 Sept. 21 Sept. 28 Oct. 5 Oct. 12 Oct. 12 Oct. 26 Nov. 2 Nov. 6 Nov. 16 Nov. 23 Nov. 30 Dec. 7 Dec. 14 Dec. 22 Dec. 28 REGULA Jan. 4 12-4-0 DATE Sept. 13 Sept. 20 Sept. 27 Oct. 4 Oct. 11 Oct. 18 Oct. 25 Nov. 16 Nov. 22 Nov. 29 Dec. 6 Dec. 13 Dec. 20	HE OPPONENT at Baltimore Ravens ATLANTA FALCONS. TENNESSEE TITANS —BYE— at New England Patriots CAROLINA PANTHERS at Indianapolis Colts BALTIMORE RAVENS JACKSONVILLE JAGUARS CLEVELAND BROWNS at New Orleans Saints at Houston Texans. at Tampa Bay Buccaneers. PITTSBURGH STEELERS at Cleveland Browns DENVER BRONCOS. at Pittsburgh Steelers R-SEASON TOTALS at Indianapolis Colts (6-2 HOME, 6-2 ROAD HE OPPONENT at Oakland Raiders. SAN DIEGO CHARGERS at Baltimore Ravens KANSAS CITY CHIEFS SEATTLE SEAHAWKS at Buffalo Bills. — BYE— at Pittsburgh Steelers CLEVELAND BROWNS HOUSTON TEXANS at Cleveland Browns HOUSTON TEXANS at Cleveland Browns ST. LOUIS RAMS at Cleveland Browns PITTSBURGH STEELERS at San Francisco 49ers.	W-L	SOACH: SCORE 23-16 24-10 33-7 17-43 *37-37 0-27 27-24 27-10 22-13 14-13 21-42 30-0 37-28 17-27 365-344 WILD CARE 10-26 2011 SCORE 33-13 24-19 28-24 36-21 *27-24 31-10 6-10 31-30 31-7 37-3 37-3 20-33 20-413	MARVIN L ATT. 70,925 58,574 56,743 68,756 57,053 66,539 55,711 60,057 65,871 73,073 71,777 56,340 65,512 67,431 66,107 64,697 — D PLAYOF 63,385 5 MARVIN L ATT. 54,500 57,579 65,564 69,593 64,750 65,816 61,381 64,745 61,022 64,775 65,564 70,799	(WILD CARD QUALIFIER) EWIS STADIUM/NOTES M&T Bank Stadium Paul Brown Stadium Paul Brown Stadium/*OT Lucas Oil Stadium Paul Brown Stadium/*OT Lucas Oil Stadium Paul Brown Stadium/*Draul Brown Stadium/*Draul Brown Stadium/*Draul Brown Stadium/*Draul Brown Stadium/*Draul Brown Stadium Paul Brown Stadium/Nonday night Heinz Field/Sunday night (flexed from 1) Regular-season home att.: 485,628 F Lucas Oil Stadium STADIUM/NOTES O.co Coliseum Paul Brown Stadium Heinz Field Paul Brown Stadium/*OT Ralph Wilson Stadium Heinz Field Paul Brown Stadium/Inursday night Paul Brown Stadium/Inursday night Paul Brown Stadium/Inursday night Paul Brown Stadium Paul Brown Stadium FirstEnergy Stadium FirstEnergy Stadium Faul Brown Stadium FirstEnergy Stadium Paul Brown Stadium FirstEnergy Stadium Paul Brown Stadium FirstEnergy Stadium Levi's Stadium (flexed from 8:30 to 4:25)
4-12-0 DATE Sept. 12 Sept. 19 Sept. 26 Oct. 3 Oct. 10 Oct. 17 Oct. 24 Oct. 31 Nov. 8 Nov. 14 Nov. 25 Dec. 5 Dec. 12 Dec. 19 Dec. 26 Jan. 2 REGULA 9-7-0 (DATE Sept. 11 Sept. 18 Sept. 25 Oct. 2 Oct. 9 Oct. 16 Oct. 23 Oct. 30 Nov. 6 Nov. 13 Nov. 27 Dec. 4 Dec. 11	(3-5 HOME, 1-7 ROAD) HEAD (OPPONENT W-L at New England Patriots L BALTIMORE RAVENS. W at Carolina Panthers W at Cleveland Browns L TAMPA BAY BUCCANEERS L — BYE — at Atlanta Falcons L MIAMI DOLPHINS L PITTSBURGH STEELERS L at Indianapolis Colts. L BUFFALO BILLS. L at N.Y. Jets L AT PITSBURGH STEELERS L L EW ORLEANS SAINTS L at Pittsburgh Steelers L CLEVELAND BROWNS W SAN DIEGO CHARGERS W at Baltimore Ravens L 4-4 HOME, 5-3 ROAD) HEAD (OPPONENT W-L at Cleveland Browns W-L at Cleveland Browns W-L at Cleveland Browns W-L at Cleveland Browns W-L at Cleveland Browns W-L at Cleveland Browns W-L at Cleveland Browns W-L at Cleveland Browns W-L at Cleveland Browns W-L at Cleveland Browns W-L at Cleveland Browns W-L at Cleveland Browns W-L at Cleveland Browns W-L at Cleveland Browns W-L at Cleveland Browns W-L at Seattle Seahawks W-R at Jacksonville Jaguars W-R at Seattle Seahawks W-R at Seattle Seahawks W-R at Pittsburgh Steelers L at Baltimore Ravens L cleveland Browns W-R at Pittsburgh Steelers L at Pittsburgh Steelers L at Pittsburgh Steelers L cleveland Browns L cleveland Browns W-R at Pittsburgh Steelers L at Pittsburgh Steelers L cleveland Browns L cleveland Browns W-R at Pittsburgh Steelers L cleveland Browns L cleveland Browns W-R at Pittsburgh Steelers L cleveland Browns L cleveland Browns L cleveland Browns W-R at Pittsburgh Steelers L cleveland Browns L cleveland	2011 SCOACH: I SCORE 24-38 15-10 20-7 20-23 21-24 32-39 14-22 21-27 17-23 31-49 10-26 30-34 7-23 19-17 34-20 7-13 322-395 201 SCOACH: I SCORE 27-17 22-24 8-13 23-20 30-20 27-17 34-12 24-17 17-24 24-31 23-20 20-13 23-16	MARVIN L ATT. 68,756 64,071 72,887 66,731 63,888 67,665 63,179 65,626 67,404 55,654 78,903 57,501 56,41,94 71,088 ATT. 67,321 73,281 43,363 41,142 61,799 52,068 66,004 69,143 63,262 71,320 48,260 66,014 63,262 71,320 48,260 66,044 69,143 63,262 71,320 64,044 63,262 71,320 64,044 63,262 71,320 64,044 63,262 71,320 64,044 63,262 71,320 64,044 63,262 71,320 64,044 63,262 71,320 64,044 63,262 71,320 64,044 63,262 71,320 64,044 63,262 71,320 64,044 63,262 71,320 64,044 63,262 71,320 64,044 64,243	ATH IN AFC NORTH EWIS STADIUM/NOTES Gillette Stadium Paul Brown Stadium Bank of America Stadium Cleveland Browns Stadium Paul Brown Stadium Paul Brown Stadium Paul Brown Stadium Paul Brown Stadium/Monday night Lucas Oil Stadium Paul Brown Stadium/Monday night Lucas Oil Stadium New Meadowlands/Thursday night Paul Brown Stadium New Meadowlands/Thursday night Paul Brown Stadium Paul Brown Stadium Paul Brown Stadium Paul Brown Stadium Paul Brown Stadium Regular-season home att.: 482,917 STADIUM/NOTES Cleveland Browns Stadium Sport Authority Field at Mile High Paul Brown Stadium Paul Brown Stadium Paul Brown Stadium CenturyLink Field LP Field Paul Brown Stadium	DATE Sept. 7 Sept. 14 Sept. 21 Sept. 28 Oct. 5 Oct. 12 Oct. 19 Oct. 26 Nov. 16 Nov. 2 Nov. 6 Nov. 16 Nov. 22 Dec. 14 Dec. 22 Dec. 28 REGULA Jan. 4 12-4-0 DATE Sept. 13 Sept. 20 Sept. 27 Oct. 41 Oct. 18 Oct. 25 Nov. 16 Nov. 5 Nov. 16 Nov. 22 Nov. 29 Dec. 6 Dec. 13	OPPONENT at Baltimore Ravens ATLANTA FALCONS. TENNESSEE TITANS —BYE— at New England Patriots CAROLINA PANTHERS at Indianapolis Colts BALTIMORE RAVENS JACKSONVILLE JAGUARS CLEVELAND BROWNS at New Orleans Saints at Houston Texans. at Tampa Bay Buccaneers. PITTSBURGH STEELERS at Cleveland Browns DENVER BRONCOS. at Pittsburgh Steelers R-SEASON TOTALS at Indianapolis Colts (6-2 HOME, 6-2 ROAL HE OPPONENT at Oakland Raiders. SAN DIEGO CHARGERS at Baltimore Ravens KANSAS CITY CHIEFS. SEATTLE SEAHAWKS at Buffalo Bills. —BYE— at Pittsburgh Steelers CLEVELAND BROWNS HOUSTON TEXANS at Arizona Cardinals ST. LOUIS RAMS at Cleveland Browns. PITTSBURGH STEELERS.	W-L	SOACH: SCORE 23-16 24-10 33-7 17-43 *37-37 0-27 27-24 27-10 22-13 14-13 21-42 30-0 37-28 17-27 365-344 WILD CARE 10-26 2011 SCORE 33-13 24-19 28-24 36-21 *27-24 31-10 6-10 31-30 31-7 37-3 37-3 20-33 20-413	MARVIN L ATT. 70,925 58,574 56,743 68,756 57,053 66,539 55,711 60,057 756,340 65,512 67,431 66,107 64,697 D PLAYOF 63,385 5 MARVIN L ATT. 54,500 65,512 66,107 64,697 70,970 57,498 65,044 69,593 64,750 65,816 61,381 64,745 61,022 64,775	(WILD CARD QUALIFIER) EWIS STADIUM/NOTES M&T Bank Stadium Paul Brown Stadium Paul Brown Stadium Paul Brown Stadium Paul Brown Stadium/OT Lucas Oil Stadium Paul Brown Stadium/Paul Brown Stadium Paul Brown Stadium/Paul Brown Stadium Paul Brown Stadium/Paul Brown Stadium Paul Brown Stadium/Inursday night Mercedes-Benz Superdome NRG Stadium Paul Brown Stadium/Paul Brown Stadium Paul Brown Stadium Paul Brown Stadium Paul Brown Stadium/Indray night Heinz Field/Sunday night (flexed from 1) Regular-season home att.: 485,628 F Lucas Oil Stadium 1ST IN AFC NORTH EWIS STADIUM/NOTES O.co Coliseum Paul Brown Stadium M&T Bank Stadium Paul Brown Stadium Paul Brown Stadium Heinz Field Paul Brown Stadium Heinz Field Paul Brown Stadium/Thursday night Paul Brown Stadium/Monday night U. of Phoenix Stadium/Monday night Paul Brown Stadium Paul Brown Stadium Paul Brown Stadium Paul Brown Stadium Paul Brown Stadium Paul Brown Stadium Paul Brown Stadium Paul Brown Stadium Paul Brown Stadium Paul Brown Stadium Paul Brown Stadium Paul Brown Stadium Paul Brown Stadium
4-12-0 DATE Sept. 12 Sept. 19 Sept. 26 Oct. 3 Oct. 10 Oct. 17 Oct. 24 Oct. 31 Nov. 8 Nov. 14 Nov. 25 Dec. 5 Dec. 12 Dec. 12 Dec. 12 Dec. 12 Dec. 19 Dec. 26 Jan. 2 REGULA 9-7-0 (DATE Sept. 11 Sept. 18 Sept. 25 Oct. 2 Oct. 2 Oct. 2 Oct. 2 Oct. 3 Oct. 30 Nov. 6 Nov. 13 Nov. 20 Nov. 27 Dec. 4 Dec. 11 Dec. 18 Dec. 12 Dec. 19 Dec. 11 Dec. 18 Dec. 24 Jan. 1	(3-5 HOME, 1-7 ROAD) HEAD (OPPONENT W-L at New England Patriots L BALTIMORE RAVENS. W at Carolina Panthers W at Cleveland Browns L TAMPA BAY BUCCANEERS L BYE — at Atlanta Falcons L MIAMI DOLPHINS L TITSBURGH STEELERS L at Indianapolis Colts. L BUFFALO BILLS. L at NY, Jets L AT PITSBURGH STEELERS L CLEVELAND BROWNS W SAN DIEGO CHARGERS W at Baltimore Ravens L R-SEASON TOTALS 4-12-0 COPPONENT W-L at Cleveland Browns W-L at Cleveland Browns W-L at Cleveland Browns W-L at Cleveland Browns W-L at Cleveland Browns W-L at Cleveland Browns W-L at Cleveland Browns W-L at Cleveland Browns W-L at Cleveland Browns W-L at Cleveland Browns W-L at Cleveland Browns W-L at Cleveland Browns W-L at Cleveland Browns W-L at Cleveland Browns W-L at Cleveland Browns W-L at Cleveland Browns W-L at Jacksonville Jaguars W-W INDIANAPOLIS COLTS W-BYE — BYE — at Seattle Seahawks W-L at Seattle Se	2011 SCOACH: 1 20-7 20-23 21-24 32-39 14-22 21-27 17-23 31-49 10-26 30-34 7-23 31-9-17 34-20 7-13 322-395 COACH: 1 COACH: 1 27-17 22-24 8-13 23-20 27-17 34-12 24-17 17-24 24-31 23-20 7-35 19-20 20-13 23-16 16-24 344-323	MARVIN L ATT. 68,756 64,071 72,887 66,731 63,888 67,665 63,179 6	ATH IN AFC NORTH EWIS STADIUM/NOTES Gillette Stadium Paul Brown Stadium Bank of America Stadium Cleveland Browns Stadium Paul Brown Stadium Paul Brown Stadium Paul Brown Stadium Paul Brown Stadium/Monday night Lucas Oil Stadium Paul Brown Stadium New Meadowlands/Thursday night Paul Brown Stadium New Meadowlands/Thursday night Paul Brown Stadium Paul Brown Stadium Paul Brown Stadium Paul Brown Stadium Paul Brown Stadium Regular-season home att.: 482,917 STADIUM/NOTES Cleveland Browns Stadium Sport Authority Field at Mile High Paul Brown Stadium Paul Brown Stadium Paul Brown Stadium CenturyLink Field LP Field Paul Brown Stadium Paul Brown Stadium Paul Brown Stadium Paul Brown Stadium Paul Brown Stadium Paul Brown Stadium Paul Brown Stadium Paul Brown Stadium Paul Brown Stadium Paul Brown Stadium Paul Brown Stadium Paul Brown Stadium Belinz Field Paul Brown Stadium Paul Brown Stadium Paul Brown Stadium Belinz Field Paul Brown Stadium Paul Brown St	DATE Sept. 7 Sept. 14 Sept. 21 Sept. 21 Sept. 20 Cct. 19 Oct. 26 Nov. 2 Nov. 6 Nov. 30 Dec. 7 Dec. 14 Dec. 22 Dec. 28 REGULA Jan. 4 12-4-0 DATE Sept. 13 Sept. 20 Sept. 27 Oct. 4 Oct. 11 Oct. 18 Nov. 2 Nov. 2 Nov. 2 Nov. 2 Nov. 2 Nov. 2 Nov. 2 Nov. 30 Dec. 20 Dec. 23 Jec. 20 Jec. 23 Jec. 20 Jec. 23 Jec. 20 Jec. 23 Jec. 20 Jec. 28 Jan. 3	OPPONENT at Baltimore Ravens ATLANTA FALCONS. TENNESSEE TITANS —BYE— at New England Patriots CAROLINA PANTHERS at Indianapolis Colts BALTIMORE RAVENS. JACKSONVILLE JAGUARS CLEVELAND BROWNS at New Orleans Saints at Houston Texans. at Tampa Bay Buccaneers. PITTSBURGH STEELERS. at Cleveland Browns. DENVER BRONCOS. at Pittsburgh Steelers R-SEASON TOTALS at Indianapolis Colts (6-2 HOME, 6-2 ROAL HE OPPONENT at Oakland Raiders. SAN DIEGO CHARGERS SAN DIEGO CHARGERS KANSAS CITY CHIEFS. SEATTLE SEAHAWKS at Buffalo Bills. — BYE — at Pittsburgh Steelers CLEVELAND BROWNS HOUSTON TEXANS at Arizona Cardinals ST. LOUIS RAMS at Cleveland Browns. PITTSBURGH STEELERS. at San Francisco 49ers at Denver Broncos. BALTIMORE RAVENS.	W-L	SOACH: SCORE 23-16 24-10 33-7 17-43 *37-37 0-27 27-24 33-23 3-24 27-10 22-13 14-13 21-42 30-0 37-28 17-27 365-344 WILD CARR 10-26 2011 COACH: SCORE 33-13 24-19 28-24 36-21 *27-24 34-21 16-10 31-10 6-10 31-34 31-7 37-3 20-33 24-14 *17-20	MARVIN I ATT. 70,925 58,574 56,743 68,756 57,053 66,593 65,711 60,057 65,871 65,612 67,431 66,107 64,697 64,697 64,697 65,816 61,381 64,750 65,816 61,381 64,755 65,664 70,799 76,868	(WILD CARD QUALIFIER) EWIS STADIUM/NOTES M&T Bank Stadium Paul Brown Stadium Paul Brown Stadium Paul Brown Stadium/OT Lucas Oil Stadium/OT Lucas Oil Stadium Paul Brown Stadium Paul Brown Stadium Paul Brown Stadium Paul Brown Stadium Paul Brown Stadium Paul Brown Stadium Paul Brown Stadium Paul Brown Stadium Paul Brown Stadium Paul Brown Stadium Paul Brown Stadium Paul Brown Stadium Paul Brown Stadium Paul Brown Stadium Paul Brown Stadium Paul Brown Stadium Paul Brown Stadium Paul Brown Stadium Paul Brown Stadium STADIUM/NOTES O.co Coliseum Paul Brown Stadium Heinz Field Paul Brown Stadium Paul Brown Stadium/Thursday night Paul Brown Stadium/Monday night Paul Brown Stadium/Inursday night Paul Brown Stadium/Pot Stadium
4-12-0 DATE Sept. 12 Sept. 19 Sept. 26 Oct. 3 Oct. 10 Oct. 17 Oct. 24 Oct. 31 Nov. 8 Nov. 14 Nov. 25 Dec. 5 Dec. 12 Dec. 12 Dec. 12 Dec. 19 Dec. 26 Jan. 2 REGULA P-7-0 (DATE Sept. 11 Sept. 18 Sept. 25 Oct. 2 Oct. 2 Oct. 2 Oct. 3 Oct. 30 Nov. 6 Nov. 13 Nov. 20 Nov. 27 Dec. 14 Dec. 11 Dec. 18 Dec. 12 Dec. 18 Dec. 18 Dec. 24 Jan. 1	(3-5 HOME, 1-7 ROAD) HEAD (OPPONENT W-L at New England Patriots L BALTIMORE RAVENS. W at Carolina Panthers W at Cleveland Browns L TAMPA BAY BUCCANEERS L BYE — at Atlanta Falcons L MIAMI DOLPHINS L TITSBURGH STEELERS L at Indianapolis Colts. L BUFFALO BILLS. L at NY, Jets L AT PITSBURGH STEELERS L CLEVELAND BROWNS W SAN DIEGO CHARGERS W at Baltimore Ravens L R-SEASON TOTALS 4-12-0 COPPONENT W-L at Cleveland Browns W-L at Cleveland Browns W-L at Cleveland Browns W-L at Cleveland Browns W-L at Cleveland Browns W-L at Cleveland Browns W-L at Cleveland Browns W-L at Cleveland Browns W-L at Cleveland Browns W-L at Cleveland Browns W-L at Cleveland Browns W-L at Cleveland Browns W-L at Cleveland Browns W-L at Cleveland Browns W-L at Cleveland Browns W-L at Cleveland Browns W-L at Jacksonville Jaguars W-W INDIANAPOLIS COLTS W-BYE — BYE — at Seattle Seahawks W-L at Seattle Se	2011 SCOACH: 4 SCORE 24-38 15-10 20-7 20-23 21-24 32-39 14-22 21-27 17-23 31-49 10-26 30-34 7-23 19-17 34-20 7-13 322-395 2011 SCORE 27-17 22-24 8-13 23-20 30-20 27-17 34-12 24-17 17-24 24-31 123-20 7-35 19-20 7-35 19-20 30-20 30-20 30-20 30-20 30-20 30-30 3	MARVIN L ATT. 68,756 64,071 72,887 66,731 63,888 67,665 63,179 66,7404 55,654 78,903 59,963 57,501 55,501 57,501 54,194 71,088 MARVIN L ATT. 67,321 73,281 73,281 73,281 73,281 41,42 61,799 66,004 69,143 63,262 71,320 63,697 41,202 56,431 41,273 63,439 PLAYOF	ATH IN AFC NORTH EWIS STADIUM/NOTES Gillette Stadium Paul Brown Stadium Bank of America Stadium Cleveland Browns Stadium Paul Brown Stadium Paul Brown Stadium Paul Brown Stadium Paul Brown Stadium/Monday night Lucas Oil Stadium Paul Brown Stadium New Meadowlands/Thursday night Paul Brown Stadium New Meadowlands/Thursday night Paul Brown Stadium Paul Brown Stadium Paul Brown Stadium Paul Brown Stadium Paul Brown Stadium Regular-season home att.: 482,917 STADIUM/NOTES Cleveland Browns Stadium Sport Authority Field at Mile High Paul Brown Stadium Paul Brown Stadium Paul Brown Stadium CenturyLink Field LP Field Paul Brown Stadium Paul Brown Stadium Paul Brown Stadium Paul Brown Stadium Paul Brown Stadium Paul Brown Stadium Paul Brown Stadium Paul Brown Stadium Paul Brown Stadium Paul Brown Stadium Paul Brown Stadium Paul Brown Stadium Belinz Field Paul Brown Stadium Paul Brown Stadium Paul Brown Stadium Belinz Field Paul Brown Stadium Paul Brown St	DATE Sept. 7 Sept. 14 Sept. 21 Sept. 21 Sept. 20 Cct. 19 Oct. 26 Nov. 2 Nov. 6 Nov. 30 Dec. 7 Dec. 14 Dec. 22 Dec. 28 REGULA Jan. 4 12-4-0 DATE Sept. 13 Sept. 20 Sept. 27 Oct. 4 Oct. 11 Oct. 18 Nov. 2 Nov. 2 Nov. 2 Nov. 2 Nov. 2 Nov. 2 Nov. 2 Nov. 30 Dec. 20 Dec. 23 Jec. 20 Jec. 23 Jec. 20 Jec. 23 Jec. 20 Jec. 23 Jec. 20 Jec. 28 Jan. 3	OPPONENT at Baltimore Ravens ATLANTA FALCONS. TENNESSEE TITANS —BYE— at New England Patriots CAROLINA PANTHERS at Indianapolis Colts BALTIMORE RAVENS JACKSONVILLE JAGUARS CLEVELAND BROWNS at New Orleans Saints at Houston Texans. at Tampa Bay Buccaneers. PITTSBURGH STEELERS at Cleveland Browns DENVER BRONCOS. at Pittsburgh Steelers R-SEASON TOTALS at Indianapolis Colts (6-2 HOME, 6-2 ROAL HE OPPONENT at Oakland Raiders. SAN DIEGO CHARGERS AT Baltimore Ravens KANSAS CITY CHIEFS. SEATTLE SEAHAWKS at Buffalo Bills. —BYE— at Pittsburgh Steelers CLEVELAND BROWNS HOUSTON TEXANS at Arizona Cardinals. ST. LOUIS RAMS at Cleveland Browns. PITTSBURGH STEELERS. at San Francisco 49ers. at Danting Ravens AT San Francisco 49ers. at Denver Bornocs. BALTIMORE RAVENS. R-SEASON TOTALS	W-L	SOACH: SCORE 23-16 24-10 33-7 17-43 *37-37 0-27 27-24 27-10 22-13 14-13 21-42 30-0 37-28 17-27 365-344 WILD CARE 10-26 2011 SCORE 33-13 24-14 34-21 16-10 31-34 31-7 37-3 31-7 37-3 32-44 34-21 41-27-9 WILD CARE	MARVIN L ATT. 70,925 58,574 56,743 68,756 57,053 66,539 55,711 60,057 65,871 73,073 71,777 56,340 64,697 ———————————————————————————————————	(WILD CARD QUALIFIER) EWIS STADIUM/NOTES M&T Bank Stadium Paul Brown Stadium Paul Brown Stadium Gillette Stadium/Sunday night Paul Brown Stadium/OT Lucas Oil Stadium Paul Brown Stadium/Hursday night Paul Brown Stadium Paul Brown Stadium Paul Brown Stadium Paul Brown Stadium Raymond James Stadium Paul Brown Stadium Paul Brown Stadium Paul Brown Stadium Paul Brown Stadium Paul Brown Stadium Paul Brown Stadium FirstEnergy Stadium Paul Brown Stadium Regular-season home att.: 485,628 F Lucas Oil Stadium 1ST IN AFC NORTH EWIS STADIUM/NOTES O.co Coliseum Paul Brown Stadium M&T Bank Stadium Paul Brown Stadium Mat Bank Stadium Paul Brown Stadium Paul Brown Stadium Heinz Field Paul Brown Stadium Heinz Field Paul Brown Stadium/Thursday night Paul Brown Stadium/Inursday night Paul Brown Stadium/Inursday night Paul Brown Stadium/Inursday night Paul Brown Stadium

			201	6	
6-9-1 (4-3 HOME, 2-6 ROAI	o, o-o-			3RD IN AFC NORTH
·			OACH:		
DATE	OPPONENT	W-L	SCORE	ATT.	STADIUM/NOTES
Sept. 11 Sept. 18	at N.Y. Jets at Pittsburgh Steelers		23-22 16-24	78,160 65,072	MetLife Stadium Heinz Field
Sept. 16 Sept. 25	DENVER BRONCOS		17-29	63,850	Paul Brown Stadium
Sept. 29	MIAMI DOLPHINS	W	22-7	60,834	Paul Brown Stadium/Thursday night
Oct. 9	at Dallas Cowboys		14-28	91,653	
Oct. 16 Oct. 23	at New England Patriots CLEVELAND BROWNS		17-35 31-17	66,829 65,047	Gillette Stadium Paul Brown Stadium
Oct. 30	VS. WASHINGTON REDSK		*27-27	84,488	Wembley Stadium (London, England)/*OT
Nov. 6	— BYE —				
Nov. 14	at N.Y. Giants BUFFALO BILLS		20-21 12-16	76,218	MetLife Stadium/Monday night
Nov. 20 Nov. 27	at Baltimore Ravens		14-19	61,356 70,903	Paul Brown Stadium M&T Bank Stadium
Dec. 4	PHILADELPHIA EAGLES		32-14	55,456	
Dec. 11	at Cleveland Browns		23-10	60,028	FirstEnergy Stadium
Dec. 18	PITTSBURGH STEELERS .		20-24	62,096	Paul Brown Stadium (flexed from 8:25 to 1)
Dec. 24 Jan. 1	at Houston Texans BALTIMORE RAVENS		10-12 27-10	71,836 54,944	NRG Stadium/Saturday night Paul Brown Stadium
	R-SEASON TOTALS	6-9-1	325-315		Regseason home att.: 423,583 (7 games)
KLOOLA	K-OLAGON TOTALO	0-3-1	201	7	10g30d3011101110 dtt 420,000 (7 gdi1103)
7-9-0 (4-4 HOME, 3-5 ROAI	D)	201		3RD IN AFC NORTH
			OACH:	MARVIN L	
DATE	OPPONENT	W-L	SCORE	ATT.	STADIUM/NOTES
Sept. 10	BALTIMORE RAVENS		0-20	55,254	Paul Brown Stadium
Sept. 14	HOUSTON TEXANS		9-13	52,942	
Sept. 24 Oct. 1	at Green Bay Packers at Cleveland Browns		*24-27 31-7	78,323 67,431	Lambeau Field/*OT FirstEnergy Stadium
Oct. 8	BUFFALO BILLS		20-16	52,367	
Oct. 15	— BYE —				
Oct. 22	at Pittsburgh Steelers		14-29	65,363	Heinz Field
Oct. 29 Nov. 5	INDIANAPOLIS COLTS at Jacksonville Jaguars		24-23 7-23	57,901 60,720	Paul Brown Stadium EverBank Field
Nov. 12	at Tennessee Titans		20-24	67,432	
Nov. 19	at Denver Broncos	W	20-17	75,707	Sports Authority Field at Mile High
Nov. 26	CLEVELAND BROWNS		30-16	51,710	
Dec. 4 Dec. 10	PITTSBURGH STEELERS . CHICAGO BEARS		20-23 7-33	56,029 52,002	Paul Brown Stadium/Monday night Paul Brown Stadium
	at Minnesota Vikings		7-33 7-34	66,833	U.S. Bank Stadium
JPC 1/					
			26-17	47,732	Paul Brown Stadium
Dec. 24	DETROIT LIONSat Baltimore Ravens	W		47,732 70,507	Paul Brown Stadium M&T Bank Stadium
Dec. 24 Dec. 31	DETROIT LIONS	W	26-17		
Dec. 17 Dec. 24 Dec. 31 REGULA	DETROIT LIONSat Baltimore Ravens	W	26-17 31-27	70,507	M&T Bank Stadium
Dec. 24 Dec. 31 REGULA	DETROIT LIONS	7-9-0	26-17 31-27 290-349 201	70,507	M&T Bank Stadium Regular-season home att.: 425,937 4TH IN AFC NORTH
Dec. 24 Dec. 31 REGULA 6-10-0	DETROIT LIONS	7-9-0	26-17 31-27 290-349 201 201	70,507 — 3 MARVIN L	M&T Bank Stadium Regular-season home att.: 425,937 4TH IN AFC NORTH EWIS
Dec. 24 Dec. 31 REGULA 6-10-0 DATE	DETROIT LIONS	7-9-0 VEAD C	26-17 31-27 290-349 2018 COACH: SCORE	70,507 — 3 MARVIN L ATT.	M&T Bank Stadium Regular-season home att.: 425,937 4TH IN AFC NORTH EWIS STADIUM/NOTES
Dec. 24 Dec. 31 REGULA 6-10-0 DATE Sept. 9	DETROIT LIONS at Baltimore Ravens	7-9-0 MD) EAD C W-L	26-17 31-27 290-349 201 COACH: SCORE 34-23	70,507 — 3 MARVIN L ATT. 58,699	M&T Bank Stadium Regular-season home att.: 425,937 4TH IN AFC NORTH EWIS STADIUW/NOTES Lucas Oil Stadium
Dec. 24 Dec. 31 REGULA 6-10-0 DATE Sept. 9 Sept. 13	DETROIT LIONS	7-9-0 W-L W	26-17 31-27 290-349 2018 COACH: SCORE	70,507 — 3 MARVIN L ATT.	M&T Bank Stadium Regular-season home att.: 425,937 4TH IN AFC NORTH EWIS STADIUM/NOTES Lucas Oil Stadium Paul Brown Stadium/Thursday night
Dec. 24 Dec. 31 REGULA 6-10-0 DATE Sept. 9 Sept. 13 Sept. 23 Sept. 30	DETROIT LIONS at Baltimore Ravens	7-9-0 ND) VEAD C W-L W W W W W	26-17 31-27 290-349 201 COACH: SCORE 34-23 34-23 21-31 37-36	70,507 — MARVIN L ATT. 58,699 50,018 72,161 71,985	M&T Bank Stadium Regular-season home att.: 425,937 4TH IN AFC NORTH EWIS STADIUM/NOTES Lucas Oil Stadium Paul Brown Stadium/Thursday night Bank of America Stadium Mercedes-Benz Stadium
Dec. 24 Dec. 31 REGULAI 6-10-0 DATE Sept. 9 Sept. 13 Sept. 23 Sept. 30 Oct. 7	DETROIT LIONS at Baltimore Ravens	W 7-9-0 ND) EAD C W-LWWWWWWW	26-17 31-27 290-349 201 COACH: SCORE 34-23 34-23 21-31 37-36 27-17	70,507 — 3 MARVIN L ATT. 58,699 50,018 72,161 71,985 52,708	M&T Bank Stadium Regular-season home att.: 425,937 4TH IN AFC NORTH EWIS STADIUM/NOTES Lucas Oil Stadium Paul Brown Stadium/Thursday night Bank of America Stadium Mercedes-Benz Stadium Paul Brown Stadium
Dec. 24 Dec. 31 REGULA 6-10-0 DATE Sept. 9 Sept. 13 Sept. 23 Sept. 30 Oct. 7 Oct. 14	DETROIT LIONS at Baltimore Ravens R-SEASON TOTALS (4-4 HOME, 2-6 ROA H OPPONENT at Indianapolis Colts	W 7-9-0 W-LW W-LW W-LW	26-17 31-27 290-349 2011 COACH: SCORE 34-23 34-23 21-31 37-36 27-17 21-28	70,507	M&T Bank Stadium Regular-season home att.: 425,937 4TH IN AFC NORTH EWIS STADIUM/NOTES Lucas Oil Stadium Paul Brown Stadium/Thursday night Bank of America Stadium Mercedes-Benz Stadium Paul Brown Stadium Paul Brown Stadium Paul Brown Stadium Paul Brown Stadium
Dec. 24 Dec. 31 REGULAI 6-10-0 DATE Sept. 9 Sept. 13 Sept. 23 Sept. 30 Oct. 7 Oct. 14 Oct. 21	DETROIT LIONS at Baltimore Ravens	7-9-0 W 7-9-0 W-LW WL L	26-17 31-27 290-349 2011 COACH: SCORE 34-23 34-23 21-31 37-36 27-17 21-28 10-45	70,507 — MARVIN L ATT. 58,699 50,018 72,161 71,985 52,708 60,594 75,676	M&T Bank Stadium Regular-season home att.: 425,937 4TH IN AFC NORTH EWIS STADIUM/NOTES Lucas Oil Stadium Paul Brown Stadium/Thursday night Bank of America Stadium Mercedes-Benz Stadium Paul Brown Stadium Paul Brown Stadium Arrowhead Stad/Sun. night (flexed from 1)
Dec. 24 Dec. 31 REGULAI 6-10-0 DATE Sept. 9 Sept. 13 Sept. 23 Sept. 30 Dct. 7 Dct. 21 Dct. 24 Nov. 4	DETROIT LIONS at Baltimore Ravens R-SEASON TOTALS (4-4 HOME, 2-6 ROA H OPPONENT at Indianapolis Colts BALTIMORE RAVENS at Carolina Panthers at Atlanta Falcons MIAMI DOLPHINS PITTSBURGH STEELERS. at Kansas City Chiefs TAMPA BAY BUCCANEERS — BYE —	7-9-0 W-L W W W-L W W W W W W W W W W W W W W	26-17 31-27 290-349 2011 COACH: SCORE 34-23 34-23 34-23 21-31 37-36 27-17 21-28 10-45 37-34	70,507 — MARVIN L ATT. 58,699 50,018 72,161 71,985 52,708 60,594 75,676 45,134	M&T Bank Stadium Regular-season home att.: 425,937 4TH IN AFC NORTH EWIS STADIUM/NOTES Lucas Oil Stadium Paul Brown Stadium/Thursday night Bank of America Stadium Mercedes-Benz Stadium Paul Brown Stadium Paul Brown Stadium Paul Brown Stadium Paul Brown Stadium Paul Brown Stadium Paul Brown Stadium Paul Brown Stadium Paul Brown Stadium Paul Brown Stadium
Dec. 24 Dec. 31 REGULAI 6-10-0 DATE Sept. 9 Sept. 13 Sept. 23 Sept. 30 Oct. 7 Oct. 7 Oct. 21 Oct. 21 Oct. 22 Nov. 4 Nov. 11	DETROIT LIONS at Baltimore Ravens	W 7-9-0 ND) NEAD C W-L W W W L L S L L	26-17 31-27 290-349 201 **CORE* 34-23 34-23 21-31 37-36 27-17 21-28 10-45 37-34 14-51	70,507 	M&T Bank Stadium Regular-season home att.: 425,937 4TH IN AFC NORTH EWIS STADIUM/NOTES Lucas Oil Stadium Paul Brown Stadium/Thursday night Bank of America Stadium Mercedes-Benz Stadium Paul Brown Stadium Paul Brown Stadium Arrowhead Stad /Sun. night (flexed from 1) Paul Brown Stadium Paul Brown Stadium Paul Brown Stadium Arrowhead Stad /Sun. night (flexed from 1) Paul Brown Stadium
Dec. 24 Dec. 31 REGULAI 6-10-0 DATE Sept. 9 Sept. 13 Sept. 23 Sept. 30 Oct. 7 Oct. 7 Oct. 4 Oct. 21 Oct. 24 Nov. 4 Nov. 11 Nov. 18	DETROIT LIONS at Baltimore Ravens	W 7-9-0 ND W-L W W W W W L W W W W W W W W W W W W	26-17 31-27 290-349 2011 COACH: SCORE 34-23 34-23 34-23 31-23 137-36 27-17 21-28 10-45 37-34 14-51 21-24	70,507 — 3 MARVIN L ATT. 58,699 50,018 72,161 71,985 52,708 60,594 75,676 45,134 52,492 70,077	M&T Bank Stadium Regular-season home att.: 425,937 4TH IN AFC NORTH EWIS STADIUM/NOTES Lucas Oil Stadium Paul Brown Stadium/Thursday night Bank of America Stadium Mercedes-Benz Stadium Paul Brown Stadium Paul Brown Stadium Paul Brown Stadium Paul Brown Stadium Paul Brown Stadium Paul Brown Stadium Paul Brown Stadium Paul Brown Stadium Paul Brown Stadium Paul Brown Stadium Paul Brown Stadium Paul Brown Stadium
Dec. 24 Dec. 31 REGULAI 6-10-0 DATE Sept. 9 Sept. 13 Sept. 23 Sept. 30 Oct. 7 Oct. 14 Oct. 21 Nov. 14 Nov. 18 Nov. 18 Nov. 25	DETROIT LIONS at Baltimore Ravens R-SEASON TOTALS (4-4 HOME, 2-6 ROA HOPPONENT at Indianapolis Colts BALTIMORE RAVENS at Carolina Panthers at Atlanta Falcons MIAMI DOLPHINS PITTSBURGH STEELERS. at Kansas City Chiefs TAMPA BAY BUCCANEERS — BYE — BYE NEW ORLEANS SAINTS at Baltimore Ravens CLEVELAND BROWNS	W 7-9-0 W-L W W W W W W W W W L L L S W W L L L L	26-17 31-27 290-349 2011 COACH: SCORE 34-23 34-23 21-31 37-36 27-17 21-28 10-45 37-34 14-51 21-24 20-35	70,507 — B MARVIN L ATT. 58,699 50,018 72,161 71,985 52,708 60,594 75,676 45,134 52,492 70,077 56,122	M&T Bank Stadium Regular-season home att.: 425,937 4TH IN AFC NORTH EWIS STADIUM/NOTES Lucas Oil Stadium Paul Brown Stadium/Thursday night Bank of America Stadium Mercedes-Benz Stadium Paul Brown Stadium Paul Brown Stadium Paul Brown Stadium Paul Brown Stadium Paul Brown Stadium Paul Brown Stadium Paul Brown Stadium Paul Brown Stadium Paul Brown Stadium Paul Brown Stadium Paul Brown Stadium Paul Brown Stadium Paul Brown Stadium Paul Brown Stadium
Dec. 24 Dec. 31 REGULAI 6-10-0 DATE Sept. 9 Sept. 13 Sept. 30 Det. 7 Det. 14 Det. 21 Det. 28 Nov. 4 Nov. 11 Nov. 18 Nov. 25 Dec. 2	DETROIT LIONS at Baltimore Ravens	W 7-9-0 W-L W W L L L S W L L L L L L L L L L L L	26-17 31-27 290-349 2011 COACH: SCORE 34-23 34-23 34-23 31-23 137-36 27-17 21-28 10-45 37-34 14-51 21-24	70,507 — 3 MARVIN L ATT. 58,699 50,018 72,161 71,985 52,708 60,594 75,676 45,134 52,492 70,077	M&T Bank Stadium Regular-season home att.: 425,937 4TH IN AFC NORTH EWIS STADIUM/NOTES Lucas Oil Stadium Paul Brown Stadium/Thursday night Bank of America Stadium Mercedes-Benz Stadium Paul Brown Stadium Paul Brown Stadium Paul Brown Stadium Paul Brown Stadium Paul Brown Stadium Paul Brown Stadium Paul Brown Stadium Paul Brown Stadium Paul Brown Stadium Paul Brown Stadium Paul Brown Stadium Paul Brown Stadium
Dec. 24 Dec. 31 REGULAI BEGULAI Bept. 9 Sept. 33 Sept. 33 Sept. 30 Det. 7 Det. 21 Det. 24 Det. 21 Dec. 28 Nov. 4 Nov. 11 Nov. 11 Nov. 11 Sept. 23 Sept. 30 Dec. 7 Dec. 20 Dec.	DETROIT LIONS at Baltimore Ravens	W W 7-9-0 ND) NEAD C W-L W W W L L S W L L L L L L	26-17 31-27 290-349 2011 **CORE 34-23 34-23 21-31 37-36 27-17 21-28 10-45 37-34 14-51 21-24 20-35 10-24 21-26 30-16	70,507	M&T Bank Stadium Regular-season home att.: 425,937 4TH IN AFC NORTH EWIS STADIUWNOTES Lucas Oil Stadium Paul Brown Stadium/Thursday night Bank of America Stadium Mercedes-Benz Stadium Paul Brown Stadium
Dec. 24 Dec. 31 REGULAI DATE Sept. 9 Sept. 13 Sept. 23 Sept. 30 Dct. 7 Dct. 14 Dct. 21 Dct. 21 Dct. 24 Nov. 15 Nov. 15 Dec. 20 Dec. 9 Dec. 16 Dec. 20 Dec. 16 Dec. 23	DETROIT LIONS at Baltimore Ravens	W.L. W. W.L. L. L. L. L. L. W. W. W. W. W. W. W. W. W. W. W. W. W.	26-17 31-27 290-349 2011 COACH: SCORE 34-23 34-23 31-31 37-36 27-17 21-28 10-45 37-34 14-51 21-24 20-35 10-24 21-26 30-16 18-26	70,507	M&T Bank Stadium Regular-season home att.: 425,937 4TH IN AFC NORTH EWIS STADIUWNOTES Lucas Oil Stadium Paul Brown Stadium/Thursday night Bank of America Stadium Mercedes-Benz Stadium Paul Brown Stadium Paul Brown Stadium Paul Brown Stadium Arrowhead Stad /Sun. night (flexed from 1) Paul Brown Stadium Paul Brown Stadium Paul Brown Stadium Paul Brown Stadium Paul Brown Stadium Paul Brown Stadium Paul Brown Stadium Paul Brown Stadium Paul Brown Stadium Paul Brown Stadium Paul Brown Stadium Paul Brown Stadium Paul Brown Stadium Paul Brown Stadium StubHub Center Paul Brown Stadium FirstEnergy Stadium
Dec. 24 Dec. 31 REGULAI REGULAI Sept. 9 Dept. 13 Dept. 23 Dept. 30 Dect. 28 Doct. 28 Doct. 24 Doct. 21 Doct. 28 Doc. 2 Dec. 9 Dece. 23 Dec. 30 Dec. 33 Dec. 33	DETROIT LIONS at Baltimore Ravens	W 7-9-0 ND W-L W W L W W L S W L L L L L L L L	26-17 31-27 290-349 2011 COACH: SCORE 34-23 34-23 34-23 37-36 27-17 21-28 10-45 37-34 14-51 21-24 20-35 10-24 21-26 30-16 18-26 13-16	70,507	M&T Bank Stadium Regular-season home att.: 425,937 4TH IN AFC NORTH EWIS STADIUWNOTES Lucas Oil Stadium Paul Brown Stadium/Thursday night Bank of America Stadium Mercedes-Benz Stadium Paul Brown Stadium Paul Brown Stadium Paul Brown Stadium Paul Brown Stadium Arrowhead Stad /Sun. night (flexed from 1) Paul Brown Stadium Paul Brown Stadium Paul Brown Stadium Paul Brown Stadium Paul Brown Stadium Paul Brown Stadium Paul Brown Stadium Paul Brown Stadium Paul Brown Stadium Paul Brown Stadium FirstEnergy Stadium Heinz Field
Dec. 24 Dec. 31 REGULAI S-10-0 DATE Sept. 9 Sept. 13 Sept. 23 Sept. 33 Sept. 30 Doct. 7 Doct. 14 Doct. 21 Doct. 24 Doct. 21 Doct. 28 Nov. 4 Nov. 11 Nov. 18 Nov. 18 Nov. 25 Dec. 20 Dec. 20 Dec. 23 Dec. 30	DETROIT LIONS at Baltimore Ravens	W.L. W. W.L. L. L. L. L. L. W. W. W. W. W. W. W. W. W. W. W. W. W.	26-17 31-27 290-349 2011 COACH: SCORE 34-23 34-23 34-23 31-31 37-36 27-17 21-28 10-45 37-34 14-51 21-24 20-35 10-24 21-26 30-16 18-26 13-16	70,507	M&T Bank Stadium Regular-season home att.: 425,937 4TH IN AFC NORTH EWIS STADIUWNOTES Lucas Oil Stadium Paul Brown Stadium/Thursday night Bank of America Stadium Mercedes-Benz Stadium Paul Brown Stadium Paul Brown Stadium Paul Brown Stadium Arrowhead Stad /Sun. night (flexed from 1) Paul Brown Stadium Paul Brown Stadium Paul Brown Stadium Paul Brown Stadium Paul Brown Stadium Paul Brown Stadium Paul Brown Stadium Paul Brown Stadium Paul Brown Stadium Paul Brown Stadium Paul Brown Stadium Paul Brown Stadium Paul Brown Stadium Paul Brown Stadium StubHub Center Paul Brown Stadium FirstEnergy Stadium
Dec. 24 Dec. 31 REGULAI Sept. 9 Sept. 13 Sept. 33 Sept. 33 Sept. 33 Sept. 30 Dct. 7 Dct. 14 Dct. 21 Dct. 24 Nov. 4 Nov. 11 Nov. 18 Nov. 25 Dec. 9 Dec. 19 Dec. 19 Dec. 23 Dec. 30 Dec. 30 REGULAI	DETROIT LIONS at Baltimore Ravens	W 7-9-0 ND VE AD CO W-L W W W W W W W W W W W W W W W W W W	26-17 31-27 290-349 2011 COACH: SCORE 34-23 34-23 34-23 37-36 27-17 21-28 10-45 37-34 14-51 21-24 20-35 10-24 21-26 30-16 18-26 13-16	70,507	M&T Bank Stadium Regular-season home att.: 425,937 4TH IN AFC NORTH EWIS STADIUM/NOTES Lucas Oil Stadium Paul Brown Stadium/Thursday night Bank of America Stadium Mercedes-Benz Stadium Paul Brown Stadium Paul Brown Stadium Paul Brown Stadium Paul Brown Stadium Paul Brown Stadium Paul Brown Stadium Paul Brown Stadium Paul Brown Stadium Paul Brown Stadium Paul Brown Stadium Paul Brown Stadium Paul Brown Stadium Paul Brown Stadium Paul Brown Stadium Paul Brown Stadium Paul Brown Stadium Paul Brown Stadium FirstEnergy Stadium Heinz Field Regular-season home att.: 406,028
Dec. 24 Dec. 31 REGULAI Sept. 9 Sept. 13 Sept. 33 Sept. 33 Sept. 33 Sept. 30 Dct. 7 Dct. 14 Dct. 21 Dct. 24 Nov. 4 Nov. 11 Nov. 18 Nov. 25 Dec. 9 Dec. 19 Dec. 19 Dec. 23 Dec. 30 Dec. 30 REGULAI	DETROIT LIONS at Baltimore Ravens	W 7-9-0 ND W-L W W W W W W W W W W W W W W W W W W W	26-17 31-27 290-349 2011 SCORE 34-23 34-23 34-23 321-31 37-36 27-17 21-28 10-45 37-34 14-51 21-24 20-35 10-26 30-16 18-26 13-16	70,507 MARVIN L ATT. 58,699 50,018 72,161 71,985 52,708 60,594 75,676 45,134 52,492 70,077 56,122 44,392 25,358 44,568 67,431 63,874	M&T Bank Stadium Regular-season home att.: 425,937 4TH IN AFC NORTH EWIS STADIUM/NOTES Lucas Oil Stadium Paul Brown Stadium/Thursday night Bank of America Stadium Mercedes-Benz Stadium Paul Brown Stadium Paul Brown Stadium Paul Brown Stadium Paul Brown Stadium Paul Brown Stadium Paul Brown Stadium Paul Brown Stadium Paul Brown Stadium Paul Brown Stadium Paul Brown Stadium Paul Brown Stadium Paul Brown Stadium Paul Brown Stadium Paul Brown Stadium Paul Brown Stadium Paul Brown Stadium StubHub Center Paul Brown Stadium StubHub Center Paul Brown Stadium FirstEnergy Stadium Heinz Field Regular-season home att.: 406,028
Dec. 24 Dec. 31 REGULAI BEGULAI	DETROIT LIONS at Baltimore Ravens	W 7-9-0 ND W-L W W W W W W W W W W W W W W W W W W W	26-17 31-27 290-349 2011 COACH: SCORE 34-23 34-23 34-23 31-31 37-36 27-17 21-28 10-45 37-34 14-51 21-24 20-35 10-24 21-26 30-16 18-26 13-16	70,507 MARVIN L ATT. 58,699 50,018 72,161 71,985 52,708 60,594 75,676 45,134 52,492 70,077 56,122 44,392 25,358 44,568 67,431 63,874	M&T Bank Stadium Regular-season home att.: 425,937 4TH IN AFC NORTH EWIS STADIUM/NOTES Lucas Oil Stadium Paul Brown Stadium/Thursday night Bank of America Stadium Mercedes-Benz Stadium Paul Brown Stadium Paul Brown Stadium Paul Brown Stadium Paul Brown Stadium Paul Brown Stadium Paul Brown Stadium Paul Brown Stadium Paul Brown Stadium Paul Brown Stadium Paul Brown Stadium Paul Brown Stadium Paul Brown Stadium Paul Brown Stadium Paul Brown Stadium Paul Brown Stadium Paul Brown Stadium StubHub Center Paul Brown Stadium StubHub Center Paul Brown Stadium FirstEnergy Stadium Heinz Field Regular-season home att.: 406,028
Dec. 24 Dec. 31 REGULAI SEGULAI Sept. 9 Sept. 13 Sept. 30 Dec. 7 Dect. 21 Dec. 16 Dec. 2 Dec. 9 Dec. 2 Dec. 2 Dec. 30	DETROIT LIONS at Baltimore Ravens	W-L W W W W W W W W W W W W W W W W W W	26-17 31-27 290-349 2011 COACH: SCORE 34-23 34-23 321-31 37-36 27-17 21-28 10-45 37-34 14-51 21-24 20-35 10-24 21-26 30-16 30-16 368-455 2011 COACH: SCORE 20-21	70,507	M&T Bank Stadium Regular-season home att.: 425,937 4TH IN AFC NORTH EWIS STADIUWNOTES Lucas Oil Stadium Paul Brown Stadium/Thursday night Bank of America Stadium Paul Brown Stadium FirstEnergy Stadium Heinz Field Regular-season home att.: 406,028 4TH IN AFC NORTH LOR STADIUWNOTES CenturyLink Field
Dec. 24 Dec. 31 REGULAI SEGULAI Sept. 9 Sept. 13 Sept. 30 Dec. 7 Dect. 14 Dect. 21 Dect. 24 Dec. 9 Dec. 16 Dec. 25 Dec. 9 Dec. 16 Dec. 26 Dec. 27 Dec. 28 Dec. 30 Dec.	DETROIT LIONS at Baltimore Ravens	W-L	26-17 31-27 290-349 2011 COACH: SCORE 34-23 34-23 34-23 321-31 37-36 27-17 21-28 10-45 37-34 14-51 21-24 20-35 10-24 21-26 30-16 18-26 13-16 368-455 2011 COACH: SCORE 20-21 17-41	70,507 MARVIN L ATT. 58,699 50,018 72,161 71,985 52,708 60,594 75,676 67,676 63,874 ATT. 68,710 68,710 50,6666	M&T Bank Stadium Regular-season home att.: 425,937 4TH IN AFC NORTHEWIS STADIUM/NOTES Lucas Oil Stadium Paul Brown Stadium/Thursday night Bank of America Stadium Paul Brown Stadium Paul Brown Stadium Paul Brown Stadium Paul Brown Stadium Paul Brown Stadium Paul Brown Stadium Paul Brown Stadium Paul Brown Stadium Paul Brown Stadium Paul Brown Stadium Paul Brown Stadium Paul Brown Stadium Paul Brown Stadium Paul Brown Stadium Regular-season home att.: 406,028 4TH IN AFC NORTH LOR STADIUM/NOTES CenturyLink Field Paul Brown Stadium
Dec. 24 Dec. 31 REGULAI BEGULAI	DETROIT LIONS at Baltimore Ravens	W 7-9-0 W-L W W W W W W W W W W W W W W W W W W W	26-17 31-27 290-349 2011 COACH: SCORE 34-23 34-23 34-23 34-33 21-31 37-36 27-17 21-28 10-45 10-45 10-45 10-45 11-24 20-35 110-24 21-26 30-16 18-26 30-16 18-26 13-16 368-455 2011 COACH: SCORE 20-21 17-41 17-21	70,507	M&T Bank Stadium Regular-season home att.: 425,937 4TH IN AFC NORTH EWIS STADIUM/NOTES Lucas Oil Stadium Paul Brown Stadium/Thursday night Bank of America Stadium Mercedes-Benz Stadium Paul Brown Stadium Arrowhead Stad/Sun. night (flexed from 1) Paul Brown Stadium Paul Brown Stadium Paul Brown Stadium Paul Brown Stadium Paul Brown Stadium Paul Brown Stadium RET Bank Stadium Paul Brown Stadium Paul Brown Stadium Paul Brown Stadium Paul Brown Stadium FirstEnergy Stadium FirstEnergy Stadium Heinz Field Regular-season home att.: 406,028 4TH IN AFC NORTH LOR STADIUM/NOTES CenturyLink Field Paul Brown Stadium New Era Field
Dec. 24 Dec. 31 REGULAI 6-10-0 DATE Sept. 9 Sept. 13 Sept. 33 Sept. 23 Sept. 30 Dec. 7 Doct. 21 Doct. 24 Nov. 4 Nov. 11 Nov. 18 Nov. 25 Dec. 2 Dec. 9 Dec. 16 Dec. 23 Dec. 30 REGULAI DATE Sept. 8 Sept. 15 Sept. 8 Sept. 15 Sept. 22 Sept. 30	DETROIT LIONS at Baltimore Ravens	W-L	26-17 31-27 290-349 2011 COACH: SCORE 34-23 34-23 321-31 37-36 27-17 21-28 10-45 37-34 14-51 21-24 20-35 10-24 21-26 31-16 18-26 13-16 18-26 13-16 SCORE SCORE 20-21 17-41 17-21 17-41 17-	70,507	M&T Bank Stadium Regular-season home att.: 425,937 4TH IN AFC NORTH EWIS STADIUM/NOTES Lucas Oil Stadium Paul Brown Stadium/Thursday night Bank of America Stadium Mercedes-Benz Stadium Paul Brown Stadium Paul Brown Stadium Paul Brown Stadium Paul Brown Stadium Paul Brown Stadium Paul Brown Stadium Paul Brown Stadium Paul Brown Stadium Paul Brown Stadium Paul Brown Stadium Paul Brown Stadium Paul Brown Stadium Paul Brown Stadium Paul Brown Stadium Paul Brown Stadium Paul Brown Stadium Paul Brown Stadium FirstEnergy Stadium Heinz Field Regular-season home att.: 406,028 4TH IN AFC NORTH LOR STADIUM/NOTES CenturyLink Field Paul Brown Stadium New Era Field Heinz Field/Monday night
Dec. 24 Dec. 31 REGULAI BEGULAI BEGUL	DETROIT LIONS at Baltimore Ravens	W-L	26-17 31-27 290-349 2011 COACH: SCORE 34-23 34-23 34-23 34-33 21-31 37-36 27-17 21-28 10-45 10-45 10-45 10-45 11-24 20-35 110-24 21-26 30-16 18-26 30-16 18-26 13-16 368-455 2011 COACH: SCORE 20-21 17-41 17-21	70,507	M&T Bank Stadium Regular-season home att.: 425,937 4TH IN AFC NORTH EWIS STADIUM/NOTES Lucas Oil Stadium Paul Brown Stadium/Thursday night Bank of America Stadium Mercedes-Benz Stadium Paul Brown Stadium Arrowhead Stad/Sun. night (flexed from 1) Paul Brown Stadium Paul Brown Stadium Paul Brown Stadium Paul Brown Stadium Paul Brown Stadium Paul Brown Stadium RET Bank Stadium Paul Brown Stadium Paul Brown Stadium Paul Brown Stadium Paul Brown Stadium FirstEnergy Stadium FirstEnergy Stadium Heinz Field Regular-season home att.: 406,028 4TH IN AFC NORTH LOR STADIUM/NOTES CenturyLink Field Paul Brown Stadium New Era Field
Dec. 24 Dec. 31 REGULAI BEGULAI BEGUL	DETROIT LIONS at Baltimore Ravens	W-L L L L L L L L L L L L L L L L L L L	26-17 31-27 290-349 2011 COACH: SCORE 34-23 34-23 321-31 37-36 27-17 21-28 10-45 37-34 14-51 21-24 20-35 10-24 21-26 368-455 20-11 SCORE 368-455 20-11 17-41 17-21 23-26 17-23 17-27	70,507	M&T Bank Stadium Regular-season home att.: 425,937 4TH IN AFC NORTH EWIS STADIUM/NOTES Lucas Oil Stadium Paul Brown Stadium/Thursday night Bank of America Stadium Mercedes-Benz Stadium Paul Brown Stadium Paul Brown Stadium Paul Brown Stadium Paul Brown Stadium Paul Brown Stadium Paul Brown Stadium Paul Brown Stadium Paul Brown Stadium Paul Brown Stadium Paul Brown Stadium Paul Brown Stadium Paul Brown Stadium FirstEnergy Stadium Heinz Field Regular-season home att.: 406,028 4TH IN AFC NORTH LOR STADIUM/NOTES CenturyLink Field Paul Brown Stadium New Era Field Heinz Field/Monday night Paul Brown Stadium Paul Brown Stadium Paul Brown Stadium New Era Field Heinz Field/Monday night Paul Brown Stadium Paul Brown Stadium Paul Brown Stadium Paul Brown Stadium Paul Brown Stadium Paul Brown Stadium Paul Brown Stadium
Dec. 24 Dec. 31 REGULAI BEGULAI Cott. 21 Dott. 21 Dott. 21 Dott. 21 Dott. 22 Doc. 9 Docc. 16 Docc. 23 Docc. 30 Dec. 30 Dec. 30 Dec. 30 Dec. 30 Dec. 40 Dec. 40 Dec. 5 Dec. 5 Dec. 15 Dec. 15 Dect. 10 Dect. 10 Dect. 10 Dect. 10 Dect. 27	DETROIT LIONS at Baltimore Ravens	W-L L L L L L L L L L L L L L L L L L L	26-17 31-27 290-349 2011 COACH: SCORE 34-23 34-23 34-23 34-33 21-31 37-36 27-17 21-28 10-45 10-45 31-34 14-51 21-24 20-35 10-24 21-26 30-16 18-26 30-16 18-26 13-16 368-455 2011 COACH: SCORE 20-21 17-41 17-21 3-27 23-26 17-23	70,507	M&T Bank Stadium Regular-season home att.: 425,937 4TH IN AFC NORTH EWIS STADIUM/NOTES Lucas Oil Stadium Paul Brown Stadium/Thursday night Bank of America Stadium Mercedes-Benz Stadium Paul Brown Stadium Arrowhead Stad/Sun. night (flexed from 1) Paul Brown Stadium Paul Brown Stadium Paul Brown Stadium Paul Brown Stadium Paul Brown Stadium Paul Brown Stadium Paul Brown Stadium Paul Brown Stadium Paul Brown Stadium Paul Brown Stadium Paul Brown Stadium Paul Brown Stadium FirstEnergy Stadium Heinz Field Regular-season home att.: 406,028 4TH IN AFC NORTH LOR STADIUM/NOTES CenturyLink Field Paul Brown Stadium New Era Field Heinz Field/Monday night Paul Brown Stadium New Era Field Heinz Field/Monday night Paul Brown Stadium Nat Bank Stadium M&T Bank Stadium
Dec. 24 Dec. 31 REGULAI BEGULAI Bept. 9 Sept. 13 Sept. 23 Sept. 30 Doct. 7 Doct. 14 Doct. 28 Nov. 14 Nov. 18 Nov. 25 Dec. 2 Dec. 16 Dec. 23 Dec. 16 Dec. 23 Dec. 30 REGULAI Bept. 15 Sept. 30 Doct. 17 Doct. 28 Doct. 16 Doct. 29 Doct. 21 Doct. 29 Doct. 30 Doct. 20 Doct. 31 Doct. 20 Doct. 13 Doct. 20 Doct. 27 Nov. 3	DETROIT LIONS at Baltimore Ravens	W 7-9-0 W-L W W W W W W W W W W W W W W W W W W W	26-17 31-27 290-349 2011 COACH: SCORE 34-23 34-23 34-23 34-23 21-31 37-36 27-17 21-28 10-24 20-35 10-24 21-26 30-16 18-26 13-16 368-455 2011 COACH: SCORE 20-21 17-41 17-21 3-27 23-26 17-23 17-27 10-24	70,507 MARVIN L ATT. 58,699 50,018 72,161 71,985 52,708 60,594 75,676 45,134 52,492 70,077 56,192 44,392 44,568 67,431 63,874 ATT. 68,710 50,666 69,448 57,959 46,012 70,051 42,784 83,720	M&T Bank Stadium Regular-season home att.: 425,937 4TH IN AFC NORTHEWIS STADIUM/NOTES Lucas Oil Stadium Paul Brown Stadium/Thursday night Bank of America Stadium Mercedes-Benz Stadium Paul Brown Stadium Paul Brown Stadium Arrowhead Stad/Sun. night (flexed from 1) Paul Brown Stadium Paul Brown Stadium M&T Bank Stadium Paul Brown Stadium Paul Brown Stadium Paul Brown Stadium Paul Brown Stadium Paul Brown Stadium Paul Brown Stadium FirstEnergy Stadium FirstEnergy Stadium Heinz Field Regular-season home att.: 406,028 4TH IN AFC NORTH LOR STADIUM/NOTES CenturyLink Field Paul Brown Stadium New Era Field Heinz Field/Monday night Paul Brown Stadium New Era Field M&T Bank Stadium Paul Brown Stadium
Dec. 24 Dec. 31 SEGULAI SEGULAI Sept. 9 Sept. 13 Sept. 30	DETROIT LIONS at Baltimore Ravens	W.L	26-17 31-27 290-349 2011 COACH: SCORE 34-23 34-23 321-31 37-36 27-17 21-28 10-45 37-34 14-51 21-24 20-35 10-24 21-26 30-16 18-26 13-16 18-26 18-	70,507	M&T Bank Stadium Regular-season home att.: 425,937 4TH IN AFC NORTH EWIS STADIUM/NOTES Lucas Oil Stadium Paul Brown Stadium/Thursday night Bank of America Stadium Mercedes-Benz Stadium Paul Brown Stadium Paul Brown Stadium Paul Brown Stadium Paul Brown Stadium Paul Brown Stadium Paul Brown Stadium Paul Brown Stadium Paul Brown Stadium Paul Brown Stadium Paul Brown Stadium Paul Brown Stadium Paul Brown Stadium Faul Brown Stadium Paul Brown Stadium FirstEnergy Stadium Heinz Field Regular-season home att.: 406,028 4TH IN AFC NORTH LOR STADIUM/NOTES CenturyLink Field Paul Brown Stadium New Era Field Heinz Field/Monday night Paul Brown Stadium Paul Brown Stadium Paul Brown Stadium Paul Brown Stadium Paul Brown Stadium Paul Brown Stadium Paul Brown Stadium Vembley Stadium (London, England) Paul Brown Stadium Paul Brown Stadium Vembley Stadium (London, England)
Dec. 24 Dec. 24 Dec. 31 REGULAI SEGULAI Sept. 9 Sept. 13 Sept. 30 Dec. 7 Dec. 14 Doct. 14 Doct. 14 Doct. 14 Doct. 25 Dec. 9 Dec. 9 Dec. 9 Dec. 20 Dec. 9 Dec. 13 Dec. 30 Dec.	DETROIT LIONS at Baltimore Ravens	W.L	26-17 31-27 290-349 2011 COACH: SCORE 34-23 34-23 34-23 34-23 21-31 37-36 27-17 21-28 10-24 20-35 10-24 21-26 30-16 18-26 13-16 368-455 2011 COACH: SCORE 20-21 17-41 17-21 3-27 23-26 17-23 17-27 10-24	70,507 MARVIN L ATT. 58,699 50,018 72,161 71,985 52,708 60,594 75,676 45,134 52,492 70,077 56,192 44,392 44,568 67,431 63,874 ATT. 68,710 50,666 69,448 57,959 46,012 70,051 42,784 83,720	M&T Bank Stadium Regular-season home att.: 425,937 4TH IN AFC NORTHEWIS STADIUM/NOTES Lucas Oil Stadium Paul Brown Stadium/Thursday night Bank of America Stadium Mercedes-Benz Stadium Paul Brown Stadium Paul Brown Stadium Arrowhead Stad/Sun. night (flexed from 1) Paul Brown Stadium Paul Brown Stadium M&T Bank Stadium Paul Brown Stadium Paul Brown Stadium Paul Brown Stadium Paul Brown Stadium Paul Brown Stadium Paul Brown Stadium FirstEnergy Stadium FirstEnergy Stadium Heinz Field Regular-season home att.: 406,028 4TH IN AFC NORTH LOR STADIUM/NOTES CenturyLink Field Paul Brown Stadium New Era Field Heinz Field/Monday night Paul Brown Stadium New Era Field M&T Bank Stadium Paul Brown Stadium
Dec. 24 Dec. 31 REGULAI REGULA	DETROIT LIONS at Baltimore Ravens	W-L	26-17 31-27 290-349 2011 30-ACH: SCORE 34-23 34-23 34-23 321-31 37-36 27-17 21-28 10-45 37-34 14-51 21-24 20-35 10-24 21-26 30-16 18-26 13-16 368-455 2011 COACH: SCORE 20-21 17-41 17-21 3-27 17-23 17-27 10-24 13-49 10-17	70,507 MARVIN L ATT. 58,699 50,018 72,161 71,985 52,708 60,594 75,676 45,134 52,492 70,077 56,122 44,392 25,358 44,568 67,431 63,874 ———————————————————————————————————	M&T Bank Stadium Regular-season home att.: 425,937 4TH IN AFC NORTHEWIS STADIUM/NOTES Lucas Oil Stadium Paul Brown Stadium/Thursday night Bank of America Stadium Paul Brown Stadium Paul Brown Stadium Paul Brown Stadium Paul Brown Stadium Paul Brown Stadium Paul Brown Stadium Paul Brown Stadium Paul Brown Stadium Paul Brown Stadium Paul Brown Stadium Paul Brown Stadium Paul Brown Stadium Paul Brown Stadium Paul Brown Stadium Paul Brown Stadium Paul Brown Stadium StubHub Center Paul Brown Stadium StubHub Center Paul Brown Stadium Heinz Field Regular-season home att.: 406,028 4TH IN AFC NORTH LOR STADIUM/NOTES CenturyLink Field Paul Brown Stadium New Era Field Heinz Field/Monday night Paul Brown Stadium M&T Bank Stadium Paul Brown Stadium Paul Brown Stadium Paul Brown Stadium Paul Brown Stadium Paul Brown Stadium Paul Brown Stadium Oakland-Alameda County Coliseum
Dec. 24 Dec. 24 Dec. 31 REGULAI SEGULAI Sept. 9 Sept. 13 Sept. 30 Dec. 7 Dec. 14 Dec. 2 Dec. 9 Dec. 16 Dec. 2 Dec. 9 Dec. 16 Dec. 2 Dec. 9 Dec. 16 Dec. 2 Dec. 9 Dec. 16 Dec. 2 Dec. 16 Dec. 2 Dec. 9 Dec. 16 Dec. 2 Dec. 16 Dec. 2 Dec. 16 Dec. 2 Dec. 16 Dec. 2 Dec. 16 Dec. 2 Dec. 16 Dec. 2 Dec. 16 Dec. 2 Dec. 16 Dec. 2 Dec. 16 Dec. 2 Dec. 16 Dec. 2 Dec. 16 Dec. 2 Dec. 16 Dec. 2 Dec. 2 Dec. 16 Dec. 30 Dec.	DETROIT LIONS at Baltimore Ravens	W	26-17 31-27 290-349 2011 COACH: SCORE 34-23 34-23 34-23 34-31 37-36 27-17 21-28 10-45 37-34 14-51 21-24 20-35 10-24 21-26 30-16 18-26 13-16 368-455 2011 COACH: SCORE 20-21 17-41 17-21 3-27 10-24 13-49 10-17 10-16 22-6 19-27	70,507 MARVIN L ATT. 58,699 50,018 72,161 71,985 52,708 60,594 75,676 45,134 52,492 70,077 56,122 44,392 25,358 44,568 67,431 63,874 3 ZAC TAY ATT. 68,710 50,666 69,448 57,959 46,012 70,051 42,784 43,720 45,918 57,959 45,918 45,918 45,918 45,918 45,918 45,918 467,431	M&T Bank Stadium Regular-season home att.: 425,937 4TH IN AFC NORTHEWIS STADIUM/NOTES Lucas Oil Stadium Paul Brown Stadium/Thursday night Bank of America Stadium Paul Brown Stadium Paul Brown Stadium Paul Brown Stadium Paul Brown Stadium Paul Brown Stadium Paul Brown Stadium Paul Brown Stadium Paul Brown Stadium Paul Brown Stadium Paul Brown Stadium Paul Brown Stadium Paul Brown Stadium Paul Brown Stadium Paul Brown Stadium Paul Brown Stadium Paul Brown Stadium StubHub Center Paul Brown Stadium Heinz Field Regular-season home att.: 406,028 4TH IN AFC NORTH LOR STADIUM/NOTES CenturyLink Field Paul Brown Stadium New Era Field Heinz Field/Monday night Paul Brown Stadium New Brak Stadium Paul Brown Stadium
Dec. 24 Dec. 31 REGULAI REGULAI Sept. 9 Sept. 13 Sept. 33 Sept. 33 Sept. 33 Sept. 30 Dec. 14 Doct. 24 Doct. 7 Doct. 14 Doct. 25 Dec. 9 Dec. 16 Dec. 20 Dec. 30 REGULAI	DETROIT LIONS at Baltimore Ravens	W 7-9-0 ND	26-17 31-27 290-349 2011 SCORE 34-23 34-23 34-23 34-23 34-23 21-31 37-36 27-17 21-28 10-24 20-35 10-24 21-26 30-16 18-26 13-16 368-455 2011 COACH: SCORE 20-21 17-41 17-21 3-27 23-26 17-23 17-27 10-24 13-49 10-17 10-16 22-6 19-27 13-34	70,507 MARVIN L ATT. 58,699 50,018 72,161 71,985 52,708 60,594 75,676 45,134 52,492 70,077 56,122 44,392 25,358 44,568 67,431 63,874 ATT. 68,710 68,710 68,710 69,448 57,959 46,012 47,423 39,804 67,431 51,921 47,423 39,804 67,431 57,066	M&T Bank Stadium Regular-season home att.: 425,937 4TH IN AFC NORTH EWIS STADIUM/NOTES Lucas Oil Stadium Paul Brown Stadium/Thursday night Bank of America Stadium Mercedes-Benz Stadium Paul Brown Stadium Paul Brown Stadium Paul Brown Stadium Paul Brown Stadium Paul Brown Stadium Paul Brown Stadium Paul Brown Stadium Paul Brown Stadium Paul Brown Stadium Paul Brown Stadium Paul Brown Stadium Paul Brown Stadium Paul Brown Stadium FirstEnergy Stadium Heinz Field Regular-season home att.: 406,028 4TH IN AFC NORTH LOR STADIUM/NOTES CenturyLink Field Paul Brown Stadium New Era Field Heinz Field/Monday night Paul Brown Stadium M&T Bank Stadium Paul Brown Stadium
DATE Sept. 30 DATE Sept. 9 Sept. 30 Dot. 7 Dot. 21 Dot. 28 Sept. 30 Dot. 7 Dot. 21 Dot. 28 Sept. 30 Dot. 7 Dot. 21 Dot. 28 Dot. 30 Dot. 7 Dot. 21 Dot. 28 Dot. 30 Dot. 7 Dot. 21 Dot. 28 Dot. 30 Dot. 7 Dot. 20 Dot. 3	DETROIT LIONS at Baltimore Ravens	W.L	26-17 31-27 290-349 2011 COACH: SCORE 34-23 34-23 34-23 34-31 37-36 27-17 21-28 10-45 37-34 14-51 21-24 20-35 10-24 21-26 30-16 18-26 13-16 368-455 2011 COACH: SCORE 20-21 17-41 17-21 3-27 10-24 13-49 10-17 10-16 22-6 19-27	70,507 MARVIN L ATT. 58,699 50,018 72,161 71,985 52,708 60,594 75,676 45,134 52,492 70,077 56,122 44,392 25,358 44,568 67,431 63,874 3 ZAC TAY ATT. 68,710 50,666 69,448 57,959 46,012 70,051 42,784 43,720 45,918 57,959 45,918 45,918 45,918 45,918 45,918 45,918 467,431	M&T Bank Stadium Regular-season home att.: 425,937 4TH IN AFC NORTH EWIS STADIUM/NOTES Lucas Oil Stadium Paul Brown Stadium/Thursday night Bank of America Stadium Paul Brown Stadium Paul Brown Stadium Paul Brown Stadium Paul Brown Stadium Paul Brown Stadium Paul Brown Stadium Paul Brown Stadium Paul Brown Stadium Paul Brown Stadium Paul Brown Stadium Paul Brown Stadium Paul Brown Stadium Paul Brown Stadium Paul Brown Stadium Paul Brown Stadium StubHub Center Paul Brown Stadium FirstEnergy Stadium Heinz Field Regular-season home att.: 406,028 4TH IN AFC NORTH LOR STADIUM/NOTES CenturyLink Field Paul Brown Stadium New Era Field Heinz Field/Monday night Paul Brown Stadium M&T Bank Stadium Paul Brown Stadium

ALL-TIME RESULTS — PRESEASON

All-time preseason record: 110-118-2

(All games listed are night games unless noted otherwise. Opponents are capitalized for games in which the Bengals were the home team, including those games played at poutral after the control of the control

	1968 (12-3	r-0)	
DΔTF		<u>. </u>	SCORE	NOTES
Aug. 3	KANSAS CITY CHIEFS		14-38	NOTES
Aug. 10	at Denver Broncos	L	13-15	
Aug. 17	BUFFALO BILLS		6-10	
Aug. 25	vs. Pittsburgh Steelers	W	19-3	Afternoon game/at
Viia 30	VS. N.Y. JETS	۱۸/	13.0	Morgantown, W.Va. At Memphis, Tenn.
nug. 30				At Welliphis, Tellin.
DATE	1969			NOTES
DATE Aug. 10	OPPONENT vs. Boston Patriots		SCORE 13.21	Afternoon game/at
Aug. 10	VS. DUSIUM Falmuis	L	13-21	Bowling Green, Ohio
Aug. 16	vs. Kansas City Chiefs	L	7-23	At Jackson, Miss.
Aug. 23	MIAMI DOLPHINS	W	28-21	,
Aug. 30			23-13	
Sept. 6	DENVER BRONCOS	W	13-11	
	1970	(2-3	3-1)	
DATE	OPPONENT	W-L	SCORE	NOTES
Aug. 8	WASHINGTON REDSKINS	W	27-12	
	at Miami Dolphins		10-20	
	at St. Louis Cardinals		20-41	
Aug. 29	at Green Bay Packers		31-24	At Milwaukee
Sept. 5 Sept. 12	DETROIT LIONS		14-31	At wiiiwaukee
00pt: 12				
DATE	1971		SCORE	NOTES
DATE Aug. 7	OPPONENT at Miami Dolphins		27-10	MOTES
Aug. 1 Aug. 14	at Detroit Lions		31-24	
	PITTSBURGH STEELERS		20-13	
Aug. 28	ST. LOUIS CARDINALS		22-21	
Sept. 4	GREEN BAY PACKERS		27-24	
Sept. 11	at Washington Redskins	T	17-17	
	1972	(3-3	3-0)	
DATE			SCORE	NOTES
Aug. 5	at Green Bay Packers		14-24	
	DETROIT LIONS		28-20	
Aug. 19	MIAMI DOLPHINS		17-35	
	at Philadelphia EaglesVS. CLEVELAND BROWNS		34-20	Afternoon game/at
Sept. 3	VO. CLEVELAND DROWING	VV	21-21	Columbus, Ohio
Sept. 9	ATLANTA FALCONS	L	14-44	Coldinado, Cino
	1973	14-5	2-01	
DATE			SCORE	NOTES
Aug. 4	at Miami Dolphins		13-14	HOILO
Aug. 11	PHILADELPHIA EAGLES		45-21	
Aug. 19	vs. Cleveland Browns	L	6-24	Afternoon game/at
				Columbus, Ohio
Aug. 24	at Detroit Lions		17-10	
Sept. 1 Sept. 8	ATLANTA FALCONS GREEN BAY PACKERS		31-20 13-10	
осрі. о				
DATE	1974			NOTEO
DATE	OPPONENT MIAMI DOLPHINS		SCORE 19-13	NUTES
Aug. 3 Aug. 10	PHILADELPHIA EAGLES		35-21	
Aug. 17	at Atlanta Falcons		*13-7	*OT
Aug. 26	DETROIT LIONS	W	27-14	
Sept. 1	VS. CLEVELAND BROWNS	L	17-21	Afternoon game/at
			04.00	Columbus, Ohio
Sерт. в	at Green Bay Packers	L		At Milwaukee
	1975	(4-3		
DATE		W-L	SCORE	NOTES
	OPPONENT			
Aug. 2	VS. WASHINGTON REDSKIN	IS L		Afternoon game/Hall of
Aug. 2		IS L		
Ť				Fame Game at Canton,
Aug. 9 Aug. 15	VS. WASHINGTON REDSKIN at Miami Dolphins at Buffalo Bills	L W	9-17	Fame Game at Canton,
Aug. 9 Aug. 15 Aug. 23	VS. WASHINGTON REDSKIN at Miami Dolphins at Buffalo Bills GREEN BAY PACKERS	L W	9-17 3-7 38-28 27-10	Fame Game at Canton,
Aug. 9 Aug. 15 Aug. 23 Aug. 28	VS. WASHINGTON REDSKIN at Miami Dolphins	L W W	9-17 3-7 38-28 27-10 20-30	Fame Game at Canton, Ohio
Aug. 9 Aug. 15 Aug. 23 Aug. 28 Sept. 6	VS. WASHINGTON REDSKIN at Miami Dolphins at Buffalo Bills. GREEN BAY PACKERS at Philadelphia Eagles at Detroit Lions	L W W L	9-17 3-7 38-28 27-10 20-30 22-14	Fame Game at Canton,
Aug. 9 Aug. 15 Aug. 23 Aug. 28 Sept. 6	VS. WASHINGTON REDSKIN at Miami Dolphins at Buffalo Bills. GREEN BAY PACKERS	L W W L W	9-17 38-28 27-10 20-30 22-14 20-0	Fame Game at Canton, Ohio
Aug. 9 Aug. 15 Aug. 23 Aug. 28 Sept. 6 Sept. 13	VS. WASHINGTON REDSKIN at Miami Dolphins at Buffalo Bills. GREEN BAY PACKERS	L W L W W	9-17 3-7 38-28 27-10 20-30 22-14 20-0	Fame Game at Canton, Ohio Afternoon game
Aug. 9 Aug. 15 Aug. 23 Aug. 28 Sept. 6 Sept. 13	VS. WASHINGTON REDSKIN at Miami Dolphins at Buffalo Bills GREEN BAY PACKERS at Philadelphia Eagles at Detroit Lions NEW ORLEANS SAINTS 1976 OPPONENT	L W L W W	9-17 3-7 38-28 27-10 20-30 22-14 20-0 SCORE	Fame Game at Canton, Ohio Afternoon game
Aug. 9 Aug. 15 Aug. 23 Aug. 28 Sept. 6 Sept. 13 DATE July 31	VS. WASHINGTON REDSKIN at Miami Dolphins	L W L W W (4-2 W-L W	9-17 3-7 38-28 27-10 20-30 22-14 20-0 SCORE 23-17	Fame Game at Canton, Ohio Afternoon game
Aug. 9 Aug. 15 Aug. 23 Aug. 28 Sept. 6 Sept. 13 DATE July 31 Aug. 7	VS. WASHINGTON REDSKIN at Miami Dolphins	L W W W W W-L W	9-17 3-7 38-28 27-10 20-30 22-14 20-0 SCORE 23-17 31-10	Fame Game at Canton, Ohio Afternoon game
Aug. 9 Aug. 15 Aug. 23 Aug. 28 Sept. 6 Sept. 13 DATE July 31 Aug. 7 Aug. 14	VS. WASHINGTON REDSKIN at Miami Dolphins at Buffalo Bills. GREEN BAY PACKERS at Philadelphia Eagles at Detroit Lions. NEW ORLEANS SAINTS. 1976 OPPONENT at Green Bay Packers. BUFFALO BILLS. DETROIT LIONS.	L W W W W W-L W W	9-17 3-7 38-28 27-10 20-30 22-14 20-0 SCORE 23-17 31-10 26-14	Fame Game at Canton, Ohio Afternoon game
Aug. 9 Aug. 15 Aug. 23 Aug. 28 Sept. 6 Sept. 13 DATE July 31 Aug. 7 Aug. 14 Aug. 22	VS. WASHINGTON REDSKIN at Miami Dolphins	L W W W W W W	9-17 3-7 38-28 27-10 20-30 22-14 20-0 SCORE 23-17 31-10 26-14	Fame Game at Canton, Ohio Afternoon game
Aug. 9 Aug. 15 Aug. 23 Aug. 28 Sept. 6 Sept. 13 DATE July 31 Aug. 7 Aug. 14 Aug. 22 Aug. 28	VS. WASHINGTON REDSKIN at Miami Dolphins	L W W W W W-L W W	9-17 3-7 38-28 27-10 20-30 22-14 20-0 SCORE 23-17 31-10 26-14 17-23	Fame Game at Canton, Ohio Afternoon game
Aug. 9 Aug. 15 Aug. 23 Aug. 28 Sept. 6 Sept. 13 DATE July 31 Aug. 7 Aug. 14 Aug. 22 Aug. 28	vs. Washington Redskin at Miami Dolphins	L W W W W W-L W W W	9-17 3-7 38-28 27-10 20-30 22-14 20-0 SCORE 23-17 31-10 26-14 17-23 10-13 24-13	Fame Game at Canton, Ohio Afternoon game
Aug. 9 Aug. 15 Aug. 23 Sept. 6 Sept. 13 DATE July 31 Aug. 7 Aug. 14 Aug. 22 Aug. 28 Sept. 4	VS. WASHINGTON REDSKIN at Miami Dolphins	LWWWW (4-22 W-LWWWWWW	9-17 3-7 38-28 27-10 20-30 22-14 20-0 SCORE 23-17 31-10 26-14 17-23 10-13 24-13	Fame Game at Canton, Ohio Afternoon game NOTES Afternoon game
Aug. 9 Aug. 15 Aug. 23 Aug. 28 Sept. 6 Sept. 13 DATE July 31 Aug. 7 Aug. 14 Aug. 22 Aug. 28 Sept. 4	VS. WASHINGTON REDSKIN at Miami Dolphins at Buffalo Bills GREEN BAY PACKERS at Philadelphia Eagles at Detroit Lions NEW ORLEANS SAINTS 1976 OPPONENT at Green Bay Packers BUFFALO BILLS DETROIT LIONS at Minnesota Vikings at New Orleans Saints at Tampa Bay Buccaneers 1977 OPPONENT	LWWWW (4-2 W-LWWWWWWWLW	9-17 3-7 38-28 27-10 20-30 22-14 20-0 SCORE 23-17 31-10 26-14 17-23 10-13 24-13	Fame Game at Canton, Ohio Afternoon game NOTES Afternoon game
Aug. 9 Aug. 15 Aug. 23 Aug. 28 Sept. 6 Sept. 13 DATE July 31 Aug. 7 Aug. 14 Aug. 22 Aug. 28 Sept. 4 DATE Aug. 6 Aug. 13	VS. WASHINGTON REDSKIN at Miami Dolphins	L W W W W W W W W L W	9-17 3-7 38-28 27-10 20-30 22-14 20-0 SCORE 23-17 31-10 26-14 17-23 10-13 24-13 -0) SCORE 20-23 45-0	Fame Game at Canton, Ohio Afternoon game NOTES Afternoon game
Aug. 9 Aug. 15 Aug. 23 Aug. 28 Sept. 6 Sept. 13 DATE July 31 Aug. 7 Aug. 14 Aug. 22 Aug. 28 Sept. 4 DATE Aug. 13 Aug. 21	VS. WASHINGTON REDSKIN at Miami Dolphins at Buffalo Bills. GREEN BAY PACKERS. at Philadelphia Eagles. at Detroit Lions. NEW ORLEANS SAINTS. 1976 OPPONENT at Green Bay Packers. BUFFALO BILLS. DETROIT LIONS. at Minnesota Vikings. at New Orleans Saints. at Tampa Bay Buccaneers. 1977 OPPONENT at Green Bay Packers. TAMPA BAY BUCCANEERS at Detroit Lions.	LWWWWWWWWWWWWWWLWLWWWW	9-17 3-7 38-28 27-10 20-30 22-14 20-0 2-0) SCORE 23-17 31-10 26-14 17-23 10-13 24-13 -0) SCORE 20-23 45-0 17-13	Fame Game at Canton, Ohio Afternoon game NOTES Afternoon game
Aug. 2 Aug. 9 Aug. 15 Aug. 23 Aug. 28 Sept. 6 Sept. 13 DATE July 31 Aug. 7 Aug. 14 Aug. 22 Aug. 28 Sept. 4 DATE Aug. 6 Aug. 23 Aug. 23 Aug. 21 Aug. 27	VS. WASHINGTON REDSKIN at Miami Dolphins	L W W W W W W L W L W W	9-17 38-28 27-10 20-30 22-14 20-0 2-0) SCORE 23-17 31-10 26-14 17-23 10-13 24-13 1-0) SCORE 20-23 45-0 17-13 33-9	Fame Game at Canton, Ohio Afternoon game NOTES Afternoon game
Aug. 9 Aug. 15 Aug. 23 Aug. 28 Sept. 6 Sept. 13 DATE July 31 Aug. 14 Aug. 22 Aug. 28 Sept. 4 DATE Aug. 6 Aug. 13 Aug. 13 Aug. 21 Aug. 27 Sept. 3	VS. WASHINGTON REDSKIN at Miami Dolphins at Buffalo Bills. GREEN BAY PACKERS. at Philadelphia Eagles. at Detroit Lions. NEW ORLEANS SAINTS. 1976 OPPONENT at Green Bay Packers. BUFFALO BILLS. DETROIT LIONS. at Minnesota Vikings. at New Orleans Saints. at Tampa Bay Buccaneers. 1977 OPPONENT at Green Bay Packers. TAMPA BAY BUCCANEERS at Detroit Lions.	LWWWWWWWWWWWWLWWWWWWWWWWW	9-17 3-7 38-28 27-10 20-30 22-14 20-0 2-0) SCORE 23-17 31-10 26-14 17-23 10-13 24-13 -0) SCORE 20-23 45-0 17-13	Fame Game at Canton, Ohio Afternoon game NOTES Afternoon game

	1978			MOTEO
DATE	OPPONENT		SCORE	NOTES
Aug. 5 Aug. 12	at Tampa Bay Buccaneers DETROIT LIONS		0-17 10-14	
Aug. 12	CHICAGO BEARS		27-3	
Aug. 26	at Green Bay Packers		17-14	At Milwaukee
	1979	<u> </u>		
DATE Aug. 4	OPPONENT at Detroit Lions		SCORE 40-28	NOTES
Aug. 11	GREEN BAY PACKERS		20-5	
Aug. 18	at Chicago Bears		13-17	
Aug. 25	TAMPA BAY BUCCANEER	S L	13-24	
	1980			
DATE	OPPONENT		SCORE 6-17	NOTES
Aug. 9 Aug. 16	at Denver Broncos CHICAGO BEARS		21-3	
Aug. 23	at Tampa Bay Buccaneers		*14-20	*OT
Aug. 30	DETROIT LIONS	L	10-15	
	1981	•		
DATE			SCORE	NOTES
Aug. 8 Aug. 15	at Tampa Bay Buccaneers at Detroit Lions		24-17 30-20	
Aug. 22	at Chicago Bears		21-24	
Aug. 29	DENVER BRONCOS		20-24	
	1982	<u> </u>		
DATE	OPPONENT		SCORE	NOTES
Aug. 13 Aug. 20	at Kansas City Chiefs at Green Bay Packers		20-26	At Milwaukee
Aug. 28	DETROIT LIONS		23-27	At Willwaukee
Sept. 3	WASHINGTON REDSKINS		28-21	
	1983	(0-4	I-O)	
DATE	OPPONENT		SCORE	NOTES
Aug. 6	KANSAS CITY CHIEFS		7-24	
Aug. 12 Aug. 18	at Washington Redskins N.Y. JETS		23-27 *17-20	*OT
Aug. 10	at Detroit Lions		7-34	O1
•	1984		-0)	
DATE	OPPONENT		SCORE	NOTES
Aug. 4	at N.Y. Jets		21-15	
Aug. 11	at Tampa Bay Buccaneers		13-21	
Aug. 18 Aug. 24	at Chicago Bears DETROIT LIONS		25-17 35-14	
- 5	1985			
DATE	OPPONENT		SCORE	NOTES
Aug. 10	KANSAS CITY CHIEFS		27-35	
Aug. 17	N.Y. JETS		24-20	
Aug. 23 Aug. 30	at Detroit Lions at Indianapolis Colts		17-31 31-21	
rtug. 00	1986			
DATE			SCORE	NOTES
Aug. 9	at Kansas City Chiefs		0-20	NOTES
Aug. 16	at N.Y. Jets	L	17-28	
Aug. 23	GREEN BAY PACKERS DETROIT LIONS		34-12 20-30	
Aug. 29				
DATE	1987 OPPONENT		SCORE	NOTES
Aug. 15	at Tampa Bay Buccaneers		31-30	NOTES
Aug. 22	at Detroit Lions		9-23	
Aug. 29	at Green Bay Packers		28-20	
Sept. 4	NEW ORLEANS SAINTS		14-26	
DATE	1988	•		NOTES
DATE	OPPONENT		SCORE 14-7	
July 30	vs. Los Angeles Rams	vv	14-7	Afternoon game/Hall Fame Game at Canto
				Ohio
Aug. 6	at Kansas City Chiefs at Buffalo Bills		21-34	
Aug. 13 Aug. 20	DETROIT LIONS		24-13 24-7	
Aug. 26	at New England Patriots		27-21	
	1989			
DATE	OPPONENT	W-L		NOTES
	BUFFALO BILLS		24-20	
Aug. 13	at Detroit Lions at New Orleans Saints		35-3	
Aug. 19	at New Utleans Saints		10-27 10-17	
Aug. 19 Aug. 28				
Aug. 19	at Minnesota Vikings		8-U)	
Aug. 19 Aug. 28 Sept. 1	at Minnesota Vikings	(1-3		NOTES
Aug. 19 Aug. 28	at Minnesota Vikings	(1-3 W-L	SCORE 17-30	NOTES
Aug. 19 Aug. 28 Sept. 1 DATE Aug. 11 Aug. 18	at Minnesota Vikings	(1-3 W-L L	17-30 17-34	
Aug. 19 Aug. 28 Sept. 1 DATE Aug. 11	at Minnesota Vikings	W-L L L	SCORE 17-30	

	ed for games			
ıı neut	ral sites.)			
DATE	1991			NOTES
DATE Aug. 2	OPPONENT at Detroit Lions		SCORE 20-24	NOTES
Aug. 10	PHILADELPHIA EAGLES	L	24-29	
Aug. 17	MINNESOTA VIKINGS		*27-24	
Aug. 24	at Green Bay Packers			At Milwaukee/*OT
DATE	1992			NOTES
DATE Aug. 9	opponent at N.Y. Giants		SCORE 7-13	NOTES
Aug. 15	at Philadelphia Eagles		17-27	
Aug. 22	INDIANAPOLIS COLTS	W	20-0	
Aug. 28	DETROIT LIONS		34-17	
	1993			
DATE Aug. 7	N.Y. GIANTS		SCORE 16-27	NOTES
Aug. 14	at Indianapolis Colts		24-7	
Aug. 20	at Detroit Lions	L	7-30	
Aug. 27	PHILADELPHIA EAGLES	W	23-3	
	1994			
DATE	OPPONENT		SCORE	NOTES
Aug. 6 Aug. 13	at Tampa Bay Buccaneers INDIANAPOLIS COLTS		16-17 21-26	
Aug. 20	at Philadelphia Eagles		7-17	
Aug. 26	DETROIT LIONS	W	38-14	
	1995			
DATE	OPPONENT Calls		SCORE	NOTES
Aug. 4 Aug. 11	at Indianapolis Colts TAMPA BAY BUCCANEER		34-21 7-31	
Aug. 17	at Detroit Lions		13-20	
Aug. 25	N.Y. JETS	L	24-30	
	1996	(2-2	2-0)	
DATE	OPPONENT		SCORE	NOTES
Aug. 3	INDIANAPOLIS COLTS		28-25	
Aug. 10 Aug. 16	at Arizona Cardinals at Washington Redskins		10-13 28-7	
Aug. 23	DETROIT LIONS			Last game at
				"Riverfront" Stadium;
				renamed Cinergy Field for '96 regular season
	1997	(2.5	2-0)	
DATE	OPPONENT		SCORE	NOTES
Aug. 1	at Indianapolis Colts		16-20	
Aug. 8	at Detroit Lions		27-23	
Aug. 16 Aug. 22	MINNESOTA VIKINGS SEATTLE SEAHAWKS		37-13 28-31	
- 3	1998			
DATE	OPPONENT		SCORE	NOTES
Aug. 8	at N.Y. Giants		17-24	
Aug. 17	INDIANAPOLIS COLTS		27-30	
Aug. 22 Aug. 28	at Atlanta Falcons		33-19 0-17	
rug. 20	1999			
DATE			SCORE	NOTES
Aug. 14	at Indianapolis Colts		17-20	NOTES
Aug. 20	at Detroit Lions		0-16	
Aug. 28 Sept. 3	BUFFALO BILLS ATLANTA FALCONS		3-30 16-28	
3 6 pt. 3				
DATE	OPPONENT		SCORE	NOTES
Aug. 4	at Buffalo Bills		20-21	HOILU
Aug. 11	at Atlanta Falcons	L	16-31	
Aug. 19	CHICAGO BEARS		24-20	
Aug. 25	DETROIT LIONS		13-21	
DATE	OPPONENT	(1- W-L	SCORE	NOTES
DATE Aug. 4	OPPONENT at Chicago Bears		*13-16	*OT
Aug. 10	at Detroit Lions		27-24	
Aug. 25	BUFFALO BILLS		10-20	
Aug. 30	INDIANAPOLIS COLTS		17-23	
DATE	2002			NOTES
DATE Aug. 9	OPPONENT at Buffalo Bills		SCORE 24-17	NOTES
Aug. 9 Aug. 17	at Indianapolis Colts		22-10	
Aug. 24	NEW ORLEANS SAINTS	L	23-31	
Aug. 29	ATLANTA FALCONS		14-27	
	2003			
DATE Aug. 10	OPPONENT at N.V. lots		SCORE 13.28	
Aug. 10 Aug. 16	at N.Y. Jets DETROIT LIONS		13-28 23-10	Afternoon game
Aug. 23	TENNESSEE TITANS	L	15-23	
Aug. 29	at Indianapolis Colts	L	20-21	
3				
9				

(All-time results — preseason, continued) DATE OPPONENT W-L SCORE NOTES Aug. 16 at Tampa Bay Buccaneers L Aug. 21 NEW ENGLAND PATRIOTS W 6-20 31-3 Aug. 28 at Atlanta Falcons Sept. 3 INDIANAPOLIS COLTS . W 16-13 DATE OPPONENT W-L SCORE NOTES 13-23 Aug. 26 at Philadelphia Eagles Sept. 2 INDIANAPOLIS COLTS... 17-27 . W 38-0 DATE OPPONENT W-L SCORE NOTES Aug. 13 WASHINGTON REDSKINS...... W 19-3 Aug. 18 at Buffalo Bills. . W 44-31 48-17 Aug. 28 GREEN BAY PACKERS. . W Sept. 1 at Indianapolis Colts .W 20-3 DATE OPPONENT W-L SCORE NOTES at Detroit Lions 26-27 Aug. 9 Aug. 18 NEW ORLEANS SAINTS 19-27 19-24 Aug. 27 at Atlanta Falcons Aug. 31 INDIANAPOLIS COLTS. . W DATE OPPONENT W-L SCORE NOTES Aug. 11 at Green Bay Packers. Aug. 17 DETROIT LIONS W 20-17 10-27 Aug. 23 NEW ORLEANS SAINTS ... Aug. 28 at Indianapolis Colts .. W 27-7 DATE OPPONENT W-L SCORE NOTES Aug. 14 at New Orleans Saints.... Aug. 20 at New England Patriots. 7-17 7-6 .W Aug. 27 ST. LOUIS RAMS....... Sept. 3 INDIANAPOLIS COLTS.. 21-24 .W 38-7

	2010 (3-2	2-0)	
DATE	OPPONENT W-L	SCORE	NOTES
Aug. 8	VS. DALLAS COWBOYSL	7-16	Hall of Fame Game at Canton. Ohio
Aug. 15 Aug. 20	DENVER BRONCOSW PHILADELPHIA EAGLESW	33-24 22-9	
Aug. 28 Sept. 2	at Buffalo BillsL at Indianapolis ColtsW	20-35 30-28	
·	2011 (1-3	3-0)	
DATE		SCORE	NOTES
Aug. 12	at Detroit LionsL	3-34	
Aug. 21	at N.Y. JetsL CAROLINA PANTHERSW	7-27	
Aug. 25 Sept. 1	INDIANAPOLIS COLTSL	24-13 13-17	
Зері. Т			
DATE	2012 (2-2	SCORE	NOTES
Aug. 10	N.Y. JETSW	17-6	NOTES
Aug. 10	at Atlanta FalconsW	24-19	
Aug. 23	GREEN BAY PACKERSL	13-27	
Aug. 30	at Indianapolis ColtsL	16-20	
	2013 (3-1	-0)	
DATE		SCORE	NOTES
Aug. 8	at Atlanta FalconsW	34-10	
Aug. 17	TENNESSEE TITANSW	27-19	
Aug. 24	at Dallas CowboysL	18-24	
Aug. 29	INDIANAPOLIS COLTSW	27-10	
	2014 (2-2		
DATE		SCORE	NOTES
Aug. 7	at Kansas City ChiefsL N.Y. JETSL	39-41 17-25	
Aug. 16 Aug. 24	at Arizona CardinalsW	17-25	
Aug. 24 Aug. 28	INDIANAPOLIS COLTSW	35-7	
, .u.g. 20	2015 (3-1		
DATE		SCORE	NOTES
Aug. 14	N.Y. GIANTSW	23-10	
Aug. 24	at Tampa Bay Buccaneers L	11-25	
Aug. 29	CHICAGO BÉARSW	21-10	
Sept. 3	at Indianapolis ColtsW	9-6	

	2016 (1	-3	-0)		
DATE	OPPONENT W	L-L	SCORE	NOTES	
Aug. 12	MINNESOTA VIKINGS	. L	16-17		
Aug. 18					
Aug. 28					
Sept. 1	INDIANAPOLIS COLTS	. L	10-13		
	2017 (1	-3	-0)		
DATE	OPPONENT W	L-L	SCORE	NOTES	
Aug. 11	TAMPA BAY BUCCANEERS	W	23-12		
Aug. 19	KANSAS CITY CHIEFS	.L	12-30		
Aug. 27	at Washington Redskins	. L	17-23		
Aug. 31	at Indianapolis Colts	.L	6-7		
	2018 (3	-1	-0)		
DATE	OPPONENT W	L-L	SCORE	NOTES	
Aug. 9	CHICAGO BEARS	W	30-27		
Aug. 18	at Dallas Cowboys	W	21-13		
A OC	at Buffalo Bills	14/	00.40		
Aug. 26			26-13		
Aug. 26 Aug. 30			26-13 26-27		
		.L	26-27		
	INDIANAPOLIS COLTS2019 (1	.Ľ -3	26-27	NOTES	
Aug. 30	INDIANAPOLIS COLTS 2019 (1 OPPONENT W at Kansas City Chiefs	.L -3 -L .L	26-27 SCORE 17-38	NOTES	
DATE Aug. 10 Aug. 15	INDIANAPOLIS COLTS	.L -3 -L .L W	26-27 -0) SCORE 17-38 23-13	NOTES	
Aug. 30 DATE Aug. 10 Aug. 15 Aug. 22	INDIANAPOLIS COLTS	.L -3 -L .L .W .L	26-27 SCORE 17-38 23-13 23-25	NOTES	
DATE Aug. 10 Aug. 15	INDIANAPOLIS COLTS	.L -3 -L .L .W .L	26-27 -0) SCORE 17-38 23-13	NOTES	
DATE Aug. 10 Aug. 15 Aug. 22	INDIANAPOLIS COLTS	.L -3 -L .L .W .L	26-27 SCORE 17-38 23-13 23-25	NOTES	
DATE Aug. 10 Aug. 15 Aug. 22	INDIANAPOLIS COLTS	.L -3 -L .L .W .L	26-27 SCORE 17-38 23-13 23-25	NOTES	

ALL-TIME RESULTS — BY OPPONENT

(The years listed are the seasons in which games were scheduled, not necessarily the calendar years in which games were played.)

ARIZONA GARDINALS Regular-season series tied, 6-6-0 (Franchise was located in St. Louis through 1987, and it was known as the Phoenix Cardinals				
ai	ia it was kii	from 1988-93)		nuis
YEAR	DATE	SITE	W-L	SCORE
1973	Nov. 25	Cincinnati	W	42-24
1979	Nov. 25	Cincinnati	W	34-28
1985	Sept. 15	St. Louis	L	27-41
1988	Sept. 4	Cincinnati	W	21-14
1994 1997	Dec. 18	Arizona Cincinnati	L W	7-28 24-21
2000	Aug. 31 Dec. 3	Cincinnati	W	24-21
2000	Nov. 2	Arizona	VV I	24-13 14-17
2003	Nov. 18	Cincinnati	ī	27-35
2011	Dec. 24	Cincinnati	w	23-16
2015	Nov. 22	Arizona	Ë	31-34
2019	Oct. 6	Cincinnati	Ĺ	23-26
	ATLA	NTA FAL	CON	S
Ве	ngals lead	regular-seaso	n series,	9-5-0
YEAR	DATE	SITE	W-L	SCORE
1971	Nov. 7	Cincinnati	L	6-9
1975	Oct. 26	Atlanta	W	21-14
1978	Dec. 3	Cincinnati	W	37-7
1981	Dec. 20	Atlanta	W	30-28
1984	Nov. 25	Cincinnati	W	35-14
1987 1990	Nov. 15 Oct. 28	Atlanta Atlanta	W	16-10 17-38
1990	OCI. 28	Allania	L	17-38

Cincinnati Cincinnati Atlanta

Cincinnati

Atlanta

Atlanta

Cincinnati

21-17 41-31 3-30

27-29

32-39 24-10

37-36

W W L

1996 2002

2010 2014

Dec. 26 Nov. 24

Sept. 22 Oct. 29

Oct. 24

Sept. 14

Sept. 30

Rav	ens lead	regular-season	series, 25	-23-0
YEAR	DATE	SITE	W-L	SCORE
1996	Nov. 3	Baltimore	W	24-21
1330	Dec. 8	Cincinnati	W	21-14
1997	Sept. 7	Baltimore	Ľ	10-23
1331	Dec. 21	Cincinnati	W	16-14
1998	Sept. 27	Baltimore	Ľ	24-31
1990	Nov. 22	Cincinnati	į	13-20
1999	Nov. 21	Cincinnati	Ĺ	31-34
1333	Dec. 26	Baltimore	Ĺ	0-22
2000	Sept. 24	Baltimore	Ĺ	0-22
2000	Nov. 5	Cincinnati	Ĺ	7-27
2001	Sept. 23	Cincinnati	W	21-10
2001	Dec. 23	Baltimore	Ľ	0-16
2002	Nov. 10	Baltimore	Ĺ	27-38
2002	Dec. 1	Cincinnati	Ĺ	23-27
2003	Oct. 19	Cincinnati	W	34-26
2003	Dec. 7	Baltimore	Ľ	13-31
2004	Sept. 26	Cincinnati	Ĺ	9-23
2004	Dec. 5	Baltimore	w	27-26
2005	Nov. 6	Baltimore	W	21-20
2003	Nov. 27	Cincinnati	W	42-29
2006	Nov. 5	Baltimore	L VV	20-26
2000	Nov. 30	Cincinnati	W	13-7
2007	Sept. 10	Cincinnati	W	27-20
2001	Nov. 11	Baltimore	W	21-7
2008	Sept. 7	Baltimore	Ľ	10-17
2000	Nov. 30	Cincinnati	Ĺ	3-34
2009	Oct. 11	Baltimore	W	17-14
2000	Nov. 8	Cincinnati	W	17-7
2010	Sept. 19	Cincinnati	W	15-10
2010	Jan. 2	Baltimore	Ľ	7-13
2011	Nov. 20	Baltimore	Ĺ	24-31
2011	Jan. 1	Cincinnati	Ĺ	16-24
2012	Sept. 10	Baltimore	Ĺ	13-44
2012	Dec. 30	Cincinnati	w	23-17
2013	Nov. 10	Baltimore	L (C	
2010	Dec. 29	Cincinnati	W	34-17
2014	Sept. 7	Baltimore	W	23-16
2017	Oct. 26	Cincinnati	W	27-24
2015	Sept. 27	Baltimore	W	28-24
2010	Jan. 3	Cincinnati	W	24-16
2016	Nov. 27	Baltimore	Ľ	14-19
2010	Jan. 1	Cincinnati	W	27-10
2017	Sept. 10	Cincinnati	Ľ	0-20
2011	Dec. 31	Baltimore	w	31-27
2018	Sept. 13	Cincinnati	W	34-23
2010	Nov. 18	Baltimore	Ľ	21-24
2019	Oct. 13	Baltimore	Ĺ	17-23
2010	Nov. 10	Cincinnati	Ĺ	13-49
		Jiilonniad	_	10 10

BALTIMORE RAVENS

В	BUFFALO BILLS Bills lead regular-season series, 17-13-0			
		ad postseason		
YEAR	DATE	SITE	W-L	SCORE
1968	Sept. 22	Cincinnati	W	34-23
1969	Nov. 30	Buffalo	L	13-16
1970	Nov. 8	Buffalo	W	43-14
1973	Nov. 11	Buffalo	W	16-13
1975	Nov. 17	Cincinnati	W	33-24
1978	Oct. 22	Buffalo	Ļ	0-5
1979	Sept. 9	Buffalo	Ļ	24-51
1980	Nov. 16	Cincinnati	L	0-14
1981	Sept. 27	Cincinnati	W (C	
4000	Jan. 3	Cincinnati**	W	28-21
1983	Sept. 11 Dec. 16	Cincinnati	L W	6-10 52-21
1984		Cincinnati Buffalo	W	23-17
1985	Nov. 3			
1986 1988	Sept. 14 Nov. 27	Cincinnati Cincinnati	W (C	OT) 36-33 35-21
1900	Jan. 8	Cincinnati***	W	21-10
1989	Nov. 26	Buffalo	VV L	7-24
1909	Oct. 21	Buffalo	Ĺ	16-35
1996	Nov. 17	Buffalo	Ĺ	17-31
1998	Dec. 6	Cincinnati	Ĺ	20-33
2002	Dec. 29	Buffalo	ī	9-27
2003	Oct. 5	Buffalo	Ĺ (C	
2004	Dec. 19	Cincinnati	Ĺ	17-33
2005	Dec. 24	Cincinnati	ī	27-37
2007	Nov. 4	Buffalo	ī	21-33
2010	Nov. 21	Cincinnati	Ē	31-49
2011	Oct. 2	Cincinnati	w	23-20
2013	Oct. 13	Buffalo	W (C	OT) 27-24
2015	Oct. 18	Buffalo	w`	34-21
2016	Nov. 20	Cincinnati	Ĺ	12-16
2017	Oct. 8	Cincinnati	W	20-16
2019	Sept. 22	Buffalo	L	17-21
AFC	Divisional P	layoff; *AFC Ci	hampions	ship

1999 2002 2006 2010 2014 2018	Sept. 26 Dec. 8 Oct. 22 Sept. 26 Oct. 12 Sept. 23	Carolina Carolina Cincinnati Carolina Cincinnati Carolina Carolina	L W W T (0 L	3-27 31-52 17-14 20-7 T) 37-37 21-31
Bengals lead regular-season series, 6-5-0				
YEAR	DATE	SITE	W-L	SCORE
1972	Nov. 26	Chicago	W	13-3
1980	Dec. 14	Chicago	W (O	
1986	Sept. 28	Cincinnati	L	7-44
1989	Sept. 10	Chicago	L	14-17
1992	Nov. 8	Chicago	W (O	T) 31-28
1995	Dec. 10	Cincinnati	W	16-10
2001	Oct. 21	Cincinnati	L	0-24
2005	Sept. 25	Chicago	W	24-7
2009	Oct. 25	Cincinnati	W	45-10
2013	Sept. 8	Chicago	L	21-24
2017	Dec. 10	Cincinnati	L	7-33

CAROLINA PANTHERS

Panthers lead regular-season series, 3-2-1

W-L SCORE

YEAR DATE SITE

C	ILEVE	LAND BI	ROWN	NS
		regular-season	series, 5	1-42-0
YEAR	DATE	SITE	W-L	SCORE
1970	Oct. 11 Nov. 15	Cleveland Cincinnati	L W	27-30 14-10
1971	Oct. 17 Dec. 5	Cincinnati Cleveland	L L	24-27 27-31
1972	Oct. 1	Cleveland	L	6-27
1973	Dec. 9 Oct. 7	Cincinnati Cleveland	L L	24-27 10-17
	Dec. 9	Cincinnati	W	34-17
1974	Sept. 15 Oct. 13	Cincinnati Cleveland	W	33-7 34-24
1975	Sept. 21	Cincinnati	W	24-17
1976	Nov. 23 Oct. 3	Cleveland Cleveland	L W	23-35 45-24
1977	Oct. 31 Sept. 18	Cincinnati Cincinnati	W L	21-6 3-13
	Nov. 6	Cleveland	W	10-7
1978	Sept. 10 Dec. 17	Cleveland Cincinnati	L (C	OT) 10-13 48-16
1979	Oct. 21	Cleveland	L	27-28
1980	Dec .16 Nov. 23	Cincinnati Cleveland	W L	16-12 7-31
	Dec. 21	Cincinnati	L	24-27
1981	Sept. 20 Nov. 29	Cincinnati Cleveland	L W	17-20 41-21
1982	Sept. 27	Cleveland	CA	NCELED
1983	Dec. 12 Sept. 15	Cincinnati Cleveland	W L	23-10 7-17
1984	Oct. 23	Cincinnati	W	28-21
1984	Oct. 21 Dec. 2	Cincinnati Cleveland	W (C	12-9 T) 20-17
1985	Nov. 10	Cincinnati Cleveland	W` L	27-10 6-24
1986	Nov. 24 Sept. 18	Cleveland	W	30-13
1987	Dec. 14 Oct. 18	Cincinnati Cincinnati	L L	3-34 0-34
	Dec. 13	Cleveland	L	24-38
1988	Sept. 25 Oct. 30	Cincinnati Cleveland	W L	24-17 16-23
1989	Sept. 25	Cincinnati	W	21-14
1990	Dec. 3 Oct. 22	Cleveland Cleveland	W	21-0 34-13
	Dec. 30	Cincinnati	W	21-14
1991	Sept. 15 Nov. 3	Cleveland Cincinnati	L W	13-14 23-21
1992	Nov. 1	Cincinnati	W	30-10
1993	Dec. 6 Sept. 5	Cleveland Cleveland	L L	21-37 14-27
1994	Oct. 17 Sept. 4	Cincinnati Cincinnati	L L	17-28 20-28
	Oct. 23	Cleveland	L	13-37
1995	Oct. 29 Dec. 17	Cincinnati Cleveland	L (C	OT) 26-29 10-26
1999	Oct. 10	Cleveland	W	18-17
2000	Dec. 12 Sept. 10	Cincinnati Cincinnati	W L	44-28 7-24
2001	Oct. 29	Cleveland	W	12-3 24-14
	Oct. 14 Nov. 25	Cincinnati Cleveland	L VV	0-18
2002	Sept. 15 Nov. 17	Cleveland Cincinnati	L L	7-20 20-27
2003	Sept. 28	Cleveland	W	21-14
2004	Dec. 28 Oct. 17	Cincinnati Cleveland	L L	14-22 17-34
	Nov. 28	Cincinnati	W	58-48
2005	Sept. 11 Dec. 11	Cleveland Cincinnati	W	27-13 23-20
2006	Sept. 17	Cincinnati	W	34-17
2007	Nov. 26 Sept. 16	Cleveland Cleveland	W L	30-0 45-51
2008	Dec. 23 Sept. 28	Cincinnati Cincinnati	W	19-14 12-20
	Dec. 21	Cleveland	W	14-0
2009	Oct. 4 Nov. 29	Cleveland Cincinnati	W (C	OT) 23-20 16-7
2010	Oct. 3	Cleveland	L	20-23
2011	Dec. 19 Sept. 11	Cincinnati Cleveland	W	19-17 27-17
	Nov. 27	Cincinnati	W	23-20
2012	Sept. 16 Oct. 14	Cincinnati Cleveland	W L	34-27 24-34
2013	Sept. 29 Nov. 17	Cleveland Cincinnati	L W	6-17 41-20
2014	Nov. 6	Cincinnati	L	3-24
2015	Dec. 14 Nov. 5	Cleveland Cincinnati	W	30-0 31-10
	Dec. 6	Cleveland	W	37-3
2016	Oct. 23 Dec. 11	Cincinnati Cleveland	W W	31-17 23-10
2017	Oct. 1	Cleveland	W	31-7
2018	Nov. 26 Nov. 25	Cincinnati Cincinnati	W L	30-16 20-35
2019	Dec. 23 Dec. 8	Cleveland Cleveland	L L	18-26 19-27
2013	Dec. 0 Dec. 29	Cincinnati	w	33-23

	DALL	AS COW	/BOYS	5
Cowboys lead regular-season series, 8-4-0				
YEAR	DATE	SITE	W-L	SCORE
1973	Nov. 4	Dallas	L	10-38
1979	Sept. 30	Dallas	L	13-38
1982	Oct. 24	Cincinnati	CA	NCELED
1985	Dec. 8	Cincinnati	W	50-24
1988	Nov. 20	Dallas	W	38-24
1991	Oct. 13	Dallas	L	23-35
1994	Oct. 30	Cincinnati	L	20-23
1997	Dec. 14	Cincinnati	W	31-24
2000	Nov. 12	Dallas	L	6-23
2004	Nov. 7	Cincinnati	W	26-3
2008	Oct. 5	Dallas	L	22-31
2012	Dec. 9	Cincinnati	L	19-20
2016	Oct. 9	Dallas	L	14-28
	DENV	ER BRO	NCO:	•

2010	001. 0	Dallao		1120
	DENV	ER BRO	NCO:	5
Bro	ncos lead i	regular-seasor	n series, 2	2-10-0
YEAR	DATE	SITE	W-L	SCORE
1968	Sept. 15	Cincinnati	W	24-10
	Oct. 6	Denver	L	7-10
1969	Oct. 19	Cincinnati	L	23-30
	Dec. 14	Denver	L	16-27
1971	Nov. 14	Denver	W	24-10
1972	Oct. 8	Cincinnati	W	21-10
1973	Sept. 16	Denver	L	10-28
1975	Nov. 9	Denver	W	17-16
1976	Sept. 12	Cincinnati	W	17-7
1977	Oct. 23	Cincinnati	L	13-24
1979	Sept. 2	Denver	L	0-10
1981	Nov. 22	Cincinnati	W	38-21
1983	Oct. 16	Denver	L	17-24
1984	Sept. 2	Denver	L	17-20
1986	Nov. 30	Denver	L	28-34
1991	Sept. 1	Denver	L	14-45
1994	Nov. 27	Denver	Ļ	13-15
1996	Sept. 29	Cincinnati	L	10-14
1997	Sept. 21	Denver	L	20-38
1998	Nov. 1	Cincinnati	L	26-33
2000	Oct. 22	Cincinnati	W	31-21
2003	Sept. 7	Cincinnati	L	10-30
2004	Oct. 25	Cincinnati	W	23-10
2006	Dec. 24	Denver	L	23-24
2009	Sept. 13	Cincinnati	L	7-12
2011	Sept. 18	Denver	Ļ	22-24
2012	Nov. 4	Cincinnati	L	23-31
2014	Dec. 22	Cincinnati	W	37-28
2015	Dec. 28	Denver	L (C	
2016	Sept. 25	Cincinnati	L	17-29
2017	Nov. 19	Denver	W	20-17
2018	Dec. 2	Cincinnati	L	10-24
	DET	ROIT L	ONS	

Bengals lead regular-season series, 9-3-0					
YEAR	DATE	SITE	W-L	SCORE	
1970	Sept. 27	Detroit	L	3-38	
1974	Dec. 8	Cincinnati	L	19-23	
1983	Dec. 11	Cincinnati	W	17-9	
1986	Nov. 2	Detroit	W	24-17	
1989	Nov. 19	Cincinnati	W	42-7	
1992	Nov. 22	Cincinnati	L	13-19	
1998	Sept. 13	Detroit	W	(OT) 34-28	
2001	Oct. 28	Detroit	W	31-27	
2005	Dec. 18	Detroit	W	41-17	
2009	Dec. 6	Cincinnati	W	23-13	
2013	Oct. 20	Detroit	W	27-24	
2017	Dec. 24	Cincinnati	W	26-17	
G	DEEN	DAY DA	374-	DC	

(L	GREEN DAY PACKERS				
Ве	Bengals lead regular-season series, 7-6-0				
YEAR	DATE	SITE	W-L	SCORE	
1971	Oct. 3	Green Bay	L	17-20	
1976	Sept. 26	Cincinnati	W	28-7	
1977	Oct. 9	Milwaukee	W	17-7	
1980	Oct. 5	Green Bay	L	9-14	
1983	Oct. 30	Cincinnati	W	34-14	
1986	Oct. 5	Milwaukee	W	34-28	
1992	Sept. 20	Green Bay	L	23-24	
1995	Dec. 3	Green Bay	L	10-24	
1998	Sept. 20	Cincinnati	L	6-13	
2005	Oct. 30	Cincinnati	W	21-14	
2009	Sept. 20	Green Bay	W	31-24	
2013	Sept. 22	Cincinnati	W	34-30	
2017	Sept. 24	Green Bay	L (C	OT) 24-27	

HOUSTON TEXANS

Texans lead regular-season series, 6-4-0 Texans lead postseason series, 2-0

YEAR	DATE	SITE	W-L	SCORE
2002	Nov. 3	Houston	W	38-3
2003	Nov. 9	Cincinnati	W	34-27
2005	Oct. 2	Cincinnati	W	16-10
2008	Oct. 26	Houston	L	6-35
2009	Oct. 18	Cincinnati	L	17-28
2011	Dec. 11	Cincinnati	L	19-20
	Jan. 7	Houston*	L	10-31
2012	Jan. 5	Houston*	L	13-19
2014	Nov. 23	Houston	W	22-13
2015	Nov. 16	Cincinnati	L	6-10
2016	Dec. 24	Houston	L	10-12
2017	Sept. 14	Cincinnati	L	9-13
*AFC	Wild Card Pl	ayoff		

INDIANAPOLIS COLTS

Colts lead regular-season series, 17-12-0 Colts lead postseason series, 2-0

(Franchise was located in Baltimore through 1983)					
YEAR	DATE	SITE	W-L	SCORE	
1970	Dec. 26	Baltimore**	L	0-17	
1972	Nov. 19	Cincinnati	L	19-20	
1974	Nov. 3	Baltimore	W	24-14	
1976	Sept. 19	Baltimore	L	27-28	
1979	Nov. 4	Baltimore	L	28-38	
1980	Dec. 7	Cincinnati	W	34-33	
1981	Oct. 11	Baltimore	W	41-19	
1982	Dec. 5	Baltimore	W	20-17	
1983	Oct. 2	Cincinnati	L	31-34	
1987	Sept. 13	Indianapolis	W	23-21	
1989	Oct. 22	Cincinnati	L	12-23	
1990	Nov. 25	Cincinnati	L	20-34	
1992	Dec. 27	Cincinnati	L	17-21	
1993	Sept. 12	Cincinnati	L	6-9	
1994	Nov. 20	Cincinnati	L	13-17	
1995	Sept. 3	Indianapolis	W (C	OT) 24-21	
1996	Dec. 22	Cincinnati	W	31-24	
1997	Nov. 9	Indianapolis	W	28-13	
1998	Dec. 13	Indianapolis	L	26-39	
1999	Oct. 24	Indianapolis	L	10-31	
2002	Oct. 6	Indianapolis	L	21-28	
2005	Nov. 20	Cincinnati	L	37-45	
2006	Dec. 18	Indianapolis	L	16-34	
2008	Dec. 7	Indianapolis	L	3-35	
2010	Nov. 14	Indianapolis	L	17-23	
2011	Oct. 16	Cincinnati	W	27-17	
2013	Dec. 8	Cincinnati	W	42-28	
2014	Oct. 19	Indianapolis	L	0-27	
	Jan. 4	Indianapolis*	L	10-26	
2017	Oct. 29	Cincinnati	W	24-23	
2018	Sept. 9	Indianapolis	W	34-23	
*AFC V	Vild Card Pl	ayoff;**AFC Divis	sional Pla	yoff	
	Neol			ADC	

JACKSONVILLE JAGUARS

Jaguars lead regular-season series, 13-9-0				
YEAR	DATE	SITE	W-L	SCORE
1995	Sept. 10	Cincinnati	W	24-17
	Nov. 26	Jacksonville	W	17-13
1996	Oct. 27	Cincinnati	W	28-21
	Dec. 1	Jacksonville	L	27-30
1997	Oct. 5	Jacksonville	L	13-21
	Nov. 23	Cincinnati	W	31-26
1998	Nov. 8	Jacksonville	L	11-24
	Nov. 29	Cincinnati	L	17-34
1999	Oct. 31	Cincinnati	L	10-41
	Jan. 2	Jacksonville	L	7-24
2000	Sept. 17	Jacksonville	L	0-13
	Dec. 17	Cincinnati	W	17-14
2001	Nov. 11	Jacksonville	L	13-30
	Dec. 9	Cincinnati	L	10-14
2002	Dec. 15	Cincinnati	L	15-29
2005	Oct. 9	Jacksonville	L	20-23
2008	Nov. 2	Cincinnati	W	21-19
2011	Oct. 9	Jacksonville	W	30-20
2012	Sept. 30	Jacksonville	W	27-10
2014	Nov. 2	Cincinnati	W	33-23
2017	Nov. 5	Jacksonville	Ļ	7-23
2019	Oct. 20	Cincinnati	L	17-27

K	KANSA	S CITY (HIE	FS
Ber	ngals lead r	egular-season	series, 1	5-14-0
YEAR	DATE	SITE	W-L	SCORE
1968	Oct. 13	Kansas City	L	3-13
	Nov. 10	Cincinnati	L	9-16
1969	Sept. 28	Cincinnati	W	24-19
	Oct. 26	Kansas City	L	22-42
1970	Oct. 18	Cincinnati	L	19-27
1972	Oct. 15	Kansas City	W	23-16
1973	Oct. 21	Cincinnati	W	14-6
1974	Nov. 24	Cincinnati	W	33-6
1976	Nov. 21	Kansas City	W	27-24
1977	Dec. 4	Kansas City	W	27-7
1978	Sept. 3	Cincinnati	L	23-24
1979	Oct. 7	Cincinnati	L	7-10
1980	Nov. 30	Kansas City	W	20-6
1983	Nov. 13	Kansas City	L	15-20
1984	Sept. 9	Cincinnati	L	22-27
1986	Sept. 7	Kansas City	L	14-24
1987	Dec. 6	Cincinnati	W (C	
1988	Nov. 13	Kansas City	L	28-31
1989	Oct. 1	Kansas City	W	21-17
1993	Oct. 10	Kansas City	L	15-17
2003	Nov. 16	Cincinnati	W	24-19
2005	Jan. 1	Kansas City	L	3-37
2006	Sept. 10	Kansas City	W	23-10
2007	Oct. 14	Kansas City	L	20-27
2008	Dec. 28	Cincinnati	W	16-6
2009	Dec. 27	Cincinnati	W	17-10
2012	Nov. 18	Kansas City	W	28-6
2015	Oct. 4	Cincinnati	W	36-21
2018	Oct. 21	Kansas City	L	10-45

LAS VEGAS RAIDERS

Raiders lead regular-season series, 19-11-0 Raiders lead postseason series, 2-0 (Franchise was located in Oakland through 1981, in Los Angeles from 1982-94, and then in Oakland again from 1995-2019)

	in Oakiand again from 1995-2019)					
YEAR	DATE	SITE	W-L	SCORE		
1968	Oct. 27	Oakland	L	10-31		
	Nov. 24	Cincinnati	L	0-34		
1969	Nov. 2	Cincinnati	W	31-17		
	Dec. 7	Oakland	L	17-37		
1970	Sept. 20	Cincinnati	W	31-21		
1971	Oct. 24	Oakland	L	27-31		
1972	Nov. 12	Cincinnati	Ļ	14-20		
1974	Oct. 20	Oakland	L	27-30		
1975	Oct. 19	Cincinnati	W	14-10		
4070	Dec. 28	Oakland**	Ļ	28-31		
1976	Dec. 6	Oakland	Ļ	20-35		
1978	Nov. 13	Cincinnati	L	21-34		
1980	Nov. 9	Oakland	L	17-28		
1982	Nov. 28	Cincinnati	W	31-17		
1983	Sept. 4	Cincinnati	Ļ	10-20		
1985 1988	Nov. 17	Los Angeles	L W	6-13 45-21		
1989	Oct. 2	Los Angeles	L VV	45-21 7-28		
1990	Nov. 5 Dec. 16	Los Angeles	Ĺ	7-20 7-24		
1990	Jan. 13	Los Angeles	Ĺ	10-20		
1991	Nov. 24	Los Angeles** Cincinnati	Ĺ	14-38		
1992	Sept. 13	Cincinnati	W (C			
1993	Nov. 28	Cincinnati	W	16-10		
1995	Nov. 5	Cincinnati	Ľ	17-20		
1998	Oct. 25	Oakland	ī	10-27		
2003	Sept. 14	Oakland	ī	20-23		
2006	Dec. 10	Cincinnati	w	27-10		
2009	Nov. 22	Oakland	Ë	17-20		
2012	Nov. 25	Cincinnati	W	34-10		
2015	Sept. 13	Oakland	W	33-13		
2018	Dec. 16	Cincinnati	W	30-16		
2019	Nov. 17	Oakland	L	10-17		
**AFC L	Divisional Pl	layoff				
		-				

LOS ANGELES CHARGERS

Chargers lead regular-season series, 20-14-0

Postseason series tied, 1-1 (Franchise was located in San Diego through 2016) YEAR DATE SITE W-I SCORE 1968 Sept. 6 San Diego Sept. 29 Sept. 21 Cincinnati 10-31 Cincinnati 1969 W 34-20 14-21 17-14 Oct. 4 San Diego L W 1970 Dec. 6 San Diego 31-0 1971 Nov. 28 Cincinnati 20-13 17-20 1973 Sept. 30 San Diego W Sept. 22 Dec. 21 1974 Cincinnati 1975 Cincinnati 47-17 1977 Oct. 2 San Diego 3-24 13-22 San Diego 1978 Nov. 5 24-26 1979 Nov. 11 Cincinnati Nov. 2 Nov. 8 14-31 40-17 1980 Cincinnati San Diego 1981 Cincinnati*** 27-7 Jan. 10 34-50 41-44 1982 Dec. 20 San Diego 1985 Cincinnati Sept. 22 1987 Oct. 4 Cincinnati 9-10 W 27-10 21-16 1988 Dec. 4 Cincinnati 1990 Sept. 16 San Diego 1992 Dec. 13 San Diego 10-27 Sept. 11 Sept. 8 San Diego San Diego 10-27 14-27 1994 1996 1997 Nov. 2 Cincinnati W 38-31 1999 Sept. 19 Sept. 30 Cincinnati 7-34 14-28 2001 San Diego 2002 Sept. 8 Cincinnati 6-34 2003 2006 Nov. 23 Nov. 12 W San Diego 34-27 Cincinnati 41-49 2009 Dec. 20 San Diego 24-27 W 34-20 2010 Dec. 26 Cincinnati Dec. 2 San Diego 20-13

LOS ANGELES RAMS Bengals lead regular-season series, 8-6-0

San Diego

Cincinnati

Cincinnati

2018 Dec. 9 Los Angeles L *AFC Wild Card Playoff; ***AFC Championship

2013

2015

Dec. 1

Jan. 5

Sept. 20

W

17-10

10-27

21-26

(Franchise was located in St. Louis from 1995-2015)

1972 1976	DATE Oct. 22 Nov. 8	SITE Los Angeles Cincinnati	W-L L	12-15
1976	Nov. 8		_	12-15
		Cincinnati		
1978		Ciricinitati	W	20-12
	Dec. 11	Los Angeles	W	20-19
1981	Nov. 15	Cincinnati	W	24-10
1984	Sept. 23	Cincinnati	L	14-24
	Sept. 27	Los Angeles	CA	NCELED
	Oct. 7	Los Angeles	W (O	T) 34-31
	Dec. 19	Cincinnati	W	15-3
	Sept. 1	St. Louis	L	16-26
1999	Oct. 3	Cincinnati	L	10-38
2003	Dec. 21	St. Louis	L	10-27
	Dec. 9	Cincinnati	W	19-10
2011	Dec. 18	St. Louis	W	20-13
	Nov. 29	Cincinnati	W	31-7
2019	Oct. 27	London, England	L	10-24

MIAMI DOLPHINS

Dolphins lead regular-season series, 16-7-0

Dolphins lead postseason series, 1-0					
YEAR	DATE	SITE	W-L	SCORE	
1968	Oct. 20	Cincinnati	L	22-24	
	Nov. 17	Miami	W	38-21	
1969	Sept. 14	Cincinnati	W	27-21	
1971	Oct. 10	Cincinnati	L	13-23	
1973	Dec. 23	Miami**	L	16-34	
1974	Dec. 2	Miami	L	3-24	
1977	Nov. 20	Cincinnati	W	23-17	
1978	Oct. 9	Miami	L	0-21	
1980	Sept. 14	Miami	L	16-17	
1982	Oct. 3	Cincinnati	CA	NCELED	
1983	Nov. 28	Miami	L	14-38	
1987	Nov. 8	Cincinnati	L	14-20	
1989	Oct. 15	Cincinnati	L	13-20	
1991	Dec. 9	Miami	L	13-37	
1994	Oct. 2	Cincinnati	L	7-23	
1995	Oct. 1	Cincinnati	L	23-26	
2000	Oct. 1	Cincinnati	L	16-31	
2004	Sept. 19	Cincinnati	W	16-13	
2007	Dec. 30	Miami	W	38-25	
2010	Oct. 31	Cincinnati	L	14-22	
2012	Oct. 7	Cincinnati	L	13-17	
2013	Oct. 31	Miami	L (0		
2016	Sept. 29	Cincinnati	W	22-7	
2018	Oct. 7	Cincinnati	W	27-17	
2019	Dec. 22	Miami	L (C	OT) 35-38	
**AFC I	Divisional P	lavoff			

MINNESOTA VIKINGS

Vikings lead regular-season series, 7-6-0				
DATE	SITE	W-L	SCORE	
Dec. 2	Cincinnati	W	27-0	
Nov. 13	Minnesota	L	10-42	
Oct. 19	Cincinnati	W	14-0	
Dec. 17	Minnesota	L	14-20	
Nov. 23	Cincinnati	W	24-20	
Dec. 25	Minnesota	L	21-29	
Sept. 27	Cincinnati	L	7-42	
Dec. 24	Cincinnati	W	27-24	
Nov. 15	Minnesota	L	3-24	
Sept. 18	Cincinnati	W	37-8	
Dec. 13	Minnesota	L	10-30	
Dec. 22	Cincinnati	W	42-14	
Dec. 17	Minnesota	L	7-34	
	DATE Dec. 2 Nov. 13 Oct. 19 Dec. 17 Nov. 23 Dec. 25 Sept. 27 Dec. 24 Nov. 15 Sept. 18 Dec. 13 Dec. 22	DATE SITE Dec. 2 Cincinnati Nov. 13 Minnesota Oct. 19 Cincinnati Dec. 17 Minnesota Nov. 23 Cincinnati Dec. 25 Minnesota Sept. 27 Cincinnati Dec. 24 Cincinnati Dec. 24 Cincinnati Dec. 18 Cincinnati Dec. 13 Minnesota Sept. 18 Cincinnati Dec. 22 Cincinnati Dec. 23 Minnesota Cincinnati	DATE SITE W-L Dec. 2 Cincinnati W Nov. 13 Minnesota L Oct. 19 Cincinnati W Dec. 17 Minnesota L Nov. 23 Cincinnati W Dec. 25 Minnesota L Sept. 27 Cincinnati W Nov. 15 Minnesota L Sept. 18 Cincinnati W Dec. 13 Minnesota L Dec. 22 Cincinnati W	

NEW ENGLAND PATRIOTS

Patriots lead regular-season series, 17-9-0 (Franchise was known as the Boston Patriots

through 1970)				
YEAR	DATE	SITE	W-L	SCORE
1968	Dec. 1	Boston	L	14-33
1969	Nov. 16	Cincinnati	L	14-25
1970	Dec. 20	Cincinnati	W	45-7
1972	Sept. 17	New England	W	31-7
1975	Oct. 12	Cincinnati	W	27-10
1978	Oct. 15	Cincinnati	L	3-10
1979	Sept. 16	Cincinnati	L	14-20
1982	Oct. 10	New England	CA	ANCELED
1984	Oct. 14	New England	L	14-20
1985	Dec. 22	New England	L	23-34
1986	Dec. 7	New England	W	31-7
1988	Oct. 16	New England	L	21-27
1990	Sept. 23	Cincinnati	W	41-7
1991	Dec. 22	Cincinnati	W	29-7
1992	Dec. 20	Cincinnati	W	20-10
1993	Dec. 12	New England	L	2-7
1994	Sept. 18	Cincinnati	Ļ	28-31
2000	Nov. 19	New England	L	13-16
2001	Sept. 9	Cincinnati	W	23-17
2004	Dec. 12	New England	Ļ	28-35
2006	Oct. 1	Cincinnati	L	13-38
2007	Oct. 1	Cincinnati	L	13-34
2010	Sept. 12	New England	L	24-38
2013	Oct. 6	Cincinnati	W	13-6
2014	Oct. 5	New England	L	17-43
2016	Oct. 16	New England	Ļ	17-35
2019	Dec. 15	Cincinnati	L	13-34

NEW ORLEANS SAINTS Regular-season series tied 7-7-0

Negular-season series tieu, 1-1-0				
YEAR	DATE	SITE	W-L	SCORE
1970	Nov. 29	Cincinnati	W	26-6
1975	Sept. 28	New Orleans	W	21-0
1978	Sept. 24	Cincinnati	L	18-20
1981	Oct. 25	New Orleans	L	7-17
1984	Dec. 9	New Orleans	W	24-21
1987	Dec. 20	Cincinnati	L	24-41
1990	Nov. 4	Cincinnati	L	7-21
1993	Jan. 2	New Orleans	L	13-20
1996	Sept. 15	Cincinnati	W	30-15
2002	Dec. 22	Cincinnati	W	20-13
2006	Nov. 19	New Orleans	W	31-16
2010	Dec. 5	Cincinnati	L	30-34
2014	Nov. 16	New Orleans	W	27-10
2018	Nov. 11	Cincinnati	L	14-51

N.Y. GIANTS

Bengais lead regular-season series, 6-4-0				
YEAR	DATE	SITE	W-L	SCORE
1972	Dec. 3	Cincinnati	W	13-10
1977	Nov. 27	Cincinnati	W	30-13
1982	Oct. 17	New York	CA	NCELED
1985	Oct. 13	Cincinnati	W	35-30
1991	Dec. 1	Cincinnati	W	27-24
1994	Dec. 11	New York	L	20-27
1997	Oct. 26	New York	L	27-29
2004	Dec. 26	Cincinnati	W	23-22
2008	Sept. 21	New York	L (0	T) 23-26
2012	Nov. 11	Cincinnati	W	31-13
2016	Nov. 14	New York	L	20-21

N.Y. JETS

Jets lead regular-season series, 15-10-0 Jets lead postseason series, 2-0

YEAR	DATE	SITE	W-L	SCORE
1968	Dec. 8	New York	L	14-27
1969	Oct. 12	Cincinnati	L	7-21
	Nov. 23	New York	L	7-40
1971	Dec. 19	New York	L	21-35
1973	Nov. 18	Cincinnati	W	20-14
1976	Dec. 12	New York	W	42-3
1981	Sept. 13	New York	W	31-30
1982	Jan. 9	Cincinnati+	L	17-44
1984	Sept. 16	New York	L	23-43
1985	Oct. 6	Cincinnati	L	20-29
1986	Dec. 21	Cincinnati	W	52-21
1987	Nov. 29	New York	L	20-27
1988	Oct. 9	Cincinnati	W	36-19
1990	Sept. 9	Cincinnati	W	25-20
1992	Nov. 15	New York	L	14-17
1993	Nov. 21	New York	L	12-17
1997	Sept. 28	Cincinnati	L	14-31
2001	Dec. 16	New York	L	14-15
2004	Sept. 12	New York	L	24-31
2007	Oct. 21	Cincinnati	W	38-31
2008	Oct. 12	New York	L	14-26
2009	Jan. 3	New York	L	0-37
	Jan. 9	Cincinnati*	L	14-24
2010	Nov. 25	New York	L	10-26
2013	Oct. 27	Cincinnati	W	49-9
2016	Sept. 11	New York	W	23-22
2019	Dec. 1	Cincinnati	W	22-6
+AFC F	irst-Round	Playoff; *AFC V	Vild Card F	Playoff

PHILADELPHIA EAGLES

Bengals lead regular-season series, 9-3-1 YEAR DATE SITE SCORE 1971 Sept. 19 Cincinnati W 37-14 Philadelphia 31-0 1975 Dec. 7 1979 Oct. 28 Cincinnati 37-13 1982 Nov. 21 Philadelphia W 18-14 1988 Sept. 11 Philadelphia W 28-24 1991 Philadelphia 10-17 W 1994 Dec. 24 Cincinnati 33-30 1997 42-44 Nov. 30 Philadelphia 2000 Dec. 24 Philadelphia 7-16 2004 Jan 2 Philadelphia W 38-10 2008 T (OT) 13-13 Nov. 16 Cincinnati 2012 Dec. 13 Philadelphia W 34-13 2016 Dec. 4 Cincinnati W 32-14

PITTSBURGH STEELERS Steelers lead regular-season series, 64-35-0

	Steelers le	ad postseasor	1 series, 2	-0
YEAR	DATE	SITE	W-L	SCORE
1970	Nov. 2	Pittsburgh	L	10-21
	Nov. 22	Cincinnati	W	34-7
1971	Sept. 26	Pittsburgh	L	10-21
	Dec. 12	Cincinnati	L	13-21
1972	Sept. 24	Cincinnati	W	15-10
	Nov. 5	Pittsburgh	L	17-40
1973	Oct. 14	Cincinnati	W	19-7
4074	Oct. 28	Pittsburgh	L	13-20
1974	Nov. 10	Cincinnati	W	17-10
1975	Dec. 14	Pittsburgh	L L	3-27 24-30
1975	Nov. 2	Cincinnati	_	14-35
1976	Dec. 13 Oct. 17	Pittsburgh Pittsburgh	L L	6-23
1970	Nov. 28	Cincinnati	Ĺ	3-7
1977	Oct. 17	Pittsburgh	Ė	14-20
1911	Dec. 10	Cincinnati	w	17-10
1978	Sept. 17	Cincinnati	L	3-28
1370	Nov. 19	Pittsburgh	Ĺ	6-7
1979	Oct. 14	Cincinnati	w	34-10
1373	Dec. 2	Pittsburgh	ï	17-37
1980	Sept. 21	Cincinnati	w	30-28
	Oct. 12	Pittsburgh	W	17-16
1981	Oct. 18	Cincinnati	W	34-7
	Dec. 13	Pittsburgh	W	17-10
1982	Sept. 19	Pittsburgh		OT) 20-26
	Oct. 31	Cincinnati	Ċ	NCELED
1983	Oct. 10	Cincinnati	L	14-24
	Dec. 4	Pittsburgh	W	23-10
1984	Oct. 1	Pittsburgh	L	17-38
	Nov. 11	Cincinnati	W	22-20
1985	Sept. 30	Pittsburgh	W	37-24
	Oct. 27	Cincinnati	W	26-21
1986	Oct. 13	Cincinnati	W	24-22
4007	Oct. 26	Pittsburgh	Ļ	9-30
1987	Oct. 25	Pittsburgh	Ļ	20-23
4000	Nov. 22	Cincinnati	L W	16-30
1988	Sept. 18	Pittsburgh	W	17-12 42-7
1989	Nov. 6	Cincinnati	W	41-10
1989	Sept. 17 Oct. 8	Cincinnati Pittsburgh	W	26-16
1990	Nov. 18	Cincinnati	W	27-3
1330	Dec. 2	Pittsburgh	W	16-12
1991	Nov. 10	Cincinnati	L (0	
1551	Dec. 15	Pittsburgh	L (C	10-17
1992	Oct. 19	Pittsburgh	ī	0-20
	Nov. 29	Cincinnati	ī	9-21
1993	Sept. 19	Pittsburgh	Ē	7-34
	Nov. 7	Cincinnati	L	16-24

1994	Oct. 16	Pittsburgh	L	10-14
1995	Dec. 4	Cincinnati	L W	15-38
1995	Oct. 19	Pittsburgh		27-9 31-49
1996	Nov. 19 Oct. 13	Cincinnati	L L	10-20
1990	Nov. 10	Pittsburgh Cincinnati	W	34-24
1997	Oct. 19	Cincinnati	L	10-26
1997			Ĺ	3-20
1998	Nov. 16 Oct. 11	Pittsburgh	W	25-20
1990	Dec. 20	Cincinnati	W	25-24
1999	Oct. 17	Pittsburgh Cincinnati	L	3-17
1333	Nov. 28		W	27-20
2000	NOV. 20	Pittsburgh	L VV	0-15
2000	Oct. 15	Pittsburgh	Ĺ	28-48
2001	Nov. 26	Cincinnati	Ĺ	
2001	Oct. 7	Pittsburgh	W (OT)	7-16
2002	Dec. 30	Cincinnati		7-34
2002	Oct. 13	Cincinnati	L	
2002	Nov. 24	Pittsburgh		21-29
2003	Sept. 21	Cincinnati	L	10-17
0004	Nov. 30	Pittsburgh	W	24-20
2004	Oct. 3	Pittsburgh	Ļ	17-28
0005	Nov. 21	Cincinnati	Ļ	14-19
2005	Oct. 23	Cincinnati	L	13-27
	Dec. 4	Pittsburgh	W	38-31
	Jan. 8	Cincinnati*	L	17-31
2006	Sept. 24	Pittsburgh	W	28-20
	Dec. 31	Cincinnati	L (OT)	17-23
2007	Oct. 28	Cincinnati	L	13-24
	Dec. 2	Pittsburgh	L	10-24
2008	Oct. 19	Cincinnati	L	10-38
	Nov. 20	Pittsburgh	L	10-27
2009	Sept. 27	Cincinnati	W	23-20
	Nov. 15	Pittsburgh	W	18-12
2010	Nov. 8	Cincinnati	L	21-27
	Dec. 12	Pittsburgh	L	7-23
2011	Nov. 13	Cincinnati	L	17-24
	Dec. 4	Pittsburgh	L	7-35
2012	Oct. 21	Cincinnati	L	17-24
	Dec. 23	Pittsburgh	W	13-10
2013	Sept. 16	Cincinnati	W	20-10
	Dec. 15	Pittsburgh	Ĺ	20-30
2014	Dec. 7	Cincinnati	Ĺ	21-42
2011	Dec. 28	Pittsburgh	Ĺ	17-27
2015	Nov. 1	Pittsburgh	w	16-10
2010	Dec. 13	Cincinnati	ï	20-33
	Jan. 9	Cincinnati*	Ĺ	16-18
2016	Sept. 18	Pittsburgh	Ĺ	16-24
2010		Cincinnati	Ĺ	20-24
2017	Dec. 18 Oct. 22	Pittsburgh	Ĺ	14-29
2017			Ĺ	
2018	Dec. 4	Cincinnati	Ĺ	20-23
2010	Oct. 14	Cincinnati		21-28
2010	Dec. 30	Pittsburgh	Ļ	13-16
2019	Sept. 30	Pittsburgh	Ļ	3-27
*450 14	Nov. 24	Cincinnati	L	10-16
AFC W	ild Card Pla	yon		
e A	N EDA	NCISCO	10EE	•

SAN FRANCISCO 49ERS

49ers lead regular-season series, 10-4-0 49ers lead postseason series, 2-0

			,	
YEAR	DATE	SITE	W-L	SCORE
1974	Sept. 29	San Francisco	W	21-3
1978	Oct. 1	San Francisco	L	12-28
1981	Dec. 6	Cincinnati	L	3-21
	Jan. 24	Pontiac, Mich.#	L	21-26
1984	Nov. 4	San Francisco	L	17-23
1987	Sept. 20	Cincinnati	L	26-27
1988	Jan. 22	Miami ##	L	16-20
1990	Dec. 9	Cincinnati	L (0	OT) 17-20
1993	Dec. 5	San Francisco	L	8-21
1996	Oct. 20	San Francisco	L	21-28
1999	Dec. 5	Cincinnati	W	44-30
2003	Dec. 14	Cincinnati	W	41-38
2007	Dec. 15	San Francisco	L	13-20
2011	Sept. 25	Cincinnati	L	8-13
2015	Dec. 20	San Francisco	W	24-14
2019	Sept. 15	Cincinnati	L	17-41
#Super	Bowl XVI; #	#Super Bowl XXII	I	

SEATTLE SEAHAWKS Regular-season series tied, 10-10-0

Bengals lead postseason series, 1-0			
DATE	SITE	W-L	SCORE
Sept. 25	Cincinnati	W	42-20
Sept. 6	Cincinnati	W	27-21
	Cincinnati	W	24-10
	Cincinnati		6-26
Sept. 8	Cincinnati		24-28
Nov. 16	Cincinnati		34-7
	Seattle		17-10
Dec. 31	Cincinnati**		21-13
Dec. 10	Cincinnati		17-24
Oct. 1	Seattle		16-31
Oct. 6	Cincinnati		7-13
	Seattle		21-3
	Cincinnati	_	10-19
Nov. 6	Seattle	W (C	
Sept. 17	Seattle	L	21-24
		_	20-37
			27-24
			21-24
			34-12
	Cincinnati		
	Seattle	L	20-21
Divisional P	layoff		
	DATE Sept. 25 Sept. 6 Dec. 26 Nov. 18 Sept. 8 Nov. 16 Oct. 11 Dec. 31 Dec. 31 Oct. 6 Sept. 26 Nov. 6 Sept. 20 Oct. 7 Oct. 20 Oct. 30 Oct. 30 Oct. 11 Sept. 8	Sept. 25 Cincinnati Sept. 26 Cincinnati Dec. 26 Cincinnati Nov. 18 Cincinnati Sept. 8 Cincinnati Sept. 8 Cincinnati Sept. 8 Cincinnati Oct. 11 Seattle Dec. 31 Cincinnati Dec. 10 Cincinnati Oct. 1 Seattle Oct. 6 Cincinnati Sept. 6 Seattle Sept. 26 Cincinnati Nov. 6 Seattle Sept. 17 Seattle Oct. 26 Cincinnati Sept. 27 Seattle Sept. 28 Cincinnati Sept. 29 Cincinnati Sept. 29 Seattle Oct. 20 Cincinnati Sept. 23 Seattle Oct. 30 Seattle Oct. 30 Seattle Oct. 31 Cincinnati	DATE

TAMIPA BAY BUCCANIERS	1971 Oct. 31 1972 Oct. 29 Dec. 17 1973 Sept. 23 Dec. 16 1974 Oct. 27 Nov. 17 1975 Oct. 5 Nov. 30 1976 Oct. 24 Nov. 14 1977 Oct. 30 Dec. 18 1978 Oct. 29 Nov. 26 1979 Sept. 25 Oct. 26 1981 Oct. 4 Nov. 1 1982 Sept. 25 Oct. 26 1981 Oct. 4 Nov. 1 1982 Sept. 22 1983 Nov. 6 Nov. 20 1984 Oct. 7 Oct. 29 1985 Oct. 20 1986 Oct. 20 1987 Oct. 20 1988 Oct. 20 1988 Oct. 20 1988 Oct. 20 1988 Oct. 20 1988 Oct. 20 1988 Oct. 20 1988 Oct. 20 1988 Oct. 20	B Cincinnati W Houston W Cincinnati L Houston L Houston W Cincinnati W Houston W Cincinnati W Cincinnati W Cincinnati W Cincinnati W Cincinnati W Houston L Cincinnati L Goriennati L Cincinnati L Cincinnati L Goriennati L Houston L Cincinnati W Houston L Cincinnati W Houston L Cincinnati W Houston L Cincinnati W Houston L Cincinnati W Houston W Cincinnati W Houston W Houston W Houston W Houston W Houston W Houston W Houston W Houston W Houston W Houston W Houston W Houston W Houston W Houston W Houston W	16-21 1992 28-13 10-17 1993	Oct. 19 Cincinnati Nov. 9 Houston Nov. 1 Cincinnati Dec. 27 Houston Oct. 23 Cincinnati Dec. 11 Houston Nov. 13 Houston Dec. 17 Cincinnati Oct. 14 Houston Dec. 23 Cincinnati Oct. 14 Houston Dec. 27 Cincinnati Oct. 27 Houston Oct. 27 Houston Oct. 21 Houston Oct. 11 Cincinnati Oct. 25 Houston Oct. 14 Houston Oct. 26 Houston Oct. 17 Houston Oct. 27 Houston Oct. 28 Houston Oct. 19 Houston Oct. 10 Cincinnati Sept. 26 Cincinnati Nov. 12 Cincinnati Dec. 15 Houston Oct. 16 Cincinnati Dec. 15 Cincinnati Dec. 15 Cincinnati Dec. 16 Cincinnati Oct. 18 Tennessee Sept. 12 Tennessee Sept. 12 Tennessee Sept. 12 Tennessee Sept. 12 Tennessee Sept. 12 Tennessee	W 31-28 L 28-32 L 29-31 L 17-21 W 44-21 L 6-41 L 24-26 W 40-20 W 41-14 L 7-30 L 3-35 L 24-38 L 10-26 L 12-28 U 34-31 L 28-38 U 34-31 L 28-38 U 32-25 L (OT) 27-30 W 21-13 L 7-30 W 41-14 L 14-24 L 14-24	2000
## Company of Company	MINN	Minnesota L, Cincinnati W Minnesota L, Cincinnati W, 27-2: Cincinnati W,	CORE YEAR 17-23 1972 1973 10-17 1974	GAME 3 ATLANTA FAL Falcons lead preseason	CONS	Color

COACHING HISTORY

HEAD COACHES

	REGULAR SEA	S	ON		
SEASON		W	L	Т	PCT.
1968	Paul Brown	3	11	0	.214
1969	Paul Brown	4	9	1	.308
1970-x	Paul Brown	8	6	0	.571
1971	Paul Brown	.4	10	0	.286
1972	Paul Brown	8	6	0	.571
1973-x	Paul Brown	10	4	0	.714
1974	Paul Brown	.7	7	0	.500
1975-у	Paul Brown	11	3	0	.786
1976	Bill Johnson	10	4	0	.714
1977	Bill Johnson	8	6	0	.571
1978	Bill Johnson	0	5	0	.000
	Homer Rice	.4	7	0	.364
1979	Homer Rice	.4	12	0	.250
1980	Forrest Gregg	6	10	0	.375
1981-x, z	Forrest Gregg	12	4	0	.750
1982-*	Forrest Gregg	.7	2	0	.778
1983	Forrest Gregg		9	0	.438
1984	Sam Wyche	.8	8	0	.500
1985	Sam Wyche	.7	9	0	.438
1986	Sam Wyche	10	6	0	.625
1987	Sam Wyche	.4	11	0	.267
1988-x, z	Sam Wyche		4	0	.750
1989	Sam Wyche	.8	8	0	.500
1990-x	Sam Wyche		7	0	.563
1991	Sam Wyche		13	0	.188
1992	Dave Shula		11	0	.313
1993	Dave Shula	3	13	0	.188
1994	Dave Shula		13	0	.188
1995	Dave Shula	.7	9	0	.438
1996	Dave Shula	1	6	0	.143
	Bruce Coslet	.7	2	Ó	.778
1997	Bruce Coslet	.7	9	0	.438
1998	Bruce Coslet	3	13	0	.188
1999	Bruce Coslet		12	0	.250
2000	Bruce Coslet	.0	3	0	.000
	Dick LeBeau	.4	9	0	.308
2001	Dick LeBeau		10	Ō	.375
2002	Dick LeBeau	.2	14	0	.125
2003	Marvin Lewis		8	Ō	.500
2004	Marvin Lewis	.8	8	Ō	.500
2005-**	Marvin Lewis		5	Ō	.688
2006	Marvin Lewis	8	8	Ō	.500
2007	Marvin Lewis		9	Õ	.438
2008	Marvin Lewis		11	1	.281
2009-**	Marvin Lewis		6	Ö	.625
2010	Marvin Lewis		12	Ö	.250
2011-v	Marvin Lewis		7	Ō	.563
	LOTTIO			•	.000

2012-y	Marvin Lewis10	6	0	.625
2013-**	Marvin Lewis11	5	0	.688
2014-y	Marvin Lewis10	5	1	.656
2015-**	Marvin Lewis12	4	0	.750
2016	Marvin Lewis6	9	1	.406
2017	Marvin Lewis7	9	0	.438
2018	Marvin Lewis6	10	0	.375
2019	Zac Taylor2	14	0	.125
TOTALO	0.50	444	4	4.40

x-AFC Central Division Champion y-Wild Card Playoff Qualifier


z-AFC Champions
* AFC Super Bowl To

*-AFC Super Bowl Tournament Qualifier **-AFC North Division Champion				
	POSTSEASON			
SEASON	COACH W	L	PCT.	
1970	Paul Brown 0	1	.000	
1973	Paul Brown 0	1	.000	
1975	Paul Brown 0	1	.000	
1981	Forrest Gregg	1	.667	
1982	Forrest Gregg 0	1	.000	
1988	Sam Wyche 2	1	.667	
1990	Sam Wyche 1	1	.500	
2005	Marvin Lewis 0	1	.000	
2009	Marvin Lewis0	1	.000	
2011	Marvin Lewis0	1	.000	
2012	Marvin Lewis0	1	.000	
2013	Marvin Lewis0	1	.000	
2014	Marvin Lewis0	1	.000	
2015	Marvin Lewis0	1	.000	
TOTALS	5	14	.263	
HEAD COACHES BY ERA				

Zac Taylor became the 10th head coach of the Bengals on Feb. 4, 2019. Here are Bengals coaches' records, including playoff games:

SEASONS	COACH	RECORD	PCT.
1968-75	Paul Brown	55-59-1	.482
1976-78	Bill Johnson	18-15-0	.545
1978-79	Homer Rice	8-19-0	.296
1980-83	Forrest Gregg	34-27-0	.557
1984-91	Sam Wyche	64-68-0	.485
1992-96	Dave Shula	19-52-0	.268
1996-2000	Bruce Coslet	21-39-0	.350
2000-02	Dick LeBeau	12-33-0	.267
2003-18	Marvin Lewis	131-129-3	.504
2019	Zac Taylor	2-14-0	.125

ASSISTANT COACHES



Head coach Paul Brown is carried off the field on Dec. 20, 1970, following the Bengals' 45-7 win over the Boston Patriots at Riverfront Stadium. The win clinched a playoff berth for the three-year-old Cincinnati franchise. At the time, no other team had reached the playoffs so early in its history.

*NOTE: Coaches noted with asterisks also have served as Bengals head coaches.

NAME	COLLEGE	SEASONS
Alexander, Paul	SUNY Cortland	1994-2017
	Wagner College	
Anderson, Jim	Cal-Western	1984-2012
	Augustana (III.)	
	Pittsburgh	
Bass, Tom	San Jose State	1968-69
Bible, Dana	Cincinnati	1990-92
Bicknell, Bob	Boston College	2018-19
	Wisconsin	
	Southwest Missouri State	
	Hampton	
	Washington State	
	Navy	
Brinker, Howard	Miami (Ohio)	1974-79
	Michigan State	
Burke, Matt	Dartmouth	2014-15
Burney, Jacob	Tennessee-Chattanooga	2016-18
Callahan, Brian	UCLA	2019
Carrier, Mark	Southern California	2012-15
Casey, James	Rice	2019
Caskey, Kyle	Texas A&M	2010-18
Chatman, Gerald	Wisconsin-Oshkosh	2019
	C.W. Post	
Coombs, Brayden	Miami (Ohio)	2012-19
	Pacific	
	Ohio	
	Vanderbilt	
Coyle, Kevin	Massachusetts	2001-11, '16-17
DePaul, Bobby	Maryland	1994-96
	Ohio State	
	Colorado	
	College of William & Mary	
	Clemson	
	Villanova	
FitzGerald, Jeff	Oregon State	2008-11

Corzona Diek	Kent State	1000
	Alcorn State	
	Wisconsin-Milwaukee	
Gansz, Frank	Navy	1979-00
	Princeton	
	Louisville	
	Ursinus	
	Southern California	
	Indiana (Pa.)	
Hayes, Jay	Idaho	2003-15
Hayes, Jonathan	lowa	2003-18
	Tulane	
Horton, Ray	Washington	1997-2001
Hunley, Ricky	Arizona	2003-07
Hunt, Todd	Fresno State	2019
Infante, Lindy	Florida	1980-82
Jackson, Hue	Pacific	2004-06. '12-15
Johnson, Bill*	Texas A&M	1968-75, '85-90
	Morgan State	
	Colorado	
Karmelowicz. Bob	Bridgeport	1992-93
Kovacs, Jordan	Michigan	2019
Kragthorne Brad	Louisiana State	2019
	Wisconsin	
	Cornell	
	Ohio State	
Lewis Marcus	Indiana State	2014-18
Linnincott David	Dayton	2011-17
Livingston Robert	William & Mary	2015-19
	Colgate	
Lynn Ron	Mount Union	1992-93
	Trinity College	
McCormack Mike	Kansas	1076.70
	Buffalo	
	Arkansas State	
	Maryland	
	Ohio State	
	Fresno State	
iviorton, Chip	North Carolina	2003-18

Oliver, Ray	Ohio State	2004-09
Pascale, Joe	Connecticut	1994-96
Peccatiello, Larry	College of William & Mary	1994-96
	Penn State	
Pitcher. Dan	SUNY Cortland	2016-19
	Northern Arizona	
	Lenoir-Rhyne	
	Westminster (Pa.) College	
Rice, Homer*	Centre College	1978
	Washington	
Sefcik, George	Notre Dame	1978-83
	Notre Dame	
Sheppard, Mike	Cal Lutheran	2007-10
Shula, Dave*	Dartmouth	1991
Shultz, Kurtis	Maryland	2003
Simmons, Darrin	Kansas	2003-19
Singleton, Jemal	Air Force Academy	2019
Smouse, Frank	Youngstown State	1968
Stock, Mike	Northwestern	1987-91
Studley, Chuck	Illinois	.1969-78, '89-91
	Princeton	
Swanson, Garrett	Fresno State	2019
Turner, Jim	Boston College	2019
Urban, James	Washington & Lee	2011-17
Urbanik, Bill	Ohio State	1984-88
Van Pelt, Alex	Pittsburgh	2018-19
Verducci, Frank	Seton Hall	1999-2001
Walsh, Bill	San Jose State	1968-75
Walters, Trent	Indiana	1984
Weber, Chuck	West Chester State College	1970-75
Wessel, Joe	Florida State	1994-96
	Alabama	
Winner, Charley	Southeast Missouri	1976-79
Wood, Alex	lowa	2003
	Wisconsin	
	Colorado	
	San Diego	
Zimmer, Adam	Trinity University (Texas)	2013
Zimmer. Mike	Illinois State	2008-13

Chuck Studley.. Charley Winner

Kim Wood

...... Defensive Line . Defensive Backfield

Strength

4009	4079	4096	4002
1968	1978	1986	1993
HEAD COACH — PAUL BROWN	HEAD COACHES — BILL JOHNSON*	HEAD COACH — SAM WYCHE	HEAD COACH — DAVE SHULA
Tom Bass Defensive Backfield	AND HOMER RICE**	Jim AndersonRunning Backs	Jim AndersonRunning Backs
Jack Donaldson	Howard Brinker Defensive Coordinator/Linebackers	Bruce Coslet Offensive Coordinator	Ken Anderson
Rick Forzano Offensive Backfield	Boyd DowlerReceivers	Bill Johnson	Mary Braden
Bill Johnson Offensive Line Frank Smouse Linebackers	Mike McCormack Offensive Line	Dick LeBeau Defensive Coordinator Jim McNally Offensive Line	Mike Haluchak Linebackers Bob Karmelowicz Defensive Line
Bill Walsh Offensive Ends	Homer Rice**Quarterbacks	Dick SelcerLinebackers	Ron Lynn Defensive Coordinator
	George Sefcik Offensive backfield	Bill Urbanik	Jim McNally Offensive Line
1969	Chuck Studley Defensive Line	Kim Wood	Ron Meeks Defensive Backfield
HEAD COACH — PAUL BROWN	Charley Winner Defensive Backfield		Mike PopeOffensive Coordinator/Tight Ends
Tom Bass	Kim WoodStrength	1987	Richard WilliamsonWide Receivers
Defensive Backfield	*Resigned after Game 5. **Was Quarterbacks Coach for Games 1-5 and Head	HEAD COACH — SAM WYCHE	Kim Wood Strength
Vince CostelloLinebackers	Coach for Games 6-16.	Jim AndersonRunning Backs	
Jack Donaldson Offensive Backfield	Coacii for Garries 0-10.	Bruce Coslet Offensive Coordinator	1994
Bill Johnson Offensive Line	1979	Bill JohnsonTight Ends	HEAD COACH — DAVE SHULA
Chuck StudleyDefensive Line	HEAD COACH — HOMER RICE	Dick LeBeau Defensive Coordinator	Paul Alexander Tight Ends
Bill WalshReceivers	Howard Brinker Defensive Coordinator/Linebackers	Jim McNally Offensive Line	Jim AndersonRunning Backs
1970	Boyd DowlerReceivers	Dick SelcerLinebackers	Ken Anderson Quarterbacks
HEAD COACH — PAUL BROWN	Frank GanszSpecial Teams	Mike Stock Special Teams	Marv BradenSpecial Teams
	Mike McCormackÖffensive Line	Bill Urbanik Defensive Line	Bruce Coslet Offensive Coordinator
Vince CostelloLinebackers	Dick ModzelewskiDefensive Line	Kim Wood Strength	Bobby DePaul
Jack Donaldson Offensive Backfield	George SefcikOffensive Backfield	1988	Jim McNallyOffensive Line
Bill JohnsonOffensive Line	Charley Winner Defensive Backfield	HEAD COACH — SAM WYCHE	Ron Meeks Defensive Backfield
Chuck Studley	Kim WoodStrength		Joe Pascale Linebackers
Bill Walsh	1980	Jim AndersonRunning Backs	Larry Peccatiello Defensive Coordinator
		Bruce Coslet Offensive Coordinator	Joe Wessel
Defensive Backfield	HEAD COACH — FORREST GREGG	Bill JohnsonTight Ends Dick LeBeauDefensive Coordinator	Richard WilliamsonWide Receivers Kim WoodStrength
1971	Hank BulloughDefensive Coordinator/Linebackers		
HEAD COACH — PAUL BROWN	Frank GanszSpecial Teams/Tight Ends	Jim McNally Offensive Line Dick SelcerLinebackers	1995
Vince CostelloLinebackers	Lindy Infante	Mike Stock Special Teams	HEAD COACH — DAVE SHULA
Jack Donaldson Offensive Backfield	Dick LeBeau	Bill Urbanik	Paul AlexanderOffensive Line
Bill JohnsonOffensive Line	Jim McNally Offensive Line	Kim Wood	Jim AndersonRunning Backs
Chuck Studley	Dick ModzelewskiDefensive Line George SefcikOffensive Backfield		Ken Anderson
Bill Walsh	Kim WoodStrength	1989	Bruce Coslet Offensive Coordinator
Chuck Weber Defensive Coordinator/		HEAD COACH — SAM WYCHE	Bobby DePaulDefensive Line
Defensive Backfield	1981	Jim AndersonRunning Backs	John Garrett Offensive Assistant/Wide Receivers
1972	HEAD COACH — FORREST GREGG	Bruce Coslet Offensive Coordinator	Tim Krumrie Defensive Assistant
	Hank BulloughDefensive Coordinator/Linebackers	Bill JohnsonTight Ends	Ron Meeks Defensive Backfield
HEAD COACH — PAUL BROWN	Bruce CosletSpecial Teams/Tight Ends	Dick LeBeau Defensive Coordinator	Gary Moeller Tight Ends
Vince CostelloLinebackers	Lindy InfanteReceivers/Quarterbacks	Jim McNally Offensive Line	Joe PascaleLinebackers
Jack Donaldson Offensive Backfield	Dick LeBeau	Dick SelcerLinebackers	Larry Peccatiello Defensive Coordinator
Bill JohnsonOffensive Line	Jim McNally Offensive Line	Mike Stock Special Teams	Joe WesselSpecial Teams
Chuck StudleyDefensive Line	Dick ModzelewskiDefensive Line	Chuck Studley Defensive Line	Kim Wood Strength and Conditioning
Bill Walsh Receivers/Quarterbacks	George SefcikOffensive Backfield	Kim Wood Strength	1996
Chuck Weber Defensive Coordinator/	Kim WoodStrength	1990	HEAD COACHES — DAVE SHULA*
Defensive Backfield	1982	HEAD COACH — SAM WYCHE	
1973	HEAD COACH — FORREST GREGG	Jim AndersonRunning Backs	AND BRUCE COSLET**
HEAD COACH — PAUL BROWN		Dana Bible	Paul AlexanderOffensive Line
Vince CostelloLinebackers	Hank BulloughDefensive Coordinator/Linebackers Bruce CosletSpecial Teams/Tight Ends	Mary Braden	Jim AndersonRunning Backs
Jack Donaldson Offensive Backfield	Lindy Infante	Bill Johnson Tight Ends	Ken Anderson***Quarterbacks Bruce Coslet**Offensive Coordinator
Bill JohnsonOffensive Line	Dick LeBeauDefensive Backfield	Dick LeBeau Defensive Coordinator	Bobby DePaulStaff Assistant
Chuck StudleyDefensive Line	Jim McNally Offensive Line	Jim McNally Offensive Line	John GarrettWide Receivers
Bill Walsh Receivers/Quarterbacks	Dick ModzelewskiDefensive Line	Dick SelcerLinebackers	Tim Krumrie
Chuck WeberDefensive Coordinator/	George SefcikOffensive Backfield	Mike StockReceivers	Ron Meeks
Defensive Backfield	Kim WoodStrength	Chuck Studley Defensive Line	Gary Moeller Tight Ends
1974	1983	Kim WoodStrength	Joe Pascale Linebackers
HEAD COACH — PAUL BROWN	1983	1991	Larry Peccatiello Defensive Coordinator
	HEAD COACH — FORREST GREGG		Joe WesselSpecial Teams
Howard Brinker Linebackers	Hank BulloughDefensive Coordinator/Linebackers	HEAD COACH — SAM WYCHE	Kim Wood Strength and Conditioning
Jack Donaldson Offensive Backfield	Bruce CosletReceivers/Quarterbacks	Jim AndersonRunning Backs	*Released after Game 7.
Bill Johnson Offensive Line	Dick LeBeauDefensive Backfield	Dana Bible	**Was Offensive Coordinator for Games 1-7 and
Chuck Studley	Jim McNally Offensive Line	Mary Braden	Head Coach for Games 8-16.
Bill Walsh Receivers/Quarterbacks Chuck Weber Defensive Coordinator/	Dick ModzelewskiDefensive Line	Dick LeBeau Defensive Coordinator	***Was Quarterbacks Coach for Games 1-7 and
Chuck WeberDetensive Coordinator/ Defensive Backfield	George Sefcik Offensive Backfield	Jim McNally Offensive Line Dick SelcerLinebackers	Offensive Coordinator for Games 8-16.
	Kim WoodStrength	Dave Shula	1997
1975	1984	Mike StockTight Ends	HEAD COACH — BRUCE COSLET
HEAD COACH — PAUL BROWN*	HEAD COACH — SAM WYCHE	Chuck Studley Defensive Line	
Howard Brinker Linebackers		Kim Wood Strength	Paul AlexanderOffensive Line
Jack Donaldson Offensive Backfield	Jim Anderson	· ·	Jim Anderson
Bill JohnsonOffensive Line	Bruce Coslet	1992	Ken Anderson
Chuck Studley	Joe Faragalli	HEAD COACH — DAVE SHULA	Louie Cioffi
Bill WalshReceivers/Quarterbacks	Jim McNally	Jim AndersonRunning Backs	John GarrettOffensive Staff Assistant
Chuck Weber Defensive Backfield	Dick SelcerLinebackers	Dana Bible Quarterbacks	Ray Horton
Kim WoodStrength	Bill Urbanik	Marv BradenSpecial Teams	Tim Krumrie
*Retired after 1975 season.	Trent Walters Defensive Backfield	Mike HaluchakLinebackers	Dick LeBeau Assistant Head Coach/
1976	Kim WoodStrength	Bob Karmelowicz Defensive line	Defensive Coordinator
	1985	Ron Lynn Defensive Coordinator	Al Roberts Special Teams
HEAD COACH — BILL JOHNSON		Jim McNally Offensive Line	Kim Wood Strength and Conditioning
Howard Brinker Defensive Coordinator	HEAD COACH — SAM WYCHE	Ron Meeks Defensive Backfield	Bob Wylie Tight Ends
Jack Donaldson	Jim Anderson Running Backs	Mike PopeTight Ends	1998
Boyd Dowler	Bruce Coslet Wide Receivers	Richard WilliamsonWide Receivers	
Mike McCormack	Bill JohnsonTight Ends	Kim Wood Strength	HEAD COACH — BRUCE COSLET
Chuck Studley	Dick LeBeauDefensive Coordinator		Paul AlexanderOffensive Line
Charley Winner Defensive Backfield Kim Wood Strength	Jim McNally Offensive Line		Jim AndersonRunning Backs
	Dick Selcer Linebackers		Ken Anderson Offensive Coordinator
1977	Bill UrbanikDefensive Line		Louie Cioffi
HEAD COACH — BILL JOHNSON	Kim WoodStrength		Mark Duffner Linebackers
Howard Brinker Defensive Coordinator/Linebackers			John GarrettOffensive Staff Assistant
Jack Donaldson			Ray Horton
Boyd Dowler			Tim Krumrie
Mike McCormackOffensive Line			Defensive Coordinator
Chuck Studley Defensive Line			Al Roberts Special Teams
	•	1	

YEAR-BY-YEAR COACHING STAFFS

Special Teams
Strength and Conditioning
Tight Ends

Al Roberts Kim Wood Bob Wylie.

(Voor by yo
(Year-by-ye
HEAD C
Paul Alexander .
Jim Anderson
Ken Anderson
Louie Cioffi
Mark Duffner
Ray Horton
Tim Krumrie
Dick LeBeau
Steve Mooshagia
Al Roberts
Al Roberts Frank Verducci
Kim Wood
14111 11000 111111111
HEAD CO
Α
Paul Alexander .
Jim Anderson
Ken Anderson
Louie Cioffi
Mark Duffner
Ray Horton
Tim Krumrie
Dick LeBeau**
Steve Mooshagia
Al Roberts
Frank Verducci
Kim Wood
*Resigned after
Kim Wood* *Resigned after **Was Assistant
for Games 1-3 a
HEAD (
Paul Alexander .
Jim Anderson
UIIII AIIUEI SUII
Ken Anderson
Ken Anderson Bob Bratkowski .
Ken Anderson Bob Bratkowski . Louie Cioffi
Ken Anderson Bob Bratkowski . Louie Cioffi Kevin Coyle
Ken Anderson Bob Bratkowski . Louie Cioffi Kevin Coyle
Ken Anderson Bob Bratkowski . Louie Cioffi Kevin Coyle Mark Duffner
Ken Anderson Bob Bratkowski . Louie Cioffi Kevin Coyle
Ken Anderson Bob Bratkowski. Louie Cioffi Kevin Coyle Mark Duffner John Garrett Rodney Holman
Ken Anderson Bob Bratkowski. Louie Cioffi Kevin Coyle Mark Duffner John Garrett Rodney Holman
Ken Anderson Bob Bratkowski Louie Cioffi Kevin Coyle Mark Duffner John Garrett Rodney Holman Ray Horton Tim Krumrie
Ken Anderson Bob Bratkowski . Louie Cioffi Kevin Coyle Mark Duffner John Garrett Rodney Holman Ray Horton Tim Krumrie Steve Mooshagia
Ken Anderson Bob Bratkowski . Louie Cioffi Kevin Coyle Mark Duffner John Garrett Rodney Holman Ray Horton Tim Krumrie Steve Mooshagia
Ken Anderson Bob Bratkowski Louie Cioffi Kevin Coyle Mark Duffner John Garrett Rodney Holman Ray Horton Tim Krumrie Steve Mooshagia Al Roberts Frank Verducci.
Ken Anderson Bob Bratkowski . Louie Cioffi Kevin Coyle Mark Duffner John Garrett Rodney Holman Ray Horton Tim Krumrie Steve Mooshagia
Ken Anderson Bob Bratkowski Louie Cioffi Kevin Coyle Mark Duffner John Garrett Rodney Holman Ray Horton Tim Krumrie Steve Mooshagia Al Roberts Frank Verducci.
Ken Anderson Bob Bratkowski Louie Cioffi Kevin Coyle Mark Duffner John Garrett Rodney Holman Ray Horton Tim Krumrie Steve Mooshagia Al Roberts Frank Verducci.
Ken Anderson Bob Bratkowski. Louie Cioffi Kevin Coyle Mark Duffner John Garrett Rodney Holman Ray Horton Tim Krumrie Steve Mooshagi Al Roberts Frank Verducci Kim Wood
Ken Anderson Bob Bratkowski Louie Cioffi Kevin Coyle Mark Duffner John Garrett Rodney Holman Ray Horton Tim Krumrie Steve Mooshagii Al Roberts Frank Verducci. Kim Wood HEAD Paul Alexander
Ken Anderson Bob Bratkowski Louie Cioffi Kevin Coyle Mark Duffner John Garrett Rodney Holman Ray Horton Tim Krumrie Steve Mooshagia Al Roberts Frank Verducci Kim Wood Paul Alexander Jim Anderson
Ken Anderson Bob Bratkowski Louie Cioffi Kevin Coyle Mark Duffner John Garrett Rodney Holman Ray Horton Tim Krumrie Steve Mooshagi Al Roberts Frank Verducci Kim Wood HEAD I Paul Alexander Jim Anderson Ken Anderson
Ken Anderson Bob Brakkowski Louie Cioffi Kevin Coyle Mark Duffner John Garrett Rodney Holman Ray Horton Tim Krumrie Steve Mooshagia Al Roberts Frank Verducci. Kim Wood HEAD Paul Alexander Jim Anderson Kan Anderson Bob Bratkowski
Ken Anderson Bob Brakkowski Louie Cioffi Kevin Coyle Mark Duffner John Garrett Rodney Holman Ray Horton Tim Krumrie Steve Mooshagia Al Roberts Frank Verducci. Kim Wood HEAD Paul Alexander Jim Anderson Kan Anderson Bob Bratkowski
Ken Anderson Bob Brakkowski Louie Cioffi Kevin Coyle Mark Duffner John Garrett Rodney Holman Ray Horton Tim Krumrie Steve Mooshagia Al Roberts Frank Verducci. Kim Wood HEAD Paul Alexander Jim Anderson Ken Anderson Ken Anderson Ken Anderson Ken Anderson Ken Coyle Mark Duffner
Ken Anderson Bob Brakkowski Louie Cioffi Kevin Coyle Mark Duffner John Garrett Rodney Holman Ray Horton Tim Krumrie Steve Mooshagia Al Roberts Frank Verducci. Kim Wood HEAD Paul Alexander Jim Anderson Ken Anderson Ken Anderson Ken Anderson Ken Anderson Ken Coyle Mark Duffner
Ken Anderson Bob Bratkowski Louie Cioffi Kevin Coyle Mark Duffner John Garrett Rodney Holman Ray Horton Tim Krumrie Steve Mooshagid Frank Verducci Kim Wood HEAD I Paul Alexander Jim Anderson Ken Anderson Ken Anderson Ken Anderson Ken Anderson Ken Coyle Mark Duffner John Garrett
Ken Anderson Bob Brakkowski Louie Cioffi Kevin Coyle Mark Duffner John Garrett Rodney Holman Ray Horton Tim Krumrie Steve Mooshagia Al Roberts Frank Verducci. Kim Wood HEAD Paul Alexander Jim Anderson Ken Anderson Ken Anderson Ken Anderson Ken Anderson Ken Coyle Mark Duffner
Ken Anderson. Bob Bratkowski Louie Cioffi Kevin Coyle. Mark Duffner John Garrett Rodney Holman Ray Horton Tim Krumrie Steve Mooshagia Al Roberts Frank Verducci. Kim Wood HEAD Paul Alexander Jim Anderson Ken Anderson Ken Anderson Ken Anderson Kevin Coyle Mark Duffner John Garrett Rodney Holman
Ken Anderson Bob Bratkowski. Louie Cioffi Kevin Coyle Mark Duffner John Garrett Rodney Holman Ray Horton Tim Krumrie Steve Mooshagia Al Roberts Frank Verducci Kim Wood HEAD Paul Alexander Jim Anderson Ken Anderson Bob Bratkowski. Louie Cioffi Kewin Coyle Mark Duffner John Garrett Rodney Holman Tim Krumrie Steve Mooshagia
Ken Anderson Bob Bratkowski Louie Cioffi Kevin Coyle Mark Duffner John Garrett Rodney Holman Ray Horton Tim Krumrie Steve Mooshagia Al Roberts Frank Verducci. Kim Wood HEAD Paul Alexander Jim Anderson Ken Anderson Ken Anderson Ken Anderson Ken Anderson Ken Anderson Ken Anderson Ken Anderson Ken Anderson Ken Anderson Ken Anderson Ken Anderson Ken Anderson Ken Anderson Seve Moshagia Tim Krumrie Steve Mooshagia Tim Krumrie Steve Mooshagia Tim Krumrie Steve Mooshagia
Ken Anderson Bob Bratkowski Louie Cioffi Kevin Coyle Mark Duffner John Garrett Rodney Holman Ray Horton Tim Krumrie Steve Mooshagia Al Roberts Frank Verducci. Kim Wood HEAD Paul Alexander Jim Anderson Ken Anderson Ken Anderson Ken Anderson Ken Anderson Ken Anderson Ken Anderson Ken Anderson Ken Anderson Ken Anderson Ken Anderson Ken Anderson Ken Anderson Ken Anderson Seve Moshagia Tim Krumrie Steve Mooshagia Tim Krumrie Steve Mooshagia Tim Krumrie Steve Mooshagia
Ken Anderson Bob Bratkowski Louie Cioffi Kevin Coyle Mark Duffner John Garrett Rodney Holman Ray Horton Tim Krumrie Steve Mooshagit of the More to Cyle HEAD Paul Alexander Jim Anderson Ken Anderson Ken Anderson Ken Anderson Ken Anderson Ken Anderson Ken Anderson Ken Anderson Ken Anderson Ken Anderson Ken Anderson Ken Anderson Ken Anderson Ken Anderson Ken Anderson Ken Anderson See Wed John Garrett Rodney Holman Tim Krumrie Steve Mooshagit Darren Perry Al Roberts
Ken Anderson Bob Bratkowski Louie Cioffi Kevin Coyle Mark Duffner John Garrett Rodney Holman Ray Horton Tim Krumrie Steve Mooshagii Al Roberts Frank Verducci Kim Wood Paul Alexander Jim Anderson Ken Anderson Ken Anderson Ken Anderson Ken Anderson Ken Anderson Ken Anderson Ken Anderson Tim Krumrie Steve Mooshagii Al Roberts Al Roberts Al Roberts Bob Surace
Ken Anderson Bob Bratkowski Louie Cioffi Kevin Coyle Mark Duffner John Garrett Rodney Holman Ray Horton Tim Krumrie Steve Mooshagit of the More to Cyle HEAD Paul Alexander Jim Anderson Ken Anderson Ken Anderson Ken Anderson Ken Anderson Ken Anderson Ken Anderson Ken Anderson Ken Anderson Ken Anderson Ken Anderson Ken Anderson Ken Anderson Ken Anderson Ken Anderson Ken Anderson See Wed John Garrett Rodney Holman Tim Krumrie Steve Mooshagit Darren Perry Al Roberts
Ken Anderson Bob Bratkowski. Louie Cioffi Kevin Coyle Mark Duffner John Garrett Rodney Holman Ray Horton Tim Krumrie Steve Mooshagi. Al Roberts Frank Verducci Kim Wood HEAD Paul Alexander Jim Anderson Ken Anderson Ken Anderson Ken Anderson Ken Anderson Tim Krumrie Tim Krumrie Steve Mooshagi. Darren Perry Al Roberts Al Rodney Holman Steve Mooshagi. Darren Perry Al Roberts Bob Surace Kim Wood
Ken Anderson Bob Bratkowski Louie Cioffi Kevin Coyle Mark Duffner John Garrett Rodney Holman Ray Horton Tim Krumrie Frank Verducci. Kim Wood HEAD Paul Alexander Jim Anderson Ken Anderson Ken Anderson Ken Anderson Kevin Coyle Mark Duffner John Garrett Rodney Holman Tim Krumrie John Garrett Rodney Holman Tim Krumrie Steve Mooshagit Davren Perry Al Roberts Bob Surace Kim Wood
Ken Anderson Bob Bratkowski. Louie Cioffi Kevin Coyle Mark Duffner John Garrett Rodney Holman Ray Horton Tim Krumrie Steve Mooshagi. Al Roberts Frank Verducci Kim Wood HEAD Paul Alexander Jim Anderson Ken Anderson Ken Anderson Ken Anderson Ken Anderson Tim Krumrie Tim Krumrie Steve Mooshagi. Darren Perry Al Roberts Al Rodney Holman Steve Mooshagi. Darren Perry Al Roberts Bob Surace Kim Wood
Ken Anderson Bob Bratkowski Louie Cioffi Kevin Coyle Mark Duffner John Garrett Rodney Holman Ray Horton Tim Krumrie Steve Mooshagii Al Roberts Frank Verducci Kim Wood Paul Alexander Jim Anderson Ken Anderson Ken Anderson Ken Anderson Ken Anderson Ken Anderson Ken Anderson Ken Anderson Ken Anderson Kevin Coyle Mark Duffner John Garrett Rodney Holman Tim Krumrie Steve Mooshagii Darren Perry Al Roberts Bob Surace Kim Wood HEAD C
Ken Anderson Bob Bratkowski Louie Cioffi Kevin Coyle Mark Duffner John Garrett Rodney Holman Ray Horton Tim Krumrie Frank Verducci. Kim Wood HEAD Paul Alexander Jim Anderson Ken Anderson Ken Anderson Ken Anderson Kevin Coyle Mark Duffner John Garrett Rodney Holman Tim Krumrie John Garrett Rodney Holman Tim Krumrie Steve Mooshagit Davren Perry Al Roberts Bob Surace Kim Wood

1999		
HEAD COACH —	BRUCE COSLET	
Jim Anderson	Offensive LineRunning BacksOffensive Coordinator	
Louie Cioffi	Defensive Staff AssistantLinebackers	
Tim Krumrie	Defensive BacksDefensive Line	
	Assistant Head Coach/ Defensive Coordinator	
Steve Mooshagian		
	Strength and Conditioning	
2000		
HEAD COACHES — BRUCE COSLET* AND DICK LeBEAU**		

AND DICK LEDEAU			
Paul Alexander	Offensive Line		
	Running Backs		
	Offensive Coordinator		
Louie Cioffi	Defensive Staff Assistant		
Mark Duffner	Linebackers		
Ray Horton	Defensive Backs		
Tim Krumrie	Defensive Line		
Dick LeBeau**	Assistant Head Coach/		
	Defensive Coordinator		
	Wide Receivers		
Al Roberts	Special Teams		
	Tight Ends		
Kim Wood	. Strength and Conditioning		
*Resigned after Game 3.			
**Was Assistant Head Coa	ch/Defensive Coordinator		

nd Head Coach for Games 4-16.

2001

HEAD	COACH -	— DICK	LEBEAU	

HEAD COACH -	- DICK LEBEAU
Paul Alexander	
Jim Anderson	
Ken Anderson	Quarterbacks
Bob Bratkowski	Offensive Coordinator
Louie Cioffi	Defensive Assistant
Kevin Coyle	
Mark Duffner Defensiv	
John Garrett	
Rodney Holman	
	Assistant
Ray Horton	Safeties
Tim Krumrie	Defensive Line
Steve Mooshagian	Wide Receivers
Al Roberts	
Frank Verducci	
Kim Wood	Strength and Conditioning

HEAD COACH -	— DICK LEBEAU
Paul Alexander	Offensive Line
Jim Anderson	Running Backs
Ken Anderson	Quarterbacks
Bob Bratkowski	Offensive Coordinator
Louie Cioffi	Defensive Assistant
Kevin Coyle	Cornerbacks
Mark Duffner Defensi	ive Coordinator/Linebackers
	Tight Ends
Rodney Holman	Strength and Conditioning
	Assistant
	Defensive Line
	Wide Receivers
	Safeties
	Special Teams
Roh Surace	Offensive Assistant

Strength and Conditioning

HΕΔD	COACH -	- MARVIN	I FWIS

Paul Alexander	Assistant Head Coach/
	Offensive Line
Jim Anderson	Running Backs
Bob Bratkowski	Offensive Coordinator
Louie Cioffi	Assistant Defensive Backs
Kevin Coyle	Defensive Backs
	Defensive Coordinator
Jay Hayes	Defensive Line
Jonathan Hayes.	Tight Ends
Ricky Hunley	Linebackers
Chip Morton	Strength and Conditioning
Kurtis Shultz	. Assistant Strength and Conditioning
Darrin Simmons.	Special Teams
Bob Surace	Offensive Assistant
Alex Wood	Wide Receivers
Ken Zampese	Quarterbacks

HEAD COACH — MARVIN LEWIS

Paul Alexander	Assistant Head Coach/ Offensive Line
	Running Backs
Bob Bratkowski	Offensive Coordinator
Chuck Bresnahan	Assistant
Louie Cioffi	. Assistant Defensive Backs
	Defensive Backs
	Defensive Coordinator
Jay Hayes	Defensive Line
Jonathan Hayes	Tight Ends
Ricky Hunley	Linebackers
	Wide Receivers
	Strength and Conditioning
	t Strength and Conditioning
	Special Teams
Bob Surace	Assistant Öffensive Line
Ken Zampese	Quarterbacks

HEAD COACH — MARVIN LEWIS

Paul Alexander	Assistant Head Coach/ Offensive Line
Jim Anderson	Running Backs
	Offensive Coordinator
	Defensive Coordinator
	Assistant Defensive Backs
	Defensive Backs
	Staff Assistant
Jay Hayes	Defensive Line
	Tight Ends
	Linebackers
Hue Jackson	Wide Receivers
	Strength and Conditioning
	ant Strength and Conditioning
Darrin Simmons	Special Teams
Bob Surace	Assistant Offensive Line
Ken Zampese	Quarterbacks

HEAD COACH — MARVIN LEWIS

IILAD COACII -	- INICITALITY LEVINO
Paul Alexander	Assistant Head Coach
lim Andomon	Running Backs
	Offensive Coordinator
Chuck Bresnahan	Defensive Coordinator
Louie Cioffi	. Assistant Defensive Backs
Kevin Coyle	Defensive Backs
	Assistant Special Teams
	Assistant Linebackers
Jay Hayes	Defensive Line
Jonathan Hayes	Tight Ends
Ricky Hunley	Linebackers
Hue Jackson	Wide Receivers
	Strength and Conditioning
	t Strength and Conditioning
	Special Teams
	Assistant Offensive Line
	Quarterbacks
Nen Zampese	Quarterbacks

HEAD COACH — MARVIN LEWIS

HEAD CO	ACH — MARVIN LEVIS
Paul Alexander	Assistant Head Coach/
	Offensive Line
	Running Backs
	Offensive Coordinator
	Defensive Coordinator
	Assistant Defensive Backs
Kevin Coyle	Defensive Backs
Paul Guenther	Assistant Special Teams/
	Assistant Linebackers
Jay Hayes	Defensive Line
	Tight Ends
Ricky Hunley	Linebackers
Chip Morton	Strength and Conditioning
Ray OliverA	ssistant Strength and Conditioning
Mike Sheppard	Wide Receivers
	Special Teams
Bob Surace	Assistant Offensive Line
	Quarterbacks

HEAD C	OACH — MARVIN LEWIS
Paul Alexander	Assistant Head Coach/
	Offensive Line
Jim Anderson	Running Backs
Bob Bratkowski	Offensive Coordinator
Louie Cioffi	Assistant Defensive Backs
	Defensive Backs
Jeff FitzGerald	Linebackers
Paul Guenther	Assistant Special Teams/
	Assistant Linebackers
Jay Hayes	Defensive Line
Jonathan Hayes.	Tight Ends
	Strength and Conditioning
	Associate Strength and Conditioning
	Wide Receivers
	Special Teams
	Assistant Offensive Line
Ken Zampese	Quarterbacks
Mike Zimmer	Defensive Coordinator

2003			
HEAD C	OACH —	MARVIN LEWIS	
Paul Alexander		Assistant Head Coach	
		Offensive Line	
		Running Backs	
		Offensive Coordinato	
		Assistant Defensive Backs	
		Defensive Backs	
		Linebackers	
Paul Guenther		. Assistant Special Teams	
		Assistant Linebackers	
		Defensive Line	
		Tight Ends	
		Strength and Conditioning	
		Strength and Conditioning	
		Wide Receivers	
Darrin Simmons.		Special Teams	
		Assistant Offensive Line	
		Quarterbacks	
Mike Zimmer		Defensive Coordinato	

2010 HEAD COACH — MARVIN LEWIS

IILAD O	OAOH — MARTIN ELITIO
Paul Alexander	Assistant Head Coach/
	Offensive Line
	Running Backs
Bob Bratkowski	Offensive Coordinator
Kyle Caskey	Offensive Quality Control
Louie Cioffi	Assistant Defensive Backs
Kevin Coyle	Defensive Backs
Jeff FitzGerald	Linebackers
Jeff Friday	Assistant Strength and Conditioning
Paul Guenther	Assistant Special Teams/
	Assistant Linebackers
Jay Hayes	Defensive Line
Jonathan Hayes	Tight Ends
Chip Morton	Strength and Conditioning
Mike Sheppard	Wide Receivers
Darrin Simmons	Special Teams
Ken Zampese	
	Defensive Coordinator

HEAD COACH — MARVIN LEWIS

Paul Alexander	Assistant Head Coach
Jim Anderson	Running Backs
Kvle Caskev	Offensive Quality Control
	Defensive Backs
	Linebackers
Jeff Friday Assista	ant Strength and Conditioning
Jay Gruden	Offensive Coordinator
Paul Guenther	Assistant Defensive Backs
	Assistant Special Teams
Jay Hayes	Defensive Line
Jonathan Hayes	Tight Ends
David Lippincott	Defensive Quality Control
Chip Morton	Strength and Conditioning
	Special Teams
	Wide Receivers
	Quarterbacks
Mike Zimmer	Defensive Coordinator

HEAD COACH — MARVIN LEWIS

11270	// (OII III) (I (TIII L L I I I I I
Paul Alexander	Assistant Head Coach/ Offensive Line
Jim Anderson	Running Backs
Mark Carrier	Defensive Backs
Kyle Caskey	Offensive Quality Control/
	Assistant Offensive Line
Brayden Coombs.	Offensive Assistant
	Assistant Strength and Conditioning
	Offensive Coordinator
	Linebackers
Jay Hayes	Defensive Line
Jonathan Hayes	Tight Ends
Hue Jackson	Assistant Special Teams/
	Assistant Defensive Backs
David Lippincott	Defensive Quality Control/
	Assistant Linebackers
	Strength and Conditioning
	Special Teams
	Wide Receivers
	Quarterbacks
Mike Zimmer	Defensive Coordinator

Paul Alexander Assistant Head Coach/ Offensive Line Mark Carrier Defensive Backs Kyle Caskey Assistant Offensive Line/
Mark Carrier Defensive Backs Kyle Caskey Assistant Offensive Line/
Kyle Caskey Assistant Offensive Line/
Quality Control
Brayden CoombsAssistant Special Teams/
Quality Control
Jeff FridayAssistant Strength and Conditioning
Jay Gruden Offensive Coordinator
Paul GuentherLinebackers
Jay Hayes Defensive Line
Jonathan Hayes Tight Ends
Hue Jackson Special Assistant to the Head Coach/
Running Backs
David LippincottAssistant Linebackers/
Quality Control
Chip Morton Strength and Conditioning
Darrin Simmons Special Teams Coordinator
James Urban
Ken ZampeseQuarterbacks Adam ZimmerAssistant Defensive Backs
Mike Zimmer Assistant Defensive Backs Mike Zimmer Defensive Coordinator

HEAD CO	ACH — MARVIN LEWIS
Paul Alexander	Assistant Head Coach/
	Offensive Line
Brian Braswell	Offensive Assistant/Quality Control
Matt Burke	Linebackers
	Defensive Backs
Kyle Caskey	Running Backs
Brayden Coombs	Assistant Special Teams/
•	Quality Control
Jeff Friday A	Assistant Strength and Conditioning
Paul Guenther	Defensive Coordinator
Jay Hayes	Defensive Line
Jonathan Hayes	Tight Ends
Hue Jackson	Offensive Coordinator
	Defensive Backs
Marcus Lewis[Defensive Assistant/Quality Control
David Lippincott	Assistant Linebackers/
	Quality Control
Chip Morton	Strength and Conditioning
	Special Teams Coordinator
	Wide Receivers
Kan Zamnasa	Ouarterhacks

2015 HEAD COACH — MARVIN LEWIS

. Assistant Head Coach/

Paul Alexander .

	Offensive Line
Brian Braswell	Offensive Quality Control/
	Assistant Offensive Line
Matt Burke	
Mad. Carrier	Defending Dealer
Mark Carrier	
Kyle Caskey	Running Backs
Brayden Coombs	Offensive Quality Control/
•	Special Teams Assistant
Jeff Friday Assistant	Strength and Conditioning
Paul Guenther	
Jay Hayes	
Jonathan Hayes	
Hue Jackson	
Vance Joseph	
Marcus LewisDefensiv	ve Assistant/Quality Control
David Lippincott	Assistant Linebackers/
David Elppinook	Quality Control
Robert Livingston	
Robert Livingston	
	Special Teams Assistant
Chip Morton	. Strength and Conditioning
Darrin Simmons	Special Teams Coordinator
James Urban	
Ken Zampese	
iven zampese	Quarterbacks

2016				
HEAD COACH — MARVIN LEWIS				
Paul Alexander				
	Offensive Line			
Jacob Burney				
Kyle Caskey	Running Backs			
Brayden Coombs				
	Defensive Quality Control			
Robert Couch				
	Offensive Line			
Kevin Coyle	Secondary			
Jeff Friday Assistant				
Paul Guenther				
Jim Haslett	Linebackers			
Jonathan Hayes				
Bill Lazor	Quarterbacks			
Marcus Lewis				
	Defensive Line			
David Lippincott				
	Quality Control			
Robert Livingston	Secondary			
Chip Morton	Strength and Conditioning			
Dan Pitcher Offensive				
Darrin Simmons				
James Urban	Wide Receivers			
Ken Zampese	Offensive Coordinator			

20	17
HEAD COACH -	- MARVIN LEWIS
Paul Alexander	Assistant Head Coach/ Offensive Line
Jacob Burney	Defensive Line
Kyle Caskey	Running Backs
Brayden Coombs	Assistant Special Teams/
	Defensive Quality Control
Robert Couch	Offensive Quality Control/
	Offensive Line
Kevin Coyle	Secondary
Jeff Friday Assistan	t Strength and Conditioning
	Defensive Coordinator
	Linebackers
Jonathan Hayes	Tight Ends
	Quarterbacks
Marcus Lewis	. Defensive Quality Control/ Defensive Line
David Linningett	Assistant Linebackers/
David Lippincott	Quality Control
Dobort Livingston	
Chin Morton	Secondary Strength and Conditioning
Dan Ditcher Offensiv	e Assistant/Wide Receivers
	Special Teams Coordinator
.lames I Irhan	Wide Receivers
Ken 7amnese**	Offensive Coordinator
*Was Quarterbacks Coach	
Offensive Coordinator for (

HEAD COACH — MARVIN LEWIS* Teryl Austin** Bob Bicknell... . Defensive CoordinatorWide Receivers Jacob Burney Defensive Line Kyle Caskey...... Brayden CoombsRunning Backs Assistant Special Teams/ Offensive Quality Control Offensive Quality Control/ Offensive Line Robert Couch. Jeff Friday .. Assistant Strength and Conditioning Jim Haslett . Linebackers Jonathan Hayes. . Tight Ends Daronte Jones Secondary/CornerbacksOffensive Coordinator .. Defensive Quality Control/ Bill Lazor Marcus Lewis LinebackersSecondary/Safeties Strength and Conditioning

Robert Livingston Chip Morton Dan Pitcher .Offensive Assistant/QuarterbacksOffensive line
.. Defensive Assistant/ Frank Pollack Matt Raich. Assistant Defensive Line Darrin Simmons . Alex Van Pelt Special Teams CoordinatorQuarterbacks

**Released after Game 9.

**Released after Game 2.

HEAD COACH — ZAC TAYLOR

Lou Anarumo Bob BicknellDefensive CoordinatorWide receivers Strength and Conditioning
...... Offensive Coordinator Joey Boese Brian Callahan James Casey Gerald Chatman Tight Ends
. Defensive Assistant Brayden Coombs Mark Duffner......Assistant Special Teams Senior Defensive Assistant Nick Eason. Todd Hunt...... Daronte Jones Jordan Kovacs .. Offensive Assistant .. Secondary/Safeties Brad Kragthorpe . Robert LivingstonLinebackers
Assistant Offensive Line Tem Lukabu. Ben Martin Dan Pitcher .Assistant Quarterbacks Darrin Simmons ... Jemal Singleton ... Garrett Swanson Special Teams Coordinator
.....Running Backs Assistant Strength andConditioning Offensive Line Jim Turner... Alex Van Pelt Quarterbacks

PLAYER HISTORY

To be eligible for the all-time roster, a player must have been in uniform for at least one regular-season or postseason game, or spent a minimum of four games on the roster (including inactive status). A player who qualifies at any point under these guidelines also will be credited for seasons in which he was on a reserve list but did not play or dress for a game. Players who spend time on a reserve list but have never played or dressed for a game do not qualify for the all-time roster. The Practice Squad does not qualify.

POS. YRS.

.LB '03-04 ..CB '07 ..LB '71-74

COLLEGE

Mars Hill Cincinnati

Ohio State

NO. NAME

53 Abdullah, Khalid. 46 Adams, Blue

52 Adams, Doug

52	Adams, DougLB	'71-74	Ohio State
95	Adams, SamDT	'06 '10	Texas A&M Indiana
95 92	Adeyanju, VictorDE Akinmoladun, FreedomDT	'19	Nebraska
40	Alexander, Charles HB/FB	'79-85	Louisiana State
82	Alexis, AltonWR	'80	Tulane
15	Alford, MarioWR	'15	West Virginia
25	Allen, JasonCB	'12	Tennessee
33	Ambrose, AshleyCB	'96-98	Mississippi Valley St.
89 92	Amsler, MartinDE	'70 '12	Evansville Arkansas
31	Anderson, JamaalDE Anderson, JerryS	77 '77	Oklahoma
14	Anderson, Ken QB	'71-86	Augustana (III.)
71	Anderson, WillieOT	'96-07	Auburn
79	Andrews, StacyG/OT	'04-08	Mississippi
78	Archer, DanOT	'68	Oregon
33 61	Armour, JoJuanS/LB Aronson, DougG	'99-02 '87	Miami (Ohio) San Diego State
65	Arthur, MikeC	'91-92	Texas A&M
96	Askew, MatthiasDT	'04-05	Michigan State
97	Atkins, GenoDT	'10-19	Georgia
51	Avery, KenLB	'69-74	Southern Mississippi
	— B		
NO.	NAME POS.	YRS.	COLLEGE
85	Baccaglio, MartinDE	'68-70	San Jose State
79	Bacon, CoyDE	'76-77	Jackson State
10	Bahr, ChrisK	'76-79	Penn State
18 42	Bailey, ThomasWR Ball, EricFB/KOR	'95 '89-94	Auburn UCLA
38	Banks, EstesRB	'68	Colorado
90	Bankston, MichaelDE	'98-00	Sam Houston State
35	Barber, ChrisS	'87-89	North Carolina A&T
86	Barber, MikeWR	'90-92	Marshall
53	Barker, LeoLB	'84-91	New Mexico State
93 38,35	Barndt, TomDT Basnight, MichaelRB	'00 '99-00	Pittsburgh North Carolina A&T
84	Bass, DonWR/TE	'78-81	Houston
30	Bates, Jessie, IIIS	18-19	Wake Forest
89	Battaglia, MarcoTE	'96-01	Rutgers
31	Battle, RalphDB	'84	Jacksonville State
21	Bauman, RashadCB	'04-06	Oregon
23,49 58	Bean, RobertB	'00-01 '68-75	Mississippi State Southern
45	Beckett, RogersS	'03-04	Marshall
51,52	Bell, Brandon LB	'17-18	Penn State
26	Bell, LeonardS	'87	Indiana
40	Bell, MyronS	'98-99	Michigan State
21 35	Benjamin, RyanRB Bennett, AntoineCB	'93 '91-92	Pacific Florida A&M
16	Bennett, Ben QB	'87	Duke
36	Bennett, Brandon RB/KOR	'98-03	South Carolina
23	Bennett, FredCB	'10	South Carolina
32	Benson, CedricRB	'08-11	Texas
57 66	Bentley, RayLB	'92 '60.73	Central Michigan
66 25	Bergey, BillLB Bernard, GiovaniRB	'69-73 '13-19	Arkansas State North Carolina
82	Berry, RoyceDE	'69-75	Houston
79	Berthusen Bill DF	'87	Iowa State
21	Bieniemy, EricRB/KOR	'95-98	Colorado
99,75	Billings, AndrewDT	'16-19	Baylor
24 90	Dillore Leonie OD	100.04	Mandle Malenana
	Billups, Lewis	'86-91 '13	North Alabama Georgia State
	Bilukidi, ChristoDT	'13	Georgia State
85 66			
85 66 37	Bilukidi, Christo	'13 '12 '96-99 '98-99	Georgia State Cincinnati Illinois Morris Brown
85 66 37 56	Bilukidi, Christo DT Binns, Armon WR Blackman, Ken G Blackmon, Roosevelt CB Blackstock, Darryl LB/DE	'13 '12 '96-99 '98-99 '08	Georgia State Cincinnati Illinois Morris Brown Virginia
85 66 37 56 29	Bilukidi, ChristoDT Binns, ArmonWR Blackman, KenG Blackmon, RooseveltCB Blackstock, DarrylLB/DE Blackwood, LyleS/PR	'13 '12 '96-99 '98-99 '08 '73-75	Georgia State Cincinnati Illinois Morris Brown Virginia Texas Christian
85 66 37 56 29 74	Bilukidi, Christo DT Binns, Armon WR Blackman, Ken G Blackmon, RooseveltCB Blackstock, Darryl LB/DE Blackwood, Lyle S/PR Blados, Brian G/OT	'13 '12 '96-99 '98-99 '08 '73-75 '84-91	Georgia State Cincinnati Illinois Morris Brown Virginia Texas Christian North Carolina
85 66 37 56 29	Bilukidi, ChristoDT Binns, ArmonWR Blackman, KenG Blackmon, RooseveltCB Blackstock, DarrylLB/DE Blackwood, LyleS/PR	'13 '12 '96-99 '98-99 '08 '73-75	Georgia State Cincinnati Illinois Morris Brown Virginia Texas Christian North Carolina Ball State
85 66 37 56 29 74 45 8 61	Bilukidi, Christo DT Binns, Armon WR Blackman, Ken G Blackmon, Roosevelt CB Blackstock, Darryi LB/DE Blackstock, Darryi LB/DE Blackwood, Lyle S/PR Blados, Brian G/OT Blair, Michael FB Blake, Jeff QB Bodine, Russell C	'13 '12 '96-99 '98-99 '08 '73-75 '84-91	Georgia State Cincinnati Illinois Morris Brown Virginia Texas Christian North Carolina Ball State East Carolina North Carolina
85 66 37 56 29 74 45 8 61 41	Bilukidi, Christo DT Binns, Armon WR Blackman, Ken G Blackmon, Roosevelt CB Blackstock, Darryl LB/DE Blackwood, Lyle S/PR Blados, Brian G/OT Blair, Michael FB Blake, Jeff QB Bodine, Russell C Body, Patrick CB	'13 '12 '96-99 '98-99 '08 '73-75 '84-91 '98 '94-99 '14-17	Georgia State Cincinnati Illinois Morris Brown Virginia Texas Christian North Carolina Ball State East Carolina North Carolina North Carolina Toledo
85 66 37 56 29 74 45 8 61 41 53	Bilukidi, Christo DT Binns, Armon WR Blackman, Ken G Blackmon, Roosevelt CB Blackstock, Darryl LB/DE Blackswood, Lyle S/PR Blados, Brian G/OT Blair, Michael FB Blake, Jeff QB Bodine, Russell CB Body, Patrick CB Boley, Michael LB	'13 '12 '96-99 '98-99 '08 '73-75 '84-91 '98 '94-99 '14-17 '05 '13	Georgia State Cincinnati Illinois Morris Brown Virginia Texas Christian North Carolina Ball State East Carolina North Carolina Toledo Southern Mississippi
85 66 37 56 29 74 45 8 61 41 53 65	Bilukidi, Christo DT Binns, Armon WR Blackman, Ken G Blackmon, Roosevelt CB Blackstock, Darryi LB/DE Blackstock, Darryi LS/PR Blackwood, Lyle S/PR Blados, Brian G/OT Blair, Michael FB Blake, Jeff QB Bodine, Russell C Body, Patrick CB Boley, Michael LB Boling, Clint G	'13 '12 '96-99 '98-99 '08 '73-75 '84-91 '98 '94-99 '14-17 '05 '13 '11-18	Georgia State Cincinnati Illinois Morris Brown Virginia Texas Christian North Carolina Ball State East Carolina North Carolina Sorth Carolina Sorth Carolina Foledo Southern Mississippi Georgia
85 66 37 56 29 74 45 8 61 41 53	Bilukidi, Christo DT Binns, Armon WR Bilackman, Ken G Blackmon, Roosevelt CB Blackstock, Darryl LB/DE Blackstock, Darryl LB/DE Blackstock, Darryl LB/DE Blackstock, Darryl LB/DE Blacks, Darryl LB/DE Blacks, Darryl LB/DE Blacks, Darryl LB/DE Blacks, Darryl LB/DE Blacks, Darryl LB/DE Blacks, Darryl LB/DE Blacks, Darryl LB/DE Blacks, Jeff QB Blacks, Jeff QB Blodine, Russell CB Boley, Michael LB Boling, Clint. G Booker, Vaughn DE	'13 '12 '96-99 '98-99 '08 '73-75 '84-91 '98 '94-99 '14-17 '05 '13	Georgia State Cincinnati Illinois Morris Brown Virginia Texas Christian North Carolina Ball State East Carolina North Carolina Toledo Southern Mississippi
85 66 37 56 29 74 45 8 61 41 53 65 96 32 61	Bilukidi, Christo. DT Binns, Armon WR Blackman, Ken G Blackmon, Roosevelt CB Blackstock, Darryl LB/DE Blackstock, Darryl LB/DE Blackwood, Lyle S/PR Blados, Brian G/OT Blair, Michael FB Blake, Jeff QB Bodine, Russell C Body, Patrick CB Boley, Michael LB Boling, Clint G Booker, Vaughn DE Borders, Nate S Boyarsky, Jerry NT	'13 '12 '96-99 '98-99 '08 '73-75 '84-91 '98 '94-99 '14-17 '05 '13 '11-18 '00-02 '87 '82-85	Georgia State Cincinnati Illinois Morris Brown Virginia Texas Christian North Carolina Ball State East Carolina North Carolina Toledo Southern Mississippi Georgia Cincinnati
85 66 37 56 29 74 45 8 61 41 53 65 96 32 61 85	Bilukidi, Christo DT Binns, Armon WR Bilackman, Ken G Blackmon, Roosevelt CB Blackstock, Darryl LB/DE Blackstock, Darryl LB/DE Blacksod, Lyle S/PR Blados, Brian G/OT Blair, Michael FB Blake, Jeff QB Bodine, Russell CB Boley, Michael LB Boling, Clint. G Booker, Vaughn DE Borders, Nate S Boyarsky, Jerry NT Boyd, LaVell WR	'13 '12 '96-99 '98-99 '08 '73-75 '84-91 '98 '94-99 '14-17 '05 '13 '11-18 '00-02 '87 '82-85 '00	Georgia State Cincinnati Illinois Morris Brown Virginia Texas Christian North Carolina Ball State East Carolina North Carolina Toledo Southern Mississippi Georgia Cincinnati Indiana Pittsburgh Louisville
85 66 37 56 29 74 45 8 61 41 53 65 96 32 61 85 83	Bilukidi, Christo DT Binns, Armon WR Bilackman, Ken. G Blackmon, Roosevelt CB Blackstock, Darryl LB/DE Blackstock, Darryl LB/DE Blacksprian G/OT Blair, Michael FB Blake, Jeff QB Bodine, Russell CB Boley, Michael LB Boling, Clint GB Boker, Vaughn DE Borders, Nate S Boyarsky, Jerry NT Boyd, LaVell. WR Boyd, Tyler WR	'13 '12 '96-99 '98-99 '08 '73-75 '84-91 '98 '94-99 '14-17 '05 '11-18 '00-02 '87 '82-85 '00 '16-19	Georgia State Cincinnati Illinois Morris Brown Virginia Texas Christian North Carolina Ball State East Carolina North Carolina North Carolina Toledo Southern Mississippi Georgia Cincinnati Indiana Pittsburgh Louisville Pittsburgh
85 66 37 56 29 74 45 8 61 41 53 65 96 32 61 85 83 85	Bilukidi, Christo. DT Binns, Armon WR Blackman, Ken G Blackmon, Roosevelt CB Blackstock, Darryl LB/DE Blackstock, Darryl LB/DE Blackwood, Lyle S/PR Blados, Brian G/OT Blair, Michael FB Blake, Jeff QB Bodine, Russell C Body, Patrick CB Boley, Michael LB Boling, Clint G Booker, Vaughn DE Borders, Nate S Boyarsky, Jerry NT Boyd, LaVell WR Broyd, Tyler WR Brabham, Dan LB	'13 '12 '96-99 '98-99 '08 '73-75 '684-91 '98 '94-99 '14-17 '05 '13 '11-18 '00-02 '87 '82-85 '00 '16-19 '68	Georgia State Cincinnati Illinois Morris Brown Virginia Texas Christian North Carolina Ball State East Carolina North Carolina Toledo Southern Mississippi Georgia Cincinnati Indiana Pittsburgh Louisville Pittsburgh Arkansas
85 66 37 56 29 74 45 8 61 41 53 65 96 32 61 85 83	Bilukidi, Christo DT Binns, Armon WR Bilackman, Ken G Blackmon, Roosevelt CB Blackstock, Darryl LB/DE Blackstock, Darryl LB/DE Blackstock, Darryl S/PR Blados, Brian G/OT Blair, Michael FB Blake, Jeff QB Black, Jeff QB Blodine, Russell CB Body, Patrick CB Boley, Michael LB Boling, Clint. G Booker, Vaughn DE Borders, Nate. S Boyarsky, Jerry NT Boyd, LaVell WR Boyd, Tyler WR Brabham, Dan LB Bradley, Chuck OT	'13 '12 '96-99 '98-99 '08 '73-75 '84-91 '98 '94-99 '14-17 '05 '11-18 '00-02 '87 '82-85 '00 '16-19	Georgia State Cincinnati Illinois Morris Brown Virginia Texas Christian North Carolina Ball State East Carolina North Carolina North Carolina Toledo Southern Mississippi Georgia Cincinnati Indiana Pittsburgh Louisville Pittsburgh
85 66 37 56 29 74 45 8 61 53 65 96 32 61 85 83 85 60 55 74	Bilukidi, Christo. DT Binns, Armon	'13 '12 '96-99 '98-99 '08 '73-75 '84-91 '98 '94-99 '14-17 '05 '13 '11-18 '00-02 '87 '82-85 '00 '16-19 '68 '93 '86-91 '94-06	Georgia State Cincinnati Illinois Morris Brown Virginia Texas Christian North Carolina Ball State East Carolina North Carolina Toledo Southern Mississippi Georgia Cincinnati Indiana Pittsburgh Louisville Pittsburgh Arkansas Kentucky Illinois West Virginia
85 66 37 56 29 74 45 8 61 41 53 65 96 32 61 85 83 85 55	Bilukidi, Christo DT Binns, Armon WR Bilackman, Ken. G Blackmon, Roosevelt CB Blackstock, Darryl LB/DE Blackstock, Darryl LB/DE Blackwood, Lyle S/PR Blados, Brian G/OT Blair, Michael FB Blake, Jeff QB Bodine, Russell CB Boling, Clint. GB Booker, Vaughn DE Borders, Nate S Boyarsky, Jerry NIT Boyd, LaVell WR Boyd, Tyler. WR Brabham, Dan. LB Bradley, Chuck OT Brady, Ed. LB/LS	'13 '12 '96-99 '98-99 '08 '73-75 '84-91 '98 '94-99 '144-17 '05 '13 '11-18 '00-02 '87 '82-85 '00 '16-19 '68 '93 '86-91	Georgia State Cincinnati Illinois Morris Brown Virginia Texas Christian North Carolina Ball State East Carolina North Carolina Toledo Southern Mississippi Georgia Cincinnati Indiana Pittsburgh Louisville Pittsburgh Arkansas Kentucky Illinois

	AYE	K t		Э.П.
	ALL-T	IME	ROS	TER
3,10	Breech, Jim		'80-92	Californ
34	Breeden, Louis		'77-87	N. Caro
18	Breen, Adrian		'87	Morehe
83	Brennan, Brian	WR	'92	Boston
60	Brennan, Mike		'90-91	Notre D
88	Brewer, Sean		'01-02	San Jos
10	Brice, Will		'99	Virginia
47	Bright, Greg		'80-81	Morehe
65	Brilz, Darrick		'94-98	Oregon
43	Brim, Mike		'93-95	Virginia
83	Brock, Kevin		'14	Rutgers
50,55	Brooks, Ahmad		'06-07	Virginia
82	Brooks, Billy		'76-79	Oklahor
27	Brooks, Greg		'04-06	Souther
21	Brooks, James		'84-91	Auburn
33	Broussard, Steve		'94	Washin
93	Brown, Andrew		'19	Virginia
75	Brown, Anthony		95-98	Utah
78	Brown, Bob		75-76	Arkansa
23			'16	Texas
81	Brown, Chykie			
3	Brown, Eddie		'85-91 '12	Miami (I
86	Brown, Josh		'87	Nebrasi
	Brown, Ken			Souther
52	Brown, Preston		'18-19	Louisvill
80	Brown, Tom		'87	Augusta
21	Browner, Jim		'79-80	Notre D
79	Browner, Ross		'78-86	Notre D
72	Brumfield, Scott		'93-97	Brigham
52	Buchanan, Tim		'69	Hawaii
99	Buck, Jason		'87-90	Brigham
96	Buckner, Brentson		'97	Clemso
89	Buie, Drew		'72	Catawb
74	Bujnoch, Glenn		'76-82	Texas A
4	Bullock, Randy		'16-19	Texas A
55	Buncom, Frank		'68	Souther
55	Burfict, Vontaze		'12-18	Arizona
28	Burk, Scott		'79	Oklahor
33	Burkhead, Rex	RB	'13-16	Nebrask
67	Burley, Gary	DE	'75-83	Pittsbur
38	Burns, Jason		'95	Wiscons
21	Burris, Jeff	CB	'02-03	Notre D
58	Bush, Blair		'78-82	Washing
88	Bush, Steve	TE/FB/LS	'97-00	Arizona
36,40	Busing, John	S	'06-08	Miami (
27	Bussey, Barney	S/KOR	'86-92	South C
		— C -		
NC	NAME		VDC	COLLE
NO.	NAME	POS.	YRS.	COLLE
68	Cadigan, Dave		'94	Souther
87	Caldwell, Andre		'08-11	Florida
50	Cameron, Glenn	LB	'75-85	Florida

88 36,40 27	Bush, Steve Busing, John Bussey, Barney	S	'97-00 '06-08 '86-92
	, ,	— C	_
NO.	NAME	POS.	YRS.
68	Cadigan, Dave	G	'94
87	Caldwell, Andre	.WR/KOR	'08-11
50	Cameron, Glenn	LB	'75-85
17	Campbell, Jason		'14
64	Canale, Justin		'69
34	Carey, Richard	СВ	'89
70	Carpenter, Ron N		'70-76
32	Carpenter, Ron A		'93
86	Carroll, Wesley		'93 '46 40
33,39	Carson, Tra Carter, Carl		'16-18
45 82			'90 '17-19
42	Carter, Cethan Carter, Chris C		'00-01
51,56	Carter, Chris D		'14-15
32	Carter, Ki-Jana		'95-99
21	Carter, Tom		'99-01
11	Carter, Virgil		70-73
37	Casanova, Tommy .		'72-77
21	Castille, Simeon		'08
56	Catchings, Toney	LB	'87
55	Chamberlin, Frank	LB	'03-'04
72	Chambers, Kirk		'10
81	Chandler, Al		'73-74
24	Chapman, Clarence		'80-81
80	Charles, Orson		'12-13
83 91	Chatman, Antonio Chevrier, Randy		'06-09 '01
79	Chomyszak, Steve	DT/DE	'68-73
11	Christensen, Jeff		'83
57	Clark, Bernard		'90-91
42,35	Clark, Boobie		'73-78
11	Clark, Bryan		'84
21	Clark, Rico		'99
11	Clark, Wayne		'74
93	Clarke, Will		'14-16
22	Clements, Nate		'11-12
92	Clemons, Duane		'03-05
86,46	Coats, Daniel		'07-10
61 24	Coats, Tony Cobb, Marvin		'99 '75-79
89	Cobb, Mike		777
81	Cochart, Colin		'11
80	Coffman, Chase		'09-10
23	Coleman, Al		'69-71
60	Coleman, Reggie		'02
11	Coles, Laveranues		'09
55	Collins, Andre		'95-97
73	Collins, Anthony		'08-13
90	Collins, Gerald		'95
76	Collins, Glen		'82-85 '01 00

California
N. Carolina Central
Morehead State
Boston College
Notre Dame
San Jose State
/irginia
Morehead State
Oregon State
Jiegon State
√irgi̇̃nia Union
Rutgers
Virginia Oklahoma
Oklahoma
Southern Mississippi
Auburn
Washington State
√irginia
Jtah
Arkansas AM&N
Texas
Miami (Fla.)
Vebraska
Southern Arkansas
_ouisville
Augustana (S.D.)
Notre Dame
Notre Dame
Brigham Young
Hawaii
Brigham Voung
Brigham Young Clemson
Ortoubo
Catawba
Texas A&M
Texas A&M
Southern California
Arizona State
Oklahoma State
Nebraska
Pittsburgh
Visconsin
Notre Dame
Washington Variation
Arizona State
Miami (Ohio)
South Carolina State

California

Nebraska Pittsburgh Wisconsin Notre Dame Washington Arizona State Miami (Ohio) South Carolina State	
COLLEGE	
COLLEGE Southern California Florida Florida Auburn Mississippi State Idaho North Carolina State Miami (Ohio) Miami (Fla.) Texas A&M Texas Tech Nebraska Texas Fresno State Penn State Notre Dame Brigham Young Louisiana State Alabama Cincinnati Boston College Stanford Oklahoma	52,
Eastern Michigan Georgia	
Cincinnati McGill (Canada)	N
Syracuse	53,
Eastern Illinois Miami (Fla.) Bethune-Cookman Michigan State Louisville U.S. International West Virginia Ohio State California Brigham Young Washington Southern California Michigan State South Dakota State Missouri Tennessee State Tennessee Florida State Penn State Kansas Vanderbilt Mississippi State Florida	N

38	Conley, SteveRB	'72	Kansas
32	Conner, John FB	12	Kentucky
12	Cook, GregQB	'69-74	Cincinnati
64 16	Cook, KyleC Cooper, PharohWR	'08-13 '19	Michigan State South Carolina
92	Copeland, John DE/DT	'93-00	Alabama
81	Corbett, JimTE	'77-80	Pittsburgh
16 76	Core, CodyWR Cornish, FrankDT	'16-18 '70	Mississippi Grambling
12	Cosby, Quan WR/PR	'09-10	Texas
88	Coslet, BruceTE	'69-76	Pacific
46.20	Costello, BradP	'98-99 '04.06	Boston University
46,29 70	Cothran, Jeff FB Cotton, Barney G	'94-96 '79	Ohio State Nebraska
52	Cousino, BradLB	'75	Miami (Ohio)
4	Covington, ScottQB	'99-01	Miami (Fla.)
10 34	Crabtree, EricWR Craig, NealS	'69-71 '71-73	Pittsburgh Fisk
42,33,	Oralg, Near	71-70	1 ISK
32	Crocker, ChrisS	'08-13	Marshall
60 72	Crummey, Andrew C Cupp, Keith OT	'08 '87	Maryland Findlay
98	Curtis, CanuteLB	'97-02	West Virginia
85	Curtis, IsaacWR	'73-84	San Diego State
	— D	_	
NO.	NAME POS.	YRS.	COLLEGE
14	Dalton, AndyQB	'11-19	Texas Christian
56	Dansby, KarlosLB	'16	Auburn Louisiana Stata
96 26	Davidson, Kenny DE Davis, Charlie RB	'96 '74-75	Louisiana State Colorado
31	Davis, LeeCB	'85	Mississippi
21	Davis, OliverS	'81-82	Tennessee State
27 35,25	Davis, Ricky RB/PR	'75 '76-78	Alabama Nebraska
34	Dawson, CliftonRB	'07	Harvard
47	Dawson, P.JLB	'15-16	Texas Christian
93 85	DeAyala, KikiLB DeGraffenreid, AllenWR	'86-87 '93	Texas Ohio State
50	DeLeone, TomG/C	'72-73	Ohio State
73	DeMarco, BrianG	'99	Michigan State
21	Dennard, Darqueze CB	'14-19 '60.72	Michigan State
63 74	Dennis, Guy G Dennis, Mark OT	'69-72 '94	Florida Illinois
56	DePaso, TomLB	'78	Penn State
51	Devlin, ChrisLB	'75-78	Penn State
34 28	Dillahunt, EllisS	'88 '97-03	East Carolina
51	Dillon, CoreyRB DiManche, JaysonLB	'13-14	Washington Southern Illinois
38			
	Dingle, MikeRB	'91-92	South Carolina
52,51	Dinkel, TomLB	'78-83,'85	Kansas
52,51 51	Dinkel, TomLB Dixon, GeraldLB	'78-83,'85 '96-97	Kansas South Carolina
52,51	Dinkel, TomLB Dixon, GeraldLB Dixon, RickeyDB Dolegala, JakeQB	'78-83,'85	Kansas
52,51 51 29 7 66	Dinkel, Tom LB Dixon, Gerald LB Dixon, Rickey DB Dolegala, Jake QB Donahue, Mark G	'78-83,'85 '96-97 '88-92 '19 '78-79	Kansas South Carolina Oklahoma Central Connecticut St. Michigan
52,51 51 29 7 66 10	Dinkel, Tom	'78-83,'85 '96-97 '88-92 '19 '78-79 '02	Kansas South Carolina Oklahoma Central Connecticut St. Michigan Purdue
52,51 51 29 7 66	Dinkel, Tom LB Dixon, Gerald LB Dixon, Rickey DB Dolegala, Jake QB Donahue, Mark G Dorsch, Travis P/K Dorsey, DeDe RB	'78-83,'85 '96-97 '88-92 '19 '78-79	Kansas South Carolina Oklahoma Central Connecticut St. Michigan
52,51 51 29 7 66 10 27 44 76	Dinkel, Tom LB Dixon, Gerald LB Dixon, Rickey DB Dolegala, Jake QB Donahue, Mark G Dorsch, Travis P/K Dorsey, DeDe RB Doss, Mike S Doughty, Mike OT	'78-83,'85 '96-97 '88-92 '19 '78-79 '02 '07-08 '08 '99-00	Kansas South Carolina Oklahoma Central Connecticut St. Michigan Purdue Lindenwood Ohio State Notre Dame
52,51 51 29 7 66 10 27 44 76 67	Dinkel, Tom LB Dixon, Gerald LB Dixon, Rickey DB Dolegala, Jake QB Donahue, Mark G Dorsch, Travis P/K Dorsey, DeDe RB Doss, Mike S Doughty, Mike OT Douglas, David OT	'78-83,'85 '96-97 '88-92 '19 '78-79 '02 '07-08 '08 '99-00 '86-88	Kansas South Carolina Oklahoma Central Connecticut St. Michigan Purdue Lindenwood Ohio State Notre Dame Tennessee
52,51 51 29 7 66 10 27 44 76 67 45	Dinkel, Tom LB Dixon, Gerald LB Dixon, Rickey DB Dolegala, Jake QB Donahue, Mark G Dorsch, Travis P/K Dorsey, DeDe RB Doss, Mike S Doughty, Mike OT Douglas, David OT Douthard, Ty RB	'78-83,'85 '96-97 '88-92 '19 '78-79 '02 '07-08 '08 '99-00 '86-88 '97	Kansas South Carolina Oklahoma Central Connecticut St. Michigan Purdue Lindenwood Ohio State Notre Dame Tennessee Illinois
52,51 51 29 7 66 10 27 44 76 67 45 44 6	Dinkel, Tom LB Dixon, Gerald LB Dixon, Gickey DB Diegala, Jake QB Donahue, Mark G Dorsch, Travis P/K Dorsey, DeDe RB Doss, Mike S Doughty, Mike OT Douglas, David OT Douthard, Ty RB Dressler, Doug RB Driskel, Jeff QB	'78-83,'85 '96-97 '88-92 '19 '78-79 '02 '07-08 '08 '99-00 '86-88 '97 '70-74 '16-19	Kansas South Carolina Oklahoma Central Connecticut St. Michigan Purdue Lindenwood Ohio State Notre Dame Tennessee
52,51 51 29 7 66 10 27 44 76 67 45 44 6	Dinkel, Tom LB Dixon, Gerald LB Dixon, Gerald DB Dixon, Rickey DB Dolegala, Jake QB Donsch, Mark G Dorsch, Travis P/K Dorsey, DeDe RB Doss, Mike S Doughty, Mike OT Douglas, David OT Douthard, Ty RB Driskel, Jeff QB Duckett, Forey DB	'78-83,'85 '96-97 '88-92 '19 '78-79 '02 '07-08 '08 '99-00 '86-88 '97 '70-74 '16-19 '94	Kansas South Carolina Oklahoma Central Connecticut St. Michigan Purdue Lindenwood Ohio State Notre Dame Tennessee Illinois Chico State Louisiana Tech Nevada-Reno
52,51 51 29 7 66 10 27 44 76 67 45 44 6 41 81	Dinkel, Tom LB Dixon, Gerald LB Dixon, Gerald LB Dixon, Gerald LB Dixon, Rickey DB Dolegala, Jake QB Donsch, Mark G Dorsch, Travis P/kK Dorsey, DeDe RB Doss, Mike S Doughty, Mike OT Douglas, David OT Douthard, Ty RB Dressler, Doug RB Driskel, Jeff QB Duckett, Forey DB Dugans, Ron WR	'78-83,'85 '96-97 '88-92 '19 '78-79 '02 '07-08 '08 '99-00 '86-88 '97 '70-74 '16-19 '94 '00-02	Kansas South Carolina Oklahoma Central Connecticut St. Michigan Purdue Lindenwood Ohio State Notre Dame Tennessee Illinois Chico State Louisiana Tech Nevada-Reno Florida State
52,51 51 29 7 66 10 27 44 76 67 45 44 6	Dinkel, Tom LB Dixon, Gerald LB Dixon, Gerald DB Dixon, Rickey DB Dolegala, Jake QB Donsch, Mark G Dorsch, Travis P/K Dorsey, DeDe RB Doss, Mike S Doughty, Mike OT Douglas, David OT Douthard, Ty RB Driskel, Jeff QB Duckett, Forey DB	'78-83,'85 '96-97 '88-92 '19 '78-79 '02 '07-08 '08 '99-00 '86-88 '97 '70-74 '16-19 '94	Kansas South Carolina Oklahoma Central Connecticut St. Michigan Purdue Lindenwood Ohio State Notre Dame Tennessee Illinois Chico State Louisiana Tech Nevada-Reno
52,51 51 29 7 66 10 27 44 76 67 45 44 6 41 81 96 80 21	Dinkel, Tom LB Dixon, Gerald LB Dixon, Gerald LB Dixon, Rickey DB Dolegala, Jake QB Donahue, Mark G Dorsch, Travis P/K Dorsey, DeDe RB Doss, Mike S Doughty, Mike OT Douglas, David OT Douthard, Ty RB Dressler, Doug RB Driskel, Jeff QB Duckett, Forey DB Dugans, Ron WR Dunlap, Carlos DE Dunn, David WR/KOR Dunn, Paul RB	'78-83,'85 '96-97 '88-92 '19 '78-79 '02 '07-08 '08 '99-00 '86-88 '97 '70-74 '16-19 '94 '00-02 '10-19 '95-98 '70	Kansas South Carolina Oklahoma Central Connecticut St. Michigan Purdue Lindenwood Ohio State Notre Dame Tennessee Illinois Chico State Louisiana Tech Nevada-Reno Florida State Florida Fresno State U.S. International
52,51 51 29 7 66 10 27 44 76 67 45 44 6 41 81 96 80 21 29	Dinkel, Tom LB Dixon, Gerald LB Dixon, Gerald LB Dixon, Rickey DB Dolegala, Jake QB Donahue, Mark G Dorsch, Travis P/K Dorsch, Travis P/K Dorsch, Travis P/K Dorsch, Travis P/K Doss, Mike S Doughty, Mike OT Doughs, David OT Douthard, Ty RB Dressler, Doug RB Driskel, Jeff QB Duckett, Forey DB Dungans, Ron WR Dunlap, Carlos DE Dunn, David WR/KOR Dunn, Paul RB Durko, Sandy S	'78-83,'85' 96-97' 88-92' 199. 107-08' 08 '08 '09-00' 86-88' 99' 7' 70-74' 16-19' 94' 00-02' 10-19' 95-98' 70-72' 70-72	Kansas South Carolina Oklahoma Central Connecticut St. Michigan Purdue Lindenwood Ohio State Notre Dame Tennessee Illinois Chico State Louisiana Tech Nevada-Reno Florida State Florida State U.S. International Southern California
52,51 51 29 7 66 10 27 44 76 67 45 44 6 41 81 96 80 21	Dinkel, Tom LB Dixon, Gerald LB Dixon, Gerald LB Dixon, Rickey DB Dolegala, Jake QB Donahue, Mark G Dorsch, Travis P/K Dorsey, DeDe RB Doss, Mike S Doughty, Mike OT Douglas, David OT Douthard, Ty RB Dressler, Doug RB Driskel, Jeff QB Duckett, Forey DB Dugans, Ron WR Dunlap, Carlos DE Dunn, David WR/KOR Dunn, Paul RB	'78-83,'85 '96-97 '88-92 '19 '78-79 '02 '07-08 '08 '99-00 '86-88 '97 '70-74 '16-19 '94 '00-02 '10-19 '95-98 '70	Kansas South Carolina Oklahoma Central Connecticut St. Michigan Purdue Lindenwood Ohio State Notre Dame Tennessee Illinois Chico State Louisiana Tech Nevada-Reno Florida State Florida Fresno State U.S. International
52,51 51 29 7 66 10 27 44 76 67 45 44 6 41 81 96 80 21 29 44	Dinkel, Tom LB Dixon, Gerald LB Dixon, Gerald LB Dixon, Rickey DB Dolegala, Jake QB Donsch, Travis P/K Dorsey, DeDe RB Doss, Mike S Doughty, Mike OT Douglas, David OT Douthard, Ty RB Driskel, Jeff QB Duckett, Forey DB Dunlap, Carlos DE Dunn, David WR/KOR Dunn, Paul RB Durko, Sandy S Dye, Tony S	'78-83,'85 '96-97 '88-99 '97-98 '99-00 '86-88 '97 '70-74 '16-19 '94 '00-02 '10-19 '95-98 '70 '70-72 '12-13	Kansas South Carolina Oklahoma Central Connecticut St. Michigan Purdue Lindenwood Ohio State Notre Dame Tennessee Illinois Chico State Louisiana Tech Nevada-Reno Florida State Florida Fresno State U.S. International Southern California UCLA
52,51 51 29 7 66 10 27 44 76 67 45 44 6 41 81 96 80 21 29 44	Dinkel, Tom LB Dixon, Gerald LB Dixon, Gerald LB Dixon, Rickey DB Dolegala, Jake QB Donsch, Travis P/K Dorsey, DeDe RB Doss, Mike S Doughty, Mike OT Douglas, David OT Douthard, Ty RB Dressler, Doug RB Driskel, Jeff QB Duckett, Forey DB Dugans, Ron WR Dunlap, Carlos DE Dunn, David WR/KOR Durn, Paul RB Durko, Sandy S Dyer, Ken S	'78-83,'85 '96-97 '88-99 '97-98 '99-00 '86-88 '97 '70-74 '16-19 '94 '00-02 '10-19 '95-98 '70 '70-72 '12-13	Kansas South Carolina Oklahoma Central Connecticut St. Michigan Purdue Lindenwood Ohio State Notre Dame Tennessee Illinois Chico State Louisiana Tech Nevada-Reno Florida State Florida Fresno State U.S. International Southern California UCLA
52,51 51 299 7 66 100 277 44 76 67 45 44 46 6 41 81 96 80 21 29 44 27	Dinkel, Tom LB Dixon, Gerald LB Dixon, Gerald LB Dixon, Rickey DB Dolegala, Jake QB Donahue, Mark G Dorsch, Travis P/K Dorsey, DeDe RB Doss, Mike S Doughty, Mike OT Douthard, Ty RB Dressler, Doug RB Driskel, Jeff QB Duckett, Forey DB Dugans, Ron WR Dunlap, Carlos DE Dunn, David WR/KOR Dunn, Paul RB Durko, Sandy S Dye, Tony S Dyer, Ken S	'78-83,'85 '96-97 '96-97 '98-92 '19 '78-79 '02 '07-08 '08 '99-00 '86-88 '97 '70-74 '16-19 '94 '00-02 '10-19 '95-98 '70 '70-72 '12-13 '69-71	Kansas South Carolina Oklahoma Central Connecticut St. Michigan Purdue Lindenwood Ohio State Notre Dame Tennessee Illinois Chico State Louisiana Tech Nevada-Reno Florida State Florida Fresno State U.S. International Southern California UCLA Arizona State
52,51 51 299 7 66 100 277 444 76 67 45 444 6 41 81 96 80 21 29 44 42 27	Dinkel, Tom LB Dixon, Gerald LB Dixon, Gerald LB Dixon, Gerald DB Dioxon, Rickey DB Dolegala, Jake QB Donsch, Travis P/K Dorsch, Travis P/K Dorsch, Travis P/K Dorsch, Travis P/K Doss, Mike S Doughty, Mike OT Doudlas, David OT Douthard, Ty RB Dressler, Doug RB Dressler, Doug RB Dushsel, Jeff QB Dugans, Ron WR Dunn, David WR/KOR Dunn, Paul RB Durko, Sandy S Dye, Tony S Dyer, Ken S NAME POS Eaddy, James NT	'78-83,'85 '96-97 '88-99 '96-97 '78-79 '02 '07-08 '08 '97 '70-74 '16-19 '94 '00-02 '10-19 '95-98 '70 '70-72 '12-13 '69-71 YRS. '87	Kansas South Carolina Oklahoma Central Connecticut St. Michigan Purdue Lindenwood Ohio State Notre Dame Tennessee Illinois Chico State Louisiana Tech Nevada-Reno Florida State Florida State Florida Fresno State U.S. International Southern California UCLA Arizona State
52,51 51 299 7 666 100 277 444 766 675 444 6 41 80 80 21 11 29 44 27 NO. 53,87,95	Dinkel, Tom LB Dixon, Gerald LB Dixon, Gerald LB Dixon, Rickey DB Dolegala, Jake QB Donsch, Travis P/K Dorsch, Travis P/K Dorsey, DeDe RB Doss, Mike S Doughty, Mike OT Douglas, David OT Douthard, Ty RB Driskel, Jeff QB Duckett, Forey DB Dugans, Ron WR Dunlap, Carlos DE Dunn, David WR/KOR Dunn, Paul RB Durko, Sandy S Dye, Tony S Dyer, Ken S Dyer, Ken S NT Eddball, Kasim DE	'78-83,'85 '96-97 '88-92 '19 '78-79 '07-08 '08 '99-00 '86-88 '97 '70-74 '16-19 '94 '00-02 '10-19 '95-98 '70 '70-72 '12-13 '69-71 YRS. '87 '18	Kansas South Carolina Oklahoma Central Connecticut St. Michigan Purdue Lindenwood Ohio State Notre Dame Tennessee Illinois Chico State Louisiana Tech Nevada-Reno Florida State Florida Fresno State U.S. International Southern California UCLA Arizona State COLLEGE New York Tech Boston College
52,51 51 299 7 66 100 277 444 76 67 45 444 6 41 81 96 80 21 29 44 42 27	Dinkel, Tom LB Dixon, Gerald LB Dixon, Gerald LB Dixon, Gerald DB Dioxon, Rickey DB Dolegala, Jake QB Donsch, Travis P/K Dorsch, Travis P/K Dorsch, Travis P/K Dorsch, Travis P/K Doss, Mike S Doughty, Mike OT Doudlas, David OT Douthard, Ty RB Dressler, Doug RB Dressler, Doug RB Dushsel, Jeff QB Dugans, Ron WR Dunn, David WR/KOR Dunn, Paul RB Durko, Sandy S Dye, Tony S Dyer, Ken S NAME POS Eaddy, James NT	'78-83,'85 '96-97 '88-99 '96-97 '78-79 '02 '07-08 '08 '97 '70-74 '16-19 '94 '00-02 '10-19 '95-98 '70 '70-72 '12-13 '69-71 YRS. '87	Kansas South Carolina Oklahoma Central Connecticut St. Michigan Purdue Lindenwood Ohio State Notre Dame Tennessee Illinois Chico State Louisiana Tech Nevada-Reno Florida State Florida State Florida Fresno State U.S. International Southern California UCLA Arizona State
52,51 511 29 7 7 666 100 27 44 47 66 61 41 81 81 966 80 21 27 NO. 53,87, 95 41 73 85	Dinkel, Tom LB Dixon, Gerald LB Dixon, Gerald LB Dixon, Rickey DB Dolegala, Jake QB Donsch, Travis P/K Dorsey, DeDe RB Doss, Mike S Doughty, Mike OT Douglas, David OT Douthard, Ty RB Dressler, Doug RB Driskel, Jeff QB Duckett, Forey DB Dugans, Ron WR Dunlap, Carlos DE Dunn, David WR/KOR Dunn, Paul RB Durko, Sandy S Dyer, Tony S Dyer, Ken S NaME POS Eaddy, James NT Edebali, Kasim DE Edmonds, Chris LB/TE/FB Edwards, Eddie DE/DT Eifert, Tyler TE	'78-83,'85 '96-97 '88-99 '99-90 '99-9	Kansas South Carolina Oklahoma Central Connecticut St. Michigan Purdue Lindenwood Ohio State Notre Dame Tennessee Illinois Chico State Louisiana Tech Nevada-Reno Florida State Florida Fresno State U.S. International Southern California UCLA Arizona State COLLEGE New York Tech Boston College West Virginia Miami (Fla.) Notre Dame
52,51 51,51 29 7 7 66 60 10 27 44 66 41 80 80 21 29 44 27 NO. 70 53,87, 95 54 41 73 85 86 86 87 87 88 87 87 88 87 88 87 88 88 88 88	Dinkel, Tom LB Dixon, Gerald LB Dixon, Gerald LB Dixon, Rickey DB Dolegala, Jake QB Donahue, Mark G Dorsch, Travis P/K Dorsch, Travis P/K Dorsch, Travis P/K Dorsch, Travis P/K Dorsch, Mike OT Dought, Mike OT Douglas, David OT Douglas, Doug RB Driskel, Jeff QB Duckett, Forey DB Bugans, Ron WR Dunlap, Carlos DE Dunn, David WR/KOR Burko, Sandy S Dye, Tony S Sper, Tony S Sper, Ken S Laddy, James NT Edebali, Kasim DE Edmonds, Chris LB/TE/FB Edwards, Eddie DE/DT Eifert, Tyler TE Elliott, Lenvil RB	'78-83,'85 '96-97' '88-92 '19 '78-79 '02 '07-08 '08 '09-00 '86-88 '97 '70-74 '16-19 '94 '00-02 '10-19 '95-98 '70-72 '12-13 '69-71 '78-79 '77-72 '12-13 '77-78 '18 '01-03 '77-88 '13-73-78	Kansas South Carolina Oklahoma Central Connecticut St. Michigan Purdue Lindenwood Ohio State Notre Dame Tennessee Illinois Chico State Louisiana Tech Nevada-Reno Florida State Florida State Florida State Florida State Florida State Florida State Florida State Florida State Florida State Florida State Florida State Florida State Florida State Florida State Florida State Florida State Florida State Florida State Florida State U.S. International Southern California UCLA Arizona State COLLEGE New York Tech Boston College West Virginia Miami (Fla.) Notre Dame Northeast Missouri St.
52,51 511 29 7 7 666 100 27 44 47 66 61 41 81 81 966 80 21 27 NO. 53,87, 95 41 73 85	Dinkel, Tom LB Dixon, Gerald LB Dixon, Gerald LB Dixon, Gerald LB Dixon, Rickey DB Dolegala, Jake QB Donahue, Mark G Dorsch, Travis P/K Dorsch, Travis P/K Dorsch, Travis P/K Doss, Mike S Doughty, Mike OT Doughty, Mike OT Doudhard, Ty RB Dressler, Doug RB Dressler, Doug RB Duckett, Forey DB Dugans, Ron WR Dunn, David WR/KOR Dunn, Paul RB Durn, Paul RB Dyer, Ken S Dyer, Ken S Nort S Nort S Nort S Nort S Nort S Debali, Kasim De Edmonds, Chris LB/TE/FB	'78-83,'85 '96-97 '88-99 '99-90 '99-9	Kansas South Carolina Oklahoma Central Connecticut St. Michigan Purdue Lindenwood Ohio State Notre Dame Tennessee Illinois Chico State Louisiana Tech Nevada-Reno Florida State Florida Fresno State U.S. International Southern California UCLA Arizona State COLLEGE New York Tech Boston College West Virginia Miami (Fla.) Notre Dame
52,51 51,129 7 7 666 100 277 444 667 454 44 46 800 801 221 29 444 27 70 80 53,87, 955 41 73 36 59 52 52 12	Dinkel, Tom LB Dixon, Gerald LB Dixon, Gerald LB Dixon, Rickey DB Dolegala, Jake QB Donahue, Mark G Orsch, Travis P/K Dorsch, Travis P/K Dorsch, Travis P/K Dorsch, Travis P/K Dorsch, Mike OT Dought, Mike OT Douglas, David OT Douglas, Doug RB Driskel, Jeff QB Duckett, Forey DB Dunna, Paul RB Dunn, David WR/KOR Dunn, David WR/KOR S Dye, Tony S Syer, Tony S Dyer, Ken S Eaddy, James NT Edebali, Kasim DE Edmonds, Chris LB/TE/FB Edwards, Eddie DE/DT Ediliott, Lenvil RB Ely, Larry LB Elickson, Alex WR/PR/KO	'78-83,'85 '96-97 '88-92 '97 '88-92 '19 '78-79 '02 '07-08 '08 '99-00 '86-88 '97 '70-74 '16-19 '94 '10-19 '95-98 '70-72 '12-13 '69-71 '70-72 '12-13 '70-72 '170-72 '170-72 '170-72 '170-72 '170-72 '170-72 '170-72 '170-72 '170-72 '170-72 '170-72 '170-72 '170-72 '170-72 '170-73 '170-73 '18 '170-73 '70-71 '88 '170-71 '88 '16-19 '73-78 '70-71 '88 '16-19	Kansas South Carolina Oklahoma Central Connecticut St. Michigan Purdue Lindenwood Ohio State Notre Dame Tennessee Illinois Chico State Louisiana Tech Nevada-Reno Florida State Florida State Florida State Florida State U.S. International Southern California UCLA Arizona State COLLEGE New York Tech Boston College West Virginia Miami (Fla.) Notre Dame Northeast Missouri St. lowa Toledo Wisconsin
52,51 511 299 7 7 666 100 277 444 766 67 45 444 66 800 211 29 244 277 NO. 70 53,87, 95 411 73 85 36 59 52 12 52 52 52 52 52 52 52 52 52 52 52 52 52	Dinkel, Tom LB Dixon, Gerald LB Dixon, Gerald LB Dixon, Gerald LB Dixon, Rickey DB Dolegala, Jake QB Donahue, Mark G Dorsch, Travis P/K Dorsch, Travis P/K Dorsch, Travis P/K Doss, Mike S Doughty, Mike OT Doughty, Mike OT Douglas, David OT Doudhard, Ty RB Dressler, Doug RB Dressler, Doug RB Dressler, Doug RB Duckett, Forey DB Dugans, Ron WR Dunn, David WR/KOR Dunn, Paul RB Durn, Paul RB Dyer, Ken S Dyer, Ken S Nort S Ledbali, Kasim DE Edmonds, Chris LB/TE/FB Edwards, Eddie DE/DT Eif	'78-83,'85 '96-97 '88-99 '96-97 '88-99 '19 '19 '19 '19 '19 '19 '19 '19 '19 '	Kansas South Carolina Oklahoma Central Connecticut St. Michigan Purdue Lindenwood Ohio State Notre Dame Tennessee Illinois Chico State Louisiana Tech Nevada-Reno Florida State Florida State Florida State Florida State Florida State Florida State Florida State Florida State Florida State Florida State Florida State Florida State Florida State Florida State Florida State Florida State Florida State Florida State Florida State COLLEGE New York Tech Boston College West Virginia Miami (Fla.) Notre Dame Northeast Missouri St. Iowa Toledo Wisconsin Abilene Christian
52,51 51,129 7 7 666 100 277 444 667 454 44 46 800 801 221 29 444 27 70 80 53,87, 955 41 73 36 59 52 52 12	Dinkel, Tom LB Dixon, Gerald LB Dixon, Gerald LB Dixon, Gerald LB Dixon, Rickey DB Dolegala, Jake QB Donsch, Travis P/K Dorsch, Travis P/K Dorsch, Travis P/K Dorsch, Travis P/K Doss, Mike S Doughty, Mike OT Doudhard, Ty RB Dressler, Doug RB Dressler, Doug RB Duspars, Ron WR Bunas, Ron WR Denn, David WR/KOR Dunn, Paul RB Durko, Sandy S Dye, Tony S Dyer, Ken S North, Ken S Name POS Eaddy, James NT Edebali, Kasim	'78-83,'85 '96-97 '88-99 '96-97 '88-99 '19 '78-79 '02 '17-08 '08 '97-07-08 '08 '97 '70-74 '16-19 '94 '00-02 '110-19 '95-98 '70 '70-72 '12-13 '69-71	Kansas South Carolina Oklahoma Central Connecticut St. Michigan Purdue Lindenwood Ohio State Notre Dame Tennessee Illinois Chico State Louisiana Tech Nevada-Reno Florida State Florida Fresno State U.S. International Southern California UCLA Arizona State COLLEGE New York Tech Boston College West Virginia Miami (Fla.) Notre Dame Northeast Missouri St. Iowa Toledo Wisconsin Abilene Christian Cal State-Fullerton
52.51 511 299 7 7 666 100 277 444 766 67 455 444 49 80 211 299 44 277 NO. 53,87, 95 411 73 85 36 59 59 59 51 20 51 51 51 51 51 51 51 51 51 51 51 51 51	Dinkel, Tom LB Dixon, Gerald LB Dixon, Gerald LB Dixon, Gerald LB Dixon, Rickey DB Dolegala, Jake QB Donahue, Mark G Dorsch, Travis P/K Dorsch, Travis P/K Dorsch, Travis P/K Doss, Mike S Doughty, Mike OT Doughty, Mike OT Douglas, David OT Doudhard, Ty RB Dressler, Doug RB Dressler, Doug RB Dressler, Doug RB Duckett, Forey DB Dugans, Ron WR Dunn, David WR/KOR Dunn, Paul RB Durn, Paul RB Dyer, Ken S Dyer, Ken S Nort S Ledbali, Kasim DE Edmonds, Chris LB/TE/FB Edwards, Eddie DE/DT Eif	'78-83,'85 '96-97 '88-99 '96-97 '88-99 '19 '19 '19 '19 '19 '19 '19 '19 '19 '	Kansas South Carolina Oklahoma Central Connecticut St. Michigan Purdue Lindenwood Ohio State Notre Dame Tennessee Illinois Chico State Louisiana Tech Nevada-Reno Florida State Florida State Florida State Florida State Florida State Florida State Florida State Florida State Florida State Florida State Florida State Florida State Florida State Florida State Florida State Florida State Florida State Florida State Florida State COLLEGE New York Tech Boston College West Virginia Miami (Fla.) Notre Dame Northeast Missouri St. Iowa Toledo Wisconsin Abilene Christian
52,51 51,51 299 7 7 666 610 107 744 667 445 444 680 800 211 299 444 27 70 80 80 80 129 444 73 80 80 80 80 80 80 80 80 80 80 80 80 80	Dinkel, Tom LB Dixon, Gerald LB Dixon, Gerald LB Dixon, Gerald LB Dixon, Rickey DB Dolegala, Jake QB Donsch, Travis P/K Dorsch, Travis P/K Dorsch, Travis P/K Dorsch, Travis P/K Dorsch, Mike OT Dought, Mike OT Douglas, David OT Douglas, David QB Dressler, Doug RB Driskel, Jeff QB Duckett, Forey DB Dundard WR Dunlap, Carlos DE Dunn, David WR/KOR Dunn, David WR/KOR S Dye, Tony S Syer, Ken S Dyer, Ken S Eddy, James NT Edebali, Kasim DE Edmonds, Chris LB/TE/FB Edwards, Eddie DE/DT Ediert, Tyler TE	'78-83,'85 '96-97' '88-92 '19 '78-79 '02 '07-08 '08 '99-00 '86-88 '97 '70-74 '16-19 '94 '00-02 '10-19 '95-98 '70-72 '12-13 '69-71 '48-92 '77-88 '13-88 '01-03 '77-88 '13-19 '73-78 '70-71 '68 '68 '70-71 '68 '68 '73-74 '84-92,'97	Kansas South Carolina Oklahoma Central Connecticut St. Michigan Purdue Lindenwood Ohio State Notre Dame Tennessee Illinois Chico State Louisiana Tech Nevada-Reno Florida State Inchemational Southern California UCLA Arizona State COLLEGE New York Tech Boston College West Virginia Miami (Fla.) Notre Dame Northeast Missouri St. Iowa Toledo Wisconsin Abilene Christian Cal State-Fullerton Maryland
52,51 51,51 299 7 7 666 610 107 744 667 445 444 680 800 211 299 444 27 70 80 80 80 129 444 73 80 80 80 80 80 80 80 80 80 80 80 80 80	Dinkel, Tom LB Dixon, Gerald LB Dixon, Gerald LB Dixon, Gerald LB Dixon, Rickey DB Dolegala, Jake QB Donsch, Travis P/K Dorsch, Travis P/K Dorsch, Travis P/K Dorsch, Travis P/K Dorsch, Gradis S Dought, Mike OT Douglas, David OT Doudhard, Ty RB Dressler, Doug RB Driskel, Jeff QB Duckett, Forey DB Dundars, Ro WR Dunlap, Carlos DE Dunn, David WR/KOR Dunn, David WR/KOR S Dye, Tony S Syer, Ken S Dyer, Ken S Eaddy, James NT Edebali, Kasim DE Edmonds, Chris LB/TE/FB Edwards, Eddie DE/DT Effert, Tyler TE <td>'78-83,'85 '96-97' '88-92 '19 '78-79 '02 '07-08 '08 '99-00 '86-88 '97 '70-74 '16-19 '94 '00-02 '10-19 '95-98 '70-72 '12-13 '69-71 '48-92 '77-88 '13-88 '01-03 '77-88 '13-19 '73-78 '70-71 '68 '68 '70-71 '68 '68 '73-74 '84-92,'97</td> <td>Kansas South Carolina Oklahoma Central Connecticut St. Michigan Purdue Lindenwood Ohio State Notre Dame Tennessee Illinois Chico State Louisiana Tech Nevada-Reno Florida State Inchemational Southern California UCLA Arizona State COLLEGE New York Tech Boston College West Virginia Miami (Fla.) Notre Dame Northeast Missouri St. Iowa Toledo Wisconsin Abilene Christian Cal State-Fullerton Maryland</td>	'78-83,'85 '96-97' '88-92 '19 '78-79 '02 '07-08 '08 '99-00 '86-88 '97 '70-74 '16-19 '94 '00-02 '10-19 '95-98 '70-72 '12-13 '69-71 '48-92 '77-88 '13-88 '01-03 '77-88 '13-19 '73-78 '70-71 '68 '68 '70-71 '68 '68 '73-74 '84-92,'97	Kansas South Carolina Oklahoma Central Connecticut St. Michigan Purdue Lindenwood Ohio State Notre Dame Tennessee Illinois Chico State Louisiana Tech Nevada-Reno Florida State Inchemational Southern California UCLA Arizona State COLLEGE New York Tech Boston College West Virginia Miami (Fla.) Notre Dame Northeast Missouri St. Iowa Toledo Wisconsin Abilene Christian Cal State-Fullerton Maryland
52,51 511 29 7 7 666 100 27 444 766 67 45 444 680 211 22 29 44 27 85 385 385 365 59 52 12 12 7 7 7 8 8 8 8 8 8 8 8 8 8 8 8 8 8 8 8	Dinkel, Tom LB Dixon, Gerald LB Dixon, Gerald LB Dixon, Gerald LB Dixon, Rickey DB Dolegala, Jake QB Donsch, Travis P/K Dorsch, Travis P/K Dorsch, Travis P/K Dorsch, Travis P/K Doss, Mike S Doughty, Mike OT Doudhard, Ty RB Dressler, Doug RB Driskel, Jeff QB Duckett, Forey DB Dugans, Ron WR Delegans, Ron WR Dunn, David WR/KOR Dunn, Paul RB Durko, Sandy S Sye, Tony S Dyer, Ken S AMME POS Eadmonds, Chris LB/TE/FB Edwards, Eddie DE/DT Eifert, Tyler TE Elliott, Lenvil RB Elzey, Paul LB	'78-83,'85 '96-97 '88-99 '96-97 '78-79 '09-00 '86-88 '97 '70-74 '16-19 '94 '00-02 '10-19 '95-98 '70 '70-72 '12-13 '69-71	Kansas South Carolina Oklahoma Central Connecticut St. Michigan Purdue Lindenwood Ohio State Notre Dame Tennessee Illinois Chico State Louisiana Tech Nevada-Reno Florida State Florida State Florida State Florida State Southern California UCLA Arizona State COLLEGE New York Tech Boston College West Virginia Miami (Fla.) Notre Dame Northeast Missouri St. Iowa Toledo Wisconsin Abilene Christian Cal State-Fullerton Maryland Oklahoma COLLEGE Florida
52,51 511 299 7 7 666 100 277 444 6 6 411 811 819 800 299 444 299 447 707 805 807 807 807 807 807 807 807 807	Dinkel, Tom LB Dixon, Gerald LB Dixon, Gerald LB Dixon, Rickey DB Dolegala, Jake QB Donahue, Mark G Orsch, Travis P/K Dorsch, Travis P/K Dorscy, DeDe RB Dossy, Mike OT Dought, Mike OT Douglas, David OT Doudhard, Ty RB Driskel, Jeff QB Duckett, Forey DB Driskel, Jeff QB Dudans, Ro WR Dunlap, Carlos DE Denn, David WR/KOR Dunn, David WR/KOR Dunn, Paul RB Durko, Sandy S Sye, Tony S Syer, Ken S Eaddy, James NT Edebali, Kasim DE Eddmonds, Chris LB/TE/FB Edwards, Eddie DE/DT Eifert, Tyler TE	'78-83,'85 '96-97 '88-92 '19 '78-79 '02 '07-08 '08 '99-00 '86-88 '97 '70-74 '16-19 '94 '00-02 '10-19 '95-98 '70-72 '12-13 '69-71 '78-8 '13-8 '01-03 '77-88 '13-19 '73-78 '70-71 '88 '16-19 '68 '73-74 '84-92,'97 '17-19 'YRS.	Kansas South Carolina Oklahoma Central Connecticut St. Michigan Purdue Lindenwood Ohio State Notre Dame Tennessee Illinois Chico State Louisiana Tech Nevada-Reno Florida State Florida State Florida State Florida State Florida State Florida State Florida State Florida State Florida State Florida State Florida State Florida Fresno State U.S. International Southern California UCLA Arizona State COLLEGE New York Tech Boston College West Virginia Miami (Fla.) Notre Dame Northeast Missouri St. Iowa Toledo Wisconsin Abilene Christian Cal State-Fullerton Maryland Oklahoma COLLEGE Florida Notre Dame
52,51 511 29 7 7 666 100 27 444 766 67 45 444 680 211 22 29 44 27 85 385 385 365 59 52 12 12 7 7 7 8 8 8 8 8 8 8 8 8 8 8 8 8 8 8 8	Dinkel, Tom LB Dixon, Gerald LB Dixon, Gerald LB Dixon, Gerald LB Dixon, Rickey DB Dolegala, Jake QB Donsch, Travis P/K Dorsch, Travis P/K Dorsch, Travis P/K Dorsch, Travis P/K Doss, Mike S Doughty, Mike OT Doudhard, Ty RB Dressler, Doug RB Driskel, Jeff QB Duckett, Forey DB Dugans, Ron WR Delegans, Ron WR Dunn, David WR/KOR Dunn, Paul RB Durko, Sandy S Sye, Tony S Dyer, Ken S AMME POS Eadmonds, Chris LB/TE/FB Edwards, Eddie DE/DT Eifert, Tyler TE Elliott, Lenvil RB Elzey, Paul LB	'78-83,'85 '96-97 '88-99 '96-97 '78-79 '09-00 '86-88 '97 '70-74 '16-19 '94 '00-02 '10-19 '95-98 '70 '70-72 '12-13 '69-71	Kansas South Carolina Oklahoma Central Connecticut St. Michigan Purdue Lindenwood Ohio State Notre Dame Tennessee Illinois Chico State Louisiana Tech Nevada-Reno Florida State Florida State Florida State Florida State Southern California UCLA Arizona State COLLEGE New York Tech Boston College West Virginia Miami (Fla.) Notre Dame Northeast Missouri St. Iowa Toledo Wisconsin Abilene Christian Cal State-Fullerton Maryland Oklahoma COLLEGE Florida
52,51 511 299 7 7 666 100 277 444 667 454 448 800 221 299 444 277 800 800 800 800 800 800 800 8	Dinkel, Tom LB Dixon, Gerald LB Dixon, Gerald LB Dixon, Rickey DB Dolegala, Jake QB Donahue, Mark G Dorsch, Travis P/K Dorsch, Travis P/K Dorsch, Travis P/K Dorsch, Travis P/K Dorsch, Mike OT Dought, Mike OT Douglas, David OT Doudhard, Ty RB Driskel, Jeff QB Duckett, Forey DB Dundard, Sen WR Dunlap, Carlos DE Dunn, David WR/KOR Dunn, Paul RB Durko, Sandy S Dye, Tony S Syer, Ken S Eaddy, James NT Edebali, Kasim DE Edmonds, Chris LB/TE/FB Edwards, Eddie DE/DT Eliert, Tyler TE Elliott, Lenvil RB	'78-83,'85 '96-97 '88-92 '97 '88-92 '19 '78-79 '02 '07-08 '08 '99-00 '86-88 '97 '70-74 '16-19 '94 '10-19 '95-98 '70-72 '12-13 '69-71 '78-8 '17-88 '17-88 '17-788 '17-788 '17-788 '16-19 '68 '16-19 '68 '16-19 '68 '16-19 '73-74 '84-92,'97 '17-19 '73-74 '84-92,'97 '17-19 '73-74 '84-92,'97 '17-19 '91 '12 '76-77 '05-11 '88 '16-17 '05-11 '84 '84-92,'97 '17-19 '91 '12 '76-77 '17-19 '91 '12 '76-77 '184 '195-11 '84 '195-11 '84 '88-92 '97 '17-19 '91 '12 '76-77 '17-19 '91 '12 '76-77 '17-19 '91 '12 '76-77 '17-19 '91 '12 '76-77 '17-19 '191 '191 '191 '191 '191 '191 '191 '	Kansas South Carolina Oklahoma Central Connecticut St. Michigan Purdue Lindenwood Ohio State Notre Dame Tennessee Illinois Chico State Louisiana Tech Nevada-Reno Florida State Florida State Florida State Florida State Florida State Florida State Florida State Florida State Florida State Florida State Florida State Florida Southern California UCLA Arizona State COLLEGE New York Tech Boston College West Virginia Miami (Fla.) Notre Dame Northeast Missouri St. Iowa Toledo Wisconsin Abilene Christian Cal State-Fullerton Maryland Oklahoma COLLEGE Florida Notre Dame Tulsa Notre Dame Tulsa Lova Lova Lova Lova Lova Lova Lova Lov
52,51 511 29 7 66 6100 27 444 766 67 45 444 680 821 29 444 27 NO. 70 53,87, 95 36 59 52 117 7 7 7 7 7 8 8 8 8 8 8 8 8 8 8 8 8 8	Dinkel, Tom LB Dixon, Gerald LB Dixon, Gerald LB Dixon, Gerald LB Dixon, Rickey DB Dolegala, Jake QB Donsch, Travis P/K Dorsch, Travis P/K Dorsch, Travis P/K Dorsch, Travis P/K Dorsch, Mike OT Doughty, Mike OT Douglas, David OT Douthard, Ty RB Driskel, Jeff QB Duckett, Forey DB Dundap, Carlos DE Dunn, David WR/KOR Dunn, Paul RB Durko, Sandy S Dye, Tony S Spe, Tony S Sper, Ken S Eddy, James NT Edebali, Kasim DE Edmonds, Chris LB/TE/FB Edwards, Eddie DE/DT Eifert, Tyler TE Elliott, Lenvil RB	'78-83, '85 '96-97 '88-92 '97 '78-79 '02 '07-08 '08 '08 '97 '70-74 '16-19 '94 '00-02 '10-19 '95-98 '70-72 '12-13 '69-71 '78-78 '18 '01-03 '77-88 '13-19 '73-78 '73-78 '73-78 '73-74 '88 '13-19 '78-79 '78-79 '17-19 '78-79 '17-19 '78-79 '17-19 '12 '76-77 '05-11 '84 '00-02	Kansas South Carolina Oklahoma Central Connecticut St. Michigan Purdue Lindenwood Ohio State Notre Dame Tennessee Illinois Chico State Louisiana Tech Nevada-Reno Florida State Florida State Florida State U.S. International Southern California UCLA Arizona State COLLEGE New York Tech Boston College West Virginia Miami (Fla.) Notre Dame Northeast Missouri St. Iowa Toledo Wisconsin Abilene Christian Cal State-Fullerton Maryland Oklahoma COLLEGE Florida Notre Dame Tulsa Utah Cal State-Sacramento UCLA
52,51 511 299 7 7 666 100 277 444 667 454 448 800 221 299 444 277 800 800 800 800 800 800 800 8	Dinkel, Tom LB Dixon, Gerald LB Dixon, Gerald LB Dixon, Rickey DB Dolegala, Jake QB Donahue, Mark G Dorsch, Travis P/K Dorsch, Travis P/K Dorsch, Travis P/K Dorsch, Travis P/K Dorsch, Mike OT Dought, Mike OT Douglas, David OT Doudhard, Ty RB Driskel, Jeff QB Duckett, Forey DB Dundard, Sen WR Dunlap, Carlos DE Dunn, David WR/KOR Dunn, Paul RB Durko, Sandy S Dye, Tony S Syer, Ken S Eaddy, James NT Edebali, Kasim DE Edmonds, Chris LB/TE/FB Edwards, Eddie DE/DT Eliert, Tyler TE Elliott, Lenvil RB	'78-83,'85 '96-97 '88-92 '97 '88-92 '19 '78-79 '02 '07-08 '08 '99-00 '86-88 '97 '70-74 '16-19 '94 '10-19 '95-98 '70-72 '12-13 '69-71 '78-8 '17-88 '17-88 '17-788 '17-788 '17-788 '16-19 '68 '16-19 '68 '16-19 '68 '16-19 '73-74 '84-92,'97 '17-19 '73-74 '84-92,'97 '17-19 '73-74 '84-92,'97 '17-19 '91 '12 '76-77 '05-11 '88 '16-17 '05-11 '84 '84-92,'97 '17-19 '91 '12 '76-77 '17-19 '91 '12 '76-77 '184 '195-11 '84 '195-11 '84 '88-92 '97 '17-19 '91 '12 '76-77 '17-19 '91 '12 '76-77 '17-19 '91 '12 '76-77 '17-19 '91 '12 '76-77 '17-19 '191 '191 '191 '191 '191 '191 '191 '	Kansas South Carolina Oklahoma Central Connecticut St. Michigan Purdue Lindenwood Ohio State Notre Dame Tennessee Illinois Chico State Louisiana Tech Nevada-Reno Florida State Florida State Florida State Florida State Florida State Florida State Florida State Florida State Florida State Florida State Florida State Florida Southern California UCLA Arizona State COLLEGE New York Tech Boston College West Virginia Miami (Fla.) Notre Dame Northeast Missouri St. Iowa Toledo Wisconsin Abilene Christian Cal State-Fullerton Maryland Oklahoma COLLEGE Florida Notre Dame Tulsa Notre Dame Tulsa Lova Lova Lova Lova Lova Lova Lova Lov

.WR '81-88

80 Collinsworth, Cris.

(Play	ver history — all-time ro	ster, co	ntinued)
44	Fenner, DerrickFB	'92-94	North Carolina
72	Fest, HowardG/OT	'68-75	Texas
5	Finley, RyanQB	'19	North Carolina State
25	Fisher, CharlesCB	'99-00	West Virginia
74,44	Fisher, Jake OT/H-B	'15-18	Oregon
11	Fitzpatrick, Ryan QB	'07-08	Harvard
52	Flaherty, TomLB	'87	Northwestern
25	Fletcher, JamarCB	'08	Wisconsin
71	Fletcher, JohnG	'87	Texas A&I
53	Flowers, MarquisLB	'14-16	Arizona
95	Foley, SteveLB	'98-02	Northeast Louisiana
67	Fontenot, JerryC	'04	Texas A&M
11	Ford, MikeQB	'82	Southern Methodist
88 50	Foschi, J.PTE	'09-10	Georgia Tech
39	Francis, JamesLB Franklin, PatRB	'90-98 '87	Baylor Southwest Texas St.
88	Franks, JordanTE	'18	Central Florida
57	Frazier, AndreLB	'06-07	Cincinnati
43	Frazier, CurtCB	'68	Fresno State
49.58	Frazier, GuyLB	'81-84	Wyoming
12	Frerotte, Gus QB	'02	Tulsa
97	Frier, MikeDE	92-94	Appalachian State
47,83	Frisch, DavidTE	'93-94	Colorado State
33	Fritts, StanRB	'75-76	North Carolina State
33	Fulcher, DavidS	'86-92	Arizona State
17	Fulhage, ScottP	'87-88	Kansas State
42	Fuller, MikeS/PR	'81-82	Auburn
NO	— G	VDC	COLLECE
NO .	NAME POS.	YRS.	COLLEGE
48	Gallery, JimK	'89 '89	Minnesota
89	Garrett, JohnWR Garrett, ShaneWR/KOR	'91-92	Princeton Texas A&M
11	Gaynor, Doug QB	'86	Cal State-Long Beacl
91	Geathers, Robert DE/LB	'04-14	Georgia
26	Gehrke, JackWR	'69	Utah
89	George, TimWR	'73	Carson-Newman
21	Ghee, BrandonCB	'10-13	Wake Forest
53		'05-08	Central Michigan
	Ghiaciuc, EricC		
48	Ghiaciuc, EricC Gibler, AndyTE	'83	Missouri
	Gibler, AndyTE		Missouri
48		'83	
48 84	Gibler, AndyTE Gibson, DamonWR/PR Gibson, OliverDT/NT	'83 '98	Missouri Iowa
48 84 99 95 30	Gibler, AndyTE Gibson, DamonWR/PR Gibson, OliverDT/NT Gilberry, WallaceDE Gilliard, CoryS	'83 '98 '99-03 '12-16 '97	Missouri Iowa Notre Dame
48 84 99 95 30 98	Gibler, AndyTE Gibson, DamonWR/PR Gibson, OliverDT/NT Gilberry, WallaceDE	'83 '98 '99-03 '12-16	Missouri Iowa Notre Dame Alabama
48 84 99 95 30 98 64	Gibler, Andy TE Gibson, Damon WR/PR Gibson, Oliver DT/NT Giberry, Wallace DE Gilliard, Cory S Glasgow, Ryan DT Glass, Bill G	'83 '98 '99-03 '12-16 '97 '17-19 '80	Missouri lowa Notre Dame Alabama Ball State Michigan Baylor
48 84 99 95 30 98 64 77	Gibler, Andy. TE Gibson, Damon. WR/PR Gibson, Oliver. DT/NT Gilberry, Wallace. DE Gilliard, Cory. S Glasgow, Ryan. DT Glass, Bill. G Glenn, Cordy. OT	'83 '98 '99-03 '12-16 '97 '17-19 '80 '18-19	Missouri Iowa Notre Dame Alabama Ball State Michigan Baylor Georgia
48 84 99 95 30 98 64 77 42	Gibler, Andy	'83 '98 '99-03 '12-16 '97 '17-19 '80 '18-19 '02	Missouri lowa Notre Dame Alabama Ball State Michigan Baylor Georgia Cincinnati
48 84 99 95 30 98 64 77 42 63	Gibler, Andy TE Gibson, Damon WR/PR Gibson, Oliver DT/NT Giberry, Wallace DE Gilliard, Cory S Glasgow, Ryan DT Glass, Bill G Glenn, Cordy OT Glover, LaVar CB Goff, Mike G/OT/C	'83 '98 '99-03 '12-16 '97 '17-19 '80 '18-19 '02 '98-03	Missouri lowa Notre Dame Alabama Ball State Michigan Baylor Georgia Cincinnatti lowa
48 84 99 95 30 98 64 77 42 63 58	Gibler, Andy	'83 '98 '99-03 '12-16 '97 '17-19 '80 '18-19 '02 '98-03 '91-93	Missouri Iowa Notre Dame Alabama Ball State Michigan Baylor Georgia Cincinnati Iowa Cincinnati
48 84 99 95 30 98 64 77 42 63 58 7	Gibler, Andy TE Gibson, Damon WR/PR Gibson, Oliver DT/NT Giberny, Wallace DE Gilliard, Cory S Glasgow, Ryan DT Glass, Bill G Glenn, Cordy OT Glover, LaVar CB Goff, Mike G/OT/C Gordon, Alex LB Gradkowski, Bruce QB	'83 '98 '99-03 '12-16 '97 '17-19 '80 '18-19 '02 '98-03 '91-93 '11-12	Missouri lowa Notre Dame Alabama Ball State Michigan Baylor Georgia Cincinnati lowa Cincinnati Toledo
48 84 99 95 30 98 64 77 42 63 58 7	Gibler, Andy TE Gibson, Damon WR/PR Gibson, Oliver DT/NT Giberry, Wallace DE Gilliard, Cory S Glasgow, Ryan DT Glass, Bill G Glenn, Cordy OT Glover, LaVar CB Goff, Mike G/OT/C Gordon, Alex LB Gradkowski, Bruce QB Graham, Kenny S	'83 '98 '99-03 '12-16 '97 '17-19 '80 '18-19 '02 '98-03 '91-93 '11-12 '70	Missouri Iowa Notre Dame Alabama Ball State Michigan Baylor Georgia Cincinnati Iowa Cincinnati Toledo Washington State
48 84 99 95 30 98 64 77 42 63 58 7 33 41	Gibler, Andy TE Gibson, Damon WR/PR Gibson, Oliver DT/NT Giberry, Wallace DE Gilliard, Cory S Glasgow, Ryan DT Glass, Bill G Genn, Cordy OT Glorer, LaVar CB Goff, Mike G/OT/C Gordon, Alex LB Gradkowski, Bruce QB Graham, Kenny S Graham, Scottie RB	'83 '98 '99-03 '12-16 '97 '17-19 '80 '18-19 '02 '98-03 '91-93 '11-12 '70 '97	Missouri Iowa Notre Dame Alabama Ball State Michigan Baylor Georgia Cincinnati Iowa Cincinnati Toledo Washington State Ohio State
48 84 99 95 30 98 64 77 42 63 58 7 33 41	Gibler, Andy	'83 '98 '99-03 '12-16 '97 '17-19 '80 '18-19 '02 '98-03 '91-93 '11-12 '70 '97 '03-09	Missouri Iowa Notre Dame Alabama Ball State Michigan Baylor Georgia Cincinnati Iowa Cincinnati Toledo Washington State Virginia Tech
48 84 99 95 30 98 64 77 42 63 58 7 33 41	Gibler, Andy TE Gibson, Damon WR/PR Gibson, Oliver DT/NT Giberry, Wallace DE Gilliard, Cory S Glasgow, Ryan DT Glass, Bill G Genn, Cordy OT Glorer, LaVar CB Goff, Mike G/OT/C Gordon, Alex LB Gradkowski, Bruce QB Graham, Kenny S Graham, Scottie RB	'83 '98 '99-03 '12-16 '97 '17-19 '80 '18-19 '02 '98-03 '91-93 '11-12 '70 '97	Missouri Iowa Notre Dame Alabama Ball State Michigan Baylor Georgia Cincinnati Iowa Cincinnati Toledo Washington State Ohio State

	— G	_	
NO.	NAME POS.	YRS.	COLLEGE
18		'89	Minnesota
48		'89	Princeton
	Garrett, Shane WR/KOR	'91-92	Texas A&M
11	Gaynor, Doug QB	'86	Cal State-Long Beach
91	Geathers, Robert DE/LB	'04-14	Georgia
26		'69	Utah
	George, TimWR	'73	Carson-Newman
21	Ghee, BrandonCB	'10-13	Wake Forest
	Ghiaciuc, EricC	'05-08	Central Michigan
48	Gibler, AndyTE	'83	Missouri
	Gibson, DamonWR/PR	'98	lowa
	Gibson, OliverDT/NT	'99-03	Notre Dame
95	Gilberry, WallaceDE	'12-16	Alabama
30	Gilliard, Cory S	'97	Ball State
98		'17-19	Michigan
64		'80	Baylor
77	Glenn, CordyOT	'18-19	Georgia
42		'02	Cincinnati
63		'98-03	lowa
58	Gordon, AlexLB	'91-93	Cincinnati
7	Gradkowski, Bruce QB	'11-12	Toledo
	Graham, KennyS	'70	Washington State
41	Graham, ScottieRB	'97	Ohio State
17	Graham, ShayneK	'03-09	Virginia Tech
	Grant, AlanCB	'93	Stanford
	Grant, DavidNT	'88-91	West Virginia
91	Granville, BillyLB	'97-00	Duke
41	Graves, WhiteS	'68	Louisiana State
18	Green, A.JWR	'11-19	Georgia
41	Green, DaveP/K	'74-75	Ohio
28		'90-95	South Carolina
18	Green, SkylerWR	'07	Louisiana State
	Green-Ellis, BenJarvusRB	'12-13	Mississippi
84		'10-14	Oklahoma
	Griffin, ArchieRB	'76-83	Ohio State
87		'99-00	Oregon
22	. ,	'83-85	Middle Tennessee St.
76	Griffin, JimDE	'68	Grambling
44	O,	'78-84	Ohio State
	Groce, ClifFB	'99-00	Texas A&M
28		'69-70	Stanford
27		'93	Texas
89	Gunner, HarryDE	'68-69	Oregon State
62	Gutierrez, BrockC/G	'96-02	Central Michigan
	<u>— н</u>		
NO.	NAME POS.	YRS.	COLLEGE
45	Haddix, WayneCB	'91	Liberty
35	Haffner, MikeWR	'71	UCLA

- 02	Guttorroz, Brook	. 0, 0	00 02	Oontrai Mionigan
	_	– H	_	
NO.	NAME I	POS.	YRS.	COLLEGE
45	Haddix, Wayne	CB	'91	Liberty
	Haffner, Mike			UCLA
26	Hall, Cory			Fresno State
29	Hall, Leon			Michigan
87	Hamilton, Cobi			Arkansas
	Hamilton, Lawrence			Stephen F. Austin
71				Michigan
	Hannula, Jim		'83	Northern Illinois
91	Hardison, Marcus			Arizona State
45,41	Hardy, Adrian			Northwestern St. (La.)
51	Hardy, Kevin			Illinois
36	Hargrove, Jim			Wake Forest
57	Harmon, Ed			Louisville
96	Harrington, Chris			Texas A&M
53	Harris, Bo		'75-82	Louisiana State
46	Harris, Clark			Rutgers
	Harris, Davontae			Illinois State
26				Howard Payne
83	Harris, M.L.			Kansas State
8	Harris, Nick			California
95			'08-09	Miami (Fla.)
	Harrison, James			Kent State
68	Hart, Bobby			Florida State
50	Hawk, A.J	LB	15	Ohio State

16	Hawkins, AndrewWR	'11-13	Toledo
27	Hawkins, ArtrellCB	'98-03	Cincinnati
72 98	Hawkinson, TannerG Hayden, NickDT	'13-14 '11	Kansas Wisconsin
5	Hayes, JeffP	'86	North Carolina
69	Headrick, Sherrill LB	'68	Texas Christian
20 36	Hearst, GarrisonRB Heath, Jo-JoDB	'96 '80	Georgia Pittsburgh
22	Heath, RodneyCB	'99-01	Minnesota
34 50	Hebert, Kyries S Henderson, Eric DE/LB	'08-09 '07-08	Louisiana-Lafayette Georgia Tech
41	Henderson, TrayvonS	18-19	Hawaii
15	Henry, ChrisWR	'05-09	West Virginia
38 34	Henson, ChampRB Herock, KenTE	'75 '68	Ohio State West Virginia
22	Herring, KimS	'04-05	Penn State
34	Herron, DanielRB	'12 '78	Ohio State
16 89	Hertel, RobQB Hewitt, RyanH-B	70 '14-17	Southern California Stanford
56	Hibler, MikeLB	'68	Stanford
27 23	Hicks, Bryan S Hill, Brian RB	'80-84 '17	McNeese State Wyoming
49	Hill, DariusTE	'09	Ball State
84,19	Hill, JeffWR	'94-96	Purdue
32 28	Hill, JeremyRB Hill, TroyCB	'14-17 '15	Louisiana State Oregon
89	Hillary, ÍraWR/PR	'87-89	South Carolina
98 58	Hinkle, GeorgeDE Hobson, VictorLB	'93 '08	Arizona Michigan
52	Hodge, AbdulLB	'08-09	Michigan Iowa
83	Holden, SteveWR	'77	Arizona State
40 76	Holifield, JohnRB Holland, VernonOT	'88-89 '71-79	West Virginia Tennessee State
12	Hollas, DonaldQB	'91-94	Rice
82	Holman, RodneyTE	'82-92	Tulane
66,73 16	Hopkins, Trey C/G Holt, Glenn WR/KOR	'14,'16-19 '06-08	rexas Kentuckv
71	Horn, RodNT	'80-81	Nebraska
10 20	Horne, GregP	'87 '02 00	Arkansas
84	Horton, RayCB Houshmandzadeh, T.JWR/PR	'83-88 '01-08	Washington Oregon State
53	Howard, Thomas LB	'11-12	Texas-El Paso
20 71	Howard, TyCB Howe, GarryNT	'99 '93	Ohio State Colorado
94	Hubbard, SamDE	'18-19	Ohio State
10	Huber, KevinP	'09-19	Cincinnati
60 85	Hudson, OtisG Hundon, JamesWR	'11 '96-99	Eastern Illinois Portland State
20	Hunt, BobbyS	'68-69	Auburn
31	Hunt, GaryDB	'87 '76 70	Memphis State
72 99	Hunt, RonOT Hunt, MargusDE	'76-78 '13-16	Oregon Southern Methodist
	— I -	_	
NO.	NAME POS.	YRS.	COLLEGE
NO .	— I - NAME POS. Iloka, George S	YRS. '12-17	COLLEGE Boise State
NO.	NAME POS.	YRS.	COLLEGE
NO. 43 92	NAME POS. Iloka, George	YRS. '12-17 '87-88	COLLEGE Boise State Toledo
NO . 43 92 16	NAME POS. Iloka, George	YRS. '12-17 '87-88	COLLEGE Boise State Toledo
NO. 43 92 16 NO. 23	— I - NAME POS.	YRS. '12-17 '87-88 '19 YRS. '72-76	COLLEGE Boise State Toledo Stanford COLLEGE Washington State
NO. 43 92 16 NO. 23 28	— I — NAME POS. Iloka, George	YRS. '12-17 '87-88 '19 YRS. '72-76 '06-08	COLLEGE Boise State Toledo Stanford COLLEGE Washington State Florida State
NO. 43 92 16 NO. 23 28 65 95	— I - NAME POS.	YRS. '12-17 '87-88 '19 YRS. '72-76 '06-08 '00-01 '03-04	COLLEGE Boise State Toledo Stanford COLLEGE Washington State Florida State Eastern Kentucky Oregon State
NO. 43 92 16 NO. 23 28 65 95 37	— I - NAME POS.	YRS. '12-17 '87-88 '19 YRS. '72-76 '06-08 '00-01 '03-04 '81-87,'89	COLLEGE Boise State Toledo Stanford COLLEGE Washington State Florida State Eastern Kentucky Oregon State Central Michigan
NO. 43 92 16 NO. 23 28 65 95	— I - NAME POS.	YRS. '12-17 '87-88 '19 YRS. '72-76 '06-08 '00-01 '03-04	COLLEGE Boise State Toledo Stanford COLLEGE Washington State Florida State Eastern Kentucky Oregon State
NO. 43 92 16 NO. 23 28 65 95 37 22 80 80	— I - NAME POS.	YRS. '12-17 '87-88 '19 YRS. '72-76 '06-08 '00-01 '03-04 '81-87,'89 '16-19 '98-99 '90-91	COLLEGE Boise State Toledo Stanford COLLEGE Washington State Florida State Eastern Kentucky Oregon State Central Michigan Houston Florida Arizona State
NO. 43 92 16 NO. 23 28 65 95 37 22 80 80 20,26	NAME	YRS. '12-17 '87-88 '19 YRS. '72-76 '06-08 '00-01 '03-04 '81-87,'89 '16-19 '98-99 '90-91 '03-06	COLLEGE Boise State Toledo Stanford COLLEGE Washington State Florida State Eastern Kentucky Oregon State Central Michigan Houston Florida Arizona State Louisiana State
NO. 43 92 16 NO. 23 28 65 95 37 22 80 80 20,26 30 93,53	NAME	YRS. '12-17' '87-88' '19 YRS. '72-76' '06-08' '00-04' '81-87,'89' '16-19' '98-99' '90-91' '03-06' '78-81' '06-09	COLLEGE Boise State Toledo Stanford COLLEGE Washington State Florida State Eastern Kentucky Oregon State Central Michigan Houston Florida Arizona State Louisiana State Yale Central Florida
NO. 43 92 16 NO. 23 28 65 95 37 22 80 80 20,26 30 93,53 57	NAME	YRS. '12-17 '87-88 '19	COLLEGE Boise State Toledo Stanford COLLEGE Washington State Florida State Eastern Kentucky Oregon State Central Michigan Houston Florida Arizona State Louisiana State Yale Central Florida Lehigh
NO. 43 92 16 NO. 23 28 65 95 37 22 80 80 20,26 30 93,53	NAME	YRS. '12-17' '87-88' '19 YRS. '72-76' '06-08' '00-04' '81-87,'89' '16-19' '98-99' '90-91' '03-06' '78-81' '06-09	COLLEGE Boise State Toledo Stanford COLLEGE Washington State Florida State Eastern Kentucky Oregon State Central Michigan Houston Florida Arizona State Louisiana State Yale Central Florida
NO. 43 92 16 NO. 23 28 65 95 537 22 80 93,53 57 45 87 84	NAME	YRS. '12-17' '87-88' '19	COLLEGE Boise State Toledo Stanford COLLEGE Washington State Florida State Eastern Kentucky Oregon State Central Michigan Houston Florida Arizona State Louisiana State Yale Central Florida Lehigh Texas Louisville Hampton
NO. 43 92 16 NO. 23 28 65 95 37 722 80 80 93,53 57 45 87 45 84 23	NAME NAME Iloka, George S Inglis, Tim LB Irwin, Trenton WR POS. NAME NAME POS. Jackson, Bernard Jockson, John OT Jackson, LaDairis LB Jackson, Nebert S Jackson, Willie WR James, Lynn WR James, Tory CB Jauron, Dick S Jeanty, Rashad LB Jefferson, Kevin LB Jefferson, Malik LB Jefferson, Malik LB Jefferson, Malik LB Jefferson, Malik LB Jefferson, Malik LB Jefferson, Malik LB Jefferson, Malik LB Jefferson, Malik LB Jefferson, Malik LB Jefferson, Malik LB Jefferson, Malik LB Jefferson, Malik LB Jefferson, Malik LB Jefferson, Malik LB Jefferson, Malik LB Jefferson, Malik LB Jefferson, Malik LB Jefferson, Malik LB Jefferson, Malik LB Jenkins, Mike WR Jennings, Kelly CB	YRS. '12-17' '87-88' '19 YRS. '72-76' '06-08' '81-87',89' '16-19' '98-99' '90-91' '03-06' '78-81' '06-09' '94-95' '18 '87' '97' '111	COLLEGE Boise State Toledo Stanford COLLEGE Washington State Florida State Eastern Kentucky Oregon State Central Michigan Houston Florida Arizona State Louisiana State Yale Central Florida Lehigh Texas Louisville Hampton Miami (Fla.)
NO. 43 92 16 NO. 23 28 65 95 537 22 80 93,53 57 45 87 84	NAME	YRS. '12-17' '87-88' '19	COLLEGE Boise State Toledo Stanford COLLEGE Washington State Florida State Eastern Kentucky Oregon State Central Michigan Houston Florida Arizona State Louisiana State Yale Central Florida Lehigh Texas Louisville Hampton
NO. 43 92 16 NO. 23 28 80 80 20,26 80 93,53 57 45 84 23 256 36 64	NAME	YRS. '12-17' '87-88' '19 YRS. '72-76' '00-01' '03-04' '81-87',89' '16-19' '98-99' '99-91' '03-06' '78-81' '06-09' '94-95' '18 '87' '11' '01-02' '84-90' '19	COLLEGE Boise State Toledo Stanford COLLEGE Washington State Florida State Eastern Kentucky Oregon State Central Michigan Houston Florida Arizona State Louisiana State Yale Central Florida Lehigh Texas Louisville Hampton Miami (Fla.) Tennessee State Furman Mississippi
NO. 43 92 16 NO. 23 28 65 95 37 72 28 80 93,53 57 745 87 45 36 64 68	NAME NAME NAME Iloka, George S Inglis, Tim LB Irwin, Trenton WR NAME POS. Jackson, Bernard S/CB/KOR Jackson, Dexter S Jackson, John OT Jackson, LaDairis LB Jackson, LaDairis LB Jackson, William, III CB Jackson, Williem WR James, Lynn WR James, Lynn CB Jauron, Dick S Jeanty, Rashad LB Jefferson, Kevin LB Jefferson, Kevin LB Jefferson, Malik LB Jeffries, Curtis TE Jenkins, Mike WR Jennings, Kelly CB Jennings, Kelly CB Jennings, Kelly CB Jennings, Stanford RB/KOR Jerry, John G/OT Jetton, Paul C/G	YRS. '12-17' '87-88' '19 YRS. '72-76' '06-08 '00-01' '03-04' '81-87',89' '90-91' '03-06-09' '94-95' '18 '87' '97' '11' '01-02' '84-90' '19 '89-91'	COLLEGE Boise State Toledo Stanford COLLEGE Washington State Florida State Eastern Kentucky Oregon State Central Michigan Houston Florida Arizona State Louisiana State Yale Central Florida Lehigh Texas Louisville Hampton Miami (Fla.) Tennessee State Furman Mississippi Texas
NO. 43 92 16 NO. 23 28 80 80 20,26 80 93,53 57 45 84 23 256 36 64	NAME	YRS. '12-17' '87-88' '19 YRS. '72-76' '06-08' '70-01' '03-04' '81-87',89' '16-19' '98-99' '99-91' '03-06' '78-81' '06-09' '94-95' '18 '87' '11' '01-02' '19' '88-91' '85-87' '85-87	COLLEGE Boise State Toledo Stanford COLLEGE Washington State Florida State Eastern Kentucky Oregon State Central Michigan Houston Florida Arizona State Louisiana State Yale Central Florida Lehigh Texas Louisville Hampton Miami (Fla.) Tennessee State Furman Mississippi
NO. 43 92 16 NO. 23 28 655 95 37 722 80 80 93,53 57 45 84 23 36 664 68 30 544 59	NAME	YRS. '12-17' '87-88' '19 YRS. '72-76' '06-08 '00-01' '03-04' '81-87'(89' '90-91' '03-06-09' '94-95' '18 '87' '97' '11' '01-02' '84-90' '19 '89-91' '85-87' '68-79' '08-11	COLLEGE Boise State Toledo Stanford COLLEGE Washington State Florida State Eastern Kentucky Oregon State Central Michigan Houston Florida Arizona State Louisiana State Yale Central Florida Lehigh Tevas Louisville Hampton Miami (Fla.) Tennessee State Furman Mississippi Texas Arkansas State Tennessee Louisville
NO. 43 92216 NO. 23 28 65 955 37 222 80 90,26 30 93,53 57 45 87 45 84 23 25 64 64 68 30 30 93,53	NAME	YRS. '12-17' '87-88' '19 YRS. '72-76' '06-08' '00-04' '81-87,'89' '16-19' '98-99' '90-91' '03-06-09' '94-95' '18 '87' '97' '11' '01-02' '84-90' '19' '85-87' '68-79' '68-79' '68-79' '68-79' '19' '85-87' '68-79' '68-79' '88-91'	COLLEGE Boise State Toledo Stanford COLLEGE Washington State Florida State Eastern Kentucky Oregon State Central Michigan Houston Florida Arizona State Louisiana State Yale Central Florida Lehigh Tevas Louisville Hampton Miami (Fla.) Tennessee State Furman Mississippi Texas Arkansas State Tennessee Louisville
NO. 43 92 16 NO. 23 28 655 95 37 7 222 80 80 93,53 57 45 36 64 68 30 54 45 95 85	NAME NAME NAME Ros.	YRS. '12-17' '87-88' '19 YRS. '72-76' '06-08' '00-01' '03-04' '81-87' '89-99' '90-91' '03-06-09' '94-95' '18 '87' '97' '11' '01-02' '84-90' '19 '89-91' '85-87' '668-79' '08-11 ame to Och 1) '01-10	COLLEGE Boise State Toledo Stanford COLLEGE Washington State Florida State Eastern Kentucky Oregon State Central Michigan Houston Florida Arizona State Louisiana State Yale Central Florida Lehigh Tevas Louisville Hampton Miami (Fla.) Tennessee State Furman Mississippi Texas Arkansas State Tennessee Louisville ocinco in 2008; was Oregon State
NO. 43 92 16 NO. 23 28 65 95 37 22 28 08 00 93,53 57 45 87 844 23 36 664 68 83 054 59 85	NAME	YRS. '12-17' '87-88' '19 YRS. '72-76' '06-08' '00-04' '81-87,'89' '90-91' '03-04' '88-99' '90-91' '03-06' '78-81' '06-09' '94-95' '11' '01-02' '84-90' '19' '88-91' '85-87' (68-79' '08-11' ame to Och' 1)' '19' '01-10' '19	COLLEGE Boise State Toledo Stanford COLLEGE Washington State Florida State Eastern Kentucky Oregon State Central Michigan Houston Florida Arizona State Louisiana State Yale Central Florida Lehigh Texas Louisville Hampton Miami (Fla.) Tennessee State Furman Mississippi Tewas Arkansas State Tennessee Louisville coinco in 2008; was Oregon State Florida
NO. 43 92 16 NO. 23 28 655 95 37 7 222 80 80 93,53 57 45 36 64 68 30 54 45 95 85	NAME NAME NAME Ros.	YRS. '12-17' '87-88' '19 YRS. '72-76' '06-08' '00-01' '03-04' '81-87' '89-99' '90-91' '03-06-09' '94-95' '18 '87' '97' '11' '01-02' '84-90' '19 '89-91' '85-87' '668-79' '08-11 ame to Och 1) '01-10	COLLEGE Boise State Toledo Stanford COLLEGE Washington State Florida State Eastern Kentucky Oregon State Central Michigan Houston Florida Arizona State Louisiana State Yale Central Florida Lehigh Tevas Louisville Hampton Miami (Fla.) Tennessee State Furman Mississippi Texas Arkansas State Tennessee Louisville ocinco in 2008; was Oregon State
NO. 43 92 16 NO. 23 28 65 95 37 722 80 80 93,53 57 45 84 423 36 64 86 83 00 54 46 8,99 11 19	NAME	YRS. '12-17' '87-88' '19 YRS. '72-76' '06-08' '00-01' '81-87,'89' '90-91' '03-04' '81-87,'89' '90-91' '03-06' '78-81' '06-09' '94-95' '18' '87' '97' (11-02' '84-90' '19' '85-87' '68-79' (68-75-101-101) '19' '93' '93' '101-101' '19' '93' '101-101' '19' '93' '106' '68-75	COLLEGE Boise State Toledo Stanford COLLEGE Washington State Florida State Eastern Kentucky Oregon State Central Michigan Houston Florida Arizona State Louisiana State Yale Central Florida Lehigh Texas Louisville Hampton Miami (Fla.) Tennessee State Furman Mississippi Texas Arkansas State Tennessee Louisville ocinco in 2008; was Oregon State Florida Johnson C. Smith Florida Grambling
NO. 43 992 16 16 16 17 18 18 18 18 18 18 18 18 18 18 18 18 18	NAME NAME Iloka, George S Inglis, Tim LB Inwin, Trenton WR NAME POS. Jackson, Bernard Jackson, Dexter S Jackson, John OT Jackson, LaDairis LB Jackson, Niliam, III CB Jackson, Willie Jackson, Willie Jackson, Willie WR James, Lynn WR James, Lynn WR James, Lynn WR Jefferson, Kevin LB Jefferson, Hevin LB	YRS. '12-17' '87-88' '19 YRS. '72-76' '06-08' '00-01' '03-04' '81-87',89' '16-19' '98-99' '99-91' '03-06' '78-81' '06-09' '94-95' '18' '87' '11' '01-02' '88-91' '88-91' '88-97' '08-11 aame to Och 1)' '01-10' '19' '93' '06' '19' '93' '06' '19' '93' '06-75' '08'	COLLEGE Boise State Toledo Stanford COLLEGE Washington State Florida State Eastern Kentucky Oregon State Central Michigan Houston Florida Arizona State Louisiana State Yale Central Florida Lehigh Texas Louisville Hampton Miami (Fla.) Tennessee State Furman Mississippi Texas Arkansas State Tennessee Louisville ocinco in 2008; was Oregon State Florida Johnson C. Smith Florida Grambling Kansas State
NO. 43 92 16 NO. 23 28 65 95 37 722 80 80 93,53 57 45 84 423 36 664 68,99 11 19 39 31,23 29 31,23 29	NAME	YRS. '12-17' '87-88' '19 YRS. '72-76' '06-08' '00-01' '81-87,'89' '16-19' '98-99' '90-91' '03-04' '18 '87' '97' '78-81' '06-09' '94-95' '11 '01-02' '84-90' '19' '85-87' '68-79' '08-11' ame to Och 1)' '19' '93' '06' '68-75' '08' '101-10' '19' '93' '06' '68-75' '08' '03-09' '69'	COLLEGE Boise State Toledo Stanford COLLEGE Washington State Florida State Eastern Kentucky Oregon State Central Michigan Houston Florida Arizona State Louisiana State Yale Central Florida Lehigh Texas Louisville Hampton Miami (Fla.) Tennessee State Furman Mississippi Texas Arkansas State Tennessee Louisville ocinco in 2008; was Oregon State Florida Johnson C. Smith Florida Grambling Kansas State Western Kentucky South Carolina State
NO. 43 92 92 16 16 16 16 16 16 16 16 16 16 16 16 16	NAME NAME	YRS. '12-17' '87-88' '19 YRS. '72-76' '06-08' '00-01' '03-04' '81-87',89' '16-19' '98-99' '99-91' '03-06' '78-81' '06-09' '94-95' '18' '87' '11' '01-02' '88-91' '88-91' '88-91' '88-91' '88-91' '88-91' '88-91' '88-91' '88-91' '88-91' '88-91' '88-91' '94-95' '88-91' '94-95' '88-91' '94-95' '94-95' '94-95' '95' '95' '95' '95'	COLLEGE Boise State Toledo Stanford COLLEGE Washington State Florida State Eastern Kentucky Oregon State Central Michigan Houston Florida Arizona State Louisiana State Yale Central Florida Lehigh Texas Louisville Hampton Miami (Fla.) Tennessee State Furman Mississippi Texas Arkansas State Tennessee Louisville ocinco in 2008; was Oregon State Florida Johnson C. Smith Florida Grambling Kansas State Western Kentucky South Carolina State Clemson
NO. 43 92 16 NO. 23 28 65 95 37 722 80 80 93.53 57 45 84 423 36 664 668,99 11 19 32 33 31,23 29	NAME NAME Iloka, George Is Inglis, Tim Is Inwin, Trenton NAME POS. Jackson, Bernard Jackson, Dexter Sackson, John OT Jackson, LaDairis LB Jackson, William, III CB Jenings, Legarius CB Jennings, Kelly CB Jennings, Kelly CB Jennings, Kelly CB Jennings, Kelly CB Jennings, Kelly CB Jennings, Stanford RB/KON Jerny, John CO Johnson, Bill RB Johnson, Bob CC Johnson, Bob CC Johnson, Brandon LB Johnson, Chad (changed last in known as Ochocinco from '08-1' WR Johnson, Donnell OT Johnson, Donnell OT Johnson, Donnell Johnson, Donnell SB Johnson, Jeremi FB Johnson, James RB Johnson, James RB Johnson, John LB Johnson, John LB Johnson, John LB	YRS. '12-17' '87-88' '19 YRS. '72-76' '06-08' '00-01' '81-87,'89' '16-19' '98-99' '90-91' '03-04' '18 '87' '97' '78-81' '06-09' '94-95' '11 '01-02' '84-90' '19' '85-87' '68-79' '08-11' ame to Och 1)' '19' '93' '06' '68-75' '08' '101-10' '19' '93' '06' '68-75' '08' '03-09' '69'	COLLEGE Boise State Toledo Stanford COLLEGE Washington State Florida State Eastern Kentucky Oregon State Central Michigan Houston Florida Arizona State Louisiana State Yale Central Florida Lehigh Texas Louisville Hampton Miami (Fla.) Tennessee State Furman Mississippi Texas Arkansas State Tennessee Louisville ocinco in 2008; was Oregon State Florida Johnson C. Smith Florida Grambling Kansas State Western Kentucky South Carolina State
NO. 43 92 92 92 92 92 92 92 92 92 92 92 92 92	NAME NAME POS. Iloka, George S Inglis, Tim LB Inwin, Trenton WR POS. Jackson, Bernard S/CB/KOR Jackson, Dexter S Jackson, John OT Jackson, LaDairis LB Jackson, Nilliam, III CB Jackson, Willie WR James, Lynn WR James, Lynn WR James, Lynn WR James, Lynn WR Jefferson, Kevin LB Jefferson, Kevin LB Jefferson, Kevin LB Jefferson, Kevin CB Jennings, Kelly CB Jennings, Kelly CB Jennings, Kally CB Jennings, Kally CB Jennings, Stanford RB/KOR Jerry, John G/OT Jetton, Paul C/G Johnson, Bill RB Johnson, Bob C Johnson, Bill RB Johnson, Chad (changed last n known as Ochocinco from '08-1 Korner S Johnson, Fred OT Johnson, Donnell OT Johnson, Donnell OT Johnson, Donnell OT Johnson, James RB Johnson, James RB Johnson, James RB Johnson, James RB Johnson, James RB Johnson, James RB Johnson, John LB Johnson, John LB Johnson, John LB Johnson, John LB Johnson, John LB Johnson, John LB Johnson, John LB Johnson, John LB Johnson, Landon LB	YRS. '12-17' '87-88' '19' YRS. '72-76' '06-08' '00-01' '03-04' '81-87',89' '16-19' '98-99' '90-91' '03-06' '78-81' '06-09' '94-95' '18' '88-97' '11' '01-02' '88-97' '19' '89-91' '08-11 ame to Och '1)' '01-10' '19' '93' '06' '19' '19' '93' '06-10' '19' '93' '06-10' '19' '93' '06-10' '19' '93' '06-10' '19' '93' '06-10' '19' '93' '06-10' '19' '93' '06-10' '19' '93' '06-10' '19' '93' '06-10' '19' '93' '06-10' '19' '93' '06-10' '19' '93' '06-10' '19' '93' '06-10' '19' '93' '06-10' '19' '93' '06-10' '19' '93' '06-10' '19' '93' '06-10' '19' '94' '13' '171-77' '04-07' '04-07'	COLLEGE Boise State Toledo Stanford COLLEGE Washington State Florida State Eastern Kentucky Oregon State Central Michigan Houston Florida Arizona State Louisiana State Yale Central Florida Lehigh Texas Louisville Hampton Miami (Fla.) Tennessee State Furman Mississippi Texas Arkansas State Tennessee Louisville ocinco in 2008; was Oregon State Florida Johnson C. Smith Florida Grambling Kansas State Western Kentucky South Carolina State Clemson San Diego Indiana Purdue
NO. 43 92 166 NO. 23 288 655 95 377 222 80 80 80 20,266 64 68 30 93,53 577 844 23 25 366 64 68,99 85 74 68,99 55 8 80 599 27	NAME NAME Iloka, George Is Inglis, Tim Is Inwin, Trenton NAME POS. Jackson, Bernard Jackson, Dexter Sackson, John OT Jackson, LaDairis LB Jackson, Nebert Sackson, William, III CB Jackson, William, III CB Jennings, Logarius CB Jennings, Kelly CB Jennings, Kelly CB Jennings, Kelly CB Jennings, Stanford CR Johnson, Mill RB Johnson, Bill Johnson, Bill Johnson, Bob CC Johnson, Brandon LB Johnson, Chad (changed last in known as Ochocinco from '08-1' Johnson, Donnell OT Johnson, Dong QB Johnson, Dong QB Johnson, Dong QB Johnson, John LB Johnson, James RB Johnson, John LB Johnson, John LB Johnson, John LB Johnson, Lary RB	YRS. '12-17' '87-88' '19' YRS. '72-76' '06-08' '700-01' '03-04' '81-87,'89' '90-91' '03-06' '78-81' '06-09' '94-95' '18' '85-87' '97' '11' '01-02' '84-90' '19' '85-87' '97' '08-11 ame to Och '19' '08-11 ame to Och '19' '08-11' '19' '93' '06' '68-75' '08' '108' '03-09' '69' '94' '13' '71-77' '04-07' '09'	COLLEGE Boise State Toledo Stanford COLLEGE Washington State Florida State Eastern Kentucky Oregon State Central Michigan Houston Florida Arizona State Louisiana State Yale Central Florida Lehigh Texas Louisville Hampton Miami (Fla.) Tennessee State Furman Mississippi Texas Arkansas State Louisville doinco in 2008; was Oregon State Florida Johnson C. Smith Florida Grambiling Kansas State Western Kentucky South Carolina State Clemson San Diego Indiana Purdue Penn State
NO. 433 92 166 167 168 169 169 169 169 169 169 169 169 169 179 179 179 179 179 179 179 179 179 17	NAME NAME POS. Iloka, George S Inglis, Tim LB Inwin, Trenton WR POS. Jackson, Bernard S/CB/KOR Jackson, Dexter S Jackson, John OT Jackson, LaDairis LB Jackson, Nilliam, III CB Jackson, Willie WR James, Lynn WR James, Lynn WR James, Lynn WR James, Lynn WR Jefferson, Kevin LB Jefferson, Kevin LB Jefferson, Kevin LB Jefferson, Kevin CB Jennings, Kelly CB Jennings, Kelly CB Jennings, Kally CB Jennings, Kally CB Jennings, Stanford RB/KOR Jerry, John G/OT Jetton, Paul C/G Johnson, Bill RB Johnson, Bob C Johnson, Bill RB Johnson, Chad (changed last n known as Ochocinco from '08-1 Korner S Johnson, Fred OT Johnson, Donnell OT Johnson, Donnell OT Johnson, Donnell OT Johnson, James RB Johnson, James RB Johnson, James RB Johnson, James RB Johnson, James RB Johnson, James RB Johnson, John LB Johnson, John LB Johnson, John LB Johnson, John LB Johnson, John LB Johnson, John LB Johnson, John LB Johnson, John LB Johnson, Landon LB	YRS. '12-17' '87-88' '19' YRS. '72-76' '06-08' '00-01' '03-04' '81-87',89' '16-19' '98-99' '90-91' '03-06' '78-81' '06-09' '94-95' '18' '88-97' '11' '01-02' '88-97' '19' '89-91' '08-11 ame to Och '1)' '01-10' '19' '93' '06' '19' '19' '93' '06-10' '19' '93' '06-10' '19' '93' '06-10' '19' '93' '06-10' '19' '93' '06-10' '19' '93' '06-10' '19' '93' '06-10' '19' '93' '06-10' '19' '93' '06-10' '19' '93' '06-10' '19' '93' '06-10' '19' '93' '06-10' '19' '93' '06-10' '19' '93' '06-10' '19' '93' '06-10' '19' '93' '06-10' '19' '93' '06-10' '19' '94' '13' '171-77' '04-07' '04-07'	COLLEGE Boise State Toledo Stanford COLLEGE Washington State Florida State Eastern Kentucky Oregon State Central Michigan Houston Florida Arizona State Louisiana State Yale Central Florida Lehigh Texas Louisville Hampton Miami (Fla.) Tennessee State Furman Mississippi Texas Arkansas State Tennessee Louisville ocinco in 2008; was Oregon State Florida Johnson C. Smith Florida Grambling Kansas State Western Kentucky South Carolina State Clemson San Diego Indiana Purdue
NO. 43 92 166 NO. 23 288 655 955 377 222 800 800 93,53 357 45 844 233 366 664 468 99 11 19 93 31,23 29 555 8 80 599 277 11	NAME NAME NAME Ros.	YRS. '12-17' '87-88' '19 YRS. '72-76' '06-08' '00-01' '03-04' '81-87' '89' '90-91' '03-06-09' '94-95' '111' '01-02' '84-90' '198-18' '87' '97' (88-99' 196-87') '08-11' amme to Och 1)' '19' '93' '06' '68-75' '08' '08-11' amme to Och 1)' '19' '93' '171-77' '04-07' '09-94' '13' '71-77' '04-07' '08-98-98'	COLLEGE Boise State Toledo Stanford COLLEGE Washington State Florida State Eastern Kentucky Oregon State Central Michigan Houston Florida Arizona State Louisiana State Yale Central Florida Lehigh Texas Louisville Hampton Miami (Fla.) Tennessee State Furman Mississippi Texas Arkansas State Louisville doinco in 2008; was Oregon State Florida Grambiling Kansas State Western Kentucky South Carolina State Clemson San Diego Indiana Purdue Penn State Brigham Young Western Kentucky Western Kentucky Uses Tour State Refloride Penn State Refloride Penn State Refloride Penn State Refloride Penn State Refloride Penn State Refloride Penn State Refloride Penn State Refloride Penn State Refloride Penn State Refloride Penn State Refloride Penn State Refloride Penn State Refloride Penn State Refloride Penn State Reflorid
NO. 43 92 92 92 92 92 92 92 92 92 92 92 92 92	NAME NAME Ros.	YRS. '12-17' 87-88' 19	COLLEGE Boise State Toledo Stanford COLLEGE Washington State Florida State Louisiana State Vale Central Michigan Houston Florida Arizona State Louisiana State Yale Central Florida Lehigh Texas Louisville Hampton Miami (Fla.) Tennessee State Furman Mississippi Texas Arkansas State Tennessee Louisville ocinco in 2008; was Oregon State Florida Johnson C. Smith Florida Grambling Kansas State Western Kentucky South Carolina State Clemson San Diego Indiana Purdue Penn State Brigham Young Western Kentucky

46	Johnson, Pete FB	'77-83	Ohio State
50	Johnson, Riall LB	'01-03	Stanford
32	Johnson, Rudi RB	'01-07	Auburn
60	Johnson, T.J. C/G	'14-17	South Carolina
99	Johnson, Tank	'09-10	Washington
90		'96	Penn State
78	Johnson, Walter DT	'77	Los Angeles State
18	Joiner, CharlieWR	'72-75	Grambling
57	Jolitz, EvanLB	'74	Cincinnati
24	Jones, Adam CB/PR/KOR	'10-17	West Virginia
32	Jones, BobS	'73-74	Virginia Union
66	Jones, Dan OT	'93-95	Maine
20	Jones, DavidCB	'07-09	Wingate
57	Jones, DhaniLB	'07-10	Michigan
44	Jones, Herana-DazeS	'06-08	Indiana
76	Jones, LeviOT	'02-08	Arizona State
82	Jones, MarvinWR	'12-15	California
25	Jones, Rod (Roderick) CB	'90-96	Southern Methodist
60	Jones, Rod (Rodrek) OT/G	'96-00	Kansas
24	Jones, RogerCB	'94-96	Tennessee State
77	Jones, ScottOT	'89,'91	Washington
74,78	Jones, Willie Lee DT/DE	'68,'70-71	Kansas State
83	Jordan, Kevin WR	'96	UCLA
60	Jordan, Michael G	'19	Ohio State
36	Joseph, James RB	'95	Auburn
22	Joseph, Johnathan CB	'06-10	South Carolina
12	Joseph, KerryQB	'96	McNeese State
10	Justin, PaulQB	'98	Arizona State
NO.	NAME POS.	YRS.	COLLEGE
34	Kaesviharn, KevinS/CB	'01-06	Augustana (S.D.) Arizona State
62	Kalis, Todd G	'95	Michigan
84	Kattus, Eric TE	'86-91	
56	Kearney, TimLB	'72-74	Northern Michigan
29	Keaton, CurtisRB/KOR	'00-01	James Madison
44	Keeling, RexP	'68	Samford
24	Kellermann, ErnieS	'72	Miami (Ohio)
77	Kelly, BobOT	'68	New Mexico State
58	Kelly, JoeLB	'86-89	Washington
87	Kelly, MikeTE	'70-72	Davidson
82	Kelly, Reggie TE	'03-10	Mississippi State
98	Kelly, Todd DE	'95-96	Tennessee
26	Kemp, BobbyS	'81-86	Cal State-Fullerton
89	Kern, Don TE	'84-85	Arizona State
43	Kilmer, Ethan S	'06-08	Penn State
65	Kindricks, Bill DT	'68	Alabama A&M
47	King, Charlie CB	'68-69	Purdue
90	King, EmanuelLB	'85-88	Alabama
41	King, JoeS	'91	Oklahoma State
28	Kinnebrew, LarryFB	'83-87	Tennessee State
55	Kirk, RandyLB	'92-93	San Diego State
27	Kirkpatrick, DreCB	'12-19	Alabama
3	Kitna, JonQB	'01-05	Central Washington
7,15	Klingler, DavidQB	'92-95	Houston
71	Koch, PeteDT	'84	Maryland
50	Koegel, VicLB	'74	Ohio State
3	Koehn, MarshallK	'17	Iowa
68	Kollar, BillDT	'74-76	Montana State
75	Kooistra, Scott G/OT	'03-09	North Carolina State
30	Kors, R.JS	'93	Cal State-Long Beach
64	Kozerski, BruceC/G/OT	'84-95	Holy Cross
86	Kreider, SteveWR	'79-86	Lehigh
6	Krenzel, CraigQB	'05	Ohio State
15	Kresser, EricQB	'97-99	Marshall
75	Krevis, AlOT	'75	Boston College
81	Kroft, TylerTE	'15-18	Rutgers
69	Krumrie, TimNT	'83-94	Wisconsin
59	Kurnick, HowieLB	'79-80	Cincinnati
NO	— L	VDC	2011 505
NO.	NAME POS.	YRS. '16-17	COLLEGE
11	LaFell, BrandonWR		Louisiana State
40	Lamb, RonRB	'68-71	South Carolina
	Lamur, EmmanuelLB	'12-15	Kansas State
94,58	Langford, JevonDE	'96-01	Oklahoma State
	Lapham, DaveG/C/OT	'74-83	Syracuse
	Larson, KyleP	'04-08	Nebraska
83	Law, DennisWR/PR	'78	East Tennessee State
80	Lawrie, NateTE	'07-08	Yale
58	Lawson, CarlDE/LB	'17-19	Auburn
	Lawson, MannyLB	'11-12	North Carolina State
	Lawson, SteveG	'71-72	Kansas
	LeClair, JimLB	'72-83	North Dakota
	Lee, DonaldTE	'11	Mississippi State
58	Leeuwenburg, JayG/C	'99	Colorado
89	LeFevour, DanQB	'10	Central Michigan
	Lengel, MattTE	'18	Eastern Kentucky
40	Leonard, BrianRB	'09-12	Rutgers
	Levels, DwayneLB	'03	Oklahoma State
88	Levenseller, MikeWR	'79-80	Washington State
15	Lewis, DaveP/QB	'70-73	Stanford
37	Lewis-Harris, ChrisCB	'12-16	TennChattanooga
77	Leyva, Victor G/OT	'01-03	Arizona State
	Linn, Jack G/OT	'93	West Virginia
88,11	Little, GregWR	'14-15	North Carolina
62	Livings, Nate G	'08-11	Louisiana State
11	Livingston, Dale P/K	'68-69	Western Michigan
52	Logan, JamesLB	'95	Memphis
29 23		'87-88	Kentucky
29,23 30	Logan, James	'87-88 '97	Mempnis Kentucky Florida
29,23	Logan, JamesB Logan, MarcRB	'87-88 '97 liams)	Kentucky

(Pla)	ver history — all-time ro	ster, cor	ntinued)	41 52	Neal, Lorenzo FE Neal, Randy LE		Fresno State Virginia	31 61	Rawls, ThomasRB Rayam, TomG	'18 '92-93	Central Michigan Alabama
	1 - 1 - 1/2 - 1/2 - OD/DD	170	A.I	53	Neidert, John LB	'68	Louisville	3	Rayner, DaveK	'08	Michigan State
	Lusby, VaughnCB/PR Lynch, CoreyS		Arkansas Appalachian State	20 43	Nelson, Reggie S Nelson, Tom S	'10-15 '09-10	Florida Illinois State	51 52	Razzano, RickLB Reasons, GaryLB	'80-84 '92	Virginia Tech Northwestern St. (La.)
35	Lynch, JamesFB	'04	Maryland	74	Newhouse, MarshallOT	'14	Texas Christian	11	Reaves, John QB	'75-78	Florida
	<u> </u>			23 52	Newman, TerenceCE Nicholson, A.JLE		Kansas State Florida State	62 79	Redmond, Alex G Rehberg, Scott G/OT	'17-19 '00-03	UCLA Central Michigan
	NAME POS.		COLLEGE	56	Nickerson, HardyLE	'17-19	Illinois	74	Reid, Mike DT	'70-74	Penn State
26 34	Mabin, GregS/CB/KOR	'19 '97-00	Iowa Miami (Fla.)		Niehoff, Rob S Nix, Roosevelt		Cincinnati Central State (Ohio)	75 67	Reimers, Bruce	'84-91 '87	Iowa State Mankato State
77	Maddox, BobDE	'74	Frostburg State		Norseth, MikeQE		Kansas	88	Rembert, ReggieWR		West Virginia
47 96			Michigan State	89	Novak, JackTE	'75	Wisconsin	57,53	Rey, VincentLB		Duke Vissisis
80			Georgia Tennessee	2	Nugent, Mike k		Ohio State	55 70	Reynolds, LaRoyLB Rice, AndyDT	'19 '68-69	Virginia Texas Southern
9			Penn State	NO	0		0011505	46	Rice, DanRB	'87	Michigan
44 95		'07	Iowa State Michigan		NAME POS Obrovac, Mike	YRS.	COLLEGE Bowling Green	10 68	Richardson, KyleP Richey, Tom G/OT		Arkansas State Kentucky
58	Manos, SamC	'87	Marshall	00	Ochocinco, Chad (see Chad J		Downing Green	72	Ridgle, Elston DE		Nevada-Reno
44 22			Florida Utah State		Odom, AntwanDE		Alabama		Riggs, Jim TE	'87-92	Clemson
83			Cameron (Okla.)		O'Donnell, NeilQE O'Dwyer, MattG		Maryland Northwestern	66 13	Riley, BobOT Riley, KenCB		Indiana Florida A&M
52			Michigan State	92	Ogbogu, EricDE	'02	Maryland	52,64,	•		
88 98			Illinois North Carolina State	70 96	Ogbuehi, CedricOT Oglesby, AlfredDT		Texas A&M Houston	50 79	Rimington, Dave C Ringo, Christian DT		Nebraska Louisiana-Lafayette
24	Mathias, RicCB	'98-99	Wisconsin-LaCrosse	52	Ogletree, Craig LE		Auburn	55	Rivers, KeithLB		Southern California
66 57 52	Mathis, EvanG Matlock, John		Alabama Miami (Fla.)	26			Southern California	52 30	Roach, TrevorLB		Nebraska Oragan State
	Matson, PatG		Oregon	29 24	Oliver, Louis S O'Neal, DelthaCE		Florida California	98	Roberts, TerrellCB Robinson, BryanDE/DT		Oregon State Fresno State
6			Florida	26	Orlando, Bo S	'96-97	West Virginia	23	Robinson, FrankCB		Boise State
58 36	Maualuga, ReyLB Maui'a, ReaganFB		Southern California Hawaii	4 48	O'Sullivan, J.TQE Ott, TylerLS	'09 '16	California, Davis Harvard	81	Robinson, Patrick WR/PR/KOR	'93	Tennessee State
96	Maxey, CurtisNT	'88	Grambling		Owens, TerrellWR		TennChattanooga	18	Robinson, Paul RB/KOR	'68-72	Arizona
50,58 10	Maxwell, JimLB Maxwell, MarcusWR		Gardner-Webb Oregon		— P	_		66	Robinson, Trevor C Roby, CourtneyWR	'12-13 '07	Notre Dame Indiana
71	Mayes, RufusOT	'70-78	Ohio State	NO.	NAME POS	YRS.	COLLEGE	79	Rogers, LamarDE		Auburn
51			Notre Dame		Palmer, CarsonQE		Southern California	74	Roland, DennisOT	'08-13	Georgia
26 39		11-14 '14	Southern California Auburn		Palmer, JordanQE Park, ErnieG		Texas-El Paso McMurry	20 81	Roman, MarkCB/S Roman, NickDE		Louisiana State Ohio State
82	McCall, EdWR	'68	Miles College	86	Parker, CarlWR	'88-89	Vanderbilt	83	Romasko, DaveTE	'87	Carroll College
5 72	McCarron, AJ QB McClendon, SkipDE	'14-17 '87-91	Alabama Arizona State	24 20	Parker, SirrCE Parrish, Lemar CB/PR/KOR		Texas A&M Lincoln	94 57	Romer, RichLB		Union (N.Y.) Colorado State
	McClure, WayneLB		Mississippi	93	Parten, TyDE		Arizona	89,84			Northeastern
40 86	McCluskey, DavidRB	'87 '74 77	Georgia		Patterson, Elton DE	'03-04	Central Florida	15,11	Ross, John, IIIWR		Washington
69			Lincoln Memphis	27 64	Paul, TitoCE Payne, Rod		Ohio State Michigan	77 3	Rourke, Jim OL Rowe, Jeff QB		Boston College Nevada
56	McDonald, RicardoLB	'92-97	Pittsburgh	20	Peacock, ElvisRE	'81	Oklahoma	92	Rucker, FrosteeDE	'06-11	Southern California
85	McGee, TimWR/KOR	786-92,794	-95 Tennessee	30 94	Peerman, CedricRE Peko, DomataDT		Virginia Michigan State	95 88	Rucker, KeithDT Russell, CliffWR/KOR	'94-95	Ohio Wesleyan Utah
82	McGee, TonyTE	'93-01	Michigan	9	Pelfrey, Doug K	'93-99	Kentucky	20,38	Russell, KeiVaraeCB		Notre Dame
96 59			Colorado Notre Dame		Perine, SamajeRE		Oklahoma	82	Russell, Wade TE		Taylor
66			Pittsburgh	76 64	Perkins, KentOT Perreault, PeteG	'17 '68	Texas Boston University	51	Ruud, TomLB		Nebraska
87	McInally, PatP/WR	'76-85	Harvard	23,26	Perry, ChrisRB/KOR		Michigan		— S ·		
	MaMallan IZida TE	10.4						NO		VDC	COLLEGE
43	McMullen, KirkTE	'01	Pittsburgh Texas A&M	31	Perry, Jason S	'02	North Carolina State Williams			YRS.	COLLEGE Texas A&M
43 10 29	McNeal, ReggieWR McRae, TonyCB	'01 '06 '17-19	Texas A&M North Carolina A&T	31	Perry, Jason S Perry, Scott CE Perry, Tab WR/KOR	'02 '76-79 '05-07	Williams UCLA		Saddler, Rod DE Sadowski, Troy TE	'91 '94-96	Texas A&M Georgia
43 10 29 20	McMullen, Kirk TE McNeal, Reggie WR McRae, Tony CB McTyer, Torry CB	'01 '06 '17-19 '19	Texas A&M North Carolina A&T Nevada-Las Vegas	31 32 88 77	Perry, Jason S Perry, Scott CE Perry, Tab WR/KOR Peters, Frank OT	702 76-79 705-07 769	Williams UCLA Ohio	70 87 27	Saddler, Rod DE Sadowski, Troy TE Saffold, Saint WR	'91 '94-96 '68	Texas A&M Georgia San Jose State
43 10 29 20 42	McMullen, Kirk TE McNeal, Reggie WR McRae, Tony CB McTyer, Torry CB McVea, Warren WR/KOR Meehan, Greg WR	'01 '06 '17-19 '19 '68 '87	Texas A&M North Carolina A&T Nevada-Las Vegas Houston Bowling Green	31 32 88 77 50	Perry, Jason S Perry, Scott CE Perry, Tab WR/KOR	'02 '76-79 '05-07 '69 '99	Williams UCLA	70 87 27	Saddler, Rod DE Sadowski, Troy TE	'91 '94-96 '68 '80-82	Texas A&M Georgia
43 10 29 20 42 85 58	McMullen, Kirk TE McNeal, Reggie WR McRae, Tony CB McTyer, Torry CB McVea, Warren WR/KOR Meehan, Greg WR Megna, Marc LB	'01 '06 '17-19 '19 '68 '87 '00	Texas A&M North Carolina A&T Nevada-Las Vegas Houston Bowling Green Richmond	31 32 88 77 50 53,87 4	Perry, Jason S Perry, Scott CE Perry, Tab WR/KOR Peters, Frank OT Peterson, Ben LB/LS Peterson, Bill LE Pettrey, Aaron K	702 76-79 705-07 769 799 768-72	Williams UCLA Ohio Pittsburg State San Jose State Ohio State	70 87 27 72 48 89	Saddler, Rod DE Sadowski, Troy TE Saffold, Saint WR St. Clair, Mike DE St. Louis, Brad LS/TE Sample, Drew TE	'91 '94-96 '68 '80-82 '00-09	Texas A&M Georgia San Jose State Grambling Southwest Missouri St. Washington
43 10 29 20 42 85 58 62	McMullen, Kirk TE McNeal, Reggie WR McRae, Tony CB McTyer, Torry CB McVea, Warren WR/KOR Meehan, Greg WR Megna, Marc LB	'01 '06 '17-19 '19 '68 '87 '00	Texas A&M North Carolina A&T Nevada-Las Vegas Houston Bowling Green Richmond Minnesota Baylor	31 32 88 77 50 53,87 4	Perry, Jason S Perry, Scott CE Perry, Tab WR/KOR Peters, Frank OT Peterson, Ben LB/LS Peterson, Bill LE Pettrey, Aaron K Philcox, Todd QE	702 76-79 705-07 769 799 768-72 710	Williams UCLA Ohio Pittsburg State San Jose State Ohio State Syracuse	70 87 27 72 48 89 31	Saddler, Rod DE Sadowski, Troy TE Saffold, Saint WR St. Clair, Mike DE St. Louis, Brad LS/TE Sample, Drew TE Sands, Robert S	'91 '94-96 '68 '80-82 '00-09 '19 '11-12	Texas A&M Georgia San Jose State Grambling Southwest Missouri St. Washington West Virginia
43 10 29 20 42 85 58 62 59	McMullen, Kirk TE McNeal, Reggie WR McRae, Tony CB McTyer, Torry CB McVea, Warren WR/KOR Meehan, Greg WR Megna, Marc LB Melander, Jon G Melontree, Andrew LB Mesko, Zoltan P	'01 '06 '17-19 '19 '68 '87 '00 '92 '80 '13	Texas Ā&M North Carolina A&T Nevada-Las Vegas Houston Bowling Green Richmond Minnesota Baylor Michigan	31 32 88 77 50 53,87 4 10 23,24	Perry, Jason S Perry, Scott CE Perry, Tab WR/KOR Peters, Frank OT Peterson, Ben LB/LS Peterson, Bill LE Pettrey, Aaron K Phillips, Todd QE Phillips, Darius CE Phillips, Jess RB/DE	702 76-79 705-07 769 799 768-72 710 710 710 710 710 710 710 710 710 710	Williams UCLA Ohio Pittsburg State San Jose State Ohio State Syracuse Western Michigan Michigan State	70 87 27 72 48 89 31 65 12	Saddler, Rod DE Sadowski, Troy TE Saffold, Saint WR St. Clair, Mike DE St. Louis, Brad LS/TE Sample, Drew TE Sands, Robert S Santucci, Dan C Sanu, Mohamed WR	'91 '94-96 '68 '80-82 '00-09 '19 '11-12 '07-09 '12-15	Texas A&M Georgia San Jose State Grambling Southwest Missouri St. Washington West Virginia Notre Dame Rutgers
43 10 29 20 42 85 58 62 59 3	McMullen, Kirk TE McNeal, Reggie WR McRae, Tony CB McTyer, Torry CB McVea, Warren WR/KOR Meehan, Greg WR Megna, Marc LB Melander, Jon G Melontree, Andrew LB Mesko, Zoltan P Middendorf, Dave G	'01 '06 '17-19 '19 '68 '87 '00 '92 '80 '13 '68-69	Texas Á&M North Carolina A&T Nevada-Las Vegas Houston Bowling Green Richmond Minnesota Baylor Michigan Washington State	31 32 88 77 50 53,87 4 10 23,24 30 59	Perry, Jason S Perry, Scott CE Perry, Tab WR/KOR Peters, Frank OT Peterson, Ben LB/LS Peterson, Bill LE Pettrey, Aaron K Phillips, Todd QE Phillips, Darius CE Phillips, Jess RB/DE Phillips, Ray LE	'02 '76-79 '05-07 '69 '68-72 '10 '10 '10 '18-19 '68-72 '77-78	Williams UCLA Ohio Pittsburg State San Jose State Ohio State Syracuse Western Michigan Michigan State Nebraska	70 87 27 72 48 89 31 65 12	Saddler, Rod DE Sadowski, Troy TE Saffold, Saint WR St. Clair, Mike DE St. Louis, Brad LS/TE Sample, Drew TE Sands, Robert S Santucci, Dan C Sanu, Mohamed WR Sanzenbacher, Dane WR	'91 '94-96 '68 '80-82 '00-09 '19 '11-12 '07-09 '12-15 '13-14	Texas A&M Georgia San Jose State Grambling Southwest Missouri St. Washington West Virginia Notre Dame Rutgers Ohio State
43 10 29 20 42 85 58 62 59 3 68 45	McMullen, Kirk TE McNeal, Reggie WR McRae, Tony CB McYea, Torry CB McVea, Warren WR/KOR Meenan, Greg WR Megna, Marc LB Melander, Jon G Melontree, Andrew LB Mesko, Zoltan P Midedendorf, Dave G Miles, Jeromy S Miles, Ostell RB	'01 '06 '17-19 '19 '68 '87 '00 '92 '80 '13 '68-69 '10-13 '92-93	Texas Ā&M North Carolina A&T Nevada-Las Vegas Houston Bowling Green Richmond Minnesota Baylor Michigan Washington State Massachusetts Houston	31 32 88 77 50 53,87 4 10 23,24 30 59 81,80	Perry, Jason S. Perry, Scott. C.E Perry, Tab WR/KOR Peters, Frank OT Peterson, Ben LB/LS Peterson, Bill LE Pettrey, Aaron k Phillox, Todd QE Phillips, Darius C.E Phillips, Pass RB/DE Phillips, Ray LE Pickens, Carl WR/PR Pickenig, Clay WF	102 176-79 105-07 169 169 168-72 170 168-72 168-72 168-72 168-72 177-78 192-99 184-85	Williams UCLA Ohio Pittsburg State San Jose State Ohio State Syracuse Western Michigan Michigan State Nebraska Tennessee Maine	70 87 27 72 48 89 31 65 12 11 77	Saddler, Rod DE Sadowski, Troy TE Saffold, Saint WR St. Clair, Mike DE St. Louis, Brad LS/TE Sample, Drew TE Sands, Robert S Santucci, Dan C Sanu, Mohamed WR Sanzenbacher, Dane WR Sargenbacher, Dane WR Sargent, Kevin OT/G Savage, Tom QB	'91 '94-96 '68 '80-82 '00-09 '19 '11-12 '07-09 '12-15 '13-14 '92-98 '18	Texas A&M Georgia San Jose State Grambling Southwest Missouri St. Washington West Virginia Notre Dame Rutgers Ohio State Eastern Washington Pittsburgh
43 10 29 20 42 85 58 62 59 3 68 45 36 58	McMullen, Kirk TE McNeal, Reggie WR McRae, Tony CB McTyer, Torry CB McVea, Warren WR/KOR Meehan, Greg WR Megna, Marc LB Melander, Jon G Melontree, Andrew LB Mesko, Zoltan P Middendorf, Dave G Miles, Jeromy S Milles, Ostell RB Miller, Caleb LB	'01 '06 '17-19 '19 '68 '87 '00 '92 '80 '13 '68-69 '10-13 '92-93 '04-07	Texas Á&M North Carolina A&T Nevada-Las Vegas Houston Bowling Green Richmond Minnesota Baylor Michigan Washington State Massachusetts Houston Arkansas	31 32 88 77 50 53,87 4 10 23,24 30 59 81,80 42 58,97	Perry, Jason S. Perry, Scott. C.E Perry, Tab WR/KOR Peters, Frank OT Peterson, Ben LB/LS Peterson, Bill LE Pettrey, Aaron K Philips, Darius CE Phillips, Dess. RB/DE Phillips, Ray LE Pickens, Carl WR/PR Pickering, Clay WR Pillman, Brian LE	'02 '76-79 '05-07 '69 '69 '68-72 '10 '18-19 '68-72 '77-78 '77-78 '92-99 '84-85	Williams UCLA Ohio Pittsburg State San Jose State Ohio State Syracuse Western Michigan Michigan State Nebraska Tennessee Maiami (Ohio)	70 87 27 72 48 89 31 65 12 11 77 5	Saddler, Rod DE Sadowski, Troy TE Saffold, Saint WR St. Clair, Mike DE St. Louis, Brad LS/TE Sample, Drew TE Sands, Robert S Santucci, Dan C Sanu, Mohamed WR Sanzenbacher, Dane WR Sargent, Kevin OT/G Savage, Tom QB Savage, Tony DE	'91 '94-96 '68 '80-82 '00-09 '19 '11-12 '07-09 '12-15 '13-14 '92-98 '18 '92	Texas A&M Georgia San Jose State Grambling Southwest Missouri St. Washington West Virginia Notre Dame Rutgers Ohio State Eastern Washington Pittsburgh Washington State
43 10 29 20 42 85 58 62 59 3 68 45	McMullen, Kirk TE McNeal, Reggie WR McRae, Tony CB McYea, Torry CB McVea, Warren WR/KOR Meehann, Greg WR Megna, Marc LB Melander, Jon G Melontree, Andrew LB Mesko, Zoltan P Midedendorf, Dave G Miles, Jeromy S Miller, Ostell RB Miller, Caleb LB Miller, John G Milne, Brian FB	'01 '06 '17-19 '19 '68 '87 '00 '92 '80 '13 '68-69 '10-13 '92-93 '04-07 '19 '96-99	Texas Ā&M North Carolina A&T Nevada-Las Vegas Houston Bowling Green Richmond Minnesota Baylor Michigan Washington State Massachusetts Houston	31 32 88 77 50 53,87 4 10 23,24 30 59 81,80	Perry, Jason S Perry, Scott. CE Perry, Tab. WR/KOR Peters, Frank. OT Peterson, Ben LB/LS Peterson, Bill LE Pettrey, Aaron k Phillips, Darius CE Phillips, Jess. RB/DE Phillips, Ray LE Pickens, Carl WR/PR Pickering, Clay WF Pillman, Brian LE Pleasant, Marquis WF	'02 '76-79 '05-07 '69 '68-72 '10 '90 '18-19 '68-72 '17-78 '92-99 '84-85 '84 '87	Williams UCLA Ohio Pittsburg State San Jose State Ohio State Syracuse Western Michigan Michigan State Nebraska Tennessee Maine Miami (Ohio) Southern Methodist	70 87 27 72 48 89 31 65 12 11 77	Saddler, Rod DE Sadowski, Troy TE Saffold, Saint WR St. Clair, Mike DE St. Louis, Brad LS/TE Sample, Drew TE Sands, Robert S Santucci, Dan C Sanu, Mohamed WR Sanzenbacher, Dane WR Sargent, Kevin OT/G Savage, Tom QB Savage, Tony DE Sawyer, Corey. CB/PR	'91 '94-96 '68 '80-82 '00-09 '19 '11-12 '07-09 '12-15 '13-14 '92-98 '18 '92 '94-98	Texas A&M Georgia San Jose State Grambling Southwest Missouri St. Washington West Virginia Notre Dame Rutgers Ohio State Eastern Washington Pittsburgh Washington State Florida State
43 10 29 20 42 42 59 58 62 59 3 36 85 45 36 45 58	McMullen, Kirk TE McNeal, ReggieWR McRae, TonyCB McTyer, TorryCB McTyer, TorryCB McVea, WarrenWR/KOR Meehan, GregWR Megna, MarcLB Melander, JonG Melontree, AndrewLB Melander, JonG Miles, OstellP Miller, JeromyS Miller, CalebLB Miller, John	'01 '06 '17-19 '19 '68 '87 '00 '92 '80 '13 '68-69 '10-13 '92-93 '04-07 '19 '96-99	Texas Á&M North Carolina A&T Nevada-Las Vegas Houston Bowling Green Richmond Minnesota Baylor Michigan Washington State Massachusetts Houston Arkansas Louisville Penn State Louisiana State	31 32 88 77 50 53,87 4 10 23,24 59 81,80 42 58,97 81	Perry, Jason S. Perry, Scott. CE Perry, Tab WR/KOR Peters, Frank OT Peterson, Ben LB/LS Peterson, Bill LE Pettrey, Aaron K Phillips, Darius CE Phillips, Darius CE Phillips, Less RB/DE Phillips, Ray LE Pickens, Carl WR/PR Pickering, Clay WR Pillman, Brian LE Pleasant, Marquis WR Poe, Bill G Pollack, David LE	'02-79-79-79-79-79-79-79-79-79-79-79-79-79-	Williams UCLA Ohio Pittsburg State San Jose State Ohio State Syracuse Western Michigan Michigan State Nebraska Tennessee Maine Miami (Ohio) Southern Methodist Morehead State Georgia	70 87 27 72 48 89 31 65 12 11 77 5 98 23 22	Saddler, Rod DE Sadowski, Troy TE Saffold, Saint WR St. Clair, Mike DE St. Louis, Brad LS/TE Sample, Drew TE Sands, Robert S Santucci, Dan C Sanu, Mohamed WR Sargent, Kevin OT/G Savage, Tom QB Savage, Ton DE Sawyer, Corey CB/PR Sawyer, Ken SS Schaffer, J.K LB	'91 '94-96 '68 '80-82 '00-09 '19 '11-12 '07-09 '12-15 '13-14 '92-98 '18 '92 '94-98 '74 '13-14	Texas A&M Georgia San Jose State Grambling Southwest Missouri St. Washington West Virginia Notre Dame Rutgers Ohio State Eastern Washington Pittsburgh Washington State Florida State Syracuse Cincinnati
43 10 29 20 42 42 85 58 62 59 3 68 45 36 58 67 44 44	McMullen, Kirk TE McNeal, Reggie WR McRae, Tony CB McYea, Torry CB McVea, Warren WR/KOR Meehann, Greg WR Megna, Marc LB Melander, Jon G Melontree, Andrew LB Mesko, Zoltan P Midedendorf, Dave G Miles, Jeromy S Miller, Ostell RB Miller, Caleb LB Miller, John G Milne, Brian FB	'01 '06 '17-19 '19 '68 '87 '00 '92 '80 '13 '68-69 '10-13 '92-93 '04-07 '19 '96-99 '17 '04-06	Texas Å&M North Carolina A&T Nevada-Las Vegas Houston Bowling Green Richmond Minnesota Baylor Michigan Washington State Massachusetts Houston Arkansas Louisville Penn State	31 32 88 77 50 53,87 4 10 23,24 30 59 81,80 42 58,97 81	Perry, Jason S Perry, Scott. CE Perry, Tab. WR/KOR Peters, Frank. OT Peterson, Ben. LB/LS Peterson, Bill LE Pettrey, Aaron k Phillox, Todd. QE Phillips, Darius. CE Phillips, Ray. LE Pickens, Carl WR/PR Pickening, Clay. WR Pilman, Brian LE Peasant, Marquis WR Poe, Bill G Pollack, David. LG Pollack, David. LG	102 102 105 107 105 107 105 107 105 107 105 107 105 107 105 107 105 107 105 107 105 105 105 105 105 105 105 105 105 105	Williams UCLA Ohio Pittsburg State San Jose State Ohio State Syracuse Western Michigan Michigan State Nebraska Tennessee Maine Miami (Ohio) Southern Methodist Morehead State Georgia Arizona State	70 87 27 72 48 89 31 65 12 11 77 5 98 23	Saddler, Rod DE Sadowski, Troy TE Saffold, Saint WR St. Clair, Mike DE St. Louis, Brad LS/TE Sample, Drew TE Sands, Robert S Santucci, Dan C Sanu, Mohamed WR Sanzenbacher, Dane WR Sargent, Kevin OT/G Savage, Tony QB Sawyer, Corey CB/PR Sawyer, Ken S Schaffer, J.K. LB Schlegel, Anthony LB	'91 '94-96 '68 '80-82 '00-09 '19 '11-12 '07-09 '12-15 '13-14 '92-98 '18 '92-98 '14 '13-14 '07	Texas A&M Georgia San Jose State Grambling Southwest Missouri St. Washington West Virginia Notre Dame Rutgers Ohio State Eastern Washington Pittsburgh Washington State Florida State Syracuse Cincinnati Ohio State
43 10 29 42 85 58 62 59 3 68 45 36 45 44 51 42 72 72	McMullen, Kirk TE McNeal, ReggieWR McRae, TonyCB McTyer, TorryCB McTyer, TorryCB McVea, WarrenWRKOR Meehan, GregWR Megna, MarcLB Melander, JonG Melontree, AndrewLB Melander, JonG Miles, ColtanP Middendorf, DaveG Miles, JeromyS Miller, CalebLB Miller, JohnG Miller, JohnG Milne, BrianFB Minter, KevinLB Mitchell, AnthonyS Mitchell, MackDE Mitchell, ScottQB	'01 '06 '17-19 '19 '68 '87 '00 '92 '80 '13 '68-69 '10-13 '92-93 '04-07 '19 '10-4-06 '79 '00-01 '00-01	Texas Á&M North Carolina A&T Nevada-Las Vegas Houston Bowling Green Richmond Minnesota Baylor Michigan Washington State Massachusetts Houston Arkansas Louisville Penn State Louisiana State Tuskegee Houston Utah	31 32 88 77 50 53,87 4 10 23,24 30 59 81,80 42 58,97 81 61 99 67 76 63 35	Perry, Jason S. Perry, Scott. C.E Perry, Tab WR/KOR Peters, Frank OT Peterson, Ben LB/LS Peterson, Bill LE Pettrey, Aaron K Phillips, Darius C.E Phillips, Darius C.E Phillips, Ray LE Pickens, Carl WR/PR Pickering, Clay WR Pillman, Brian LE Pleasant, Marquis WF Poe, Bill C. Pollack, David LE Pollard, Mike G. Pollard, Trent G.OT Poole, Nathan RE	'02-07-08-08-08-08-08-08-08-08-08-08-08-08-08-	Williams UCLA Ohio Pittsburg State San Jose State Ohio State Oyracuse Western Michigan Michigan State Nebraska Tennessee Maine Miami (Ohio) Southern Methodist Morehead State Georgia Arizona State Eastern Washington Louisville	70 87 27 72 48 89 31 65 12 11 77 5 98 23 22 50 56	Saddler, Rod DE Sadowski, Troy TE Saffold, Saint WR St. Clair, Mike DE St. Louis, Brad LS/TE Sample, Drew TE Sands, Robert S Santucci, Dan C Sanu, Mohamed WR Sargent, Kevin OT/G Savage, Tom QB Savage, Ton DE Sawyer, Corey CB/PR Sawyer, Ken SS Schaffer, J.K LB	'91 '94-96 '68 '80-82 '00-09 '19 '11-12 '07-09 '12-15 '13-14 '92-98 '18 '92 '94-98 '74 '13-14 '107 '02-05	Texas A&M Georgia San Jose State Grambling Southwest Missouri St. Washington West Virginia Notre Dame Rutgers Ohio State Eastern Washington Pittsburgh Washington State Florida State Syracuse Cincinnati Ohio State Texas Christian -89
43 10 29 29 42 85 58 62 59 3 68 45 58 67 44 45 1 42 72 19 99	McMullen, Kirk TE McNeal, Reggie WR McRae, Tony CB McTyer, Torry CB McTyer, Torry CB McVea, Warren WR/KOR Meehan, Greg WR Megna, Marc LB Melander, Jon G Melontree, Andrew LB Mesko, Zoltan P Middendorf, Dave G Miles, Jeromy S Miles, Ostell RB Miller, Caleb LB Miller, Caleb LB Miller, LB Minter, Kevin LB Mitchell, Anthony S Mitchell, Mack DE Mitchell, Scott QB Mitz, Alonzo DE	'01 '06 '06 '17-19 '19 '68 '87 '00 '92 '80 '10-13 '68-69 '10-13 '92-93 '04-07 '19 '96-99 '17 '04-06 '79 '00-01 '91-92 '91-92	Texas Å&M North Carolina A&T Nevada-Las Vegas Houston Bowling Green Richmond Minnesota Baylor Michigan Washington State Massachusetts Houston Arkansas Louisville Penn State Louisiana State Tuskegee Houston Utah Florida	31 32 88 77 50 53,87 4 10 23,24 30 59 81,80 42 58,97 81 61 61 99 67 76 35 35	Perry, Jason S. Perry, Scott. C.E Perry, Tab WR/KOR Peters, Frank OT Peterson, Ben LB/LS Peterson, Bill LE Pettrey, Aaron K Philips, Darius CE Phillips, Darius CE Phillips, Darius CE Phillips, Less RB/DE Phillips, Ray LE Pickens, Carl WR/PR Pickering, Clay WR Pillman, Brian LE Peasant, Marquis WR Poe, Bill G Pollack, David LE Pollak, Mike G Pollard, Trent G/OT Poole, Nathan RE Pope, Daniel R	102 '76-79 '76-79 '05-07 '69 '99 '99 '68-72 '10 '99 '18-19 '68-72 '77-78 '92-99 '84-85 '84 '87 '87 '87 '87 '94-96 '93-80 '00 '19-80 '00 '19-80 '00 '19-80 '10-19-80 '1	Williams UCLA Ohio Pittsburg State San Jose State Ohio State Syracuse Western Michigan Michigan State Nebraska Tennessee Maine Miami (Ohio) Southern Methodist Morehead State Georgia Arizona State Eastern Washington Louisville Alabama	70 87 27 72 48 89 31 65 12 11 77 5 98 23 22 50 56 89 15	Saddler, Rod DE Sadowski, Troy TE Saffold, Saint WR St. Clair, Mike DE St. Louis, Brad. LS/TE Sample, Drew. TE Sands, Robert S Santucci, Dan C Sanu, Mohamed WR Sanzenbacher, Dane WR Sargent, Kevin OT/G Savage, Tom QB Sawage, Tom DE Sawyer, Corey. CB/PR Sawyer, Ken S Schaffer, J.K. LB Schlegel, Anthony LB Schopel, Matt TE Schonert, Turk. QB	'91 '94-96 '68 '80-82 '00-09 '19 '11-12 '07-09 '12-15 '13-14 '92-98 '18 '92 '94-98 '74 '13-14 '07 '02-05 '80-85,'87	Texas A&M Georgia San Jose State Grambling Southwest Missouri St. Washington West Virginia Notre Dame Rutgers Ohio State Eastern Washington Pittsburgh Washington State Florida State Syracuse Cincinnati Ohio State Texas Christian -89 Stanford
43 10 29 42 85 58 62 59 3 66 45 36 45 44 51 42 19 99 99 28 85	McMullen, Kirk TE McNeal, Reggie WR McRae, Tony CB McYea, Torry CB McVea, Warren WR/KOR Meehan, Greg WR Megna, Marc LB Melander, Jon G Melontree, Andrew LB Mesko, Zoltan P Midedendorf, Dave G Miles, Jeromy S Miles, Ostell RB Miller, Caleb LB Miller, John G Milne, Brian FB Minter, Kevin LB Mitchell, Anthony S Mitchell, Mack DE Mitchell, Scott QB Mitz, Alonzo DE Mixon, Joe RB Moch, Dontay LB	'01 '06 '17-19 '19 '68 '87 '00 '92 '80 '13 '68-69 '10-13 '92-93 '04-07 '19 '96-99 '17 '04-06 '79 '00-01 '91-92 '17-19 '11-12	Texas Á&M North Carolina A&T Nevada-Las Vegas Houston Bowling Green Richmond Minnesota Baylor Michigan Washington State Massachusetts Houston Arkansas Louisville Penn State Louisiana State Tuskegee Houston Utah Florida Oklahoma Nevada	31 32 88 77 50 53,87 4 4 10 23,24 30 81,80 42 58,97 81,80 67 76 35 13 24 56	Perry, Jason S. Perry, Scott. C.E Perry, Tab WR/KOR Peters, Frank OT Peterson, Ben LB/LS Peterson, Bill LE Pettrey, Aaron K Phillips, Darius C.E Phillips, Darius C.E Phillips, Darius LE Pickens, Carl WR/PR Pickens, Carl WR/PR Pickening, Clay WR Pillman, Brian LE Pleasant, Marquis WR Poe, Bill G Pollack, David LE Pollack, Mike G Pollack, Trent G/OT Poole, Nathan RE Pope, Daniel P Pope, Geoffrey C.E Porter, Sean LE	'02-76-79 '05-07 '69 '99 '99 '99 '68-72 '10 '90 '18-19 '68-72 '77-78 '92-99 '92-99 '84-85 '84 '87 '05-07 '13-14 '94-96 '79-80 '00 '08-09 '13-15	Williams UCLA Ohio Pittsburg State San Jose State Ohio State Syracuse Western Michigan Michigan State Nebraska Tennessee Maine Miami (Ohio) Southern Methodist Morehead State Georgia Arizona State Lastem Washington Louisville Alabama Howard Texas A&M	70 87 27 72 48 89 31 65 12 11 77 5 98 23 22 50 56 89 15	Saddler, Rod. DE Sadowski, Troy. TE Saffold, Saint. WR St. Clair, Mike. DE St. Louis, Brad. LS/TE Sample, Drew. TE Sample, Drew. TE Sands, Robert. S Santucci, Dan. C Sanu, Mohamed. WR Sanzenbacher, Dane. WR Sargent, Kevin. OT/G Savage, Tom. QB Savage, Tom. QB Savage, Tom. DE Sawyer, Corey. CB/PR Sawyer, Ken. SS Schaffer, J.K. LB Schlegel, Anthony. LB Schoel, Matt. TE Schonert, Turk. QB Schreck, Mason. TE Schroeder, Jay. QB	91 94-96 68 80-82 00-09 11-12 07-09 11-12 13-14 92-98 18 92 94-98 74-9 13-14 107 02-05 80-85, 87	Texas A&M Georgia San Jose State Grambling Southwest Missouri St. Washington West Virginia Notre Dame Rutgers Ohio State Eastern Washington Pittsburgh Washington State Florida State Syracuse Cincinnati Ohio State Texas Christian -89 Stanford Buffalo UCLA
43 10 29 42 85 85 62 59 36 45 36 45 45 42 72 19 99 28 28 29 29 29 29 29 29 29 29 29 29 29 29 29	McMullen, Kirk TE McNeal, Reggie WR McRae, Tony CB McTyer, Torry CB McVea, Warren WR/KOR Meehan, Greg WR Megna, Marc LB Melander, Jon G Melontree, Andrew LB Mesko, Zoltan P Middendorf, Dave G Miles, Jeromy S Miles, Ostell RB Miller, Caleb LB Miller, Caleb LB Miller, La Caleb LB Miller, Mohn G Mine, Brian FB Minter, Kevin LB Mitchell, Mack DE Mitchell, Mack DE Mitchell, Scott QB Mitz, Alonzo DE Mixon, Joe RB Moch, Dontay LB Monds, Mario DT	'01 '06 '17-19 '19 '68 '87 '00 '92 '80 '13 '68-69 '10-13 '92-93 '04-07 '19 '96-99 '17 '04-06 '79 '00-01 '91-92 '17-19 '11-12	Texas Å&M North Carolina A&T Nevada-Las Vegas Houston Bowling Green Richmond Minnesota Baylor Michigan Washington State Massachusetts Houston Arkansas Louisville Penn State Louisiana State Tuskegee Houston Utah Florida Oklahoma	31 32 88 77 50 53,87 4 10 23,24 30 59 81,80 42 58,97 81 61 76 76 75 35 13 24 56 72,91	Perry, Jason S. Perry, Scott. CE Perry, Tab WR/KOR Peters, Frank OT Peterson, Ben LB/LS Peterson, Bill LE Pettrey, Aaron K Philips, Darius CE Phillips, Darius CE Phillips, Darius CE Phillips, Ray LE Pickens, Carl WR/PR Pickering, Clay WR Pillman, Brian LE Peasant, Marquis WR Poe, Bill CG Pollack, David LE Pollack, David LE Pollack, Mike G Pollard, Trent G/OT Poole, Nathan RE Pope, Daniel F Pope, Geoffrey CE Porter, Sean LE Powell, Carl DE	'02 '76-79 '05-07 '69 '99 '99 '68-72 '10 '90 '18-19 '68-72 '77-78 '92-99 '84-85 '84 '87 '87-80 '05-07 '13-14 '94-96 '06-08 '08-09 '08-09 '13-15 '03-05 '13-15 '03-05	Williams UCLA Ohio Pittsburg State San Jose State Ohio State Ohio State Syracuse Western Michigan Michigan State Nebraska Tennessee Maine Miami (Ohio) Southern Methodist Morehead State Georgia Arizona State Eastem Washington Louisville Alabama Howard Texas A&M Louisville	70 87 27 72 48 89 31 11 77 5 98 23 22 50 56 89 91 5	Saddler, Rod DE Sadowski, Troy TE Saffold, Saint WR St. Clair, Mike DE St. Louis, Brad LS/TE Sample, Drew TE Sample, Drew TE Sands, Robert S Santucci, Dan C Sanu, Mohamed WR Sanzenbacher, Dane WR Sargent, Kevin OT/G Savage, Tom QB Sawage, Tom DE Sawyer, Corey CB/PR Sawyer, Ken S Schaffer, J.K. LB Schlegel, Anthony LB Schobel, Matt TE Schonert, Turk QB Schreck, Mason TE Schroeder, Jay QB Schut, Jeff LB	91 94-96 68 80-82 100-09 111-12 107-09 112-15 13-14 192-98 18 92 94-98 74 107 102-05 80-85,87 17-19 93 81-85	Texas A&M Georgia San Jose State Grambling Southwest Missouri St. Washington West Virginia Notre Dame Rutgers Ohio State Eastern Washington Pittsburgh Washington State Florida State Syracuse Cincinnati Ohio State Texas Christian -89 Stanford Buffalo UCLA Minnesota
43 10 29 20 42 855 58 62 59 3 68 45 58 67 42 72 72 72 19 99 28 85 52 29 29 20 20 20 20 20 20 20 20 20 20 20 20 20	McMullen, Kirk TE McNeal, Reggie WR McRae, Tony CB McYea, Torry CB McVea, Warren WR/KOR Meenan, Greg WR Megna, Marc LB Melander, Jon G Melontree, Andrew LB Mesko, Zoltan P Middendorf, Dave G Miles, Jeromy S Miles, Ostell RB Miller, Caleb LB Miller, John G Milne, Brian FB Minter, Kevin LB Mitchell, Anthony S Mitchell, Mack DE Mitchell, Scott QB Mitz, Alonzo DE Mixon, Joe RB Moch, Dontay LB Monds, Mario DT Montgomery, Cleotha RB/KOR/PR	'01 '06 '17-19 '19 '68 '87 '00 '92 '80 '13 '68-69 '10-13 '92-93 '04-07 '19 '96-99 '17 '04-06 '79 '00-01 '91-92 '17-19 '11-12 '01-02 '80	Texas Á&M North Carolina A&T Nevada-Las Vegas Houston Bowling Green Richmond Minnesota Baylor Michigan Washington State Massachusetts Houston Arkansas Louisville Penn State Louisiana State Tuskegee Houston Utah Florida Oklahoma Nevada Cincinnati Abilene Christian	31 32 88 77 50 53,87 4 10 23,24 30 59 81,80 61 99 67 76 35 13 24 56 72,91	Perry, Jason S. Perry, Scott. C.E Perry, Tab WR/KOR Peters, Frank OT Peterson, Ben LB/LS Peterson, Bill LE Pettrey, Aaron K Phillips, Darius C.E Phillips, Darius C.E Phillips, Darius LE Pickens, Carl WR/PR Pickens, Carl WR/PR Pickening, Clay WR Pillman, Brian LE Pleasant, Marquis WR Poe, Bill G Pollack, David LE Pollack, Mike G Pollack, Trent G/OT Poole, Nathan RE Pope, Daniel P Pope, Geoffrey C.E Porter, Sean LE	702-703-703-703-703-703-703-703-703-703-703	Williams UCLA Ohio Pittsburg State San Jose State Ohio State Syracuse Western Michigan Michigan State Nebraska Tennessee Maine Miami (Ohio) Southern Methodist Morehead State Georgia Arizona State Lastem Washington Louisville Alabama Howard Texas A&M	70 87 27 72 48 89 31 65 12 11 77 5 98 23 22 50 56 89 15	Saddler, Rod. DE Sadowski, Troy. TE Saffold, Saint. WR St. Clair, Mike. DE St. Louis, Brad. LS/TE Sample, Drew. TE Sample, Drew. TE Sands, Robert. S Santucci, Dan. C Sanu, Mohamed. WR Sanzenbacher, Dane. WR Sargent, Kevin. OT/G Savage, Tom. QB Savage, Tom. QB Savage, Tom. DE Sawyer, Corey. CB/PR Sawyer, Ken. SS Schaffer, J.K. LB Schlegel, Anthony. LB Schoel, Matt. TE Schonert, Turk. QB Schreck, Mason. TE Schroeder, Jay. QB	91 94-96 68 80-82 00-09 19 111-12 07-09 12-15 13-14 192-98 18 92 94-98 74 13-14 107 02-05 80-85, 87 17-19 93 81-85 87	Texas A&M Georgia San Jose State Grambling Southwest Missouri St. Washington West Virginia Notre Dame Rutgers Ohio State Eastern Washington Pittsburgh Washington State Florida State Syracuse Cincinnati Ohio State Texas Christian -89 Stanford Buffalo UCLA
43 10 29 20 42 85 85 85 86 45 36 86 45 36 67 44 44 42 72 72 19 99 28 52 28 53 28 54 56 56 56 56 56 56 56 56 56 56 56 56 56	McMullen, Kirk TE McNeal, Reggie WR McRae, Tony CB McTyer, Torry CB McVea, Warren WR/KOR Meehan, Greg WR Megna, Marc LB Melander, Jon G Melontree, Andrew LB Mesko, Zoltan P Middendorf, Dave G Miles, Jeromy S Miles, Ostell RB Miller, Caleb LB Miller, Caleb LB Miller, Laber LB Mitchell, Mack CB Mitchell, Mack DE Mitchell, Anthony S Mitchell, Scott QB Mitz, Alonzo DE Mixon, Joe RB Moch, Dontay LB Monds, Mario DT Montgomery, Cleotha MelNorly Max G/OT Montoya, Max G/OT	'01 '06 '17-19 '19 '68 '87 '00 '19-2 '80 '10-13 '92-93 '04-07 '19 '96-99 '17 '04-06 '79 '10-12 '80 '79-89 '10-12 '80 '79-89	Texas Å&M North Carolina A&T Nevada-Las Vegas Houston Bowling Green Richmond Minnesota Baylor Michigan Washington State Massachusetts Houston Arkansas Louisville Penn State Louisiana State Tuskegee Houston Utah Florida Oklahoma Nevada Cincinnati Abilene Christian UCLA	31 32 88 77 50 53,87 4 10 23,24 30 59 81,80 42 58,97 81 61 76 67 76 67 76 67 76 67 77 67 76 67 77 7	Perry, Jason S. Perry, Scott. C.E. Perry, Scott. C.E. Perry, Tab. WR/KOR Peters, Frank. O.T. Peterson, Ben. L.B/L.S. Peterson, Bill. L.E. Pettrey, Aaron. k. Phillox, Todd. Q. E. Phillips, Darius. C.E. Phillips, Darius. C.E. Phillips, Ray. L.E. Pickens, Carl. WR/PR Pickens, Carl. WR/PR Pickering, Clay. WR. Pilman, Brian. L.E. Peterson, C. Pillips, Ray. L. Pilman, Brian. L.E. Pollack, David. L. G. Pollack, David. L.	102 102 105-07 105-07 109 108-72 10 109 108-72 10 109 108-72 177-78 109-79-80 109-79-	Williams UCLA Ohio Pittsburg State San Jose State Ohio State Syracuse Western Michigan Michigan State Nebraska Tennessee Maine Miami (Ohio) Southern Methodist Morehead State Georgia Arizona State Eastern Washington Louisville Alabama Howard Texas A&M Louisville Florida State North Carolina State Wisconsin	70 87 27 72 48 89 31 65 12 11 77 5 98 23 22 56 89 15	Saddler, Rod DE Sadowski, Troy TE Saffold, Saint WR St. Clair, Mike DE St. Louis, Brad LS/TE Sample, Drew TE Sample, Drew TE Sands, Robert Sanutcci, Dan. C Sanu, Mohamed WR Sargent, Kevin OT/G Savage, Tom QB Sawage, Tom QB Sawage, Tom QB Sawage, Tom DE Sawyer, Corey CB/PR Sawyer, Ken S Schaffer, J.K. LB Schlegel, Anthony LB Schoel, Matt TE Schonert, Turk QB Schreck, Mason TE Schroeder, Jay QB Schuh, Jeff LB Schut, Serott, Bernard RB/KOR Scott, Bernard RB/KOR Scott, Bernard RB/KOR Scott, Bill CB	91 94-96 68 80-82 100-09 111-12 107-09 112-15 13-14 13-14 192-98 18 92 94-98 74 113-14 107 102-05 80-85, 87 117-19 93 81-85 87 909-13 68	Texas A&M Georgia San Jose State Grambling Southwest Missouri St. Washington West Virginia Notre Dame Rutgers Ohio State Eastern Washington Pittsburgh Washington State Florida State Florida State Syracuse Cincinnati Ohio State Texas Christian -89 Stanford Buffalo UCLA Minnesota North Dakota State Abilene Christian
43 10 29 20 42 85 85 85 62 59 3 68 45 51 42 19 99 99 99 93 32 85 52	McMullen, Kirk TE McNeal, Reggie WR McRae, Tony CB McTyer, Torry CB McVea, Warren WR/KOR Meehan, Greg WR Megna, Marc LB Melander, Jon G Melontree, Andrew LB Melander, Jon G Miles, Jeromy S Miles, Ostell RB Miller, Caleb LB Miller, Caleb LB Miller, Caleb LB Miller, LB Miller, LB Miller, LB Miller, LB Miller, LB Miller, LB Minter, Kevin LB Mitchell, Mack DE Mitchell, Scott QB Mitz, Alonzo DE Mixon, Joe RB Moch, Dontay LB Monds, Mario DT Montgomery, Cleotha RBKOR/PR Montoya, Max G/OT	'01 '06 '17-19 '19 '68 '87 '00 '92 '80 '13 '68-69 '10-13 '92-93 '04-07 '19 '96-99 '17 '00-01 '91-92 '17-19 '11-12 '01-02 '80 '80-83 '80-83	Texas Á&M North Carolina A&T Nevada-Las Vegas Houston Bowling Green Richmond Minnesota Baylor Michigan Washington State Massachusetts Houston Arkansas Louisville Penn State Louisiana State Tuskegee Houston Utah Florida Oklahoma Nevada Cincinnati Abilene Christian	31 32 88 77 50 53,87 4 10 23,24 42 58,97 81 61 99 67 76 35 13 35 14 56 72,91 95 95 95 95 95 95 95 95 95 95	Perry, Jason S. Perry, Scott. C.E Perry, Tab. WR/KOR Peters, Frank. O.T Peterson, Ben LB/LS Peterson, Bill LE Pettrey, Aaron k Phillox, Todd. Q.E Phillips, Darius. C.E Phillips, Darius. C.E Phillips, Carl W/PR Pickens, Carl WR/PR Pickens, Carl WR/PR Pickens, Carl WR/PR Pickens, Carl WR/PR Poe, Bill G. Pollack, David LE Pollack, Mike G. Pollard, Trent G/OT Poole, Nathan RE Pope, Daniel F Pope, Geoffrey C.E Porter, Sean LE Powell, Carl DE Powell, Carl DE Powell, Shawn F Pratt, Germaine LE Pressley, Chris F Price, Billy C.G	'02-07-08-08-08-08-08-08-08-08-08-08-08-08-08-	Williams UCLA Ohio Pittsburg State San Jose State Ohio State Syracuse Western Michigan Michigan State Nebraska Tennessee Maine Miami (Ohio) Southern Methodist Morehead State Georgia Arizona State Louisville Alabama Howard Texas A&M Louisville Florida State North Carolina State	70 87 27 48 89 31 165 12 11 77 5 98 82 22 50 56 89 15	Saddler, Rod DE Sadowski, Troy TE Saffold, Saint WR St. Clair, Mike DE St. Louis, Brad LS/TE Sample, Drew TE Sands, Robert S Santucci, Dan C Sanu, Mohamed WR Sargent, Kevin OT/G Savage, Tom QB Savage, Tom QB Savage, Tom QB Sawyer, Corey CB/PR Sawyer, Ken S Schaffer, J.K. LB Schlegel, Anthony LB Schoel, Matt TE Schonert, Turk QB Schreck, Mason TE Schreder, Jay QB Schut, Jeff LB Schut, Jeff LB Scott, Bernard RB/KOR SCOT, Danay WR	91 94-96 68 80-82 100-09 19 111-12 107-09 12-15 13-14 192-98 18 92 94-98 74 113-14 107 102-05 80-85, 87 171-19 93 81-85 87 94-91	Texas A&M Georgia San Jose State Grambling Southwest Missouri St. Washington West Virginia Notre Dame Rutgers Ohio State Eastern Washington Pittsburgh Washington State Florida State Syracuse Cincinnati Ohio State Texas Christian -89 Stanford Buffalo UCLA Minnesota North Dakota State Abilene Christian
43 10 29 42 85 58 62 59 3 68 45 36 67 44 42 72 72 19 99 28 65 93 28 66 60 60 60 60 60 60 60 60 60 60 60 60	McMullen, Kirk TE McNeal, Reggie WR McRae, Tony CB McVea, Torry CB McVea, Warren WR/KOR Meehan, Greg WR Megna, Marc LB Melander, Jon G Melontree, Andrew LB Mesko, Zoltan P Midedndorf, Dave G Miles, Jeromy S Miles, Jeromy S Miller, Caleb LB Miller, Caleb LB Miller, John G Miller, Brian FB Mitchell, Anthony S Mitchell, Anthony S Mitchell, Scott QB Mitchell, Scott QB Mitchell, Scott QB Moch, Dontay DB Monds, Mario DT Montgomery, Cleotha RB/KOR/PR Montoya, Max G/OT Moore, Eric OT Moore, Kelvin	'01 '06 '17-19 '19 '68 '87 '00 '92 '80 '13 '92-93 '04-06 '79 '104-06 '79 '101-02 '80 '80 '80 '80 '80 '93 '94 '998-99 '80-83 '94 '998-99 '90-99 '90-99 '90-99 '80-83 '94 '98-99 '90-99 '90-99 '90-99 '90-99 '90-99 '80-83 '94 '98-99 '90-9	Texas Å&M North Carolina A&T Nevada-Las Vegas Houston Bowling Green Richmond Minnesota Baylor Michigan Washington State Massachusetts Houston Arkansas Louisville Penn State Louisiana State Tuskegee Houston Utah Florida Oklahoma Nevada Cincinnati Abilene Christian UCLA Wooster Indiana Morgan State	31 32 88 77 50 53,87 4 10 23,24 30 59 81,80 42 58,97 81 61 76 67 76 67 76 67 76 76 76 77 76 76 77 76 76	Perry, Jason S. Perry, Scott. C.E Perry, Tab WR/KOR Peters, Frank OT Peterson, Ben LB/LS Peterson, Bill LE Pettrey, Aaron K Phillips, Darius C.E Phillips, Darius C.E Phillips, Darius C.E Phillips, Ray LE Pickens, Carl WR/PR Pickering, Clay WR Pillman, Brian LE Peasant, Marquis WF Poe, Bill C. Pollack, David LE Pollack, Mike C. Pollack, Mike C. Pollard, Trent G/OT Poole, Nathan RE Pope, Geoffrey C.E Powell, Carl DE Powell, Shawn F Pratt, Germaine LE Pressley, Chris FE Price, Billy C.G Price, Billy C.G Price, Billy C.G Price, Billy C.G Price, Billy C.G Price, Billy C.G Price, Billy C.G Price, Billy C.G Price, Billy C.G Price, Billy C.G Price, Billy C.G Price, Bislish OT	'02-07-08-09-09-09-09-09-09-09-09-09-09-09-09-09-	Williams UCLA Ohio Pittsburg State San Jose State Ohio State Syracuse Western Michigan Michigan State Nebraska Tennessee Maine Miami (Ohio) Southern Methodist Morehead State Georgia Arizona State Eastern Washington Louisville Alabama Howard Texas A&M Louisville Florida State Wisconsin Ohio State Tulane Ohio State	70 87 72 77 27 77 248 899 31 65 56 6899 15 86 69 93 36 69 96 69 70 87 87 86 69 93 36 69	Saddler, Rod. DE Sadowski, Troy. TE Saffold, Saint. WR St. Clair, Mike. DE St. Louis, Brad. LS/TE Sample, Drew. TE Sample, Drew. TE Sands, Robert. S Santucci, Dan. C Sanu, Mohamed. WR Sanzenbacher, Dane. WR Sanzenbacher, Dane. WR Sargent, Kevin. OT/G Savage, Tom. QB Sawage, Tom. QB Sawage, Tom. QB Sawyer, Corey. CB/PR Sawyer, Corey. CB/PR Sawyer, Ken. S Schaffer, JK. LB Schlegel, Anthony. LB Schoel, Matt. TE Schonert, Turk. QB Schreck, Mason. TE Schroeder, Jay. QB Schuh, Jeff. LB Schut, Jeff. LB Schut, Scott. LB Schott, Scott. LB Scott, Bernard. RB/KOR Scott, Bill. CB Scott, Darnay. WR Scott, Greg. DT Scott, Niles. DT	91 94-96 68 80-82 100-09 111-12 107-09 112-15 143-14 192-98 18 92 94-98 74 113-14 107 102-05 80-85, 87 17-19 93 181-85 87 99-13 168 94-01 104 188-19	Texas A&M Georgia San Jose State Grambling Southwest Missouri St. Washington West Virginia Notre Dame Rutgers Ohio State Eastern Washington Pittsburgh Washington State Florida State Florida State Syracuse Cincinnati Ohio State Texas Christian -89 Stanford Buffalo UCLA Minnesota North Dakota State Abilene Christian Idaho San Diego State Hampton Frostburg State
43 10 29 20 42 85 85 85 62 59 3 68 45 51 42 19 99 99 99 93 32 86 60 60 60 60 60 60 60 60 60 60 60 60 60	McMullen, Kirk TE McNeal, Reggie WR McRae, Tony CB McVea, Warren WR/KOR Meehan, Greg WR Megna, Marc LB Melander, Jon G Melontree, Andrew LB Mesko, Zoltan P Middendorf, Dave G Miles, Jeromy S Miles, Ostell RB Miller, Caleb LB Miller, Caleb LB Miller, Caleb LB Miller, Caleb LB Miller, Caleb LB Miller, Caleb LB Miller, Holm G Milles, Dott LB Michell, Mack DE Mitchell, Anthony S Mitchell, Mack DE Mitchell, Scott QB Mict, Alonzo DE Mixon, Joe RB Moch, Dontay LB Moch, Dontay LB Monds, Mario DT Montgomery, Cleotha RB/KOR/PR Montoya, Max G/OT Moore, Blake C Moore, Eric OT Moore, Kelvin S Moore, Langston DT	'01 '06 '17-19 '19 '68 '87 '00 '92 '80 '13 '68-69 '10-13 '92-93 '04-07 '19 '96-99 '17 '04-06 '79 '11-12 '01-02 '80 '80-83 '94 '98-99 '04	Texas Å&M North Carolina A&T Nevada-Las Vegas Houston Bowling Green Richmond Minnesota Baylor Michigan Washington State Massachusetts Houston Arkansas Louisville Penn State Louisiana State Tuskegee Houston Utah Florida Oklahoma Nevada Cincinnati Abilene Christian UCLA Wooster Indiana Morgan State South Carolina	311 322 888 777 53,87 4 100 23,24 30 599 81,800 598 81,800 599 677 76 35 133 24 56 72,91 99 57 36 57 36 37 37 37 38 38 38 38 38 38 38 38 38 38 38 38 38	Perry, Jason S. Perry, Jason C. Perry, Scott. C. C. Perry, Tab. WR/KOR Peters, Frank. O.T Peterson, Ben. LB/LS Peterson, Bill LE Pettrey, Aaron k Phillips, Darius. C. Phillips, Darius. C. Phillips, Darius. C. Phillips, Darius. C. Phillips, Jass. RB/DE Phillips, Ray. LE Pickens, Carl. WR/PR Pickers, Carl. WR/PR Pickering, Clay. WR Pillman, Brian LE Pleasant, Marquis. WR Poe, Bill. G. Ollack, David. LE Pollack, David. LE Pollack, Mike C. Pollard, Trent. G/OT Poole, Nathan RE Pope, Daniel. F. Pope, Geoffrey. C. Porter, Sean LE Powell, Carl. DE Powell, Shawn. F. Pratt, Germaine LE Pressley, Chris. F. E. Price, Billy. C. G. Price, Mitchell. C. B/PR Prince, Isaiah. O.T Princhard, Ron. LE	102 102 105-07 169 199 199 100 100 100 100 100 10	Williams UCLA Ohio Pittsburg State San Jose State Ohio State Syracuse Western Michigan Michigan State Nebraska Tennessee Maine Miami (Ohio) Southern Methodist Morehead State Georgia Arizona State Eastern Washington Louisville Alabama Howard Texas A&M Louisville Florida State Wisconsin Ohio State Tulane Ohio State Arizona State	70 87 72 77 248 899 311 655 66 899 155 866 993 669 74	Saddler, Rod DE Sadowski, Troy TE Sadfold, Saint WR St. Clair, Mike DE St. Louis, Brad LS/TE Sample, Drew TE Sands, Robert S Santucci, Dan C Sanu, Mohamed WR Sargent, Kevin OT/G Savage, Tom QB Savage, Tom QB Savage, Tony DE Sawyer, Corey. CB/PR Sawyer, Ken S Schaffer, J.K. LB Schlegel, Anthony LB Schoel, Matt TE Schonert, Turk QB Schreck, Mason TE Schroeder, Jay QB Schut, Jeff LB Schut, Bernard RB/KOR Scott, Bernard RB/KOR Scott, Darnay WR Scott, Greg DT Scott, Niles DT Scott, Niles DT Scott, Niles DT Scott, Niles DT Scott, Niles DT Scott, Niles DT Scott, Niles DT Scott, Niles DT Scott, Niles DT Scott, Niles DT Scott, Niles DT Scott, Niles DT Scott, Niles DT Scott, Niles DT	91 94-96 68 80-82 100-09 19 111-12 107-09 12-15 13-14 192-98 18 92 94-98 74 13-14 07 102-05 80-85,87 17-19 93 81-85 87 194-01 104 18-19 93	Texas A&M Georgia San Jose State Grambling Southwest Missouri St. Washington West Virginia Notre Dame Rutgers Ohio State Eastern Washington Pittsburgh Washington State Florida State Syracuse Cincinnati Ohio State Texas Christian -89 Stanford Buffalo UCLA Minnesota North Dakota State Abilene Christian Idaho San Diego State Hampton Frostburg State East Carolina
43 10 29 42 85 58 62 59 3 68 45 368 45 51 42 72 72 99 28 65 60 60 60 60 60 60 60 60 60 60 60 60 60	McMullen, Kirk TE McNeal, Reggie WR McRae, Tony CB McYea, Tonry CB McVea, Warren WR/KOR Meehan, Greg WR Megna, Marc LB Melander, Jon G Melontree, Andrew LB Melander, Jon G Miles, Jeromy S Miles, Ostell RB Miller, Caleb LB Miller, Caleb LB Miller, Caleb LB Miller, LB Miller, LB Miller, LB Miller, LB Miller, LB Miller, LB Miller, LB Miller, LB Miller, Mack DE Michell, Scott QB Mitz, Alonzo DE Mixon, Joe RB Moch, Dontay LB Monds, Mario DT Montgomery, Cleotha RB/KOR/PR Montoya, Max G/OT Moore, Blake C Moore, Eric OT Moore, Larry G/C Moore, Larry G/C Moore, Larry G/C Moore, Larry G/C Moore, Larry G/C Moore, Larry G/C Moore, Larry G/C Moore, Maulty DT	'01 '06 '17-19 '19 '68 '87 '00 '19 '19 '80 '10-13 '92-93 '04-07 '19 '96-99 '17 '04-06 '79 '101-02 '80 '79-89 '80-83 '94 '98-99 '04 '05 '75 '04-05 '75	Texas Á&M North Carolina A&T Nevada-Las Vegas Houston Bowling Green Richmond Minnesota Baylor Michigan Washington State Massachusetts Houston Arkansas Louisville Pensiville Louisiana State Tuskegee Houston Utah Florida Oklahoma Nevada Cincinnati Abilene Christian UCLA Wooster Indiana Morgan State South Carolina Brigham Young Bethune-Cookman	31 32 88 77 50 53,87 4 10 23,24 30 59 81,80 42 58,97 81 13 24 56 72,91 99 67 73 36 53 57 36 53 57 57 57 57 57 57 57 57 57 57	Perry, Jason S. Perry, Jason S. Perry, Scott. C.E. Perry, Tab. WR/KOR Peters, Frank. O.T. Peterson, Ben. LB/LS Peterson, Bill LE Pettrey, Aaron k. Phillox, Todd. Q.E. Phillips, Darius. C.E. Phillips, Darius. C.E. Phillips, Carl. WR/PR Pickens, Carl. WR/PR Pickens, Carl. WR/PR Pickens, Carl. WR/PR Pickens, Carl. WR/PR Pickering, Clay. WR Poe, Bill. G. Pollack, David. LE. Pollack, Marquis. WR Poe, Bill. G. Pollack, David. LE. Pollard, Trent. G/O1 Poole, Nathan RE Pope, Daniel. P. Pope, Geoffrey. C.E. Porter, Sean. LE. Powell, Carl. D.E. Powell, Carl. D.E. Powell, Carl. D.E. Pressley, Chris. F.E. Price, Billy. C.G. Price, Mitchell. C.B/PR Prince, Isaiah. O.T. Princhard, Ron. LE.	102 102 176-79 176-79 199 199 199 199 190 190 190 190 190 19	Williams UCLA Ohio Pittsburg State San Jose State Ohio State Syracuse Western Michigan Michigan State Nebraska Tennessee Maine Miami (Ohio) Southern Methodist Morehead State Georgia Arizona State Eastern Washington Louisville Alabama Howard Texas A&M Louisville Florida State Wisconsin Ohio State Tulane Ohio State	70 87 72 77 27 77 248 899 31 65 56 6899 15 86 69 93 36 69 96 69 70 87 87 86 69 93 36 69	Saddler, Rod DE Sadowski, Troy TE Sadfold, Saint WR St. Clair, Mike DE St. Louis, Brad LS/TE Sample, Drew TE Sample, Drew TE Sands, Robert S Santucci, Dan. C Sanu, Mohamed WR Sargent, Kevin OT/G Savage, Tom QB Savage, Tom QB Savage, Tom DE Sawyer, Corey CB/PR Sawyer, Corey CB/PR Sawyer, Ken S Schaffer, JK LB Schlegel, Anthony LB Schoel, Matt TE Schonert, Turk QB Schreck, Mason TE Schroeder, Jay QB Schuh, Jeff LB Schut, Seff LB Scott, Bernard RB/KOR Scott, Bill CB Scott, Darnay WR Scott, Greg DT Scott, Tom OT Scott, Tom OT Scrafford, Kirk OT Scellers, Lance LB	91 94-96 68 80-82 100-09 119 11-12 107-09 12-15 192-98 18 92 94-98 74 13-14 107 102-05 80-85, 87 17-19 93 81-85 87 94-01 104 18-19 193 190-92 87	Texas A&M Georgia San Jose State Grambling Southwest Missouri St. Washington West Virginia Notre Dame Rutgers Ohio State Eastern Washington Pittsburgh Washington State Florida State Florida State Syracuse Cincinnati Ohio State Texas Christian -89 Stanford Buffalo UCLA Minnesota North Dakota State Abilene Christian Idaho San Diego State Hampton Frostburg State
43 10 29 20 42 855 862 59 3 68 455 58 67 72 19 99 99 98 52 93 85 60 60 60 60 60 60 60 60 60 60 60 60 60	McMullen, Kirk TE McNeal, Reggie WR McRae, Tony CB McVea, Torry CB McVea, Warren WR/KOR Meehan, Greg WR Megna, Marc LB Melander, Jon G Melontree, Andrew LB Mesko, Zoltan P Middendorf, Dave G Miles, Jeromy S Miles, Jeromy S Miller, Caleb LB Miller, Caleb LB Miller, John G Miller, John G Miller, John G Miller, John G Mitchell, Anthony S Mitchell, Mack DE Mixon, Joe RB Mort, Dontay LB Monto, Dontay LB Monto, Mario DT Montoya, Max G/OT Moore, Enc OT Moore, Langston DT	'01 '06 '17-19 '19 '68 '87 '00 '92 '80 '13 '92-93 '04-07 '19 '96-99 '17 '04-06 '79 '00-01 '91-92 '17-19 '101-02 '80 '80-83 '94 '98-99 '04-05 '75 '96 '96 '96 '96	Texas Å&M North Carolina A&T Nevada-Las Vegas Houston Bowling Green Richmond Minnesota Baylor Michigan Washington State Massachusetts Houston Arkansas Louisville Penn State Louisiana State Tuskegee Houston Utah Florida Oklahoma Nevada Cincinnati Abilene Christian UCLA Wooster Indiana Morgan State South Carolina Brigham Young Bethune-Cookman Boston College	31 32 88 77 50 53,87 4 10 23,24 30 42 58,97 81 61 99 67 766 72,91 9 53 32 24 45 56 72,91 9 57 57 57 57 57 57 57 57 57 57 57 57 57	Perry, Jason S. Perry, Scott. C.E Perry, Tab WR/KOR Peters, Frank OT Peterson, Ben LB/LS Peterson, Bill LE Pettrey, Aaron k Phillox, Todd QE Phillips, Darius C.E Phillips, Darius C.E Phillips, Carl WR/PR Pickens, Carl WR/PR Pickening, Clay WR Pilman, Brian LE Petasant, Marquis WR Poe, Bill G. Pollack, David LE Pollak, Mike G. Pollard, Trent G/OT Poole, Nathan RE Pope, Daniel Pope, Daniel Pope, Ce Porter, Sean LE Powell, Carl DE Powell, Carl DE Powell, Shawn F Pratt, Germaine LE Pressley, Chris FE Price, Billy C.C Price, Mitchell CB/PR Price, Billy C.C Price, Mitchell CB/PR Price, Billy C.C Price, Mitchell CB/PR Price, Baiah OT Pritchard, Ron LE Purelfory, Dave DT	102 76-79 79-70-70-70-70-70-70-70-70-70-70-70-70-70-	Williams UCLA Ohio Pittsburg State San Jose State Ohio State Syracuse Western Michigan Michigan State Nebraska Tennessee Maine Miami (Ohio) Southern Methodist Morehead State Georgia Arizona State Eastem Washington Louisville Alabama Howard Texas A&M Louisville Florida State North Carolina State Wisconsin Ohio State Tulane Ohio State Tulane Ohio State Arizona State Eastern Michigan	70 87 72 77 248 899 311 655 559 886 933 6699 74 766 555 35	Saddler, Rod DE Sadowski, Troy TE Sadfold, Saint WR St. Clair, Mike DE St. Louis, Brad. LS/TE Sample, Drew TE Sample, Drew TE Sample, Drew TE Sands, Robert S Santucci, Dan C Sanu, Mohamed WR Sargent, Kevin OT/G Savage, Tom QB Savage, Tom DE Sawyer, Corey CB/PR Sawyer, Ken S Schaffer, J.K. LB Schlegel, Anthony LB Schobel, Matt TE Schonert, Turk QB Schreck, Mason TE Schroeder, Jay QB Schuf, Jeff LB Schut, Bernard RB/KOR Scott, Bernard RB/KOR Scott, Bernard RB/KOR Scott, Greg DT Scott, Tom OT Scatfford, Kirk. OT Scellers, Lance LB Shade, Sam S	91 94-96 68 80-82 100-09 119 111-12 107-09 12-15 13-14 192-98 18 92 94-98 74 13-14 07 102-05 80-85,87 17-19 193 181-85 87 99-13 68 99-13 99-91 188 199-13 99-91 188 199-13 189 199-19 198-199	Texas A&M Georgia San Jose State Grambling Southwest Missouri St. Washington West Virginia Notre Dame Rutgers Ohio State Eastern Washington Pittsburgh Washington State Florida State Syracuse Cincinnati Ohio State Texas Christian Stanford Buffalo UCLA Minnesota North Dakota State Abilene Christian Idaho San Diego State Hampton Frostburg State East Carolina Montana Boise State Alabama
43 10 29 42 855 58 62 59 3 68 455 58 67 42 72 72 99 28 85 62 62 60 60 60 60 60 60 60 60 60 60 60 60 60	McMullen, Kirk TE McNeal, Reggie WR McRae, Tony CB McYea, Tonry CB McVea, Warren WR/KOR Meehan, Greg WR Megna, Marc LB Melander, Jon G Melontree, Andrew LB Melander, Jon G Miles, Jeromy S Miles, Ostell RB Miller, Caleb LB Miller, Caleb LB Miller, Caleb LB Miller, LB Miller, LB Miller, LB Miller, LB Miller, LB Miller, LB Miller, LB Miller, LB Miller, Mack DE Michell, Scott QB Mitz, Alonzo DE Mixon, Joe RB Moch, Dontay LB Monds, Mario DT Montgomery, Cleotha RB/KOR/PR Montoya, Max G/OT Moore, Blake C Moore, Eric OT Moore, Larry G/C Moore, Larry G/C Moore, Larry G/C Moore, Larry G/C Moore, Larry G/C Moore, Larry G/C Moore, Larry G/C Moore, Larry G/C Moore, Maulty DT	'01 (17-19) (17-19) (18-18) (1	Texas Á&M North Carolina A&T Nevada-Las Vegas Houston Bowling Green Richmond Minnesota Baylor Michigan Washington State Massachusetts Houston Arkansas Louisville Pensiville Louisiana State Tuskegee Houston Utah Florida Oklahoma Nevada Cincinnati Abilene Christian UCLA Wooster Indiana Morgan State South Carolina Brigham Young Bethune-Cookman	31 32 88 77 50 53,87 40 100 23,24 42 58,97 81,80 61 99 67 76 355 353 324 566 72,91 91 60 68 144 97	Perry, Jason S. Perry, Jason S. Perry, Scott. C. C. Perry, Tab. WR/KOR Peters, Frank. O.T. Peterson, Ben. LB/LS Peterson, Bill. LE Pettrey, Aaron. k. Phillox, Todd. Q. Phillips, Darius. C. Phillips, Darius. C. Phillips, Carl. WR/PR Pickens, Carl. WR/PR Pickering, Clay. WR Pillman, Brian. LE Peterson, Carl. WR/PR Pickering, Clay. WR Pillman, Brian. LE Polasant, Marquis. WR Poe, Bill. C. Pollack, David. LE Pollack, David. LE Pollack, David. LE Pollack, David. LE Pollack, David. LE Pollack, David. LE Pollack, David. LE Pollack, David. LE Pope, Geoffrey. C. Porter, Sean. LE Powell, Carl. DE Powell, Shawn. F. Prestley, Chris. F. Price, Billy. C. C. Price, Mitchell. CB/PR Prince, Isaiah. O.T. Pritchard, Ron. LE Pureifory, Dave. D.T. Purify, Maurice. WR Purvis, Andre. D.T/DE	102 102 105-07 105-07 109 108-08-72 100 109 108-19 108-19 108-19 108-19 108-19 108-19 108-19 108-19 108-19 108-19 108-19 108-19 108-19 109-19 10	Williams UCLA Ohio Pittsburg State San Jose State Ohio State Syracuse Western Michigan Michigan State Nebraska Tennessee Maine Miami (Ohio) Southern Methodist Morehead State Georgia Arizona State Eastern Washington Louisville Alabama Howard Texas A&M Louisville Florida State Wisconsin Ohio State Tulane Ohio State Tulane Ohio State Arizona State Eastern Michigan Nestrate Wisconsin Ohio State Tulane Ohio State Arizona State Eastern Michigan Nebraska North Carolina	70 87 72 77 27 77 248 899 311 655 566 899 337 866 933 699 744 766 555	Saddler, Rod DE Sadowski, Troy TE Sadfold, Saint WR St. Clair, Mike DE St. Louis, Brad LS/TE Sample, Drew TE Samble, Drew TE Sands, Robert S Santucci, Dan C Sanu, Mohamed WR Sanzenbacher, Dane WR Sargent, Kevin OT/G Savage, Tom QB Savage, Tom QB Savage, Tom DE Sawyer, Corey. CB/PR Sawyer, Ken S Schaffer, J.K. LB Schlegel, Anthony LB Schobel, Matt TE Schonert, Turk QB Schuck, Mason TE Schreck, Mason TE Schreck, Mason TE Schreck, Mason TE Schreder, Jay QB Schuh, Jeff LB Schut, Seit LB Scott, Bill CB Scott, Branard RB/KOR Scott, Bill CB Scott, Darnay WR Scott, Darnay WR Scott, Darnay WR Scott, Tom OT Scott, Tom OT Scott, Tom OT Scotafford, Kirk. OT Sellers, Lance LB Shade, Sam S Shaw, Eric LB	91 '94-96 '68 '80-82 '00-09 '19 '11-12 '07-09 '12-15 '13-14 '92-98 '18 '92 '94-98 '74 '13-14 '07 '02-05 '80-85,'87 '17-19 '93 '81-85 '87 '99-13 '68 '94-01 '04 '18-19 '93 '90-92 '87 '95-98 '95-98	Texas A&M Georgia San Jose State Grambling Southwest Missouri St. Washington West Virignia Notre Dame Rutgers Ohio State Eastern Washington Pittsburgh Washington State Florida State Syracuse Cincinnati Ohio State Texas Christian -89 Stanford Buffalo UCLA Minnesota North Dakota State Abilene Christian Idaho San Diego State Hampton Frostburg State East Carolina Montana Boise State
43 10 29 20 42 85 85 86 62 59 3 68 45 51 42 19 99 99 99 98 52 52 93 38 60 60 60 60 60 60 60 60 60 60 60 60 60	McMullen, Kirk TE McNeal, Reggie WR McRae, Tony CB McVea, Warren WR/KOR Meehan, Greg WR Megna, Marc LB Melander, Jon G Melontree, Andrew LB Melso, Zoltan P Middendorf, Dave G Miles, Jeromy S Miles, Ostell RB Miller, Caleb LB Miller, Caleb LB Miller, Caleb LB Miller, Hohn G Milles, Brian FB Minter, Kevin LB Mitchell, Anthony S Mitchell, Anthony S Mitchell, Mack DE Mixon, Joe RB Moch, Dontay LB Monds, Mario DT Montgomery, Cleotha RB/KOR/PR Montoya, Max G/OT Moore, Blake C Moore, Eric OT Moore, Langston DT Moore, Langston DT Morore, Maulty DT Morapin, Melvin CB Morgan, Melvin CB Morgan, Stanley WR Morrison, Reece RB	'01 '06 '17-19 '19 '68 '87 '00 '92 '80 '13 '92-93 '04-07 '19 '96-99 '17 '04-06 '79 '00-01 '91-92 '17-19 '11-12 '01-02 '80 '80-83 '94 '94-95 '76-78 '19 '72-73	Texas Å&M North Carolina A&T Nevada-Las Vegas Houston Bowling Green Richmond Minnesota Baylor Michigan Washington State Massachusetts Houston Arkansas Louisville Penn State Louisiana State Tuskegee Houston Utah Florida Oklahoma Nevada Cincinnati Abilene Christian UCLA Wooster Indiana Morgan State South Carolina Brigham Young Bethune-Cookman Boston College Mississippi Valley St. Nebraska Southwest Texas St.	311 322 888 777 53,87 4 100 23,243 30 599 81,800 598 81,800 599 677 76 355 324 566 72,911 610 688 144 997	Perry, Jason S. Perry, Jason S. Perry, Scott. C.E. Perry, Tab. WR/KOR Peters, Frank. OT Peterson, Ben LB/LS Peterson, Bill LE Pettrey, Aaron k Phillox, Todd. Q.E. Phillips, Darius. C.E. Phillips, Darius. C.E. Phillips, Darius. C.E. Phillips, Carl. WR/PR Pickens, Carl. WR/PR Pickens, Carl. WR/PR Pickering, Clay. WR Pillman, Brian LE Pleasant, Marquis. WR Poe, Bill. G. Pollack, David. LE Pollack, David. LE Pollack, Mike G. Pollard, Trent. G/OT Poole, Nathan RE Pope, Daniel Pope, Daniel Pope, Geoffrey. C.E. Porter, Sean LE Powell, Carl. D.E. Powell, Carl. D.E. Powell, Carl. D.E. Pressley, Chris. F.E. Price, Billy. C.G. Price, Mitchell CB/PR Prince, Isaiah. O.T. Princhard, Ron. LE Pureifory, Dave. D.T. Purify, Maurice. WR NAME POS.	'02-07-07-07-07-07-07-07-07-07-07-07-07-07-	Williams UCLA Ohio Pittsburg State San Jose State Ohio State Syracuse Western Michigan Michigan State Nebraska Tennessee Maine Miami (Ohio) Southern Methodist Morehead State Georgia Arizona State Eastern Washington Louisville Alabama Howard Texas A&M Louisville Florida State North Carolina State Wisconsin Ohio State Tulane Ohio State Arizona State Eastern Michigan Neward Texas A&M Louisville Florida State North Carolina State Wisconsin Ohio State Tulane Ohio State Arizona State Eastern Michigan Nebraska North Carolina	70 87 72 77 248 899 311 655 56 899 33 86 993 36 55 59 90 26 66 86 86 87 72 74 87 87 87 87 87 87 87 87 87 87 87 87 87	Saddler, Rod DE Sadowski, Troy TE Sadfold, Saint WR St. Clair, Mike DE St. Louis, Brad LS/TE Sample, Drew TE Samble, Drew TE Samble, Drew TE Sands, Robert S Santucci, Dan C Sanu, Mohamed WR Sargent, Kevin OT/G Savage, Tom QB Savage, Tom DE Sawyer, Corey CB/PR Sawyer, Corey CB/PR Sawyer, Kevin S Schaffer, J.K. LB Schlegel, Anthony LB Schobel, Matt TE Schonert, Turk QB Schreck, Mason TE Schoreder, Jay QB Schuh, Jeff LB Schut, Scott, BB Scott, Bernard RB/KOR Scott, Bernard RB/KOR Scott, Bill CB Scott, Darnay WR Scott, Greg DT Scott, Niles DT Scott, Tom OT Scrafford, Kirk. OT Scellers, Lance LB Shade, Sam S Shaw, Eric LB Shaw, Eric LB Shaw, Dosh CB/S Shaw, Scott CC	91 94-96 68 80-82 100-09 119 111-12 107-09 12-15 13-14 192-98 18 92 94-98 74 107 102-05 180-85, 87 17-19 193 81-85 87 19-13 18-19 18-19 18-19 18-19 18-19 18-19 193 18-19 18-19 18-19 195-98 192-94 115-17 198	Texas A&M Georgia San Jose State Grambling Southwest Missouri St. Washington West Virginia Notre Dame Rutgers Ohio State Eastern Washington Pittsburgh Washington State Florida State Syracuse Cincinnati Ohio State Texas Christian -89 Stanford Buffalo UCLA Minnesota North Dakota State Abilene Christian Idaho San Diego State Hampton Frostburg State East Carolina Montana Boise State Alabama Louisiana Tech Southern California Michigan State
43 10 29 42 855 58 62 59 3 68 455 58 67 7 19 99 99 28 52 93 28 65 60 60 29 60 60 60 60 60 60 60 60 60 60 60 60 60	McMullen, Kirk TE McNeal, Reggie WR McRae, Tony CB McRae, Tony CB McYea, Warren WR/KOR Meehan, Greg WR Megna, Marc LB Melander, Jon G Melander, Jon G Melontree, Andrew LB Mesko, Zoltan P Midedendorf, Dave G Miles, Jeromy S Miles, Jeromy S Miller, Caleb LB Miller, John G Miller, John G Miller, John G Mitchell, Anthony S Mitchell, Mack DE Mitchell, Mack DE Mixon, Joe RB Mort, Jonay LB Monds, Mario DT Montya, Max G/OT Moroe, Langeren DT Moore, Langston DT Moore, Langston DT Moore, Langston DT	'01 '06 '17-19 '19 '68 '87 '87 '00 '92 '80 '13 '92-93 '04-07 '19 '96-99 '17 '04-06 '79 '10-12 '80 '77-9 '80-83 '94 '98-99 '04 '04-05 '75 '06 '76-78 '19 '72-73 '89-94	Texas Á&M North Carolina A&T Nevada-Las Vegas Houston Bowling Green Richmond Minnesota Baylor Michigan Washington State Massachusetts Houston Arkansas Louisville Penn State Louisiana State Tuskegee Houston Utah Florida Oklahoma Nevada Cincinnati Abilene Christian UCLA Wooster Indiana Morgan State South Carolina Brigham Young Bethune-Cookman Boston College Mississippi Valley St. Nebraska	311 322 888 777 500 53,877 4 100 23,244 58,97 811,800 677,76 355 133 244 566 72,91 9 97 367 363 533 271 600 688 144 97	Perry, Jason S. Perry, Jason C. Perry, Tab WR/KOR Peters, Frank J. To Peterson, Ben LB/LS Peterson, Bill LE Pettrey, Aaron k Philips, Darius C. Phillips, Darius C. Pickenin, C. Carl WR/PR Pickenin, C. Carl WR/PR Pickenin, C. Carl WR/PR Pickenin, C. Carl WR/PR Pickenin, C. Carl W. Peleasant, Marquis WR Poe, Bill C. Carl Dellard, Trent G/OT Poole, Nathan RE Pope, Daniel Pope, Daniel Pope, Ceoffrey C. Porter, Sean LE Powell, Carl De Powell, Carl De Powell, Carl De Powell, Carl De Price, Billy C. C. Price, Mitchell CB/PR Prince, Isaiah OT Pritchard, Ron LE Pureifory, Dave DT Purfy, Maurice WR Purvis, Andre DT/De NAME POS Query, Jeff WR	'02 '76-79 '05-07 '69 '99 '99 '99 '84-85 '84 '87 '87 '05-07 '13-15 '03-05 '13 '19 '90-93 '19 '10-13 '172-77 '78 '09-99 '97-99 '97-99 '97-99 '97-99 '97-99 '97-99 '95-07 '76-07 '98 '97-99 '97-99 '97-99 '97-99 '97-99 '97-99 '97-99 '97-97 '78 '99-95 '97-99 '	Williams UCLA Ohio Pittsburg State San Jose State Ohio State Syracuse Western Michigan Michigan State Nebraska Tennessee Maine Miami (Ohio) Southern Methodist Morehead State Georgia Arizona State Eastem Washington Louisville Alabama Howard Texas A&M Louisville Florida State North Carolina State Wisconsin Ohio State Tulane Ohio State Arizona State Eastern Michigan Nebraska North Carolina	70 877 277 278 48 899 311 655 566 889 35 599 599 369 744 766 668 39 39 369 266 688 39	Saddler, Rod DE Sadowski, Troy TE Saffold, Saint WR St. Clair, Mike DE St. Louis, Brad LS/TE Sample, Drew TE Sands, Robert S Santucci, Dan C Sanu, Mohamed WR Sargent, Kevin OT/G Savage, Tom QB Savage, Tom QB Savage, Ton DE Sawyer, Corey CB/PR Schaffer, J.K LB Schaffer, J.K LB Schoel, Matt TE Schoel, Matt TE Schoel, Matt TE Schreck, Mason TE Schreck, Mason TE Schreck, Jay QB Schut, Jeff LB Scht, Bernard RB/KOR Scott, Bill CB Scott, Bill CB Scott, Darnay WR Scott, Darnay WR Scott, Tom OT	91 94-96 68 80-82 00-09 11-12 12-15 13-14 92-98 18-85 87 17-19 93 81-85 89-94 01 04 18-19 93 99-92 98 99-98 99-98 99-98 99-98 99-99 99-98 99-99 99-98 99-99 99-98 99-99 99-98 99-99	Texas A&M Georgia San Jose State Grambling Southwest Missouri St. Washington West Virginia Notre Dame Rutgers Ohio State Eastern Washington Pittsburgh Washington State Florida State Syracuse Cincinnati Ohio State Texas Christian -89 Stanford Buffalo UCLA Minnesota North Dakota State Abilene Christian Idaho San Diego State Hampton Frostburg State East Carolina Montana Boise State Alabama Louisiana Tech Southern California Michigan State Iowa
43 10 29 20 42 855 85 62 59 3 68 45 51 42 21 19 99 99 99 28 52 93 32 85 60 60 60 60 60 60 60 60 60 60 60 60 60	McMullen, Kirk TE McNeal, Reggie WR McRae, Tony CB McVea, Torry CB McVea, Warren WR/KOR Meenan, Greg WR Megna, Marc LB Melander, Jon G Melontree, Andrew LB Mesko, Zoltan P Middendorf, Dave G Miles, Jeromy S Milles, Jeromy S Miller, Caleb LB Miller, Caleb LB Miller, John G Miller, John G Miller, John G Milter, Kevin LB Mitchell, Anthony S Mitchell, Anthony S Mitchell, Anthony S Mitchell, Scott QB Mitz, Alonzo DE Mixon, Joe RB Morty, Dorta LB Morty, Dorta LB Morty, Dorta LB	'01 '06 '17-19 '19 '68 '87 '00 '92 '80 '13 '92-93 '04-07 '19 '96-99 '17 '04-06 '79 '00-01 '91-92 '17-19 '11-12 '01-02 '80 '80-83 '94 '04-05 '75 '96 '76-78 '19 '72-73 '89-94 '10-12 '69-74	Texas Á&M North Carolina A&T Nevada-Las Vegas Houston Bowling Green Richmond Minnesota Baylor Michigan Washington State Massachusetts Houston Arkansas Louisville Penn State Louisiana State Tuskegee Houston Utah Florida Oklahoma Nevada Cincinnati Abilene Christian UCLA Wooster Indiana Morgan State South Carolina Brigham Young Bethune-Cookman Boston College Mississippi Valley St. Nebraska Southwest Texas St. Toledo Texas (none)	311 322 888 777 500 53,877 4 100 23,244 58,97 811,800 677,76 355 133 244 566 72,91 9 97 367 363 533 271 600 688 144 97	Perry, Jason S. Perry, Scott. C.E Perry, Tab WR/KOR Peters, Frank OT Peterson, Ben LB/LS Peterson, Bill LE Pettrey, Aaron k Phillox, Todd. QE Phillips, Darius. CE Phillips, Darius. CE Phillips, Carl WR/PR Pickens, Carl WR/PR Pickens, Carl WR/PR Pickening, Clay WR Pillman, Brian LE Pleasant, Marquis WR Poe, Bill G Pollack, David LE Pollak, Mike G Pollard, Trent G/OT Poole, Nathan RE Pope, Daniel F Pope, Geoffrey CE Porter, Sean LE Powell, Carl DE Powell, Carl DE Powell, Carl DE Pressley, Chris FE Price, Billy C/G Price, Mitchell CB/PR Prince, Isaiah OT Pritchard, Ron LE Pureifory, Dave DT Purfy, Maurice WR Purvis, Andre DT/DE NAME POS Query, Jeff WR Quinn, Richard. TE	'02-76-79 '05-07 '69 '99 '99 '98 '68-72 '10 '90 '18-19 '68-72 '77-78 '92-99 '84-85 '84 '87 '87 '05-07 '13-15 '03-05 '13-15 '03-05 '13-15 '03-05 '13-15 '03-05 '13-17 '13-18-19 '90-93 '19 '19-99 '72-77 '78 '90-99 '78-80 '97-99 '78-80 '97-99	Williams UCLA Ohio Pittsburg State San Jose State Ohio State Syracuse Western Michigan Michigan State Nebraska Tennessee Maine Miami (Ohio) Southern Methodist Morehead State Georgia Arizona State Eastern Washington Louisville Alabama Howard Texas A&M Louisville Florida State North Carolina State Wisconsin Ohio State Tulane Ohio State Arizona State Eastern Michigan Neward Texas A&M Louisville Florida State North Carolina State Wisconsin Ohio State Tulane Ohio State Arizona State Eastern Michigan Nebraska North Carolina	70 87 72 77 248 899 31 65 51 22 500 566 899 15 866 100 266 68 899 33 30 26 668 399 33 30 45	Saddler, Rod DE Sadowski, Troy TE Sadfold, Saint WR St. Clair, Mike DE St. Louis, Brad LS/TE Sample, Drew TE Sample, Drew TE Sample, Drew TE Sands, Robert S Santucci, Dan C Sanu, Mohamed WR Sargent, Kevin OT/G Savage, Tom QB Savage, Tom QB Savage, Tom DE Sawyer, Corey CB/PR Sawyer, Kevin S Schaffer, J.K. LB Schlegel, Anthony LB Schobel, Matt TE Schonert, Turk QB Schreck, Mason TE Schroeder, Jay QB Schuh, Jeff LB Schut, Scott. LB Scott, Bernard RB/KOR Scott, Bill CB Scott, Darnay WR Scott, Greg DT Scott, Niles DT Scott, Tom OT Scrafford, Kirk. OT Sellers, Lance LB Shade, Sam S Shaw, Eric LB Shaw, Josh CB/S Shaw, Scott CB/S Shaw, Scott CB/S Shaw, Scott CB/S Shaw, Scott CB/S Shaw, Scott CB/S Shaw, Scott CB/S Shaw, Scott CB/S Shaw, Scott CB/S Shaw, Scott CB/S Sheldon, Brady LB	91 '94-96 '68 '80-82 '00-09 '19 '11-12 '07-09 '12-15 '13-14 '92-98 '18 '92-98 '13-14 '07 '02-05 '80-85,'87 '17-19 '93 '81-85 '87 '09-13 '68 '894-01 '04 '18-19 '93 '91-98 '92-98 '18-19 '93 '95-98 '92-94 '15-17 '98 '99-76-77 '19-76	Texas A&M Georgia San Jose State Grambling Southwest Missouri St. Washington West Virignia Notre Dame Rutgers Ohio State Eastern Washington Pittsburgh Washington State Florida State Syracuse Cincinnati Ohio State Texas Christian -89 Stanford Buffalo UCLA Minnesota North Dakota State Abilene Christian Idaho San Diego State Hampton Frostburg State East Carolina Montana Boise State Alabama Louisiana Tech Southern California Michigan State Iowa Alabama Ferris State
43 10 29 42 855 58 62 59 3 68 455 58 67 7 44 451 19 99 99 82 82 83 62 93 84 62 93 85 62 93 86 86 87 87 87 87 87 87 87 87 87 87 87 87 87	McMullen, Kirk TE McNeal, Reggie WR McRae, Tony CB McCrea, Tonry CB McVea, Warren WR/KOR Meehann, Greg WR Megna, Marc LB Melander, Jon G Melontree, Andrew LB Mesko, Zoltan P Midedendorf, Dave G Miles, Jeromy S Miles, Jeromy S Miles, Ostell RB Miller, Caleb LB Miller, John G Mitchell, Mack DE Mitchell, Mack DE Mitchell, Mack DE Mitchell, Mack DE Mitchell, Scott QB Mitchell, Mack DE Mitchell, Mack DE <	'01 '06 '17-19 '19 '68 '87 '87 '00 '92 '80 '13 '92-93 '04-07 '19 '96-99 '17 '04-06 '79 '10-102 '80 '80-83 '94 '98-99 '04 '04-05 '75 '06 '76-78 '19 '96-99 '17-79 '80-83 '94 '98-99 '04 '04-05 '75 '96 '76-78 '19 '10-12 '69-69-74 '80-92 '80-92	Texas Á&M North Carolina A&T Nevada-Las Vegas Houston Bowling Green Richmond Minnesota Baylor Michigan Washington State Massachusetts Houston Arkansas Louisville Penn State Louisiana State Tuskegee Houston Utah Florida Oklahoma Nevada Cincinnati Abilene Christian UCLA Wooster Indiana Morgan State South Carolina Brigham Young Bethune-Cookman Boston College Mississippi Valley St. Nebraska Southwest Texas St. Toledo Texas (none) Southern California	31 32 88 77 50 53,87 4 10 23,24 30 42 58,97 81 18 19 99 67 77 36 53 53 13 24 42 56 72,91 91 97 81 81 80 80 80 80 80 80 80 80 80 80	Perry, Jason S. Perry, Scott. C.E Perry, Tab WR/KOR Peters, Frank OT Peterson, Ben LB/LS Peterson, Bill LE Pettrey, Aaron k Phillox, Todd QE Phillips, Darius C.E Phillips, Darius C.E Phillips, Carl WR/PR Pickens, Carl WR/PR Pickens, Carl WR/PR Pickening, Clay WR Pillman, Brian LE Petasant, Marquis WR Poe, Bill G. Pollack, David LE Pollack, Mike G. Pollard, Trent G/OT Poole, Nathan RE Pope, Geoffrey C.E Porter, Sean LE Powell, Carl DE Powell, Carl DE Powell, Shawn F Pratt, Germaine LE Pressley, Chris FE Price, Billy C/C Price, Mitchell CB/PR Price, Billy C/C Price, Mitchell CB/PR Price, Billy C/C Price, Mitchell CB/PR Price, Billy C/C Price, Mitchell CB/PR Price, Billy C/C Price, Mitchell CB/PR Price, Billy C/C Price, Mitchell CB/PR Price, Baiah OT Pritchard, Ron LE Pureifory, Dave DT Purify, Maurice WR Purvis, Andre DT/DE NAME POS Query, Jeff WR Quinn, Richard TE	102 76-79 76-79 76-79 76-79 76-79 76-79 79-79 76-79 76-79 76-79 76-79 76-79 76-79 76-79 76-79 76-79 76-79 76-79 78-79 79	Williams UCLA Ohio Pittsburg State San Jose State Ohio State Syracuse Western Michigan Michigan State Nebraska Tennessee Maine Miami (Ohio) Southern Methodist Morehead State Georgia Arizona State Georgia Arizona State Louisville Alabama Howard Texas A&M Louisville Florida State North Carolina State Wisconsin Ohio State Tulane Ohio State Arizona State Eastern Wischigan Nebraska North Carolina COLLEGE Millikin North Carolina	70 87 72 72 48 89 93 31 65 56 68 89 93 36 99 74 47 66 68 89 33 30 45 50 56 68 39 30 30 45 53 50	Saddler, Rod DE Sadowski, Troy TE Saffold, Saint WR St. Clair, Mike DE St. Louis, Brad LS/TE Sample, Drew TE Samble, Drew TE Sands, Robert S Santucci, Dan C Sanu, Mohamed WR Sargent, Kevin OT/G Savage, Tom QB Savage, Tom QB Sawage, Ton DE Sawyer, Corey CB/PR Schaffer, J.K LB Schaffer, J.K LB Schoel, Matt TE Schoel, Matt TE Schreck, Mason TE Schreck, Mason TE Schreck, Mason TE Schreck, Bernard RB/KOR Scott, Bill CB Scott, Bernard RB/KOR Scott, Bill CB Scott, Darnay WR Scott, James DT Scott, Liller LB	91 94-96 68 80-82 00-09 19 11-12 07-09 12-14 19 19-15	Texas A&M Georgia San Jose State Grambling Southwest Missouri St. Washington West Virginia Notre Dame Rutgers Ohio State Eastern Washington Pittsburgh Washington State Florida State Syracuse Cincinnati Ohio State Texas Christian -89 Stanford Buffalo UCLA Minnesota North Dakota State Abilene Christian Idaho San Diego State Hampton Frostburg State East Carolina Montana Boise State Alabama Louisiana Tech Southern California Michigan State lowa Alabama Ferris State Auburn
43 10 29 20 42 85 85 62 59 3 68 45 51 42 19 99 99 99 28 52 93 38 60 60 29 93 60 60 60 60 60 60 60 60 60 60 60 60 60	McMullen, Kirk TE McNeal, Reggie WR McRae, Tony CB McVea, Warren WR/KOR Meehan, Greg WR Megna, Marc LB Melander, Jon G Melontree, Andrew LB Melso, Zoltan P Middendorf, Dave G Miles, Jeromy S Miles, Ostell RB Miller, Caleb LB Miller, Caleb LB Miller, Caleb LB Miller, Hohn G Milles, Horny S Miles, Ostell RB Miller, Caleb LB Miller, Caleb LB Miller, Caleb LB Miller, John G Milne, Brian FB Miller, Kevin LB Michell, Nathony S Mitchell, Anthony S Mitchell, Anthony S Mitchell, Mack DE Mixon, Joe RB Moch, Dontay LB Moch, Dontay LB Monds, Mario DT Montgomery, Cleotha RB/KOR/PR Montoya, Max G/OT Moore, Eric OT Moore, Langston DT Morore, Langston DT Moropa, Melvin S Moore, Langston DT Morapito, Tim DT Morapito, Tim DT Morapito, Tim DT Morapito, Reece RB Moyer, Ken G/OT Muckelroy, Roddrick LB Mulmann, Horst K Munoz, Anthony OT Murray, Rico CB/S Myers, Chip WR	'01 '06 '17-19 '19 '68 '87 '00 '92 '80 '13 '92-93 '04-07 '19 '96-99 '17 '04-06 '79 '00-01 '91-92 '17-19 '11-12 '01-02 '80 '80-83 '94 '04-05 '76-78 '19 '72-73 '89-94 '10-12 '09-74 '80-92 '10-12 '09-76 '69-76	Texas Å&M North Carolina A&T Nevada-Las Vegas Houston Bowling Green Richmond Minnesota Baylor Michigan Washington State Massachusetts Houston Arkansas Louisville Penn State Louisiana State Tuskegee Houston Utah Florida Oklahoma Nevada Cincinnati Abilene Christian UCLA Wooster Indiana Morgan State South Carolina Brigham Young Bethune-Cookman Boston College Mississippi Valley St. Nebraska Southwest Texas St. Toledo Texas (none) Southern California Kent State Northwestern Okla.	31 32 88 77 50 53,87 4 10 23,24 30 59 81,80 42 58,97 81 99 67 76,35 13 24 25 46 72,91 97 80 80 80 80 80 80 80 80 80 80	Perry, Jason S. Perry, Scott. C.E Perry, Tab WR/KOR Peters, Frank OT Peterson, Ben LB/LS Peterson, Bill LE Pettrey, Aaron k Phillox, Todd QE Phillips, Darius C.E Phillips, Darius C.E Phillips, Carl WR/PR Pickens, Carl WR/PR Pickens, Carl WR/PR Pickening, Clay WR Pillman, Brian LE Petasant, Marquis WR Poe, Bill G. Pollack, David LE Pollack, Mike G. Pollard, Trent G/OT Poole, Nathan RE Pope, Geoffrey C.E Porter, Sean LE Powell, Carl DE Powell, Carl DE Powell, Shawn F Pratt, Germaine LE Pressley, Chris FE Price, Billy C/C Price, Mitchell CB/PR Price, Billy C/C Price, Mitchell CB/PR Price, Billy C/C Price, Mitchell CB/PR Price, Billy C/C Price, Mitchell CB/PR Price, Billy C/C Price, Mitchell CB/PR Price, Billy C/C Price, Mitchell CB/PR Price, Baiah OT Pritchard, Ron LE Pureifory, Dave DT Purify, Maurice WR Purvis, Andre DT/DE NAME POS Query, Jeff WR Quinn, Richard TE	102 76-79 76-79 76-79 76-79 76-79 76-79 76-79 76-79 76-79 76-79 76-79 76-79 76-79 76-79 76-79 76-79 76-79 76-79 78-79 79 79 79 79 79 79 79 79 79 79 79 79 7	Williams UCLA Ohio Pittsburg State San Jose State Ohio State Syracuse Western Michigan Michigan State Nebraska Tennessee Maine Miami (Ohio) Southern Methodist Morehead State Georgia Arizona State Eastern Washington Louisville Alabama Howard Texas A&M Louisville Florida State Wisconsin Ohio State Tulane Ohio State Tulane Ohio State Arizona State Eastern Michigan Nebraska North Carolina COLLEGE Millikin North Carolina	70 87 72 77 248 899 31 655 56 899 155 866 893 300 266 68 899 300 266 68 890 260 260 260 260 260 260 260 260 260 26	Saddler, Rod DE Sadowski, Troy TE Saffold, Saint WR St. Clair, Mike DE St. Louis, Brad LS/TE Sample, Drew TE Sample, Drew TE Sands, Robert Sands, Robert Sands, Robert Santucci, Dan. C Sanu, Mohamed WR Sargent, Kevin OT/G Savage, Tom QB Savage, Tom QB Savage, Tom QB Sawage, Tom QB Sawage, Tom QB Sawage, Tom QB Sawage, Tom QB Sawyer, Ken S Schaffer, J.K. LB Schlegel, Anthony LB Schobel, Matt TE Schorect, Mason TE Schorect, Mason TE Schroeder, Jay QB Schul, Jeff LB Schul, Jeff LB Schul, Jeff LB Scott, Bernard RB/KOR Scott, Bill CB Scott, Darnay WR Scott, Greg DT Scott, Niles DT Scott, Niles DT Scott, Niles DT Scott, Tom OT Scrafford, Kirk. OT Sellers, Lance LB Shade, Sam S Shaw, Eric LB Shaw, Josh CG/S Shaw, Scott CS Shaw, Scott RB/KOR/PR Sheldon, Brady LB Shelling, Chris S Sherman, Rod WR/K Shinners, John G	91 94-96 68 80-82 100-09 119 111-12 107-09 112-15 13-14 192-98 148 92 94-98 74 107 102-05 80-85, 87 117-19 93 81-85 87 109-13 68 894-01 104 118-19 193 90-92 187 95-98 192-94 115-17 198 195-96 195-66 186 197-77	Texas A&M Georgia San Jose State Grambling Southwest Missouri St. Washington West Virignia Notre Dame Rutgers Ohio State Eastern Washington Pittsburgh Washington State Florida State Syracuse Cincinnati Ohio State Texas Christian -89 Stanford Buffalo UCLA Minnesota North Dakota State Abilene Christian Idaho San Diego State Hampton Frostburg State East Carolina Montana Boise State Alabama Louisiana Tech Southern California Michigan State Iowa Alabama Ferris State
43 10 29 42 855 58 62 59 3 68 455 58 67 7 44 51 1 99 99 60 60 29 60 65 93 67 7 26 67 7 3 67 67 7 3 67 67 67 67 67 67 67 67 67 67 67 67 67	McMullen, Kirk TE McNeal, Reggie WR McRae, Tony CB McVea, Torry CB McVea, Warren WR/KOR Meenan, Greg WR Megna, Marc LB Melander, Jon G Melontree, Andrew LB Mesko, Zoltan P Midedendorf, Dave G Miles, Jeromy S Miles, Jeromy S Miller, Caleb LB Miller, John G Mitchell, Mack DE Mitc	'01 '06 '17-19 '19 '68 '87 '87 '00 '92 '80 '13 '92-93 '10-13 '92-93 '10-13 '92-93 '17-19 '11-12 '01-02 '80 '80-83 '94 '98-99 '17 '79-89 '80-83 '94 '98-99 '04-05 '75 '75 '89-94 '10-12 '69-76-78 '19 '10-12 '69-76-78 '19 '96-99 '10-96-99 '10-96-99 '10-96-99 '10-96-99 '10-96-99 '10-96-99 '10-96-99 '10-96-99 '10-96-99 '11 '69-76-99 '19-96-99 '10-96-	Texas Á&M North Carolina A&T Nevada-Las Vegas Houston Bowling Green Richmond Minnesota Baylor Michigan Washington State Massachusetts Houston Arkansas Louisville Penn State Louisiana State Tuskegee Houston Utah Florida Oklahoma Nevada Cincinnati Abilene Christian UCLA Wooster Indiana Morgan State South Carolina Brigham Young Bethune-Cookman Boston College Mississippi Valley St. Nebraska Southwest Texas St. Toledo Texas (none) Southern California Kent State Northwestern Okla. Colorado State	31 32 88 77 50 53,87 4 10 23,24 58,97 81 61 99 67 76 35 13 32 42 56 72,91 97 NO. 89 89 NO.	Perry, Jason S. Perry, Scott. C.E Perry, Tab. WR/KOR Peters, Frank. O.T Peterson, Ben LB/LS Peterson, Bill LE Pettrey, Aaron k Phillox, Todd. QE Phillips, Darius. C.E Phillips, Darius. C.E Phillips, Carl WR/PR Pickens, Carl WR/PR Pickens, Carl WR/PR Pickens, Carl WR/PR Pickens, Carl WR/PR Pickering, Clay WR Pollard, Marian LE Pleasant, Marquis WR Poe, Bill G Pollard, Trent G/OT Poole, Nathan RE Pope, Daniel F Pope, Geoffrey CE Porter, Sean LE Powell, Carl DE Pressley, Chris FE Price, Billy C/G Price, Mitchell CB/PR Price, Bisiah OT Pritchard, Ron LE Pureifory, Dave DT Purfy, Maurice WR Purris, Andre DT/DE NAME POS Rackers, Neil K Randall, Dennis DE NAME POS Rackers, Neil K Randall, Dennis DE	'02-02-02-02-02-02-02-02-02-02-02-02-02-0	Williams UCLA Ohio Pittsburg State San Jose State Ohio State Syracuse Western Michigan Michigan State Nebraska Tennessee Maine Miami (Ohio) Southern Methodist Morehead State Georgia Arizona State Eastem Washington Louisville Alabama Howard Texas A&M Louisville Florida State North Carolina State Wisconsin Ohio State Arizona State Eastern Michigan Nebraska North Carolina COLLEGE Millikin North Carolina	70 87 72 72 48 89 93 31 65 56 68 89 93 36 97 74 76 66 88 93 30 45 55 30 23 36 44 11	Saddler, Rod DE Sadowski, Troy TE Saffold, Saint WR St. Clair, Mike DE St. Louis, Brad LS/TE Sample, Drew TE Sands, Robert S Santucci, Dan C Sanu, Mohamed WR Sargenbacher, Dane WR Sargent, Kevin OT/G Savage, Tom QB Savage, Tom QB Sawyer, Corey CB/PR Sawyer, Ken S Schaffer, J.K LB Schoel, J.K LB Schoel, Matt TE Schoel, Matt TE Schreck, Mason TE	91 '94-96 '68 '80-82 '00-09 '19 '11-12 '07-09 '12-15 '13-14 '92-98 '18 '92 '94-98 '74 '13-14 '07 '02-05 '80-85,'87 '17-19 '93 '81-85 '87 '94-01 '04 '18-19 '93 '94-01 '04 '18-19 '93 '90-92 '87 '95-98 '92-94 '15-17 '99 '76-77 '19 '95-96 '68 '73-77 '10-11	Texas A&M Georgia San Jose State Grambling Southwest Missouri St. Washington West Virginia Notre Dame Rutgers Ohio State Eastern Washington Pittsburgh Washington State Florida State Syracuse Cincinnati Ohio State Texas Christian -89 Stanford Buffalo UCLA Minnesota North Dakota State Abilene Christian Idaho San Diego State Hampton Frostburg State East Carolina Montana Boise State Alabama Louisiana Tech Southern California Michigan State lowa Alabama Ferris State Auburn Southern California Michigan State Lowis Foreits Lowis Garage Ruthern California Michigan State Ruthern California Michigan State Ruthern California Michigan State Ruthern California Michigan State Ruthern California Michigan State Ruthern California Michigan State Ruthern California Michigan State Ruthern California Michigan State Ruthern California Michigan State Ruthern California Michigan State Ruthern California Michigan State Ruthern California Michigan State Ruthern California
43 10 29 42 855 58 62 59 3 68 45 51 42 72 72 99 28 85 60 60 60 60 60 60 60 60 60 60 60 60 60	McMullen, Kirk TE McNeal, Reggie WR McRae, Tony CB McVea, Warren WR/KOR Meehan, Greg WR Megna, Marc LB Melander, Jon G Melontree, Andrew LB Melso, Zoltan P Middendorf, Dave G Miles, Jeromy S Miles, Ostell RB Miller, Caleb LB Miller, Caleb LB Miller, Caleb LB Miller, Hohn G Milles, Horny S Miles, Ostell RB Miller, Caleb LB Miller, Caleb LB Miller, Caleb LB Miller, John G Milne, Brian FB Miller, Kevin LB Michell, Nathony S Mitchell, Anthony S Mitchell, Anthony S Mitchell, Mack DE Mixon, Joe RB Moch, Dontay LB Moch, Dontay LB Monds, Mario DT Montgomery, Cleotha RB/KOR/PR Montoya, Max G/OT Moore, Eric OT Moore, Langston DT Morore, Langston DT Moropa, Melvin S Moore, Langston DT Morapito, Tim DT Morapito, Tim DT Morapito, Tim DT Morapito, Reece RB Moyer, Ken G/OT Muckelroy, Roddrick LB Mulmann, Horst K Munoz, Anthony OT Murray, Rico CB/S Myers, Chip WR	'01 '06 '17-19 '19 '68 '87 '00 '19 '19 '80 '81 '10-13 '92-93 '10-13 '92-93 '104-07 '19 '96-99 '17 '17 '04-06 '79 '101-02 '80 '80-83 '94 '98-99 '04 '04-05 '75 '96 '76-78 '19 '72-73 '80-92 '17-19 '101-12 '69-74 '80-92 '96-99 '07 '76-78 '96 '96-99 '07 '79-79 '79 '79 '79 '79 '79 '79 '79 '79 '79 '	Texas Å&M North Carolina A&T Nevada-Las Vegas Houston Bowling Green Richmond Minnesota Baylor Michigan Washington State Massachusetts Houston Arkansas Louisville Penn State Louisiana State Tuskegee Houston Utah Florida Oklahoma Nevada Cincinnati Abilene Christian UCLA Wooster Indiana Morgan State South Carolina Brigham Young Bethune-Cookman Boston College Mississippi Valley St. Nebraska Southwest Texas St. Toledo Texas (none) Southern California Kent State Northwestern Okla.	31 32 88 77 50 53,87 4 10 23,24 42 58,97 81 81 80 67 72,91 97 77 36 53 71 60 68 14 97 NO. 88 89 NO. 55 89 NO. 80 NO. NO. NO. NO. NO. NO. NO. NO.	Perry, Jason S. Perry, Jason C. C. Perry, Tab WR/KOR Peters, Frank OT Peterson, Ben LB/LS Peterson, Bill LE Pettrey, Aaron k Phillox, Todd QE Phillips, Darius C. Phillips, Darius C. Phillips, Darius C. Phillips, Darius C. Phillips, Darius C. Phillips, Darius C. Phillips, Darius C. Phillips, Darius C. Phillips, Darius C. Phillips, Darius C. Phillips, Darius C. Phillips, Darius C. Phillips, Darius C. Phillips, Darius C. Polkering, Clay WR/PR Pickering, Clay WR/PR Pilman, Brian LE Pollark, Mike G. Pollardk, Trent G/OT Poole, Nathan RE Pope, Daniel Pope, Geoffrey C. Porter, Sean LE Powell, Carl De Powell, Carl De Powell, Carl De Powell, Carl De Powell, Carl De Powell, Carl De Price, Mitchell CB/PR Price, Billy C./C Price, Mitchell CB/PR Price, Billy C./C Price, Mitchell CB/PR Price, Billy C./C Price, Mitchell CB/PR Price, Billy C./C Price, Mitchell CB/PR Price, Billy C./C Price, Mitchell CB/PR Price, Billy C./C Price, Mitchell CB/PR Price, Billy C./C Price, Mitchell CB/PR Price, Mitchell CB/PR Price, Billy C./C Price, Mitchell CB/PR Price, Mitchell CB/PR Price, Billy C./C Price, Mitchell CB/PR Price, Billy C./C Price, Mitchell CB/PR Price, Billy C./C Price, Mitchell CB/PR Price, Billy C./C Price, Mitchell CB/PR Price, Billy C./C Price, Mitchell CB/PR Price, Billy C./C Price, Mitchell CB/PR Price, Billy C./C Price, Mitchell CB/PR Price, Billy C./C Price, Mitchell CB/PR Price, Billy C./C Price, Mitchell CB/PR Price, Billy C./C Price, Mitchell CB/PR Price, Billy C./C Price, Mitchell CB/PR Price, Billy C./C P	102 76-79 105-07 169 199 199 18-19 18-19 199 18-85 184 18-72 190 190 190 190 190 190 190 190 190 190	Williams UCLA Ohio Pittsburg State San Jose State Ohio State Syracuse Western Michigan Michigan State Nebraska Tennessee Maine Miami (Ohio) Southern Methodist Morehead State Georgia Arizona State Eastern Washington Louisville Alabama Howard Texas A&M Louisville Florida State Wisconsin Ohio State Tulane Ohio State Tulane Ohio State Arizona State Eastern Michigan Nebraska North Carolina COLLEGE Millikin North Carolina	70 87 72 77 248 899 31 655 56 899 155 866 893 300 266 68 899 300 266 68 890 260 260 260 260 260 260 260 260 260 26	Saddler, Rod DE Sadowski, Troy TE Saffold, Saint .WR St. Clair, Mike DE St. Louis, Brad LS/TE Sample, Drew TE Samble, Drew TE Sands, Robert .S Santucci, Dan .C Sanu, Mohamed .WR Sargent, Eevin .OT/G Savage, Tom .WR Savage, Tom .DE Sawayer, Corey .CB/PR Sawyer, Ken .S Schaffer, JK .LB Schlegel, Anthony .LB Schlegel, Anthony .LB Schlegel, Anthony .LB Schoel, Mat .TE Schonert, Turk .QB Schreck, Mason .TE Schroeder, Jay .QB Schuh, Jeff .LB Schuh, Jeff .LB Schut, Scott .LB Scott, Bill .CB Scott, Darnay .WR Scott, Tom .OT<	91 '94-96 '68 '80-82 '00-09 '19 '11-12 '07-09 '12-15 '13-14 '92-98 '18 '92 '94-98 '74 '13-14 '07 '02-05 '80-85,'87 '17-19 '93 '81-85 '87 '94-01 '04 '18-19 '93 '94-01 '04 '18-19 '93 '90-92 '87 '95-98 '92-94 '15-17 '99 '76-77 '19 '95-96 '68 '73-77 '10-11	Texas A&M Georgia San Jose State Grambling Southwest Missouri St. Washington West Virignia Notre Dame Rutgers Ohio State Eastern Washington Pittsburgh Washington State Florida State Syracuse Cincinnati Ohio State Texas Christian -89 Stanford Buffalo UCLA Minnesota North Dakota State Abilene Christian Idaho San Diego State Hampton Frostburg State East Carolina Montana Boise State Alabama Louisiana Tech Southern California Michigan State Iowa Alabama Ferris State Auburn Southern California Michigan State Auburn Southern California Southern California Xavier (Ohio)
43 10 29 42 855 58 62 59 3 68 45 51 42 72 72 99 28 85 60 60 60 60 60 60 60 60 60 60 60 60 60	McMullen, Kirk TE McNeal, Reggie WR McRae, Tony CB McVea, Torry CB McVea, Warren WR/KOR Meenan, Greg WR Megna, Marc LB Melander, Jon G Melontree, Andrew LB Melson, Zoltan P Midendorf, Dave G Miller, Caleb LB Miller, Caleb LB Miller, Caleb LB Miller, John G Minchell, Scottl LB Mitchell, Anthony S Mitchell, Anthony S Mitchell, Scott QB Mitz, Alonzo DE Miond, Dontay LB Montoy, Jee RB Moch, Dontay LB Montoya, Max G/OT Moroe, Blake C Moore, Larry G/C Moore, Larry G/C Moore, Larry G/C <	'01 '06 '17-19 '19 '68 '87 '00 '19 '19 '80 '81 '10-13 '92-93 '10-13 '92-93 '104-07 '19 '96-99 '17 '17 '04-06 '79 '101-02 '80 '80-83 '94 '98-99 '04 '04-05 '75 '96 '76-78 '19 '72-73 '80-92 '17-19 '101-12 '69-74 '80-92 '96-99 '07 '76-78 '96 '96-99 '07 '79-79 '79 '79 '79 '79 '79 '79 '79 '79 '79 '	Texas Á&M North Carolina A&T Nevada-Las Vegas Houston Bowling Green Richmond Minnesota Baylor Michigan Washington State Massachusetts Houston Arkansas Louisville Penn State Louisiana State Tuskegee Houston Utah Florida Oklahoma Nevada Cincinnati Abilene Christian UCLA Wooster Indiana Morgan State Souther California Rississippi Valley St. Nebraska Southwest Texas St. Toledo Texas (none) Southern California Kent State Northwestern Okla. Colorado State Alabama	311 322 888 777 500 53,877 4 100 23,244 58,97 811 61 999 677,76 355 133 24 566 72,91 9 97 NO. 89 89 89	Perry, Jason S. Perry, Jason C. C. Perry, Tab WR/KOR Peters, Frank OT Peterson, Ben LB/LS Peterson, Bill LE Pettrey, Aaron k Phillox, Todd QE Phillips, Darius C. Phillips, Darius C. Phillips, Darius C. Phillips, Darius C. Phillips, Darius C. Phillips, Darius C. Phillips, Darius C. Phillips, Darius C. Phillips, Darius C. Phillips, Darius C. Phillips, Darius C. Phillips, Darius C. Phillips, Darius C. Phillips, Darius C. Polkering, Clay WR/PR Pickering, Clay WR/PR Pilman, Brian LE Pollark, Mike G. Pollardk, Trent G/OT Poole, Nathan RE Pope, Daniel Pope, Geoffrey C. Porter, Sean LE Powell, Carl De Powell, Carl De Powell, Carl De Powell, Carl De Powell, Carl De Powell, Carl De Price, Mitchell CB/PR Price, Billy C./C Price, Mitchell CB/PR Price, Billy C./C Price, Mitchell CB/PR Price, Billy C./C Price, Mitchell CB/PR Price, Billy C./C Price, Mitchell CB/PR Price, Billy C./C Price, Mitchell CB/PR Price, Billy C./C Price, Mitchell CB/PR Price, Billy C./C Price, Mitchell CB/PR Price, Mitchell CB/PR Price, Billy C./C Price, Mitchell CB/PR Price, Mitchell CB/PR Price, Billy C./C Price, Mitchell CB/PR Price, Billy C./C Price, Mitchell CB/PR Price, Billy C./C Price, Mitchell CB/PR Price, Billy C./C Price, Mitchell CB/PR Price, Billy C./C Price, Mitchell CB/PR Price, Billy C./C Price, Mitchell CB/PR Price, Billy C./C Price, Mitchell CB/PR Price, Billy C./C Price, Mitchell CB/PR Price, Billy C./C Price, Mitchell CB/PR Price, Billy C./C Price, Mitchell CB/PR Price, Billy C./C Price, Mitchell CB/PR Price, Billy C./C P	102 76-79 776-79 776-79 776-79 799 799 799 84-85 84 85 84 87 87 87 87 87 87 87 87 87 87 87 87 87	Williams UCLA Ohio Pittsburg State San Jose State Ohio State Syracuse Western Michigan Michigan State Nebraska Tennessee Maine Miami (Ohio) Southern Methodist Morehead State Georgia Arizona State Lastern Washington Louisville Alabama Howard Texas A&M Louisville Florida State Wisconsin Ohio State Tulane Ohio State Arizona State Eastern Michigan Nebraska North Carolina COLLEGE Millikin North Carolina COLLEGE Illinois Oklahoma State Texas	70 877 277 248 899 311 655 1122 500 566 899 155 152 28 377 866 688 93 30 455 555 355 350 266 688 399 300 455 555 355 555 556 668 399 300 455 555 355 555 556 668 399 300 455 555 355 555 555 555 555 555 555 555	Saddler, Rod DE Sadowski, Troy TE Saffold, Saint WR St. Clair, Mike DE St. Louis, Brad LSTE Sample, Drew TE Samble, Drew TE Sands, Robert S Santucci, Dan C Sanu, Mohamed WR Sargent, Kevin OT/G Savage, Tom QB Savage, Tom QB Sawyer, Corey CB/PR Sawyer, Ken S Schaffer, J.K LB Schaffer, J.K LB Schoel, Matt TE Schoel, Matt TE Schreck, Mason TE Schreck, Mason TE Schreck, Mason TE Schreck, Bernard RB/KOR Schut, Jeff LB Scht, Bernard RB/KOR Scott, Bill CB Scott, Darnay WR Scott, Jane	91 94-96 68 80-82 (00-09 11-12 (07-09 12-13-14 92-98 18 74 13-14 (07 02-05 80-85,87 19-13-14 (08-98) 18-85 (09-13 68 94-01 (04 18-19 93 99-92 (97-98) 176-77 (19-98) 176-77 (19-98) 176-77 (19-98) 176-77 (19-98) 176-77 (19-10-11) (08,10 17-8) (10-11) (10-1	Texas A&M Georgia San Jose State Grambling Southwest Missouri St. Washington West Virginia Notre Dame Rutgers Ohio State Eastern Washington Pittsburgh Washington State Florida State Syracuse Cincinnati Ohio State Texas Christian -89 Stanford Buffalo UCLA Minnesota North Dakota State Abilene Christian Idaho San Diego State Hampton Frostburg State East Carolina Montana Boise State Alabama Louisiana Tech Southern California Michigan State Iowa Alabama Ferris State Auburn Southern California Michigan State Iowa Alabama Ferris State Auburn Southern California Xavier (Ohio) Texas Fresno State Wichita State North Carolina
43 10 29 20 42 85 85 86 62 59 3 68 45 45 41 42 42 19 99 28 52 93 86 60 60 60 60 60 60 60 60 60 60 60 60 60	McMullen, Kirk TE McNeal, Reggie WR McRae, Tony CB McVea, Torry CB McVea, Warren WR/KOR Meenan, Greg WR Megna, Marc LB Melander, Jon G Melontree, Andrew LB Mesko, Zoltan P Midendorf, Dave G Miles, Jeromy S Miles, Jeromy S Miller, Caleb LB Miller, Caleb LB Miller, John G Miller, John B Miller,	'01 '06 '17-19 '19 '68 '68 '68 '69 '10-13 '92-93 '04-07 '19 '19-2 '17-19 '11-12 '06-99 '17-19 '11-12 '07-75 '96 '96-99 '04-05 '75 '96 '96-99 '04-05 '75 '96 '96-99 '04 '05-05 '76-78 '19 '72-73 '89-94 '10-12 '69-76 '96-99 '07 '02-05	Texas Á&M North Carolina A&T Nevada-Las Vegas Houston Bowling Green Richmond Minnesota Baylor Michigan Washington State Massachusetts Houston Arkansas Louisville Penn State Louisiana State Tuskegee Houston Utah Florida Oklahoma Nevada Cincinnati Abilene Christian UCLA Wooster Indiana Morgan State Souther California Rississippi Valley St. Nebraska Southwest Texas St. Toledo Texas (none) Southern California Kent State Northwestern Okla. Colorado State Alabama	311 322 888 777 500 53,877 4 100 23,244 58,97 811,800 42 58,97 811,800 677 735 133 244 566 72,911 97 97 88 89 89 89 89 89	Perry, Jason S. Perry, Jason C. C. Perry, Tab WR/KOR Peters, Frank OT Peterson, Ben LB/LS. Peterson, Bill LE Pettrey, Aaron k Phillox, Todd QE Phillips, Darius C. Phillips, Darius C. Phillips, Darius C. Phillips, Darius C. Phillips, Darius C. Phillips, Darius C. Phillips, Darius C. Phillips, Darius C. Phillips, Darius C. Phillips, Darius C. Phillips, Darius C. Phillips, Darius C. Phillips, Darius C. Pickering, Clay WR/PR Pickering, Clay WR/PR Pickering, Clay WR/PR Pickering, Clay WR Pillman, Brian LE Polaacht, Marquis WR Poe, Bill C. Pollack, Mike G. Pollard, Trent G/OT Poole, Nathan RE Pople, Daniel Pope, Daniel Pope, Daniel Pope, Daniel Prope, Geoffrey C. Porter, Sean LE Powell, Carl DE Powell, Shawn Fritz, Germaine LE Pressley, Chris FE Price, Billy C. C/C Price, Mitchell CB/PR Price, Billy C. C/C Price, Mitchell CB/PR Price, Billy C. C/C Price, Mitchell CB/PR Price, Billy C. C/C Price, Mitchell CB/PR Price, Billy C. C/C Price, Mitchell CB/PR Price, Billy C. C/C Price, Mitchell CB/PR Price, Maurice WR Purvis, Andre DT/DE Randall, Nenis DE Randall, Nenis DE Randall, Neeston DT Randolph, Al CE Randolph, Thomas CE Randolph, Thomas C. E.	'02-95 '13-15 '03-05 '13-15 '03-05 '13-15 '03-05 '13-15 '03-05 '13-15 '03-05 '13-15 '03-05 '13-15 '03-05 '13-15 '03-05 '13-15 '03-05 '13-15 '03-05 '13-15 '03-05 '13-15 '03-05 '13-15 '19-	Williams UCLA Ohio Pittsburg State San Jose State Ohio State Syracuse Western Michigan Michigan State Nebraska Tennessee Maine Miami (Ohio) Southern Methodist Morehead State Georgia Arizona State Lastern Washington Louisville Alabama Howard Texas A&M Louisville Florida State Wisconsin Ohio State Tulane Ohio State Arizona State Arizona State Eastern Michigan Nebraska North Carolina COLLEGE Millikin North Carolina COLLEGE Illinois Oklahoma State Texas Lowa Kansas State	70 87 72 77 248 899 311 655 566 899 744 766 688 339 369 645 330 323 364 11 99,70 56 666	Saddler, Rod. DE Sadowski, Troy. TE Sadfold, Saint. WR St. Clair, Mike. DE St. Louis, Brad. LS/TE Sample, Drew. TE Sample, Drew. TE Samble, Drew. TE Sands, Robert. S Santucci, Dan. C Sanu, Mohamed. WR Sanzenbacher, Dane. WR Sargent, Kevin. OT/G Savage, Tom. QB Sawage, Tom. QB Sawyer, Corey. CB/PR Sawyer, Corey. CB/PR Sawyer, Ken. S Schaffer, J.K. LB Schlegel, Anthony. LB Schobel, Matt. TE Schonert, Turk. QB Schreck, Mason. TE Schonert, Turk. QB Schreck, Mason. TE Schoreder, Jay. QB Schuh, Jeff. LB Schutt, Scott. LB Scott, Bernard. RB/KOR Scott, Bill. CB Scott, Darnay. WR Scott, Bill. CB Scott, Darnay. WR Scott, Niles. DT Scott, Niles. DT Scott, Niles. DT Scott, Niles. DT Scott, Tom. OT Scellers, Lance. LB Shade, Sam. S Shaw, Eric. LB Shaw, Josh. CB/S Shaw, Sedrick. RB Shelly, Willie. RB/KOR/PR Sheldon, Brady. LB Shelling, Chris. LB Shelling, Chris. LB Shelling, Chris. LB Shelling, Chris. LB Shelling, Chris. LB Shelling, Chris. LB Shelling, Chris. LB Shirley, Jordan. WR Shirley, Jason. DT/G Shumon, Ron. LB Simmons, Civde. DE	91 94-96 68 80-82 100-09 119 11-12 107-09 12-15 14 13-14 192-98 18 92 194-98 74 13-14 107 102-05 80-85, 87 17-19 93 81-85 87 195-98 194-01 104 18-19 193 195-96 68 173-77 10-11 198 195-96 198 178-10 108, 110 178 198-06 198	Texas A&M Georgia San Jose State Grambling Southwest Missouri St. Washington West Virginia Notre Dame Rutgers Ohio State Eastern Washington Pittsburgh Washington State Florida State Syracuse Cincinnati Ohio State Texas Christian -89 Stanford Buffalo UCLA Minnesota North Dakota State Abilene Christian Idaho San Diego State Hampton Frostburg State East Carolina Montana Boise State Alabama Louisiana Tech Southern California Michigan State lowa Alabama Ferris State Auburn Southern California Xavier (Ohio) Texas Fresno State Wichita State North Carolina Western Carolina
43 10 29 20 42 855 58 62 59 3 68 455 51 42 21 19 99 99 80 60 60 29 60 60 65 93 36 67 73 56 67 73 56 67 73 56 73 74 74 74 75 76 76 76 76 76 76 76 76 76 76 76 76 76	McMullen, Kirk TE McNeal, Reggie WR McRae, Tony CB McYea, Tonry CB McVea, Warren WR/KOR Meehan, Greg WR Megna, Marc LB Melander, Jon G Melontree, Andrew LB Melsko, Zoltan P Middendorf, Dave G Miles, Jeromy S Miles, Ostell RB Miller, Caleb LB Miller, Caleb LB Miller, Labeb LB Miller, John G Milne, Brian FB Minter, Kevin LB Mitchell, Mack DE Mitchell, Mack DE Mitchell, Anthony S Mitchell, Anthony S Mitchell, Scott QB Mitchell, Scott QB Moch, Dontay LB Monds, Mario DT Montgomery, Cleotha RB/KOR/PR Montoya, Max G/OT Moore, Eric OT Moore, Eric OT Moore, Lamy G/C Moore, Lamy G/C Moore, Lamy G/C Moore, Lamy G/C More, Maulty DT Morabito, Tim DT Morabito, Tim DT Morabito, Tim DT Morabito, Tim DT Morabito, Tim DT Morabito, Tim DT Morabito, Tim DT Morabito, Tim DT Morabito, Tim DT Morabito, Tim DT Morabito, Tim DT Morabito, Tim CB Muhlmann, Horst K Munoz, Anthony OT Murray, Rico CB/S Myers, Chip WR Myers, Michael DT Myles, Reggie CB/S	'01 '06 '17-19 '19 '68 '87 '87 '00 '19 '80 '81 '10-13 '92-93 '104-07 '19 '96-99 '17 '19 '19-12 '17-19 '11-12 '01-02 '80 '80-83 '94 '98-99 '04 '04-05 '75 '80-83 '89-94 '10-12 '69-76-78 '19 '10-12 '69-76-78 '19 '10-12 '10	Texas Á&M North Carolina A&T Nevada-Las Vegas Houston Bowling Green Richmond Minnesota Baylor Michigan Washington State Massachusetts Houston Arkansas Louisville Penn State Louisiana State Tuskegee Houston Utah Florida Oklahoma Nevada Cincinnati Abilene Christian UCLA Wooster Indiana Morgan State South Carolina Brigham Young Bethune-Cookman Boston College Mississippi Valley St. Nebraska Southwest Texas St. Toledo Texas (none) Southern California Kent State Northwestern Okla. Colorado State Alabama Alabama	311 322 888 777 500 53,877 4 100 23,244 58,97 811 61 999 677,76 355 133 24 566 72,91 9 97 NO. 89 89 89	Perry, Jason S. Perry, Scott C. Perry, Scott C. Perry, Tab WR/KOR Peters, Frank O. Peterson, Ben LB/LS Peterson, Bill LE Peterson, Bill LE Pettrey, Aaron k Phillos, Darius CE Phillips, Darius CE Phillips, Ray LE Phillips, Ray LE Pickens, Carl WR/PR Pickering, Clay WR Pilman, Brian LE Pleasant, Marquis WR Poe, Bill G. Collack, David LE Pollack, Mike G. Gollard, Trent G/O1 Pollard, Trent G/O1 Pollard, Trent G/O1 Pope, Geoffrey CE Pope, Geoffrey CE Powell, Carl DE Powell, Carl DE Powell, Carl DE Powell, Carl DE	'02-95 '13-15 '03-05 '13-15 '03-05 '13-15 '03-05 '13-15 '03-05 '13-15 '03-05 '13-15 '03-05 '13-15 '03-05 '13-15 '03-05 '13-15 '03-05 '13-15 '03-05 '13-15 '03-05 '13-15 '03-05 '13-15 '19-	Williams UCLA Ohio Pittsburg State San Jose State Ohio State Syracuse Western Michigan Michigan State Nebraska Tennessee Maine Miami (Ohio) Southern Methodist Morehead State Georgia Arizona State Lastern Washington Louisville Alabama Howard Texas A&M Louisville Florida State Wisconsin Ohio State Tulane Ohio State Arizona State Arizona State Eastern Michigan Nebraska North Carolina COLLEGE Millikin North Carolina COLLEGE Illinois Oklahoma State Texas Lowa Kansas State	70 87 72 77 248 899 311 655 566 899 300 263 364 41 199,70 56 696 25	Saddler, Rod DE Sadowski, Troy TE Saffold, Saint WR St. Clair, Mike DE St. Louis, Brad LSTE Sample, Drew TE Samble, Drew TE Sands, Robert S Santucci, Dan C Sanu, Mohamed WR Sargent, Kevin OT/G Savage, Tom QB Savage, Tom QB Sawyer, Corey CB/PR Sawyer, Ken S Schaffer, J.K LB Schaffer, J.K LB Schoel, Matt TE Schoel, Matt TE Schreck, Mason TE Schreck, Mason TE Schreck, Mason TE Schreck, Bernard RB/KOR Schut, Jeff LB Scht, Bernard RB/KOR Scott, Bill CB Scott, Darnay WR Scott, Jane	91 94-96 68 80-82 100-09 119 111-12 107-09 112-15 14 13-14 192-98 18 92-94-98 74 107 102-05 80-85,87 117-19 193 81-85 87 193 81-85 87 194-01 148-19 193 90-92 87 195-98 192-94 115-17 199 195-96 198 176-77 10-11 108,110 198 198 198-96 198 198-96 198 181-86	Texas A&M Georgia San Jose State Grambling Southwest Missouri St. Washington West Virginia Notre Dame Rutgers Ohio State Eastern Washington Pittsburgh Washington State Florida State Syracuse Cincinnati Ohio State Texas Christian -89 Stanford Buffalo UCLA Minnesota North Dakota State Abilene Christian Idaho San Diego State Hampton Frostburg State East Carolina Montana Boise State Alabama Louisiana Tech Southern California Michigan State Iowa Alabama Ferris State Auburn Southern California Michigan State Iowa Alabama Ferris State Auburn Southern California Xavier (Ohio) Texas Fresno State Wichita State North Carolina

(Pla	yer history — all-time ro	ster, cor	ntinued)	24	Thompson, Lamont S	'02	Washington State	51	White, LeonLB	'86-91	Brigham Young
1	, or riverery air time re-	0.0., 00.	1	93	Thompson, MikeNT	'98	Wisconsin		White, MarvinS		
	0:1:	100.00	Maria de la compansión de la compansión de la compansión de la compansión de la compansión de la compansión de	97	Thornton, JohnDT		West Virginia		White, MikeDT		Albany State (Ga.)
	Simpkins, RonLB		Michigan	83	Thornton, ReggieWR		Bowling Green		White, SheldonCB		Miami (Ohio)
	Simpson, JeromeWR		Coastal Carolina	51	Thurman, OdellLB		Georgia		White, ShermanDE		California
90,92	Sims, PatDT	00-12, 13		77	Tigges, MarkOT		Western Illinois		Whiteside, KeyonLB		Tennessee
0.4	Cima Daggia TE	107	Auburn Northern Illinois	58,51	Tovar, Steve LB		Ohio State	75	Whitley, Wilson	'77-82	Houston
84 70		'96 90	Nebraska	51	Townsend, BrianLB		Michigan		Whitten, Bobby OT		Kansas
51			Grand Valley State	25	Trent, MorganCB		Michigan		Whittington, Bernard DT/DE		Indiana
45			Lamar	59	Truitt, GregLS	94-99	Penn State		Whitworth, Andrew OT/G		Louisiana State
11		,00° ,00° ,00°	Oregon	84 96	Trumpy, BobTE/WR	00-77 200 04	Utah Califomia		Wilcots, SolomonS/CB		Colorado
81			Stanford	53	Tuatagaloa, NatuDE		Pittsburgh	4,12	Wilhelm, ErikQB	09-91, 93	
71				91,68	Tumulty, TomLB Tupou, JoshDT	'17 ₋ 10	Colorado	64	Wilkerson, Ben C	'05-06	Oregon State Louisiana State
	Ciliui, 7 uldi Cilii	00 10, 11	Alabama	43	Turner, ClemRB	'69	Cincinnati		Wilkins, MarcusLB		Texas
70	Smith, ArtieDE	'94-96	Louisiana Tech	22	Turner, DeaconRB/KOR	78.80	San Diego State		Wilkinson, Dan DT/DE		Ohio State
91			Texas Christian	35	Turner, JimmyCB	'83-86	UCLA		Williams, AlfredLB/DE		Colorado
94			Arkansas	61	Tuten, MelvinOT/TE	95-96	Syracuse		Williams, BobbieG		Arkansas
25			North Alabama	84	Tweet, RodneyWR	'87	South Dakota		Williams, DarrylS		
60			Southern Illinois	17,83	Twyner, GunnardWR		Western Illinois	01	villano, banyi	02 00,00	Miami (Fla.)
31,40		15-17	Fresno State	11,00	•		TTOCKOTT IIIITOK	69	Williams, DeShawn DT	'16	Clemson
31	Smith, FletcherCB/S/P	'68-71	Tennessee State		<u> </u>				Williams, EdRB		Langston
62	Smith, GaryG	'84	Virginia Tech	NO.	NAME POS.	YRS.	COLLEGE		Williams, GaryWR		Ohio State
76	Smith, JeffDE	'87	Earlham College	81	Utecht, BenTE	'08-09	Minnesota		Williams, Jarveon RB		Texas-San Antonio
90			Missouri		Uzomah, C.JTE	'15-19	Auburn	33	Williams, Jim DB	'69	Alcorn State
62		'87	Miami (Ohio)		_ V			40	Williams, MadieuS/CB	'04-07	Maryland
83			Utah State				0011505	6	Williams, MonkWR	'68	Arkansas AM&N
68	Smith, RonDT	'02	Lane College	NO.			COLLEGE		Williams, Nick (changed name		
66,99	, o the object of the obje	10.4.00.100	0.0.1.0	37	Vakapuna, FuiFB		Brigham Young		Williams, ReggieLB		Dartmouth
96				81	Verser, DavidWR/KOR		Kansas		Williams, RoyS		Oklahoma
24			San Jose State	59	Vigil, NickLB	'16-19	Utah State		Williams, ShawnS		Georgia
59 22			Mississippi	78	Vincent, TedDT		Wichita State		Williams, StepfretWR		Northeast Louisiana
51			Florida Auburn	34	Vinson, Fernandus S		North Carolina State		Williams, TonyDT		Memphis
48			Los Angeles State	11	Vitiello, Sandro K		Massachusetts		Williams, Trayveon RB		Texas A&M
52		,00 ,08 ,00	Arizona	67	von Oelhoffen, Kimo NT/DT	94-99	Boise State		Willis, DamionWR Willis, FredRB		Troy Boston College
83		'68-69	Utah		— W						Kansas State
								75			
79	Stallings Ramondo DF			NO.	NAME POS.	YRS.	COLLEGE		Willis, Jordan DE		
79 70		'94-98	San Diego State		NAME POS.		COLLEGE Tennessee	40	Wilson, Brandon S/KOR	'17-19	Houston
79 70 84	Steele, GlenDT/DE	'94-98 '98-03		26	Wade, JonathanCB	'10	Tennessee	40 27	Wilson, BrandonS/KOR Wilson, Gibril	'17-19 '10-11	Houston Tennessee
70	Steele, GlenDT/DE Stegall, MiltWR/KOR	'94-98 '98-03 '92-94	San Diego State Michigan	26 63	Wade, JonathanCB Wagner, RayOT	'10 '82	Tennessee Kent State	40 27 46	Wilson, Brandon S/KOR Wilson, Gibril S Wilson, Joe RB	'17-19 '10-11 '73	Houston Tennessee Holy Cross
70 84	Steele, GlenDT/DE Stegall, MiltWR/KOR Steinbach, EricG	'94-98 '98-03 '92-94	San Diego State Michigan Miami (Ohio)	26	Wade, Jonathan CB Wagner, Ray OT Walker, Bracey S	'10 '82 '94-96	Tennessee Kent State North Carolina	40 27 46 67	Wilson, Brandon S/KOR Wilson, Gibril S Wilson, Joe RB Wilson, Mike OT/RB	'17-19 '10-11 '73 '69-70	Houston Tennessee Holy Cross Dayton
70 84 65	Steele, Glen	'94-98 '98-03 '92-94 '03-06 '07	San Diego State Michigan Miami (Ohio) Iowa	26 63 27 59	Wade, JonathanCB Wagner, RayOT	'10 '82 '94-96 '88-92	Tennessee Kent State	40 27 46 67 77	Wilson, Brandon S/KOR Wilson, Gibril S Wilson, Joe RB Wilson, Mike OT/RB Wilson, Mike OT	'17-19 '10-11 '73 '69-70 '78-85	Houston Tennessee Holy Cross
70 84 65 69 75 61	Steele, Glen	'94-98 '98-03 '92-94 '03-06 '07 '99-02 '10	San Diego State Michigan Miami (Ohio) Iowa Ohio State North Carolina A&T Iowa State	26 63 27 59	Wade, Jonathan CB Wagner, Ray. OT Walker, Bracey S Walker, Kevin LB Walker, Rick TE Wallerstedt, Brett LB	'10 '82 '94-96 '88-92 '77-79 '94-96	Tennessee Kent State North Carolina Maryland	40 27 46 67 77 35 55,57	Wilson, Brandon S/KOR Wilson, Gibril S Wilson, Joe RB Wilson, Mike OT/RB Wilson, Mike OT Wilson, Quincy RB Wilson, Reinard LB/DE	'17-19 '10-11 '73 '69-70 '78-85 '06-07 '97-02	Houston Tennessee Holy Cross Dayton Georgia
70 84 65 69 75 61 53	Steele, Glen DT/DE Stegall, Milt WR/KOR Steinbach, Eric. G Stepanovich, Alex C Stephens, Jamain OT/TE Stephens, Reggie C Stephens, Santo LB	'94-98 '98-03 '92-94 '03-06 '07 '99-02 '10 '94	San Diego State Michigan Miami (Ohio) Iowa Ohio State North Carolina A&T Iowa State Temple	26 63 27 59 88,83	Wade, Jonathan CB Wagner, Ray OT Walker, Bracey S Walker, Kevin LB Walker, Rick TE Wallerstedt, Brett LB Walsh, John QB	'10 '82 '94-96 '88-92 '77-79 '94-96 '95	Tennessee Kent State North Carolina Maryland UCLA	40 27 46 67 77 35 55,57	Wilson, Brandon S/KOR Wilson, Gibril S Wilson, Joe RB Wilson, Mike OT/RB Wilson, Mike OT Wilson, Quincy RB	'17-19 '10-11 '73 '69-70 '78-85 '06-07 '97-02	Houston Tennessee Holy Cross Dayton Georgia West Virginia Florida State
70 84 65 69 75 61 53	Steele, Glen DT/DE Stegall, Milt	'94-98 '98-03 '92-94 '03-06 '07 '99-02 '10 '94 '04-05	San Diego State Michigan Miami (Ohio) Iowa Ohio State North Carolina A&T Iowa State Temple Michigan	26 63 27 59 88,83 91	Wade, Jonathan CB Wagner, Ray OT Walker, Bracey S Walker, Kevin LB Walker, Rick TE Waller, Rick LB Walsh, John QB Walter, Dave QB	'10 '82 '94-96 '88-92 '77-79 '94-96 '95	Tennessee Kent State North Carolina Maryland UCLA Arizona State Brigham Young Michigan Tech	40 27 46 67 77 35 55,57	Wilson, Brandon S/KOR Wilson, Gibril S Wilson, Joe RB Wilson, Mike OT/RB Wilson, Mike OT Wilson, Quincy RB Wilson, Reinard LB/DE	'17-19 '10-11 '73 '69-70 '78-85 '06-07 '97-02	Houston Tennessee Holy Cross Dayton Georgia West Virginia Florida State
70 84 65 69 75 61 53 95	Steele, Glen DT/DE Stegall, Milt WR/KOR Steinbach, Eric G Stepanovich, Alex C Stephens, Jamain OT/TE Stephens, Reggie C Stephens, Santo LB Stevens, Larry LB Stewart, Tony. TE	'94-98 '98-03 '92-94 '03-06 '07 '99-02 '10 '94 '04-05 '02-06	San Diego State Michigan Miami (Ohio) Iowa Ohio State North Carolina A&T Iowa State Temple Michigan Penn State	26 63 27 59 88,83 91 10 11 63	Wade, Jonathan CB Wagner, Ray. OT Walker, Bracey S Walker, Kevin LB Walker, Rick TE Wallerstedt, Brett LB Walsh, John. QB Walter, Dave QB Walter, Joe OT	'10 '82 '94-96 '88-92 '77-79 '94-96 '95 '87 '85-97	Tennessee Kent State North Carolina Maryland UCLA Arizona State Brigham Young Michigan Tech Texas Tech	40 27 46 67 77 35 55,57 32	Wilson, Brandon S/KOR Wilson, Gibril S Wilson, Joe RB Wilson, Mike OT/RB Wilson, Mike OT Wilson, Wilson, Quincy RB Wilson, Reinard LB/DE Wilson, Stanley RB Winans, Tydus WR	'17-19 '10-11 '73 '69-70 '78-85 '06-07 '97-02 '83-84,'86	Houston Tennessee Holy Cross Dayton Georgia West Virginia Florida State 5, 88 Oklahoma Fresno State
70 84 65 69 75 61 53 95 86	Steele, Glen DT/DE Stegall, Milt WR/KOR Steinbach, Eric. G Stepanovich, Alex C Stephens, Jamain OT/TE Stephens, Reggie C Stephens, Santo LB Stevens, Larry LB Stewart, Tony TE Still, Devon DT	'94-98 '98-03 '92-94 '03-06 '07 '99-02 '10 '94 '04-05 '02-06 '12-14	San Diego State Michigan Miami (Ohio) Iowa Ohio State North Carolina A&T Iowa State Temple Michigan Penn State Penn State	26 63 27 59 88,83 91 10 11 63 83	Wade, Jonathan CB Wagner, Ray OT Walker, Bracey S Walker, Kevin LB Walker, Rick TE Wallerstedt, Brett LB Walsh, John QB Walter, Dave QB Water, Joe OT Walter, Kevin WR	'10 '82 '94-96 '88-92 '77-79 '94-96 '95 '87 '85-97 '03-05	Tennessee Kent State North Carolina Maryland UCLA Arizona State Brigham Young Michigan Tech Texas Tech Eastern Michigan	40 27 46 67 77 35 55,57 32 83 73	Wilson, Brandon S/KOR Wilson, Gibrii S Wilson, Gibrii RB Wilson, Joe RB Wilson, Mike OT/RB Wilson, Mike OT Wilson, Quincy RB Wilson, Reinard LB/DE Wilson, Stanley RB Winans, Tydus WR Winston, Eric OT	'17-19 '10-11 '73 '69-70 '78-85 '06-07 '97-02 '83-84,'86	Houston Tennessee Holy Cross Dayton Georgia West Virginia Florida State 38 Oklahoma Fresno State Miami (Fla.)
70 84 65 69 75 61 53 95 86 75	Steele, Glen DT/DE Stegall, Milt	'94-98 '98-03 '92-94 '03-06 '07 '99-02 '10 '94 '04-05 '02-06 '12-14 '10	San Diego State Michigan Miami (Ohio) Iowa Ohio State North Carolina A&T Iowa State Temple Michigan Penn State Penn State Fresno State	26 63 27 59 88,83 91 10 11 63 83 75	Wade, Jonathan CB Wagner, Ray OT Walker, Bracey S Walker, Kevin LB Walker, Rick TE Wallerstedt, Brett LB Walsh, John QB Walter, Dave QB Walter, Joe OT Walter, Kevin WR Walters, Kevin OT	'10 '82 '94-96 '88-92 '77-79 '94-96 '95 '87 '85-97 '03-05 '72-74	Tennessee Kent State North Carolina Maryland UCLA Arizona State Brigham Young Michigan Tech Texas Tech Eastern Michigan Syracuse	40 27 46 67 77 35 55,57 32 83 73 60	Wilson, Brandon S/KOR Wilson, Gibril S Wilson, Gibril RB Wilson, Joe RB Wilson, Mike OT/RB Wilson, Mike OT Wilson, Quincy RB Wilson, Reinard LB/DE Wilson, Stanley RB Winans, Tydus WR Winston, Eric OT Withycombe, Mike OT	'17-19 '10-11 '73 '69-70 '78-85 '06-07 '97-02 '83-84,'86 '96 '14-17	Houston Tennessee Holy Cross Dayton Georgia West Virginia Florida State 38 Oklahoma Fresno State Miami (Fla.) Fresno State
70 84 65 69 75 61 53 95 86 75 3	Steele, Glen DT/DE Stegall, Milt WR/KOR Steinbach, Eric G Stepanovich, Alex C Stephens, Jamain OT/TE Stephens, Reggie C Stephens, Santo LB Stevens, Larry LB Stewart, Tony TE Still, Devon DT Stiltser, Clint K Stofa, John QB	'94-98 '98-03 '92-94 '03-06 '07 '99-02 '10 '94 '04-05 '02-06 '12-14 '10 '68-69	San Diego State Michigan Miami (Ohio) Iowa Ohio State North Carolina A&T Iowa State Temple Michigan Penn State Penn State Fenso State Buffalo	26 63 27 59 88,83 91 10 11 63 83 75 32	Wade, Jonathan CB Wagner, Ray OT Walker, Bracey S Walker, Kevin LB Walker, Rick TE Waller, Rick LB Walsh, John QB Walter, Dave QB Walter, Joe OT Walter, Kevin WR Walter, Stan OT Walton, Mark RB	'10 '82 '94-96 '88-92 '77-79 '94-96 '95 '87 '85-97 '03-05 '72-74 '18	Tennessee Kent State North Carolina Maryland UCLA Arizona State Brigham Young Michigan Tech Texas Tech Eastern Michigan Syracuse Miami (Fla.)	40 27 46 67 77 35 55,57 32 83 73 60 30,31	Wilson, Brandon S/KOR Wilson, Gibril S Wilson, Joe RB Wilson, Mike OT/RB Wilson, Mike OT/RB Wilson, Mike OT Wilson, Quincy RB Wilson, Reinard LB/DE Wilson, Stanley RB Winans, Tydus WR Winston, Eric OT Withycombe, Mike OT	'17-19 '10-11 '73 '69-70 '78-85 '06-07 '97-02 '83-84,'86 '96 '14-17 '91-92 '88-91	Houston Tennessee Holy Cross Dayton Georgia West Virginia Florida State , 38 Oklahoma Fresno State Miami (Fla.) Fresno State Newada-Las Vegas
70 84 65 69 75 61 53 95 86 75 3 15 96,67	Steele Glen DT/DE Stegall, Milt WR/KOR Steinbach, Eric. G Stepanovich, Alex C Stephens, Jamain OT/TE Stephens, Reggie C Stephens, Santo LB Stevens, Larry LB Stevens, Larry LB Stewart, Tony TE Still, Devon DT Stitser, Clint K Stofa, John QAB Stubbs, Daniel DE	'94-98 '98-03 '92-94 '03-06 '07 '99-02 '10 '94 '04-05 '02-06 '12-14 '10 '68-69 '91-93	San Diego State Michigan Miami (Ohio) Iowa Ohio State North Carolina A&T Iowa State Temple Michigan Penn State Penn State Fresno State Buffalo Miami (Fla.)	266 633 227 599 88,83 91 100 111 633 833 755 322 51	Wade, Jonathan CB Wagner, Ray OT Walker, Bracey S Walker, Kevin LB Walker, Rick TE Wallerstedt, Brett LB Walsh, John QB Walter, Dave QB Walter, Joe OT Walter, Kevin WR Walters, Stan OT Walton, Mark RB Ward, David LB	'10 '82 '94-96 '88-92 '77-79 '94-96 '95 '87 '85-97 '03-05 '72-74 '18	Tennessee Kent State North Carolina Maryland UCLA Arizona State Brigham Young Michigan Tech Texas Tech Eastern Michigan Syracuse Miami (Fla.) Southern Arkansas	40 27 46 67 77 35 55,57 32 83 73 60 30,31 47	Wilson, Brandon S/KOR Wilson, Gibril S Wilson, Gibril S Wilson, Ge RB Wilson, Mike OT/RB Wilson, Mike OT Wilson, Quincy RB Wilson, Reinard LB/DE Wilson, Stanley RB Winans, Tydus WR Winston, Eric OT Withycombe, Mike OT Woods, Ickey FB Worley, Chris LB	'17-19 '10-11 '73 '69-70 '78-85 '06-07 '97-02 '83-84,'86 '96 '14-17 '91-92 '88-91 '18	Houston Tennessee Holy Cross Dayton Georgia West Virginia Florida State , 88 Oklahoma Fresno State Miami (Fla.) Fresno State Nevada-Las Vegas Ohio State
70 844 65 69 75 61 53 95 86 75 3 15 96,67	Steele, Glen DT/DE Stegall, Milt WR/KOR Steinbach, Eric G Stepanovich, Alex C Stephens, Jamain OT/TE Stephens, Reggie L Steyens, Santo LB Stevens, Larry LB Stevens, Larry TE Still, Devon DT Stitser, Clint K Stofa, John QB Stubbs, Daniel DE Sugs, Shafer S	'94-98 '98-03 '92-94 '03-06 '07 '99-02 '10 '94 '04-05 '02-06 '12-14 '10 '68-69 '91-93 '80	San Diego State Michigan Miami (Ohio) Iowa Ohio State North Carolina A&T Iowa State Temple Michigan Penn State Penn State Penn State Buffalo Miami (Fla.) Ball State	266 63 27 59 88,83 91 10 11 63 83 75 32 51 88	Wade, Jonathan CB Wagner, Ray OT Walker, Bracey S Walker, Kevin LB Walker, Rick TE Wallerstedt, Brett LB Walsh, John QB Walter, Dave QB Walter, Dave OT Walter, Kevin WR Walters, Stan OT Walton, Mark RB Ward, David LB Ware, Derek TE	'10 '82 '94-96 '88-92 '77-79 '94-96 '95 '87 '85-97 '03-05 '72-74 '18 '87 '95	Tennessee Kent State North Carolina Maryland UCLA Arizona State Brigham Young Michigan Tech Texas Tech Eastern Michigan Syracuse Miami (Fla.) Southern Arkansas Central State (Okla.)	40 27 46 67 77 77 35 55,57 32 83 73 63 30,31 47 95	Wilson, Brandon S/KOR Wilson, Gibril S Wilson, Joe RB Wilson, Joe RB Wilson, Mike OT/RB Wilson, Mike OT/RB Wilson, Quincy RB Wilson, Reinard LB/DE Wilson, Stanley RB Winson, Stanley OT Windows Wilson, Reinard CB/DE Winson, Stanley RB Winson, Stanley RB Winans, Tydus WR Winson, Stanley FB Winans, Tydus FB Winans, Tydus FB Winans, Tydus FB Winans, Tydus FB Winans, Tydus FB Winans, Tydus FB Winans, Tydus FB Winans, Tydus FB Worley, Chris LB Worley, Chris LB Wren, Renell DT	'17-19 '10-11 '73 '69-70 '78-85 '06-07 '97-02 '83-84,'86 '96 '14-17 '91-92 '88-91 '18	Houston Tennessee Holy Cross Dayton Georgia West Virginia Florida State 3,88 Oklahoma Fresno State Miami (Fla.) Fresno State Nevada-Las Vegas Ohio State Arizona State
70 84 65 69 75 61 53 95 86 75 3 15 96,67	Steele, Glen DT/DE Stegall, Milt WR/KOR Steinbach, Eric	'94-98 '98-03 '92-94 '03-06 '07 '99-02 '10 '94-05 '02-06 '12-14 '10 '68-69 '91-93 '80 '04	San Diego State Michigan Miami (Ohio) Iowa Ohio State North Carolina A&T Iowa State Temple Michigan Penn State Penn State Fresno State Buffalo Miami (Fla.) Batate Miami (Ohio)	266 63 27 59 88,83 91 10 11 63 83 755 32 51 88 16	Wade, Jonathan CB Wagner, Ray OT Walker, Bracey S Walker, Kevin LB Walker, Rick TE Wallerstedt, Brett LB Walsh, John QB Walter, Dave QB Walter, Joe OT Walter, Kevin WR Walter, Stan OT Walton, Mark RB Ward, David LB Ware, Derek TE Warren, Dewey QB	'10 '82 '94-96 '88-92 '77-79 '94-96 '95 '87 '85-97 '03-05 '72-74 '18 '87 '85 '68	Tennessee Kent State North Carolina Maryland UCLA Arizona State Brigham Young Michigan Tech Texas Tech Eastern Michigan Syracuse Miami (Fla.) Southern Arkansas Central State (Okla.) Tennessee	40 27 46 67 77 35 55,57 32 83 73 600 30,31 47 95 2	Wilson, Brandon S/KOR Wilson, Gibril S Wilson, Joe RB Wilson, Mike OT/RB Wilson, Mike OT/RB Wilson, Mike OT/RB Wilson, Mike OT Wilson, Quincy RB Wilson, Reinard LB/DE Wilson, Stanley RB Winans, Tydus WR Winston, Eric OT Withycombe, Mike OT Woods, Ickey FB Worley, Chris. LB Wren, Renell DT Wright, Anthony QB	'17-19 '10-11 '73 '69-70 '78-85 '06-07 '97-02 '83-84,'86 '96 '14-17 '91-92 '88-91 '18	Houston Tennessee Holy Cross Dayton Georgia West Virginia Florida State 3,88 Oklahoma Fresno State Miami (Fla.) Fresno State Newada-Las Vegas Ohio State Arizona State South Carolina
70 84 65 69 75 61 53 95 86 75 96,67 23 62	Steele, Glen DT/DE Stegall, Milt WR/KOR Steinbach, Eric. G Stepanovich, Alex C Stephens, Jamain OT/TE Stephens, Reggie C Stephens, Santo LB Stevens, Larry LB Stevens, Larry LB Stevens, Larry LB Stevens, Lindy Tony TE Still, Devon DT Stitser, Clint K Stofa, John QB Stubbs, Daniel DE Suggs, Shafer S Sulfsted, Alex OT/G Sunter, Ian K	'94-98 '98-03 '92-94 '03-06 '07 '99-02 '10 '94-05 '02-06 '12-14 '10 '68-69 '91-93 '80 '04 '80	San Diego State Michigan Miami (Ohio) Iowa Ohio State North Carolina A&T Iowa State Temple Michigan Penn State Penn State Penn State Buffalo Miami (Fla.) Ball State Miami (Ohio) (none)	266 633 277 599 88,833 911 110 633 833 755 322 511 818 80	Wade, Jonathan CB Wagner, Ray OT Walker, Bracey S Walker, Kevin LB Walker, Rick TE Wallerstedt, Brett LB Wash, John QB Walter, Joe OT Walter, Kevin WR Walters, Stan OT Walton, Mark RB Ward, David. LB Ware, Derek TE Warren, Dewey QB Warrick, Peter WR/PR	'10 '82 '94-96 '88-92 '77-79 '94-96 '95 '87 '03-05 '72-74 '18 '87 '95 '68 '00-04	Tennessee Kent State North Carolina Maryland UCLA Arizona State Brigham Young Michigan Tech Texas Tech Eastern Michigan Syracuse Miami (Fla.) Southern Arkansas Central State (Okla.) Tennessee Florida State	40 27 46 67 77 35 55,57 32 83 73 60 30,31 47 95 2	Wilson, Brandon S/KOR Wilson, Gibril S Wilson, Gibril S Wilson, Ge RB Wilson, Mike OT/RB Wilson, Mike OT Wilson, Guincy RB Wilson, Reinard LB/DE Wilson, Stanley RB Winans, Tydus WR Winston, Eric OT Withycombe, Mike OT Woods, Ickey FB Worley, Chris LB Wren, Renell DT Wright, Anthony QB Wright, Dana RB	'17-19 '10-11 '73 '69-70 '78-85 '06-07 '97-02 '83-84,'86 '14-17 '91-92 '88-91 '18 '19 '06 '87	Houston Tennessee Holy Cross Dayton Georgia West Virginia Florida State , 38 Oklahoma Fresno State Miami (Fla.) Fresno State Nevada-Las Vegas Ohio State Arizona State South Carolina Findlay
70 84 65 69 75 61 53 95 86 75 3 15 96,67 23 62 19	Steele, Glen DT/DE Stegall, Milt WR/KOR Steinbach, Eric. G Stepanovich, Alex C Stephens, Jamain OT/TE Stephens, Reggie C Stephens, Santo LB Stevens, Larry LB Stevart, Tony. TE Still, Devon DT Stitser, Clint K Stofa, John. QB Stubbs, Daniel DE Suggs, Shafer S Sulfsted, Alex OT/G Sunter, Ian K Sutherland, Keaton G	'94-98 '98-03 '92-94 '03-06 '07 '99-02 '10 '94-05 '02-06 '12-14 '10 '68-69 '91-93 '80 '04	San Diego State Michigan Miami (Ohio) Iowa Ohio State North Carolina A&T Iowa State Temple Michigan Penn State Penn State Penn State Buffalo Miami (Fla.) Ball State Miami (Ohio) (none) Texas A&M	266 633 277 599 88,833 91 110 633 833 755 322 511 888 816 800 92	Wade, Jonathan CB Wagner, Ray OT Walker, Bracey S Walker, Kevin LB Walker, Rick TE Wallerstedt, Brett LB Walsh, John QB Walter, Dave QB Walter, Joe OT Walton, Kevin WR Walters, Stan OT Walton, Mark RB Ward, David LB Ware, Derek TE Warren, Dewey QB Warrick, Peter WR/PR Washington, Adolphus DT	'10 '82 '94-96 '88-96 '88-97 '77-79 '94-96 '95 '87 '72-74 '18 '87 '95 '68 '00-04 '18	Tennessee Kent State North Carolina Maryland UCLA Arizona State Brigham Young Michigan Tech Texas Tech Eastern Michigan Syracuse Miami (Fla.) Southern Arkansas Central State (Okla.) Tennessee Florida State Ohio State	40 27 46 67 77 35 55,57 32 83 73 60 30,31 47 95 2 2 49 75	Wilson, Brandon S/KOR Wilson, Gibril S Wilson, Joe. RB Wilson, Mike OT/RB Wilson, Mike OT/RB Wilson, Mike OT Wilson, Quincy RB Wilson, Reinard LB/DE Wilson, Stanley RB Winans, Tydus WR Winston, Eric OT Withycombe, Mike OT Woods, Ickey FB Worley, Chris LB Wren, Renell DT Wright, Anthony QB Wright, Dana RB Wright, Emie OT	'17-19 '10-11 '73 '69-70 '78-85 '06-07 '97-02 '83-84,'86 '96 '14-17 '91-92 '88-91 '18 '19 '06 '87 '68-71	Houston Tennessee Holy Cross Dayton Georgia West Virginia Florida State 3,88 Oklahoma Fresno State Miami (Fla.) Fresno State Nevada-Las Vegas Ohio State Arizona State South Carolina Findlay Ohio State
70 84 65 69 75 61 53 95 86 75 96,67 23 62 19 74	Steele, Glen DT/DE Stegall, Milt	'94-98 '98-93 '92-94 '03-06 '07 '99-02 '10 '94 '04-05 '02-04 '12-14 '10 '68-69 '93-03 '80 '04 '80 '04 '80 '04	San Diego State Michigan Miami (Ohio) Iowa Ohio State North Carolina A&T Iowa State Temple Michigan Penn State Penn State Fresno State Buffalo Miami (Fla.) Baitate Miami (Ohio) (none) Texas A&M Massachusetts	266 633 277 599 88,833 911 110 111 633 833 755 32 511 888 166 800 902 87	Wade, Jonathan CB Wagner, Ray OT Walker, Bracey S Walker, Kevin LB Walker, Rick TE Wallerstedt, Brett LB Walter, Dave QB Walter, Dave QB Walter, Joe OT Walter, Kevin WR Walters, Stan OT Walton, Mark RB Ward, David LB Ware, Derek TE Warren, Dewey QB Warrick, Peter WR/PR Washington, Adolphus DT Washington, Adolphus DT Washington, Kelley WR	'10 '82 '94-96 '88-92 '77-79 '94-96 '95 '87 '85-97 '03-05 '72-74 '18 '87 '95 '68 '00-04 '18 '03-06 '94-96 '95 '95 '87 '95 '95 '95 '95 '95 '95 '95 '95 '95 '95	Tennessee Kent State North Carolina Maryland UCLA Arizona State Brigham Young Michigan Tech Texas Tech Eastern Michigan Syracuse Miami (Fla.) Southern Arkansas Central State (Okla.) Tennessee Florida State Ohio State Tennessee	40 27 46 67 77 35 55,57 32 83 73 60 30,31 47 95 2 49 75 86	Wilson, Brandon S/KOR Wilson, Gibril S Wilson, Joe RB Wilson, Mike OT/RB Wilson, Mike OT/RB Wilson, Mike OT/RB Wilson, Guincy RB Wilson, Reinard LB/DE Wilson, Stanley RB Winson, Stanley RB Winans, Tydus WR Winston, Eric OT Withycombe, Mike OT Woods, Ickey FB Worley, Chris LB Wren, Renell DT Wright, Anthony QB Wright, Dana RB Wright, Emie OT Wright, James WR	'17-19 '10-11 '73 '69-70 '78-85 '06-07 '97-02 '83-84,'86 '96 '14-17 '91-92 '88-91 '18 '06 '87 '68-71 '14-16	Houston Tennessee Holy Cross Dayton Georgia West Virginia Florida State 3,88 Oklahoma Fresno State Miami (Fla.) Fresno State Nevada-Las Vegas Ohio State Arizona State South Carolina Findlay Ohio State Louisiana State Ohio State Louisiana State
70 84 65 69 75 61 53 95 86 75 96,67 23 62 19 74	Steele, Glen DT/DE Stegall, Milt WR/KOR Steinbach, Eric	'94-98 '98-03 '92-94 '03-06 '07 '99-02 '10 '94 '04-05 '02-06 '12-14 '10 '68-69 '91-93 '80 '04 '80 '04 '80 '04	San Diego State Michigan Miami (Ohio) Iowa Ohio State North Carolina A&T Iowa State Temple Michigan Penn State Penn State Penn State Buffalo Miami (Fla.) Ball State Miami (Ohio) (none) Texas A&M	266 633 277 5988,833 91 100 111 633 755 322 511 88 80 92 87 41	Wade, Jonathan CB Wagner, Ray OT Walker, Bracey S Walker, Kevin LB Walker, Rick TE Wallerstedt, Brett LB Walsh, John QB Walter, Dave QB Walter, Joe OT Walter, Kevin WR Walters, Stan OT Walton, Mark RB Ward, David LB Ware, Derek TE Warren, Dewey QB Warrick, Peter WR/PR Washington, Adolphus DT Washington, Kelley WR Washington, Kelley WR Washington, Kelley WR Washington, Kelley WR	'10 '82 '94-96 '88-92 '77-79 '94-96 '95 '87 '03-05 '72-74 '18 '87 '68 '00-04 '18 '03-06 '85	Tennessee Kent State North Carolina Maryland UCLA Arizona State Brigham Young Michigan Tech Texas Tech Eastern Michigan Syracuse Miami (Fla.) Southern Arkansas Central State (Okla.) Tennessee Florida State Ohio State Tennessee Mississippi Valley St.	40 27 46 67 77 35 55,57 32 83 73 60 30,31 47 95 2 49 75 88 84 2	Wilson, Brandon S/KOR Wilson, Gibril S Wilson, Joe RB Wilson, Mike OT/RB Wilson, Mike OT/RB Wilson, Mike OT/RB Wilson, Reinard LB/DE Wilson, Reinard LB/DE Wilson, Reinard CB/DE Wilson, Stanley RB Winans, Tydus WR Winston, Eric OT Withycombe, Mike OT Withycombe, Mike OT Withycombe, Mike OT Withycombe, Mike OT Withycombe, Mike OT Wight, Chris LB Wren, Renell DT Wight, Anthony QB Wight, Dana RB Wight, Ernie OT Wight, James WR Wright, Lawrence S	'17-19 '10-11 '73 '69-70 '78-85 '06-07 '97-02 '83-84,'86 '96 '14-17 '91-92 '88-91 '18 '19 '06 '87 '68-71 '14-16 '97,'99	Houston Tennessee Holy Cross Dayton Georgia West Virginia Florida State 3,88 Oklahoma Fresno State Miami (Fla.) Fresno State Nevada-Las Vegas Ohio State Arizona State South Carolina Findlay Ohio State Louisiana State Florida
70 84 65 69 75 61 53 95 86 75 3 15 96,67 23 62 41 41	Steele, Glen DT/DE Stegall, Milt WR/KOS Steipanovich, Alex C Stepanovich, Alex C Stephens, Jamain OT/TE Stephens, Reggie C Stephens, Santo LB Stevens, Larry LB Stevens, Larry LB Stevens, Larry DT Stister, Clint K Stofa, John QB Stubbs, Daniel DE Suggs, Shafer S Sulfsted, Alex OT/G Sunter, Ian K Sutherland, Keaton G Swanson, Terry P Szalay, Thatcher G	'94-98 '98-03 '92-94 '03-06 '07 '99-02 '10 '04-05 '02-06 '12-14 '10 '68-69 '91-93 '80 '04 '80 '19-04 '80 '19-02	San Diego State Michigan Miami (Ohio) Iowa Ohio State North Carolina A&T Iowa State Temple Michigan Penn State Penn State Fresno State Buffalo Miami (Fla.) Ball State Miami (Ohio) (none) Texas A&M Massachusetts Montana	266 633 277 59 88,833 91 100 111 633 755 322 511 888 166 800 992 877 411 222	Wade, Jonathan CB Wagner, Ray OT Walker, Bracey S Walker, Kevin LB Walker, Rick TE Wallerstedt, Brett LB Walker, Dave QB Walter, Dave QB Walter, Joe OT Walter, Kevin WR Walters, Stan OT Walton, Mark RB Ward, David LB Ware, Derek TE Warren, Dewey QB Warrick, Peter WR/PR Washington, Kelley WR Washington, Sam CB Washington, Sam CB Washington, Sam CB Walker, Bracey CB	'10 '82 '94-96 '88-92 '77-79 '94-96 '95 '87 '85-97 '03-05 '72-74 '18 '87 '95 '68 '00-04 '18 '03-06 '85 '68	Tennessee Kent State North Carolina Maryland UCLA Arizona State Brigham Young Michigan Tech Texas Tech Eastern Michigan Syracuse Miami (Fla.) Southern Arkansas Central State (Okla.) Tennessee Florida State Ohio State Tennessee Mississippi Valley St. San Diego State	40 27 46 67 77 35 55,57 32 83 73 60 30,31 47 95 2 49 75 86 42	Wilson, Brandon S/KOR Wilson, Gibril S Wilson, Joe RB Wilson, Mike OT/RB Wilson, Mike OT/RB Wilson, Mike OT/RB Wilson, Mike OT Wilson, Quincy RB Wilson, Reinard LB/DE Wilson, Stanley RB Winson, Stanley RB Winans, Tydus WR Winston, Eric OT Withycombe, Mike OT Withycombe, Mike OT Woods, Ickey FB Worley, Chris LB Wren, Renell DT Wright, Anthony QB Wright, Anthony RB Wright, Emie OT Wright, Lawrence S Wyche, Sam QB	'17-19 '10-11 '73 '69-70 '78-85 '06-07 '97-02 '83-84,'86 '96 '14-17 '91-92 '88-91 '18 '19 '06 '68-71 '14-16 '97,'99	Houston Tennessee Holy Cross Dayton Georgia West Virginia Florida State 38 Oklahoma Fresno State Miami (Fla.) Fresno State Miami (Fla.) Fresno State Arizona State Arizona State Arizona State Foothio State Arizona State Louisiana State Louisiana State Louisiana State Fiorida Furman
70 84 65 69 75 61 53 95 86 75 3 15 96,67 23 62 41 41	Steele, Glen DT/DE Stegall, Milt WR/KOR Steinbach, Eric	'94-98 '98-03 '92-94 '03-06 '07 '99-02 '10 '04-05 '02-06 '12-14 '10 '68-69 '91-93 '80 '04 '80 '19-04 '80 '19-02	San Diego State Michigan Miami (Ohio) Iowa Ohio State North Carolina A&T Iowa State Temple Michigan Penn State Penn State Fresno State Buffalo Miami (Fla.) Baitate Miami (Ohio) (none) Texas A&M Massachusetts	266 633 277 5988,833 91 100 111 633 755 322 511 88 80 92 87 41	Wade, Jonathan CB Wagner, Ray OT Walker, Bracey S Walker, Kevin LB Walker, Rick TE Wallerstedt, Brett LB Walter, Dave QB Walter, Dave QB Walter, Joe OT Walter, Kevin WR Walter, Stan OT Walton, Mark RB Ward, David LB Ware, Derek TE Warren, Dewey QB Warrick, Peter WR/PR Washington, Adolphus DT Washington, Kelley WR Washington, Sam CB Washington, Ted RB Washington, Ted RB Washon, Ted RB Washington, Ted RB Washington, Ted RB	'10 '82 '94-96 '88-92 '77-79 '94-96 '85-97 '03-05 '72-74 '18 '87 '95 '68 '00-04 '18 '03-06 '85 '68 '03-08 '03-08	Tennessee Kent State North Carolina Maryland UCLA Arizona State Brigham Young Michigan Tech Texas Tech Eastern Michigan Syracuse Miami (Fla.) Southern Arkansas Central State (Okla.) Tennessee Florida State Ohio State Tennessee Mississippi Valley St. San Diego State Penn State	40 27 46 67 77 35 55,57 32 83 73 60 30,31 47 95 2 49 75 86 42	Wilson, Brandon S/KOR Wilson, Gibril S Wilson, Gibril S Wilson, Joe RB Wilson, Mike OT/RB Wilson, Mike OT/RB Wilson, Mike OT Wilson, Quincy RB Wilson, Reinard LB/DE Wilson, Stanley RB Winson, Stanley RB Winans, Tydus WR Winston, Eric OT Withycombe, Mike OT Withycombe, Mike OT Woods, Ickey FB Worley, Chris LB Wren, Renell DT Wright, Anthony QB Wright, Anthony RB Wright, Ernie OT Wright, James WR Wright, James WR Wright, James WR Wright, James RB Wyche, Sam QB Wynn, Kerry DE	'17-19 '10-11 '73 '69-70 '78-85 '06-07 '97-02 '83-84,'86 '96 '14-17 '91-92 '88-91 '18 '19 '06 '68-71 '14-16 '97,'99	Houston Tennessee Holy Cross Dayton Georgia West Virginia Florida State 3,88 Oklahoma Fresno State Miami (Fla.) Fresno State Arizona State Arizona State Arizona State South Carolina Findlay Ohio State Louisiana State Florida
70 84 65 69 75 61 53 95 86 75 3 3 96,67 23 62 19 74 41 66	Steele, Glen DT/DE Stegall, Milt WR/KOR Stejnbach, Eric. G Stepanovich, Alex C Stephens, Jamain OT/TE Stephens, Reggie C Stephens, Santo LB Stevens, Larry LB Stevens, Larry LB Stevens, Larry LB Stevens, Clint K Stephens, Santo DT Stiltser, Clint K Stofa, John QB Stubbs, Daniel DE Suggs, Shafer S Sulfsted, Alex. OT/G Sunter, Ian K Sutherland, Keaton G Swanson, Terry P Szalay, Thatcher G NAME POS. Tamm, Ralph G	'94-98 '98-93 '92-94 '03-06 '07 '99-02 '10 '94 '04-05 '02-06 '12-14 '10 '08-68-69 '91-93 '80 '19 '69 '02 'YRS.	San Diego State Michigan Miami (Ohio) Iowa Ohio State North Carolina A&T Iowa State Temple Michigan Penn State Penn State Fresno State Buffalo Miami (Fla.) Ball State Miami (Ohio) (none) Texas A&M Massachusetts Montana	266 633 277 599 88,833 91 100 111 633 833 755 322 51 888 166 800 92 87 41 22 33	Wade, Jonathan CB Wagner, Ray OT Walker, Bracey S Walker, Kevin LB Walker, Rick TE Wallerstedt, Brett LB Walsh, John QB Walter, Dave QB Walter, Joe OT Walter, Kevin WR Walters, Stan OT Walton, Mark RB Ward, David LB Ware, Derek TE Warren, Dewey QB Warrick, Peter WR/PR Washington, Adolphus DT Washington, Kelley WR Washington, Kelley WR Washington, Ted RB Watson, Kenny RB	'10 '82 '94-96 '88-92 '77-79 '94-96 '85-97 '03-05 '72-74 '18 '87 '95 '68 '00-04 '18 '03-06 '85 '68 '03-08 '72	Tennessee Kent State North Carolina Maryland UCLA Arizona State Brigham Young Michigan Tech Texas Tech Eastern Michigan Syracuse Miami (Fla.) Southern Arkansas Central State (Okla.) Tennessee Florida State Ohio State Tennessee Mississippi Valley St. San Diego State Penn State Tufts	40 27 46 67 77 32 83 73 60 30,31 47 95 2 49 97 75 86 42 2 14 72	Wilson, Brandon S/KOR Wilson, Gibril S Wilson, Joe RB Wilson, Joe RB Wilson, Mike OT/RB Wilson, Mike OT/RB Wilson, Mike OT/RB Wilson, Reinard LB/DE Wilson, Reinard LB/DE Wilson, Stanley RB Winson, Stanley RB Winson, Stanley RB Worlson, Stanley RB Worlson, Stanley RB Winston, Eric OT Woods, Ickey FB Worley, Chris LB Worley, Chris LB Worley, Chris LB Wren, Renell DT Wright, Anthony QB Wright, Dana RB Wright, Emie OT Wright, James WR Wright, James WR Wright, James WR Wright, Lawrence S Wyche, Sam QB Wynn, Kerry DE	'17-19 '10-11 '73 '69-70 '78-85 '06-07 '97-02 '83-84,'86 '14-17 '91-92 '88-91 '18 '19 '06 '87 '68-71 '14-16 '97,'99 '68-70 '19	Houston Tennessee Holy Cross Dayton Georgia West Virginia Florida State 5, 88 Oklahoma Fresno State Miami (Fla.) Fresno State Nevada-Las Vegas Ohio State Arizona State South Carolina Findlay Ohio State Louisiana State Florida Furman Richmond
70 84 65 69 75 61 53 95 86 75 23 62 19 74 41 66	Steele, Glen DT/DE Stegall, Milt WR/KOR Steinbach, Eric. G Stepanovich, Alex C Stephens, Jamain OT/TE Stephens, Reggie C Stephens, Santo LB Stevens, Larry LB Stevens, Larry LB Stevens, Larry LB Stevens, Larry LB Stevens, Larry LB Stevens, Larry LB Stevens, Larry LB Stevens, Larry LB Stevens, Larry LB Stevens, Larry LB Stevens, Larry LB Stevens, Larry LB Stevens, Larry LB Stevens, Larry LB Stevens, Larry LB Stevens, Larry LB Stevens, LB St	'94-98 '98-94 '92-94 '03-06 '07 '99-02 '10 '04-05 '02-06 '12-14 '10 '68-69 '91-93 '80 '04 '80 '04 '80 '04 '80 '02 YRS. '91 '19 '19 '19 '19 '19 '19 '19 '19 '19	San Diego State Michigan Miami (Ohio) Iowa Ohio State North Carolina A&T Iowa State Temple Michigan Penn State Penn State Fresno State Buffalo Miami (Fla.) Ball State Miami (Ohio) (none) Texas A&M Massachusetts Montana COLLEGE West Chester Florida State	266 633 277 88,833 91 100 111 633 833 751 888 80 92 87 41 22 233 340	Wade, Jonathan CB Wagner, Ray OT Walker, Bracey S Walker, Kevin LB Walker, Rick TE Wallerstedt, Brett LB Walter, Dave QB Walter, Dave QB Walter, Joe OT Walter, Kevin WR Walter, Stan OT Walton, Mark RB Ward, David LB Ware, Derek TE Warren, Dewey QB Warrick, Peter WR/PR Washington, Adolphus DT Washington, Kelley WR Washington, Sam CB Washington, Ted RB Washington, Ted RB Washon, Ted RB Washington, Ted RB Washington, Ted RB	'10 '82 '94-96 '88-92 '77-79 '94-96 '85-97 '03-05 '72-74 '18 '85-97 '00-04 '18 '03-06 '85 '68 '03-08 '72 '03-04 '03-04 '72 '03-04 '03-0	Tennessee Kent State North Carolina Maryland UCLA Arizona State Brigham Young Michigan Tech Texas Tech Eastern Michigan Syracuse Miami (Fla.) Southern Arkansas Central State (Okla.) Tennessee Florida State Ohio State Tennessee Mississippi Valley St. San Diego State Penn State	40 27 46 67 77 32 83 73 60 30,31 47 95 2 49 97 75 86 42 2 14 72	Wilson, Brandon S/KOR Wilson, Gibril S Wilson, Joe RB Wilson, Joe RB Wilson, Mike OT/RB Wilson, Mike OT/RB Wilson, Mike OT/RB Wilson, Reinard LB/DE Wilson, Reinard LB/DE Wilson, Stanley RB Winson, Stanley RB Winson, Stanley RB Worlson, Stanley RB Worlson, Stanley RB Winston, Eric OT Woods, Ickey FB Worley, Chris LB Worley, Chris LB Worley, Chris LB Wren, Renell DT Wright, Anthony QB Wright, Dana RB Wright, Emie OT Wright, James WR Wright, James WR Wright, James WR Wright, Lawrence S Wyche, Sam QB Wynn, Kerry DE	'17-19 '10-11 '73 '69-70 '78-85 '06-07 '97-02 '83-84,'86 '96 '14-17 '91-92 '88-91 '18 '19 '06 '68-71 '14-16 '97,'99	Houston Tennessee Holy Cross Dayton Georgia West Virginia Florida State 38 Oklahoma Fresno State Miami (Fla.) Fresno State Miami (Fla.) Fresno State Arizona State Arizona State Arizona State Findlay Ohio State Louisiana State Louisiana State Fiorida Furman
70 84 65 69 75 61 86 75 3 95 96,67 23 62 19 74 44 66	Steele Glen	'94-98 '98-93 '92-94 '03-06 '07 '99-02 '10 '99-02 '10 '04-05 '02-06 '12-14 '10 '68-69 '91-93 '80 '04 '80 '19-02 YRS. '91 '18-19 '11-15	San Diego State Michigan Miami (Ohio) Iowa Ohio State North Carolina A&T Iowa State Temple Michigan Penn State Penn State Fresno State Buffalo Miami (Fla.) Ball State Miami (Ohio) (none) Texas A&M Massachusetts Montana COLLEGE West Chester Florida State North Carolina	266 633 277 588,833 91 110 633 833 755 322 551 888 61 800 992 877 441 222 333 404 223	Wade, Jonathan CB Wagner, Ray OT Walker, Bracey S Walker, Kevin LB Walker, Rick TE Wallerstedt, Brett LB Walker, Dave QB Walter, Dave QB Walter, Joe OT Walter, Kevin WR Walters, Stan OT Walton, Mark RB Ward, David LB Ware, Derek TE Warren, Dewey QB Warrick, Peter WR/PR Washington, Kelley WR Washington, Sam CB Washington, Ted RB Watson, Pete RB Watson, Pete RB Watson, Pete RB Watson, Pete RB	'10 '82 '94-96 '88-92 '77-79 '94-96 '85-97 '03-05 '72-74 '18 '85-97 '00-04 '18 '03-06 '85 '68 '03-08 '72 '03-04 '03-04 '72 '03-04 '03-0	Tennessee Kent State North Carolina Maryland UCLA Arizona State Brigham Young Michigan Tech Texas Tech Eastern Michigan Syracuse Miami (Fla.) Southern Arkansas Central State (Okla.) Tennessee Florida State Ohio State Tennessee Mississippi Valley St. San Diego State Penn State Urfts Oregon State	40 27 46 67 77 32 83 73 60 30,31 47 95 2 49 97 75 86 42 2 14 72	Wilson, Brandon S/KOR Wilson, Gibril S Wilson, Joe RB Wilson, Joe RB Wilson, Mike OT/RB Wilson, Mike OT/RB Wilson, Mike OT/RB Wilson, Reinard LB/DE Wilson, Reinard LB/DE Wilson, Stanley RB Winson, Stanley RB Winson, Stanley RB Worlson, Stanley RB Worlson, Stanley RB Winston, Eric OT Woods, Ickey FB Worley, Chris LB Worley, Chris LB Worley, Chris LB Wren, Renell DT Wright, Anthony QB Wright, Dana RB Wright, Emie OT Wright, James WR Wright, James WR Wright, James WR Wright, Lawrence S Wyche, Sam QB Wynn, Kerry DE	'17-19 '10-11 '73 '69-70 '78-85 '06-07 '97-02 '83-84,'86 '14-17 '91-92 '88-91 '18 '19 '06 '87 '68-71 '14-16 '97,'99 '68-70 '19	Houston Tennessee Holy Cross Dayton Georgia West Virginia Florida State 5, 88 Oklahoma Fresno State Miami (Fla.) Fresno State Nevada-Las Vegas Ohio State Arizona State South Carolina Findlay Ohio State Louisiana State Florida Furman Richmond
700 844 655 659 659 659 659 659 659 659 659 659	Steele, Glen DT/DE Stegall, Milt WR/KOR Steinbach, Eric. G Stepanovich, Alex C Stephens, Jamain OT/TE Stephens, Reggie C Stephens, Santo LB Stevens, Larry LB Stevens, Larry LB Stevens, Larry LB Stevens, Clint K Stephens, Santo DT Stitiser, Clint K Stofa, John QB Stubbs, Daniel DE Suggs, Shafer S Sulfsted, Alex OT/G Sunter, Ian K Sutherland, Keaton G Swanson, Terry P Szalay, Thatcher G T NAME POS. Tamm, Ralph G Tate, Auden WR/KOR/PR Tate, Brandon WR/KOR/PR Tate, Brandon WR/KOR/PR Tate, Rodney RB	'94-98 '98-93 '92-94 '03-06 '07 '92-92 '10 '99-02 '10 '04-05 '02-06 '12-14 '10 '68-69 '91-93 '80 '19 '69 '02 'YRS. '91 '18-19 '11-15 '82-83	San Diego State Michigan Miami (Ohio) Iowa Ohio State North Carolina A&T Iowa State Temple Michigan Penn State Penn State Penn State Buffalo Miami (Fla.) Ball State Miami (Ohio) (none) Texas A&M Massachusetts Montana COLLEGE West Chester Florida State North Carolina Texas	266 633 277 588,833 91 110 633 833 755 322 551 888 61 800 992 877 441 222 333 404 223	Wade, Jonathan CB Wagner, Ray OT Walker, Bracey S Walker, Kevin LB Walker, Rick TE Wallerstedt, Brett LB Walker, Dave QB Walter, Dave QB Walter, Joe OT Walter, Kevin WR Walter, Stan OT Walton, Mark RB Ward, David LB Ware, Derek TE Warren, Dewey QB Warrick, Peter WR/PR Washington, Kelley WR Washington, Sam CB Waston, Feny RB Watson, Feny RB Watson, Pete RB Watson, Pete RB Watson, Pete RB Watson, Pete RB Wate, Denis CB Weaver, Emanuel NT	'10 '82 '94-96 '88-92 '77-79 '94-96 '85-97 '03-05 '72-74 '18 '85-97 '00-04 '18 '03-06 '85 '68 '03-08 '72 '03-04 '03-04 '72 '03-04 '03-0	Tennessee Kent State North Carolina Maryland UCLA Arizona State Brigham Young Michigan Tech Texas Tech Eastern Michigan Syracuse Miami (Fla.) Southern Arkansas Central State (Okla.) Tennessee Florida State Ohio State Tennessee Mississippi Valley St. San Diego State Penn State Tufts Oregon State Coregon State South Carolina	40 27 46 67 77 32 83 73 60 30,31 47 95 2 49 97 75 86 42 2 14 72	Wilson, Brandon S/KOR Wilson, Gibril S Wilson, Gibril S Wilson, Joe RB Wilson, Mike OT/RB Wilson, Mike OT/RB Wilson, Mike OT/RB Wilson, Reinard LB/DE Wilson, Reinard LB/DE Wilson, Stanley RB Winans, Tydus WR Winston, Eric OT Withycombe, Mike OT Woods, Ickey FB Worley, Chris LB Wren, Renell DT Wright, Anthony QB Wright, Emie OT Wright, James WR Wright, Lawrence S Wyche, Sam QB Wynn, Kerry DE	'17-19 '10-11 '73 '69-70 '78-85 '06-07 '97-02 '83-84,'86 '14-17 '91-92 '88-91 '18 '19 '06 '87 '14-16 '97,'99 '68-70 '19	Houston Tennessee Holy Cross Dayton Georgia West Virginia Florida State 5, 88 Oklahoma Fresno State Miami (Fla.) Fresno State Nevada-Las Vegas Ohio State Arizona State South Carolina Findlay Ohio State Louisiana State Florida Furman Richmond
777 844 846 856 856 857 757 757 857 857 857 857 857 857 857	Steele, Glen	'94-98 '98-93 '92-94 '03-06 '07' '99-02 '10 '04-05 '02-06 '12-14 '10 '68-69 '91-93 '80 '04 '80 '04 '80 '04 '80 '04 '80 '19 '19 '19 '19 '19 '19 '19 '19 '19 '19	San Diego State Michigan Miami (Ohio) Iowa Ohio State North Carolina A&T Iowa State Temple Michigan Penn State Penn State Fresno State Buffalo Miami (Fla.) Ball State Miami (Ohio) (none) Texas A&M Massachusetts Montana COLLEGE West Chester Florida State North Carolina Texas West Virginia	266 633 277 59 88,833 91 111 633 833 755 322 511 888 166 800 92 87 411 233 400 233 70 23	Wade, Jonathan CB Wagner, Ray OT Walker, Bracey S Walker, Kevin LB Walker, Rick TE Wallerstedt, Brett LB Walker, Dave QB Walter, Dave QB Walter, Joe OT Walter, Kevin WR Walter, Stan OT Walton, Mark RB Ward, David LB Ware, Derek TE Warren, Dewey QB Warrick, Peter WR/PR Washington, Kelley WR Washington, Kelley WR Washington, Ted RB Watson, Fete RB Watson, Fete RB Watson, Pete RB Watson, Pete RB Watson, Pete RB Weathersby, Dennis CB Weaver, Emanuel NT Webb, B.W CB	'10 '82 '94-96 '88-92 '77-79 '94-96 '95 '87 '03-05 '72-74 '18 '03-06 '85 '68 '00-04 '18 '03-06 '85 '68 '03-08 '72 '03-04 '82-83 '19 '01-02	Tennessee Kent State North Carolina Maryland UCLA Arizona State Brigham Young Michigan Tech Texas Tech Eastern Michigan Syracuse Miami (Fla.) Southern Arkansas Central State (Okla.) Tennessee Hississippi Valley St. San Diego State Penn State Tufts Oregon State South Carolina College of William & Mary Texas A&M	40 277 46 67 77 35 55,57 32 83 73 60 30,31 47 95 586 42 14 72	Wilson, Brandon S/KOR Wilson, Gibril S Wilson, Gibril S Wilson, Gibril S Wilson, Mike OT/RB Wilson, Mike OT Wilson, Mike OT Wilson, Reinard LB/DE Wilson, Reinard LB/DE Wilson, Stanley RB Winans, Tydus WR Winston, Eric OT Woods, Ickey FB Worley, Chris LB Wren, Renell DT Wright, Anthony QB Wright, Emie OT Wright, Emie OT Wright, Lawrence S Wyche, Sam QB Wynn, Kerry DE NAME POS (none) - Y	17-19 10-11 73 69-70 78-85 06-07 97-02 83-84, 86 96 14-17 91-92 88-91 18 19 06 87 68-71 14-16 97, 99 68-70 19	Houston Tennessee Holy Cross Dayton Georgia West Virginia Florida State , 38 Oklahoma Fresno State Miami (Fla.) Fresno State Nevada-Las Vegas Ohio State Arizona State Arizona State South Carolina Findlay Ohio State Louisiana State Florida Furman Richmond
7/7/84446666995959595959595959595959595959595	Steele Glen	'94-98 '98-03 '92-94 '03-06 '07 '99-02 '10 '99-02 '10 '04-05 '02-06 '12-14 '10 '68-69 '91-93 '80 '19-93 '80 '19-93 '80 '19-93 '80 '19-93 '80 '19-93 '80 '19-93 '80 '19-93 '80 '19-93 '80 '19-93 '80 '19-93 '80 '19-93 '80 '19-93 '80 '19-93 '80 '19-93 '80 '91 '97	San Diego State Michigan Miami (Ohio) Iowa Ohio State North Carolina A&T Iowa State Temple Michigan Penn State Penn State Fresno State Buffalo Miami (Fla.) Ball State Miami (Ohio) (none) Texas A&M Massachusetts Montana COLLEGE West Chester Florida State North Carolina Texas West Virginia Temple	266 633 277 599 88,833 911 100 111 633 755 322 511 888 166 800 922 877 411 222 333 400 223 700 223 737 552	Wade, Jonathan CB Wagner, Ray OT Walker, Bracey S Walker, Kevin LB Walker, Rick TE Wallerstedt, Brett LB Waller, Dave QB Walter, Joe OT Walter, Kevin WR Walters, Stan OT Walter, Kevin UR Wator, Joe Walter, Stan OT Walton, Mark RB Ward, David LB Ware, Derek TE Warren, Dewey QB Warrick, Peter WR/PR Washington, Adolphus DT Washington, Kelley WR Washington, Ted RB Watson, Kenny RB Watson, Kenny RB Watson, Kenny RB Watson, Fete RB Weater, Emanuel NT Webb, BW CB	'10 '82 '94-96 '88-92 '77-79 '94-96 '95 '87 '03-05 '72-74 '18 '87 '95 '68 '00-04 '18 '03-06 '85 '68 '03-08 '72 '03-04 '82-83 '19 '01-02 '04-05 '04-05	Tennessee Kent State North Carolina Maryland UCLA Arizona State Brigham Young Michigan Tech Texas Tech Eastern Michigan Syracuse Miami (Fla.) Southern Arkansas Central State (Okla.) Tennessee Florida State Ohio State Tennessee Mississippi Valley St. San Diego State Penn State Tufts Oregon State South Carolina College of William & Mary Texas A&M Miami (Fla.)	40 27 46 67 77 35 55,57 32 83 73 60 30,31 47 95 24 49 75 86 42 14 72 NO.	Wilson, Brandon S/KOR Wilson, Gibril S Wilson, Gibril S Wilson, Gibril RB Wilson, Mike OT/RB Wilson, Mike OT Wilson, Reinard LB/DE Wilson, Reinard LB/DE Wilson, Stanley RB Winans, Tydus WR Winston, Eric OT Withycombe, Mike OT Woods, Ickey FB Worley, Chris LB Wren, Renell DT Wright, Anthony QB Wright, Dana RB Wright, Emie OT Wright, Lawrence S Wyche, Sam QB Wynn, Kerry DE NAME POS. NAME POS.	'17-19 '10-11 '73 '69-70 '78-85 '06-07 '97-02 '83-84,'86 '96 '14-17 '91-92 '88-91 '18 '19 '06 '87 '68-71 '14-16 '97,'99 '68-70 '19 'YRS.	Houston Tennessee Holy Cross Dayton Georgia West Virginia Florida State 3,88 Oklahoma Fresno State Miami (Fla.) Fresno State Miami (Fla.) Fresno State Arizona State Arizona State Arizona State Arizona State Louisiana State Florida Furman Richmond COLLEGE
777 844 656 659 659 659 659 659 659 659 659 659	Steele, Glen	'94-98 '98-03 '92-94 '03-06 '07 '92-92 '10 '99-02 '10 '04-05 '02-06 '12-14 '10 '68-69 '91-93 '80 '04 '80 '19 '69 '02 YRS. '91 '18-19 '11-15 '82-83 '89-91 '97 '87-92	San Diego State Michigan Miami (Ohio) Iowa Ohio State North Carolina A&T Iowa State Temple Michigan Penn State Penn State Penn State Buffalo Miami (Fla.) Ball State Miami (Ohio) (none) Texas A&M Massachusetts Montana COLLEGE West Chester Florida State North Carolina Texas West Virginia Temple Tulane	266 633 277 59 88,833 911 111 633 755 322 515 188 166 892 877 411 222 333 400 233 770 233 770 235 779	Wade, Jonathan CB Wagner, Ray OT Walker, Bracey S Walker, Kevin LB Walker, Rick TE Wallerstedt, Brett LB Walker, Dave QB Walter, Joe OT Walter, Kevin WR Walters, Stan OT Walton, Mark RB Ward, David LB Ware, Derek TE Warren, Dewey QB Warren, Dewey QB Warter, Devey RB Ward, David LB Ware, Derek TE Warren, Dewey RB Ward, David RB Ward, David LB Ware, Derek TE Warren, Dewey RB Ward, David RB Ward, David RB Ward, David RB Ward, David RB Ward, Devey RB Warrick, Peter WR/PR Washington, Adolphus DT Washington, Kelley WR Washington, Sam CB Washington, Ted RB Watson, Kenny RB Watson, Fete RB Weathersby, Dennis CB Weaver, Emanuel NT Webb, Richmond OT Webster, Nate. LB Wells, Dana NT	'10 '82 '94-96 '88-92 '77-79 '94-96 '95 '87 '85-97 '03-05 '72-74 '18 '87 '95 '68 '03-06 '85 '68 '03-04 '82-83 '19 '01-02 '04-05 '89	Tennessee Kent State North Carolina Maryland UCLA Arizona State Brigham Young Michigan Tech Texas Tech Eastern Michigan Syracuse Miami (Fla.) Southern Arkansas Central State (Okla.) Tennessee Florida State Ohio State Tennessee Mississippi Valley St. San Diego State Penn State Tufts Oregon State South Carolina College of William & Mary Texas A&M Miami (Fla.) Arizona	40 27 46 67 77 35 55,57 32 83 73 60 30,31 47 95 24 49 75 86 42 14 72 NO.	Wilson, Brandon S/KOR Wilson, Gibril S Wilson, Gibril S Wilson, Gibril S Wilson, Mike OT/RB Wilson, Mike OT Wilson, Mike OT Wilson, Reinard LB/DE Wilson, Reinard LB/DE Wilson, Stanley RB Winans, Tydus WR Winston, Eric OT Woods, Ickey FB Worley, Chris LB Wren, Renell DT Wright, Anthony QB Wright, Emie OT Wright, Emie OT Wright, Lawrence S Wyche, Sam QB Wynn, Kerry DE NAME POS (none) - Y	'17-19 '10-11 '73 '69-70 '78-85 '06-07 '97-02 '83-84,'86 '96 '14-17 '91-92 '88-91 '18 '19 '06 '87 '68-71 '14-16 '97,'99 '68-70 '19 'YRS.	Houston Tennessee Holy Cross Dayton Georgia West Virginia Florida State , 38 Oklahoma Fresno State Miami (Fla.) Fresno State Nevada-Las Vegas Ohio State Arizona State Arizona State South Carolina Findlay Ohio State Louisiana State Florida Furman Richmond
777 844 666 659 757 757 661 615 615 615 615 615 615 615 615 615	Steele Glen	'94-98 '98-03 '98-03 '92-94 '03-06 '07 '99-02 '10 '94 '04-05 '02-06 '12-14 '10 '68-69 '91-93 '80 '04 '80 '04 '80 '04 '80 '19 '19 '69 '02 YRS. '91 '18-19 '11-15 '82-83 '88-91 '97 '87-92 '73	San Diego State Michigan Miami (Ohio) Iowa Ohio State North Carolina A&T Iowa State Temple Michigan Penn State Penn State Penn State Fresno State Buffalo Miami (Fla.) Ball State Miami (Ohio) (none) Texas A&M Massachusetts Montana COLLEGE West Chester Florida State North Carolina Texas West Virginia Temple Tulane Jackson State	266 633 277 59 88,833 91 111 633 833 755 322 511 888 166 800 922 837 411 223 333 400 233 757 759 759 759 759 759 759 759 759 759	Wade, Jonathan CB Wagner, Ray OT Walker, Bracey S Walker, Kevin LB Walker, Rick TE Wallerstedt, Brett LB Walker, Dave QB Walter, Dave QB Walter, Joe OT Walter, Kevin WR Walter, Stan OT Walton, Mark RB Ward, David LB Ware, Derek TE Warren, Dewey QB Warrick, Peter WR/PR Washington, Adolphus DT Washington, Kelley WR Washington, Sam CB Washington, Fete RB Watson, Kenny RB Watson, Fete RB Watson, Fete RB Watson, CB Weaver, Emanuel NT Webb, BW CB Webb, Richmond OT Webster, Nate LB Wells, Dana NT Wells, Mike QB	'10 '82 '94-96 '88-92 '77-79 '94-96 '95 '87 '03-05 '72-74 '18 '85-97 '00-04 '18 '03-06 '85 '68 '03-04 '82-83 '19 '01-02 '04-05 '89 '77	Tennessee Kent State North Carolina Maryland UCLA Arizona State Brigham Young Michigan Tech Texas Tech Eastern Michigan Syracuse Miami (Fla.) Southern Arkansas Central State (Okla.) Tennessee Forioda State Ohio State Tennessee Mississippi Valley St. San Diego State Penn State Tufts Oregon State South Carolina College of William & Mary Texas A&M Miami (Fla.) Arizona Illinois	40 27 46 67 77 35 55,57 32 83 73 60 30,31 47 95 24 49 75 86 42 14 72 NO.	Wilson, Brandon S/KOR Wilson, Gibril S Wilson, Gibril S Wilson, Gibril S Wilson, Joe RB Wilson, Mike OT/RB Wilson, Mike OT Wilson, Reinard LB/DE Wilson, Stanley RB Winans, Tydus WR Winston, Eric OT Worley, Chris LB Wren, Renell DT Wright, Anthony QB Wright, Ernie OT Wright, Lawrence S Wyche, Sam QB Wynn, Kerry DE - X NAME POS. (none) Yeast, Craig WR/PR	'17-19 '10-11 '73 '69-70 '78-85 '06-07 '97-02 '83-84, '86 '96 '14-17 '91-92 '88-91 '18 '19 '06 '87 '68-71 '14-16 '97,'99 '68-70 '19 'YRS. '99-00	Houston Tennessee Holy Cross Dayton Georgia West Virginia Florida State 3,88 Oklahoma Fresno State Miami (Fla.) Fresno State Miami (Fla.) Fresno State Arizona State Arizona State Arizona State Arizona State Louisiana State Florida Furman Richmond COLLEGE
7/7/8 844 846 658 658 658 658 658 658 658 658 658 65	Steele, Glen DT/DE Stegall, Milt WR/KOR Stepanovich, Alex C Stepanovich, Alex C Stepanovich, Alex C Stepanna, Santa LB Stevens, Larry LB Stevens, Larry LB Stevent, Tony TE Still, Devon DT Sitiser, Clint K Stofa, John QB Stubbs, Daniel DE Sugs, Shafer S Sulfsted, Alex OT/G Sunter, Ian K Sutherland, Keaton G Swanson, Terry P Szalay, Thatcher G Tamm, Ralph G Tate, Auden WR Tate, Brandon WR/KOR/PR Tate, Rodney RB Taylor, Craig RB Taylor, Craig RB Taylor, Craig RB Thomas, Eric CB Thomas, Sean CB	'94-98 '98-03 '98-03 '92-94 '03-06 '07 '99-02 '10 '94-05 '02-06 '12-14 '10 '68-69 '91-93 '80 '19-193 '80 '19-193 '80 '19-193 '80 '19-93 '80 '74-93 '80 '75 '87-92 '73 '85	San Diego State Michigan Miami (Ohio) Iowa Ohio State North Carolina A&T Iowa State Temple Michigan Penn State Penn State Fresno State Buffalo Miami (Fla.) Ball State Miami (Ohio) (none) Texas A&M Massachusetts Montana COLLEGE West Chester Florida State North Carolina Texas West Virginia Temple Tulane Jackson State Jackson State Texas Christian	266 633 277 599 88,833 911 100 111 633 755 322 511 888 166 800 922 877 411 222 333 340 233 750 237 757 757 757 757 757 757 757 757 757 7	Wade, Jonathan CB Wagner, Ray OT Walker, Bracey S Walker, Kevin LB Walker, Rick TE Wallerstedt, Brett LB Walsh, John QB Walter, Joe OT Walter, Kevin WR Walter, Joe OT Walter, Kevin WR Walters, Stan OT Walton, Mark RB Ward, David LB Ware, Derek TE Warren, Dewey QB Warrick, Peter WR/PR Washington, Adolphus DT Washington, Kelley WR Washington, Ted RB Watson, Kenny RB Watson, Kenny RB Watson, Kenny RB Watson, Kenny RB Washington, Pete RB Weaver, Emanuel NT Webb, BW CB Webb, Richmond OT Webster, Nate. LB Wells, Dana NT Wells, Mike QB Wenning, Keith QB	'10 '82 '94-96 '88-92 '77-79 '94-96 '95 '87 '03-05 '72-74 '18 '87 '95 '68 '00-04 '18 '03-06 '85 '68 '03-08 '72 '03-04 '82-83 '19 '01-02 '04-05 '89 '77 '15	Tennessee Kent State North Carolina Maryland UCLA Arizona State Brigham Young Michigan Tech Texas Tech Eastern Michigan Syracuse Miami (Fla.) Southern Arkansas Central State (Okla.) Tennessee Florida State Ohio State Tennessee Mississippi Valley St. San Diego State Penn State Tufts Oregon State South Carolina College of William & Mary Texas A&M Miami (Fla.) Arizona Illinois Ball State	40 27 46 67 77 35 55,57 32 83 73 60 30,31 47 95 2 49 75 86 64 42 14 72 NO.	Wilson, Brandon S/KOR Wilson, Gibril S Wilson, Gibril S Wilson, Gibril S Wilson, Joe RB Wilson, Mike OT/RB Wilson, Mike OT Wilson, Reinard LB/DE Wilson, Stanley RB Winans, Tydus WR Winston, Eric OT Withycombe, Mike OT Worley, Chris LB Wren, Renell DT Wright, Anthony QB Wright, Dana RB Wright, Emie OT Wright, Lawrence S Wycn, Kerry DE NAME POS (none) Yeast, Craig WR/PR	'17-19 '10-11 '73 '69-70 '78-85 '06-07 '97-02 '83-84,'86 '96 '14-17 '91-92 '88-91 '18 '19 '06 '87 '68-71 '14-16 '97,'99 '68-70 '19 'YRS. '99-00	Houston Tennessee Holy Cross Dayton Georgia West Virginia Florida State 3,88 Oklahoma Fresno State Miami (Fla.) Fresno State Nevada-Las Vegas Ohio State Arizona State South Carolina Findlay Ohio State Louisiana State Florida Furman Richmond COLLEGE Kentucky
777 844 656 659 659 659 659 659 659 659 659 659	Steele, Glen DT/DE Stegall, Milt WR/KOR Steiphach, Eric. G Stepanovich, Alex C Stephens, Jamain OT/TE Stephens, Reggie C Steybens, Santo LB Stevens, Larry LB Stevens, Larry LB Stevens, Larry LB Stevent, Tony TE Still, Devon DT Still, Devon DE Sugs, Shafer S Sulfsted, Alex OT/G Sunter, Ian K Sutherland, Keaton G Swanson, Terry P Pos. T NAME POS.	'94-98 '98-03 '98-03 '92-94 '03-06 '07 '99-02 '10 '94-05 '02-06 '12-14 '10 '68-69 '91-93 '80 '04 '80 '04 '80 '19 '69 '27 '88-83 '89-91 '97 '97 '97 '87-92 '73 '85 '69-72	San Diego State Michigan Miami (Ohio) Iowa Ohio State North Carolina A&T Iowa State Temple Michigan Penn State Penn State Penn State Penn State Buffalo Miami (Fla.) Ball State Miami (Ohio) (none) Texas A&M Masaschusetts Montana COLLEGE West Chester Florida State North Carolina Texas West Virginia Temple Tulane Jackson State Texas Christian Utah	266 633 277 59 88,833 911 633 755 322 511 888 160 892 877 411 222 333 400 233 770 23 752 79 155	Wade, Jonathan CB Wagner, Ray OT Walker, Bracey S Walker, Kevin LB Walker, Rick TE Wallerstedt, Brett LB Waller, Dave QB Walter, Joe OT Walter, Kevin WR Walters, Stan OT Walton, Mark RB Ward, David LB Ware, Derek TE Warren, Dewey QB Warren, Dewey QB Warter, Dewey RB Ward, David LB Ware, Derek TE Warren, Dewey RB Ward, David RB Ward, David LB Ware, Derek TE Warren, Dewey QB Warrick, Peter WR/PR Washington, Adolphus DT Washington, Kelley WR Washington, Sam CB Washington, Ted RB Watson, Kenny RB Watson, Fete. RB Weathersby, Dennis CB Weaver, Emanuel NT Webb, Richmond OT Webster, Nate LB Wells, Dana NT Wells, Mike QB Wenning, Keith QB	'10 '82 '94-96 '88-92 '77-79 '94-96 '95 '87 '85-97 '03-05 '72-74 '18 '87 '95 '68 '03-06 '85 '68 '03-04 '82-83 '19 '01-02 '04-05 '89 '77 '15 '02	Tennessee Kent State North Carolina Maryland UCLA Arizona State Brigham Young Michigan Tech Texas Tech Eastern Michigan Syracuse Miami (Fla.) Southern Arkansas Central State (Okla.) Tennessee Florida State Ohio State Tennessee Mississippi Valley St. San Diego State Penn State Tufts Oregon State South Carolina College of William & Mary Texas A&M Miami (Fla.) Arizona Illinois Ball State Colorado	40 277 46 67 77 735 55,57 32 83 730 30,31 47 95 2 49 97 58 86 42 14 72 NO.	Wilson, Brandon S/KOR Wilson, Gibril S Wilson, Gibril S Wilson, Gibril S Wilson, Joe RB Wilson, Mike OT/RB Wilson, Mike OT Wilson, Guincy RB Wilson, Reinard LB/DE Wilson, Stanley RB Winson, Stanley MR Winston, Eric OT Woods, Ickey FB Worley, Chris LB Wren, Renell DT Wright, Anthony QB Wright, James WR Wright, James WR Wright, Lawrence SR Wyche, Sam QB Wynn, Kerry DE NAME POS. NAME POS. NAME POS. NAME POS. NAME POS.	'17-19 '10-11 '73 '69-70 '78-85 '06-07 '97-02 '83-84,'86 '96 '14-17 '91-92 '88-91 '18 '19 '06 '87 '68-71 '14-16 '97,'99 '68-70 '19	Houston Tennessee Holy Cross Dayton Georgia West Virginia Florida State 3,88 Oklahoma Fresno State Miami (Fla.) Fresno State Miami (Fla.) Fresno State Arizona State Arizona State South Carolina Findlay Ohio State Louisiana State Florida Furman Richmond COLLEGE Kentucky COLLEGE
777 844 846 856 857 857 857 857 857 857 857 857 857 857	Steele, Glen DT/DE Stegall, Milt WR/KOR Steinbach, Eric. G Stepanovich, Alex	'94-98 '98-93 '98-94 '98-94 '99-94 '92-94 '03-06 '07 '99-02 '10 '94 '04-05 '02-06 '12-14 '10 '68-69 '91-93 '80 '04 '80 '04 '80 '04 '80 '19 '19 '69 '02 YRS. '91 '18-19 '11-15 '82-83 '82-91 '97 '87-92 '73 '85 '69-72 '92-93	San Diego State Michigan Miami (Ohio) Iowa Ohio State North Carolina A&T Iowa State Temple Michigan Penn State Penn State Penn State Fresno State Buffalo Miami (Fla.) Ball State Miami (Ohio) (none) Texas A&M Massachusetts Montana COLLEGE West Chester Florida State North Carolina Texas West Virginia Temple Tulane Jackson State Texas Christian Utah Oregon	2663 27759 88,833 911 111 633 833 755 322 511 88 166 800 922 333 400 233 700 233 73 522 779 155 33 863 863	Wade, Jonathan CB Wagner, Ray OT Walker, Bracey S Walker, Kevin LB Walker, Rick TE Wallerstedt, Brett LB Walker, Dave QB Walter, Dave QB Walter, Joe OT Walter, Kevin WR Walter, Stan OT Walton, Mark RB Ward, David LB Ware, Derek TE Warren, Dewey QB Warren, Dewey QB Warren, Dewey QB Warrick, Peter WR/PR Washington, Kelley WR Washington, Sam CB Washington, Fed RB Watson, Pete RB Watson, Pete RB Watson, Pete RB Watson, Pete RB Watson, Pete RB Watson, Pete RB Watson, Pete RB Watson, Pete RB Watson, Pete RB Wester, Nate. LB Wels, Dana NT Wells, Mike QB Wenning, Keith QB Westbrook, Michael WR Westerman, Christian G	'10 '82 '94-96 '88-92 '77-79 '94-96 '95 '87 '85-97 '03-05 '72-74 '18 '87 '95 '68 '03-06 '85 '68 '03-04 '82-83 '19 '01-02 '04-05 '89 '77 '15 '02 '16-18	Tennessee Kent State North Carolina Maryland UCLA Arizona State Brigham Young Michigan Tech Texas Tech Eastern Michigan Syracuse Miami (Fla.) Southern Arkansas Central State (Okla.) Tennessee Florida State Ohio State Tennessee Horioda State Ohio State Tennessee Florida State Ohio State Tennessee Tufts Oregon State South Carolina College of William & Mary Texas A&M Miami (Fla.) Arizona Illinois Ball State Colorado Arizona State	40 277 46 67 775 55,57 32 83 73 60 30,31 47 95 55 86 42 49 75 86 42 14 472 NO.	Wilson, Brandon S/KOR Wilson, Gibril S Wilson, Gibril S Wilson, Gibril S Wilson, Joe RB Wilson, Mike OT/RB Wilson, Mike OT Wilson, Guincy RB Wilson, Reinard LB/DE Wilson, Reinard LB/DE Winans, Tydus WR Winans, Tydus WR Winans, Tydus WR Worley, Chris LB Worley, Chris LB Wren, Renell DT Wright, Anthony QB Wright, James WR Wright, James WR Wright, Lawrence S Wyche, Sam QB Wynn, Kerry DE	'17-19 '10-11 '73 '69-70 '78-85 '06-07 '97-02 '83-84,'86 '96 '14-17 '91-92 '88-91 '18 '19 '06 '87 '14-16 '97,'99 '68-70 '19 —	Houston Tennessee Holy Cross Dayton Georgia West Virginia Florida State Sas Oklahoma Fresno State Miami (Fla.) Fresno State Nevada-Las Vegas Ohio State Arizona State South Carolina Findlay Ohio State Louisiana State Florida Furman Richmond COLLEGE Kentucky COLLEGE Tennessee
7/7/8 444 666 659 7757 3 3 3 1 1 1 1 1 1 1 1 1 1 1 1 1 1 1 1	Steele Glen	'94-98 '98-93 '92-94 '03-06 '07 '99-02 '10 '94 '04-05 '02-06 '12-14 '10 '68-69 '91-93 '80 '04 '80 '04 '80 '19 '18-19 '11-15 '82-83 '89-91 '97 '87-92 '73 '85 '69-72 '92-93 '12-16	San Diego State Michigan Miami (Ohio) Iowa Ohio State North Carolina A&T Iowa State Temple Michigan Penn State Penn State Fresno State Buffalo Miami (Fla.) Ball State Miami (Ohio) (none) Texas A&M Massachusetts Montana COLLEGE West Chester Florida State North Carolina Texas West Virginia Temple Tulane Jackson State Texas Christian Utah Oregon Clemson	266 633 277 599 88,833 911 101 111 633 755 322 88 166 80 92 877 41 222 333 340 233 700 23 700 23 75 75 75 75 75 75 75 75 75 75 75 75 75	Wade, Jonathan CB Wagner, Ray OT Walker, Bracey S Walker, Kevin LB Walker, Rick TE Wallerstedt, Brett LB Walsh, John QB Walter, Joe OT Walter, Kevin WR Walter, Joe OT Walter, Kevin WR Walters, Stan OT Walton, Mark RB Ward, David LB Ware, Derek TE Warren, Dewey QB Warrick, Peter WR/PR Washington, Adolphus DT Washington, Kelley WR Washington, Ted RB Watson, Kenny RB Watson, Kenny RB Watson, Kenny RB Watson, Kenny RB Watson, Kenny RB Watson, Kenny RB Watson, Kenny RB Watson, Kenny RB Watson, Kenny RB Watson, Fete RB Weaver, Emanuel NT Webb, Richmond OT Webster, Nate. LB Wells, Dana NT Wells, Mike QB Westbrook, Michael WR Westerman, Christian G Whalen, Ryan WR	'10 '82 '94-96 '88-92 '77-79 '94-96 '95 '87 '03-05 '72-74 '18 '87 '03-06 '85 '68 '00-04 '18 '03-06 '85 '68 '03-04 '82-83 '19 '01-02 '04-05 '89 '77 '15 '02 '16-18 '11-13 '11-13	Tennessee Kent State North Carolina Maryland UCLA Arizona State Brigham Young Michigan Tech Texas Tech Eastern Michigan Syracuse Miami (Fla.) Southern Arkansas Central State (Okla.) Tennessee Florida State Ohio State Tennessee Mississippi Valley St. San Diego State Penn State Tufts Oregon State South Carolina College of William & Mary Texas A&M Miami (Fla.) Arizona Illinois Ball State Colorado Arizona State Stanford	40 277 46 67 77 35 55,57 32 83 73 60 30,31 47 95 586 42 14 72 NO. 84	Wilson, Brandon S/KOR Wilson, Gibril S Wilson, Gibril S Wilson, Gibril S Wilson, Joe RB Wilson, Mike OT/RB Wilson, Mike OT Wilson, Mike OT Wilson, Reinard LB/DE Wilson, Stanley RB Winans, Tydus WR Winston, Eric OT Worley, Chris LB Worley, Chris LB Wren, Renell DT Wright, Dana RB Wright, Emie OT Wright, James WR Wright, Lawrence S Syche, Sam QB Wynn, Kerry DE X NAME POS. NAME POS. Yeast, Craig WR/PR	'17-19 '10-11 '73 '69-70 '78-85 '06-07 '97-02 '83-84,'86 '96 '14-17 '91-92 '88-91 '18 '19 '06 '87 '68-71 '14-16 '97,'99 '68-70 '19	Houston Tennessee Holy Cross Dayton Georgia West Virginia Florida State Nami (Fla.) Fresno State Miami (Fla.) Fresno State Nevada-Las Vegas Ohio State Arizona State South Carolina Findlay Ohio State Louisiana State Florida Furman Richmond COLLEGE COLLEGE Tennessee Wisconsin
700 844 666 669 775 75 75 75 75 75 75 75 75 75 75 75 75	Steele, Glen DT/DE Stegall, Milt WR/KOR Steinbach, Eric. G Stepanovich, Alex	'94-98 '98-93 '92-94 '03-06 '07 '99-02 '10 '94-05 '02-06 '12-14 '10 '68-69 '91-93 '80 '19-93 '80 'YRS. '91 '11-15 '82-83 '89-91 '97 '87-92 '73 '87-92 '73 '85-69-72 '92-93 '12-16 '92-93	San Diego State Michigan Miami (Ohio) Iowa Ohio State North Carolina A&T Iowa State Temple Michigan Penn State Penn State Penn State Fresno State Buffalo Miami (Fla.) Ball State Miami (Ohio) (none) Texas A&M Massachusetts Montana COLLEGE West Chester Florida State North Carolina Texas West Virginia Temple Tulane Jackson State Texas Christian Utah Oregon	266 633 277 599 88,833 911 101 111 633 755 322 88 166 80 92 877 41 222 333 340 233 700 23 700 23 75 75 75 75 75 75 75 75 75 75 75 75 75	Wade, Jonathan CB Wagner, Ray OT Walker, Bracey S Walker, Kevin LB Walker, Rick TE Wallerstedt, Brett LB Walker, Dave QB Walter, Dave QB Walter, Joe OT Walter, Kevin WR Walter, Stan OT Walton, Mark RB Ward, David LB Ware, Derek TE Warren, Dewey QB Warren, Dewey QB Warren, Dewey QB Warrick, Peter WR/PR Washington, Kelley WR Washington, Sam CB Washington, Fed RB Watson, Pete RB Watson, Pete RB Watson, Pete RB Watson, Pete RB Watson, Pete RB Watson, Pete RB Watson, Pete RB Watson, Pete RB Watson, Pete RB Wester, Nate. LB Wels, Dana NT Wells, Mike QB Wenning, Keith QB Westbrook, Michael WR Westerman, Christian G	'10 '82 '94-96 '88-92 '77-79 '94-96 '95 '87 '85-97 '03-05 '72-74 '18 '87 '95 '68 '03-06 '85 '68 '03-04 '82-83 '19 '01-02 '04-05 '89 '77 '15 '02 '16-18 '11-13 '92-96	Tennessee Kent State North Carolina Maryland UCLA Arizona State Brigham Young Michigan Tech Texas Tech Eastern Michigan Syracuse Miami (Fla.) Southern Arkansas Central State (Okla.) Tennessee Florida State Ohio State Tennessee Horioda State Ohio State Tennessee Florida State Ohio State Tennessee Tufts Oregon State South Carolina College of William & Mary Texas A&M Miami (Fla.) Arizona Illinois Ball State Colorado Arizona State	40 27 46 67 77 32 83 73 63 30,31 47 95 2 49 75 86 42 14 72 NO.	Wilson, Brandon S/KOR Wilson, Gibril S Wilson, Gibril S Wilson, Gibril S Wilson, Joe RB Wilson, Mike OT/RB Wilson, Mike OT Wilson, Guincy RB Wilson, Reinard LB/DE Wilson, Reinard LB/DE Winans, Tydus WR Winans, Tydus WR Winans, Tydus WR Worley, Chris LB Worley, Chris LB Wren, Renell DT Wright, Anthony QB Wright, James WR Wright, James WR Wright, Lawrence S Wyche, Sam QB Wynn, Kerry DE	'17-19 '10-11 '73 '69-70 '78-85 '06-07 '97-02 '83-84,'86 '96 '14-17 '91-92 '88-91 '18 '19 '06 '87 '68-71 '14-16 '97,'99 '68-70 '19	Houston Tennessee Holy Cross Dayton Georgia West Virginia Florida State S, 88 Oklahoma Fresno State Miami (Fla.) Fresno State Nevada-Las Vegas Ohio State Arizona State South Carolina Findlay Ohio State Louisiana State Florida Furman Richmond COLLEGE Kentucky COLLEGE Tennessee

This all-time uniform numbers list is organized in chronological order for each number.

chronological order for each number.

Generally, this list credits a player for having ownership of a uniform number for an entire season, even if he was with the team for only part of that season. However, game-by-game breakdowns within seasons are provided if (1) a player changed his uniform number during a season, or (2) more than one player was assigned the same number in the same season.

Numbers in parentheses behind players' names

Numbers in parentheses behind players' names denote other uniform numbers assigned to those players during their careers with the Bengals.

players during their	careers with the Benga	ls.
	No. 1	
NAME	YEARS	
(never assigned)		
	No. 2	
NAME	YEARS	
Anthony Wright Mike Nugent	2006 2010-16	
	No. 3	
NAME	YEARS	
Jim Breech (10) Jon Kitna Jeff Rowe Dave Rayner Clint Stitser Josh Brown Zoltan Mesko Keith Wenning Marshall Koehn	2001-05 2007 2008 2010 2012 2013 2015	

No. 4	
YEARS	
1991, '93-97	
1999-2001	
2004	
2009	
2010	

	No. 5
NAME	YEARS
Jeff Hayes	1986
Neil Rackers	2000-02
Jordan Palmer	2008-10
AJ McCarron	2014-17
Tom Savage	2018
Ryan Finley	2019

	No. 6
NAME	YEARS
Monk Williams	1968
Brad Costello	1998-99
Shane Matthews	2003
Craig Krenzel	2005
Jeff Driskel	2016-19

	No. 7
NAME	YEARS
Boomer Esiason	1984-92
David Klingler (15)	
Boomer Esiason	
Bruce Gradkowski	2011-12
Jake Dolegala	2019

	No. 8
NAME	YEARS
Jeff Blake Nick Harris Dan LeFevour Josh Johnson	2001-03 2010

NO. 9	
NAME	YEARS
Massimo Manca	
Doug Pelfrey	
Carson Palmer	2003-10
Shawn Powell	2013

	No. 10	
NAME	YEARS	
Eric Crabtree	1969-71	
Chris Bahr	1976-79	
Jim Breech (3)	1980-84	
Greg Horne	1987	
Todd Philcox	1990	
Jay Schroeder	1993	
John Walsh	1995	
Paul Justin	1998	
Will Brice	1999	
Travis Dorsch	2002	
Kyle Richardson	2003-04	
Reggie McNeal	2006	
Marcus Maxwell	2007-08	
Kevin Huber	2009-19	

PLAYER HISTORY — UNIFORM NUMBERS

ı	lo. 11
NAME	YEARS
Dale Livingston	1968-69
Virgil Carter	
Wayne Clark	
John Reaves	
Sandro Vitiello	
Mike Ford	
Jeff Christensen	
Bryan Clark	
Doug Gaynor	
Dave Walter	
Lee Johnson	
Akili Smith	
Doug Johnson	
Ryan Fitzpatrick Laveranues Coles	
	=
Jordan Shipley Dane Sanzenbacher	
Greg Little (88)	
Brandon LaFell	
John Ross III (15)	
33 (10)	20.0

No. 12		
NAME	YEARS	
Greg Cook	1969-74	
Jack Thompson	1979-82	
Mike Norseth	1987-88	
Erik Wilhelm (4)	1989-90	
Donald Hollas	1991-94	
Kerry Joseph	1996	
Neil O'Donnell	1998	
Gus Frerotte		
Courtney Roby	2007	
Quan Cosby	2009-10	
Mohamed Sanu	2012-15	
Alex Erickson	2016-19	

	No. 13
NAME	YEARS
Ken Riley	1969-83
Daniel Pope	2000

	NO. 14
NAME	YEARS
Sam Wyche Ken Anderson Maurice Purify Andy Dalton	1971-86 2009

No. 15		D. 15
	NAME	YEARS
	John Stofa	1968-69
	Dave Lewis	1970-73
	Mike Wells	1977
	Turk Schonert	1980-85, '87-89
	David Klingler (7)	1992
	Eric Kresser	
	Chris Henry	
	Mario Alford	2015
	John Ross III (11)	2017-18
	Damion Willis	2019

1101 10	
NAME	YEARS
Dewey Warren	1968
Horst Muhlmann	1969-74
Rob Hertel	1978
Ben Bennett	1987
Glenn Holt	2006-08
Andrew Hawkins	2011-13
Cody Core	2016-18
Pharoh Cooper	
Trenton Irwin	2019 (Game 16)

No. 17	
NAME	YEARS
Speedy Thomas	1969-72
Mike Ernst	1973-74
Scott Fulhage	1987-88
Gunnard Twyner (83).	1997 (Game 1)
Shayne Graham	
Jason Campbell	2014
Stanley Morgan	2017

No. 18	
NAME	YEARS
Paul Robinson	. 1968-71, '72 (Games 1-6)
Charlie Joiner	. 1972 (Games 7-14), '73-75
Adrian Breen	. 1987
Jim Gallery	
Thomas Bailey	. 1995
Skyler Green	. 2007
A.J. Green	. 2011-19

No. 19	
NAME	YEARS
Essex Johnson	1968-75
lan Sunter	1980
Jeff Hill (84)	1994, '95 (Game 1)
Scott Mitchell	2000-01
Kyle Larson	2004-08
Brandon Tate	
Auden Tate	2018-19

Auden rate2010-13		
N	lo. 20	
NAME	YEARS	
Bobby Hunt	1968-69	
Lemar Parrish	1970-77	
Elvis Peacock	1981	
Ray Horton	1983-88	
Craig Taylor	1989-91	
Garrison Hearst	1996	
Thomas Randolph	1998	
Ty Howard		
Mark Roman	2000-03	
Tory James (26)		
David Jones	2007-09	
Reggie Nelson		
KeiVarae Russell (38) Torry McTyer	2016 (Games 3-16), '17-18 2019	

1011y WC1 ye12013	
N	o. 21
NAME	YEARS
Paul Dunn	1970 1976-78 1979-80 1981-82 1984-91 1993 1999 (Games 1-14) 1999 (Games 15-16),2000-01 2002-03 2004-06 2008
Darqueze Dennard	

N	o. 22
NAME	YEARS
Ted Washington	1968
Ken Sawyer	
Deacon Turner	1978-80
James Griffin	1983-85
Eric Thomas	1987-92
Marcello Simmons	
Jimmy Spencer	1996-97
Rodney Heath	1999-2001
Kim Herring	
Johnathan Joseph	
Nate Clements	
Curtis Marsh	
William Jackson III	2016-19

NAME	YEARS
Rod Sherman	1968
Al Coleman	1969-71
Bernard Jackson	1972-76
Shafer Suggs	
Rodney Tate	1982-83
Marc Logan (29)	1988
Frank Robinson	
Corey Sawyer	1994-98
Robert Bean (49)	2001
Dennis Weathersby	2003-04
Chris Perry (26)	
Jeremi Johnson (31).	2009
Fred Bennett	2010
Kelly Jennings	2011
Terence Newman	2012-14
Chykie Brown	2016
Brian Hill	
Darius Phillips (24)	2018
B.W. Webb	2019

1	No. 24	
NAME	YEARS	
Tommie Smith	1969	
Ernie Kellermann	1972	
Marvin Cobb	1975-79	
Clarence Chapman	1980-81	
Sean Thomas	1985	
Lewis Billups	1986-91	
Alan Grant	1993	
Roger Jones	1994-96	
Ric Mathias	1998-99	
Sirr Parker	2000	
Lamont Thompson	2002	
Deltha O'Neal	2004-07	
Geoffrey Pope	2008-09	
Adam Jones		
Darius Phillips (23)	2019	

	No. 25
NAME	YEARS
Chip Myers	
Tony Davis (35)	
John Simmons	1981-86
Daryl Smith	1987-88
Rod (Roderick) Jones	1990-96
Charles Fisher	1999-2000
Ligarius Jennings	2001-02
Keiwan Ratliff (26, 34)2004-07
Jamar Fletcher	2008
Morgan Trent	2009-11
Jason Allen	
Giovani Bernard	2013-19

No. 26

No. 27

No. 28

NAME	YEARS
Jack Gehrke	1969
Jim Harris	1971
Reece Morrison	1972-73
Charlie Davis	1974-75
Bobby Kemp	1981-86
Leonard Bell	1987
Bo Orlando	1996-97
Cory Hall	1999-2002
Tory James (20)	2003
Chris Perry (23)	2004
Ifeanyi Ohalete	2005
Marvin White (47)	2007-08
Keiwan Ratliff (25, 34)	2009
Jonathan Wade	2010
Taylor Mays	2011-14
Josh Shaw	
Greg Mabin	2019

NAME	YEARS
Saint Saffold	1968
Ken Dyer	1969-71
Al Randolph	1972
Ricky Davis	1975
Bryan Hicks	1980-84
Barney Bussey	1986-92
Lance Gunn	1993
Bracey Walker	1994-96
Tito Paul	
Artrell Hawkins	1998-2003
Greg Brooks	2004-06
DeDe Dorsey	
Larry Johnson	
Gibril Wilson	2010-11
Dre Kirkpatrick	2012-19

NAME	YEARS
John Guillory	1969-70
Scott Burk	1979
Cleotha Montgomery.	
Larry Kinnebrew	1983-87
Harold Green	1990-95
Corey Dillon	
Dexter Jackson	2006-08
Bernard Scott	2009-13
Troy Hill	2015
Joe Mixon	2017-19
	No. 29

MAINE	ILANO
Jim Johnson	1969
Sandy Durko	1970-72
_yle Blackwood	1973-75
/aughn Lusby	1979
Marc Logan (23)	1987
Rickey Dixon	1988-92
ouis Oliver	1994
Jeff Cothran (46)	
Kelvin Moore	1998-99
Curtis Keaton	2000-01
_eon Hall	2007-15
Tony McRae	2017-19

(Uniform numbers, continued)

No. 30		
NAME	YEARS	
Jess Phillips		
Willie Shelby	1976-77	
Dick Jauron	1978-81	
Bill Johnson		
Ickey Woods (31)	1988 (Games 9-16 and	
	playoffs), '89-91	
R.J. Kors	1993	
Chris Shelling	1995-96	
Anthone Lott	1997 (Games 1-7)	
Cory Gilliard	1997 (Games 15-16)	
Nick Luchey (formerly N	ick Williams)	
• • • •	1999-2002	
Terrell Roberts	2003-04	
Nick Luchey (formerly N	ick Williams)	
• • • •	2005	
Cedric Peerman	2010-17	
Jessie Bates III	2018-19	

No. 31		
NAME	YEARS	
Fletcher Smith	1968-71	
Jerry Anderson		
Ralph Battle	1984	
Lee Davis	1985	
Gary Hunt	1987	
Ickey Woods (30)		
Richard Fain	1991	
Darryl Williams	1992-95	
Greg Myers	1996-99	
Darryl Williams	2000-01	
Jason Perry	2002	
Jeremi Johnson (23)	2003-08	
Roy Williams	2009-10	
Robert Sands	2011-12	
Derron Smith (40)	2016-17	
Thomas Rawls		

N	o. 32
NAME	YEARS
Bob Jones	1973-74
Scott Perry	1976-79
Stanley Wilson	1983-84, '86
Nate Borders	1987
Stanley Wilson	1988
Mitchell Price	1990-92, '93 (Games 1-4)
Ron Carpenter	1993 (Games 9-16)
Ki-Jana Carter	
Rudi Johnson	2001-07
Cedric Benson	2008-11
John Conner	2012
Chris Crocker (33, 42)	2013
Jeremy Hill	2014-17
Mark Walton	
Trayveon Williams	2019
No.	_ 99

	No. 33
NAME	YEARS
Jim Williams Kenny Graham Fred Willis Stan Fritts John Farley David Fulcher	1970 1971-72 1975-76 1984 1986-92
Steve Broussard Ashley Ambrose JoJuan Armour Kenny Watson Chris Crocker (32, 42 Rex Burkhead Tra Carson (39)	1996-98 1999-2002 2003-08 2)2012 2013-16

	No. 34
NAME	YEARS
Ken Herock	1968
Neal Craig	1971-73
Louis Breeden	
Ellis Dillahunt	1988
Richard Carey	
Fernandus Vinson	
Tremain Mack	
Kevin Kaesviharn	2001-06
Clifton Dawson	
Kyries Hebert	2008-09
Keiwan Ratliff (25, 26	
Daniel Herron	
Samaje Perine	2019

	No. 35	
NAME	YEARS	
Mike Haffner	1971	
Boobie Clark (42)	1973	
Tony Davis (25)	1976	
Nathan Poole	1979-80	
Jimmy Turner		
Chris Barber		
Antoine Bennett		
Sam Shade	1995-98	
Michael Basnight (38)		
James Lynch		
Quincy Wilson		
Davontae Harris	2018	
	No. 36	

	No. 36	
NAME	YEARS	
Lenvil Elliott	1973-78	
Jo-Jo Heath	1980	
Jim Hargrove	1981	
Stanford Jennings	1984-90	
Ostell Miles	1992-93	
James Joseph		
Brandon Bennett	1998-2003	
John Busing (40)	2006-07	
Reagan Maui'a	2008	
Chris Pressley	2010-13	
Shawn Williams (40)	2014-19	

	No. 37
NAME	YEARS
Bill Scott	1972-77 1981-87, '89 1992-96 1998-99 2002-05 2009-10

	No. 38
NAME	YEARS
Estes Banks	1968
Steve Conley	
Champ Henson	1975
Mike Dingle	1991-92
Jason Burns	
Michael Basnight (35	
KeiVarae Russell (20)) 2016 (Game 2)

	` '	,	,
	No	. 39	
NAME	,	YEARS	
Pat Franklin	<i>'</i>	1987	
Sheldon White	<i>'</i>	1993	
Sedrick Shaw	<i>*</i>	1999	
James Johnson.			
Onterio McCaleb			
Tra Carson (33).			
Jarveon Williams	i 2	2017	

N.	- 44
N	o. 41
NAME	YEARS
White Graves	. 1968
Terry Swanson	. 1969
Dave Green	. 1974-75
Sam Washington	. 1985
Solomon Wilcots	. 1987-90
Joe King	. 1991
Forey Duckett	
Adrian Hardy (45)	. 1994 (Game 3)
Scottie Graham	. 1997 `
Lorenzo Neal	. 2001-02
Chris Edmonds (53, 87)	. 2003
Patrick Body	. 2005
Chinedum Ndukwe	. 2007-10
Travvon Henderson	. 2018-19

No. 42			
NAME	YEARS		
Warren McVea. Boobie Clark (35) Mike Fuller Clay Pickering Rob Niehoff Eric Ball Lawrence Wright Chris Carter LaVar Glover Anthony Mitchell Chris Crocker (32, 33) Ben Jarvus Green-Ellis	1968 1974-78 1981-82 1984-85 1987 1989-94 1997, '99 2000-01 2002 2004-06 2008-11		
Clayton Fejedelem			

014/10111 0/0401011111111112010 10			
No. 43			
YEARS			
1968			
1969			
1974-75			
1987			
1993-95			
2001			
2006-08			
2009-10			
2012-17			
	No. 43 YEARS		

•			
No. 44			
NAME	YEARS		
Rex Keeling	1968		
Doug Dressler	1970-74		
Ray Griffin	1978-84		
Aaron Manning	1987		
Derrick Fenner	1992-94		
Brian Milne	1996-99		
Marquand Manuel	2002-03		
	2006-07, '08 (Games 1-9)		
Mike Doss	2008 (Games 14-16)		
Rico Murray	2009-11		
Tony Dye	2012-13		
Jake Fisher (74)	2015 (Game 16 and playoff)		

No. 45		
NAME	YEARS	
Tom Smiley	1968	
Archie Griffin	1976-83	
Carl Carter	1990	
Wayne Haddix	1991	
	1994 (Games 4-16), '95	
Ty Douthard	1997	
Michael Blair	1998 (Games 5-9)	
	1998 (Games 14-16)	
Rogers Beckett	2003-04	
Jeromy Miles	2010-13	
Malik Jefferson		
Brady Sheldon	2019	

No. 46		
NAME	YEARS	
Joe Wilson	1973	
Pete Johnson	1977-83	
Dan Rice	1987	
Jeff Cothran (29)	1994-95	
Clif Groce	1999-2000	
Blue Adams	2007	
Daniel Coats (86)	2008 (Games 9-16)	
Clark Harris	2009-19	

No. 47		
NAME	YEARS	
Charlie King	1968-69	
Greg Bright	1980-81	
Steve Maidlow	1983-84	
David Frisch (83)		
Corey Lynch		
Marvin White (26)		
P.J. Dawson		
Chris Worley	2018	

No. 48			
NAME	YEARS		
Phil Spiller			
Andy Gibler			
John Garrett			
Craig Thompson			
Brad St. Louis			
Tyler Ott	.2016		

140. 45		
YEARS		
1981-83, '84 (Games 1-3, 5)		
. 1987		
. 1992-93		
2000		
2009		

No. 50		
NAME	YEARS	
Bernard Erickson	1968	
Tom DeLeone	1972-73	
Vic Koegel	1974	
Glenn Cameron		
Dave Rimington (52, 64).	1986-87	
James Francis		
Ben Peterson	1999	
Riall Johnson	2001-03	
Larry Moore	2004-05	
Ahmad Brooks (55)	2006	
Jim Maxwell (58)	2007*	
Eric Henderson	2007-08*	
Jonathan Luigs	2009	
J.K. Schaffer		
A.J. Hawk	2015	
Jordan Evans		
*NOTE: Maxwell and He	enderson both were assigned	
	es 12-16 of 2007. At the time,	
to a constant and a constant		

however, only Maxwell was on the active roster. Henderson was on the Reserve/Injured list.

No. 51			
NAME	YEARS		
Ken Avery	1969-74		
Chris Devlin	1975-77, '78 (Game 1)		
Tom Ruud	1978 (Games 9-16), '79		
Rick Razzano			
Tom Dinkel (52)			
	1986, '87 (Games 1-2)		
David Ward	1987 (Games 3-5)		
	1987 (Games 6-15), '88-91		
Brian Townsend			
Steve Tovar (58)			
Gerald Dixon			
Takeo Spikes			
Kevin Hardy			
Odell Thurman			
Corey Mays			
Dan Skuta			
Jayson DiManche			
Chris Carter (56)			
Kevin Minter			
Brandon Bell (52)	2018		

N	o. 52
NAME	YEARS
John Matlock (57)	1968 (Games 1-2)
Paul Elzey	
Tim Buchanan	
Doug Adams	1971-74
Brad Cousino	
Tom Dinkel (51)	1978-83
Dave Rimington (50, 64).	
Tom Flaherty	
Craig Ogletrée	
Gary Reasons	
James Logan	1995 (Games 7-8)
	1995-96 (Games 12-16)
Tim Terry	1997
Jimmy Sprotte	1998-99
Dwayne Levels	2003
Nate Webster	2004-05
A.J. Nicholson	2006
Lemar Marshall	2007
Abdul Hodge	2008-09
Dontay Moch	
Nico Johnson	2014
Trevor Roach	2015-16
Brandon Bell (51)	2017
Preston Brown	2018-19

	10. 33	
NAME	YEARS	
John Neidert	1968	
Bill Peterson (87)	1969-72	
Bo Harris	1975-82	
Leo Barker		
Santo Stephens	1994	
Tom Tumulty	1996-99	
Chris Edmonds (41, 87)2001	
Khalid Abdullah		
Eric Ghiaciuc	2005-08	
Rashad Jeanty (93)		
Vincent Rey (57)	2010	
Thomas Howard	2011-12	
Michael Boley		
Marquis Flowers		
Billy Price	2018-19	
N	- 244	

NAME	YEARS
Bob Johnson	1968-79
*NOTE: Bob Johnson's No. 54 is the Bengals' only retired uniform number.	

(Uniform numbers, continued)

<u> </u>	No. 55
NAME	YEARS
Frank Buncom	1968
Jim LeClair	
Ed Brady	1986, '87 (Games 1-2)
Lance Sellers	1987 (Games 3-5)
Ed Brady	1987 (Games 6-15), '88-91
Randy Kirk	1992-93
John Johnson	1994
Andre Collins	1995-97
Reinard Wilson (57)	1998-2002
Keyon Whiteside	
Frank Chamberlin	2003 (Games 12-16), '04*
Marcus Wilkins	2004-06*
Ahmad Brooks (50)	2007
Keith Rivers	2008-11
Vontaze Burfict	
LaRoy Reynolds	2019
	nd Wilkins both were assigned
	entire 2004 season. At the
time however only Wi	lkine was on the active rector

time, however, only Wilkins was on the active roster. Chamberlin was on the Reserve/Injured list.

	No. 56
NAME	YEARS
Mike Hibler	1968
Tim Kearney	1972-74
Tom DePaso	
Ron Simpkins	1980-86
Toney Catchings	
Ricardo McDonald	1992-97
Brian Simmons	1998-2006
Anthony Schlegel	
Darryl Blackstock	2008
Roddrick Muckelroy	
Sean Porter	
Chris Carter (51)	
Karlos Dansby	2016
Hardy Nickerson	
	arter both were assigned
	mes 13-16 and the Wild Card
	time, however, only Carter was
on the active roster. P	orter was on the
Reserve/Injured list.	
	No. 57

No. 57		
NAME	YEARS	
John Matlock (52) Ed Harmon Evan Jolitz Reggie Williams Bernard Clark Ray Bentley Kevin Jefferson Reinard Wilson (55) Adrian Ross Andre Frazier Andre Frazier	.1968 (Games 3-14) .1969 .1974 .1976-89 .1990-91 .1992 .1994-95 .1997 .1998-2003 .2005 .2006 (77 (Games 1-2) .2007 (Games 3-16), '08-10	

Germaine i ratt2013		
	No. 58	
	NAME	YEARS
	Al Beauchamp Blair Bush Blair Bush Guy Frazier (49) Brian Pillman (97) Guy Frazier (49) Brian Pillman (97) Guy Frazier (49) Joe Kelly Sam Manos Joe Kelly Alex Gordon David Braxton Steve Tovar (51) Jay Leeuwenburg Marc Megna Jevon Langford (94) Caleb Miller Victor Hobson Jim Maxwell (50)	.1968-75 .1978-82 .1984 (Game 4) .1984 (Game 4) .1984 (Game 5) .1984 (Game 5) .1984 (Games 6-16) .1986, '87 (Games 1-2) .1987 (Games 3-5) .1997 (Games 6-15), '88-89 .1991-93 .1994 .1995-97 .1999 .2000 .2001 .2004-07 .2008 (Games 13-14) .2008 (Games 15-16)
	Rey Maualuga Carl Lawson	

No	o. 59
NAME	YEARS
Larry Ely	
Ray Phillips	
Ron Shumon	
Howie Kurnick	
Andrew Melontree	
Jeff Schuh	. 1981-85
Scott Schutt	
Kevin Walker	1988-92
Karmeeleyah McGill	
Greg Truitt	
Armegis Spearman	
Landon Johnson	
Brandon Johnson	
Emmanuel Lamur	. 2012-15
Nick Vigil	2016-19
	ontree both were assigned
uniform No. 59 for the en	
time, however, only Melo	
roster. Kurnick was on th	e Reserve/Non-Football
Injury list.	
N	o. 60

No. 60		
NAME	YEARS	
Ron Pritchard	1972-77	
Blake Moore	1980-83	
Dave Smith	1988	
Mike Brennan	1990, '91 (Games 1-3)	
Mike Withycombe	1991 (Games 14-16), '92	
Chuck Bradley	1993 `	
Eric Moore	1994	
Rod (Rodrek) Jones	1996-2000	
Reggie Coleman	2002	
Langston Moore	2004	
Andrew Crummey		
Otis Hudson	2011	
T.J. Johnson	2014-17	
Michael Jordan	2019	
_	I- C4	

	No. 61
NAME	YEARS
Jerry Boyarsky	1982-85
Bill Poe	
Doug Aronson	1987 (Games 10-12)
Tom Rayam	1992-93
Melvin Tuten	1995-96
Tony Coats	1999
Reggie Stephens	2010
Russell Bodine	2014-17

No. 62	
NAME	YEARS
Dave Lapham	
Gary Smith	
Ken Smith	
Jon Melander	
Todd Kalis	1995
Brock Gutierrez	
Alex Sulfsted	=
Nate Livings	2008-11
Jeff Faine	
Alex Redmond	2017-19

	No. 63
NAME	YEARS
Guy Dennis	1969-72
Greg Fairchild	
Mike White	1979-80
Ray Wagner	1982
Joe Walter	1985-97
Mike Goff	1998-2003
Bobbie Williams	2004-11
Christian Westerman.	2016-18

l l	lo. 64
NAME	YEARS
Pete Perreault	1968
Justin Canale	1969
John Shinners	1973-77
Bill Glass	1980
Dave Rimington (50, 52)	1983
Bruce Kozerski	
Rod Payne	1997-98
Ben Wilkerson	2005-06
Kyle Cook	2008-13
John Jerry	2019

	No. 65	
NAME	YEARS	
Bill Kindricks	1968	
Wayne McClure (66)		
Maulty Moore	1975	
Max Montoya	1979-89	
Mike Arthur	1991-92	
Darrick Brilz	1994-98	
John Jackson	2000-01	
Eric Steinbach	2003-06	
Dan Santucci	2007-09	
Clint Boling	2011-18	

	No. 66
NAME	YEARS
Wayne McClure (65)	1968
Bill Bergey	1969-73
Mark Donahue	
Jim Hannula	1983
Bob Riley	1987
Dan Jones	
Ken Blackman	1996-99
Thatcher Szalay	2002
Shaun Smith (99, 96)	2005-06
Evan Mathis	
Mike McGlynn	2011
Trevor Robinson	2012-13
Trey Hopkins (73)	2014 (Games 13-16 and
	playoffs), '16-19

No. 67	
NAME	YEARS
Mike Wilson Gary Burley David Douglas Jeff Reinke David Douglas Jeff Reinke David Douglas David Douglas David Olehoffen Jerry Fontenot Mike Pollak John Miller	1975-83 1986, '87 (Games 1-2) 1987 (Game 3) 1987 (Games 6-15), '88 1991, '92 (Games 1-4) 1994-99 2004 2013-14

N	o. 68
NAME	YEARS
Dave Middendorf	. 1968-69
Steve Lawson	. 1971-72
Bill Kollar	. 1974-76
Dave Pureifory	. 1978
Mike Obrovac	. 1981-83
Tom Richey	. 1987
Paul Jetton	. 1989-91
Donnell Johnson (99)	. 1993 (Games 4-16)
Dave Cadigan	
Scott Shaw	
Ron Smith	
Jonathan Fanene	
Kevin Zeitler	
Josh Tupou (91)	
Bobby Hart	. 2018-19

No. 69		
NAME	YEARS	
Sherrill Headrick	1968	
Tim Krumrie	1983-94	
Alex Stepanovich		
Clinton McDonald		
DeShawn Williams	2016	
Niles Scott	2018-19	
NI 70		

NAME	YEARS
Andy Rice	1968-69
Ron Carpenter	1970-76
Barney Cotton	1979
Bobby Whitten	1981
Emanuel Weaver	1982-83
Jim Skow	1986, '87 (Games 1-2)
James Eaddy	1987 (Games 4-5)
Jim Skow	1987 (Games 6-15), '88-89
Rod Saddler	1991
Artie Smith	1994-96
Glen Steele	1998-2003
Jason Shirley (99)	2010
Cedric Ogbuehi	2015-18

No. /1		
NAME	YEARS	
Rufus Mayes	1970-78	
Rod Horn	1980-81	
Pete Koch	1984	
Mike Hammerstein	1986, '87 (Games 1-2)	
John Fletcher	1987 (Games 3-5)	
Mike Hammerstein	1987 (Games 6-15), '88-90	
Ralph Tamm	1991	
Garry Howe	1993	
Willie Anderson	1996-2007	
Andre Smith	2009-15, '17-18, '19	
	(Games 1-11)	
Isaiah Prince	2019 (Games 13-16)	

NO. /2	
NAME	YEARS
Howard Fest	1968-75
Ron Hunt	1976-78
Mack Mitchell	1979
Mike St. Clair	1980-82
Skip McClendon	1987 (Games 1-2)
Keith Cupp	1987 (Games 3-5)
Skip McClendon	1987 (Games 6-15), '88-91
Elston Ridgle	1992 `
Scott Brumfield	1993-97
Matt O'Dwyer	1999-2003
Carl Powell (91)	2004-05
Kirk Chambers	2010
Tanner Hawkinson	2013-14
Kerry Wynn	2019

No. 73		
NAME	YEARS	
Pat Matson	1968-74	
Eddie Edwards	1977-88	
Ken Moyer		
Brian DeMarco	1999	
Richmond Webb	2001-02	
Anthony Collins		
	2014 (Games 1-12)	
Eric Winston	2014 (Games 13-16 and	
	playoffs), '15-17	
No. 74		
NAME	VEADO	

	NO. 74
NAME	YEARS
Willie Lee Jones (78) .	1968
Ernie Park	1969
Mike Reid	1970-74
Glenn Bujnoch	1976-82
Brian Blados	1984-91
Tom Scott	
Mark Dennis	1994 (Games 4-10)
Rich Braham	1994 (Games 11-16),
	'95-2006
Dennis Roland	2008-13
Marshall Newhouse	2014
Jake Fisher (44)	2015 (Games 1-15), '16-18
Keaton Sutherland	2019 (Game 3)
Fred Johnson	2019 (Games 7-16)
	No. 75

YEARS	
1968-71	
1972-74	
1975	
1977-82	
1984-91	
1993	
2003-09	
2012-14	
2017-18	
	YEARS1968-711972-7419751977-821984-9119931995-981999-20022003-092012-1420162017-18

NAME	YEARS
Jim Griffin	1968
Frank Cornish	1970
Vernon Holland	1971-79
Glen Collins	1982-85
Jeff Smith	1987
Kirk Scrafford	1990-92
Trent Pollard	1994-96
Mike Doughty	1999-2000
Levi Jones	2002-08
Kent Perkins	2017

NAME	YEARS
Bob Kelly	1968
Frank Peters	1969
Bob Maddox	1974
Mike Wilson	1978-85
Mark Tigges	
Jim Rourke	1988
Scott Jones	1989, '91
Kevin Sargent	
Victor Leyva	
Andrew Whitworth	2006-16
Cordy Glenn	2018-19

NAME	YEARS
Dan Archer	1968
Willie Lee Jones (74)	1970-71
Lee Thomas	1973
Bob Brown	1975-76
Walter Johnson	1977
Ted Vincent	1978
Anthony Munoz	1980-92
_	

YEARS
1968-73
1976-77
1978-86
1987
1989
1991-92
1994-98
2000-03
2004-08
2012
2018

(Uniform numbers, continued)

No. 80		
NAME	YEARS	
Tom Brown Cris Collinsworth Lynn James Carl Pickens (81) David Dunn		

	No. 81
NAME	YEARS
Dennis Randall	1968
Nick Roman	1970-71
Al Chandler	1973-74
Jim Corbett	1977-80
David Verser	1981-84
Eddie Brown	1985-86, '87 (Games 1-2)
Marquis Pleasant	1987 (Games 3-5)
Eddie Brown	1987 (Games 6-15), '88-91
Patrick Robinson	1993
Carl Pickens (80)	1995-99
Ron Dugans	2000-02
Ben Utecht	2008-09
Terrell Owens	2010
Colin Cochart	2011
Alex Smith	
Tyler Kroft	2015-18
	No. 82

No. 82	
NAME YEARS	
Ed McCall1968	
Royce Berry1969-75	
Billy Brooks1976-79	
Alton Alexis1980	
Rodney Holman1982-86, '87 (Game	s 1-2)
Wade Russell1987 (Games 3-5)	
Rodney Holman1987 (Games 6-15),	, '88-92
Tony McGee1993-2001	
Michael Westbrook2002	
Reggie Kelly2003-10	
Marvin Jones2012-15	
Cethan Carter2017-19	

N	o. 83
NAME	YEARS
Bill Staley	1968-69
Ed Marshall	1971
Sherman White	1972-75
Steve Holden	1977
Dennis Law	
Rick Walker (88)	1979
M.L. Harris	1980-85
Dave Romasko	1987
Kendal Smith	1989-90
Brian Brennan	1992
Reggie Thornton	1993
David Frisch (47)	
Tydus Winans	1996 (Games 1-6)
Kevin Jordan	1996 (Games 7-11)
Gunnard Twyner (17)	1997 (Games 2-3)
Danny Farmer	2000-02
Kevin Walter	2003-05
Antonio Chatman	
Kevin Brock	
Tyler Boyd	2016-19
N.	0.4

No. 84		
NAME	YEARS	
Bob Trumpy	1968-77	
Don Bass	1978-81	
Gary Williams	1984	
Dan Ross (89)		
Eric Kattus		
Reggie Sims	1987 (Game 3)	
Rodney Tweet	1987 (Games 4-5)	
Eric Kattus	1987 (Games 6-15), '88-91	
Milt Stegall		
	1995 (Games 2-16), '96	
Mike Jenkins		
Damon Gibson	1998	
Craig Yeast		
T.J. Houshmandzadeh	2001-08	
Jermaine Gresham	2010-14	

No. 85	
NAME	YEARS
Dan Brabham	1968 (Games 1-9)
Martin Baccaglio	1968 (Games 12-14), '69-70
Isaac Curtis	1973-84
	1986, '87 (Games 1-2)
Greg Meehan	1987 (Games 3-5)
Tim McGee	1987 (Games 6-15), '88-92
Allen DeGraffenreid	1993
Tim McGee	
James Hundon	
LaVell Boyd	
Chad Johnson	
Armon Binns	
Tyler Eifert	2013-19

•	
No	o. 86
NAME	YEARS
Andre White	
John McDaniel	
Steve Kreider	1979-86
Ken Brown	1987
Carl Parker	1988-89
Mike Barber	
Wesley Carroll	1993
Darnay Scott	1994-2001
Tony Stewart	2002-06
Daniel Coats (46)	2007, '08 (Games 1-8),'09-10
Donald Lee	2011
James Wright	2014-16
Mason Schreck	2017-19

N	o. 87
NAME	YEARS
Bill Peterson (53)	. 1968
Mike Kelly	. 1970-72
Pat McInally	. 1976-85
Jim Riggs	
Curtis Jeffries	
Jim Riggs	. 1987 (Games 6-15), '88-92
Troy Sadowski	. 1994-96
Stepfret Williams	. 1998
Damon Griffin	. 1999-2000
Chris Edmonds (41, 53)	. 2002
Kelley Washington	
Andre Caldwell	. 2008-11
Cobi Hamilton	. 2014
C.J. Uzomah	. 2015-19

	No. 88	
NAME	YEARS	
Bruce Coslet	1969-76	
Rick Walker (83)	1977-78	
Mike Levenseller	1979-80	
Mike Martin	1983-89	
Reggie Rembert	1991-93	
Derek Ware	1995	
Steve Bush	1997-2000	
Sean Brewer	2001-02	
Lawrence Hamilton .	2003	
Cliff Russell	2004	
Tab Perry	2005-07	
J.P. Foschi		
Ryan Whalen	2011-13	
Greg Little (11)	2014	
Jordan Franks	2018	

No. 89		
NAME	YEARS	
Harry Gunner	1968-69	
Martin Amsler		
Drew Buie	1972	
Tim George	1973	
Jack Novak	1975	
Mike Cobb	1977	
Dan Ross (84)	1979-83	
Don Kern	1984-85	
Ira Hillary		
Shane Garrett		
Jeff Query	1992* (Games 5-16), '95	
Marco Battaglia		
Matt Schobel		
Jerome Simpson		
Richard Quinn		
Ryan Hewitt		
Matt Lengel		
Drew Sample		
*NOTE: Garrett and Que		
	s 5-16 of 1992. At the time,	
	on the active roster. Garrett	
was on the Reserve/Injur	ea iist.	

No. 90		
NAME	YEARS	
Emanuel King	1985-88	
Eric Shaw	1992-94	
Gerald Collins	1995	
Tim Johnson	1996	
Michael Bankston		
Justin Smith	2001-07	
Pat Sims (92)		
Kheeston Randall		
Christo Bilukidi	2013 (Games 12-16 and	
	playoffs)	
Michael Johnson (93)		
Anthony Zettel	2019	

No. 91		
NAME	YEARS	
Carl Zander	. 1985-91	
Brad Smith	. 1993	
Brett Wallerstedt	. 1994-96	
Billy Granville	. 1997-2000	
Randy Chevrier	. 2001	
Carl Powell (72)	. 2003	
Robert Geathers	. 2004-14	
Marcus Hardison	. 2015-16	
Josh Tupou (68)	. 2018-19	

1	No. 92
NAME	YEARS
Tim Inglis	
John Copeland	1993-2000
Eric Ogbogu	
Duane Clemons	
Frostee Rucker	2006-11
Jamaal Anderson	
James Harrison	2013
Pat Sims (90)	
Adolphus Washington	
Freedom Akinmoladun	2019

No. 93		
NAME	YEARS	
Kiki DeAyala	. 1986-87	
Ty Parten	. 1993-95	
Tim Morabito	. 1996	
Mike Thompson	. 1998	
Tom Barndt	. 2000	
Mario Monds	. 2001-02	
Greg Scott	. 2004	
Rashad Jeanty (53)	. 2006-08	
Michael Johnson (90)	. 2009-13	
Will Clarke	. 2014-16	
Andrew Brown	. 2019	

NO. 94		
NAME	YEARS	
Rich Romer		
Alfred Williams	1991-94	
Jevon Langford (58)	1996-2000	
Tony Williams		
Domata Peko	2006-16	
Chris Smith		
Sam Hubbard	2018-19	

No. 95	
NAME	YEARS
Roosevelt Nix	1992-93
Keith Rucker	1994-95
Steve Foley	1998-2002
LaDairis Jackson	
Larry Stevens	2004* (Games 8-16), '05
Sam Adams	
Roy Manning	2007
Orien Harris	
Victor Adeyanju	2010
Wallace Gilberry	
Kasim Edebali	2018
Renell Wren	2019
*NOTE: Jackson and	Stevens both were assigned
uniform No. 05 for Gr	amos 8.16 of 2004. At the time

however, only Stevens was on the active roster. Jackson was on the Reserve/Injured list.		
No. 96		
NAME	YEARS	
Willie Fears	1987	
Curtis Maxey1988		

NAME	YEARS
Willie Fears	1987
Curtis Maxey	
Natu Tuatagaloa	1989-91
Daniel Stubbs (67)	1992 (Games 5-16), '93
Kanavis McGhee	
Alfred Oglesby	
Kenny Davidson	
Brentson Buckner	
Clyde Simmons	
Vaughn Booker	
Matthias Askew	
Michael Myers	
Josh Mallard	
Chris Harrington	
Shaun Smith (66, 99)	
Carlos Dunlap	2010-19

No. 97		
YEARS		
1984 (Games 4, 6)		
1992-94		
1997-99		
2001-02		
2003-08		
2010-19		
	YEARS1984 (Games 4, 6)1992-941997-992001-022003-08	

No. 98		
NAME	YEARS	
David Grant	1988-91	
Tony Savage	1992	
George Hinkle	1993	
Todd Kelly	1995-96	
Canute Curtis	1997-2002	
Elton Patterson	2003, '04 (Games 3-4)	
Terrance Martin		
Bryan Robinson	2005-07	
Antwan Odom	2008-10	
Nick Hayden	2011	
Brandon Thompson (79)		
Ryan Glasgow	2017-19	

NAME	YEARS
Jason Buck	.1987-90
Alonzo Mitz	.1991-92
Donnell Johnson (68)	.1993 (Games 1-3)
Dan Wilkinson	.1994-97
Oliver Gibson	.1999-2003
Shaun Smith (66, 96)	.2004
David Pollack	.2005-07
Jason Shirley (70)	.2008
Tank Johnson	.2009-10
Manny Lawson	.2011-12
Margus Hunt	.2013-16
Andrew Billings (75)	

PLAYER HISTORY — **TRADES**

Chessel sel sel sel sel sel sel sel sel se	cquired QB John Stofa from Miami for two undisclosed future draft choices. The draft tolices were later determined to be No. 27 overall in the 1968 draft (first round; Dolphins elected OT Doug Crusan) and No. 54 overall in the 1968 draft (second round; Dolphins elected OT Doug Crusan) and No. 54 overall in the '68 draft (second round; Dolphins elected DT Bim Cox). Exquired TE Jim Cox). Exquired TE Andre White from Denver for an undisclosed future draft choice. The draft poice was later determined to be No. 111 overall in the 1968 draft (fourth round; Broncos elected DB Gus Hollomon). Englas acquired LB Tom Rhoads from Buffalo for a fifth-round draft choice in the 1968 aft. The fifth-round pick Buffalo received was No. 114 overall (Bills selected RB Ben regory). Exquired OL Jeff Richardson from the N.Y. Jets for an undisclosed future draft choice. Exquired OL Jeff Richardson from the N.Y. Jets for an undisclosed future draft (fifth round; Jets added the pick to Houston). Exquired WR Eric Crabtree from Denver for FB Tom Smiley. Exquired WR Eric Crabtree from Denver for FB Tom Smiley. Exquired OT Rufus Mayes from Chicago for DT Bill Staley and DE Harry Gunner. Exquired OT Rufus Mayes from Chicago for DT Bill Staley and DE Harry Gunner. Exquired OT Rufus Mayes from Chicago for DT Bill Staley and DE Harry Gunner. Exquired OT Rufus Mayes from Chicago for DT Bill Staley and DE Harry Gunner. Exquired OT Rufus Mayes from Chicago for DT Bill Staley and DE Harry Gunner. Exquired OT Rufus Mayes from Chicago for DT Bill Staley and DE Harry Gunner. Exquired OT Rufus Mayes from Chicago for DT Bill Staley and DE Harry Gunner. Exquired OT Rufus Mayes from Chicago for DT Bill Staley and DE Harry Gunner. Exquired OT Rufus Mayes from Chicago for an undisclosed future draft choice. Belser, overver, did not make the Bengals' regular-season roster, thus no pick was traded. Exquired S Caesar Belser from Kansas City for an undisclosed future draft choice. The draft hoice was later determined to be No. 145 overall in th	April 2, 1976 May 11, 1976 June 3, 1976 June 7, 1976 June 21, 1976 July 23, 1976 Sept. 7, 1976 March 1, 1977 March 16, 1977	draft choice was later determined to be No. 187 overall in the 1976 draft (seventh round; Bengals selected QB Bob Bateman). Acquired an undisclosed future draft choice from Green Bay for G Pat Matson. The draft choice was later determined to be No. 192 overall in 1976 draft (seventh round; Bengals selected DB Pete Rome). Acquired DE Coy Bacon from San Diego for WR Charlie Joiner. Acquired an undisclosed future draft choice from Chicago for DE Royce Berry. The draft choice was later determined to be No. 131 overall in the 1978 draft (fifth round; Bengals selected QB Rob Hertel). Acquired an undisclosed future draft choice from Minnesota for TE Orlando Nelson. The draft choice was later determined to be No. 194 in the 1977 draft (seventh round; Bengals selected TE Jim Corbett). Acquired undisclosed future draft choices from Chicago for LB Brad Cousino, RB Champ Henson and K Tom Klaban. None of those three players, however, made the Bears' roster, thus no picks were traded. Acquired an undisclosed future draft choice from St. Louis for LB Al Beauchamp. The draft choice was later determined to be No. 105 overall in the 1977 draft (fourth round; Bengals selected S Jerry Anderson. Acquired an undisclosed future draft choice from Buffalo for DE Sherman White. The draft choice was later determined to be No. 3 overall in the 1977 draft (first round; Bengals selected DE/DT Eddie Edwards). Acquired an undisclosed future draft choice from Tampa Bay for RB Charlie Davis. The draft choice was later determined to be No. 85 overall in the 1977 draft (flourth round; Bengals selected TE Rick Walker). Acquired an undisclosed future draft choice from San Diego for WR Chip Myers. The draft choice was later determined to be No. 85 overall in the 1977 draft (11th round; Bengals selected TE Rick Walker). Acquired an undisclosed future draft choice from Denver for S/CB Bernard Jackson. The draft choices were later determined to be No. 33 overall in the 1978 draft (third round; Bengals selected OT Danny Bass) and No. 193 overa
Che sel sel sel sel sel sel sel sel sel se	policies were later determined to be No. 27 overall in the 1968 draft (first round; Dolphins elected OT Doug Crusan) and No. 54 overall in the '68 draft (second round; Dolphins elected TE Jim Cox). Equired TE Andre White from Denver for an undisclosed future draft choice. The draft choice was later determined to be No. 111 overall in the 1968 draft (fourth round; Broncos elected DB Gus Hollomon). Engals acquired LB Tom Rhoads from Buffalo for a fifth-round draft choice in the 1968 aft. The fifth-round pick Buffalo received was No. 114 overall (Bills selected RB Ben regory). Equired OL Jeff Richardson from the N.Y. Jets for an undisclosed future draft choice. The draft choice was later determined to be No. 110 overall in 1970 draft (fifth round; Jets added the pick to Houston). Equired WR Eric Crabtree from Denver for FB Tom Smiley . Equired WR Eric Crabtree from Denver for FB Tom Smiley . Equired WR Eric Crabtree from Denver for FB Tom Smiley . Equired The transpart of the transpart of the transpart of the transpart of the pick to deverall in the 1970 draft (fourth round; Bengals selected DB Bill Hayes , who never made the regular-bason roster). Equired OT Rufus Mayes from Chicago for DT Bill Staley and DE Harry Gunner . Equired OT Rufus Mayes from Kansas City for an undisclosed future draft choice. Belser, covered, did not make the Bengals' regular-season roster, thus no pick was traded. Equired S Caesar Belser from Kansas City for an undisclosed future draft choice. Belser, covered, did not make the Bengals' regular-season roster, thus no pick was traded. Equired OT Rufus Asack). Equired OT Rufus Carter from Buffalo for an undisclosed future draft choice. The draft choice was later determined to be No. 119 overall (fifth round; Chargers drafted DE Bill Mackinley). Equired OT Rufus Carter from Buffalo for an undisclosed future draft choice. The draft choice was later determined to be No. 133 overall in the 1971 draft (sixth round; Bears belected DE Bill McKinley	April 2, 1976 May 11, 1976 June 3, 1976 June 7, 1976 June 21, 1976 July 23, 1976 Sept. 7, 1976 March 1, 1977 March 16, 1977 July 21, 1977 July 28, 1977	 Acquired an undisclosed future draft choice from Green Bay for G Pat Matson. The draft choice was later determined to be No. 192 overall in 1976 draft (seventh round; Bengals selected DB Pete Rome). Acquired DE Coy Bacon from San Diego for WR Charlie Joiner. Acquired DE Coy Bacon from San Diego for WR Charlie Joiner. Acquired an Undisclosed future draft choice from Chicago for DE Royce Berry. The draft choice was later determined to be No. 131 overall in the 1978 draft (fifth round; Bengals selected QB Rob Hertel). Acquired an undisclosed future draft choice from Minnesota for TE Orlando Nelson. The draft choice was later determined to be No. 194 in the 1977 draft (seventh round; Bengals selected TE Jim Corbett). Acquired undisclosed future draft choices from Chicago for LB Brad Cousino, RB Champ Henson and K Tom Klaban. None of those three players, however, made the Bears' roster, thus no picks were traded. Acquired an undisclosed future draft choice from St. Louis for LB Al Beauchamp. The draft choice was later determined to be No. 105 overall in the 1977 draft (fourth round; Bengals selected S Jerry Anderson. Acquired an undisclosed future draft choice from Buffalo for DE Sherman White. The draft choice was later determined to be No. 3 overall in the 1977 draft (first round; Bengals selected DE/DT Eddie Edwards). Acquired an undisclosed future draft choice from Tampa Bay for RB Charlie Davis. The draft choice was later determined to be No. 85 overall in the 1977 draft (furth round; Bengals selected TE Rick Walker). Acquired an undisclosed future draft choice from Denver for S/CB Bernard Jackson. The draft choice was later determined to be No. 83 overall in the 1978 draft (third round; Bengals selected G Joel Parrish). Acquired two undisclosed future determined to be No. 83 overall in the 1978 draft (third round; Bengals selected OT Danny Bass). <
Jan. 22, 1968 — Acches sel Acches	equired TE Andre White from Denver for an undisclosed future draft choice. The draft choice was later determined to be No. 111 overall in the 1968 draft (fourth round; Broncos elected DB Gus Hollomon). engals acquired LB Tom Rhoads from Buffalo for a fifth-round draft choice in the 1968 aft. The fifth-round pick Buffalo received was No. 114 overall (Bills selected RB Ben regory). equired OL Jeff Richardson from the N.Y. Jets for an undisclosed future draft choice. The draft choice was later determined to be No. 110 overall in 1970 draft (fifth round; Jets aded the pick to Houston). Equired WR Eric Crabtree from Denver for FB Tom Smiley. Equired WR Eric Crabtree from Denver for FB Tom Smiley. Equired WR Eric Crabtree from Denver for FB Tom Smiley. Equired KHorst Muhlmann and an undisclosed future draft choice from Kansas City for IR Warren McVea. The draft choice was later determined to be No. 104 overall in the 1970 draft (fourth round; Bengals selected DB Billie Hayes, who never made the regular-bason roster). Equired OT Rufus Mayes from Chicago for DT Bill Staley and DE Harry Gunner. Equired OT Rufus Mayes from Chicago for DT Bill Staley and DE Harry Gunner. Equired S Caesar Belser from Kansas City for an undisclosed future draft choice. Belser, observer, did not make the Bengals' regular-season roster, thus no pick was traded. Equired S Caesar Belser from Kansas City for an undisclosed future draft choice. The draft choice was later determined to be No. 119 overall (fifth round; Chargers drafted E Phil Asack). Equired DT Frank Cornish from Chicago for an undisclosed future draft choice. The draft choice was later determined to be No. 133 overall in the 1971 draft (sixth round; Bills elected DE Bill McKinley). Equired DT Frank Cornish from Chicago for an undisclosed future draft choice. The draft choice was later determined to be No. 133 overall in the 1972 draft (sixth round; Bears elected DE Bill McKinley). Equired OE Wester Settlement of the No. 133 overall in the 1971 draft (fifth round; enga	June 3, 1976 June 3, 1976 June 7, 1976 June 21, 1976 July 23, 1976 Sept. 7, 1976 March 1, 1977 March 16, 1977 July 21, 1977 July 28, 1977	 Acquired DE Coy Bacon from San Diego for WR Charlie Joiner. Acquired an undisclosed future draft choice from Chicago for DE Royce Berry. The draft choice was later determined to be No. 131 overall in the 1978 draft (fifth round; Bengals selected QB Rob Hertel). Acquired an undisclosed future draft choice from Minnesota for TE Orlando Nelson. The draft choice was later determined to be No. 194 in the 1977 draft (seventh round; Bengals selected TE Jim Corbett). Acquired undisclosed future draft choices from Chicago for LB Brad Cousino, RB Champ Henson and K Tom Klaban. None of those three players, however, made the Bears' roster, thus no picks were traded. Acquired an undisclosed future draft choice from St. Louis for LB Al Beauchamp. The draft choice was later determined to be No. 105 overall in the 1977 draft (fourth round; Bengals selected S Jerry Anderson. Acquired an undisclosed future draft choice from Buffalo for DE Sherman White. The draft choice was later determined to be No. 3 overall in the 1977 draft (first round; Bengals selected DE/DT Eddie Edwards). Acquired an undisclosed future draft choice from Tampa Bay for RB Charlie Davis. The draft choice was later determined to be No. 85 overall in the 1977 draft (fourth round; Bengals selected TE Rick Walker). Acquired an undisclosed future draft choice from San Diego for WR Chip Myers. The draft choice was later determined to be No. 292 overall in the 1977 draft (11th round; Bengals selected G Joel Parrish). Acquired two undisclosed future draft choices from Denver for S/CB Bernard Jackson. The draft choices were later determined to be No. 83 overall in the 1978 draft (third round; Bengals selected OT Danny Bass). Acquired found undisclosed future draft choices from New Orleans for RB Stan Fritts. Fritts, however, did not make the Saints' regular-season roster, thus no pick was traded.
Aug. 26, 1970 — Acc Aug. 26, 1970 — Acc Sept. 2, 1970 — Acc Sept. 2, 1970 — Acc May 7, 1971 — Acc Acc Acc Acc Acc Acc Acc Acc Acc A	Loice was later determined to be No. 111 overall in the 1968 draft (fourth round; Broncos elected DB Gus Hollomon). Jected DB Gus Hollomon). Jengals acquired LB Tom Rhoads from Buffalo for a fifth-round draft choice in the 1968 aft. The fifth-round pick Buffalo received was No. 114 overall (Bills selected RB Ben regory). Squired OL Jeff Richardson from the N.Y. Jets for an undisclosed future draft choice. The draft choice was later determined to be No. 110 overall in 1970 draft (fifth round; Jets added the pick to Houston). Squired WR Eric Crabtree from Denver for FB Tom Smiley. Squired WR Feric Crabtree from Denver for FB Tom Smiley. Squired WR Feric Crabtree from Denver for FB Tom Smiley. Squired K Horst Muhlmann and an undisclosed future draft choice from Kansas City for R Warren McVea. The draft choice was later determined to be No. 104 overall in the 1970 draft (fourth round; Bengals selected DB Billie Hayes, who never made the regular-bason roster). Squired OT Rufus Mayes from Chicago for DT Bill Staley and DE Harry Gunner. Squired OT Rufus Mayes from San Diego for DT Andy Rice. Squired S Caesar Belser from Kansas City for an undisclosed future draft choice. Belser, powever, did not make the Bengals' regular-season roster, thus no pick was traded. Squired S Kenny Graham from San Diego for an undisclosed draft choice in 1971 draft. Stale draft choice was later determined to be No. 119 overall (fifth round; Chargers drafted E Phil Asack). Squired QB Virgil Carter from Buffalo for an undisclosed future draft choice. The draft spice was later determined to be No. 145 overall in the 1971 draft (sixth round; Bears selected DE Bill McKinley). Squired DT Frank Cornish from Chicago for an undisclosed future draft choice. The draft spice was later determined to be No. 133 overall in the 1972 draft (sixth round; Bears selected DE Bill McKinley). Squired By Poper from Washington for CB Sam Wyche. Squired RB Henry Dyer from Washington for CB Sam Wyche. Squired RD Henry Byer from Baltimore for an undisc	June 3, 1976 June 3, 1976 June 7, 1976 June 21, 1976 July 23, 1976 Sept. 7, 1976 March 1, 1977 March 16, 1977 July 21, 1977 July 28, 1977	 Acquired an undisclosed future draft choice from Chicago for DE Royce Berry. The draft choice was later determined to be No. 131 overall in the 1978 draft (fifth round; Bengals selected QB Rob Hertel). Acquired an undisclosed future draft choice from Minnesota for TE Orlando Nelson. The draft choice was later determined to be No. 194 in the 1977 draft (seventh round; Bengals selected TE Jim Corbett). Acquired undisclosed future draft choices from Chicago for LB Brad Cousino, RB Champ Henson and K Tom Klaban. None of those three players, however, made the Bears' roster, thus no picks were traded. Acquired an undisclosed future draft choice from St. Louis for LB Al Beauchamp. The draft choice was later determined to be No. 105 overall in the 1977 draft (fourth round; Bengals selected S Jerry Anderson. Acquired an undisclosed future draft choice from Buffalo for DE Sherman White. The draft choice was later determined to be No. 3 overall in the 1977 draft (first round; Bengals selected DE/DT Eddie Edwards). Acquired an undisclosed future draft choice from Tampa Bay for RB Charlie Davis. The draft choice was later determined to be No. 85 overall in the 1977 draft (fourth round; Bengals selected TE Rick Walker). Acquired an undisclosed future draft choice from San Diego for WR Chip Myers. The draft choice was later determined to be No. 292 overall in the 1977 draft (11th round; Bengals selected G Joel Parrish). Acquired two undisclosed future draft choices from Denver for S/CB Bernard Jackson. The draft choices were later determined to be No. 83 overall in the 1978 draft (third round; Bengals selected OT Danny Bass). Acquired an undisclosed future draft choice from New Orleans for RB Stan Fritts. Fritts, however, did not make the Saints' regular-season roster, thus no pick was traded.
Sel Sel Sel Sel Sel Sel Sel Sel Sel Sel	elected DB Gus Hollomon). engals acquired LB Tom Rhoads from Buffalo for a fifth-round draft choice in the 1968 aft. The fifth-round pick Buffalo received was No. 114 overall (Bills selected RB Ben regory). cquired OL Jeff Richardson from the N.Y. Jets for an undisclosed future draft choice. the draft choice was later determined to be No. 110 overall in 1970 draft (fifth round; Jets aded the pick to Houston). cquired WR Eric Crabtree from Denver for FB Tom Smiley. cquired K Horst Muhlmann and an undisclosed future draft choice from Kansas City for R Warren McVea. The draft choice was later determined to be No. 104 overall in the 170 draft (fourth round; Bengals selected DB Billie Hayes, who never made the regular- asson roster). cquired OT Rufus Mayes from Chicago for DT Bill Staley and DE Harry Gunner. cquired OT/G Gary Kirner from San Diego for DT Andy Rice. cquired OT/G Gary Kirner from San Diego for DT Andy Rice. cquired S Kenny Graham from San Diego for an undisclosed future draft choice. Belser, towever, did not make the Bengals' regular-season roster, thus no pick was traded. cquired S Kenny Graham from San Diego for an undisclosed future draft choice in 1971 draft. the draft choice was later determined to be No. 119 overall (fifth round; Chargers drafted E Phil Asack). cquired QB Virgil Carter from Buffalo for an undisclosed future draft choice. The draft tolice was later determined to be No. 145 overall in the 1971 draft (sixth round; Bills elected DE Bill McKinley). cquired DT Frank Cornish from Chicago for an undisclosed future draft choice. The draft tolice was later determined to be No. 130 overall in the 1971 draft (sixth round; Bears elected LB Bob Pifferini Jr.). cquired RJ Henry Dyer from Washington for QB Sam Wyche. cquired G John Shinners from Balfimore for an undisclosed future draft choice. The draft tolice was later determined to be No. 33 overall in 1973 draft (fourth round; Colts traded	June 3, 1976 June 7, 1976 June 21, 1976 July 23, 1976 Sept. 7, 1976 March 1, 1977 March 16, 1977 July 21, 1977 July 28, 1977	choice was later determined to be No. 131 overall in the 1978 draft (fifth round; Bengals selected QB Rob Hertel). Acquired an undisclosed future draft choice from Minnesota for TE Orlando Nelson. The draft choice was later determined to be No. 194 in the 1977 draft (seventh round; Bengals selected TE Jim Corbett). Acquired undisclosed future draft choices from Chicago for LB Brad Cousino. RB Champ Henson and K Tom Klaban. None of those three players, however, made the Bears' roster, thus no picks were traded. Acquired an undisclosed future draft choice from St. Louis for LB Al Beauchamp. The draft choice was later determined to be No. 105 overall in the 1977 draft (fourth round; Bengals selected S Jerry Anderson. Acquired an undisclosed future draft choice from Buffalo for DE Sherman White. The draft choice was later determined to be No. 3 overall in the 1977 draft (first round; Bengals selected DE/DT Eddie Edwards). Acquired an undisclosed future draft choice from Tampa Bay for RB Charlie Davis. The draft choice was later determined to be No. 85 overall in the 1977 draft (fourth round; Bengals selected TE Rick Walker). Acquired an undisclosed future draft choice from San Diego for WR Chip Myers. The draft choice was later determined to be No. 292 overall in the 1977 draft (11th round; Bengals selected G Joel Parrish). Acquired two undisclosed future draft choices from Denver for S/CB Bernard Jackson. The draft choices were later determined to be No. 83 overall in the 1978 draft (third round; Bengals selected OT Danny Bass). Acquired an undisclosed future draft choices from Denver for S/CB Bernard Jackson. The draft choices were later determined for the No. 83 overall in the 1978 draft (third round; Bengals selected OT Danny Bass). Acquired an undisclosed future draft choices from New Orleans for RB Stan Fritts. Fritts, however, did not make the Saints' regular-season roster, thus no pick was traded.
dra Gr. Ac. Ac. Ac. April 10, 1973 — April 10, 1973 — April 10, 1974 — A	aft. The fifth-round pick Buffalo received was No. 114 overall (Bills selected RB Ben regory). quired OL Jeff Richardson from the N.Y. Jets for an undisclosed future draft choice, ne draft choice was later determined to be No. 110 overall in 1970 draft (fifth round; Jets added the pick to Houston). quired W Eric Crabtree from Denver for FB Tom Smiley. equired K Horst Muhlmann and an undisclosed future draft choice from Kansas City for R Warren McVea. The draft choice was later determined to be No. 104 overall in the 1970 draft (fourth round; Bengals selected DB Billie Hayes, who never made the regular-asson roster). quired OT Rufus Mayes from Chicago for DT Bill Staley and DE Harry Gunner. equired OT Gary Kirner from San Diego for DT Andy Rice. equired S Caesar Belser from Kansas City for an undisclosed future draft choice. Belser, owever, did not make the Bengals' regular-season roster, thus no pick was traded. equired S Kenny Graham from San Diego for an undisclosed draft choice in 1971 draft. the draft choice was later determined to be No. 119 overall (fifth round; Chargers drafted E Phil Asack). equired QB Virgil Carter from Buffalo for an undisclosed future draft choice. The draft thoice was later determined to be No. 145 overall in the 1971 draft (sixth round; Bills elected DE Bill McKinley). equired DT Frank Cornish from Chicago for an undisclosed future draft choice. The draft thoice was later determined to be No. 133 overall in the 1972 draft (sixth round; Bears elected LB Bob Pifferini Jr.). equired RJ Henry Dyer from Washington for CB Sam Wyche. equired RB Henry Dyer from Washington for CB Sam Wyche. equired RJ Henry Dyer from Washington for CB Sam Wyche.	June 7, 1976 June 21, 1976 July 23, 1976 Sept. 7, 1976 March 1, 1977 March 16, 1977 July 21, 1977 July 28, 1977	 Acquired an undisclosed future draft choice from Minnesota for TE Orlando Nelson. The draft choice was later determined to be No. 194 in the 1977 draft (seventh round; Bengals selected TE Jim Corbett). Acquired undisclosed future draft choices from Chicago for LB Brad Cousino, RB Champ Henson and K Tom Klaban. None of those three players, however, made the Bears' roster, thus no picks were traded. Acquired an undisclosed future draft choice from St. Louis for LB Al Beauchamp. The draft choice was later determined to be No. 105 overall in the 1977 draft (fourth round; Bengals selected S Jerry Anderson. Acquired an undisclosed future draft choice from Buffalo for DE Sherman White. The draft choice was later determined to be No. 3 overall in the 1977 draft (first round; Bengals selected DE/DT Eddie Edwards). Acquired an undisclosed future draft choice from Tampa Bay for RB Charlie Davis. The draft choice was later determined to be No. 85 overall in the 1977 draft (fourth round; Bengals selected TE Rick Walker). Acquired an undisclosed future draft choice from San Diego for WR Chip Myers. The draft choice was later determined to be No. 292 overall in the 1977 draft (11th round; Bengals selected G Joel Parrish). Acquired two undisclosed future draft choices from Denver for S/CB Bernard Jackson. The draft choices were later determined to be No. 83 overall in the 1978 draft (third round; Bengals selected OT Danny Bass). Acquired an undisclosed future draft choice from New Orleans for RB Stan Fritts. Fritts, however, did not make the Saints' regular-season roster, thus no pick was traded.
July 28, 1968 — Acc July 28, 1969 — Acc Sept. 8, 1969 — Acc Sept. 8, 1969 — Acc July 1, 1970 — Acc July 1, 1970 — Acc July 1, 1970 — Acc Aug. 4, 1970 — Acc Aug. 26, 1970 — Acc Sept. 2, 1970 — Acc Acc Character May 7, 1971 — Acc Character May 9, 1972 — Acc April 10, 1973 — Acc Acc April 10, 1973 — Acc Acc April 10, 1973 — Acc Acc Acc April 10, 1973 — Acc Acc Acc Acc Acc Acc Acc Acc Acc Acc	pregory). capting OL Jeff Richardson from the N.Y. Jets for an undisclosed future draft choice. The draft choice was later determined to be No. 110 overall in 1970 draft (fifth round; Jets aded the pick to Houston). capting WR Eric Crabtree from Denver for FB Tom Smiley. capting WR Eric Crabtree from Denver for FB Tom Smiley. capting WR Eric Crabtree from Denver for FB Tom Smiley. capting WR Eric Crabtree from Denver for FB Tom Smiley. Rayren McVea. The draft choice was later determined to be No. 104 overall in the Protection of the Warren McVea. The draft choice was later determined to be No. 104 overall in the Protection of the Warren McVea. The draft choice was later determined to Billie Hayes, who never made the regular-basion roster). Capting OT Rufus Mayes from Chicago for DT Andy Rice. Capting OT Gary Kirner from San Diego for DT Andy Rice. Capting OT Gases Belser from Kanass City for an undisclosed future draft choice. Belser, owever, did not make the Bengals' regular-season roster, thus no pick was traded. Capting OS Kenny Graham from San Diego for an undisclosed draft choice in 1971 draft. The draft choice was later determined to be No. 119 overall (fifth round; Chargers drafted E Phil Asack). Capting OB Wirgil Carter from Buffalo for an undisclosed future draft choice. The draft beliected DE Bill McKinley). Capting OT Frank Cornish from Chicago for an undisclosed future draft choice. The draft beliected DE Bill McKinley). Capting OT Frank Cornish from Chicago for an undisclosed future draft choice. The draft beliected DE Bill McKinley). Capting OT Frank Cornish from Chicago for an undisclosed future draft choice. The draft beliected LB Bob Pifferini Jr.). Capting OT Frank Cornish from Chicago for An undisclosed future draft (fifth round; Bears belected DE Bill McKinley). Capting OT Frank Cornish from Chicago for An undisclosed future draft (fifth round; Bears belected DE Bill McKinley). Capting OT Frank Cornish from Chicago for An undisclosed future draft (fifth round; Bears belecte	June 7, 1976 June 21, 1976 July 23, 1976 Sept. 7, 1976 March 1, 1977 March 16, 1977 July 21, 1977 July 28, 1977	draft choice was later determined to be No. 194 in the 1977 draft (seventh round; Bengals selected TE Jim Corbett). Acquired undisclosed future draft choices from Chicago for LB Brad Cousino, RB Champ Henson and K Tom Klaban. None of those three players, however, made the Bears' roster, thus no picks were traded. Acquired an undisclosed future draft choice from St. Louis for LB Al Beauchamp. The draft choice was later determined to be No. 105 overall in the 1977 draft (fourth round; Bengals selected S Jerry Anderson. Acquired an undisclosed future draft choice from Buffalo for DE Sherman White. The draft choice was later determined to be No. 3 overall in the 1977 draft (first round; Bengals selected DE/DT Eddie Edwards). Acquired an undisclosed future draft choice from Tampa Bay for RB Charlie Davis. The draft choice was later determined to be No. 85 overall in the 1977 draft (fourth round; Bengals selected TE Rick Walker). Acquired an undisclosed future draft choice from San Diego for WR Chip Myers. The draft choice was later determined to be No. 292 overall in the 1977 draft (11th round; Bengals selected G Joel Parrish). Acquired two undisclosed future draft choices from Denver for S/CB Bernard Jackson. The draft choices were later determined to be No. 83 overall in the 1978 draft (third round; Bengals selected OT Danny Bass). Acquired an undisclosed future draft choices from New Orleans for RB Stan Fritts. Fritts, however, did not make the Saints' regular-season roster, thus no pick was traded.
The train tr	added the choice was later determined to be No. 110 overall in 1970 draft (fifth round; Jets added the pick to Houston). Squired WR Eric Crabtree from Denver for FB Tom Smiley. Squired WR Eric Crabtree from Denver for FB Tom Smiley. Squired WR Eric Crabtree from Denver for FB Tom Smiley. Squired WR Eric Crabtree from Denver for FB Tom Smiley. Squired St Houst State of State	June 21, 1976 July 23, 1976 Sept. 7, 1976 March 1, 1977 March 16, 1977 July 21, 1977 July 28, 1977	 Acquired undisclosed future draft choices from Chicago for LB Brad Cousino, RB Champ Henson and K Tom Klaban. None of those three players, however, made the Bears' roster, thus no picks were traded. Acquired an undisclosed future draft choice from St. Louis for LB Al Beauchamp. The draft choice was later determined to be No. 105 overall in the 1977 draft (fourth round; Bengals selected S Jerry Anderson. Acquired an undisclosed future draft choice from Buffalo for DE Sherman White. The draft choice was later determined to be No. 3 overall in the 1977 draft (first round; Bengals selected DE/TD Eddie Edwards). Acquired an undisclosed future draft choice from Tampa Bay for RB Charlie Davis. The draft choice was later determined to be No. 85 overall in the 1977 draft (fourth round; Bengals selected TE Rick Walker). Acquired an undisclosed future draft choice from San Diego for WR Chip Myers. The draft choice was later determined to be No. 292 overall in the 1977 draft (11th round; Bengals selected G Joel Parrish). Acquired two undisclosed future draft choices from Denver for S/CB Bernard Jackson. The draft choices were later determined to be No. 83 overall in the 1978 draft (third round; Bengals selected OT Danny Bass). Acquired an undisclosed future draft choice from New Orleans for RB Stan Fritts. Fritts, however, did not make the Saints' regular-season roster, thus no pick was traded.
June 30, 1969 — Acc Sept. 8, 1969 — Acc WF J9 1970 — Acc May 19, 1970 — Acc Modular 1970 — Acc Modular 1970 — Acc Modular 1970 — Acc Modular 1970 — Acc Modular 1970 — Acc Modular 1970 — Acc Modular 1970 — Acc Modular 1970 — Acc Modular 1970 — Acc Modular 1971 — Acc Modular 1972 — Acc Modular 1972 — Acc Acc Modular 1972 — Acc Acc Modular 1972 — Acc Acc Modular 1972 — Acc Acc Modular 1973 — Acc Acc Modular 1973 — Acc Acc Modular 1973 — Acc Acc Modular 1973 — Acc Acc Modular 1973 — Acc Acc Modular 1973 — Acc Acc Modular 1973 — Acc Acc Modular 1973 — Acc Acc Modular 1973 — Acc Acc Modular 1973 — Acc Acc Modular 1973 — Acc Acc Modular 1973 — Acc Acc Modular 1973 — Acc Acc Modular 1973 — Acc Acc Modular 1974 — Acc Acc Modular 1974 — Acc Acc Modular 1974 — Acc Acc Modular 1974 — Acc Modul	aded the pick to Houston). Equired WR Eric Crabtree from Denver for FB Tom Smiley. Equired K Horst Muhlmann and an undisclosed future draft choice from Kansas City for R Warren McVea. The draft choice was later determined to be No. 104 overall in the Program of the foral flourth round; Bengals selected DB Billie Hayes, who never made the regularization roster). Equired OT Rufus Mayes from Chicago for DT Bill Staley and DE Harry Gunner. Equired OTG Gary Kirner from San Diego for DT Andy Rice. Equired OTG Gary Kirner from Sano City for an undisclosed future draft choice. Belser, overer, did not make the Bengals' regular-season roster, thus no pick was traded. Equired S Kenny Graham from San Diego for an undisclosed future draft choice in 1971 draft. The draft choice was later determined to be No. 119 overall (fifth round; Chargers drafted E Phil Asack). Equired OB Virgil Carter from Buffalo for an undisclosed future draft choice. The draft thoice was later determined to be No. 145 overall in the 1971 draft (sixth round; Bills elected DE Bill McKinley). Equired DT Frank Cornish from Chicago for an undisclosed future draft choice. The draft thoice was later determined to be No. 133 overall in the 1972 draft (sixth round; Bears elected LB Bob Pifferini Jr.). Equired OT Frank Cornish from Chicago for the N.Y. Jets for G Dave Middendorf. The draft choice was later determined to be No. 110 overall in the 1971 draft (fifth round; engals selected DE Arthur May, who never made the regular-season roster). Equired G John Shinners from Baltimore for an undisclosed future draft choice. The draft thoice was later determined to be No. 33 overall in 1973 draft (fourth round; Colts traded to the World of the Universe of t	June 21, 1976 July 23, 1976 Sept. 7, 1976 March 1, 1977 March 16, 1977 July 21, 1977 July 28, 1977	RB Champ Henson and K Tom Klaban. None of those three players, however, made the Bears' roster, thus no picks were traded. Acquired an undisclosed future draft choice from St. Louis for LB Al Beauchamp. The draft choice was later determined to be No. 105 overall in the 1977 draft (fourth round; Bengals selected S Jerry Anderson. Acquired an undisclosed future draft choice from Buffalo for DE Sherman White. The draft choice was later determined to be No. 3 overall in the 1977 draft (first round; Bengals selected DE/DT Eddie Edwards). Acquired an undisclosed future draft choice from Tampa Bay for RB Charlie Davis. The draft choice was later determined to be No. 85 overall in the 1977 draft (fourth round; Bengals selected TE Rick Walker). Acquired an undisclosed future draft choice from San Diego for WR Chip Myers. The draft choice was later determined to be No. 292 overall in the 1977 draft (11th round; Bengals selected G Joel Parrish). Acquired two undisclosed future draft choices from Denver for S/CB Bernard Jackson. The draft choices were later determined to be No. 83 overall in the 1978 draft (third round; Bengals selected OT Danny Bass). Acquired an undisclosed future draft choice from New Orleans for RB Stan Fritts. Fritts, however, did not make the Saints' regular-season roster, thus no pick was traded.
Sept. 8, 1969 — Ac WF 197 Sec May 19, 1970 — Ac Muly 1, 1970 — Ac Muly 1, 1970 — Ac Aug. 4, 1970 — Ac Aug. 26, 1970 — Ac Cot. 26, 1970 — Ac Cot. 26, 1970 — Ac Muly 7, 1971 — Ac Feb. 1, 1972* — Ac Nov. 1, 1972 — Ac April 10, 1973 — Ac April 10, 1973 — Ac Ac May 9, 1972 — Ac April 10, 1973 — Ac Ac April 10, 1973 — Ac Ac Cot. 26, 1970 — Ac Ac April 10, 1973 — Ac Ac Muly 9, 1972 — Ac Ac April 10, 1973 — Ac Ac Ac Ac Muly 9, 1972 — Ac Ac Ac April 10, 1973 — Ac Ac Ac Ac Ac Muly 9, 1972 — Ac Ac Ac Ac Ac Ac Ac Ac Muly 9, 1972 — Ac Ac Ac Ac Ac Ac Ac Ac Ac Ac Ac Ac Ac A	equired K Horst Muhlmann and an undisclosed future draft choice from Kansas City for R Warren McVea. The draft choice was later determined to be No. 104 overall in the 707 0 draft (fourth round; Bengals selected DB Billie Hayes, who never made the regulariason roster). Equired OT Rufus Mayes from Chicago for DT Bill Staley and DE Harry Gunner. Equired OTIG Gary Kirner from San Diego for DT Andy Rice. Equired S Caesar Belser from Kansas City for an undisclosed future draft choice. Belser, convever, did not make the Bengals' regular-season roster, thus no pick was traded. Equired S Kenny Graham from San Diego for an undisclosed draft choice in 1971 draft, the draft choice was later determined to be No. 119 overall (fifth round; Chargers drafted E Phil Asack). Equired DR Virgil Carter from Buffalo for an undisclosed future draft choice. The draft choice was later determined to be No. 145 overall in the 1971 draft (sixth round; Bills elected DE Bill McKinley). Equired DT Frank Cornish from Chicago for an undisclosed future draft choice. The draft choice was later determined to be No. 133 overall in the 1972 draft (sixth round; Bears elected LB Bob Pifferini Jr.). Equired an undisclosed future draft choice from the N.Y. Jets for G Dave Middendorf, en draft choice was later determined to be No. 110 overall in the 1971 draft (fifth round; engals selected DE Arthur May, who never made the regular-season roster). Equired RB Henry Dyer from Washington for CB Sam Wyche. Equired G John Shinners from Baltimore for an undisclosed future draft choice. The draft tolice was later determined to be No. 33 overall in 1973 draft (fourth round; Colts traded	July 23, 1976 Sept. 7, 1976 March 1, 1977 March 16, 1977 July 21, 1977 July 28, 1977	 Acquired an undisclosed future draft choice from St. Louis for LB Al Beauchamp. The draft choice was later determined to be No. 105 overall in the 1977 draft (fourth round; Bengals selected S Jerry Anderson. Acquired an undisclosed future draft choice from Buffalo for DE Sherman White. The draft choice was later determined to be No. 3 overall in the 1977 draft (first round; Bengals selected DE/DT Eddie Edwards). Acquired an undisclosed future draft choice from Tampa Bay for RB Charlie Davis. The draft choice was later determined to be No. 85 overall in the 1977 draft (fourth round; Bengals selected TE Rick Walker). Acquired an undisclosed future draft choice from San Diego for WR Chip Myers. The draft choice was later determined to be No. 292 overall in the 1977 draft (11th round; Bengals selected G Joel Parrish). Acquired two undisclosed future draft choices from Denver for S/CB Bernard Jackson. The draft choices were later determined to be No. 83 overall in the 1978 draft (third round; Bengals selected OT Danny Bass). Acquired an undisclosed future draft choice from New Orleans for RB Stan Fritts. Fritts, however, did not make the Saints' regular-season roster, thus no pick was traded.
WF 191 Sept. 21, 1970 — Acm Aug. 26, 1970 — Acm Sept. 2, 1970 — Acm Sept. 26, 1970 — Acm Sept. 26, 1970 — Acm Sept. 27, 1971 — Acm Sept. 1972 — Acm April 10, 1973 — Acm April 10, 1973 — Acm April 10, 1973 — Acm April 10, 1973 — Acm April 10, 1973 — Acm April 10, 1973 — Acm April 10, 1973 — Acm April 10, 1973 — Acm Acm April 10, 1973 — Acm April 10, 1973 — Acm April 10, 1973 — Acm April 10, 1973 — Acm April 10, 1973 — Acm April 10, 1973 — Acm April 10, 1973 — Acm April 10, 1973 — Acm April 10, 1973 — Acm Acm April 10, 1973 — Acm April 10, 1974 — Acm April 10, 1974 — Acm April 10, 1974 — Acm April 10, 1974 — Acm April 10, 1974 — Acm April 10, 1974 — Acm	R Warren McVea. The draft choice was later determined to be No. 104 overall in the 970 draft (fourth round; Bengals selected DB Billie Hayes, who never made the regular-pason roster). Equired OT Rufus Mayes from Chicago for DT Bill Staley and DE Harry Gunner. Equired OT/G Gary Kirner from Sans Diego for DT Andy Rice. Equired S Caesar Belser from Kansas City for an undisclosed future draft choice. Belser, owever, did not make the Bengals' regular-season roster, thus no pick was traded. Equired S Kenny Graham from San Diego for an undisclosed draft choice in 1971 draft. The draft choice was later determined to be No. 119 overall (fifth round; Chargers drafted E Phil Asack). Equired CB Virgil Carter from Buffalo for an undisclosed future draft choice. The draft hoice was later determined to be No. 145 overall in the 1971 draft (sixth round; Bills elected DE Bill McKinley). Equired DT Frank Cornish from Chicago for an undisclosed future draft choice. The draft hoice was later determined to be No. 133 overall in the 1972 draft (sixth round; Bears elected LB Bob Pifferini Jr.). Equired an undisclosed future draft choice from the N.Y. Jets for G Dave Middendorf, en draft choice was later determined to be No. 110 overall in the 1971 draft (fifth round; engals selected DE Arthur May, who never made the regular-season roster). Equired RB Henry Dyer from Washington for CB Sam Wyche. Equired G John Shinners from Baltimore for an undisclosed future draft choice. The draft hoice was later determined to be No. 33 overall in 1973 draft (fourth round; Colts traded	July 23, 1976 Sept. 7, 1976 March 1, 1977 March 16, 1977 July 21, 1977 July 28, 1977	choice was later determined to be No. 105 overall in the 1977 draft (fourth round; Bengals selected S Jerry Anderson. Acquired an undisclosed future draft choice from Buffalo for DE Sherman White. The draft choice was later determined to be No. 3 overall in the 1977 draft (first round; Bengals selected DE/DT Eddie Edwards). Acquired an undisclosed future draft choice from Tampa Bay for RB Charlie Davis. The draft choice was later determined to be No. 85 overall in the 1977 draft (fourth round; Bengals selected TE Rick Walker). Acquired an undisclosed future draft choice from San Diego for WR Chip Myers. The draft choice was later determined to be No. 292 overall in the 1977 draft (11th round; Bengals selected G Joel Parrish). Acquired two undisclosed future draft choices from Denver for S/CB Bernard Jackson. The draft choices were later determined to be No. 83 overall in the 1978 draft (third round; Bengals selected WR/TE Don Bass) and No. 193 overall in the '78 draft (seventh round; Bengals selected OT Danny Bass). Acquired an undisclosed future draft choice from New Orleans for RB Stan Fritts. Fritts, however, did not make the Saints' regular-season roster, thus no pick was traded.
Jan. 21, 1970 — Acc May 19, 1970 — Acc July 1, 1970 — Acc Aug. 4, 1970 — Acc Aug. 26, 1970 — Acc Sept. 2, 1970 — Acc Sept. 2, 1970 — Acc Cc. 26, 1970 — Acc Be May 7, 1971 — Acc Feb. 1, 1972* — Acc Nov. 1, 1972 — Acc April 10, 1973 — Acc Acc April 10, 1973 — Acc Acc Acc Acc Acc Acc Acc Acc Acc Acc	pason roster). Equired OTR utus Mayes from Chicago for DT Bill Staley and DE Harry Gunner. Equired OTR Gary Kirner from San Diego for DT Andy Rice. Equired S Caesar Belser from Kansas City for an undisclosed future draft choice. Belser, owever, did not make the Bengals' regular-season roster, thus no pick was traded. Equired S Kenny Graham from San Diego for an undisclosed draft choice in 1971 draft. En draft choice was later determined to be No. 119 overall (fifth round; Chargers drafted E Phil Asack). Equired DR Virgil Carter from Buffalo for an undisclosed future draft choice. The draft tooice was later determined to be No. 145 overall in the 1971 draft (sixth round; Bills elected DE Bill McKinley). Equired DT Frank Cornish from Chicago for an undisclosed future draft choice. The draft tooice was later determined to be No. 133 overall in the 1972 draft (sixth round; Bears elected LB Bob Pifferini Jr.). Equired an undisclosed future draft choice from the N.Y. Jets for G Dave Middendorf. En draft choice was later determined to be No. 110 overall in the 1971 draft (fifth round; engals selected DE Arthur May, who never made the regular-season roster). Equired RB Henry Dyer from Washington for CB Sam Wyche. Equired G John Shinners from Baltimore for an undisclosed future draft choice. The draft tooice was later determined to be No. 30 overall in 1973 draft (fourth round; Colts traded	Sept. 7, 1976 March 1, 1977 March 16, 1977 July 21, 1977 July 28, 1977	 Acquired an undisclosed future draft choice from Buffalo for DE Sherman White. The draft choice was later determined to be No. 3 overall in the 1977 draft (first round; Bengals selected DE/DT Eddie Edwards). Acquired an undisclosed future draft choice from Tampa Bay for RB Charlie Davis. The draft choice was later determined to be No. 85 overall in the 1977 draft (fourth round; Bengals selected TE Rick Walker). Acquired an undisclosed future draft choice from San Diego for WR Chip Myers. The draft choice was later determined to be No. 292 overall in the 1977 draft (11th round; Bengals selected G Joel Parrish). Acquired two undisclosed future draft choices from Denver for S/CB Bernard Jackson. The draft choices were later determined to be No. 83 overall in the 1978 draft (third round; Bengals selected OT Danny Bass) and No. 193 overall in the '78 draft (seventh round; Bengals selected OT Danny Bass). Acquired an undisclosed future draft choice from New Orleans for RB Stan Fritts. Fritts, however, did not make the Saints' regular-season roster, thus no pick was traded.
Jan. 21, 1970 — Aci May 19, 1970 — Aci Aug. 4, 1970 — Aci Aug. 26, 1970 — Aci Sept. 2, 1970 — Aci Sept. 2, 1970 — Aci Sept. 2, 1970 — Aci Sept. 2, 1970 — Aci Sept. 2, 1970 — Aci Sept. 2, 1970 — Aci Sept. 2, 1970 — Aci Sept. 2, 1970 — Aci Sept. 2, 1970 — Aci Sept. 3, 1971 — Aci Sept. 1, 1972* — Aci Aci April 10, 1973 — Aci Aci April 10, 1973 — Aci Aci	equired OT Rufus Mayes from Chicago for DT Bill Staley and DE Harry Gunner. equired OT/G Gary Kirner from San Diego for DT Andy Rice. equired S Caesar Belser from Kansas City for an undisclosed future draft choice. Belser, owever, did not make the Bengals' regular-season roster, thus no pick was traded. equired S Kenny Graham from San Diego for an undisclosed draft choice in 1971 draft. The draft choice was later determined to be No. 119 overall (fifth round; Chargers drafted E Phil Asack). equired QB Virgil Carter from Buffalo for an undisclosed future draft choice. The draft thoice was later determined to be No. 145 overall in the 1971 draft (sixth round; Bills elected DE Bill McKinley). equired DT Frank Cornish from Chicago for an undisclosed future draft choice. The draft thoice was later determined to be No. 133 overall in the 1972 draft (sixth round; Bears elected LB Bob Pifferini Jr.). equired an undisclosed future draft choice from the N.Y. Jets for G Dave Middendorf, the draft thoice was later determined to be No. 110 overall in the 1971 draft (fifth round; engals selected DE Arthur May, who never made the regular-season roster). equired RB Henry Dyer from Washington for QB Sam Wyche. equired G John Shinners from Baltimore for an undisclosed future draft choice. The draft thoice was later determined to be No. 33 overall in 1973 draft (fourth round; Colts traded	Sept. 7, 1976 March 1, 1977 March 16, 1977 July 21, 1977 July 28, 1977	choice was later determined to be No. 3 overall in the 1977 draft (first round; Bengals selected DE/DT Eddie Edwards). Acquired an undisclosed future draft choice from Tampa Bay for RB Charlie Davis. The draft choice was later determined to be No. 85 overall in the 1977 draft (fourth round; Bengals selected TE Rick Walker). Acquired an undisclosed future draft choice from San Diego for WR Chip Myers. The draft choice was later determined to be No. 292 overall in the 1977 draft (11th round; Bengals selected G Joel Parrish). Acquired two undisclosed future draft choices from Denver for S/CB Bernard Jackson. The draft choices were later determined to be No. 83 overall in the 1978 draft (third round; Bengals selected WR/TE Don Bass) and No. 193 overall in the '78 draft (seventh round; Bengals selected OT Danny Bass). Acquired an undisclosed future draft choice from New Orleans for RB Stan Fritts. Fritts, however, did not make the Saints' regular-season roster, thus no pick was traded.
May 19, 1970 — Aci July 1, 1970 — Aci Aug. 4, 1970 — Aci Aug. 26, 1970 — Aci Chi Sept. 2, 1970 — Aci Chi Sept. 2, 1970 — Aci Chi Sept. 2, 1970 — Aci Chi Sept. 2, 1970 — Aci Chi Sept. 3, 1971 — Aci Chi He May 7, 1971 — Aci Chi April 10, 1973 — Aci Aci April 10, 1973 — Aci Chi	equired OT/G Gary Kirner from San Diego for DT Andy Rice. quired S Caesar Belser from Kansas City for an undisclosed future draft choice. Belser, wever, did not make the Bengals' regular-season roster, thus no pick was traded. equired S Kenny Graham from San Diego for an undisclosed draft choice in 1971 draft, ee draft choice was later determined to be No. 119 overall (fifth round; Chargers drafted E Phil Asack). Equired QB Virgil Carter from Buffalo for an undisclosed future draft choice. The draft voice was later determined to be No. 145 overall in the 1971 draft (sixth round; Bills elected DE Bill McKniley). Suprired DT Frank Cornish from Chicago for an undisclosed future draft choice. The draft voice was later determined to be No. 133 overall in the 1972 draft (sixth round; Bears elected LB Bob Pifferini Jr.). equired an undisclosed future draft choice from the N.Y. Jets for G Dave Middendorf. en draft choice was later determined to be No. 110 overall in the 1971 draft (fifth round; engals selected DE Arthur May, who never made the regular-season roster). equired RB Henry Dyer from Washington for QB Sam Wyche. Equired G John Shinners from Baltimore for an undisclosed future draft choice. The draft voice was later determined to be No. 30 overall in 1973 draft (fourth round; Colts traded)	March 1, 1977 March 16, 1977 July 21, 1977 July 28, 1977	selected DE/DT Eddie Edwards). Acquired an undisclosed future draft choice from Tampa Bay for RB Charlie Davis. The draft choice was later determined to be No. 85 overall in the 1977 draft (fourth round; Bengals selected TE Rick Walker). Acquired an undisclosed future draft choice from San Diego for WR Chip Myers. The draft choice was later determined to be No. 292 overall in the 1977 draft (11th round; Bengals selected G Joel Parrish). Acquired two undisclosed future draft choices from Denver for S/CB Bernard Jackson. The draft choices were later determined to be No. 83 overall in the 1978 draft (third round; Bengals selected WR/TE Don Bass) and No. 193 overall in the "78 draft (seventh round; Bengals selected OT Danny Bass). Acquired an undisclosed future draft choice from New Orleans for RB Stan Fritts. Fritts, however, did not make the Saints' regular-season roster, thus no pick was traded.
Aug. 4, 1970 — hon Aug. 26, 1970 — Acc Sept. 2, 1970 — Acc Sept. 26, 1970 — Acc Sept. 26, 1970 — Acc Sept. 27, 1971 — Acc Sept. 1, 1972* — Acc Sept. 1, 1972* — Acc April 10, 1973 — Acc Acc April 10, 1973 — Acc Acc Acc Sept. 26, 1970 — Acc Acc April 10, 1973 — Acc Acc Acc Acc Acc Acc Acc Acc Acc A	wever, did not make the Bengals' regular-season roster, thus no pick was traded. cquired S Kenny Graham from San Diego for an undisclosed draft choice in 1971 draft. the draft choice was later determined to be No. 119 overall (fifth round; Chargers drafted E Phil Asack). cquired QB Virgil Carter from Buffalo for an undisclosed future draft choice. The draft biolice was later determined to be No. 145 overall in the 1971 draft (sixth round; Bills elected DE Bill McKinley). cquired DT Frank Cornish from Chicago for an undisclosed future draft choice. The draft biolice was later determined to be No. 133 overall in the 1972 draft (sixth round; Bears elected LB Bob Pifferini Jr.). cquired an undisclosed future draft choice from the N.Y. Jets for G Dave Middendorf. the draft choice was later determined to be No. 110 overall in the 1971 draft (fifth round; engals selected DE Arthur May, who never made the regular-season roster). cquired RB Henry Dyer from Washington for QB Sam Wyche. cquired G John Shinners from Baltimore for an undisclosed future draft choice. The draft tolice was later determined to be No. 30 overall in 1973 draft (fourth round; Colts traded	March 1, 1977 March 16, 1977 July 21, 1977 July 28, 1977	draft choice was later determined to be No. 85 overall in the 1977 draft (fourth round; Bengals selected TE Rick Walker). Acquired an undisclosed future draft choice from San Diego for WR Chip Myers. The draft choice was later determined to be No. 292 overall in the 1977 draft (11th round; Bengals selected G Joel Parrish). Acquired two undisclosed future draft choices from Denver for S/CB Bernard Jackson. The draft choices were later determined to be No. 83 overall in the 1978 draft (third round; Bengals selected WR/TE Don Bass) and No. 193 overall in the '78 draft (seventh round; Bengals selected OT Danny Bass). Acquired an undisclosed future draft choice from New Orleans for RB Stan Fritts. Fritts, however, did not make the Saints' regular-season roster, thus no pick was traded.
Aug. 4, 1970 — Acr Th DE Aug. 26, 1970 — Acr chr sel Sept. 2, 1970 — Acr chr Oct. 26, 1970 — Acr Th Be May 7, 1971 — Acr Chr Hay 9, 1972 — Acr Nov. 1, 1972 — Acr April 10, 1973 — Acr chr	equired S Kenny Graham from San Diego for an undisclosed draft choice in 1971 draft. Be draft choice was later determined to be No. 119 overall (fifth round; Chargers drafted E Phil Asack). Equired QB Virgil Carter from Buffalo for an undisclosed future draft choice. The draft poice was later determined to be No. 145 overall in the 1971 draft (sixth round; Bills elected DE Bill McKinley). Equired DT Frank Cornish from Chicago for an undisclosed future draft choice. The draft poice was later determined to be No. 133 overall in the 1972 draft (sixth round; Bears elected LB Bob Pifferini Jr.). Equired an undisclosed future draft choice from the N.Y. Jets for G Dave Middendorf. The draft choice was later determined to be No. 110 overall in the 1971 draft (fifth round; engals selected DE Arthur May, who never made the regular-season roster). Equired B Henry Dyer from Washington for QB Sam Wyche. Equired G John Shinners from Baltimore for an undisclosed future draft choice. The draft tolice was later determined to be No. 30 overall in 1973 draft (fourth round; Colts traded).	March 16, 1977 July 21, 1977 July 28, 1977	Bengals selected TE Rick Walker). — Acquired an undisclosed future draft choice from San Diego for WR Chip Myers. The draft choice was later determined to be No. 292 overall in the 1977 draft (11th round; Bengals selected G Joel Parrish). — Acquired two undisclosed future draft choices from Denver for S/CB Bernard Jackson. The draft choices were later determined to be No. 83 overall in the 1978 draft (third round; Bengals selected WR/TE Don Bass) and No. 193 overall in the '78 draft (seventh round; Bengals selected OT Danny Bass). — Acquired an undisclosed future draft choice from New Orleans for RB Stan Fritts. Fritts, however, did not make the Saints' regular-season roster, thus no pick was traded.
Aug. 26, 1970 — Acc Sept. 2, 1970 — Acc Sept. 26, 1970 — Acc Oct. 26, 1970 — Acc The Be May 7, 1971 — Acc Feb. 1, 1972* — Acc the May 9, 1972 — Acc April 10, 1973 — Acc April 10, 1973 — Acc	E Phil Asack). Squired QB Virgil Carter from Buffalo for an undisclosed future draft choice. The draft hoice was later determined to be No. 145 overall in the 1971 draft (sixth round; Bills elected DE Bill McKinley). Squired DT Frank Cornish from Chicago for an undisclosed future draft choice. The draft hoice was later determined to be No. 133 overall in the 1972 draft (sixth round; Bears elected LB Bob Pifferini Jr.). Squired an undisclosed future draft choice from the N.Y. Jets for G Dave Middendorf, he draft choice was later determined to be No. 110 overall in the 1971 draft (fifth round; engals selected DE Arthur May, who never made the regular-season roster). Squired RB Henry Dyer from Washington for QB Sam Wyche. Squired G John Shinners from Baltimore for an undisclosed future draft choice. The draft hoice was later determined to be No. 33 overall in 1973 draft (fourth round; Colts traded	March 16, 1977 July 21, 1977 July 28, 1977	choice was later determined to be No. 292 overall in the 1977 draft (11th round; Bengals selected G Joel Parrish). Acquired two undisclosed future draft choices from Denver for S/CB Bernard Jackson. The draft choices were later determined to be No. 83 overall in the 1978 draft (third round; Bengals selected WR/TE Don Bass) and No. 193 overall in the '78 draft (seventh round; Bengals selected OT Danny Bass). Acquired an undisclosed future draft choice from New Orleans for RB Stan Fritts. Fritts, however, did not make the Saints' regular-season roster, thus no pick was traded.
Aug. 26, 1970 — Ac chr sel Sept. 2, 1970 — Ac chr sel Oct. 26, 1970 — Ac Th Be May 7, 1971 — Ac chr sel Nov. 1, 1972 — Ac April 10, 1973 — Ac chr	equired QB Virgil Carter from Buffalo for an undisclosed future draft choice. The draft cloice was later determined to be No. 145 overall in the 1971 draft (sixth round; Bills elected DE Bill McKinley). Equired DT Frank Cornish from Chicago for an undisclosed future draft choice. The draft cloice was later determined to be No. 133 overall in the 1972 draft (sixth round; Bears elected LB Bob Pifferini Jr.). Equired an undisclosed future draft choice from the N.Y. Jets for G Dave Middendorf. The draft choice was later determined to be No. 110 overall in the 1971 draft (fifth round; engals selected DE Arthur May, who never made the regular-season roster). Equired RB Henry Dyer from Washington for QB Sam Wyche. Equired G John Shinners from Baltimore for an undisclosed future draft choice. The draft loice was later determined to be No. 93 overall in 1973 draft (fourth round; Colts traded	July 21, 1977 July 28, 1977	selected G Joel Parrish). Acquired two undisclosed future draft choices from Denver for S/CB Bernard Jackson. The draft choices were later determined to be No. 83 overall in the 1978 draft (third round; Bengals selected WR/TE Don Bass) and No. 193 overall in the '78 draft (seventh round; Bengals selected OT Danny Bass). Acquired an undisclosed future draft choice from New Orleans for RB Stan Fritts. Fritts, however, did not make the Saints' regular-season roster, thus no pick was traded.
Sept. 2, 1970 — Acc Oct. 26, 1970 — Ac Oct. 26, 1970 — Ac Be May 7, 1971 — Ac Feb. 1, 1972* — Ac May 9, 1972 — Ac Nov. 1, 1972 — Ac April 10, 1973 — Ac Ch	elected DE Bill McKinley). squired DT Frank Cornish from Chicago for an undisclosed future draft choice. The draft noice was later determined to be No. 133 overall in the 1972 draft (sixth round; Bears elected LB Bob Pifferini Jr.). squired an undisclosed future draft choice from the N.Y. Jets for G Dave Middendorf. The draft choice was later determined to be No. 110 overall in the 1971 draft (fifth round; engals selected DE Arthur May, who never made the regular-season roster). squired RB Henry Dyer from Washington for CB Sam Wyche. squired G John Shinners from Baltimore for an undisclosed future draft choice. The draft tolice was later determined to be No. 33 overall in 1973 draft (fourth round; Colts traded	July 21, 1977 July 28, 1977	The draft choices were later determined to be No. 83 overall in the 1978 draft (third round; Bengals selected WR/TE Don Bass) and No. 193 overall in the '78 draft (seventh round; Bengals selected OT Danny Bass). — Acquired an undisclosed future draft choice from New Orleans for RB Stan Fritts . Fritts, however, did not make the Saints' regular-season roster, thus no pick was traded.
Sept. 2, 1970 — Acchrosel Oct. 26, 1970 — Acchrosel May 7, 1971 — Acchrosel May 9, 1972 — Acchrosel May 9, 1972 — Acchrosel April 10, 1973 — Acchrosel	equired DT Frank Cornish from Chicago for an undisclosed future draft choice. The draft choice was later determined to be No. 133 overall in the 1972 draft (sixth round; Bears elected LB Bob Pifferini Jr.). Equired an undisclosed future draft choice from the N.Y. Jets for G Dave Middendorf. The draft choice was later determined to be No. 110 overall in the 1971 draft (fifth round; engals selected DE Arthur May, who never made the regular-season roster). Equired RB Henry Dyer from Washington for QB Sam Wyche. Equired G John Shinners from Baltimore for an undisclosed future draft choice. The draft noice was later determined to be No. 93 overall in 1973 draft (fourth round; Colts traded	July 28, 1977	Bengals selected WR/TE Don Bass) and No. 193 overall in the '78 draft (seventh round; Bengals selected OT Danny Bass). Acquired an undisclosed future draft choice from New Orleans for RB Stan Fritts . Fritts, however, did not make the Saints' regular-season roster, thus no pick was traded.
Oct. 26, 1970 — sel Oct. 26, 1970 — Ac Tho Be May 7, 1971 — Ac Feb. 1, 1972* — Ac ch the May 9, 1972 — Ac Nov. 1, 1972 — Ac April 10, 1973 — Ac ch	elected LB Bob Pifferini Jr.). squired an undisclosed future draft choice from the N.Y. Jets for G Dave Middendorf. the draft choice was later determined to be No. 110 overall in the 1971 draft (fifth round; engals selected DE Arthur May, who never made the regular-season roster). squired RB Henry Dyer from Washington for OB Sam Wyche. squired G John Shinners from Baltimore for an undisclosed future draft choice. The draft tolice was later determined to be No. 93 overall in 1973 draft (fourth round; Colts traded	July 28, 1977	 Acquired an undisclosed future draft choice from New Orleans for RB Stan Fritts. Fritts, however, did not make the Saints' regular-season roster, thus no pick was traded.
Oct. 26, 1970 — Aci Thi Be May 7, 1971 — Aci Feb. 1, 1972* — Aci chr the May 9, 1972 — Aci Nov. 1, 1972 — Aci ani April 10, 1973 — Aci	equired an undisclosed future draft choice from the N.Y. Jets for G Dave Middendorf. e draft choice was later determined to be No. 110 overall in the 1971 draft (fifth round; engals selected DE Arthur May, who never made the regular-season roster). equired RB Henry Dyer from Washington for QB Sam Wyche. equired G John Shinners from Baltimore for an undisclosed future draft choice. The draft noice was later determined to be No. 93 overall in 1973 draft (fourth round; Colts traded	July 28, 1977	however, did not make the Saints' regular-season roster, thus no pick was traded.
May 7, 1971 — Act Feb. 1, 1972* — Acc che the May 9, 1972 — Acc Nov. 1, 1972 — Aca April 10, 1973 — Acc che	engals selected DE Arthur May, who never made the regular-season roster). equired RB Henry Dyer from Washington for QB Sam Wyche. equired G John Shinners from Baltimore for an undisclosed future draft choice. The draft loice was later determined to be No. 93 overall in 1973 draft (fourth round; Colts traded	'	 Acquired the waiver price of \$100 from Oakland for DT Bob Brown, who had not reported
May 7, 1971 — Aci Feb. 1, 1972* — Aci cho May 9, 1972 — Aci Nov. 1, 1972 — Aci April 10, 1973 — Aci	equired RB Henry Dyer from Washington for QB Sam Wyche . Equired G John Shinners from Baltimore for an undisclosed future draft choice. The draft noice was later determined to be No. 93 overall in 1973 draft (fourth round; Colts traded	Aug. 30, 1977	to training camp.
May 9, 1972 — Aci Nov. 1, 1972 — Aci April 10, 1973 — Aci chc	noice was later determined to be No. 93 overall in 1973 draft (fourth round; Colts traded		 Acquired an undisclosed future draft choice from St. Louis for DB Carl Allen. The draft
May 9, 1972 — Aci Nov. 1, 1972 — Aci April 10, 1973 — Aci che			choice was later determined to be No. 293 overall in the 1978 draft (11th round; Bengals selected RB Calvin Prince).
Nov. 1, 1972 — Acc April 10, 1973 — Acc cho		June 26, 1978	 Acquired a first-round draft choice in the 1979 draft from Washington for DE Coy Bacon
April 10, 1973 — Acc	equired LB Bob Bruggers from San Diego for OT Ernie Wright . Equired WR Charlie Joiner and LB Ron Pritchard from Houston for RB Paul Robinson		and CB Lemar Parrish. The draft choice was later determined to be No. 12 overall (Bengals selected RB Charles Alexander).
cho	nd RB Fred Willis.	July 7, 1978	 Acquired an undisclosed future draft choice from Oakland for LB Ron Pritchard. Pritchard,
	equired an undisclosed future draft choice from New Orleans for TE Mike Kelly. The draft noice was later determined to be No. 153 overall in the 1974 draft (sixth round; Bengals	Aug 22 1079	however, did not make the Raiders' regular-season roster, thus no pick was traded. — Acquired an undisclosed future draft choice from Chicago for TE Mike Cobb. The draft
	elected DB William Bryant , who never signed with the Bengals, instead signing with the	Aug. 22, 1970	choice was later determined to be No. 91 overall in the 1979 draft (fourth round; Bengals
	puston Texans of the World Football League). Equired DT Jerry Ellison from Philadelphia for WR Speedy Thomas.	May 30, 1979	 selected CB Vaughn Lusby). Acquired an undisclosed future draft choice from Tampa Bay for RB Tony Davis. The draft
Aug. 10, 1973 — Ac	equired two undisclosed future draft choices from Minnesota for G Steve Lawson and an	Way 50, 1979	choice was later determined to be No. 159 overall in the 1980 draft (sixth round; Bengals
	ndisclosed future draft choice. The draft choices Cincinnati received were later stermined to be No. 103 overall in the 1974 draft (fourth round; Bengals selected	July 16, 1979	selected LB Andrew Melontree). — Acquired an undisclosed future draft choice from San Francisco for CB Melvin Morgan.
	R Richard Williams) and No. 77 overall in the '75 draft (third round; Bengals selected	July 10, 1979	The draft choice was later determined to be No. 167 overall in the 1980 draft (seventh
	B Bo Harris). The draft choice Minnesota received was later determined to be No. 89 rerall in the 1975 draft (fourth round; Vikings selected RB Harold [Champ] Henson).	Aug. 23, 1979	round; Bengals selected LB Ron Simpkins). — Acquired an undisclosed future draft choice from Washington for WR Dennis Law . Law,
	equired an undisclosed future draft choice from New England for LB Bill Peterson . The	Aug. 23, 1979	however, initially retired after the trade and did not report to the Redskins, then later
	aft choice was later determined to be No. 87 overall of 1974 draft (fourth round; Bengals elected QB Mike Boryla).		reported on Nov. 6 and was Active-DNP for one game before being released. However, since Law never played for the Redskins, no pick was traded.
Sept. 7, 1973 — Ac	equired two undisclosed future draft choices from New Orleans for RB Jess Phillips. The		 Acquired first rights to waived players from San Francisco for RB Lenvil Elliott.
	aft choices were later determined to be No. 61 overall in the 1974 draft (third round; engals selected G Dave Lapham) and No. 114 overall in the '74 draft (fifth round;	March 19, 1980	 Acquired an undisclosed future draft choice from San Francisco for CB Scott Perry. The draft choice was later determined to be No. 230 overall in the 1981 draft (ninth round;
Be	engals selected RB Haskel Stanback).		Bengals selected RB Samoa Samoa).
	equired QB Wayne Clark from San Diego for QB Virgil Carter . Carter, however, left San ego to sign with the Chicago Fire of the World Football League, thus Cincinnati sent	Aug. 1, 1980	 Acquired an undisclosed future draft choice from the N.Y. Giants for G Greg Fairchild. Fairchild, however, did not make the Giants' regular-season roster, thus no pick was
RB	B Reece Morrison to the Chargers on March 7 as compensation.		traded.
	equired two undisclosed future draft choices from Philadelphia for QB Mike Boryla. The aft choices were later determined to be No. 142 overall in the 1975 draft (sixth round;	June 19, 1981	 Acquired DE Mel Lunsford from New England for an undisclosed future draft choice. Lunsford, however, did not make the Bengals' regular-season roster, thus no pick was
Be	engals selected QB Tom Shuman) and No. 11 overall in '76 draft (first round; Bengals		traded.
	elected WR Billy Brooks). Equired an undisclosed future draft choice from Dallas for QB Clint Longley Jr The draft	Aug. 20, 1982	 Acquired an undisclosed future draft choice from New Orleans for WR/TE Don Bass. The draft choice was later determined to be No. 152 overall in the 1983 draft (sixth round;
cho	oice was later determined to be No. 122 overall in 1975 draft (fifth round; Bengals		Bengals selected LB Kiki DeAyala).
	elected TE/P Jeff West). Equired a first-round draft choice in the 1977 draft plus a first-round draft choice and a	June 2, 1983	 Acquired a first-round draft choice in the 1984 draft from Tampa Bay for QB Jack Thompson. The draft choice was later determined to be No. 1 overall (Bengals traded the
sec	econd-round draft choice in the '78 draft from Philadelphia for LB Bill Bergey. It was		pick to New England on 4-4-84).
	etermined later that the 1977 first-round draft choice was No. 8 overall (Bengals selected T Wilson Whitley), the '78 first-round draft choice was No. 8 overall (Bengals selected	June 29, 1983	 Acquired an undisclosed future draft choice from Seattle for C Blair Bush. The draft choice was later determined to be No. 25 overall in the 1985 draft (first round; Bengals selected
DE	E Ross Browner) and the '78 second-round draft choice was No. 35 overall (Bengals		LB Emmanuel King).
	elected CB Ray Griffin). Equired an undisclosed future draft choice from Buffalo for DT/DE Steve Chomyszak.	April 4, 1984	 Acquired two 1984 first-round draft choices, one '84 10th-round choice and one '85 fifth-round choice from New England for the '84 No. 1 overall choice. The two first-round picks
The	ne draft choice was later determined to be No. 227 overall in 1975 draft (ninth round;		Cincinnati received were No. 16 overall (Bengals selected DE Pete Koch) and No. 28
	engals selected WR Lofell Williams). Equired an undisclosed future draft choice from Atlanta for RB Haskel Stanback and		overall (Bengals selected G/OT Brian Blados). The 10th-round pick Cincinnati received was No. 265 overall (Bengals selected RB Brent Ziegler). The 1985 fifth-round pick
	C Tom DeLeone. The draft choice was later determined to be No. 55 overall in the 1975		Cincinnati received was later determined to be No. 129 overall (Bengals selected CB Lee
	aft (third round; Bengals selected DE Gary Burley). Equired an undisclosed future draft choice from Buffalo for S Neal Craig . The draft	May 29, 1984	Davis). With the No. 1 overall pick in the 1984 draft, the Patriots selected WR Irving Fryar. — Acquired RB James Brooks from San Diego for FB Pete Johnson.
	noice was later determined to be No. 97 overall in 1975 draft (fourth round; Bengals		 Acquired RB James Brooks from San Diego for FB Pete Johnson. Acquired an undisclosed future draft choice from Tampa Bay for OT Don Swafford. The
	elected RB Stan Fritts). Equired an undisclosed amount of cash from New Orleans for WR Richard Williams .		draft choice was later determined to be No. 148 overall in the 1985 draft (sixth round; Bengals selected OT Eric Stokes).
Sept. 10, 1974 — Ac	equired \$100 cash from Detroit for WR Tim George .	July 25, 1984	 Acquired an undisclosed future draft choice from the L.A. Rams for QB Jeff Christensen.
April 18, 1975 — Ac	equired an undisclosed future draft choice from Kansas City for LB Ken Avery. The draft		Christensen, however, did not make the Rams' regular-season roster, thus no pick was
sel	loice was later determined to be No. 106 overall in the 1976 draft (fourth round; Bengals elected RB Tony Davis).	Aug. 23, 1984	traded. — Acquired an undisclosed future draft choice from Atlanta for DE Gary Burley. The draft
June 11, 1975 — Ac	equired an undisclosed future draft choice from San Francisco for TE Al Chandler. The		choice was later determined to be No. 172 overall in the 1985 draft (seventh round;
	aft choice was later determined to be No. 138 overall in the 1976 draft (fifth round; engals selected RB Willie Shelby).	Oct. 9, 1984	Bengals selected RB Kim Locklin). Acquired a 1986 first-round draft choice, a third-round draft choice (either an '85 third-
June 16, 1975 — Ac	equired an undisclosed future draft choice from Philadelphia for K Horst Muhlmann. The		rounder or an '86 third-rounder, TBD) and an '87 fifth-round choice from Denver for the
dre	aft choice was later determined to be No. 69 overall in the 1976 draft (third round; engals selected CB Danny Reece , who never made the regular-season roster).		rights to LB Ricky Hunley. The 1986 first-round pick was later determined to be No. 21 overall (Bengals selected WR Tim McGee). At the time of the trade, it was known that the
	equired QB John Reaves and an undisclosed future draft choice from Philadelphia for		third-round choice Cincinnati was to receive was to be either (a) Tampa Bay's 1985 third-
Be June 29, 1975 — Ac	B Wayne Clark and OT Stan Walters. The draft choice was later determined to be	•	round pick, which Denver had possible future rights to, contingent on a deal the Broncos

(Player histo	ry — trades, continued)	June 20, 2006	
	was later determined to be Denver's 1986 third-round pick (No. 78 overall; Bengals selected S David Fulcher). The 1987 fifth-round pick was later determined to be No. 139 overall (Bengals selected P Greg Horne). Hunley had been Cincinnati's 1984 first-round	Sept. 1, 2007	however, did not make the Rams' regular-season roster, thus no pick was traded. — Acquired QB Ryan Fitzpatrick from St. Louis for an undisclosed future draft choice. The draft choice was later determined to be No. 217 overall in the 2008 draft (seventh round; Rams traded the pick to Green Bay).
	draft choice (No. 7 overall), but he never signed a contract with the Bengals.		 Acquired RB Brian Leonard from St. Louis for DT Orien Harris.
May 6, 1985	 Acquired an undisclosed future draft choice from Miami for QB Bryan Clark. Clark, however, did not make the Dolphins' regular-season roster, thus no pick was traded. 	Sept. 4, 2010	 Acquired S Reggie Nelson from Jacksonville for CB David Jones and a conditional future draft choice. The draft choice was later determined to be No. 228 overall in the 2012
Aug. 26, 1985	 Acquired an undisclosed future draft choice from Green Bay for WR David Verser. Verser, 		draft (seventh round; Jaguars selected DT Jeris Pendleton).
Sept. 4, 1985	however, did not make the Packers' regular-season roster, thus no pick was traded. — Acquired an undisclosed future draft choice from Green Bay for G/OT Mike Obrovac . The	July 29, 2011	 Acquired undisclosed future draft choices from New England for WR Chad Johnson. The draft choices were later determined to be No. 166 overall in the 2012 draft (fifth round;
оора 1, 1000	draft choice was later determined to be No. 294 overall in the 1986 draft (11th round;		Bengals selected WR Marvin Jones) and the No. 197 overall in the '13 draft (sixth round;
Oct. 15, 1985	Bengals selected LB Tom Flaherty). — Acquired an undisclosed future draft choice from Seattle for TE Dan Ross . The draft choice was later determined to be No. 99 overall in the 1986 draft (fourth round; Bengals	Aug. 23, 2011	Bengals selected WR Cobi Hamilton). — Acquired S Taylor Mays from San Francisco for an undisclosed future draft choice. The draft choice was later determined to be No. 227 overall in the 2013 draft (seventh round;
April 2, 1986	selected QB Doug Gaynor). — Acquired third-round draft choice in the 1986 draft from Atlanta for QB Turk Schonert . The	Aug. 29, 2011	49ers traded the pick to Cleveland). — Acquired CB Kelly Jennings from Seattle for DT Clinton McDonald.
10 1000	draft pick was No. 58 overall (Bengals selected DE Jim Skow).		 Acquired a 2012 first-round draft choice and a '13 second-round choice from Oakland for
•	 Acquired an undisclosed future draft choice from Green Bay for DE Glen Collins. Collins, however, did not make the Packers' regular-season roster, thus no pick was traded. 		QB Carson Palmer. The first-round pick Cincinnati received was later determined to be No. 17 overall (Bengals selected CB Dre Kirkpatrick). The second-round pick Cincinnati
	 Acquired P Jeff Hayes from Washington for an undisclosed amount of cash. Acquired an undisclosed future draft choice from Seattle for OT Mike Wilson. The draft 		received was later determined to be No. 37 overall (Bengals selected RB Giovani Bernard).
	choice was later determined to be No. 77 overall in the 1987 draft (third round; Bengals	April 12, 2012	 Acquired a 2012 fifth-round draft choice from the N.Y. Giants for LB Keith Rivers. The
April 23, 1989*	selected DE Skip McClendon). — Acquired a 1989 second-round draft choice, an '89 fourth-round choice and an '89 10th-	April 26, 2012*	draft choice was No. 167 overall (Bengals selected S George Iloka). — Acquired a 2012 first-round draft choice and a '12 third-round choice from New England for
	round choice from Atlanta for the an '89 first-round choice. The second-round pick		a '12 first-round choice. The first-round pick Cincinnati received was No. 27 overall
	Cincinnati received was No. 35 overall (Bengals selected FB Eric Ball). The fourth-round pick Cincinnati received was No. 89 overall (Bengals selected LB Kerry Owens). The 10th-		(Bengals selected G Kevin Zeitler). The third-round pick Cincinnati received was No. 93 overall (Bengals selected DT Brandon Thompson). The first-round pick New England
	round pick Cincinnati received was No. 256 overall (Bengals selected CB Cornell		received was No. 21 overall (Patriots selected DE Chandler Jones).
	Holloway). The first-round pick Atlanta received was No. 27 overall (Falcons selected WR Shawn Collins).	May 10, 2014*	 Acquired a 2014 fourth-round draft choice from Seattle for a '14 fourth-round choice and a '14 sixth-round choice. The fourth-round pick Cincinnati received was No. 111 overall
	 Acquired CB Carl Carter from Phoenix for LB Chris Chenault. 		(Bengals selected C Russell Bodine). The fourth-round pick Seattle received was No. 123
	 Acquired WR Reggie Rembert from the N.Y. Jets for OT Scott Jones and LB Joe Kelly. Acquired CB Rod (Roderick) Jones from Tampa Bay for DE Jim Skow. 		overall (Seahawks selected WR Kevin Norwood). The sixth-round pick Seattle received was No. 199 overall (Seahawks selected OT Garrett Scott).
	 Acquired a 1991 second-round draft choice and a '91 fourth-round choice from San 	April 11, 2017	 Acquired DE Chris Smith from Jacksonville for a conditional 2018 draft choice. The 2018
	Francisco for a '91 second-round choice. The second-round pick Cincinnati received was No. 52 overall (Bengals selected DE Lamar Rogers). The fourth-round pick Cincinnati		draft pick Jacksonville received was later determined to be No. 230 overall (Jaguars selected LB Leon Jacobs).
	received was No. 109 overall (Bengals selected WR Rob Carpenter). The second-round	April 28, 2017*	 Acquired a 2017 second-round draft choice and a '17 fourth-round choice from Minnesota
April 26, 1992*	pick San Francisco received was No. 45 overall (49ers selected RB Ricky Watters). Acquired two 1992 first-round draft choices and one third-round choice from Washington		for a '17 second-round choice. The second-round pick Cincinnati received was No. 48 overall (Bengals selected RB Joe Mixon). The fourth-round pick Cincinnati received was
7,0111 20, 1002	for one first-round choice and one third-round choice. The first-round picks Cincinnati		No. 128 overall (Bengals selected WR Josh Malone). The second-round pick Minnesota
	received were No. 6 overall (Bengals selected QB David Klingler) and No. 28 overall (Bengals selected S Darryl Williams). The third-round pick Cincinnati received was No. 84	April 29, 2017*	received was No. 41 overall (Vikings selected RB Dalvin Cook). — Acquired a 2017 sixth-round draft choice from Tennessee for a '17 sixth-round choice and
	overall (Bengals selected CB Leonard Wheeler). The first-round pick Washington received	7,0111 20, 2017	a '17 seventh-round choice. The sixth-round pick Cincinnati received was No. 207 overall
	was No. 4 overall (Redskins selected WR Desmond Howard). The third-round pick Washington received was No. 58 overall (Redskins traded pick to Dallas).		(Bengals selected DB Brandon Wilson). The sixth-round pick Tennessee received was No. 217 overall (Titans selected G Corey Levin). The seventh-round pick Tennessee
March 17, 1993	 Acquired a 1993 third-round draft choice and a conditional 94 second-round draft choice 		received was No. 227 overall (Titans selected LB Josh Carraway).
	from the N.Y. Jets for QB Boomer Esiason . The third-round pick Cincinnati received was No. 59 overall (Bengals selected LB Steve Tovar). It was later determined that Esiason did	Aug. 29, 2017	 Acquired a 2018 seventh-round draft choice from New England for LB Marquis Flowers. The seventh-round pick Cincinnati received was later determined to be No. 249 overall
	not meet the performance requirements for the conditional 1994 second-round pick, thus		(Bengals selected QB Logan Woodside).
July 16, 1993	that pick was not traded. — Acquired an undisclosed future draft choice from the L.A. Raiders for DB Rickey Dixon .	Sept. 2, 2017	 Acquired a conditional 2019 sixth-round draft choice from Dallas for CB Bene Benwikere. The conditions required to authorize the draft choice were met in 2018. The sixth-round
ou.y 10, 1000	The draft choice was later determined to be No. 184 overall in the 1994 draft (sixth round;		pick Cincinnati received was No. 198 overall (Bengals later traded pick to San Francisco on
April 22, 1995*	OT Jerry Reynolds). — Acquired a 1995 first-round draft choice from Carolina for a '95 first-round choice and a '95	March 14, 2018	4-27-19). — Acquired OT Cordy Glenn , a 2018 first-round draft choice and a '18 fifth-round draft choice
, p 22, 1000	second-round choice. The first-round pick Cincinnati received was No. 1 overall (Bengals		from Buffalo for a '18 first-round draft choice and an '18 sixth-round choice. The first-round
	selected RB Ki-Jana Carter). The first-round pick Carolina received was No. 5 overall (Panthers selected QB Kerry Collins). The second-round pick Carolina received was		pick Cincinnati received was No. 21 overall (Bengals selected C Billy Price). The fifth-round pick Cincinnati received was No. 158 overall (Bengals selected DT Andrew
	No. 36 overall (Panthers selected DE Shawn King).		Brown). The first-round draft pick Buffalo received was No. 12 overall (Bills later traded
Feb. 26, 1998	 Acquired a 1998 first-round draft choice and a '98 third-round choice from Washington for DT Dan Wilkinson. The first-round pick Cincinnati received was No. 17 (Bengals selected 		pick to Tampa Bay). The sixth-round draft pick Buffalo received was No. 187 overall (Bills selected WR Ray-Ray McCloud).
	LB Brian Simmons). The third-round pick Cincinnati received was No. 78 overall (Bengals	April 27, 2018*	 Acquired a 2018 second-round draft choice and an '18 third-round draft choice from
March 26, 1998	selected G Mike Goff). — Acquired QB Paul Justin from Indianapolis for a 1998 fifth-round draft choice. The fifth-		Kansas City for an '18 second-round draft choice and an '18 third-round draft choice. The second-round pick Cincinnati received was No. 54 (Bengals selected S Jessie Bates III).
,	round pick Indianapolis received was No. 135 overall (Colts selected LB Antony Jordon).		The third-round pick Cincinnati received was No. 78 (Bengals selected LB Malik
April 20, 2002*	 Acquired a 2002 third-round draft choice from Carolina for an '02 third-round choice and an '02 fifth-round choice. The third-round pick Cincinnati received was No. 67 overall (Bengals 		Jefferson). The second-round pick Kansas City received was No. 46 (Chiefs selected LB Breeland Speaks). The third-round pick Kansas City received was No. 100 (Chiefs
	selected TE Matt Schobel). The third-round pick Carolina received was No. 73 overall	4 11 00 00 10 1	selected LB Dorian O'Daniel).
	(Panthers selected LB Will Witherspoon). The fifth-round pick Carolina received was No. 145 overall (Panthers selected RB Kyle Johnson).	April 26, 2019*	 Acquired a 2019 second-round draft choice, a '19 fourth-round draft choice and a '19 sixth-round draft choice from Denver for a '19 second-round draft choice. The second-round pick
Aug. 31, 2002	 Acquired an undisclosed future draft choice from New Orleans for RB Curtis Keaton. The 		Cincinnati received was No. 52 (Bengals selected TE Drew Sample). The fourth-round
	draft choice was later determined to be No. 118 overall in the 2003 draft (fourth round; Bengals selected FB Jeremi Johnson).		pick Cincinnati received was No. 125 (Bengals selected DT Renell Wren). The sixth-round pick Cincinnati received was No. 182 (Bengals selected RB Trayveon Williams). The
Apr. 9, 2004	 Acquired CB Deltha O'Neal and a 2004 first-round draft choice from Denver for an '04 first- 	4 11 07 00 104	second-round pick Denver received was No. 42 (Broncos selected QB Drew Lock).
	round choice and an '04 fourth-round choice. The first-round pick Cincinnati received was No. 24 overall (Bengals traded the pick to St. Louis). The fourth-round pick Cincinnati	April 27, 2019*	 Acquired a 2019 fourth-round draft choice from San Francisco for a '19 fourth-round draft choice and two '19 sixth-round draft choices. The fourth-round pick Cincinnati received was
	received was No. 117 overall (Bengals selected DE Robert Geathers). The first-round pick		No. 104 (Bengals selected QB Ryan Finley). The fourth-round pick San Francisco
Apr. 19, 2004	Denver received was No. 17 overall (Broncos selected LB D.J. Williams). — Acquired a 2004 second-round draft choice from New England for RB Corey Dillon . The		received was No. 110 (49ers selected P Mitch Wishnowsky). The sixth-round picks San Francisco received were No. 183 (49ers selected OT Justin Skule) and No. 198
T, 2001	second-round pick Cincinnati received was No. 56 overall (Bengals selected S/CB Madieu		(49ers selected CB Tim Harris).
April 24, 2004*	Williams). — Acquired a 2004 first-round draft choice and an '04 fourth-round choice from St. Louis for	April 27, 2019*	 Acquired a 2019 fourth-round draft choice from Dallas for a '19 fifth-round draft choice and a '19 sixth-round draft choice. The fourth-round pick Cincinnati received was No. 136
	an '04 first-round choice. The first-round pick Cincinnati received was No. 26 overall		(Bengals selected G Michael Jordan). The fifth-round pick Dallas received No. 149
	(Bengals selected RB Chris Perry). The fourth-round pick Cincinnati received was No. 123 overall (Bengals selected G/OT Stacy Andrews). The first-round pick St. Louis received		(Cowboys later traded pick to Oakland). The sixth-round pick Dallas received was No. 213 (Cowboys selected S Donovan Wilson).
	- 1. Jan Condition Co. C. C. C. C. C. C. C. C. C. C. C. C. C.	1	()

1968 AFL EXP	ANS	ION DRAFT	JAN. 21
PLAYER		COLLEGE	AFL TEAM
Dan Archer*	T	Oregon	Oakland Raiders
Estes Banks*	RB		Oakland Raiders
Joe Bellino	RB	Navy	Boston Patriots
Jim Boudreaux		Louisiana Tech	Boston Patriots
Dan Brabham*			Houston Oilers
Solomon Brannan			N.Y. Jets
Bill Brown			N.Y. Jets
Gary Bugenhagen		Syracuse	Buffalo Bills
Frank Buncom*			San Diego Chargers
Chris Burford			Kansas City Chiefs
Bobby Burnett		Arkansas	Buffalo Bills
J.D. Garrett			Boston Patriots
Cookie Gilchrist			Denver Broncos
White Graves*			Boston Patriots
Jim Griffin*			San Diego Chargers
Ron Hall		Missouri Valley	Boston Patriots
Sherrill Headrick*			Kansas City Chiefs
Bobby Hunt*			Kansas City Chiefs
Joe Bob Isbell			Houston Oilers
Nate Johns		San Diego State	Oakland Raiders
Willie Lee Jones*			Houston Oilers
Mike Kellogg			Denver Broncos
Charlie King*			Buffalo Bills
Frank Marsh			San Diego Chargers
John Matlock*			N.Y. Jets
Pat Matson* Pete Perreault*			Denver Broncos
			N.Y. Jets Houston Oilers
Bob Poole			
Al Reynolds Andy Rice*		Tarkio	Kansas City Chiefs Houston Oilers
Bob Schmidt			Buffalo Bills
Rod Sherman*			Oakland Raiders
Richard Sligh			Oakland Raiders
Fletcher Smith*			Kansas City Chiefs
Henry Sorrell			Denver Broncos
Dick Van Raaphorst		Ohio State	San Diego Chargers
Jim Waskiewicz			N.Y. Jets
Ernie Wright*			San Diego Chargers
Lonnie Wright		Colorado State	Denver Broncos
Rich Zecher			Buffalo Bills
NOTES: On Jan. 21, to	ach Al	El team excent Miami	(the Dolphins were
NOTES: On Jan. 21, to draft, taking five from e	each AÌ	EL team except Miami	(the Dolphins were
NOTES: On Jan. 21, to	each AÌ had the	EL team except Miami eir inaugural season th	(the Dolphins were emselves just two

	N AVED III	CT/	NDV DI	DAETC					
	PLAYER HI								
	88 AFL/NFL DR			JAN. 30-31		70 NFL DRAFT			AN. 27-28
	PLAYER					PLAYER			
1	Bob Johnson (sent to Miami in trade				1 2	Mike Reid Ron Carpenter			
2a	Bill Staley				3	Chip Bennett			
2	(sent to Miami in trade	on 12-2	6-67)	*54	4a	Joe Stephens	G	Jackson State	85
2b	Tom Smiley				4b	Billie Hayes			104
3a 3b	Gary Davis Paul Robinson				5	(acquired from Kansas (sent to N.Y. Jets in tra			110
3c	Dale Livingston				6	Sandy Durko			
4a	Jess Phillips				7	Lemar Parrish			
4b 4	Warren McVea (sent to Denver in trade				8 9	Bill Trout		Miami (Fla.) UCLA	
5a					10	Nick Roman		Ohio State	
5	(expansion pick acquir	ed from	Denver Broncos;		11	Sam Wallace		Grambling	
5b	then sent to Buffalo in Al Beauchamp			*120	12 13	Tom Truesdell Paul Dunn		Ohio Wesleyan	
6a	Howard Fest				14	Joe Johnson			
6b	Bill Kendricks				15	Marvin Weeks		Alcorn A&M	
_	(expansion pick acquir				16	Larry Ely		lowa	
6c	John Neidert (expansion pick acquire			*145	17	Richard Lee Smith	RB		
6d	Dewey Warren	QB	Tennessee	*155		71 NFL DRAFT			AN. 28-29
	(expansion pick acquir				RD.				
6e	Essex Johnson			*156	1	Vernon Holland			
6f	(expansion pick acquire Elmo Maples			*150	2	Steve Lawson Ken Anderson			
OI	(expansion pick acquir				4	Fred Willis			
6g	Sidney Ellis				5	Arthur May			
01	(expansion pick acquir			***	_	(acquired from N.Y. Je			440
6h	Monk Williams (expansion pick acquire			^163	5 6	(sent to San Diego in t (sent to Buffalo in trad			
6i	Jim Johnson			ate*165	7	Neal Craig			
7a	Steve Smith	TE	Miami (Fla.)	*166	8	Fred Herring	CB	Tennessee State	197
7b	Wes Bean				9	Gary Gustafson			
8a 8b	Harry Gunner Ed Brantley				10 11	Jack Stambaugh Ed Marshall			
9a	Phil Johnson		Long Beach State		12	J. Rod Hayden			
9b	Steve Hanrahan				13	David Knapman			
10a	Wayne Patrick		Louisville		14	Irvin Mallory			
11a	James Russell Wally Scott		North Texas State Arizona		15 16	Bob Thomas Mark Debevc			
11b	Jeff Banks		Pacific		17	Sam Pearson			
	Bob Trumpy		Utah			TE: The Bengals had th			
12b 13a	Harold Jones James Bivins		Grambling Texas Southern		pass	sed, allowing Kansas Ci	ty to mov	e from No. 432 to 43	81.
	Ted Washington		San Diego State			72 NFL DRAFT			FEB. 1-2
14a	Les Webster	RB	Iowa State	*355		PLAYER			
14b			Texas-El Paso		1	Sherman White			
15a 15b	Harvey Palmore Joe Mira		Morgan State Miami (Fla.)		2	Tommy Casanova Jim LeClair			
16a					4	Bernard Jackson			
	Brown Marks				5	Tom DeLeone			
	Don Manning James Smith				6 7	(sent to Chicago in tra Steve Conley			
	TES: The expansion Be				8	Dan Kratzer			
in Ro	ound 1; the first and last	choices	in Rounds 2-17; on	e additional	9	Stan Walters	T	Syracuse	210
	e at the end of Rounds				10	Brian Foster			
	ni's (Cincinnati received der because the Bronco				11 12	Kent Pederson Rick Wegis			
	ni in a 1967 trade; the D				13	James Hamilton	P/QB	Arkansas State	
surre	ender their sixth-round p	ick beca	use they had their i	naugural season	14	Steve Porter	WR	Indiana	341
	selves just two years ea				15	Hosea Minnieweather			
	all choice in Round 4 bu No. 109 to 108 and Cin				16 17	John Wiegmann Dave Green			
	gals' No. 462 pick was th					TE: Buffalo had the No.			
196	9 AFL/NFL DR	AFT		JAN. 28-29	allov	ving the Bengals to mov	e from N	o. 262 to 261.	
	PLAYER				197	73 NFL DRAFT		J	AN. 30-31
1	Grea Cook		Cincinnati		RD.	PLAYER	POS.	COLLEGE	SEL. #
2	Bill Bergey	LB	Arkansas State	31	1	Isaac Curtis		San Diego State	
3	Speedy Thomas		Utah		2	Al Chandler		Oklahoma	
4 5	Clem Turner Guy Dennis		Cincinnati Florida		3 4	Tim George (sent to Baltimore in tr			
6	Ken Riley		Florida A&M		5	Bob McCall		Arizona	
7	Royce Berry	DE	Houston	161	6	Bob Jones	CB	Virginia Union	146
8 9	Tim Buchanan		Hawaii		7	Bob Maddox		Frostburg State	
10	Mike Stripling Steve Howell		Tulsa Ohio State		8	Joe Wilson John Dampeer		Holy Cross Notre Dame	
11	Mark Stewart		Georgia	265	10	Lenvil Elliott	RB	Northeast Missouri	
12	Lonnie Paige		North Carolina Sta		11	William Montgomery		Morehouse (Ga.)	
13 14	Chuck Benson Mike Wilson		Southern Illinois Dayton		12 13	Boobie Clark Brooks West		Bethune-Cookman Texas-El Paso	
15	Bill Shoemaker		Stanford		14	Hurles Scales		North Texas State.	
16	Bill Schmitt				15	Ted McNulty			

Harry Unger...... Wayne Estabrook

RB Auburn . Whittier

.QB

421

.67 ...93 .110

.380

.433

LB Missouri.

Georgia Tech

Terry Story

DD	74 NFL DRAFT		JAN. 29-3	80
RD.	PLAYER		COLLEGESEL	
1	Bill Kollar		Montana State	
2 3a	Charlie Davis Dave Lapham	KB	Colorado	
Ja	(acquired from New Or	i deans in		UI
3b	Èvan Jolitz	LB	Cincinnati	
4a	Mike Boryla		Stanford	87
4b	(acquired from New Er Daryl White		n trade on 8-22-73) Nebraska	ΩQ
4c	Richard Williams		Abilene Christian1	
	(acquired from Minnes		ade on 8-10-73)	
5a	Haskel Stanback		Tennessee1	14
5b	(acquired from New Or Richard Bishop		trade on 9-7-73) Louisville1	27
6a	Robin Sinclair		Washington State1	
6b	William Bryant	DB	Grambling1	
7	(acquired from New Or			77
7 8	Ken Sawyer John McDaniel		Syracuse	
9	Ed Johnson		Southern Methodist	
10	Chuck Herd		Penn State2	
11 12	Ed Kezirian		UCLA	
13	Rudy McClinon Ted Jornov		Xavier (Ohio)	
14	Mike Phillips		Cornell3	
15	Isaac Jackson		Kansas State3	
16 17	Daryl Bishop Jim Smith		Kentucky4 North Carolina Central4	
1-s	Clint Longley, Jr	 ∩D	Abilene Christian*	
	TE: The Bengals selecte	ed QB C	lint Longley Jr. in the first round of	_
	1974 NFL Supplemental		ongley was later traded to Dallas o	n
				10
19 RD.	75 NFL DRAFT	DOS	JAN. 28-2	
ΚD.	Glenn Cameron		COLLEGESEL	
2	Al Krevis		Boston College	
3a	Gary Burley	DE	Pittsburgh	
	(acquired from Atlanta		on 8-21-74)	
3b 3c	Gary Sheide Bo Harris		Brigham Ýoung Louisiana State	64 77
30	(acquired from Minnes			11
4	(sent to Minnesota in ti	rade on	8-10-73)	
4	Stan Fritts		North Carolina State	97
5a	(acquired from Buffalo Pat McInally		on 8-28-74) Harvard1	20
5b	Jeff West		Cincinnati1	
	(acquired from Dallas i		on 7-3-74)	
6a	Tom Shuman		Penn State1	42
6b	(acquired from Philade Rollen Smith		trade on 3-8-74) Arkansas1	45
7	Chris Devlin		Penn State1	
8	Ricky Davis		Alabama1	
9a	Greg Dubinetz		Yale2	
9b	Lofell Williams		Virginia Union	21
10	Rocky Felker		Mississippi State2	45
11	Marvin Cobb		Southern California2	76
12 13	Jack Novak			
	Pon Posenhera		Wisconsin3	
14	Ron Rosenberg Frank Haywood	LB	Wisconsin 3 Montana 3 North Carolina State 3	26
15	Frank HaywoodGreg Enright	LB DT PK	Montana 3 North Carolina State 3 Southern Oregon 3	26 51 76
15 16	Frank Haywood Greg Enright John Tuttle	LB DT PK WR	Montana 3 North Carolina State 3 Southern Oregon 3 Kansas State 4	26 51 76 01
15 16 17	Frank Haywood Greg Enright John Tuttle Elvin Charity	LB DT PK WR	Montana 3 North Carolina State 3 Southern Oregon 3 Kansas State 4 Yale 4	26 51 76 01 32
15 16 17	Frank Haywood Greg Enright John Tuttle Elvin Charity	LB PK WR CB	Montana	26 51 76 01 32
15 16 17 19 RD .	Frank Haywood	LB PK WR CB	Montana	26 51 76 01 32 -9
15 16 17	Frank Haywood Greg Enright John Tuttle Elvin Charity	LB DT PK CB CB	Montana 3 North Carolina State 3 Southern Oregon 3 Kansas State 4 Yale 4 APRIL 8 COLLEGE SEL Oklahoma 1 trade on 3-8-74)	26 51 76 01 32 -9 .#
15 16 17 19 RD. 1a	Frank Haywood Greg Enright John Tuttle Elvin Charity FART PLAYER Billy Brooks (acquired from Philade Archie Griffin	LBPKCBCB	Montana	26 51 76 01 32 -9 .# 11
15 16 17 19 RD .	Frank Haywood Greg Enright John Tuttle Elvin Charity. 6 NFL DRAFT PLAYER Billy Brooks (acquired from Philade Archie Griffin Glenn Bujnoch	LBDTWRCBPOSWR lphia inRBRB	Montana	26 51 76 01 32 -9 .# 11
15 16 17 19 RD . 1a 1b 2a	Frank Haywood	LBPKCBWRWRWRWRWRWRRBRBRB	Montana 3 North Carolina State 3 Southern Oregon 3 Kansas State 4 Yale 4 APRIL 8 COLLEGE SEL Oklahoma 58-74) Ohio State Texas A&M trade on 6-29-75)	26 51 76 01 32 -9 . # 11 24 38
15 16 17 19 RD. 1a	Frank Haywood Greg Enright John Tuttle Elvin Charity. 6 NFL DRAFT PLAYER Billy Brooks (acquired from Philade Archie Griffin. Glenn Bujnoch (acquired from Philade Chris Bahr Danny Reece	LBPKCBWRRBRBRBRB	Montana	26 51 76 01 32 -9 . # 11 24 38
15 16 17 19 RD. 1a 1b 2a 2b 3a	Frank Haywood Greg Enright John Tuttle Elvin Charity. 6 NFL DRAFT PLAYER Billy Brooks (acquired from Philade Archie Griffin Glenn Bujnoch (acquired from Philade Chris Bahr Danny Reece (acquired from Philade (acquired from Philade Chris Bahr)	LBDTPKVRVRVRVBVBVBVBVBVB	Montana 3 North Carolina State 3 Southern Oregon 3 Kansas State 4 Yale 4 APRIL 8 COLLEGE SEL Oklahoma trade on 3-8-74) Ohio State Texas A&M trade on 6-29-75) Penn State Southern California trade on 6-16-75)	26 51 76 01 32 -9 . # 11 24 38 51 69
15 16 17 19 RD. 1a 1b 2a 2b 3a 3b	Frank Haywood Greg Enright John Tuttle Elvin Charity 76 NFL DRAFT PLAYER Billy Brooks Gacquired from Philade Archie Griffin Glenn Bujnoch (acquired from Philade Chris Bahr Danny Reece (acquired from Philade Reggie Williams	LB DT PKPKPOSPOSPOSPOSPK lphia inRG lphia inPKPKPKPKDB lphia inPKDB lphia inPKDB lphia inLB	Montana 3 North Carolina State 3 Southern Oregon 3 Kansas State 4 Yale 4 APRIL 8- COLLEGE SEL Oklahoma trade on 3-8-74) Ohio State Texas A&M trade on 6-29-75) Penn State Southern California trade on 6-16-75) Dartmouth	26 51 76 01 32 -9 . # 11 24 38 51 69 82
15 16 17 19 RD. 1a 1b 2a 2b 3a	Frank Haywood Greg Enright John Tuttle Elvin Charity 76 NFL DRAFT PLAYER Billy Brooks (acquired from Philade Archie Griffin Glenn Bujnoch (acquired from Philade Chris Bahr Danny Reece (acquired from Philade Reggie Williams Tony Davis	LBPKVRVRVRVR	Montana	26 51 76 01 32 -9 . # 11 24 38 51 69 82
15 16 17 19 RD. 1a 1b 2a 2b 3a 3b	Frank Haywood Greg Enright John Tuttle Elvin Charity 76 NFL DRAFT PLAYER Billy Brooks Gacquired from Philade Archie Griffin Glenn Bujnoch (acquired from Philade Chris Bahr Danny Reece (acquired from Philade Reggie Williams Tony Davis Gacquired from Kansas Greg Fairchild	LB DT PK WR CB POSWR Iphia in PKPK DB Iphia in LBPK City in t	Montana 3 North Carolina State 3 Southern Oregon 3 Kansas State 4 Yale 4 APRIL 8 COLLEGE SEL Oklahoma trade on 3-8-74) Ohio State Texas A&M trade on 6-29-75) Penn State. Southern California trade on 6-16-75) Dartmouth Nebraska 1 Trade on 4-18-75) Tulsa 1	26 51 76 01 32 -9 . # 11 24 38 51 69 82 06 16
15 16 17 19 RD. 1a 1b 2a 2b 3a 3b 4a	Frank Haywood Greg Enright	LB DT PKWR	Montana 3 North Carolina State 3 Southern Oregon 3 Kansas State 4 Yale 4 APRIL 8 COLLEGE SEL Oklahoma trade on 3-8-74) Ohio State Texas A&M trade on 6-29-75) Penn State Southern California trade on 6-16-75) Dartmouth Nebraska 1 Irade on 4-18-75) Tulsa 1 Alabama 1	26 51 76 01 32 -9 . # 11 24 38 51 69 82 06 16
15 16 17 19 RD. 1a 1b 2a 2b 3a 3b 4a 4b 5a	Frank Haywood Greg Enright John Tuttle Elvin Charity 6 NFL DRAFT PLAYER Billy Brooks (acquired from Philade Archie Griffin Glenn Bujnoch (acquired from Philade Chris Bahr Danny Reece (acquired from Philade Reggie Williams Tony Davis (acquired from Kansas Greg Fairchild Willie Shelby (acquired from San Fre	LB DT PKWR CBWRWRWRWRWRRBRBRBRBLBLBLBLBLBLBLBLBLBLBLBLBLB	Montana 3 North Carolina State 3 Southern Oregon 3 Kansas State 4 Yale 4 APRIL 8 COLLEGE SEL Oklahoma trade on 3-8-74) Ohio State Texas A&M trade on 6-29-75) Penn State Southern California trade on 6-16-75) Dartmouth Nebraska 1 Irade on 6-18-75) Tulsa 1 Alabama 1 In trade on 6-11-75)	26 51 76 01 32 -9 . # 11 24 38 51 69 82 06 16 38
15 16 17 19 RD. 1a 1b 2a 2b 3a 3b 4a 4b	Frank Haywood Greg Enright	LBPKVRVRVRVRPUSPK .	Montana 3 North Carolina State 3 Southern Oregon 3 Kansas State 4 Yale 4 APRIL 8 COLLEGE SEL Oklahoma trade on 3-8-74) Ohio State 7 Penn State Southern California trade on 6-10-75) Dartmouth Nebraska 1 Alabama 1 Intrade on 6-11-75) Williams 1 Utah State 1	26 51 76 01 32 -9 . # 11 24 38 51 69 82 06 16 38 47 76
15 16 17 19 RD. 1a 1b 2a 2b 3a 3b 4a 4b 5a	Frank Haywood Greg Enright John Tuttle Elvin Charity 76 NFL DRAFT PLAYER Billy Brooks (acquired from Philade Archie Griffin Glenn Bujnoch (acquired from Philade Chris Bahr Danny Reece (acquired from Philade (acquired from Philade Tony Davis (acquired from Kansas Greg Fairchild Willie Shelby (acquired from San Fre Scott Perry Orlando Nelson Bob Bateman	LB DT PK WR CB POS WR Iphia in PG PG PG WR Iphia in PK PK PK PK PK PK PK PK PK PK PK PK T/G DB/WR T/G DB/WR DB T/G DB DB DB DB DB QB DB QB	Montana 3 North Carolina State 3 Southern Oregon 3 Kansas State 4 Yale 4 APRIL 8 COLLEGE SEL Oklahoma trade on 3-8-74) Ohio State Texas A&M. trade on 6-16-75) Penn State Southern California trade on 6-16-75) Dartmouth Nebraska 1 Trade on 6-17-57 Tulsa 1 Alabama 1 In trade on 6-11-75) Williams 1 Utah State 1 Brown 1	26 51 76 01 32 -9 . # 11 24 38 51 69 82 06 16 38 47 76
15 16 17 19 RD. 1a 1b 2a 2b 3a 3b 4a 4b 5a 5b 6 7a	Frank Haywood. Greg Enright John Tuttle Elvin Charity. 76 NFL DRAFT PLAYER	LB DT PK CB	Montana 3 North Carolina State 3 Southern Oregon 3 Kansas State 4 Yale 4 APRIL 8 COLLEGE SEL Oklahoma trade on 3-8-74) Ohio State 1 Texas A&M trade on 6-29-75) Penn State Southern California trade on 6-16-75) Dartmouth Nebraska 1 Trade on 4-18-75) Tulsa 1 Alabama 1 In trade on 6-11-75) Williams 1 Utah State 1 Brown 1 Brown 1 Itrade on 9-8-75)	26 51 76 01 32 -9 . # 11 24 38 51 69 82 06 16 38 47 76 87
15 16 17 19 RD. 1a 1b 2a 2b 3a 3b 4a 4b 5a 5b 6	Frank Haywood Greg Enright John Tuttle Elvin Charity 76 NFL DRAFT PLAYER Billy Brooks Gacquired from Philade Archie Griffin Glenn Bujnoch Gacquired from Philade Chris Bahr Danny Reece (acquired from Philade Reggie Williams Tony Davis (acquired from Kansas Greg Fairchild Willie Shelby (acquired from San Fre Scott Perry Orlando Nelson Bob Bateman acquired from New Er Pete Rome	LB DDT MR CB DDT MR CB DDT MR CB DDT MR CB DDT MR CB DDT MR CB DDT MR CB DDT MR CB DDT MR CB DDT MR CB DDT MR CB DDT MR CB DDT MR CD DDT	Montana 3 North Carolina State 3 Southern Oregon 3 Kansas State 4 Yale 4 APRIL 8 COLLEGE SEL Oklahoma trade on 3-8-74) Ohio State Texas A&M trade on 6-29-75) Penn State Southern California trade on 6-16-75) Dartmouth Nebraska 1 Alabama 1 Alabama 1 Intrade on 6-11-75) Williams 1 Utah State 1 Brown 1 Intrade on 9-8-75) Miami (Ohio) 1	26 51 76 01 32 -9 . # 11 24 38 51 69 82 06 16 38 47 76 87
15 16 17 19 RD. 1a 1b 2a 2b 3a 3b 4a 4b 5a 5b 6 7a	Frank Haywood. Greg Enright John Tuttle Elvin Charity. 76 NFL DRAFT PLAYER Billy Brooks. (acquired from Philade Archie Griffin Glenn Bujnoch (acquired from Philade Chris Bahr Danny Reece. (acquired from Philade Reggie Williams Tony Davis. (acquired from Kansas Greg Fairchild Willie Shelby (acquired from San Fra Scott Perry Orlando Nelson. Bob Bateman (acquired from New Er Pete Rome. (acquired from Mere I Ken Kuhn	LB DT NEW THE PROPERTY OF THE	Montana 3 North Carolina State 3 Southern Oregon 3 Kansas State 4 Yale 4 APRIL 3 COLLEGE SEL Oklahoma Trade on 3-8-74) Ohio State 7 Texas A&M Trade on 6-29-75) Penn State Southern California Trade on 4-18-75) Tulsa 1 Alabama 1 In trade on 6-11-75) Williams 1 Utah State 1 Brown 1 Bro	26 51 76 01 32 -9 . # 11 24 38 51 69 82 06 16 38 47 76 87 92
15 16 17 19 RD. 1a 1b 2a 2b 3a 3b 4a 4b 5a 7b 7c 8	Frank Haywood Greg Enright John Tuttle Elvin Charity 76 NFL DRAFT PLAYER Billy Brooks Gacquired from Philade Archie Griffin Glenn Bujnoch (acquired from Philade Chris Bahr Danny Reece. (acquired from Philade Reggie Williams Tony Davis (acquired from Kansas Greg Fairchild Willie Shelby (acquired from San Fre Scott Perry Orlando Nelson Bob Bateman (acquired from New Er Pete Rome (acquired from Green I Ken Kuhn Ron Hunt	LB DT LB DT	Montana 3 North Carolina State 3 Southern Oregon 3 Kansas State 4 Yale 4 APRIL 8 COLLEGE SEL Oklahoma	26 576 776 701 32 -9 .# 11 24 38 51 69 82 06 16 38 47 76 87 92 05 32
15 16 17 19 RD. 1a 1b 2a 2b 3a 3b 4a 4b 5a 7a 7b 7c 8 9	Frank Haywood Greg Enright	LB DT PK CB DT CB	Montana 3 North Carolina State 3 Southern Oregon 3 Kansas State 4 Yale 4 APRIL 8 COLLEGE SEL Oklahoma trade on 3-8-74) Ohio State Texas A&M trade on 6-10-75) Penn State Southern California trade on 6-16-75) Dartmouth Selection 1 Tulsa 1 Alabama 1 In trade on 6-11-75) Williams 1 I trade on 9-8-75) Miami (Ohio) 1 Miami (Ohio) 1 Miami (Ohio) 1 Miami (Ohio) 1 Miami eon 9-9-75) Ohio State 2 Syracuse 2 Syracuse 2	26 51 76 76 77 70 32 -9 .# 11 24 38 51 69 82 06 16 38 47 76 87 92 05 32 53 53 53 53 54 55 56 57 57 57 57 57 57 57 57 57 57
15 16 17 19 RD. 1a 1b 2a 2b 3a 3b 4a 4b 5a 7b 7c 8	Frank Haywood Greg Enright John Tuttle Elvin Charity 76 NFL DRAFT PLAYER Billy Brooks Gacquired from Philade Archie Griffin Glenn Bujnoch (acquired from Philade Chris Bahr Danny Reece. (acquired from Philade Reggie Williams Tony Davis (acquired from Kansas Greg Fairchild Willie Shelby (acquired from San Fre Scott Perry Orlando Nelson Bob Bateman (acquired from New Er Pete Rome (acquired from Green I Ken Kuhn Ron Hunt	LB DT NEW THE PROPERTY OF THE	Montana 3 North Carolina State 3 Southern Oregon 3 Kansas State 4 Yale 4 APRIL 3 COLLEGE SEL Oklahoma trade on 3-8-74) Ohio State 7 Texas A&M trade on 6-29-75) Penn State Southern California trade on 6-16-75) Dartmouth Nebraska 1 Trade on 4-18-75) Tulsa 1 Alabama 1 In trade on 6-11-75) Williams 1 Utah State 1 Brown 1 Brown 1 Intade on 9-8-75) Miami (Ohio) 1 ade on 9-9-75) Ohio State 2 Oregon 2 Syracuse 2 Syracuse 2 Ohio State 2	26 51 76 76 77 70 32 -9 .# 11 24 38 51 69 82 06 16 38 47 76 87 92 05 32 53 87 87 87 87 87 87 87 87 87 87
15 16 17 19 RD. 1a 1b 2a 2b 3a 3b 4a 4b 5a 7c 8 9 10 11 12	Frank Haywood Greg Enright John Tuttle Elvin Charity 76 NFL DRAFT PLAYER Billy Brooks Gacquired from Philade Archie Griffin Glenn Bujnoch (acquired from Philade Chris Bahr Danny Reece (acquired from Philade Reggie Williams Tony Davis (acquired from Kansas Greg Fairchild Willie Shelby (acquired from San Fra Scott Perry Orlando Nelson Bob Bateman (acquired from New Er Pete Rome (acquired from Green I Ken Kuhn Ron Hunt Lonnie Allgood Tom Klaban Melvin Morgan Joe Dale Harris	LB DT NR NR NR NR NR NR NR NR NR NR NR NR NR	Montana 3 North Carolina State 3 Southern Oregon 3 Kansas State 4 Yale 4 APRIL 8 COLLEGE SEL Oklahoma trade on 3-8-74) Ohio State 7 Evas A&M trade on 6-29-75) Penn State Southern California trade on 6-16-75) Dartmouth 1 Nebraska 1 Alabama 1 In trade on 6-11-75) Williams 1 Brown 1 Brown 1 Brown 1 Brown 1 Brown 1 Brown 1 Brown 1 Brown 2 Syracuse 2 Syracuse 2 Ohio State 2 Mississippi Valley State 3 Alabama 3 Alabama 3	26 51 76 01 32 -9 . # 11 24 38 51 69 82 06 16 38 47 76 87 92 05 32 59 87 14 40
15 16 17 19 RD. 1a 1b 2a 2b 3a 3b 4a 4b 5a 7b 7c 8 9 10 11 12 13	Frank Haywood. Greg Enright John Tuttle Elvin Charity. 76 NFL DRAFT PLAYER Billy Brooks. Gacquired from Philade Archie Griffin Glenn Bujnoch Gacquired from Philade Chris Bahr. Danny Reece. Gacquired from Philade Reggie Williams Tony Davis. Gacquired from Kansas Greg Fairchild Willie Shelby Gacquired from San Fra Scott Perry Orlando Nelson. Bob Bateman. Gacquired from New Er Pete Rome. Gacquired from Green I Ken Kuhn Ron Hunt Lonnie Allgood Tom Klaban Melvin Morgan Joe Dale Harris Randy Walker	LB DT NEW THE PROPERTY OF THE	Montana 3 North Carolina State 3 Southern Oregon 3 Kansas State 4 Yale 4 APRIL 3 COLLEGE SEL Oklahoma trade on 3-8-74) Ohio State 7 Texas A&M trade on 6-29-75) Penn State Southern California trade on 6-16-75) Dartmouth Nebraska 1 Trade on 4-18-75) Tulsa 1 Alabama 1 In trade on 6-11-75) Williams 1 Utah State 1 Brown 1 Brown 1 Intrade on 9-8-75) Miami (Ohio) 1 Ohio State 2 Oregon 2 Syracuse 2 Ohio State 2 Mississippi Valley State 3 Alabama 1 Miami (Ohio) 3 Miami (Ohio) 3 Miami (Ohio) 3	26 51 76 01 32 -9 11 24 38 51 69 82 69 16 38 47 76 87 92 92 95 14 40 71
15 16 17 19 RD. 1a 1b 2a 2b 3a 3b 4a 4b 5a 7b 7c 88 9 10 11 12 13 13 14	Frank Haywood. Greg Enright John Tuttle Elvin Charity. 76 NFL DRAFT PLAYER	LB DT NEW NEW NEW NEW NEW NEW NEW NEW NEW NEW	Montana 3 North Carolina State 3 Southern Oregon 3 Kansas State 4 Yale 4 APRIL 8 COLLEGE SEL Oklahoma trade on 3-8-74) Ohio State 1 Texas A&M trade on 6-29-75) Penn State 5 Southern California trade on 6-16-75) Dartmouth Nebraska 1 Trade on 4-18-75) Tulsa 1 Alabama 1 In trade on 6-11-75) Williams 1 Brown 1 Itrade on 9-9-75 Miami (Ohio) 1 Itrade on 9-9-75 Ohio State 2 Oregon 2 Syracuse 2 Ohio State 2 Mississippi Valley State 3 Miami (Ohio) 3 Florida A&M 3 Illiami (Ohio) 3 Illiami 4 Illiami	26 51 76 01 32 -9 11 24 38 51 69 82 69 16 38 47 76 87 92 05 32 59 87 14 40 71 98
15 16 17 19 RD. 1a 1b 2a 2b 3a 3b 4a 4b 5a 7b 7c 8 9 10 11 12 13	Frank Haywood. Greg Enright John Tuttle Elvin Charity. 76 NFL DRAFT PLAYER Billy Brooks. Gacquired from Philade Archie Griffin Glenn Bujnoch Gacquired from Philade Chris Bahr. Danny Reece. Gacquired from Philade Reggie Williams Tony Davis. Gacquired from Kansas Greg Fairchild Willie Shelby Gacquired from San Fra Scott Perry Orlando Nelson. Bob Bateman. Gacquired from New Er Pete Rome. Gacquired from Green I Ken Kuhn Ron Hunt Lonnie Allgood Tom Klaban Melvin Morgan Joe Dale Harris Randy Walker	LB DT PK CB DE CB	Montana 3 North Carolina State 3 Southern Oregon 3 Kansas State 4 Yale 4 APRIL 3 COLLEGE SEL Oklahoma trade on 3-8-74) Ohio State 7 Texas A&M trade on 6-29-75) Penn State Southern California trade on 6-16-75) Dartmouth Nebraska 1 Trade on 4-18-75) Tulsa 1 Alabama 1 In trade on 6-11-75) Williams 1 Utah State 1 Brown 1 Brown 1 Intrade on 9-8-75) Miami (Ohio) 1 Ohio State 2 Oregon 2 Syracuse 2 Ohio State 2 Mississippi Valley State 3 Alabama 1 Miami (Ohio) 3 Miami (Ohio) 3 Miami (Ohio) 3	26 51 76 01 32 -9 . # 11 24 38 51 69 82 06 16 38 47 76 87 92 05 05 05 09 14 14 14 16 17 18 18 18 18 18 18 18 18 18 18
15 16 17 19 RD. 1a 1b 2a 2b 3a 3b 4a 4b 5a 7b 7c 8 9 10 11 12 13 14 15	Frank Haywood Greg Enright John Tuttle Elvin Charity 76 NFL DRAFT PLAYER Billy Brooks Gacquired from Philade Archie Griffin Glenn Bujnoch (acquired from Philade Chris Bahr Danny Reece (acquired from Philade Reggie Williams Tony Davis (acquired from Kansas Greg Fairchild Willie Shelby (acquired from San Fra Scott Perry Orlando Nelson Bob Bateman (acquired from New Er Pete Rome (acquired from Green I Ken Kuhn Ron Hunt Lonnie Allgood Tom Klaban Melvin Morgan Joe Dale Harris Randy Walker Greg Coleman Lynn Hieber	LB DT NR NR NR NR NR NR NR NR NR NR NR NR NR	Montana	26 51 76 01 32 -9 .# 11 24 38 51 69 82 06 138 47 76 87 92 92 93 94 94 94 95 96 97 97 97 97 97 97 97 97 97 97

19	77 NFL DRAFT		MAY:	3-4
RD.		S. (COLLEGESE	
1a	Eddie Edwards	N TC	Miami (Fla.)	
1b	(acquired from Buffalo in tra Wilson Whitley		n 6-23-76) Houston	٥
10	(acquired from Philadelphia			0
1c	Mike Cobb	TE N	Michigan State	
2	Pete JohnsonF Mike VoightF		Ohio State North Carolina	
4a	Rick Walker	ΓΕ ί	JCLA	
4b	(acquired from Tampa Bay	in trad	de on 9-7-76) Georgia	102
40 4c	Mike Wilson		Jeorgia Oklahoma	
_	(acquired from St. Louis in t	rade	on 6-21-76)	
5 6	Ray Phillips I		Nebraska Texas Tech	
7a	Louis Breeden	DB N	North Carolina Central	187
7b	Jim Corbett 7		Pittsburgh	194
8	Jose Saint-Victor		e 0// 0-3-70) Syracuse	214
9	Willie Zachary W	/R (Central State (Ohio)	245
10 11a	Bob Bialik		Hillsdale (Mich.) Georgia	
	(acquired from San Diego ir	n trad	e on 3-1-77)	
11b 12	Carl Allen E Alex Percival W	OB S	Southern Mississippi	299
		/ PC	Morehouse (Ga.)	
RD.	78 NFL DRAFT PLAYERPO	9 (MAY 2	
1a	Ross Browner		Notre Dame	
	(acquired from Philadelphia	in tra	ade on 7-10-74)	
1b 2a	Blair Bush		Washington	
Za	(acquired from Philadelphia			აა
2b	Deacon TurnerF	RB S	San Diego State	
3a 3b	Ted Vincent		Nichita State	
	(acquired from Denver in tra	ade o	n 3-16-77)	
4	Dennis LawW		East Tennessee State	
5a 5b	Tom Dinkel I Rob Hertel		Kansas Southern California	
	(acquired from Chicago in tr	rade d	on 5-11-76)	
6 7a	Steve GeiseF Joe Branson		Penn State	
7b	Danny Bass	.T E	Elon (N.C.)	193
	(acquired from Denver in tra			044
8 9	Bill Miller		Nestern Illinois Vichita State	
10	Tom DePaso		Penn State	
11a	Calvin PrinceF (acquired from St. Louis in t		ouisville	293
11b				
	Mark Donahue		Michigan	
12	Kim FeatsentW		Michigan Kent State	323
197	Kim FeatsentV 79 NFL DRAFT	/R k	Michigan Kent State	323 3-4
197 RD.	Kim Featsent	/R /	Michigan Kent State MAY 3 COLLEGESE	323 3-4 L. #
197	Kim Featsent W 79 NFL DRAFT PO PLAYER PO Jack Thompson C Charles Alexander F	S. (QB V RB L	Michigan (ent State MAY 3 COLLEGE SE Washington Stateouisiana State	323 3-4 L. # 3
197 RD. 1a 1b	Kim Featsent	S. (QB V RB L in tra	Michigan	323 3-4 L. # 3 12
19 7 RD . 1a	Kim Featsent	S. (QB V RB L in tra	Michigan	323 3-4 L. # 3 12 30
197 RD. 1a 1b 2 3 4a	Kim Featsent W 79 NFL DRAFT PLAYER PO Jack Thompson Charles Alexander F (acquired from Washington Dan Ross. Barney Cotton. James White L	S. (QB VRB Lin tra	MAY 3 COLLEGE SE Washington State Louisiana State de on 6-26-78) Vortheastern Vebraska Albany State	323 3-4 L. # 3 12 30 59 84
197 RD. 1a 1b	Kim Featsent	S. (QB VRB Lintra IE NOT A	Michigan Kent State MAY 3 COLLEGE SE Washington State ouisiana State de on 6-26-78) Northeastern Vebraska Albany State Arkansas	323 3-4 L. # 3 12 30 59 84
197 RD. 1a 1b 2 3 4a	Kim Featsent W 79 NFL DRAFT PLAYER PO Jack Thompson Charles Alexander F (acquired from Washington Dan Ross. Barney Cotton. James White Lacquired from Chicago in the Casey Merrill. Lasey Merrill Casey Merrill Lasey Casey Merrill Lasey Casey Merrill Lasey Casey Merrill Lasey Casey Merrill Lasey Me	S. (QB V) RB L in tra IE N OT A CB A rade o DE (MAY 3 COLLEGE SE Washington State ouisiana State de on 6-26-78) Vortheastern Vebraska Albany State Arkansas on 8-22-78) California, Davis	323 3-4 L. # 3 12 30 59 84 91
190 RD. 1a 1b 2 3 4a 4b	Kim Featsent	S. (QB VRB Lin tra FE NOT ACB ACB COE (C) (ACB COE (C) (ACB C) (ACB COE (C) (ACB CO	Michigan. (ent State MAY 3 COLLEGE SE Washington State	323 3-4 L. # 3 12 30 59 84 91 113 139
197 RD. 1a 1b 2 3 4a 4b 5 6 7	Kim Featsent	S. (QB VRB Lin tra TE NOT A CB A rade (C) CE (VR LT U	Michigan. (ent State MAY 5 COLLEGE SE Washington State	323 3-4 L. # 3 12 30 59 84 91 113 139 168
19) RD. 1a 1b 2 3 4a 4b 5 6 7 8 9	Kim Featsent W 79 NFL DRAFT PLAYER PO Jack Thompson C Charles Alexander F (acquired from Washington Dan Ross T Barney Cotton J James White C Vaughn Lusby C (acquired from Chicago in tr Casey Merrill S Steve Kreider W Max Montoya Howie Kumick I Scott Burk S	S. (S. (S. (S. (S. (S. (S. (S. (Michigan Kent State	323 3-4 L. # 3 12 30 59 84 91 113 168 194 223
197 RD. 1a 1b 2 3 4a 4b 5 6 7 8 9	Kim Featsent	S. (S. (S. (S. (S. (S. (S. (S. (Michigan. (ent State MAY 5 COLLEGE SE Washington State .ouisiana State de on 6-26-78) Northeastern Nebraska Northea	323 3-4 L. # 30 59 84 91 113 168 194 223 250
19) RD. 1a 1b 2 3 4a 4b 5 6 7 8 9	Kim Featsent W 79 NFL DRAFT PLAYER PO Jack Thompson C Charles Alexander F (acquired from Washington Dan Ross T Barney Cotton J James White C Vaughn Lusby C (acquired from Chicago in tr Casey Merrill S Steve Kreider W Max Montoya Howie Kumick I Scott Burk S	S. QB V QB V QB V In tra in in tra in tra in tra in tra in tra in tra in tra in tra in tra in	Michigan Kent State	323 3-4 L. # 3 12 30 59 84 91 113 168 194 223 250 278
197 RD. 1a 1b 2 3 4a 4b 5 6 7 8 9 10 11 12	Kim Featsent W 79 NFL DRAFT PLAYER PO Jack Thompson Co Charles Alexander F (acquired from Washington Dan Ross T Barney Cotton. James White L Vaughn Lusby. Co (acquired from Chicago in tr Casey Merrill S teve Kreider W Max Montoya H Awie Kurnick I Scott Burk. Nathan Poole F Ken Bungarda E	S. QB V QB V QB V In tra in in tra in tra in tra in tra in tra in tra in tra in tra in tra in	Michigan. (ent State MAY 3 COLLEGE SE Washington Stateouisiana Statede on 6-26-78) Northeastern No	323 3-4 L. # 3 12 30 59 113 139 168 194 223 250 278 304
197 RD. 1a 1b 2 3 4a 4b 5 6 7 8 9 10 11 12	Kim Featsent	S. (QB V QB V QB V In tra IFE N GG N DCB A A Table (Q IFE N IFE N	Michigan. (ent State MAY 3 COLLEGE SE Washington State	323 3-4 L. # 3 12 30 59 84 91 113 139 168 194 223 250 278 304 30 L. #
197 RD. 1a 1b 2 3 4a 4b 5 6 6 7 8 9 10 11 12 12 19 RD.	Kim Featsent	S. (QB V QB	Michigan (ent State MAY 3 COLLEGE SE Washington State	323 3-4 L. # 3 12 30 59 113 139 168 194 223 250 278 304 30 L. #
197 RD. 1a 1b 2 3 4a 4b 5 6 6 7 8 9 10 11 12 12 198 RD.	Kim Featsent	S. (QB V) SS.	Michigan. (ent State MAY 3 COLLEGE SE Washington State	323 3-4 L. # 3 12 30 59 113 139 168 194 223 250 278 304 30 L. # 3
193 RD. 1a 1b 2 3 4a 4b 5 6 6 7 8 9 10 11 12 12 12 12 12 12 13 14 15 16 16 17 18 18 18 18 18 18 18 18 18 18 18 18 18	Kim Featsent	S. (QB V) S. (QB	Michigan. (ent State MAY COLLEGE SE Washington State .ouisiana State .de on 6-26-78) Notheastern Nebraska .albany State .Arkansas .on 8-22-78) .alifornia, Davis .ehigh .JCLA .lincinnati .Duklahoma State .ouisville .Missouri .Notre Dame	323 3-4 L. # 3 12 30 59 113 139 168 194 223 2250 278 304 30 L. # 31 59
19: RD. 1a 1b 2 3 4a 4b 5 6 7 8 9 10 11 12 12 19: RD. 10 11 12 10 10 10 10 10 10 10 10 10 10	Kim Featsent	S. (QB L In trace of the control of	Michigan. (ent State MAY 3 COLLEGE SE Washington State. ouisiana State. de on 6-26-78) Northeastern Vebraska. Albany State. Arkansas. on 8-22-78) California, Davis. ehigh JCLA. Cincinnati Wissouri Votre Dame. APRIL 29- COLLEGE SE Southern California (ansas. APRIL 29- COLLEGE SE Southern California (ansas. Vebraska. Baylor. MicNeese State.	323 3-4 L. # 3 12 30 59 113 139 168 194 223 2278 304 304 305 L. # 31 59 31
193 RD. 1a 1b 2 3 4a 4b 5 6 6 7 8 9 10 11 12 12 12 12 12 12 13 14 15 16 16 17 18 18 18 18 18 18 18 18 18 18 18 18 18	Kim Featsent	VR P S. (QB V QB V RB L In tra FE N RB CB A A CB A CB A RB L B CB A CB	Michigan. (ent State MAY COLLEGE SE Washington State .ouisiana State .de on 6-26-78) Notrheastern Nebraska .albany State .Arkansas .on 8-22-78) .alifornia, Davis .ehigh .JCLA .lincinnati .Dklahoma State .ouisville .Missouri .Notre Dame	323 3-4 L. # 30 59 84 91 113 139 168 194 223 223 304 300 L. # 31 31 31 31
193 RD. 1a 1b 2 3 4a 4b 5 6 6 7 8 8 9 10 11 12 193 RD. 1 2 3 3 4 4 5 6 6 6 6 6 6 6	Kim Featsent W 79 NFL DRAFT PLAYER PO Jack Thompson Co Charles Alexander F (acquired from Washington Dan Ross. T Barney Cotton. James White L Vaughn Lusby. Co (acquired from Chicago in tr Casey Merrill L Steve Kreider W Max Montoya Howie Kurnick S Scott Burk. S Soott Burk. S Soott Burk. S Soott Burk. S Anthony Munoz K Kirby Criswell R Rod Hom [Bill Glass Bryan Hicks S Jo Jo Heath KRIC Andrew Melontree (acquired from Tampa Bay)	S. (Sp. 1) Sp. 10 Sp. 1	Michigan. (ent State MAY 3 COLLEGE SE Washington State	323 3-4 L. # 30 12 30 59 113 139 168 194 223 250 278 304 30 L. # 31 159
193 RD. 1a 1b 2 3 4a 4b 5 66 7 8 9 10 11 12 193 RD. 1 2 3 3 4 4 5 6a	Kim Featsent	S. (QB VARBELL NO SERVICE NO SERV	Michigan. (ent State MAY 3 COLLEGE SE Washington State	323 3-4 L. # 30 12 30 59 113 139 168 194 223 250 278 304 30 L. # 31 159
19 RD. 1a 1b 2 3 4a 4b 5 66 7 8 9 10 11 12 12 3 4 4 5 66 6b 7a 7b	Kim Featsent W 79 NFL DRAFT PLAYER PO Jack Thompson Co Charles Alexander F (acquired from Washington Dan Ross. T Barney Cotton. James White I Vaughn Lusby. Co (acquired from Chicago in tr Casey Merrill I Steve Kreider W Max Montoya. Howie Kurnick. I Scott Burk. S Soott Burk. S Howie Kurnick I Soott Burk. S Howie Kurnick I Soott Burk. S Soott Burk. S Howie Kurnick I Soott Burk. S Howie Kurnick I Soott Burk. S Howie Kurnick I Soott Burk. S Howie Kurnick I Soott Burk. S Howie Kurnick I Soott Burk. S Howie Kurnick I Soot Burk. S Howie Kurnick I Soot Burk. S Howie Kurnick I Soot Burk. S Howie Kurnick I Soot Burk. S Howie Kurnick I Soot Burk. S Howie Kurnick I Soot Burk. S Howie Karnick I Soot Burk. S Howie Kar	S. QB V. P. C. C. C. C. C. C. C. C. C. C. C. C. C.	Michigan. (ent State MAY 3 COLLEGE SE Washington State	323 3-4 L. # 3 12 30 59 113 139 168 194 223 2250 278 304 30 L. # 31 159 113 113 113 113 113 113 113 11
190 RD. 1a 1b 2 3 4a 4b 5 66 7 8 8 9 10 111 12 190 RD. 1 2 3 3 4 5 6a 6b 7a 7b 8	Kim Featsent W 79 NFL DRAFT PLAYER PO Jack Thompson Charles Alexander F (acquired from Washington Dan Ross Tames White Lacquired from Chicago in the Cacquired from Chicago in the Cacquired from Chicago in the Casey Merrill Lacquired From Chicago in the Cacquired From Tampa Bay Ron Simpkins Lacquired From San Francisc	S. QB VERNER LEADER OF THE PROPERTY OF THE PRO	Michigan. (ent State MAY 3 COLLEGE SE Washington Stateouisiana Statede on 6-26-78 Northeastern Nor	323 3-4 L. # 3 12 30 59 113 139 168 194 223 2250 278 304 30 L. # 31
19) RD. 1a 1b 2 3 4a 4b 5 6 7 8 9 10 11 12 191 RD. 1 2 3 4 5 6a 6b 7a 7b 8 9 10	Kim Featsent W 79 NFL DRAFT PLAYER PO Jack Thompson Condries Alexander Facquired from Washington Dan Ross. Tabarney Cotton. James White Learney Learne	VR P S. (QB N DB N BRB La IFE IN N BRB LB IFE IN N BRB LB BRB LB BRB LB BRB LB BRB LB BRB LB BRB LB BRB LB BRB LB BRB LB BRB LB BRB LB BRB LB BRB LB BRB RB BRB	Michigan. (ent State MAY 3 COLLEGE SE Washington State .ouisiana State de on 6-26-78) Northeastern Nebraska. Albany State Arkansasn 8-22-78) California, Davisehigh JCLA .lincinnati .Oklahoma State .ouisville .wiissouri. Notre Dame	323 3-4 L. # 33 12 30 84 91 113 139 168 194 2250 278 304 30 L. # 1159 167 168 113 141 159 167 168 169 169 169 169 169 169 169 169
19) RD. 1a 1b 2 3 4a 4b 5 6 7 8 9 10 11 12 19) RD. 1 2 3 4 5 6a 6b 7a 7b 8 9 10 11 11 12 11 12 11 12 11 12 11 12 11 12 11 11	Kim Featsent	VR P S. (QBB V R S. (QBB V R S. (QBB V R S. (QBB V R S R S S S S S S S S S S S S S S S S	Michigan. (ent State MAY 3 COLLEGE SE Washington State	323 3-4 L. #
19) RD. 1a 1b 2 3 4a 4b 5 6 7 8 9 10 11 12 3 4 5 6a 6b 7a 7b 8 9 10 11 12	Kim Featsent W 79 NFL DRAFT PLAYER PO Jack Thompson C. Charles Alexander F. (acquired from Washington Dan Ross. The Sarney Cotton. James White L. Vaughn Lusby. C. (acquired from Chicago in the Casey Merrill. Steve Kreider W Max Montoya Howie Kurnick. Scott Burk. Scott Burk. Scott Burk. Sharney Cotton. Jim Browner. Sotte Sarney Sa	VR P S. (QB V)	Michigan. (ent State MAY 5 COLLEGE	323 3-4 L. #
19) RD. 1a 1b 2 3 4a 4b 5 6 7 8 9 10 11 12 19) RD. 1 2 3 4 5 6a 6b 7a 7b 8 9 10 11 12 *NO	Kim Featsent W 79 NFL DRAFT PLAYER PO Jack Thompson C. Charles Alexander F. (acquired from Washington Dan Ross. The Sarney Cotton. James White L. Vaughn Lusby. C. (acquired from Chicago in the Casey Merrill. Steve Kreider W Max Montoya Howie Kurnick. Scott Burk. Scott Burk. Scott Burk. Sharney Cotton. Jim Browner. Sotte Sarney Sa	VR P S. (QB V Rin transport FE N P S. (QB V Rin transport FE N P S. (QB V S. (Michigan. (ent State MAY 5 COLLEGE SE Washington State .ouisiana State de on 6-26-78) Northeastern Nebraska .albany State Arkansas .on 8-22-78) College Selection State .ouisiana State .de on 5-26-78) Northeastern Nebraska .albany State .arkansas .on 8-22-78) College Selection Selection Selection .ouisville .ouisville .de on Selection Selection Selection .de on Selection Selection Selection .de on 5-30-79) Michigan .trade on 7-16-79) .aylororical State .dessachusetts .ulane .yearal choice in Round 11 but .overall choice in Round 11 but .overall choice in Round 11 but	323 3-4 L. #
19) RD. 1a 1b 2 3 4a 4b 5 6 7 8 9 10 11 12 19) RD. 1 2 3 4 5 6a 6b 7a 7b 8 9 10 11 12 *NO	Kim Featsent W 79 NFL DRAFT PLAYER PO Jack Thompson Condries Alexander Facquired from Washington Dan Ross. Tabarney Cotton. James White L. L. Vaughn Lusby. Condries Alexander Geaquired from Chicago in the Casey Merrill L. Steve Kreider W Max Montoya Howie Kurnick. L. Scott Burk. Max Montoya Howie Kurnick. Scott Burk. Max Montoya Howie Kurnick. L. Scott Burk. Max Montoya Howie Kurnick. L. Scott Burk. Max Montoya Howie Kurnick. L. Scott Burk. Max Montoya Howie Kurnick. L. Scott Burk. Max Montoya Howie Kurnick. L. Scott Burk. Max Montoya Howie Kurnick. L. Scott Burk. Max Montoya Howie Kurnick. L. Scott Burk. Max Montoya Howie Kurnick. L. Scott Burk. Max Montoya Howie Kurnick. L. Scott Burk. Max Max Montoya Howie Kurnick. L. Scott Burk. Max Max Montoya Howie Kirnick. L. Scott Burk. Max Max Montoya Howie Melontoya Howie Melontore L. Gacquired from Tampa Bay Ron Simpkins L. Gacquired from San Francis Gary Do Johnson L. Gary Do Johnson L. Gary Do Johnson L. Garge Bright Sandro Vitiello Alton Alexis . W Mike Wright L. C. C. TE: The Bengals had the No.	VR P S. (QB V Rin transport FE N P S. (QB V Rin transport FE N P S. (QB V S. (Michigan. (ent State MAY 5 COLLEGE SE Washington State .ouisiana State de on 6-26-78) Northeastern Nebraska .albany State Arkansas .on 8-22-78) College Selection State .ouisiana State .de on 5-26-78) Northeastern Nebraska .albany State .arkansas .on 8-22-78) College Selection Selection Selection .ouisville .ouisville .de on Selection Selection Selection .de on Selection Selection Selection .de on 5-30-79) Michigan .trade on 7-16-79) .aylororical State .dessachusetts .ulane .yearal choice in Round 11 but .overall choice in Round 11 but .overall choice in Round 11 but	323 3-4 L. #
19) RD. 1a 1b 2 3 4a 4b 5 6 7 8 9 10 11 12 19) RD. 1 2 3 4 5 6a 6b 7a 7b 8 9 10 11 12 *NO	Kim Featsent W 79 NFL DRAFT PLAYER PO Jack Thompson Condries Alexander Facquired from Washington Dan Ross. Tabarney Cotton. James White L. L. Vaughn Lusby. Condries Alexander Geaquired from Chicago in the Casey Merrill L. Steve Kreider W Max Montoya Howie Kurnick. L. Scott Burk. Max Montoya Howie Kurnick. Scott Burk. Max Montoya Howie Kurnick. L. Scott Burk. Max Montoya Howie Kurnick. L. Scott Burk. Max Montoya Howie Kurnick. L. Scott Burk. Max Montoya Howie Kurnick. L. Scott Burk. Max Montoya Howie Kurnick. L. Scott Burk. Max Montoya Howie Kurnick. L. Scott Burk. Max Montoya Howie Kurnick. L. Scott Burk. Max Montoya Howie Kurnick. L. Scott Burk. Max Montoya Howie Kurnick. L. Scott Burk. Max Max Montoya Howie Kurnick. L. Scott Burk. Max Max Montoya Howie Kirnick. L. Scott Burk. Max Max Montoya Howie Melontoya Howie Melontore L. Gacquired from Tampa Bay Ron Simpkins L. Gacquired from San Francis Gary Do Johnson L. Gary Do Johnson L. Gary Do Johnson L. Garge Bright Sandro Vitiello Alton Alexis . W Mike Wright L. C. C. TE: The Bengals had the No.	VR P S. (QB V Rin transport FE N P S. (QB V Rin transport FE N P S. (QB V S. (Michigan. (ent State MAY 5 COLLEGE SE Washington State .ouisiana State de on 6-26-78) Northeastern Nebraska .albany State Arkansas .on 8-22-78) College Selection State .ouisiana State .de on 5-26-78) Northeastern Nebraska .albany State .arkansas .on 8-22-78) College Selection Selection Selection .ouisville .ouisville .de on Selection Selection Selection .de on Selection Selection Selection .de on 5-30-79) Michigan .trade on 7-16-79) .aylororical State .dessachusetts .ulane .yearal choice in Round 11 but .overall choice in Round 11 but .overall choice in Round 11 but	323 3-4 L. #

	81 NFL DRAF	7	APRIL 28-29
RD.	PLAYER		COLLEGE SEL.
1	David Verser		Kansas1
2	Cris Collinsworth		Florida3
3 4	John Simmons		Southern Methodist
5	Guy Frazier Benjie Pryor		Wyoming9 Pittsburgh12
6	Rex Robinson	PK	Georgia14
7 8	Jeff Schuh Bobby Kemp		Minnesota
9a	Jim Hannula	OL	Northern Illinois22
9b	Samoa Samoa	RB	Washington State23
10	(acquired from San I Hubert Simpson		n trade on 3-19-80) Tennessee25
11	Robert Jackson		Central Michigan28
12	Mark O'Connell	QB/K	Ball State31
	82 NFL DRAF		APRIL 27-28
	PLAYER		COLLEGESEL.
1	Glen Collins Emanuel Weaver		Mississippi State
3	Rodney Holman		Tulane8
4	Rodney Tate		Texas11
5	Paul Sorensen		Washington State13
6 7	Arthur King Ben Needham		Grambling
8	Kari Yli-Renko		Cincinnati22
9	James Bennett	WR	Northwestern State (La.)25
10	Larry Hogue		Utah State27
11 12	Russell Davis Dan Feraday		Idaho30 Toronto33
	83 NFL DRAF		APRIL 26-2
RD.	PLAYER		COLLEGE SEL.
1	Dave Rimington		Nebraska2
2	Ray Horton	CB	Washington5
3	Jimmy Turner Steve Maidlow	CB	UCLA
5	Jeff Christensen		Michigan State
6a	Kiki DeAyala	LB	Texas15
01	(acquired from New		
6b 7	Larry Kinnebrew James Griffin		Tennessee State
8	Mike Martin		Illinois22
9	Stanley Wilson	RB	Oklahoma24
10 11	Tim Krumrie	NT	Wisconsin27
1.1	Con/ Williams	WD	Ohio Stato 20
12	Gary Williams Andre Young		Ohio State
	Andre Young	LB	Ohio State
	Andre Young B4 NFL DRAF	LB	Bowling Green
19	Andre Young B4 NFL DRAF PLAYER (acquired from Tamp	LBPOS. oa Bay in ti	### Bowling Green
19 8 RD .	Andre Young 84 NFL DRAF PLAYER (acquired from Tamp then sent to New En	LBPOS. oa Bay in tr	MAY 1-: COLLEGE
19 8 RD . 1	Andre Young 84 NFL DRAF PLAYER (acquired from Tamp then sent to New En Ricky Hunley	BPOS. oa Bay in tra gland in traLB	8 8 9 9 9 9 9 9 9 9 9 9 9 9 9 9 9 9 9 9
19 8 RD .	Andre Young	POS. Da Bay in tragland in tra LB DE England in	Bowling Green 33 MAY 1-2 COLLEGE SEL ade on 6-2-83, ade on 4-8-84) Arizona
19 8 RD . 1	Andre Young	POS. Da Bay in tragland in tra LB LEB LENGTHER DE England in	Bowling Green
198 RD. 1 1a 1b 1c	Andre Young B4 NFL DRAF PLAYER	LB pa Bay in tragland in traLBDE England inDL England in	MAY 1-2
198 RD. 1 1a 1b	Andre Young	B pa Bay in tragland in traDE England inDL England inQL	Bowling Green
198 RD. 1 1a 1b 1c 2 3 4	Andre Young 84 NFL DRAF PLAYER	Boa Bay in tragland in traceDE England in OL England in QBQBRB	Bowling Green
190 RD. 1 1a 1b 1c 2 3 4 5	Andre Young 84 NFL DRAF PLAYER	POS. Da Bay in trigland in tragland in tragland in tragland in tragland in England in OL England in RB RB RB	Bowling Green
198 RD. 1 1a 1b 1c 2 3 4	Andre Young 84 NFL DRAF PLAYER	LB Da Bay in tri gland in traDE England inOL England inQBRBRBRBTE	Bowling Green
198 RD. 1 1a 1b 1c 2 3 4 5 6 6 7 8	Andre Young B4 NFL DRAF PLAYER	POS. Da Bay in trigland in trace LB LB LB England in COL England in RB RB DB LB LB LB TE	Bowling Green 33
198 RD. 1 1a 1b 1c 2 3 4 4 5 5 6 6 7 8 9	Andre Young 84 NFL DRAF PLAYER (acquired from Tam then sent to New En Ricky Hunley Pete Koch. (acquired from New Brian Blados. (acquired from New Brian Blados. Stanford Jennings. John Farley Barney Bussey. Don Kem Leo Barker Bruce Reimers. Bruce Reimers. Bruce Kozerski.	POS. Da Bay in trigland in tre LB DE England in CB England in RB RB BB DB LB LB LB CB CB CB CB CB CB C	Bowling Green 33
198 RD. 1 1a 1b 1c 2 3 4 4 5 6 6 7 8 9 10a	Andre Young 84 NFL DRAF PLAYER (acquired from Tam then sent to New En Ricky Hunley Pete Koch. (acquired from New Brian Blados. (acquired from New Boomer Esiason. Stanford Jennings John Farley Barney Bussey Don Kem Leo Barker. Bruce Reimers. Bruce Rozerski Aaron Jackson.	POS. Da Bay in ti gland in tra LB England in OL England in RB RB RB LB LB LB LB LB LB	Bowling Green
198 RD. 1 1a 1b 1c 2 3 4 5 6 7 8 9 10a 10b	Andre Young 84 NFL DRAF PLAYER (acquired from Tam then sent to New En Ricky Hunley Pete Koch. (acquired from New Brian Blados. (acquired from New Brian Blados. Stanford Jennings. John Farley Barney Bussey. Don Kem Leo Barker Bruce Reimers. Bruce Reimers. Bruce Rozerski Aaron Jackson. Brent Ziegler. (acquired from New (acquired from New)	LB Jean Bay in the gland in transcription of the gland in transcription of the gland in transcription of the gland in the	Bowling Green 33
193 RD. 1 1a 1b 1c 2 3 4 5 6 6 7 8 9 10a 10b 1	Andre Young 84 NFL DRAF PLAYER (acquired from Tam then sent to New En Ricky Hunley Pete Koch. (acquired from New Brian Blados (acquired from New Boomer Esiason Stanford Jennings. John Farley Barney Bussey Don Kern Leo Barker Bruce Reimers Bruce Rozerski Aaron Jackson Brent Ziegler. (acquired from New Steve McKeaver	LB POS. a Bay in ti gland in trace LB DE England in QB RB RB DB TE LB LB LB RB RB RB RB RB RB RB	Bowling Green 33
193 RD. 1 1a 1b 1c 2 3 4 4 5 6 6 7 8 9 10a 10b 11 12	Andre Young 84 NFL DRAF PLAYER	LB POS. as Bay in tiggland in tree. LB DE England in OL England in BB RB RB RB LB RB RB RB RB RB RB RB RB RB RB RB RB RB	Bowling Green 33
198 RD. 1 1a 1b 1c 2 3 4 5 6 6 7 8 9 10a 10b 11 12 1-s	Andre Young 84 NFL DRAF PLAYER (acquired from Tam, then sent to New En Ricky Hunley Pete Koch. (acquired from New Brian Blados. (acquired from New Boomer Esiason. Stanford Jennings. John Farley. Barney Bussey. Don Kem. Leo Barker. Bruce Reimers. Bruce Kozerski. Aaron Jackson. Brent Ziegler. (acquired from New Steve McKeaver Steve Racquet. Wayne Peace.	LB Jean Bay in triggland in transport of the policy of th	Bowling Green 33
190 RD. 1 1a 1b 1c 2 3 4 4 5 5 6 6 7 8 9 10a 10b 11 12 1-s 2-s 3-s	Andre Young 84 NFL DRAF PLAYER	LB POS. aa Bay in ti gland in track Bengland in OL England in RB RB RB RB RB RB RB RB RB RB RB RB RB	Bowling Green 33
190 RD. 1 1a 1b 1c 2 3 4 5 6 6 7 8 9 10a 10b 11 12 1-s 2-s 3-s *NO	Andre Young 84 NFL DRAF PLAYER (acquired from Tam, then sent to New En Ricky Hunley Pete Koch. (acquired from New Brian Blados. (acquired from New Brian Blados. (acquired from New Brian Blados. Stanford Jennings. John Farley Barney Bussey Don Kem Leo Barker. Bruce Rozerski Aaron Jackson. Bruce Kozerski Aaron Jackson Steve Racquet. Wayne Peace Bill Johnson Tom Kilkenny TE: On June 5, the NI	LB January Carlotter LB Carl	Bowling Green 33
190 RD. 1 1a 1b 1c 2 3 4 5 66 7 7 8 9 10a 10b 11 12 1-s 2-s *NO who who	Andre Young 84 NFL DRAF PLAYER (acquired from Tam then sent to New En Ricky Hunley Pete Koch. (acquired from New Brian Blados. (acquired from New Boomer Esiason. Stanford Jennings. John Farley Barney Bussey. Don Kem Leo Barker. Bruce Rozerski. Aaron Jackson. Brent Ziegler. (acquired from New Steve McKeaver Steve Racquet. Wayne Peace Bill Johnson. Tom Kilkenny. TE: On June 5, the Ni had been eligible for	LB Jean Bay in the gland in transcription of the gland in transcription of the gland in transcription of the gland in transcription of the gland in	Bowling Green 33
190 RD. 1 1a 1b 1c 2 3 4 5 6 6 7 8 9 10a 10b 11 12 1-s 2-s 3-s *NO who had CFL	Andre Young 84 NFL DRAF PLAYER (acquired from Tam, then sent to New En Ricky Hunley Pete Koch. (acquired from New Brian Blados. (acquired from New Brian Blados. Stanford Jennings. John Farley. Barney Bussey. Don Kem Leo Barker. Bruce Reimers. Bruce Kozerski Aaron Jackson. Steve Racquet. Wayne Peace Bill Johnson. Tom Kilkenny. TE: On June 5, the NI had been eligible for already signed a cont and thus were not se	LB Jacob Bay in triggland in transport of the paragraph	Bowling Green 33
190 RD. 1 1a 1b 1c 2 3 4 4 5 6 6 7 8 9 9 10a 10b 11 12 1-s **NO who had the s	Andre Young 84 NFL DRAF PLAYER (acquired from Tam then sent to New En Ricky Hunley Pete Koch. (acquired from New Brian Blados. (acquired from New Brian Blados. Stanford Jennings. John Farley Barney Bussey. Don Kern Leo Barker Bruce Reimers. Bruce Kozerski Aaron Jackson. Brent Ziegler. (acquired from New Steve McKeaver Steve Racquet. Wayne Peace Bill Johnson. Tom Kilkenny. TE: On June 5, the Ni had been del sighele for already signed a cont and thus were not se supplemental draft, Ni	LB January State	Bowling Green 33
190 RD. 1 1a 1b 1c 2 3 4 5 6 6 7 8 9 10a 10b 11 12 1-s 2-s 3-s who had CFL splay	Andre Young 84 NFL DRAF PLAYER (acquired from Tam then sent to New En Ricky Hunley Pete Koch. (acquired from New Brian Blados	LB POS. a Bay in ti gland in trace LB DE England in QB RB RB BB TE LB LB LB LB LB LB LB LB LB L	Bowling Green 33
191 RD. 1 1a 1b 1c 2 3 4 5 5 6 7 8 9 10a 10b 11 12 1-s 3-s *NO who had CFL the s playye	Andre Young 84 NFL DRAF PLAYER	LB January Color	Bowling Green 33
193 RD. 1 1a 1b 1c 2 3 4 5 6 6 7 8 9 10a 10b 11 12 1-s 2-s *NO who had the s playe QB I RB Blitz	Andre Young 84 NFL DRAF PLAYER (acquired from Tam then sent to New En Ricky Hunley Pete Koch. (acquired from New Brian Blados. (acquired from New Bonner Esiason. Stanford Jennings. John Farley Barney Bussey. Don Kem Leo Barker. Bruce Reimers. Bruce Rozerski. Aaron Jackson. Brent Ziegler. (acquired from New Steve McKeaver. Steve McKeaver. Steve McKeaver. Steve Racquet. Wayne Peace Wayne Peace and thus were not se supplemental draft, Ni wayne Peace (had sig. Wayne Peace (had sig. Wayne Peace (had sig. Wayne Peace (had sig. Wayne Peace (had sig. Wayne Peace (had sig. Wayne Peace (had sig. Wayne Peace (had sig.) Wayne Peace (had sig.) Wayne Peace (had sig.) Wayne Peace (had sig.) Wayne Peace (had sig.) Wayne Peace (had sig.) Wayne Peace (had sig.) Wayne Peace (had sig.) Wayne Peace (had sig.) Wayne Peace (had sig.) Wayne Peace (had sig.) Wayne Peace (had sig.) Wayne Peace (had sig.) Wayne Peace (had sig.) Wayne Others of the Street (had sig.) Wayne Peace (had sig.) Wayne Others of the Street (had sig.) Wayne Others of the Street (had sig.) Wayne Others of the Street (had sig.) Wayne Peace (had sig.) Wayne Others of the Street (had sig.) Wayne Others of the Street (had sig.) Wayne Others of the Street (had sig.) Wayne Others of the Street (had sig.) Wayne Others of the Street (had sig.) Wayne Others of the Street (had sig.) Wayne Others of the Street (had sig.) Wayne Others of the Street (had sig.) Wayne Others of the Street (had sig.) Wayne Others of the Street (had sig.) Wayne Others of the Street (had sig.)	LB POS. a Bay in tigland in training land in land land land land land land land lan	Bowling Green 33
191 RD. 1 1a 1b 1c 2 3 3 4 4 5 5 6 6 7 8 9 9 10a 10b 11 12 1-s 2-s 3-s *NO had CFL s playy QB I RB IE I 1985 1985 1985 1985 1985 1985 1985 1985	Andre Young 84 NFL DRAF PLAYER (acquired from Tam, then sent to New En Ricky Hunley Pete Koch. (acquired from New Brian Blados. (acquired from New Brian Blados. Stanford Jennings. John Farley Barney Bussey Don Kem Leo Barker. Bruce Rozerski Aaron Jackson. Struce Kozerski Aaron Jackson. Steve Racquet. Wayne Peace Bill Johnson Tom Kilkenny TE: On June 5, the NI had been eligible for already signed a contained that the service for the servic	LB POS. a Bay in tigland in training land in land land land land land land land lan	Bowling Green 33
191 RD. 1 1a 1b 1c 2 3 4 4 5 5 6 6 7 8 8 9 10a 10b 11 12 1-s 2-s 3-s 7NO who had CB I Left B B B B B B B B B B B B B B B B B B B	Andre Young 84 NFL DRAF PLAYER (acquired from Tam, then sent to New En Ricky Hunley Pete Koch. (acquired from New Brian Blados. (acquired from New Brian Blados. Stanford Jennings. John Farley Barney Bussey Don Kem Leo Barker. Bruce Rozerski Aaron Jackson. Struce Kozerski Aaron Jackson. Steve Racquet. Wayne Peace Bill Johnson Tom Kilkenny TE: On June 5, the NI had been eligible for already signed a contained that the service for the servic	LB POS. a Bay in tigland in training land in land land land land land land land lan	Bowling Green 33
191 RD. 1 1a 1b 1c 2 3 3 4 4 5 5 6 6 7 8 9 9 10a 10b 11 12 1-s 2-s 3-s *NO had CFL s playy QB I RB IE I 1985 1985 1985 1985 1985 1985 1985 1985	Andre Young 84 NFL DRAF PLAYER (acquired from Tam, then sent to New En Ricky Hunley Pete Koch. (acquired from New Brian Blados. (acquired from New Brian Blados. Stanford Jennings. John Farley Barney Bussey Don Kem Leo Barker. Bruce Rozerski Aaron Jackson. Struce Kozerski Aaron Jackson. Steve Racquet. Wayne Peace Bill Johnson Tom Kilkenny TE: On June 5, the NI had been eligible for already signed a contained that the service for the servic	LB POS. a Bay in tigland in training land in land land land land land land land lan	Bowling Green 33

19	85 NFL DRAFT	APRIL 30-MAY 1
RD.	PLAYERPOS.	COLLEGESEL. #
1a	Eddie BrownWR	Miami (Fla.)13
1b		Alabama25
	(acquired from Seattle in trade	on 6-29-83)
2		Tennessee43
3	Sean ThomasCB	Texas Christian70
4	Anthony TuggleCB	Nicholls State97
5a	Tony DegrateNT	Texas127
5b	Lee DavisCB	Mississippi129
	(acquired from New England in	
6a	Eric StokesT	Northeastern148
	(acquired from Tampa Bay in to	
6b		Murray State154
7a		New Mexico State172
	(acquired from Atlanta in trade	
7b		Texas Tech181
8		lowa211
9		Northwestern238
10	Bernard KingLB	Syracuse265
11	Harold StanfieldTE	Mississippi College*296
12		New Mexico State322
		5 overall choice in Round 11 but
pass	ed, allowing New England to mo	ove from No. 296 to 295.
198	86 NFL DRAFT	APRIL 29-30
RD.	PLAYERPOS.	COLLEGESEL. #

-	86 NFL DRAFT	APRIL 29-30
RD.	PLAYERPOS.	COLLEGESEL. #
1a	Joe KellyLB	Washington 11
1b	Tim McGeeWR	Tennessee21
	(acquired from Denver in trade	on 10-9-84)
2	Lewis BillupsCB	North Alabama38
3a	Jim SkowDE	Nebraska 58
	(acquired from Atlanta in trade	
3b	Mike HammersteinDE	Michigan65
3с	David Fulcher S	Arizona State78
	(acquired from Denver in trade	on 10-9-84)
4a	Eric KattusTE	Michigan91
4b	Doug Gaynor QB	Cal State-Long Beach
_	(acquired from Seattle in trade	
5 6	Leon WhiteLB Gary HuntCB	Brigham Young
7	Pat FranklinRB	Southwest Texas State
8	David DouglasT	Tennessee
9	Cary WhittinghamLB	Brigham Young230
10	Jeff ShawNT	Salem College262
11a	Tim StoneT	Kansas State
11b	Tom FlahertyLB	Northwestern 294
	(acquired from Green Bay in to	rade on 9-4-85)
12	Steve Bradley QB	Indiana316
19	87 NFL DRAFT	APRIL 28-29
RD.	PLAYERPOS.	COLLEGESEL. #
1	Jason BuckDE	Brigham Young17
2	Eric ThomasCB	Tulane
3a	Leonard BellFS	Indiana
3b	Skip McClendonDE	Arizona State77
	(acquired from Seattle in trade	on 8-27-86)
4	(acquired from Seattle in trade Jim Riggs TE	on 8-27-86) Clemson
4 5a		on 8-27-86) Clemson
	Jim Riggs TE Marc LoganRB Greg HorneP/PK	Clemson 103 Kentucky 130 Arkansas 139
5a 5b	Jim Riggs TE Marc LoganRB Greg HorneP/PK (acquired from Denver in trade	Clemson 103 Kentucky 130 Arkansas 139 e on 10-9-84)
5a 5b 6	Jim Riggs TE Marc Logan RB Greg Horne P/PK (acquired from Denver in trade Sonny Gordon FS	Clemson 103 Kentucky 130 Arkansas 139 e on 10-9-84) 0hio State 157
5a 5b 6 7	Jim Riggs TE Marc Logan RB Greg Horne P/PK (acquired from Denver in trade Sonny Gordon FS Chris Thatcher G/C	Clemson
5a 5b 6 7 8	Jim Riggs TE Marc Logan RB Greg Horne P/PK (acquired from Denver in trade Sonny Gordon FS Chris Thatcher G/C Solomon Wilcots CB	Clemson
5a 5b 6 7 8 9	Jim Riggs TE Marc Logan RB Greg Horne P/PK (acquired from Denver in trade Sonny Gordon FS Chris Thatcher GC Solomon Wilcots CB Craig Raddatz LB	Clemson 103 Kentucky 130 Arkansas 139 on 10-9-84 157 Ohio State 157 Lafayette 188 Colorado 215 Wisconsin 242
5a 5b 6 7 8 9	Jim Riggs TE Marc Logan RB Greg Horne P/PK (acquired from Denver in trade Sonny Gordon FS Chris Thatcher G/C Solomon Wilcots CB Craig Raddatz LB David McCluskey RB	Clemson 103 Kentucky 130 Arkansas 139 on 10-9-84) 157 Ohio State 157 Lafayette 188 Colorado 215 Wisconsin 245 Wisconsin 2242 Georgia 269
5a 5b 6 7 8 9 10	Jim Riggs . TE Marc Logan	Clemson
5a 5b 6 7 8 9 10 11 12	Jim Riggs TE Marc Logan RB Greg Horne P/PK (acquired from Denver in trade Sonny Gordon FS Chris Thatcher G/C Solomon Wilcots CB Craig Raddatz LB David McCluskey RB Jim Warne T John Holifield RB	Clemson
5a 5b 6 7 8 9 10 11 12	Jim Riggs TE Marc Logan RB Greg Horne P/PK (acquired from Denver in trade Sonny Gordon FS Chris Thatcher G/C Chris Thatcher G/C Solomnon Wilcots CB Craig Raddatz LB David McCluskey RB Jim Warne T John Holifield RB SNFL DRAFT	Clemson
5a 5b 6 7 8 9 10 11 12 19 1 RD .	Jim Riggs TE Marc Logan RB Greg Horne P/PK (acquired from Denver in trade Sonny Gordon FS Chris Thatcher G/C Solomon Wilcots CB Craig Raddatz LB David McCluskey RB Jim Warne T John Holifield RB B8 NFL DRAFT PLAYER POS POS	Clemson
5a 5b 6 7 8 9 10 11 12 193 RD.	Jim Riggs TE Marc Logan RB Greg Horne P/PK (acquired from Denver in trade Sonny Gordon FS Chris Thatcher G/C Solomon Wilcots CB Craig Raddatz LB David McCluskey RB Jim Warne T John Holifield RB 38 NFL DRAFT PLAYER POS Rickey Dixon CB	Clemson
5a 5b 6 7 8 9 10 11 12 193 RD .	Jim Riggs TE Marc Logan RB Greg Horne P/PK Greg Horne P/PK (acquired from Denver in trade Sonny Gordon FS FS Chris Thatcher G/C Solomon Wilcots CB Craig Raddatz LB David McCluskey RB Jim Warne T John Holifield RB 38 NFL DRAFT POS Rickey Dixon CB Elbert "Ickey" Woods RB	Clemson
5a 5b 6 7 8 9 10 11 12 19 2 RD. 1 2 3	Jim Riggs TE Marc Logan RB Greg Horne P/PK (acquired from Denver in trade Sonny Gordon FS Chris Thatcher G/C Solomon Wilcots CB Craig Raddatz LB David McCluskey RB Jim Warne T John Holifield RB B8 NFL DRAFT PLAYER POS. Rickey Dixon CB Elbert "Ickey" Woods RB Kevin Walker LB	Clemson
5a 5b 6 7 8 9 10 11 12 19 2 RD. 1 2 3	Jim Riggs TE Marc Logan RB Greg Horne -P/PK (acquired from Denver in trade Sonny Gordon FS Chris Thatcher G/C Solomon Wilcots CB Craig Raddatz LB David McCluskey RB Jim Warne T John Holifield RB B8 NFL DRAFT PLAYER POS Rickey Dixon CB Elbert "lckey" Woods RB Kevin Walker LB David Grant NT	Clemson
5a 5b 6 7 8 9 10 11 12 193 RD. 1 2 3 4 5	Jim Riggs TE Marc Logan RB Greg Horne P/PK Greg Horne P/PK (acquired from Denver in trade Sonny Gordon FS FS Chris Thatcher G/C Solomon Wilcots CB Craig Raddatz LB David McCluskey RB Jim Warne T John Holifield RB 38 NFL DRAFT POS Rickey Dixon CB Elbert "lokey" Woods RB Kevin Walker LB David Grant NT Herb Wester T	Clemson
5a 5b 6 7 8 9 10 11 12 19 RD . 1 2 3 4 5 6	Jim Riggs TE Marc Logan RB Greg Horne P/PK (acquired from Denver in trade Sonny Gordon FS Chris Thatcher G/C Solomon Wilcots CB Craig Raddatz LB David McCluskey RB Jim Warne T John Holifield RB BB NFL DRAFT PLAYER POS. Rickey Dixon CB Eibert "ickey" Woods RB Kevin Walker LB David Grant NT Herb Wester T Paul Jetton OL	Clemson
5a 5b 6 7 8 9 10 11 12 193 RD . 1 2 3 4 5 6 7	Jim Riggs TE Marc Logan RB Greg Horne P/PK (acquired from Denver in trade Sonny Gordon FS Chris Thatcher G/C Solomon Wilcots CB Craig Raddatz LB David McCluskey RB Jim Warne T John Holifield RB B8 NFL DRAFT PLAYER POS. Rickey Dixon CB Elbert "lckey" Woods RB David Grant NT Herb Wester T Paul Jetton OL Rich Romer LB	Clemson 103 Kentucky 130 Kentucky 130 Arkansas 139 on 10-9-84) Ohio State 157 Lafayette 188 Colorado 215 Wisconsin 242 Georgia 269 Arizona State 296 West Virginia 328 APRIL 24-25 COLLEGE SEL # Oklahoma 5 Nevada-Las Vegas 31 Maryland 57 West Virginia 84 Iowa 114 Texas 141 Union (N.Y.) 168
5a 5b 6 7 8 8 9 10 11 12 193 RD. 1 2 3 4 5 6 6 7 8	Jim Riggs . TE Marc Logan	Clemson
5a 5b 6 7 8 9 10 11 12 193 RD . 1 2 3 4 5 6 7	Jim Riggs . TE Marc Logan	Clemson
5a 5b 6 7 8 9 10 11 12 198 RD. 1 2 3 4 4 5 6 6 7 8 9 9	Jim Riggs . TE Marc Logan	Clemson
5a 5b 6 7 8 9 10 11 12 198 RD. 1 2 3 4 5 6 6 7 8 9 10	Jim Riggs TE Marc Logan RB Greg Horne P/PK (acquired from Denver in trade Sonny Gordon FS Chris Thatcher G/C Solomon Wilcots CB Craig Raddatz LB David McCluskey RB Jim Warne T John Holifield RB BS NFL DRAFT PLAYER POS. Rickey Dixon CB Elbert "ickey" Woods RB Kevin Walker LB David Grant NT Herb Wester T Paul Jetton OL Rich Romer LB Curtis Maxey NT Brandy Wells DB Ellis Dillahunt DB	Clemson

198	89 NFL DRAFT		APRIL 23-24
RD.	PLAYER	POS.	COLLEGESEL.#
1 2a	(sent to Atlanta in trad		3-89)
	(acquired from Atlanta	in trade	on 4-23-89)
2b 3	Freddie Childress Erik Wilhelm		Arkansas
4a	Kerry Owens	LB	Arkansas 89
4b	(acquired from Atlanta Rob Woods		on 4-23-89) Arizona111
5	Natu Tuatagaloa	NT	California
6 7	Craig Taylor Kendal Smith		West Virginia
8	Chris Chenault	LB	Kentucky 222
9 10a	Richard Stephens Cornell Holloway		Tulsa
	(acquired from Atlanta	in trade	on 4-23-89)
10b 11	Bob Jean Dana Wells		New Hampshire
12	Scott Jones		Washington
	90 NFL DRAFT		APRIL 22-23
RD.	PLAYER James Francis		COLLEGESEL. #
1	Harold Green		Baylor
3 4	Bernard Clark		Miami (Fla.)
5	Mike Brennan Lynn James		Notre Dame
6	Don Odegard	CB	Nevada-Las Vegas
7 8	Craig Ogletree Doug Wellsandt		Auburn
9	Mitchell Price		Tulane
10 11	Eric Crigler		Murray State
12	Andre Riley	WR	Washington 314
	1 NFL DRAFT	200	APRIL 21-22
RD .	PLAYER		COLLEGE SEL. #
2	(sent to San Francisco	in trade	on 4-21-91)45
2	Lamar Rogers(acquired from San Fro		Auburn 52 n trade on 4-21-91)
3	Bob Dahl	DE	Notre Dame72
4a 4b	Donald Hollas Rob Carpenter		Rice
TD.	(acquired from San Fro	ancisco i	n trade on 4-21-91)
5 6	Mike Arthur Richard Fain		Texas A&M
7	Fernandus Vinson		North Carolina State
8	Mike Dingle Shane Garrett		South Carolina
10	Jim Lavin	G/T	Georgia Tech
11	Chris Smith	TE	Brigham Young295
11 12		TE	
11 12	Chris Smith	TE CB	### Brigham Young
11 12 19 9 RD .	Chris Smith	TE CB POS.	Brigham Young
11 12 19 9 RD .	Chris Smith	TE CB POS. QB	### Price Pr
11 12 19 9 RD .	Chris Smith Antoine Bennett 2 NFL DRAFT PLAYER (sent to Washington in David Klingler (acquired from Washir Darryl Williams	TE CB POS. QB QB QB	Brigham Young
11 12 199 RD. 1	Chris Smith	TE CB POS. QB QB S S	Brigham Young
11 12 199 RD. 1 1a 1b 2 3	Chris Smith Antoine Bennett 2 NFL DRAFT PLAYER (sent to Washington in David Klingler (acquired from Washin Darryl Williams (acquired from Washin Carl Pickens (sent to Washington in	POS. I trade onQB Ington in ti S Ington in ti WR It trade on	Brigham Young 295 Florida A&M 322 APRIL 26-27 COLLEGE SEL # 4-26-92) 4 Houston *6 rade on 4-26-92) Miami (Fla.) *28 rade on 4-26-92) Tennessee 31 4-26-92) 58
11 12 199 RD. 1 1a 1b	Chris Smith	TECBPOSQBQBQBQBWRWRWR	Brigham Young 295 Florida A&M 322 APRIL 26-27 COLLEGE SEL. # 4-26-92) 4 Houston. *cade on 4-26-92) Miami (Fla.) *28 rade on 4-26-92) Tennessee 31 4-26-92) 55 Troy State 84 rade on 4-26-92)
11 12 199 RD. 1 1a 1b 2 3 3	Chris Smith	TECBQBQBSS	Brigham Young 295 Florida A&M 322
11 12 199 RD. 1 1a 1b 2 3 3	Chris Smith Antoine Bennett 22 NFL DRAFT PLAYER Sent to Washington in David Klingler (acquired from Washir Carl Pickens (sent to Washington in Leonard Wheeler (acquired from Washir Carl Pickens (sent to Washington in Leonard Wheeler (acquired from Washir	TECBQBQBQB	Brigham Young
11 12 199 RD. 1 1a 1b 2 3 3 4 5 6 7	Chris Smith	TECBQBQBQton in toSWR	Brigham Young 295 Florida A&M 322 APRIL 26-27 COLLEGE SEL. # 4-26-92 4 Houston *crade on 4-26-92 Miami (Fla.) *28 rade on 4-26-92 58 Troy State 84 rade on 4-26-92 Pittsburgh 88 North Carolina A&T 115 Middle Tennessee State 142 Lowa 172 L
11 12 199 RD. 1 1a 1b 2 3 3 3 4 5 6 7 8 9	Chris Smith Antoine Bennett 22 NFL DRAFT PLAYER Sent to Washington in David Klingler (acquired from Washir Carl Pickens (sent to Washington in Leonard Wheeler (acquired from Washir Carl Pickens (sent to Washington in Leonard Wheeler (acquired from Washir Ricardo McDonald Craig Thompson Chris Burns Lance Olberding Roosevelt Nix Ostell Miles	TECBPOStrade onQB	Brigham Young
11 12 19S RD. 1 1a 1b 2 3 3 3 4 5 6 6 7 8 9 10	Chris Smith Antoine Bennett 22 NFL DRAFT PLAYER Sent to Washington in David Klingler (acquired from Washir Carl Pickens (sent to Washington in Leonard Wheeler (acquired from Washir Carl Pickens (sent to Washington in Leonard Wheeler (acquired from Washir Ricardo McDonald Craig Thompson Chris Burns Lance Olberding Roosevelt Nix Sotell Milles Horace Smith	TETEQBQBQBWRWRWRTEDETECBTECBTE	Brigham Young
11 12 199 RD. 1 1a 1b 2 3 3 3 4 5 6 7 8 9	Chris Smith Antoine Bennett 22 NFL DRAFT PLAYER Sent to Washington in David Klingler (acquired from Washir Carl Pickens (sent to Washington in Leonard Wheeler (acquired from Washir Carl Pickens (sent to Washington in Leonard Wheeler (acquired from Washir Ricardo McDonald Craig Thompson Chris Burns Lance Olberding Roosevelt Nix Ostell Miles	TETETETETETETE	Brigham Young
11 12 199 RD. 1 1a 1b 2 3 3 3 4 5 5 6 6 7 8 9 10 11 12	Chris Smith Antoine Bennett 22 NFL DRAFT PLAYER Sent to Washington in David Klingler (acquired from Washin Darryl Williams (acquired from Washin Carl Pickens (sent to Washington in Leonard Wheeler (acquired from Washin Ricardo McDonald Craig Thompson Chris Burns Lance Olberding Roosevelt Nix Ostell Miles Horace Smith John Earle Eric Shaw	TECB	Brigham Young 295 Florida A&M 322
11 12 198 RD. 1 1a 1b 2 3 3 3 4 5 6 6 7 8 9 10 11 12 12 198 RD.	Chris Smith Antoine Bennett 22 NFL DRAFT PLAYER Sent to Washington in David Klingler (acquired from Washin Darryl Williams (acquired from Washin Carl Pickens (sent to Washington in Leonard Wheeler (acquired from Washin Ricardo McDonald Craig Thompson Chris Burns Lance Olberding Roosevelt Nix Ostell Miles Horace Smith John Earle Eric Shaw 3 NFL DRAFT PLAYER	TE CB POS. trade onQB ggton in tS ggton in tCB trade onQB ggton in t	Brigham Young
11 12 193 RD. 1 1a 1b 2 3 3 3 3 4 5 5 6 6 7 8 9 10 11 12 12 193	Chris Smith Antoine Bennett 22 NFL DRAFT PLAYER Sent to Washington in David Klingler (acquired from Washin Darryl Williams (acquired from Washin Carl Pickens (sent to Washington in Leonard Wheeler (acquired from Washin Ricardo McDonald Craig Thompson Chris Burns Lance Olberding Roosevelt Nix Ostell Miles Horace Smith John Earle Eric Shaw	TE CB CB CB CB CB CB CB CB CB CB CB CB CB	Brigham Young 295 Florida A&M 322
11 12 19 RD. 1 1a 1b 2 3 3 3 4 5 6 6 7 7 8 9 9 10 11 12 19 RD. 1	Chris Smith Antoine Bennett 22 NFL DRAFT PLAYER Sent to Washington in David Klingler (acquired from Washin Daryl Williams (acquired from Washin Carl Pickens (acquired from Washin Leonard Wheeler (acquired from Washin Ricardo McDonald Craig Thompson Chris Burns Lance Olberding Roosevelt Nix Ostell Miles Horace Smith John Earle Eric Shaw 33 NFL DRAFT PLAYER John Copeland Tony McGee Steve Tovar	TE CB CB CB CB CB CB CB CB CB CB CB CB CB	Brigham Young
11 12 198 RD. 1 1a 1b 2 3 3 3 4 5 5 6 6 7 8 9 10 11 12 12 198 RD. 1 1 2 1 2 1 9 5 RD. 1 2 2 1 9 5 RD.	Chris Smith Antoine Bennett 22 NFL DRAFT PLAYER Sent to Washington in David Klingler (acquired from Washin Daryl Williams (acquired from Washin Carl Pickens (sent to Washington in Leonard Wheeler (acquired from Washin Ricardo McDonald Craig Thompson Chris Burns Lance Olberding Roosevelt Nix Ostell Miles Horace Smith John Earle Eric Shaw 23 NFL DRAFT PLAYER John Copeland Tony McGee Steve Tovar (acquired from N.Y. Je Ty Parten	TE CB CB CB CB CB CB CB CB CB CB CB CB CB	Brigham Young 295 Florida A&M 322
11 12 193 RD. 1 1a 1b 2 3 3 3 4 5 6 6 7 7 8 9 10 11 12 193 RD. 1 12 2 3a 3b 4	Chris Smith Antoine Bennett 22 NFL DRAFT PLAYER Sent to Washington in David Klingler (acquired from Washin Daryl Williams (acquired from Washin Leonard Wheeler (acquired from Washin Leonard Wheeler (acquired from Washin Leonard Wheoler (acquired from Washin Ricardo McDonald Craig Thompson Chris Burns Lance Olberding Roosevelt Nix Ostell Miles Horace Smith John Earle Eric Shaw 33 NFL DRAFT PLAYER John Copeland Tony McGee Steve Tovar (acquired from N.Y. Je Ty Parten Marcello Simmons	TE CB CB CB CB CB CB CB CB CB CB CB CB CB	Brigham Young 295 Florida A&M 322
11 12 193 RD. 1 1a 1b 2 3 3 3 4 4 5 5 6 6 7 7 8 9 10 11 12 12 3a 3b	Chris Smith Antoine Bennett 22 NFL DRAFT PLAYER (sent to Washington in David Klingler (acquired from Washin Darryl Williams (acquired from Washin Carl Pickens (sent to Washington in Leonard Wheeler (acquired from Washin Leonard Wheeler (acquired from Washin Ricardo McDonald Craig Thompson Chris Burns Lance Olberding Roosevelt Nix Ostell Miles Horace Smith John Earle Eric Shaw 23 NFL DRAFT PLAYER John Copeland Tony McGee Steve Tovar (acquired from N.Y. Je Ty Parten Marcello Simmons Forey Duckett Tom Scott Tom Scott	TE CB CB CB CB CB CB CB CB CB CB CB CB CB	Brigham Young 295 Florida A&M 322
11 12 193 RD. 1 1a 1b 2 3 3 3 3 4 4 5 5 6 6 7 RD. 1 1 2 3 a 3 a 3 b 4 5 6 6 7	Chris Smith Antoine Bennett 22 NFL DRAFT PLAYER Sent to Washington in David Klingler (acquired from Washin Daryl Williams (acquired from Washin Leonard Wheeler (acquired from Washin Ricardo McDonald Craig Thompson Chris Burns Lance Olberding Roosevelt Nix Ostell Miles Horace Smith John Earle Eric Shaw 33 NFL DRAFT PLAYER John Copeland Tony McGee Steve Tovar (acquired from N.Y. Je Ty Parten Marcello Simmons Forey Duckett Tom Scott Lance Gunn	TE CB CB CB CB CB CB CB CB CB CB CB CB CB	Brigham Young 295 Florida A&M 322
11 12 19 RD. 1 1 a 1 b 2 3 3 3 4 5 6 6 7 8 9 10 11 12 2 2 3 3 a 3 b 4 5 6 6 7 8 8 9 10 10 11 12 2 19 10 10 10 10 10 10 10 10 10 10 10 10 10	Chris Smith Antoine Bennett 22 NFL DRAFT PLAYER (sent to Washington in David Klingler (acquired from Washin Darryl Williams (acquired from Washin Carl Pickens (sent to Washington in Leonard Wheeler (acquired from Washin Leonard Wheeler (acquired from Washin Ricardo McDonald Craig Thompson Chris Burns Lance Olberding Roosevelt Nix Ostell Miles Horace Smith John Earle Eric Shaw 23 NFL DRAFT PLAYER John Copeland Tony McGee Steve Tovar (acquired from N.Y. Je Ty Parten Marcello Simmons Forey Duckett Tom Scott Tom Scott	TE CB CB CB CB CB CB CB CB CB CB CB CB CB	Brigham Young 295 Florida A&M 322
11 12 19 RD. 1 1 a 1 b 2 3 3 3 4 5 6 6 7 8 9 10 11 12 2 2 3 3 a 3 b 4 5 6 6 7 8 8 9 10 10 11 12 2 19 10 10 10 10 10 10 10 10 10 10 10 10 10	Chris Smith Antoine Bennett 22 NFL DRAFT PLAYER Sent to Washington in David Klingler (acquired from Washin Daryl Williams (acquired from Washin Leonard Wheeler (acquired from Washin Ricardo McDonald Craig Thompson Chris Burns Lance Olberding Roosevelt Nix Ostell Miles Horace Smith John Earle Eric Shaw 33 NFL DRAFT PLAYER John Copeland Tony McGee Steve Tovar (acquired from N.Y. Je Ty Parten Marcello Simmons Forey Duckett Tom Scott Lance Gunn Doug Pelfrey	TE CB CB CB CB CB CB CB CB CB CB CB CB CB	Brigham Young 295 Florida A&M 322
11 12 19 RD. 1 1 1 1 1 2 3 3 3 3 4 4 5 5 6 6 7 7 8 RD. 1 1 2 2 3 a 3 b 4 4 5 6 6 7 7 8 RD. 1 1 2 1 9 1 1 2 1 9 1 1 2 1 9 1 1 2 1 9 1 1 2 1 9 1 1 1 2 1 9 1 1 1 2 1 9 1 1 1 1	Chris Smith Antoine Bennett 22 NFL DRAFT PLAYER (sent to Washington in David Klingler (acquired from Washin Carl Pickens (sent to Washington in Leonard Wheeler (acquired from Washin Leonard Wheeler (acquired from Washin Ricardo McDonald Craig Thompson Chris Burns Lance Olberding Roosevelt Nix Ostell Miles Horace Smith John Earle Eric Shaw 23 NFL DRAFT PLAYER John Copeland Tony McGee Steve Tovar (acquired from N.Y. Je Ty Parten Marcello Simmons Forey Duckett Tom Scott Lance Gunn Doug Pelfrey 24 NFL DRAFT PLAYER Dan Wilkinson	TE CB CB CB CB CB CB CB CB CB CB CB CB CB	Brigham Young 295 Florida A&M 322 325 322
11 12 19 RD. 1 1a 1b 2 3 3 3 4 4 5 6 6 7 8 8 9 10 11 12 2 3 3 a 3b 4 5 6 6 7 8 8 9 RD.	Chris Smith Antoine Bennett	TE CB CB CB CB CB CB CB CB CB CB CB CB CB	Brigham Young 295 Florida A&M 322 APRIL 26-27 COLLEGE SEL.# 4-26-92)
11 12 19 RD. 1 1 1 1 2 3 3 3 3 4 4 5 5 6 6 7 7 8 RD. 1 2 3 3 a 3 b 4 4 5 6 6 7 7 8 RD. 1 2 2 3 a 3 b 3 b 4 5 6 6 7 8 RD. 1 2 2 3 3 a 3 b 4 5 6 7 8 RD. 1 2 2 3 3 a 3 b 4 5 6 7 8 RD. 1 2 2 3 3 a 3 b 4 5 6 7 8 RD. 1 2 2 3 3 a 3 b 3 b 4 5 6 7 8 RD. 1 2 2 3 3 a 3 b 3 b 4 6 7 8 RD. 1 2 2 3 3 a 3 b 3 b 4 6 7 8 RD. 1 2 2 3 3 a 3 b 3 b 4 6 7 8 RD. 1 2 2 3 3 a 3 b 3 b 4 6 7 8 RD. 1 2 2 3 3 a 3 b 3 b 4 6 7 8 RD. 1 2 2 3 3 a 3 b 3 b 4 6 7 8 RD. 1 2 2 3 3 a 3 b 4 6 7 8 RD. 1 2 2 2 3 3 a 3 b 4 6 7 8 RD. 1 2 2 2 3 3 a 3 B 4 6 7 8 RD. 1 2 2 2 3 3 a 3 B 4 6 7 8 RD. 1 2 2 2 3 3 a 3 B 4 6 7 8 RD. 1 2 2 2 3 2 3 A 5 RD. 1 2 2 2 2 3 A 5 RD. 1 2 2 2 2 3 A 5 RD. 1 2 2 2 2 2 2 2 2 2 2 2 2 2 2 2 2 2 2	Chris Smith Antoine Bennett 22 NFL DRAFT PLAYER (sent to Washington in David Klingler (acquired from Washin Darryl Williams (acquired from Washin Carl Pickens (sent to Washington in Leonard Wheeler (acquired from Washin Ricardo McDonald Craig Thompson Chris Burns Lance Olberding Roosevelt Nix Ostell Miles Horace Smith John Earle Eric Shaw 23 NFL DRAFT PLAYER John Copeland Tony McGee Steve Tovar (acquired from N.Y. Je Ty Parten Marcello Simmons Forey Duckett Tom Scott Lance Gunn Doug Pelfrey 24 NFL DRAFT PLAYER Dan Wilkinson Darnay Scott Jeff Cothran Steve Shine	TE CB CB CB CB CB CB CB CB CB CB CB CB CB	Brigham Young 295 Florida A&M 322
11 12 19 RD. 1 1 a 1 b 2 3 3 3 4 4 5 6 6 7 8 8 9 10 11 12 2 3 3 a 3 b 4 4 5 5 6 6 7 8 RD. 1 1 2 2 3 a 3 a 1 2 3 a 3 a 1 2 3 a 3 a 1 2 3 a 3 a 1 2 3 a 3 a 1 2 3 a 3 a 1 2 3 a 3 a 1 2	Chris Smith Antoine Bennett 22 NFL DRAFT PLAYER	TE CB CB CB CB CB CB CB CB CB CB CB CB CB	Brigham Young 295 Florida A&M 322
11 12 19 RD. 1 1 1 1 1 2 3 3 3 3 4 4 5 5 6 6 7 7 8 8 9 10 11 12 2 3 3 a 3 b 4 4 5 5 6 7 7 8 RD. 1 2 2 3 a 3 b 4 4 5 5 6 6 7 8 8 19 2 3 a 5 6 7 8 RD.	Chris Smith Antoine Bennett 22 NFL DRAFT PLAYER (sent to Washington in David Klingler (acquired from Washin Carl Pickens (sent to Washington in Leonard Wheeler (acquired from Washin Leonard Wheeler (acquired from Washin Ricardo McDonald Craig Thompson Chris Burns Lance Olberding Roosevelt Nix Ostell Miles Horace Smith John Earle Eric Shaw 23 NFL DRAFT PLAYER John Copeland Tony McGee Steve Tovar (acquired from N.Y. Je Ty Parten Marcello Simmons Forey Duckett Tom Scott Lance Gunn Doug Pelfrey 24 NFL DRAFT PLAYER Dan Wilkinson Darnay Scott Jeff Cothran Steve Shine Corey Sawyer Trent Pollard Kimo von Oelhoffen Kimo von Oelhoffen Kimo von Oelhoffen	TE CB CB CB CB CB CB CB CB CB CB CB CB CB	Brigham Young 295 Florida A&M 322
11 12 19 RD. 1 1 a 1 b 2 3 3 3 4 4 5 5 6 6 7 8 8 9 10 11 12 2 3 3 a 3 b 4 4 5 5 6 7 8 8 PD. 1 1 2 2 3 a 3 b 4 5 5 6 7 8 8 PD. 1 1 2 2 3 a 3 b 4 5 5 6 7 8 8 PD. 1 1 2 2 3 a 3 b 4 5 5 6 7 8 8 PD. 1 1 2 2 3 a 3 b 4 5 5 6 7 8 PD. 1 1 2 2 3 a 3 b 4 5 5 6 7 8 PD. 1 1 2 2 3 a 3 b 4 5 5 6 7 8 PD. 1 1 2 2 3 a 3 b 4 5 5 6 7 8 PD. 1 1 2 2 3 a 3 b 4 5 5 PD. 1 1 2 2 3 a 3 b 4 5 5 PD. 1 1 2 2 3 a 3 b 4 5 PD. 1 1 2 2 2 3 a 3 b 4 5 PD. 1 1 2 2 2 3 a 3 b 4 5 PD. 1 1 2 2 2 3 a 3 b 4 5 PD. 1 1 2 2 2 3 a 3 b 4 5 PD. 1 1 2 2 2 3 a 3 b 4 5 PD. 1 1 2 2 2 3 a 3 b 4 5 PD. 1 1 2 2 2 3 a 3 b 4 5 PD. 1 1 2 2 2 3 a 3 b 4 5 PD. 1 1 2 2 2 3 a 3 b 4 5 PD. 1 1 2 2 2 3 a 3 b 4 5 PD. 1 1 2 2 2 3 a 3 b 4 5 PD. 1 1 2 2 2 3 a 3 b 4 5 PD. 1 1 2 2 2 3 a 3 b 4 5 PD. 1 1 2 2 2 3 a 3 b 4 5 PD. 1 1 2 2 2 3 a 3 b 4 5 PD. 1 1 2 2 2 3 a 3 b 4 5 PD. 1 1 2 2 2 3 a 3 b 4 5 PD. 1 1 2 2 2 3 a 3 a 3 b 4 5 PD. 1 1 2 2 2 3 a 3 a 3 b 4 5 PD. 1 1 2 2 2 3 a 3 a 3 a 3 a 3 a 3 a 3 a 3 a 3	Chris Smith Antoine Bennett 22 NFL DRAFT PLAYER	TE CB CB CB CB CB CB CB CB CB CB CB CB CB	Brigham Young 295
11 12 19 RD. 1 1 1 1 1 2 3 3 3 3 4 5 5 6 6 7 7 8 8 9 10 11 12 2 3 2 3 2 3 2 4 5 6 6 7 7 8 7 8 7 8 9 10 1 1 2 2 3 2 3 2 3 2 5 6 6 7 7 8 8 9 10 1 2 2 3 2 3 2 3 2 5 6 2 7 8 8 9 10 1 2 2 3 2 3 2 3 2 5 6 2 7 8 8 9 10 1 2 2 3 2 3 2 5 6 2 6 6 5 7 8 8 9 10 1 2 2 3 2 3 2 5 6 2 6 6 5 7 7 8 8 9 10 1 2 2 3 2 3 2 5 6 2 6 6 5 7 7 8 8 9 10 1 2 2 3 2 3 2 5 6 2 6 6 5 7 7 8 8 9 10 1 2 2 3 2 3 2 5 6 2 6 6 6 5 7 7 8 8 9 10 1 2 2 3 2 3 2 5 6 2 6 6 6 6 7 7 8 8 9 10 1 2 2 3 2 3 2 5 6 2 6 6 6 6 6 6 6 6 6 6 6 6 6 6 6 6	Chris Smith Antoine Bennett 22 NFL DRAFT PLAYER (sent to Washington in David Klingler (acquired from Washin Darryl Williams (acquired from Washin Carl Pickens (sent to Washington in Leonard Wheeler (acquired from Washin Leonard Wheeler (acquired from Washin Ricardo McDonald Craig Thompson Chris Burns Lance Olberding Roosevelt Nix Ostell Miles Horace Smith John Earle Eric Shaw 23 NFL DRAFT PLAYER John Copeland Tony McGee Steve Tovar (acquired from N.Y. Je Ty Parten Marcello Simmons Forey Duckett Tom Scott Lance Gunn Doug Pelfrey 24 NFL DRAFT PLAYER Dan Wilkinson Darnay Scott Jeff Cothran Steve Shine Corey Sawyer Trent Pollard Kimo von Oelhoffen Jerry Reynolds (acquired from L.A. Re Ramondo Stallings	TE CB CB CB CB CB CB CB CB CB CB CB CB CB	Brigham Young 295 Florida A&M 322

RD.	95 NFL DRAFT		APR	IL 22-23
1	Ki-Jana Carter (acquired from Caroli			1
1			9 011 4-22-93) 22-95)	5
2	(sent to Carolina in tr	ade on 4-	22-95)	36
3	Melvin Tuten		Syracuse	
4 5	Sam Shade David Dunn		Alabama Fresno State	
6	Ryan Grigson		Purdue	
7	John Walsh	QB	Brigham Young	213
19	96 NFL DRAFT		APR	IL 20-21
RD.	PLAYER	POS.	COLLEGE	
1	Willie Anderson		Auburn	
2	Marco Battaglia		Rutgers	
3	Ken Blackman Jevon Langford		Illinois Oklahoma State	
5	Greg Myers		Colorado State	
6	Tom Tumulty	LB	Pittsburgh	178
7	Rod Jones	G/T	Kansas	219
19	97 NFL DRAFT			IL 19-20
RD.	PLAYER		COLLEGE	
1	Reinard Wilson		Florida State	
2	Corey Dillon		Washington	
4	Rod Payne Tremain Mack		Michigan Miami (Fla.)	
5	Andre Purvis		North Carolina	
6	Canute Curtis		West Virginia	176
7	William Carr		Michigan	
	98 NFL DRAFT			IL 18-19
RD.	PLAYER		COLLEGE	
1a	Takeo Spikes		Auburn	
1b	Brian Simmons (acquired from Wash		North Carolina	17
2	Artrell Hawkins		Cincinnati	43
3a	Steve Foley		Northeast Louisiana	
3b	Mike Goff		lowa	78
	(acquired from Wash			105
4 5	Glen Steele		Michigan 1 3-26-98)	
6	Jason Tucker		Texas Christian	
7a	Marcus Parker	FB	Virginia Tech	
7b	Damian Vaughn		Miami (Ohio)	
		ved one c	ompensatory pick (No. 2	-
	99 NFL DRAFT			
				IL 17-18
RD.	PLAYER		COLLEGE	SEL.#
RD. 1	PLAYER	QB	Oregon	SEL. #
RD. 1 2	PLAYER Akili Smith Charles Fisher	QB CB	OregonWest Virginia	SEL. # 3 33
RD.	PLAYER Akili Smith Charles Fisher Cory Hall	QB CB S	Oregon	SEL. # 33 65 98
RD. 1 2 3 4 5	PLAYER	QB S WR FB	Oregon	SEL. #
RD. 1 2 3 4 5 6	PLAYER	QB S WR FB	Oregon	SEL. # 3
RD. 1 2 3 4 5 6 7a	PLAYER	QB S WR FB FB	COLLEGE. Oregon. West Virginia Fresno State Kentucky. Miami (Fla.) Oklahoma Washington.	SEL. # 3 33 65 98 135 173 209
RD. 1 2 3 4 5 6 7a 7b	PLAYER	QBQBSWRFBNTQB	COLLEGE	SEL. # 3 33 65 98 135 173 209 *245
RD. 1 2 3 4 5 6 7a 7b 7c	PLAYER	QBQBQBQBQBQBQB	COLLEGE. Oregon. West Virginia Fresno State Kentucky. Miami (Fla.) Oklahoma Washington.	SEL. #
RD. 1 2 3 4 5 6 7a 7b 7c	PLAYER	QBQBQBQBQBQBQB	COLLEGE	SEL. #
RD. 1 2 3 4 5 6 7a 7b 7c *NO 249)	PLAYER	QB S WR FB G QB QB	COLLEGE	
RD. 1 2 3 4 5 6 7a 7b 7c *NO 249)	PLAYER	QB QB QB QB QB QB QB QB QB QB QB QB QB Q	COLLEGE	
RD. 1 2 3 4 5 6 7a 7b 7c *NO 249) 20 RD.	PLAYER	QB S S S S S S S S S S S S S S S S S S S	COLLEGE	SEL.# 3 33 33 65 98 135 173 209 *245 *249 245 and IL 15-16 SEL.#
RD. 1 2 3 4 5 6 7a 7b 7c *NO 249) 200 RD. 1 2	PLAYER	QB CB CB CB CB CB CB CB CB CB CB CB CB CB	COLLEGE	SEL.#
RD. 1 2 3 4 5 6 7a 7b 7c *NO 249) 20 RD. 1 2 3	PLAYER	QB CB CB CB CB CB CB CB CB CB CB CB CB CB	COLLEGE	SEL.#3336598173209*245249245 and IL 15-16SEL.#44466
RD. 1 2 3 4 5 6 7a 7b 7c *NO 249) 200 RD. 1 2	PLAYER	QB CB CB CB CB CB CB CB CB CB CB CB CB CB	COLLEGE	SEL.#
RD. 1 2 3 4 5 6 7a 7b 7c *NO 249) 20 RD. 1 2 3 4 5 6	PLAYER	QB CB CB CB CB CB CB CB CB CB CB CB CB CB	COLLEGE	SEL.#3333698135209*245249245 and IL 15-16SEL.#446697133169
RD. 1 2 3 4 5 6 7a 7b 7c *NO 249) 200 RD. 1 2 3 4 5	PLAYER	QB CB CB CB CB CB CB CB CB CB CB CB CB CB	COLLEGE	SEL.#3333598173209*245249245 and IL 15-16SEL.#4446697133133169 ate210
RD. 1 2 3 4 5 6 7a 7b 7c 249) 20 RD. 1 2 3 4 5 6 7	PLAYER	QBSSSSS	COLLEGE	SEL.#3333698135209*245249245 and IL 15-16SEL.#446697133169
RD. 1 2 3 4 5 6 7a 7b 7c *NO 249) 200 RD. 1 2 3 4 5 6 7	PLAYER	QB CB CB WR FB G QB DE wed two co POS. WR HB CB CBTE-LS	COLLEGE	SEL.#3333698135209*245249245 and IL 15-16SEL.#4444669731133169 ate210
RD. 1 2 3 4 5 6 6 7a 7b 7c 249) 20 RD. 1 2 3 4 4 5 6 6 7	PLAYER	QB S S S S S S S S S S S S S S S S S S S	COLLEGE	SEL.#
RD. 1 2 3 4 5 6 7a 7b 7c 249) 20 RD. 1 2 3 4 4 5 6 6 7 7 20 RD. 1 2 3 1 2 1 2 1 2 1 2 1 2 1 2 1 2 1 2 1	PLAYER	QB	COLLEGE	SEL.#
RD. 1 2 3 4 5 6 7a 7c *NO 249) 20 RD. 1 2 3 4 4 5 6 6 7 C 7c 3 4 5 6 6 7 C 7c 3 3 4 5 6 6 7 C 7c 7c 7c 7c 7c 7c 7c 7c 7c 7c 7c 7c 7c	PLAYER	QB CB CB WR FB QB QB DE wed two co POS. WR HB CB KTE-LS	COLLEGE	SEL.#333333598173209245249245 and IL 15-16SEL.#444466697133169 ate210 IL 21-22SEL.#4466
RD. 1 2 3 4 5 6 7a 7b 7c 249) 20 RD. 1 2 3 4 4 5 6 6 7 7 20 RD. 1 2 3 1 2 1 2 1 2 1 2 1 2 1 2 1 2 1 2 1	PLAYER	QB S S S S S S S S S S S S S S S S S S S	COLLEGE	
RD. 1 2 3 4 4 5 6 6 7a 7b 7c 249) 20 RD. 1 2 3 4 4 5 6 6 7 2 20 RD. 1 2 3 4 5 6 6 7 6 6 7 6 6 7 6 7 6 7 6 7 6 7 6 7	PLAYER	QB CB CB WR FB QB QB DE wed two co POS. WR HB CK TE-LSPOS. LB HB HB HB LB	COLLEGE	SEL.#333333598173209*245249245 and IL 15-16SEL.#446697133169 ate210 IL 21-22SEL.#4466100135135
RD. 1 2 3 4 4 5 6 6 7a 7b 7c *NO 249) 20 RD. 1 2 3 4 4 5 6 6 7 20 RD. 1 2 3 4 5 6 6 7	PLAYER	QB CB CB WR FB QB QB DE wed two co POS. WR HB CK TE-LSPOS. LB HB HB HB LB	COLLEGE	SEL.#333333598173209*245249245 and IL 15-16SEL.#446697133169 ate210 IL 21-22SEL.#4466100135135
RD. 1 2 3 4 4 5 6 7a 7b 7c 249) 20 RD. 1 2 3 4 4 5 6 6 7 RD. 1 2 3 4 5 6 6 7	PLAYER	QB CB SWR FB QB QB QB Wed two co	COLLEGE	SEL.#333333598173209*245249245 and IL 15-16SEL.#446697133169 ate210 IL 21-22SEL.#4466100135135
RD. 1 2 3 4 4 5 6 7a 7b 7c 249) 20 RD. 1 2 3 4 4 5 6 6 7 RD. 1 2 3 4 5 6 6 7	PLAYER Akili Smith Charles Fisher Cory Hall Craig Yeast Nick Luchey Kelly Gregg Tony Coats Scott Covington Donald Broomfield TE: The Bengals recei ON IFL DRAFT PLAYER Peter Warrick Mark Roman Ron Dugans Curtis Keaton Robert Bean Neil Rackers Brad St. Louis O1 NFL DRAFT PLAYER Justin Smith Chad Johnson Sean Brewer Rudi Johnson Victor Leyva Riall Johnson T.J. Houshmandzade	QB CB SWR FB QB QB QB Wed two co	COLLEGE	
RD. 1 2 3 4 5 6 7 7 7 7 7 7 7 7 7 7 7 7 7 7 7 7 7 7	PLAYER	QBS WRFB QB DE WR CB WR WR WR	COLLEGE	
RD. 1 2 3 4 5 6 7 7 7 7 2 0 RD. 1 2 2 3 4 4 5 6 6 7 2 2 0 RD. 1 2 2 3 4 4 5 6 6 7 2 0 RD.	PLAYER	QB CB CB WR FB QB QB QB QB WR FB WR TE WR CB WR HB CB WR HB LB HB HB HB TE HB HB TE HB HB TE HB	COLLEGE	SEL.#
RD. 1 2 3 4 5 6 6 7 a 7 c 249) 20 RD. 1 2 3 4 4 5 5 6 7 7 20 RD. 1 2 3 4 4 5 6 7 7 20 RD. 1 2 1 2 1 2 1 2 1 2 1 2 1 2 1 2 1 2 1	PLAYER	QB S S S S S S S S S S S S S S S S S S S	COLLEGE	SEL.#
RD. 1 2 3 4 4 5 6 6 7 7 20 RD. 1 2 2 3 4 4 5 6 6 7 7 20 RD. 1 2 3 3 4 4 5 6 6 7 7 20 RD.	PLAYER	QB CB S S S S S S S S S S S S S S S S S S	COLLEGE	SEL.#
RD. 1 2 3 4 5 6 7 7 7 7 2 0 RD. 1 2 2 3 4 4 5 6 6 7 2 2 0 RD. 1 2 2 3 4 4 5 6 6 7 2 0 RD.	PLAYER	QB CB SS SWR FB OF OF OF OF OF OF OF OF OF OF OF OF OF	COLLEGE	SEL.#
RD. 1 2 3 4 5 6 7 7 c 249) 20 RD. 1 2 2 3 4 5 5 6 7 7 c 2 2 3 4 5 5 6 7 7 c 2 2 3 4 5 5 6 7 7 c 2 2 3 3 4 5 5 6 7 7 2 2 3 3 4 5 5 6 7 7 2 2 3 3 4 5 5 6 7 7 2 2 3 3 3 3 3 3	PLAYER	QB CB SS WR FB QB QB QB QB WR FB WR FB CB WR CB CB WR CB CB WR CB CB CB WR CB CB CB CB CB CB CB CB CB CB CB CB CB	COLLEGE	SEL.# 333334398135209245245245346697133169169210212121366666601356013560168601001352042102120-212120-2120-2120-2120-21
RD. 1 2 3 4 4 5 6 6 7a 7b 7c 2499 20 RD. 1 2 3 3 4 4 5 6 6 7 7 20 RD. 1 2 3 3 4 5 6 6 7 20 RD. 1 2 3 3 4 5 6 6 7 20 RD. 1 2 3 3 4 5 6 6 7 20 RD. 1 2 3 3 4 5 6 6 7 7 20 RD. 1 2 3 8 8 8 8 8 8 8 8 8 8 8 8 8 8 8 8 8 8	PLAYER	QB CB CB SH	COLLEGE	
RD. 1 2 3 4 4 5 6 7a 7b 7c 249) 20 RD. 1 2 2 3 4 4 5 6 6 7 20 RD. 1 2 2 3 4 4 5 6 6 7 20 RD. 1 2 3 3 4 5 6 6 7	PLAYER	QB CB CB SH	COLLEGE	
RD. 1 2 3 4 4 5 6 6 7a 7b 7c 249) 20 RD. 1 2 2 3 4 4 5 5 6 6 7 20 RD. 1 2 2 3 4 4 5 5 6 6 7	PLAYER	QB CB CB SH	COLLEGE	
RD. 1 2 3 4 4 5 6 6 7a 7bc 7cc 249) 20 RD. 1 2 2 3 4 5 5 6 7 20 RD. 1 2 2 3 4 5 5 6 7 20 RD. 1 2 3 3 4 5 5 6 7	PLAYER	QB CB CB SH	COLLEGE	
RD. 1 2 3 4 5 6 7 7 20 RD. 1 2 3 4 4 5 6 7 20 RD. 1 2 3 4 4 5 6 7 20 RD. 1 2 3 4 5 6 7 RD. 1 2 3 3 4 5 6 7 RD. 1 2 3 3 4 5 6 7 RD. 1 2 3 3 4 5 6 7 RD. 1 2 3 3 4 5 6 6 7 RD. 1 2 3 3 4 5 6 6 7 RD. 1 2 3 3 4 5 6 6 7 RD. 1 2 3 3 4 5 6 6 RD. 1 2 3 3 4 5 6 6 RD. 1 2 3 3 4 5 6 6 RD. 1 2 3 3 4 5 6 6 RD. 1 2 3 3 4 5 6 6 RD. 1 2 3 3 4 5 6 6 RD. 1 2 3 3 4 5 6 6 RD. 1 2 3 3 4 5 6 6 RD. 1 2 3 3 4 5 6 RD. 1 2 3 7 8 RD. 1 2 3 7 8 RD. 1 2 3 7 8 RD. 1 2 3 7 8 RD. 1 2 3 7 8 RD. 1 2 3 7 8 RD. 1 2 7 8	PLAYER	QB CB CB SH	COLLEGE	
RD. 1 2 3 4 5 6 7 7 20 RD. 1 2 3 4 4 5 6 7 20 RD. 1 2 3 4 4 5 6 7 20 RD. 1 2 3 4 5 6 7 RD. 1 2 3 3 4 5 6 7 RD. 1 2 3 3 4 5 6 7 RD. 1 2 3 3 4 5 6 7 RD. 1 2 3 3 4 5 6 6 7 RD. 1 2 3 3 4 5 6 6 7 RD. 1 2 3 3 4 5 6 6 7 RD. 1 2 3 3 4 5 6 6 RD. 1 2 3 3 4 5 6 6 RD. 1 2 3 3 4 5 6 6 RD. 1 2 3 3 4 5 6 6 RD. 1 2 3 3 4 5 6 6 RD. 1 2 3 3 4 5 6 6 RD. 1 2 3 3 4 5 6 6 RD. 1 2 3 3 4 5 6 6 RD. 1 2 3 3 4 5 6 RD. 1 2 3 7 8 RD. 1 2 3 7 8 RD. 1 2 3 7 8 RD. 1 2 3 7 8 RD. 1 2 3 7 8 RD. 1 2 3 7 8 RD. 1 2 7 8	PLAYER	QB CB CB SH	COLLEGE	

	ayer history — dra	,	,
20 RD.	D3 NFL DRAFT PLAYER	POS.	COLLEGESEL.
1	Carson Palmer		Southern California
2	Eric Steinbach Kelley Washington		lowa
4a	Dennis Weathersby	CB	Oregon State9
4b	Jeremi Johnson		Western Kentucky11
5	(acquired from New Orle Khalid Abdullah		Mars Hill13
6	Langston Moore		South Carolina17
7a	Scott Kooistra	OT	North Carolina State21
7b	Elton Patterson		Central Florida*25 ompensatory pick (No. 259).
	-	i one c	
	04 NFL DRAFT	DOC	APRIL 24-25
ΚD.			COLLEGESEL.: 20)1
1			on 4-9-04,2
	then sent to St. Louis in	trade o	n 4-24-04)
1	Chris Perry	HB	Michigan2
2a	(acquired from St. Louis Keiwan Ratliff		e on 4-24-04) Florida4
2b	Madieu Williams		Maryland5
	(acquired from New Eng	gland in	trade on 4-19-04)
3a 3b	Caleb Miller		Arkansas8
30 4a	Landon Johnson Matthias Askew		Purdue*9 Michigan State11
4b	Robert Geathers	DE	Georgia11
	(acquired from Denver i		on 4-9-04)
4c	Stacy Andrews		Mississippi
5	Maurice Mann		Nevada14
6	Greg Brooks		Southern Mississippi18
7 *N∩	Casey Bramlet		Wyoming21 ompensatory pick (No. 96).
	05 NFL DRAFT	I ONC C	APRIL 23-2
RD.	PLAYER	POS.	COLLEGESEL.
1	David Pollack		Georgia1
2	Odell Thurman Chris Henry		Georgia4 West Virginia8
4	Eric Ghiaciuc		Central Michigan11
5	Adam Kieft	OT	Central Michigan15
6 7	Tab Perry		UCLA19
	Jonathan Fanene	DE	Utah23
00	06 NFL DRAFT	DO0	APRIL 29-3
			COLLEGESEL.
RD.			
	Johnathan Joseph Andrew Whitworth	СВ	South Carolina
RD. 1 2 3	Johnathan Joseph Andrew Whitworth Frostee Rucker	CB OL DE	South Carolina
RD. 1 2 3 4	Johnathan Joseph Andrew Whitworth Frostee Rucker Domata Peko	CB OL DE DT	South Carolina
RD. 1 2 3 4 5	Johnathan Joseph Andrew Whitworth Frostee Rucker Domata Peko A.J. Nicholson	CB OL DE DT	South Carolina 2 Louisiana State 5 Southern California 9 Michigan State 12 Florida State 15
RD. 1 2 3 4	Johnathan Joseph Andrew Whitworth Frostee Rucker Domata Peko	CB OL DE DT LB	South Carolina
RD. 1 2 3 4 5 6	Johnathan Joseph Andrew Whitworth Frostee Rucker Domata Peko A.J. Nicholson Reggie McNeal	CB OL DE DT LB WR	South Carolina 2 Louisiana State 5 Southern California 9 Michigan State 12 Florida State 15 Texas A&M 19
RD. 1 2 3 4 5 6 7a 7b 3-s	Johnathan Joseph	CB DL DT LB WR S WR	South Carolina 2 Louisiana State 5 Southern California 9 Michigan State 12 Florida State 15 Texas A&M 19 Penn State *20 Louisiana State 23 Virginia **2
RD. 1 2 3 4 5 6 7a 7b 3-s *NO	Johnathan Joseph Andrew Whitworth Frostee Rucker Domata Peko A.J. Nicholson Reggie McNeal Ethan Kilmer Bennie Brazell Ahmad Brooks TE: The Bengals received	CB DE DT LB WR S WR	South Carolina 2 Louisiana State 5 Southern California 9 Michigan State 12 Florida State 15 Texas A&M 18 Penn State 20 Louisiana State 23 Virginia * 0. 209 overall pick from Houston as
RD. 1 2 3 4 5 6 7a 7b 3-s *NO comp	Johnathan Joseph	CBDELBWRSWRLB d the No signing ise righ	South Carolina
RD. 1 2 3 4 5 6 7a 7b 3-s *NO comp Walt shee	Johnathan Joseph Andrew Whitworth Frostee Rucker Domata Peko A.J. Nicholson Reggie McNeal Ethan Kilmer Bennie Brazell Ahmad Brooks TE: The Bengals received TE: The Bengals received re (Bengals did not exercit signed on 3-18-06). The	CBDELBWRLB d the No signing ise right be Benga	South Carolina Louisiana State Southern California Michigan State 1 Florida State 1 Texas A&M 1 Penn State 2 Urignia 2 209 overall pick from Houston as restricted free agent WR Kevin als selected LB Ahmad Brooks in the
RD. 1 2 3 4 5 6 7a 7b 3-s *NO comp Walt sheet	Johnathan Joseph Andrew Whitworth Frostee Rucker Domata Peko A.J. Nicholson Reggie McNeal Ethan Kilmer Bennie Brazell Ahmad Brooks TE: The Bengals received TE: The Bengals received re (Bengals did not exercit signed on 3-18-06). The	CB DL DT LB WR WR LB d the No signing ise right e Benga	South Carolina

200	7 NFL DRAFT		APRIL	28-29
RD.	PLAYERP	OS.	COLLEGE	SEL.#
1	Leon Hall	CB	Michigan	18
2	Kenny Irons	HB	Auburn	49
3	(exercised this selection in	n the	2006 supplemental draft)	
4	Marvin White	S	Texas Christian	114
5	Jeff Rowe	. QB	Nevada	151
			Oregon	
7a	Dan Santucci	C	Notre Dame	230
7b	Chinedum Ndukwe	S	Notre Dame	*253
*NO	TE: The Bengals received of	one c	ompensatory pick (No. 253).	
200	08 NFL DRAFT		APRIL	26-27

NOTE. The bengals received one compensatory pick (No. 255).					
200	08 NFL DRAFT		APRIL 2	26-27	
RD.	PLAYERPC	S.	COLLEGE	SEL.#	
1	Keith Rivers	LB	Southern California	9	
2	Jerome Simpson	٧R	Coastal Carolina	46	
			Auburn		
3b	Andre Caldwell\	٧R	Florida	*97	
4			Kansas		
5			Fresno State		
6a			Appalachian State		
6b	Matt Sherry	ΤE	Villanova	*207	
			1-07)		
			Cincinnati		
7b	Mario Urrutia\	٧R	Louisville	*246	
*NO	TE: The Bengals received fo	ur co	ompensatory picks (Nos. 97,	207,	
244 8	and 246).				

200	9 NFL DRAFT	APRIL 25-26
RD.	PLAYER POS.	COLLEGE SEL. #
1		Alabama6
2	Rey Maualuga LB	Southern California 38
3a		Georgia Tech 70
3b	Chase CoffmanTE	Missouri*98
4	Jonathan Luigs C	Arkansas 106
5	Kevin HuberP	Cincinnati 142
6a	Morgan TrentCB	Michigan179
6b	Bernard ScottHB	Abilene Christian*209
7a	Fui Vakapuna FB	Brigham Young 215
7b	Clinton McDonaldDT	Memphis*249
7c	Freddie BrownWR	Utah*252
*NO	TE: The Bengals received four o	compensatory picks (Nos. 98, 209,
249	and 252).	
20.	10 NEL DRAFT	APRII 22.24

201	10 NFL DRAFT	APRIL 22-24
RD.	PLAYER POS.	COLLEGE SEL. #
1	Jermaine Gresham TE	Oklahoma21
2	Carlos DunlapDE	Florida54
3a	Jordan ShipleyWR	Texas 84
3b	Brandon GheeCB	Wake Forest*96
4a	Geno AtkinsDT	Georgia 120
4b		Texas*131
5	Otis HudsonG	Eastern Illinois
6	Dezmon BriscoeWR	Kansas 191
7	Reggie Stephens C	Iowa State 228
*NO	TE: The Bengals received two co	ompensatory picks (Nos. 96 and
131).		, ,, ,
201	11 NFL DRAFT	APRIL 28-30

20	I I NEL DRAFI		APRIL	20-30
RD.	PLAYER	POS.	COLLEGE	. SEL. #
1	A.J. Green	WR	Georgia	4
2	Andy Dalton	QB	Texas Christian	35
3	Dontay Moch	LB	Nevada	66
4	Clint Boling	G	Georgia	101
5	Robert Sands	S	West Virginia	134
6	Ryan Whalen	WR	Stanford	167
7a	Korey Lindsey	CB	Southern Illinois	207
7b	Jay Finley	HB	Baylor	*246
*NO	TE: The Bengals receiv	ed one c	ompensatory pick (No. 246).	
201	12 NFL DRAFT		APRIL	26-28
DD	DI AVED	DOS	COLLEGE	SEI #

RD.	PLAYER POS.	COLLEGE	SEL.#
1a	Dre KirkpatrickCB	Alabama	17
	(acquired from Oakland in trade	e on 10-18-11)	
1	(sent to New England in trade of	on 4-26-12)	21
1b	Kevin ZeitlerG	Wisconsin	27
	(acquired from New England in		
2	Devon StillDT		
3a	Mohamed SanuWR	Rutgers	83
3b	Brandon Thompson DT		93
	(acquired from New England in	trade on 4-26-12)	
4	Orson Charles TE	Georgia	116
5a	Shaun PraterCB		
5b	Marvin JonesWR		166
	(acquired from New England in		
5c	George Iloka S		167
	(acquired from N.Y. Giants in tr		
6	Dan HerronHB		
7	(sent to Jacksonville in trade or	ı 9-4-10)	228
201	13 NFL DRAFT	API	RIL 25-27
RD	PLAYER POS	COLLEGE	SFL #

6 7		Ohio State
20	13 NFL DRAFT	APRIL 25-27
RD.	PLAYER POS.	COLLEGE SEL. #
1	Tyler Eifert TE	Notre Dame21
2a	Giovani BernardHB	North Carolina*37
	(acquired from Oakland in trade	
2b	Margus HuntDE	Southern Methodist53
3	Shawn Williams S	Georgia 84
4		Texas A&M 118
5	Tanner HawkinsonG	Kansas 156
6a	Rex BurkheadHB	Nebraska190
6b	Cobi HamiltonWR	Arkansas 197
	(acquired from New England in	trade on 7-29-11)
7	(sent to San Francisco in trade	on 8-23-11)227
7a	Reid FragelOT	Ohio State*240
7b	T.J. JohnsonC	South Carolina*251
*NO	TE: The Bengals received two co	ompensatory picks (Nos. 240 and
251)		

. ,			
20°	14 NFL DRAFT		MAY 8-10
RD.	PLAYER POS.	COLLEGE	SEL.#
1	Darqueze DennardCB	Michigan State	24
2	Jeremy HillHB	Louisiana State	55
3	Will ClarkeDE	West Virginia	88
4	Russell BodineC		
	(acquired from Seattle in trade	on 5-10-14)	
4	(sent to Seattle in trade on 5-1)	0-14)	123
5	AJ McCarronQB	Alábama	164
6	(sent to Seattle in trade on 5-1)	0-14)	199
6	Marquis Flowers LB	Arizona	*212
7a	James WrightWR	Louisiana State	239
7b	Lavelle WestbrooksCB	Georgia Southern	*252
*NO	TE: The Bengals received two c	ompensatory picks (I	Vos. 212 and
252)			

20	15 NFL DRAF	T	APRIL	30-MAY 2
RD.	PLAYER	POS.	COLLEGE	SEL. #
1	Cedric Ogbuehi	OT	Texas A&M	21
2	Jake Fisher	OT	Oregon	53
3a	Tyler Kroft	TE	Rutgers	85
3b	P.J. Dawson	LB	Texas Christian	*99
4a	Josh Shaw	CB	Southern California	120
4b	Marcus Hardison	DT	Arizona State	*135
5	C.J. Uzomah	TE	Auburn	157
6	Derron Smith	S	Fresno State	197
7	Mario Alford	WR	West Virginia	238
*NO	TE: The Bengals red	eived two co	ompensatory picks (N	os. 99 and
135)				

130)			
20	16 NFL DRAFT		APRIL 28-30
RD.	PLAYERPOS	S. COLLEGE	SEL. #
1	William Jackson III C	B Houston	24
2	Tyler BoydW		55
3	Nick VigilL		87
4	Andrew Billings D		122
5	Christian Westerman		161
6	Cody CoreW		199
7	Clayton Fejedelem	S Illinois	245
	17 NFL DRAFT		APRIL 27-29
RD.	PLAYERPOS	S. COLLEGE	SEL. #
1	John Ross III W	R Washington	9
2	(sent to Minnesota in trade of	n 4-28-17)	41
2	Joe MixonR		
	(acquired from Minnesota in		
3	Jordan WillisD		
4a	Carl LawsonL		
4b	Josh MaloneW		
4-	(acquired from Minnesota in		
4c 5a	Ryan Glasgow D Jake Elliott	I Michigan	138
5b	J.J. Dielman		
6a	Jordan EvansL		193
6b	Brandon Wilson		
0.0	(acquired from Tennessee in		
6	(sent to Tennessee in trade		
7	(sent to Tennessee in trade of	on 4-29-17)	227
7	Mason SchreckT	E Buffalo	*251
	TE: The Bengals received fou and 251).	r compensatory p	icks (Nos. 138, 176,
211	und 201).		

20	18 NFL DRAFT	APRIL 26-28
RD.	PLAYERPOS.	COLLEGE SEL. #
1		4-18)12
1		Ohio State21
	(acquired from Buffalo in trade	
2		n 4-27-18)46
2		Wake Forest54
	(acquired from Kansas City in t	
3a		Ohio State77
3b		Texas78
	(acquired from Kansas City in t	
3		n 4-27-18)*100
_4		Miami112
5a		Illinois State151
5b		Virginia158
	(acquired from Buffalo in trade	
5c		Western Michigan**170
6		4-18)187
7		n 4-11-17)230
7a		Toledo249
71-	(acquired from New England in	
7b	Audon Tota	Mississippi*252 Florida State*253
	and 253).	ompensatory picks (Nos. 100, 170,
	,	
20.	19 NEI DDAET	ADDII 25.27

201	19 NFL DRAFT	APRII	L 25-27
RD.	PLAYERPOS.	COLLEGE	SEL.#
1	Jonah Williams OT	Alabama	11
2	(sent to Denver in trade on 4-2)		
2	Drew SampleTE		52
	(acquired from Denver in trade		
3	Germaine PrattLB		
4a	Ryan FinleyQB		104
	(acquired from San Francisco in		
4	(sent to San Francisco in trade		
4b	Renell WrenDT		125
	(acquired from Denver in trade		
4c	Michael JordanG/C		136
_	(acquired from Dallas in trade of		440
5	(sent to Dallas in trade on 4-27	-19)	149
6a	Trayveon WilliamsRB		182
	(acquired from Denver in trade		400
6	(sent to San Francisco in trade		103
О	(acquired from Dallas in trade of		400
6b	later sent to San Francisco in to Deshaun DavisLB		
6c	Rodney AndersonRB		
6	(sent to Dallas in trade on 4-27		
7	Jordan Brown CB		
	TE: The Bengals received three		
1401	L. The benguis received tillee	compensatory picks (110s.	210, 211

*NOTE: T and 213).

202	20 NFL DRAFT	APRIL 23-25		
RD.	PLAYERPOS.	COLLEGESEL	. #	
1	Joe Burrow QB	Louisiana State	1	
2	Tee HigginsWR	Clemson	33	
3	Logan WilsonLB	Wyoming	65	
4	Akeem Davis-Gaither LB	Appalachian State 1	07	
5	Khalid KareemDE	Notre Dame1	47	
6	Hakeem AdenijiOT/G	Kansas1	80	
7	Markus Bailey LB	Purdue2	15	

		PLAYER HISTOR	3	7 — ALUMNI LIST				
COLLEGE PLAYERS Chico	State1	Idaho2	2	Michigan Tech1		Oregon	10	Texas Christian 9
Cincir	nnati17	Illinois10		Middle Tennessee State1		Oregon State		Texas-El Paso
	son5	Illinois State		Miles College1		Pacific		Texas-San Antonio1
	tal Carolina1	Indiana		Millikin1		Penn State		Texas Southern 1
	ado11	lowa		Minnesota5		Pittsburg State		Texas Tech
	ado State3	Iowa State4		Mississippi7		Pittsburgh		Toledo 6
	outh1	Jackson State		Mississippi State5		Portland State		Trov
	son1	Jacksonville State1		Mississippi Valley State3		Princeton		Tufts 1
	n1	James Madison		Missouri 3		Purdue		Tulane 4
	3	Johnson C. Smith	1	Montana 2		Rice		Tulsa 2
Arkansas9 Earlha	am College1	Kansas	9	Montana State 1	l F	Richmond	. 2	Tuskegee 1
	Carolina3	Kansas State		Morehead State		Rutgers		UCLA11
	Tennessee State1	Kent State		Morgan State1		Samford		Union (N.Y.) 1
	rn Illinois2	Kentucky7	7	Morris Brown1	5	Sam Houston State	. 1	U.S. International2
Augustana (III.)1 Easte	rn Kentucky2	Lamar 1	1	Nebraska 15	5	San Diego	. 1	Utah 8
	rn Michigan3	Lane College		Nevada-Las Vegas2	5	San Diego State	. 7	Utah State
	rn Washington2	Langston1	1	Nevada 4	5	San Jose State	. 5	Vanderbilt 2
Baylor4 Evans	sville1	Lehigh2	2	New Mexico State2	5	South Carolina	14	Virginia 7
Bethune-Cookman2 Ferris	State 1	Liberty1	1	New York Tech1	5	South Carolina State	. 2	Virginia Tech3
	ay2	Lincoln	2	North Alabama2		South Dakota		Virginia Union2
Boston College7 Fisk	1	Lindenwood1	1	North Carolina11	5	South Dakota State	. 1	Wake Forest4
Boston University2 Florid	a19	Los Angeles State2	2	North Carolina A&T5		Southern Arkansas		Washington 9
Bowling Green	a A&M3	Louisiana-Lafayette2		North Carolina Central 1		Southern California		Washington State 8
Brigham Young9 Florid	a State10	Louisiana State15	5	North Carolina State9		Southern Illinois		West Chester 1
	o State11	Louisiana Tech3		North Dakota 1		Southern Methodist		West Virginia 18
	ourg State2	Louisville10		North Dakota State1		Southern Mississippi		Western Carolina1
	an2	Maine2		Northeast Louisiana2		Southern University		Western Illinois 2
Cal State-Fullerton2 Gardr	ner-Webb1	Mankato State1		Northeast Missouri State 1		Southwest Missouri State		Western Kentucky 2
	gia15	Mars Hill1	1	Northeastern1		Southwest Texas State		Western Michigan2
	gia State1	Marshall5		Northern Illinois2		Stanford		Wichita State2
Cameron1 Georg	gia Tech3	Maryland 8		Northern Michigan 1		Stephen F. Austin		College of William & Mary 1
	bling6	Massachusetts		Northwestern2		Syracuse		Williams1
	d Valley State1	McGill (Canada)1		Northwestern Oklahoma1	T	Гаylor	. 1	Wingate1
	oton (Va.)2	McMurry1	1	Northwestern State (La.)3		Гетрlе		Wisconsin9
	ard4	McNeese State2		Notre Dame16		Tennessee		Wisconsin-LaCrosse 1
	ii3	Memphis4		Ohio State34		Гennessee-Chattanooga		Wooster 1
	Cross2	Miami (Fla.)15		Ohio2		Tennessee State		Wyoming 3
	ton10	Miami (Ohio) 10		Ohio Wesleyan 1		Гехаѕ		Xavier (Ohio) 1
	rd1	Michigan18		Oklahoma11		Гехаs А&I		Yale 2
Central Washington1 Howa	rd Payne1	Michigan State 13	3	Oklahoma State5	1	Гехаs A&M	17	

NONE: 2.

	HEAD COACH: PAUL BROWN								
DATE	W-L	SCORE	OPPONENT	ATTENDANCE					
9-6-68	L	13-29	at San Diego	33,687					
9-15-68	W	24-10	DENVER	25,049					
9-22-68	W	34-23	BUFFALO	24,045					
9-29-68	L	10-31	SAN DIEGO	28,642					
10-6-68	L	7-10	at Denver	41,257					
10-13-68	L	3-13	at Kansas City	47,096					
10-20-68	L	22-24	MIAMI	25,942					
10-27-68	L	10-31	at Oakland	37,083					
11-3-68	L	17-27	HOUSTON	24,012					
11-10-68	L	9-16	KANSAS CITY	25,537					
11-17-68	W	38-21	at Miami	31,747					
11-24-68	L	0-34	OAKLAND	27,116					
12-1-68	L	14-33	at Boston	17,796					
12-8-68	L	14-27	at N.Y. Jets	61,111					
12-15-68			— BYE —						
TEAM S	TATIS	STICS	BENGALS	OPPONENTS					

12-13-00	-bil-	
TEAM STATISTICS	BENGALS	OPPONENTS
TOTAL FIRST DOWNS	171	275
Rushing		116
Passing		140
Penalty	13	19
3rd Down: Made-Att		_
3rd Down Pct		_
4th Down: Made-Att		_
4th Down Pct		_
POSSESSION AVG	(*NA)	(*NA)
TOTAL NET YARDS	3426	4717
Avg. Per Game	244.7	336.9
Total Plays	772	916
Avg. Per Play	4.4	5.1
NET YARDS RUSHING	1807	2097
Avg. Per Game	129.1	149.8
Total Rushes	421	473
NET YARDS PASSING		2620
Avg. Per Game	115.6	187.1
Sacked-Yards Lost		32-283
Gross Yards	1896	2903
AttCompletions	313-167	411-212
Completion Pct	53.4	51.6
Had Intercepted	11	10
PUNTS-AVG		63-44.2
Net Punting Avg		_
PENALTIES-YARDS	55-586	62-632
FUMBLES-BALLS LOST	27-10	19-9
TOUCHDOWNS		39
Rushing		13
Passing		25
Returns	3	1
SCORE BY REDIONS	1 2 2	4 OT DTC

Returns				3			1
SCORE BY PERIO	DS		1 2	3	4	ОТ	PTS
BENGALS OPPONENTS				70 73		NA) NA)	215 329
SCORING TD	TD-R	TD-P	TD-Rt	K-PAT	FG	S	PTS
Dale Livingston0	0	0	0	20-20	13-26	0	59
Paul Robinson9	8	1	0	_	_	- 0	54
Essex Johnson3	3	0	0	_	_	- 0	18
Warren McVea3	1	2	0	_	_	- 0	18
Bob Trumpy3	0	3	0	_	_	- 0	18
Rod Sherman1	0	1	0	4-4	0-1	0	10
Estes Banks1	0	1	0	_	_	- 0	6
Al Beauchamp1	0	0	1	_	_	- 0	6
Jim Griffin1	0	0	1	_	_	- 0	6
Bobby Hunt1	1	0	0	_	_	- 0	6
Charlie King1	0	0	1	_	_	- 0	6
Tom Smiley1	1	0	0	_	_	- 0	6
Harry Gunner0	0	0	0	_	_	- 1	2
BENGALS25	14	8	3	24-24	13-27	' 1	215
OPPONENTS39	13	25	1	37-39	18-35	2	329

Two-point conversions: None. BENGALS 0-1, OPPONENTS 0-0.

RUSHING			ATT	YDS	AVG	LG	TD
Paul Robinson				1023	4.3	87t	8
Essex Johnson				178	6.8	41t	3
Tom Smiley				146 133	2.3 14.8	11 80t	1 1
Warren McVea Estes Banks				131	3.9	20	0
Sam Wyche			12	74	6.2	21	0
Ron Lamb Saint Saffold			17	44 21	2.6 21.0	17 21	0
Dewey Warren				17	4.3	12	0
Dale Livingston				11	11.0	11	0
Rex Keeling Jess Phillips				10 7	10.0 7.0	10 7	0
Bobby Hunt			1	5	5.0	5t	1
Ted Washington				4	4.0	4	0
Rod Sherman John Stofa				3 1	3.0 0.1	3 13	0
Bob Trumpy			1	-1	-1.0	-1	0
BENGALS OPPONENTS				1807 2097	4.3 4.4	87t 37	14 13
RECEIVING			REC	YDS	AVG	LG	TD
Bob Trumpy				639	17.3	80t	3
Rod Sherman				374	12.1	27t	1
Paul Robinson			24	128	5.3	68t	1
Warren McVea Tom Smiley				264 86	12.6 4.5	55t 17	2 0
Saint Saffold			16	172	10.8	25	0
Ken Herock				75 77	12.5	22	0
Ron Lamb Estes Banks				77 15	19.3 3.8	60 13	0 1
Andre White			2	18	9.0	11	0
Essex Johnson Bill Peterson				33 10	33.0 10.0	33 10	0
Sam Wyche				5	5.0	5	0
BENGÁLS			167	1896	11.4	80t	8
OPPONENTS			212	2903	13.7	58	25
INTERCEPT			NO	YDS	AVG	LG	TD
Jess Phillips Al Beauchamp				26 35	8.7 17.5	23 18	0 1
Charlie King				32	32.0	32t	1
Harry Gunner			1	20	20.0	20	0
Fletcher Smith Bobby Hunt				16 15	16.0 15.0	16 15	0
Sherrill Headrick			1	0	0.0	0	0
BENGALS				144	14.4	32t	2
				70	7.0	0.4	^
				79	7.2	21	0
PUNTING	NO	YDS	AVG		ΓΒ IN-20	LG	BLK.
PUNTING Dale Livingston	NO	YDS 3036	AVG 43.4		TB IN-20	LG 66	BLK. 0
PUNTING	NO 70	YDS 3036 230 170	AVG		TB IN-20 2 — 0 — 0 —	LG	BLK.
PUNTING Dale Livingston Fletcher Smith Rex Keeling BENGALS	NO 70 8 6	YDS 3036 230 170 3436	43.4 28.8 28.3 40.9		7B IN-20 2 — 0 —	LG 66 45	BLK. 0 0
PUNTING Dale Livingston Fletcher Smith Rex Keeling BENGALS OPPONENTS	NO7086663	YDS 3036 230 170 3436 2782	43.4 28.8 28.3 40.9 44.2	NET 1	2 — 0 — 0 — 2 — 2 —	66 45 35 66	BLK. 0 0 0 0 -
PUNTING Dale Livingston Fletcher Smith Rex Keeling BENGALS OPPONENTS PUNT RETU	NO70866	YDS 3036 230 170 3436 2782 NO	43.4 28.8 28.3 40.9 44.2	NET 1	1N-20 2 — 0 — 0 — 2 — AVG	LG 66 45 35 66 —	0 0 0 0 -
PUNTING Dale Livingston Fletcher Smith Rex Keeling BENGALS OPPONENTS PUNT RETU Essex Johnson	NO7086	YDS 3036 230 170 3436 2782 NO	43.4 28.8 28.3 40.9 44.2	NET 1	2 — 0 — 2 — 2 — AVG 5.0	66 45 35 66	BLK. 0 0 0 0 - TD
PUNTING Dale Livingston Fletcher Smith Rex Keeling BENGALS OPPONENTS PUNT RETU Essex Johnson Jess Phillips Phil Spiller	NO70	YDS 3036 230 170 3436 2782 NO222	43.4 28.8 28.3 40.9 44.2 FC 2 1 4	NET 1	1N-20 2 — 0 — 0 — 2 — 2 — AVG 5.0 8.0 25.5	LG 66 45 35 66 — LG 45 11 40	BLK. 0 0 0 0
PUNTING Dale Livingston Fletcher Smith Rex Keeling BENGALS OPPONENTS PUNT RETU Essex Johnson Jess Phillips Phil Spiller Monk Williams	NO 70 8 6 84 63	YDS 3036 230 170 3436 2782 NO222	43.4 28.8 28.3 40.9 44.2 FC 2 1 4 0	NET 1	1N-20 2 — 0 — 0 — 2 — 2 — 4VG 5.0 8.0 25.5 7.0	LG 66 45 35 66 — LG 45 11 40 13	BLK. 0 0 0 0 TD
PUNTING Dale Livingston Fletcher Smith Rex Keeling BENGALS OPPONENTS PUNT RETU Essex Johnson Jess Phillips Phil Spiller	NO7086663 JRNS	YDS 3036 230 170 3436 2782 NO2222	43.4 28.8 28.3 40.9 44.2 FC 2 1 4	NET 1	1N-20 2 — 0 — 0 — 2 — 2 — AVG 5.0 8.0 25.5	LG 66 45 35 66 — LG 45 11 40	BLK. 0 0 0 0
PUNTING Dale Livingston Fletcher Smith Rex Keeling BENGALS OPPONENTS PUNT RETU Essex Johnson Jess Phillips Phil Spiller Monk Williams Charlie King Paul Robinson BENGALS	NO70	YDS 3036 230 170 3436 2782 NO222 2230	43.4 28.8 28.3 40.9 44.2 FC 2 1 4 0 0	NET 1	TB IN-20 2	LG 66 45 35 66 - LG 45 11 40 13 3	BLK. 0 0 0 0 TD 0 0 0 0 0 0 0 0 0 0 0 0 0 0
PUNTING Dale Livingston Fletcher Smith Rex Keeling BENGALS OPPONENTS PUNT RETU Essex Johnson Jess Phillips Jess Phillips Charlie King Paul Robinson BENGALS OPPONENTS	NO70	YDS 3036 230 170 3436 2782 NO222113041	43.4 28.8 28.3 40.9 44.2 FC 2 1 4 0 0 0 7	NET 1	TB IN-20 2	LG 66 45 35 66 — LG 45 11 40 13 3 1 45 —	BLK. 0 0 0 0 0 TD 0 0 0 0 0 0 0 0 0 0 0 0
PUNTING Dale Livingston Fletcher Smith Rex Keeling BENGALS OPPONENTS PUNT RETU Essex Johnson Jess Philips Monk Williams Charlie King Paul Robinson Paul Robinson SENGALS OPPONENTS KICKOFF RI	NO70	YDS 3036 230 170 3436 2782 NO222113041	## AVG 43.4 28.8 28.3 40.9 44.2 FC 2 1 4 0 0 0 7 - NO	NET 1	TB IN-20 2	LG 66 45 35 66 	BLK. 0 0 0 0 TD 0 0 0 0 TD 0 TD
PUNTING Dale Livingston Fletcher Smith Rex Keeling BENGALS OPPONENTS PUNT RETU Essex Johnson Jess Phillips Phil Spiller Monk Williams Charlie King Paul Robinson BENGALS OPPONENTS KICKOFF RI Warren McVea	NO708	YDS 3036 230 170 3436 2782 NO	## AVG ## 43.4 28.8 28.3 40.9 44.2 FC 2 1 4 0 0 7 NO NO 14	NET 1	TB IN-20 2	LG 66 45 35 66 — LG 45 11 45 — LG 30	BLK. 0 0 0 0 0 TD 0 0 0 0 0 0 0 0 0 0 0 0
PUNTING Dale Livingston Fletcher Smith Rex Keeling BENGALS OPPONENTS PUNT RETU Essex Johnson Jess Philips Monk Williams Charlie King Paul Robinson BENGALS OPPONENTS KICKOFF RI Warren McVea Essex Johnson Estes Banks	NO70 8 6 6 6 6 6 6 6 6 6 6 6 6 6 6 6 6 6 6	YDS 3036 230 170 3436 2782 NO	## AVG ## 43.4 ## 28.8 ## 28.3 ## 40.9 ## 40.0 ## 0.0	NET 1	TB IN-20 2	LG 66 45 35 66 — LG 45 11 40 13 3 1 45 — LG 30 31 24	BLK. 0 0 0 0 TD 0 0 0 TD 0 0 0 0 0 0 0 0 0 0
PUNTING Dale Livingston Fletcher Smith Rex Keeling BENGALS OPPONENTS PUNT RETU Essex Johnson Jess Philips Phil Spiller Monk Williams Charlie King Paul Robinson BENGALS OPPONENTS KICKOFF RI Warren McVea Essex Johnson Estes Banks Monk Williams	NO	YDS 3036 230 170 3436 2782 NO222 213041	## AVG ## 43.4 ## 28.8 ## 28.3 ## 40.9 ## 44.2 ## 5 ## 6 ## 6 ## 7 #	NET 1	TB IN-20 2	LG 66 45 35 66 — LG 45 11 40 133 3 1 5 — LG 30 31 24 33	BLK. 0 0 0 0 TD 0 0 0 0 0 0 0 0 0 0 0 0 0
PUNTING Dale Livingston Fletcher Smith Rex Keeling BENGALS OPPONENTS PUNT RETU Essex Johnson Jess Philips Monk Williams Charlie King Paul Robinson BENGALS OPPONENTS KICKOFF RI Warren McVea Essex Johnson Estes Banks	NO70	YDS 3036 230 170 3436 2782 NO2222	## AVG ## 43.4 ## 28.8 ## 28.3 ## 40.9 ## 44.2 ## 4 ## 0 #	NET 1	TB IN-20 2	LG 66 45 35 66 — LG 45 11 40 13 3 1 45 — LG 30 31 24	BLK. 0 0 0 0 TD 0 0 0 TD 0 0 0 0 0 0 0 0 0 0
PUNTING Dale Livingston Fletcher Smith Rex Keeling BENGALS OPPONENTS PUNT RETU Essex Johnson Jess Phillips Phil Spiller Monk Williams Paul Robinson BENGALS OPPONENTS KICKOFF RI Warren McVea Essex Johnson Estes Banks Monk Williams Phil Spiller Bill Peterson Paul Robinson	NO	YDS 3036 230 170 3436 2782 NO	### AVG ### 43.4 ### 28.8 ### 28.8 ### 40.9 ### 44.2 ### 4 ### 0	NET 1	TB IN-20 2	LG 66 45 35 66 — LG 45 11 40 13 3 1 45 — LG 30 31 24 33 328 8 30 22	BLK. 0 0 0 TD 0 0 0 TD 0 0 0 0 0 0 0 0 0 0 0
PUNTING Dale Livingston Fletcher Smith Rex Keeling BENGALS OPPONENTS Jess Phillips Phil Spiller Monk Williams Charlie King Paul Robinson SENGALS OPPONENTS KICKOFF RI Warren McVea Essex Johnson Essex Johnson Essex Johnson Essex Johnson Phil Spiller Bill Peterson Paul Robinson Pass Phillips	NO70	YDS 3036 230 170 170 80 80 80 80 80 80 80 80 80 80 80 80 80	### AVG ### 43.4 ### 28.8 ### 28.8 ### 40.9 ### 44.2 ### 6 ### 14.4 ### 14	NET 1	TB IN-20 2	LG 66 45 35 66 — LG 45 11 40 13 3 1 45 — LG 30 31 24 33 28 30 22 22 23	BLK. 0 0 0 0 0 0 0 0 0 0 0 0 0 0 0 0 0 0 0
PUNTING Dale Livingston Fletcher Smith Rex Keeling BENGALS OPPONENTS PUNT RETU Essex Johnson Jess Phillips Phil Spiller Monk Williams Paul Robinson BENGALS OPPONENTS KICKOFF RI Warren McVea Essex Johnson Estes Banks Monk Williams Phil Spiller Bill Peterson Paul Robinson Bell Peterson Paul Robinson Jess Phillips Wayne McClure Wayne McClure Dennis Randall	NO 70 8 8 6 8 8 6 3 9 PRNS	YDS 3036 230 170 2782 NO 2782 22 2 2 1 1 30 41	### AVG ### 43.4 ### 28.8 ### 28.3 ### 40.9 ### 40.0 ### 0.0 ###	NET 1	TB IN-20 2	LG 66 45 35 66 — LG 45 11 40 13 3 1 45 — LG 30 31 24 33 328 8 30 22	BLK. 0 0 0 TD 0 0 0 TD 0 0 0 0 0 0 0 0 0 0 0
PUNTING Dale Livingston Fletcher Smith Rex Keeling BENGALS OPPONENTS Jess Phillips Phil Spiller Monk Williams Charlie King Paul Robinson KICKOFF RI Warren McVea Essex Johnson Estes Banks Monk Williams Phil Spiller Warren McVea Bill Peterson Paul Robinson Stes Banks Monk Williams Jess Phillips Wayne McClure Desn Phillips Wayne McClure Dennis Randall Saint Saffold	NO	YDS 3036 230 170 3436 2782 NO 22 2 2 2 2 3 30 41	AVG 43.4 28.8 28.3 40.9 44.2 FC 2 1 4 0 0 0 7 - NO14	NET 1	TB IN-20 2	LG 66 45 35 66 — LG 45 11 40 13 3 1 5 — LG 30 31 24 4 33 328 300 22 23 311 11 10	BLK. 0 0 0 0 0 0 0 0 0 0 0 0 0 0 0 0 0 0 0
PUNTING Dale Livingston Fletcher Smith Rex Keeling BENGALS OPPONENTS Jess Phillips Phil Spiller Monk Williams Charlie King Paul Robinson BENGALS OPPONENTS KICKOFF RI Warren McVea Essex Johnson BENGALS Monk Williams Phil Spiller Bill Peterson Paul Robinson Bestes Banks Monk Williams Phil Spiller Bill Peterson Paul Robinson Jess Phillips Wayne McClure Dennis Randall Saint Saffold	NO	YDS 3036 230 3436 2782 NO	AVG 43.4 28.8 28.3 40.9 44.2 FC 2 1 4 4 0 0 7 7 — NO14	NET 1	TB IN-20 2	LG 666 455 355 666 —————————————————————————————	BLK. 0 0 0 - TD 0 0 0 0 0 0 0 0 0 0 0 0 0 0 0 0 0 0
PUNTING Dale Livingston Fletcher Smith Rex Keeling BENGALS OPPONENTS PUNT RETU ESSEX JOHNSON JESS Phillips Phil Spiller Monk Williams Charlie King Paul Robinson BENGALS OPPONENTS KICKOFF RI Warren McVea ESSEX JOHNSON BENGALS Monk Williams Phil Spiller Bill Peterson Paul Robinson Jess Phillips Bill Peterson Paul Robinson Jess Phillips Wayne McClure Lennis Randall Saint Saffold Saint Saffold BENGALS OPPONENTS	NO	YDS 3036 230 3436 2782 NO	## AVG ## 43.4 ## 28.8 ## 28.3 ## 40.9 ## 44.2 ## 6 #	NET 1	TB IN-20 2	LG 666 45 355 666 — LG 45 111 45 — LG 30 0 31 32 48 33 38 28 30 22 22 33 11 11 11 0 0 33 3100t	BLK. 0 0 0 TD 0 0 0 0 0 0 0 0 0 0 0 0 0 0 0 0 0 0
PUNTING Dale Livingston Fletcher Smith Rex Keeling BENGALS OPPONENTS PUNT RETU Essex Johnson Jess Phillips Phil Spiller Monk Williams Charlie King Paul Robinson BENGALS OPPONENTS KICKOFF RI Warren McVea Essex Johnson Estes Banks Monk Williams Phil Spiller Bill Peterson Paul Robinson Jess Phillips Bill Peterson Paul Robinson Jess Phillips Wayne McClure Dennis Randall Saint Saffold BENGALS OPPONENTS FIELD GOAL	NO	YDS 3036 230 3436 2782 NO	## AVG ## 43.4 ## 28.8 ## 28.3 ## 44.2 ## 4 ## 0	NET 1	TB IN-20 2	LG 666 455 355 666 — LG 455 111 455 — LG 300 321 124 333 288 300 222 233 111 111 0 333 100t 10-49	BLK. 0 0 0 0 TD 0 0 0 0 0 0 0 0 0 0 0 0 0 0 0 0 0 0
PUNTING Dale Livingston Fletcher Smith Rex Keeling BENGALS OPPONENTS PUNT RETU Essex Johnson Jess Phillips Monk Williams Charlie King Paul Robinson BENGALS OPPONENTS KICKOFF RI Warren McVea Essex Johnson Estes Banks Monk Williams Phil Spiller Bill Peterson Paul Robinson Jess Phillips Warnen McVea Estes Banks Monk Williams Phil Spiller Bill Peterson Paul Robinson Jess Phillips Wayne McClure Dennis Randall Saint Saffold BenGALS OPPONENTS FIELD GOAD TIELD GOAD Dale Livingston Dale Livingston Rod Sherman	NO	YDS 3036 230 3436 2782 NO	## AVG ## 43.4	NET 1	TB IN-20 2	LG 666 45 355 666 — LG 45 111 45 — LG 30 0 31 32 48 33 38 28 30 22 22 33 11 11 11 0 0 33 3100t	BLK. 0 0 0 TD 0 0 0 0 0 0 0 0 0 0 0 0 0 0 0 0 0 0
PUNTING Dale Livingston Fletcher Smith Rex Keeling BENGALS OPPONENTS PUNT RETU Essex Johnson Jess Phillips Phil Spiller Monk Williams Paul Robinson BENGALS OPPONENTS KICKOFF R Warren McVea Essex Johnson Sessex Johnson BENGALS Jess Phillips Warren McVea Essex Johnson BengaLS Jess Banks Monk Williams Phil Spiller Bill Peterson Paul Robinson Jess Phillips Wayne McClure Dennis Randall Saint Saffold BENGALS OPPONENTS FIELD GOAI Dale Livingston Rod Sherman BENGALS	NO	YDS 3036 230 3436 2782 NO	### AVG ### 43.4	NET 1	TB IN-20 2	LG 666 455 355 666 — LG 455 111 400 133 3 1 455 — LG 300 311 244 333 228 330 111 1 0 0 33 3100t 40-49 1-6 0-0 1-6	BLK. 0 0 0 0 0 0 0 0 0 0 0 0 0 0 0 0 0 0 0
PUNTING Dale Livingston Fletcher Smith Rex Keeling BENGALS OPPONENTS PUNT RETU Essex Johnson Jess Phillips Phil Spiller Monk Williams Paul Robinson BENGALS OPPONENTS KICKOFF R Warren McVea Essex Johnson Sessex Johnson BENGALS Jess Phillips Warren McVea Essex Johnson BengaLS Jess Banks Monk Williams Phil Spiller Bill Peterson Paul Robinson Jess Phillips Wayne McClure Dennis Randall Saint Saffold BENGALS OPPONENTS FIELD GOAI Dale Livingston Rod Sherman BENGALS	NO	YDS 3036 230 3436 2782 NO	### AVG ### 43.4	NET 1	TB IN-20 2	LG 666 455 355 666 — LG 455 111 400 133 3 1 455 — LG 300 311 244 333 228 330 111 1 0 0 33 3100t 40-49 1-6 0-0 1-6	BLK. 0 0 0 0 0 0 0 0 0 0 0 0 0 0 0 0 0 0 0
PUNTING Dale Livingston Fletcher Smith Rex Keeling BENGALS OPPONENTS PUNT RETU Essex Johnson Jess Phillips Monk Williams Charlie King Paul Robinson BENGALS OPPONENTS KICKOFF RI Warren McVea Essex Johnson Estes Banks Monk Williams Phil Spiller Bill Peterson Paul Robinson Jess Phillips Warnen McVea Estes Banks Monk Williams Phil Spiller Bill Peterson Paul Robinson Jess Phillips Wayne McClure Dennis Randall Saint Saffold BenGALS OPPONENTS FIELD GOAD TIELD GOAD Dale Livingston Dale Livingston Rod Sherman	NO	YDS 3036 230 3436 2782 NO 22 2 2 2 3 41 13 30 41 S 1-19 4-6 4-6 5-6 5-2 5-2 5-2 5-2 5-3 5-3 5-3 5-3 5-3 5-3 5-3 5-3 5-3 5-3	AVG 43.4 28.8 28.3 40.9 44.2 FC 2 1 4 4 0 0 7 7 - NO	NET 1	TB IN-20 2	LG 666 455 355 666 — LG 455 111 400 133 3 1 455 — LG 300 311 244 333 228 330 111 1 0 0 33 3100t 40-49 1-6 0-0 1-6	BLK. 0 0 0 0 0 0 0 0 0 0 0 0 0 0 0 0 0 0 0

	USUAL STARTERS								
OFFI	ENSE	NSE							
SE	Warren McVea,	LDE	Jim Griffin						
	Saint Saffold	LDT	Andy Rice						
_OT	Ernie Wright	RDT	Bill Staley						
_G C	Dave Middendorf	RDE	Harry Gunner						
2	Bob Johnson	LLB	Al Beauchamp						
₹G	Pat Matson	MLB	Sherrill Headrick						
ROT	Howard Fest	RLB	Frank Buncom						
ΓE	Bob Trumpy	LHB	Fletcher Smith						
₹L	Rod Sherman	RHB	Charlie King						
QΒ	John Stofa	LS	Jess Phillips						
RB	Paul Robinson	RS	Bobby Hunt						
₹R	Tom Smiley		•						

ST AT TT SKS-YDS INT-YDS PD FF FR-YDS (NA***)..

PASSING

.177 ...80 ...55

.....1 ..313 ..411

YDS

CMP%

48.0 58.8 63.6 0.0 53.4 51.6

5.06 6.33 8.98 0.00 6.06 7.06

2.8 5.0 3.6 0.0 3.5 2.4 60 45t 80t — 80t 58

2.8 1.3 3.6

0.0 2.6 6.1

LG

SKD-YDS

17-140 10-69 11-68 0-0 38-277 32-283

RAT

60.8 60.7 89.5 39.6 65.7 84.6

⁸⁹⁶ 506 494 0 1896 2903 John Stofa...... Dewey Warren ... Sam Wyche Rex Keeling BENGALS..... OPPONENTS ... NOTE: Time of possession was not recorded until 1977.

^{**} NOTE: Overtime was not employed for regular-season games in the AFL.

^{***} NOTE: Regular-season defensive statistics were not kept regularly until 1976.

_	 _		_	_	
- J	 0	₹		1	0_4
1.1		١,١	•н		\sim

DATE		HE	AD COA	CH: P	AUL BR	OWN				RUSI	HING			ATT	YDS	AVG	LG	TD
Second S	DATE	W-L	SCORE	OPI	ONEN	T	ATTE	NDA	ANCE									
24.69 W 34.19 SAMS/SECTY C77612 Sam Wyche 12 107 8.9 22 11 101-6.96 L 7-21 N Y JETS 77.97 101-12.69 L 23-30 DEHVER 27.920 Delet Lyngston 1 18 18.0 18 10 10-12.69 M 31-17 OA(AIAND 77.927 Sees Johnson 15 54 3.6 13 0 10-12.69 M 31-17 OA(AIAND 77.927 Sees Johnson 15 54 3.6 13 0 10-12.69 M 31-17 OA(AIAND 77.927 Sees Johnson 15 54 3.6 13 0 10-12.69 M 31-17 OA(AIAND 77.927 Sees Johnson 15 54 3.6 13 0 0 0 0 0 0 0 0 0	9-14-69	W	27-21	MIA	MI													
10-12-58						-												
10-12-69															105			
10-18-89 L 2-3-0 DENVERS City 5-730 Speedy Thomas						O												
10-26-99 L 2-4-2				DEN	IVER			2	7,920									
11-56-89						City												
11-16-69																		
11-23-69										OPPOI	NENTS			523	2651	5.1	80t	13
127-69	11-23-69	L	7-40					6	2,128	RECI	EIVING	;		REC	YDS	AVG	LG	TD
12-14-69										Eric Cr	abtree			40	855	21.4	73t	7
TOTAL FIRST DOWNS		_																
TOTAL FIRST DOWNS			-	al D		ALC.	ODE		•									
Rushing							UPP	UNI										
Passing																		
Tornmie Smith																		
Bruce Coslet									13									
Ath Down Made-Att									_									
## DOWN Pct. 16.3 27.0 16.7 6.7 16.7 27.0 17.1 27.0 27									_	Essex	Johnson			1	3	3.0		
TOTAL NET YARDS. 3868 5337 Avg. Per Game 776.3 381.2 Avg. Per Game 776.3 381.2 Avg. Per Game 778 935 Avg. Per Game 778 936 Avg. Per Game 108.8 189.4 Avg. Per Game 1167.5 191.9 Sacked-Yards Lost 57-375 16-180 Gross Yards. 2720 2866 Att. Completion Pct 52.9 51.8 Att. Completion Pct 52.9 51.8 Att. Had Intercepted 15 21 PUNTS-AVG. 85-38.8 5541.4 Net Punting Avg — — — — — — PENALTIES-YARDS. 50-556 72-824 Rushing 10 13 Passing 22 Returns 11 2 3 4 OT PTS BENGALS 48 92 72 68 ("NA) 280 OPPONENTS 78 130 68 91 ("NA) 367 BENGALS 48 92 72 68 ("NA) 280 OPPONENTS 78 130 68 91 ("NA) 367 BENGALS 48 92 72 68 ("NA) 280 OPPONENTS 79 130 68 91 ("NA) 367 BENGALS 48 92 72 68 ("NA) 280 OPPONENTS 79 130 68 91 ("NA) 367 BENGALS 48 92 72 68 ("NA) 280 OPPONENTS 79 130 68 91 ("NA) 367 BENGALS 48 92 72 68 ("NA) 280 OPPONENTS 79 130 68 91 ("NA) 367 BENGALS 48 92 72 68 ("NA) 280 OPPONENTS 79 130 68 91 ("NA) 367 BENGALS 48 92 72 68 ("NA) 280 OPPONENTS 79 130 68 91 ("NA) 367 BENGALS 48 92 72 68 ("NA) 280 OPPONENTS 79 130 68 91 ("NA) 367 BENGALS 48 92 72 68 ("NA) 280 OPPONENTS 79 130 68 91 ("NA) 367 BENGALS 48 92 72 68 ("NA) 280 OPPONENTS 79 130 68 91 ("NA) 367 BENGALS 84 92 72 68 ("NA) 280 OPPONENTS 79 130 68 91 ("NA) 367 BENGALS 84 92 72 68 ("NA) 280 OPPONENTS 79 130 68 91 ("NA) 367 BENGALS 84 92 72 68 ("NA) 280 OPPONENTS 79 130 68 91 ("NA) 367 BENGALS 84 92 72 68 ("NA) 280 OPPONENTS 79 130 68 91 ("NA) 367 BENGALS 84 92 72 68 ("NA) 280 OPPONENTS 85 2275 414 9 9 9 9 9 9 9 9 9 9 9 9 9 9 9 9 9 9									_									
Avg. Per Game																		
Total Plays										INTE	RCEP1	TIONS		NO	YDS	AVG	LG	TD
Avg. Per Play																		
NET YÄRDS RÜSHING 1523 2651 Avg. Per Game 108.8 189.4 Total Rushes 363 523 NET YARDS PASSING 2345 2666 Avg. Per Game 167.5 191.9 Sacked-Yards Lost 57-375 16-180 Gross Yards 2720 2866 AttCompletions 308-163 396-205 Completion Pct 52.9 51.8 Had Intercepted 515 21 PUNTS-AVG. 55.38.8 5541.4 Nel Punting Avg. ———————————————————————————————————																		
Avg. Per Game																		
NET YARDS PASSING																		
Aug. Per Game																		
Sacked-Yards Lost																		
OPPONENTS Completion Comp	Sacked-	Yards Los	t		5	7-375			6-180									
Completion Pct. 52.9 51.8 Had Intercepted 1.5 21								200										
Had Intercepted								39		PUN'	TING	NO	YDS	AVG	NET	TB IN-2	0 LG	BLK.
PUNTS-AVG. 85-38.8 55-41.4 Net Punting Avg. ————————————————————————————————————												70	2769	39.6	_	5 -		
PENALTIES-YARDS 50-556 72-824 FUMBLES-BALLS LOST 30-25 19-16 FUMBLES-BALLS 33-25 19-16 FUMBLES-BALLS 34-40 FUMBLES -BALLS 34-40 FUMBL	PUNTS-AVO	G			85	-38.8		55	5-41.4						_			
FUMBLES-BALLS LOST 30-25 19-16 TOUCHDOWNS 33 42 COPPONENTS 55 2275 41.4 — — — 57 — Rushing 10								7	2 024						_			
TOUCHDOWNS															_			
Rushing															_			_
Score by Periods 1 2 3 4 OT PTS															YDS	ΔVG	I G	TD
Score By Periods 1 2 3 4 0T PTS													-					
BENGALS							4	ΩТ	_									
OPPONENTS 78 130 68 91 (**NA) 367 SCORING TD TD-R TD-P TD-R K-PAT FG S PTS Horst Muhlmann .0 0 0 32-33 16-24 0 80 Bob Trumpy .9 0 9 0 - 0 42 Paul Robinson .4 4 0 0 - 0 24 Speedy Thomas .4 1 3 0 - 0 1 362 22.6 51 0 Horsp Gook .1 1 0 0 - 0 1 0 - 0 0 Jess Phillips .3 3 0 0 - 0 1 0 0 0 0 0 0 0 1 0 0 0 0 0 0 0 0 0 0 0 0 0 0 0														-				
SCORING TD TD-R TD-P TD-Rt K-PAT FG S PTS PTS Horst Muhlmann 0 0 0 32-33 16-24 0 80 Bob Trumpy 9 0 9 0 — 0 54 Eric Crabtree 7 0 7 0 — 0 24 Paul Robinson 4 4 0 0 — 0 24 Speedy Thomas 4 1 3 0 — — 0 18 Chip Myers 2 2 0 — — 0 12 Greg Cook 1 1 0 — — 0 6 Bruce Coslet 1 0 1 0 — — 0 1 Harry Gunner 1 0 0 — — 0 6 Ron Lamb — 5 64 12.8 19 0 Harry Gunner 1														-				
Horst Mulmann							,							-				
Bob Trumpy							-	-										
Eric Crabtree 7 0 7 0 — 0 42 Paul Robinson 4 4 0 0 — 0 24 Speedy Thomas 4 1 3 0 — 0 18 Jess Phillips 3 3 0 0 — 0 18 Chip Myers 2 0 2 0 — 0 14 Greg Cook 1 1 0 0 — 0 6 Bruce Coslet 1 0 1 0 — 0 6 Harry Gunner 1 0 0 — — 0 6 Sam Wyche 1 1 0 0 — — 0 6 BENGALS 33 10 22 1 32-33 16-24 12-80 OPPONENTS 42 13 24 5 41-42 24-46 1 36						ىد-ى —	10-24						39	_	297	7.6	_	0
Speedy Thomas 4 1 3 0 — 0 24 Jess Phillips 3 3 0 0 — 0 18 Ken Riley 14 334 23,9 40 0 Chip Myers 2 0 2 0 — 0 12 14 334 23,9 40 0 Greg Cook 1 1 0 0 — 0 6 Bruce Coslet 1 0 0 — 0 6 Ron Lamb 5 64 12.8 19 0 Harry Gunner 1 0 0 — 0 6 Clem Turner 3 52 17.3 29 0 Sam Wyche 1 1 0 0 — 0 6 Clem Turner 3 15 5.0 13 0 (team) — — — 0 6 1 1 0 0					-	_	_											
Jess Phillips 3 3 0 0 — 0 18 Ken Riley 14 334 23.9 40 0 Chip Myers 2 0 2 0 — 0 12 John Guillory .8 170 21.3 28 0 Greg Cook .1 1 0 0 — 0 6 Paul Robinson .5 168 33.6 74 0 Bruce Coslet .1 0 0 — — 0 6 Ron Lamb .5 56 4 12.8 19 0 Sam Wyche .1 1 0 0 — — 0 6 Clem Turner .3 15 50 13 0 (team) — — — — 1 2 1 0 0 0 0 0 0 0 0 0 0 0 0 0 0 0 <td></td> <td></td> <td></td> <td>-</td> <td></td> <td>_</td> <td>_</td> <td></td> <td></td> <td></td> <td></td> <td></td> <td></td> <td></td> <td>_</td> <td></td> <td>LG</td> <td></td>				-		_	_								_		LG	
Chip Myers. 2 0 2 0 — — 0 12 John Guillory. 8 170 21.3 28 0 Greg Cook 1 1 0 0 — — 0 6 Paul Robinson 5 168 33.6 74 0 Barry Gunner 1 0 0 1 — — 0 6 Ron Lamb 5 64 12.8 19 0 Sam Wyche 1 1 0 0 — — 0 6 Clem Turner .3 15 5.0 13 0 (team) — — — — 1 2 1 32-33 16-24 1 2 1 4 1 0						_	_	-										
Greg Cook 1 1 0 0 — 0 6 Paul Robinson 5 168 33.6 74 0 Bruce Coslet .1 0 1 0 — 0 6 Ron Lamb .5 64 12.8 19 0 Harry Gunner .1 1 0 0 — — 0 6 Clem Turner .3 352 17.3 29 0 0 Clem Turner .3 15 5.0 13 0 0 0 0 0 Harry Gunner .1 0 <						_												
Bruce Coslet. 1 0 1 0 - 0 6 Ron Lamb. .5 64 12.8 19 0 Harry Gunner .1 0 0 - - 0 6 Less Phillips. .3 52 17.3 29 0 (team) - - - - - - 1 2 1 0 0 0 0 0 0 0 0 0 0 0 0 0 0 0 0 0 0 0 0 0 0 0 0 0 0 0 0 0 0 0 0 0 0 0 0 0 0 0 0 0 0 0 0 0 0 0 0 0 0						_	_											
Sam Wyche 1 1 0 0 — — 0 6 Clem Turner 3 15 5.0 13 0 (team) — — — 1 2 1 33 10 22 1 32-33 16-24 1 28 BENGALS .33 10 22 1 32-33 16-24 1 367 OPPONENTS .42 13 24 5 41-42 24-46 1 367 Two-point conversions: None. BENGALS 0-0, OPPONENTS 9 30-39 40-49 50+ FIELD GOALS 1-19 20-29 30-39 40-49 50+						_	_			Ron La	mb			5				
(team) — — — — — 1 0 0.0 0 0 0 BENGALS 33 10 22 1 32-33 16-24 1 28 28 16-24 1 28 16-24 1 28 16-24 1 28 16-24 1 28 16-24 1 28 16-24 1 28 18-19 18-19 10-65 27.3 105 1 1 10 0 <td></td> <td></td> <td></td> <td></td> <td></td> <td>_</td> <td>_</td> <td></td> <td>-</td>						_	_											-
BENGALS 33 10 22 1 32-33 16-24 1 280 OPPONENTS 42 13 24 5 41-42 24-46 1 367 Two-point conversions: None. BENGALS 0-0, OPPONENTS 39 1065 27.3 105t 1 Trunch point conversions:				_	_	_		- 7							- 1			
OPPONENTS				22	1	32-33	16-24	· 1										
										OPPOI	NENTS			39	1065		105t	1
		nt con	versions	S: None.	BENGA	ALS 0-	0, OPF	ONI	ENTS	FIEL	D GOA	LS	1-1	9 20	0-29	30-39	40-49	50+
0-0. Horst Muhlmann6-6 5-5 3-4 1-3 1-6	U-U.																	
BENGALS6-6 5-5 3-4 1-3 1-6																		
Horst Muhlmann: (21G, 21G), (17G, 59B, 50N, 23G), (38G),																		
(50B), (51N, 47N), (10G), (35G, 27G), (16G, 37N), (18G), (55N), (—), (16G, 45N, 26G), (50G), (30G, 14G, 43G).																/ IN), (18C	ı), (၁5N)	, (—),
PASSING ATT CMP YDS CMP% YDS/ATT TD TD% INT INT% I.G. SKD-YDS RAT	DACCUL			A T.T.	OND			0110	NO/	• •							VDC	DAT

	USUAL STARTERS										
OFFI	ENSE	DEFE	INSE								
WR	Eric Crabtree	LDE	Royce Berry								
LOT	Ernie Wright	LDT	Andy Rice								
LG	Ernie Park	RDT	Bill Staley								
С	Bob Johnson	RDE	Steve Chomyszak								
RG	Pat Matson,	LLB	Al Beauchamp								
	Guy Dennis	MLB	Bill Bergey								
ROT	Howard Fest	RLB	Bill Peterson								
TE	Bob Trumpy	LCB	Fletcher Smith								
WR	Speedy Thomas	RCB	Ken Riley								
QB	Greg Cook	LS	Al Coleman								
RB	Paul Robinson	RS	Bobby Hunt								
RB	Jess Phillips		•								

DEFENSE ST AT TT SKS-YDS INT-YDS PD FF FR-YDS

PASSING

BENGALS...... OPPONENTS. .197

.108

.308

YDS

1854

838 15 13 53.8 50.0

100.0 100.0 52.9 51.8 9.41 7.76 7.50 13.00 8.83 7.24

7.6 6.5 0.0 0.0 7.1 6.1

LG

78t 80t 17 13

5.6 3.7 0.0 0.0 4.9 5.3 RAT

88.3 82.3 97.9 118.8 86.5 73.5

29-195 28-180

57-375 16-180

0-0 0-0

^{*} NOTE: Time of possession was not recorded until 1977.

^{**} NOTE: Overtime was not employed for regular-season games in the AFL.

^{***} NOTE: Regular-season defensive statistics were not kept regularly until 1976.

RECORD: 8-6-0 ATT

163

149

34

19 118

.6

461 2057

.418 1543

REC

.32 542 124

29 480

21

.19

17

15

172 2097

209 2885

NO YDS

.11

46.2

46.2

43.8

10 2

Λ

28 327

11

NO

16

3 68

39 1002

33 774

20-29

5-7 5-7

1-19

4-4 .4-4

Horst Muhlmann: (43N, 38G, 51N), (35G), (51G, 36G, 23B), (23G, 39N, 50G), (35N, 42G, 22N, 47N, 50G), (52N), (43G, 47N), (36G, 43G, 22G, 30G, 13G), (—), (13G, 17G), (11G, 35G, 34G, 22G, 49N), (45N, 40B, 53G), (25G, 30G, 25G), (37G).

YDS AVG

3651 3651

NO FC YDS

.23

80 3505

NO

. 79

79

.5 28 17

YDS

648

622

273 246

77 35

23

YDS

257 231

175

190

98

45 35 31

17 5 2

180

150

IET TB

194 15

72 20 41

0

٥

392

YDS

482

363

48

41

9

LG AVG

4.0 76t

4.2 26t

4.2 7.2 6.2

4.3 5.8 7.7

4.0

3.5

4.5 76t 16

3.7 36 11

AVG LG TD

16.9 56t 4.0

16.6 53t

12.2 12.2 27 29 27

10.3

12.7 12.3

12.2

13.8 87t 18

AVG LG TD

5.6 4.3

15.0

11.7 10.3

5.7 5.0

7.8

13.6

IN-20 LG

AVG LG TD

8.4 79t

10.3

5.0

41.0

0.0

AVG LG TD

30.1

22.7

12.0

20.5

25.7 95t

23.5

9-11

51t

56t

19

17 5 2

31

63 63 0

61

36 11 41

ñ

79t 8.8

95t

36 31

22 21

51

3-9 3-9 4-6 4-6

12

0

0

0 0

0 37

0

₋K.

Λ

0

Λ

0

0

0

50+

RAT 66.9 73.1 105 2 68.4 62.5

TD

6

2 2 2

0

0

0

RUSHING

Paul Robinson

Essex Johnson

Jess Phillips

Virgil Carter.

Sam Wyche

Ron Lamb.

Eric Crabtree

Dave Lewis

Speedy Thomas BENGALS

RECEIVING

Speedy Thomas

OPPONENTS

Chip Myers . Jess Phillips

Bob Trumpy

Eric Crabtree

Bruce Coslet

OPPONENTS

Lemar Parrish.

Bill Bergey Kenny Graham

Fletcher Smith

Ken Avery Al Beauchamp

BENGALS.

Dave Lewis

BENGALS

OPPONENTS

PUNTING

OPPONENTS

Lemar Parrish.

Essex Johnson

Speedy Thomas Kenny Graham .. Paul Robinson ...

Fletcher Smith

OPPONENTS

Lemar Parrish

Paul Robinson

Essex Johnson

Doug Dressler.

OPPONENTS

FIELD GOALS

Horst Muhlmann

BENGALS.

BENGALS

BENGALS

PUNT RETURNS

KICKOFF RETURNS

Ken Riley

Ken Dyer

INTERCEPTIONS

BENGALS

Paul Robinson

Essex Johnson

Doug Dressler.

HEAD COACH: PAUL BROWN
(BENGALS WON AFC CENTRAL DIVISION; SEE POSTSEASON
PORTION OF TEAM HISTORY SECTION FOR POSTSEASON STATS)

PORTION OF TEAM HISTORY SECTION FOR POSTSEASON STATS)							
DATE	W-L	SCORE	OPPONENT	ATTENDANCE			
9-20-70	W	31-21	OAKLAND	56,616			
9-27-70	L	3-38	at Detroit	58,202			
10-4-70	L	13-20	HOUSTON	55,094			
10-11-70	L	27-30	at Cleveland	83,520			
10-18-70	L	19-27	KANSAS CITY	57,265			
10-25-70	L	0-20	at Washington	50,415			
11-2-70	L	10-21	at Pittsburgh	38,968			
11-8-70	W	43-14	at Buffalo	43,587			
11-15-70	W	14-10	CLEVELAND	60,007			
11-22-70	W	34-7	PITTSBURGH	59,276			
11-29-70	W	26-6	NEW ORLEANS	59,342			
12-6-70	W	17-14	at San Diego	41,461			
12-13-70	W	30-20	at Houston	34,435			
12-20-70	W	45-7	BOSTON	60,157			
TEAM S	TATIS	TICS	BENGALS	OPPONENTS			
TOTAL FIF	RST DOW	'NS	210	236			
Rushin	q		100	87			
			97	131			
Penalty	- /		13	18			
3rd Do	wn: Made	-Att		_			
3rd Do	wn Pct			_			
4th Do	un: Mada	Λ++					

TEAM STATISTICS	BENGALS	OFFUNENTS
TOTAL FIRST DOWNS	210	236
Rushing	100	87
Passing	97	131
Penalty	13	18
3rd Down: Made-Att		_
3rd Down Pct		_
4th Down: Made-Att		_
4th Down Pct		_
POSSESSION AVG		(*NA)
TOTAL NET YARDS	3927	4178
Avg. Per Game		298.4
Total Plays	831	874
Avg. Per Play		4.8
NET YARDS RUSHING		1543
Avg. Per Game	146.9	110.2
Total Rushes		418
NET YARDS PASSING		2635
Avg. Per Game		188.2
Sacked-Yards Lost		28-250
Gross Yards		2885
AttCompletions	339-172	428-209
Completion Pct		48.8
Had Intercepted	11	23
PUNTS-AVG		80-43.8
Net Punting Avg		_
PENALTIES-YARDS		81-784
FUMBLES-BALLS LOST		28-16
TOUCHDOWNS		31
Rushing		11
Passing		18
Returns	6	2

OPPONENTS		4	9 82	52	72 (**N	IA)	255
SCORING TD	TD-R	TD-P	TD-Rt	PAT	FG	S	PTS
Horst Muhlmann0	0	0	0	33-33	25-37	0	108
Paul Robinson7	6	1	0	_	_	0	42
Jess Phillips5	4	1	0	_	_	0	30
Essex Johnson4		2	0	_	_	0	24
Lemar Parrish3	0	0	3	_	_	0	18
Royce Berry2	0	0	2	_	_	0	12
Virgil Carter2		0	0	_	_	0	12
Eric Crabtree2		2	0	_	_	0	12
Speedy Thomas2	0	2	0	_	_	0	12
Bob Trumpy2		2	0	_	_	0	12
Sam Wyche2		0	0	_	_	0	12
Al Beauchamp1	0	0	1	_	_	0	6
Bruce Coslet1	0	1	0	_	_	0	6
Chip Myers1	0	1	0	_	_	0	6
BENGALS34	16	12	6	33-34	25-37	0	312
OPPONENTS31	11	18	2	31-31	12-24	1	255

1 2 3 4 OT PTS

.56 111 85 60 (**NA) 312

Two-point	conversions:	(NA***).

SCORE BY PERIODS

BENGALS..

PASSING	AII	CMP	1D2	CMP%	YD5/ATT	עו	ID%	INI	IN I %	LG	SKD-YDS
Virgil Carter	278	143	1647	51.4	5.92	9	3.2	9	3.2	56t	21-154
Sam Wyche	57	26	411	45.6	7.21	3	5.3	2	3.5	51t	10-73
Dave Lewis	4	3	39	75.0	9.75	0	0.0	0	0.0	18	0-0
BENGALS	339	172	2097	50.7	6.19	12	3.5	11	3.2	56t	31-227
OPPONENTS	428	209	2885	48.8	6.74	18	4.2	23	5.4	87t	28-250

*	NOTE:	Time of	possession	was not	recorded	until	1977.
---	-------	---------	------------	---------	----------	-------	-------

^{**} NOTE: Overtime was not employed for regular-season games in the NFL until 1974.

USUAL STARTERS							
OFFI	ENSE	DEFE	INSE				
WR	Eric Crabtree,	LDE	Royce Berry				
	Chip Myers	LDT	Mike Reid				
LOT	Ernie Wright	RDT	Steve Chomyszak				
LG	Rufus Mayes	RDE	Ron Carpenter				
С	Bob Johnson	LLB	Al Beauchamp				
RG	Pat Matson	MLB	Bill Bergey				
ROT	Mike Wilson	RLB	Ken Avery				
TE	Bob Trumpy	LCB	Lemar Parrish				
WR	Speedy Thomas	RCB	Ken Riley				
QB	Virgil Carter	LS	Fletcher Smith				
RB	Paul Robinson	RS	Ken Dyer,				
RB	Jess Phillips		Al Coleman				

DEFENSE ST AT TT SKS-YDS INT-YDS PD FF FR-YDS

^{***} NOTE: The two-point conversion was not instituted in the NFL until 1994.

[^] NOTE: Regular-season defensive statistics were not kept regularly until 1976.

				_	_		_
R	ΙĦ	6(0	R		4-	10	$\mathbf{H}0$
	_	~	4	•л			Д.

	HEA	D COA					RUSHING			ATT	YDS	AVG	LG	TD
DATE	W-L S	CORE	OPP	ONEN ⁻	T	ATTENDANCE	Fred Willis				590	4.4	36	7
9-19-71	W	37-14	PHIL	ADELF	PHIA	55,880	Essex Johnson Jess Phillips				522 420	6.1 4.5	86t 31	4 0
9-26-71	Ļ	10-21		tsburgl		48,448	Paul Robinson				213	4.3	17	1
10-3-71 10-10-71	L	17-20		een Ba	ау	56,263	Doug Dressler				204	3.8	13	i
10-10-71	L L	13-23 24-27	MIAN	/II /ELAN	ח	60,099 60,284	Ken Anderson				125	5.7	16	1
10-17-71	Ĺ	27-31		akland	U	54,699	Virgil Carter				42	5.3	19	0
10-31-71	Ĺ	6-10		uston		37,947	Ron Lamb				13	2.6	7	0
11-7-71	L	6-9	ATLA	ATA		59,604	Sandy Durko				7 6	7.0 1.0	7 9	0
11-14-71	W	24-10	at De			51,200	Dave Lewis Eric Crabtree				1	1.0	1	0
11-21-71	W	28-13		STON		59,390	Speedy Thomas				-1	-0.5	Ó	0
11-28-71 12-5-71	W L	31-0 27-31		DIEGO eveland		59,580 82,705	BENGALS				2142	4.6	86t	14
12-3-71	Ĺ	13-21		SBUR(60.022	OPPONENTS				1778	4.0	63t	11
12-19-71	Ĺ	21-35		Y. Jets		63,151	RECEIVING			REC	YDS	AVG	LG	TD
TEAM S				BENG		OPPONENTS	Bob Trumpy			-	531	13.3	44	3
	ST DOWNS					213	Chip Myers				286	10.6	20	1
	g					93	Fred Willis				223	9.3	29	0
]					102	Speedy Thomas			22	327	14.9	90t	2
Penalty.	· ·				12	18	Jess Phillips				125 356	5.7 17.0	19 71t	1 4
	wn: Made-At					_	Bruce Coslet Doug Dressler				145	7.6	26	0
	wn Pct					_	Essex Johnson				258	18.4	67t	2
	vn: Made-Att					_	Eric Crabtree				102	7.3	22	2
	vn Pct ION AVG					(*NA)	Paul Robinson			8	47	5.9	16	0
	T YARDS					3906	Ed Marshall				18	9.0	10	0
	er Game					279.0	Mike Kelly				9	9.0	9	0
	lays					811	BENGALS				2427	11.3	90t	15
Avg. Pe	er Play				4.9	4.8	OPPONENTS				2382	15.2	74t	19
	S RUSHING					1778	INTERCEPT	IONS		NO	YDS	AVG	LG	TD
	er Game					127.0 446	Lemar Parrish				105	15.0	65t	1
	ushes S PASSING					2128	Al Beauchamp				53	8.8	18t	1
	er Game					152.0	Ken Riley				22	4.4	21	0
	l-Yards Lost					30-254	Sandy Durko Bill Bergey				46 16	11.5 16.0	25 16	0
Gross Y	Yards				.2427	2382	Bill Peterson				16	16.0	16	0
	mpletions					335-157	Al Coleman				15	15.0	15	Ö
	etion Pct					46.9	Neal Craig				0	0.0	0	Ō
	ercepted 'G					27	Fletcher Smith				0	0.0	0	0
	nting Avg					73-40.9	BENGALS				273	10.1	65t	2
	S-YARDS					72-722	OPPONENTS			11	219	19.9	48t	1
	BALLS LOS					21-12	PUNTING	NO	YDS	AVG	NET T	B IN-20	LG	BLK.
TOUCHDO\	NNS													
Rushing						32	Dave Lewis	72	3229	44.8	_	8 —	- 56	0
	g				14	32 11	Doug Dressler	1	3229 34	34.0	_	0 —	- 34	0
Passing	g g				14 15	32 11 19	Doug Dressler BENGALS	1 73	34 3263	34.0 44.7	=		- 34	
Passing Returns	g J s				14 15 3	32 11 19 2	Doug Dressler BENGALS OPPONENTS	1 73 73	34 3263 2988	34.0 44.7 40.9		0 — 8 — — —	- 34 - 56 - —	0
Passing Returns	g g s BY PERI	ODS	1	2	14 15 3	32 11 19 2 4 OT PTS	Doug Dressler BENGALS OPPONENTS PUNT RETU	1 73 73	34 3263 2988 NO	34.0 44.7 40.9	YDS	0 — 8 — — AVG	- 34 - 56 - — LG	0 0 —
Passing Returns SCORE I BENGALS	BY PERI	ODS	158	2 64	14 15 3 3 91	32 11 19 2 4 OT PTS 71 (**NA) 284	Doug Dressler BENGALS OPPONENTS PUNT RETU Lemar Parrish	1 73 73 !RNS	34 3263 2988 NO 12	34.0 44.7 40.9 FC 9	YDS 93	0 - 8 - - - AVG 7.8	- 34 - 56 - — LG	0 0 — TD
Passing Returns SCORE I BENGALS OPPONENT	BY PERI	ODS	1 58 44	2 64 71	14 15 3 3 91 7 48 10	32 11 19 2 4 OT PTS 71 (**NA) 284 02 (**NA) 265	Doug Dressler BENGALS OPPONENTS PUNT RETU Lemar Parrish Sandy Durko	1 73 73 IRNS	34 3263 2988 NO 12	34.0 44.7 40.9 FC 9 11	YDS 93 14	0 — 8 — AVG 7.8 2.3	- 34 - 56 - — LG 47	0 0 — TD 0 0
Passing Returns SCORE I BENGALS OPPONENT SCORIN	BY PERI	ODS	1 58 44 TD-P TE	2 64 71 D-Rt	14 15 3 3 91 7 48 10	32 11 19 2 4 OT PTS 71 (**NA) 284 02 (**NA) 265 FG S PTS	Doug Dressler BENGALS OPPONENTS PUNT RETU Lemar Parrish Sandy Durko Speedy Thomas	1 73 73	34 3263 2988 NO 12 6	34.0 44.7 40.9 FC 9 11	YDS 93	0 - 8 - - - AVG 7.8	- 34 - 56 - — LG	0 0 — TD 0 0
Passing Returns SCORE I BENGALS OPPONENT SCORIN Horst Muhln	BY PERI	ODS TD TD-R 0 0	1 58 44 TD-P TE	2 64 71 D-Rt	14 15 3 3 91 7 48 10	32 11 19 2 4 OT PTS 71 (**NA) 284 12 (**NA) 265 FG S PTS 20-36 0 91	Doug Dressler BENGALS OPPONENTS PUNT RETU Lemar Parrish Sandy Durko	1 73 73	34 3263 2988 NO 12 6 4	34.0 44.7 40.9 FC 9 11 4	93 14 10	0 — 8 — AVG 7.8 2.3 2.5	- 34 - 56 - — LG 47 7	0 0 — TD 0 0
Passing Returns SCORE I BENGALS OPPONENT SCORIN Horst Muhln Fred Willis	BY PERI	ODS TD TD-R .0 0 7 7	1 58 44 TD-P TE	2 64 71 D-Rt 0	14 15 3 3 91 7 48 10	32 11 19 2 4 OT PTS 71 (**NA) 284 12 (**NA) 265 FG S PTS 20-36 0 91 — 0 42	Doug Dressler BENGALS OPPONENTS PUNT RETU Lemar Parrish Sandy Durko Speedy Thomas Essex Johnson	17373 IRNS	34 3263 2988 NO 12 6 4 3	34.0 44.7 40.9 FC 9 11 4 5	93 14 10 28	0 — 8 — AVG 7.8 2.3 2.5 9.3	- 34 - 56 - — LG 47 7 7	0 0 — TD 0 0 0
Passing Returns SCORE I BENGALS OPPONENT SCORIN Horst Muhln Fred Willis Essex Johns	BY PERI	ODS TD TD-R .0 07 76 4	1 58 44 TD-P TE 0 0 0 2	2 64 71 D-Rt 0 0	14 15 3 3 91 7 48 10	32 11 19 2 4 OT PTS 71 (**NA) 284 20 (**NA) 265 FG S PTS 20-36 0 91 — 0 42 — 0 36	Doug Dressler BENGALS OPPONENTS PUNT RETU Lemar Parrish. Sandy Durko Speedy Thomas Esex Johnson BENGALS OPPONENTS	1737373	34 3263 2988 NO 12 6 4 3 25	34.0 44.7 40.9 FC 9 11 4 5	93 14 10 28 145	0 — 8 — AVG 7.8 2.3 2.5 9.3 5.8 7.4	- 34 - 56 - — LG 47 7 7 14 47	0 0
Passing Returns SCORE I BENGALS OPPONENT SCORIN Horst Muhln Fred Willis Essex John Bruce Cosle	BY PERI TS	ODS TD TD-R .0 0 .7 7 .6 4 .4 0	1 58 44 TD-P TE	2 64 71 D-Rt 0	14 15 3 3 91 7 48 10	32 11 19 2 4 OT PTS 71 (**NA) 284 12 (**NA) 265 FG S PTS 20-36 0 91 — 0 42	Doug Dressler BENGALS OPPONENTS PUNT RETU Lemar Parrish. Sandy Durko Speedy Thomas Essex Johnson BENGALS OPPONENTS KICKOFF RI	1 73 73 URNS	34 3263 2988 NO 12 6 4 3 25 41	34.0 44.7 40.9 FC 9 11 4 5 29 —	93 14 10 28 145 304 YDS	0 — 8 — AVG 7.8 2.3 2.5 9.3 5.8 7.4 AVG	- 34 - 56 - — LG 47 7 7 14 47 — LG	0 0 TD 0 0 0 0 0 1
Passing Returns SCORE I BENGALS OPPONENT SCORIN Horst Muhln Fred Willis Essex John: Bruce Cosle Bob Trumpy	BY PERI	TD TD-R0 07 76 44 03 0	15844 TD-P TE 0 0 2 4	2 64 71 D-Rt 0 0 0	14 15 3 3 91 7 48 10	32 11 19 2 4 OT PTS 71 (**NA) 284 12 (**NA) 265 FG S PTS 20-36 0 91 0 42 0 36 0 24	Doug Dressler BENGALS OPPONENTS PUNT RETU Lemar Parrish Sandy Durko Speedy Thomas Essex Johnson BENGALS OPPONENTS KICKOFF RI Paul Robinson	1 73 73 JRNS	34 3263 2988 NO 12 6 4 3 25 41	34.0 44.7 40.9 FC 9 11 4 5 29 — NO	93 14 10 28 145 304	0 — 8 — AVG 7.8 2.3 2.5 9.3 5.8 7.4	- 34 - 56 - — LG 47 7 7 14 47	0 0 TD 0 0 0 0 0 1
Passing Returns SCORE I BENGALS OPPONENT SCORIN Horst Muhln Fred Willis Essex John: Bruce Cosle Bob Trumpy Eric Crabtre Lemar Parri.	BY PERI TTS IG mann et	ODS TD TD-R .0 0 .7 7 .6 4 .4 0 .3 0 .2 0	15844 TD-P TD 0 0 2 4 3	2 64 71 D-Rt 0 0 0 0 0	14 15 3 3 91 7 48 10	32 11 19 2 4 OT PTS 71 (**NA) 284 12 (**NA) 265 FG S PTS 20-36 0 91 — 0 42 — 0 36 — 0 24 — 0 18 — 0 12 — 0 12	Doug Dressler BENGALS OPPONENTS PUNT RETU Lemar Parrish. Sandy Durko Speedy Thomas Essex Johnson BENGALS OPPONENTS KICKOFF RI	1 73 73 PRNS	34 3263 2988 NO 12 6 4 3 25 41	34.0 44.7 40.9 FC 9 11 4 5 29 — NO 18	93 14 10 28 145 304 YDS	0 — 8 — — AVG 7.8 2.3 2.5 9.3 5.8 7.4 AVG	- 34 - 56 LG 47 7 7 14 47 - LG 37	0 0 TD 0 0 0 0 0 1 TD
Passing Returns SCORE I BENGALS OPPONENT SCORIN Horst Muhlm Fred Willis Essex John. Bruce Cosle Bob Trumpy Eric Crabtre Lemar Parri Speedy Tho	gg	ODS TD TD-R .0 07 7 .6 4 .4 03 02 02 02 0	15844 TD-P TD 0 0 2 4 4 3 2 2 0 2	2 64 71 D-Rt 0 0 0 0 0 0	14 15 3 3 91 7 48 10	32 11 19 2 4 OT PTS 71 (**NA) 264 12 (**NA) 265 FG S PTS 20-36 0 91 0 42 0 36 0 24 0 18 0 12 0 12 0 12 0 12	Doug Dressler BENGALS OPPONENTS PUNT RETU Lemar Parrish. Sandy Durko Speedy Thomas. Essex Johnson. BENGALS OPPONENTS KICKOFF RI Paul Robinson Lemar Parrish. Fred Willis Jess Phillips	1	34 3263 2988 NO 12 	34.0 44.7 40.9 FC 9 11 4 5 29 — NO 18 13	YDS 93 14 10 28 145 304 YDS 335 296 81 49	0 — 8 — AVG 7.8 2.3 2.5 9.3 5.8 7.4 AVG 18.6 22.8 20.3 24.5	- 34 - 56 - — LG 47 7 7 14 47 — LG 37 30 32 31	0 0
Passing Returns SCORE I BENGALS OPPONENT SCORIN Horst Muhln Fred Willis Essex Johns Bruce Cosle Bob Trumpy Eric Crabtre Lemar Parri. Speedy Tho Ken Anders	g	ODS TD TD-R .0 07 7 .6 4 .4 03 0 .2 02 01 1	15844 TD-P TE 0 0 2 4 3 2 0 0 2 0 0	2 64 71 D-Rt 0 0 0 0 0 0 0	14 15 3 3 91 7 48 10	32 11 19 2 4 OT PTS 71 (**NA) 284 265 FG S PTS 20-36 0 91 0 42 0 36 0 24 0 12 0 12 0 12 0 12 0 6	Doug Dressler BENGALS OPPONENTS PUNT RETU Lemar Parrish Sandy Durko. Speedy Thomas. Essex Johnson BENGALS. OPPONENTS KICKOFF RI Paul Robinson. Lemar Parrish Fred Willis. Jess Phillips Ron Lamb	1	34 3263 2988 NO 12 	34.0 44.7 40.9 FC 9 11 4 5 29 — NO 18 13 4	YDS 93 14 100 28 145 304 YDS 335 296 81 49 42	0 - 8 - 7.8 - 2.3 2.5 9.3 5.8 7.4 AVG 18.6 22.8 20.3 24.5 21.0	- 34 - 56 - — LG 47 7 7 14 47 — LG 37 30 32 31 25	0 0 TD 0 0 0 0 0 1 1 TD
Passing Returns SCORE I BENGALS OPPONENT SCORINI Fred Willis Essex John: Bruce Cosle Bob Trumpy Eric Crabtre Lemar Parri Speedy Tho Ken Anders Al Beauchan	g g g g g g g g g g g g g g g g g g g	TD TD-R .0 0 .7 7 .6 4 .4 0 .3 0 .2 0 .2 0 .1 1 .1 0	15844 TD-P TE 0 0 2 2 4 3 2 2 0 0 0 0	2 64 71 D-Rt 0 0 0 0 0 0 0 0	14 15 3 3 91 7 48 10	32 11 19 2 4 OT PTS 71 (**NA) 284 202 (**NA) 265 FG S PTS 20-36 0 91 — 0 42 — 0 36 — 0 24 — 0 12 — 0 12 — 0 12 — 0 12 — 0 12 — 0 6	Doug Dressler BENGALS OPPONENTS PUNT RETU Lemar Parrish Sandy Durko Speedy Thomas Essex Johnson BENGALS OPPONENTS KICKOFF Paul Robinson Lemar Parrish Fred Willis Jess Phillips Ron Lamb Essex Johnson	1	34 3263 2988 NO 12 	34.0 44.7 40.9 FC 9 11 4 5 29 — NO 18 13 4 2	YDS 93 14 100 28 145 304 YDS 335 296 81 49 42 40	0	- 34 - 56 LG 47 7 14 47 - LG 37 30 32 31 25 21	0 0 TD 0 0 0 0 0 1 TD
Passing Returns SCORE I BENGALS OPPONENT SCORIN Horst Muhln Fred Willis Essex John: Bruce Cosle Bob Trumpy Eric Crabtre Lemar Parri Speedy Tho Ken Anders Al Beauchau Doug Dress	g g g g g g g g g g g g g g g g g g g	DDS	15844 TD-P TE 0 0 2 4 4 3 3 2 2 0 2 2 0 0 0 0 0	2 64 71 D-Rt 0 0 0 0 0 0 0 0 0	14 15 3 3 91 7 48 10	32 11 19 2 4 OT PTS 71 (**NA) 264 12 (**NA) 265 FG S PTS 20-36 0 91 0 42 0 36 0 12 0 12 0 12 0 12 0 12 0 6 0 0 6	Doug Dressler BENGALS OPPONENTS PUNT RETU Lemar Parrish Sandy Durko Speedy Thomas Essex Johnson BENGALS OPPONENTS KICKOFF RI Paul Robinson Lemar Parrish Fred Willis Jess Phillips Ron Lamb Essex Johnson Doug Dressler	1	34 3263 2988 NO 12 6 4 25 41	34.0 44.7 40.9 FC 9 11 4 5 29 — NO 18 13 4 2 2	93 14 10 28 145 304 YDS 335 296 81 49 42 40 20	0	- 34 - 56 	0 0
Passing Returns SCORE I BENGALS OPPONENT SCORIN Horst Muhln Fred Willis Essex John: Bruce Cosle Bob Trump Eric Crabtre Lemar Pam; Speedy Tho Ken Anders Al Beauchal Doug Dress Chip Myers.	g g g g g g g g g g g g g g g g g g g	ODS TD TD-R .0 0 .7 7 .6 4 .4 0 .3 0 .2 0 .2 0 .1 1 .1 0 .1 1 .1 1	15844 TD-P TE 0 0 2 2 4 3 2 2 0 0 0 0	2 64 71 D-Rt 0 0 0 0 0 0 0 0	14 15 3 3 91 7 48 10	32 11 19 2 4 OT PTS 71 (**NA) 284 202 (**NA) 265 FG S PTS 20-36 0 91 — 0 42 — 0 36 — 0 24 — 0 12 — 0 12 — 0 12 — 0 12 — 0 12 — 0 6	Doug Dressler BENGALS OPPONENTS PUNT RETU Lemar Parrish Sandy Durko. Speedy Thomas. Essex Johnson BENGALS. OPPONENTS KICKOFF RI Paul Robinson. Lemar Parrish Fred Willis. Jess Phillips Ron Lamb Essex Johnson. Doug Dressler Mike Kelly	1 73 73 PRNS	34 3263 2988 NO 12 	34.0 44.7 40.9 FC 9 11 4 5 29 — NO 18 13 4 2 2 1	93 14 10 28 145 304 YDS 335 296 81 49 42 40 20 0	0	- 34 - 56 LG 47 7 7 14 47 - LG 37 30 32 31 25 21 20 0	0 0 0 0 0 0 0 0 1 1 TD 0 0 0 0 0 0 0 0 0 0 0 0 0 0 0 0 0 0 0
Passing Returns SCORE IB BENGALS OPPONENT SCORIN Horst Muhln Fred Willis Essex Johns Bruce Cosle Bob Trumpy Eric Crabtre Lemar Parri Speedy Tho Ken Anders Al Beauchar Doug Dress Chip Myers. Jess Phillips	g	ODS TD TD-R .0 0 .7 7 7 .6 4 .4 0 .3 0 .2 0 .2 0 .2 0 .1 1 .1 0 .1 1 .1 0 .1 1	15844 TD-P TE 0 0 0 2 4 4 3 2 2 0 0 2 0 0 0 1 1	2 64 71 D-Rt 0 0 0 0 0 0 0 0 0	14 15 3 3 91 948 10 948	32 11 19 2 4 OT PTS 21 (**NA) 284 265 FG S PTS 20-36 0 91 — 0 42 — 0 36 — 0 24 — 0 12 — 0 12 — 0 12 — 0 6 — 0 6 — 0 6	Doug Dressler BENGALS OPPONENTS PUNT RETU Lemar Parrish Sandy Durko Speedy Thomas Essex Johnson BENGALS OPPONENTS KICKOFF RI Paul Robinson Lemar Parrish Fred Willis Jess Phillips Ron Lamb Essex Johnson Doug Dressler	1 73 73 PRNS	34 3263 2988 NO 12 	34.0 44.7 40.9 FC 9 111 4 55 29 — NO 18 4 2 2 2 2 1	93 14 10 28 145 304 YDS 335 296 81 49 42 40 20	0	- 34 - 56 	0 0
Passing Returns SCORE I BENGALS OPPONENT SCORIN Horst Muhln Fred Willis Essex John: Bruce Cosle Bob Trumpy Eric Crabtre Lemr Parir' Speedy Tho Ken Anders Al Beauchan Doug Dress Chip Myers. Jess Phillips Paul Robins Virgil Carter	g g g g g g g g g g g g g g g g g g g	ODS TD TD-R .0 0 .7 7 .6 4 .4 0 .3 0 .2 0 .2 0 .1 1 .1 0 .1 1 .1 1 .1 1 .1 1 .1 1 .1	15844 TD-P TD 0 0 2 4 4 3 2 0 0 0 0 1 1 1 0 0 0 0	2 64 71 0 0 0 0 0 0 0 0 0 0 0 0 0 0 0 0 0 0	14153 3 91 48 10 PAT 31-31	32 11 19 2 4 OT PTS 71 (**NA) 284 12 (**NA) 265 FG S PTS 20-36 0 91 - 0 42 - 0 36 - 0 24 - 0 12 - 0 12 - 0 0 6 - 0 6 - 0 6 - 0 6 - 0 6 - 0 6 - 0 6 - 0 6	Doug Dressler BENGALS OPPONENTS. PUNT RETU Lemar Parrish Sandy Durko Speedy Thomas Essex Johnson BENGALS OPPONENTS KICKOFF Paul Robinson Lemar Parrish Fred Willis Jess Phillips Ron Lamb Essex Johnson Doug Dressler Mike Kelly BENGALS OPPONENTS	1 73 73 PRNS	34 3263 2988 NO 12 4 4 3 25 41	34.0 44.7 40.9 FC 9 111 4 5 5 29 — NO 18 13 4 2 2 2 2 1 1 13	93 14 10 28 145 304 YDS 335 296 81 49 42 40 0 863 1024	0 8 - AVG 7.8 2.3 2.5 9.3 5.8 7.4 AVG 18.6 22.8 20.3 24.5 21.0 20.0 20.0 20.0 20.1 26.3	- 34 47 7 7 7 144 47 - LG 37 30 32 31 1 25 21 20 0 37 -	0 0 0 0 0 0 0 0 1 TD 0 0 0 0 0 0 0 0 0 0 0 0 0 0 0 0 0 0 0
Passing Returns SCORE I BENGALS. OPPONENT SCORIN Horst Muhln Fred Willis Essex Johns Bruce Cosle Bob Trumpy Eric Crabfre Lemar Parri Speedy Tho Ken Anders Al Beauchar Doug Dress Chip Myers. Jess Phillips Paul Robins Virgil Carter BENGALS	g g g g g g g g g g g g g g g g g g g	ODS TD TD-R .0 0 07 7 7 .6 4 4 03 02 02 01 11 01 11 01 11 01 1 01 1 01 01 1 0 0	1584444	2 64 71 2)-Rt 0 0 0 0 0 0 0 0 0 0 0 0 0 0 0 0 0 0 0	14153 3 91 ; 48 11 PAT 31-31	32 11 19 2 4 OT PTS (1 (**NA) 284 12 (**NA) 265 FG S PTS 20-36 0 91	Doug Dressler BENGALS OPPONENTS. PUNT RETU Lemar Parrish Sandy Durko Speedy Thomas Essex Johnson BENGALS OPPONENTS KICKOFF Paul Robinson Lemar Parrish Fred Willis Jess Phillips Ron Lamb Essex Johnson Doug Dressler Mike Kelly Mike Kelly BENGALS OPPONENTS FIELD GOAL	1	34 3263 2988 NO 12 	34.0 44.7 40.9 FC 9 111 4 5 5 9 - NO 18 13 4 2 2 2 1 143 39 9 9	YDS 93 14 10 28 145 304 YDS 335 296 81 49 42 40 20 0 863 1024	0 8	- 34	0 0 TD 0 0 0 0 0 0 1 1 TD 0 0 0 0 0 0 0 0 0 0 0 0 0 0 0 0 0 0
Passing Returns SCORE I BENGALS. OPPONENT SCORIN Horst Muhln Fred Willis. Essex John: Bruce Cosle Bob Trumpy Eric Crabtre Lemar Parri Speedy Tho Ken Anders Al Beauchau Doug Dress Chip Myers. Jess Phillips Paul Robins Virgil Carter BENGALS. OPPONENT.	g g g g g g g g g g g g g g g g g g g	ODS TD TD-R .0 0 07 7 7 .6 4 4 03 02 02 01 11 01 11 01 11 01 1 01 1 01 01 1 0 0	15844 TD-P TD 0 0 2 4 4 3 2 0 0 0 0 1 1 1 0 0 0 0	2 64 71 2)-Rt 0 0 0 0 0 0 0 0 0 0 0 0 0 0 0 0 0 0 0	14153 3 91 ; 48 11 PAT 31-31	32 11 19 2 4 OT PTS 71 (**NA) 284 12 (**NA) 265 FG S PTS 20-36 0 91 - 0 42 - 0 36 - 0 24 - 0 12 - 0 12 - 0 0 6 - 0 6 - 0 6 - 0 6 - 0 6 - 0 6 - 0 6 - 0 6	Doug Dressler BENGALS OPPONENTS PUNT RETU Lemar Parrish. Sandy Durko Speedy Thomas Essex Johnson BENGALS OPPONENTS KICKOFF RI Paul Robinson Lemar Parrish Fred Willis Jess Phillips Ron Lamb Essex Johnson Doug Dressler Mike Kelly BENGALS OPPONENTS FIELD GOAL Horst Muhlmann	1	34 3263 2988 NO NO 	34.0 44.7 40.9 FC 9 111 4 5 5 29 	YDS 93 14 10 28 145 304 YDS 335 296 81 49 42 40 20 863 1024 0-29 35-8	0	- 34	0 0 TD 0 0 0 0 0 1 1 TD 0 0 0 0 0 0 0 0 0 0 0 0 0 0 0 0 0 0
Passing Returns SCORE I BENGALS OPPONENT SCORIN Horst Muhln Fred Willis Essex John: Bruce Cosle Bob Trumpy Eric Crabtre Lemar Parri Speedy Tho Ken Anders Al Beauchan Doug Dress Chip Myers. Jess Phillips Paul Robins Virgil Carter BOPPONENT ^PAT score	g g g g g g g g g g g g g g g g g g g	ODS TD TD-R .0 0 .7 7 7 .6 4 .4 0 .3 0 .2 0 .2 0 .2 0 .1 1 .1 0 .1 1 .1 0 .1 1 .1 0 .1 1 .1 0 .1 1 .1 0 .1 1 .1 0 .1 1 .1 0 .1 1 .1 1	15844 TD-P TE 0 0 0 2 4 3 2 2 0 0 0 1 1 1 0 0 0 15 19	2 64 71 0 0 0 0 0 0 0 0 0 0 0 0 0 0 0 0 0 0	14153 3 91 ; 48 11 PAT 31-31	32 11 19 2 4 OT PTS (1 (**NA) 284 12 (**NA) 265 FG S PTS 20-36 0 91	Doug Dressler BENGALS OPPONENTS. PUNT RETU Lemar Parrish Sandy Durko Speedy Thomas Essex Johnson BENGALS OPPONENTS KICKOFF RI Paul Robinson Lemar Parrish Fred Willis Jess Phillips Ron Lamb Essex Johnson Doug Dressler Mike Kelly BENGALS OPPONENTS FIELD GOAL HORST Muhlmann BENGALS	1	34 3263 2988 NO 12 12 12 15 12 15 15 15 16 16 16 16 16 16 16 16 16 16 16 16 16	34.0 44.7 40.9 FC 9 111 4 5 529 	YDS 93 14 10 28 145 304 YDS 335 296 81 49 42 40 20 0 863 1024 0-29 3 5-8 5-8	0 8	- 34	0 0 0 0 0 0 0 0 0 0 0 0 0 0 0 0 0 0 0
Passing Returns SCORE I BENGALS OPPONENT SCORIN Horst Muhln Fred Willis Essex John: Bruce Cosle Bob Trumpy Eric Crabtre Lemar Parri Speedy Tho Ken Anders Al Beauchan Doug Dress Chip Myers. Jess Phillips Paul Robins Virgil Carter BOPPONENT ^PAT score	g g g g g g g g g g g g g g g g g g g	ODS TD TD-R .0 0 .7 7 7 .6 4 .4 0 .3 0 .2 0 .2 0 .2 0 .1 1 .1 0 .1 1 .1 0 .1 1 .1 0 .1 1 .1 0 .1 1 .1 0 .1 1 .1 0 .1 1 .1 0 .1 1 .1 1	15844 TD-P TE 0 0 0 2 4 3 2 2 0 0 0 1 1 1 0 0 0 15 19	2 64 71 0 0 0 0 0 0 0 0 0 0 0 0 0 0 0 0 0 0	14153 3 91 ; 48 11 PAT 31-31	32 11 19 2 4 OT PTS (1 (**NA) 284 12 (**NA) 265 FG S PTS 20-36 0 91	Doug Dressler BENGALS OPPONENTS PUNT RETU Lemar Parrish Sandy Durko. Speedy Thomas. Essex Johnson BENGALS. OPPONENTS Paul Robinson Lemar Parrish Fred Willis Jess Phillips Ron Lamb Essex Johnson Doug Dressler Mike Kelly BENGALS OPPONENTS FIELD GOAN Horst Muhlman BENGALS Horst Muhlman BENGALS	1	34 3263 2988 NO	34.0 44.7 40.9 FC 9 11 4 5 5 29 9 NO 18 13 3 4.0 4.1 4.1 4.1 4.1 4.1 4.1 4.1 4.1 4.1 4.1	YDS 93 14 100 28 145 304 YDS 335 296 81 49 942 40 20 0 863 1024	0 8	- 34	0 0 0 0 0 0 0 0 0 0 0 0 0 0 0 0 0 0 0
Passing Returns SCORE I BENGALS OPPONENT SCORIN Horst Muhln Fred Willis Essex John: Bruce Cosle Bob Trumpy Eric Crabtre Lemar Parri Speedy Tho Ken Anders Al Beauchan Doug Dress Chip Myers. Jess Phillips Paul Robins Virgil Carter BOPPONENT ^PAT score	g g g g g g g g g g g g g g g g g g g	ODS TD TD-R .0 0 .7 7 7 .6 4 .4 0 .3 0 .2 0 .2 0 .2 0 .1 1 .1 0 .1 1 .1 0 .1 1 .1 0 .1 1 .1 0 .1 1 .1 0 .1 1 .1 0 .1 1 .1 0 .1 1 .1 1	15844 TD-P TE 0 0 0 2 4 3 2 2 0 0 0 1 1 1 0 0 0 15 19	2 64 71 0 0 0 0 0 0 0 0 0 0 0 0 0 0 0 0 0 0	14153 3 91 ; 48 11 PAT 31-31	32 11 19 2 4 OT PTS (1 (**NA) 284 12 (**NA) 265 FG S PTS 20-36 0 91	Doug Dressler BENGALS OPPONENTS PUNT RETU Lemar Parrish Sandy Durko. Speedy Thomas. Essex Johnson BENGALS. OPPONENTS KICKOFF RI Paul Robinson. Lemar Parrish Fred Willis Jess Phillips Ron Lamb Doug Dressler Mike Kelly BENGALS. OPPONENTS FIELD GOAI Horst Muhlmann. BENGALS HORST HO	1	343 3263 2988 NO .12 	34.0 44.7 40.9 FC 9 111 4 5 5 29 9 11 13 4 4 13 13 4 4 13 13 4 14 15 14 15 15 16 6 6 6 34N, ; [6, 37EG, 37EG, 17], (40G, 17), (40G, 17), (40G, 17), (40G, 17)	93 14 100 28 145 304 YDS 335 5 8 1024 40 20 0 863 1024 5 5 8 686 356 35 3, 366], 366	0 8	- 34	0 0 0 0 0 0 0 0 0 0 0 0 0 0 0 0 0 0 0
Passing Returns SCORE I BENGALS OPPONENT SCORIN Horst Muhln Fred Willis Essex John: Bruce Cosle Bob Trumpy Eric Crabtre Lemar Parri Speedy Tho Ken Anders Al Beauchan Doug Dress Chip Myers. Jess Philips Paul Robins Virgil Carter Bornon PAT score	g g g g g g g g g g g g g g g g g g g	ODS TD TD-R .0 0 .7 7 7 .6 4 .4 0 .3 0 .2 0 .2 0 .2 0 .1 1 .1 0 .1 1 .1 0 .1 1 .1 0 .1 1 .1 0 .1 1 .1 0 .1 1 .1 0 .1 1 .1 0 .1 1 .1 1	15844 TD-P TE 0 0 0 2 4 3 2 2 0 0 0 1 1 1 0 0 0 15 19	2 64 71 0 0 0 0 0 0 0 0 0 0 0 0 0 0 0 0 0 0	14153 3 91 ; 48 11 PAT 31-31	32 11 19 2 4 OT PTS (1 (**NA) 284 12 (**NA) 265 FG S PTS 20-36 0 91	Doug Dressler BENGALS OPPONENTS PUNT RETU Lemar Parrish Sandy Durko Speedy Thomas Essex Johnson BENGALS OPPONENTS KICKOFF Paul Robinson Lemar Parrish Fred Willis Jess Phillips Ron Lamb Essex Johnson Doug Dressler Mike Kelly BENGALS OPPONENTS FIELD GOAI Horst Muhlmann BENGALS Horst Muhl Horst Muhl Horst Muhl Logo	1	343 3263 2988 NO .12 	34.0 44.7 40.9 FC 9 111 4 5 5 29 9 11 13 4 4 13 13 4 4 13 13 4 14 15 14 15 15 16 6 6 6 34N, ; [6, 37EG, 37EG, 17], (40G, 17), (40G, 17), (40G, 17), (40G, 17)	93 14 100 28 145 304 YDS 335 5 8 1024 40 20 0 863 1024 5 5 8 686 356 35 3, 366], 366	0 8	- 34	0 0 0 0 0 0 0 0 0 0 0 0 0 0 0 0 0 0 0
Passing Returns SCORE I BENGALS. OPPONENT SCORIN Horst Muhln Fred Willis Essex John: Bruce Cosle Bob Trumpy Erric Crabtre Lemar Parri Speedy Tho Ken Anders Al Beauchai Doug Dress College Carter Lemar Parri Speedy Tho Ken Anders Al Beauchai Doug Dress College BenGALS. OPPONENT **PAT score **Two-poi	g g g g g g g g g g g g g g g g g g g	ODS TD TD-R .0 0 .7 7 7 .6 4 .4 0 .3 0 .2 0 .2 0 .2 0 .1 1 .1 0 .1 1 .1 0 .1 1 .1 0 .1 1 .1 0 .1 1 .1 0 .1 1 .1 0 .1 1 .1 0 .1 1 .1 1	15844 TD-P TE 0 0 2 4 4 3 2 2 0 0 0 0 1 1 1 0 0 0 15 19	2 64 71 0 0 0 0 0 0 0 0 0 0 0 0 0 0 0 0 0 0	14153 3 91 ; 48 11 PAT 31-31	32 11 19 2 4 OT PTS 71 (**NA) 264 12 (**NA) 265 FG S PTS 20-36 0 91 0 42 0 36 0 24 0 18 0 12 0 12 0 6 0	Doug Dressler BENGALS OPPONENTS PUNT RETU Lemar Parrish Sandy Durko. Speedy Thomas. Essex Johnson BENGALS. OPPONENTS KICKOFF RI Paul Robinson. Lemar Parrish Fred Willis Jess Phillips Ron Lamb Doug Dressler Mike Kelly BENGALS. OPPONENTS FIELD GOAI Horst Muhlmann. BENGALS HORST HO	1	343 3263 2988 NO .12 	34.0 44.7 40.9 FC 9 111 4 5 5 29 9 11 13 4 4 13 13 4 4 13 13 4 14 15 14 15 15 16 6 6 6 34N, ; [6, 37EG, 37EG, 17], (40G, 17), (40G, 17), (40G, 17), (40G, 17)	93 144 100 28 1455 304 YDS 335 296 81 149 42 20 0 863 1024 5-8 5-8 5-8 5-8 36G, 356, 350, 350, 4	0 8	- 34	0 0 0 0 0 0 0 0 0 0 0 0 0 0 0 0 0 0 0
Passing Returns SCORE I BENGALS OPPONENT SCORIN Horst Muhln Fred Willis Essex John: Bruce Cosle Bob Trumpy Eric Crabtre Lemar Parri Speedy Tho Ken Anders Al Beauchau Doug Dress Chip Myers. Jess Philips Paul Robins Virgil Carter Bruce Cosle Two-poi	g g g g g g g g g g g g g g g g g g g	ODS	15844 TD-P TE 0 0 0 2 4 3 2 2 0 0 0 1 1 1 0 0 15 15 19	2 64 71 0 0 0 0 0 0 0 0 0 0 0 0 0 0 0 0 0 0	14 15 3 91 3 48 11 PAT 31-31 	32 11 19 2 4 OT PTS 71 (**NA) 284 12 (**NA) 265 FG S PTS 20-36 0 91 0 42 0 36 0 24 0 12 0 12 0 12 0 6 0 6 0 6 0 6 0 6 0 6 0 6 0 284 14-22 0 265	Doug Dressler BENGALS OPPONENTS PUNT RETU Lemar Parrish Sandy Durko. Speedy Thomas. Essex Johnson BENGALS. OPPONENTS KICKOFF RI Paul Robinson Lemar Parrish Fred Willis Jess Phillips Ron Lamb Essex Johnson Doug Dressler Mike Kelly BENGALS. OPPONENTS FIELD GOAI Horst Muhlmann BENGALS. Horst Muhlmann BENGALS. HOrst Muhlmann BENGALS. HOrst Muhl (26G), (16G, 27N (30N, 51G, 24G) (27N, 18G, 22G), YDS/ATT TD 7.32 10		343 3263 3263 3263 NO 12 66	34.0 44.7 40.9 FC 9 111 4 5 5 29 — NO 18 18 3 4 4 2 2 1 1 4 3 39 9 20 6 6 6 34N, ; G, 37E G,), (40G 1NT% 3.2	93 14 14 12 18 18 18 18 18 18 18 18 18 18 18 18 18	0 8	- 34	0 0 0 0 0 0 0 0 0 0 0 0 0 0 0 0 0 0 0
Passing Returns SCORE IB BENGALS OPPONENT SCORIN Horst Muhln Fred Willis Essex Johns Bruce Cosle Bob Trumpy Eric Crabtre Lemar Parris Speedy Tho Ken Anders Al Beauchat Doug Dress Chip Myers. Jess Phillips Paul Robins Virgil Carter BENGALS OPPONENT **PAT scoret Two-poi PASSIN**	g g g g g g g g g g g g g g g g g g g	ODS TD TD-R	15844 TD-P TE 0 0 0 2 4 4 3 2 0 0 0 0 1 1 1 0 0 15 19 :: (NA***).	2 64 71)-Rt 0 0 0 0 0 0 0 0 0 0 0 0 0 0 0 0 0 0 0	1413 3 91 1 48 10 PAT 31-31	32 11 19 2 4 OT PTS (1 (**NA) 284 265 FG S PTS 20-36 0 91	Doug Dressler BENGALS OPPONENTS PUNT RETU Lemar Parrish Sandy Durko. Speedy Thomas. Essex Johnson BENGALS OPPONENTS Paul Robinson Lemar Parrish Fred Willis Jess Phillips Ron Lamb Essex Johnson Doug Dressler Mike Kelly BENGALS OPPONENTS FIELD GOAI Horst Muhlman BENGALS Horst Muhlman (26G), (16G, 27M) (30N, 51G, 24G) (27N, 18G, 22G), YDS/ATT TD 7.32 10 5.93 5		343 3263 3263 3263 NO	34.0 44.7 40.9 FC 9 111 4 5 5 29 — NO18	93 14 14 14 15 16 16 16 16 16 16 16 16 16 16 16 16 16	0 8	- 34	0 0 0 0 0 0 0 0 0 0 0 0 0 0 0 0 0 0 0
Passing Returns SCORE IN Returns SCORIN Horst Muhln Fred Willis Essex John: Bruce Cosle Bob Trumpy Eric Crabtre Lemar Parri Speedy Tho Ken Anders Dave Lewis Returns Anders An	g g g g g g g g g g g g g g g g g g g	ODS	15844 TD-P TE 0 0 2 4 4 3 2 2 0 0 0 1 1 1 0 0 15 19	2 64 71 0 0 0 0 0 0 0 0 0 0 0 0 0 0 0 0 0 0	1413 3 91 ; 48 10 PAT 31-31	32 11 19 2 4 OT PTS 71 (**NA) 264 12 (**NA) 265 FG S PTS 20-36 0 91 0 42 0 36 0 24 0 18 0 12 0 6 0 6 0 6 0 6 0 6 0 6 0 6 0 6 0 2 0 2 0 2 0 36 0 25 0 25 0 25 0 25 0 25 0 25 0 25 0 25 0 25 0 25 0 25 0 30 0 30 0 30 0 4 0 5 0 6 0 7 0 6 0 7 0 6 0 7 0 6 0 7 0 6 0 7 0	Doug Dressler BENGALS OPPONENTS PUNT RETU Lemar Parrish Sandy Durko Speedy Thomas. Essex Johnson BENGALS OPPONENTS KICKOFF II Paul Robinson Lemar Parrish. Fred Willis Jess Phillips Ron Lamb Essex Johnson Doug Dressler Mike Kelly BENGALS OPPONENTS FIELD GOAI Horst Muhlmann. BENGALS Horst Muhlmann. BENGALS (30N, 51G, 24G) (27N, 18G, 22G), YDS/ATT TD 7.32 10 5.93 5 1.80 0		343 3263 32988 NO	34.0 44.7 40.9 FC 9 111 4 4 5 29 — NO18	93 144 100 28 1455 2966 81 1459 42 2400 0 863 1024 20-29 3 5-8 5-8 3, 36G), 3, 35N, 4	0 8	- 34	0 0 0 0 0 0 0 0 0 0 0 0 0 0 0 0 0 0 0
Passing Returns SCORE I BENGALS OPPONENT SCORIN Horst Muhln Fred Willis Essex John: Bruce Cosle Bob Trumpy Eric Crabtre Lemar Parri Speedy Tho Ken Anders Al Beauchan Doug Dress Chip Myers. Jess Philips Paul Robins Virgil Carter BOPPONENT *PAT score Two-poi PASSIN Virgil Carter Ken Anders Dave Lewis Fred Willis Fred Willis	g g g g g g g g g g g g g g g g g g g	ODS	15844 TD-P TE 0 0 0 2 4 4 3 2 2 0 0 1 1 1 0 0 15 15 19 19 2 1 1 1 1 1 1 1 1 1 1 1 1 1 1 1 1	2 64 71 0-Rt 0 0 0 0 0 0 0 0 0 0 0 0 0 0 0 0 0 0 0	1413 3 91 1 48 11 PAT 31-31 132-32 31-32	32 11 19 2 4 OT PTS 71 (**NA) 284 265 FG S PTS 20-36 0 91 - 0 42 - 0 36 - 0 24 - 0 18 - 0 12 - 0 0 6 - 0 6 - 0 6 - 0 6 - 0 6 - 0 6 - 0 6 - 0 284 14-22 0 265 S CMP% 4 62.2 7 55.0 8 30.0 8 50.0	Doug Dressler BENGALS OPPONENTS PUNT RETU Lemar Parrish Sandy Durko. Speedy Thomas. Essex Johnson BENGALS. OPPONENTS KICKOFF RI Paul Robinson Lemar Parrish Fred Willis Jess Phillips Ron Lamb Essex Johnson Doug Dressler Mike Kelly BENGALS. OPPONENTS FIELD GOAI Horst Muhlmann BENGALS Horst Muhlmann BENGALS HOFST MUHLMANN (26G, (16G, 27N (30N, 51G, 24G) (27N, 18G, 22G), VDS/ATT TD 7.32 10 5.93 5 1.80 0 4.00 0		343 3263 3263 32988 NO	34.0 44.7 40.9 FC 9 111 4 5 5 29 — NO 18 18 3 3 4 4 4 5 5 6 6 6 34N, ; G, 37E G, 37E G, 3.1 0.0.0.0.0.0.0.0.0.0.0.0.0.0.0.0.0.0.0	93 14 14 12 18 18 18 18 18 18 18 18 18 18 18 18 18	0 8 — AVG 7.8 2.3 2.5 9.3 5.8 7.4 AVG 18.6 22.8 20.3 24.5 21.0 20.0 20.0 20.1 26.3 10-39 4-9 4.9 3), (45N, (45G, 46G 3N), (52N SKD-13 23	- 34 4-56	0 0 0 0 0 0 0 0 0 0 0 0 0 0 0 0 0 0 0
Passing Returns SCORE IN RETUR	g g g g g g g g g g g g g g g g g g g	ODS TD TD-R	15844 TD-P TE 0 0 0 2 4 4 3 2 0 0 0 1 1 1 0 0 15 19 E (NA***).	2 64 71 0 0 0 0 0 0 0 0 0 0 0 0 0 0 0 0 0 0	1413 3 91 ; 48 10 PAT 31-31	32 11 19 2 4 OT PTS (1 (**NA) 284 265 FG S PTS 20-36 0 91 0 42 0 36 0 24 0 12 0 12 0 6	Doug Dressler BENGALS OPPONENTS PUNT RETU Lemar Parrish Sandy Durko Speedy Thomas. Essex Johnson BENGALS OPPONENTS KICKOFF II Paul Robinson Lemar Parrish. Fred Willis Jess Phillips Ron Lamb Essex Johnson Doug Dressler Mike Kelly BENGALS OPPONENTS FIELD GOAI Horst Muhlmann. BENGALS Horst Muhlmann. BENGALS (30N, 51G, 24G) (27N, 18G, 22G), YDS/ATT TD 7.32 10 5.93 5 1.80 0		343 3263 32988 NO	34.0 44.7 40.9 FC 9 111 4 4 5 29 — NO18	YDS 93 144 10 28 145 335 296 81 49 40 20 0 863 1024 40 20 0 863 1024 40 103 104 104 133 8 90t	0 8	- 34	0 0 0 0 0 0 0 0 0 0 0 0 0 0 0 0 0 0 0

	USUAL STARTERS							
OFF	ENSE	DEFE	ENSE					
WR	Eric Crabtree,	LDE	Royce Berry					
	Chip Myers	LDT	Mike Reid					
LOT	Ernie Wright,	RDT	Steve Chomyszak					
	Rufus Mayes	RDE	Ron Carpenter					
LG	Howard Fest	LLB	Al Beauchamp					
С	Bob Johnson	MLB	Bill Bergey					
RG	Pat Matson	RLB	Ken Avery					
ROT	Vernon Holland	LCB	Lemar Parrish					
TE	Bob Trumpy,	RCB	Ken Riley					
	Bruce Coslet	LS	Fletcher Smith,					
WR	Speedy Thomas,		Neal Craig					
	Bob Trumpy	RS	Sandy Durko					
QB	Virgil Carter							
RB	Paul Robinson							
RB	Jess Phillips							

DEFENSE ST AT TT SKS-YDS INT-YDS PD FF FR-YDS

NOTE: Time of possession was not recorded until 1977.

^{**} NOTE: Overtime was not employed for regular-season games in the NFL until 1974.

^{***} NOTE: The two-point conversion was not instituted in the NFL until 1994.

^{^^} NOTE: Regular-season defensive statistics were not kept regularly until 1976.

			H: PAUL BF			RUSH			ATT	YDS	AVG	LG	TD
DATE	W-L SCO	RE	OPPONEN	١T	ATTENDANC		ohnson			825	3.9	19	4
9-17-72	W 3	1-7	at New En	gland	60,99		essler			565 207	4.4 4.3	43t 20	6 1
9-24-72		-10	PITTSBUF		54,29	Erod Mi	illips lis			127	3.0	12	0
10-1-72		-27	at Clevelar	nd	81,56	Von And	lerson			94	4.3	18	3
10-8-72 10-15-72	W 21- W 23-		DENVER at Kansas	City	55,81 79.06	Davi Da	binson			94	4.5	15	0
10-15-72	L 12-		at Kansas at Los Ang		79,00	Virgil Ca	ırter		12	57	4.8	14	2
10-29-72		0-7	HOUSTON		59,40	ng Dave Le	wis			15	15.0	15	0
11-5-72	L 17-		at Pittsburg		50,35	Steve C	onley			8	2.7	5	0
11-12-72	L 14	-20	OAKLAND		59,48	R5 Charlie	Joiner			2	2.0	2	0
11-19-72	L 19		BALTIMOR		49,51	DENICAL	Morrison LS			1996	2.0 4.1	2 43t	16
11-26-72		3-3	at Chicago		55,70		ENTS			1815	4.5	41	11
12-3-72	W 13- L 24-		N.Y. GIAN		59,52	23	IVING		REC	YDS	AVG	LG	TD
12-9-72 12-17-72	L 24- W 61-		CLEVELAI at Houston		59,52 32.48	20							
	TATISTICS			IGALS	OPPONENT	Cilip iviy	ers mpy			792 500	13.9 11.4	42 38	3 2
					20	Davia Di	essler			348	8.9	33	1
	ST DOWNS					Essex J	ohnson			420	14.5	65t	2
						Speedy	Thomas			171	10.1	18	1
						17 Jess Ph	illips			50	5.0	15	0
	n: Made-Att				-		llis			46	5.1	10	0
	n Pct				-		Joiner oslet			133 48	16.6 9.6	25 17	0 1
	n: Made-Att				-		iie			5	5.0	5	Ó
	n Pct				/+h1	- DENICA	LS			2513	11.5	65t	10
	ON AVG				(*NA 355		ENTS			2033	12.2	68t	11
	YARDS Game				253	JZ	RCEPTIONS		NO	YDS	AVG	LG	TD
	ays				79	14	Casanova			108	21.6	33	0
	Play					_ TOTTITIY	oasanova Parrish			90	18.0	33t	2
	RÚSHING				181	Doug Ad	dams			44	14.7	19	0
	Game				129	.6 Ken Rile	y			0	0.0	0	0
	shes				40	Neal Cra	aig		2	76	38.0	63t	1
	S PASSING Game				173 124	4 Al Deau	champ			8	8.0	8	0
	Yards Lost				38-29	Demaiu	Jackson			0	0.0	0	0
	ards				203	DEINGA	LS ENTS			326 70	16.3 6.4	63t	3
	pletions				350-16	37 OFFON						28	
	ion Pct				47		ING NO	YDS	AVG	NET 1	ΓB IN-20	LG	BLK.
	rcepted			11									
							wis66	2777	42.1	_	6 —	60	0
	3		6	6-42.1	84-42	.4 BENGA	LS 66	2777	42.1	_	6 — 6 —	60	0
Net Punt	ting Avg		6	6-42.1	84-42	.4 BENGA		2777		_			-
Net Punt PENALTIES	ting Avg -YARDS		6	6-42.1 — 76-738	84-42 - 69-58	BENGA OPPON	LS 66	2777	42.1	 YDS		60	0
Net Punt PENALTIES FUMBLES-E	ting Avg -YARDS BALLS LOST		6	6-42.1 76-738 . 28-18	84-42 - 69-58 30-	BENGA OPPON PUNT	LS 66 ENTS 84	2777 3559 NO	42.1 42.4		6 –	60	0
Net Punt PENALTIES FUMBLES-E TOUCHDOV	ting Avg -YARDS		6	6-42.1 76-738 . 28-18 31	84-42 - 69-58 30- 2	BENGA OPPON B1 -9 PUNT Tommy	LS66 ENTS84 RETURNS	2777 3559 NO	42.1 42.4 FC		6 — — AVG	60 62 LG	0 0 TD
Net Punt PENALTIES FUMBLES-E TOUCHDOV Rushing	ting Avg I-YARDS BALLS LOST VNS		6	6-42.1 76-738 . 28-18 31	84-42 - 69-58 30- 2 1	BENGA OPPON PUNT Tommy Lemar F Essex J Essex J	LS	2777 3559 NO 30 15	42.1 42.4 FC 19 2 0	289 141 7	6 — AVG 9.6 9.4 3.5	60 62 LG 66t 51t 7	0 0 TD 1 1
Net Punt PENALTIES FUMBLES-E TOUCHDOV Rushing Passing.	ting Avg S-YARDS BALLS LOST VNS		6	6-42.1 76-738 . 28-18 31 16	84-42 - 69-58 30- 2 1	BENGA OPPON Tommy Lemar F Essex J BENGA	LS	2777 3559 NO 30 15 2	42.1 42.4 FC 19 2 0 21	289 141 7 437	6 — AVG 9.6 9.4 3.5 9.3	60 62 LG 66t 51t 7 66t	0 0 TD 1 1 0 2
Net Punt PENALTIES FUMBLES-E TOUCHDOV Rushing Passing Returns	ting Avg S-YARDS BALLS LOST WNS		6	6-42.1 76-738 . 28-18 31 16	84-42 - 69-58 30- 2 1	BENGA OPPON B1 PUNT PUNT Tommy Lemar F 11 Essex J BENGA OPPON	LS	2777 3559 NO 30 15 2 26	42.1 42.4 FC 19 2 0 21 16	289 141 7 437 152	6 — AVG 9.6 9.4 3.5 9.3 5.8	60 62 LG 66t 51t 7 66t 54	0 0 1 1 0 2 0
Net Punt PENALTIES FUMBLES-E TOUCHDOV Rushing Passing Returns SCORE I BENGALS	ting Avg I-YARDS BALLS LOST WNS)S	1 2 36 62	76-42.1 76-738 . 28-18 31 16 10 5	84-42 69-58 30- 2 1 1 4 OT PT 102 (**NA) 29	.4 BENGA OPPON PUNT 24 Tommy 11 Lemar F 11 Essex J 2 BENGA OPPON KICK	LS	2777 3559 NO 30 15 2 47 26	42.1 42.4 FC 19 2 0 21 16	289 141 7 437 152 YDS	6 — AVG 9.6 9.4 3.5 9.3 5.8 AVG	60 62 LG 66t 51t 7 66t 54 LG	0 0 1 1 1 0 2 0
Net Punt PENALTIES FUMBLES-E TOUCHDOV Rushing Passing. Returns.	ting Avg I-YARDS BALLS LOST WNS)S	1 2 36 62	76-42.1 76-738 . 28-18 31 16 10 5	84-42 69-58 30- 2 1 1	4.4 BENGA OPPON PUNT 1024 Tommy Lemar F 111 Essex J 2 BENGA OPPON KICK 1029 Bernard	LS	2777 3559 NO 30 15 2 47 26	42.1 42.4 FC 19 2 0 21 16 NO	289 141 7 437 152 YDS 509	AVG 9.6 9.4 3.5 9.3 5.8 AVG 24.2	60 62 LG 66t 51t 7 66t 54 LG	0 0 1 1 1 0 2 0 TD
Net Punt PENALTIES FUMBLES-E TOUCHDOV Rushing Passing Returns SCORE I BENGALS	ting Avg	os	1 2 36 62	76-42.1 76-738 . 28-18 31 16 10 5	84-42 69-58 30- 2 1 1 102 (**NA) 25 71 (**NA) 25	BENGAL OPPON PUNT Tommy Lemar F Essex JI BENGAL OPPON KICK BENGAL OPPON KICK BENGAL OPPON KICK BENGAL COPPON KICK COPPON KICK COPPON KICK COPPON KICK COPPON KICK COPPON KICK COPPON KICK COPPON KICK COPPON KICK COPPON KICK COPPON KICK COPPON KICK COPPON KICK COPPON KICK COPPON KICK COPPON KICK COPPON KICK COPPON KICK COPPON COPPON KICK COPPON C	LS 66 ENTS 84 RETURNS Casanova arrish bhnson LS ENTS OFF RETUR Jackson arrish arrish arrish bhrson	2777 3559 NO 30 15 2 47 26	42.1 42.4 FC 19 2 0 21 16 NO 21	289 141 7 437 152 YDS 509 348	AVG 9.6 9.4 3.5 9.3 5.8 AVG 24.2 23.2	60 62 LG 66t 51t 7 66t 54 LG 62 45	0 0 0 1 1 1 0 2 0 TD
Net Punt PENALTIES FUMBLES-E TOUCHDOV Rushing Passing. Returns. SCORE I BENGALS OPPONENT	ting AvgYARDS. BALLS LOST WNS	os	1 2 36 6237 79	66-42.1 76-738 28-18 31 16 10 5 3 99 42 PAT	84-42 69-58 30-2 1 102 (**NA) 25 71 (**NA) 25 FG S PT	BENGAL OPPON Tommy Lemar F Sex J Sex J Sex Sex Sex Sex Sex Sex Sex Sex Sex Sex	LS 66 ENTS 84 RETURNS Casanova 'arrish bhnson LS ENTS DFF RETUR Jackson 'arrish	2777 3559 NO 30 15 2 47 26	42.1 42.4 FC 19 2 0 21 16 NO 21 5	289 141 7 437 152 YDS 509 348 88	6 — AVG 9.6 9.4 3.5 9.3 5.8 AVG 24.2 23.2 17.6	60 62 LG 66t 51t 7 66t 54 LG 62 45 25	0 0 0 1 1 1 0 2 0 TD
Net Punt PENALTIES FUMBLES-E TOUCHDOV Rushing Passing. Returns. SCORE I BENGALS OPPONENT SCORING Horst Muhlm	ting Avg	DS TD-R TD	1 2 36 62 37 79	66-42.1 76-738 28-18 31 16 10 5 3 99 42 PAT	84-42 69-58 30-2 1 102 (**NA) 25 71 (**NA) 25 FG S PT 27-40 0 11	BENGAL OPPON Tommy	LS 66 ENTS 84 * RETURNS Casanova arrish phnson LS ENTS DFF RETUR Jackson arrish Joiner Casanova	2777 3559 NO 30 15 2 47 26	42.1 42.4 FC 19 2 0 21 16 NO 21 15	289 141 7 437 152 YDS 509 348 88 34	6 — AVG 9.6 9.4 3.5 9.3 5.8 AVG 24.2 23.2 17.6 34.0	60 62 LG 66t 51t 7 66t 54 LG 62 45 25 34	0 0 0 1 1 1 0 2 0 TD 0 0 0
Net Punt PENALTIES TOUCHDOV Rushing Passing. Returns. SCORE I BENGALS OPPONENT SCORING Horst Muhlm Doug Dressl Essex Johns	ting AvgYARDS	DS TD-R TD 0 6 4	1 236 6237 79 P TD-Rt 0 0 1 1 0 2 0	66-42.1 76-738 28-18 31 16 10 5 3 99 42 PAT	84-42 69-58 30-2 1102 (**NA) 25 71 (**NA) 25 FG S PT 27-40 0 11 - 0 4	BENGAL OPPON PUNT Tommy Lessex J. BENGAL OPPON RICK S BENGAL OPPON RICK BENGAL OPPON RICK S Charlie . Tommy Dave Le B66 Essex J.	LS 66 ENTS 84 RETURNS Casanova 'arrish bhnson LS ENTS DFF RETUR Jackson 'arrish	2777 3559 NO 30 15 2 47 26	42.1 42.4 FC 19 2 0 21 16 NO 21 15 1	289 141 7 437 152 YDS 509 348 88	6 — AVG 9.6 9.4 3.5 9.3 5.8 AVG 24.2 23.2 17.6	60 62 LG 66t 51t 7 66t 54 LG 62 45 25	0 0 0 1 1 1 0 2 0 TD
Net Punt PENALTIES FUMBLES-E TOUCHDOV Rushing Passing. Returns. SCORE I BENGALS OPPONENT SCORING Horst Muhlm Doug Dressl Essex Johns Ken Andersc	ting AvgYARDS	TD-R TD 0 6 4 3	1 236 6237 79	66-42.1 76-738 28-18 31 16 10 5 3 99 42 PAT	84-42 69-56 30-2 1102 (**NA) 25 71 (**NA) 25 FG S PT 27-40 0 11 - 0 4 - 0 3	BENGAL OPPON PUNT Tommy Lemar F SSEX J BENGAL OPPON PUNT Lemar F SSEX J BENGAL OPPON BENGAL OPPON KICK BERNGAL OPPON KICK BERNGAL OPPON DESTABLE OPPON BERNGAL OPPON DESTABLE OPPON DESTABLE OPPON BERNGAL OPPON DESTABLE OPPON DESTABL	LS 66 ENTS 84 RETURNS Casanova ararish phnson LS ENTS OFF RETUR Jackson arrish Joiner Casanova awis.	2777 3559 NO 30 15 2 47 26	42.1 42.4 FC 19 2 0 21 16 NO 21 15 1	289 141 7 437 152 YDS 509 348 88 34 15	6 — AVG 9.6 9.4 3.5 9.3 5.8 AVG 24.2 23.2 17.6 34.0 15.0	60 62 LG 66t 51t 7 66t 54 LG 62 45 25 34 15	0 0 0 1 1 1 0 2 0 0 TD 0 0 0 0
Net Punt PENALTIES FUMBLES-E TOUCHDOV Rushing Passing. Returns SCORE I BENGALS OPPONENT SCORINI Horst Muhlm Doug Dressl Essex Johns Ken Andersc Chip Myers	AvgYARDS	TD-R TD 0 6 4 3 0	1 2	66-42.1 76-738 28-18 31 16 10 5 3 99 42 PAT	84-42 69-56 30-2 11 4 OT PT 102 (**NA) 25 FG S PT 27-40 0 11 - 0 4 - 0 3 - 0 1 - 0 0 1	BENGAL OPPON Tommy Lemar F Essex J BENGAL OPPON S HICK OPPON S ESSEX J BENGAL OPPON HICK OPPON TOMMY DPON BENGAL OPPON HICK OPPON BENGAL OPPON GPON BENGAL OPPON BENGAL DENE BENGAL DENE BENGAL DENE BENGAL BENGAL DENE BENGAL BEN	LS 66 ENTS 84 RETURNS Casanova ararish phnson LS ENTS OFF RETUR Jackson arrish Joiner Casanova awis wis bnnson annis	2777 3559 NO 30 15 2 47 26 NS	42.1 42.4 FC 19 2 0 21 16 NO 21 15 1 1	289 141 7 437 152 YDS 509 348 88 34 15 13 11 0	6 — AVG 9.6 9.4 3.5 9.3 5.8 EVG 24.2 23.2 17.6 34.0 15.0 11.0 0.0	60 62 LG 66t 51t 7 66t 54 LG 45 25 34 15 13 11 0	TD 1 1 2 0 TD 0 0 0 0 0 0 0 0 0 0 0 0 0 0
Net Punt PENALTIES FUMBLES-E TOUCHDOV Rushing Passing . Returns. SCORE I BENGALS OPPONENT SCORINI Horst Muhlm Doug Dressi Essex Johns Ken Andersc Chip Myers. Lemar Parris	YARDS	TD-R TD 0 6 4 3 0 0	1 236 6237 799	66-42.1 76-738 28-18 31 16 10 5 3 99 42 PAT	84-42 69-58 30-2 11 102 (**NA) 25 71 (**NA) 25 FG S PT 27-40 0 11 0 4 0 3 0 1 0 1	BENGAL OPPON PUNT Tommy Lemar F Essex J. BENGAL OPPON KICK S BENGAL OPPON KICK S BENGAL OPPON KICK G S G G S G S G S G S G S G S S G S S G S	LS 66 ENTS 84 RETURNS Casanova ararish cohnson SS ENTS OFF RETUR Jackson ararish Joiner Casanova ararish cohnson short	2777 3559 NO 30 15 2 47 26	42.1 42.4 FC 19 2 0 21 16 NO 21 15 1 1	289 141 7 437 152 YDS 509 348 88 34 15 13 11 0 1018	6 — AVG 9.6 9.4 3.5 8 8 AVG 24.2 23.2 17.6 34.0 15.0 13.0 11.0 0 22.1	60 62 LG 66t 51t 7 66t 54 LG 62 45 25 34 15 13 11 0 62	TD 1 1 0 2 0 TD 0 0 0 0 0 0 0 0 0 0 0 0 0 0 0
Net Punt PENALTIES FUNDELS-E TOUCHDOV Rushing Passing. Returns. SCORE I BENGALS OPPONENT SCORIN Horst Muhlm Doug Dressl Essex Johns Ken Andersc Chip Myers. Lemar Parris Virgil Carter	ting AvgYARDS	TD-R TD 0 6 4 3 0 0 2	1 236 6237 79	66-42.1 76-738 28-18 31 16 10 5 3 99 42 PAT	84-42 69-56 30-2 11 102 (**NA) 25 71 (**NA) 25 FG S PT 27-40 0 11 - 0 4 - 0 3 - 0 1 - 0 1 - 0 0 1	BENGAL OPPON PUNT Tommy Lear Fessex J. BENGAL OPPON RICK S BENGAL OPPON RICK BENGAL OPPON RICK BENGAL OPPON RICK BENGAL OPPON RICK BENGAL OPPON RICK BENGAL OPPON RICK BENGAL OPPON RICK BENGAL OPPON RICK BENGAL OPPON RICK BENGAL OPPON	LS 66 ENTS 84 ' RETURNS Casanova arrish ohnson LS ENTS OFF RETUR Jackson arrish Joiner Casanova wis ohnson ninis.	2777 3559 NO 30 15 2 47 26	42.1 42.4 FC 19 2 0 21 16 NO 21 15 1 1	289 141 7 437 152 YDS 509 348 88 34 15 13 11 0	6 — AVG 9.6 9.4 3.5 9.3 5.8 EVG 24.2 23.2 17.6 34.0 15.0 11.0 0.0	60 62 LG 66t 51t 7 66t 54 LG 45 25 34 15 13 11 0	TD 1 1 2 0 TD 0 0 0 0 0 0 0 0 0 0 0 0 0 0
Net Punt PenALTIES FUMBLES-E TOUCHDOV Rushing Passing, Returns. SCORE B BENGALS OPPONENT SCORIN DOUG Dressl ESSEX Johns Ken Anderso. Chip Myers Lemar Parris VIGORIA Carter Bob Trumpy Bob Trum	ing AvgYARDS	TD-R TD 0 6 4 3 0 0 2 0	1 236 6237 7937 10 1 0 1 0 0 0 0 0 0 3 0 0 0 3 0 0 0 2 0 0	66-42.1 76-738 28-18 31 16 10 5 3 99 42 PAT	84-42 69-56 30 2 11 102 (**NA) 22 FG S PT 27-40 0 11	BENGAL OPPON Tommy Lemar F Essex J BENGAL OPPON S HICK OPPON BENGAL OPPON HICK OPPON HICK S GUPON GUPON HICK GUPON HICK BENGAL OPPON HICK HICK OPPON HICK OPPON HICK OPPON HICK OPPON HICK OPPON HICK OPPON HICK OPPON HICK OPPON HICK OPPON HICK OPPON HICK OPPON HICK OPPON HICK OPPON HICK OPPON HICK OPPON HICK OPPON HICK HICK OPPON HICK HICK OPPON HICK HICK HICK OPPON HICK HICK HICK HICK HICK HICK HICK HICK	LS 66 ENTS 84 RETURNS Casanova ararish cohnson SS ENTS OFF RETUR Jackson ararish Joiner Casanova ararish cohnson short	2777 3559 NO 30 15 2 47 26	42.1 42.4 FC 19 2 0 0 21 16 NO2115	289 141 7 437 152 YDS 509 348 88 34 15 13 11 0 1018 984	6 9.6 9.4 3.5 9.3 5.8 AVG 24.2 23.2 17.6 34.0 15.0 0.0 22.1 22.4	60 62 LG 66t 51t 7 66t 54 LG 62 45 25 34 15 13 11 0 62	TD 1 1 0 0 0 0 0 0 0 0 0 0 0 0 0 0 0 0 0
Net Punt PenALTIES FUMBLES-E TOUCHDOV Rushing Passing, Returns. SCORE I BENGALS OPPONENT SCORINI HORS MUHID DOUG Dressl Essex Johns Ken Andersc Chip Myers. Lemar Parris Virgil Cartler. Bob Trumpy Tommy Cas.	Name	TD-R TD 0 6 4 3 0 0 2 0 0	1 236 6237 79	66-42.1 76-738 28-18 31 16 10 5 3 99 42 PAT	84-42 69-58 30-2 11 4 OT PT 102 (**NA) 25 71 (**NA) 25 FG S PT 27-40 0 11 - 0 0 3 - 0 0 1 - 0 0 1 - 0 0 1	BENGAL OPPON PUNT Tommy Lemar F Essex J. BENGAL OPPON KICK S S S S BENGAL OPPON KICK S BENGAL OPPON KICK S GENERAL S GENERAL S GENERAL S GUPON MER Mike Me Mik	LS 66 ENTS 84 **RETURNS** Casanova ararish cohnson	2777 3559 NO 	42.1 42.4 FC 19 2 0 21 16 NO21	289 141 7 437 152 YDS 509 348 88 34 15 13 11 0 1018 984	6 — AVG 9.6 9.4 3.5 9.3 5.8 AVG 24.2 23.2 17.6 34.0 15.0 0.0 0.0 22.1 22.4 80-39	60 62 66t 51tt 7 66t 54 62 45 34 15 13 11 0 62 34	0 0 0 TD 1 1 1 0 2 0 0 TD 0 0 0 0 0 0 0 0 0 0 0 0 0 0 0 0
Net Punt Punt Punt Punt Punt Punt Punt Pun	ing AvgYARDS	TD-R TD 0 6 4 3 0 0 2 0	1 2	66-42.1 76-738 28-18 31 16 10 5 3 99 42 PAT	84-42 69-56 30 2 1 1 102 (**NA) 25 71 (**NA) 25 FG S PT 27-40 0 11 - 0 0 4 - 0 0 1 - 0 0 1 - 0 0 1 - 0 0 1	BENGAL OPPON PUNT Tommy Lemar F SESSEX J SESSEX	LS 66 ENTS 84 ' RETURNS Casanova arrish ohnson LS ENTS OFF RETUR Jackson arrish Joiner Casanova wis ohnson ninis.	2777 3559 NO 30 2 26 NS	42.1 42.4 FC 19 2 0 21 16 NO21	289 141 7 437 152 YDS 509 348 88 34 155 13 11 0 1018 984	6 9.6 9.4 3.5 9.3 5.8 AVG 24.2 23.2 17.6 34.0 15.0 0.0 22.1 22.4	60 62 66 51t 7 7 66t 54 62 45 25 34 11 0 62 34 40-49	TD 0 0 0 0 0 0 0 0 0 0 0 0 0 0 0 0 0 0 0
Net Punt PenALTIES FUMBLES-E TOUCHDOV Rushing Passing, Returns. SCORE I BENGALS OPPONENT SCORE I BENGALS OP	ting AvgYARDS	TD-R TD 0 6 4 3 0 2 0 0 0	1 2 36 62 37 79 PTD-Rt 0 0 0 1 0 0 0 3 0 0 0 0 0 0 1 0 0 0 1 0 0 0 0	66-42.1 76-738 28-18 31 16 10 5 3 99 42 PAT	84-42 69-56 30 2 1 1 1 2 4 OT PT 102 (**NA) 22 FG S PT 27-40 0 11 - 0 4 - 0 3 - 0 1 - 0 1 - 0 1 - 0 0 1 - 0 0 1 - 0 0 1 - 0 0 1 - 0 0 1 - 0 0 1 - 0 0 1 - 0 0 1 - 0 0 1 - 0 0 1 - 0 0 1 - 0 0 1 - 0 0 1 - 0 0 1 - 0 0 1 - 0 0 1 - 0 0 1 - 0 0 1	BENGAL OPPON Tommy Lemar F Essex J BENGAL OPPON BENGAL OPPON BENGAL OPPON BENGAL OPPON BENGAL OPPON BENGAL OPPON BENGAL OPPON BENGAL OPPON Charlie Essex J Dave Le Essex J Essex J OPPON BENGAL OPPON Tommy Dave Le Essex J OPPON F BENGAL OPPON HICK BENGAL HICK BENGAL OPPON HICK BENGAL HICK	LS 66 ENTS 84 RETURNS Casanova arrish obnson LS ENTS OFF RETUR Jackson arrish Joliner Casanova wis Joliner Casanova LS ENTS OFF RETUR Jackson larrish Joliner Casanova Joliner Casanova Joliner Casanova Johnson lily LS ENTS OGOALS Uhlmann LS	2777 3559 NO 	42.1 42.4 FC 19 2 0 0 21 16 NO	289 141 7 437 152 YDS 509 348 88 34 15 13 11 0 1018 984 0-29 6-10 6-10	6 — AVG 9.6 9.4 3.5 9.3 5.8 AVG 24.2 23.2 17.6 34.0 15.0 0.0 22.1 22.4 22.1 22.1 29.12	60 62 66t 51t 7 66t 54t 65 445 62 34 15 13 11 0 62 34 40-49 5-8 5-8	TD 1 1 1 1 0 0 0 0 0 0 0 0 0 0 0 0 0 0 0
Net Punt PenALTIES FUMBLES-E TOUCHDOV Rushing Passing . Returns . SCORE I BENGALS OPPONENT SCORINHOTS E SEEV John Ken Andersc Chip Myers Lemar Parris Virgil Carter . Bob Trumpy Cass Bruce Cosle Neal Craig Jac	YARDS	TD-R TD 0 6 4 3 0 0 2 0 0 1 0	1 2 3 6 62 3 79 PTD-Rt 0 0 0 1 0 0 0 1 0 0 1 0 0 1 0 0 1	66-42.1 76-738 28-18 31 16 10 5 3 99 42 PAT	84-42 69-58 30-2 11 102 (**NA) 25 71 (**NA) 25 FG S PT 27-40 0 11 - 0 0 4 - 0 0 1 - 0 0 0 1 - 0 0 0 1 - 0 0 0 0 1 - 0 0 0 0 0 1	BENGAL OPPON PUNT Tommy Lemar F SENGAL OPPON BENGAL OPPON BENGAL OPPON KICK S BENGAL OPPON BENGAL OPPON BENGAL OPPON BENGAL OPPON BENGAL OPPON BENGAL OPPON F Chaffie G BENGAL OPPON F Chaffie Tommy Dave Le BENGAL OPPON Hike Ke BENGAL OPPON Horst M BENGAL OPPON Horst M BENGAL OPPON Horst M G G G G G G G G G G G G G G G G G G G	LS 66 ENTS 84 RETURNS Casanova arrarish phnson LS ENTS OFF RETUR Jackson arrish Jackson arrish Jackson bronson Jackson bronso	2777 3559 NO 30 26 NS 26 NS	42.1 42.4 FC 19 2 0 21 16 NO21 115	289 141 7 437 152 YDS 509 348 88 34 15 13 11 0 1018 984 0-29 36-10	6 — AVG 9.6 9.4 3.5 9.3 5.8 AVG 24.2 23.2 17.6 34.0 15.0 13.0 11.0 22.1 22.4 80-39 9-12 32G, 34G	60 62 LG 66t 51t 7 66t 54 LG 62 45 525 34 15 13 11 0 62 34 5-8 5-8 , 41G),	TD 1 1 1 0 0 0 0 0 0 0 0 0 0 0 0 0 0 0 0 0
Net Punt PenALTIES FUMBLES-E TOUCHDOV Rushing Passing, Returns. SCORE I BENGALS OPPONENT SCORE I BENGALS OP	Head	TD-R TD 0 6 4 3 0 0 2 0 0 1 0 0 0	1 236 6237 79 PTD-Rt 0 0 0 1 0 0 0 0 1 1 0 0 0 0 1 0 0 0 0	6-42.1	84-42 69-56 30 2 1 1 1 2 4 OT PT 102 (**NA) 22 FG S PT 27-40 0 11 - 0 4 - 0 3 - 0 1 - 0 1 - 0 0 - 0 0 - 0 0 - 0 0 - 0 0 - 0 0 - 0 0 - 0 0 - 0 0 - 0 0 - 0 0 - 0 0 - 0 0	## BENGAL OPPON ### DESTRICT OPP	LS 66 ENTS 84 RETURNS Casanova arrish obnson LS ENTS OFF RETUR Jackson arrish Joliner Casanova wis Joliner Casanova LS ENTS OFF RETUR Jackson larrish Joliner Casanova Joliner Casanova Joliner Casanova Johnson lily LS ENTS OGOALS Uhlmann LS	2777 3559 NO 	42.1 42.4 FC 19 2 2 0 21 16 NO21 15 1 1 1 1 7 7 (G), (32, 33, 12G	289 141 7 437 152 YDS 509 348 88 34 15 13 11 0 1018 984 0-29 6-10 6-10 2G, 20G,), (25G,	6 — AVG 9.6 9.4 3.5 9.3 5.8 AVG 24.2 23.2 17.6 34.0 15.0 0.0 0.0 22.1 22.4 80-39 9-12 9-12 9-12 9-12 25N, 21N	60 62 LG 66t 51t 7 66t 54 LG 62 45 25 34 15 13 11 0 62 4 5-8 5-8 , 41G), 17N),	TD 1 1 1 1 0 0 0 0 0 0 0 0 0 0 0 0 0 0 0
Net Punt PenALTIES FUMBLES-E TOUCHDOV Rushing Passing, Returns. SCORE I BENGALS OPPONENT SCORINI HORS MAID DOUG Dress Essex Johns Ken Andersc Chip Myers. Lemar Parris Virgil Carter. Bob Trumpy Tommy Cass Bruce Cosle Neal Craig Jess Phillips Speedy Tho Sherman WI BENGALS	March Marc	TD-R TD 0 6 4 3 0 0 0 0 1 0 1 1 0 16	1 236 6237 7937 7930 0 0 0 0 0 0 0 0 0 0 0 0 0 0 0 0	6-42.1	84-42 69-56 30 2 11 4 OT PT 102 (**NA) 25 FG S PT 27-40 0 11 - 0 0 4 - 0 0 1	BENGA	LS 66 ENTS 84 RETURNS Casanova arrish ohnson LS ENTS 96 ENTS 97 OFF RETUR Jackson arrish Joiner Casanova wis ohnson ninis. Illy LS ENTS 97 OGOALS uhlmann LS Muhlmann N, 30N), (49N), (49N),	2777 3559 NO 30 30 30 47 26 NS	42.1 42.4 FC 19 2 2 0 0 116 NO21	289 141 7 437 152 YDS 509 348 88 34 15 13 11 0 1018 984 0-29 6-10 6-10 6-10 (SG, 20G,), (25G,), (39G,), (39G, S), (39G, S), (39G, S), (39G, S), (39G, S), (39G, S), (39G, S)	6 — AVG 9.6 9.4 3.5 9.3 5.8 AVG 24.2 23.2 17.6 34.0 15.0 0.0 0.0 22.1 22.4 80-39 9-12 9-12 9-12 9-12 25N, 21N	60 62 LG 66t 51t 7 66t 54 LG 62 45 25 34 15 13 11 0 62 4 5-8 5-8 , 41G), 17N),	TD 1 1 1 1 0 0 0 0 0 0 0 0 0 0 0 0 0 0 0
Net Punt PenALTIES FUMBLES-E TOUCHDOV Rushing Passing, Returns. SCORE I BENGALS OPPONENT SCORINI HORS Whalf TO DOUG Dress Essex Johns Ken Andersc Chip Myers. Lemar Parris Virgil Carder, Both Carden Parris Parris Cosle Neal Craig. Jess Phillips Speedy Tho Speedy Tho Sheman William Speedy Tho Sheman Speedy	Head	TD-R TD 0 6 4 3 0 0 2 0 0 0 1 0 0 1 1 0 1 1 1	1 2 36 62 37 79 10 10 10 10 10 10 10 10 10 10 10 10 10	6-42.1	84-42 69-56 30 2 1 1 1 2 4 OT PT 102 (**NA) 22 FG S PT 27-40 0 11 - 0 4 - 0 3 - 0 1 - 0 1 - 0 0 - 0 0 - 0 0 - 0 0 - 0 0 - 0 0 - 0 0 - 0 0 - 0 0 - 0 0 - 0 0 - 0 0 - 0 0	BENGA	LS 66 ENTS 84 RETURNS Casanova arrish obnson LS ENTS OFF RETUR Jackson arrish Joiner Casanova wis LS ENTS OFF RETUR Jackson brians Joiner Casanova brians Joiner Casanova brians Joiner Casanova brians Joiner LS Wuhlmann LS Wuhlmann LS Muhlmann LS	2777 3559 NO 30 30 30 47 26 NS	42.1 42.4 FC 19 2 2 0 0 116 NO21	289 141 7 437 152 YDS 509 348 88 34 15 13 11 0 1018 984 0-29 6-10 6-10 6-10 (SG, 20G,), (25G,), (39G,), (39G, S), (39G, S), (39G, S), (39G, S), (39G, S), (39G, S), (39G, S)	6 — AVG 9.6 9.4 3.5 9.3 5.8 AVG 24.2 23.2 17.6 34.0 15.0 0.0 0.0 22.1 22.4 80-39 9-12 9-12 9-12 9-12 25N, 21N	60 62 LG 66t 51t 7 66t 54 LG 62 45 25 34 15 13 11 0 62 4 5-8 5-8 , 41G), 17N),	TD 1 1 1 1 0 0 0 0 0 0 0 0 0 0 0 0 0 0 0
Net Punt PenALTIES FUMBLES-ES TOUCHDOV Rushing Passing, Returns. SCORE I BENGALS OPPONENT SCORINI HORS MAININ DOUG Dress Essex Johns Ken Anders. Chip Myes Bob Trumpy Tommy Cass Prillips Speedy Tho Sheman WI BENGALS OPPONENT Two-poin PASSING	ting AvgYARDS	TD-R TD 0 6 4 3 0 0 0 1 0 1 1 0 16 11 sions: (N	1 236 6237 79	66-42.1 66-738 28-18 28-18 31 	84-42 69-56 30 2 11 102 (**NA) 22 FG S PT 27-40 0 11 - 0 4 - 0 3 - 0 0 1 - 0 0 0 1 - 0 0 0 1 - 0 0 0 0 1 - 0 0 0 0 0 0 0 - 0 0 0 0 0 0 0 - 0 0 0 0	BENGA	LS 66 ENTS 84 RETURNS Casanova arrish obnson LS ENTS OFF RETUR Jackson arrish Joiner Casanova wis LS ENTS OFF RETUR Jackson brians Joiner Casanova brians Joiner Casanova brians Joiner Casanova brians Joiner LS Wuhlmann LS Wuhlmann LS Muhlmann LS	2777 3559 NO 30 30 30 47 26 NS	42.1 42.4 FC 19 2 2 0 0 116 NO21	289 141 7 437 152 YDS 509 348 88 34 15 13 11 0 1018 984 9-29 66-10 66-10 66-20G, 20G,), (25G, 5), (39G, 33G).	6 — AVG 9.6 9.4 3.5 9.3 5.8 AVG 24.2 23.2 17.6 34.0 15.0 0.0 0.0 22.1 22.4 80-39 9-12 9-12 9-12 9-12 25N, 21N	60 62 66t 51t 7 66t 54	TD 1 1 1 1 0 0 0 0 0 0 0 0 0 0 0 0 0 0 0
Net Punt PENALTIES FUMBLES-E TOUCHDOV Rushing Passing, Returns. SCORE I BENGALS OPPONENT SCORINI HORS MAIN DOUG DIES ESSEX Johns Ken Andersc Chip Myers. Lemar Parris Virgil Carther, Bold Carther, Bold Carther, Speedy Tho Sherman Wi BENGALS OPPONENT Two-poin PASSING Ken Andersc Ken Andersc	March Marc	TD-R TD 0 6 4 3 0 0 2 0 0 1 1 0 16 11 sions: (N	1 2 3 6 62 3 79 P-P TD-Rt 0 0 0 1 0 0 0 0 1 1 0 0 0 1 1 0 0 0 1 1 0 0 0 1 1 0 0 0 1 1 0 5 11 2 VA***).	6-42.1	84-42 69-56 30-2 11 102 (**NA) 25 71 (**NA) 25 71 (**NA) 25 71 (**NA) 25 10	A	LS 66 ENTS 84 RETURNS Casanova arrish hohsoon LS. ENTS DFF RETUR Jackson arrish Joiner Casanova wis hohsoon his. ENTS DFF RETUR Jackson Brainsh Joiner Casanova wis hohsoon his. ENTS DFF RETUR Jackson Brainsh Joiner Casanova Wis hohsoon his hohso	2777 3559 NO 	42.1 42.4 FC 19 2 0 211 166 NO	289 141 7 437 152 YDS 509 348 8 34 15 13 11 0 1018 984 10-29 (36-10 107, 32-G) 108-G, 20G, 0, (25G, 0), (39G, 0), (6 — AVG 9.6 9.4 3.5 9.3 5.8 AVG 24.2 23.2 17.6 34.0 15.0 0.0 22.1 13.0 0.0 22.1 22.4 80-39 9-12 9-12 9-12 9-12 9-12 9-14 SOURD AND AND AND AND AND AND AND AND AND AN	60 62 LG 66t 51t 7 7 66t 54	TD 1 1 1 0 0 0 0 0 0 0 0 0 0 0 0 0 0 0 0
Net Punt PenALTIES FUMBLES-E TOUCHDOW Rushing Passing, Returns. SCORE I BENGALS OPPONENT MORE TO PROPERT FOR THE PASSING FURTHER TO PROPERT FOR THE PASSING PASSIN	High No. High No.	TD-R TD 0 6 4 3 0 0 2 0 0 1 1 0 16 11 sions: (N	1 236 6237 79 P-P TD-Rt 0 0 0 1 0 0 0 0 1 1 0 0 0 0 1 1 0 0 0 0 1 1 0 0 0 0 1 1 0 0 0 0 1 1 0 0 0 0 1 1 0 0 0 0 1 1 0	66-42.1	84-42 69-56 30 2 1 1 102 (**NA) 25 71 (**NA) 22 FG S PT 27-40 0 11 - 0 4 - 0 3 - 0 0 1 - 0 0 5	## BENGAL OPPON ### DENGAL OPPON ### DEN	LS 66 ENTS 84 ** RETURNS Casanova arrish obnson LS ENTS **OFF RETUR Jackson arrish Joiner Casanova wis LS ENTS **OFF RETUR Jackson bright b	2777 3559 NO	42.1 42.4 FC 199 2 2 0 0 211 16 NO2111	289 1411 7 437 457 457 152 YDS 509 348 88 84 155 133 11 0 1018 984 984 90-29 66-10 6-10 6-10, (25 C, 20G, 5), (25 G, 3) (39	6 — AVG 9.6 9.4 3.5 9.3 5.8 AVG 24.2 23.2 17.6 34.0 15.0 0.0 22.1 22.4 30-39 9-12 9-12 32G, 34G 26N, 21N 14G, 39N	60 62 LG 661 511 7 661 54 LG 62 45 25 34 15 33 11 0 62 34 410-49 5-8 5-8 ,41(5), (50N	TD 1 1 1 1 0 0 2 2 0 0 0 0 0 0 0 0 0 0 0 0
Net Punt Punt PenALTIES FUMBLES-E TOUCHDOV Rushing Passing, Returns. SCORE I BENGALS OPPONENT SCORINIM Doug Dressl Essex Johns Ken Anderso. Chip Myers. Lemar Parris Virgil Carter. Jess Phillips Speedy Thous Passing Punce Cosle Net Passing Punce Cosle Net Passing Punce Cosle Net Passing Punce Cosle Net Passing Pas	ting AvgYARDS	TD-R TD 0 6 4 3 0 0 2 0 0 1 1 0 16 11 sions: (N	1 236 6237 7937 7937 7937 7937 7937 7937 7937 7937 7937 7937 7937 7937 7937 7937 0 0 0 1 0 0 0 0 1 0 0 0 0 1 0 0 0 0 0	6-42.1	84-42 69-56 30 2 11 102 (**NA) 25 FG S PT 27-40 0 11 - 0 0 1 -	Addition	LS 66 ENTS 84 ** RETURNS Casanova arrarish phnson	2777 3559 NO 30 30 15 2 2 47 66 KS 1-1-1 66 67 (51B, 38 68 (51B, 46G) 11G, 46G	42.1 42.4 FC 19 2 2 0 0 21 16 NO	289 141 7 437 152 YDS 509 348 88 34 15 13 11 0 1018 984 984 0-29 (25G, 20G,), (25G, 3), (39G, 33GG).	6 — AVG 9.6 9.4 3.5 9.3 5.8 AVG 24.2 23.2 17.6 34.0 15.0 13.0 0.0 22.1 22.4 30-39 9-12 9-12 32G, 34G 26N, 21N 14G, 39N	60 62 LG 66t 51t 7 7 66t 54 LG 62 45 25 34 15 13 11 10 62 45 8 8 ,41G), (50N 49 5-8 6-37 0-0 0-0	TD 1 1 1 0 2 2 0 0 0 0 0 0 0 0 0 0 0 0 0 0
Net Punt PenALTIES FUMBLES-ES TOUCHDOV Rushing Passing, Returns. SCORE I BENGALS OPPONENT SCORINI HORS Whole Posses Johns Ken Andersc Chip Myers. Lemar Parris Virgil Cartler, Bob Trumpy Tommy Cas: Bruce Cosle Neal Craig. Jess Phillips Speedy Tho Sherman Will BENGALS OPPONENT Two-point PASSINC Ken Andersc Virgil Cartler, Fred Willis BENGALS BENGALS	High No. High No.	TD-R TD 0 6 4 3 0 0 2 0 0 1 1 0 16 11 sions: (N	1 236 6237 79	6-42.1	84-42 69-56 30 2 11 102 (**NA) 22 71 (**NA) 22 FG S PT 27-40 0 11 - 0 0 1 - 0	## BENGAL OPPON ### DENGAL OPPON ### DEN	LS 66 ENTS 84 ** RETURNS Casanova arrish obnson LS ENTS **OFF RETUR Jackson arrish Joiner Casanova wis LS ENTS **OFF RETUR Jackson bright b	2777 3559 NO	42.1 42.4 FC 199 2 2 0 0 211 16 NO2111	289 1411 7 437 152 YDS 509 348 8 8 8 8 4 15 13 11 0 118 984 15 6-10 16G, 20G,), (25G, s), (39G,) (36G, 20G,) (36G, 20	6 — AVG 9.6 9.4 3.5 9.3 5.8 AVG 24.2 23.2 17.6 34.0 15.0 13.0 0.0 22.1 22.4 80-39 9-12 9-12 9-12 9-12 9-12 9-14 SON, 21N 14G, 39N	60 62 LG 661 511 7 661 54 LG 62 45 25 34 15 33 11 0 62 34 410-49 5-8 5-8 ,41(5), (50N	TD 1 1 1 1 0 0 2 2 0 0 0 0 0 0 0 0 0 0 0 0

USUAL STARTERS							
OFFE	NSE	DEFE	INSE				
WR	Speedy Thomas	LDE	Royce Berry				
LOT	Stan Walters	LDT	Mike Reid				
LG	Howard Fest	RDT	Steve Chomyszak				
С	Bob Johnson	RDE	Sherman White				
RG	Pat Matson	LLB	Al Beauchamp				
ROT	Vernon Holland	MLB	Bill Bergey				
TE	Bob Trumpy	RLB	Ken Avery				
WR	Chip Myers	LCB	Lemar Parrish				
QB	Ken Anderson	RCB	Ken Riley				
RB	Essex Johnson	LS	Neal Craig				
RB	Doug Dressler	RS	Tommy Casanova				

ST AT TT SKS-YDS INT-YDS PD FF FR-YDS (NA^) ..

^{*} NOTE: Time of possession was not recorded until 1977.

^{**} NOTE: Overtime was not employed for regular-season games in the NFL until 1974.

^{***} NOTE: The two-point conversion was not instituted in the NFL until 1994.

NOTE: Regular-season defensive statistics were not kept regularly until 1976.

RECORD: 10-4-0 ATT

195

254

26

10

..515 ..459

REC

45 843

45

29 435

28 356 214

.13

180 2439

182 2240

NO YDS

18

12 198

5 2

14 333

NO YDS

39

42 1170

1-19

.5-5

Horst Muhlmann: (21G), (39N, 27G, 51N), (42N, 34N, 26N), (38G), (41G, 20G, 52N, 20G, 19G), (32N, 57N), (41G, 17G), (29G), (35G, 33N, 36G, 47N, 33G), (16G, 51G), (—), (22G, 38G), (45G, 10G),

INT%

3.6 0.0 78t

3.6 78t

5.3 67

YDS AVG

2790 2790 41.0 41.0

NO

.25

.27

NO

68

. 68

.77 3214 41.7 YDS

997

988

122 97 39

11

-11

2236 1807

YDS

347

123 77 28

12

33 50

4

52 10 2

15 0

166

IET TB

YDS

200

119 12 2

123

173

143

40

0

LG

11

876

20-29

6-7

LG AVG

46

26

15 17 11

8 5 0

46 52 13 15

LG TD

39

5 15 0

60 0 60

27

47

29 27

103t

4-6 1-4

SKD-YDS

24-163

24-163

43-342

0-0 45.1

5.1 3.9

5.5 3.7 3.9

3.7 -2.3

-5.5

4.3

AVG

18.7 77t 9

7.7

15.0 53

12.7

16.5

13.7 11.0

14 0

12.0 12t

4.0

13.6 78t

12.3 67

AVG

8.3 16

16.7 22 4 30 10

13

26.0

5.0

10

15.0

92 30 37 0

16.5

IN-20

8.0 47

3.0

2.0

46

AVG

21.6 27 0

20.4

20.0

0.0 0 0

22.5 27.9

5-9

TD

0

0

5 3 0

0

0

0

18

0

0

0

0

0

TD

0

0 0

Λ

TD

0

0

50+

1-4 4-6

RAT

81.2

61.3

RUSHING

Essex Johnson

Boobie Clark

Lenvil Elliott

Ken Anderson

Reece Morrison

Joe Wilson.

Dave Lewis

Isaac Curtis.

OPPONENTS RECEIVING

Isaac Curtis.

Boobie Clark

Bob Trumpy

Essex Johnson

Charlie Joiner

Bruce Coslet Chip Myers

Tim George

Lenvil Elliott

BENGALS

Bill Bergey

Al Beauchamp

Neal Craig Lemar Parrish

Ken Avery..... Bernard Jackson

Ken Riley

BENGALS

OPPONENTS

PUNTING

OPPONENTS

Lemar Parrish.

Tommy Casanova

Lyle Blackwood.

Dave Lewis

OPPONENTS

Bernard Jackson. Joe Wilson.

Lemar Parrish

Bruce Coslet

OPPONENTS

FIELD GOALS

TD

18 0

18 9

TD%

5.5

0.0

5.4 2.7 INT

12 0

12

18

Horst Muhlmann ..

BENGALS

BENGALS

(40G, 11G).

DS/ATT

7.38

3.67

7.35

6.63

PUNT RETURNS

KICKOFF RETURNS

Dave Lewis

BENGALS

Reece Morrison

OPPONENTS

Tommy Casanova

INTERCEPTIONS

BENGALS

HEAD COACH: PAUL BROWN	
(BENGALS WON AFC CENTRAL DIVISION; SEE POSTSEASON	
PORTION OF TEAM HISTORY SECTION FOR POSTSEASON STATS)	

DATE	W-L	SCORE	OPPONENT	ATTENDANCE				
9-16-73	L	10-28	at Denver	49,059				
9-23-73	W	24-10	HOUSTON	51,823				
9-30-73	W	20-13	at San Diego	46,733				
10-7-73	L	10-17	at Cleveland	70,805				
10-14-73	W	19-7	PITTSBURGH	55,819				
10-21-73	W	14-6	KANSAS CITY	56,397				
10-28-73	L	13-20	at Pittsburgh	45,761				
11-4-73	L	10-38	at Dallas	54,944				
11-11-73	W	16-13	at Buffalo	76,927				
11-18-73	W	20-14	N.Y. JETS	55,745				
11-25-73	W	42-24	ST. LOUIS	50,918				
12-2-73	W	27-0	MINNESOTA	57,859				
12-9-73	W	34-17	CLEVELAND	58,266				
12-16-73	W	27-24	at Houston	21,955				
TEAM S	TATIS	STICS	BENGALS	OPPONENTS				
TOTAL FIR	OT DOM	110	050	040				

12-10-73	VV	21-24	at Houston	21,955
TEAM S	TATIST	rics	BENGALS	OPPONENTS
TOTAL FIR	ST DOWN	IS	252	219
Rushing	1		124	109
			108	97
Penalty			20	13
3rd Dov	n: Made-A	4tt		_
				_
				_
4th Dow	n Pct			_
			(*NA)	(*NA)
TOTAL NE	ΓYARDS.		4512	3705
			322.3	264.6
			871	840
			5.2	4.4
			2236	1807
			159.7	129.1
			515	459
			2276	1898
Avg. Pe	r Game		162.6	135.6
			24-163	43-342
			2439	2240
			332-180	338-182
			54.2	53.8
Had Inte	ercepted		12	18
			68-41.0	77-41.7
			.	
PENALTIES	S-YARDS.		83-799	78-710
			25-14	31-16
			32	27
			13	15
			18	9
Returns			1	3

110101110								U
SCORE BY PE	RIO	DS		1 2	3	4	0.	T PTS
BENGALS OPPONENTS					79 58		(**NA (**NA	
SCORING	TD	TD-R	TD-P	TD-Rt	PAT	F	GS	PTS
Horst Muhlmann	0	0	0	0	31-32	21-	31 (94
Isaac Curtis	9	0	9	0	_		— (54
Boobie Clark	8	8	0	0	_		— () 48
Essex Johnson	7	4	3	0	_		_ () 42
Bob Trumpy	5	0	5	0	_		_ (30
Lenvil Elliott	2	1	1	0	_		_ () 12
Lemar Parrish	1	0	0	1	_		_ () 6
BENGALS	32	13	18	1	31-32	21-	31 (286
OPPONENTS	27	15	9	3	27-27	14-	23 (231

OPPONENTS27	15	9	3	27-27	•
Two-noint conver	sions:	(NA***)			

PASSING

Ken Anderson

Greg Cook	.3 1	11	33.3
BENGALS33		2439	54.2
OPPONENTS33	38 182	2240	53.8
* NOTE: Time of possession was n	not recorded i	ıntil 1977	

ATT

329

**	NOTE: Overtime was not employed for regular-season games in the NFL until 1974.

CMP

179

YDS

2428

54 4

33.3

	USUAL STARTERS									
OFF	ENSE	DEFE	DEFENSE							
WR	Tim George,	LDE	Royce Berry							
	Charlie Joiner,	LDT	Mike Reid							
	Chip Myers	RDT	Ron Carpenter							
LOT	Rufus Mayes	RDE	Sherman White							
LG	Howard Fest	LLB	Al Beauchamp							
С	Bob Johnson	MLB	Bill Bergey							
RG	Pat Matson	RLB	Ron Pritchard							
ROT	Vernon Holland	LCB	Lemar Parrish							
TE	Bob Trumpy	RCB	Ken Riley							
WR	Isaac Curtis	LS	Neal Craig							
QB	Ken Anderson	RS	Tommy Casanova							
HB	Essex Johnson		-							
FB	Boobie Clark									

DEFENSE	ST AT	TT SK	S-YDS	INT-YDS	PD	FF	FR-YDS
(NA^)	— —	_	_	_	_	_	_

^{***} NOTE: The two-point conversion was not instituted in the NFL until 1994.

[^] NOTE: Regular-season defensive statistics were not kept regularly until 1976.

									RE	COI	RD:	7-7	<u>'-0</u>		
	HEAD	COACH: P	AUL BRO	OWN			RUSH				ATT	YDS	AVG	LG	TD
DATE W-	L SCOR	E OP	PONENT	Г А	TTEN	DANCE						375		29	0
	N 33		EVELAN			53,113						345 314		26 20	1
	L 17-2		N DIEGO			51,178						312		22	5
	N 21 N 28-1		San Fran SHINGT			49,895 56,175						255		17	2
	N 26- N 34-2		Cleveland			70,897	Ed Willi	ams			58	238	4.1	18	3
	L 27-3		Dakland	•		51,821						62		20	0
	L 21-3		USTON			55,434						44		11	0
	N 24-		Baltimore			36,110						20 8		8 8t	0 1
	N 17-1		TSBUR(SH		57,532						5		5	0
	L 3-2 N 33		Houston NSAS CI	TV		44,054 49,777	BENGA	LS			445	1978	4.4	29	14
	V 35-2		Miami			71.962	OPPON	IENTS			497	2152	4.3	54	16
	L 19-2		TROIT			45,159	RECE	IVING	;		REC	YDS	AVG	LG	TD
12-14-74	L 3-2	27 at F	Pittsburgh	1		42,878	Chip M	/ers			32	383	12.0	22	1
TEAM STAT	FISTICS		BENG	ALS	OPPOI	NENTS	Isaac C	urtis			30	633	21.1	77t	10
TOTAL FIRST D	OWNS			260		256						196 390		23 65t	0 1
						127						194		23	1
						109						330		41	2
						20						171		32	ō
						_						187		28t	1
						_						98		19t	1
						_						85		27t	1
POSSESSION A						(*NA)						79 24		60 18	0
TOTAL NET YAF						3942			 1			22		22	0
						281.6 892						9		9	Ö
						4.4	Bob Jol	nson			1	3	3.0	3	0
NET YARDS RU						2152						2804		77t	18
Avg. Per Gar	me			41.3		153.7						2110		64	13
						497			TIONS		NO	YDS		LG	TD
NET YARDS PA						1790 127.9						33		19	0
						36-320			/a			26		26	0
						2110						34 17		34 17	0
					3	59-186			l 			110		34	0
						51.8						140		40	ő
						9	PUNT			YDS		NET			BLK.
PUNTS-AVG						81-37.8				2701	40.9	NL I	10 -	- 53	0
PENALTIES-YAI						77-640			66 66	2701	40.9	_	10 -		0
FUMBLES-BALL						23-11			81		37.8	_			_
TOUCHDOWNS						30		RETU		NO	FC	YDS	S AVG	LG	TD
						16							-	-	
						13 1			/a		2 1	265 338			0 2
											3	29			0
SCORE BY				3 4		PTS	BENGA	LS		52	6	632			
BENGALS OPPONENTS				60 78 70 89		283 259	OPPON	IENTS		41	_	457	7 11.1	_	0
		TD-R TD-P		PAT	FG S				ETURN		NO	YDS	AVG	LG	TD
SCORING				32-35 1					1			682		45	0
Horst Muhlmann Isaac Curtis		0 0 0 10	0	32-35 1	1-18 (— (243		28	0
Boobie Clark		5 1	0	_	_ (a			64 48		24 48	0
Ed Williams		3 1	Ö	_	_ (·a			36		21	0
Lemar Parrish	3	0 0	3	_	_ (18						33		22	Ö
Ken Anderson	2	2 0	0	_	- (Doug D	ressler			3	32		18	0
Doug Dressler		2 0	0	_		12						17		17	0
Lenvil Elliott Bob Trumpy		1 1 0 2	0	_	_ (1157		2	0
Wayne Clark	1	1 0	Ö	_	_ (1157 1198		48	0
Essex Johnson .		0 1	0	_	_ (GOA						40.40	-
Charlie Joiner		0 1	0	_	— (1-1		0-29	30-39	40-49	50+
Bob Maddox		0 0 0 1	1 0	_	_ (2-2 2-2	5-9 5-9	3-6 3-6	0-0 0-0
Chip Myers Ron Carpenter		0 1 0 0	0	_	_ '										
BENGALS		14 18		32-36 1			(40R 1	RG 33R	mann:	(32G), (34IN, 3 16NN (4G), (— 30N) /	-), (—), (4: 29G), (42	OIN), (—), (—), 40G
OPPONENTS	30	16 13		28-30 1				38B, 32G		(200, -	701 1), (0011), (230), (42	0, 040	, 400,
Two-point o	convers	ions: (NA**).				7, (,	,						
PASSING		ATT	CMP	YDS	CN	IP%	YDS/ATT	TD	TD%	INT	INT%	L L	3 SKD	-YDS	RAT

	USUAL STARTERS									
	ENSE	DEFE								
WR	Isaac Curtis	LDE	Ken Johnson							
LOT	Rufus Mayes	LDT	Mike Reid							
LG	Howard Fest	RDT	Ron Carpenter							
С	Bob Johnson	RDE	Sherman White							
RG	John Shinners,	LLB	Al Beauchamp							
	Pat Matson	MLB	Doug Adams,							
ROT	Stan Walters		Jim LeClair,							
TE	Bob Trumpy		Ken Avery							
WR	Charlie Joiner	RLB	Ron Pritchard							
QB	Ken Anderson	LCB	Lemar Parrish							
RB	Charlie Davis	RCB	Ken Riley							
RB	Boobie Clark	LS	Bernard Jackson							
		RS	Tommy Casanova							

DEFENSE ST AT TT SKS-YDS INT-YDS PD FF FR-YDS (NA***).

Ken Anderson ... Wayne Clark ...

Dave Green . Lenvil Elliott. BENGALS..... ..32822

.353

64.9 40.9 50.0 100.0 63.5 51.8

2804 2110

213 9

224 186

8.13 4.45 11.00 17.00 7.94 5.88

5.5 0.0 0.0 0.0 5.1 3.6

3.0 13.6 0.0 0.0 3.7 2.5 77t 19 22 17 77t 64 36-292 1-1 0-0 0-0 37-293 36-320

95.7 15.2 89.6 118.8 89.7 71.4

^{*} NOTE: Time of possession was not recorded until 1977.

** NOTE: The two-point conversion was not instituted in the NFL until 1994.

^{***} NOTE: Regular-season defensive statistics were not kept regularly until 1976.

RECORD: 11-3-0

HEAD COACH: PAUL BROWN
(BENGALS WERE WILD CARD QUALIFIER; SEE POSTSEASON
ORTION OF TEAM HISTORY SECTION FOR POSTSEASON STATS)

OPPONENT

ATTENDANCE

SCORE

DATE

	W-L	SCOR	E	OPP	ONE	TI	Α	ITEND.	ANCE
9-21-75	W	24-1	7	CLE	VELA	ND		5	52,874
9-28-75	W	21-	0	at No	ew Orl	eans		5	52,531
10-5-75	W	21-1		at H	oustor	1			15,321
10-12-75	W	27-1				LAND			51,220
10-19-75	W	14-1	-		LAND)			18,122
10-26-75	W	21-1			lanta				15,811
11-2-75	L	24-3	-		SBUF	RGH			8,418
11-9-75	W	17-1			enver				19,919
11-17-75	W	33-2			FALO				6,666
11-23-75	L	23-3			evelar				6,427
11-30-75	W	23-1			ISTON				16,128
12-7-75	W	31-			niladel				6,984
12-13-75	L	14-3			ttsburg				18,889
12-21-75	W	47-1	/	SAN	DIEG				16,474
TEAM S	TATIS	TICS			BEN	IGALS	(PPON	ENTS
TOTAL FIRS	ST DOW	NS				295			241
									115
									107
									19
									_
									_
									_
4th Dow	n Pct								(*****
POSSESSIO									(*NA)
TOTAL NET	YARDS	i				5060			3923
Avg. Pei	Game.					.361.4			280.2
I otal Pla	ays					966			889
AVg. Pei	Play	NO.				5.2			4.4
NET YARDS	Como	NG				IOI9			2194 156.7
									473
NET YARDS									1729
									123.5
									123.3
Cookod	Varda I a	not.				21 256			7 272
								2	27-272
Gross Y	ards					3497			2001
Gross Ya AttCom	ards pletions				43	3497 33-255			2001 39-175
Gross Y AttCom Complet	ards pletions ion Pct.				43	3497 33-255 58.9			2001 39-175 45.0
Gross Ya AttCom Complet Had Inte	ards pletions ion Pct. rcepted				43	3497 33-255 58.9 14		38	2001 39-175 45.0 22
Gross Ya AttCom Complet Had Inte PUNTS-AVO	ards opletions ion Pct. orcepted G				43	3497 33-255 58.9 14 68-39.0		38	2001 39-175 45.0
Gross Y: AttCom Complet Had Inte PUNTS-AVO Net Pun	ards ppletions ion Pct. rcepted 3ting Avg				43	3497 33-255 58.9 14 68-39.0		38 7	2001 89-175 45.0 22 7-40.9
Gross Y: AttCom Complet Had Inte PUNTS-AVO Net Pun	ards ppletions ion Pct. rcepted 3ting Avg				43	3497 33-255 58.9 14 68-39.0		38 7	2001 39-175 45.0 22
Gross Y. AttCom Complet Had Inte PUNTS-AVC Net Pun PENALTIES FUMBLES-E	ards npletions ion Pct. rcepted Gting Avg i-YARDS BALLS L	3			6	3497 33-255 58.9 14 88-39.0 — 88-783		38 7	2001 39-175 45.0 22 7-40.9 —
Gross Y. AttCom Complet Had Inte PUNTS-AVC Net Pun PENALTIES FUMBLES-E TOUCHDON	ards npletions ion Pct. rcepted 3ting Avg i-YARDS BALLS L WNS	S			43	3497 33-255 58.9 14 88-39.0 — 88-783 31-20		38 7	2001 39-175 45.0 22 7-40.9 — 91-824 39-22
Gross Y. AttCom Complet Had Inte PUNTS-AVC Net Pun PENALTIES FUMBLES-E TOUCHDON Rushing	ards npletions ion Pct. rcepted 3ting Avg i-YARDS BALLS L VNS	3 OST			6	3497 33-255 58.9 14 88-39.0 — 88-783 31-20 45		38 7	2001 39-175 45.0 22 7-40.9 — 91-824 39-22 30
Gross Y. AttCom Complet Had Inte PUNTS-AVC Net Pun PENALTIES FUMBLES-E TOUCHDOV Rushing Passing	ards npletions ion Pct. rcepted 3ting Avg S-YARDS BALLS L WNS	3			6	3497 33-255 58.9 14 88-39.0 — 88-783 .31-20 45 20		38 7	2001 39-175 45.0 22 7-40.9 — 91-824 39-22 30 15
Gross Y. AttCom Complet Had Inte PUNTS-AVC Net Pun PENALTIES FUMBLES-E TOUCHDOV Rushing Passing	ardsnpletions ion Pct. ircepted 3ting Avg i-YARDS BALLS L	S			6	3497 33-255 58.9 14 88-39.0 — 88-783 .31-20 45 20	4	38 7	2001 39-175 45.0 22 7-40.9 — 31-824 39-22 30 15
Gross Y. AttCom Complet Had Inte PUNTS-AVC Net Pun PENALTIES FUMBLES-E TOUCHDO Rushing Passing Returns	ards pletions ion Pct. crcepted 3 ting Avg S-YARDS BALLS L WNS	SOST	s	1	6	3497 33-255 58.9 14 8-39.0 8 88-783 .31-20 45 20		38 7 9	2001 39-175 45.0 22 7-40.9 — 31-824 39-22 30 15 11 4
Gross Y. AttCom Complet Had Inte PUNTS-AVC Net Pun PENALTIES FUMBLES-E TOUCHDON Rushing Passing Returns	ards ppletions ion Pct. rcepted 3 ting Avg -YARDS BALLS L WNS	OST	S	184	6	3497 33-255 58.9 14 88-39.0 9 88-783 .31-20 20 23	4	38 7 9 9 9 9 9 9 9 9 9 9 9 9 9 9 9 9 9 9	2001 39-175 45.0 22 7-40.9 — 31-824 39-22 30 15 11 4
Gross Y. AttCon Complet Had Inte PUNTS-AV(Net Pun PENALTIES FUMBLES-E TOUCHDO\ Rushing Passing Returns SCORE I BENGALS OPPONENT	ards ppletions ion Pct. rcepted 3 ting Avg S-YARDS BALLS L WNS	SOST	S	1 	6	3497 33-255 58.9 14 88-39.0 45 20 23 23 24 54 68	4 82 65	38 7 9 9 9 9 9 9 9 9 9 9 9 9 9 9 9 9 9 9	2001 89-175 45.0 22 7-40.9 — 01-824 39-22 30 15 11 4 PTS 340 246
Gross Y. AttCom Complet Had Inte PUNTS-AVC Net Pun PENALTIES FUMBLES-E TOUCHDO Rushing Passing Returns SCORE I BENGALS OPPONENT	ards pletions ion Pct. rcepted 3 ting Avg s-YARDS BALLS L WNS BY PE	SOST	S D-R	1 84 36	2 120 77 D-Rt	3497 33-255 58.9 14 88-39.0 45 23 23 23 24 23	4 82 65	38 7 9 9 9 9 9 9 9 9 9 9 9 9 9 9 9 9 9 9	2001 89-175 45.0 22 7-40.9 — 01-824 39-22 30 15 11 4 PTS 340 246 PTS
Gross Y. AttCom Complet Had Inte PUNTS-AV(Net Pun PENALTIES FUMBLES-F TOUCHDO' Rushing Passing Returns SCORE BENGALS OPPONENT SCORIN Dave Green	ards ppletions ion Pct. rcepted 3 iting Avg I-YARDS BALLS L WNS BY PE	3 OST TD T	D-R 0	18436 TD-P TI	4366	3497 33-255 58.9 14 88-39.0 45 20 23 23 24 54 68	4 82 65	38 7 9 OT 0 0 FG S	2001 39-175 45.0 22 7-40.9 01-824 39-22 30 15 11 4 PTS 340 246 PTS
Gross Y. AttCom AttComplet Had Inte PUNTS-AV(Net Pun PENALTIES FUMBLES-F TOUCHDOV, Rushing Passing Returns SCORE I BENGALS OPPONENT SCORIN Dave Green Stan Fritts	ards ppletions ion Pct. vrcepted 3 ting Avg i-YARDS BALLS L WNS	TD T	S D-R 0 8	18436 TD-P TI 0 2	2 120 77 D-Rt 0	3497 33-255 58.9 14 88-39.0 45 23 23 23 24 23	4 82 65	38 7 9 OT 0 0 FG S	2001 19-175 45.0 22 7-40.9 11-824 39-22 30 15 11 4 PTS 340 246 PTS 70 60
Gross Y. AttCom Complet Had Inte PUNTS-AVC Net Pun PENALTIES FUMBLES-F TOUCHDO Rushing Passing Returns SCORE I BENGALS OPPONENT SCORIN Dave Green Stan Fritts Isaac Curtis	ards pletions ion Pct. prepended 3. ting Avg i-YARDS BALLS L WNS	TD T0	D-R 0 8 0	1 8436 TD-P TI 0 2 7	2 120 77 D-Rt 0	3497 33-255 58.9 14 88-39.0 45 23 23 23 24 23	4 82 65	38 7 0 0 FG S -21 0 - 0 - 0	2001 39-175 45.0 27-40.9 — 01-824 39-22 30 15 11 4 PTS 340 246 PTS 70 60 42
Gross Y. AttCom Complet Had Inte PUNTS-AVC Net Pun PENALTIES FUMBLES-F TOUCHDO' Rushing Passing Returns SCORE I BENGALS OPPONENT SCORIN Dave Green Stan Fritts Isaac Curtis Charlie Join	ards rpletions ion Pct. rrcepted 3 ting AvgYARDS BALLS L WNS SBY PE G	TD T0107	D-R 0 8 0	18436 TD-P TI 0 2 2 7 5	2 120 77 D-Rt 0 0	3497 33-255 58.9 14 88-39.0 45 23 23 23 24 23	4 82 65	38 7 0 0 0 FG S	2001 89-175 45.0 22 7-40.9 — 11-824 39-22 30 15 11 4 PTS 340 246 PTS 70 60 42 30
Gross Y. AttCom Complet Had Inte PUNTS-AV(Net Pun PENALTIES FUMBLES-F TOUCHDO\\ Rushing Passing Returns SCORE I BENGALS OPPONENT SCORIN Dave Green Stan Fritts Isaac Curtis Charlie Join Boobie Clarl	ards rpletions rion Pct. rrcepted 3 ting Avg VNNS SBALLS L VNNS SC G G Er K K K	TD T0107	D-R 0 8 0 0 4	1	2 120 77 D-Rt 0 0 0 0	3497 33-255 58.9 14 88-39.0 45 23 23 23 24 23	4 82 65	38 7 0 0 FG S 1-21 0 0 0 0 0	2001 199-175 45.0 22 7-40.9
Gross Y. AttCom Complet Had Inte PUNTS-AVC Net Pun PENALTIES FUMBLES-E TOUCHDO Rushing Passing Returns SCORE I BENGALS OPPONENT SCORIN Dave Green Stan Fritts Isaac Curtis Charlie Join. Boobie Clarl Lenvii Elliott	ards pletions ion Pct. rccepted 3 ing Avg S-YARDS BALLS L WNS BY PE	TD T	D-R 0 8 0 0 4 1	1	2 120 77 D-Rt 0 0 0 0 0 0	3497 33-255 58.9 14 88-39.0 45 23 23 23 24 23	4 82 65	38 7 9 OT 0 0 FG S 21 0 0 0 0 0 0 0	2001 39-175 45.0 22 7-40.9
Gross Y. AttCom Complet Had Inte PUNTS-AVV Net Pun PENALTIES FUMBLES-F TOUCHDO' Rushing Passing Returns SCORE I BENGALS OPPONENT SCORIN Dave Green Stan Fritts Isaac Curtis Charlie Join Boobie Clarl Lenvil Elliott Chip Myers.	ardspletions ion Pct. recepted 3. ting AvginyARDS 8ALLS LWNS	TD T0	D-R 0 8 0 0 4 1	1	2 120 77 D-Rt 0 0 0 0 0 0	3497 33-255 58.9 14 88-39.0 45 23 23 23 24 23	4 82 65	388 7 7 9 0 0 FG S -21 0 0 0 0 0 0 0 0 0 0 0 0 0 0 0 0 0 0 0	2001 39-175 45.0 22 7-40.9
Gross Y. AttCom Complet Had Inte PUNTS-AV(Net Pun PENALTIES FUMBLES-F TOUCHDO\\ Rushing Passing Returns SCORE I BENGALS OPPONENT SCORIN Dave Green Stan Fritts Isaac Curtis Charlie Join Boobie Clarl Lenvil Elliott Chip Myers. Ed Williams	ardsspletions pletions and suppletions and suppletions are suppletions and suppletions are suppletions and suppletions are	TD T 7 7 5 4 4 4 3 3 3 3 3	D-R 0 8 0 0 4 1 0 2	1	2 120 77 D-Rt 0 0 0 0 0 0 0 0 0 0	3497 33-255 58.9 14 88-39.0 45 23 23 23 24 23	4 82 65	OT	2001 19-175 45.0 22 7-40.9 11-824 339-22 30 15 11 4 PTS 340 246 PTS 70 60 42 30 24 424 18 18
Gross Y. AttCom Complet Had Inte PUNTS-AVC Net Pun PENALTIES FUMBLES-E TOUCHDO Rushing Passing Returns SCORE I BENGALS OPPONENT SCORIN Dave Green Stan Fritts Isaac Curtis Charlie Join Boobie Clarl Lenvil Elliott Chip Myers. Ed Williams Ken Anders Ken Anders	ards ripletions ripletions ripletions recepted 3. ting Avg YARDS RABALLS L WNS G G G G O D O D O D O D O D O D O D O D	TD T 0 0 0 0 0 0 0 0 0 0 0 0 0 0 0 0 0 0	D-R 0 8 0 0 4 1 1 0 2 2	18436 TD-P TI 0 2 7 5 0 0 3 3 1 1 0	2 120 77 D-Rt 0 0 0 0 0 0 0 0 0 0 0 0 0 0 0 0 0 0 0	3497 33-255 58.9 14 88-39.0 45 23 23 23 24 23	4 82 65	388 7 9 OT 0 0 -21 0 -0 0 -0 0 -0 0 -0 0 -0 0 -0 0	2001 19-175 45.0 22 7-40.9 21-824 39-22 30 15 11 4 PTS 340 246 PTS 70 60 42 30 24 18 18 18 18 18 18 18 18 18 18
Gross Y. AttCom Complet Had Inte PUNTS-AVV Net Pun PENALTIES FUMBLES-F TOUCHDOV Rushing Passing Returns SCORE I BENGALS OPPONENT SCORIN Dave Green Stan Fritts Isaac Curtis Charlie Join Boobie Clarl Lenvil Elliott Chip Myers. Ed Williams Ken Anderse Essex Johns Essex Johns	ards pletions pletions of the pletions of the pletions of the pletions of the pletion of the	TD 1 7 7	D-R 0 8 0 0 4 1 0 2 2 2 1	11	2 120 77 D-Rt 0 0 0 0 0 0 0 0	3497 33-255 58.9 14 88-39.0 45 23 23 23 24 23	4 82 65	388 7 7 9 OT 0 021 0 0 0 0 0 0 0 0 0 0 0 0 0 0 0 0 0 0 0	2001 45.0 22 7-40.9 01-824 39-22 30 15 11 4 PTS 70 60 02 42 30 24 42 43 18 18 12
Gross Y. AttCom Complet Had Inte PUNTS-AV(Net Pun PENALTIES FUMBLES-E TOUCHDO', Rushing Passing Returns SCORE I BENGALS OPPONENT Isaac Curtis Charlie Join Boobie Clarl Lenvil Elliott Chip Myers. Ed Williams Ken Anders Essex Johns John Reave	ards pletions ion Pct. rcepted 3 ing Avg -YARDS BY PE BY PE G G G G G G G G G G G G G	TD T	D-R 0 8 0 0 4 1 1 0 2 2	1 18436 TD-P TI 0 2 2 7 5 0 0 3 3 1 1 0 0 1 1 0 0	2 120 77 D-Rt 0 0 0 0 0 0 0 0 0	3497 33-255 58.9 14 88-39.0 45 23 23 23 24 23	4 82 65	38 77 9 OT 0 0 	2001 99-175 45.0 22 77-40.9 01-824 39-22 30 15 111 4 PTS 340 60 42 42 48 18 12 12 12 12
Gross Y. AttCom Complet Had Inte PUNTS-AVC Net Pun PENALTIES FUMBLES-E TOUCHDO Rushing Passing Returns SCORE I BENGALS OPPONENT SCORIN Dave Green Stan Fritts Isaac Curtis Charlie Join Boobie Clarl Lenvil Elliott Chip Myers. Ed Williams Ken Anders Essex Johns John Reave Marvin Cobt	ards pletions pletions pletions pletions pletions pet. pletions pet. pletions pletions pletions pletion ple	TD T 0.0 1.10 1.10 1.10 1.10 1.10 1.10 1.1	D-R 0 8 0 0 4 1 0 2 2 1 2 0	1 18436 TD-P TI 0 2 7 7 5 0 0 3 3 3 1 1 0 0 1 1 0 0 0	2 120 77 D-Rt 0 0 0 0 0 0 0 0 0 0 0	3497 33-255 58.9 14 88-39.0 45 23 23 23 24 23	4 82 65	38 77 0 0 FG S 21 0	2001 45.0 45.0 22 7-40.9 11-824 39-22 30 15 11 4 PTS 340 246 PTS 70 60 60 24 24 18 18 18 12 12 12 12 16
Gross Y. AttCom Complet Had Inte PUNTS-AVV Net Pun PENALTIES FUMBLES-F TOUCHDOV Rushing Passing Returns SCORE I BENGALS OPPONENT SCORIN Dave Green Stan Fritts Isaac Curits Charlie Join Boobie Clari Chip Myers. Ed Williams Ken Anderse Essex Johns John Reave Marvin Cobt Ken Riley	ards pletions in Pet pletions of the Pe	TD 1 0 0 10 7 4 4 4 4 3 3 3 2 2 2 2 2 1 1 1	D-R 0 8 0 0 4 1 0 2 2 1 2	1 18436 TD-P TI 0 2 2 7 5 0 0 3 3 1 1 0 0 1 1 0 0	2 120 77 D-Rt 0 0 0 0 0 0 0 0 0	3497 33-255 58.9 14 88-39.0 45 23 23 23 24 23	4 82 65	38 77 9 OT 0 0 	2001 99-175 45.0 22 77-40.9 01-824 39-22 30 15 111 4 PTS 340 60 42 42 48 18 12 12 12 12
Gross Y. AttCom Complet Had Inte PUNTS-AV(Net Pun PENALTIES FUMBLES-F TOUCHDO' Rushing Passing Returns SCORE I BENGALS OPPONENT Scorial Join Boobie Clarl Lenvil Elliott Chip Myers. Ed Williams Ken Anders: Essex Johns John Reave Marvin Cobt Ken Riley Bob Trumpy Bob Trumpy	ards pletions ion Pet. rcepted 3 initing Avg -YARDS BY PE BY PE G G G G G G G G G G G G G	TD T	D-R 0 8 0 0 4 1 1 0 2 2 2 1 1 2 0 0 0	11	2 120 77 D-Rt 0 0 0 0 0 0 0 0 0 0 0 0 0 1 1 1	3497 33-255 58.9 14 88-39.0 45 23 23 23 24 23	82 65 5 10	38 7 9 OT 0 0 0 0 0 0 0 0 0 0 0 0 0	2001 45.0 45.0 22 7-40.9 01-824 30-22 30 15 11 4 PTS 70 60 246 PTS 70 60 24 24 18 18 18 12 12 12 6 6
Gross Y. AttCom Complet Had Inte PUNTS-AVV Net Pun PENALTIES FUMBLES-F TOUCHDOV Rushing Passing Returns SCORE I BENGALS OPPONENT SCORIN Dave Green Stan Fritts Isaac Curits Charlie Join Boobie Clari Chip Myers. Ed Williams Ken Anderse Essex Johns John Reave Marvin Cobt Ken Riley	ards pletions ards	TD T 0.0 1.0 1.0 1.0 1.0 1.0 1.0 1.0 1.0 1.0	D-R 0 8 0 0 4 1 1 0 2 2 1 2 0 0 0	1184363637333	2 120 77 D-Rt 0 0 0 0 0 0 0 0 0 0 0 0 0 1 1 0 0 0 0	3497 33-255 58.9 14 88-39.0 45 20 20 23 23 23 23 24 68 PA1 40-45	4 82 65 5 10	0T 0 0 0 0 0 0 0 0 0 0 0 0 0 0 0 0 0 0	2001 45.0 22 7-40.9 01-824 39-22 30 15 11 4 PTS 70 60 42 42 4 18 18 12 12 6 6 6

REC	UN		111-2)-U		
RUSHING		ATT	YDS	AVG	LG	TD
Boobie Clark		167	594	3.6	17	4
Stan Fritts		94	375	4.0	22	8
Lenvil Elliott			308	4.3	27	1
Ken Anderson			188	3.8	29	2
Essex Johnson Ed Williams			177 136	3.1 3.9	15 19	2
Champ Henson			38	3.5	8	0
John Reaves			13	2.2	9	2
Bruce Coslet		1	1	1.0	1	0
John McDaniel			-2	-2.0	-2	0
Isaac Curtis			-9	-1.5	14	0
BENGALS OPPONENTS			1819 2194	3.6 4.6	29 55	20 15
RECEIVING		REC	YDS	AVG	LG	TD
Isaac Curtis Boobie Clark			934 334	21.2 8.0	55 27	7 0
Charlie Joiner			726	19.6	51	5
Chip Myers			527	14.6	34t	3
Essex Johnson		25	196	7.8	30	1
Bob Trumpy		22	276	12.5	35t	1
Lenvil Elliott			196	9.8	31	3
Bruce Coslet Ed Williams			117	11.7	18	0 1
Stan Fritts			96 63	9.6 10.5	20 17t	2
Jack Novak			34	17.0	19	0
Champ Henson			-2	-2.0	-2	Ō
BENGALS			3497	13.7	55	23
OPPONENTS		175	2001	11.4	48	11
INTERCEPTIONS		NO	YDS	AVG	LG	TD
Ken Riley		6	76	12.7	30t	1
Bernard Jackson		5	97	19.4	34	0
Marvin Cobb			116	29.0	52t	1
Jim LeClair			25 44	8.3	21	0
Lyle Blackwood Ricky Davis			26	22.0 26.0	40 26	0
Lemar Parrish			26	26.0	26	0
BENGALS			410	18.6	52t	2
OPPONENTS		14	244	17.4	65	1
PUNTING NO	YDS	AVG	NET	TB IN-20	LG	BLK.
Dave Green 68	2655	39.0	_	6 -	- 57	1
BENGALS 68	2655	39.0	_	6 –	- 57	1
OPPONENTS77	3150	40.7				-
PUNT RETURNS	NO	FC	YDS		LG	TD
Lyle Blackwood		0	123 83		31 34	0
Lemar Parrish Tommy Casanova		2	60		12	0
Marvin Cobb		3	1	1.0	1	0
BENGALS		6	267		34	Õ
OPPONENTS		_	386	9.2	_	1
KICKOFF RETURN	S	NO	YDS	AVG	LG	TD
Bernard Jackson		25	587	23.5	39	0
Lenvil Elliott		13	272	20.9	46	0
Lemar Parrish			114	28.5	64	0
John McDaniel			69	23.0	26	0
Brad Cousino BENGALS			0 1042	0.0 22.7	0 64	0
OPPONENTS			1558	23.6	04	0
FIELD GOALS	1-19				40-49	50+
Dave Green			5-8	1-7	3-5	0-0
BENGALS			5-8	1-7	3-5	0-0
Dave Green: (44G, 2 (23G), (45G, 28N, 35N),	29N), (3 128G 1	がり, (- 8G 2	—), (21 7NI) (21	G, 29G),	(3/N), (33C)	(41N), (37N
48G), (36N, 47N), (—).	(20 0 , I	JU, J	111), (2	J, 2011),	(556),	(OTIN,
,, (,,, ()-						

	USUAL STARTERS								
OFFI	ENSE	DEFE	DEFENSE						
WR	Isaac Curtis	LDE	Ken Johnson						
LOT	Rufus Mayes	LDT	Bob Brown						
LG	Howard Fest	RDT	Ron Carpenter						
С	Bob Johnson	RDE	Sherman White						
RG	Dave Lapham	LLB	Al Beauchamp						
ROT	Vernon Holland	MLB	Jim LeClair						
TE	Bob Trumpy	RLB	Ron Pritchard						
WR	Charlie Joiner	LCB	Lemar Parrish						
QB	Ken Anderson	RCB	Ken Riley						
HB	Stan Fritts,	LS	Tommy Casanova						
l	Lenvil Elliott	RS	Bernard Jackson						
FB	Boobie Clark								

Two-point conversions: (NA**).

PASSING

Ken Anderson

John Reaves... Stan Fritts Dave Green....

BENGALS..... OPPONENTS ATT

.377

.433

..389

CMP

255 175 YDS

3169

297 31 0

3497 2001 CMP%

60.5 49.0 50.0 0.0

58.9

45.0

YDS/ATT

8.41 21 5.82 2 7.75 0 0.00 0

8.08 23 5.14 11 INT%

2.9 5.9 0.0 0.0 3.2 5.7

INT

TD%

5.6 3.9 0.0

0.0

5.3 14 2.8 22 LG

55 51 16

55 48 SKD-YDS

32-247 2-9 0-0 0-0

34-256 27-272 RAT

93.9 55.8 76.0 39.6 89.0 46.9

^{*} NOTE: Time of possession was not recorded until 1977.

^{**} NOTE: The two-point conversion was not instituted in the NFL until 1994.

^{***} NOTE: Regular-season defensive statistics were not kept regularly until 1976.

						_			
- 1	_	~	_	- 1	H				
. 1	_	•	•	. 1	-		П,	. 🗖	u

												R1=	COR	D:	10-4	-0		
	н	EAD C	OAC	:H: BIL	L JOH	INSON				RUS	HING	İ		ATT	YDS	AVG	LG	TD
DATE	W-L	SCOR	E	OPP	ONEN	IT	ATTE	ND/	NCE						671	4.4	24	7
9-12-76	W	17-	7	DEN	IVER			5	3,464						625	4.5	77t	3
9-19-76	L	27-2			altimor				0,374						276 200	4.0 4.3	24 13	(
9-26-76	W	28-			EN BA				4,103						178	4.9	16	1
10-3-76	W	45-2			levelar				5,817						134	4.3	25	1
10-10-76 10-17-76	VV L	21- 6-2			IPA BA				9,700 8,311						29	9.7	19	(
10-17-76	w	27-			ouston				5,499						9	1.8	3	(
10-31-76	w	21-			VELAN				4,776						-13	-13.0	-13	(
11-8-76	W	20-1			ANGE				2,480						2109	4.4	77t	15
11-14-76	W	31-2	7	HOL	JSTON	l		5	3,243						1912	3.7	29	11
11-21-76	W	27-2			ansas				6,259	REC	EIVIN	IG		REC	YDS	AVG	LG	TD
11-28-76	Ļ	3-			SBUR				5,142	Isaac	Curtis			41	766	18.7	85t	6
12-6-76	L	20-3			akland				2,430	Boobie	Clark.			23	158	6.9	19	1
12-12-76	W	42-	3	at iv.	Y. Jet:			_	1,067						188	8.5	29t	3
TEAM S	STATIS	STICS			BEN	GALS	OPP	ONI	ENTS						323	15.4	48t	- 1
TOTAL FIR									234						267	15.7	63	(
Rushing	g					114			116						191 138	11.9 8.6	25 23	(
	g								103			:I			232	19.3	46	
	/								15						75	8.3	19	(
	wn: Made								_						73	14.6	32	2
	wn Pct								_						29	7.3	11	(
	wn: Made wn Pct								_						3	3.0	3	(
POSSESSI									(*NA)	BENG	ALS			187	2443	13.1	85t	2
TOTAL NE									3670	OPPO	NENTS			177	2202	12.4	68t	13
	er Game								262.1	INTE	RCE	PTIONS		NO	YDS	AVG	LG	TE
	lays								930					٥	141	15.7	53t	
	er Play								3.9			nova			109	21.8	33t	2
NET YARD									1912						55	18.3	28	(
	er Game								136.6	Lemar	Parrish			2	0	0.0	0	(
	lushes								520	Bo Ha	rris			2	-3	-1.5	0	(
NET YARD									1758 125.6			ns			17	17.0	17	(
	er Game d-Yards L								6-444						9	9.0	9	(
	Yards							41	2202						2	2.0	2	(
	mpletion							364	4-177			on			0	0.0	0	(
	etion Pct.							•••	48.6						0 330	0.0 12.7	0 53t	(
	tercepted								26						102	6.8	29	Č
PUNTS-AV	/G				7	6-39.5		86	-38.2									
Net Pur	nting Avo]				33.6			32.6		TING			AVG	NET 7	TB IN-2	0 LG	BLK
PENALTIE									0-768			76		39.5	33.6	6 1		(
FUMBLES-									34-15			70		39.5	33.6	6 1		(
TOUCHDO									25	OPPO	NENTS	86	3287	38.2	32.6	7 18	8 74	(
	g g								11 13	PUN	T RE	TURNS	NO	FC	YDS	AVG	LG	TD
	9 S								1	Willie	Shelby.		21	4	162	7.7	30	(
								_						2	122	6.1		
SCORE				1	2	3	4 0		PTS	Tomm	y Casar	nova	10	2	45	4.5	15	(
BENGALS.					85		68	0	335	Marvir	Cobb.		3	2	14	4.7	7	
OPPONEN	IIS			44	63	49	54	0	210					3	0	_	_	(
SCORIN	1G	TD 1	D-R	TD-P T	D-Rt	PAT	FG	S	PTS					13	343	6.4		
Chris Bahr.		0	0	0	0	39-42	14-27	0	81	OPPO	NENIS		41	_	323	7.9	_	1
Boobie Cla			7	1	Õ	_		Õ	48	KICI	(OFF	RETUR	NS	NO	YDS	AVG	LG	TE
Bob Trump			0	7	Ō	_	_		42	Willie	Shelby.			30	761	25.4	97t	
Isaac Curtis			0	6	0	_	_	0	36						98	19.6	22	(
Tommy Ca			0	0	3	_	_	0	18						62	20.7	28	(
Lenvil Elliot			0	3	0	_	_	0	18	Archie	Griffin.			3	56	18.7	23	(
Stan Fritts			3	0	0	_	_	0	18						24	12.0	17	(
Archie Griff			3	0	0	_	_	0	18						21	5.3	12	(
Bruce Cosl			0	2	0	_	_		12			າ			14	14.0	14	(
Ken Anders			1	0	0	_	_	0	6						10	10.0	10	(
Tony Davis			0	1	0	_	_		6						1046	21.3	97t	
John Mana			0	0	1	_	_	0	6 6						1616	24.5	_	(
			0	1	Ó	_	_	0	6	FIEL	D GO	ALS	1-1	9 20	0-29 ;	30-39	40-49	50+
Melvin Mor			0	Ó	1	_	_	0	6	Chris I	Bahr		1-	1	6-8	2-4	3-8	2-6
Melvin Mor Chip Myers	s			Ö	i	_	_	Ö	6						6-8	2-4	3-8	2-6
Melvin Mor Chip Myers Ken Riley	3	1	0		^	_	_	1	2	Chri	s Bał	nr: (21G, 4	14N. 46N). (516	6. 26G)	(38B. 50)	N. 45B	40N)
Melvin Mor Chip Myers Ken Riley Willie Shelt	s by	1 1	0	0	0		44 07	1	225									
Melvin Mon Chip Myers Ken Riley Willie Shelk Coy Bacon BENGALS.	by	1 0 42		0 21	6	39-42	14-27		335	(40G).	(22N).	(22G, 19G		28G. 3	4G. 46N			
Melvin Mon Chip Myers Ken Riley Willie Shelt Coy Bacon BENGALS OPPONEN	by	1 0 42 25	0 15 11	21 13	6		12-22		210			(22G, 19G (50N), (33C			4G, 46N 3).), (ZOIN),	(,,	
Melvin Mor Chip Myers Ken Riley Willie Shelk Coy Bacon BENGALS. OPPONEN Two-po	byITS	1 0 42 25	0 15 11 ons:	21 13 (NA**).	6	24-55	12-22	0	210	(51N),	(40G),	(50N), (33C	6, 47G, 20)G, 250	3).			
Melvin Mor Chip Myers Ken Riley Willie Shelt Coy Bacon BENGALS. OPPONEN Two-po	byITSITS	1 0 25 nversi	0 15 11 ons:	21 13 (NA**).	6 1	24-55 YE	12-22 S (210)G, 250	G). . LG	SKD	-YDS	
John McDa Melvin Mor Chip Myers Ken Riley Willie Shelk Coy Bacon BENGALS. OPPONEN Two-po PASSIN Ken Anders	by ITS int co	1 0 42 25 nversi	0 15 11 ons:	21 13 (NA**). ATT 338	6 1 CMP 179	24-55 YE 236	12-22 S (0 CMF 53	210 % 3.0	YDS/ATT 7.00	(40G), TD 19	(50N), (330 TD% 5.6	9, 47G, 20 INT 14	INT% 4.1	G). LG 85t	SKD -	-YDS 4-235	76.9
Melvin Mor Chip Myers Ken Riley Willie Shelb Coy Bacon BENGALS. OPPONEN Two-po PASSIN Ken Anders John Reave	byITS	1 0 42 25 nversi	0 15 11 ons:	21 13 (NA**). ATT 338 22	6 1 CMP 179 8	24-55 YE 236	12-22 1 s (0 CMP 53	210 % 3.0 5.4	(51N), YDS/ATT 7.00 3.45	(40G), TD 19 2	(50N), (330 TD% 5.6 9.1	INT 14 1	INT% 4.1 4.5	S). LG 85t 19	SKD-	-YDS 4-235 3-17	76.9 58.1
Melvin Mor Chip Myers Ken Riley Willie Shelk Coy Bacon BENGALS. OPPONEN Two-po PASSIN Ken Anders	byITS	104225 nversi	0 15 11 (ons:	21 13 (NA**). ATT 338 22 360	6 1 CMP 179	24-55 YE 236	12-22 1 S (67 76 13	0 CMP 53 36 51	210 % 3.0	YDS/ATT 7.00	(40G), TD 19 2 21	(50N), (330 TD% 5.6 9.1 5.8	9, 47G, 20 INT 14	INT% 4.1	S). LG 85t 19 2 85t	SKD - 34	-YDS 4-235	76.9 58.1 75.7 -50.0

	USUAL STARTERS									
OFF	ENSE	DEFE	NSE							
WR	Billy Brooks	LDE	Gary Burley							
LOT	Rufus Mayes	LDT	Bob Brown							
LG	John Shinners	RDT	Ron Carpenter							
С	Bob Johnson	RDE	Coy Bacon							
RG	Dave Lapham	LLB	Bo Harris							
ROT	Vernon Holland	MLB	Jim LeClair							
TE	Bob Trumpy	RLB	Reggie Williams							
WR	Isaac Curtis	LCB	Lemar Parrish							
QB	Ken Anderson	RCB	Ken Riley							
HB	Archie Griffin	LS	Tommy Casanova							
FB	Boobie Clark	RS	Marvin Cobb,							

DEFENSE*** ST	ΑT	TT	SKS-YDS	INT-YDS	PD	FF	FR-YDS
Reggie Williams83	23	106	2-24	1-17	7	0	0-0
Jim LeClair81	25	106	0-0	1-9	3	1	0-0
Gary Burley69	11	80	10-90.5	0-0	1	1	1-0
Bo Harris54	15	69	1.5-5.5	2-(-3)	4	3	1-(-2)
Bob Brown55	10	65	2-21	Ò-Ó	0	1	1-0
Ron Carpenter50	15	65	5.5-54	0-0	3	0	2-0
Coy Bacon52	10	62	22-217	0-0	2	5	2-48
Marvin Cobb36	7	43	0-0	3-55	5	0	0-0
Lemar Parrish36	7	43	0-0	2-0	12	0	0-0
Bernard Jackson 30	5	35	0-0	1-0	8	0	3-13
Glenn Cameron27	6	33	0-0	0-0	1	0	0-0
Tommy Casanova 25	6	31	0-0	5-109	7	0	1-25
Ken Riley28	2	30	0-0	9-141	14	0	2-0
Melvin Morgan19	3	22	0-0	0-0	3	0	1-32
Chris Devlin15	4	19	0-0	1-2	1	0	0-0
Scott Perry14	3	17	0-0	0-0	2	0	1-0
Ron Pritchard14	1	15	1-12	1-0	1	1	0-0
Tony Davis9	2	11	0-0	0-0	0	0	0-0
Greg Fairchild5	2	7	0-0	0-0	0	0	0-0
Ken Johnson5	2	7	1-10	0-0	2	0	0-0
Bill Kollar5	0	5	1-10	0-0	1	0	0-0
Willie Shelby5	0	5	0-0	0-0	0	0	0-0
Bob Johnson3	1	4	0-0	0-0	0	0	0-0
Dave Lapham3	0	3	0-0	0-0	0	0	0-0
John McDaniel3	0	3	0-0	0-0	0	0	0-0
Stan Fritts2	0	2	0-0	0-0	0	0	0-0
Ron Hunt2	0	2	0-0	0-0	0	0	0-0
Chip Myers2		2	0-0	0-0	0	0	0-0
Bruce Coslet1	1	2	0-0	0-0	0	0	0-0
Glenn Bujnoch1	0	1	0-0	0-0	0	0	0-0
Boobie Clark1	0	1	0-0	0-0	0	0	0-0
Lenvil Elliott1	0	1	0-0	0-0	0	0	0-0
John Shinners1	0	1	0-0	0-0	0	0	0-0
DI GOL/TE 1/101/	_						

BLUCKED KICKS	DF	DFG	DAF
Coy Bacon	0	1	0
Ron Carpenter		1	0
Melvin Morgan		1	0
•			

NOTE: Time of possession was not recorded until 1977

^{**} NOTE: The two-point conversion was not instituted in the NFL until 1994.

^{***} NOTE: It was not standard practice to separate the three types of defensive statistics — defense, special teams and miscellaneous — until 1988. Thus, the defensive statistics listed above include the combined totals of all three types. All defensive statistics above are press box statistics produced at the games.

								RE	COF	RD:	8-6-	0		
	HE	EAD CO	ACH: BI	LL JOHN	SON		RUSHING	;		ATT	YDS	AVG	LG	TD
DATE	W-L	SCORE		PONENT		TTENDANCE	Pete Johnsor Archie Griffin				585 549	3.8 4.0	65 31	4
9-18-77 9-25-77	L W	3-13 42-20		EVELAND ATTLE)	52,847 45,579	Lenvil Elliott .				269	4.1	32	0
10-2-77	L	3-24		an Diego)	40,352	Boobie Clark				226	3.3	10t	1
10-9-77	W	17-7	at C	Green Bay	/	53,653	Ken Anderso Tony Davis				128 81	4.9 3.0	17t 13	2
10-17-77 10-23-77	L L	14-20 13-24		ittsburgh NVER		47,950 54,395	Tommy Casa				20	20.0	20	0
10-23-77	W	13-24		USTON		53,194	Glenn Bujnoo	h		1	4	4.0	4t	1
11-6-77	W	10-7	` ´at C	Cleveland		81,932	Pat McInally. Marvin Cobb				4 0	4.0 0.0	4	0
11-13-77 11-20-77	L W	10-42 23-17	at N MIA	/linnesota		45,371 46,733	John Reaves				0	0.0	0	0
11-20-77	W	30-13		. GIANTS	3	32,705	Jim Corbett				-1	-1.0	-1	0
12-4-77	W	27-7	at K	(ansas Ci	ty	38,488	Billy Brooks BENGALS				-4 1861	-2.0 3.8	4 65	0 10
12-10-77 12-18-77	W L	17-10 16-21		TSBURG louston	Н	36,133 46,212	OPPONENTS				1897	3.6	38	15
TEAM S			atr	BENG	ΔΙς	OPPONENTS	RECEIVII	NG		REC	YDS	AVG	LG	TD
TOTAL FIR				-	-	253	Billy Brooks				772	19.8	94t	4
						113	Lenvil Elliott . Archie Griffin				238 240	8.2 8.6	33 24	1 0
						113	Isaac Curtis				338	16.9	54 54	2
						27	Bob Trumpy.			18	251	13.9	32	1
						_	Pat McInally.				258 148	15.2 12.3	43t 31	3 0
						_	John McDani Tony Davis				83	9.2	28	0
POSSESSI						(*30:40)	Jim Corbett			7	127	18.1	47t	1
TOTAL NET						4124	Boobie Clark				33	4.7	11	0
Avg. Pe	r Game			2	99.6	294.6	Pete Johnsor Rick Walker.				49 13	9.8 13.0	21 13	0
						901 4.6	BENGALS			192	2550	13.3	94t	12
NET YĂRD:	S RÚSHII	NG		1	861	1897	OPPONENTS			196	2453	12.5	82t	14
						135.5	INTERCE	PTIONS		NO	YDS	AVG	LG	TD
I otal RU NET YARD						525 2227	Lemar Parrisl				95	31.7	47t	1
						159.1	Reggie Willia Marvin Cobb				67 37	22.3 18.5	54t 34	1
						25-226	Bo Harris				17	8.5	10	0
						2453 351-196	Ken Riley				14	7.0	14	0
						55.8	Jim LeClair Tommy Casa				8 0	4.0 0.0	8	0
						16	Melvin Morga				Ö	0.0	Ő	0
PUNTS-AV						72-37.6 31.9	BENGALS				238	14.9	54t	2
PENALTIES						103-788	OPPONENTS				192	12.0	41	0
FUMBLES-I						34-23	PUNTING		YDS		NET TE		LG	BLK.
TOUCHDO! Rushing						29 15	Pat McInally. Chris Bahr		2802 88	41.8 44.0		3 16	67 45	1
Passing	j				12	14	BENGALS			41.3	36.7	3 18	67	1
						0	OPPONENTS	S75	2822	37.6	31.9	5 17	63	2
SCORE			1		3 4	-	PUNT RE		NO	FC	YDS	AVG	LG	TD
BENGALS OPPONENT					35 54 36 64		Tony Davis Willie Shelby			6	220 54	11.6 4.9	70 13	0
SCORIN			-R TD-P 1		PAT	FG S PTS	Lemar Parrisl			0	30	7.5	11	0
Chris Bahr			0 0		5-26 1		Steve Holden			0	14	4.7	13	0
Billy Brooks			0 4	0 2	.o-20 1	— 0 24	Jerry Anderso Tommy Casa			0 1	0 6	0.0 6.0	0 6	0
Pete Johnson			4 0	0	_	- 0 24	Marvin Cobb			0	4	4.0	4	0
Pat McInally Ken Anders			0 3 2	0	_	- 0 18 - 0 12	Reggie Willia	ms	1	0	0	0.0	0	0
Isaac Curtis	3	2	0 2	Ö	_	- 0 12 - 0 12	BENGALS OPPONENTS			10	328 260	8.0 6.8	70	0
Tony Davis		2	2 0	0	_	- 0 12				NO			10	
Reggie Willi Glenn Bujno			0 0	2	_	- 0 12 - 0 6	Willia Shelby			NO 10	YDS 403	AVG	LG 38	TD
Boobie Clar			1 0	0	_	-0 0 6	Willie Shelby Archie Griffin				403 192	21.2 21.3	38 31	0
Jim Corbett		1	0 1	0	_	- 0 6	Jerry Anderso	on		8	129	16.1	21	0
			0 1	0	_	- 0 6 - 0 6	Tony Davis Steve Holden				42	14.0	18	0
	t	1		1	_						42	21.0	24	0
Lemar Parri	t ish	1 1	0 0	1	_	$\begin{array}{cccc} - & 0 & 6 \\ - & 0 & 6 \end{array}$					23	23.0	23	
Lemar Parri Willie Shelb Bob Trumpy	t ish yy	1 1 1 1	0 0 0 0 0 1	1 0	_ _ _	$\begin{array}{cccc} - & 0 & 6 \\ - & 0 & 6 \end{array}$	Lenvil Elliott . Lemar Parrisl	 1		1 1	23 23	23.0 23.0	23 23	0
Lemar Parri Willie Shelb Bob Trumpy BENGALS	t ish yy	1 1 1 1 26	0 0 0 0 0 1 10 12	1 0 4 2		- 0 6 - 0 6 9-27 0 238	Lenvil Elliott . Lemar Parrisl Marvin Cobb	1		1 1	23 15	23.0 15.0	23 15	0
Lemar Parri Willie Shelb Bob Trumpy BENGALS OPPONEN	t ish by y TS	1 1 1 1 26 29	0 0 0 0 0 1 10 12 15 14	1 0 4 2 0 2		$\begin{array}{cccc} - & 0 & 6 \\ - & 0 & 6 \end{array}$	Lenvil Elliott . Lemar Parrisl Marvin Cobb Pete Johnsor	1		1 1 1	23 15 11	23.0 15.0 11.0	23 15 11	0 0 0
Lemar Parri Willie Shelb Bob Trumpy BENGALS OPPONEN	t ish by y TS	1 1 1 1 26 29	0 0 0 0 0 1 10 12 15 14	1 0 4 2 0 2		— 0 6 — 0 6 9-27 0 238	Lenvil Elliott . Lemar Parrisl Marvin Cobb Pete Johnsor Greg Fairchild BENGALS	1 1		1 1 1 1 1	23 15 11 6 886	23.0 15.0 11.0 6.0 19.3	23 15	0 0 0 0
Lemar Parri Willie Shelb Bob Trumpy BENGALS OPPONEN	t ish by y TS	1 1 1 1 26 29	0 0 0 0 0 1 10 12 15 14	1 0 4 2 0 2		— 0 6 — 0 6 9-27 0 238	Lenvil Elliott . Lemar Parrisl Marvin Cobb Pete Johnsor Greg Fairchill BENGALS OPPONENTS	1d		1 1 1 1 1 46 49	23 15 11 6 886 1029	23.0 15.0 11.0 6.0 19.3 21.4	23 15 11 6 38	0 0 0 0
Lemar Parri Willie Shelb Bob Trumpy BENGALS OPPONEN	t ish by y TS	1 1 1 1 26 29	0 0 0 0 0 1 10 12 15 14	1 0 4 2 0 2		— 0 6 — 0 6 9-27 0 238	Lenvil Elliott . Lemar Parrisl Marvin Cobb Pete Johnsor Greg Fairchill BENGALS OPPONENTS	d S DALS	1-19	1 1 1 1 46 49	23 15 11 6 886 1029 0-29 30	23.0 15.0 11.0 6.0 19.3 21.4	23 15 11 6 38 —	0 0 0 0 0 0
Lemar Parri Willie Shelb Bob Trumpy BENGALS OPPONEN	t ish by y TS	1 1 1 1 26 29	0 0 0 0 0 1 10 12 15 14	1 0 4 2 0 2		— 0 6 — 0 6 9-27 0 238	Lenvil Elliott . Lemar Parrisi Marvin Cobb Pete Johnsor Greg Fairchill BENGALS OPPONENTS FIELD GC Chris Bahr)	1-19	1 1 1 1 46 49	23 15 11 6 886 1029 0-29 30	23.0 15.0 11.0 6.0 19.3 21.4 1-39 41 4-8	23 15 11 6 38 — 0-49 4-6	0 0 0 0 0 0 50+
Lemar Parri Willie Shelb Bob Trumpy BENGALS OPPONEN	t ish by y TS	1 1 1 1 26 29	0 0 0 0 0 1 10 12 15 14	1 0 4 2 0 2		— 0 6 — 0 6 9-27 0 238	Lenvil Elliott . Lemar Parrisi Marvin Cobb Pete Johnsor Greg Fairchil BENGALS OPPONENTS FIELD GC Chris Bahr BENGALS	1	1-19 1-	1 1 1 1 46 49 9 20 1 10	23 15 11 6 886 1029 0-29 30 0-11	23.0 15.0 11.0 6.0 19.3 21.4 1-39 44 4-8 4-8	23 15 11 6 38 — 0-49 4-6 4-6	0 0 0 0 0 0 0 50+ 0-1
Lemar Parri Willie Shelb Bob Trumpy BENGALS OPPONEN	t ish by y TS	1 1 1 1 26 29	0 0 0 0 0 1 10 12 15 14	1 0 4 2 0 2		— 0 6 — 0 6 9-27 0 238	Lenvil Elliott . Lemar Parrisi Marvin Cobb Pete Johnsor Greg Fairchill BENGALS OPPONENTS FIELD GC Chris Bahr) ALS hr: (25G, 47	1-19 1- 1-7N, 38N)	1 1 1 46 49 9 20 1 10 1 10	23 15 11 6 886 1029 0-29 30 0-11 0-11 (35G), (3	23.0 15.0 11.0 6.0 19.3 21.4 1-39 41 4-8 6N, 32G),	23 15 11 6 38 — 0-49 4-6 4-6 , (—),	0 0 0 0 0 0 50+ 0-1 0-1 (24G,
Lemar Parri Willie Shelb Bob Trumpy BENGALS OPPONEN	t ish by y TS	1 1 1 1 26 29	0 0 0 0 0 1 10 12 15 14	1 0 4 2 0 2		— 0 6 — 0 6 9-27 0 238	Lenvil Elliott . Lemar Parrisi Marvin Cobb Pete Johnsor Greg Fairchile BENGALS OPPONENTS FIELD GC Chris Bahr BENGALS Chris Ba	DALS hr: (25G, 47(39N, 23G, 23G, 23G, 23G, 23G, 23G, 23G, 23G	1-19 1- 7N, 38N) 22G), (4	1 1 1 46 49 9 20 1 10 1 10 1, (—), 7G), (23 15 11 6 886 1029 0-29 30 0-11 0-11 (35G), (3 23G, 48N	23.0 15.0 11.0 6.0 19.3 21.4 1-39 44 4-8 4-8 6N, 32G),), (43G,	23 15 11 6 38 — 0-49 4-6 4-6 , (—),	0 0 0 0 0 0 50+ 0-1 0-1 (24G,
Lemar Parri Willie Shelb Bob Trumpy BENGALS. OPPONEN' Two-poi	t ish int con	1 1 1 1 26 29	0 0 0 0 0 1 10 12 15 14	1 0 4 2 0 2		— 0 6 — 0 6 9-27 0 238	Lenvil Elliott . Lemar Parrisl Marvin Cobb Pete Johnsor Greg Fairchill BENGALS OPPONENTS FIELD GC Chris Bahr BENGALS Chris Ba 57N, 19G),	hr: (25G, 47 (39N, 23G, 235G), (37N, 2	1-19 1- 7N, 38N) 22G), (4	1 1 1 46 49 9 20 1 10 1 10 1, (—), 7G), (23 15 11 6 886 1029 0-29 30 0-11 0-11 (35G), (3 23G, 48N 3, 27G, 28	23.0 15.0 11.0 6.0 19.3 21.4 1-39 44 4-8 4-8 6N, 32G),), (43G,	23 15 11 6 38 — 0-49 4-6 4-6 4-6 , (—),	0 0 0 0 0 50+ 0-1 0-1 (24G, 42G),
Lenvil Elliott Lemar Parri Willie Shelb Bob Trumpy BENGALS OPPONEN' Two-poi	t. ish yy TS sint con	11112629 versio	0 0 0 0 0 1 1 1 1 1 1 1 1 1 1 1 1 1 1 1	1 0 4 2 0 2	YDS 2145	— 0 6 9-27 0 238 1-18 1 235 CMP% 51.4	Lenvil Elliott. Lemar Parrisi Marvin Cobb Pete Johnsor Greg Fairchili BENGALS OPPONENTS FIELD GC Chris Bahr BENGALS Chris Bah chris Bahr S7N, 19G), (32G), (20G, YDS/ATT TE 6.64 11	DALS hr: (25G, 47 39N, 23G, 335G), (37N, 2	1-19 1- 7N, 38N) 22G), (4	1 1 1 46 49 9 20 1 10 1 10 1, (—), 7G), (240	23 15 11 6 886 1029 0-29 30 0-11 0-11 (35G), (3 23G, 48N 3, 27G, 28	23.0 15.0 11.0 6.0 19.3 21.4 1-39 4 4-8 4-8 5N, 32G),), (43G,	23 15 11 6 38 — 0-49 4-6 4-6 4-6 , (—), 44G,	0 0 0 0 0 50+ 0-1 0-1 (24G, 42G),
Lemar Parri Willie Shelb Bob Trumpy BENGALS OPPONEN' Two-poi	t. ish yy TS TS int con	1112629	0 0 0 0 0 1 1 1 1 1 1 1 1 1 1 1 1 1 1 1	1 0 4 2 0 2	YDS 2145 383	— 0 6 — 0 6 — 0 238 1-18 1 235 CMP% 51.4 40.7	Lenvil Elliott. Lemar Parrisi Marvin Cobb Pete Johnsor Greg Fairchill BENGALS OPPONENTS FIELD GC Chris Bahr BENGALS Chris Bah 57N, 19G), (32G), (20G, YDS/ATT TE 6.64 11 6.49 (6.49)	hr: (256, 47 339N, 236, ; 339N, 236, ; 35G), (37N, 2 3 TD%	1-19 1- 1- YN, 38N) 22G), (4 24N, 24G INT 11 5	1 1 1 46 49 9 20 1 10 1 10 1, (—), 7G), (6), (240 INT%	23 15 11 6 886 1029 0-29 30 0-11 0-11 (35G), (3 23G, 48N 3, 27G, 28 5 LG	23.0 15.0 11.0 6.0 19.3 21.4 1-39 4 1-39 4 4-8 4-8 6N, 32G),), (43G, G).	23 15 11 6 38 — 0-49 4-6 4-6 , (—), 44G,	0 0 0 0 0 50+ 0-1 0-1 (24G, 42G), RAT 69.7 27.6
Lemar Parri Willie Shelb Bob Trumpy BENGALS. OPPONEN Two-poi PASSIN Ken Anders John Reavew Marvin Cobi	tsh	11112629 aversio	0 0 0 0 0 1 1 1 1 1 1 2 1 5 1 4	1 0 4 2 0 2 2	YDS 2145 383 0	— 0 6 — 0 6 9-27 0 238 1-18 1 235 CMP% 51.4 40.7 0.0	Lenvil Elliott. Lemar Parrisi Marvin Cobb Pete Johnsor Greg Fairchil BENGALS OPPONENTS FIELD GC Chris Bah EN ENGALS Chris Bah 57N, 19G), (32G), (20G, 20G, 20G, 20G, 20G, 20G, 20G, 20G,	hr: (25G, 44) 339N, 23G, 135G), (37N, 2) 1 TD% 3,4 1 0,00	1-19 111	1 1 1 46 49 9 20 11 10 11 10 11 10 11 (C), (C), (240 INT% 3.4 8.5 0.0	23 15 11 6 886 1029 0-29 3(0-11 0-11 0-11 23G, 48N 3, 27G, 28 4 94t 6 40 0 — 4	23.0 15.0 11.0 6.0 19.3 21.4 1-39 4 4-8 6N, 32G),), (43G, G). SKD-Y	23 15 11 6 38 — 0-49 4-6 4-6 , (—), 44G,	00 00 00 00 00 50+ 0-1 0-1 (24G, 42G), RAT 69.7 27.6 39.6
Lemar Parri Willie Shelb Bob Trumpy BENGALS OPPONEN' TWO-poi PASSIN Ken Anders John Reave Marvin Cob Archie Griffl Pat McInalif	tsh	11112629 aversio	0 0 0 0 1 1 1 1 1 1 1 1 1 1 1 1 1 1 1 1	1 0 4 2 0 2	YDS 2145 383	— 0 6 — 0 6 — 0 238 1-18 1 235 CMP% 51.4 40.7	Lenvil Elliott. Lemar Parrisi Marvin Cobb Pete Johnsor Greg Fairchill BENGALS OPPONENTS FIELD GC Chris Bahr BENGALS Chris Bah 57N, 19G), (32G), (20G, YDS/ATT TE 6.64 11 6.49 (6.49)	hr: (25G, 47 33N, 23G, 133S), (37N, 2 0 TD% 3.4 0 0.0 100.0	1-19 1- 1- YN, 38N) 22G), (4 24N, 24G INT 11 5	11114649 2 21 1 11 1 11 1 11 1 11 1 11 1 11 1	23 15 11 6 886 1029 0-11 (35G), (3 23G, 48N 3, 27G, 28 5 4 94t 6 40 0 188 188 188 188 188 188 188 188 188	23.0 15.0 11.0 6.0 19.3 21.4 1-39 41 4-8 4-8 5N, 32G),), (43G, G). SKD-Y	23 15 11 6 38 — 0-49 4-6 4-6 , (—), 44G,	00 00 00 00 00 00 50+ 0-1 0-1 (24G, 42G), RAT 69.7 27.6 39.6 158.3 83.3
Lemar Parri Willie Shelb Bob Trumpy BENGALS DPPONEN' TWO-poi PASSIN Ken Anders John Reave Marvin Cobb Archie Griff	t. ish	111126292929	0 0 0 0 0 1 10 12 15 14 ms: (NA**) ATT	1 0 4 2 0 2 0 2 0 2 0 1 0 0 1 0 0 1 0 0 1 0 0 1 0 0 1 0 0 1 0 1 0 0 1	YDS 2145 383 0 18	— 0 6 9-27 0 238 1-18 1 235 CMP% 51.4 40.7 0.0 100.0	Lenvil Elliott. Lemar Parrisi Marvin Cobb Pete Johnsor Greg Fairchili BENGALS OPPONENTS FIELD GC Chris Bahr BENGALS Chris Bah ? 57N, 19G), (32G), (20G, YDS/ATT TE 6.64 11 6.64 10 6.00 0.00	hr: (25G, 44) hr: (25G, 44) 339N, 23G, 235G), (37N, 2 1	1-19 111	1111	23 15 11 6 886 1029 0-29 30 0-11 0-11 0-11 035G), (3 23G, 48N 3, 27G, 28 6 LG 4 94t 6 40 0 — 18t 0 1 4 2 94t	23.0 15.0 11.0 6.0 19.3 21.4 1-39 41 4-8 4-8 5N, 32G),), (43G, G). SKD-Y	23 15 11 6 38 - - - - - - - - - - - - - - - - - -	0 0 0 0 0 0 50+ 0-1 0-1 (24G, 42G), RAT 69.7 27.6 39.6 158.3

	USUAL STARTERS									
OFFE	ENSE	DEFE	NSE							
WR	Isaac Curtis	LDE	Gary Burley							
LOT	Rufus Mayes	LDT	Eddie Edwards							
LG	John Shinners,	RDT	Wilson Whitley							
	Glenn Bujnoch	RDE	Coy Bacon							
С	Bob Johnson	LLB	Bo Harris							
RG	Dave Lapham	MLB	Jim LeClair							
ROT	Vernon Holland	RLB	Reggie Williams							
TE	Bob Trumpy	LCB	Lemar Parrish							
WR	Billy Brooks	RCB	Ken Riley							
QB	Ken Anderson	SS	Tommy Casanova							
HB	Archie Griffin	FS	Marvin Cobb							
FB	Pete Johnson									

DEFENSE*** ST	ΑT	TT	SKS-YDS	INT-YDS	PD	FF	FR-YDS
Reggie Williams104	16	120	0.5-7.5	3-67	2	1	2-0
Jim LeClair82	26	108	2-21	2-8	3	0	3-0
Eddie Edwards60	11	71	4-31	0-0	1	1	1-0
Bo Harris50	17	67	2-20.5	2-17	9	0	0-0
Gary Burley55	11	66	8.5-71.5	0-0	1	0	1-0
Wilson Whitley36	13	49	0-0	0-0	5	0	1-0
Ken Riley43	3	46	0-0	2-14	11	0	1-6
Marvin Cobb34	8	42	0-0	2-37	4	0	0-0
Jerry Anderson35	6	41	0-0	0-0	1	1	2-0
Coy Bacon27	9	36	5.5-45.5	0-0	3	0	2-0
Tommy Casanova 28	6	34	0.5-5	1-0	5	1	1-0
Walter Johnson28	4	32 27	1-11	0-0 3-95	0 12	0	0-0
Lemar Parrish25	3		0-0 0-0	3-95 1-0	6	0	0-0 1-0
Melvin Morgan24	6	27 22	0-0	0-0	0	1	0-0
Glenn Cameron 16 Ray Phillips 15	1	16	0-0	0-0	2	1	1-0
Tony Davis10	2	12	0-0	0-0	0	0	1-0
Jim Corbett8	3	11	0-0	0-0	0	0	0-0
Ken Johnson5	2	7	1-13	0-0	0	0	0-0
Scott Perry6	0	6	0-0	0-0	0	0	0-0
Willie Shelby6	0	6	0-0	0-0	0	0	0-0
Steve Holden2	2	4	0-0	0-0	0	0	1-0
Bob Johnson2	1	3	0-0	0-0	0	0	0-0
Boobie Clark2	Ö	2	0-0	0-0	Õ	Õ	0-0
Lenvil Elliott2	0	2	0-0	0-0	0	0	1-0
Archie Griffin2	0	2	0-0	0-0	0	0	1-0
Pete Johnson2	0	2	0-0	0-0	0	0	0-0
Billy Brooks1	0	1	0-0	0-0	0	0	0-0
Glenn Bujnoch1	0	1	0-0	0-0	0	0	0-0
Isaac Curtis1	0	1	0-0	0-0	0	0	0-0
Greg Fairchild1	0	1	0-0	0-0	0	0	0-0
John McDaniel1	0	1	0-0	0-0	0	0	1-0
John Reaves1	0	1	0-0	0-0	0	0	0-0
Rick Walker1	0	1	0-0	0-0	0	0	0-0
Mike Wells1	0	1	0-0	0-0	0	0	1-0
Pat McInally0	0	0	0-0	0-0	0	0	1-0
BLOCKED KICKS					BP	BF	
Jim LeClair							0 1
Scott Perry							0 0
Ray Phillips					1		0 0

^{*} NOTE: Time of possession became an official statistic in 1977. However, the game clock at Cincinnati's Oct. 23 game vs. Denver failed, thus no time of possession was documented for that contest. Without that information, it is impossible to determine the correct time of possession averages for both Cincinnati and Denver that season. The Bengals' averages listed above include only their remaining 13 games of '77, and thus are considered incomplete and unofficial.

^{**} NOTE: The two-point conversion was not instituted in the NFL until 1994.

^{***} NOTE: It was not standard practice to separate the three types of defensive statistics — defense, special teams and miscellaneous — until 1988. Thus, the defensive statistics listed above include the combined totals of all three types. All defensive statistics above are press box statistics produced at the games.

RECORD: 4-12-0

HEAD		H: BILL JOHN ER RICE (GAME					ORD 0	1-5),
DATE	W-L	SCORE		ONEN			TEND	ANCE
9-3-78	L	23-24	KAN	SAS (CITY		4	1,810
9-10-78	L	10-13 (OT)	at Cl	evelar	nd		7	2,691
9-17-78	L	3-28	PITT	SBUR	RGH		5	0,260
9-24-78	L	18-20		/ ORL				0,455
10-1-78	L	12-28			ncisco			1,107
10-9-78	L	0-21	at M					4,729
10-15-78	Ļ	3-10			LAND			8,699
10-22-78	L	0-5		uffalo				7,754
10-29-78	W	28-13		ISTON				0,532
11-5-78	Ļ	13-22		an Die				3,639
11-13-78	Ļ	21-34		LAND				1,374
11-19-78	Ļ	6-7		ttsburg				7,578
11-26-78	L	10-17		ouston				3,245
12-3-78	W	37-7		ANTA	.1			25,336
12-11-78	W	20-19		s Ang				7,471
12-17-78	W	48-16	CLE	VELAI		_		6,985
TEAM S					GALS	0	PPON	
		/NS						269 121
								118
								30
			30					
		-Att						_
		-Att						_
		-Au						
								30:02
		3						4632
								289.5
								1036
								4.5
		ING						2396
								149.8
								607
		NG						2236
								139.8
Sacked-	Yards Lo	ost		3	38-298		3	3-284
								2520
		3					39	6-193
								48.7
								20
							10	8-41.6
								37.1
		3					123	3-1074
		.0ST						36-17
								34
Rushing Passing								16
								14 4
SCORE			1	2	3	4	ОТ	PTS
		KIUDS	•	79	46	97	0	252
				106	53	56	3	284

recturiis									7
SCORE BY	PERIO	DS		1	2	3	4	ОТ	PTS
BENGALS OPPONENTS					79 106			0 3	252 284
SCORING	TD	TD-R	TD-P	TD	-Rt	PAT	FC	S	PTS
Chris Bahr	0	0	0		0	26-29	16-3	0 0	74
Pete Johnson	7	7	0		0	_	_	- 0	42
Don Bass	5	0	4		1	_	_	- 0	30
Isaac Curtis	3	0	3		0	_	_	- 0	18
Archie Griffin	3	0	3		0	_	_	- 0	18
			_		_			-	

- 0 - 0 - 0 - 0 - 0 - 0 0 0 0 2 0 1 18 12 12 12 6 6 2 2 0 2 0 2 0 2 Tony Davis Rick Walker. Ken Anderson Dick Jauron. 0 0 Gary Burley 0 (team) BENGALS 10 16 14 14 5 4 26-29 16-30 2 30-34 16-23 1 29 252 OPPONENTS

Two-point conversions: (NA*).

Scott Perry . Billy Brooks

PASSING

RUSHING							
			ATT	YDS	AVG	LG	TD
Pete Johnson			180	762	4.2	50t	7
Archie Griffin				484	3.7	30	0
Deacon Turner.				333	4.0	65	0
Boobie Clark				187	4.7	20	0
Ken Anderson Lenvil Elliott				167 75	5.8 2.6	16 12	1
Tony Davis				57	2.0	15	2
John Reaves				50	8.3	20	0
Tom Dinkel				20	20.0	20	Ō
Isaac Curtis				1	1.0	1	0
Rob Hertel				0	0.0	0	0
Dennis Law				-1 -4	-1.0	-1	0
Don Bass BENGALS				2131	-4.0 4.1	-4 65	0 10
OPPONENTS				2396	3.9	70t	16
RECEIVING			REC	YDS	AVG	LG	TD
Isaac Curtis				737	15.7	57	3
Archie Griffin				284	8.1	27 34	3
Pete Johnson Billy Brooks				236 506	7.6 16.9	34 45	0 2
Don Bass			27	447	16.6	51t	4
Pat McInally				189	12.6	49	Ö
Jim Corbett				187	15.6	51	0
Rick Walker			12	126	10.5	28	2
Lenvil Elliott				100	8.3	18	0
Boobie Clark				73	6.6	26	0
Deacon Turner.				50 81	4.5	8 20	0
Dennis Law Tony Davis				23	16.2 11.5	14	0
BENGALS				3039	12.2	57	14
OPPONENTS				2520	13.1	53	14
INTERCEP	TIONS		NO	YDS	AVG	LG	TD
Dick Jauron			-	52	13.0	24t	1
Scott Perry				59	19.7	39t	2
Ken Riley				33	11.0	17	0
Louis Breeden .				25	8.3	18	0
Melvin Morgan.				64	64.0	64	0
Ron Shumon				48	48.0	48	0
Marvin Cobb				13	13.0	13	0
Jim LeClair Reggie Williams				11 11	11.0 11.0	11 11	0
Eddie Edwards				2	2.0	2	0
Tom Dinkel				1	1.0	1	Õ
BENGALS			20				
			20	319	16.0	64	3
OPPONENTS					16.0 7.0	64 40	
				319 211			3
OPPONENTS PUNTING	NO	YDS	30 AVG	319 211 NET	7.0 TB IN-20	40 LG	3 2 BLK .
OPPONENTS	NO 91		30	319 211	7.0	40	3 2
PUNTING Pat McInally Chris Bahr BENGALS	NO 91 4	YDS 3919 108 4027	AVG 43.1 27.0 42.4	319 211 NET 34.7 20.5 34.1	7.0 TB IN-20 10 25 1 2 11 27	40 LG 65 41 65	3 2 BLK. 0 0 0
OPPONENTS PUNTING Pat McInally Chris Bahr	NO 91 4	YDS 3919 108	30 AVG 43.1 27.0	319 211 NET 34.7 20.5	7.0 TB IN-20 10 25 1 2	40 LG 65 41	3 2 BLK. 0 0
PUNTING Pat McInally Chris Bahr BENGALS	NO 91 4 95	YDS 3919 108 4027	AVG 43.1 27.0 42.4	319 211 NET 34.7 20.5 34.1	7.0 TB IN-20 10 25 1 2 11 27 11 37	40 LG 65 41 65	3 2 BLK. 0 0 0
PUNTING Pat McInally Chris Bahr BENGALS OPPONENTS PUNT RET	NO 91 4 95 108	YDS 3919 108 4027 4496 NO	AVG 43.1 27.0 42.4 41.6	319 211 NET 34.7 20.5 34.1 37.1	7.0 TB IN-20 10 25 1 2 11 27 11 37	40 LG 65 41 65 70	3 2 BLK. 0 0 0 1
PUNTING Pat McInally Chris Bahr BENGALS OPPONENTS	NO91495108	YDS 3919 108 4027 4496 NO 25	AVG 43.1 27.0 42.4 41.6	319 211 NET 34.7 20.5 34.1 37.1 YDS	7.0 TB IN-20 10 25 1 2 11 27 11 37 AVG 4.2	40 LG 65 41 65 70 LG	3 2 BLK. 0 0 0 1 TD
PUNTING Pat McInally Chris Bahr BENGALS OPPONENTS PUNT RET Dennis Law Tony Davis Louis Breeden .	NO9195108	YDS 3919 108 4027 4496 NO 25 22	30 AVG 43.1 27.0 42.4 41.6 FC 4 8 1	319 211 NET 34.7 20.5 34.1 37.1 YDS 106 130 -12	7.0 TB IN-20 10 25 1 2 11 27 11 37 AVG 4.2 5.9 -2.0	40 LG 65 41 65 70 LG 17 12 1	3 2 BLK. 0 0 0 1 1 TD 0 0 0
PUNTING Pat McInally Chris Bahr BENGALS OPPONENTS PUNT RET Dennis Law Tony Davis Louis Breeden . Don Bass	NO9195108	YDS 3919 108 4027 4496 NO25226	30 AVG 43.1 27.0 42.4 41.6 FC 4 8 1 0	319 211 NET 34.7 20.5 34.1 37.1 YDS 106 130 -12 8	7.0 TB IN-20 10 25 1 27 11 37 AVG 4.2 5.9 -2.0 2.7	40 LG 65 41 65 70 LG 17 12 1 7	3 2 BLK. 0 0 0 1 TD 0 0 0
OPPONENTS PUNTING Pat McInally Chris Bahr BENGALS OPPONENTS PUNT RET' Dennis Law Tony Davis Louis Breeden Don Bass Dick Jauron	NO91495108	YDS 3919 108 4027 4496 NO252263	30 AVG 43.1 27.0 42.4 41.6 FC 4 8 1 0 2	319 211 NET 34.7 20.5 34.1 37.1 YDS 106 130 -12 8 32	7.0 TB IN-20 10 25 1 27 11 37 AVG 4.2 5.9 -2.0 2.7 10.7	40 LG 65 41 65 70 LG 17 12 1 7 15	3 2 BLK. 0 0 0 1 TD 0 0 0 0
OPPONENTS PUNTING Pat McInally Chris Bahr BENGALS OPPONENTS PUNT RET Dennis Law Tony Davis Louis Breeden. Don Bass Dick Jauron BENGALS	NO	YDS 3919 108 4027 4496 NO	30 AVG 43.1 27.0 42.4 41.6 FC 4 8 1 0	319 211 NET 34.7 20.5 34.1 37.1 YDS 106 130 -12 8 32 264	7.0 TB IN-20 10 25 11 2 11 37 11 37 AVG 4.2 5.9 -2.0 2.7 10.7 4.5	40 LG 65 41 65 70 LG 17 12 1 7	3 2 BLK. 0 0 1 TD 0 0 0 0 0 0
OPPONENTS. PUNTING Pat McInally Chris Bahr BENGALS OPPONENTS. PUNT RET Dennis Law Tony Davis Louis Breeden Don Bass Dick Jauron BENGALS OPPONENTS	NO 91 4 95 108 URNS	YDS 3919 108 4027 4496 NO 25 22 66 3 3 59 58	30 AVG 43.1 27.0 42.4 41.6 FC 4 8 1 0 2 15	319 211 NET 34.7 20.5 34.1 37.1 YDS 106 130 -12 8 32 264 564	7.0 TB IN-20 10 25 1 2 11 27 11 37 AVG 4.2 5.9 -2.0 2.7 10.7 4.5 9.7	40 LG 65 41 65 70 LG 17 12 1 7 15 17	3 2 BLK. 0 0 1 TD 0 0 0 0 0
OPPONENTS PUNTING Pat McInally Chris Bahr BENGALS OPPONENTS PUNT RET Dennis Law Tony Davis Louis Breeden. Don Bass Dick Jauron BENGALS OPPONENTS KICKOFF F.	NO	YDS 3919 108 4027 4496 NO	30 AVG 43.1 27.0 42.4 41.6 FC 4 8 1 0 2 15 — NO	319 211 NET 34.7 20.5 34.1 37.1 YDS 106 130 -12 8 32 264 564 YDS	7.0 TB IN-20 10 25 1 2 11 27 11 37 AVG 4.2 5.9 -2.0 2.7 10.7 4.5 9.7 AVG	40 LG 65 41 65 70 LG 17 12 1 7 15 17 — LG	3 2 BLK. 0 0 1 TD 0 0 0 0 0 0 0 0 0 0 1 TD
OPPONENTS PUNTING Pat McInally Chris Bahr BENGALS. OPPONENTS PUNT RET Dennis Law Tony Davis. Louis Breeden Don Bass Dick Jauron BENGALS. OPPONENTS KICKOFF R	NO	YDS 3919 108 4027 4496 NO	30 AVG 43.1 27.0 42.4 41.6 FC 4 8 1 0 2 15 - NO	319 211 NET 34.7 20.5 34.1 37.1 YDS 106 130 -12 8 32 264 564 YDS 787	7.0 TB IN-20 10 25 1 2 11 27 11 37 AVG 4.2 5.9 -2.0 2.7 10.7 4.5 9.7 AVG 21.3	40 LG 65 41 65 70 LG 17 12 1 7 15 17 — LG 39	3 2 BLK. 0 0 1 TD 0 0 0 0 0 0 0 0 0 0 0 0 0 0 0 0 0 0
OPPONENTS. PUNTING Pat McInally Chris Bahr BENGALS OPPONENTS PUNT RET! Dennis Law Tony Davis Louis Breeden. Don Bass Dick Jauron BENGALS OPPONENTS KICKOFF F. Ray Griffin Don Bass	NO 91 4 95 108 URNS	YDS 3919 108 4027 4496 NO	30 AVG 43.1 27.0 42.4 41.6 FC 4 8 1 0 2 15 — NO37	319 211 NET 34.7 20.5 34.1 37.1 YDS 106 130 -12 8 32 264 564 YDS 787 138	7.0 TB IN-20 10 25 1 2 11 27 11 37 AVG 4.2 5.9 -2.0 2.7 10.7 4.5 9.7 AVG 21.3 19.7	40 LG 65 41 65 70 LG 17 12 1 7 15 17 — LG 39 33	3 2 BLK. 0 0 0 0 1 1 TD 0 0 0 0 0 TD 0 0 0 0 0 0 0 0 0 0 0 0
OPPONENTS. PUNTING Pat McInally Chris Bahr BENGALS OPPONENTS PUNT RET Dennis Law Tony Davis Louis Breeden. Don Bass Dick Jauron BENGALS OPPONENTS KICKOFF R Ray Griffin Don Bass Archie Griffin	NO	YDS 3919 108 4027 4496 NO	AVG 43.1 27.0 42.4 41.6 FC 4 8 1 0 2 15 - NO37	319 211 NET 34.7 20.5 34.1 37.1 YDS 106 130 -12 8 32 264 564 YDS 787 138 94	7.0 TB IN-20 10 25 11 27 11 37 AVG 4.2 5.9 -2.0 2.7 10.7 4.5 9.7 AVG 21.3 19.7 23.5	40 LG 65 41 65 70 LG 17 12 17 15 17 — LG 39 33 26	3 2 BLK. 0 0 0 0 0 1 1 TD 0 0 0 0 0 0 0 0 0 0 0 0 0 0 0 0 0 0
PUNTING Pat McInally Chris Bahr BENGALS OPPONENTS PUNT RET Dennis Law Tony Davis. Louis Breeden Don Bass Dick Jauron BENGALS OPPONENTS KICKOFF Ray Griffin Don Bass Tony Davis.	NO 91 4 95 10 108 URNS	YDS 3919 108 4027 4496 NO	30 AVG 43.1 27.0 42.4 41.6 FC 4 8 1 0 2 15 — NO374	319 211 NET 34.7 20.5 34.1 37.1 YDS 106 1300 -12 264 564 YDS 787 138 94 51	7.0 TB IN-20 10 25 11 27 11 37 AVG 4.2 5.9 -2.0 2.7 10.7 4.5 9.7 AVG 21.3 19.7 23.5 17.0	40 LG 65 41 65 70 LG 17 12 1 7 7 15 17 — LG 39 33 326 21	3 2 BLK. 0 0 0 0 1 1 TD 0 0 0 0 0 0 0 0 0 0 0 0 0 0 0 0 0 0
OPPONENTS. PUNTING Pat McInally Chris Bahr BENGALS OPPONENTS PUNT RET Dennis Law Tony Davis Louis Breeden. Don Bass Dick Jauron BENGALS OPPONENTS KICKOFF R Ray Griffin Don Bass Archie Griffin	NO 91 44 95 108 URNS	YDS 3919 108 4027 4496 NO 25 22	30 AVG 43.1 27.0 42.4 41.6 FC 4 8 1 0 2 15 - NO7 437	319 211 NET 34.7 20.5 34.1 37.1 YDS 106 130 -12 8 32 264 564 YDS 787 138 94	7.0 TB IN-20 10 25 11 27 11 37 AVG 4.2 5.9 -2.0 2.7 10.7 4.5 9.7 AVG 21.3 19.7 23.5	40 LG 65 41 65 70 LG 17 12 17 15 17 — LG 39 33 26	3 2 BLK. 0 0 0 0 0 1 1 TD 0 0 0 0 0 0 0 0 0 0 0 0 0 0 0 0 0 0
OPPONENTS. PUNTING Pat McInally Chris Bahr BENGALS. OPPONENTS PUNT RET Dennis Law Tony Davis Louis Breeden. Don Bass Dick Jauron BENGALS. OPPONENTS KICKOFF R Ray Griffin Don Bass Archie Griffin Tony Davis Dennis Law Dennis Law Leacon Turner. Jim Corbett	NO 91 4 95 10 10 10 10 10 10 10 10 10 10 10 10 10	YDS 3919 108 4027 4496 NO	30 AVG 43.1 27.0 42.4 41.6 FC 4 8 1 0 2 15 - NO77	319 211 NET 34.7 20.5 34.1 37.1 YDS 106 130 -12 8 32 264 564 YDS 787 138 94 51 30	7.0 TB IN-20 10 25 11 27 11 37 AVG 4.2 5.9 2.0 2.7 10.7 4.5 9.7 AVG 21.3 19.7 23.5 17.0 15.0	40 LG 65 41 65 70 LG 17 12 1 7 7 15 177 — LG 39 33 26 21 17	3 2 2 BLK. 0 0 0 0 0 1 1 TD 0 0 0 0 0 0 0 0 0 0 0 0 0 0 0 0 0 0
PUNTING Pat McInally Chris Bahr BENGALS OPPONENTS PUNT RET! Dennis Law Tony Davis Louis Breeden Don Bass Dick Jauron BENGALS. OPPONENTS KICKOFF F. Ray Griffin Tony Davis Dennis Law Dennis Law Deacon Turner Jim Corbett Louis Breeden	NO 91 44 95 108 URNS	YDS 3919 108 4027 4496 NO	30 AVG 43.1 27.0 42.4 41.6 FC 4 8 1 0 2 15 - NO3774321	319 211 34.7 34.7 34.7 37.1 YDS 1066 1300 -12 2644 YDS 787 138 94 15 130 24 15 12	7.0 TB IN-20 10 25 11 27 11 37 AVG 4.2 5.9 2.0 2.7 10.7 4.5 9.7 AVG 21.3 19.7 23.5 17.0 24.0 15.0 12.0	40 LG 65 41 65 70 LG 17 15 17 - LG 39 33 32 62 11 17 24 15 12 11 17	3 2 2 BLK. 0 0 0 0 0 1 1 TD 0 0 0 0 0 0 0 0 0 0 0 0 0 0 0 0 0 0
OPPONENTS. PUNTING Pat McInally Chris Bahr BENGALS. OPPONENTS PUNT RET Dennis Law Tony Davis Louis Breeden. Don Bass Dick Jauron BENGALS. OPPONENTS KICKOFF R Ray Griffin Don Bass Archie Griffin Tony Davis Dennis Law Dennis Law Leacon Turner. Jim Corbett	NO 91 4 95 108 URNS	YDS 3919 108 4027 4496 NO	30 AVG 43.1 27.0 42.4 41.6 FC 4 8 1 0 2 15 — NO374 3211	319 211 NET 34.7 20.5 20.5 20.5 20.5 20.5 20.5 20.5 20.5	7.0 TB IN-20 10 25 11 27 11 37 AVG 4.2 5.9 -2.0 2.7 10.7 4.5 9.7 AVG 21.3 19.7 23.5 17.0 15.0 24.0 15.0	40 LG 65 41 65 70 LG 17 122 1 1 7 15 157 17 — LG 39 33 266 21 17 24 15	3 2 2 BLK. 0 0 0 0 1 1 TD 0 0 0 0 0 0 0 0 0 0 0 0 0 0 0 0 0 0

	USUAL STARTERS									
OFFE	ENSE	DEFE	NSE							
WR	Isaac Curtis	LDE	Gary Burley							
LOT	Mike Wilson,	LDT	Wilson Whitley							
	Rufus Mayes	RDT	Eddie Edwards							
LG	Glenn Bujnoch	RDE	Ross Browner							
С	Blair Bush	LLB	Glenn Cameron							
RG	Dave Lapham	MLB	Jim LeClair							
ROT	Vernon Holland	RLB	Reggie Williams							
TE	Don Bass	LCB	Louis Breeden							
WR	Billy Brooks	RCB	Ken Riley							
QB	Ken Anderson	SS	Marvin Cobb							
HB	Archie Griffin,	FS	Scott Perry							
	Deacon Turner		•							
FB	Pete Johnson,									

Boobie Clark

Scott Perry

DEFENSE** ST	· AT	TT	SKS-YDS	INT-YDS	PD	FF	FR-YDS
Jim LeClair91	27	118	2-22	1-11	2	1	0-0
Glenn Cameron 63		93	3-23	0-0	4	0	0-0
Reggie Williams69	17	86	3-20	1-11	10	1	1-30
Gary Burley63		82	4-29	0-0	2	2	0-0
Louis Breeden60		69	1-4	3-25	12	0	0-0
Ross Browner53		69	6.5-73.5	0-0	2	2	3-21
Marvin Cobb50		62	0-0	1-13	12	0	0-0
Wilson Whitley43	3 15	58	3-30	0-0	2	0	2-10
Eddie Edwards45		57	5.5-39.5	1-2	0	0	2-0
Tom Dinkel30		41	2-16	1-1	1	1	3-0
Dick Jauron29	12	41	1-15	4-52	4	0	0-0
Scott Perry35		49	0-0	3-59	8	0	1-0
Ken Riley26		28	0-0	3-33	11	0	1-0
Tom DePaso15		20	0-0	0-0	0	1	0-0
Melvin Morgan14		20	0-0	1-64	3	1	0-0
Ron Shumon6		11	0-0	1-48	0	0	0-0
Boobie Clark10	0	10	0-0	0-0	0	0	0-0
Jim Corbett		10	0-0	0-0	0	0	0-0
Ted Vincent6		10	0-0	0-0	1	0	0-0
Ray Griffin		9	0-0	0-0	0	0	1-0
Tony Davis8		9	0-0	0-0	0	0	0-0
Bo Harris		7	2-12	0-0	2	0	1-0
Blair Bush6		7	0-0	0-0	0	0	0-0
Chris Devlin		6	0-0	0-0	0	0	0-0
Tom Ruud		5	0-0	0-0	0	0	0-0
Don Bass4		4	0-0	0-0	0	0	1-0
Lenvil Elliott		3	0-0	0-0	0	0	0-0
Ray Phillips		3	0-0	0-0	0	0	0-0
Dave Pureifory		3	0-0	0-0	0	0	0-0
Archie Griffin2		2	0-0	0-0	0	0	0-0
Bob Johnson2		2	0-0	0-0	0	0	1-0
Dave Lapham2		2	0-0	0-0	0	0	0-0
Dennis Law2		2	0-0	0-0	0	0	0-0
Chris Bahr		2	0-0	0-0	0	0	0-0
Isaac Curtis		1	0-0	0-0	0	0	0-0
Pat McInally		1	0-0	0-0	0	0	0-0
Deacon Turner() 1	1	0-0	0-0	0	0	0-0
BLOCKED KICK	S				BP	BF	G BXP

YDS

YDS/ATT

OPPONENTS **FIELD GOALS**

Chris Bahr

BENGALS

1164 1105

20-29

5-7

.58 .49

1-19

.0-0

.0-0

Chris Bahr: (42G), (30B, 37N, 37G), (50N, 33G), (47N, 42G, 22G, 20G), (46G), (29B), (25N, 52G, 44N, 51N), (—), (45N), (49N), (—), (48N, 29G, 48G), (38N, 34G), (46N, 32G), (24G, 37B, 42G), (23G, 49G).

20.1 22.6

4-8

39 0

6-12

6-12 1-3

SKD-YDS

50+

1-3

RAT

²² 8 0 0 173 74 1 2219 790 9 54.2 51.4 25.0 6.9 5.6 0.0 57 51t 9 6.96 5.49 58.0 51.6 Ken Anderson 319 10 3.1 2.1 30-237 John Reaves. Rob Hertel 8-61 144 3 2.25 0.0 0-0 39.6 Archie Griffin BENGALS.... 2 250 21 3039 66.7 53.2 7.00 6.47 33.3 18 0-0 126.4 470 14 14 3.0 30 20 6.4 5.1 57 53 38-298 33-284 56.7 OPPONENTS 193 2520 48.7 6.36 3.5 60.0 .396

NOTE: The two-point conversion was not instituted in the NFL until 1994.

^{**} NOTE: It was not standard practice to separate the three types of defensive statistics — defense, special teams and miscellaneous — until 1988. Thus, the defensive statistics listed above include the combined totals of all three types. All defensive statistics above are press box statistics produced at the games.

										REC	OR	D:	4-12	2-0		
	HEA	D COA	CH: H	OMER	RICE			RUSH	ING			ATT	YDS	AVG	LG	TD
DATE	W-L SC	ORE	OPF	ONEN	T	ATTENDA	ANCE						865	3.6	35t	14
9-2-79	L	0-10		enver			4,788			ler			688 286	4.9 3.3	63 17	0 1
9-9-79		24-51		uffalo			3,504						235	3.3 8.4	21	2
9-16-79 9-23-79		14-20 27-30 (OT)		V ENGI JSTON			1,805 5.615						116	5.5	21	5
9-30-79		27-30 (O1) 13-38		allas			3,179						86	3.1	10	1
10-7-79	Ĺ	7-10		ISAS C	ITY		0,041						35	8.8	14	0
10-14-79		34-10		ISBUR			2,381						18 14	18.0 7.0	18 9	0
10-21-79		27-28		levelan			5,119						0	0.0	0	0
10-28-79 11-4-79		37-13 28-38		LADEL altimore			2,036 7.740						-3	-3.0	-3	Ō
11-4-79		20-30 24-26		I DIEG			0,782						-11	-5.5	-4	0
11-18-79		21-42		ouston			9,829						2329	4.2	63	23
11-25-79		34-28		LOUIS			5,103						2219	4.2	36	22
12-2-79		17-37		ittsburg			6,521	RECE	IVING	•		REC	YDS	AVG	LG	TD
12-9-79 12-16-79		14-28 16-12		/ashing :VELAN			2,882 2,183						724	12.5	50	3
			OLL										417	9.7	52t	2
TEAM S					GALS	OPPON							516 605	12.6 18.9	41 67t	1 8
	ST DOWNS.						334						154	6.4	15t	1
							133 175			ler			91	8.3	13	Ö
							26						214	26.8	73t	1
3rd Dow	n: Made-Att.						_						34	11.3	15	0
3rd Dow	n Pct				—		_						20 18	6.7 9.0	8 10	0
	n: Made-Att.						_						24	24.0	24	0
	n Pct ON AVG						 29:12						14	14.0	14t	1
	TYARDS						5911						-10	-10.0	-10	0
	r Game						369.4						2821	12.4	73t	17
	ays						1052						3908	14.2	59	27
	r Play						5.6		_	TIONS		NO	YDS	AVG	LG	TD
	S RUSHING. r Game						2219 138.7						41	6.8	12	0
	shes						528						167 19	41.8	96t	1
	S PASSING						3692						5	6.3 2.5	14	0
	r Game						230.8						15	15.0	15	ő
	Yards Lost					3.	2-216	Scott Pe	rry			1	11	11.0	11	0
	ards npletions					49	3908 2-275						2	2.0	2	0
	tion Pct					75.	55.9						0	0.0	0	0
	ercepted						20						0 260	0.0 13.0	0 96t	1
	G					71	-39.6	OPPON	ENTS			15	305	20.3	68	2
	ting Avg					10	33.5 1-871	PUNT			YDS		NET	TB IN-20	LG	BLK.
	S-YARDS BALLS LOST						39-24			89	3678	41.3	34.2	12 19		2
	WNS						52			91		40.4	34.2	12 19		2
	l						22			71	2812	39.6	33.5	6 18		0
							27	PUNT	RET	URNS	NO	FC	YDS	AVG	LG	TD
						4 07	3				32	4	260	8.1	40	0
	BY PERI		1		3	4 OT	PTS	Mike Le	venselle	r	8	2	46		21	0
	ΓS				75 6 106 1	64 0 15 3	337 421					1	0		0	0
												2	10 316		10 40	0
SCORIN		D TD-R 1			PAT	FG S	PTS					_	325		_	0
	on1		1 0	0	40-42	— 0 13-23 0	90 79			ETUR		NO	YDS	AVG	LG	TD
			8	0	4 0-42	— 0	79 48			LIUNI			1149	20.9	36	0
	son		0	Ö	_	— 0	30						128	18.3	24	0
Don Bass		.3 0	3	0	_	— 0	18						92	15.3	28	Ō
	on		0	0	_	— 0	12	Jim Brov	wner			6	87	14.5	26	0
	n vander		2	0	_	- 0 - 0	12 6						60	15.0	20	0
	xander		1	0	_	— 0 — 0	6						29 15	14.5 15.0	15 15	0
			ò	1	_	_ 0	6						1560	19.3	36	0
Howie Kurni	ick	.1 0	0	1	_	— 0	6						1258	20.0	_	Ö
			0	1	_	– 0	6	FIELD	GOA	LS	1-1	9 21	0-29	30-39	10-49	50+
	ner		1 0	0	_	- 0 - 0	6 6					-	4-6	3-7	4-8	2-2
	·		1	0	_	_ 0 _ 0	6						4-6	3-7	4-8	2-2
BENGALS	4	13 23	17	3	40-43	13-23 0	337							32N, 52G),		
	TS5		27	3		20-27 0	421	(43N), (49N), (2	25N), (240	6, 24G,	43G),		28G), (—)		
Two-poi	nt conve	rsions:	(NA*).					27N), (3	7N, 46G	i), (—), (43	8G, 46N)					
PASSING	G	,	ATT	CMP	YD	S CMF	% Y	DS/ATT	TD	TD%	INT	INT%	LG	SKD-	/DS	RAT
	on			189	234		5.8	6.90	16	4.7	10	2.9			324	80.7
	son			39	48		1.8	5.53	1	1.1	5	5.7	50) 16-	178	42.4
	er			0 228	282	0 1 51	— 3.5	6.62	0 17	4.0	0 15	3.5	73	t 63	1-9 ·511	72.9
	TS			275	390		5.9	7.94	27	5.5	20	4.1			-216	83.1

	USUAL STARTERS										
OFFE	INSE	DEFE	NSE								
WR	Don Bass	LDE	Gary Burley								
LOT	Mike Wilson	LDT	Eddie Edwards								
LG	Glenn Bujnoch	RDT	Wilson Whitley								
С	Blair Bush	RDE	Ross Browner								
RG	Dave Lapham	LLB	Bo Harris								
ROT	Vernon Holland	MLB	Jim LeClair								
TE	Dan Ross	RLB	Reggie Williams								
WR	Isaac Curtis	LCB	Louis Breeden								
QB	Ken Anderson	RCB	Ken Riley								
HB	Archie Griffin	SS	Marvin Cobb								
FB	Pete Johnson	FS	Dick Jauron								

DEFENSE** ST	ΑT	TT	SKS-YDS	INT-YDS	PD	FF	FR-YDS
Jim LeClair92		138	0-0	1-0	5	0	1-27
Reggie Williams66		91	3-16	2-5	5	2	1-0
Bo Harris59	18	77	4-33	0-0	4	1	0-0
Dick Jauron55	18	73	0-0	6-41	5	2	3-0
Marvin Cobb50	17	67	0-0	3-19	7	0	0-0
Gary Burley56	10	66	5-40	0-0	2	0	0-0
Ross Browner48	16	64	6-36.5	0-0	2	1	2-0
Jim Browner48	13	61	0-0	1-15	4	2	1-0
Eddie Edwards40	15	55	4.5-40	0-0	2	0	2-0
Nilson Whitley32	11	43	3.5-19.5	1-2	3	1	2-0
Ken Riley33	9	42	0-0	1-0	13	0	3-31
Fom Dinkel31	11	42	1-1	0-0	1	0	0-0
Glenn Cameron29	12	41	0-0	0-0	1	0	0-0
Scott Perry23	9	32	0-0	1-11	3	0	0-0
Ray Griffin30	1	31	0-0	4-167	6	0	1-0
Nike White20	8	28	2-16	0-0	0	0	0-0
Louis Breeden17	5	22	0-0	0-0	5	0	0-0
Mack Mitchell13	7	20	3-14	0-0	1	0	0-0
om Ruud14	5	19	0-0	0-0	0	0	0-0
lowie Kurnick16	1	17	0-0	0-0	0	2	2-38
/like Levenseller 14	2	16	0-0	0-0	0	0	2-0
/aughn Lusby11	1	12	0-0	0-0	0	1	2-0
Scott Burk4	1	5	0-0	0-0	0	0	1-0
Nathan Poole4	1	5	0-0	0-0	0	0	1-0
Jim Corbett3	0	3	0-0	0-0	0	0	0-0
Rick Walker3	0	3	0-0	0-0	0	0	0-0
Mike Wilson2	0	2	0-0	0-0	0	0	0-0
Charles Alexander1	0	1	0-0	0-0	0	0	0-0
Chris Bahr1	0	1	0-0	0-0	0	0	0-0
Blair Bush1	0	1	0-0	0-0	0	0	0-0
Isaac Curtis1	0	1	0-0	0-0	0	0	0-0
Pete Johnson1	0	1	0-0	0-0	0	0	0-0
Dave Lapham1	0	1	0-0	0-0	0	0	0-0
Max Montoya1	0	1	0-0	0-0	0	0	0-0
BLOCKED KICK	5				BP	BF	G BXP
Gary Burley					0		1 0
Marvin Cobb							1 0

^{**} NOTE: It was not standard practice to separate the three types of defensive statistics — defense, special teams and miscellaneous — until 1988. Thus, the defensive statistics listed above include the combined totals of all three types. All defensive statistics above are press box statistics produced at the games.

RECOF	RD: (6-10	-0
	ATT	YDS	A'

	ne,	70 (VIVE 3 I	GKEG			
DATE	W-L	SCO	RE	OP	PONE	١T	ATTE	ND/	NCE
9-7-80	L		-17	TAI	MPA B	ΑY			3,211
9-14-80	L		-17		/liami				3,322
9-21-80	W		-28		TSBUF				2,490
9-28-80	L		-13		USTON				0,413
10-5-80	L		-14		Green E				5,006
10-12-80	W		-16		Pittsbur				3,668
10-19-80	W		4-0		INESO				4,487
10-26-80	L		-23		Houstor				9,189
11-2-80	L		-31		N DIEG				6,406
11-9-80	L		-28		Dakland	ı			4,132
11-16-80	Ļ		-14		FFALO				0,836
11-23-80	L		-31		Clevela				9,253
11-30-80	W		0-6		(ansas				1,594
12-7-80	W		-33		LTIMOI				5,651
12-14-80	W		-14 (07		Chicago				8,808
12-21-80	L		-27	CLI	EVELA			5	0,058
TEAM ST	TATIS	TICS	3		BEN	GALS	OPP	ONI	ENTS
TOTAL FIRS	T DOW	NS				283			286
Rushing									111
Passing.									154
Penalty						25			21
3rd Dowr	n: Made-	Att							_
3rd Dowr	n Pct								_
4th Dowr	n: Made-	Att							_
4th Dowr									_
POSSESSIC	N AVG.					.30:57			29:03
TOTAL NET	YARDS					4884			4804
Avg. Per	Game					.305.3			300.3
Total Pla									995
Avg. Per	Play					4.6			4.8
NET YARDS	RÚSHII	NG				2069			1680
Avg. Per	Game					.129.3			105.0
Total Rus									469
NET YARDS	PASSIN	۱G				2815			3124
Avg. Per	Game					.175.9			195.3
Sacked-\	Yards Lo	st				37-287		3	5-302
Gross Ya	ards					3102			3426
AttCom	pletions				5 [.]	10-281		49	1-284
Completi	on Pct					55.1			57.8
Had Inter	rcepted.					25			20
PUNTS-AVG	à				8	7-39.7		72	-38.5
Net Punt	ing Avg.					31.3			33.3
PENALTIES- FUMBLES-B	-YARDS				1	18-949			6-809
									14-22
TOUCHDOV									38
Rushing						9			13
Passing.									22
Returns.						2			3
SCORE E	SY PE	RIO	DS	1	2	3	4 0	Т	PTS
BENGALS				80	65	30	66	3	244
OPPONENT								0	312
SCORING	G-	TD	TD.R	TD-P	rn.Rt	PAT	FG	s	PTS
	9		0	0	0	15-15	11-20	0	48
			U			10-10	11-20	0	48 42
lan Sunter		0	ė						
lan Sunter Pete Johnson	n	7	6	1	0	_	_		
lan Sunter Pete Johnson Don Bass	n	7 6	0	6	Ō	_	_	0	36
Ian Sunter Pete Johnso Don Bass Dan Ross	n	7 6 4	0	6	0	_ _ _	_ _ _	0	36 24
lan Sunter Pete Johnson Don Bass Dan Ross Jim Breech	n	7 6 4 0	0 0	6 4 0	0 0	_ _ 11-12	_ _ 4-7	0 0 0	36 24 23
lan Sunter Pete Johnso Don Bass Dan Ross Jim Breech Isaac Curtis.	n	7 6 4 0	0 0 0 0	6 4 0 3	0 0 0 0	11-12 —	 4-7 	0 0 0	36 24 23 18
lan Sunter Pete Johnso Don Bass Dan Ross Jim Breech Isaac Curtis. Charles Alex	n	7 6 4 0 3	0 0 0 0 0 2	6 4 0 3 0	0 0 0 0	11-12 —	- - 4-7 -	0 0 0 0 0	36 24 23 18
lan Sunter Pete Johnson Don Bass Dan Ross Jim Breech Isaac Curtis. Charles Alex Ray Griffin	n	7 6 0 3 2	0 0 0 0 2 0	6 4 0 3 0	0 0 0 0 0	11-12 —	- 4-7 - -	0 0 0 0 0 0	36 24 23 18 12
lan Sunter Pete Johnson Don Bass Dan Ross Jim Breech Isaac Curtis. Charles Alex Ray Griffin Pat McInally	ander	7 6 0 3 2 2	0 0 0 0 2 0	6 4 0 3 0 0 2	0 0 0 0 0 2	11-12 — — — — —	- 4-7 - - -	0 0 0 0 0 0 0	36 24 23 18 12 12
lan Sunter Pete Johnso Don Bass Dan Ross Jim Breech Isaac Curtis. Charles Alex Ray Griffin Pat McInally Jack Thomps	ander	7 6 0 2 2 2	0 0 0 0 2 0 0	6 4 0 3 0 0 2	0 0 0 0 0 0 2 0	11-12 — — — — — —	- 4-7 - - - -	0 0 0 0 0 0 0 0	36 24 23 18 12 12
lan Sunter Pete Johnso Don Bass Dan Ross Jim Breech Isaac Curtis Charles Alex Ray Griffin Pat McInally Jack Thomps Deacon Turn	ander	7 6 0 2 2 2	0 0 0 0 0 2 0 0 0	6 4 0 3 0 0 2 0	0 0 0 0 0 0 0 0 0 0 0 0 0 0 0 0 0 0 0 0	 11-12 	 4-7 	0 0 0 0 0 0 0 0 0	36 24 23 18 12 12 12 6
lan Sunter Pete Johnso Don Bass Dan Ross Jim Breech Isaac Curtis. Charles Alex Ray Griffin Pat McInally Jack Thomps Deacon Turn Reggie Willia	ander	7 6 3 2 2 2 2	0 0 0 0 0 2 0 0 0 1	6 4 0 3 0 0 2 0 1	0 0 0 0 0 0 2 0 0			0 0 0 0 0 0 0 0 0	36 24 23 18 12 12 12 6 6
lan Sunter Pete Johnso Don Bass Dan Ross Jim Breech Isaac Curtis. Charles Alex Ray Griffin Pat McInally Jack Thomps Deacon Turn Reggie Willie Sandro Vitiel	soner	7 6 2 2 2 1 1	0 0 0 0 0 2 0 0 0	6 4 0 3 0 0 2 0	0 0 0 0 0 0 0 0 0 0 0 0 0 0 0 0 0 0 0 0	11-12 — — — — — — — — — — — — — — — —	4-7 	0 0 0 0 0 0 0 0 0 0 0	36 24 23 18 12 12 12 6 6 2
lan Sunter Pete Johnson Don Bass Dan Ross Jim Breech Isaac Curtis. Charles Alex Ray Griffin Pat McInally Jack Thomps Deacon Turr Reggie Willie Sandro Vitiel (team)	son	7 6 2 2 2 1 1	0 0 0 0 0 2 0 0 1 0 0	6 4 0 3 0 0 2 0 1 0	0 0 0 0 0 2 0 0 0	 1-1	 0-2	0 0 0 0 0 0 0 0 0 0 1	36 24 23 18 12 12 12 6 6 6 2
lan Sunter Pete Johnso Don Bass Dan Ross Jim Breech Isaac Curtis. Charles Alex Ray Griffin Pat McInally Jack Thomps Deacon Turn Reggie Willie Sandro Vitiel	son	7 6 2 2 2 1 0 0	0 0 0 0 0 2 0 0 0 1	6 4 0 3 0 0 2 0 1	0 0 0 0 0 0 2 0 0			0 0 0 0 0 0 0 0 0 0 0	36 24 23 18 12 12 12 6 6 2

HEAD COACH: FORREST GREGG

RUSHING	ATT	YDS	AVG	LG	TD
Pete Johnson		747	4.0	57t	6
Charles Alexander		702	4.2	37 14	2
Archie Griffin Deacon Turner		260 130	3.1 4.3	24	0
Ken Anderson		122	7.6	20	Ö
Jack Thompson		84	4.7	15	1
Cleotha Montgomery Mike Levenseller		12 6	12.0 6.0	12 6	0
Nathan Poole		6	1.2	7	0
M.L. Harris	1	0	0.0	0	0
Pat McInally		0	0.0	0	0
BENGALS		2069 1680	4.0 3.6	57t 55t	9 13
RECEIVING	REC	YDS	AVG	LG	TD
Dan Ross	56	724	12.9	37	4
Isaac Curtis		610	14.2	67t	3
Charles Alexander Don Bass		192 409	5.3 12.8	23 55t	0 6
Archie Griffin		196	7.0	19	0
Pete Johnson		172	8.2	28t	1
Pat McInally Steve Kreider		269 272	14.9 16.0	59t 30	2
Deacon Turner		73	6.1	15t	1
M.L. Harris	10	137	13.7	26	0
Jim Corbett		28	9.3	12	0
Mike Levenseller Nathan Poole		30 -4	15.0 -2.0	22 3	0
Anthony Munoz		-6	-6.0	-6	Ö
BENGALS		3102	11.0	67t	17
OPPONENTS		3426	12.1	68t	22
INTERCEPTIONS Louis Breeden	NO 7	YDS 91	AVG 13.0	LG 29	TD 0
Glenn Cameron		43	14.3	29	0
Ken Riley	3	9	3.0	9	0
Ray Griffin		80	40.0	52t	2
Reggie Williams Dick Jauron		8 11	4.0 11.0	8 11	0
Bryan Hicks		8	8.0	8	0
Greg Bright		5	5.0	5	0
		•		•	
BENGALS	20	255	12.8	52t	2
BENGALS	20 25	255 351	12.8 14.0	52t 47	0
DENGALS	20 25 S AVG	255 351 NET T	12.8 14.0 B IN-20	52t 47 LG	0 BLK .
BENGALS	20 25 S AVG 00 40.8 57 33.5	255 351 NET T 31.5 1 22.5	12.8 14.0 B IN-20 2 21 1 1	52t 47 LG 61 37	0 BLK. 2 0
BENGALS	20 S AVG 90 40.8 57 33.5 57 39.7	255 351 NET T 31.5 1 22.5 31.3 1	12.8 14.0 B IN-20 2 21 1 1 3 22	52t 47 LG 61 37 61	0 BLK. 2 0 2
BENGALS	20 S AVG 00 40.8 67 33.5 67 39.7 73 38.5	255 351 NET T 31.5 1 22.5 31.3 1 33.3	12.8 14.0 B IN-20 2 21 1 1 3 22 6 16	52t 47 LG 61 37 61 57	0 BLK. 2 0 2 0
BENGALS	20 S AVG 00 40.8 67 33.5 67 39.7 73 38.5 NO FC	255 351 NET T 31.5 1 22.5 31.3 1	12.8 14.0 B IN-20 2 21 1 1 3 22	52t 47 LG 61 37 61	0 BLK. 2 0 2
BENGALS	20 25 S AVG 00 40.8 67 33.5 67 39.7 73 38.5 NO FC 31 7	255 351 NET T 31.5 1 22.5 31.3 1 33.3	12.8 14.0 B IN-20 2 21 1 1 3 22 6 16 AVG 7.2 4.8	52t 47 LG 61 37 61 57 LG	0 BLK. 2 0 2 0 TD
BENGALS	20 S AVG 00 40.8 67 33.5 67 39.7 73 38.5 NO FC 31 7 6 1	255 351 NET T 31.5 1 22.5 31.3 1 33.3 YDS 223 29 0	12.8 14.0 B IN-20 2 21 1 1 3 22 6 16 AVG 7.2 4.8 0.0	52t 47 LG 61 37 61 57 LG 42 11 0	0 BLK. 2 0 2 0 TD 0 0
BENGALS	20 S AVG 00 40.8 67 33.5 73 38.5 NO FC 31 7 6 1 1 0	255 351 NET T 31.5 1 22.5 31.3 1 33.3 YDS 223 29 0 0	12.8 14.0 B IN-20 2 21 1 1 3 22 6 16 AVG 7.2 4.8 0.0 0.0	52t 47 LG 61 37 61 57 LG 42 11 0	0 BLK. 2 0 2 0 TD 0 0 0
BENGALS	20 S AVG 90 40.8 87 33.5 87 39.7 83 38.5 80 FC 31 7 6 1 1 0 1 0 39 8	255 351 NET T 31.5 1 22.5 31.3 1 33.3 YDS 223 29 0	12.8 14.0 B IN-20 2 21 1 1 3 22 6 16 AVG 7.2 4.8 0.0	52t 47 LG 61 37 61 57 LG 42 11 0	0 BLK. 2 0 2 0 TD 0 0
BENGALS	20 S AVG 90 40.8 87 33.5 87 39.7 83 38.5 80 FC 31 7 6 1 1 0 1 0 39 8	255 351 NET T 31.5 1 22.5 31.3 1 33.3 YDS 223 29 0 0 0 252	12.8 14.0 B IN-20 2 21 1 1 3 22 6 16 AVG 7.2 4.8 0.0 0.0 6.5	52t 47 LG 61 37 61 57 LG 42 11 0	0 BLK. 2 0 2 0 TD 0 0 0 0
BENGALS	20 25 S AVG 00 40.8 67 33.5 77 39.7 73 38.5 NO FC 31 7 6 1 1 0 1	255 351 NET T 31.5 1 22.5 31.3 1 33.3 YDS 223 29 0 0 0 252 478 YDS 843	12.8 14.0 B IN-20 2 21 1 1 3 3 222 6 16 AVG 7.2 4.8 0.0 0.0 0.0 6.5 10.4 AVG 19.2	52t 47 LG 61 37 61 57 LG 42 11 0 42 — LG 40	0 BLK. 2 0 2 0 TD 0 0 0 0 TD 0 0 0 0 0 0 0 0 0
BENGALS	20 25 S AVG 00 40.8 87 33.5 77 39.7 73 38.5 NO FC 31 7 6 1 1 0 1 0 339 8 46 — NO 44	255 351 NET T 31.5 1 22.5 31.3 1 33.3 YDS 223 29 0 0 0 0 252 478 YDS 843 173	12.8 14.0 B IN-20 2 21 1 1 1 3 22 6 16 AVG 7.2 4.8 0.0 0.0 6.5 10.4 AVG 19.2 19.2	52t 47 LG 61 37 61 57 LG 42 11 0 0 42 — LG 40 31	0 BLK. 2 0 2 0 TD 0 0 0 0 TD 0 0 0 0 0 0 0 0 0 0
BENGALS	20 25 S AVG 33.5 5 	255 351 NET T 31.5 1 22.5 31.3 1 33.3 YDS 223 29 0 0 252 478 YDS 843 173 87	12.8 14.0 B IN-20 2 2 11 1 1 1 3 22 6 16 AVG 7.2 4.8 0.0 6.5 10.4 AVG 19.2 19.2	52t 47 LG 61 37 61 57 LG 42 11 0 42 — LG 40 31 21	0 BLK. 2 0 2 0 TD 0 0 0 TD 0 0 0 0 0 0 0 0 0
BENGALS	20 25 S AVG 25 33.5 57 33.5 57 33.5 10 10 10 	255 351 NET T 31.5 1 22.5 31.3 1 33.3 YDS 223 29 0 0 0 0 252 478 YDS 843 173	12.8 14.0 B IN-20 2 21 1 1 1 3 22 6 16 AVG 7.2 4.8 0.0 0.0 6.5 10.4 AVG 19.2 19.2	52t 47 LG 61 37 61 57 LG 42 11 0 0 42 — LG 40 31	0 BLK. 2 0 2 0 TD 0 0 0 0 TD 0 0 0 0 0 0 0 0 0 0
BENGALS		255 351 NET T 31.5 1 22.5 31.3 1 33.3 YDS 223 29 0 0 0 252 478 YDS 843 173 87 51 190	12.8 14.0 B IN-20 2 1 1 3 22 6 16 AVG 7.2 4.8 0.0 0.0 6.5 10.4 AVG 19.2 19.2 17.4 17.0 19.0 5.0	52t 47 LG 61 37 61 57 LG 42 11 0 42 — LG 40 31 21 19 10	0 BLK. 2 0 2 0 TD 0 0 0 0 0 0 0 0
BENGALS		255 351 NET T 31.5 1 22.5 31.3 1 33.3 YDS 229 0 0 0 252 478 YDS 843 173 87 51 19 10 8	12.8 14.0 2 2 21 3 22 6 16 AVG 7.2 4.8 0.0 0.0 6.5 10.4 AVG 19.2 19.2 19.2 17.4 17.0 19.0 5.0 8.0	52t 47 LG 61 37 61 57 LG 42 11 0 42 - LG 40 31 21 11 9 10 8	0 BLK. 2 0 2 0 0 0 0 0 0 0 0 0 0 0 0 0 0 0 0
BENGALS	20	255 351 NET T 31.5 1 22.5 31.3 1 33.3 YDS 223 29 0 0 0 252 478 YDS 843 173 87 51 190	12.8 14.0 B IN-20 2 1 1 3 22 6 16 AVG 7.2 4.8 0.0 0.0 6.5 10.4 AVG 19.2 19.2 17.4 17.0 19.0 5.0	52t 47 LG 61 37 61 57 LG 42 11 0 42 — LG 40 31 21 19 10	0 BLK. 2 0 2 0 TD 0 0 0 0 0 0 0 0
BENĞALS		255 351 NET T 31.5 1 22.5 31.3 1 33.3 YDS 223 29 0 0 0 252 478 YDS 843 173 87 51 19 10 8 8	12.8 14.0 B IN-20 2 2 11 3 22 6 16 AVG 7.2 4.8 0.0 0.0 6.5 10.4 AVG 19.2 19.2 17.4 17.0 19.0 5.0 8.0 2.7	52t 47 LG 61 37 61 57 LG 42 11 0 42 — LG 40 31 21 19 10 8 8	0 BLK. 2 0 2 0 TD 0 0 0 0 TD 0 0 0 0 0 0 0 0 0 0 0 0
BENĞALS		255 351 NET T 31.5 1 22.5 31.3 1 33.3 YDS 223 29 0 0 0 252 478 YDS 843 173 87 51 19 10 8 8 8 1199 1180	12.8 14.0 B IN-20 2 1 1 3 22 6 16 AVG 7.2 4.8 0.0 0.0 6.5 10.4 AVG 19.2 19.2 17.4 17.0 19.0 5.0 8.0 2.7 17.6 20.7	52t 47 LG 61 37 61 57 LG 42 11 0 42 — LG 40 31 21 19 10 8 8	0 BLK. 2 0 2 0 TD 0 0 0 0 TD 0 0 0 0 0 0 0 0 0 0 0 0
BENGALS	2025 S AVG 00 40.8 07 33.5 77 39.7 73 38.5 NO FC	255 351 NET T 31.5 1 22.5 31.3 1 33.3 YDS 223 29 0 0 252 478 YDS 843 173 877 51 19 10 8 8 81199 1180 00-29 3	12.8 14.0 B IN-20 2 21 3 22 6 16 AVG 7.2 4.8 0.0 0.0 6.5 10.4 AVG 19.2 17.4 17.0 19.0 5.0 8.0 2.7 17.6 20.7 10-39 4	52t 47 LG 61 37 61 57 LG 42 11 0 42 — LG 40 311 21 19 10 8 8 40 — 0-49 1-5	0 BLK. 2 0 2 0 0 TD 0 0 0 0 0 0 0 0 0 0 0 0 0 0 0 0
BENGALS OPPONENTS PUNTING NO YD PAT McInally 15 BENGALS 16 BENGALS 16 BENGALS 17 2 277 PUNT RETURNS Cleotha Montgomery 16 John Service 17 2 277 PUNT RETURNS Cleotha Montgomery 18 Service 18 Servi		255 351 NET T 31.5 1 22.5 31.3 1 33.3 YDS 223 29 0 0 0 252 478 YDS 843 173 87 51 10 8 8 1199 1100 8 8 1199 1180 00-29 3 7-7 2-2	12.8 14.0 B IN-20 1 1 1 3 22 6 6 16 AVG 7.2 4.8 0.0 6.5 10.4 AVG 19.2 17.4 17.0 19.0 5.0 8.0 0.2.7 17.6 2.07 17.6 2.07 0-39 4/3 1-2	52t 47 LG 61 37 61 57 LG 42 11 0 0 42 — LG 40 31 21 19 10 8 8 40 — 0 0 0 1-5 1-3	0 BLK. 2 0 2 0 0 0 0 0 0 0 0 0 0 0 0 0 0 0 0
BENGALS		255 351 NET T 31.5 1 22.5 31.3 1 33.3 YDS 223 29 0 0 0 252 478 YDS 843 173 87 51 19 10 8 8 1199 1180 0-0-29 3	12.8 14.0 B IN-20 2 21 3 22 6 16 AVG 7.2 4.8 0.0 0.0 6.5 10.4 AVG 19.2 17.4 17.0 19.0 5.0 8.0 2.7 17.6 20.7 10-39 4	52t 47 LG 61 37 61 57 LG 42 11 0 42 — LG 40 311 21 19 10 8 8 40 — 0-49 1-5	0 BLK. 2 0 2 0 0 TD 0 0 0 0 0 0 0 0 0 0 0 0 0 0 0 0
BENGALS		255 351 NET T 31.5 1 22.5 31.3 1 33.3 YDS 223 29 0 252 478 YDS 843 173 87 51 19 10 8 8 8 1199 1180 00-29 31	12.8 14.0 B IN-20 2 21 3 22 6 16 AVG 7.2 4.8 0.0 0.0 6.5 10.4 AVG 19.2 19.2 17.4 17.0 19.0 5.0 8.0 2.7 17.6 20.7 17.6 20.7 1-2 0-2 4-11	52t 47 LG 61 37 61 57 LG 42 11 0 0 42 - LG 40 31 121 19 10 8 8 40 - 0 0-49 1-5 1-3 0-0 2-8	0 BLK. 2 0 2 0 0 0 0 0 0 0 0 0 0 0 0 0 0 0 0
BENGALS OPPONENTS PUNTING NO YD PAT McInally 33 333 Jim Breech 2 6 BENGALS 87 345 OPPONENTS 72 27 PUNT RETURNS Cleotha Montgomery Jo-Jo Heath Greg Bright Reggie Williams BENGALS OPPONENTS Cleotha Montgomery Deacon Turner Bryan Hicks Jo-Jo Heath Steve Kreider Jim Browner Jo-Jo Heath Steve Kreider Jim Browner Steve Kreider Jim Browner Nathan Poole Ron Simpkins BENGALS OPPONENTS FIELD GOALS Ian Sunter: (35G), (48N, 431G, 34G), (24G, 52N, 38N), (31G,	255 351 NET T 31.5 1 22.5 31.3 1 33.3 YDS 223 29 0 0 252 478 YDS 843 173 87 51 19 10 8 8 8 1199 1180 0-29 30 1180 0-29 30 1180	12.8 14.0 B IN-20 2 21 3 22 6 16 AVG 7.2 4.8 0.0 0.0 6.5 10.4 AVG 19.2 17.4 17.0 19.0 5.0 8.0 2.7 17.6 20.7 17.6 20.7 1-2 0-2 4-11 G, 2.7G), (6	52t 47 LG 61 37 61 57 LG 42 11 0 0 42 — LG 40 31 21 21 19 10 8 8 40 — 0-49 1-5 1-3 0-0 0-2-8 26G),	0 BLK. 2 0 0 2 0 0 0 0 0 0 0 0 0 0 0 0 0 0 0	
BENGALS		255 351 NET T 31.5 1 22.5 31.3 1 33.3 YDS 229 0 0 0 252 478 YDS 843 173 87 51 19 10 8 8 1199 1180 0-29 3 7-7 2-2 0-0 0 9-9 4 1, 21G, 42G, 43N), (3	12.8 14.0 B IN-20 2 1 1 3 22 6 16 AVG 7.2 4.8 0.0 0.0 6.5 10.4 AVG 19.2 19.2 17.4 17.0 19.0 8.0 2.7 17.6 20.7 0-39 3-7 1-2 0-2 4-11 G, 27G), ((5N), (29G)	52t 47 LG 61 37 61 57 LG 42 11 0 0 42 - LG 40 31 21 19 10 8 8 40 0-49 1-5 1-3 0-0 2-8 26G), (43N)	0 BLK. 2 0 0 2 0 0 0 0 0 0 0 0 0 0 0 0 0 0 0
BENGALS	2025 S AVG 00 40.8 07 33.5 77 39.7 73 38.5 NO FC 31 1 0	255 351 NET T 31.5 1 22.5 31.3 1 33.3 YDS 229 0 0 0 252 478 YDS 843 173 87 51 19 10 8 8 1199 1180 0-29 3 7-7 2-2 0-0 0 9-9 4 1, 21G, 42G, 43N), (3	12.8 14.0 B IN-20 2 1 1 3 22 6 16 AVG 7.2 4.8 0.0 0.0 6.5 10.4 AVG 19.2 19.2 17.4 17.0 19.0 8.0 2.7 17.6 20.7 0-39 3-7 1-2 0-2 4-11 G, 27G), ((5N), (29G)	52t 47 LG 61 37 61 57 LG 42 11 0 0 42 - LG 40 31 21 19 10 8 8 40 0-49 1-5 1-3 0-0 2-8 26G), (43N)	0 BLK. 2 0 0 2 0 0 0 0 0 0 0 0 0 0 0 0 0 0 0
BENGALS	2025 S AVG 00 40.8 07 33.5 77 39.7 73 38.5 NO FC	255 351 NET T 31.5 1 22.5 31.3 1 33.3 YDS 223 29 0 0 252 478 YDS 843 173 87 51 19 10 8 8 1199 1180 0-0-29 3 7-7 2-2 0-0 0-9 9-9 N, 21G, 42 3, 43N), (3	12.8 14.0 B IN-20 2 21 3 22 6 16 AVG 7.2 4.8 0.0 0.0 6.5 10.4 AVG 19.2 17.4 17.0 19.0 5.0 8.0 2.7 17.6 20.7 10-39 41 G, 27G), (—), (—), (—), (—)	52t 47 LG 61 57 LG 42 11 0 0 42 - LG 40 31 121 21 21 21 21 21 21 21 21 21 21 21 2	0 BLK. 2 0 2 0 TD 0 0 0 0 0 TD 0 0 0 1 50+ 0-1 0-0 0-1 (20G, b, (-),
BENGALS	2025 S AVG 00 40.8 07 33.5 77 39.7 73 38.5 NO FC	255 351 NET T 31.5 1 22.5 31.3 1 33.3 YDS 223 29 0 0 252 478 YDS 843 173 87 51 19 10 8 8 1199 1180 0-0-29 3 7-7 2-2 0-0 0-9 9-9 N, 21G, 42 3, 43N), (3	12.8 14.0 B IN-20 2 21 3 22 6 16 AVG 7.2 4.8 0.0 0.0 6.5 10.4 AVG 19.2 17.4 17.0 19.0 5.0 8.0 2.7 17.6 20.7 10-39 41 G, 27G), (—), (—), (—), (—)	52t 47 LG 61 57 LG 42 11 0 0 42 - LG 40 31 121 21 21 21 21 21 21 21 21 21 21 21 2	0 BLK. 2 0 2 0 TD 0 0 0 0 0 TD 0 0 0 1 50+ 0-1 0-0 0-1 (20G, b, (-),

	<u>USUAL STARTERS</u>										
OFFE	NSE	DEFE	NSE								
WR	Don Bass	LDE	Eddie Edwards								
LOT	Anthony Munoz	NT	Wilson Whitley								
LG	Glenn Bujnoch	RDE	Ross Browner								
С	Blair Bush	LOLB	Tom Dinkel,								
RG	Max Montoya		Bo Harris								
ROT	Mike Wilson	LILB	Jim LeClair								
TE	Dan Ross	RILB	Glenn Cameron								
WR	Isaac Curtis	ROLB	Reggie Williams								
QB	Ken Anderson	LCB	Ray Griffin								
HB	Charles Alexander,	RCB	Ken Riley								
	Archie Griffin	SS	Greg Bright								
FB	Pete Johnson,	FS	Dick Jauron								
	Charles Alexander										

DEFENSE** S	Т	ΑТ	TT	SKS-YDS	INT-YDS	PD	FF	FR	-YDS
Jim LeClair7		24	98	0-0	0-0	7	0		1-0
Glenn Cameron 74		12	86	0-0	3-43	2	2		1-0
Reggie Williams6		16	80	2-22	2-8	3	0		1-0
Tom Dinkel4		14	63	1-11	0-0	2	0		3-0
Ray Griffin5		8	58	0-0	2-80	8	1		2-14
Ross Browner4		11	58	8-74	0-0	5	0		1-0
Bo Harris4 Ken Riley5		11	55 54	2-11 0-0	0-0 3-9	3 14	0		2-15 1-0
		6	52	1-10	3-9 1-8	4	1		1-0
Bryan Hicks4 Dick Jauron4		9	49	0-0	1-0	3	1		1-0
Greg Bright3		10	49	1-10	1-11	2	1		3-0
Eddie Edwards4		10	43	12-105	0-0	1	0		1-0
Louis Breeden3		0	38	0-0	7-91	12	0		0-0
Ron Simpkins2		10	36	1-0	0-0	2	1		1-0
Wilson Whitley2		7	32	2-16	0-0	0	0		0-0
Rick Razzano1		4	15	0-0	0-0	0	0		1-0
Nathan Poole1		1	11	0-0	0-0	0	1		1-0
Mike St. Clair1		i	11	5-43	0-0	0	ò		0-0
Gary Burley		Ö	9	0-0	0-0	1	0		0-0
Mike Levenseller		1	8	0-0	0-0	ò	ő		0-0
M.L. Harris		0	7	0-0	0-0	0	Õ		0-0
Mike White		1	7	0-0	0-0	Ô	Õ		0-0
Andrew Melontree		Ó	6	0-0	0-0	ő	ŏ		1-0
Blair Bush	4	1	5	0-0	0-0	0	0		0-0
Rod Horn	3	1	4	0-0	0-0	1	0		0-0
Jo-Jo Heath	3	0	3	0-0	0-0	1	0		0-0
Mike Wilson	3	0	3	0-0	0-0	0	0		0-0
Shafer Suggs	2	1	3	0-0	0-0	0	0		0-0
Jim Breech	2	0	2	0-0	0-0	0	0		0-0
Jim Browner	2	0	2	0-0	0-0	1	0		0-0
Bill Glass		0	2	0-0	0-0	0	0		0-0
Blake Moore		0	2	0-0	0-0	0	0		0-0
Anthony Munoz		0	2	0-0	0-0	0	0		0-0
Dan Ross		0	2	0-0	0-0	0	0		0-0
Charles Alexander		0	1	0-0	0-0	0	0		0-0
Glenn Bujnoch		0	1	0-0	0-0	0	0		0-0
Jim Corbett		0	1	0-0	0-0	0	0		0-0
Isaac Curtis		0	1	0-0	0-0	0	0		0-0
Archie Griffin		0	1	0-0	0-0	0	0		0-0
Dave Lapham		0	1	0-0	0-0	0	0		0-0
Cleotha Montgomery		0	1	0-0	0-0	•	•		0-0
Max Montoya		0	1	0-0 0-0	0-0 0-0	0	0		0-0 0-0
Jack Thompson		_	- 1	0-0	0-0	_	_		
BLOCKED KICK						BP	_		BXP
Bill Glass Mike White								1	0
THING THING	•••					0			

PASSING A	TT	CMP	YDS	CMP%	YDS/ATT	TD	TD%	INT	INT%	LG	SKD-YDS	RAT
Ken Anderson2	75	166	1778	60.4	6.47	6	2.2	13	4.7	67t	24-174	66.9
Jack Thompson2	34	115	1324	49.1	5.66	11	4.7	12	5.1	59t	13-113	60.9
Steve Kreider	1	0	0	0.0	0.00	0	0.0	0	0.0	_	0-0	39.6
DLINOALO	10	281	3102	55.1	6.08	17	3.3	25	4.9	67t	37-287	64.0
OPPONENTS4	191	284	3426	57.8	6.98	22	4.5	20	4.1	68t	35-302	77.3

 $^{^{\}star}$ $\,$ NOTE: The two-point conversion was not instituted in the NFL until 1994.

Two-point conversions: (NA*).

^{**} NOTE: It was not standard practice to separate the three types of defensive statistics — defense, special teams and miscellaneous — until 1988. Thus, the defensive statistics listed above include the combined totals of all three types. All defensive statistics above are press box statistics produced at the games.

	HEAD CO					RUSHI	ING		ATT	YDS	AVG	LG	TD
	LS WON AFC CI					Pete Johr	nson		274	1077	3.9	39t	12
	F TEAM HISTO				,		erson			320	7.0	25	1
DATE	W-L SCOR		PPONE		ATTENDANCE		Alexander iffin			292 163	3.0 3.5	16 23	2
9-6-81	W 27-2		EATTLE		41,177		rove			66	4.1	27	1
9-13-81 9-20-81	W 31-3 L 17-2		t N.Y. Jet LEVELA		49,454 52,170		onert			41	5.9	19	1
9-27-81			UFFALO		46,418		eider			21	21.0	21	0
10-4-81	L 10-1		t Houstor		44,350		rser			11	5.5	9	0
10-11-81	W 41-1		t Baltimo		33,060		3ally			9 -27	9.0 -27.0	-27	0
10-18-81 10-25-81	W 34- L 7-1		ITTSBUF t New Or		57,090 46,336		S			1973	4.0	39t	19
11-1-81	W 34-2		IOUSTO!		54,736	OPPONE	NTS		465	1881	4.0	43	12
11-8-81	W 40-1	7 a	t San Die	ego	51,259	RECEI	VING		REC	YDS	AVG	LG	TD
11-15-81	W 24-1		OS ANG	ELES	56,836	Dan Ross	3		71	910	12.8	37	5
11-22-81 11-29-81	W 38-2 W 41-2		ENVER t Clevela	nd	57,207 75,186		nsworth			1009	15.1	74t	8
12-6-81	L 3-2		AN FRAI		56,796		nson			320	7.0	33	4
12-13-81	W 17-1		t Pittsbur		50,623		tis eider			609 520	16.5 14.1	68 46	2 5
12-20-81	W 30-2	8 a	t Atlanta	•	35,972		Alexander			262	9.4	65t	1
TEAM ST	TATISTICS		BEN	IGALS	OPPONENTS	Archie Gr	iffin		20	160	8.0	17	1
TOTAL FIRS	T DOWNS			361	324		is			181	13.9	42	2
					126		rser ally			161 68	26.8 11.3	73t 20	2
					167		rove			0	0.0	0	Ő
	n: Made-Att				31 96-226		S			4200	12.7	74t	30
	n Pct				42.5	OPPONE	NTS		316	3757	11.9	65t	24
4th Dowr	n: Made-Att				_	INTER	CEPTION	S	NO	YDS	AVG	LG	TD
	n Pct					Ken Riley	<i></i>		5	6	1.2	6	0
	N AVG YARDS				29:08 5289		eden			145	36.3	102t	1
	Game				330.6		/illiams			33 92	8.3 46.0	14 49	0
	ys				1055		er			31	31.0	31	0
	Play				5.0		zano			11	11.0	11	0
	RUSHING Game				1881 117.6		meron			0	0.0	0	0
	shes				465		air S			0 318	0.0 16.7	0 102t	0
	PASSING				3408		S NTS			143	11.9	38	1
	Game				213.0	PUNTI		O YDS		NET			BLK.
	Yards Lost ards				42-349 3757		ally		45.4		11 17		1
	pletions				548-316		S		44.8		11 17		i
					F7 7								
	on Pct				57.7	OPPONE	:NTS 8	31 3266	40.3	34.1	15 20) 66	0
Had Inter	rcepted			12	19								
Had Inter	rcepted 3			12 73-44.8	19 81-40.3	PUNT	RETURNS	NO NO	FC	YDS	AVG	LG	TD
Had Inter PUNTS-AVG Net Punt	rcepted		7	12 73-44.8 36.1	19	PUNT Mike Fulle		NO23			AVG 7.7		TD 0 0
Had Inter PUNTS-AVG Net Punt PENALTIES FUMBLES-B	rcepted S ing Avg -YARDS BALLS LOST		1	12 73-44.8 36.1 09-896 . 25-12	19 81-40.3 34.1 104-787 32-18	PUNT Mike Fulle John Sim Bryan Hic	RETURNS er mons	NO 23 5	13 6 0	YDS 177 24 4	7.7 4.8 4.0	11 4	TD 0 0 0 0
Had Inter PUNTS-AVG Net Punt PENALTIES- FUMBLES-B TOUCHDOW	rcepted		1	12 73-44.8 36.1 09-896 . 25-12 51	19 81-40.3 34.1 104-787 32-18 38	PUNT Mike Fulle John Sim Bryan Hich BENGAL	returns er mons cks S	23 5 1	FC 13 6	YDS 177 24 4 205	7.7 4.8 4.0 7.1	11 4 34	0 0 0 0
Had Inter PUNTS-AVG Net Punt PENALTIES- FUMBLES-B TOUCHDOW Rushing	rcepted			12 73-44.8 36.1 09-896 . 25-12 51	19 81-40.3 34.1 104-787 32-18 38 12	PUNT Mike Fulle John Sim Bryan Hic BENGAL OPPONE	RETURNS er mons ks S	NO23	13 6 0 19	YDS 177 24 4 205 416	7.7 4.8 4.0 7.1 9.9	34 11 4 34	TD 0 0 0 0 0 0
Had Inter PUNTS-AVG Net Punt PENALTIES- FUMBLES-B TOUCHDOW Rushing Passing.	rcepted		1	12 73-44.8 36.1 09-896 . 25-12 51 19	19 81-40.3 34.1 104-787 32-18 38	PUNT Mike Fulle John Sim Bryan Hic BENGALS OPPONE	RETURNS er mons ks S NTS DFF RETU	NO	FC 13 6 0 19 — NO	YDS 177 24 4 205 416 YDS	7.7 4.8 4.0 7.1 9.9	11 4 34 	TD 0 0 0 0 0 0 TD
Had Inter PUNTS-AVG Net Punt PENALTIES- FUMBLES-B TOUCHDOW Rushing Passing. Returns.	rcepted		1	12 73-44.8 36.1 09-896 . 25-12 51 19 30	19 81-40.3 34.1 104-787 32-18 38 12 24 2	PUNT Mike Fulle John Sim Bryan Hic BENGALS OPPONE KICKO David Ver	RETURNS er	NO NO	FC 13 6 0 19 — NO	YDS 177 24 4 205 416 YDS 691	7.7 4.8 4.0 7.1 9.9 AVG 23.8	LG 34 11 4 34 — LG 78	TD 0 0 0 0 0 0 TD 0
Had Inter PUNTS-AVG Net Punt PENALTIES- FUMBLES-B TOUCHDOW Rushing Passing. Returns.	rcepted	S	1 2	12 73-44.8 36.1 09-896 . 25-12 51 19 30 2	19 81-40.3 34.1 104-787 32-18 38 12 24 2 4 OT PTS	PUNT Mike Fulle John Sim Bryan Hic BENGAL: OPPONE KICKO David Ver Clarence	RETURNS er	NO NO	FC 13 6 0 19 — NO 29	YDS 177 24 4 205 416 YDS 691 171	7.7 4.8 4.0 7.1 9.9 AVG 23.8 21.4	LG 34 11 4 34 — LG 78 29	TD 0 0 0 0 0 0 0 0 0 0 0 0 0 0 0 0 0 0 0
Had Inter PUNTS-AVG Net Punt PENALTIES FUMBLES-B TOUCHDOW Rushing Passing Returns. SCORE E BENGALS	rcepted	S		12 73-44.8 36.1 09-896 . 25-12 51 19 30	19 81-40.3 34.1 104-787 32-18 38 12 24 2 4 OT PTS 36 3 421	PUNT Mike Fulle John Sim Bryan Hic BENGALS OPPONE KICKO David Ver Clarence Archie Gr	RETURNS er	NO	FC 13 6 0 19 — NO2986	YDS 177 24 4 205 416 YDS 691 171 119 34	AVG 7.7 4.8 4.0 7.1 9.9 AVG 23.8 21.4 19.8 34.0	LG 34 11 4 34 — LG 78	TD 0 0 0 0 0 0 0 0 0 0 0 0 0 0 0 0 0 0 0
Had Inter PUNTS-AVG Net Punt PENALTIES FUMBLES-B TOUCHDOW Rushing Passing Returns. SCORE E BENGALS	rcepted	S		12 73-44.836.1 09-896 . 25-125119302	19 81-40.3 34.1 104-787 32-18 38 12 24 2 4 OT PTS 36 3 421	PUNT Mike Fulle John Sim Bryan Hic BENGAL: OPPONE KICKO David Ver Clarence Archie Gr Mike Fulle Ray Griffi	RETURNS er	NO	FC 13 6 0 19 - NO29861	YDS 177 24 4 205 416 YDS 691 171 119 34 31	AVG 7.7 4.8 4.0 7.1 9.9 AVG 23.8 21.4 19.8 34.0 15.5	LG 34 11 4 34 — LG 78 29 28 34 17	TD 0 0 0 0 0 0 0 0 0 0 0 0 0 0 0 0 0 0 0
Had Inter PUNTS-AVG Net Punt PENALTIES FUMBLES-B TOUCHDOW Rushing Passing Returns SCORE E BENGALS OPPONENT	repted	S		12 73-44.836.1 09-896 . 25-125119302 3 58 13 PAT	19 81-40.3 34.1 104-787 32-18 38 12 24 2 4 OT PTS 36 3 421 38 0 304	PUNT Mike Fulle John Sim Bryan Hic BENGAL: OPPONE KICKO David Ver Clarence Archie Gr Mike Fulle Ray Griffi John Sim	RETURNS er	8 NO 23	FC 13 6 0 19	YDS 1777 244 4 205 416 YDS 691 171 119 34 31 10	AVG 7.7 4.8 4.0 7.1 9.9 AVG 23.8 21.4 19.8 34.0 15.5 10.0	LG 34 11 4 34 — LG 78 29 28 34 17 10	TD 0 0 0 0 0 0 0 0 0 0 0 0 0 0 0 0 0 0 0
Had Inter PUNTS-AVG Net Punt PENALTIES FUMBLES-B TOUCHDOW Rushing Passing. Returns. SCORE E BENGALS OPPONENT SCORING Jim Breech	rcepted	D-R TD-P 0 0 12 4	1 2 74 150 38 111 TD-Rt 0 0	12 73-44.836.1 09-896 . 25-125119302 3 58 13 PAT	19 81-40.3 34.1 104-787 32-18 38 122 24 2 24 OT PTS 36 3 421 38 0 0 304 FG \$ PTS \$ 22-32 0 115 - 0 96 \$ 96 \$ 120 \$ 115 \$ - 0 96 \$ 120 \$ 115 \$ - 0 96 \$ 120 \$ 120 \$ 115 \$ - 0 96 \$ 120 \$ 120 \$ 115 \$ - 0 96 \$ 120 \$ 120 \$ 115 \$ - 0 96 \$ 120 \$ 12	PUNT Mike Fulle John Sim Bryan Hic BENGAL! OPPONE KICKO David Ver Clarence Archie Gr Mike Fulle Ray Griffi John Sim Tom Dink	RETURNS er	8 NO	FC 13 6 0 19	YDS 177 24 4 205 416 YDS 691 171 119 34 31	AVG 7.7 4.8 4.0 7.1 9.9 AVG 23.8 21.4 19.8 34.0 15.5	LG 34 11 4 34 — LG 78 29 28 34 17	TD 0 0 0 0 0 0 0 0 0 0 0 0 0 0 0 0 0 0 0
Had Inter PUNTS-AVG Net Punt PENALTIES FUMBLES-B TOUCHDOW Rushing Passing, Returns. SCORE E BENGALS OPPONENT SCORING Jim Breech Oris Collinsw Cris Collinsw	rcepted	D-R TD-P 0 0 12 4 0 8		12 73-44.836.1 09-896 . 25-125119302 3 58 13 PAT	19 81-40.3 34.1 104-787 32-18 38 12 24 21 4 OT PTS 36 3 421 38 0 304 FG S PTS 22-32 0 115 - 0 96 - 0 48	PUNT Mike Fulle John Sim Bryan Hic BENGAL; OPPONE KICKO David Ver Clarence Archie Gr Mike Fulle Ray Griffi John Sim Tom Dink Bobby Ke	RETURNS er mons ks S S. NTS DFF RETUI rser Chapman iffin er n mons ee	5 NO	FC 13 6 0 19 NO298611	YDS 1777 244 4 2055 416 YDS 691 171 119 34 31 10 0	AVG 4.8 4.0 7.1 9.9 AVG 23.8 21.4 19.8 34.0 15.5 10.0 0.0 0.0	LG 34 11 4 34 — LG 78 29 28 34 17 10 0	TD 0 0 0 0 0 0 0 0 0 0 0 0 0 0 0 0 0 0 0
Had Inter PUNTS-AVC Net Punt PENALTIES FUMBLES-B TOUCHDOW Rushing Passing. Returns. SCORE E BENGALS OPPONENT SCORING Jim Breech Pete Johnso Cris Collinsw Steve Kreide	rcepted	D-R TD-P 0 0 12 4 0 8 0 5	1 2 74 150 38 111 TD-Rt 0 0 0	12 73-44.836.1 09-896 . 25-125119302 3 58 13 PAT	19 81-40.3 34.1 104-787 32-18 38 12 24 2 4 OT PTS 366 3 421 38 0 304 FG S PTS 22-32 0 115 0 96 0 48 0 30	PUNT Mike Fulle John Sim Bryan Hic BENGAL: OPPONE KICKO David Ver Clarence Archie Gr Mike Fulle Ray Griffi John Sim Tom Dink Bobby Ke Rick Razz BENGAL:	RETURNS er	5 NO 23 23 25 25 25 26 25 26 26 26 26 26 26 26 26 26 26 26 26 26	FC 13 6 0 19	YDS 1777 244 4205 416 YDS 691 171 119 34 31 10 0 0 1056	AVG 7.7 4.8 4.0 7.1 9.9 AVG 23.8 21.4 19.8 34.0 0.0 0.0 0.0 	LG 34 11 4 34 — LG 78 29 28 34 17 10 0 0 — 78	TD 0 0 0 0 0 0 0 0 0 0 0 0 0 0 0 0 0 0 0
Had Inter PUNTS-AVG Net Punt PENALTIES FUMBLES-B TOUCHDOW Rushing Passing Returns SCORE E BENGALS Jim Breech Pete Johnso Cris Collinsw Steve Kreide Dan Ross	rcepted	D-R TD-P 0 0 12 4 0 8	1 2 74 150 38 111 TD-Rt 0 0 0 0 0	12 73-44.836.1 09-896 . 25-125119302 3 58 13 PAT	19 81-40.3 34.1 104-787 32-18 38 12 24 2 24 07 PTS 38 0 304 FG S PTS 22-32 0 115 0 0 0 0 0 0 0 0 0 0 0 0 0 0 0 0 0	PUNT Mike Fulle John Sim Bryan Hic BENGAL: OPPONE KICKO David Ver Clarence Archie Gr Mike Fulle Ray Griffi John Sim Tom Dink Bobby Ke Rick Razs GPPONE	RETURNS er mons ks S S S S S S S S S S S S S S S S S S	5 NO	FC 13 6 0 0 19	YDS 1777 244 4055 416 YDS 691 171 119 34 31 10 0 0 1056 1612	7.7 4.8 4.0 7.1 9.9 AVG 23.8 34.0 15.5 10.0 0.0 0.0 21.6 20.2	LG 34 11 4 34 — LG 78 29 28 34 17 10 0 — 78 96t	TD 0 0 0 0 0 0 0 0 0 0 0 0 0 1
Had Inter PUNTS-AVG Net Punt PENALTIES FUMBLES-B TOUCHDOW Rushing Passing, Returns. SCORE E BENGALS OPPONENT SCORING Jim Breech Steve Kreide Dan Ross Archie Griffin	rcepted	D-R TD-P 0 0 12 4 0 8 0 5 0 5	1 2 74 150 38 111 TD-Rt 0 0 0 0 0 0 0 0 0 0	12 73-44.836.1 09-896 . 25-125119302 3 58 13 PAT	19 81-40.3 34.1 104-787 32-18 38 12 24 2 24 07 PTS 38 0 304 FG S PTS 22-32 0 115 0 0 0 0 0 0 0 0 0 0 0 0 0 0 0 0 0	PUNT Mike Fulle John Sim Bryan Hic Bryan Hic OPPONE KICKO David Ver Clarence Archie Gr Mike Fulle Ray Griffi John Sim Bobby Ke Rick Razz BENGAL OPPONE	RETURNS er mons ks S S S S S S S S S S S S S S S S S S	5 NO 23 5 5 5 5 5 5 5 5 5 5 5 5 5 5 5 5 5 5	FCC 133 6 0 0 199	YDS 177 24 4 205 416 YDS 691 171 119 34 31 10 0 0 1056 1612 0-29	AVG 7.7 4.8 4.0 7.1 9.9 AVG 23.8 21.4 19.8 34.0 15.5 10.0 0.0 0.0 21.6 20.2	LG 34 11 4 34 — LG 78 29 28 34 17 10 0 — 78 96t	TD 0 0 0 0 0 0 0 0 0 0 0 0 0 0 0 0 1 50+
Had Inter PUNTS-AVC Net Punt PENALTIES FUMBLES-B TOUCHDOW Rushing Passing Returns. SCORE B BENGALS OPPONENT SCORING Jim Breech Pete Johnso Cris Collinsw Steve Kreide Dan Ross Archie Griffin Charles Alex Isaac Curtis.	rcepted	D-R TD-P 0 0 0 12 4 0 8 0 5 0 5 3 1 2 1 0 2	7 2 74 150 38 111 TD-Rt 0 0 0 0 0 0 0 0 0 0 0 0 0 0 0 0 0 0 0	12 73-44.836.1 09-896 . 25-125119302 3 58 13 PAT	19 81-40.3 34.1 104-787 32-18 38 12 24 2 4 OT PTS 38 38 0 304 FG S PTS 22-32 0 115 - 0 96 - 0 48 - 0 30 - 0 30 - 0 24 - 0 18 - 0 12	PUNT Mike Fulle John Sim Bryan Hice BENGAL: OPPONE KICKO David Ver Clarence Archie Gr Mike Fulle Ray Griff John Sim Tom Dink Bobby Ke Rick Razz BENGAL: OPPONE FIELD Jim Breec	RETURNS er	5 NO 23 25 25 29 42 RNS	FCC 133 66 0 0 199	YDS 177 24 4 205 416 YDS 691 171 119 34 31 10 0 0 1056 1612 0-29 9-11	7.7 4.8 4.0 7.7 9.9 AVG 23.8 21.4 19.8 34.0 15.5 10.0 0.0 	LG 34 111 4 344 — LG 78 29 28 34 177 10 0 0 — 78 96t 40-49 5-11	TD 0 0 0 0 0 0 0 0 0 0 0 0 0 0 0 0 0 0 0
Had Inter PUNTS-AVG Net Punt PENALTIES FUMBLES-B TOUCHDOW Rushing Passing, Returns. SCORE E BENGALS OPPONENT SCORINI Jim Breech Jim Breech Archie Griffin Charles Alex Isaac Curtis. M.L. Harris	rcepted	D-R TD-P 0 0 0 12 4 0 8 0 5 0 5 3 1 2 1 0 2 0 2	1 2 74 150 38 111 TD-Rt 0 0 0 0 0 0 0 0 0 0 0 0 0 0 0 0 0 0 0	12 73-44.836.1 09-896 . 25-125119302 3 58 13 PAT	19 81-40.3 34.1 104-787 32-18 38 12 24 24 27 38 38 30 304 FG S PTS 22-32 0 115 0 96 0 48 0 30 0 30 0 30 0 30 0 30 0 12 0 18 0 12 0 12	PUNT Mike Fulle John Sim Bryan Hici BenNcial: OPPONE KICKO David Ver Clarence Archie Gr Mike Fulle Ray Griffi Ray Griffi Robby Ke Rick Razz BENGAL: OPPONE FIELD Jim Breec BENGALS	RETURNS er	5 NO	FC 133 6 0 0 199 — NO	YDS 177 24 4 205 416 YDS 691 171 119 34 31 10 0 0 1056 1612 0-29 9-11 9-11	7.7 4.8 4.0 7.1 9.9 AVG 23.8 21.4 19.8 34.0 0.0 0.0 0.0 21.6 20.2 30-39 7-9	LG 344 111 4 344 — LG 78 29 28 34 177 10 0 0 — 78 96t 40-49 5-11 5-11	TD 00 00 00 00 00 00 00 00 00 00 00 00 00
Had Inter PUNTS-AVC Net Punt PENALTIES. FUMBLES-B TOUCHDOW Rushing Passing. Returns. SCORE E BENGALS OPPONENT SCORING Jim Breech Pete Johnso Cris Collinsw Steve Kreide Dan Ross Archie Griffin Charles Alex Isaac Curtis. David Verser David Verser	rcepted	D-R TD-P 0 0 12 4 0 5 0 5 3 1 1 2 1 0 2 0 2 0 2 0 2	7 1 2 74 150 38 111 TD-Rt 0 0 0 0 0 0 0 0 0 0 0 0 0 0 0 0 0 0 0	12 73-44.836.1 09-896 . 25-125119302 3 58 13 PAT	## 19	PUNT Mike Fulle John Sim Bryan Hice BENGAL: OPPONE KICKO David Ver Clarence Archie Gr Mike Fulle Ray Griffi John Sim Tom Dink Bobby Ke Rick Razz BENGAL: OPPONE FIELD Jim Breed BENGAL: Jim Br	RETURNS er	5 NO	FC 133 6 0 0 199 — NO 299 8 8 6 6 11 1 1 1 1 1 1 1 1 1 1 1 1 1 1	YDS 1777 24 4 2055 416 YDS 691 1771 1119 34 31 10 0 0 1056 1612 0-29 9-11 9-11 N, 44G),	7.7 4.8 4.0 7.1 9.9 AVG 23.8 21.4 19.8 34.0 0.0 0.0 0.0 21.6 20.2 30-39 7-9 7-9 (42B, 29N	LG 344 111 4 344 — LG 78 29 28 34 177 10 0 0 — 78 96t 40-49 5-11 5-11 , 21G),	TD 0 0 0 0 0 0 0 0 0 0 0 0 0 0 0 0 0 0 0
Had Inter PUNTS-AVC Net Punt PENALTIES FUMBLES-B TOUCHDOW Rushing Passing. Returns. SCORE E BENGALS OPPONENT SCORING Jim Breech Pete Johnso Cris Collinsw Steve Kreide Dan Ross Archie Griffin Charles Alex Isaac Curtis. M.L. Harris David Verser Ken Andersc Ken Andersc	rcepted	D-R TD-P 0 0 0 12 4 0 8 0 5 0 5 3 1 2 1 0 2 0 2	7 2 2 74 150 0 0 0 0 0 0 0 0 0 0 0 0 0 0 0 0 0 0	12 73-44.836.1 09-896 . 25-125119302 3 58 13 PAT	19 81-40.3 34.1 104-787 32-18 38 12 24 24 27 38 38 30 304 FG S PTS 22-32 0 115 0 96 0 48 0 30 0 30 0 30 0 30 0 30 0 12 0 18 0 12 0 12	PUNT Mike Fulle John Sim Bryan Hic BENGAL: OPPONE KICKO David Ver Clarence Archie Gr Mike Fulle Ray Griffi John Sim Tom Dink Bobby Ke Rick Razz BENGAL: OPPONE FIELD Jim Breec BENGAL: Jim Bree Jim Bl Jim Breec Jim Breec Jim Breec Jim Breec Jim Breec Jim Bl Jim Jim Jim Jim Jim Jim Jim Jim Jim Jim	RETURNS er mons sks S S S S S S S S S S S S S S S S S	5 NO	FCC 133 6 6 0 0 199 — NO	YDS 177 24 4 4 205 5 416 YDS 691 171 119 34 31 10 0 0 1056 1612 0-29 9-11 N, 44G), 3, 23G),	7.7 4.8 4.0 7.1 9.9 AVG 23.8 21.4 19.8 34.0 15.5 10.0 0.0 21.6 20.2 30-39 7-9 7-9 (42B, 29N (—), (30G	LG 34 111 4 344 — LG 788 299 28 34 177 100 — 786 40-49 15-5-11 5-5-11 5-5-15, 5-15G), 5-5-16, 5-15-16,	TD 0 0 0 0 0 0 0 0 0 0 0 0 0 0 0 0 0 0 0
Had Inter PUNTS-AVC Net Punt PENALTIES. FUMBLES-B TOUCHDOW Rushing Passing. Returns. SCORE E BENGALS OPPONENT SCORING Jim Breech Pete Johnso Cris Collinsw Steve Kreide Dan Ross Archie Griffir Charles Alex Isaac Curtis. David Verser Ken Andersc Louis Breede Jim Hargrove	rcepted	D-R TD-P 0 0 0 12 4 0 8 0 5 3 1 1 2 1 0 2 0 2 1 0 0 0 0 1 0 0	1 2 74 150 338 1111 TD-Rt 0 0 0 0 0 0 0 0 0 0 0 0 0 0 0 0 0 0 0	12 73-44.836.1 09-896 . 25-125119302 3 58 13 PAT	## 19 ## 140.3 ## 19 ##	PUNT Mike Fulle John Sim Bryan Hic BENGAL: OPPONE KICKO David Ver Clarence Archie Gr Mike Fulle Ray Griffi John Sim Tom Dink Bobby Ke Rick Razz BENGAL: OPPONE FIELD Jim Breec BENGAL: Jim Bree Jim Bl Jim Breec Jim Breec Jim Breec Jim Breec Jim Breec Jim Bl Jim Jim Jim Jim Jim Jim Jim Jim Jim Jim	RETURNS er	5 NO	FCC 133 6 6 0 0 199 — NO	YDS 177 24 4 4 205 5 416 YDS 691 171 119 34 31 10 0 0 1056 1612 0-29 9-11 N, 44G), 3, 23G),	7.7 4.8 4.0 7.1 9.9 AVG 23.8 21.4 19.8 34.0 15.5 10.0 0.0 21.6 20.2 30-39 7-9 7-9 (42B, 29N (—), (30G	LG 34 111 4 344 — LG 788 299 28 34 177 100 — 786 40-49 15-5-11 5-5-11 5-5-15, 5-15G), 5-5-16, 5-15-16,	TD 0 0 0 0 0 0 0 0 0 0 0 0 0 0 0 0 0 0 0
Had Inter PUNTS-AVC Net Punt PENALTIES FUMBLES-B TOUCHDOW Rushing Passing. Returns. SCORE E BENGALS OPPONENT SCORING Jim Breech Pete Johnso Cris Collinsw Steve Kreide Dan Ross Archie Griffin Charles Alex Isaac Curtis. M.L. Harris. David Verser Ken Andersc Louis Breedd Jim Hargrove Mike St. Clai	rcepted	D-R TD-P 0 0 0 12 4 0 8 0 5 3 1 2 1 0 2 1 0 0 1 0 0 1 0 0 1 0 0	7 1 2 7 150 0 0 0 0 0 0 0 0 0 0 0 0 0 0 0 0 0 0	12 '73-44836.1 09-89625-1219302 3 58 13 17 13 PAT 49-51	## 19	PUNT Mike Fulle John Sim Bryan Hice BENGAL: OPPONE KICKO David Ver Clarence Archie Gr Mike Fulle Ray Griff Ray Griff Robby Ke Rick Razz BENGAL: OPPONE FIELD Jim Breec BENGAL: 33G), (457 33G), (457	RETURNS er mons sks S S S S S S S S S S S S S S S S S	5 NO	FCC 133 6 6 0 0 199 — NO	YDS 177 24 4 4 205 5 416 YDS 691 171 119 34 31 10 0 0 1056 1612 0-29 9-11 N, 44G), 3, 23G),	7.7 4.8 4.0 7.1 9.9 AVG 23.8 21.4 19.8 34.0 15.5 10.0 0.0 21.6 20.2 30-39 7-9 7-9 (42B, 29N (—), (30G	LG 34 111 4 344 — LG 788 299 28 34 177 100 — 786 40-49 15-5-11 5-5-11 5-5-15, 5-15G), 5-5-16, 5-15-16,	TD 0 0 0 0 0 0 0 0 0 0 0 0 0 0 0 0 0 0 0
Had İnter PUNTS-AVG Net Punt PENALTIES FUMBLES-B TOUCHDOW Rushing Passing, Returns. SCORE E BENGALS OPPONENT SCORINI Jim Breech Archie Galman Archie Griffin Charles Alex Lsaac Curtis. M.L. Harris David Verser Kandersc Louis Breedd Jim Hargrove Mike St. Clai BENGALS	repted	D-R TD-P 0 0 0 12 4 0 8 0 5 0 3 1 1 2 1 0 0 2 0 2 2 1 0 0 0 0 1 0 0 0 1 9 30	1 2 74 150	12 '73-44.8 .36.1 09-896 .25-12193020 3 58 13 17 13 PAT 49-51	## 19 ## 140.3 ## 19 ##	PUNT Mike Fulle John Sim Bryan Hice BENGAL: OPPONE KICKO David Ver Clarence Archie Gr Mike Fulle Ray Griff Ray Griff Robby Ke Rick Razz BENGAL: OPPONE FIELD Jim Breec BENGAL: 33G), (457 33G), (457	RETURNS er mons sks S S S S S S S S S S S S S S S S S	5 NO	FCC 133 6 6 0 0 199 — NO	YDS 177 24 4 4 205 5 416 YDS 691 171 119 34 31 10 0 0 1056 1612 0-29 9-11 N, 44G), 3, 23G),	7.7 4.8 4.0 7.1 9.9 AVG 23.8 21.4 19.8 34.0 15.5 10.0 0.0 21.6 20.2 30-39 7-9 7-9 (42B, 29N (—), (30G	LG 34 111 4 344 — LG 788 299 28 34 177 100 — 786 40-49 15-5-11 5-5-11 5-5-15, 5-15G), 5-5-16, 5-15-16,	TD 0 0 0 0 0 0 0 0 0 0 0 0 0 0 0 0 0 0 0
Had Inter PUNTS-AVG Net Punt PENALTIES. FUMBLES-B TOUCHDOW Rushing Passing, Returns. SCORE E BENGALS OPPONENT SCORING Jim Breech Pete Johnsoo Cris Collinsw Steve Kreide Dan Ross Archie Griffin Charles Alex Isaac Curtis. David Verser Ken Andersc Louis Breede Jim Hargrove Mike St. Clai BENGALS OPPONENT	rcepted	D-R TD-P 0 0 0 12 4 0 8 0 5 3 1 2 1 0 2 0 2 1 0 0 2 0 0 1 0 1 0 0 0 1 0 1 0 1 0 1 0 1 0 1 0	1 2 74 150 0 0 0 0 0 0 0 0 0 0 0 0 0 0 0 0 0 0	12 '73-44836.1 09-89625-1219302 3 58 13 17 13 PAT 49-51	## 19 ## 140.3 ## 19 ##	PUNT Mike Fulle John Sim Bryan Hice BENGAL: OPPONE KICKO David Ver Clarence Archie Gr Mike Fulle Ray Griff Ray Griff Robby Ke Rick Razz BENGAL: OPPONE FIELD Jim Breec BENGAL: 33G), (457 33G), (457	RETURNS er mons sks S S S S S S S S S S S S S S S S S	5 NO	FCC 133 6 6 0 0 199 — NO	YDS 177 24 4 4 205 5 416 YDS 691 171 119 34 31 10 0 0 1056 1612 0-29 9-11 N, 44G), 3, 23G),	7.7 4.8 4.0 7.1 9.9 AVG 23.8 21.4 19.8 34.0 15.5 10.0 0.0 21.6 20.2 30-39 7-9 7-9 (42B, 29N (—), (30G	LG 34 111 4 344 — LG 788 299 28 34 177 100 — 786 40-49 15-5-11 5-5-11 5-5-15, 5-15G), 5-5-16, 5-15-16,	TD 0 0 0 0 0 0 0 0 0 0 0 0 0 0 0 0 0 0 0
Had Inter PUNTS-AVG Net Punt PENALTIES. FUMBLES-B TOUCHDOW Rushing Passing, Returns. SCORE E BENGALS OPPONENT SCORING Jim Breech Pete Johnsoo Cris Collinsw Steve Kreide David Verser Ken Andersc Louis Breede Jim Hargrove Mike St. Clai BENGALS OPPONENT	repted	D-R TD-P 0 0 0 12 4 0 8 0 5 3 1 2 1 0 2 0 2 1 0 0 2 0 0 1 0 1 0 0 0 1 0 1 0 1 0 1 0 1 0 1 0	1 2 74 150 0 0 0 0 0 0 0 0 0 0 0 0 0 0 0 0 0 0	12 '73-44.836.1 09-89625-1219303023 3 58 13 17 13 PAT 49-514	## 19	PUNT Mike Fulle John Sim Bryan Hice BENGAL: OPPONE KICKO David Ver Clarence Archie Gr Mike Fulle Ray Griff Ray Griff Robby Ke Rick Razz BENGAL: OPPONE FIELD Jim Breec BENGAL: 33G), (457 33G), (457	RETURNS er mons sks S S S S S S S S S S S S S S S S S	5 NO	FCC 133 6 6 0 0 199 — NO	YDS 1777 244 4 4 205 416 YDS 691 171 171 171 110 0 0 1056 692 9-9-11 9-9-11 9-9-11 9-11 N, 44G), (38G,	AVG 7.7 4.8 4.0 7.1 9.9 AVG 23.8 21.4 19.8 34.0 0.0 0.0 0.0 21.6 20.2 30-39 7-9 7-9 (42B, 29N (—), (30G 41N), (39	LG 344 111 4 344 — LG 78 29 288 34 17 10 0 — 8 96t 40-49 5-11 5-11 5-11 5-11 N, 29G	TD 0 0 0 0 0 0 0 0 0 0 0 0 0 0 0 0 0 0 0
Had İnter PUNTS-AVG Net Punt PENALTIES FUMBLES-B TOUCHDOW Rushing Passing, Returns. SCORE E BENGALS OPPONENT SCORINI Jim Breech Archie Griffin Charles Alex Lsaac Curtis. M.L. Harris David Verset Ken Anders Louis Breede Jim Hargrowe Mike St. Clai BENGALS OPPONENT Two-poir	repted	D-R TD-P 0 0 0 12 4 0 8 0 5 3 1 1 2 1 0 0 2 0 2 2 1 0 0 0 0 0 19 30 12 24 ons: (NA	1 2 74 150 0 0 0 0 0 0 0 0 0 0 0 0 0 0 0 0 0 0 0	12 /3-44.8 .36.1 09-896 .25-121930	19 81-40.3 34.1 104-787 32-18 38 12 24 4 OT PTS 36 3 421 38 0 304 FG S PTS 22-32 0 115 - 0 96 - 0 48 - 0 30 - 0 12 - 0 12 - 0 12 - 0 12 - 0 12 - 0 12 - 0 12 - 0 6 - 0 6 - 0 6 - 0 6 22-32 0 421 12-21 1 304	PUNT Mike Fulle John Sim Bryan Hic BENGAL: OPPONE KICKO David Ver Clarence Archie Gr Mike Fulle Ray Griff John Sim Tom Dink Bobby Ke Rick Razz BENGAL: OPPONE FIELD Jim Breec BENGAL: Jim Br 28G), (45 33G), (37 45G).	RETURNS er	5 NO 23 5 5 11 29 42 RNS	FC 133 6 0 0 199	YDS 1777 244 4 4 205 416 YDS 691 171 1119 34 31 10 0 0 1056 611 9-11 9-11 N, 44G),), (38G,	AVG 7.7 4.8 4.0 7.1 9.9 AVG 23.8 21.4 19.8 34.0 0.0 0.0 0.0 21.6 20.2 30-39 7-9 7-9 (42B, 29N (—), (30G 41N), (39	LG 344 111 4 344 — LG 78 29 288 34 17 10 0 — 8 96t 40-49 5-11 5-11 5-11 5-11 N, 29G	TD 0 0 0 0 0 0 0 0 0 0 0 0 0 0 0 0 0 0 0
Had Inter PUNTS-AVC Net Punt PENALTIES. FUMBLES-B TOUCHDOW Rushing Passing. Returns. SCORE E BENGALS OPPONENT SCORING Jim Breech Pete Johnso Cris Collinsw Steve Kreide Dan Ross Archie Griffin Charles Alex Isaac Curtis. M.L. Harris David Verser Ken Andersc Louis Breedde Jim Hargrove Mike St. Clai BENGALS OPPONENT Two-poil PASSING Ken Andersc Jack Thomps	rcepted	D-R TD-P 0 0 0 12 4 0 0 5 0 5 3 1 1 0 2 2 1 0 0 2 2 1 0 0 0 0 1 9 30 1 2 2 4 0 0 1 2 2 4 0 0 1 2 2 4 0 0 1 2 2 4 0 0 1 2 4 0 0 1 4 7 9 4 9 4 9	1 2 74 1500 0 0 0 0 0 0 0 0 0 0 0 1 1 2 2 2 2 2 *). CMP 1300 21	12 //3-44.836.1 09-89625-1219302 3 58 13 17 13 PAT 49-51	## 19 ## 1-40.3 ## 34.1 ## 104-787 ## 32-18 ## 38 ## 12 ## 24 ## 0T PTS ## 38 ## 0 304 ## 0 304 ## 0 304 ## 0 304 ## 0 304 ## 0 12 ## 0 12 ## 0 12 ## 0 12 ## 0 12 ## 0 12 ## 0 12 ## 0 12 ## 0 12 ## 0 12 ## 0 12 ## 0 12 ## 0 12 ## 0 12 ## 0 12 ## 0 12 ## 0 12 ## 0 12 ## 0 12 ## 0 13 ## 0 12 ## 0 13 ##	PUNT Mike Fulle John Sim Bryan Hic BENGAL: OPPONE KICKO David Vet Clarence Archie Gr Mike Fulle Ray Griffi John Sim Tom Dink Bobby Ke Rick Razz BENGAL: OPPONE FIELD Jim Breed BENGAL: Jim Breed SENGAL: 45G).	RETURNS er	5 NO	FC 133 6 6 0 19 19 19 19 19 19 19 19 19 19 19 19 19	YDS 1777 244 4 4 205 416 YDS 691 171 119 34 31 10 0 0 1056 1612 0-29 9-11 N, 44G), (38G,	AVG 7.7 4.8 4.0 7.1 9.9 AVG 23.8 21.4 19.8 34.0 15.5 10.0 0.0 0.0 21.6 20.2 30-39 7-9 (42B, 29N (—), (30G 41N), (39	LG 344 111 4 344 — LG 78 29 9 28 34 177 100 0 — 78 96t 40-49 5-11 , 21G), i, 51G), N, 29G	TD 0 0 0 0 0 0 0 0 0 0 0 0 0 0 0 0 0 0 0
Had Inter PUNTS-AVG Net Punt PENALTIES FUMBLES-B TOUCHDOW Rushing Passing, Returns. SCORE E BENGALS OPPONENT SCORINE Jim Breech Archie Griffin Charles Alex Isaac Curtis. M.L. Harris David Verset Louis Breede Jim Hargrove Mike St. Clai BENGALS OPPONENT Two-poin PASSINC Ken Andersc Jord Andersc Louis Breede Jim Hargrove Jim Hargrove Mike St. Clai BENGALS OPPONENT Two-poin PASSINC Ken Andersc Jack Thomps Turk Schone	repted	D-R TD-P 0 0 0 12 4 4 0 8 0 5 5 3 1 1 0 2 0 2 1 0 0 0 1 9 30 12 24 0 0 19 30 12 24 0 0 19 30 14 24 0 0 19 30 15 24 0 19 30 17 24 0 19 30 18 30 19 30 19 30 19 30 19 30 19 30 19 30 19 30 19 30 19 30 19 30 19 30 19 30 19 30	1 2 74 150 0 0 0 0 0 0 0 0 0 0 0 1 2 2 2 2 2 *). CMP 300 21 10 10 10 10 10 10 10 10 10 10 10 10 10	12 /3-44.836.1 09-89625-12193023 3 58 13 17 13 PAT 49-514	19 81-40.3 34.1 104-787 32-18 38 12 24 4 OT PTS 66 3 421 88 0 304 FG S PTS 22-32 0 115 - 0 96 - 0 48 - 0 30 - 0 12 - 0 12 - 0 12 - 0 12 - 0 12 - 0 12 - 0 12 - 0 0 6 - 0 6 - 0 6 - 0 6 22-32 0 421 12-21 1 304	PUNT Mike Fulle John Sim Bryan Hic BENGAL! OPPONE KICKO David Ver Clarence Archie Gr Mike Fulle Ray Griffi Ray Griffi Ray Griffi Robby Ke Rick Razz BENGAL! OPPONE FIELD Jim Breec BENGAL! Jim Br 28G), (45 33G), (37 45G). YDS/ATT 7.84 5.45 8.74	RETURNS er	5 NO	FC 13 6 6 0 19 9	YDS 1777 244 4 4 4 205 4166 YDS 691 171 171 111 10 0 0 1056 6161 9-9-11 9-11 N, 44G),), (38G,	AVG 7.7 4.8 4.0 7.1 9.9 AVG 23.8 21.4 19.8 34.0 0.0 0.0 0.0 21.6 20.2 30-39 7-9 7-9 (42B, 29N (—), (30G 41N), (39	LG 344 111 4 4 344	TD 0 0 0 0 0 0 0 0 0 0 0 0 0 0 0 0 0 0 0
Had Inter PUNTS-AVC Net Punt PENALTIES. FUMBLES-B TOUCHDOW Rushing Passing, Returns. SCORE E BENGALS OPPONENT SCORING Jim Breech Pete Johnso. Cris Collinsw Steve Kreide Dan Ross David Verser Ken Andersc Jouis Breede Jim Hargrove Mike St. Clai BENGALS OPPONENT Two-poir PASSINC Ken Andersc Jack Thomps Turk Schone Steve Kreide	repted	D-R TD-P 0 0 0 12 4 0 8 0 5 0 5 3 1 1 2 1 0 2 0 2 1 0 0 1 0	1 2 74 150 338 1111 TD-Rt 0 0 0 0 0 0 0 0 0 0 1 1 2 2 2 2 2 1 100 2 11 100 1 1 100 1	12 //3-44.8 .36.1 09-896 .25-1219303031 //49-51	19 81-40.3 34.1 104-787 32-18 38 12 24 24 27 38 30 304 FG S PTS 22-32 0 115 0 96 0 48 0 30 0 30 0 12 0 12 0 6 0 6 0 6 0 6 0 6 0 6 0 6 0 6 0 6 0 6 0 6 0 6 0 6 0 6 0 30 0 48 0 30 0 48 0 30 0 50 0 50 0 6	PUNT Mike Fulle John Sim Bryan Hice BENGAL: OPPONE KICKO David Ver Clarence Archie Gr Mike Fulle Ray Griff Ray Griff Ray Griff Ray Griff Ray Griff Ray Griff Tom Dink Bobby Ke Rick Razz BENGAL: OPPONE FIELD Jim Breece BENGAL: Jim Br 286), (45 336), (37 45G). YDS/ATT 7.84 5.45 8.74 4.33	RETURNS er	5 NO	FC 133 6 6 0 19 19	YDS 1777 244 4 4 205 416 YDS 691 1711 119 34 31 10 0 0 1056 61612 9-11 9-11 9-11 1, 44G), (38G,	AVG 7.7 4.8 4.0 7.1 9.9 AVG 23.8 21.4 19.8 34.0 0.0 0.0 0.0 21.6 20.2 30-39 7-9 7-9 (42B, 29N (—), (30G 41N), (39	LG 344 111 4 4 344	TD 0 0 0 0 0 0 0 0 0 0 0 0 0 0 0 0 0 0 0
Had Inter PUNTS-AVC Net Punt PENALTIES. FUMBLES-B TOUCHDOW Rushing Passing. Returns. SCORE E BENGALS OPPONENT SCORING Jim Breech Pete Johnso Cris Collinsw Steve Kreide Dan Ross Archie Griffir Charles Alex Isaac Curtis. David Verser Ken Andersc Louis Breedde Jim Hargrove Mike St. Clai BENGALS OPPONENT Two-poil PASSING Ken Andersc Jack Thomps Turk Schone Steve Kreide BENGALS	repted	D-R TD-P 0 0 0 12 4 0 0 5 0 5 0 1 0 0 0 0 1 0 0 0 1 1 0 0 0 0	1 2 74 150 0 0 0 0 0 0 0 0 0 0 0 1 2 2 2 2 2 *). CMP 300 21 10 10 10 10 10 10 10 10 10 10 10 10 10	12 //3-44.836.1 09-896 . 25-1251193030	## 19	PUNT Mike Fulle John Sim Bryan Hic BENGAL! OPPONE KICKO David Ver Clarence Archie Gr Mike Fulle Ray Griffi Ray Griffi Ray Griffi Robby Ke Rick Razz BENGAL! OPPONE FIELD Jim Breec BENGAL! Jim Br 28G), (45 33G), (37 45G). YDS/ATT 7.84 5.45 8.74	RETURNS er	5 NO	FC 13 6 6 0 19 9	YDS 1777 244 4 4 205 416 YDS 691 171 119 134 31 10 0 0 1056 1612 0 99-11 99-11 4, 44G), (38G, 66 LG 1 744 1 21 1 21 2 744	AVG 7.7 4.8 4.0 7.1 9.9 AVG 23.8 21.4 19.8 34.0 15.5 10.0 0.0 0.0 21.6 20.2 30-39 7-9 (42B, 29N (—), (30G 41N), (39	LG 344 111 4 4 344	TD 0 0 0 0 0 0 0 0 0 0 0 0 0 0 0 0 0 0 0

	USUAL	START	ERS
OFFE	ENSE	DEFE	NSE
WR	Cris Collinsworth	LDE	Eddie Edwards
LOT	Anthony Munoz	NT	Wilson Whitley
LG	Dave Lapham	RDE	Ross Browner
С	Blair Bush	LOLB	Bo Harris
RG	Max Montoya	LILB	Jim LeClair
ROT	Mike Wilson	RILB	Glenn Cameron
TE	Dan Ross	ROLB	Reggie Williams
WR	Isaac Curtis	LCB	Louis Breeden
QB	Ken Anderson	RCB	Ken Riley
HB	Charles Alexander	SS	Bobby Kemp
FB	Pete Johnson	FS	Bryan Hicks

DEFENSE**	ST	ΑT	TT	SKS-YDS	INT-YDS	PD	FF	FR-YDS
Jim LeClair	81	31	112	1-10	1-0	7	0	1-0
Reggie Williams	83	23	106	11-90	4-33	3	3	3-0
Glenn Cameron	76	20	96	0-0	1-0	7	3	0-0
Bo Harris	69	20	89	2-11	2-92	5	0	2-3
Louis Breeden	67	13	80	0-0	4-145	12	1	1-10
Bryan Hicks	53	22	75	0-0	0-0	8	1	2-3
Bobby Kemp		17	70	1-6	0-0	8	2	0-0
Ross Browner		11	58	9-80	0-0	2	2	1-0
Eddie Edwards		11	47	10-89	0-0	0	2	1-0
Ken Riley		5	43	0-0	5-6	14	1	1-0
Rick Razzano		10	41	0-0	1-11	0	2	0-0
Wilson Whitley		8	31	2-12	0-0	0	0	0-0
Tom Dinkel		4	28	0-0	0-0	0	0	0-0
John Simmons		3	23	0-0	0-0	2	0	0-0
Rod Horn		5	23	0-0	0-0	0	0	1-0
Mike St. Clair		4	21	3-24	0-0	2	0	1-12
Guy Frazier		7	21	0-0	0-0	2	0	0-0
Ray Griffin		6	19	0-0	0-0	4	1	1-0
Mike Fuller		5	18	0-0	1-31	2	0	1-0
Gary Burley		3	14	2-26	0-0	0	0	0-0
Jeff Schuh		3	14	0-0	0-0	0	0	1-0
Oliver Davis		1	10	0-0	0-0	0	0	0-0
Blair Bush		2	9	0-0	0-0	0	0	0-0
Clarence Chapman		2	9	0-0	0-0	1	0	0-0
Steve Kreider		1	7	0-0	0-0	0	0	0-0
David Verser		1	7	0-0	0-0	0	0	0-0
Jim Hargrove		1	6	0-0	0-0	0	0	0-0
M.L. Harris		1	6	0-0	0-0	0	0	0-0
Greg Bright		1	4	0-0	0-0	0	0	0-0
Charles Alexander		0	2	0-0	0-0	0	0	0-0
Ken Anderson		0		0-0	0-0	0	0	0-0
Jim Breech		0	2	0-0	0-0	0	0	0-0
Dave Lapham		0	2	0-0 0-0	0-0	0	0	0-0
Anthony Munoz		0	1	0-0	0-0 0-0	0	0	0-0 0-0
Pat McInally		0	1	0-0	0-0	0	0	0-0 0-0
Dan Ross Mike Wilson		0	1	0-0	0-0	0	0	0-0
Don Bass		0	0	0-0	0-0	0	0	1-0
	U	U	U	1-1	0-0	U	U	1-0
(team)	_	_	_	1-1		_	_	
BLOCKED KIC	K	•				BP	BF	G BXP

(none)..

..0 0 0

^{*} NOTE: The two-point conversion was not instituted in the NFL until 1994.

^{**} NOTE: It was not standard practice to separate the three types of defensive statistics — defense, special teams and miscellaneous — until 1988. Thus, the defensive statistics listed above include the combined totals of all three types. All defensive statistics above are press box statistics produced at the games.

HEAD COACH: FORREST GREGG (BENGALS WERE SUPER BOWL TOURNAMENT QUALIFIER; SEE POSTSEASON PORTION OF TEAM HISTORY SECTION FOR POSTSEASON STATS)

	JL			OSTOLA	NOON .	JIAIO	')			
DATE	W-L	SCOR	Ε	OPF	PONEN	IT	A٦	TEND/	ANCE	Ŀ
9-12-82 9-19-82	W L	27- 20-2	26 (0	Γ) at P	JSTON ittsburg	ah da			2,268 3,973	
9-27-82	— PL/	AYERS'	STRI	KE BEGI				. CANCI	ELED	П
10-3-82	_	-						. CANCI		П
10-10-82	_	-	_	at N	ew En	gland		. CANCI	ELED	П
10-17-82	_	-	_					. CANCI		П
10-24-82 10-31-82	_	-	_					. CANCI . CANCI		ь
11-7-82	_		_					. CANCI		Ľ
11-14-82	_	-	_	at H	ouston		RFS	CHEDI		П
		RS' STRI	KE E	NDS AT)V. 1		- 470	П
11-21-82 11-28-82	W	18-1 31-1			hiladel RAIDE				5,172	
12-5-82	W	20-1			altimor				3,330 3,598	L
12-12-82	W	23-1			VELAN				4,305	П
12-20-82	L	34-5			an Die	go			1,296	П
12-26-82 1-2-83	W	24-1 35-2			ATTLE ouston				5,330	
			:1						6,522	
TEAM S					BEN		(PPONI		П
TOTAL FIRS									170	Ы
									61 102	В
									7	Н
								3	5-104	П
									33.7	
									9-13 69.2	
POSSESSIO									26:34	П
TOTAL NET									2893	П
									321.4	П
									551 5.3	
NET YARDS									850	Ľ
Avg. Per	r Game .					.105.4			94.4	П
									223	П
NET YARDS									2043 227.0	Ш
									2-207	Ц
Gross Y	ards					2501			2250	Ш
								30	6-187	Н
									61.1 14	П
PUNTS-AV								37	7-40.1	Ь
									34.3	Ľ
PENALTIES								6	4-551	Н
FUMBLES-E TOUCHDO\									19-6 21	П
									8	
Passing						12			12	Ľ
Returns						2			1	П
SCORE I				1	2	3	4	OT	PTS	L
BENGALS					76	62	46	0	232	Г
OPPONENT					42	51	54	6	177	L
SCORIN				TD-P T		PAT		FG S	PTS	
Jim Breech.			0 7	0	0	25-26	14	-18 0 — 0	67 42	
Pete Johnso Ken Anders			4	0	0			_ 0	24	
M.L. Harris .			0	3	Õ	_		– 0	18	
Dan Ross			0	3	0	_		- 0	18	
Charles Alex Steve Kreide			1	1	0	^1		- 0	12	
Cris Collins			0	1	0			_ 0 _ 0	7 6	
Isaac Curtis			Ö	i	Õ	_		– 0	6	
Archie Griffi			1	0	0	_		– 0	6	
Bo Harris			0	0 1	1	_		<pre>- 0 - 0</pre>	6	1
Rodney Holi Ken Riley			0	0	1			— 0 — 0	6 6	1
David Verse			0	1	Ö	_		_ 0	6	
Reggie Willia	ams	0	0	0	0			_ 1	2	1
BENGALS			13	12	2 1	26-27		-18 1 -12 1	232	1
OPPONENT ^PAT scored			8	12	'	19-21	10	1-12 1	177	1
Two-poi			ions	: (NA*).						
				ATT	CMP		os	CMF		ΥD

REC	COR	₹D:	7-2	-0			
RUSHING		ATT	YDS		AVG	LG	TE
Pete Johnson			622		4.0	21	7
Charles Alexander Ken Anderson			207 85		3.2 3.4	18 12t	1
Archie Griffin			39		3.3	10t	1
Isaac Curtis			15		5.0	8	C
Rodney Tate David Verser			2		1.0 1.0	2	0
M.L. Harris			-3		-1.5	5	0
Turk Schonert			-8		-2.7	-3	Č
Cris Collinsworth			-11 949		-11.0	-11	13
BENGALS OPPONENTS			850		3.5 3.8	21 48t	8
RECEIVING		REC	YDS		AVG	LG	TD
Cris Collinsworth			700		14.3	50	1
Dan Ross			508		10.8	28	3
Pete JohnsonIsaac Curtis			267 320		8.6 13.9	25 45	1
Archie Griffin			172		7.8	22	Ċ
Steve Kreider		16	230		14.4	28	1
Charles Alexander			85 103		6.1 10.3	14 17t	1
M.L. Harris David Verser			98		24.5	56t	1
Rodney Holman		3	18		6.0	10	1
BENGALS			2501		11.4	56t	12
OPPONENTS			2250 YDS		12.0 AVG	66t	12
Ken Riley			88		17.6	56t	TD
Louis Breeden			9		4.5	9	Ċ
Bo Harris			62		62.0	62t	1
Ross Browner			29 21		29.0 21.0	29 21	0
Reggie Williams			20		20.0	20	C
Jim LeClair		1	11		11.0	11	C
Mike Fuller			0		0.0	0	0
Bobby Kemp BENGALS			240		17.1	62t	2
OPPONENTS			93		10.3	35	1
PUNTING NO	YDS	AVG		ТВ	IN-20		BLK
Pat McInally31 BENGALS31	1201 1201	38.7 38.7	34.0 34.0	4	7 7		0
OPPONENTS37	1484	40.1	34.3	6	8		(
PUNT RETURNS	NO	FC	YDS		AVG	LG	TD
Mike Fuller		8	95		5.6	13	C
BENGALS		8	95 68		5.6 4.0	13	0
OPPONENTS KICKOFF RETURN		NO	YDS		AVG	LG	TD
David Verser	_		320		20.0	33	
Rodney Tate		14	314		22.4	55	Ċ
Mike Fuller			9		9.0	9	0
BENGALS OPPONENTS			643 851		20.7 18.9	55 —	(
	1-19		0-29	30-	39	40-49	50+
Jim Breech			3-3		-6	3-5	1-2
BENGALS			3-3		i-6	3-5	1-2
Jim Breech: (25G, 43 38G), (35G), (—), (36G, 210	3G, 47N G, 44G)	, 43N , (27G), (31G, , 19G), (500 340	3, 39B) 3), (51N), (49G N).	, 19G

	USUAL	START	ERS
OFFE	ENSE	DEFE	NSE
WR	Cris Collinsworth	LDE	Eddie Edwards
LOT	Anthony Munoz	NT	Wilson Whitley
LG	Dave Lapham	RDE	Ross Browner
С	Blair Bush	LOLB	Bo Harris
RG	Max Montoya	LILB	Jim LeClair
ROT	Mike Wilson	RILB	Glenn Cameron
TE	Dan Ross	ROLB	Reggie Williams
WR	Isaac Curtis	LCB	Louis Breeden
QB	Ken Anderson	RCB	Ken Riley
HB	Charles Alexander	SS	Bobby Kemp
FB	Pete Johnson	FS	Bryan Hicks

Ц								
	DEFENSE** ST	AT	TT	SKS-YDS	INT-YDS	PD	FF I	FR-YDS
	Bobby Kemp41	11	52	1-2	1-0	6	1	0-0
	Jim LeClair33		50	2.5-20	1-11	1	0	0-0
	Bryan Hicks31	17	48	0-0	0-0	9	0	0-0
	Reggie Williams34		43	4.5-41	1-20	3	0	4-0
	Glenn Cameron 29		43	0-0	0-0	1	1	0-0
	Ross Browner28		41	3-38	1-29	1	1	0-0
	Bo Harris31	9	40	2-22	1-62	2	1	0-0
	Eddie Edwards25		30	6-53	0-0	1	0	1-0
	Ken Riley26		29	0-0	5-88	9	0	0-0
	Louis Breeden25		29 23	1-13 0-0	2-9 1-21	5 4	0	0-0 0-0
ı	Ray Griffin18 Robert Jackson17	3	20	0-0	0-0	0	1	0-0
1	Mike Fuller		19	0-0	1-0	0	0	1-0
	Rick Razzano12		16	0-0	0-0	0	1	0-0
	Wilson Whitley11	4	15	1-12	0-0	0	1	0-0
	Guy Frazier10		12	0-0	0-0	0	Ó	0-0
	Tom Dinkel7		9	0-0	0-0	0	0	0-0
	Oliver Davis6		9	0-0	0-0	2	0	0-0
	Jeff Schuh6		9	0-0	0-0	0	Ō	0-0
	Rodney Holman5	1	6	0-0	0-0	0	0	0-0
	David Verser3		5	0-0	0-0	0	0	0-0
	Mike St. Clair4		4	0-0	0-0	0	0	0-0
	M.L. Harris3		3	0-0	0-0	0	0	0-0
П	Glen Collins2		3	1-6	0-0	0	0	0-0
1	Gary Burley2		2	0-0	0-0	0	0	0-0
	Blair Bush2		2	0-0	0-0	0	0	0-0
	Jerry Boyarsky1	1	2	0-0	0-0	0	0	0-0
.	Ron Simpkins1	1	1	0-0 0-0	0-0 0-0	0	1	0-0 0-0
П	Ken Anderson1 Cris Collinsworth1	0	1	0-0	0-0	0	0	0-0
	Isaac Curtis1	0	1	0-0	0-0	0	0	0-0
	Pete Johnson1	0	1	0-0	0-0	0	0	0-0
	Steve Kreider1	0	1	0-0	0-0	0	0	0-0
Ц	John Simmons1	0	1	0-0	0-0	0	0	0-0
ı	Emanuel Weaver1	0	i	0-0	0-0	0	0	0-0
	Mike Wilson1	0	i	0-0	0-0	0	Ö	0-0
	BLOCKED KICK	2				BP	BF	
	BLUCKED KICK	3				מם	DF	ט אם

(team).

PASSING A	ATT	CMP	YDS	CMP%	YDS/ATT	TD	TD%	INT	INT%	LG	SKD-YDS	RAT
Ken Anderson	309	218	2495	70.6	8.07	12	3.9	9	2.9	56t	26-154	95.3
Turk Schonert	1	1	6	100.0	6.00	0	0.0	0	0.0	6	1-8	91.7
BENGALS	310	219	2501	70.6	8.07	12	3.9	9	2.9	56t	27-162	95.4
OPPONENTS	306	187	2250	61.1	7.35	12	3.9	14	4.6	66t	22-207	77.7

NOTE: The two-point conversion was not instituted in the NFL until 1994.

^{**} NOTE: It was not standard practice to separate the three types of defensive statistics — defense, special teams and miscellaneous — until 1988. Thus, the defensive statistics listed above include the combined totals of all three types. All defensive statistics above are press box statistics produced at the games.

RECORD: 7-9-0 HEAD COACH: FORREST GREGG RUSHING ATT YDS AVG LG TD DATE SCORE **OPPONENT** ATTENDANCE Pete Johnson 210 763 3.6 16t 14 Charles Alexander 523 3.4 12 153 9-4-83 L.A. RAIDERS 50.956 10-20 267 18 17 29 Stanley Wilson. 6-10 7-17 BUFFALO 9-11-83 46,839 Larry Kinnebrew 39 156 4.0 3 at Cleveland 9-15-83 79.700 22 147 6.7 Ken Anderson W 23-17 9-25-83 at Tampa Bay 56.023 15 13 29 29 117 4.0 Turk Schonert 2 10-2-83 48,104 Rodney Tate David Verser 25 77 3.1 10-10-83 14-24 PITTSBURGH 56.086 31 0 15.5 10-16-83 17-24 at Denver 74.305 15 8 2 Mike Martin. 21 10.5 0 CLEVELAND 10-23-83 W W 50,047 28-21 1.0 Cris Collinsworth 10-30-83 34-14 GREEN BAY 53 349 Steve Kreider 2.0 w 11-6-83 55-14 at Houston 39,706 Jeff Christenser -2 2104 -2.0 3.9 -2 29 0 at Kansas City HOUSTON 11-13-83 15-20 44,711 L W 542 24 BENGALS 11-20-83 38-10 46.375 OPPONENTS 3.5 40 16 430 1499 11-28-83 14-38 74,506 at Miami 12-4-83 W W 23-10 at Pittsburgh 55,832 RECEIVING REC YDS AVG LG TD 12-11-83 17-9 DETROIT 45.728 Cris Collinsworth 66 1130 17 1 63 5 12-17-83 14-20 at Minnesota 51,565 571 13.6 80t Isaac Curtis. 42 Steve Kreide BENGALS **TEAM STATISTICS** 42 554 13.2 54 30 483 Dan Ross 42 11.5 3 TOTAL FIRST DOWNS 327 276 5.8 7.9 Charles Alexander 32 187 14 25 18 19 14 22 Rushing 127 96 142 129 0 Rodney Tate 18 Passing 179 156 0 Pete Johnson. 15 8.6 Penalty 21 24 Stanley Wilson 12 107 8.9 3rd Down: Made-Att. 97-212 94-216 M.L. Harris 66 82 8.3 3rd Down Pct. 45.8 43.5 0 David Versei 11.7 4th Down: Made-Att 7-13 7-11 Mike Martin 12 10 2 22 15 11.0 53.8 63.6 4th Down Pct. Rodney Holman 7.5 Λ POSSESSION AVG 31:29 28:31 2.0 0 Larry Kinnebrew TOTAL NET YARDS 5287 4327 3492 290 12.0 80t 14 17 Avg. Per Game 330.4 270.4 OPPONENTS 288 3163 11.0 53 Total Plays Avg. Per Play 1036 973 INTERCEPTIONS NO LG TD YDS AVG ..5.1 4.4 NET YARDS RUSHING 2104 1499 Ken Riley 2 Avg. Per Game 131.5 93.7 Ray Horton 121 24 2 55t Total Rushes. .542 430 26 39 24 26 0 Bobby Kemp 8.7 NET YARDS PASSING 3183 2828 Louis Breeden 47 23.5 Avg. Per Game 198 9 176.8 Ray Griffin 24 12.0 0 40-309 41-335 Sacked-Yards Lost 15 21 Robert Jackson 10.5 0 3492 3163 Gross Yards. James Griffin 41 41.0 41t Att.-Completions 454-290 502-288 **BENGALS** 23 369 16.0 55t .63.9 57.4 Completion Pct 298 70t **OPPONENTS** .18 2 16.6 Had Intercepted **PUNTING** 69-40.6 NO YDS AVG PUNTS-AVG. 76-42.3 Net Punting Avg .33.5 35.8 2804 2804 33.5 33.5 Pat McInally 67 41.9 13 13 60 PENALTIES-YARDS...... FUMBLES-BALLS LOST 99-837 100-871 69 40.6 60 **BENGALS** 35-15 35-16 **OPPONENTS** 76 3211 42.3 35.8 4 21 70 0 TOUCHDOWNS 36 **PUNT RETURNS** FC YDS AVG LG TD Rushing 16 17 0 John Simmons 25 173 6.9 43 Passing 14 Mike Martin 227 Returns Ray Horton 10 10.0 10 0 **SCORE BY PERIODS** 3 PTS 410 43 0 BENGALS .49 6 8.4 **BENGALS** 102 140 50 346 54 0 OPPONENTS 310 50 0 65 96 **OPPONENTS** .55 86 302 **KICKOFF RETURNS** NO YDS AVG LG TD SCORING TD TD-R TD-P TD-Rt PAT FG S PTS John Simmons 317 22.6 36 0 14 16-23 .lim Breech Λ Λ 39-41 0 87 David Verse 253 19.5 29 0 14 Pete Johnson 23 Rodney Tate 13 218 16.8 0 Cris Collinsworth 0 5 0 0 30 32 Stanley Wilson 161 23.0 0 Charles Alexander 3 0 0 0 18 18 Ray Horton 128 25.6 49 ñ Larry Kinnebrew. Mike Martin 19 190 19 0 Dan Ross 0 3 0 0 18 Tom Dinkel 0 1.0 Isaac Curtis 0 2 0 0 12 12 **BENGALS** 54 1097 20.3 49 0 M.L. Harris OPPONENTS 68 1298 191 90 0 12 12 12 Ken Riley 0 0 0 **FIELD GOALS** 1-19 20-29 50+ 2 0 Turk Schonert 0 Stanley Wilson Jim Breech. 0-2 2-2 Ken Anderson 0 0 0 6 BENGALS 2-2 7-7 5-7 2-5 0-2 James Griffin. 0 0 **Jim Breech:** (36G), (40N, 47G, 30G), (—), (24G), (19G), (47N), (51N, 35G), (—), (—), (29G, 44G), (31G, 23G, 23G), (26G), (—), (32G, 19G, 27G), (32N, 28G), (44N, 35N, 52N). 0 6 Ray Horton Ō Steve Kreider 0 0 0 Reggie Williams 0 0 6 ^1 Ross Browner 40-43 16-23 0 **BENGALS** 43 24 14 346 OPPONENTS 17 17-22 0 16 35-36 ^PAT scored on a pass from Steve Kreider. Two-point conversions: (NA*) **PASSING** ATT **CMP** YDS CMP% 'DS/ATT TD NT% LG SKD-YDS RAT TD% 2333 Ken Anderson 297 4.0 13 4.4 80t 25-187 85.6 2 Turk Schonert 156 92 1159 59.0 7 43 13 5 32 54 15-122 73 1 0 0.00 0.00 0 0.0 0 0.0 39.6 Steve Kreider 0 0-0 BENGALS 454 290 3492 63.9 14 18 4.0 80t 40-309 7.69 OPPONENTS 502 288 3163 57 4 6.30 17 34 23 46 53 41-335 68.3

	USUAL	START	ERS
OFFE	ENSE	DEFE	NSE
WR	Cris Collinsworth	LDE	Eddie Edwards
LOT	Anthony Munoz	NT	Jerry Boyarsky
LG	Dave Lapham	RDE	Ross Browner,
С	Dave Rimington		Glen Collins
RG	Max Montoya	LOLB	Tom Dinkel
ROT	Mike Wilson	LILB	Jim LeClair
TE	Dan Ross	RILB	Glenn Cameron
WR	Isaac Curtis	ROLB	Reggie Williams
QB	Ken Anderson	LCB	Louis Breeden
HB	Rodney Tate,	RCB	Ken Riley
	Charles Alexander	SS	Bobby Kemp
FB	Charles Alexander, Pete Johnson	FS	Robert Jackson

DEFENSE** ST	ΑT	TT	SKS-YDS	INT-YDS	PD	FF	FR	-YDS
Glenn Cameron63	40	103	2-18	0-0	1	0		1-1
Reggie Williams57		90	7.5-64.5	0-0	5	3		4-59
Robert Jackson51	37	88	0-0	2-21	7	0		0-0
Jim LeClair38		78	1-11	0-0	2	0		0-0
Louis Breeden44	15	59	1-9	2-47	10	1		1-0
Bobby Kemp38		59	1-10	3-26	7	1		1-0
Tim Krumrie32		53	1.5-2.5	0-0	0	0		1-0
Ken Riley39		44	0-0	8-89	12	0		1-0
Ray Horton28		44	0-0	5-121	6	0		0-0
Guy Frazier28		42	1-8	0-0	0	0		0-0
Ross Browner25		40	3-26	0-0	1	2		0-0
Eddie Edwards23		38	13-94.5	0-0	0	0		1-0
Rick Razzano20		36	0-0	0-0	0	0		1-0
Tom Dinkel22		34	0.5-4	0-0	3	0		2-4
Jerry Boyarsky18		32	1.5-13.5	0-0	0	0		0-0
Ray Griffin20	4	24	1-10	2-24	0	1		1-13
Glen Collins		21	5-53	0-0	2	1		1-0
John Simmons10		17	0-0	0-0	1	0		0-0
Jeff Schuh8		13	0-0	0-0	0	0		0-0
Larry Kinnebrew 10		12	0-0	0-0	0	0		0-0
Steve Maidlow10		11	0-0	0-0	0	0		0-0
Ron Simpkins5		11	0-0	0-0	0	0		1-0
James Griffin8		10	0-0	1-41	1	0		0-0
Jimmy Turner6	2	8	0-0	0-0	0	1		0-0
Stanley Wilson4		7	0-0 2-11	0-0 0-0	0	0		0-0 0-0
Gary Burley5	1	5			_	0		
Rodney Holman4 M.L. Harris3		5 4	0-0 0-0	0-0 0-0	0	0		0-0 0-0
Charles Alexander3		3	0-0	0-0	0	0		0-0
Mike Martin3		3	0-0	0-0	0	0		0-0
Isaac Curtis2		2	0-0	0-0	0	0		0-0
Jim Hannula0	2	2	0-0	0-0	0	0		0-0
Jim Breech1	0	1	0-0	0-0	0	0		0-0
Cris Collinsworth1	0	1	0-0	0-0	0	0		0-0
Pete Johnson 1	0	1	0-0	0-0	0	0		0-0
Steve Kreider1	0	1	0-0	0-0	0	0		0-0
Dave Lapham1	0	1	0-0	0-0	0	0		0-0
Anthony Munoz1	0	1	0-0	0-0	0	0		0-0
Dave Rimington1	0	1	0-0	0-0	0	0		0-0
Dan Ross1	0	1	0-0	0-0	0	0		0-0
Bryan Hicks0		1	0-0	0-0	1	0		0-0
BLOCKED KICK			0-0	0-0	BP		G	BXP
Tim Krumrie	_						0	1
11111 TA GITTING	•••••				U		U	

^{*} NOTE: The two-point conversion was not instituted in the NFL until 1994.

^{**} NOTE: It was not standard practice to separate the three types of defensive statistics — defense, special teams and miscellaneous — until 1988. Thus, the defensive statistics listed above include the combined totals of all three types. All defensive statistics above are press box statistics produced at the games.

									RE	COF	RD:	8-8-0			
	Н	EAD C	DACH:	SAM W	YCHE		RUSH	IING			ATT	YDS	AVG	LG	TD
DATE	W-L	SCORE	OI	PPONEN	NT A	ATTENDANCE		innebrew				623	4.0	23	9
9-2-84	L	17-20	at	Denver		74,178		Alexande Brooks				479 396	3.6 3.8	22 33	2
9-9-84	Ļ	22-27 23-43		NSAS (47,111		d Jennings				379	4.8	20t	2
9-16-84 9-23-84	L L	23-43 14-24		N.Y. Jet A. RAMS		64,193 45,406	Turk Sc	chonert			13	77	5.9	17	1
10-1-84	L	17-38	at	Pittsburg	gh	57,098		Wilson derson				74 64	4.4 5.8	9 14	0
10-7-84	W	13-3		DUSTON		43,637		r Esiason				63	3.3	9	2
10-14-84 10-21-84	L W	14-20 12-9		New En EVELA		48,154 50.667	John Fa	arley			7	11	1.6	5	0
10-28-84	W	31-13		Houston		34,010		llinsworth /erser				7 5	7.0 2.5	7	0
11-4-84	L	17-23		San Fra		58,324		artin				3	3.0	3	0
11-11-84 11-18-84	W L	22-20 6-26		TTSBUF ATTLE	RGH	52,497 50,280		arris				-2	-2.0	-2	Ö
11-25-84	w	35-14		LANTA		44,678		LS				2179	4.0	33	18
12-2-84	W	20-17 (OT) at	Clevelar	nd	51,774		NENTS				1868	3.9	36t	21
12-9-84 12-16-84	W	24-21		New Orl		40,855		EIVING			REC	YDS	AVG	LG	TD
		52-21	DU			55,771 OPPONENTS		ollinsworth				989 759	15.5 15.8	57t 80t	6 2
TEAM S					GALS	322		arrisd Jennings				346	9.9	43	3
TOTAL FIR		NS				322 115	James	Brooks			34	268	7.9	27t	2
						191		Alexande				203 239	7.0	22 27	0 1
						16	Ctovo I	/ Holman (reider				239	11.4 12.2	27	1
		Att				82-202 40.6	Lorn/K	innebrew				159	8.4	22	1
		Att				5-11	Isaac C	urtis				135	11.3	22	0
4th Dow	n Pct				71.4	45.5		artin /erser				164 113	14.9 18.8	42 28	0
POSSESSI TOTAL NE						29:10		Wilson				15	7.5	11	0
						5259 328.7	Don Ke	rn			2	14	7.0	9	0
						1034		arley y Munoz				11 1	5.5	10	0 1
						5.1		y Munoz ALS				3659	1.0 12.0	1t 80t	17
NET YARD		NG				1868 116.8	OPPON	NENTS			302	3689	12.2	76	15
						477	INTE	RCEPT	IONS		NO	YDS	AVG	LG	TD
NET YARD						3391	Louis B	reeden			4	96	24.0	70	0
		st				211.9 40-298		Jackson				32	8.0	28t	1
						3689	DODDY I	Kemp orton				27 48	6.8 16.0	14 48t	0 1
						517-302		immons				43	21.5	43t	i
						58.4 25	Reggie	Williams			2	33	16.5	33	0
PUNTS-AV						67-41.4		iffin Griffin				13 57	6.5 57.0	13 57t	0 1
						31.6	Glenn (Cameron				15	15.0	15	Ó
PENALTIES FUMBLES-						90-743 27-15	Jimmy	Turner			1	4	4.0	4	0
TOUCHDO						39	Jeli Su	huh				0	0.0	0	0
						21		ALS NENTS				368 364	14.7 16.5	70 52t	4
						15 3			NO		AVG	NET TB		LG	BLK.
		DIODE					Det Mel	Inally			42.3	35.3 8		61	0
SCORE BENGALS.					3 4		BENGA	ALS	67	2832	42.3	35.3	19	61	0
OPPONEN					78 123			NENTS			41.4	31.6 9		62	1
SCORIN	IG	TD TD-	R TD-P	TD-Rt	PAT	FG S PTS		T RETU		NO	FC	YDS	AVG	LG	
Jim Breech		0	0 0	0	37-37 2	22-31 0 103		artin immons			5 6	376 98	15.7 8.2	55 30	0
Larry Kinne	brew	10	9 1	0	_	— 0 60		rton			0	-1	-0.5	1	
Cris Collins			0 6 2 3	0	_	- 0 36 - 0 30	BENGA	ALS		38	11	473	12.4	55	0
Stanford Je James Broo			2 2	0	_	— 0 30 — 0 24	OPPON	NENTS		38	3	310	8.2	19	0
Charles Ale			2 0	Ō	_	- 0 12	KICK	OFF RE	ETUR	NS	NO	YDS	AVG	LG	TD
Boomer Esi			2 0	0	_	- 0 12	0.000.	d Jennings				452	20.5	46	0
M.L. Harris James Griff			0 2	0 1	_	- 0 12 - 0 6		artin Brooks				386 144	20.3 20.6	44 37	0
Rodney Hol			0 1	Ö	_	- 0 6	ounioo	arley				93	15.5	32	0
Ray Horton			0 0	1	_	- 0 6	David V	/erser			3	46	15.3	23	0
Robert Jack Steve Kreid			0 0	1 0	_	$\begin{array}{cccc} - & 0 & 6 \\ - & 0 & 6 \end{array}$		immons				15	15.0	15	0
Anthony Mu			0 1	0	_	- 0 6 - 0 6		arrisinnebrew				12 7	12.0 7.0	12 7	0
Turk Schon	ert	1	1 0	0	_	— 0 6	Gary W	/illiams				Ó	0.0	Ó	0
John Simme			0 0	1	_	- 0 6	BENGA	ALS			61	1155	18.9	46	0
(team) BENGALS.			8 17	4	37-39 2	— 1 2 22-31 1 339	0.10.	NENTS				1446	21.0	73	1
OPPONEN			1 15	3	37-39 2		FIELI	D GOAL		1-1	-			0-49	50+
Two-poi	int con	versio	1 s: (NA*).				ech					-12	3-4	0-5
-								ALS					-12	3-4	0-5
												I, 29G, 48G 3G, 33G,			
												(22G, 43N			
							(36G).								
PASSIN	G		ATT	CMP	YDS	CMP%	YDS/ATT	TD	TD%	INT	INT%	LG	SKD-Y	/DS	RAT
Ken Anders				175		63.6	7.66	10	3.6	12	4.4			191	81.0
Turk Schon				78 51			8.08 5.20	4	3.4	7	6.0			115	77.8
Boomer Esi Pat McInally				51 2	530 77	50.0 100.0	5.20 38.50	3 0	2.9 0.0	3 0	2.9			5-52 0-0	62.9 118.8
				_			- 5.00	-							
BENGALS. OPPONEN				306 302		61.7 58.4	7.38 7.14	17 15	3.4 2.9	22 25	4.4 4.8			358 298	77.2 70.0

	<u>USUAL</u>	START	ERS
	ENSE	DEFE	
WR	Cris Collinsworth	LDE	Eddie Edwards
LOT	Anthony Munoz	NT	Tim Krumrie
LG	Brian Blados	RDE	Ross Browner
С	Dave Rimington	LOLB	Jeff Schuh
RG	Max Montoya	LILB	Ron Simpkins
ROT	Mike Wilson	RILB	Glenn Cameron
TE	M.L. Harris	ROLB	Reggie Williams
WR	Isaac Curtis	LCB	Louis Breeden
QB	Ken Anderson	RCB	Ray Horton
HB	James Brooks	SS	Jimmy Turner,
FB	Charles Alexander		Bobby Kemp
		FS	Robert Jackson

DEFENSE**	ST	ΑT	TT	SKS-YDS	INT-YDS	PD	FF	FR	-YDS
Reggie Williams	.65	27	92	9-55	2-33	6	0		0-0
Tim Krumrie	.57	27	84	5-46	0-0	0	0		1-8
Ron Simpkins		28	80	0-0	0-0	2	0		1-0
Robert Jackson		22	76	0-0	4-32	10	1		2-0
Ross Browner		26	74	8-54	0-0	3	3		1-0
Ray Horton		17	66	1-8	3-48	16	1		1-0
Eddie Edwards		16	64	9-68	0-0	1	2		3-(-2)
Glenn Cameron		22 15	60 58	1-7 0-0	1-15 4-96	2 14	0		0-0
Louis Breeden Jeff Schuh		16	50 52	0-0 2-17	4-96 1-0	14	0		0-0 0-0
Jimmy Turner		12	50	0-0	1-0	6	0		1-0
Bobby Kemp		10	45	0-0	4-27	6	0		1-0
Guy Frazier		16	42	2-21	0-0	2	2		0-0
John Simmons		8	32	0-0	2-43	5	1		0-0
Rick Razzano		15	27	0-0	0-0	1	ò		1-0
Ray Griffin		5	25	0-0	2-13	5	Õ		1-0
Jerry Boyarsky		10	18	0-0	0-0	0	Ō		0-0
James Griffin		3	16	0-0	1-57	4	0		0-0
Don Kern		7	15	0-0	0-0	0	1		0-0
Steve Maidlow		3	13	0-0	0-0	0	0		0-0
Leo Barker		4	12	0-0	0-0	0	0		0-0
Glen Collins		5	12	3-22	0-0	1	1		1-0
Bruce Kozerski		1	8	0-0	0-0	0	0		0-0
Rodney Holman		1	6	0-0	0-0	0	0		1-0
Pete Koch		1	6	0-0	0-0	0	0		0-0
Larry Kinnebrew Charles Alexander	ქ	2	5 3	0-0 0-0	0-0 0-0	0	0		0-0 0-0
Mike Martin		0	3	0-0	0-0	0	0		0-0
Ralph Battle		1	3	0-0	0-0	0	0		0-0
Brian Pillman		1	3	0-0	0-0	0	0		0-0
M.L. Harris		0	2	0-0	0-0	0	0		0-0
David Verser		0	2	0-0	0-0	0	0		0-0
Jim Breech		1	2	0-0	0-0	Õ	Õ		0-0
Ken Anderson		0	1	0-0	0-0	0	Ō		0-0
Brian Blados	1	0	1	0-0	0-0	0	0		0-0
Isaac Curtis	1	0	1	0-0	0-0	0	0		0-0
John Farley	1	0	1	0-0	0-0	0	0		0-0
Max Montoya		0	1	0-0	0-0	0	0		0-0
Anthony Munoz		0	1	0-0	0-0	0	0		0-0
Dave Rimington		0	1	0-0	0-0	0	1		0-0
Mike Wilson		0	1	0-0	0-0	0	0		0-0
Stanley Wilson		0	1	0-0	0-0	0	0		0-0
BLOCKED KIC						BP	BF		ВХР
Rodney Holman						1		0	0

 $^{^{\}star}$ $\,$ NOTE: The two-point conversion was not instituted in the NFL until 1994.

^{**} NOTE: It was not standard practice to separate the three types of defensive statistics — defense, special teams and miscellaneous — until 1988. Thus, the defensive statistics listed above include the combined totals of all three types. All defensive statistics above are press box statistics produced at the games.

										1.7	7-9	-0		
	HEAD	COACH	SAM WYO	CHE		RUSHI	NG			ATT	YDS	AVG	LG	TD
DATE V	W-L SCO	RE (PPONENT	. A1	TENDANCE	James Bro					929	4.8	39	7
9-8-85	L 24-		SEATTLE		51,625	Larry Kinn Charles A					714 156	4.2 3.5	29 18	9
9-15-85 9-22-85	L 27- L 41-		it St. Louis SAN DIEGO		46,321 52,270	Eddie Bro					129	9.2	35	0
9-30-85	W 37-		at Pittsburah		52,270 59.541	Stanford J	enning	S		31	92	3.0	19	1
10-6-85	L 20-	29 N	N.Y. JETS		51,785	Boomer E Bill Johns					79 44	2.4 5.5	20 15	1 0
10-13-85	W 35- L 27-		N.Y. GIANTS	S	53,112 35.590	Turk Scho					39	4.9	17	0
10-20-85 10-27-85	L 27- W 26-		nt Houston PITTSBURG	H	55,421	Cris Collin					3	3.0	3	0
11-3-85	W 23-	-17 a	t Buffalo		25,640	Ken Ande Pat McIna					0 -2	0.0 -2.0	0 -2	0
11-10-85 11-17-85	W 27- L 6-		CLEVELANI at L.A. Raide		57,293 52,501	BENGALS					2183	4.3	39	20
11-24-85			it Cleveland		74,439	OPPONE	NTS			461	1999	4.3	56t	23
12-1-85	W 45-		HOUSTON		46,140	RECEI	VING	i		REC	YDS	AVG	LG	TD
12-8-85 12-15-85	W 50- L 24-		DALLAS at Washingto	nn .	56,936 50,544	Cris Collin					1125	17.3	71	5
12-22-85	L 23-		t New Engl		57,953	James Bro Eddie Bro					576 942	10.5 17.8	57t 68t	5 8
TEAM STA	ATISTICS	;	BENG	ALS C	PPONENTS	Rodney H					479	12.6	64t	7
TOTAL FIRST	DOWNS			.344	337	Larry Kinn					187	8.5	29t	1
					118	Charles A Mike Mart					110 187	7.3 13.4	19 28	0
					194 25	Stanford J	enning	S		12	101	8.4	24	3
	Made-Att				85-197	Steve Kre					184	18.4	56	1
3rd Down F	Pct			39.4	43.1	M.L. Harri Dan Ross					123 63	12.3 10.5	22t 20	1 0
	Made-Att Pct				8-12 66.7	Brian Blac	los			1	4	4.0	4	0
POSSESSION					28:42	Anthony N					1002	1.0	1	0
TOTAL NET Y	'ARDS		!	5900	5663	BENGALS OPPONE					4082 3998	13.5 13.5	71 72t	31 26
	ames				353.9 1019	INTER				NO	YDS	AVG	LG	TD
Avg. Per P	Play			5.6	5.6	James Gr				-	116	16.6	33	1
NET YARDS R					1999 124.9	Robert Ja					100	16.7	57t	1
	Bame nes				461	Louis Bree					24	12.0	30 3	0
NET YARDS P	PASSING			3717	3664	Ray Horto Jimmy Tu					3 40	1.5 40.0	40	0
	Game ards Lost				229.0 40-334	Bobby Ke	mp			1	0	0.0	0	0
	ds				3998	BENGALS OPPONE					283 199	14.9 15.3	57t 58	2
	letions				518-297	PUNTI			YDS	AVG	NET 1			BLK.
	n Pct epted				57.3 19	Pat McIna		-	2410	42.3	29.9	7 8	-	1
PUNTS-AVG			63-	40.7	60-41.3	Jim Breed			153	30.6	26.8	0 2		0
	ig Avg				34.5	BENGALS	3	63		40.7	29.7	7 10		1
PENALTIES-Y FUMBLES-BAI					84-731 34-19	OPPONE				41.3	34.5	7 11	63	0
TOUCHDOWN	VS			53	51	PUNT			NO	FC	YDS	AVG	LG	TD
					23 26	Mike Mart BENGALS				8 8	268 268	8.4 8.4	26 26	0
					20	OPPONE				0	554	13.2	62t	1
SCORE BY	Y PERIO	S	1 2	3 4	OT PTS	KICKO	FF R	ETURN	IS	NO	YDS	AVG	LG	TD
BENGALS			15 106 1	19 101	0 441	Mike Mart					1104	23.0	45	0
OPPONENTS			61 131 1	07 138	0 437	Stanford J					218	16.8	26	0
SCORING	TD	TD-R TD-P	TD-Rt	PAT	FG S PTS	James Bro Carl Zand					38 19	12.7 19.0	15 19	0
Jim Breech		0 (18-50 24		Eddie Bro	wn			1	6	6.0	6	0
James Brooks Larry Kinnebre		7 5 9 1		_	- 0 72 - 0 60	James Gr BENGALS					0 1385	0.0 20.7	0 45	0
Eddie Brown	8	0 8	3 0	_	— 0 48	OPPONE					1734	21.4	45 58	0
Rodney Holma		0 7	•	_	- 0 42	FIELD			1-19		-29 3	30-39	10-49	50+
Cris Collinswor		0 5		_	- 0 30 - 0 24	Jim Breed						12-13	4-6	1-6
Stanford Jennii		2 (_	— 0 12	BENGALS						12-13	4-6	1-6
Stanford Jennii Charles Alexar						–		- (220) /	46G, 330	G) ()	. (50N. 3	32G), (29G		53NI)
Charles Alexar Steve Kreider.	1	0 1	0	^1	- 0 7 - 0 6	Jim Br	eech	(220), (0 100	0), ()	(04.0)	1000 000	6, 53G,	5011),
Charles Alexar	1 on1		0	^1 	$ \begin{array}{cccc} & - & 0 & 7 \\ & - & 0 & 6 \\ & - & 0 & 6 \end{array} $	(—), (47G	, 22G)	, (32G, 39	G, 40G	, 37G),	(31G),	(28G, 33G	5, 51N,	50N),
Charles Alexar Steve Kreider . Boomer Esiaso James Griffin M.L. Harris	1 on1 1	0 1 1 0 0 0 0 1	0 0 0 1 0	^1 _ _ _	- 0 6 - 0 6 - 0 6	(—), (47G	, 22G) i, 37G)	, (32G, 39	G, 40G	, 37G),	(31G),	(28Ġ, 33G 19N), (51N	5, 51N,	50N),
Charles Alexar Steve Kreider . Boomer Esiaso James Griffin M.L. Harris Robert Jackson	1 on1 1 1	0 1 1 0 0 0 0 1 0 0	0 0 0 1 1 0 1	^1 _ _ _	$\begin{array}{cccc} - & 0 & & 6 \\ - & 0 & & 6 \\ - & 0 & & 6 \\ - & 0 & & 6 \end{array}$	(—), (47G (37N, 39G	, 22G) i, 37G)	, (32G, 39	G, 40G	, 37G),	(31G),	(28G, 33G	5, 51N,	50N),
Charles Alexar Steve Kreider . Boomer Esiaso James Griffin M.L. Harris	on11111	0 1 1 0 0 0 0 1	0 0 1 1 0 1 0 1	^1 19-53 24	$\begin{array}{cccc} - & 0 & 6 \\ - & 0 & 6 \\ - & 0 & 6 \\ - & 0 & 6 \\ - & 1 & 2 \end{array}$	(—), (47G (37N, 39G	, 22G) i, 37G)	, (32G, 39	G, 40G	, 37G),	(31G),	(28G, 33G	5, 51N,	50N),
Charles Alexar Steve Kreider . Boomer Esiaso James Griffin M.L. Harris Robert Jackson Ross Browner BENGALS OPPONENTS		0 1 1 0 0 0 0 1 0 0	0 0 0 1 1 0 1 0 1 0 2		- 0 6 - 0 6 - 0 6 - 0 6 - 1 2 -33 1 441	(—), (47G (37N, 39G	, 22G) i, 37G)	, (32G, 39	G, 40G	, 37G),	(31G),	(28G, 33G	5, 51N,	50N),
Charles Alexar Steve Kreider . Boomer Esiasc James Griffin M.L. Harris Robert Jackson Ross Browner BENGALS		0 1 1 0 0 0 0 1 0 0 20 31 23 26	0 0 0 0 1 0 1 0 0 1 0 0 1 2 4 5 2 5	— — — — 19-53 24	- 0 6 - 0 6 - 0 6 - 0 6 - 1 2 -33 1 441	(—), (47G (37N, 39G	, 22G) i, 37G)	, (32G, 39	G, 40G	, 37G),	(31G),	(28G, 33G	5, 51N,	50N),
Charles Alexar Steve Kreider. Boomer Esiaso James Griffin M.L. Harris Robert Jackson Ross Browner BENGALS OPPONENTS ^PAT scored o		0 1 1 0 0 0 0 1 0 0 20 31 23 26	0 0 0 0 1 0 1 0 0 1 0 0 1 2 4 5 2 5	— — — — 19-53 24	- 0 6 - 0 6 - 0 6 - 0 6 - 1 2 -33 1 441 -34 1 437	(—), (47G (37N, 39G	, 22G) i, 37G)	, (32G, 39	G, 40G	, 37G),	(31G), 29G), (4	(28Ġ, 33Ġ 19N), (51N	s, 51N, , 38G),	50N),
Charles Alexar Steve Kreider. Boomer Esiasc James Griffin. M.L. Harris Robert Jackson Ross Browner BENGALS OPPONENTS *PAT scored o Two-point PASSING Boomer Esiasc		0 1 1 0 0 0 0 0 0 0 0 0 0 0 0 0 0 0 0 0	0 0 0 0 1 0 0 1 0 0 0 1 2 2 4 5 2 5 1 CMP	49-53 24 11-51 26 YDS 3443	— 0 6 — 0 6 — 0 6 — 0 6 — 1 2 -33 1 441 -34 1 437	(—), (47G (37N, 39G 42G, 30G	TD 27	(32G, 39, 39, 30G, 29) TD% 6.3	OG, 40G G), (48N INT 12	, 37G), I, 28N, INT% 2.8	(31G), 29G), (4	(28Ġ, 33G 19N), (51N SKD-'	7DS -289	50N), (22G,
Charles Alexar Steve Kreider. Boomer Esiasc James Griffin. M.L. Harris Robert Jackson Ross Browner BENGALS OPPONENTS **APAT scored o Two-point PASSING Boomer Esiasc Turk Schonert		0 1 1 0 0 0 0 1 0 0 20 31 23 26 sions: (NA ATT 431	0 0 0 1 1 0 0 0 1 1 0 0 0 1 2 4 5 2 5 5 5 1 3 3		- 0 6 - 0 6 - 0 6 - 0 6 - 1 2 -33 1 441 -34 1 437 	(—), (47G (37N, 39G 42G, 30G YDS/ATT 7.99 9.02	TD 27	TD% 6.3 2.0	OG, 40G G), (48N INT 12 0	, 37G), I, 28N, INT% 2.8 0.0	(31G), 29G), (4 LG 68t 71	(28Ġ, 33G 19N), (51N SKD-1	7DS -289 6-54	50N), (22G, RAT 93.2 100.1
Charles Alexar Steve Kreider. Boomer Esiasc James Griffin. M.L. Harris Robert Jackson OPPONENTS ^PAT scored o Two-point PASSING Boomer Esiasc Turk Schonert Ken Anderson		0 1 1 0 0 0 0 0 0 0 0 0 0 0 0 0 0 0 0 0	0 0 0 1 1 0 0 0 0 1 0 1 0 0 0 0 0 1 0		— 0 6 — 0 6 — 0 6 — 1 2 -33 1 441 -34 1 437 CMP% 58.2 64.7 50.0	(—), (47G (37N, 39G 42G, 30G YDS/ATT 7.99 9.02 5.31	TD 27 1 2	TD% 6.3 2.0 6.3	PG, 40G G), (48N INT 12 0 0	, 37G), I, 28N, INT% 2.8 0.0 0.0	(31G), 29G), (4 LG 68t 71 44t	(28Ġ, 33G 19N), (51N SKD- 32-	7DS -289 6-54 2-16	50N), (22G, RAT 93.2 100.1 86.7
Charles Alexar Steve Kreider. Boomer Esiasc James Griffin. M.L. Harris Robert Jackson Ross Browner BENGALS OPPONENTS **PAT scored o Two-point* PASSING Boomer Esiasc Turk Schonert Ken Anderson James Brooks Steve Kreider.	on 1 1 1 1 1 1 1 1 1 1 1 1 1 1 1 1 1 1 1	0 1 1 0 0 0 0 0 0 0 0 0 0 0 0 0 0 0 0 0	0 0 0 0 0 0 0 0 0 0 0 0 0 0 0 0 0 0 0	49-53 24 51-51 26 YDS 3443 460 170 8	0 6 0 6 0 6 1 2 -33 1 441 -34 1 437 	(—), (47G (37N, 39G 42G, 30G YDS/ATT 7.99 9.02 5.31 8.00 1.00	TD 27 1 2 1 0	TD% 6.3 2.0 6.3 100.0 0.0	INT 12 0 0 0 0 0	INT% 2.8 0.0 0.0 0.0	(31G), 29G), (4 LG 68t 71 44t 8t 1	(28Ġ, 33G 9N), (51N SKD- 32-	7DS -289 6-54 2-16 0-0 0-0	86.7 139.6 79.2
Charles Alexar Steve Kreider. Boomer Esiasc James Griffin. M.L. Harris Robert Jackson Ross Browner BENGALS OPPONENTS "PAT scored o Two-point PASSING Boomer Esiasc Turk Schonert Ken Anderson James Brooks Steve Kreider. Cris Collinswor	1 1 1 1 1 1 1 1 1 1 1 1 1 1 1 1 1 1 1	0 1 1 0 0 0 0 0 0 0 0 0 0 0 0 0 0 0 0 0	0 0 0 0 1 1 0 0 0 1 1 0 0 0 1 1 0 0 0 1 1 0 0 0 1 1 0 0 0 1 1 0 0 0 1 1 0 0 0 1 1 0 0 0 1 1 0 0 0 1 1 0 0 1 1 0 0 1 1 0 0 1 1 0 0 1 1 0 1 1 0 1 1 0 1 1 0 1	YDS 3443 460 170 8 1 0	0 6 6 0 6 6 0 6 6 1 2 2 2 2 2 2 2 2 2 2 2 2 2 2 2 2 2	(—), (47C (37N, 39G 42G, 30G YDS/ATT 7.99 9.02 5.31 8.00 1.00 0.00	TD 27 1 2 1 0 0	TD% 6.3 2.0 6.3 100.0 0.0 0.0	INT 12 0 0 0 0	INT% 2.8 0.0 0.0 0.0 100.0	(31G), 29G), (4 LG 68t 71 44t 8t 1	(28Ġ, 33G (9N), (51N SKD-) 32-	PDS -289 6-54 2-16 0-0 0-0 0-0	86.7 139.6 79.2 0.0
Charles Alexar Steve Kreider. Boomer Esiasc James Griffin. M.L. Harris Robert Jackson Ross Browner BENGALS OPPONENTS *PAT scored o Two-point PASSING Boomer Esiasc Turk Schonert Ken Anderson James Brooks Steve Kreider. Cris Collinswon Pat McInally	1 1 1 1 1 1 1 1 1 1 1 1 1 1 1 1 1 1 1	0 1 1 0 0 0 0 0 0 0 0 0 0 0 0 0 0 0 0 0	0 0 0 0 0 0 0 0 0 0 0 0 0 0 0 0 0 0 0	49-53 24 51-51 26 YDS 3443 460 170 8	0 6 0 6 0 6 1 2 -33 1 441 -34 1 437 	(—), (47G (37N, 39G 42G, 30G YDS/ATT 7.99 9.02 5.31 8.00 1.00	TD 27 1 2 1 0	TD% 6.3 2.0 6.3 100.0 0.0	INT 12 0 0 0 0 0	INT% 2.8 0.0 0.0 0.0	(31G), 29G), (4 LG 68t 71 44t 8t 1	(28Ġ, 33G (9N), (51N SKD-) 32-	PDS -289 -5-54 -2-16 -0-0 -0-0 -0-0	86.7 139.6 79.2
Charles Alexar Steve Kreider. Boomer Esiasc James Griffin. M.L. Harris Robert Jacks Ross Browner BENGALS OPPONENTS 'PAT scored o Two-point PASSING Boomer Esiasc Turk Schonert Ken Anderson James Brooks Steve Kreider. Cris Collinswor	1 1 1 1 1 1 1 1 1 1 1 1 1 1 1 1 1 1 1	0 1 1 0 0 0 0 0 0 0 0 0 0 0 0 0 0 0 0 0	0 0 0 0 1 0 0 0 1 0 0 0 1 0 0 0 0 1 0	49-53 24 49-53 24 51-51 26 49-63 24 401-51 26 400 170 8 1 1 0 0	0 6 6 0 6 6 0 6 6 1 2 2 2 2 2 2 2 2 2 2 2 2 2 2 2 2 2	(—), (47C (37N, 39G 42G, 30G YDS/ATT 7.99 9.02 5.31 8.00 1.00 0.00	TD 27 1 2 1 0 0	TD% 6.3 2.0 6.3 100.0 0.0 0.0	INT 12 0 0 0 0 1	INT% 2.8 0.0 0.0 0.0 100.0	(31G), (29G), (4 LG 68t 71 44t 8t 1 — 71	(28Ġ, 33G (9N), (51N SKD- 32- (PDS -289 6-54 2-16 0-0 0-0 0-0	86.7 139.6 79.2 0.0

USUAL STARTERS									
OFFE	NSE	DEFE	NSE						
WR	Cris Collinsworth	LDE	Eddie Edwards						
LOT	Anthony Munoz	NT	Tim Krumrie						
LG	Brian Blados	RDE	Ross Browner						
С	Dave Rimington	LOLB	Jeff Schuh						
RG	Max Montoya	LILB	Ron Simpkins,						
ROT	Mike Wilson		Carl Zander						
TE	Rodney Holman	RILB	Glenn Cameron						
WR	Eddie Brown	ROLB	Reggie Williams						
QB	Boomer Esiason	LCB	Louis Breeden						
HB	James Brooks	RCB	Ray Horton						
FB	Larry Kinnebrew	SS	Bobby Kemp						
l	•	FS	James Griffin						

DEFENSE** ST	ΑT	TT	SKS-YDS	INT-YDS	PD	FF	FR	-YDS
Tim Krumrie68		96	3.5-25	0-0	1	1		2-0
Robert Jackson70		86	0-0	6-100	12	2		1-0
Louis Breeden60	21	81	1-10	2-24	17	0		0-0
Ron Simpkins56		78	3.5-31	0-0	2	2		1-4
Bobby Kemp57		74	1-5	1-0	3	1		0-0
Reggie Williams44		66	3.5-31	0-0	4	3		4-4
Ray Horton53		63	0-0	2-3	8	0		1-0
Ross Browner48 Carl Zander48	15 12	63 60	9-69 2-11	0-0 0-0	1	0		2-0 1-34
James Griffin40	15	55	1-11	7-116	11	2		1-34
Eddie Edwards36	10	აა 46	8.5-71	0-0	0	3		2-0
Jeff Schuh36	10	46	4-35	0-0	1	1		1-0
Glenn Cameron30	8	38	0-0	0-0	0	0		0-0
Jimmy Turner24	9	33	0-0	1-40	2	0		0-0
Leo Barker24	8	32	0-0	0-0	1	3		0-0
Emmanuel King15	2	17	2-21	0-0	Ö	0		1-0
Jerry Boyarsky8	6	14	1-14	0-0	Õ	Õ		0-0
Bill Johnson10	3	13	0-0	0-0	0	0		0-0
John Simmons8	2	10	0-0	0-0	0	0		0-0
Lee Davis4	4	8	0-0	0-0	1	0		0-0
Sam Washington5	2	7	0-0	0-0	2	0		1-0
Glen Collins5	1	6	0-0	0-0	1	0		0-0
Stanford Jennings5	1	6	0-0	0-0	0	0		1-0
Don Kern4	2	6	0-0	0-0	0	0		0-0
Tom Dinkel3	0	3	0-0	0-0	0	0		0-0
Steve Kreider3	0	3	0-0	0-0	0	0		0-0
Max Montoya3	0	3	0-0	0-0	0	0		0-0
Rodney Holman2	1	3	0-0	0-0	0	0		0-0
Sean Thomas2 James Brooks2	1	3 2	0-0	0-0	0	0		0-0
Boomer Esiason2	0	2	0-0 0-0	0-0 0-0	0	0		0-0 0-0
M.L. Harris2	0	2 2 2	0-0	0-0	0	0		0-0
Larry Kinnebrew2	0	2	0-0	0-0	0	0		0-0
Mike Wilson2	0	2	0-0	0-0	0	0		0-0
Charles Alexander1	0	1	0-0	0-0	0	0		0-0
Eddie Brown1	0	1	0-0	0-0	0	0		0-0
Pat McInally1	0	1	0-0	0-0	0	0		0-0
Anthony Munoz1	Õ	i	0-0	0-0	Ö	Õ		0-0
Bruce Reimers1	0	1	0-0	0-0	0	0		0-0
BLOCKED KICKS	5				BP	BF	G	BXP
(none)					0		0	0

 $^{^{\}star}$ $\,$ NOTE: The two-point conversion was not instituted in the NFL until 1994.

^{**} NOTE: It was not standard practice to separate the three types of defensive statistics — defense, special teams and miscellaneous — until 1988. Thus, the defensive statistics listed above include the combined totals of all three types. All defensive statistics above are press box statistics produced at the games.

RECORD: 10-6-0 **HEAD COACH: SAM WYCHE** RUSHING ATT YDS AVG LG TD DATE SCORE **OPPONENT** ATTENDANCE James Brooks 205 1087 5.3 56t 4.0 Larry Kinnebrew 519 39 131 9-7-86 43,430 14-24 at Kansas City 58t 34 23 379 tanley Wilson BUFFALO 9-14-86 36-33 (OT) 52,714 Bill Johnson 39 226 5.8 0 W at Cleveland 9-18-86 30-13 78,779 146 3.3 Boomer Esiasor 44 CHICAGO 9-28-86 7-44 55.146 92 54 32 30.7 61t Jeff Hayes W W W 10-5-86 34-28 at Green Bay PITTSBURGH 51,230 Stanford Jennings 16 3.4 10 17 10-13-86 24-22 54 283 4.0 Eddie Brown 10-19-86 53,844 HOUSTON 31-28 2.5 Tim McGee 10 0 10-26-86 50,815 at Pittsburgh L W Doug Gaynor Cris Collinsworth 11-2-86 24-17 at Detroit 52 423 -16 -8.0 11-9-86 32,130 28-32 at Houston **RENGALS** ..521 ..514 2533 2122 4.9 61t 24 23 11-16-86 W 34-7 SEATTLE OPPONENTS 4.1 75t 11-23-86 24-20 MINNESOTA 53.003 11-30-86 28-34 RECEIVING REC YDS AVG LG TD at Denver 58.705 12-7-86 12-14-86 at New England CLEVELAND W 60,633 31-7 Cris Collinsworth 62 1024 16.5 46t 10 3-34 58.062 Eddie Brown 58 964 16.6 57 12-21-86 52-21 N.Y. JETS 51,619 54 34t 12.7 14.3 54 686 James Brooks 4 **TEAM STATIST** Rodney Holman 40 570 276 51 Tim McGee 16 17.3 TOTAL FIRST DOWNS 348 336 136 103 99 31 17 28 Larry Kinnebrew 13 10.5 134 Rushing 7.9 9.0 Bill Johnson 13 0 Passing 183 171 Eric Kattus 11 Penalty 31 31 34 23 34 Stanford Jennings 86 96 14.3 3rd Down: Made-Att. 79-199 84-218 19.2 Steve Kreider Λ 3rd Down Pct. 39.7 38.5 45 11.3 0 Stanley Wilson 4th Down: Made-Att 12-16 9-16 22.7 51 68 .56.3 75.0 4th Down Pct. Anthony Munoz 3.5 5t POSSESSION AVG 28.48 31:12 287 4160 BENGALS 14.5 57 25 TOTAL NET YARDS 6490 5274 **OPPONENTS** 12.7 84t 17 278 3520 Avg. Per Game 405.6 329.6 Total Plays 1046 1051 **INTERCEPTIONS** NO YDS AVG LG TD Avg. Per Play ..6.2 5.0 Louis Breeden 10.3 36t 72 NET YARDS RUSHING 2533 2122 David Fulcher 20 15 Avg. Per Game 158.3 132.6 Leo Barker 3.5 0 Total Rushes. .521 514 19 19 0 Barney Bussey 19.0 NET YARDS PASSING 3957 3152 18 18.0 18 Avg. Per Game 247.3 197 0 .loe Kelly 6 6.0 6 0 28-203 Sacked-Yards Lost 42-368 Ray Horton 0 4.0 Gross Yards. 4160 3520 BENGALS 146 8.6 36t Att.-Completions 497-287 495-278 OPPONENTS 20 189 9.5 49 0 56.2 Completion Pct .57.7 **PUNTING** NO YDS AVG IN-20 LG Had Intercepted PUNTS-AVG. 59-33.8 77-39.8 Jeff Haves 56 1965 35.1 29.7 11 52 Net Punting Avg .29.7 34.5 31 1996 31.0 33.8 31.0 29.7 Roomer Esiason 0 31 52 2 PENALTIES-YARDS...... FUMBLES-BALLS LOST 111-847 93-840 BENGALS 59 12 31-16 30-11 **OPPONENTS** . 77 3068 39.8 34.5 9 14 66 0 TOUCHDOWNS .51 **PUNT RETURNS** FC YDS LG TD Rushing 24 23 17 Mike Martin 96 0 13 14 Passing .25 6 25 Returns Ray Horton 111 10.1 Tim McGee 21 7.0 9 0 **SCORE BY PERIODS** 3 OT PTS 0 John Simmons 3.5 **BENGALS** 69 126 139 409 72 235 8.1 9.6 25 54 3 BENGALS 17 14 .113 92 122 67 **OPPONENTS** 394 182 OPPONENTS 19 0 SCORING TD TD-R TD-P TD-Rt PAT FG S PTS **KICKOFF RETURNS** LG NO YDS AVG ΓD 17-32 Tim McGee .lim Breech n Λ 50-51 0 101 43 1007 23.4 94 Cris Collinsworth 10 10 60 Stanford Jennings 12 257 21 4 41 James Brooks. 4 0 0 54 83 Mike Martin 20.8 21 15 Larry Kinnebrew Stanley Wilson.. .9 8 8 0 0 54 48 Ron Simpkins 24 18 12.0 ŏ 18 Rodney Holman 18.0 0 Eddie Brown 0 0 0 24 0.0 0 John Simmons 12 12 Rodney Holman Anthony Munoz 0 2 0 0 **BENGALS** 63 1389 22.0 94 OPPONENTS 80 1611 20.1 96t Louis Breeden. 0 0 Λ **FIELD GOALS** 1-19 50+ 0 Eddie Edwards 0 0 6 Boomer Esiason Jim Breech. 2-4 1-2 4-5 5-14 Jeff Hayes 0 0 0 6 BENGALS 1-2 4-5 5-7 5-14 4-5 6-6 8-13 0-2 OPPONENTS Stanford Jennings 0 0 0 6 **Jim Breech:** (—), (51G, 20G), (49G, 33G, 25G), (—), (48N), (40N, 40G), (49N, 51G, 41N), (27N, 19G, 30N, 40G, 31G), (50N, 38G, 44N), (49N, 47N), (37G, 51N, 34G), (19N, 49N, 40G), (39N), (24G, 44N), Tim McGee 0 0 0 6 Leon White 0 0 0 50-51 17-32 409 (23G), (43G) 17 OPPONENTS 47 23 44-47 22-30 394 Opponents: (45N, 18G), (20G, 44G), (19G, 34G), (41G), (--), (27N Two-point conversions: (NA*) 24G, 44G), (—), (31G, 43G, 41G), (50N, 18G), (42G, 25G, 30G, 46G) (49N, 42N, 55N), (24G, 35G), (49G, 33G), (44N), (46N, 39G, 19G), (—). **PASSING** CMP YDS CMP% 'DS/ATT LG ATT TD NT% SKD-YDS RAT Boomer Esiason 469 273 3959 58.2 8.44 5.1 17 3.6 57 26-194 87.7 Ken Anderson 23 11 171 30 47 8 7 43 43 87 43 1-4 512 10.00 Ö 16 108.3 100.0 0.0 0.0 Doug Gaynor James Brooks 0 0 0.0 0.00 0 0.0 0 0.0 0-0 39.6 Steve Kreider 0 0 0.0 0.00 0 0.0 100.0 0-0 0.0 497 4160 57 28-203 287 57.7 8.37 5.0 20 4.0 85.1

	USUAL S	TART	<u>ERS</u>
OFFE	NSE	DEFE	NSE
WR	Cris Collinsworth	LDE	Eddie Edwards
LOT	Anthony Munoz	NT	Tim Krumrie
LG	Bruce Kozerski	RDE	Ross Browner
С	Dave Rimington	LOLB	Emanuel King
RG	Max Montoya	LILB	Carl Zander
ROT	Brian Blados,	RILB	Leo Barker,
	Joe Walter		Joe Kelly
TE	Rodney Holman	ROLB	Reggie Williams
WR	Eddie Brown	LCB	Louis Breeden
QB	Boomer Esiason	RCB	Lewis Billups
HB	James Brooks	SS	David Fulcher
FB	Larry Kinnebrew	FS	Bobby Kemp

0 0

Bruce Reimers

DEFENSE** ST	ΑT	TT	SKS-YDS	INT-YDS	PD	FF	FR-YDS
Tim Krumrie73	40	113	1-4	0-0	0	0	2-18
David Fulcher75	30	105	2-18	4-20	7	0	1-0
Carl Zander61	36	97	3.5-34	1-18	4	0	1-0
Reggie Williams73	23	96	4.5-34	0-0	3	2	1-0
Emmanuel King52	18	70	9-88	0-0	1	2	1-1
Louis Breeden49	7	56	0-0	7-72	14	1	0-0
Ray Horton44	11	55	0-0	1-4	9	0	0-0
Bobby Kemp37	14	51	0-0	0-0	3	0	0-0
Ross Browner37	12	49	6.5-57	0-0	0	2	1-0
Eddie Edwards35	10	45	6.5-49	0-0	3	0	2-0
Leo Barker28	15	43	0-0	2-7	2	2	0-0
Joe Kelly25	10	35	1-7	1-6	_1	0	1-0
Lewis Billups28	5	33	1-9	0-0	11	1	1-2
Ron Simpkins21	6	27	0-0	0-0	0	0	0-0
Barney Bussey19	5	24	1-12	1-19	1	0	0-0
Robert Jackson 19	5	24	0-0	0-0	3	0	0-0
Ron Simpkins21	6	27	0-0	0-0	0	0	0-0
Jim Skow16	3	19	3-24	0-0	1	0	0-0
John Simmons16	1	17	1-15	0-0	4	0	0-0
Eric Kattus13	1	14	0-0	0-0	0	0	0-0
Leon White12	2	14	0-0	0-0	0	0	0-0
Ed Brady9	3 7	12 10	0-0 1-6	0-0	0	1	0-0 0-0
Mike Hammerstein3	1	9	0-0	0-0 0-0	2	0	0-0
Jimmy Turner8	2	9	1-11	0-0	0	0	0-0
Kiki DeAyala7 Bill Johnson6	2	8	0-0	0-0	0	0	0-0
Stanford Jennings5	1	6	0-0	0-0	0	0	0-0
Rodney Holman3	0	3	0-0	0-0	0	0	0-0
Eddie Brown2	0	2	0-0	0-0	0	0	0-0
Cris Collinsworth2	0	2	0-0	0-0	0	0	0-0
Bruce Kozerski2	0	2	0-0	0-0	0	0	0-0
Stanley Wilson2	0	2	0-0	0-0	0	0	0-0
Jim Breech1	1	2	0-0	0-0	0	0	0-0
Steve Kreider1	1	2	0-0	0-0	0	0	0-0
James Brooks1	0	1	0-0	0-0	0	0	0-0
Jeff Hayes1	0	1	0-0	0-0	0	0	0-0
Larry Kinnebrew1	0	1	0-0	0-0	0	0	0-0
Max Montoya1	0	1	0-0	0-0	0	0	0-0
Joe Walter1	0	1	0-0	0-0	0	0	0-0
David Douglas0	1	1	0-0	0-0	0	0	0-0
		- '	0-0	0-0	_	_	
BLOCKED KICKS	5				BP	BF	G BXP

278

3520

56.2

7.11 17

OPPONENTS

3.4 84t 42-368

75.7

3.4 17

⁴⁹⁵ NOTE: The two-point conversion was not instituted in the NFL until 1994.

NOTE: It was not standard practice to separate the three types of defensive statistics — defense, special teams and miscellaneous — until 1988. Thus, the defensive statistics listed above include the combined totals of all three types. All defensive statistics above are press box statistics produced at the games.

HEAD COACL				CORD:		U		
HEAD COACE	1: SAM WYCHE		RUSHING	ATT	YDS	AVG	LG	TD
DATE W-L SCORE	OPPONENT	ATTENDANCE	Larry Kinnebrew		570	3.9	52	8
9-13-87 W 23-21	at Indianapolis	59,387	Stanford Jennings		314	4.5	18	1
	SAN FRANCISC		James Brooks Boomer Esiason		290 241	3.1 4.6	18 19	1 0
— PLAYERS' STRIKE E 9-27-87 — —		22 — CANCELED	Bill Johnson		205	5.3	20	1
	SAN DIEGO	18.074	Marc Logan		203	5.5	51	1
10-11-87^ W 17-10	at Seattle	31,739	David McCluskey Dana Wright		94 74	3.2 3.1	12 10	1
— PLAYERS' STRIKE ENDS			Dave Walter		70	4.4	16	ő
	CLEVELAND at Pittsburgh	40,179 53.692	Dan Rice	18	59	3.3	8	0
	HOUSTON	52,700	Greg Meehan		19 18	4.8 3.0	17 9	0
	MIAMI	53,840	Adrian Breen Ben Bennett		17	8.5	9	0
	at Atlanta PITTSBURGH	25,758 59,910	Eddie Brown	1	0	0.0	Ō	0
	at N.Y. Jets	41,135	Tim McGee		-10		-10	0
12-6-87 W 30-27 (OT)	KANSAS CITY	46,489	BENGALS OPPONENTS		2164 1641	4.0 3.7	52 42t	13 15
	at Cleveland NEW ORLEANS	77,331 43,424			-			
	at Houston	49,775	RECEIVING	REC	YDS	AVG	LG	TD
^Strike replacement player games.	at riouoton	10,110	Eddie Brown Stanford Jennings		608 277	13.8 7.9	47t 24	3 2
TEAM STATISTICS	BENGALS	OPPONENTS	Cris Collinsworth		494	15.9	53	Ó
TOTAL FIRST DOWNS			Rodney Holman	28	438	15.6	61t	2
Rushing) 99	Tim McGee		408	17.7	49	1
Passing			James Brooks Mike Martin		272 394	12.4 19.7	46 54t	2
Penalty			Eric Kattus	18	217	12.1	57	2
3rd Down Pct.			Larry Kinnebrew		114	12.7	25	0
4th Down: Made-Att	8-18	3 4-8	Ira Hillary Dana Wright		65 28	13.0 7.0	23 11	0
4th Down Pct POSSESSION AVG			Greg Meehan		25	8.3	12	0
TOTAL NET YARDS			Bill Johnson	3	19	6.3	9	0
Avg. Per Game	358.5	313.1	Marc Logan Marquis Pleasant		14 45	4.7 22.5	18 35	0
Total Plays Avg. Per Play			Wade Russell		27	13.5	23	1
NET YARDS RUSHING			Anthony Munoz		15	7.5	12	1
Avg. Per Game		109.4	David McCluskey BENGALS		8 3468	8.0 13.6	8 61t	0 17
Total Rushes			OPPONENTS		3359	12.6	53	24
NET YARDS PASSING Avg. Per Game			INTERCEPTIONS	NO	YDS	AVG	LG	TD
Sacked-Yards Lost			Robert Jackson		49	16.3	29	0
Gross Yards			David Fulcher		30	10.0	28	ő
AttCompletions Completion Pct.			Louis Breeden		49	24.5	44	0
Had Intercepted			Daryl Smith Solomon Wilcots		0 37	0.0 37.0	0 37	0
PUNTS-AVG	73-41.0	75-40.2	Rob Niehoff		19	19.0	19	0
Net Punting Avg PENALTIES-YARDS	34.6	33.4 79-669	Eric Thomas	1	3	3.0	3	0
FUMBLES-BALLS LOST			Barney Bussey		107	0.0	0	0
TOUCHDOWNS	30) 43	BENGALS OPPONENTS		187 336	13.4 16.8	44 76	0 2
Rushing			PUNTING NO		NET TB			BLK.
Passing Returns			Scott Fulhage52		35.6 5		58	0
SCORE BY PERIODS	1 2 3	4 OT PTS	Greg Horne19		32.0 4		57	0
BENGALS		83 3 285	Boomer Esiason 2			- 2	31	^
OPPONENTS					28.0 0	1	41	0
		124 0 370	BENGALS73	2995 41.0	34.5 9	1 13	41 58	0
SCORING TD TD-R TD-	P TD-Rt PA		BENGALS73 OPPONENTS75	2995 41.0 3017 40.2	34.5 9 33.4 11	1 13 15	41 58 66	0
			BENGALS	2995 41.0 3017 40.2 NO FC	34.5 9 33.4 11 YDS	1 13 15 AVG	41 58 66 LG	0 0 TD
Jim Breech	0 0 25-2 0 0 -	FG S PTS 7 24-30 0 97 - 0 48	BENGALS	2995 41.0 3017 40.2 NO FC 28 5	34.5 9 33.4 11	1 13 15	41 58 66	0
Jim Breech 0 Larry Kinnebrew 8 James Brooks 3	0 0 25-2 0 0 - 2 0 -	FG S PTS 7 24-30 0 97 0 48 0 18	BENGALS	2995 41.0 3017 40.2 NO FC 28 5 5 3 1 0	34.5 9 33.4 11 YDS 277 16 0	1 13 15 AVG 9.9	41 58 66 LG 21	0 0 TD 0 0
Jim Breech 0 0 Larry Kinnebrew 8 8 James Brooks 3 1 Eddie Brown 3 0	0 0 25-2 0 0 -	FG S PTS 7 24-30 0 97 - 0 48	BENGALS	2995 41.0 3017 40.2 NO FC 28 5 5 3 1 0 0 1	34.5 9 33.4 11 YDS 277 16 0 0	1 13 15 AVG 9.9 3.2 0.0	41 58 66 LG 21 10 0	0 0 TD 0 0
Jim Breech 0 0 Larry Kinnebrew 8 8 James Brooks 3 1 Eddie Brown 3 0 Stanford Jennings 3 1 Mike Martin 3 0	0 0 25-2 0 0 - 2 0 - 3 0 - 2 0 - 3 0 -	T FG S PTS 7 24-30 0 97 0 48 0 18 0 18 0 18	BENGALS 73 OPPONENTS 75 PUNT RETURNS Mike Martin Ken Brown Ray Horton Robert Jackson BENGALS	2995 41.0 3017 40.2 NO FC 28 5 31 0 0 1 0 1 34 9	34.5 9 33.4 11 YDS 277 16 0 0 293	1 13 15 AVG 9.9 3.2 0.0 8.6	41 58 66 LG 21 10 0 -	0 0 TD 0 0 0
Jim Breech 0 0 Larry Kinnebrew 8 8 James Brooks 3 1 Eddie Brown 3 0 Stanford Jennings 3 1 Mike Martin 3 0 Rodney Holman 2 0	0 0 25-2 0 0 - 2 0 - 3 0 - 2 0 - 3 0 - 2 0 -	T FG S PTS 7 24-30 0 97 - 0 48 - 0 18 - 0 18 - 0 18 - 0 18 - 0 18 - 0 18	BENGALS 73 OPPONENTS 75 PUNT RETURNS Mike Martin Ken Brown Ray Horton Robert Jackson BENGALS OPPONENTS	2995 41.0 3017 40.2 NO FC 28 5 5 3 1 0 0 1 0 1 34 9 42 8	34.5 9 33.4 11 YDS 277 16 0 0 293 299	1 13 15 AVG 9.9 3.2 0.0 8.6 7.1	41 58 66 LG 21 10 0 	0 0 TD 0 0 0 0
Jim Breech 0 0 Larry Kinnebrew 8 8 James Brooks 3 1 Eddie Brown 3 0 Stanford Jennings 3 1 Mike Martin 3 0 Rodney Holman 2 0 Eric Kattus 2 0	0 0 25-2 0 0 - 2 0 - 3 0 - 2 0 - 3 0 - 2 0 - 2 0 -	T FG S PTS 7 24-30 0 97 - 0 48 - 0 18 - 0 18 - 0 18 - 0 18 - 0 18 - 0 12 - 0 12	BENGALS 73 OPPONENTS 75 PUNT RETURNS Mike Martin Ken Brown Ray Horton Robert Jackson BENGALS OPPONENTS KICKOFF RETURI	2995 41.0 3017 40.2 NO FC 28 5 31 0 0 1 34 9 34 9 42 8	34.5 9 33.4 11 YDS 277 16 0 0 293 299 YDS	1 13 15 AVG 9.9 3.2 0.0 8.6 7.1 AVG	41 58 66 LG 21 10 0 21 26 LG	0 0 TD 0 0 0 0 0
Jim Breech 0 0 Larry Kinnebrew 8 8 James Brooks 3 1 Eddle Brown 3 0 Stanford Jennings 3 1 Mike Martin 3 0 Rodney Holman 2 0 Eric Kattus 2 0 Bill Johnson 1 1 Marc Logan 1 1	0 0 25-2 0 0 - 2 0 - 3 0 - 2 0 - 3 0 - 2 0 - 2 0 - 0 0 -	7	BENGALS	2995 41.0 3017 40.2 NO FC 28 5 5 3 1 0 0 1 34 9 42 8 NS NO	34.5 9 33.4 11 YDS 277 16 0 0 293 299	1 13 15 AVG 9.9 3.2 0.0 8.6 7.1	41 58 66 LG 21 10 0 	0 0 TD 0 0 0 0
Jim Breech 0 0 Larry Kinnebrew 8 8 James Brooks 3 1 Eddie Brown 3 0 Stanford Jennings 3 1 Mike Martin 3 0 Rodney Holman 2 0 Eric Kattus 2 0 Bill Johnson 1 1 Marc Logan 1 1 Massimo Manca 0 0	0 0 25-2 0 0 - 2 0 - 3 0 - 2 0 - 3 0 - 2 0 - 2 0 - 0 0 - 0 0 3-	T FG S PTS 7 24-30 0 97 - - 0 48 - - 0 18 - - 0 18 - - 0 12 - - 0 12 - - 0 6 - 0 6 6 3 1-2 0 6	BENGALS 73 OPPONENTS 75 PUNT RETURNS Mike Martin Ken Brown Ray Horton Robert Jackson BENGALS OPPONENTS KICKOFF RETURI Barney Bussey Tim McGee Dana Wright	2995 41.0 3017 40.2 NO FC 	34.5 9 33.4 11 YDS 277 16 0 293 299 YDS 406 242 266	1 13 15 AVG 9.9 3.2 0.0 -8.6 7.1 AVG 19.3 16.1 20.5	41 58 66 LG 21 10 0 	0 0 TD 0 0 0 0 0 0 TD
Jim Breech 0 0 Larry Kinnebrew 8 8 James Brooks 3 1 Eddie Brown 3 0 Stanford Jennings 3 1 Mike Martin 3 0 Rodney Holman 2 0 Eric Kattus 2 0 Bill Johnson 1 1 Marc Logan 1 1 Massimo Manca 0 0 David McCluskey 1 1	0 0 25-2 0 0 - 2 0 - 3 0 - 2 0 - 2 0 - 2 0 - 2 0 - 0 0 0 - 0 0 0 3- 0 0 0 3-	T FG S PTS 7 24-30 0 97 - 0 48 - 0 18 - 0 18 - 0 18 - 0 18 - 0 18 - 0 16 - 0 16 - 0 6 - 0 6 - 0 6	BENGALS 73 OPPONENTS 75 PUNT RETURNS Mike Martin Ken Brown Ray Horton Robert Jackson BENCALS OPPONENTS KICKOFF RETURI Barney Bussey Tim McGee Dana Wright Mike Martin	2995 41.0 3017 40.2 NO FC 	34.5 9 33.4 11 YDS 277 16 0 293 299 YDS 406 242 266 51	1 13 15 AVG 9.9 3.2 0.0 	41 58 66 LG 21 10 0 -21 26 LG 34 24 30 20	0 0 TD 0 0 0 0 0 0 TD
Jim Breech 0 0 Larry Kinnebrew 8 8 James Brooks 3 1 Eddie Brown 3 0 Stanford Jennings 3 1 Mike Martin 3 0 Rodney Holman 2 0 Eric Kattus 2 0 Bill Johnson 1 1 Marc Logan 1 1 Massimo Manca 0 0 David McCluskey 1 1 Tim McGee 1 0 Anthony Munoz 1 0	0 0 25-2 0 0 - 2 0 - 2 0 - 3 0 - 2 0 - 2 0 - 0 0 0 - 0 0 0 - 1 0 0 - 1 0 0 - 1 0 0 - 1 0 0 -	T FG S PTS 7 24-30 0 97 - - 0 48 - - 0 18 - - 0 18 - - 0 12 - - 0 6 - - 0 6 - - 0 6 - - 0 6 - - 0 6 - - 0 6	BENGALS	2995 41.0 3017 40.2 NO FC 	34.5 9 33.4 11 YDS 277 16 0 293 299 YDS 406 242 266	1 13 15 AVG 9.9 3.2 0.0 	41 58 66 LG 21 10 0 	0 0 TD 0 0 0 0 0 0 TD
Jim Breech 0 0 Larry Kinnebrew 8 8 James Brooks 3 1 Eddie Brown 3 0 Stanford Jennings 3 1 Mike Martin 3 0 Rodney Holman 2 0 Eric Kattus 2 0 Bill Johnson 1 1 Marc Logan 1 1 Massimo Manca 0 0 David McCluskey 1 1 Tim McGee 1 0 Anthony Munoz 1 0 Wade Russell 1 0	0 0 25-2 0 0 -2 2 0 -3 3 0 -3 2 0 -3 3 0 -2 2 0 -3 0 0 0 -3 0 0 0 -3 1 0 -3 1 0 -1	T FG S PTS 7 24-30 0 97 - - 0 48 - - 0 18 - - 0 18 - - 0 18 - - 0 12 - - 0 6 - - 0 6 - - 0 6 - - 0 6 - - 0 6 - - 0 6 - - 0 6	BENGALS 73 OPPONENTS 75 PUNT RETURNS Mike Martin Ken Brown Ray Horton Robert Jackson BENGALS OPPONENTS KICKOFF RETURI Barney Bussey Tim McGee Dana Wright Mike Martin Ken Brown James Brooks Stanford Jennings	2995 41.0 3017 40.2 NO FC	34.5 9 33.4 11 YDS 277 16 0 0 293 299 YDS 406 242 266 51 45 42 32	1 13 15 AVG 9.9 3.2 0.0 - 8.6 7.1 AVG 19.3 16.1 20.5 17.0 15.0 21.0	41 58 66 LG 21 10 0 	0 0 TD 0 0 0 0 0 0 0 0 0
Jim Breech 0 0 Larry Kinnebrew 8 8 James Brooks 3 1 Eddie Brown 3 0 Stanford Jennings 3 1 Mike Martin 3 0 Rodney Holman 2 0 Eric Kattus 2 0 Bill Johnson 1 1 Marc Logan 1 1 Massimo Manca 0 0 David McCluskey 1 1 Tim McGee 1 0 Anthony Munoz 1 0 Wade Russell 1 0 Scott Schutt 0 0	0 0 25-2 0 0 0 3 0 2 0 0 3 0 0 2 0 0 0 0 0 3- 0 0 0 3- 1 1 0 1 1 0 1 0 0 0 0	T FG S PTS 7 24-30 0 97 - 0 48 - 0 18 - 0 18 - 0 18 - 0 12 - 0 12 - 0 6 - 0 6 - 0 6 - 0 6 - 0 6 - 0 6 - 0 6 - 0 6 - 0 6	BENGALS	2995 41.0 3017 40.2 NO FC	34.5 9 33.4 11 YDS 277 16 0 0 293 299 YDS 406 242 266 51 45 42 32 31	AVG 9.9 3.2 0.0 8.6 7.1 AVG 19.3 16.1 20.5 17.0 15.0 21.0 16.0 10.3	41 58 66 LG 21 10 0 -21 26 LG 34 24 30 20 20 23 18 16	0 0 TD 0 0 0 0 0 0 0 0 0 0
Jim Breech 0 0 Larry Kinnebrew 8 8 James Brooks 3 1 Eddie Brown 3 0 Stanford Jennings 3 1 Mike Martin 3 0 Rodney Holman 2 0 Eric Kattus 2 0 Bill Johnson 1 1 Marc Logan 1 1 Massimo Manca 0 0 David McCluskey 1 1 Tim McGee 1 0 Anthony Munoz 1 0 Wade Russell 1 0 Scott Schutt 0 0 BENGALS 30 13 1	0 0 25-2 0 0 -2 2 0 -3 3 0 -2 2 0 -3 0 0 0 -7 0 0 0 3-1 1 0 -1 1 0 -7 7 0 28-3	T FG S PTS 7 24-30 0 97 - - 0 48 - - 0 18 - - 0 18 - - 0 18 - - 0 12 - - 0 6 - - 0 6 - - 0 6 - - 0 6 - - 0 6 - - 0 6 - - 0 6	BENGALS	2995 41.0 3017 40.2 NO FC	34.5 9 33.4 11 YDS 2777 16 0 0 93 299 YDS 406 242 266 51 45 42 32 31 22	13 13 15 AVG 9.9 3.2 0.0 8.6 7.1 AVG 19.3 16.1 20.5 17.0 15.0 21.0 16.0 10.3 11.0	41 58 66 LG 21 10 0 	0 0 0 0 0 0 0 0 0 0 0 0 0 0 0 0 0 0 0
Jim Breech 0 0 Larry Kinnebrew 8 8 James Brooks 3 1 Eddie Brown 3 0 Stanford Jennings 3 1 Mike Martin 3 0 Rodney Holman 2 0 Eric Kattus 2 0 Bill Johnson 1 1 Marc Logan 1 1 Massimo Manca 0 0 David McCluskey 1 1 Tim McGee 1 0 Anthony Munoz 1 0 Wade Russell 1 0 Scott Schutt 0 0 BENGALS 30 13 1	0 0 25-2 0 0 - 2 0 - 2 0 - 3 0 - 2 0 - 2 0 - 3 0 - 2 0 - 0 0 0 - 0 0 0 - 1 0 - 1 0 - 1 0 - 7 0 28-3 4 4 43-4	T FG S PTS 7 24-30 0 97 - - 0 48 - - 0 18 - - 0 18 - - 0 12 - - 0 6 - - 0 6 - - 0 6 - - 0 6 - - 0 6 - - 0 6 - - 0 6 - - 0 6 - - 0 6 - - 0 6 - - 0 6 - - 0 7 - - 0 6 - - 0 6 - - 0 6 - <	BENGALS	2995 41.0 3017 40.2 NO FC	34.5 9 33.4 11 YDS 277 16 0 293 299 YDS 406 51 45 42 32 31 22 15 9	AVG 9.9 3.2 0.0 8.6 7.1 AVG 19.3 16.1 20.5 17.0 15.0 21.0 16.0 10.3	41 58 66 21 10 0 	TD 0 0 0 0 0 0 0 0 0 0 0 0 0 0 0 0 0 0 0
Jim Breech 0 0 Larry Kinnebrew 8 8 James Brooks 3 1 Eddie Brown 3 0 Stanford Jennings 3 1 Mike Martin 3 0 Rodney Holman 2 0 Eric Kattus 2 0 Bill Johnson 1 1 Marc Logan 1 1 Massimo Manca 0 0 David McCluskey 1 1 Tim McGee 1 0 Anthony Munoz 1 0 Wade Russell 1 0 Scott Schutt 0 0 BENGALS 30 13 1 OPPONENTS 43 15 2	0 0 25-2 0 0 - 2 0 - 2 0 - 3 0 - 2 0 - 2 0 - 3 0 - 2 0 - 0 0 0 - 0 0 0 - 1 0 - 1 0 - 1 0 - 7 0 28-3 4 4 43-4	T FG S PTS 7 24-30 0 97 - - 0 48 - - 0 18 - - 0 18 - - 0 12 - - 0 6 - - 0 6 - - 0 6 - - 0 6 - - 0 6 - - 0 6 - - 0 6 - - 0 6 - - 0 6 - - 0 6 - - 0 6 - - 0 7 - - 0 6 - - 0 6 - - 0 6 - <	BENGALS	2995 41.0 3017 40.2 NO FC	34.5 9 33.4 11 YDS 277 16 0 293 299 YDS 406 242 266 51 45 42 32 31 22 15 9 0	13 13 15 AVG 9.9 3.2 0.0 8.6 7.1 AVG 19.3 16.1 20.5 17.0 21.0 16.0 21.0 15.0 9.0 0.0	41 58 66 LG 21 10 0 	0 0 1D 0 0 0 0 0 0 0 0 0 0 0 0 0 0 0 0 0
Jim Breech 0 0 Larry Kinnebrew 8 8 James Brooks 3 1 Eddie Brown 3 0 Stanford Jennings 3 1 Mike Martin 3 0 Rodney Holman 2 0 Eric Kattus 2 0 Bill Johnson 1 1 Marc Logan 1 1 Massimo Manca 0 0 David McCluskey 1 1 Tim McGee 1 0 Anthony Munoz 1 0 Wade Russell 1 0 Scott Schutt 0 0 BENGALS 30 13 1 OPPONENTS 43 15 2	0 0 25-2 0 0 - 2 0 - 2 0 - 3 0 - 2 0 - 2 0 - 3 0 - 2 0 - 0 0 0 - 0 0 0 - 1 0 - 1 0 - 1 0 - 7 0 28-3 4 4 43-4	T FG S PTS 7 24-30 0 97 - - 0 48 - - 0 18 - - 0 18 - - 0 12 - - 0 6 - - 0 6 - - 0 6 - - 0 6 - - 0 6 - - 0 6 - - 0 6 - - 0 6 - - 0 6 - - 0 6 - - 0 6 - - 0 7 - - 0 6 - - 0 6 - - 0 6 - <	BENGALS	2995 41.0 3017 40.2 NO FC 28 5 3 1 1 0 0.0 1 34 9 42 8 NS NO 15 133 33 22 21 33 22 21 11 11 167	34.5 9 33.4 11 YDS 277 16 0 0 293 299 YDS 406 242 266 51 45 42 32 31 22 15 9 0 1161	1 13 15 AVG 9.9 3.2 0.0 	41 58 66 21 10 0 - 21 26 LG 34 24 24 20 20 23 18 16 13 15 9 0 0 34	TD 0 0 0 0 0 0 0 0 0 0 0 0 0 0 0 0 0 0 0
Jim Breech	0 0 25-2 0 0 -2 2 0 -3 3 0 -2 2 0 -3 2 0 -3 2 0 -3 1 0 -3 1 0 -7 1 0 -3 1 0 -7 1 0 28-3 4 4 43-4 A*).	T FG S PTS 7 24-30 0 97 -	BENGALS	2995 41.0 3017 40.2 NO FC	34.5 9 33.4 11 YDS 277 16 0 0 293 299 YDS 406 242 266 51 45 42 32 31 22 15 9 0 1161 1145	1 13 15 AVG 9.9 3.2 0.0 -8.6 7.1 AVG 19.3 16.1 20.5 17.0 15.0 9.0 0.0 11.0 15.0 9.0 17.3 18.5	41 58 66 LG 21 10 0 	0 0 TD 0 0 0 0 0 0 0 0 0 0 0 0 0 0 0 0 0
Jim Breech	0 0 25-2 0 0 -2 2 0 -3 3 0 -2 2 0 -3 2 0 -3 2 0 -3 1 0 -3 1 0 -3 1 0 -3 1 0 -3 1 0 -3 1 0 -3 1 0 -3 1 0 -4	T FG S PTS 7 24-30 0 97 - 0 48 - 0 18 - 0 18 - 0 18 - 0 12 - 0 12 - 0 6 - 0 6 - 0 6 - 0 6 - 0 6 - 0 6 - 0 6 - 0 6 - 0 6 - 0 6 - 0 6 - 0 6 - 0 7 25-32 1 285 3 23-26 0 370	BENGALS	2995 41.0 3017 40.2 NO FC	34.5 9 33.4 11 YDS 277 16 0 0 293 299 YDS 406 242 266 51 45 42 32 31 22 15 9 0 1161 1145	1 13 15 AVG 9.9 3.2 0.0 	41 58 66 LG 21 10 0 21 26 LG 34 24 30 20 20 20 23 18 16 13 15 9 0 34 66 66 66 66 67 68 68 68 68 68 68 68 68 68 68	0 0 TD 0 0 0 0 0 0 0 0 0 0 0 0 0 0 0 0 0
Jim Breech	0 0 25-2 0 0 0 - 22 0 - 33 0 - 22 0 - 22 0 - 00 0 3- 00 0 3- 00 0 - 11 0 - 11 0 - 11 0 - 11 0 - 11 0 - 14 4 4 4 A*).	T FG S PTS 7 24-30 0 97 -	BENGALS	2995 41.0 3017 40.2 NO FC 28 5 3 1 1 0 34 9 42 8 NS NO 21 133 33 22 2 33 22 2 31 11 31 15 31 33 31 3 3 31 3 3 31 3 3 31 3 3 3 31 3 3 3 31 3 3 3 3	34.5 9 33.4 11 YDS 277 16 0 293 299 YDS 406 51 45 42 266 51 45 42 31 22 15 9 0 1161 1145	1 13 15 AVG 9.9 3.2 0.0 	41 58 66 21 10 0 	0 0 TD 0 0 0 0 0 0 0 0 0 0 0 0 0 0 0 0 0
Jim Breech	0 0 25-2 0 0 0 - 2 2 0 - 3 0 - 2 0 0 - 3 0 0 - 2 0 0 - 0 0 0 3- 0 0 0 3- 1 0 - 1 0 0 - 1 0 0 - 7 0 28-3 4 43-4 A*).	7 FG S PTS 7 24-30 0 97 -	BENGALS	2995 41.0 3017 40.2 NO FC	34.5 9 33.4 11 YDS 277 16 0 0 293 299 YDS 406 51 45 42 32 31 22 15 9 0 1161 1145 LG 6 61t 35	11 13 15 AVG 9.9 3.2 0.0 	41 58 66 61 10 0 -21 26 LG 34 24 24 24 20 20 20 20 34 62 86 90 90 90 90 90 90 90 90 90 90 90 90 90	0 0 TD 0 0 0 0 0 0 0 0 0 0 0 0 0 0 0 0 0
Jim Breech	0 0 25-2 0 0 0 - 2 2 0 - 3 0 - 2 0 0 - 3 0 0 - 2 0 0 - 0 0 0 3- 0 0 0 - 1 0 - 1 0 - 1 0 0 - 1 0 0 - 1 0 0 - 4 43-4 A*).	T FG S PTS 7 24-30 0 97 -	BENGALS	2995 41.0 3017 40.2 NO FC 28 5 3 1 1 0 34 9 42 8 NS NO 21 133 33 22 2 33 22 2 31 11 31 15 31 33 31 3 3 31 3 3 31 3 3 31 3 3 3 31 3 3 3 31 3 3 3 3	34.5 9 33.4 11 YDS 277 16 0 0 293 299 YDS 406 242 266 51 45 32 31 22 15 9 0 1161 1145 LG 661t 56 661t	1 13 13 15 AVG 9.9 3.2 0.0 	41 58 66 LG 21 10 0 	0 0 TD 0 0 0 0 0 0 0 0 0 0 0 0 0 0 0 0 0
Jim Breech	0 0 25-2 0 0 0 - 2 0 - 3 0 - 2 0 - 2 0 - 2 0 - 2 0 - 0 0 0 - 0 0 0 - 1 0 - 1 0 - 1 0 - 1 0 - 1 0 - 1 0 - 4 4 4 43-4 A*).	T FG S PTS 7 24-30 0 97 - 0 48 - 0 18 - 0 18 - 0 18 - 0 12 - 0 0 6 - 0 6 - 0 6 - 0 6 - 0 6 - 0 6 - 0 6 - 1 2 0 25-32 1 285 3 23-26 0 370	BENGALS	2995 41.0 3017 40.2 NO FC	34.5 9 33.4 11 YDS 277 16 0 0 293 299 YDS 406 51 45 42 32 31 22 15 9 0 1161 1145 LG 61t 35 6 6 61 - 8	113 135 AVG 9.9 3.2 0.0 	41 58 66 LG 21 100 0 	0 0 0 0 0 0 0 0 0 0 0 0 0 0 0 0 0 0 0
Jim Breech	0 0 25-2 0 0	7 FG S PTS 7 24-30 0 97 -	BENGALS	2995 41.0 3017 40.2 NO FC 28 5 3 1 1 0 34 9 42 8 NS NO 21 1 33 3 33 2 2 2 3 2 2 1 1 1 1 1 1 67 62 INT INT* 19 4.2 0 0.0 0 1 16.7	34.5 9 33.4 11 YDS 277 16 0 0 293 299 YDS 406 242 266 51 45 32 31 32 15 9 0 1161 1145 LG 6 61t 18	1 13 13 15 AVG 9.9 3.2 0.0 	41 58 66 LG 21 10 0 	0 0 0 0 0 0 0 0 0 0 0 0 0 0 0 0 0 0 0

USUAL STARTERS										
OFFI	ENSE	DEFENSE								
WR	Cris Collinsworth,	LDE	Eddie Edwards							
	Tim McGee	NT	Tim Krumrie							
LOT	Anthony Munoz	RDE	Jim Skow							
LG	Bruce Reimers	LOLB	Emanuel King							
С	Dave Rimington	LILB	Carl Zander							
RG	Max Montoya	RILB	Joe Kelly							
ROT	Joe Walter	ROLB	Reggie Williams							
TE	Rodney Holman	LCB	Ray Horton							
WR	Eddie Brown	RCB	Lewis Billups							
QB	Boomer Esiason	SS	David Fulcher							
НВ	James Brooks, Stanford Jennings	FS	Robert Jackson							
FB	Larry Kinnebrew									

FIELD GOALS	1-19	20-29	30-39	40-49	50+
Jim Breech	0-0	6-7	12-12	6-11	0-0
Massimo Manca	0-0	1-1	0-0	0-1	0-0
BENGALS	0-0	7-8	12-12	6-12	0-0
OPPONENTS	0-0	9-9	7-8	6-8	1-1

23G), (39G, 33G), (27G), (21G, 30G), (42N).											
DEFENSE** ST	ΑT	TT	SKS-YDS	INT-YDS	PD	FF F	R-YDS				
				NT-YDS 0-0 0-3-30 3-49 0-0 0-0 0-0 0-0 0-0 0-0 0-0 0-0 0-0 0-	PD 10041411052100021602077000002000000000000000000000	FF F 0 1 1 1 0 0 0 1 1 1 1 0 0 0 0 0 0 0	-R-YDS -0-0 -0-0 -0-0 -0-0 -0-0 -0-0 -0-0 -				
BLOCKED KICKS	;				BP						
Barney Bussey							0 0				
					1	,	- •				

NOTE: The two-point conversion was not instituted in the NFL until 1994.

NOTE: It was not standard practice to separate the three types of defensive statistics — defense, special teams and miscellaneous — until 1988. Thus, the defensive statistics listed above include the combined totals of all three types. All defensive statistics above are press box statistics produced at the games.

	LS WON	AFC (CENT		ISION;	SEE P			
PORTION C									
DATE	W-L W	SCOI				NT	ΑI		ANCE
9-4-88 9-11-88	W	21- 28-			OENIX Philadel	nhia			50,404 56,459
9-18-88	w	17-			Pittsbur				6,647
9-25-88	W	24-			EVELA				54,943
10-2-88	W	45-			A. Rai				12,594
10-9-88	W	36-			. JETS				7,482
10-16-88	L	21-			New En				9,969
10-23-88 10-30-88	W	44- 16-			USTON Clevelai				54,659 79.147
11-6-88	L W		23 <u>2</u> -7		TSBUF				6,403
11-13-88	Ľ	28-			Kansas				34,614
11-20-88	W	38-			Dallas	,			37,865
11-27-88	W	35-			FFALO			5	8,672
12-4-88	W	27-			N DIEG				6,866
12-11-88	L		41		Houston				0,269
12-17-88	W		17 (0	,	SHING		_		52,157
TEAM ST							0	PPON	ENTS
TOTAL FIRS									322
Rushing									126
Passing.									177
Penalty 3rd Dow									19 6-221
3rd Dow									43.4
4th Dow									12-27
4th Dow	n Pct					72.7			44.4
POSSESSIC									30:28
TOTAL NET									5182
Avg. Per									323.9
Total Pla Avg. Per									1059 4.9
NET YARDS									2048
Avg. Per									128.0
Total Ru									493
NET YARDS									3134
Avg. Per									195.9
Sacked-' Gross Ya								4	12-374 3508
AttCom								50	24-283
Completi								52	54.0
Had Inte									22
PUNTS-AV								6	5-39.9
Net Punt									35.6
PENALTIES								ç	95-873
FUMBLES-E TOUCHDOV									28-14 39
Rushing									18
Passing.									19
Returns.						4			2
SCORE E	BY PE	RIO	S	1	1 2	3	4	OT	PTS
BENGALS				99	147	107	92	3	448
OPPONENT	S			67	7 79	95	88	0	329
SCORING	G	TD	TD-R	TD-P	TD-Rt	PAT		FG S	PTS
ckey Woods	3	15	15	0	0	_		— 0	90
Jim Breech			0	0	0	56-59	11-	-16 0	89
James Brool			8	6	0	_		— 0	84
Eddie Brown	١	9	0	9	0	_		- 0	54
Tim McGee			0	6	0	_		- 0	36
			0 2	3 1	0	_		$-\ 0$	18 18
			1	0	1	_		_ 0 _ 0	12
Stanley Wils	6 שו ווו וו		Ó	0	1	_		_ 0	6
Stanley Wils Stanford Jer			0	0	1	_		_ 0	6
Stanley Wils Stanford Jer Leo Barker					Ö	_		— 0	6
Stanley Wils Stanford Jer Leo Barker Lewis Billups Cris Collinsw	 s vorth	1 1	0	1	•				
Stanley Wils Stanford Jer Leo Barker Lewis Billups Cris Collinsw Boomer Esia	orth	1 1	0	0	0	_		— 0	6
Stanley Wils Stanford Jer Leo Barker Lewis Billups Cris Collinsw Boomer Esia David Fulche	vorth	1 1 1	0 1 0	0	0 1	_		$-\ 0 \\ -\ 0$	6 6
Stanley Wils Stanford Jer Leo Barker Lewis Billups Cris Collinsw Boomer Esia David Fulche Ira Hillary	vorth	1 1 1 1	0 1 0 0	0 0 1	0 1 0	_ _ _		- 0 - 0 - 0	6 6 6
Stanley Wils Stanford Jer Leo Barker Lewis Billups Cris Collinsw Boomer Esia David Fulche Ira Hillary Mike Martin	vorth	1 1 1 1	0 1 0 0	0 0 1 1	0 1 0 0	_ _ _		- 0 - 0 - 0 - 0	6 6 6
Rodney Holr Stanley Wils Stanford Jer Leo Barker Lewis Billups Cris Collinsw Boomer Esia David Fulche Ira Hillary Mike Martin . Lee Johnsor	vorth	11111	0 1 0 0	0 0 1	0 1 0	0-0		- 0 - 0 - 0 - 0 1-2 0	6 6 6 3
Stanley Wils Stanford Jer Leo Barker Lewis Billups Cris Collinsw Boomer Esia David Fulche Ira Hillary Mike Martin Lee Johnsor (team)	vorth	1 1 1 1 1	0 1 0 0	0 0 1 1	0 1 0 0	0-0 56-59		- 0 - 0 - 0 - 0	6 6 6
Stanley Wils Stanford Jer Leo Barker Lewis Billups Cris Collinsw Boomer Esia David Fulche Ira Hillary Mike Martin Lee Johnsor	svorthason	1 1 1 1 0 0	0 1 0 0 0	0 0 1 1 0	0 1 0 0 0	_	12	- 0 - 0 - 0 - 0 1-2 0 - 1	6 6 6 3 2

REC	UR,	7.5	74	-0		
RUSHING		ATT	YDS	AVG	LG	TD
Ickey Woods			1066 931	5.3	56 51t	15 8
James Brooks Stanley Wilson			398	5.1 3.6	19	2
Boomer Esiason			248	5.8	24	1
Stanford Jennings Marc Logan			47 10	2.8 5.0	9	1
Turk Schonert		2	10	5.0	7	0
Mike Norseth Eddie Brown			5 -5	5.0 -5.0	5 -5	0
BENGALS		563	2710	4.8	56	27
OPPONENTS		493 REC	2048 YDS	4.2 AVG	48 LG	18 TD
Eddie Brown			1273	24.0	86t	9
Rodney Holman		39	527	13.5	33	3
Tim McGee James Brooks			686 287	19.1 9.9	78t 28t	6 6
Ickey Woods		21	199	9.5	25	0
Cris Collinsworth Stanley Wilson			227 110	17.5 12.2	36 28	1
Jim Riggs		9	82	9.1	16	0
Ira Hillary Stanford Jennings			76 75	15.2 15.0	31 31	1
Mike Martin		2	22	11.0	15t	1
Marc Logan Eric Kattus			20 8	10.0 4.0	17 11	0
BENGALS		225	3592	16.0	86t	28
OPPONENTS			3508	12.4	65t	19
INTERCEPTIONS Eric Thomas		NO 7	YDS 61	AVG 8.7	LG	TD
David Fulcher			38	7.6	16t	1
Lewis Billups			47 13	11.8 4.3	29 11	0
Ray Horton Rickey Dixon			13	13.0	13	0
Solomon Wilcots			6 3	6.0	6	0
Carl Zander BENGALS			181	3.0 8.2	37	1
ODDONENTO						^
OPPONENTS			185	13.2	46	0
PUNTING NO	YDS	AVG	NET 1	ΓΒ IN-20	LG	BLK.
					LG 53	
PUNTING NO Scott Fulhage	YDS 1672 594 64	38.0 42.4 21.3	NET 1 29.4 36.7 14.7	5 13 1 4 1 1	53 52 30	BLK. 2 0 0
PUNTING NO Scott Fulhage	YDS 1672 594	AVG 38.0 42.4	NET 1 29.4 36.7	5 13 1 4	53 52 30 21	BLK. 2 0
PUNTING NO Scott Fulhage 44 Lee Johnson 14 Jim Breech 3 Boomer Esiason 1 BENGALS 64 OPPONENTS 65	YDS 1672 594 64 21 2351 2596	38.0 42.4 21.3 21.0 36.7 39.9	NET 1 29.4 36.7 14.7 21.0 30.2 35.6	5 13 1 4 1 1 0 0 7 18 2 12	53 52 30 21 53 53	BLK. 2 0 0 0 2 0
PUNTING NO Scott Fulhage 44 Lee Johnson 14 Jim Breech 3 Boomer Esiason 11 BENGALS 64 OPPONENTS 65 PUNT RETURNS	YDS 1672 594 64 21 2351 2596	38.0 42.4 21.3 21.0 36.7 39.9	NET 1 29.4 36.7 14.7 21.0 30.2 35.6 YDS	5 13 1 4 1 1 0 0 7 18 2 12 AVG	53 52 30 21 53 53 LG	BLK. 2 0 0 0 2 0 TD
PUNTING NO Scott Fulhage 44 Lee Johnson 14 Jim Breech 3 Boomer Esiason 1 BENGALS 64 OPPONENTS 65	YDS 1672 594 64 21 2351 2596 NO	38.0 42.4 21.3 21.0 36.7 39.9	NET 1 29.4 36.7 14.7 21.0 30.2 35.6	5 13 1 4 1 1 0 0 7 18 2 12	53 52 30 21 53 53	BLK. 2 0 0 0 2 0
PUNTING NO	YDS 1672 594 64 21 2351 2596 NO1710	38.0 42.4 21.3 21.0 36.7 39.9 FC 5 7	29.4 36.7 14.7 21.0 30.2 35.6 YDS 166 48 30	5 13 1 4 1 1 0 0 0 7 18 2 12 AVG 9.8 4.8 6.0	53 52 30 21 53 53 53 LG 20 13	BLK. 2 0 0 0 2 0 TD 0 0 0
PUNTING NO	YDS 1672 594 64 21 2351 2596 NO1710	38.0 42.4 21.3 21.0 36.7 39.9 FC 5 7	NET 1 29.4 36.7 14.7 21.0 30.2 35.6 YDS 166 48	5 13 1 4 1 1 1 0 0 7 18 2 12 AVG 9.8 4.8	53 52 30 21 53 53 LG 20 13	BLK. 2 0 0 0 2 0 TD 0
PUNTING NO	YDS 1672 594 64 21 2351 2596 NO1710	38.0 42.4 21.3 21.0 36.7 39.9 FC 5 7 5 17	29.4 36.7 14.7 21.0 30.2 35.6 YDS 166 48 30 244	5 13 1 4 1 1 0 0 7 18 2 12 AVG 9.8 4.8 6.0 7.6	LG 53 52 30 21 53 53 LG 20 13 10 20	BLK. 2 0 0 0 2 0 TD 0 0 0 0 0 0 0 0 0 0
PUNTING NO Scott Fulhage	YDS 1672 594 64 21 2351 2596 NO	38.0 42.4 21.3 21.0 36.7 39.9 FC 5 7 5 17 7 NO	29.4 36.7 14.7 21.0 30.2 35.6 YDS 1666 48 30 2444 280 YDS 684	TB IN-20 5 13 1 4 1 1 0 0 7 18 2 12 AVG 9.8 4.8 6.0 7.6 8.8 AVG 21.4	LG 53 52 30 21 53 53 LG 20 13 10 20 26 LG 98t	BLK. 2 0 0 0 2 0 TD 0 0 0 TD 1
PUNTING NO	YDS 1672 594 64 21 2351 2596 NO	38.0 42.4 21.3 21.0 36.7 39.9 FC 5 7 5 17 7 NO 32	29.4 36.7 14.7 21.0 30.2 35.6 YDS 166 48 30 244 280 YDS	TB IN-20 5 13 1 4 1 1 1 0 0 7 18 2 12 AVG 9.8 4.8 6.0 7.6 8.8 AVG	LG 53 52 30 21 53 53 LG 20 13 10 20 26	BLK. 2 0 0 0 2 0 TD 0 0 0 TD TD TD
PUNTING NO Scott Fulhage	YDS 1672 594 64 21 2351 2596 NO17	38.0 42.4 21.3 21.0 36.7 39.9 FC 5 7 7 7 NO3274	29.4 36.7 14.7 21.0 30.2 35.6 YDS 166 48 30 244 280 YDS 684 195 83 80	TB IN-20 5 13 1 4 1 1 1 0 0 0 7 18 2 12 AVG 9.8 4.8 6.0 7.6 8.8 AVG 21.4 16.3 11.9 20.0	LG 53 52 30 21 53 53 53 LG 20 13 10 20 26 LG 98t 24 22 24	BLK. 2 0 0 0 2 0 TD 0 0 0 TD 1 0 0 0 0 0 0 0 0 0
PUNTING NO Scott Fulhage	YDS 1672 594 64 21 2351 2596 NO173232	AVG 38.0 42.4 21.3 36.7 39.9 FC 5 7 5 17 7 NO321241	29.4 36.7 14.7 21.0 30.2 35.6 YDS 1666 48 30 244 280 YDS 684 195 83 80 80 18	FB IN-20 5 13 1 4 1 0 0 7 18 2 12 AVG 9.8 6.0 7.6 8.8 AVG 21.4 16.3 11.9 20.0 18.0	LG 53 52 30 21 53 53 53 LG 20 13 10 20 26 LG 98t 24 18	BLK. 2 0 0 0 0 7 TD 0 0 0 TD 1 0 0 0 0 0 0 0
PUNTING NO Scott Fulhage	YDS 1672 594 64 21 2351 2596 NO1710	80.0 38.0 42.4 21.3 21.0 36.7 39.9 FC 5 7 5 17 7 NO32127	29.4 36.7 14.7 21.0 30.2 35.6 YDS 166 48 30 244 280 YDS 684 195 83 80 18 -6 0	TB IN-20 5 13 1 4 1 0 0 0 7 18 2 12 AVG 9.8 6.0 7.6 8.8 AVG 21.4 16.3 11.9 20.0 18.0 -6.0	53 52 30 21 53 53 53 10 20 26 LG 98t 24 22 24 18 8 6	BLK. 2 0 0 0 0 0 0 0 0 0 0 0 0 0 0 0 0 0 0
PUNTING NO Scott Fulhage	YDS 1672 594 64 21 2351 2596 NO175 32 32	80.0 42.4 21.3 21.0 36.7 39.9 FC 5 7 7 800	29.4 36.7 14.7 21.0 30.2 35.6 YDS 166 48 30 244 280 YDS 684 195 83 80 80 18	FB IN-20 5 13 1 4 1 0 0 7 18 2 12 AVG 9.8 6.0 7.6 8.8 AVG 21.4 16.3 11.9 20.0 18.0	LG 53 52 30 21 53 53 53 LG 20 13 10 20 26 LG 98t 24 18	BLK. 2 0 0 0 0 0 0 0 0 0 0 0 0 0 0 0 0 0 0
PUNTING NO Scott Fulhage	YDS 1672 594 64 21 2351 2596 NO175 32 32	38.0 42.4 21.3 36.7 39.9 FC 5 7 7 7 NO32 12 7 4 11 0f 57 61	29.4 36.7 14.7 21.0 30.2 35.6 YDS 1666 488 30 2444 280 YDS 684 195 83 80 18 -6 0 1054 1335	TB IN-20 5 13 1 4 1 0 0 0 7 18 2 12 AVG 9.8 4.8 6.0 7.6 8.8 AVG 21.4 16.3 11.9 20.0 -6.0 -8.5 21.9	53 52 30 21 53 53 53 LG 20 26 LG 98t 24 22 24 18 6-6 98t	BLK. 2 0 0 0 0 0 0 0 0 0 0 0 0 0 0 0 0 0 0
PUNTING NO Scott Fulhage	YDS 1672 594 64 21 2351 2596 NO	38.0 42.4 21.3 21.0 36.7 7 39.9 FC 5 7 7 7 NO	NET 1 29.4 36.7 14.7 21.0 30.2 35.6 YDS 166 48 30 244 280 YDS 684 195 83 80 0 1054 60 0 1054 55-5	TB IN-20 5 13 1 4 1 0 0 0 7 18 2 12 AVG 9.8 6.0 7.6 8.8 AVG 21.4 16.3 11.9 20.0 18.0 -6.0 -18.5 21.9 30-39 3-4	LG 53 52 30 21 53 55 55 55 55 56 LG 20 26 LG 98t 24 18 6-6 98t 84 40-49 2-5	BLK. 2 0 0 0 0 2 0 TD 0 0 0 0 TD 0 0 0 0 0 0 0 50+
PUNTING NO Scott Fulhage 44 Lee Johnson 14 Jim Breech 3 Boomer Esiason 1 BENGALS 64 OPPONENTS 65 PUNT RETURNS Ira Hillary Eddie Brown Mike Martin BENGALS 0PONENTS KICKOFF RETURN Stanford Jennings Ira Hillary Barney Bussey Marc Logan Rickey Dixon James Brooks Jim Riggs BENGALS 0PPONENTS FIELD GOALS	YDS 1672 594 64 21 2351 2596 NO	38.0 42.4 21.3 21.0 36.7 39.9 FC 5 77 7 NO3212	NET 1 29.4 36.7 14.7 21.0 30.2 35.6 YDS 166 48 30 2444 21.9 58.3 80 0.1054 1335 -6 0.29 3.5 0.20 3.5 0	FB IN-20 5 13 1 4 1 0 0 7 18 2 12 AVG 9.8 4.8 6.0 7.6 8.8 AVG 21.4 16.3 11.9 20.0 -6.0 -8.5 21.9	LG 53 52 30 21 53 55 55 55 56 56 66 66 66 66 66 66 66 66	BLK. 2 0 0 0 0 2 0 0 TD 0 0 0 0 0 0 0 1 1 0 0 0 0 50+
PUNTING NO Scott Fulhage	YDS 1672 594 64 21 2351 2596 NO	38.0 42.4 21.3 21.0 36.7 39.9 FC 5 7 5 7 7 80 32 12 4 1 4 9 2 1 0 1	NET 1 29.4 36.7 14.7 21.0 30.2 15.6 YDS 166 48 30 244 280 YDS 684 1955 684 1955 60 0 1054 55-5 0-0 0 45 45 55-5 4-5	TB IN-20 5 13 1 4 1 0 0 0 7 18 2 12 AVG 9.8 4.8 6.0 7.6 8.8 AVG 21.4 16.3 11.9 20.0 18.0 -6.0 - 18.5 21.9 30-39 3-4 0-0 3-4 7-7	LG 53 52 30 21 153 53 53 LG 20 26 LG 98t 24 222 24 18 8 44 0-49 2-5 0-0 2-5 5-10	BLK. 2 0 0 0 0 0 0 0 0 0 0 0 0 0 0 0 0 0 0
PUNTING NO Scott Fulhage	YDS 1672 594 64 21 2351 2596 NO	38.0 42.4 21.3 21.0 36.7 39.9 FC 5 7 7 7 NO3212	NET 1 29.4 36.7 14.7 221.0 30.2 35.6 YDS 166 48 30 2444 195 684 195 83 80 118 6 0 1053 1535 0-29 5 5 0-0 5 5 34G), (2	TB IN-20 5 13 1 4 1 0 0 0 7 18 2 12 AVG 9.8 6.0 7.6 8.8 AVG 21.4 16.3 11.9 20.0 18.0 -6.0 -18.5 21.9 33-4 0-0 3-4 7-7 8G), (30N	LG 53 52 300 21 53 53 53 53 LG 200 26	BLK. 2 0 0 0 0 0 0 0 0 0 0 0 0 0 0 0 0 0 0
PUNTING NO Scott Fulhage	YDS 1672 594 64 21 2351 2596 NO	38.0 42.4 21.3 21.0 36.7 39.9 FC 5 7 7 5 177 7 7 NO32121 11 11 1 1 22G), (41G),	NET 1 29.4 36.7 14.7 29.4 36.7 14.7 21.0 30.2 35.6 YDS 166 48 30 2444 280 YDS 83 83 88 -6 6 0 1054 1335 5-5 0-09 5-5 4-5 4-5 34G), (2 (51N), (4	FB IN-20 5 13 1 4 1 0 0 7 18 2 12 AVG 9.8 6.0 7.6 8.8 AVG 21.4 16.3 11.9 20.0 18.0 -6.0 18.5 21.9 3-4 7-7 8GG), (30N 6N), (45G	LG 53 52 300 21 53 53 53 LG 200 26 64 66 98t 24 22 24 18 84 40-49 2-5 5-10 (2-5) 5-10 (2-5) (2-7), (BLK. 2 0 0 0 0 0 0 0 0 0 0 0 0 0 0 0 0 0 0
PUNTING NO Scott Fulhage	YDS 1672 594 64 21 2351 2596 NO	38.0 42.4 21.3 36.7 39.9 FC 5 7 7 5 17 7 7 80	NET 1 29.4 36.7 14.7 221.0 30.2 35.6 YDS 166 48 30 244 280 YDS 684 195 684 195 5-5 0-0 1054 4-5 5-5 0-0 5-5-5 4-5 (51N), (4	TB IN-20 5 13 1 4 1 0 0 0 7 18 2 12 AVG 9.8 6.0 7.6 8.8 AVG 21.4 16.3 11.9 20.0 18.0 -6.0 -18.5 21.9 33-4 0-0 0-0 3-4 0-0 0-0 0-0 0-0 0-0 0-0 0-0 0-0 0-0 0	LG 53 52 30 21 53 53 53 53 53 53 53 53 64 65 65 65 65 65 65 65 65 65 65 65 65 65	BLK. 2 0 0 0 0 0 0 0 0 0 0 0 0 0 0 0 0 0 0
PUNTING NO Scott Fulhage	YDS 1672 594 64 21 2351 2596 NO	38.0 42.4 21.3 36.7 39.9 FC 5 7 7 5 17 7 7 80	NET 1 29.4 36.7 14.7 221.0 30.2 35.6 YDS 166 48 30 244 280 YDS 684 195 684 195 5-5 0-0 1054 4-5 5-5 0-0 5-5-5 4-5 (51N), (4	TB IN-20 5 13 1 4 1 0 0 0 7 18 2 12 AVG 9.8 6.0 7.6 8.8 AVG 21.4 16.3 11.9 20.0 18.0 -6.0 -18.5 21.9 33-4 0-0 0-0 3-4 0-0 0-0 0-0 0-0 0-0 0-0 0-0 0-0 0-0 0	LG 53 52 30 21 53 53 53 53 53 53 53 53 64 65 65 65 65 65 65 65 65 65 65 65 65 65	BLK. 2 0 0 0 0 0 0 0 0 0 0 0 0 0 0 0 0 0 0

	USUAL STARTERS									
OFFE	NSE	DEFE	NSE							
WR	Tim McGee	LDE	Skip McClendon							
LOT	Anthony Munoz	NT	Tim Krumrie							
LG	Bruce Reimers	RDE	Jim Skow							
С	Bruce Kozerski	LOLB	Leon White							
RG	Max Montoya	LILB	Carl Zander							
ROT	Joe Walter	RILB	Joe Kelly							
TE	Rodney Holman	ROLB	Reggie Williams							
WR	Eddie Brown	LCB	Lewis Billups							
QB	Boomer Esiason	RCB	Eric Thomas							
HB	James Brooks	SS	David Fulcher							
FB	Ickey Woods	FS	Solomon Wilcots							

DEFENSE**	ST	ΑT	TT	Sk	(S-Y	DS	INT-YDS	PD	FF	FR	-YDS
Tim Krumrie David Fulcher Solomon Wilcots Carl Zander Eric Thomas Reggie Williams Joe Kelly Leon White Lewis Billups Jim Skow Jason Buck Leo Barker Skip McClendon David Grant Rickey Dixon Barney Bussey Ray Horton Eddie Edwards Daryl Smith Emmanuel King Curtis Maxey Ed Brady	72 46 49 34 40 36 47 21 21 21 21 21 5	56 36 32 34 18 31 21 24 10 13 10 12 11 13 0 4 4 5 1	151 108 84 80 67 65 61 60 57 44 31 30 29 25 25 9 6		2.5-1 2.5-3 3.5-8 6-4 3.2-5 4.1 0.5-	0-0 0-0 0-0 0-19 0-0 -24 0-0 6.5 8.5 -33 -27 -36 -11 3.5 0-0 0-0 0-0	0-0 5-38 1-6 1-3 7-61 0-0 0-0 0-0 4-47 0-0 0-0 0-0 0-0 1-13 0-0 3-13 0-0 0-0 0-0 0-0 0-0	1 11 7 1 32 4 1 4 16 2 0 0 0 0 0 0 0	4 1 0 0 1 0 0 3 0 2 0 0 1 0 0 0 0 0 0 0 0 0 0 0 0 0 0 0		3-0 0-0 2-0 1-0 0-0 0-0 0-0 2-26 0-0 0-0 1-34 0-0 1-0 0-0 0-0 0-0 0-0 0-0 0-0
(team)		**	ST A	ΔT	TT	-10 FF	FR-YDS	BP	BI	-G	ВХР
Barney Bussey Rickey Dixon Ed Brady Leo Barker Marc Logan Jim Riggs Leon White Emmanuel King Solomon Wilcots Carl Zander Ira Hillary Ray Horton Eric Kattus Eric Thomas David Fulcher Daryl Smith Cris Collinsworth Ellis Dillahunt Lee Johnson Joe Kelly Carl Parker Kevin Walker Stanley Wilson Ickey Woods Rich Romer			111 9 8 6 6 6 4 4 3 3 3 2 2 2 2 1 1 1 1 1 1 1 1 1 1 1 1 1	1 1 2 1 1 0 0 0 0 0 0 0 0 0 0 0 0 0 0 0	13 12 11 9 7 6 4 3 3 3 2 2 2 2 2 2 1 1 1 1 1 1 1 1 1 1 1	0 0 0 1 0 0 0 0 0 0 0 0 0 0 0 0 0 0 0 0	0-0 1-(-3) 0-0 0-0 0-0 0-0 0-0 0-0 0-0 0-0 0-0 0-	0 0 0 0 0 0 0 0 0 0 0 0 0 0 0 0 0 0 0			0 0 0 0 0 0 0 0 0 0 0 0 0 0 0 0 0 0 0

MISCELLANEOUS DEFENSE**

Eddie Brown Boomer Esiason .

James Brooks.. Rodney Holman. Ray Horton Anthony Munoz Bruce Reimers... Jim Riggs Joe Walter

ST AT TT FF FR-YDS

0-0 0-0 0-0 0-0 0-0 0-0 0-0 0-0

PASSING ATT	CMP	YDS	CMP%	YDS/ATT	TD	TD%	INT	INT%	LG	SKD-YDS	RAT
Boomer Esiason388	223	3572	57.5	9.21	28	7.2	14	3.6	86t	30-245	97.4
Turk Schonert4	2	20	50.0	5.00	0	0.0	0	0.0	17	0-0	64.6
BENGALS392	225	3592	57.4	9.16	28	7.1	14	3.6	86t	30-245	97.0
OPPONENTS524	283	3508	54.0	6.69	19	3.6	22	4.2	65t	42-374	69.6

^{*} NOTE: The two-point conversion was not instituted in the NFL until 1994.

^{**} NOTE: All defensive statistics above are press box statistics produced at the games.

		HEAD (COA	CH: S/	AM W	YCHE			
DATE	W-L	SCOR	E	OPP	ONE	NT	ATTE	NDA	NCE
9-10-89	L	14-1			hicago				1,730
9-17-89	W	41-1			SBUF				3,885
9-25-89	W	21-1			VELA				5,996
10-1-89 10-8-89	W	21-1 26-1			ansas ttsbur				1,165 2,785
10-0-03	Ľ	13-2		MIAI		gii			3,184
10-22-89	Ĺ	12-2			ANAP	OLIS			7,642
10-29-89	W	56-2			PA B				7,225
11-5-89	L	7-2			A. Rai				1,080
11-13-89 11-19-89	L W	24-2 42-			oustor ROIT	1			0,694 5,720
11-19-09	Ľ	7-2			uffalo				0,074
12-3-89	w	21-			evela	nd			5,236
12-10-89	L	17-2	4	SEA	TTLE				1,744
12-17-89	W	61-			OTZ				7,510
12-25-89	L 	21-2	9		innes		000		3,829
TEAM S TOTAL FIR						IGALS	OPP	ONE	NTS
		VINO							280 114
		 							151
									15
		-Att						82	2-209
									39.2
		-Att							6-19 31.6
POSSESSI								2	29:09
TOTAL NE									5297
								;	331.1
									997
AVg. Pe NET YARD		INIC							5.3 2162
									135.1
									482
NET YARD									3135
									195.9
		ost							3-248 3383
		 3							2-256
Comple	tion Pct.					56.1		102	53.1
									21
PUNTS-AV								75	-39.1
Net Pur	iting Avo	J				29.9		404	34.7
PENALTIES FUMBLES-									1045 26-16
TOUCHDO								•	32
									9
									22
									1
SCORE				1	2	3		T	PTS
BENGALS.					147	98	98	0	404
OPPONEN'					97	56	82	0	285
SCORIN				ID-P T		PAT	FG 12-14		PTS
Jim Breech James Broo			0 7	0 2	0	37-38	12-14	0	73 54
Rodney Hol			Ó	9	0	_	_	0	54
Tim McGee			Ō	8	Ō	_	_	0	48
Eddie Brow			0	6	0	_	_	0	36
Craig Taylo			3	2	0	-	_	0	30
Jim Gallery			0	0	0	13-13	2-6	0	19
Eric Ball Stanford Je			3 2	0 1	0	_	_	0	18 18
Mike Martin			0	2	0	_	_	0	12
Ickey Wood			2	0	Ö	_	_	Ö	12
Barney Bus	sey	1	0	0	1	_	_	0	6
Ira Hillary		1	0	1	0	_	_	0	6
Kendal Smi			0	1	0	_	_	0	6
Eric Thoma Leon White			0	0	1	_	_	0	6 6
Lee Johnso			0	0	0	0-1	0-0	0	0
BENGALS.			17	32	3	50-52	14-20		404
OPPONEN'			9	22	1	31-32	20-27	1	285
Two-poi	nt co	nversi	ons:	(NA*).					
-				,					

James Brooks			CUL		0-0	-0		
Eric Ball	RUSHING			ATT	YDS	AVG	LG	TD
Stanford Jennings								
Boomer Esiason								
Craig Taylor. 30 111 3.7 16 3								
International Content Inte								
Erik Wilhelm. .6 30 5.0 14 0 John Holifield 11 20 1.8 11 0 Lea Johnson 1 -7 -7.0 -7 0 BENGALS 529 2483 4.7 655 127 OPPONENTS 482 2162 4.5 921 9 RECEIVING REC YOS AVG LG TD Tim McGee 65 1211 18.6 741 8 Eddie Brown 52 814 15.7 46 6 Rochey Holman 50 738 14.7 73 9 James Brooke 33 306 8.3 25 2 ral Hillary 17 162 9.5 17 1 Kendal Smith 10 140 14.0 41.0 14.0 14.0 14.0 14.0 14.0 14.0 14.0 14.0 14.0 14.0 14.0 14.0 14.0								
In Hollifield						18.0		
In Hillary								
Lee Johnson								
BENGALS								
RECEIVING								
Tim McGee								
Tim McGee	RECEIVING			REC	YDS	AVG	LG	TD
Eddie Brown								
Rodney Holman								
ITA Hillary								
Mike Martin								
Eric Kattus								
Rendal Smith								
Stanford Jennings								
Fric Ball								
Craig Taylor								
John Garrett								
John Holifield								
Carl Parker								
BENGALS								
NTERCEPTIONS								
David Fulcher								
David Fulcher	INTERCEPTI	ONS		NO	YDS	AVG	I G	TD
Eric Thomas		-						
Rickey Dixon								
Joe Kelly								
Leon White	Lewis Billups			2	0	0.0	0	0
Richard Carey.								
Barney Busséy								
BENGALS								
OPPONENTS								
Lee Johnson								
Lee Johnson	PUNTING	NO	YDS	AVG	NET	TB IN-20) LG	BLK.
Jim Breech	Lee Johnson	61						
BENGALS								
PUNT RETURNS NO FC YDS AVG LG TD								
Mike Martin	OPPONENTS	75	2935	39.1	34.7	6 16	5 57	1
Rendal Smith	PUNT RETU	RNS	NO	FC	YDS	AVG	LG	TD
Ira Hillary 6 4 19 3.2 10 0 Richard Carey 3 2 29 9.7 13 0 BENGALS 36 12 209 5.8 17 0 OPPONENTS 33 5 323 9.8 45 0 KICKOFF RETURNS NO YDS AVG LG TD Stanford Jennings 26 525 20.2 33 0 Ira Hillary 14 223 15.9 29 0 Richard Carey 6 104 17.3 23 0 Kendal Smith 5 65 51.30 19 0 Craig Taylor 1 5 5.0 5 0 John Holifield 1 0 0.0 0 0 Robert Jackson .0f 0 - - 0 BENGALS .54 941 17.4 33 0 OPPONENTS .55 1203 21.9 66 0 F	Mike Martin		15	4	107	7.1	17	0
Richard Carey					54	4.5	15	0
BENGALS	Ira Hillary		6					
OPPONENTS .33 5 323 9.8 45 0 KICKOFF RETURNS NO YDS AVG LG TD Stanford Jennings .26 525 20.2 33 0 Ira Hillary .14 223 15.9 29 0 Richard Carey .6 104 17.3 23 0 Kendal Smith .5 65 13.0 19 0 Eric Ball .1 19 19.0 19 0 Craig Taylor .1 5 5.0 5 0 <td< td=""><td></td><td></td><td></td><td></td><td></td><td></td><td></td><td></td></td<>								
Stanford Jennings								
Stanford Jennings								_
Ira Hillary		_	_	-				
Richard Carey. 6 104 17.3 23 0 Kendal Smith 5 65 13.0 19 0 Eric Ball 1 1 19 19.0 19 0 Craig Taylor. 1 5 5.0 5 0 John Hollfield. 1 0 0.0 0 0 Robert Jackson. 0f 0 — 0 0 BENGALS. 54 941 17.4 33 0 OPPONENTS. 55 1203 21.9 66 0 FIELD GOALS 1.19 20-29 30-39 40-49 50+ Jim Breech. 0-0 9-9 3-4 0-1 0-0 Jim Gallery. 0-0 1-1 0-1 1-4 0-0 Jim Gallery. 0-0 1-1 0-1 1-4 0-0 BENGALS. 0-0 10-10 3-5 1-5 0-0 OPPONENTS. 0-0 9-9 7-8 4-8 0-2 Jim Breech: (—), (—), (—), (24G, 27G), (20G, 22G), (30G, 29G, 23G, 21G), (—), (34N), (38G), (49N), (—), (—), (24G), (27G, 30G), (—). Jim Gallery: (45N), (26G, 47G), (48N, 44N), (31N), (—), (—), (—), (—), (—), (—), (—), (—				26	525	20.2		
Kendal Smith 5 65 13.0 19 0 Eric Ball 1 19 19.0 19 0 Craig Taylor 1 5 5.0 5 0 John Holifield 1 0 0.0 0 0 Robert Jackson .0f 0 — — 0 BENGALS .54 941 17.4 33 0 OPPONENTS .55 1203 21.9 66 0 FIELD GOALS 1-19 20-29 30-39 40-49 50+ Jim Breech .0-0 9-9 3-4 0-1 0-0 Jim Breech .0-0 1-1 0-1 1-1 40-0 OPPONENTS .0-0 10-10 3-5 1-5 0-0 OPPONENTS .0-0 9-9 7-8 4-8 0-2 Jim Breech: (—), (—), (—), (—), (—), (—), (—), (—),				1.4	202		വ	
Eric Ball 1 19 19.0 19 0 Craig Taylor 1 5 5.0 5 0 John Holifield 1 0 0.0 0 0 Robert Jackson .0f 0 — — 0 BENGALS .54 941 17.4 33 0 OPPONENTS .55 1203 21.9 66 0 FIELD GOALS 1.19 20-29 30-39 40-49 50+ Jim Breech — 0-0 9-9 3-4 0-1 0-0 Jim Gallery .0-0 1-1 0-1 1-4 0-0 DENGALS .0-0 10-10 3-5 1-5 0-0 OPPONENTS .0-0 9-9 7-8 4-8 0-2 Jim Breech: (—), (—), (—), (—), (—), (—), (—), (—),				14		15.9		
$\begin{array}{llllllllllllllllllllllllllllllllllll$	Richard Carey			6	104	15.9 17.3	23	0
$ \begin{array}{c ccccccccccccccccccccccccccccccccccc$	Richard Carey Kendal Smith Eric Ball			6 5 1	104 65	15.9 17.3 13.0	23 19	0
BENGALS	Richard Carey Kendal Smith Eric Ball Craig Taylor			6 5 1	104 65 19 5	15.9 17.3 13.0 19.0	23 19 19 5	0 0 0 0
OPPONENTS 55 1203 21.9 66 0 FIELD GOALS 1-19 20-29 30-39 40-49 50+ Jim Breech 00 9-9 3-4 0-1 0-0 Jim Gallery 00 10-10 3-5 1-5 0-0 DPDONENTS 00 9-9 7-8 4-8 0-2 Jim Breech: (-), (-), (-), (-), (-), (-), (24G, 27G), (20G, 22G), (30G, 29G, 23G, 21G), (-), (34N), (38G), (49N), (-), (-), (-), (24G), (27G, 30G), (-). Jim Gallery: (45N), (26G, 47G), (48N, 44N), (31N), (-), (-), (-), (-), (-), (-), (-), (-	Richard Carey Kendal Smith Eric Ball Craig Taylor John Holifield			6 1 1	104 65 19 5	15.9 17.3 13.0 19.0 5.0	23 19 19 5	0 0 0 0
$ \begin{array}{c ccccccccccccccccccccccccccccccccccc$	Richard Carey Kendal Smith Eric Ball Craig Taylor John Holifield Robert Jackson			6 1 1 1	104 65 19 5 0	15.9 17.3 13.0 19.0 5.0 0.0	23 19 19 5 0	0 0 0 0 0
$ \begin{array}{cccccccccccccccccccccccccccccccccccc$	Richard Carey Kendal Smith Eric Ball Craig Taylor John Holifield Robert Jackson BENGALS			6 1 1 1 0f 54	104 65 19 5 0 0 941	15.9 17.3 13.0 19.0 5.0 0.0 —	23 19 19 5 0 — 33	0 0 0 0 0 0
$ \begin{array}{llllllllllllllllllllllllllllllllllll$	Richard Carey Kendal Smith Eric Ball Craig Taylor John Holifield Robert Jackson BENGALS OPPONENTS			6 1 1 1 0f 54	104 65 19 5 0 0 941 1203	15.9 17.3 13.0 19.0 5.0 0.0 — 17.4 21.9	23 19 19 5 0 — 33 66	0 0 0 0 0 0
BENGALS	Richard Carey Kendal Smith Eric Ball Craig Taylor John Holifield Robert Jackson BENGALS OPPONENTS	S	1-19	6 1 1 0f 54 55	104 65 19 5 0 941 1203	15.9 17.3 13.0 19.0 5.0 0.0 — 17.4 21.9	23 19 19 5 0 — 33 66	0 0 0 0 0 0 0 0
OPPONENTS0-0 9-9 7-8 4-8 0-2 Jim Breech: (-), (-), (-), (-), (24G, 27G), (20G, 22G), (30G, 29G, 23G, 21G), (-), (34N), (38G), (49N), (-), (-), (24G), (27G, 30G), (-). Jim Gallery: (45N), (26G, 47G), (48N, 44N), (31N), (-), (-), (-), (-), (-), (-), (-), (-	Richard Carey Kendal Smith	S	1-19	6 1 1 0f 54 55	104 65 19 5 0 941 1203 0-29 9-9	15.9 17.3 13.0 19.0 5.0 0.0 — 17.4 21.9 30-39	23 19 19 5 0 — 33 66 40-49	0 0 0 0 0 0 0 0 0 0
Jim Breech: (-), (-), (-), (-), (24G, 27G), (20G, 22G), (30G, 29G, 23G, 21G), (-), (34N), (38G), (49N), (-), (-), (24G), (27G, 30G), (-). Jim Gallery: (45N), (26G, 47G), (48N, 44N), (31N), (-), (-), (-), (-), (-), (-), (-), (-	Richard Carey, Kendal Smith Eric Ball Craig Taylor John Hollfield Robert Jackson BENGALS OPPONENTS FIELD GOAL Jim Breech Jim Gallery.	S	1-1 !	6 1 1 0f 54 55	104 65 19 5 0 941 1203 0-29 9-9 1-1	15.9 17.3 13.0 19.0 5.0 0.0 — 17.4 21.9 30-39 3-4 0-1	23 19 19 5 0 33 66 40-49 0-1 1-4	0 0 0 0 0 0 0 0 0 0 50+
29G, 23G, 21G), (—), (34N), (38G), (49N), (—), (—), (24G), (27G, 30G), (—). Jim Gallery: (45N), (26G, 47G), (48N, 44N), (31N), (—), (—), (—), (—), (—), (—), (—), (—	Richard Carey. Kendal Smith Eric Ball Craig Taylor. John Holifield Robert Jackson. BENGALS OPPONENTS FIELD GOAL Jim Breech. Jim Gallery. BENGALS	S	1-1 9	6 1 1 0f 55 9 2 (104 65 19 5 0 941 1203 0-29 9-9 1-1 0-10	15.9 17.3 13.0 19.0 5.0 0.0 — 17.4 21.9 30-39 3-4 0-1 3-5	23 19 19 5 0 33 66 40-49 0-1 1-4 1-5	0 0 0 0 0 0 0 0 0 0 50+
(—). Jim Gallery: (45N), (26G, 47G), (48N, 44N), (31N), (—), (—), (—), (—), (—), (—), (—), (—	Richard Carey Kendal Smith Eric Ball	S	1-19 0-1 0-1	6 1 1 0f 54 55 9 20 0 0	104 65 19 5 0 941 1203 0-29 9-9 1-1 0-10 9-9	15.9 17.3 13.0 19.0 5.0 0.0 — 17.4 21.9 30-39 3-4 0-1 3-5 7-8	23 19 19 5 0 — 33 66 40-49 0-1 1-4 1-5 4-8	0 0 0 0 0 0 0 0 0 0 50+ 0-0 0-0 0-0
(-), (-), (-), (-), (-), (-), (-), (-),	Richard Carey Kendal Smith Eric Ball Craig Taylor John Holifield Robert Jackson BENGALS OPPONENTS FIELD GOAL Jim Breech Jim Gallery BENGALS OPPONENTS JENGALS Jim Breech Jim Breech: Jim Breech: Jim Breech:	S (—), (-	1-1! 0-! 0-! 0-! 0-!	6 1 0f 54 55 2 (0)	104 65 19 5 0 941 1203 0-29 9-9 1-1 0-10 9-9 (24G, 27	15.9 17.3 13.0 19.0 5.0 0.0 — 17.4 21.9 30-39 3-4 0-1 3-5 7-8	23 19 19 5 0 33 66 40-49 0-1 1-4 1-5 4-8 22G),	0 0 0 0 0 0 0 0 0 50+ 0-0 0-0 0-0 0-2 (30G,
Opponents: (29G), (38G), (—), (23G), (46N, 24G, 40G, 34G), (29G, 33G), (27G), (—), (46N), (32G, 42G, 37G, 28G), (—), (24G), (51N, 48N), (41N, 48G), (32N), (31G, 37G, 22G, 42G, 24G, 52N).	Richard Carey, Kendal Smith Eric Ball Craig Taylor John Hollfield Robert Jackson BENGALS OPPONENTS FIELD GOAL Jim Breech Jim Gallery BENGALS OPPONENTS JIM Breech 29G, 23G, 21G), (S (—), (-	1-1! 0-! 0-! 0-! 0-!	6 1 0f 54 55 2 (0)	104 65 19 5 0 941 1203 0-29 9-9 1-1 0-10 9-9 (24G, 27	15.9 17.3 13.0 19.0 5.0 0.0 — 17.4 21.9 30-39 3-4 0-1 3-5 7-8	23 19 19 5 0 33 66 40-49 0-1 1-4 1-5 4-8 22G),	0 0 0 0 0 0 0 0 0 50+ 0-0 0-0 0-0 0-2 (30G,
33G), (27G), (—), (46N), (32G, 42G, 37G, 28G), (—), (24G), (51N, 48N), (41N, 48G), (32N), (31G, 37G, 22G, 42G, 24G, 52N).	Richard Carey	(—), (- —), (34l	1-19 0-4 0-1 0-1 0-1 -), (—), N), (38G	6 1 1 0f 54 55 9 2 0 0 (—), (10) 0 (—), (49N	104 65 19 5 0 941 1203 0-29 9-9 1-1 0-10 9-9 (24G, 27 1), (—), (15.9 17.3 13.0 19.0 5.0 0.0 — 17.4 21.9 30-39 3-4 0-1 3-5 7-8 7G), (20G	23 19 19 5 0 33 66 40-49 0-1 1-4 1-5 4-8 , 22G),	0 0 0 0 0 0 0 0 50+ 0-0 0-0 0-2 (30G, 30G),
(41N, 48G), (32N), (31G, 37G, 22G, 42G, 24G, 52N).	Richard Carey	(—), (- —), (34l (45N), (-), (—), (-)	1-19 0-1 0-1 0-1 , (-), (N), (38G (26G, 47—), (-),	6	104 65 19 5 0 941 1203 0-29 9-9 1-1 0-10 9-9 (24G, 27 1), (—), (15.9 17.3 13.0 19.0 5.0 0.0 	23 19 19 5 0 	0 0 0 0 0 0 0 0 0 50+ 0-0 0-0 0-2 (30G, 30G),
	Richard Carey. Kendal Smith Eric Ball Craig Taylor. John Hollfield Robert Jackson. BENGALS OPPONENTS Jim Breech. Jim Gallery. 29G, 23G, 21G), (—). Jim Gallery: Opponents: Opponents:	(—), (— —), (34I (45N), (—), (—), (—)	1-19 	6	104 655 19 5 0 941 1203 0-29 9-9 1-1 0-10 9-9 (24G, 27 I), (—), (BN, 44N —).	15.9 17.3 13.0 19.0 19.0 5.0 0.0 17.4 21.9 30-39 3-4 0-1 3-5 7-8 7G), (20G —), (24G)	23 19 19 5 0 -33 66 40-49 0-1 1-4 1-5 4-8 , 22G), l, (27G, -), (-)	0 0 0 0 0 0 0 0 0 50+ 0-0 0-0 0-2 (30G, 30G), 0, (—),
DE/ATT TO TOW INT INTO/ IC SED VOS DAT	Richard Carey Kendal Smith Eric Ball Craig Taylor John Holifield Robert Jackson BENGALS OPPONENTS Jim Breech Jim Breech 29G, 23G, 21G), ((—). Jim Gallery: (—), (—), (—), (—), (—), (—), (—) Opponents: (33G), (27G), (—)	(—), (- —), (34l (45N), (), (—), (- 29G), (3 (46N), (1-19 0-1 0-1 0-1 -), (-), N), (38G (26G, 47 -), (-), 38G), (-	6	104 65 19 5 0 0 941 1203 0-29 9-9 1-1 0-10 9-9 (24G, 27 I), (—), (BN, 44N —).	15.9 17.3 13.0 19.0 5.0 0.0 17.4 21.9 30-39 3-4 0-1 3-5 7-8 2G), (20G —), (24G) (—), (24G, 40G) (—), (24G, 40G)	23 19 19 5 0 -33 66 40-49 0-1 1-4 1-5 4-8 , 22G), l, (27G, -), (-)	0 0 0 0 0 0 0 0 0 50+ 0-0 0-0 0-2 (30G, 30G), 0, (—),

	USUAL STARTERS									
OFFE	ENSE	NSE								
WR	Tim McGee	LDE	Jim Skow							
LOT	Anthony Munoz	NT	Tim Krumrie							
LG	Bruce Řeimers	RDE	Jason Buck							
С	Bruce Kozerski	LOLB	Leon White							
RG	Max Montoya	LILB	Carl Zander							
ROT	Brian Blados,	RILB	Joe Kelly							
l	Joe Walter	ROLB	Reggie Williams							
TE	Rodney Holman	LCB	Lewis Billups							
WR	Eddie Brown	RCB	Eric Thomas							
QB	Boomer Esiason	SS	David Fulcher							
HB	James Brooks	FS	Rickey Dixon							
FB	Eric Ball,		,							
1	Stanford Jennings									
1										

DEFENSE**	ST	ΑT	TT	SKS-YD	S	INT-YD	S PD	FF	FR	-YDS
David Fulcher	70	37	107	0-	-0	8-8	7 14	1		4-0
Rickey Dixon	84	19	103	0-	-0	3-4	7 16	1		0-0
Tim Krumrie	45	29	74	3-1	1	0-		1		1-9
Joe Kelly		26	70		-6	1-2		1		3-23
Carl Zander		24	67	1.5-1		0-		1		1-25
Eric Thomas		9	58	2-2		4-1		1		1-0
Jason Buck		14	56	6-4	-	0-		1		1-0
Lewis Billups Reggie Williams		4 15	49 48	3.5-2	-0	2- 0-	•	0		0-0 0-0
Leon White		15	40	3.5-2 2-1		1-2		2		2-22
Skip McClendon		9	33	1.5-10		0-		2		1-0
Jim Skow		8	29	4.5-3		0-		1		0-0
Mike Hammerstein .		11	29	1.5-1		0-	0 0	0		1-0
Leo Barker	21	6	27	0-	-0	0-	2 (0		0-0
Barney Bussey		5	25	2.5-13		1-		0		0-0
David Grant		10	21	0.5-2		0-		0		0-0
Robert Jackson		1	19	0.		0-		1		0-0
Solomon Wilcots		2	15	1-1		0-		0		0-0
Kevin Walker		4	11 9	0.	-0 -0	0- 1-		0		1-0 0-0
Richard Carey Natu Tuatagaloa		1	7	2.5-15	-	0-		0		0-0
Ed Brady		Ó	1	2.5-15		0-		0		0-0
SPECIAL TEA	MS	**	ST /	AT TT I	FF	FR-YD	S BP	В	-G	BXP
Kevin Walker			11	0 11	0	0-	0 0		0	0
Leo Barker				1 11	0	0-			0	0
Ed Brady				1 10	0	0-			0	0
Barney Bussey				1 10	0	0-			0	0
Solomon Wilcots										
Dahad Jaslasa				2 10	0	0-			0	0
Robert Jackson			. 6	0 6	0	0-	0 0	1	0	Ō
Chris Barber			6 5	0 6 1 6	0	0- 0-	0 0		0	0
Chris Barber Leon White			6 5 5	0 6 1 6 1 6	0 0	0- 0- 0-	0 0 0 0		0 0 0	0 0
Chris Barber			6 5 5	0 6 1 6	0	0- 0-	0 0 0 0 0 0		0	0
Chris Barber Leon White Rickey Dixon			6 5 5	0 6 1 6 1 6 0 5	0 0 0	0- 0- 0- 0-	0 0 0 0 0 0		0 0 0	0 0 0 0
Chris Barber			6 5 5 1	0 6 1 6 1 6 0 5 2 3 0 2 0 2	0 0 0 0 0 0	0- 0- 0- 0- 0- 0-			0 0 0 0 0 0 0	0 0 0 0 0
Chris Barber			6 5 5 1	0 6 1 6 1 6 0 5 2 3 0 2 0 2 0 2	0000000	0- 0- 0- 0- 0- 0- 0-	0 0 0 0 0 0 0 0 0 0 0 0		0 0 0 0 0 0 0 0	0 0 0 0 0 0 0
Chris Barber			6 5 5 1 2	0 6 1 6 1 6 0 5 2 3 0 2 0 2 0 2 0 2	000000000000000000000000000000000000000	0- 0- 0- 0- 0- 0- 0- 0-	0 0 0 0 0 0 0 0 0 0 0 0 0 0		0 0 0 0 0 0 0 0	0 0 0 0 0 0 0 0 0
Chris Barber			6 5 5 1 2 2	0 6 1 6 1 6 0 5 2 3 0 2 0 2 0 2 0 2 0 1	000000000000000000000000000000000000000	0- 0- 0- 0- 0- 0- 0- 0-	0 0 0 0 0 0 0 0 0 0 0 0 0 0 0 0		0 0 0 0 0 0 0 0 0	0 0 0 0 0 0 0
Chris Barber			6	0 6 1 6 1 6 0 5 2 3 0 2 0 2 0 2 0 2 0 1	000000000000000000000000000000000000000	0- 0- 0- 0- 0- 0- 0- 0- 0-	0 0 0 0 0 0 0 0 0 0 0 0 0 0 0 0 0 0 0 0		0 0 0 0 0 0 0 0 0 0	0 0 0 0 0 0 0
Chris Barber			6 5 5 1 2 2 2	0 6 1 6 1 6 0 5 2 3 0 2 0 2 0 2 0 2 0 1 0 1	000000000000000000000000000000000000000	0- 0- 0- 0- 0- 0- 0- 0- 0-	0 0 0 0 0 0 0 0 0 0 0 0 0 0 0 0 0 0 0 0		0 0 0 0 0 0 0 0 0 0	0 0 0 0 0 0 0 0
Chris Barber			655122111	0 6 1 6 1 6 0 5 2 3 0 2 0 2 0 2 0 2 0 1	000000000000000000000000000000000000000	0- 0- 0- 0- 0- 0- 0- 0- 0-	0 0		0 0 0 0 0 0 0 0 0 0	0 0 0 0 0 0 0
Chris Barber			655122111	0 6 1 6 1 6 0 5 2 3 0 2 0 2 0 2 0 2 0 1 0 1	000000000000000000000000000000000000000	0- 0- 0- 0- 0- 0- 0- 0- 0- 0-	0 0		0 0 0 0 0 0 0 0 0 0	0 0 0 0 0 0 0 0 0
Chris Barber Leon White Rickey Dixon Richard Carey Lee Johnson Craig Taylor Eric Thomas Natu Tuatagaloa Ira Hillary Stanford Jennings Eric Kattus Rich Romer Carl Zander			655122211	0 6 1 6 1 6 0 5 2 3 0 2 0 2 0 2 0 2 0 1 0 1 0 1	000000000000000000000000000000000000000	0- 0- 0- 0- 0- 0- 0- 0- 0- 0- 0-	0 0 0 0 0 0 0 0 0 0 0 0 0 0 0 0 0 0 0		0 0 0 0 0 0 0 0 0 0 0 0	000000000000000000000000000000000000000
Chris Barber Leon White Rickey Dixon Richard Carey Lee Johnson Craig Taylor Eric Thomas Natu Tuatagaloa Ira Hillary Stanford Jennings Eric Kattus Rich Romer Carl Zander John Garrett	OU	SI	6 5 5 1 2 2 2 1 1 	0 6 1 6 1 6 0 5 2 3 0 2 0 2 0 2 0 2 0 1 0 1 0 1 0 1 1 1	000000000000000000000000000000000000000	0- 0- 0- 0- 0- 0- 0- 0- 0- 0- 0- 0- 0- 0	00 C C C C C C C C C C C C C C C C C C	FF 0	0 0 0 0 0 0 0 0 0 0 0 0	000000000000000000000000000000000000000
Chris Barber Leon White Rickey Dixon Richard Carey Lee Johnson. Craig Taylor. Eric Thomas Natu Tuatagaloa. Ira Hillary Stanford Jennings Eric Kattus Rich Romer Carl Zander John Garrett MISCELLANE Eddie Brown Rodney Holman.	OU	SE	6 5 5 5 1 2 2 2 1 1	0 6 1 6 1 6 0 5 2 3 0 2 0 2 0 2 0 2 0 1 0 1 0 1 1 1	0 0 0 0 0 0 0 0 0 0 0 0 0 0 0 0 0 0 0 0	0-0-0-0-0-0-0-0-0-0-0-0-0-0-0-0-0-0-0-	00 0 0 0 0 0 0 0 0 0 0 0 0 0 0 0 0 0 0	FF 0 0	0 0 0 0 0 0 0 0 0 0 0 0	0 0 0 0 0 0 0 0 0 0 0 0 0 0 0 0 0 0
Chris Barber Leon White Rickey Dixon Richard Carey Lee Johnson Craig Taylor Eric Thomas Natu Tuatagaloa Ira Hillary Stanford Jennings Eric Kattus Rich Romer Carl Zander John Garrett MISCELLANE Eddie Brown Max Montoya Max Montoya	OU	SE	6 5 5 5 1 2 2 2 1 1	0 6 1 6 1 6 0 5 2 3 0 2 0 2 0 2 0 2 0 1 0 1 0 1 1 1	0 0 0 0 0 0 0 0 0 0 0 0 0 0 0 0 0 0 0 0	0- 0- 0- 0- 0- 0- 0- 0- 0- 0- 0- 0- 0- 0	00 0 0 0 0 0 0 0 0 0 0 0 0 0 0 0 0 0 0	FF 0 0 0	0 0 0 0 0 0 0 0 0 0 0 0	0 0 0 0 0 0 0 0 0 0 0 0 0 0 0 0 0 0 0
Chris Barber Leon White Rickey Dixon Richard Carey Lee Johnson Craig Taylor Eric Thomas Natu Tuatagaloa Ira Hillary Stanford Jennings Eric Kattus Rich Romer Carl Zander John Garrett MISCELLANE Eddie Brown Rodney Holman Max Montoya Erik Wilhelm	OU	SI	6 5 5 1 2 2 1 1 1	0 6 1 6 1 6 0 5 2 3 0 2 0 2 0 2 0 2 0 1 0 1 0 1 1 1 1 1	0 0 0 0 0 0 0 0 0 0 0 0 0 0 0 0 0 0 0 0	0- 0- 0- 0- 0- 0- 0- 0- 0- 0- 0- 0- 0- 0	00	FF 0 0 0 0	0 0 0 0 0 0 0 0 0 0 0 0	0 0 0 0 0 0 0 0 0 0 0 0 0 0 0 0 0 0 0
Chris Barber Leon White Rickey Dixon Richard Carey Lee Johnson. Craig Taylor. Eric Thomas Natu Tuatagaloa. Ira Hillary Stanford Jennings Eric Kattus Rich Romer Carl Zander John Garrett MISCELLANE Eddie Brown Rodney Holman. Max Montoya Erik Wilhelm Brian Blados.	OU	SE	6 5 5 1 2 2 2 1 1 	0 6 1 6 1 6 0 5 2 3 0 2 0 2 0 2 0 2 0 1 0 1 0 1 1 1 ENSE'	0 0 0 0 0 0 0 0 0 0 0 0 0 0 0 0 0 0 0 0	0- 0- 0- 0- 0- 0- 0- 0- 0- 0- 0- 0- 0- 0	00	FF 0 0 0 0 0 0	0 0 0 0 0 0 0 0 0 0 0 0	0 0 0 0 0 0 0 0 0 0 0 0 0 0 0 0 0 0 0
Chris Barber Leon White Rickey Dixon Richard Carey Lee Johnson Craig Taylor Eric Thomas Natu Tuatagaloa Ira Hillary Stanford Jennings Eric Kattus Rich Romer Carl Zander John Garrett MISCELLANE Eddie Brown Max Montoya Erik Wilhelm Brish Blados James Brooks.	OU	SI	6 5 5 5 1 2 2 2 1 1	0 6 1 6 1 6 0 5 2 3 0 2 0 2 0 2 0 2 0 1 0 1 0 1 0 1 1 1 1 ENSE'	0 0 0 0 0 0 0 0 0 0 0 0 0 0 0 0 0 0 0 0	0-0-0-0-0-0-0-0-0-0-0-0-0-0-0-0-0-0-0-	00 C C C C C C C C C C C C C C C C C C	FF 0 0 0 0 0 0 0 0	0 0 0 0 0 0 0 0 0 0 0 0	0 0 0 0 0 0 0 0 0 0 0 0 0 0 0 0 0 0 0
Chris Barber Leon White Rickey Dixon Richard Carey Lee Johnson Craig Taylor Eric Thomas Natu Tuatagaloa Ira Hillary Stanford Jennings Eric Kattus Rich Romer Carl Zander John Garrett MISCELLANE Eddie Brown Rodney Holman Max Montoya Erik Wilhelm Brian Blados James Brooks Ira Hillary	OU	SI	6 5 5 5 1 2 2 2 1 1	0 6 1 6 1 6 0 5 2 3 0 2 0 2 0 2 0 2 0 1 0 1 0 1 1 1 1 1 ENSE'	0 0 0 0 0 0 0 0 0 0 0 0 0 0 0 0 0 0 0 0	0- 0- 0- 0- 0- 0- 0- 0- 0- 0- 0- 0- 0- 1- 1- 1- 1- 1- 1- 1- 1- 1- 1- 1- 1- 1-	00 C C C C C C C C C C C C C C C C C C	FF 0 0 0 0 0 0	0 0 0 0 0 0 0 0 0 0 0 0	0 0 0 0 0 0 0 0 0 0 0 0 0 0 0 0 0 0 0
Chris Barber Leon White Rickey Dixon Richard Carey Lee Johnson Craig Taylor Eric Thomas Natu Tuatagaloa Ira Hillary Stanford Jennings Eric Kattus Rich Romer Carl Zander John Garrett MISCELLANE Eddie Brown Max Montoya Erik Wilhelm Brish Blados James Brooks.	OU	SE	6 5 5 5 1 2 2 2 2	0 6 1 6 1 6 0 5 2 3 0 2 0 2 0 2 0 2 0 1 0 1 0 1 1 1 1 1	0 0 0 0 0 0 0 0 0 0 0 0 0 0 0 0 0 0 0 0	0-0-0-0-0-0-0-0-0-0-10-10-10-10-10-10-10	00	FF 0 0 0 0 0 0 0 0 0 0 0 0 0 0 0 0 0 0	0 0 0 0 0 0 0 0 0 0 0	0 0 0 0 0 0 0 0 0 0 0 0 0 0 0 0 0 0 0

ATT

455

...2

PASSING

Erik Wilhelm.... Turk Schonert

Boomer Esiason .

CMP

258 30 0 YDS

3525 425 0 CMP%

56.7 53.6 0.0 YDS/ATT

7.75 28 7.59 4 0.00 0

TD TD%

32 22 6.2 7.1 0.0

6.2 4.6 INT

INT%

2.4 74t 3.6 46t 0.0 —

LG

SKD-YDS

36-288 3-17 2-27

41-332 33-248 RAT

92.1 87.3 39.6

91.2 72.6

NOTE: The two-point conversion was not instituted in the NFL until 1994.
 NOTE: All defensive statistics above are press box statistics produced at the games.

DATE	W-L	SCORE	OPPONENT	ATTENDANCE
			TRAL DIVISION; SEE F SECTION FOR POST	
	н	EAD CC	DACH: SAM WYCHE	

PORTION (SECTION			EASON		ATS)
DATE	W-L	SCO	RE	OPI	PONE	NT	ATTE	ND/	NCE
9-9-90	W		-20		. JETS				6,467
9-16-90	W		-16		an Die				8,098
9-23-90 10-1-90	W		1-7 -31		// ENG	SLAND			6,470 0,135
10-1-90	W		-31 -31 (01		.A. Ra	ms			2,619
10-14-90	Ľ		-48		loustor				3,501
10-22-90	W		-13		levela				8,567
10-28-90	L		-38		tlanta			5	3,214
11-4-90	L	7-	-21			EANS.		6	0,067
11-11-90 11-18-90	W	2	7-3		BYE — TSBUF			6	0 064
11-10-90	VV L		7-3 -34		IANAF				0,064 0,051
12-2-90	w		-12		ittsbur				8,200
12-9-90	L		-20 (OT			ŭcisco)		0,084
12-16-90	L		-24		.A. Ra				4,132
12-23-90	W		-20		USTO				0,044
12-30-90	W		-14		VELA			_	0,041
TEAM S'							OPP	UNI	308
									116
									180
Penalty.						19			12
	n: Made							9	3-213
	n Pct								43.7
	n: Made- n Pct								2-12 16.7
POSSESSIO									30:39
TOTAL NET									5605
	r Game								350.3
	ays								1010
	r Play								5.5
NET YARDS	r Game								2085 130.3
	shes								442
NET YARDS	S PASSII	٧G				2943			3520
	r Game								220.0
	Yards Lo							2	5-205
	ards							E 4	3725 3-300
	npletions tion Pct.							54	55.2
Had Inte	rcented					23			15
Had Inte	G				E	5-42.1		63	3-41.8
Net Pun	ting Avg.					34.0			36.5
PENALTIES FUMBLES-E	S-YARDS					83-627			1-824
									32-16 41
TOUCHDO\ Rushing	Grivi								15
									24
									2
SCORE I	BY PE	RIOI	os	1	2	3	4 C	T	PTS
BENGALS							90	3	360
OPPONENT							63	3	352
SCORIN				TD-P 1		PAT	FG		PTS
Jim Breech. James Broo			0 5	0 4	0	41-44	17-21	0	92 54
Eddie Brown			0	9	0	_	_	0	54
Ickey Woods			6	Ö	Ö	_	_	Ö	36
Rodney Holi	man	5	Ō	5	Ö	_	_	0	30
Craig Taylor	•	3	2	1	0	_	_	0	18
Eric Ball		2	1	1	0	_	_	0	12
Harold Gree			1	1 2	0	_	_	0	12 12
Eric Kattus . James Fran			0	0	1	_	_	1	8
Mike Barber			0	1	Ó	_	_	Ö	6
Barney Buss			Ö	Ö	1	_	_	0	6
Stanford Jer	nnings	1	1	0	0	_	_	0	6
Tim McGee			0	1	0	_	_	0	6
Mitchell Pric David Fulch			0	0	1	_	_	0	6 2
Lee Johnson			0	0	0	_	0-1	0	0
BENGALS			16	25	3	41-44	17-22		360
OPPONENT			15	24	2	40-41	22-29		352
			-						

PASSING	ATT	CMP	YDS	CMP%	
Boomer Esiason	402	224	3031	55.7	
Erik Wilhelm	19	12	117	63.2	
Todd Philcox	2	0	0	0.0	
I vnn James	1	0	0	0.0	

Two-point conversions: (NA^*) .

FASSING	A11	CIVIL	100	CIVIT /0	10
Boomer Esiason	402	224	3031	55.7	
Erik Wilhelm	19	12	117	63.2	
Todd Philcox			0	0.0	
Lynn James	1	0	0	0.0	
Lee Johnson	1	1	4	100.0	
BENGALS	425	237	3152	55.8	
OPPONENTS	543	300	3725	55.2	

Todd Philcox	2	0	0	0.0	0.00
Lynn James	1	0	0	0.0	0.00
Lee Johnson	1	1	4	100.0	4.00
BENGALS	425	237	3152	55.8	7.42
OPPONENTS	543	300	3725	55.2	6.86
* NOTE TI / //				NEL (11.400	,
 NOTE: The two-point co. 	nversion was .	not institl	itea in the	NFL UNTII 199	4.

L3103011	TUL	227	0001	00.1	1.07	47	0.0	~~	0.0	00	
lhelm	19	12	117	63.2	6.16	0	0.0	0	0.0	19	
hilcox	2	0	0	0.0	0.00	0	0.0	1	50.0	_	
ames	1	0	0	0.0	0.00	0	0.0	0	0.0	_	
nnson	1	1	4	100.0	4.00	1	100.0	0	0.0	4t	
ALS	425	237	3152	55.8	7.42	25	5.9	23	5.4	53	
NENTS	543	300	3725	55.2	6.86	24	4.4	15	2.8	75	
TE: The two-point con	version was	not institu	ıted in the	NFL until 199	4.						

RECORD: 9-7-0										
RUSHING	ATT	YDS	AVG	LG	TD	\prod				
James Brooks	195	1004	5.1	56t	5	Ш.				
Harold Green	83	353	4.3	39	1	0				
Ickey Woods	64	268	4.2	32	6	W				
Craig Taylor		216	4.2	24	2	LC				
Boomer Esiason	49	157	3.2	21	0	LC				
Eric Ball	22	72	3.3	15	1	C				
Stanford Jennings	12	46	3.8	13	1	R				
Lynn James	1	11	11.0	11	0	R				
Erik Wilhelm	6	6	1.0	4	0	TE				
Mike Barber	1	-13	-13.0	-13	0	l W				
BENGALS		2120	4.4	56t	16	Q				
OPPONENTS	442	2085	4.7	88	15	HE				
RECEIVING	REC	YDS	AVG	LG	TD	''				
Eddie Brown	44	706	16.0	50t	9	▮┕				
Tim McGee	43	737	17 1	52	1					

RECEIVING	REC	YDS	AVG	LG	T
Eddie Brown	44	706	16.0	50t	
Tim McGee	43	737	17.1	52	
Rodney Holman	40	596	14.9	53	
James Brooks	26	269	10.3	35	
Ickey Woods	20	162	8.1	22	
Mike Barber	14	196	14.0	28	
Harold Green	12	90	7.5	22	
Eric Kattus	11	145	13.2	31	
Jim Riggs	8	79	9.9	21	
Kendal Smith	7	45	6.4	11	
Stanford Jennings	4	23	5.8	13	
Lynn James	3	36	12.0	16	
Craig Taylor	3	22	7.3	20	
Eric Ball	2	46	23.0	48t	
BENGALS	237	3152	13.3	53	2
ODDONENTO	200	2725	40.4	75	•

25 24

0 0

0

OPPONENTS	300	3725	12.4	75	24
INTERCEPTIONS	NO	YDS	AVG	LG	TD
Barney Bussey	4 1 1 1 1	37 20 39 21 17 12 0	9.3 5.0 13.0 21.0 17.0 12.0 0.0 9.7	18 18 29 21 17t 12 0	0 0 0 0 1 0 0
OPPONENTS	23	233	10.1	30t	1

PUNTING NO	YDS	S AVG	NET	TB	IN-20	LG	BLK.
Lee Johnson 6	4 270	5 42.3	34.3	8	12	70	0
Jim Breech	1 34	4 34.0	14.0	1	0	34	0
BENGALS 6	5 273	9 42.1	34.0	9	12	70	0
OPPONENTS 6	3 263	4 41.8	36.5	4	19	65	0
PUNT RETURNS	N	O FC	YD	S	AVG	LG	TD

Mitchell Price	29	14	251	8.7	66t	1
Kendal Smith	1	0	4	4.0	4	0
BENGALS	30	14	255	8.5	66t	1
OPPONENTS	36	11	352	9.8	79t	1
KICKOFF RETURN	NS	NO	YDS	AVG	LG	TD
			YDS 584	AVG 20.1	LG 33	TD 0
Stanford Jennings Eric Ball		29		7•		

Witchell Price10	191	19.1	33	
Lynn James1	43	43.0	43	
Kendal Smith2	35	17.5	20	
Craig Taylor1	16	16.0	16	
Mike Barber1	14	14.0	14	
Eric Kattus1	10	10.0	10	
Jim Riggs1	7	7.0	7	
BENGALS62	1266	20.4	43	
OPPONENTS43	945	22.0	64	

FIELD GOALS	1-19	20-29	30-39	40-49	50+
Jim Breech	0-0	6-6	5-6	6-9	0-0
Lee Johnson	0-0	0-0	0-0	0-0	0-1
BENGALS	0-0	6-6	5-6	6-9	0-1
OPPONENTS	1-1	11-11	7-7	2-7	1-3

23G), (2	21G, 41	N, 30G),	(27G, E	52N), (48Ń	l), `(31G	(51G), (40G) 6), (51N, 22G G, 42N), (48N	, 26G),
S/ATT	TD	TD%	INT	INT%	LG	SKD-YDS	RAT
7.54	24	6.0	22	5.5	53	31-198	77.0
6.16	0	0.0	0	0.0	19	1-2	80.4
0.00	0	0.0	1	50.0	_	2-9	0.0
0.00	0	0.0	0	0.0	_	0-0	39.6
4.00	1	100.0	0	0.0	4t	0-0	122.9
7.42	25	5.9	23	5.4	53	34-209	76.5
6.86	24	4.4	15	2.8	75	25-205	79.9

	<u>USUAL</u>	START	ERS
OFFE	ENSE	DEFE	NSE
WR	Tim McGee	LDE	Skip McClendon
LOT	Anthony Munoz	NT	Tim Krumrie
LG	Bruce Reimers	RDE	David Grant,
С	Bruce Kozerski		Jason Buck
RG	Ken Moyer	LOLB	Leon White
ROT	Joe Walter	LILB	Carl Zander
TE	Rodney Holman	RILB	Kevin Walker
WR	Eddie Brown	ROLB	James Francis
QB	Boomer Esiason	LCB	Lewis Billups
HB	James Brooks	RCB	Carl Carter
FB	Harold Green,	SS	David Fulcher
	Ickey Woods	FS	Solomon Wilcots

ı												
ı	DEFENSE** S	Т	ΑT	TT	SI	(S-Y	DS	INT-YDS	PD	FF	FR	-YDS
ı	James Francis6	32	14	76		8	-65	1-17	6	2		0-0
ı	Kevin Walker6	31	14	75			1-6	0-0	0	0		0-0
ı	David Fulcher5	3	22	75		1	-12	4-20	10	3		0-0
ı	Tim Krumrie4	15	23	68		2	-17	0-0	1	1		1-0
ı	Barney Bussey4	18	9	57		2	-17	4-37	10	0		1-70
ı	Lewis Billups4	ļ3		51			0-0	3-39	13	2		2-4
ı	Rod Jones	39	8	47			0-0	0-0	12	0		1-1
ı	Carl Carter3		9	47			0-0	0-0	11	0		2-0
ı	Carl Zander3	37	10	47			0-0	1-12	1	1		2-40
ı	David Grant		8	44			-14	0-0	4	0		1-0
ı	Solomon Wilcots3		8	41			0-0	0-0	2	2		1-3
ı	Rickey Dixon2			34			0-0	0-0	6	3		0-0
ı	Leon White2		6	34			1-4	1-21	4	0		0-0
ı	Skip McClendon2			28			-17	0-0	2	0		0-0
ı	Natu Tuatagaloa1		7	24		4.5-3		0-0	1	2		2-0
ı	Mike Hammerstein 1		6	19			-15	0-0	0	0		0-0
ı	Mitchell Price1			15			0-0	1-0	5	0		0-0
ı	Leo Barker1		2	12			0-0	0-0	1	0		1-0
ı	Eric Thomas1		0	11			0-0	0-0	2	0		0-0
ı	Jason Buck			11		0.5-		0-0	1	0		0-0
ı	Bernard Clark			10			0-0	0-0	0	1		0-0
ı	Craig Ogletree	.0	1	1			0-0	0-0	0	0		0-0
ı	SPECIAL TEAM	IS	** 5	ST .	ΑT	TT	FF	FR-YDS	BP	BI	-G	BXP
ı	Leo Barker			. 6	2	8	1	0-0	0		0	0
ı	Mitchell Price			. 6	1	7	0	1-0	0		0	C

SPECIAL ILANIS	91	Λ.			114-1100	Dr	ы	DVL
Leo Barker	6	2	8	1	0-0	0	0	0
Mitchell Price		1	7	0	1-0	0	0	C
Kevin Walker	4	2	6	0	0-0	0	0	C
James Francis	5	0	5	0	0-0	0	0	C
Rod Jones		0	5	0	0-0	0	0	C
Eric Ball		1	5	0	0-0	0	0	C
Lynn James		0	4	0	0-0	0	0	C
Natu Tuatagaloa		0	4	0	0-0	0	0	C
Ed Brady			4	0	1-0	0	0	C
Barney Bussey	2		4	0	0-0	0	0	C
Craig Ogletree			3	0	0-0	0	0	C
Carl Carter			2	0	0-0	0	0	C
Rickey Dixon			2	0	0-0	0	0	C
Leon White			2	0	0-0	0	0	C
Solomon Wilcots		0	2	0	0-0	0	0	C
Carl Zander	2	0	2	0	0-0	0	0	C
Stanford Jennings		1	2	0	0-0	0	0	C
Mike Barber	1	0	1	0	0-0	0	0	C
Lee Johnson		0	1	0	0-0	0	0	0
Kendal Smith		0	1	0	0-0	0	0	C
Bernard Clark		1	1	0	0-0	0	0	C
Craig Taylor	0	1	1	0	0-0	0	0	C

MISCELLANEOUS DEFENSE**	ST	ΑT	TT	FF	FR-YDS
Eddie Brown	4	0	4	0	0-0
Harold Green	4	0	4	0	0-0
James Brooks	2	0	2	0	0-0
Eric Kattus	2	0	2	0	0-0
Tim McGee	2	0	2	0	0-0
Ken Moyer	2	0	2	0	0-0
Jim Riggs	2	0	2	0	0-0
Ickey Woods	2	0	2	0	0-0
Eric Ball	1	0	1	0	0-0
Mike Barber	1	0	1	0	0-0
Boomer Esiason	1	0	1	0	0-0
Lynn James	1	0	1	0	0-0
Paul Jetton	1	0	1	0	0-0
Anthony Munoz	1	0	1	0	0-0
Kendal Smith	1	0	1	0	0-0
Joe Walter	1	0	1	0	0-0

^{**} NOTE: All defensive statistics above are press box statistics produced at the games.

RECORD: 3-13-0

	Н	EAD	COA	ACH: S	AM W	YCHE			
DATE	W-L	SCO	RE	OPI	PONE	NT.	Αī	TEND	ANCE
9-1-91	L	14-	45	at D	enver			7	2,855
9-8-91	Ļ		30		JSTO				6,463
9-15-91 9-22-91	L	13- 27-			levelar SHING				8,269 2,038
9-29-91	L	21-	34		SYE —	ION		Ü	12,030
10-6-91	L	7-	13		TTLE			6	0,010
10-13-91	L	23-			allas			6	3,275
10-21-91	Ļ	16-			uffalo				0,131
10-27-91 11-3-91	L W	3- 23-	35		loustor VELA				8,634 5,077
11-10-91	Ľ		33 (O1		TSBUF				5,503
11-17-91	Ĺ	10-			hiladel				3,189
11-24-91	L	14-			RAID				2,044
12-1-91 12-9-91	W	27- 13-			. GIAN Iiami	TS			5,063
12-3-31	L	10-			ittsbur	nh			0,616 5,420
12-22-91	w		9-7		V ENG				6,394
TEAM ST	FATIS	TICS	5		BEN	GALS	C	PPON	ENTS
TOTAL FIRS									308
									100
									191 17
	n: Made-							8	6-194
3rd Dow	n Pct					36.8		•	44.3
	n: Made-								4-8
	n Pct								50.0
POSSESSIC TOTAL NET									30:46 5652
Ava. Per	Game					.310.6			353.3
	ıys								980
	Play								5.8
NET YARDS									1662
	Game shes								103.9 454
NET YARDS									3990
Avg. Per	Game					.197.4			249.4
	Yards Lo							2	1-129
	ards pletions							E0	4119 5-303
Complet	ion Pct				5	56.8		50	60.0
Had Inte	rcepted.					22			17
PUNTS-AVO	3				6	5-43.5		5	7-42.0
Net Punt PENALTIES	ting Avg.				1	34.3		0	36.4 4-808
FUMBLES-E									23-14
TOUCHDOV									53
Rushing						11			20
									26
									7
SCORE I				1	2 71	3 64	4 71	OT	PTS 263
OPPONENT					163		22	6	435
SCORING	G	TD	TD-R	TD-P T	D-Rt	PAT		FG S	PTS
Jim Breech			0	0	0	27-27	23	-29 0	96
James D. 1			2	2 4	0	_		_ 0 _ 0	24 24
James Brook		4		-		_		_ 0	
Tim McGee		4 4	4	0	0	_		— 0	24
	 3	4	4	0	0	_		— 0	24 12
Tim McGee Ickey Woods Eddie Brown Harold Gree	 3 1 n	4 2 2	4 0 2	2	0	_		_ 0 _ 0	24 12 12
Tim McGee Ickey Woods Eddie Brown Harold Gree Rodney Holr	 3 1 n man	4 2 2	4 0 2 0	2 0 2	0	_ _ _		- 0 - 0 - 0	24 12 12 12
Tim McGee Ickey Woods Eddie Brown Harold Gree Rodney Holr	 3 1 n man	4 2 2	4 0 2 0 2	2 0 2 0	0 0 0			- 0 - 0 - 0 - 0	24 12 12 12 12
Tim McGee lckey Woods Eddie Browr Harold Gree Rodney Holr Craig Taylor Eric Ball	s 1n n man	4 2 2 2 2	4 0 2 0	2 0 2	0			- 0 - 0 - 0	24 12 12 12 12 12 6
Tim McGee Ickey Woods Eddie Brown Harold Gree Rodney Holr	nman	4 2 2 2 1	4 0 2 0 2 1	2 0 2 0 0	0 0 0 0 0 0			- 0 - 0 - 0 - 0 - 0 - 0	24 12 12 12 12
Tim McGee Ickey Woods Eddie Brown Harold Gree Rodney Holf Craig Taylor Eric Ball Mike Barber Mike Dingle David Fulche	s n man	4 2 2 1 1	4 0 2 0 2 1 0 0 0	2 0 2 0 0 1 1 0	0 0 0 0 0 0			- 0 - 0 - 0 - 0 - 0 - 0	24 12 12 12 12 6 6 6
Tim McGee Ickey Woods Eddie Browr Harold Gree Rodney Holr Craig Taylor Eric Ball Mike Barber Mike Dingle David Fulche Lynn James	s n man	4 2 2 1 1 1	4 0 2 0 2 1 0 0 0	2 0 2 0 0 1 1 0	0 0 0 0 0 0 0			- 0 - 0 - 0 - 0 - 0 - 0 - 0	24 12 12 12 12 6 6 6 6
Tim McGee Ickey Woods Eddie Brown Harold Gree Rodney Holr Craig Taylor Eric Ball Mike Barber Mike Dingle David Fulche Lynn James Mitchell Pric	S	4 2 2 1 1 1	4 0 2 0 2 1 0 0 0 0	2 0 2 0 0 1 1 0 1 0	0 0 0 0 0 0 0 0			- 0 - 0 - 0 - 0 - 0 - 0 - 0 - 0 - 0	24 12 12 12 12 6 6 6 6 6
Tim McGee Ickey Woods Eddie Brown Harold Gree Rodney Holr Craig Taylor Eric Ball Mike Barber Mike Dingle David Fulche Lynn James Mitchell Pric Reggie Rem	6eert	4 2 2 1 1 1 1	4 0 2 0 2 1 0 0 0	2 0 2 0 0 1 1 0	0 0 0 0 0 0 0			- 0 - 0 - 0 - 0 - 0 - 0 - 0	24 12 12 12 12 6 6 6 6 6
Tim McGee Ickey Woods Eddie Browr Harold Gree Rodney Holr Craig Taylor Eric Ball Mike Barber Mike Dingle David Fulche Lynn James Mitchell Pric Reggie Rem Lee Johnsor Alex Gordon	ebbert	4 2 2 1 1 1 1 1 1	4 0 2 0 2 1 0 0 0 0 0 0 0 0	2 0 2 0 0 1 1 0 1 0 1 0	0 0 0 0 0 0 0 1 0 1			- 0 - 0 - 0 - 0 - 0 - 0 - 0 - 0 - 0 - 0	24 12 12 12 12 6 6 6 6 6 6 6 3 2
Tim McGee Ickey Woods Eddie Brown Harold Gree Rodney Holf Craig Taylor Eric Ball Mike Barber Mike Dingle David Fulche Lynn James Mitchell Pric Reggie Rem Lee Johnsor Alex Gordon BENGALS	ebert	4 2 2 1 1 1 1 1 1 1	4 0 2 0 2 1 0 0 0 0 0 0 0 0 0	2 0 2 0 0 1 1 0 1 0 0 1 1 0 1 0	0 0 0 0 0 0 0 0 1 0 1 0 0	 27-27		- 0 - 0 - 0 - 0 - 0 - 0 - 0 - 0 - 0 - 0	24 12 12 12 12 6 6 6 6 6 6 6 2 2
Tim McGee Ickey Woods Eddie Browr Harold Gree Rodney Holr Craig Taylor Eric Ball Mike Barber Mike Dingle David Fulche Lynn James Mitchell Pric Reggie Rem Lee Johnsor Alex Gordon	ebbert	422111111111	4 0 2 0 2 1 0 0 0 0 0 0 0 0 0 0 0 1 1 1 2 0 0 0 0	2 0 2 0 0 1 1 0 1 0 0 14 26	0 0 0 0 0 0 0 1 0 1	_		- 0 - 0 - 0 - 0 - 0 - 0 - 0 - 0 - 0 - 0	24 12 12 12 12 6 6 6 6 6 6 6 3 2

Harold Green	RUSHING			ATT	YDS	AVG	LG	TD
Craig Taylor. 33 153 46 34t 2 Lokey Woods 36 36 97 2.7 12 44 Mike Dingle. 21 91 4.3 21 0 Boomer Esiason. 24 66 2.8 16 0 Donald Hollas. 12 66 5.5 27 0 Eric Ball. 10 21 2.1 10 1 Eric Ball. 10 21 2.1 10 1 1 Eric Ball. 10 21 2.1 10 1 1 Eric Ball. 10 21 2.1 10 1 1 Eric Ball. 10 21 2.1 10 1 1 Eric Ball. 10 21 2.1 10 1 1 Eric Wilhelm. 1 9 9.0 9 0 9 0 Eddie Brown. 1 8 8.0 8 0 Loe Johnson. 1 -2 -2.0 -2 0 EMSALS. 449 1811 4.0 751 11 0 0 PPONENTS 454 1662 3.7 43 20 ERIC Brown. 59 827 14.0 53 2 TIM MCGee 51 802 15.7 521 4 James Brooks. 40 348 8.7 40 2 Received Brown. 59 827 14.0 53 2 TIM MCGee 51 802 15.7 521 4 James Brooks. 40 348 8.7 40 2 Received Brown. 31 445 144. 39 22 Mike Barber. 23 255 11.1 421 1 Craig Taylor. 211 122 5.8 16 0 Alband Green. 16 136 8.5 18 0 Eric Kattus. 12 136 11.3 24 0 Harold Green. 16 136 8.5 18 0 Eric Kattus. 12 136 11.3 24 0 Reggie Rembert. 9 117 13.0 231 1.1 Jynn James. 17 103 14.7 22 1 Ickey Woods. 6 36 6.0 16 0 Mike Dingle. 5 23 4.6 12 1 Jynn James. 17 103 14.7 22 1 Ickey Woods. 6 36 6.0 16 0 Mike Dingle. 3 2 3 4.6 12 1 Jynn James. 17 10 3 11.8 5 3 1 0 OPPONENTS 30 3 119 13.6 741 26 Eric Ball. 3 17 5.7 9 0 BENGALS. 290 3413 11.8 5 3 14 0 OPPONENTS 30 3 119 13.6 741 26 Eric Ball. 3 17 5.7 9 0 BENGALS. 290 3413 11.8 5 3 14 0 OPPONENTS 30 3 119 13.6 741 26 Eric Ball. 3 17 5.7 9 0 BENGALS. 290 3413 11.8 5 3 14 0 OPPONENTS 30 3 119 13.6 741 26 ERIC Ball. 3 17 5.7 9 0 BENGALS. 290 3413 11.8 5 3 14 0 OPPONENTS 30 3 119 13.6 741 26 ERIC Ball. 3 17 5.7 9 0 BENGALS. 290 3413 11.8 5 3 14 0 OPPONENTS 30 3 119 13.6 741 26 ERIC Ball. 3 17 5.7 9 0 BENGALS. 290 3413 11.8 5 3 14 0 OPPONENTS 30 3 119 13.6 741 26 ERIC Ball. 3 17 5.7 9 0 BENGALS. 290 3413 11.8 5 0 18 ERIC Ball. 3 17 5.7 9 0 BENGALS. 290 3413 11.8 5 0 18 ERIC Ball. 3 17 5 5 0 0 18 ERIC Ball. 3 17 5 7 9 0 0 0 0 0 0 0 0 0 0 0 0 0 0 0 0 0 0					731			2
Ickey Woods								2
Boomer Esiason	Ickey Woods			36	97	2.7	12	4
Donald Hollas								
Erik Wilhelm	Donald Hollas			12				
Lee Johnson	Erik Wilhelm			1	9	9.0	9	0
RECEIVING								
RECEIVING	BENGALS			449	1811	4.0	75t	11
Eddie Brown								_
James Brooks				-	-		-	
Rodney Holman								
Craig Taylor	Rodney Holman			31	445	14.4	39	2
Harold Green								
Reggie Rembert	Harold Green			16		8.5		
International Content Inte	Reggie Rembert			9	117	13.0	23t	1
Mike Dingle								
Shane Garrett 3 32 10.7 13 0	Mike Dingle			5	23	4.6	12	1
BENGALS							13	0
No								
David Fulcher	OPPONENTS			303	4119	13.6	74t	26
Eric Thomas				-	-			
Barney Bussey	Eric Thomas			3	0	0.0	0	0
Leo Barker								
Richard Fain	Leo Barker			1				
David Grant								0
Mitchell Price								
PUNTING NO YDS AVG NET TB IN-20 LG BLK.	Mitchell Price			1	0	0.0	0	0
Lee Johnson	BENGALS							
Jim Breech. 1 33 33.0 13.0 1 0 33 0 BENGALS 65 2828 43.5 34.3 7 15 62 0 OPPONENTS. 57 2394 42.0 36.4 2 14.5 90 0 Mitchell Price 14 6 203 14.5 78t 1 Mike Barber 13 5 70 5.4 15 0 Shane Garrett 1 0 7 7.0 7 0 Upyn James 1 0 0 0.0 0 0 0 0 0 0 BENGALS 29 11 280 9.7 78t 1 OPPONENTS 38 7 456 12.0 75t 2 Eric Ball 13 262 20.2 24 0 James Brooks 11 190 17.3 35 0 Mike Dingle 7 176 25.1 63 0 James Brooks 11 1 190 17.3 35 0 Mike Dingle 7 176 25.1 63 0 James Brooks 11 1 190 17.3 35 0 Mike Dingle 7 176 25.1 63 0 James Brooks 11 1 190 17.3 35 0 Mike Dingle 7 176 25.1 63 0 James Brooks 11 1 190 17.3 35 0 Mike Dingle 7 176 25.1 63 0 James Brooks 11 1 190 17.3 35 0 Mike Dingle 7 176 25.1 63 0 James Brooks 11 1 190 17.3 35 0 Mike Dingle 7 176 25.1 63 0 James Brooks 11 1 190 17.3 35 0 Mike Dingle 7 176 25.1 63 0 James Brooks 11 1 190 17.3 35 0 Mike Dingle 7 176 25.1 63 0 James Brooks 11 1 190 17.3 35 0 Mike Dingle 7 176 25.1 63 0 James Brooks 11 1 190 17.3 35 0 Mike Dingle 7 176 25.1 63 0 James Brooks 11 1 190 17.3 35 0 Mike Dingle 7 176 25.1 63 0 James Brooks 11 1 190 17.3 35 0 Mike Dingle 7 176 25.1 63 0 James 1 1 1 1 10 1 1 0 James 1 1 1 1 1 1 1 1 1 1 1 1 1 1 1 1 1 1 1								
PUNT RETURNS NO FC YDS AVG LG TD	OPPONENTS PUNTING	NO	YDS	22 AVG	331 NET	15.0 TB IN-20	52t LG	3 BLK .
Mitchell Price	OPPONENTS PUNTING Lee Johnson	NO 64	YDS 2795	22 AVG 43.7	331 NET 34.7	15.0 TB IN-20 6 15	52t LG 62	3 BLK. 0
Mike Barber .13 5 70 5.4 15 0 Shane Garrett 1 0 7 7.0 7 0 Lynn James 1 0 0 0.0 0 0 BENGALS .29 11 280 9.7 78t 1 OPPONENTS .38 7 456 12.0 75t 2 KICKOFF RETURNS NO YDS AVG LG TD Eric Ball .13 262 20.2 24 0 Shane Garrett .13 214 16.5 24 0 James Brooks .11 190 17.3 35 0 Mike Dingle .7 776 25.1 63 0 Lynn James .8 143 17.9 26 0 Mike Dingle .7 776 25.1 63 0 Lynn James .8 143 17.9 26 0 <	PUNTING Lee Johnson Jim Breech BENGALS	NO 64 1	YDS 2795 33 2828	AVG 43.7 33.0 43.5	331 NET 34.7 13.0 34.3	15.0 FB IN-20 6 15 1 0 7 15	52t LG 62 33 62	3 BLK. 0 0 0
Shane Garrett	PUNTING Lee Johnson Jim Breech BENGALS OPPONENTS	NO 64 1 65	YDS 2795 33 2828 2394	AVG 43.7 33.0 43.5 42.0	331 NET 34.7 13.0 34.3 36.4	15.0 FB IN-20 6 15 1 0 7 15 2 14	52t LG 62 33 62 59	3 BLK. 0 0 0
BÉRNGALS .29 11 280 9,7 78t 1 OPPONENTS .38 7 456 12.0 75t 2 KICKOFF RETURNS NO YDS AVG LG TD Eric Ball .13 262 20.2 24 0 Shane Garrett .13 214 16.5 24 0 James Brooks .11 190 17.3 35 0 Mike Dingle .7 716 25.1 63 0 Lynn James .8 143 17.9 26 0 Mike Dingle .5 91 18.2 22 0 Lynn James .8 143 17.9 26 0 Mike Dingle .5 91 18.2 22 0 Lynn James .8 143 17.9 26 0 Michiel Price .5 91 18.2 22 0 Jim Riggs .2 <td>PUNTING Lee Johnson Jim Breech BENGALS OPPONENTS PUNT RETUR Mitchell Price</td> <td>NO 64 1 65 57</td> <td>YDS 2795 33 2828 2394 NO</td> <td>22 AVG 43.7 33.0 43.5 42.0 FC 6</td> <td>331 NET 34.7 13.0 34.3 36.4 YDS 203</td> <td>15.0 TB IN-20 6 15 1 0 7 15 2 14 AVG 14.5</td> <td>52t LG 62 33 62 59 LG 78t</td> <td>3 BLK. 0 0 0 0 0 TD</td>	PUNTING Lee Johnson Jim Breech BENGALS OPPONENTS PUNT RETUR Mitchell Price	NO 64 1 65 57	YDS 2795 33 2828 2394 NO	22 AVG 43.7 33.0 43.5 42.0 FC 6	331 NET 34.7 13.0 34.3 36.4 YDS 203	15.0 TB IN-20 6 15 1 0 7 15 2 14 AVG 14.5	52t LG 62 33 62 59 LG 78t	3 BLK. 0 0 0 0 0 TD
Components 38 7 456 12.0 75t 2	OPPONENTS PUNTING Lee Johnson. Jim Breech. BENGALS. OPPONENTS PUNT RETUR Mitchell Price Mike Barber Shane Garrett	NO 64 1 65 57	YDS 2795 33 2828 2394 NO 14 13	22 AVG 43.7 33.0 43.5 42.0 FC 6 5 0	331 NET 34.7 13.0 34.3 36.4 YDS 203 70 7	15.0 TB IN-20 6 15 1 0 7 15 2 14 AVG 14.5 5.4 7.0	52t LG 62 33 62 59 LG 78t 15 7	3 BLK. 0 0 0 0 TD
Bric Ball	OPPONENTS PUNTING Lee Johnson Jim Breech BENGALS OPPONENTS PUNT RETUR Mitchell Price Mike Barber Shane Garrett Lynn James	NO 64 1 65 57	YDS 2795 33 2828 2394 NO 14 13	22 AVG 43.7 33.0 43.5 42.0 FC 6 5 0 0	331 NET 34.7 13.0 34.3 36.4 YDS 203 70 7 0	15.0 TB IN-20 6 15 7 15 2 14 AVG 14.5 5.4 7.0 0.0	52t LG 62 33 62 59 LG 78t 15 7 0	3 BLK. 0 0 0 0 TD
Shane Garrett	OPPONENTS PUNTING Lee Johnson Jim Breech. BENGALS. OPPONENTS. PUNT RETUR Mitchell Price Mike Barber Shane Garrett Lynn James BENGALS. OPPONENTS.	NO 64 1 65 57	YDS 2795 33 2828 2394 NO 14 13 1 1 1	22 AVG 43.7 33.0 43.5 42.0 FC 6 5 0 0 11 7	331 NET - 34.7 13.0 34.3 36.4 YDS 203 70 7 0 280 456	15.0 TB IN-20 6 15 1 00 7 15 2 14 AVG 14.5 5.4 7.0 0.0 9.7 12.0	52t LG 62 33 62 59 LG 78t 15 7 0 78t 75t	3 BLK. 0 0 0 0 TD 1 0 0 0
Mike Dingle. 7 176 25.1 63 0 Lynn James 8 143 17.9 26 0 Mitchell Price 5 91 18.2 22 0 Harold Green 4 66 16.5 20 0 Joe King 3 34 11.3 17 0 Jim Riggs 2 28 14.0 15 0 Rodney Holman 1 15 15.0 15 0 Mike Barber 1 7 7.0 7 0 Mike Barber 1 7 7.0 7 0 EIGHTOMAS 69 1225 17.8 63 0 OPPONENTS 38 741 19.5 34 0 FIELD GOALS 1-19 20-29 30-39 40-49 50+ Jim Breech 0-0 9-10 8-10 5-6 1-3 Jim Breech 1-0 0-0 0-0 0-0 0-0 1-3 BENGALS 0-0 9-10 8-10 5-6 2-6 OPPONENTS 2-2 44 9-13 6-11 1-1 Jim Breech: (-), (33N), (21G, 36G), (46G, 25G), (-), (45G, 24G, 26G), (32G, 42G), (50N, 20G, (23G, 38G, 38G), (29G, 47G), (38G), (-), (35G, 35G), (39N, 27G, 50G), (50N, 39G, 48N, 26N), (49G, 25G). Lee Johnson: (-), (-), (-), (-), (-), (-), (53G), (-), (-), (-), (-), (-), (55N), (-), (52N), (-), (-), (-), (-), (-), (-), (-), (33G, 45G), (47G, 36G), (47G, 38G, 42G, 36G), (47G, 26G), (47G, 26G), (47G, 27G, 50G), (50N, 39G, 38G, 37G), (30G, 42G, 38G, 42G, 36G), (47G, 26G), (47G, 26G), (47G, 36G, 37G), (30G, 42G, 38G, 42G), (40G, 26G), (45N, 36G, 31G), (-), (-), (-), (-), (-), (-), (-), (-	OPPONENTS PUNTING Lee Johnson Jim Breech BENGALS. OPPONENTS. PUNT RETUR Mitchell Price Mike Barber Shane Garrett Lynn James BENGALS OPPONENTS. KICKOFF RET	NO 64 1 57 RNS	YDS 2795 33 2828 2394 NO141311	22 AVG 43.7 33.0 43.5 42.0 FC 6 5 0 11 7 NO	331 NET 34.7 13.0 34.3 36.4 YDS 203 70 7 0 280 456 YDS	15.0 TB IN-20 6 15 1 0 7 15 2 14 AVG 14.5 5.4 7.0 0.0 9.7 12.0 AVG	52t LG 62 33 62 59 LG 78t 15 7 0 78t 75t LG	3 BLK. 0 0 0 TD 1 0 0 1 2 TD
Lynn James	OPPONENTS PUNTING Lee Johnson Jim Breech BENGALS OPPONENTS PUNT RETUR Mitchell Price Mike Barber Shane Garrett Lynn James BENGALS OPPONENTS KICKOFF RET Eric Ball Shane Garrett Shane Garrett	NO 64 1 65 57	YDS 2795 33 2828 2394 NO 14 13 1 1 29 38	22 AVG 43.7 33.0 43.5 42.0 FC 6 5 0 0 11 7 NO1313	331 NET 34.7 13.0 34.3 36.4 YDS 203 70 280 456 YDS 262 214	15.0 TB IN-20 6 15 1 0 7 15 2 14 AVG 14.5 5.4 7.0 0.0 9.7 12.0 AVG 20.2 16.5	52t LG 62 33 62 59 LG 78t 15 7 0 78t 75t LG 24 24	3 BLK. 0 0 0 TD 1 0 0 1 2 TD 0 0 0 0 0 0 0 0 0 0 0 0 0 0 0 0 0 0
Harold Green. 4 66 16.5 20 0 Joe King. 3 34 11.3 17 0 Jim Riggs. 2 28 14.0 15 0 Rodney Holman. 1 15 15.0 15 0 Rodney Holman. 1 17 77.0 7 0 Mike Barber. 1 7 77.0 7 0 Eric Thomas. 1 -1 -1.0 -1 0 BENGALS. 69 1225 17.8 63 0 OPPONENTS. 38 741 19.5 34 0 FIELD GOALS. 1-19 20-29 30-39 40-49 50+ Jim Breech. 0-0 9-10 8-10 5-6 1-3 Lee Johnson. 0-0 0-0 0-0 0-0 1-3 BENGALS. 0-0 9-10 8-10 5-6 2-6 OPPONENTS. 2-2 44 9-13 6-11 1-1 Jim Breech: (-), (33N), (21G, 36G), (46G, 25G), (-), (45G, 24G, 26G), (32G, 42G), (50N, 20G), (23G, 38G, 38G), (29G, 47G), (38G), (-), (35G, 35G), (39N, 27G, 50G), (50N, 39G, 48N, 26N), (49G, 25G). Lee Johnson: (-), (-), (-), (-), (-), (-), (53G), (-), (-), (-), (-), (55N), (-), (52N), (-), (-), (-), (-), (-), (33G, 45N), (47N, 36N), (44G, 46G, 37N), (42N, 36G, 31G), (-), (33G, 45N), (47N, 34N), (44G, 46G, 37N), (42N, 37G), (29G), (37G), (50G, 22G, 36G), (47G, 34N), (44G, 46G, 37N), (42N, 37G), (29G), (37G), (50G, 22G, 36G), (47G, 36G), (47G, 46G), (40G, 26G), (45N, 36G, 31G), (-), (-), (33G, 45N), (47N, 34N), (44G, 46G, 37N), (42N, 37G), (29G), (37G), (50G, 22G, 36G), (47G, 36G), (47G, 37G), (30G, 42G, 38G, 44G, 36G), (40G, 26G), (45N, 36G, 31G), (-), (-), (33G, 45N), (47N, 34N), (44G, 46G, 37N), (42N, 37G), (29G), (37G), (50G, 22G, 36G), (47G, 36G), (47G, 37G), (30G, 42G, 38G), (44G, 46G, 37N), (42N, 37G), (29G), (37G), (50G, 22G, 36G), (47G), (47G, 27G), (47G, 27G), (47G, 27G), (47G, 27G), (47G), (47G, 27G), (47G), (47G, 27G), (47G),	OPPONENTS PUNTING Lee Johnson Jim Breech. BENGALS. OPPONENTS. PUNT RETUR Mitchell Price Mike Barber Shane Garrett Lynn James BENGALS. OPPONENTS KICKOFF RET Eric Ball Shane Garrett James Brooks	NO	YDS 2795 33 2828 2394 NO 14 13 1 1 29 38	22 AVG 43.7 33.0 43.5 42.0 FC 6 5 0 0 11 7 NO1311	331 NET 34.7 13.0 34.3 36.4 YDS 203 70 7 0 280 456 YDS 262 214 190	15.0 TB IN-20 15.0 15.0 15.0 15.0 15.0 AVG 14.5 5.4 7.0 9.7 12.0 AVG 20.2 16.5 17.3	52t LG 62 33 62 59 LG 78t 15 7 0 78t 75t LG 24 24 35	3 BLK. 0 0 0 TD 1 0 0 1 2 TD 0 0 0 0 0 0 0 0 0 0 0 0 0 0 0 0 0 0
Jim Riggs	OPPONENTS PUNTING Lee Johnson Jim Breech BENGALS OPPONENTS PUNT RETUR Mitchell Price Mike Barber Shane Garrett Lynn James BENGALS OPPONENTS KICKOFF RET Eric Ball James Brooks Mike Dingle Lynn James Mike Dingle Lynn James	NO 64 1 65 57	YDS 2795 33 2828 2394 NO1413112938	22 AVG 43.7 33.0 43.5 42.0 FC 6 5 0 11 7 NO131313	331 NET 34.7 13.0 34.3 36.4 YDS 203 70 7 0 280 456 YDS 262 214 190 176 143	15.0 TB IN-20 6 15 1 0 7 15 2 14 AVG 14.5 5.4 7.0 0.0 9.7 12.0 AVG 20.2 16.5 17.3 25.1 17.9	52t LG 62 33 62 59 LG 78t 15 7 0 78t 75t LG 24 24 24 24 26 363 26	3 BLK. 0 0 0 0 TD 1 0 0 1 2 TD 0 0 0 0 0 0 0 0 0 0 0 0 0 0 0 0 0 0
Rodney Holman 1 15 15.0 15 0 Mike Barber 1 7 7.0 7 0 Eric Thomas 1 -1 -1.0 -1 0 BENGALS 69 1225 17.8 63 0 OPPONENTS .38 741 19.5 34 0 FIELD GOALS 1-19 20-29 30-39 40-49 50+ Jim Breech .0-0 9-10 8-10 5-6 1-3 Lee Johnson .0-0 0-0 0-0 0-0 1-3 BENGALS .0-0 9-10 8-10 5-6 2-6 OPPONENTS .2-2 44 9-13 6-11 1-1 Jim Breech: (-), (33N), (21G, 36G), (46G, 25G), (-), (45G, 24G, (36G, 45G), (50N, 20G, (23G, 38G, 38G), (29G, 47G), (38G, (-), (35G, 35G), (39N, 27G, 50G), (50N, 39G, 48N, 26N), (49G, 25G) 1-1 1-1 Jim Breech: (-), (52N), (-), (-), (-), (-), (-), (-), (-), (-	OPPONENTS PUNTING Lee Johnson. Jim Breech. BENGALS. OPPONENTS PUNT RETUR Mitchell Price. Mike Barber. Shane Garrett. Lynn James. BENGALS. OPPONENTS KICKOFF RET Eric Ball. James Brooks. Mike Dingle. Lynn James. Mitchell Price. Harold Green.	NO 64 1 65 57 RNS	YDS 2795 33 2828 2394 NO	22 AVG 43.7 33.0 43.5 42.0 FC 6 5 0 0 11 7 NO131178	331 NET 34.7 13.0 34.3 36.4 YDS 203 70 0 280 456 YDS 262 214 190 176 143 91 166	15.0 TB IN-20 6 15 1 0 7 15 2 14 AVG 14.5 5.4 7.0 0.0 9.7 12.0 AVG 20.2 16.5 17.3 25.1 17.9 18.2 16.5	52t LG 62 33 62 59 LG 78t 15 7 0 78t 75t LG 24 24 35 63 26 22 20	3 BLK. 0 0 0 0 0 0 0 0 0 0 0 0 0 0 0 0 0 0 0
$ \begin{array}{c ccccccccccccccccccccccccccccccccccc$	OPPONENTS PUNTING Lee Johnson Jim Breech BENGALS OPPONENTS. PUNT RETUR Mitchell Price Mike Barber Shane Garrett Lynn James BENGALS OPPONENTS KICKOFF RET Eric Ball Shane Garrett James Brooks Mike Dingle Lynn James Mitchell Price Harold Green Harold Green Joe King	NO 64 1 65 57	YDS 2795 33 2828 2394 NO14131	22 AVG 43.7 33.0 43.5 42.0 FC 6 5 0 0 11 7 NO131178	331 NET 34.7 13.0 34.3 36.4 YDS 203 70 7 0 280 456 YDS 262 214 190 176 143 91 666 34	15.0 TB IN-20 6 15 1 0 15 1 15 2 14 AVG 14.5 5.4 7.0 0.0 9.7 12.0 AVG 20.2 16.5 17.3 25.1 17.9 18.2 16.5 11.3	52t LG 62 33 62 59 LG 78t 15 7 0 78t 75t LG 24 24 35 63 22 20 17	3 BLK. 0 0 0 0 0 0 0 0 0 0 0 0 0 0 0 0 0 0 0
OPPONENTS 38 741 19.5 34 0 FIELD GOALS 1.19 20-29 30-39 40-49 50+ Jim Breech 00 9-10 8-10 5-6 1-3 Lee Johnson 00 0-0 0-0 0-0 0-1 1-3 BENGALS 09 9-10 8-10 5-6 2-6 OPPONENTS 22 4-4 9-13 6-11 1-1 Jim Breech: (-), (33N), (21G, 36G), (46G, 25G), (-), (45G, 24G, 26G), (32G, 42G), (50N, 20G), (23G, 38G, 38G), (29G, 47G), (38G), (-), (38G), (-), (35G, 35G), (39N, 27G, 50G), (50N, 39G, 48N, 26N), (49G, 25G). Lee Johnson: (-), (-), (-), (-), (-), (-), (-), (-),	OPPONENTS PUNTING Lee Johnson Jim Breech BENGALS OPPONENTS PUNT RETUR Mitchell Price Mike Barber Shane Garrett Lynn James BENGALS OPPONENTS KICKOFF RET Eric Ball Shane Garrett James Brooks Mike Dingle Lynn James Mitchell Price Harold Green Joe King Jim Riggs Rodney Holman	NO64	YDS 2795 33 32828 2394 NO	22 AVG 43.7 33.0 43.5 42.0 FC 6 5 0 0 11 7 NO13117 854311	331 NET 34.7 13.0 34.3 36.4 YDS 203 70 0 280 456 YDS 262 214 190 176 143 91 166 34 288 15	15.0 TB IN-20 6 15 1 0 7 15 2 14 AVG 14.5 5.4 7.0 0.0 9.7 12.0 AVG 20.2 16.5 17.3 25.1 17.9 18.2 16.5 11.3 14.0 15.0	52t LG 62 33 62 59 LG 78t 15 7 0 78t 75t LG 24 24 24 35 63 63 62 22 20 17 15 15	3 BLK. 0 0 0 0 0 0 0 0 0 0 0 0 0 0 0 0 0 0 0
$ \begin{array}{c ccccccccccccccccccccccccccccccccccc$	OPPONENTS PUNTING Lee Johnson Jim Breech BENGALS OPPONENTS PUNT RETUR Mitchell Price Mike Barber Shane Garrett Lynn James BENGALS OPPONENTS KICKOFF RET Eric Ball Shane Garrett James Brooks Mike Dingle Lynn James Mitchell Price Harold Green Joe King Jim Riggs Rodney Holman Mike Barber Rick Barber	NO64	YDS 2795 33 32828 NO 144 113 1 1 1 1 1 1 1 1 1 1 1 1 1 1 1 1	22 AVG 43.7 33.0 43.5 42.0 FC 6 5 0 0 11 7 NO13	331 NET 13.0 34.7 13.0 34.3 36.4 YDS 203 70 7 0 280 2456 YDS 262 214 190 176 143 190 191 196 196 197 197 197 197 197 197 197 197	15.0 TB IN-20 6 15 1 05 1 7 15 2 14 AVG 14.5 5.4 7.0 0.0 9.7 12.0 AVG 20.2 16.5 17.3 25.1 18.2 16.5 11.3 14.0 15.0 7.0	52t LG 62 33 62 59 LG 78t 155 7 0 78t 24 24 24 24 220 17 15 15 7 7 -1	3 BLK. 0 0 0 0 0 0 0 0 0 0 0 0 0 0 0 0 0 0 0
$ \begin{array}{llllllllllllllllllllllllllllllllllll$	OPPONENTS PUNTING Lee Johnson Jim Breech BENGALS OPPONENTS PUNT RETUR Mitchell Price Mike Barber Shane Garrett Lynn James BENGALS OPPONENTS KICKOFF RET Eric Ball Shane Garrett James Brooks Mike Dingle Lynn James Mitchell Price Harold Green Joe King Jim Riggs Rodney Holman Mike Barber Eric Thomas BENGALS	NO	YDS 2795 33 38 2394 NO	22 AVG 43.7 33.0 43.5 42.0 6 5 0 0 11 7 NO13131178543	331 NET 34.7 34.7 34.3 36.4 YDS 203 70 0 280 456 YDS 262 214 190 176 634 28 81 177 11 1225	15.0 TB IN-20 6 15 1 0 7 15 2 14 AVG 14.5 5.4 7.0 0.0 9.7 12.0 AVG 20.2 16.5 17.3 25.1 17.9 18.2 16.5 11.3 14.0 15.0 17.0 -1.0 -17.8	52t LG 62 33 62 59 LG 78t 15 7 7 0 78t 75t LG 24 24 355 63 326 22 200 17 15 15 15 7 -1 63	3 BLK. 0 0 0 0 0 0 0 0 0 0 0 0 0 0 0 0 0 0 0
$\begin{array}{llllllllllllllllllllllllllllllllllll$	OPPONENTS PUNTING Lee Johnson Jim Breech BENGALS OPPONENTS PUNT RETUR Mitchell Price Shane Garrett Lynn James BENGALS OPPONENTS KICKOFF RET Eric Ball Shane Garrett James Brooks Mike Dingle Lynn James Mitchell Price Harold Green Joe King Jim Riggs Rodney Holman Mike Barber Eric Thomas BENGALS OPPONENTS	NO	YDS 2795 33 38 2394 NO	22 AVG 43.7 33.0 43.5 42.0 FC 6 5 0 0 11 7 NO1311	331 NET 34.7 34.7 34.3 34.3 36.4 YDS 203 70 0 280 456 YDS 262 214 190 176 63 44 28 34 28 11225 741	15.0 TB IN-20 6 15 1 0 7 15 2 14 AVG 14.5 5.4 7.0 0.0 9.7 12.0 AVG 20.2 16.5 17.3 25.1 17.9 18.2 16.5 11.3 14.0 15.0 17.0 -17.0 -17.8 19.5	52t LG 62 33 62 59 LG 78t 15 7 7 0 78t 75t LG 24 24 355 63 26 22 200 17 15 15 15 7 -1 63 34	3 BLK. 0 0 0 0 0 0 0 0 0 0 0 0 0 0 0 0 0 0 0
Jim Breech: (-), (33N), (21G, 36G), (46G, 25G), (-), (45G, 24G, 26G), (32G, 42G), (50N, 20G), (23G, 38G, 38G), (29G, 47G), (38G), (-), (35G, 35G), (39N, 27G, 50G), (50N, 39G, 48N, 26N), (49G, 25G). Lee Johnson: (-), (-), (-), (-), (-), (-), (53G), (-), (-), (-), (-), (55N), (-), (52N), (-), (-). Opponents: (30N, 42N, 19G), (19G, 21G, 37G), (30G, 42G, 38G, 45G), (40G, 26G), (45N, 36G, 31G), (-), (-), (33G, 45N), (47N, 34N), (44G, 46G, 37N), (42N, 37G), (29G), (37G), (50G, 22G, 36G), (47G, 44G, 46G, 37N), (42N, 37G), (29G), (37G), (50G, 22G, 36G), (47G, 48G), (47G, 46G, 37N), (42N, 37G), (29G), (37G), (50G, 22G, 36G), (47G, 47G), (47G), (47G, 47G), (47G, 47G), (47G), OPPONENTS PUNTING Lee Johnson Jim Breech BENGALS OPPONENTS. PUNT RETUR Mitchell Price Mise Barber Shane Garrett Lynn James BENGALS OPPONENTS KICKOFF RET Eric Ball Shane Garrett James Brooks. Mike Dingle Lynn James Mitchell Price Harold Green Joe King Jim Riggs Rodney Holman Mike Barber Eric Thomas BENGALS OPPONENTS FIELD GOALS Jim Breech.	NO64	YDS 2795 33 33 2828 28394 NO	22 AVG 43.7 33.0 42.0 FC 6 5 0 0 11 7 NO13	331 NET 34.7 13.0 34.3 36.4 YDS 203 70 0 7 280 456 YDS 262 214 190 176 143 38 15 7 -1 1225 7 741 120-0-29	15.0 TB IN-20 6 15 1 7 15 2 14 AVG 14.5 5.4 7.0 0.0 9.7 12.0 AVG 20.2 16.5 17.3 25.1 17.3 25.1 17.3 25.1 17.3 25.1 17.3 25.1 17.3 25.1 19.5 18.2 18.2 18.5 19.5 19.5	52t LG 62 33 62 59 LG 78t 15 7 0 78t 75t LG 24 24 35 15 7 7 -1 15 15 7 7 -1 63 34 0-49 5-6	3 BLK. 0 0 0 0 0 0 0 0 0 0 0 0 0 0 0 0 0 0 0	
Lee Johnson: (), (), (), (), (), (), (55N), (OPPONENTS PUNTING Lee Johnson Jim Breech. BENGALS OPPONENTS. PUNT RETUR Mitchell Price Mitchell Price Lynn James BENGALS OPPONENTS. KICKOFF RET Eric Ball Shane Garrett James Brooks Mike Dingle Lynn James Mitchell Price Harold Green Joe King Jim Riggs. Rodney Holman Mike Barber Eric Thomas BENGALS OPPONENTS FIELD GOALS Jim Breech Lee Johnson Lee Johnson	NO	YDS 2795 33 32828 2394 NO 0 144 15 16 16 16 16 16 16 16 16 16 16 16 16 16	22 AVG 43.7 33.0 42.0 FC 6 5 0 0 11 7 NO131313	331 NET 34.7 13.0 34.3 36.4 YDS 203 7 0 0 456 YDS 2602 214 190 176 66 34 28 15 7 -1 1225 741 1-229 9-10 0-0 9-10	15.0 TB IN-20 6 15 1 05 1 15 2 14 AVG 14.5 5.4 7.0 0.0 9.7 12.0 AVG 20.2 16.5 17.3 25.1 17.9 18.2 16.5 17.3 14.0 15.0 17.0 -1.0 17.8 19.5 30-39 4 8-10 0-0	52t LG 62 33 62 59 LG 78t 15 7 0 75t LG 24 244 355 63 266 222 00 177 15 16 33 34 0-49 5-6 0-0 5-6	3 BLK. 0 0 0 0 0 0 0 0 0 0 0 0 0 0 0 0 0 0 0
Lee Johnson: (), (), (), (), (), (), (55N), (OPPONENTS PUNTING Lee Johnson Jim Breech BENGALS OPPONENTS PUNT RETUR Mitchell Price Mike Barber Shane Garrett Lynn James BENGALS OPPONENTS KICKOFF RET Eric Ball Shane Garrett James Brooks Mike Dingle Lynn James Mitchell Price Harold Green Joe King Jim Riggs Jim Riggs Jim Riggs BENGALS OPPONENTS FIELD GOALS Jim Berech Lee Johnson BENGALS DPPONENTS	NO	YDS 2795 33 32828 2394 NO 144 11 299 38 S	22 AVG 43.7 33.0 44.5 42.0 FC 6 5 0 0 11 7 NO1313178 4319	331 NET 13.0 34.7 13.0 34.3 36.4 YDS 203 70 0 200 280 456 YDS 262 214 43 190 176 143 192 192 192 192 192 192 192 192	15.0 TB IN-20 6 15 1 0 7 15 2 14 AVG 14.5 5.4 7.0 0.0 9.7 12.0 AVG 20.2 16.5 17.3 25.1 17.9 18.2 16.5 11.3 14.0 15.0 7.0 17.8 19.5 30-39 4 8-10 0-0 8-10 9-13	52t LG 62 33 62 59 LG 78t 155 7 7 0 7 8t 75t LG 24 24 24 35 363 266 22 220 17 5 15 63 3 0 60 0 0 5-6 11 0 5-6 11	3 BLK. 0 0 0 0 0 0 0 0 0 0 0 0 0 0 0 0 0 0 0
(—), (55N), (—), (52N), (—), (—). Opponents: (30N, 42N, 19G), (19G, 21G, 37G), (30G, 42G, 38G, 45G), (40G, 26G), (45N, 36G, 31G), (—), (—), (33G, 45N), (47N, 34N), (44G, 46G, 37N), (42N, 37G), (29G), (37G), (50G, 22G, 36G), (47G,	OPPONENTS PUNTING Lee Johnson Jim Breech BENGALS OPPONENTS PUNT RETUR Mitchell Price Mike Barber Shane Garrett Lynn James BENGALS OPPONENTS KICKOFF RET Eric Ball Shane Garrett James Brooks Mike Dingle Lynn James Mitchell Price Harold Green Joe King Jim Riggs Jim Riggs Jim Riggs BENGALS OPPONENTS FIELD GOALS Jim Berech Lee Johnson BENGALS DPPONENTS	NO	YDS 2795 33 32828 2394 NO 144 11 299 38 S	22 AVG 43.7 33.0 44.5 42.0 FC 6 5 0 0 11 7 NO1313178 4319	331 NET 13.0 34.7 13.0 34.3 36.4 YDS 203 70 0 200 280 456 YDS 262 214 43 190 176 143 192 192 192 192 192 192 192 192	15.0 TB IN-20 6 15 1 0 7 15 2 14 AVG 14.5 5.4 7.0 0.0 9.7 12.0 AVG 20.2 16.5 17.3 25.1 17.9 18.2 16.5 11.3 14.0 15.0 7.0 17.8 19.5 30-39 4 8-10 0-0 8-10 9-13	52t LG 62 33 62 59 LG 78t 155 7 7 0 7 8t 75t LG 24 24 24 35 363 266 22 220 17 5 15 63 3 0 60 0 0 5-6 11 0 5-6 11	3 BLK. 0 0 0 0 0 0 0 0 0 0 0 0 0 0 0 0 0 0 0
Upponents: (30N, 42N, 19G), (19G, 21G, 37G), (30G, 42G, 38G, 45G), (40G, 26G), (45N, 36G, 31G), (—), (—), (33G, 45N), (47N, 34N), (4G, 46G, 37N), (42N, 37G), (29G), (37G), (50G, 22G, 36G), (47G, 39N) (—)	OPPONENTS PUNTING Lee Johnson Jim Breech BENGALS OPPONENTS. PUNT RETUR Mitchell Price Mitchell Price BENGALS OPPONENTS KICKOFF RET Eric Ball Shane Garrett James Brooks. Mike Dingle Lynn James Mitchell Price Harold Green Joe King Jim Riggs. Rodney Holman Mike Barber Eric Thomas BENGALS OPPONENTS FIELD GOALS Jim Breech Lee Johnson BENGALS OPPONENTS Jim Breecht Lee Johnson Jim Breecht Lee Johnson Lee Johnson Jim Breecht Lee Johnson Lee Johnson Jim Breecht Lee Johnson Lee Johnson Jim Breecht Lee Johnson Lee Johnso	NO64	YDS 2795 33 2828 2394 NO144	22 AVG 43.7 33.0 42.0 FC 6 5 0 0 11 7 NO	331 NET 34.7 13.0 34.3 36.4 YDS 203 70 7 0 280 456 YDS 262 214 190 176 143 34 34 190 190 176 143 34 34 36 45 190 190 190 190 190 190 190 190	15.0 TB IN-20 6 15 1 7 15 2 14 AVG 14.5 5.4 7.0 0.0 9.7 12.0 AVG 20.2 16.5 17.3 25.1 17.3 25.1 17.9 18.2 16.5 11.3 14.0 15.0 7.0 -1.0 17.8 8-10 0-0 9-13 25G), (—) 9-13 25G), (—) 9-13	52t LG 62 33 62 59 LG 78t 155 7 7 0 78t 75t LG 244 244 244 245 63 32 66 6.11 6 7 7 -1 6 3 3 4 0 -4 9 5 -6 6 -6 -1 1 (, (456 6 -1 1 G, (456 6 -1 1 G, (456 6 -1 1 G, (456 6 -1 1 G, (456 6 -1 1 G, (456 6 -1 1 G, (456 6 -1 1 G, (456 6 -1 1 G, (456 6 -1 1 G, (456 6 -1 1 G, (456 6 -1 1 G, (456 G, (56 G).))	3 BLK. 0 0 0 0 0 0 0 0 1 1 2 2 TD 0 0 0 0 0 0 0 0 0 0 0 0 0 0 0 0 0 0
(44G, 46G, 37N), (42N, 37G), (29G), (37G), (50G, 22G, 36G), (47G, 30N), (—)	OPPONENTS PUNTING Lee Johnson Jim Breech. BENGALS OPPONENTS. PUNT RETUR Mitchell Price Mitchell Price Horse Fric Ball James Brooks Mike Dingle Lynn James Mitchell Price Harold Green Joe King Jim Riggs. Rodney Holman Mike Barber Fric Thomas BENGALS OPPONENTS FIELD GOALS Jim Breech Lee Johnson BENGALS OPPONENTS Jim Breech: Lee Johnson Jim Riggs, OPPONENTS FIELD GOALS Jim Breech Lee Johnson Jim Riggs, OPPONENTS Jim Breech Lee Johnson Jim Riggs, OPPONENTS Jim Breech: Lee Johnson Jim Breech: Lee Johnson Lee Johnson Jim Breech: Lee Johnson Jim Breech: Lee Johnson Lee Johnson Jim Breech: Lee Johnson	NO	YDS 2795 33 2828 2394 NO 14 11 12 13 38 S 11 14 19 19 19 19 19 19 19 19 19 19 19 19 19	22 AVG 43.7 33.0 42.0 FC 6 5 0 0 11 7 NO1311	331 NET 34.7 13.0 34.3 36.4 YDS 203 7 0 7 0 280 456 YDS 2622 214 190 176 143 28 15 7 -1 1225 7 7 10 0 0 0 0 0 44 48N, 26 (—), (—), (—)	15.0 TB IN-20 6 15 1 05 1 15 2 14 AVG 14.5 5.4 7.0 0.0 9.7 12.0 AVG 20.2 16.5 17.3 25.1 18.2 16.5 11.3 14.0 15.0 17.0 -1.0 17.0 -1.0 17.8 19.5 30-39 4 8-10 9-13 25G), (—) 9-13 25G), (—) 9-13 (49G, 2) 1, (53G), (-6, 2)	52t LG 62 33 62 59 LG 78t 77 0 78t 75t LG 24 24 24 24 25 63 35 63 34 60 6-11 63 63 61 61 63 61 63 63 63 63 63 63 63 63 63 63 63 63 63	3 BLK. 0 0 0 0 0 0 0 0 0 0 0 0 0 0 0 0 0 0 0
	OPPONENTS PUNTING Lee Johnson Jim Breech. BENGALS OPPONENTS. PUNT RETUR Mitchell Price Mitchell Price Horse Fric Ball James Brooks Mike Dingle Lynn James Mitchell Price Harold Green Joe King Jim Riggs. Rodney Holman Mike Barber Fric Thomas BENGALS OPPONENTS FIELD GOALS Jim Breech Lee Johnson BENGALS OPPONENTS Jim Breech: Lee Johnson Jim Riggs, OPPONENTS FIELD GOALS Jim Breech Lee Johnson Jim Riggs, OPPONENTS Jim Breech Lee Johnson Jim Riggs, OPPONENTS Jim Breech: Lee Johnson Jim Breech: Lee Johnson Lee Johnson Jim Breech: Lee Johnson Jim Breech: Lee Johnson Lee Johnson Jim Breech: Lee Johnson	NO	YDS 2795 33 2828 2394 NO 14 11 12 13 38 S 11 14 19 19 19 19 19 19 19 19 19 19 19 19 19	22 AVG 43.7 33.0 42.0 FC 6 5 0 0 11 7 NO1311	331 NET 34.7 13.0 34.3 36.4 YDS 203 7 0 7 0 280 456 YDS 2622 214 190 176 143 28 15 7 -1 1225 7 7 10 0 0 0 0 0 44 48N, 26 (—), (—), (—)	15.0 TB IN-20 6 15 1 05 1 15 2 14 AVG 14.5 5.4 7.0 0.0 9.7 12.0 AVG 20.2 16.5 17.3 25.1 18.2 16.5 11.3 14.0 15.0 17.0 -1.0 17.0 -1.0 17.8 19.5 30-39 4 8-10 9-13 25G), (—) 9-13 25G), (—) 9-13 (49G, 2) 1, (53G), (-6, 2)	52t LG 62 33 62 59 LG 78t 77 0 78t 75t LG 24 24 24 24 25 63 35 63 34 60 6-11 63 63 61 61 63 61 63 63 63 63 63 63 63 63 63 63 63 63 63	3 BLK. 0 0 0 0 0 0 0 0 0 0 0 0 0 0 0 0 0 0 0

USUAL STARTERS								
OFFE WR LOT LG C RG ROT TE WR QB RB		DEFE LDE NT RDE LOLB LILB RILB ROLB LCB RCB SS FS	ENSE Alonzo Mitz Tim Krumrie					
RB	Harold Green	го 	Barney Bussey					

ST AT TT SKS-YDS INT-YDS PD FF FR-YDS

DEI ENGE	O.	Λ.	•••	UII	0-100		IDO	יייי	• •	111	-100
David Fulcher Tim Krumrie. James Francis Rickey Dixon Eric Thomas Leo Barker Alonzo Mitz Carl Zander Alfred Williams. Barney Bussey David Grant Lewis Billups Mitchell Price Kevin Walker Natu Tuatagaloa Lamar Rogers. Wayne Haddix Richard Fain Leon White Rod Jones Alex Gordon Bernard Clark Skip McClendon Fernandus Vinson Antoine Bennett Daniel Stubbs Joe King Ed Brady Rod Saddler	565051444037363133321615141012895555	27 12 18 7 5 11 8 4 3 1 2 1 4 1 2 2 0 0 1 1 1 1 1 1 1 1 1 1 1 1 1 1 1	95 68 68 65 56 56 54 47 40 39 37 37 17 11 11 10 10 9 8 8 6 6 6 6 6 7 11 11 11 11 11 11 11 11 11 11 11 11 1		0-0 4-26 3-211 0-0 0-0 0-0 0-0 0-0 0-0 1-5 1-5 2-8 0-0 0-0 0-0 0-0 0-0 0-0 0-0 0-0 0-0 0		4-51 0-0 1-0 2-62 3-0 0-0 1-29 1-8 0-0 0-0 2-18 1-0 0-0 0-0 0-0 0-0 0-0 0-0 0-0 0-0 0-0	9178811213316401117303000210000	410100021000001000000001000		3-122 1-00 0-00 1-00 1-00 1-00 1-00 1-00
SPECIAL TEA	MS	** 5	ST A	١T	TT FF	FR-	YDS	BP	BF	-G	BXP
Ed Brady			.5 .6 .5 .4 .4	1 3 0 0 1 0 1	12 0 8 0 6 0 5 0 5 0 4 0 4 0 3 0		0-0 1-0 0-0 0-0 0-0 0-0 0-0 0-0	0 0 0 0 0 0 0		0 0 0 0 0 0 0	0 0 0 0 0 0

WIISCELLANEOUS DEFENSE	31	ΑI		ГГ	LK-1D9
Tim McGee	3	0	3	0	0-0
Mike Barber	2	0	2	0	0-0
James Brooks	2	0	2	0	0-0
Craig Taylor	2	0	2	0	0-0
Eric Ball			1	0	0-0
Shane Garrett	1	0	1	0	0-0
Bruce Kozerski	1	0	1	0	0-0
Ken Moyer	1	0	1	0	0-0

000000

ò

0 0 1

Ö

Richard Fain . Mitchell Price

Barney Bussey Rickey Dixon
Joe King
Eric Ball Lewis Billups. Wayne Haddix. Donald Hollas..

Rod Jones Natu Tuatagaloa Kevin Walker Carl Zander ..

Mike Dingle

Eric Thomas

Rod Saddler

0000000000000001

0 3 0

0-0

0

DS/ATT

ATT

.413

PASSING

Boomer Esiason.

YDS

2883

CMP%

LG

SKD-YDS

RAT

²⁵⁻¹⁹⁰ 7-57 1-8 0-0 33-255 56.4 58.2 57.1 100.0 56.8 72.5 49.8 51.4 79.2 68.4 89.2 233 32 24 6.98 5.64 5.17 3.1 1.8 13 1 3.9 7.3 4.8 0.0 4.3 3.4 53 23t 29 3 53 74t 16 4 2 0 22 17 310 217 Donald Hollas . Erik Wilhelm.... .55 0 0 14 0.0 0.0 2.7 .42 3 3413 4119 3.00 6.68 Lee Johnson BENGALS.... 511 290 5.1 **OPPONENTS** .505 303 60.0 8.16 21-129

^{*} NOTE: The two-point conversion was not instituted in the NFL until 1994.

^{**} NOTE: All defensive statistics above are press box statistics produced at the games.

RECORD: 5-11-0 **HEAD COACH: DAVE SHULA** RUSHING ATT YDS AVG LG TD **USUAL STARTERS** DATE SCORE OPPONENT ATTENDANCE Harold Green 265 1170 44 53 OFFENSE **DEFENSE** 35t 4.5 112 500 Derrick Fenner 9-6-92 57.350 21-3 at Seattle Lamar Rogers Tim McGee 109 24 15 17 LDE Donald Hollas L.A. RAIDERS 9-13-92 24-21 (OT) 54,240 Anthony Munoz, LOT Tim Krumrie Boomer Esiason 21 66 3.1 0 at Green Bay 9-20-92 23-24 57 272 Eric Ball 55 3.4 Kevin Sargent RDE Alonzo Mitz 16 MINNESOTA 9-27-92 L 7-42 53.847 LG LOLB James Francis Bruce Kozerski 53 22 4.8 12 9 0 David Klingler 10-4-92 — BYE — HOUSTON Ricardo McDonald Mike Arthur 2.8 Ostell Miles .8 10-11-92 24-38 54.254 RG Jon Melander RILB Gary Reasons Jeff Query 1.0 0 10-19-92 at Pittsburgh 0-20 55.411 Daniel Stubbs ROT Joe Walter **ROLB** BENGAL 454 1976 4.4 53 11 15 10-25-92 at Houston CLEVELAND 10-26 58,701 L W Rodney Holman Rod Jones TE WR LCB .490 36t OPPONENTS 2007 11-1-92 30-10 54 765 RCB Carl Pickens Eric Thomas w REC 11-8-92 RECEIVING YDS AVG LG ΓD 31-28 (OT at Chicago 56.120 QB Boomer Esiason SS David Fulcher at N.Y. Jets 11-15-92 60,196 Harold Green 41 214 5.2 19 0 HB Harold Green FS Darryl Williams 11-22-92 13-19 DETROIT 48.574 FB 408 Eric Ball Tim McGee 35 117 36 11-29-92 PITTSBURGH 9-21 54.253 Carl Pickens 326 38 26 12.5 12-6-92 21-37 68,368 at Cleveland Rodney Holman 26 266 10.2 26t 2 DEFENSE** ST AT TT SKS-YDS INT-YDS PD FF FR YDS 12-13-92 10 - 27at San Diego 50.579 Reggie Rembert 19 219 115 27 12-20-92 W 20-10 **NEW ENGLAND** 45,355 Tim Krumrie. 26 4-21 0-0 2 1-0 10.2 32 19 194 2 Craig Thompson Ricardo McDonald. 1-4 1-0 12-27-92 17-21 **INDIANAPOLIS** 47,837 Jeff Query 23 0-0 1-0 0 16 265 16.6 83t 13 Darryl Williams 70 8 78 2-16 4-65 **TEAM STATISTICS** BENGALS NENTS 166 21 Brian Brennan 16 10 4 1-10 3-0 0 0-0 David Fulcher 56 16 72 Jim Riggs 17 15 70 41 6.4 TOTAL FIRST DOWNS .248 319 Rod Jones Alfred Williams 9 63 44 0-0 10-70 2-14 17 0 1-0 0-0 .54 .39 Derrick 59 Rushing 126 3 0-0 66 35t Eric Ball .6 11.0 2 Passing 114 168 33 10 43 0-0 Lamar Rogers. 4-28.5 0-0 Milt Stegall 35 14 11.7 13 10 Penalty. .22 25 0-0 0-0 0-0 0-0 0-0 0-0 Eric Thomas 40 42 42 1 Jeff Thomasor 7 0 Λ 3rd Down: Made-Att. 66-205 99-216 6 Rickey Dixon 227 2284 83t **BENGALS** 10.1 16 3rd Down Pct 32 2 45.8 39 3-108 2-3 James Francis 6-28 47 24 OPPONENTS 288 3620 12.6 4th Down: Made-Att 14-25 10-18 38 35 0-0 3-23.5 0-0 1-3 1-0 2-0 Gary Reasons 32 6 16 0 4th Down Pct. ... POSSESSION AVG TD .56.0 55.6 **INTERCEPTIONS** NO YDS AVG LG Alonzo Mitz. 27:05 32:55 0-0 1-0 0-0 32 0-0 Barney Bussey Darryl Williams 65 16.3 30 0 TOTAL NET YARDS 5333 9-64 0-0 108 66t Daniel Stubbs 24 8 12 32 28 0-0 0 Avg. Per Game 244 9 333 3 0-0 Ö Kevin Walker 16 David Fulcher 0 0.0 0 0 Total Plays .934 1024 Fernandus Vinson 22 1-15 0-0 0 2 0 0 1-22 14 12 14 12 Rod Jones Avg. Per Play..... NET YARDS RUSHING Leonard Wheele 12.0 Ö Leonard Wheeler 17 21 15 0-0 1-12 0-0 0-0 0-0 2007 1976 Mike Frier 13 Barney Bussey 3 3.0 3 0 Avg. Per Game 0-0 1-0 0-0 123.5 125.4 Antoine Bennett 14 0 14 0-0 0-0 3 0 Alonzo Mitz 0 3.0 Total Rushes .454 490 1-7 0-0 Ricardo McDonald 0 0.0 0 0 Alex Gordon 13 12 14 14 0-0 NET YARDS PASSING 1943 3326 0-0 Ó Eric Shaw **BENGALS** 16 205 12.8 66t 121.4 Avg. Per Game 207.9 Elston Ridgle 0 3-9 0-0 0 0 0-0 0 OPPONENTS 127 36 17 7.5 Sacked-Yards Lost 45-341 45-294 Randy Kirk... Ray Bentley 0-0 1-7 6 0-0 0 **PUNTING** NO YDS AVG NET Gross Yards 2284 3620 5 0-0 0-0 1-75 435-227 489-288 Att.-Completions 42.1 42.1 35.9 35.9 15 15 0-0 Lee Johnson 76 3196 64 64 0 Mitchell Price 0 0-0 0-0 0 0 3196 Completion Pct .52.2 58.9 76 **BENGALS** Roosevelt Nix 0 1-2 0-0 0 0 Had Intercepted .17 16 **OPPONENTS** 57 2384 41.8 35.1 5 16 70 **SPECIAL TEAMS*** ΧP 'DS PUNTS-AVG. 76-42 1 57-41.8 **PUNT RETURNS** AVG LG TD YDS Net Punting Avg. PENALTIES-YARDS .35.9 35.1 Randy Kirk 1 Carl Pickens 229 12.7 98-755 95-797 18 9 951 Eric Shaw 0 0-0 0 0 **FUMBLES-BALLS LOST** 32-10 Craig Thompson 0-0 0 36-17 Milt Stegall 0-0 0-0 TOUCHDOWNS **RENGALS** 24 11 285 119 95t 0 31 6 0 32 14 284 58t 15 **OPPONENTS** 8.9 Rushing 11 Rickey Dixon 0 24 Leonard Wheele 0-0 0 Passing 16 KICKOFF RETURNS LG /DS ΓD 5 Antoine Bennett 0 5 0 1-0 0-0 0 Returns 0 Milt Stegall 25 430 17 2 39 0 0 Darryl Williams **SCORE BY PERIODS** 2 3 PTS 0 411 20.6 48 Eric Ball 0-0 Ō Fernandus Vinson 55 91 Ostell Miles 128 16.0 27 19 0 **BENGALS** 48 84 98 81 94 274 6 2-0 0-0 Eric Ball 3 0 **OPPONENTS** .81 364 Derrick Fenne 38 19 0 0 Ö Ricardo McDonald 0 Mitchell Price 20 10.0 13 18 0 0-0 Alex Gordon SCORING TD TD-R -Rt PAT FG S **PTS** Barney Bussey 18 18.0 0-0 0-0 Ostell Miles 0 0 0 0 ..0 0 0 0 31-31 19-27 0 88 Jim Breech Jeff Query 13 13.0 13 0 Ö James Francis Derrick Fenner 48 0 59 1058 BENGALS David Fulcher 0-0 Ō Eric Ball 2 2 0 0 24 18 OPPONENTS 46 1079 23.5 100t Lee Johnson 0 0 0-0 0-0 0 0 Tim McGee Ö **FIELD GOALS** 50+ Alonzo Mitz 1-19 20-29 -49 Jeff Query 0 3 0 0 18 Roosevelt Nix 0-0 0 0 Jim Breech. .0-0 0-1 8-8 4-11 Harold Green 2 0 2 0 0 12 12 0-0 0-0 Gary Reasons 0 0 0 0-0 0-0 Rodney Holman Lee Johnson 0-0 0-0 Frank Robinson 12 12 6 0-2 0-3 Carl Pickens. 0 **RENGALS** 0-0 8-8 7-7 4-11 Λ Jeff Thomason 0-0 0 0 0 0-0 9-11 6-8 3-8 Craig Thompson Ray Bentley 0 2 0 0 Kevin Walker 0-0 0 Λ 0 **Jim Breech:** (47N, 48 N), (34G), (20G, 34G, 41G), (—), (29G 43N), (47N), (24G), (26G, 21G, 32G), (36G), (44N), (40G, 20G, 50N) Ö 0-0 Eric Thomas Brian Brennan 0 0 0 6 MISCELLANEOUS DEFENSE** DS 0 0 James Francis 0 6 (33G, 42G, 38G), (—), (48G), (47N, 42N, 21G, 39G), (25G). Milt Stegall 0 Lee Johnson: (—), (59B), (—), (—), (—), (—), (—), (—), (—) Harold Green 0 0-0 3 Fernandus Vinson 0 0 0 6 0 0-0 Carl Pickens (—), (—), (—), (—), (—). 0-1 0 0 0 0-0 0-0 Lee Johnson 0 0 Rodney Holman 0 0 0 0 **Opponents:** (40G), (52N, 27B, 59N), (32N, 37G, 47N), (—), (39G) (21G, 45N, 27G), (27G, 47N), (39G), (47N, 52N), (27N, 42G, 36N), (35G 31-31 BENGALS 16 19-28 0 274 Boomer Esiason OPPONENTS 44 15 24 5 44-44 18-30 364 0-0 Bruce Kozerski 0 27G, 20G, 29G), (49N), (34G, 30G, 27G), (21G, 48G), (27G), (—) 0-0 0-0 Tim McGee 0 Two-point conversions: (NA*) Jeff Query YDS D-YDS RAT ATT Boomer Esiason 278 144 1407 518 5.06 11 40 15 54 38 19-150 57.0 47 2.0 83t 98 530 48.0 5.41 3.1 18-146 66.3 David Klingler. 3 5.78 Donald Hollas 58 35 335 60.3 2 0 0.0 24t 8-45 87.9

0

0

0

0

0

0 0

0

0

0

0

0

0

0

435

Jim Breech

BENGALS

OPPONENTS

227

288

12

2284

100.0

52.2

12 00

5.25

7.40

16

0.0

3.7

4.9

17

16

0.0 12

3.9 83t

3.3

0-0 116 7

63.4

84.7

45-341

45-294

NOTE: The two-point conversion was not instituted in the NFL until 1994.

NOTE: All defensive statistics above are press box statistics produced at the games.

RECORD: 3-13-0 **HEAD COACH: DAVE SHULA** RUSHING ATT YDS AVG LG TD **USUAL STARTERS** DATE SCORE **OPPONENT** ATTENDANCE Harold Green 215 589 2.7 25 0 OFFENSE **DEFENSE** 482 4.0 26 121 Derrick Fenner 9-5-93 75.508 14-27 at Cleveland Jeff Query John Copeland 29 15 20 WR LDE David Klingler 41 282 INDIANAPOLIS 9-12-93 50,299 Tom Scott NT Tim Krumrie Ostell Miles 22 56 2.5 at Pittsburgh 9-19-93 7-34 53 682 **RDE** Jay Schroeder 10 41 4.1 0 Ken Move George Hinkle 10-19 9-26-93 L SEATTLE 46.880 Bruce Kozerski LOLB James Francis 18 8 6 37 13 4.6 Eric Ball 10-3-93 — BYE -1 RG ROT Tom Rayam LILB Eric Shaw, Jeff Query 6.5 15-17 75.394 10-10-93 at Kansas City 0 Joe Walter Steve Toyar Patrick Robinson 6 6.0 10-17-93 CLEVELAND 55.647 17-28 ΤE Tony McGee RILB Ricardo McDonald 0 Ryan Benjamin 10-24-93 L at Houston 50,039 WR Carl Pickens ROLB Alfred Williams 423 1511 29 BENGALS 3.6 10-31-93 _ RYF _ David Klingler **OPPONENTS** 521 2220 4.3 38t 15 QB LCB Mike Brim 11-7-93 PITTSBURGH 51,202 16-24 ΗB Harold Green **RCB** Rod Jones 11-14-93 3-38 12-17 42,347 RECEIVING REC YDS AVG LG TD HOUSTON FB Derrick Fenner SS FS Lance Gunn Darryl Williams 11-21-93 at N.Y. Jets 64.264 Jeff Query 56 654 11.7 51 4 W L.A. RAIDERS 43,272 16-10 11-28-93 427 40 48 8.9 0 Derrick Fenner 12-5-93 60,039 8-21 at San Francisco Tony McGee 525 11.9 37 36 16 10 0 DEFENSE** ST AT TT SKS-YDS INT-YDS PD FF FR-YDS 12-12-93 2-7 at New England 29.794 Carl Pickens 43 565 13 1 6 12-19-93 15-3 L.A. RAMS 36,612 Darryl Williams .95 28 .87 15 1-0 0-0 0 2-25 2-126 12 Harold Green 22 115 5.2 12-26-93 W 21-17 ATLANTA 27,014 Ricardo McDonald 102 0-0 Craig Thompson 87 5 1 1-2-94 13-20 at New Orleans 58.036 Steve Tovar 13 85 0-0 1-0 5 0 1-0 126 21 0 Reggie Rembert 8 101 BENGALS Patrick Robinson 72 89 14 27 28 0 Tim Krumrie .58 20 78 53 3-23 0-0 0-0 1-0 0-0 1-0 **TEAM STATISTICS** ONENTS 9.0 Rod Jones 46 Ostell Miles 14.8 TOTAL FIRST DOWNS 239 306 1-0 1-0 0-0 0-0 0-0 81 0 Mike Brim 8 49 3-74 8 41 Wesley Carroll .6 13.5 Rushina 89 134 David Frisch 12 24 0 43 7.2 9.8 0 Eric Shaw 38 11 49 0-0 Passing 133 159 John Copeland 48 3-18 0-0 39 8 Eric Ball. Penalty 1-0 3-0 0-0 0 James Francis 35 6 41 2-16 2-12 0 Jeff Thomason 4.0 5 3rd Down: Made-Att 80-232 85-212 32 0-0 16 Fernandus Vinson 27 5 0-0 Ryan Benjamin 16 16.0 3rd Down Pct. 40.1 Leonard Wheeler 29 0-0 0-24 Milt Stenail 8.0 8 n 4th Down: Made-Att 10-26 7-11 0-0 1-0 0-0 29 28 272 2830 Alfred Williams 22 4-28 0-0 3 51 11 BENGALS 10.4 4th Down Pct 38.5 63 6 0-0 0 71t 20 Lance Gunn. 25 0-0 **OPPONENTS** 251 2952 POSSESSION AVG 28:58 31:02 Alex Gordon 26 0-0 0-0 TD TOTAL NET YARDS 4052 5018 **INTERCEPTIONS** NO YDS AVG LG 1-0 0-0 0-0 24 21 16 Daniel Stubbs 20 5-31 1-0 0-0 0 0 Avg. Per Game 253.3 313.6 0-0 0 Mike Brim 74 24.7 30 Mike Frier Total Plays .986 1000 Darryl William 126 63.0 97t George Hinkle 0-0 Ō Avg. Per Play .4.1 5.0 14 12 17 11 9 8 0-0 0-0 Sheldon White 19 95 0 Alan Grant 0 1-17 0 NET YARDS RUSHING 1511 2220 0-0 0-0 0-0 1-0 12 17 6.0 0 Marcello Simmons 0 0-0 0 James Francis 0-0 5 2 2 Avg. Per Game .94.4 138.8 Alan Grant 17.0 Ty Parten 0-0 0-0 Total Rushes 423 521 0-0 Rod Jones 0 0.0 0 0 Sheldon White 3 8 2-19 0 2798 NET YARDS PASSING 2541 0-0 0-0 0-0 0 0 0-0 0.0 Roosevelt Nix 5 0 Steve Toyar 0-0 158.8 174.9 Avg. Per Game Leonard Wheeler R.J. Kors ^24 24 0-0 0-0 0 Ō Sacked-Yards Lost 53-289 22-154 22 7 272 97t **BENGALS** 12 2 Ron Carpenter 0-0 0-0 0 0 2830 2952 Gross Yards. 49 30 0 Karmeeleyah McGill 0 0-0 0-0 0 0 0-0 **OPPONENTS** Att.-Completions 510-272 457-251 ^Lateral. SPECIAL TEAMS** ST AT ΧP /DS Completion Pct .53.354.9 Had Intercepted **PUNTING** NO YDS AVG NET TB IN-20 I G 12 Steve Tovai 0-0 0 PUNTS-AVG. 90-43.9 74-42.2 Lee Johnson. 3954 43.9 36.6 12 60 0-0 24 0 Randy Kirk Net Punting Ava .36.6 36.2 **BENGALS** 3954 43.9 36.6 12 24 60 0 Eric Ball 8 0 0-0 0 0 0 90 PENALTIES-YARDS 105-773 73-567 OPPONENTS 74 3123 422 36.2 6 20 72 Leonard Wheeler 1-0 0-0 0 0 0 6 FUMBLES-BALLS LOST Ö 22-14 R.J. Kors 6 **PUNT RETURNS** LG FC YDS TD TOUCHDOWNS .16 37 Fernandus Vinson 0-0 0 0 Rushing Patrick Robinson 15 43 305 36 Ricardo McDonald 0 5 5 0 0-0 0 0 0 Passing 11 20 Carl Pickens 16 4.0 9 0 0-0 Milt Stegall 0 0 0 .2 Marcello Simmons 0.0 Returns Brad Smith 4 0 0-0 0 n 0 Λ 321 416 36 39 0 BENGALS 48 0 0-0 **SCORE BY PERIODS** TS Ron Carpenter 0 0 0 13 0 OPPONENTS .47 8.9 Alex Gordon 0-0 BENGALS 41 74 18 54 95 187 0 0-0 0 **KICKOFF RETURNS** YDS ٩VG LG James Francis Λ 3 0 0 0 NΩ ΓD OPPONENTS 42 119 63 319 Marcello Simmons 0 3 0 0 0 Patrick Robinson 30 18.9 42 0-0 Ostell Miles SCORING TD TD-R PTS Fric Ball 23 501 218 45 0 Fric Shaw 0 0-0 0 0 0 Doug Pelfrey 0 13-16 24-31 0 85 0 0 78 Ryan Benjamin 24 24 0 19.5 0-0 0 Alan Grant 0 Carl Pickens 0 6 0 0 36 24 Ostell Miles 65 16.3 0-0 Lee Johnson Jeff Query ۸f Fric Shaw 0 0 0 Tony McGee. 0 2 2 2 0 0-0 0 0 Eric Ball 0 0 0 1211 19.9 45 0 BENGALS 61 Karmeeleyah McGill Ö 0-0 0 0 Mike Brim 0 0 0 6 OPPONENTS 38 831 21.9 66 Sheldon White 0-0 6 Derrick Fenne FIELD GOALS 50+ 2 1-19 20-29 Darryl Williams 2 0 1-0 0 0 0 Ostell Miles 0 0 Λ 6 0 0-0 Wesley Carroll 0 Doug Pelfrey .0-0 8-8 0 6-10 8-10 2-3 Craig Thompson 0 0 0 6 Carl Pickens Ō 0-0 Darryl Williams 0 0-0 8-8 6-10 8-10 2-3 0 Reggie Rembert 0 0 0-0 0 0 Alfred Williams 0 0 0 OPPONENTS .0-0 3-5 11-13 5-8 1-2 0 0 0-0 Rod Jones 0 0 **Doug Pelfrey:** (—), (35G, 23G, 35N), (44N), (34N, 38N, 23G), (23G, 24G, 42G, 47G, 34G), (49G), (53G, 50G), (32G), (46G), (28G), (45G, 33N, 34G, 44G), (48G, 39G), (—), (43G, 44N, 28G, 52N, 25G), 2 Craig Thompson 0-0 Õ 0 BENGALS 11 13-16 24-31 187 MISCELLANEOUS DEFENSE DS **OPPONENTS** 15 20 37-37 20-28 0 319 Two-point conversions: (NA*). —), (22G, 31G) 0 0-0 Bruce Kozerski Patrick Robinson 0 0 0-0 Opponents: (28G, 34G), (53G, 31G, 39N, 42G), (33G, 34G), (32G 35G, 23G, 35G), (37G), (—), (—), (23G), (39G), (42G), (41N, 44N, 31N 48N, 34G), (—), (27N), (26N, 32G), (49G), (54N, 43G, 49G). Milt Stegall..... Jeff Thomason 0 0 0-0 0-0 PASSING ATT CMP YDS CMP% YDS/ATT D-YDS RAT David Klingler 343 190 1935 55.4 5.64 2.6 51 40-202 66.6 Jay Schroeder 159 78 832 49.1 5.23 3.1 1.3 37 13-87 70.0 Frik Wilhelm 6 63 66.7 10.50 0 0.0 0 0.0 27 0-0 101 4 0.0 Ö Ö 0-0 39.6 Lee Johnson 0 0.00 0.0 0.0

510

Carl Pickens

OPPONENTS

BENGALS

0

272

251

0

2830

0.0

533

0.00

5.55 11

0

20

0.0

22

0

11 12 0.0

22

2.6 71t

51

0-0 39.6

67.9

78.4

53-289

22-154

^{*} NOTE: The two-point conversion was not instituted in the NFL until 1994

^{**} NOTE: All defensive statistics above are press box statistics produced at the games.

					R	ECORD:	3-13	-0		
	н	EAD COA	CH: DAVE SHULA		RUSHING	ATT	YDS	AVG	LG TE	HEHAL STADTEDS
DATE	W-L	SCORE	OPPONENT	ATTENDANCE	Derrick Fenner	141	468	3.3	21	
9-4-94	L	20-28	CLEVELAND	52,778	Steve Broussard		403	4.3	37t 2	
9-11-94	L	10-27	at San Diego	53,217	Harold Green Jeff Blake		223 204	2.9 5.5	22 ·	LOT K 1 O LDT K 11 D
9-18-94	L	28-31	NEW ENGLAND	46,640	Darnay Scott		106	10.6	23 (11.0 5 6 5
9-25-94 10-2-94	L	13-20	at Houston MIAMI	44,253 55,056	Jeff Cothran		85	3.3	13 (C Darrick Brilz RDE Alfred Williams
10-2-94	L	7-23	— BYE —	55,056	David Klingler	17	85	5.0	15 (
10-16-94	L	10-14	at Pittsburgh	55,353	Eric Ball		0	0.0	1 (
10-23-94	L	13-37	at Cleveland	77,588	Tim McGee BENGALS		-18 1556	-18.0 3.9	-18 (37t 5	/
10-30-94	L	20-23	DALLAS	57,096	OPPONENTS		1906	3.9	40 16	'llon impir non nii
11-6-94 11-13-94	W	20-17 (OT) 34-31	at Seattle HOUSTON	46,630	RECEIVING	REC				HB Harold Green SS Louis Oliver
11-13-94	W L	34-31 13-17	INDIANAPOLIS	54,908 55,566	_		YDS	AVG		To Dellick Tellilei 13 Daliyi Willianis
11-27-94	ī	13-15	at Denver	69,714	Carl Pickens Darnav Scott		1127 866	15.9 18.8	70t 11	
12-4-94	L	15-38	PITTSBURGH	53,401	Tony McGee		492	12.3	54	DEFENSE SI AI II SKS-103 INI-103 FD FF FK-11
12-11-94	L	20-27	at N.Y. Giants	67,530	Derrick Fenner		276	7.7	29	Steve Tovar
12-18-94 12-24-94	L W	7-28 33-30	at Arizona PHILADELPHIA	50,110 39,923	Steve Broussard		218	6.4	25 (Darryl Williams
					Harold Green		267	9.9	34	Rod Jones
TEAM S			BENGALS		Tim McGee Troy Sadowski		175 54	13.5 4.9	25 ·	Lauria Oliver 52 40 62 44 2.26 40 4 6
			267	310	Jeff Query		44	8.8	14 (Keith Rucker52 6 58 2-12 0-0 2 1 (
			84		Jeff Cothran		24	6.0	8	Mike Brim44 4 48 0-0 2-72 15 0
			158 25		Eric Ball	1	4	4.0	4 (
3rd Dov	wn: Made-/	Att	66-213	92-231	David Klingler		-6 2544	-6.0	-6 (1 5 1 1 1 5 1 1 1 1 1 1 1 1 1 1 1 1 1 1
3rd Dov	wn Pct		31.0	39.8	BENGALS OPPONENTS		3541 3458	12.3 11.8	76 2° 81 22	D. W
			12-22							John Copeland 36 5 41 1-6 0-0 1 1 (
			54.5		INTERCEPTIO		YDS	AVG	LG TE	Fernandus Vinson 29 5 34 0-0 0-0 0 1 (
			27:11 4792	32:49 5154	Louis Oliver		36	12.0	19 (
Avg. Pe	er Game		299.5		Mike Brim Darryl Williams		72 45	36.0 22.5	49 (33 (
Total Pl	lays		990	1053	Corey Sawyer		45	0.0	0 (
			4.8		Steve Tovar		14	14.0	14	
			1556		BENGALS	10	167	16.7	49 (
			97.3 404		OPPONENTS	19	176	9.3	41 2	Description of the property of the second of
NET YARD	OS PASSIN	IG	3236		PUNTING	NO YDS AVG	NET T	B IN-20	LG BLK	Artie Smith
			202.3	203.0	Lee Johnson	79 3461 43.8	35.3	9 19	64	Eric Shaw
Sacked	d-Yards Los	st	44-305		BENGALS	80 3461 43.3		9 19	64	Bracey Walker1 1 2 0-0 0-0 1 0 0
			3541	3458	OPPONENTS	87 3528 40.6	34.4	8 30	60	Ramondo Stallings 1 0 1 0-0 0-0 0 0
			542-289 53.3	505-294 58.2	PUNT RETURN	NO FC	YDS	AVG	LG TE	SPECIAL TEAMS* ST AT TT FF FR-YDS BP BFG BY
			19	10	Corey Sawyer	26 16	307	11.8	82t -	Jeff Cothran
PUNTS-AV	۷G		80-43.3	87-40.6	Carl Pickens		62	6.9	16 (Adrian Hardy 10 2 12 0 1-0 1 0
			35.3		Roger Jones		0	0.0	0 (LIIC Dall 5 5 12 0 0-0 0
			90-618	99-861 26-8	Darryl Williams BENGALS		4 373	4.0 10.1	4 (82t	
			31-22 27	45	OPPONENTS		459	10.7	92t 2	
			5		KICKOFF RET		YDS	AVG	LG TE	- C - F - W
			21	22	Eric Ball		915	21.8	43 (David Braxton5 0 5 0 0-0 0 0
Returns	s		1	7	Darnay Scott		342	22.8	34 (Sieve Toval 5 0 5 0 0-0 0 0
SCORE	BY PER	RIODS	1 2 3	4 OT PTS	Adrian Hardy		185	23.1	42 (1 Reviii Jellei Suli 4 5 0 0-0 0 0
BENGALS.			58 66 53	96 3 276	Steve Broussard	7	115	16.4	24 (Fernandus Vinson
OPPONEN	NTS		85 149 79	93 0 406	Harold Green		113	22.6	31 (John Johnson3 0 3 0 0-0 0
SCORIN	NG	TD TD-R 1	D-P TD-Rt K-PAT	FG S PTS	Jeff Hill Milt Stegall		97 16	24.3 16.0	40 (16 (Dailyi vviillailis
Doug Pelfre	ey	0 0	0 0 24-25	5 28-33 0 108	Corey Sawyer		14	14.0	14 (
Carl Picken	ns	11 0	11 0 —		Steve Tovar		8	8.0	8 (Forey Duckett
		5 0		0 30	Tony McGee		4	4.0	4 (Tv Parten
Steve Brous Derrick Fen			0 0 —	- — 0 14 - — 0 12	Eric Shaw		1	1.0	1 (Troy Sadowski1 0 1 0 0-0 0 0
Harold Gree			1 0 -	0 12	BENGALS OPPONENTS		1810 1408	21.0 23.1	43 (94t 2	Diacey Walker 0 1 0 0-0 0 0
Jeff Blake			0 0 -	0 8						David I liscii
Jeff Cothrai			1 0 —	- 0 6	FIELD GOALS	1-19 2			0-49 50+	INIOGELEARIEGO DEI ERGE GIAI II II IRGI
Tim McGee			1 0 -	0 6	Doug Pelfrey				9-10 2-4	Danick Diliz
			1 0 -	- — 0 6 - — 0 6	BENGALS OPPONENTS			8-10 4-15	9-10 2-4 5-7 1-2	1011) 110000
Tony McGe	n. 10 F		0 0 -	0 6	Doug Pelfrey:					
Corey Sawy				5 28-33 1 276	(36G, 49G, 50N), (2)	(36G, 49G), (19G), 2G, 33G) (36G, 44)	(—), (210 G. 36G. 4	z, 49G), (4 7G 28G	26G) (50G	, Mark Dennis
Corey Sawy Alfred Willia BENGALS.	iams	27 5	21 1 2120			IN), (43G, 32G, 51I				
Corey Sawy Alfred Willia	iams	27 5		31-35 0 406	700), (200, 1 00, 0-				/. \ /	Tim McGee
Corey Sawy Alfred Willia BENGALS. OPPONENT	iams NTSoint co	27 5 45 16 nversions	22 7 41-41	teve Broussard.	(28G, 36G, 22G, 54G	i).				
Corey Sawy Alfred Willia BENGALS. OPPONENT	iams NTSoint co	27 5 45 16	22 7 41-41		(28G, 36G, 22G, 54G Opponents: (19	G, 22G), (37G, 20G	i), (43G, 2	4G, 28G,	35G), (45G	Carl Pickens
Corey Sawy Alfred Willia BENGALS. OPPONENT	iams NTSoint co	27 5 45 16 nversions	22 7 41-41		(28Ġ, 36G, 22G, 54G Opponents: (19 24G), (28G, 27G, 32	G, 22G), (37G, 20G G), (—), (45G, 27G	6, 35G), (38N, 37G,	, 43G, 38G)	, Kevin Sargent
Corey Sawy Alfred Willia BENGALS. OPPONENT	iams NTSoint co	27 5 45 16 nversions	22 7 41-41		(28Ğ, 36G, 22G, 54G Opponents: (19 24G), (28G, 27G, 32 (23G), (34G), (35G),	G, 22G), (37G, 20G G), (—), (45G, 27G (34G, 33G, 45N,	6, 35G), (38N, 37G,	, 43G, 38G)	, Kevin Sargent
Corey Sawy Alfred Willia BENGALS. OPPONENT	iams NTSoint co	27 5 45 16 nversions	22 7 41-41		(28Ġ, 36G, 22G, 54G Opponents: (19 24G), (28G, 27G, 32	G, 22G), (37G, 20G G), (—), (45G, 27G (34G, 33G, 45N,	6, 35G), (38N, 37G,	, 43G, 38G)	, Kevin Sargent
Corey Sawy Alfred Willia BENGALS. OPPONENT	int co	27 5 45 16 nversions DNENTS 1-4.	22 7 41-41 s: Jeff Blake, S	Steve Broussard.	(28Ğ, 36G, 22G, 54G Opponents: (19 24G), (28G, 27G, 32 (23G), (34G), (35G),	G, 22G), (37G, 20G G, (2G), (—), (45G, 27G (34G, 33G, 45N, G).	6, 35G), (3 37G, 44N	38N, 37G,	, 43G, 38G) (52G, 33G)	Kevin Sargent
Corey Sawy Alfred Willia BENGALS. OPPONEN Two-poi BENGALS	amsvTSint co	27 5 45 16 nversions DNENTS 1-4.	22 7 41-41 s: Jeff Blake, S ATT CMP Y	Steve Broussard.	(286, 36G, 22G, 54G Opponents: (19 24G), (28G, 27G, 32 (23G), (34G), (35G), (51N), (36G, 23G, 35 YDS/ATT TD TD	G, 22G), (37G, 20G G, (2G), (—), (45G, 27G (34G, 33G, 45N, G).	6, 35G), (3 37G, 44N 6 LG	38N, 37G,), (41G), SKD-Y	, 43G, 38G) (52G, 33G)	Kevin Sargent
Corey Sawy Alfred Willia BENGALS. OPPONEN Two-poi BENGALS.	int co 2-2, OPPC	27 5 45 16 nversions DNENTS 1-4.	22 7 41-41 SE Jeff Blake, S ATT CMP Y 306 156 21 231 131 13	DS CMP% 154 51.0 127 56.7	(28Ġ, 36G, 22G, 54C Opponents: (19 24Ġ), (28G, 27G, 32 (23Ġ), (34Ġ), (35Ġ), (51N), (36G, 23G, 35 YDS/ATT TD TD 7.04 14 5.74 6 2	G, 22G), (37G, 20G G), (—), (45G, 27G (34G, 33G, 45N, G). INT INT .6 9 2.9 .6 9 3.9	6, 35G), (37G, 44N 6 LG 9 76 9 56	38N, 37G,), (41G), SKD-Y 19-7 24-7	, 43G, 38G) (52G, 33G) 'DS RAT 120 76.9 165 65.7	Kevin Sargent
Corey Sawy Alfred Willia BENGALS. OPPONEN Two-poi BENGALS.	ams NTS pint co 2-2, OPPC	27 5 45 16 nversions DNENTS 1-4.	22 7 41-41 SE Jeff Blake, S ATT CMP Y 306 156 21 231 131 132 0	DS CMP% 154 51.0 127 56.7 0 0.0	(28Ġ, 36G, 22G, 54C Opponents: (19 24G), (28G, 27G, 32 (23G), (34G), (35G), (51N), (36G, 23G, 35 YDS/ATT TD TD 7.04 14 4 5.74 6 2 0.00 0 0	G, 22G), (37G, 20G), (—), (45G, 27G), (34G, 33G, 45N, G). **MINT INT** .66 9 2.9 .66 9 3.9 .00 1 50.0	6, 35G), (37G, 44N 6 LG 76 9 76 9 56 0 —	38N, 37G,), (41G), SKD-Y 19- 24- 1	, 43G, 38G) (52G, 33G) 'DS RAT 120 76.9 165 65.7 I-20 0.0	Kevin Sargent
Corey Sawy Alfred William BENGALS. OPPONEN Two-poi BENGALS. PASSIN Jeff Blake David Kling Donald Holl Steve Brous	IG glergler	27 5 45 16 nversions DNENTS 1-4.	22 7 41-41 SE Jeff Blake, S ATT CMP Y 306 156 21 231 131 132 01 0	DS CMP% 54 51.0 1.27 56.7 0 0.0 0.0 0.0	(28Ġ, 36G, 22G, 54G Opponents: (19 24Ġ), (28G, 27G, 32 (23G), (34G), (35G), (51N), (36G, 23G, 35 YDS/ATT TD TD 7.04 14 4 5.74 6 2 0.00 0 0 0.00 0 0	G, 22G), (37G, 20G G), (—), (45G, 27G (34G, 33G, 45N, G). ** INT INT* .6 9 2.9 .6 9 3.9 .0 1 50.0 .0 0 0.0	6, 35G), (37G, 44N 6 LG 9 76 9 56 0 —	38N, 37G,), (41G), SKD-Y 19- 24- 1	, 43G, 38G) (52G, 33G) /DS RAT 120 76.9 165 65.7 -20 0.0 0-0 39.6	Kevin Sargent
Corey Sawy Alfred William BENGALS. OPPONEN Two-poi BENGALS. PASSIN Jeff Blake David Kling Donald Holl Steve Brous. Lee Johnso	int co 2-2, OPPC	27 545 16 nversions DNENTS 1-4.	22 7 41-41 SE Jeff Blake, S ATT CMP Y 306 156 21 231 131 132 01 0	DS CMP% 154 51.0 127 56.7 0 0.0 0.0 7 100.0	(28Ġ, 36G, 22G, 54C Opponents: (19 24Ġ), (28G, 27G, 32 (23G), (34Ġ), (35Ġ), (51N), (36G, 23G, 35 YDS/ATT TD TD 7.04 14 4 5.74 6 2 0.00 0 0 0.00 0 0 7.00 1 100	G, 22G), (37G, 20G G), (—), (45G, 27G (34G, 33G, 45N, G). % INT INT% .6 9 2.9 .6 9 3.9 .0 1 50.0 .0 0 0.0	6, 35G), (37G, 44N 6 LG 9 76 9 56 0 —	38N, 37G,), (41G), SKD-Y 19- 24- 1	, 43G, 38G) (52G, 33G) /DS RAT 120 76.9 165 65.7 I-20 0.0 0-0 39.6 0-0 135.4	Kevin Sargent
Corey Sawy Alfred Willie BENGALS. OPPONEN Two-poi BENGALS. PASSIN Jeff Blake David Kling Donald Holl Steve Brous Lee Johnso Darmay Sco	Jams JAMS.	27 5 45 16 nversions DNENTS 1-4.	22 7 41-41 SE Jeff Blake, S ATT CMP Y 306 156 21 231 131 132 01 01 1	DS CMP% 54 51.0 1.27 56.7 0 0.0 0.0 0.0	(28Ġ, 36G, 22G, 54C Opponents: (19 24G), (28G, 27G, 32 (23G), (34G), (35G), (51N), (36G, 23G, 35 YDS/ATT TD TD 7.04 14 4 5.74 6 2 0.00 0 0 0.00 0 0 7.00 1 10C 53.00 0 0	G, 22G), (37G, 20G G), (—), (45G, 27G (34G, 33G, 45N, G). % INT INT% .66 9 3.9 .00 1 50.0 .00 0 0.0	6, 35G), (37G, 44N 6 LG 9 76 9 56 0 — 0 7t 0 53	38N, 37G,), (41G), SKD-Y 19-7 24-7 1	, 43G, 38G) (52G, 33G) /DS RAT 120 76.9 165 65.7 -20 0.0 0-0 39.6	Kevin Sargent

^{*} NOTE: All defensive statistics above are press box statistics produced at the games.

					RI	ECORD:	7-9-0	0		
	н	EAD COAC	H: DAVE SHULA		RUSHING	ATT	YDS	AVG	LG	TD
DATE	W-L	SCORE	OPPONENT	ATTENDANCE			661	3.9	23t	2
9-3-95	W	24-21 (OT)	at Indianapolis	42,445	Eric Bieniemy Jeff Blake		381 309	3.9 5.8	27 30	3 2
9-10-95 9-17-95	W L	24-17 21-24	JACKSONVILLE at Seattle	48,318 39,492	Jeff Cothran		62	3.9	15	0
9-17-95	Ĺ	28-38	HOUSTON	46,332	James Joseph		40	2.5	8	0
10-1-95	Ĺ	23-26	MIAMI	52,671	Darnay Scott		11	2.2	9	0
10-8-95	L	16-19	at Tampa Bay	41,732	Carl Pickens Jason Burns		6 1	6.0 1.0	6 1	0
10-15-95	14/	07.0	— BYE —	FC C0.4	Jeff Hill		-3	-3.0	-3	0
10-19-95 10-29-95	W L	27-9 26-29 (OT)	at Pittsburgh CLEVELAND	56,684 58.639	David Dunn	1	-13	-13.0	-13	0
11-5-95	Ĺ	17-20	OAKLAND	51,265	Lee Johnson		-16	-16.0	-16	0
11-12-95	W	32-25	at Houston	32,998	BENGALS OPPONENTS		1439 2104	4.0 4.4	30 38	7 10
11-19-95	L W	31-49 17-13	PITTSBURGH	54,636	RECEIVING	REC	YDS	AVG	LG	TD
11-26-95 12-3-95	VV L	17-13	at Jacksonville at Green Bay	68,249 60,318						
12-10-95	w	16-10	CHICAGO	38,642	Carl Pickens Tony McGee		1234 754	12.5 13.7	68t 41	17 4
12-17-95	L	10-26	at Cleveland	55,875	Darnay Scott		821	15.8	88t	5
12-24-95	W	27-24	MINNESOTA	34,568	Eric Bieniemy		424	9.9	33	Ō
TEAM S	TATIS	TICS	BENGALS	OPPONENTS	Harold Green		182	6.7	24	1
			288	355	James Joseph David Dunn		118 209	5.9 12.3	13 37	0 1
			76	117	Jeff Cothran		44	5.5	15	Ó
			184 28	215 23	Troy Sadowski		37	7.4	12	Ö
			72-205	107-243	Jeff Hill		44	11.0	18	0
			35.1	44.0	Derek Ware Melvin Tuten		36 12	18.0 6.0	21 9	0 1
			10-19	8-15	BENGALS		3915	11.7	88t	29
			52.6 26:57	53.3 33:03	OPPONENTS		4512	12.4	71t	25
			5192	6349	INTERCEPTIONS	s NO	YDS	AVG	LG	TD
Avg. Pe	er Game		324.5	396.8	Bracev Walker		56	14.0	23	0
			975	1127	Corey Sawyer		61	30.5	61	Ö
			5.3 1439	5.6 2104	Andre Collins		3	1.5	3	0
			89.9	131.5	Rod Jones Roger Jones		24 17	24.0 17.0	24 17t	0 1
Total R	ushes		364	483	Steve Tovar		13	13.0	13	Ó
			3753	4245	Darryl Williams		1	1.0	1	Ō
			234.6	265.3 42-267	BENGALS		175	14.6	61	1
			3915	4512	OPPONENTS		307	17.1	74	2
			586-334	602-364		O YDS AVG	NET TE	3 IN-20	LG	BLK.
			57.0	60.5 12	Lee Johnson 6			4 26		0
				64-38.4	Doug Pelfrey BENGALS			0 4 26		0
			38.3	33.3	OPPONENTS6					1
			103-835	116-1143	PUNT RETURNS	NO FC	YDS	AVG	LG	TD
			23-14 37	27-12 37	Corey Sawyer			6.4	21	0
			7	10	Eric Bieniemy			6.7	10	0
			29	25	Carl Pickens	5 2		-0.4	4	0
Returns			1	2	Thomas Bailey		0	_	_	0
SCORE	BY PE	RIODS	1 2 3	4 OT PTS	Jeff Query BENGALS		0 103	4.9	21	0
BENGALS.			52 99 93	102 3 349	OPPONENTS			5.7	19	0
OPPONEN	TS		70 131 56	114 3 374	KICKOFF RETUR		YDS	AVG	LG	TD
SCORIN	IG	TD TD-R T	D-P TD-Rt K-PAT	FG S PTS	David Dunn		1092	21.8	45	0
Doug Pelfre	эу	0 0	0 0 34-34	29-36 0 121	Jeff Hill		454	26.7	55	0
Carl Picken			17 0 —	— 0 102	Eric Bieniemy		168	21.0	34	0
Darnay Sco			5 0 — 4 0 —	- 0 30 - 0 24	Corey Sawyer		50	25.0	28	0
Tony McGe Eric Bienier			0 0 —	— 0 24 — 0 18	James Joseph Kimo von Oelhoffen		17 10	17.0 10.0	17 10	0
Harold Gree		3 2	1 0 —	- 0 18	Andre Collins		-3	-3.0	-3	0
Jeff Blake			0 0 —	— 0 14	BENGALS	80	1788	22.4	62	0
David Dunr			1 0 —	- 0 6	OPPONENTS	65	1475	22.7	64	0
Roger Jone Melvin Tute			0 1 —	$\begin{array}{cccc} - & 0 & 6 \\ - & 0 & 6 \end{array}$	FIELD GOALS	1-19 2	0-29 30	-39 4	40-49	50+
Darryl Willia			0 0 —	_ 1 2	Doug Pelfrey	0-0	8-9 10)-11 1	10-14	1-2
(team)		–		— 1 2	BENGALS	0-0			10-14	1-2
BENGALS.				29-36 2 349					8-13	2-4
OPPONEN				38-49 0 374						
OPPONEN		onversions	∍ Jeπ Blake.	BENGALS 1-3,	49N), (—), (28G, 45N), (45G, 28G, 48G), (33G	(346, 436, 446 6, 49G, 27G). <i>(</i> 2	j, (31G, 23 27G), (31G	o), (376). (28G)	i, 0311, . (28G	41G), 37G.
OI I OINEIN	. 5 2-5.				39G, 42N), (30G, 22B),		5,, (010	,, (200),	,_00,	
					Opponents: (27G.) (53N 38)	G) (41G) (21G	46G

_									
TD			USU	٩L	STAR	ΓERS			
2 3 2 0 0 0 0 0 0 0 7 10	OFFE WR LOT LG C RG ROT TE WR QB HB FB	Carl Pic Kevin S Scott B Darrick	ckens cargent rumfield Brilz Kozerski, alis alter cGee Scott ke Green			John Co Dan Wil Keith Ri Artie Sn James I	kins ucke nith Francovar McI ones awy nes Wall	on r cis Oona s er, ker	ald
17	DEFEN	ISF*	ST AT	TT	SKS-YDS	INT-YDS	PD	FF	FR-YDS
4 5 0 1 0 1	Steve To Darryl Wi Roger Jo Bracey W James Fr Ricardo M	var lliams nes /alker ancis	77 22 78 20 75 11 60 25 55 10 47 17	99 98 86 85	1-1 1-9 2-8 0-0	1-13 1-1 1-17 4-56	5 10 11 13 6	2	0-0 3-0 0-0 2-9 0-0 1-0

Andre Collins	12 8 4 6 10 10 1 7 2 2 2 0 0 1 1 0 0 2 0 0 0 0 0	62 61 53 44 42 40 39 28 22 16 15 8 4 3 3 3 3 2 1		9 2 8	-30 -61 -22 2-4 2-8 -48 0-0 0-0 0-0 0-0 1-3 0-0 1-3 0-0 0-0 0-0 0-0		2-3 0-0 2-61 0-0 0-0 0-0 1-24 0-0 0-0 0-0 0-0 0-0 0-0 0-0 0-0	6 4 17 0 0 1 9 5 1 1 0 0 1 0 1 0 0 1 0 0 0 0 0 0 0 0 0	0 2 2 2 1 1 0 0 0 0 0 0 0 0 0 0 0 0 0 0		0-0 0-0 0-0 0-0 0-0 1-0 0-0 0-0 1-0 0-0 0
SPECIAL TEAMS	* (ST /	٩T	TT	FF	FR-	YDS	BP	BF	G	BXP
Darryl Williams Adrian Hardy James Joseph Roger Jones Andre Collins Kevin Jefferson David Dunn Chris Shelling Leonard Wheeler Eric Bieniemy Sam Shade Brett Wallerstedt Jeff Hill Doug Pelfrey Greg Truitt Randy Neal Bracey Walker Jeff Cothran John Copeland		.9 .8 .8 .7 .4 .6 .6 .6 .5 .4 .3 .2	4 1 1 0 1 4 1 1 1 1 0 0 0 1 0 0 1 0 0 1 0	14 10 9 8 8 8 7 7 6 5 4 3 2 2 1 1 1 0	0 0 0 0 0 0 0 0 1 1 1 0 0 0 0 0 0 0		0-0 0-0 1-0 0-0 0-0 1-6 0-0 0-0 0-0 0-0 0-0 0-0 0-0 0-0 0-0	1 0 0 0 0 0 0 0 0 0 0 0 0 0 0 0 0 0 0 0		0 0 0 0 0 0 0 0 0 0 0 0 0 0 0 0 0 0 0	0 0 0 0 0 0 0 0 0 0 0 0
MISCELLANEOU									FF	FR	-YDS
Carl Pickens Darnay Scott Jeff Blake David Dunn Harold Green						2 1 1	0 0 0 0	4 2 1 1	0 0 0 0		0-0 0-0 0-0 0-0

PASSING	ATT	CMP	YDS	CMP%	YDS/ATT	TD	TD%	INT	INT%	LG	SKD-YDS	RAT
Jeff Blake	567	326	3822	57.5	6.74	28	4.9	17	3.0	88t	24-152	82.1
David Klingler	15	7	88	46.7	5.87	1	6.7	1	6.7	33	1-10	59.9
Eric Bieniemy	2	0	0	0.0	0.00	0	0.0	0	0.0	_	0-0	39.6
Lee Johnson	1	1	5	100.0	5.00	0	0.0	0	0.0	5	0-0	87.5
David Dunn	1	0	0	0.0	0.00	0	0.0	0	0.0	_	0-0	39.6
BENGALS	586	334	3915	57.0	6.68	29	4.9	18	3.1	88t	25-162	81.1
OPPONENTS	602	364	4512	60.5	7.50	25	4.2	12	2.0	71t	42-267	89.2

^{*} NOTE: All defensive statistics above are press box statistics produced at the games.

Opponents: (27G, 40G, 42N), (29G), (53N, 38G), (41G), (21G, 46G, 36G, 35G), (25G, 47N, 27G, 45N, 33G, 53G), (39N, 36N, 25G, 28G, 38G), (44G, 25G, 36G, 38G, 28G), (37G, 50N, 46G), (40G, 34G, 34G, 23G), (50G, 26G), (41N, 47B, 36G, 39G), (41G), (27G), (37G, 42G, 19G, 35G), (20G, 38N, 25N).

HEAD COACH: DAVE SHULA (GAMES 1-7; RECORD 1-6), BRUCE COSLET (GAMES 8-16: RECORD 7-2)

DATE W-L SCORE OPPONENT ATTENDANCE		BRUCE	COSI	ET (G	AMES 8	3-16; R	ECORE	7-2	!)	
9-8-96 L 14-27 at San Diego 55,880 9-15-96 W 30-15 NEW ORLEANS 45,412 9-29-96 L 10-14 DENVER 51,798 9-29-96 L 10-14 DENVER 51,798 10-6-96 L 27-30 (OT) HOUSTON 44,680 10-13-96 L 10-20 at Pittsburgh 58,875 10-20-96 L 21-28 at San Francisco 63,218 10-27-96 W 28-21 JACKSONVILLE 45,890 11-3-96 W 24-21 at Baltimore 60,743 11-10-96 W 34-24 PITTSBURGH 57,265 11-17-96 L 17-31 at Buffalo 75,549 11-12-96 W 41-31 ATLANTA 44,868 11-24-96 W 41-31 ATLANTA 44,868 12-1-96 L 27-30 at Jacksonville 57,408 12-1-96 W 21-14 BALTIMORE 43,022 12-15-96 W 21-13 at Houston 15,131 12-22-96 W 31-24 INDIANAPOLIS 49,389 TEAM STATISTICS BENGALS OPPONENTS TOTAL FIRST DOWNS 323 317 12-22-96 W 31-24 INDIANAPOLIS 49,389 TEAM STATISTICS 49,389 190 196 Penalty 24,44 109 Penalty 24,44 109 Penalty 24,44 109 Penalty 24,44 109 Penalty 24,44 109 Penalty 25,44 109 Penalty 36,44 109 Penalty 37,44 109 Penalty 38,44 109 Penalty 38,44 109 Penalty 38,44 109 Penalty 38,44 109 Penalty 38,44 109 Penalty 38,44 109 Penalty 38,44 109 Penalty 38,44 109 Penalty 38,44 109 Penalty 38,44 109 Penalty 38,44 109 Penalty 38,44 109 Penalty 38,44 109 Penalty 39,44 109 Penal	DATE	W-L	SCO	RE	OP	PONE	NT	A ⁻	TTENDA	ANCE
9-15-96 W 30-15 NEW ORLÊANS 45,412 9-22-96										
9-29-96 L 10-14 DENVER 51,798 10-6-96 L 27-30 (OT) 44,680 10-13-96 L 10-20 at Pittsburgh 58,875 10-29-96 L 21-28 at San Francisco 63,218 10-27-96 W 28-21 JACKSONVILLE 45,890 11-3-96 W 24-21 at Baltimore 60,743 11-10-96 W 34-24 PITTSBURGH 57,265 11-17-96 L 17-31 at Buffalo 75,549 11-17-96 L 17-31 at Buffalo 75,549 11-12-96 W 24-21 JACKSONVILLE 43,890 11-12-96 W 24-21 JACKSONVILLE 57,408 12-1-96 L 27-30 at JACKSONVILLE 43,020 12-1-96 L 27-30 at JACKSONVILLE 57,408 12-1-96 L 27-30 at JACKSONVILLE 43,022 12-1-96 W 21-13 at Houston 15,131 12-22-96 W 21-13 at Houston 15,131 12-22-96 W 31-24 INDIANAPOLIS 49,389 TEAM STATISTICS BENGALS OPPONENTS TOTAL FIRST DOWNS 332 317 Rushing 114 109 Penalty 28 12 3rd Down Made-Att 102-236 94-214 3rd Down Made-Att 102-236 94-214 3rd Down Pct 41,7 61,5 0VSSESSION AVG 3133 28,27 TOTAL NET YARDS 5225 5469 Avg. Per Game 3,26.6 341,8 TOTAL PIPAs 48,8 TOTAL NET YARDS 5225 5469 Avg. Per Game 3,26.6 341,8 TOTAL NET YARDS 119,8 TOTAL NET YARDS 119,9 TOTAL NET YARDS 14,8 TOTAL NET YARDS 15,225 TOTAL NET YARDS 15,225 TOTAL NET YARDS 15,231 TOTAL NET YARDS 15,232 TOTAL NET YARDS 15,232 TOTAL NET YARDS 15,232 TOTAL NET YARDS 15,232 TOTAL NET YARDS 15,232 TOTAL NET YARDS 15,232 TOTAL NET YARDS 15,232 TOTAL NET YARDS 15,232 TOTAL NET YARDS 15,232 TOTAL NET YARDS 15,232 TOTAL NET YARDS 15,232 TOTAL NET YARDS 15,232 TOTAL NET YARDS 15,232 TOTAL NET YARDS 15,232 TOTAL NET YARDS 15,232 TOTAL NET YARDS 15,232 TOTAL RET YARDS 15,232 TOT										
9-29-96		W	30	-15			_EANS		4	5,412
10-6-96		1	10	-1/			•		5	1 702
10-13-96							N			
10-27-96										
11.3-96		L								
1-11-9-96 W 34-24 PITTSBURGH 57-265										
11-17-96										
11-24-96							KGH			
121-196										
128-96 W 21-13 at Houston 15,131 12-22-96 W 31-24 INDIANAPOLIS 49,389 TEAM STATISTICS BENGLS OPPONENTS TOTAL FIRST DOWNS										
TEAM STATISTICS	12-8-96	W			BA	LTIMO	RE			
TEAM STATISTICS										
TOTAL FIRST DOWNS 332 317 Rushing 1114 109 Passing 190 196 Penalty 28 12 3rd Down: Made-Att 102-236 94-214 3rd Down: Made-Att 5-12 8-13 4th Down Pct 41,7 61.5 POSSESSION AVG 31:33 28:27 TOTAL NET YARDS 5225 5469 Avg. Per Game 326.6 341.8 TOTAL NET YARDS 5225 5469 Avg. Per Game 326.6 341.8 TOTAL NET YARDS 1088 1047 Avg. Per Game 112.1 102.7 TOTAL RUSHING 1793 1643 Avg. Per Game 112.1 102.7 Total Rushes 478 444 NET YARDS PASSING 3432 3826 Avg. Per Game 214.5 239.1 Sacked-Yards Lost 47-294 32-202 Gross Yards 3726 4028 AttCompletions 563-316 571-319 Completion Pct 56.1 55.9 Had Intercepted 16 34 PUNTS-AVG 82-44.3 61-444 NET YARDS RUSHING 19-9 16-10 TOUCHDOWNS 43 42 Rushing 14 15 Passing 25 22 Returns 90-678 102-768 FUMBLES-BALLS LOST 19-9 16-10 TOUCHDOWNS 43 42 Rushing 14 15 Passing 25 22 Returns 45 11 65 139 0 372 OPPONENTS 67 105 86 108 3 369 SCORING TD TD-R TD-P TD-R K-PAT FG S PTS Doug Pelfrey 0 0 0 0 41-41 23-28 0 110 Carl Pickens 12 0 12 0 - 0 0 54 Damay Scott 5 0 5 0 - 0 0 0 24 FUSHING 1 1 0 0 - 0 0 0 0 0 0 0 0 0 0 0 0 0 0 0	12-22-96	W	31	-24	INL					
Rushing 1114 109 Passing 190 196 Penalty 28 12 3rd Down Edde-Att 102-236 94-214 3rd Down Pct 43.2 43.9 4th Down Pct 41.7 61.5 POSSESSION AVG 31:33 28:27 TOTAL NET YARDS 5225 5469 Avg. Per Game 326.6 341.8 Total Plays 1088 1047 Avg. Per Game 326.6 341.8 Total Plays 1088 1047 Avg. Per Game 112.1 102.7 Total Rushes 48 5.2 NET YARDS RUSHING 1793 1643 Avg. Per Game 112.1 102.7 Total Rushes 478 444 NET YARDS PASSING 3432 3826 Avg. Per Game 214.5 239.1 Sacked-Yards Lost 47-294 32-02 Gross Yards 3726 4028 AttCompletions 566.1	TEAM S	TATIS	TICS	5		BEN	IGALS	(OPPON	ENTS
Pesaing										317
Penalty										
3rd Down Made-Att										
3rd Down Pct. .43.2 43.9 4th Down: Made-Att. 5-12 8-13 4th Down Pct. 41.7 61.5 POSSESSION AVG. 31:33 28:27 TOTAL NET YARDS. 5225 5469 Avg. Per Game 326.6 341.8 1047 Avg. Per Game 326.6 341.8 1047 Avg. Per Play 4.8 5.2 NET YARDS RUSHING 1.1793 1643 Avg. Per Game 112.1 102.7 Total Rushes. 478 444 444 NET YARDS PASSING 3432 3826 Avg. Per Game 214.5 239.1 3829.1 3826 Avg. Per Game									0	
4th Down: Made-Att. 5-12 8-13 4th Down Pct. 41.7 61.5 POSSESION AVG. 31:33 28:27 TOTAL NET YARDS. 5225 5469 Avg. Per Game 326.6 341.8 Total Plays 1088 1047 Avg. Per Play 4.8 5.2 NET YARDS RUSHING 1793 1643 Avg. Per Game 112.1 102.7 Total Rushes. 478 444 NET YARDS PASSING 3432 3826 Avg. Per Game 214.5 239.1 Sacked-Yards Lost 47-294 32-202 Gross Yards 3726 4028 AttCompletions 563-316 571-319 Completion Pct 56.1 55.9 Had Intercepted 16 34 PUNTS-AVG. 82-44.3 61-44 Net Punting Avg. 34.0 38.5 PENAL TIES-YARDS. 90-678 102-768 FUMBLES-SBALLS LOST 19-9 16-10									9	
History Author										
TOTAL NET YARDS .5225 5469 Avg. Per Game .326.6 341.8 Total Plays .1088 1047 Avg. Per Play .4.8 5.2 NET YARDS RUSHING .1793 1643 Avg. Per Game .112.1 102.7 Total Rushes .478 .444 NET YARDS PASSING .3432 .3826 Avg. Per Game .214.5 .239.1 Sacked-Yards Lost .47-294 .32-202 Gross Yards .3726 .4028 AttCompletions .563.316 .571-319 Completion Pct .56.1 .55.9 Had Intercepted .16 .34 PUNTS-AVG .82-44.3 .61-44 Net Punting Avg .34.0 .38.5 PENAL TIES-YARDS .90-678 .102-768 FUMBLES-BALLS LOST .19-9 .16-10 TOUCHDOWNS .43 .42 Rushing .14 .15 Passing .25 .22 R										
Avg. Per Game 326.6 341.8 Total Plays 1088 1047 Avg. Per Play 4.8 5.2 NET YARDS RUSHING 1793 1643 Avg. Per Game 112.1 102.7 Total Rushes 444 NET YARDS PASSING 3432 3826 Avg. Per Game 214.5 239.1 Sacked-Yards Lost 3726 4028 Att. Completions 563-316 571-319 Completion Pct. 56.1 55.9 Had Intercepted 16 34 PUNTS-AVG 82-44.3 61-44.4 NET UNITS-AVG 82-44.3 61-44.4 NET UNITS AVG 82-44.3 61-44.4 NET Punting Avg. 34.0 38.5 PENALTIES-YARDS 90-678 102-768 FUMBLES-BALLS LOST 19-9 16-10 TOUCHDOWNS 4.3 42 Rushing 1.4 155 Passing 2.5 22 Returns 4 5 5 5 5 5 11 65 139 0 372 OPPONENTS 67 105 86 108 3 369 SCORING TD TD-R TD-P TD-R K-PAT FG S PTS Doug Pelfrey 0 0 0 0 41-41 23-28 0 110 Carl Pickens 12 0 12 0 - 0 54 Damay Scott 5 0 5 0 - 0 0 0 41-41 23-28 0 110 Carl Pickens 12 0 12 0 - 0 54 Damay Scott 5 0 5 0 - 0 0 0 24 Eric Bieniemy 2 2 0 0 0 - 0 0 12 Damay Scott 5 0 5 0 - 0 0 0 24 Eric Bieniemy 2 2 0 0 0 - 0 0 12 Damay Scott 5 0 5 0 - 0 0 0 0 12 Damay Scott 5 0 5 0 - 0 0 0 0 24 Damay Scott 5 0 5 0 - 0 0 0 0 24 Damay Scott 5 0 5 0 - 0 0 0 0 0 0 0 0 0 0 0 0 0 0 0										
Total Plays										
Avg. Per Play										
NET YÄRDS RÜSHING										
Avg. Per Game 112.1 102.7 Total Rushes 478 444 NET YARDS PASSING 3432 3826 Avg. Per Game 214.5 239.1 Sacked-Yards Lost 47-294 32-202 Gross Yards 3726 4028 AttCompletions 563-316 571-319 Completion Pct 56.1 55.9 Had Intercepted 16 34 PUNTS-AVG 82-44.3 61-44.4 Net Punting Avg 34.0 38.5 PENALTIES-YARDS 90-678 102-768 FUMBLES-BALLS LOST 19-9 16-10 TOUCHDOWNS 43 42 Rushing 14 15 Passing 25 22 Returns 4 5 SCORE BY PERIODS 1 2 3 4 OT PTS BENGALS .57 111 65 139 0 372 OPPONENTS .67 105 86 108 <t< td=""><td></td><td></td><td></td><td></td><td></td><td></td><td></td><td></td><td></td><td></td></t<>										
NET YARDS PASSING										
Avg. Per Game										444
Sacked-Yards Lost 47-294 32-202 Gross Yards 3726 4028 AttCompletions 563-316 571-319 Completion Pct 56.1 55.9 Had Intercepted 16 34 PUNTS-AVG 82-44.3 61-44.4 Net Punting Avg 34.0 38.5 PENAL TIES-YARDS 90-678 102-768 FUMBLES-BALLS LOST 19-9 16-10 TOUCHDOWNS 43 42 Rushing 14 15 Passing 25 22 Returns 4 5 SCORE BY PERIODS 1 2 3 4 OT PTS SEORING TD TD-R TD-P TD-R K-PAT FG S PTS Doug Pelfrey 0 0 0 44-41 23-28 0 11 Carl Pickens 12 0 12 0 - - 0 74 Ki-Jana Carter 9 8 1 0										
Gross Yards. .3726 4028 Att-Completions .563-316 571-319 Completion Pct. .56.1 55.9 Had Intercepted .16 34 PUNTS-AVG .82-44.3 61-44.4 Net Punting Avg .34.0 38.5 PENALTIES-YARDS. .90-678 102-768 FUMBLES-BALS LOST .19-9 16-10 TOUCHDOWNS .43 42 Rushing .14 .15 Passing .25 .22 Returns .4 .5 SCORE BY PERIODS 1 2 3 4 0T BENGALS .57 111 65 139 0 372 OPONENTS .67 105 86 108 3 369 SCORING TD TD-R TD-P TD-Rt K-PAT FG S PTS Doug Pelfrey .0 .0 .0 41-41 23-28 0 110 Carl Pickens .1 2 .	Avg. Pe	r Game					214.5			
AttCompletions 563-316 571-319 Completion Pct. 56.1 55.9 Had Intercepted 16 34 PUNTS-AVG. 82-44.3 61-44.4 Net Punting Avg. 34.0 38.5 PENALTIES-YARDS. 90-678 102-768 FUMBLES-BALLS LOST. 19-9 16-10 TOUCHDOWNS. 43 42 Rushing 14 15 Passing 25 22 Returns 4 5 SCORE BY PERIODS 1 2 3 4 OT PTS BENGALS 57 111 65 139 0 372 OPPONENTS 67 105 86 108 3 369 SCORING TD TD-R TD-P TD-R K-PAT FG S PTS Doug Pelfrey 0 0 0 41-41 23-28 0 110 Carl Pickens 12 0 12 0 0 0 40 44									3	
Completion Pct. .56.1 55.9 Had Intercepted .16 34 PUNTS-AVG 82-44.3 61-44.4 Net Punting Avg. .34.0 38.5 PENAL TIES-YARDS. .90-678 102-768 FUMBLES-BALLS LOST .19-9 16-10 TOUCHDOWNS .43 .42 Rushing .14 .15 Passing .25 .22 Returns .4 .5 SCORE BY PERIODS .1 2 .3 .4 OT PTS BENGALS .57 111 .65 139 .0 .372 OPPONENTS .67 105 .86 108 .3 .369 368 .08 .0 .3 .369 .0 .0 .0 .4 .4 .0 .7 .7 .0 .0 .0 .4 .7 .7 .7 .0 .0 .0 .4 .4 .0 .7 .7 <td></td> <td></td> <td></td> <td></td> <td></td> <td></td> <td></td> <td></td> <td>57</td> <td></td>									57	
PUNTS-AVG									-	
Net Punting Avg.										
PENALTIES-YÂRDS. 90-678 102-768 FUMBLES-BALTIES LOST. 19-9 16-10 TOUCHDOWNS. 43 42 Rushing. 25 22 Returns. 4 5 SCORE BY PERIODS 1 2 3 4 OT PTS BENGALS. .57 111 65 139 0 372 OPPONENTS 67 105 86 108 3 369 SCORING TD TD-R TD-P TD-Rt K-PAT FG S PTS Doug Pelfrey 0 0 0 41-41 23-28 0 110 Carl Pickens 12 0 0 44-41 23-28 0 110 Carl Pickens 1 2 0 0 44-41 23-28 0 110 Tomy McGe 4 0 - - 0 54 Darray Scott 5 0 5 0 - 0 12									6	
FUMBLES-BALLS LOST 19-9 16-10 TOUCHDOWNS .43 42 Rushing .14 115 Passing .25 22 Returns .4 5 SCORE BY PERIODS 1 2 3 4 OT PTS BENGALS .57 111 65 139 0 372 OPPONENTS .67 105 86 108 3 369 SCORING TD TD-R TD-P TD-R K-PAT FG S PTS Doug Pelfrey .0 0 0 41-41 23-28 0 110 Carl Pickens .12 0 12 0 — — 0 74 Ki-Jana Carter .9 8 1 0 — — 0 54 Darray Scott .5 0 5 0 — — 0 54 Darray McGee .4 0 4 0 — <td></td> <td></td> <td></td> <td></td> <td></td> <td></td> <td></td> <td></td> <td>10</td> <td></td>									10	
TOUCHDOWNS										
Rushing .14 15 Passing .25 22 Returns .4 5 SCORE BY PERIODS 1 2 3 4 OT PTS BENGALS .57 111 65 139 0 372 OPPONENTS .67 105 86 108 3 369 SCORING TD TD-R TD-P TD-Rt K-PAT FG S PTS Doug Pelfrey .0 0 0 41-41 23-28 0 110 Carl Pickens .1 2 0 0 44-41 23-28 0 10 54 Ki-Jana Carter .9 8 1 0 - - 0 54 Ki-Jana Carter .9 8 1 0 - - 0 54 Ki-Jana Carter .9 8 1 0 - - 0 24 Ki-Jana Carter .9 8 1										
Returns										
SCORE BY PERIODS										
BENGALS	Returns						4			5
SCORING TD TD-R TD-P TD-R K-PAT FG S PTS Doug Pelfrey 0 0 0 41-41 23-28 0 110 Carl Pickens 12 0 12 0 — — 0 74 Ki-Jana Carter 9 8 1 0 — — 0 30 Tony McGee 4 0 4 0 — — 0 12 Eric Bieniemy 2 2 0 0 — — 0 12 Jeff Blake 2 2 0 0 — — 0 12 Garrison Hearst 1 0 1 — — 0 12 James Hundon 1 1 0 0 — — 0 6 James Hundon 1 0 0 1 — — 0 6 James Hundon 1 0 0 1 <t< th=""><th>SCORE</th><th>BY PE</th><th>RIO</th><th>DS</th><th>•</th><th>1 2</th><th>3</th><th>4</th><th>OT</th><th>PTS</th></t<>	SCORE	BY PE	RIO	DS	•	1 2	3	4	OT	PTS
Doug Pelfrey	BENGALS.				5	7 111	65	139	0	372
Doug Pelfrey	OPPONEN'	TS			67	7 105			3	369
Carl Pickens 12 0 12 0 — — 0 74 Ki-Jana Carter 9 8 1 0 — — 0 54 Darnay Scott 5 0 5 0 — — 0 54 Darny McGee 4 0 4 0 — — 0 24 Eric Bieniemy 2 2 0 0 — — 0 12 Jeff Blake 2 2 0 0 — — 0 12 Bavid Dunn 2 0 1 1 — — 0 12 Garrison Hearst 1 0 1 0 — — 0 8 Ashley Ambrose 1 0 0 1 — — 0 6 James Francis 1 0 0 1 — — 0 6	SCORIN	G	TD	TD-R	TD-P	TD-Rt	K-PA1	Γ	FG S	PTS
Ki-Jana Carter 9 8 1 0 — — 0 5 4 Darnay Scott 5 0 5 0 — — 0 30 Tony McGee 4 0 4 0 — — 0 12 Jeff Blake 2 2 0 0 — — 0 12 Jerif Blake 2 2 0 0 — — 0 12 David Dunn 2 0 1 1 — — 0 12 Garrison Hearst 1 0 1 0 — — 0 6 Jeff Cothran 1 1 0 0 — — 0 6 James Francis 1 0 0 1 — — 0 6 James Hundon 1 0 0 0 — — 0 6 Brian Milne 1 1 0 0 — — 0 6 Jimmy Spencer 1 0 0 1 — — 0 6 BENGALS 43 14 25 4	Doug Pelfre	y	0	0		0	41-41	1 23	3-28 0	
Damay Scott 5 0 5 0 — — 0 30 Tony McGee 4 0 4 0 — — 0 24 Eric Bieniemy 2 2 0 0 — — 0 12 Jeff Blake 2 2 0 0 — — 0 12 Garrison Hearst 1 0 1 0 — — 0 8 Ashley Ambrose 1 0 0 1 — — 0 6 James Hundon 1 0 0 1 — — 0 6 Brian Milne 1 1 0 0 — — 0 6 BENGALS 43 14 25 4 41-41 23-28 0 372 OPPONENTS 42 15 22 5 40-40 25-30 0 369							-	-		
Tony McGee 4 0 4 0 — — 0 2 2 1 0 — — 0 12 2 1 0 0 — — 0 1 1 2 0 0 — — 0 1 1 0 0 1 — — 0 1 2 0 1 1 0 0 1 — — 0 8 Ashley Ambrose 1 0 0 1 — — 0 6 James Francis 1 0 0 1 — — 0 6 6 James Hundon 1 0 0 — — 0 6 6 Brian Milne 1 0 0 — — 0 6 6 Brian Milne 1 0 0 — — 0 6 6 BENGALS 3 14 25 4 41-41							_	-		
Eric Bieniemy 2 2 0 0 — — 0 12 Jeff Blake 2 2 0 0 — — 0 12 David Dunn 2 0 1 1 — — 0 12 Garrison Hearst 1 0 1 0 — — 0 8 Ashley Ambrose 1 0 0 1 — — 0 6 Jeff Cothran 1 1 0 0 — — 0 6 James Francis 1 0 0 1 — — 0 6 James Hundon 1 0 0 0 — — 0 6 Jammy Spencer 1 0 0 1 — — 0 6 Jemmy Spencer 1 0 0 1 — — 0 6 Jemmy Spencer 1 0 0 1 — — 0 6							_	-		
Jeff Blake 2 2 0 0 — — 0 12 David Dunn 2 0 1 1 — — 0 12 Garrison Hearst 1 0 1 0 — — 0 8 Ashley Ambrose 1 0 0 1 — — 0 6 Jeff Cothran 1 1 0 0 — — 0 6 James Francis 1 0 0 1 — — 0 6 Brian Milne 1 1 0 0 — — 0 6 BENGALS 43 14 25 4 41-41 23-28 0 372 OPPONENTS 42 15 22 5 40-40 25-30 0 369 Two-point conversions: Garrison Hearst, Carl Pickens.							_	_		
David Dunn 2 0 1 1 — — 0 12 Garrison Hearst 1 0 1 0 0 8 Ashley Ambrose 1 0 0 1 — — 0 6 Jeff Cothran 1 1 0 0 — — 0 6 James Francis 1 0 0 1 — — 0 6 Brian Milne 1 1 0 0 — — 0 6 Jimmy Spencer 1 0 0 1 — — 0 6 BENGALS 43 14 25 4 41-41 23-28 0 372 OPPONENTS 42 15 22 5 40-40 25-30 0 369 Two-point conversions: Garrison Hearst, Carl Pickers.	Jeff Blake		2				_	-		
Ashley Ambrose 1 0 0 1 — — 0 6 Jeff Cothran 1 1 0 0 — — 0 6 James Francis 1 0 0 1 — — 0 6 James Hundon 1 0 1 0 — — 0 6 Brian Milne 1 1 0 0 — — 0 6 Jimmy Spencer 1 0 0 1 — — 0 6 BENGALS 43 14 25 4 41-41 23-80 0 369 OPPONENTS 42 15 22 5 40-40 25-30 0 369 Two-point conversions: Garrison Hearst, Carl Pickens.				0		1	_	-	— 0	
Jeff Cothran 1 1 0 0 — — 0 6 James Francis 1 0 0 1 — — 0 6 James Hundon 1 0 1 0 — — 0 6 Brian Milne 1 1 0 0 — — 0 6 Jimmy Spencer 1 0 0 1 — — 0 6 BENGALS 43 14 25 4 41-41 23-28 0 372 OPPONENTS 42 15 22 5 40-40 25-30 0 369 Two-point conversions: Garrison Hearst, Carl Pickens.							_	-		
James Francis 1 0 0 1 — — 0 6 James Hundon 1 0 1 0 — — 0 6 Brian Milne 1 1 0 0 — — 0 6 Jimmy Spencer 1 0 0 1 — — 0 6 BENGALS 43 14 25 4 41-41 23-28 0 372 OPPONENTS 42 15 22 5 40-40 25-30 0 369 Two-point conversions: Garrison Hearst, Carl Pickens.							-	-		
James Hundon 1 0 1 0 — — 0 6 Brian Milne 1 1 0 0 — — 0 6 Jimmy Spencer 1 0 0 1 — — 0 6 BENGALS 43 14 25 4 41-41 23-28 0 372 OPPONENTS 42 15 22 5 40-40 25-30 0 369 Two-point conversions: Garrison Hearst, Carl Pickens.							-	-		
Brian Milne 1 1 0 0 — — 0 6 Jimmy Spencer 1 0 0 1 — 0 6 BENGALS 43 14 25 4 41-41 23-28 0 376 OPPONENTS 42 15 22 5 40-40 25-30 0 369 Two-point conversions: Garrison Hearst, Carl Pickens.								_		
Jimmy Spencer 1 0 0 1 0 6 BENGALS 43 14 25 4 41-41 23-28 0 372 OPPONENTS 42 15 22 5 40-40 25-30 0 369 Two-point conversions: Garrison Hearst, Carl Pickens								_		
BENGALS	Jimmy Sper	ncer	1				_	-		
OPPONENTS42 15 22 5 40-40 25-30 0 369 Two-point conversions: Garrison Hearst, Carl Pickens.	BENGALS.		43							372
	OPPONEN'	TS	42	15	22	5	40-40	25	5-30 0	369
	Two-noi	nt co	nve	rsion		rrison	Hears	t, C	Carl Pic	ckens.

RECORD: 8-8-0

RE	CUR	KD.	შ- შ)-U		
RUSHING		ATT	YDS	AVG	LG	TD
Garrison Hearst			847		24	0
Jeff Blake			317			2
Eric Bieniemy Ki-Jana Carter			269 264			8
Jeff Cothran			44			1
Erik Wilhelm			24 22			0 1
Brian Milne Darnay Scott			4			0
Carl Pickens		2	2	1.0	2	0
BENGALS OPPONENTS			1793 1643		33t 45t	14 15
RECEIVING		REC	YDS		LG	TD
Carl Pickens			1180			12
Darnay Scott			833	14.4	50t	5
Tony McGee			446		22	4
David Dunn Eric Bieniemy			509 272		40 42	1
Ki-Jana Cartér		22	169	7.7	20	1
Garrison Hearst			131 79		40 17	1
Marco Battaglia Jeff Cothran			49		14	0
Brian Milne		3	29	9.7	15	0
Troy Sadowski			15 14		8 14t	0 1
James Hundon BENGALS			3726			25
OPPONENTS		319	4028	12.6	57	22
INTERCEPTIONS		NO	YDS	-	LG	TD
Ashley Ambrose Jimmy Spencer		8	63 48			1
Steve Tovar			42		24	0
James Francis		3	61	20.3	42t	1
Bracey Walker			35 10			0
Greg Myers Rod (Roderick) Jones			2			0
Bo Orlando		2	C	0.0	0	0
Corey Sawyer			30			0
Roger Jones Gerald Dixon			10			0
Dan Wilkinson			7			0
Jevon Langford BENGALS			308		0 42t	0
OPPONENTS			172			1
PUNTING NO	YDS	AVG	NET	TB IN-2	20 LG	BLK.
Lee Johnson 80	3630 4	45.4 4.0	34.4 4.0		6 67 0 4	1
Doug Pelfrey 1 BENGALS 82	3634	44.3	34.0	0 17 1	6 67	1
OPPONENTS 61	2706	44.4	38.5	7 2	20 65	0
PUNT RETURNS	NO	FC	YDS	-		
Corey SawyerGreg Myers	15	5 2	11 ⁷ 5			
David Dunn		1	5			
James Hundon		0	-			0
Carl Pickens BENGALS		0 8	21	2 2.0 7 6.6		
OPPONENTS		6	50			0
KICKOFF RETURN	IS	NO	YDS	AVG	LG	TD
David Dunn		35	782	00.4	90t	1
Corey Sawyer James Hundon		12 10	241 237		33 31	0
Jeff Hill			173			0
Troy Sadowski		2	7			0
Marco Battaglia Jeff Cothran		1	11			0
BENGALS		70	1459	20.8		1
OPPONENTS			1642		95t	1
FIELD GOALS	1-19		7.7	30-39	40-49	50+
Doug Pelfrey BENGALS			7-7 7-7	10-11 10-11	5-9 5-9	0-0 0-0
OPPONENTS	0-0	0	9-9	6-7	9-12	1-2
				220 240	250	0711
Doug Pelfrey: (27G	35G,	47G),	(), (336, 210	J, JOG,	3/N),
Doug Pelfrey: (276 (44G), (42G, 31G, 40N), (1 (30G), (36G, 20G), (42B, 2	6, 35G, 19G), (– 2G 340	47G), -), (—) 3) (49N	(—), (, (41G, J. 23G	49G, 340 26G) <i>(4</i> 7	3, 33G, 6), (32G N) <i>(250</i>	37N), , 34G), 31

USUAL STARTERS OFFENSE DEFENSE Carl Pickens John Copeland LDE Willie Anderson, Dan Wilkinson RDT Tim Johnson Artie Smith Melvin Tuten Rich Braham RDE Darrick Brilz Ken Blackman, James Francis MLB Steve Tovar Scott Brumfield RLB Ricardo McDonald Joe Walter Tony McGee Darnay Scott Ashley Ambrose Jimmy Spencer Bracey Walker LCB RCB SS Jeff Blake Garrison Hearst FS Bo Orlando

ST AT TT SKS-YDS INT-YDS PD FF FR-YDS

WR

LOT

LG

ŘG

ROT TE WR

QB HB

DEFENSE*

Lee Johnson.

Randy Neal . Jeff Cothran.

Jevon Langford.

Doug Pelfrey . Corey Sawyer

Bracey Walker Jeff Hill

Jeff Cothran

Steve Tovar	30 12 8 13 8 15 6 7 3 6 6 7 4 8 6 1 2 4	104 84 70 70 63 61 50 44 41 41 38 26 24 24 21 18 15		3 5 3.5-5 2.5 3-1 1.5-1	-22 8.5	4-42 2-0 3-61 2-35 5-48 0-0 8-63 1-7 0-0 0-0 1-0 0-0 1-10 2-10 0-0 0-0	11 7 6 4 22 1 24 3 2 6 10 1 1 1 1 3 0 0	0 1 1 1 0 1 1 0 0 1 1 0 0 0 0 0 0 0 0 0	0-0 0-0 3-0 0-0 1-59 0-0 1-0 0-0 0-0 1-0 0-0 1-0 0-0 0-0 0-0
Rod Jones (Roderick) 13 Roger Jones7	1 1	14 8			0-0 0-0	2-2 1-30	4 1	0	0-0 0-0
Sam Shade6 Andre Collins6	2	8 7			0-0 0-0	0-0 0-0	0	0	0-0 0-0
Tim Morabito5	1	6		0.	5-0	0-0	Ō	Ō	0-0
Kenny Davidson1 Leonard Wheeler1	0	1			0-0 0-0	0-0 0-0	0	0	1-0 0-0
SPECIAL TEAMS	*	ST /	ΑT	TT	FF	FR-YDS	BP	BFG	BXP
David Dunn		-	0	9	0	0-0	0	0	0
Tom Tumulty		. 8	1	9	0	0-0	0	0	0
Leonard Wheeler Andre Collins			1	9	0	0-0 0-0	0	0	0
Eric Bieniemy			1	8	0	0-0	0	0	Ö
Greg Myers		. 6	2	8	0	0-0	0	0	0
Rod Jones (Roderick)			1	7	0	0-0	0	0	0
Gerald Dixon Sam Shade			1	6	0	0-0 0-0	0	0	0
Ashley Ambrose			0	5	0	0-0	0	0	0
Bo Orlando			Ō	5	Ō	0-0	Ō	Ō	Ō
Marco Battaglia			0	4	0	1-0	0	0	0
Greg Truitt			0	4	0	0-0	0	0	0
Roger Jones					^				^
James Hundon			2	4	0	0-0 0-0	0	0	0

MISCELLANEOUS DEFENSE*	ST	ΑT	TT	FF	FR-YDS
Carl Pickens	2	0	2	0	0-0
Darnay Scott	2	0	2	0	0-0
Willie Anderson	1	0	1	0	0-0
Marco Battaglia	1	0	1	0	0-0
Rich Braham	1	0	1	0	0-0
Scott Brumfield	1	0	1	0	0-0
David Dunn	1	0	1	0	0-0
Garrison Hearst	1	0	1	1	0-0
Tony McGee	1	0	1	0	0-0

0

0

0

0

0-0 0-0

1-0 0-0 0-0

0-0

0-0 0-0

0 0

0

0

YDS

3624

3726

90 12

CMP%

56.1

53.8 100.0

CMP

308

316

ATT

.549

563

.13

PASSING

Erik Wilhelm. Carl Pickens

Jeff Blake

(32G)

6.60 24

6.92 12.00

TD

1

Opponents: (44N, 42G, 20G, 29G, 20G), (47G, 23G), (51G, 37G, 25G), (—), (40G, 32G, 49G), (33G, 22G), (—), (—), (—), (46G, 42N), (22G), (33G, 54N), (25G, 46G, 40G, 39G, 20G), (45N), (46G, 34N, 42G), (25G), (45N), (45G, 34N, 42G), (45R), (4

NT%

15.4

0.0

6.0

61t

38 12

61t

SKD-YDS

44-278

47-294

32-202

3-16 0-0 61.9 116.7

RAT

80.3

66.1

INT

14

2

16

34

7.7

0.0

OPPONENTS .571 319 4028 3.9 * NOTE: All defensive statistics above are press box statistics produced at the games.

								RE	COF	RD:	7-9-	-0					
	Н	EAD COA	CH: BRUCE (COSLET		RUSH	ING			ATT	YDS	AVG	LG	TD			USU
DATE	W-L	SCORE	OPPONE	NT	ATTENDANCE						1129	4.8	71t			ENSE	<u> </u>
8-31-97	W	24-21	ARIZONA	١	53,644						464	3.6	79t		WR	Carl Pi	ickone
9-7-97	L	10-23	at Baltimo		52,968						234 97	5.2 4.6	16 20t		LOT		Sargent,
9-14-97			— BYE —								32	2.5	20t			Rod Jo	
9-21-97	L	20-38	at Denver		73,871			 1			11	1.4	8	0	LG	Rich B	raham
9-28-97 10-5-97	L	14-31	N.Y. JETS		57,209						6	6.0	6	Ŏ	С	Darrick	
10-5-97	L L	13-21 7-30	at Jackson at Tennes		67,128 17,071						0	0.0	0	0	RG		ackman
10-12-37	Ĺ	10-26	PITTSBUI		60,020						-1	-1.0	-1	0	ROT		Anderson
10-26-97	ī	27-29	at N.Y. Gi		72,584						-6	-6.0	-6	0	TE WR	Tony N Darnay	
11-2-97	W	38-31	SAN DIEC	30	53,754						1966	4.3	79t	23	QB	Jeff Bla	
11-9-97	W	28-13	at Indiana		58,473						2223	4.3	50t	-	HB		a Carter,
11-16-97	L	3-20	at Pittsbur		55,226	RECE	IVING	•		REC	YDS	AVG	LG	TD		Corey	
11-23-97	W	31-26	JACKSON		55,158						797	14.8	77t	5	FB	Brian N	Milne
11-30-97 12-4-97	L W	42-44 41-14	at Philade TENNESS		66,623 49,086						695	13.4	50t				
12-4-37	w	31-24	DALLAS	JLL	60.043						414	12.2	37	6	DEFE	NSE*	ST AT
12-21-97	w	16-14	BALTIMO	RE	50,917						249 414	8.0 15.3	21 39t	0	Sam SI	nade	81 15
TEAM S				NGALS	OPPONENTS						259	9.6	28	0		lyers	
											138	6.0	20	0		McDonald	
					351 141						157	7.5	35	ŏ		Ambrose	
					188						285	17.8	61	2		Francis	
					22						149	12.4	34	1		ımulty Dixon	
					102-227			r			45	11.3	16	0		opeland	
3rd Dov	vn Pct			41.1	44.9						1 3603	1.0 11.9	1 77t	0 21		ul	
					11-16						3668	11.9	83t	30		on Oelhoffe	
					68.8											n Buckner	
					32:04 5682		-	TIONS		NO	YDS	AVG	LG	TD	Jimmy	Spencer	36 2
					355.1						44	11.0	37	0		ovar Ikinson	
					1091						56	18.7 29.0	29	0		Bawyer	
					5.2						29 25	25.0	29 25	0		Collins	
					2223						21	21.0	21	Ö		d Wilson	
					138.9						7	7.0	7	Ö	Bo Orla	ando	20 4
					514	Bo Orlar	ndo			1	3	3.0	3			anville	
					3459 216.2						-2	-2.0	-2			n Mack	
					35-209						183	14.1	37	0		angford	
					3668						26	2.9	18	-		do Stalling: Purvis	
			5		542-309	PUNT	ING	NO	YDS	AVG	NET 1	ΓB IN-20) LG	BLK.		rry	
Comple	tion Pct.			59.9	57.0	Lee Joh	nson	81	3471	42.9	35.9	8 27	66	0		Curtis	
					13			81		42.9	35.9	8 27		0		e Lott	
					69-44.7	OPPON	ENTS	69	3082	44.7	40.3	5 21	59	0	SPEC	IAL TE	AMS*
					40.3 107-951	PUNT	RET	URNS	NO	FC	YDS	AVG	LG	TD		Collins	
					23-10	Grea My	/ers		26	19	201	7.7	18	0		nade	
					48						201	7.7	18			Dixon	
					15	OPPON	ENTS		35	10	407	11.6	85t	2	Steve 7	ovar	
					30	KICK	OFF R	ETUR	NS	NO	YDS	AVG	LG	TD		ruitt	
Returns	3			2	3					34	789	23.2	102t	1		lyers	
SCORE	BY PE	RIODS	1 2	3	4 OT PTS						487	25.6	85	ò		Sawyer Battaglia	
BENGALS.			77 110	80 8	88 0 355						169	16.9	28	Ō		anville	
OPPONEN	TS		65 108	90 14	42 0 405						182	30.3	58	0		eniemy	
SCORIN	IG	TD TD-R	TD-P TD-Rt	K-PAT	FG S PTS			r			72	18.0	24	0		Bush	
Doug Pelfre	-				12-16 0 77						9 1708	9.0 23.1	4004	0		ndo	
Corey Dillor				—	— 0 60						1406	21.0	102t 45	1		rry	
Ki-Jana Ca				_	- 0 42									-		umulty McDonald	
		6 0		_	— 0 38	FIELD			1-1				40-49	50+		Curtis	
Carl Picken				_	— 0 30						4-4	3-3	5-7	0-2		Hundon	
Darnay Sco				_	- 0 30						4-4 7-8	3-3	5-7	0-2		nkins	
Jeff Blake				_	- 0 18 - 0 12							8-10	8-10	0-0		ul	
Eric Bienier David Dunn				_	- 0 12 - 0 12	Doug	Peltre	ey: (38G)), (46G, :	51N, 43	3N, 46B),	(56N, 38	G, 43G	i), (—),		ce Wright.	
James Hun				_	- 0 12 - 0 12	(—), (— (44G).), (33G),	, (—), (27	G), (—),	(20G),	(20G), (-	—), (26G,	40G),	(42G),		1ilne	
Brian Milne				_	- 0 12	` '		- / \ /27	C 22C	410)	(250) (4	4C 2CNI)	(27NI)	(AON)	MISC	ELLAN	EOUS
Marco Batta				_	— 0 6			• (—), (37 5), (43G, 3							David [Ounn	
John Copel					- 0 6			i), (43G, 1 6, 29G, 25							Darnay	Scott	
BENGALS.					12-16 0 355	200), (2	. 0, 000	, 200, 20	٥,, ر٥٥٥	, 200,	J. J, (,, ₍ 200),	(1.114).		Kevin S	Sargent	
OPPONEN					24-29 0 405	1										nderson	
		onversion	ns: Tony M	IcGee. I	BENGALS 1-3,	1										eniemy	
OPPONEN'	15 0-3.					I										ackman Carter	
PASSIN	G		ATT CMF	YD:	S CMP%	YDS/ATT	TD	TD%	INT	INT%	6 LG	SKD-	YDS	RAT		Hundon	
						6.70	8	2.5	7	2.2			-244	77.6		kens	
						7.95	13	2.5 7.0	2	1.1			7-43	106.9		Brilz	
					0 0.0	0.00	0	0.0	0	0.0			0-0	39.6			
						7.15	21	4.2	9	1.8		46	-287	88.3			
						6.77	30	5.5	13	2.4			-209	86.2			

	PPONENTS 542	309	3668	57.0	6.77
*	NOTE: All defensive statistics above	are press	box statisti	ics produced	at the games.

	<u>USUAL S</u>	TART	ERS
OFFE	NSE	DEFE	NSE
WR	Carl Pickens	LDE	John Copeland
LOT	Kevin Sargent,	NT	Kimo von Oelhoffen
	Rod Jones	RDE	Dan Wilkinson
LG	Rich Braham	LOLB	James Francis
С	Darrick Brilz	LILB	Tom Tumulty
RG	Ken Blackman	RILB	Ricardo McDonald
ROT	Willie Anderson	ROLB	Gerald Dixon
TE	Tony McGee	LCB	Ashley Ambrose
WR	Darnay Scott	RCB	Jimmy Spencer
QB	Jeff Blake	SS	Sam Shade
HB	Ki-Jana Carter,	FS	Greg Myers
	Corey Dillon		

												—
DEFENSE*	ST	ΑT	TT	SK	S-Y	DS	INT-	YDS	PD	FF	FR	-YDS
Greg Myers 67 Ricardo McDonald 50 Ashley Ambrose 57 James Francis 46 Tom Tumulty 40 Gerald Dixon 41 John Copeland 35 Titlo Paul 41 Kimo von Oelhoffen 32 Brentson Buckner 32 Jimmy Spencer 36 Steve Tovar 30 Dan Wilkinson 24 Corey Sawyer 28 Andre Collins 25 Reinard Wilson 22 Bo Orlando 20 Billy Granville 16 Tremain Mack 14 Jevon Langford 9 Ramondo Stallings 6 Andre Purvis 2 Tim Terry 2 Canute Curtis 2 Anthone Lott 1 SPECIAL TEAMS*		15 14 2 11 16 9 14 7 10 7 2 6 10 3 5 2 4 4 4 4 5 0 1 1 0 0 0 1 0 1 0 0 1 0 0 0 1 0 0 0 1 0 0 0 0 0 0 1 0	96 82 64 59 57 56 50 49 48 42 39 38 36 34 24 20 18 14 63 3 3 2		1. 3.5-5 3. 5-5 3. 3. 3.	1-5	1	1-21 1-25 0-0 3-56 1-7 0-0 0-0 0-0 0-0 0-0 0-0 0-0 1-3 0-0 0-0 1-29 0-0 0-0 0-0 0-0	7 6 3 26 6 2 2 1 1 6 0 0 0 12 1 2 13 0 1 4 2 2 1 1 1 0 0 0 0 0 0 0 0 0 0 0 0 0 0 0	100020100020011000000000000000000000000		1-0 0-0 0-0 2-0 1-0 0-0 0-0 2-25 1-0 0-0 0-0 0-0 0-0 0-0 0-0 0-0 0-0 0-0
		-	ST /	٩T	TT	FF	FR.	YDS	BP	_	-G	BXP
Andre Collins Sam Shade Gerald Dixon Steve Tovar. Greg Truitt Greg Myers Corey Sawyer Marco Battaglia Billy Granville Eric Bieniemy Steve Bush Bo Orlando Tim Terry Tom Tumulty Ricardo McDonald. Canute Curtis James Hundon Mike Jenkins Tito Paul Lawrence Wright Brian Milne			15 15 17 7 5 4 4 3 3 3 2 2 2 2 1 1 1 1 1 1 1 1 1 1 1 1 1	2 2 0 1 0 1 1 0 0 0 0 0 0 0 0 1	19 17 15 8 7 6 5 4 4 3 3 3 3 2 1 1 1 1 1 1 1 1 1 1 1 1 1 1 1	0 1 0 0 0 0 0 0 0 0 0 0 0 0 0 0 0 0 0 0		0-0 0-0 0-0 0-0 0-0 0-0 0-0 0-0 0-0 0-0	0 0 0 0 0 0 0 0 0 0 0 0 0 0 0 0 0 0 0		0 0 0 0 0 0 0 0 0 0 0 0 0 0 0 0 0 0 0 0	0 0 0 0 0 0 0 0 0 0 0 0 0 0 0 0 0 0 0 0
David DunnDarnay Scott							3	0 0	TT 3 2	0	ıĸ	0-0 0-0
Kevin Sargent							1 1 1 1 1	1 0 0 0 0 0	2 1 1 1 1 1 1 1 1	0 0 0 0 0 0		0-0 0-0 0-0 0-0 0-0 0-0 0-0 0-0

R	-7-2	•) i:		-		0
11	ᆨᆨ	•];	• • H		100	10

DATE W-L SCORE OPPONENT ATTENDANCE 96-98		HE	AD COACI	H: BRUCE C	OSLET		
9-13-98 W 34-28 (OT) at Detroit 66,354 9-20-98 L 6-13 at Baltimore 68,154	DATE	W-L	SCORE	OPPONE	NT	ATTENDA	ANCE
9-20-98 L 24-31 at Baltimore 68,154 9-27-98 L 24-31 at Baltimore 68,154 10-4-98				TENNESS	EE		
9-27-98 L 24-31 at Baltimore 68,154 10-4-98					**/		
10.4-98							
10-11-98 W 25-20		L	24-31			О	0,104
10-18-98		W	25-20			5	9 979
10-25-98							
11-8-98		L	10-27				
11-15-98		L					
11-22-98		_					
11-29-98							
12-6-98							
12-13-98		_					
12-20-98							
TEAM STATISTICS							
TOTAL FIRST DOWNS	12-27-98	L	0-35				
Rushing 92 142 Passing 148 152 Penalty 31 16 3rd Down: Made-Att 76-224 89-200 3rd Down Pct 33.9 44.5 4th Down Pct 37.9 44.4 4th Down Pct 37.9 44.4 POSSESSION AVG 28:31 31:29 Avg. Per Game 301.5 360.2 TOTAL NET YARDS 4824 5763 Avg. Per Game 301.5 360.2 Total Plays 979 992 Avg. Per Play 4.9 5.8 NET YARDS RUSHING 1639 2612 Avg. Per Game 102.4 163.3 Total Rushes 405 558 NET YARDS PASSING 3185 3151 Aug. Per Game 199.1 196.9 Sacked-Yards Lost 53-360 28-199 Gross Yards 3545 3350 Att-Completions 521-307 406-233 Completion Pct 58.9	TEAM ST	TATIS'	TICS	BEN	IGALS	OPPON	ENTS
Passing 148 152 Penalty 31 16 3rd Down Made-Att 76-224 89-200 3rd Down Pct 33.9 44.5 4th Down: Made-Att 11-29 4-9 4th Down: Made-Att 11-29 4-9 4th Down: Made-Att 11-29 4-9 4th Down Pct 37.9 44.4 POSSESSION AVG 28:31 31:29 TOTAL NET YARDS 4824 5763 Avg. Per Game 301.5 360.2 Total Plays 979 992 Avg. Per Game 102.4 163.3 RET YARDS RUSHING 1639 2612 Avg. Per Game 102.4 163.3 Total Rushes 405 558 MET YARDS PASSING 3185 3151 Avg. Per Game 199.1 196.9 Sacked-Vards Lost 53-360 28-199 Gross Yards 3545 3350 AttCompletions 521-307 406-233 Completion Pct <td>TOTAL FIRS</td> <td>WOD T</td> <td>VS</td> <td></td> <td>271</td> <td></td> <td>310</td>	TOTAL FIRS	WOD T	VS		271		310
Penalty							
3rd Down: Made-Att 76-224 89-200 3rd Down Pct 33.9 44.5 4th Down: Made-Att 11-29 4-9 4th Down Pct 37.9 44.4 4POSSESION AVG 28.31 31.29 TOTAL NET YARDS 4824 5763 Avg. Per Game 301.5 360.2 Total Plays 979 992 Avg. Per Game 1639 2612 Avg. Per Game 102.4 163.3 Total Rushes .405 558 NET YARDS PASSING 3185 3151 Avg. Per Game 199.1 196.9 Sacked-Yards Lost 53-360 28-199 Gross Yards 3545 3350 Att-Completions 521-307 406-233 Completion Pct 58.9 57.4 Had Intercepted 12 13 PUNTS-AVG 81-44.2 64-44.5 Net Punting Avg 35.2 39.6 PENALTIES-YARDS 69-620 127-1012 FUN							
3rd Down Pct .33.9 44.5 4th Down: Made-Att .11-29 .49 4th Down: Made-Att .11-29 .49 4th Down Pct .37.9 .44.4 POSSESSION AVG .28:31 .31:29 TOTAL NET YARDS .4824 .5763 Avg. Per Game .301.5 .360.2 Total Plays .979 .992 Avg. Per Play .4.9 .58 NET YARDS RUSHING .1639 .2612 Avg. Per Game .102.4 .163.3 Total Rushes .405 .558 NET YARDS PASSING .3185 .3151 Avg. Per Game .199.1 .196.9 Sacked-Vards Lost .53-360 .28-199 Gross Yards .3545 .3350 AttCompletions .521-307 .406-233 Completion Pct .58.9 .57.4 Had Intercepted .12 .13 PUNTS-AVG .81-44.2 .64-45.5 Net Punting Avg .35.2 .39.6 </td <td></td> <td></td> <td></td> <td></td> <td></td> <td>•</td> <td></td>						•	
4th Down: Made-Att 11-29 4.9 4th Down Pct 37.9 44.4 POSSESSION AVG 28:31 31:29 TOTAL NET YARDS 4824 5763 Avg. Per Game 301.5 360.2 Total Plays 979 992 Avg. Per Play 4.9 5.8 NET YARDS RUSHING 1639 2612 Avg. Per Game 102.4 163.3 TOTAL Rushes 405 558 NET YARDS PASSING 3185 3151 Avg. Per Game 199.1 196.9 Sacked-Yards Lost 53-360 28-199 Gross Yards 3545 3350 Att-Completions 521-307 406-233 Completion Pct 58.9 57.4 Had Intercepted 12 13 PUNTS-AVG 81-44.2 64-44.5 Net Punting Avg 35.2 39.6 PENALTIES-YARDS 69-620 127-1012 FUMBLES-BALLS LOST 21-10 12-7 TOUC						8	
4th Down Pct .37.9 44.4 POSSESSION AVG .28.31 31:29 TOTAL NET YARDS .4824 5763 Avg. Per Game .301.5 360.2 Total Plays .979 .992 Avg. Per Play .4.9 5.8 NET YARDS RUSHING .1639 .2612 Avg. Per Game .102.4 .163.3 Total Rushes .405 .558 NET YARDS PASSING .3185 .3151 Avg. Per Game .199.1 .196.9 Sacked-Yards Lost .53-360 .28-199 Gross Yards .3545 .3350 Att-Completions .521-307 406-233 Completion Pct .58.9 .57.4 Had Intercepted .12 .13 PUNTS-AVG .81-44.2 .64-44.5 Net Punting Avg .35.2 .39.6 PENALTIES-YARDS .69-620 .127-1012 FUMBLES-BALLS LOST .21-10 .12-7 TOUCHDOWNS .31 .53							
POSSESSION AVG 28:31 31:29 TOTAL NET YARDS 4824 5763 Avg. Per Game 301:5 360:2 Total Plays 979 992 Avg. Per Play 4.9 5.8 NET YARDS RUSHING 1639 2612 Avg. Per Game 102.4 163.3 Total Rushes 405 558 NET YARDS PASSING 3185 3151 Avg. Per Game 199.1 196.9 Sacked-Vards Lost 53-360 28-199 Gross Yards 3545 3350 Att-Completions 521-307 406-233 Completion Pct 58.9 57.4 Had Intercepted 112 13 PUNTS-AVG. 81-44.2 64-44.5 Net Punting Avg. 35.2 39.6 PENALTIES-YARDS 69-620 127-1012 FUMBLES-BALLS LOST 21-10 12-7 TOUCHDOWNS 31 53 Returns 4 7 SCORING <td< td=""><td></td><td></td><td></td><td></td><td></td><td></td><td></td></td<>							
TOTAL NET YARDS 4824 5763 Avy. Per Game 301.5 360.2 Total Plays 979 992 Avg. Per Play 4.9 5.8 NET YARDS RUSHING 1639 2612 Avg. Per Game 102.4 163.3 Total Rushes 405 558 NET YARDS PASSING 3185 3151 Avg. Per Game 199.1 196.9 Sacked-Yards Lost 53-360 28-199 Gross Yards 3545 3350 AttCompletions 521-307 406-233 Completion Pct 58.9 57.4 Had Intercepted 12 13 PUNTS-AVG 81-44.2 64-45.5 Net Punting Avg 35.2 39.6 PENALTIES-YARDS 69-620 127-1012 FUMBLES-BALLS LOST 21-10 12-7 TOUCHDOWNS 31 53 Returns 20 23 Returns 26 90 66 80 6 <							
Total Plays. 979 992 Avg. Per Play 4.9 5.8 NET YARDS RUSHING 1639 2612 Avg. Per Game 102.4 163.3 Total Rushes. 405 558 NET YARDS PASSING 3185 3151 Avg. Per Game 199.1 196.9 Sacked-Yards Lost 53-360 28-199 Gross Yards 3545 3350 AttCompletions 521-307 406-233 Completion Pct 58.9 57.4 Had Intercepted 112 13 PUNTS-AVG 81-44.2 64-44.5 Net Punting Avg 35.2 39.6 FUNALTIES-YARDS 69-620 127-1012 FUMBLES-BALLS LOST 21-10 12-7 TOUCHDOWNS 31 53 Rushing 77 23 Resturns 4 77 SCORE BY PERIODS 1 2 3 4 OT PTS BENGALS 26 90 66 80 6 268 OPPONENTS 113 143 99 97 0 452 SCORING TD TD-R TD-P TD-R K-PAT FG S PTS Doug Pelfrey 0 0 0 0 21-21 19-27 0 78 Damay Scott 7 0 7 0 1 0 22 Carl Pickens 5 0 5 0 0 2 Carl Pickens 5 0 5 0 0 2 Carl Pickens 5 0 5 0 0 2 Carl Pickens 5 0 5 0 0 0 2 Carl Pickens 5 0 5 0 0 0 2 Carl Pickens 5 0 5 0 0 0 2 Carl Pickens 5 0 5 0 0 0 2 Carl Pickens 5 0 5 0 0 0 0 2 Carl Pickens 5 0 5 0 0 0 0 2 Carl Pickens 5 0 5 0 0 0 0 2 Carl Pickens 5 0 5 0 0 0 0 2 Carl Pickens 5 0 5 0 0 0 0 2 Carl Pickens 5 0 5 0 0 0 0 2 Carl Pickens 5 0 5 0 0 0 0 2 Carl Pickens 5 0 5 0 0 0 0 2 Carl Pickens 5 0 5 0 0 0 0 0 0 Carl Pickens 5 0 5 0 0 0 0 0 Carl Pickens 5 0 5 0 0 0 0 0 Carl Pickens 5 0 5 0 0 0 0 0 Carl Pickens 5 0 5 0 0 0 0 0 Carl Pickens 5 0 5 0 0 0 0 0 Carl Pickens 5 0 5 0 0 0 0 0 Carl Pickens 5 0 5 0 0 0 0 0 Carl Pickens 5 0 5 0 0 0 0 0 0 Carl Pickens 5 0 5 0 0 0 0 0 0 Carl Pickens 5 0 5 0 0 0 0 0 0 Carl Pickens 5 0 5 0 0 0 0 0 0 Carl Pickens 5 0 5 0 0 0 0 0 0 Carl Pickens 5 0 5 0 0 0 0 0 0 0 Carl Pickens 5 0 5 0 0 0 0 0 0 0 0 0 0 0 0 0 0 0 0							
Avg. Per Play 4.9 5.8 NET YARDS RUSHING 1639 2612 Avg. Per Game 102.4 1633 Total Rushes .405 558 NET YARDS PASSING .3185 3151 Avg. Per Game .199.1 196.9 Sacked-Yards Lost .53-360 28-199 Gross Yards .3545 3350 AttCompletions .521-307 406-233 Completion Pct .58.9 57.4 Had Intercepted .12 13 PUNTS-AVG .81-44.2 64-44.5 Net Punting Avg .35.2 39.6 PENALTIES-YARDS .69-620 127-1012 FUMBLES-BALLS LOST .21-10 127-1012 TOUCHDOWNS .31 53 Rushing .7 23 Passing .20 23 Returns .4 7 SCORE BY PERIODS 1 2 3 4 OT PTS BENGALS .26 90<							
NET YÂRDS RUŚHING 1639 2612 Avy. Per Game 102.4 163.3 Total Rushes .405 558 NET YARDS PASSING .3185 3151 Avy. Per Game .199.1 196.9 Sacked-Yards Lost .53-360 228-199 Gross Yards .3545 3350 AttCompletions .521-307 406-233 Completion Pct .58.9 57.4 Had Intercepted .12 13 PUNTS-AVG .81-44.2 64-44.5 Net Punting Avg .35.2 39.6 PENALTIES-YARDS .69-620 127-1012 FUMBLES-BALLS LOST .21-10 127-1012 TOUCHDOWNS .31 53 Rushing .7 23 Passing .20 23 Returns .4 7 SCORE BY PERIODS 1 2 3 4 0T SECORING TD TD-R TD-R K-PAT FG S PTS Do							
Avg. Per Game							
Total Rushes .405 558 NET YARDS PASSING .3185 3151 Avg. Per Game .199.1 196.9 Sacked-Yards Lost .53-360 28-199 Gross Yards .3545 3350 AttCompletions .521-307 406-233 Completion Pct .58.9 57.4 Had Intercepted .12 13 PUNTS-AVG .81-44.2 64-44.5 Net Punting Avg .35.2 39.6 PENALTIES-YARDS .69-620 127-1012 FUMBLES-BALLS LOST .21-10 12-7 TOUCHDOWNS .31 53 Rushing .7 23 Resurns .4 .7 SCORE BY PERIODS 1 2 3 4 OT PTS BENGALS .26 90 66 80 6 268 OPPONENTS .113 143 99 97 0 452 SCORING TD TD-R TD-P TD-R							
NET YARDS PASSING 3185 3151 Avg. Per Game 199.1 196.9 Sacked-Yards Lost 53-360 28-199 Gross Yards 3545 3350 AttCompletions 521-307 406-233 Completion Pct 58.9 57.4 Had Intercepted 12 13 PUNTS-AVG 81-44.2 64-44.5 Net Punting Avg 35.2 39.6 PENALTIES-YARDS 69-620 127-1012 FUMBLES-BALLS LOST 21-10 127-1012 FUMBLES-BALLS LOST 21-10 127-23 Passing 7 23 Passing 20 23 Rushing 7 23 Passing 20 23 Returns 4 7 75 SCORE BY PERIODS 12 3 4 0T PTS BENGALS 26 90 66 80 6 268 OPPONENTS 113 143 99 97 </td <td></td> <td></td> <td></td> <td></td> <td></td> <td></td> <td></td>							
Avg. Per Game							
Sacked-Yards Lost 53-360 28-199 Gross Yards .3545 3350 AttCompletions .521-307 406-233 Completion Pct .58.9 57.4 Had Intercepted .12 13 PUNTS-AVG .81-44.2 64-44.5 Net Punting Avg .35.2 39.6 PENALTIES-YARDS .69-620 127-1012 FUMBLES-BALLS LOST .21-10 12-7 TOUCHDOWNS .31 53 Rushing .7 23 Passing .20 23 Returns .4 .7 SCORE BY PERIODS 1 2 3 4 0T SCORING 10 12 3 4 0T PTS BENGALS .26 90 66 80 6 26 90 66 80 6 26 90 66 80 6 26 90 66 80 6 26 90 66 80							
Att-Completions							
Completion Pct							3350
Hadintercepted						40	
PUNTS-AVG. 81-44,2 64-44,5 Net Punting Avg. 35.2 39.6 PENAL TIES-YARDS. 69-620 127-1012 FUMBLES-BALLS LOST. 21-10 12-7 TOUCHDOWNS 31 53 Rushing 7 23 Passing. 20 23 Returns 4 7 SCORE BY PERIODS 1 2 3 4 OT PTS BENGALS. 26 90 66 80 6 268 OPDONENTS 113 143 99 97 0 452 SCORING TD TD-R TD-R TD-R TD-R FG S PTS Doug Pelfrey 0 0 0 0 1-21 19-27 0 78 Damay Scott 7 0 7 0 - 0 32 Corey Dillon .5 4 1 0 - 0 32 Corey Illon .5 4 </td <td></td> <td></td> <td></td> <td></td> <td></td> <td></td> <td></td>							
Net Punting Avg							
PENALTIES-YARDS 69-620 127-1012 FUMBLES-BALLS LOST 21-10 12-7 TOUCHDOWNS 31 53 Rushing 7 23 Resturns 20 23 Returns 26 90 66 80 6 268 OPPONENTS 113 143 99 97 0 452 SCORING TD TD-R TD-P TD-R K-PAT FG S PTS Doug Pelfrey 0 0 0 21-21 19-27 0 78 Damay Scott 7 0 7 0 - 0 30 Carl Pickens 5 0 5 0 - - 0 30 Damno Gibson 4 0 3 1 - - 0 30 Damon Gibson 4 0 3 1 - - 0 30 Damon Gibson 4 0 3 1 - 0<						04	
FUMBLES-BALLS LOST 21-10 12-7 TOUCHDOWNS 31 53 Rushing 7 23 Passing 20 23 Returns 4 7 SCORE BY PERIODS 1 2 3 4 OT PTS BENGALS 26 90 66 80 6 268 OP 60 80 6 268 OP OP 0 4 4 7 0 4 4 25 90 66 80 6 268 OPPONENTS 113 143 99 97 0 452 4 4 5 26 90 66 80 6 268 OPPONENTS 113 143 99 97 0 452 25 PTS DEDITOR TD-TR						127	
TOUCHDOWNS .31 53 Rushing .7 23 Passing .20 23 Returns .4 .7 SCORE BY PERIODS 1 2 3 4 OT PTS BENGALS .26 90 66 80 6 268 OPONENTS .113 143 99 97 0 452 SCORING TD TD-R TD-P TD-R K-PAT FG S PTS Doug Pelfrey .0 0 0 21-21 19-27 0 78 Damay Scott .7 0 .7 0 .0 0 4 22 0 .0 20 4 22 24 2						121	
Passing .20 23 Returns .4 .7 SCORE BY PERIODS 1 2 3 4 OT PTS BENGALS .26 90 66 80 6 268 OPP ONENTS .113 143 99 97 0 452 SCORING TD TD-R TD-P TD-R K-PAT FG S PTS Doug Pelfrey .0 0 0 0 21-21 19-27 0 78 Damay Scott .7 0 7 0 — — 0 32 Carl Pickens .5 0 5 0 — — 0 32 Corey Dillon .5 4 1 0 — — 0 32 Corey Dillon .5 4 1 0 — — 0 32 Brandon Bennett .2 2 0 0 — — 0 2							
Returns 4 7 SCORE BY PERIODS 1 2 3 4 OT PTS BENGALS _26 90 66 80 6 26 OPPONENTS _113 143 99 97 0 452 SCORING TD TD-R TD-P TD-R K-PAT FG S PTS Doug Pelfrey _0 0 0 21-21 19-27 0 7 Darnay Scott _7 0 7 0 — — 0 32-21 19-27 0 7 8 Carl Pickens _5 5 0 — — 0 32-21 19-27 0 78 Damay Scott _7 0 7 0 — — 0 32 22 0 — — 0 32 22 0 — — 0 32 24 24 24 24 24 24 24 24 24 24 <td></td> <td></td> <td></td> <td></td> <td></td> <td></td> <td></td>							
SCORE BY PERIODS							
BENGALS. 26 90 66 80 6 268 OPPONENTS 113 143 99 97 0 452 SCORING TD TD-R TD-P TD-Rt K-PAT FG S PTS Doug Pelfrey 0 0 0 21-21 19-27 0 7 Darnay Scott .7 0 7 0 — — 0 4 Carl Pickens .5 0 5 0 — — 0 30 Damon Gibson .4 0 3 1 — — 0 30 Damon Gibson .4 0 3 1 — — 0 30 Damon Gibson .4 0 3 1 — — 0 30 Damon Gibson .4 0 3 1 — — 0 1 0 2 0 0 — — 0 1 0 <td></td> <td></td> <td></td> <td></td> <td></td> <td>4 OT</td> <td></td>						4 OT	
OPPONENTS							
Doug Pelfrey .0 0 0 21-21 19-27 0 78 Darnay Scott .7 0 7 0 — — 0 42 Carl Pickens .5 0 5 0 — — 0 32 Corey Dillon .5 4 1 0 — — 0 30 Damon Gibson .4 0 3 1 — — 0 24 Brandon Bennett .2 2 0 0 — — 0 24 Brandon Bennett .2 2 0 0 — — 0 24 Brandon Bennett .2 2 0 0 — — 0 6 James Hundon .1 0 1 0 — — 0 6 Tempin Mack .1 0 0 1 — — 0 6 <td< td=""><td></td><td></td><td></td><td></td><td></td><td></td><td></td></td<>							
Damay Scott .7 0 7 0 — 0 42 Carl Pickens .5 0 5 0 — 0 32 Corey Dillion .5 4 1 0 — 0 30 Damon Gibson .4 0 3 1 — 0 24 Brandon Bennett .2 2 0 0 — 0 1 2 0 0 — 0 6 6 James Hundon 1 0 1 0 0 0 6 6 James Hundon 1 0 0 0 0 6 6 James Hundon 1 0 0 0 6 6 6 James Hundon 1 0 0 0 0 6 6 6 James Hundon 1 0 0 0 6 6 6 James Hundon 1 0 0 0 6 6	SCORING	G	TD TD-R T	D-P TD-Rt	K-PAT	FG S	PTS
Carl Pickens .5 0 5 0 — — 0 32 Corey Dillon .5 4 1 0 — — 0 32 Damon Gibson .4 0 3 1 — — 0 24 Brandon Bennett .2 2 0 0 — — 0 12 Marco Battaglia .1 0 1 0 — — 0 6 Tremain Mack .1 0 1 0 — — 0 6 Tony McGee .1 0 1 0 — — 0 6 Brian Miline .1 1 0 0 — — 0 6 Sam Shade .1 0 0 1 — — 0 6 Sam Shade .1 0 1 0 — — 0 6 Sam Shade .1 0 1 0 — — 0 6 Paul Justin .0 0 0 — — 0 2 BENGALS .31 7 20 4 21-21 <td< td=""><td></td><td></td><td></td><td></td><td>21-21</td><td></td><td></td></td<>					21-21		
Corey Dillon 5 4 1 0 — — 0 30 Damon Gibson 4 0 3 1 — — 0 24 Brandon Bennett 2 2 2 0 0 — — 0 1 2 0 0 — — 0 6 6 6 6 6 7 0 6 6 6 7 0 6 6 7 0 0 — — 0 6 6 7 0 6 8 3 1 0 0 — — 0 6 6 8 3 0 0 1 — — 0 6 6 8 3 0 0 0 — — 0 6 6 8 8 1 0 0 1 — — 0 6 6 8 9					_		
Damon Gibson .4 0 3 1 — 0 24 Brandon Bennett .2 2 0 0 — 0 12 Marco Battaglia .1 0 1 0 — 0 6 James Hundon .1 0 1 0 — 0 6 Tremain Mack .1 0 0 1 — — 0 6 Tony McGee .1 0 1 0 — — 0 6 Corey Sawyer .1 0 0 1 — — 0 6 Sam Shade .1 0 0 1 — — 0 6 Stepfret Williams .1 0 1 — — 0 6 Stepfret Williams .1 0 1 — — 0 2 Paul Justin .0 0 0 — <t< td=""><td></td><td></td><td></td><td></td><td>_</td><td></td><td></td></t<>					_		
Brandon Bennett .2 2 0 0 — — 0 12 Marco Battaglia .1 0 1 0 — — 0 6 James Hundon .1 0 1 0 1 — — 0 6 Tremain Mack .1 0 0 1 — — 0 6 Tony McGee .1 0 1 0 — — 0 6 Brian Milne .1 1 0 0 — — 0 6 Corey Sawyer .1 0 0 1 — — 0 6 Sam Shade .1 0 1 0 — — 0 6 Stepfret Williams .1 0 1 0 — — 0 0 Paul Justin .0 0 0 0 — — 0 2 BENGALS .31 7 20 4 21-21 19-27 0 268 OPPONENTS .53 23 23 7 51-51 27-31 0 452					_		
Marco Battaglia 1 0 1 0 — — 0 6 James Hundon 1 0 1 0 — — 0 6 Tremain Mack 1 0 0 1 — — 0 6 Tony McGee 1 0 1 0 — — 0 6 Brian Milne 1 1 0 0 — — 0 6 Sam Shade 1 0 0 1 — — 0 6 Stepfret Williams 1 0 1 0 — — 0 6 Paul Justin 0 0 0 — — 0 2 BENGALS 31 7 20 4 21-21 19-27 0 268 OPPONENTS 53 23 23 7 51-51 27-31 0 452					_		
James Hundon 1 0 1 0 — — 0 6 Tremain Mack 1 0 0 1 — — 0 6 Tony McGee 1 0 1 0 — — 0 6 Brian Milne 1 1 1 0 0 — — 0 6 Corey Sawyer 1 0 0 1 — — 0 6 Sam Shade 1 0 0 1 — — 0 6 Stepfret Williams 1 0 1 0 — — 0 0 Paul Justin 0 0 0 0 — — 0 2 BENGALS 31 7 20 4 21-21 19-27 0 268 OPPONENTS 53 23 23 7 51-51 27-31 0 452					_		
Tremain Mack 1 0 0 1 — — 0 6 Tony McGee 1 0 1 0 — — 0 6 Brian Milne 1 1 0 0 — — 0 6 Corey Sawyer 1 0 0 1 — — 0 6 Sam Shade 1 0 0 1 — — 0 6 Stepfret Williams 1 0 1 0 — — 0 0 2 — 0 0 2 — 0 0 2 — 0 0 2 — 0 0 2 2 0 2 2 0 2 0 0 2 0 0 0 0 0 0 0 0 0 0 0 0 0 0 0 0 0 0 0					_		
Tony McGee 1 0 1 0 — — 0 6 Brian Milne 1 1 0 0 — — 0 6 Corey Sawyer 1 0 0 1 — — 0 6 Sam Shade 1 0 0 1 — — 0 6 Stepfret Williams 1 0 1 0 — — 0 2 Paul Justin 0 0 0 — — 0 2 BENGALS 31 7 20 4 21-21 19-27 0 268 OPPONENTS 53 23 23 7 51-51 27-31 0 452	Tremain Mad	ck	1 0		_		6
Corey Sawyer 1 0 0 1 — — 0 6 Sam Shade 1 0 0 1 — — 0 6 Stepfret Williams 1 0 1 0 — — 0 6 Paul Justin .0 0 0 0 — — 0 2 BENGALS 31 7 20 4 21-21 19-27 0 268 OPPONENTS 53 23 23 7 51-51 27-31 0 452	Tony McGee		1 0		_		
Sam Shadé 1 0 0 1 — — 0 6 Stepfret Williams 1 0 1 0 — — 0 0 Paul Justin 0 0 0 — — 0 2 BENGALS 31 7 20 4 21-21 19-27 0 268 OPPONENTS 53 23 23 7 51-51 27-31 0 452					_		
Stepfret Williams 1 0 1 0					_		
Paul Justin					_		
BENGALS31 7 20 4 21-21 19-27 0 268 OPPONENTS53 23 23 7 51-51 27-31 0 452					_		
OPPONENTS53 23 23 7 51-51 27-31 0 452					21-21		

Two-point conversions:	Paul Justin, Carl Pickens. BENGALS
2-9, OPPONENTS 1-2.	

RECO	RDF				
RUSHING	ATT	YDS	AVG	LG	TD
Corey Dillon	262	1130	4.3	66	4
Brandon Bennett		243	3.2	17	2
Jeff Blake		103	6.9	18	0
Eric Bieniemy Brian Milne		56 41	3.3 4.1	9 10	0 1
Neil O'Donnell		34	2.6	10	0
Darnay Scott		10	5.0	8	Ö
Damon Gibson		9	9.0	9	0
Michael Blair		4	4.0	4	0
Ki-Jana Carter		4	2.0 2.0	4	0
Carl Pickens Paul Justin		2	2.0	2	0
Brad Costello		Ō	0.0	0	Õ
Eric Kresser		-1	-1.0	-1	0
BENGALS OPPONENTS		1639 2612	4.0 4.7	66 67t	7 23
					-
RECEIVING	REC	YDS	AVG	LG	TD
Carl Pickens		1023	12.5	67t	5
Darnay Scott		817 178	16.0 6.4	70t 41	7 1
Corey Dillon Eric Bieniemy		153	5.7	15	0
Brian Milne		124	4.8	18	Ö
Tony McGee	22	363	16.5	40	1
Damon Gibson		258	13.6	76t	3
James Hundon Marco Battaglia		112 47	11.2 4.7	17 16	1
Brandon Bennett		153	19.1	55	0
Willie Jackson		165	23.6	47	Õ
Stepfret Williams		81	13.5	19t	1
Ki-Jana Carter		25	4.2	8	0
Steve Bush		39 7	9.8 7.0	18 7	0
BENGALS		3545	11.5	76t	20
OPPONENTS		3350	14.4	73t	23
INTERCEPTIONS	NO	YDS	AVG	LG	TD
Sam Shade	3	33	11.0	32	0
Artrell Hawkins		21	7.0	12	Ö
Ashley Ambrose		0	0.0	0	0
Corey Sawyer		58	58.0	58t	1
			400	40	
Brian Simmons		18 11	18.0	18	0
Adrian Ross	1	11	11.0	11	0
	1 1	11 3 0			0
Adrian Ross John Copeland Thomas Randolph BENGALS	1 1 1	11 3 0 144	11.0 3.0 0.0 11.1	11 3 0 58t	0 0 0 0 1
Adrian Ross	1 1 13 12	11 3 0 144 206	11.0 3.0 0.0 11.1 17.2	11 3 0 58t 56	0 0 0 0 1 1
Adrian Ross John Copeland Thomas Randolph BENGALS	1 1 13 12	11 3 0 144 206	11.0 3.0 0.0 11.1	11 3 0 58t 56	0 0 0 1 1
Adrian Ross	11312 6 AVG	11 3 0 144 206 NET 1 35.6	11.0 3.0 0.0 11.1 17.2 TB IN-20 8 14	11 3 0 58t 56 LG 69	0 0 0 0 1 1 1 BLK.
Adrian Ross. John Copeland Thomas Randolph BENGALS OPPONENTS PUNTING NO YDS Lee Johnson Brad Costello 10 495	11312 6 AVG 3 44.7 5 49.5	11 3 0 144 206 NET 1 35.6 32.7	11.0 3.0 0.0 11.1 17.2 TB IN-20 8 14 3 0	11 3 0 58t 56 LG 69 73	0 0 0 0 1 1 1 BLK.
Adrian Ross. John Copeland Thomas Randolph BENGALS OPPONENTS PUNTING Lee Johnson Brad Costello BENGALS 81 3578	11312 6 AVG 3 44.7 5 49.5 3 44.2	11 3 0 144 206 NET 1 35.6 32.7 35.2	11.0 3.0 0.0 11.1 17.2 FB IN-20 8 14 3 0 11 14	11 3 0 58t 56 LG 69 73 73	0 0 0 1 1 1 BLK.
Adrian Ross. John Copeland Thomas Randolph BENGALS OPPONENTS PUNTING Lee Johnson Brad Costello BENGALS 0PPONENTS 495 BENGALS 81 3578 OPPONENTS 64 2850	1 13 12 6 AVG 3 44.7 5 49.5 3 44.2 0 44.5	11 3 0 144 206 NET 1 35.6 32.7 35.2 39.6	11.0 3.0 0.0 11.1 17.2 TB IN-20 8 14 3 0 11 14 4 29	11 3 0 58t 56 LG 69 73 73 72	0 0 0 1 1 1 BLK. 1 1 2 0
Adrian Ross. John Copeland Thomas Randolph BENGALS OPPONENTS PUNTING Lee Johnson Brad Costello BENGALS OPPONENTS 495 BENGALS 81 3578 OPPONENTS 64 2850 PUNT RETURNS NO	1 1312 3 AVG 3 44.7 5 49.5 3 44.2 0 FC	111 3 0 144 206 NET 1 35.6 32.7 35.2 39.6 YDS	11.0 3.0 0.0 11.1 17.2 TB IN-20 8 14 3 0 11 14 4 29 AVG	11 3 0 58t 56 LG 69 73 73 72 LG	0 0 0 1 1 1 BLK. 1 1 2 0
Adrian Ross. John Copeland Thomas Randolph BENGALS. OPPONENTS. PUNTING NO YDS Lee Johnson 69 3083 Brad Costello 10 495 BENGALS 81 3578 OPPONENTS 64 2850 PUNT RETURNS NO Damon Gibson 2	1 1312 6 AVG 3 44.7 5 49.5 3 44.2 0 FC 7 19	111 3 0 144 206 NET 1 35.6 32.7 35.2 39.6 YDS	11.0 3.0 0.0 11.1 17.2 TB IN-20 8 14 3 0 11 14 4 29 AVG 8.1	11 3 0 58t 56 LG 69 73 73 72 LG 65t	0 0 0 1 1 1 BLK. 1 1 2 0 TD
Adrian Ross. John Copeland Thomas Randolph BENGALS. OPPONENTS. PUNTING Lee Johnson	11312 3 44.7 3 49.5 3 44.2 0 FC 7 19 2 3 9 22	111 3 0 1444 206 NET 1 35.6 32.7 35.2 39.6 YDS 218 16 234	11.0 3.0 0.0 11.1 17.2 IB IN-20 8 14 3 0 11 14 4 29 AVG 8.1 8.0 8.1	11 3 0 58t 56 LG 69 73 73 72 LG 65t 10 65t	0 0 0 1 1 1 BLK. 1 1 2 0 TD
Adrian Ross. John Copeland Thomas Randolph BENGALS OPPONENTS. PUNTING Lee Johnson Brad Costello BENGALS OPPONENTS Lee Johnson 69 3083 Brad Costello 10 495 BENGALS 81 3578 OPPONENTS 64 2850 PUNT RETURNS NO Damon Gibson 2 Stepfret Williams.	11312 3 44.7 3 49.5 3 44.2 0 FC 7 19 2 3 9 22	111 3 0 144 206 NET 1 35.6 32.7 35.2 39.6 YDS 218 16	11.0 3.0 0.0 11.1 17.2 FB IN-20 8 14 3 0 11 14 4 29 AVG 8.1 8.0	11 3 0 58t 56 LG 69 73 73 72 LG 65t 10	0 0 0 1 1 1 BLK. 1 1 2 0 TD
Adrian Ross. John Copeland Thomas Randolph BENGALS. OPPONENTS. PUNTING Lee Johnson	11312 3 44.7 3 49.5 3 44.2 0 FC 7 19 2 3 9 22	111 3 0 1444 206 NET 1 35.6 32.7 35.2 39.6 YDS 218 16 234	11.0 3.0 0.0 11.1 17.2 IB IN-20 8 14 3 0 11 14 4 29 AVG 8.1 8.0 8.1	11 3 0 58t 56 LG 69 73 73 72 LG 65t 10 65t	0 0 0 1 1 1 BLK. 1 1 2 0 TD
Adrian Ross. John Copeland Thomas Randolph BENGALS. OPPONENTS. PUNTING NO YDS Lee Johnson .69 3083 Brad Costello .10 495 BENGALS .81 3578 OPPONENTS .64 2850 PUNT RETURNS NO Damon Gibson .2 Stepfret Williams BENGALS .2 OPPONENTS .3	1 13 12 13 14.5 15 15 15 15 15 15 15 15 15 15 15 15 15	111 3 0 1444 206 NET 1 35.6 32.7 35.2 39.6 YDS 218 16 234 503	11.0 3.0 0.0 11.1 17.2 FB IN-20 3 0 11 14 4 29 AVG 8.1 8.0 8.1 14.0	11 3 0 58t 56 LG 69 73 73 72 LG 65t 10 65t 87t	0 0 0 1 1 1 BLK. 1 1 2 0 TD 1 0
Adrian Ross. John Copeland Thomas Randolph BENGALS OPPONENTS. PUNTING Lee Johnson 69 3083 Brad Costello 10 495 BENGALS 81 3578 OPPONENTS 64 2850 PUNT RETURNS NO Damon Gibson 2 Stepfret Williams. BENGALS 2 OPPONENTS 3 KICKOFF RETURNS Tremain Mack Damon Gibson.	1 13 14.7 15 16 17 17 19 17 17 19 17 17 19 17 17 17 17 17 17 17 17 17 17 17 17 17	111 3 0 144 206 NET 1 35.6 32.7 35.2 39.6 YDS 218 16 234 503 YDS 1165 372	11.0 3.0 0.0 11.1 17.2 FB IN-20 8 14 3 0 11 14 4 29 AVG 8.1 14.0 8.1 14.0 AVG	11 3 0 58t 56 LG 69 73 73 72 LG 65t 10 65t 87t LG 97t 30	0 0 0 0 1 1 1 BLK. 1 1 2 0 TD 1 1 1 1 TD
Adrian Ross. John Copeland Thomas Randolph BENGALS OPPONENTS. PUNTING Lee Johnson	1 1 1 1 1 1 1 1 1 1 1 1 1 1 1 1 1 1 1	111 3 0 144 206 NET 1 35.6 32.7 35.6 32.7 39.6 YDS 218 16 234 503 YDS 1165 372 87	11.0 3.0 0.0 11.1 17.2 IB IN-20 8 14 3 0 11 14 4 29 AVG 8.1 14.0 AVG 25.9 21.9 17.4	111 3 0 0 58t 56	0 0 0 0 1 1 1 BLK. 1 1 2 0 0 TD 1 1 1 1
Adrian Ross. John Copeland Thomas Randolph BENGALS OPPONENTS. PUNTING NO BENGALS Brad Costello 10 495 BENGALS BRAGALS	11	111 3 0 0 144 206 NET 1 35.6 32.7 35.2 39.6 YDS 218 166 234 503 YDS 1165 372 87 61	11.0 3.0 0.0 11.1 17.2 IB IN-20 8 14 3 0 11 14 4 29 AVG 8.1 8.0 8.1 14.0 AVG 25.9 21.9 21.9	111 3 0 0 58t 56	0 0 0 0 1 1 1 1 8LK. 1 1 2 0 0 TD 1 1 0 1 1 1 1 1 0 0 1 1 1 1 1 1 1 1 1
Adrian Ross. John Copeland Thomas Randolph BENGALS OPPONENTS. PUNTING Lee Johnson .69 3083 Brad Costello .10 495 BENGALS .81 3578 OPPONENTS .64 2850 PUNT RETURNS NO Damon Gibson .2 Stepfret Williams. BENGALS .2 OPPONENTS .3 KICKOFF RETURNS Tremain Mack Damon Gibson Eric Bieniemy Brandon Bennett Marco Battaglia	113121312	111 3 0 144 206 NET 1 35.6 32.7 35.6 32.7 39.6 YDS 218 16 234 503 YDS 1165 372 87	11.0 3.0 0.0 11.1 17.2 IB IN-20 8 14 3 0 11 14 4 29 AVG 8.1 14.0 AVG 25.9 21.9 17.4	111 3 0 0 58t 56	0 0 0 0 1 1 1 BLK. 1 1 2 0 0 TD 1 1 1 1
Adrian Ross. John Copeland Thomas Randolph BENGALS OPPONENTS. PUNTING NO BENGALS Brad Costello 10 495 BENGALS 81 3578 OPPONENTS 64 2850 PUNT RETURNS NO Damon Gibson 2 Stepfret Williams BENGALS 2 STepman Gibson BENGALS	1 1 1 1 1 1 1 1 1 1 1 1 1 1 1 1 1 1 1	11 3 0 144 206 NET 1 35.6 32.7 35.2 39.6 YDS 218 165 372 87 61 5 20 1710	11.0 3.0 0.0 11.1 17.2 FB IN-20 8 14 3 0 111 14 4 29 AVG 8.1 14.0 AVG 25.9 21.9 21.9 20.3 5.0 23.8	111 3 0 0 58t 56	0 0 0 1 1 1 1 2 0 0 TD 1 1 1 1 1 1 1 1 1 1 1 1 1 1 1 1 1 1
Adrian Ross. John Copeland Thomas Randolph BENGALS OPPONENTS. PUNTING NO PUNTING BENGALS	1 1 1 1 1 1 1 1 1 1 1 1 1 1 1 1 1 1 1	111 3 0 144 206 NET 1 35.6 32.7 35.2 39.6 YDS 2118 166 234 503 YDS 1165 372 87 61 5 20	11.0 3.0 0.0 11.1 17.2 IB IN-20 8 14 4 29 AVG 8.1 14.0 AVG 25.9 21.9 21.9 20.3 5.0 0.0	111 3 0 0 58t 566 LG 699 73 73 72 LG 65t 87t LG 97t 30 22 21 5 20	0 0 0 1 1 1 BLK. 1 1 2 0 0 TD 1 1 0 1 1 1 1 0 0 1 1 1 0 0 0 0 0 0 0
Adrian Ross. John Copeland Thomas Randolph BENGALS OPPONENTS PUNTING NO BENGALS BIRD ALS BENGALS BIRD ALS BENGALS BIRD ALS BENGALS BIRD ALS BENGALS BENGALS BENGALS BENGALS BENGALS BENGALS BENGALS BENGALS BENGALS BENGALS BENGALS COPPONENTS Tremain Mack Damon Gibson Eric Bieniemy Brandon Bennett Marco Battaglia Stepfret Williams BENGALS OPPONENTS BENGALS B	1 1 1 1 1 1 1 1 1 1 1 1 1 1 1 1 1 1 1	11 3 0 144 206 NET 1 35.6 32.7 35.2 39.6 YDS 218 165 372 87 61 5 5 20 1710 1199	11.0 3.0 0.0 11.1 17.2 IB IN-20 8 14 3 0 11 14 4 29 AVG 8.1 14.0 AVG 25.9 21.9 21.9 20.3 5.0 20.0 23.8 26.1	111 3 0 0 58t 56	0 0 0 1 1 1 1 2 0 0 TD 1 1 1 1 1 1 1 1 1 1 1 1 1 1 1 1 1 1
Adrian Ross. John Copeland Thomas Randolph BENGALS OPPONENTS. PUNTING Lee Johnson	1 1 1 1 1 1 1 1 1 1 1 1 1 1 1 1 1 1 1	11 3 0 144 206 NET 1 35.6 32.7 35.2 39.6 YDS 218 234 503 YDS 1165 372 87 61 5 20 1710 1199	11.0 3.0 0.0 11.1 17.2 IB IN-20 8 14 3 0 11 14 4 29 AVG 8.1 14.0 AVG 25.9 17.4 20.3 5.0 20.0 23.8 26.1	111 3 0 0 58t 56	0 0 0 1 1 1 BLK. 1 1 2 0 0 TD 1 1 0 0 1 1 1 1 0 0 0 1 1 1 0 0 0 1 1 1 0
Adrian Ross. John Copeland Thomas Randolph BENGALS OPPONENTS. PUNTING Lee Johnson	1 1 1 1 1 1 1 1 1 1 1 1 1 1 1 1 1 1 1	111 3 0 144 206 NET 1 35.6 32.7 35.2 39.6 YDS 2188 165 372 87 61 5 20 1710 1199 10-29 14-4 4-4	11.0 3.0 0.0 11.1 17.2 IB IN-20 8 14 4 29 AVG 8.1 14.0 AVG 25.9 21.9 21.9 21.9 22.9 23.8 26.1 30-39	111 3 0 0 58t 56	0 0 0 0 1 1 1 1 2 0 0 TD 1 1 0 0 0 0 0 1 1 0 0 0 0 0 1 1 0 0 0 0 0 1 1 0 0 0 0 0 0 1 50+
Adrian Ross. John Copeland Thomas Randolph BENGALS OPPONENTS PUNTING NO BENGALS BIRDA	1 1 1 1 1 1 1 1 1 1 1 1 1 1 1 1 1 1 1	11 3 0 144 206 NET 1 35.6 32.7 35.2 39.6 YDS 218 16 234 503 YDS 1165 372 87 61 52 1710 1199 199 199 199 199 199 199	11.0 3.0 0.0 11.1 17.2 IB IN-20 8 14 3 0 11 14 4 29 AVG 8.1 14.0 AVG 25.9 21.9 17.4 20.3 5.0 20.0 23.0 23.0 26.1 30.0	111 3 3 0 58t 56 LG 69 73 73 72 LG 65t 10 65t 87t LG 97t 51 20 97t 51 10-49 6-10 8-10 8-10	0 0 0 0 1 1 1 1 1 1 1 1 1 1 1 1 1 1 1 1
Adrian Ross. John Copeland Thomas Randolph BENGALS OPPONENTS. PUNTING NO BENGALS 10 BENGALS 10 BENGALS 10 BENGALS 10 BENGALS 10 BENGALS 10 BENGALS 10 BENGALS 10 BENGALS 10 BENGALS 10 BENGALS 20 BEN	1 1 1 1 1 1 1 1 1 1 1 1 1 1 1 1 1 1 1	11 3 0 144 206 NET 1 35.6 32.7 35.2 39.6 YDS 218 166 234 503 YDS 1165 372 87 61 1 52 20 1710 17199 10-29 3 4.4 4.4 3.7 G 1 37G, 190 37G, 190 37G, 190 17 190 17 17 17 17 17 17 17 17 17 17 17 17 17	11.0 3.0 0.0 11.1 17.2 IB IN-20 8 14 3 0 11 14 4 29 AVG 8.1 14.0 AVG 25.9 21.9 17.4 20.3 5.0 20.0 23.8 26.1 80-39	111 3 0 0 58t 56	0 0 0 0 1 1 1 1 1 2 2 0 0 1 1 1 1 1 1 1
Adrian Ross. John Copeland Thomas Randolph BENGALS OPPONENTS. PUNTING NO BENGALS 10 BENGALS 10 BENGALS 10 BENGALS 10 BENGALS 10 BENGALS 10 BENGALS 10 BENGALS 10 BENGALS 10 BENGALS 10 BENGALS 20 BEN	1 1 1 1 1 1 1 1 1 1 1 1 1 1 1 1 1 1 1	11 3 0 144 206 NET 1 35.6 32.7 35.2 39.6 YDS 218 166 234 503 YDS 1165 372 87 61 1 52 20 1710 17199 10-29 3 4.4 4.4 3.7 G 1 37G, 190 37G, 190 37G, 190 17 190 17 17 17 17 17 17 17 17 17 17 17 17 17	11.0 3.0 0.0 11.1 17.2 IB IN-20 8 14 3 0 11 14 4 29 AVG 8.1 14.0 AVG 25.9 21.9 17.4 20.3 5.0 20.0 23.8 26.1 80-39	111 3 0 0 58t 56	0 0 0 0 1 1 1 1 1 2 2 0 0 1 1 1 1 1 1 1
Adrian Ross. John Copeland Thomas Randolph BENGALS OPPONENTS. PUNTING Lee Johnson	1 1 1 1 1 1 1 1 1 1 1 1 1 1 1 1 1 1 1	111 3 0 144 206 NET 1 35.6 32.7 35.2 39.6 YDS 218 165 3703 YDS 1165 377 61 520 1710 1710 1710 1753N, 46N 5-6 37G, 190 (30), (37) 53N, 46N	11.0 3.0 0.0 11.1 17.2 IB IN-20 8 14 4 29 AVG 8.1 8.0 8.1 14.0 AVG 25.9 21.9 21.9 20.0 23.8 26.1 80-39 46-7 12-12 3), (48G), (40G, (4), (4), (4), (4), (4), (4), (4), (4)	111 3 0 0 58t 56 LG 699 73 73 72 LG 65t 87t 10 65t 87t 22 21 5 20 97t 5 6-10 6-10 8-10 (446, 640 0N).	0 0 0 0 1 1 1 1 1 2 0 0 1 1 1 1 1 1 1 1
Adrian Ross. John Copeland Thomas Randolph BENGALS OPPONENTS PUNTING NO BENGALS Brad Costello 10 495 BENGALS	1 1 1 1 1 1 1 1 1 1 1 1 1 1 1 1 1 1 1	11 3 0 144 206 NET 1 35.6 32.7 35.2 39.6 234 166 234 503 YDS 1165 372 87 61 1 5 20 1710 1199 20-29 374 4-4 4-5 6 37G, 19G 0G), (37/53N, 46h , (—), (3/6, (3/	11.0 3.0 0.0 11.1 17.2 IB IN-20 8 14 3 0 11 144 4 29 AVG 8.1 14.0 AVG 25.9 21.9 17.4 20.3 5.0 20.0 23.8 26.1 30-3 6-7 6-7 12-12 3), (48G), (4)G, (4)G, (4)G, (4)G, (4)G, (4)G, (4)G, (4)G, (5)G, (5)G, (5)G, (6)G, (5)G, (6)	111 3 0 0 58tt 566 LG 69 73 73 72 LG 65t 10 65t 87tt LG 97t 30 22 21 5 20 97t 51 10-49 6-10 8-10 (44G, 34G), (46G), (46G), (46G),	0 0 0 0 1 1 1 1 1 2 2 0 0 1 1 1 1 1 1 1
Adrian Ross. John Copeland Thomas Randolph BENGALS OPPONENTS. PUNTING Lee Johnson	1 1 1 1 1 1 1 1 1 1 1 1 1 1 1 1 1 1 1	11 3 0 144 206 NET 1 35.6 32.7 35.2 39.6 234 166 234 503 YDS 1165 372 87 61 1 5 20 1710 1199 20-29 374 4-4 4-5 6 37G, 19G 0G), (37/53N, 46h , (—), (3/6, (3/	11.0 3.0 0.0 11.1 17.2 IB IN-20 8 14 3 0 11 144 4 29 AVG 8.1 14.0 AVG 25.9 21.9 17.4 20.3 5.0 20.0 23.8 26.1 30-3 6-7 6-7 12-12 3), (48G), (4)G, (4)G, (4)G, (4)G, (4)G, (4)G, (4)G, (4)G, (5)G, (5)G, (5)G, (6)G, (5)G, (6)	111 3 0 0 58tt 566 LG 69 73 73 72 LG 65t 10 65t 87tt LG 97t 30 22 21 5 20 97t 51 10-49 6-10 8-10 (44G, 34G), (46G), (46G), (46G),	0 0 0 0 1 1 1 1 1 2 2 0 0 1 1 1 1 1 1 1
Adrian Ross. John Copeland Thomas Randolph BENGALS OPPONENTS PUNTING NO BENGALS Brad Costello 10 495 BENGALS	1 1 1 1 1 1 1 1 1 1 1 1 1 1 1 1 1 1 1	11 3 0 144 206 NET 35.6 32.7 35.2 39.6 YDS 2186 234 503 YDS 1165 372 87 61 1 5 20 1710 1199 30-29 34.4 4.4 5.6 37G, 19(30G), (37/53N, 46N, 52G, 460 18G, 48G, 48M, 52G, 460	11.0 3.0 0.0 11.1 17.2 IB IN-20 8 14 3 0 11 14 29 AVG 8.1 14.0 AVG 25.9 17.4 20.0 23.8 5.0 20.0 23.8 16-7 6-7 6-7 6-7 6-7 12-12 3), (48G), (40G, I, 21G), (40G, I, 21G), (40G, I), (33G, I), (111 3 0 58t 566 LG 699 73 73 72 LG 65t 10 65t 87t 10 65t 87t 51 97t 51 80 8-10 (44G, 34G), 0N).	0 0 0 0 1 1 1 1 2 0 0 1 1 1 1 1 0 0 1 1 1 1

PASSING CMP% 30-217 15-79 7-60 0-0 0-0 1-4 53-360 61.8 54.8 54.0 47.6 0.0 Neil O'Donnell 212 51 34 10 0 307 233 6.46 7.95 6.76 7.81 15 3 1 1.2 3.2 4.8 9.5 90.2 78.2 60.7 50.6 .343 2216 739 426 164 0 0 3545 4.4 3.2 76t 67t 4 3 2 0 0 12 13 Jeff Blake. 41 37 0 Paul Justin .. Eric Kresser ..63 1.6 0 0 20 23 Doug Pelfrey 0.00 0.0 0.0 39.6 Corey Dillon BENGALS...0 ..521 3.8 2.3 3.2 76t 73t 82.7 89.8 58.9 6.80 OPPONENTS .406 3350 28-199

	USUAL S	TART	<u>ERS</u>
OFFE	NSE	DEFE	NSE
WR	Carl Pickens	LDE	Michael Bankston
LOT	Kevin Sargent	NT	Kimo von Oelhoffen
LG	Rich Braham	RDE	Clyde Simmons
С	Darrick Brilz	LOLB	James Francis
RG	Ken Blackman,	LILB	Brian Simmons
	Mike Goff	RILB	Takeo Spikes
ROT	Willie Anderson	ROLB	Reinard Wilson
TE	Tony McGee	LCB	Ashley Ambrose
WR	Darnay Scott	RCB	Artrell Hawkins
QB	Neil O'Donnell	SS	Sam Shade
HB	Corey Dillon	FS	Greg Myers
FB	Brian Milne		• •

DEFENSE* ST	ΑT	TT	SKS	-YDS	INT-YDS	PD	FF	FR	-YDS
Takeo Spikes95	17	112		2-19	0-0	0	0		0-0
Brian Simmons62		78		3-18	1-18	2	1		1-22
Sam Shade60	18	78		1-8	3-33	6	0		2-55
Artrell Hawkins65	5	70		1-9	3-21	17	2		1-25
Michael Bankston 49	21	70	4.5	-19.5	0-0	1	0		1-5
Greg Myers54	15	69		0-0	0-0	4	0		1-0
Reinard Wilson46	17	63	6	-39.5	0-0	1	2		0-0
Myron Bell45	3	48		1-8	0-0	3	0		0-0
Kimo von Oelhoffen36	9	45		0-0	0-0	3	0		0-0
Ashley Ambrose 36		40		0-0	2-0		0		0-0
James Francis32	5	37		0-0	0-0	5	2		0-0
Clyde Simmons28	2	30		5-37	0-0	2	1		0-0
Jevon Langford17	7	24		0.5-5	0-0	0	0		0-0
Tom Tumulty17	5	22		0.5-6	0-0		1		0-0
Thomas Randolph 19	1	20		0-0	1-0	7	0		0-0
Adrian Ross12	2	14		0-0	1-11	4	0		0-0
Steve Foley11	1	12		2-18	0-0	0	0		0-0
Corey Sawyer9	1	10		0-0	1-58	3	0		0-0
Billy Granville4	5	9		0-0	0-0		0		0-0
Glen Steele6	1	7		0-0	0-0	-	0		0-0
Mike Thompson3	4	7		0.5-6	0-0	0	0		0-0
Andre Purvis4	2	6		1-6	0-0		0		0-0
John Copeland5	0	5		0-0	1-3		0		0-0
Kelvin Moore2		3		0-0	0-0	-	0		0-0
Tremain Mack2	0	2		0-0	0-0	0	0		0-0
Canute Curtis1	1	2		0-0	0-0	0	0		0-0
SPECIAL TEAMS	*	ST /	AT T	T FF	FR-YDS	BP	В	FG	BXP
Billy Granville		10	2 1	2 1	1-0	0		0	0
Eric Bieniemy			0 1	0 0	0-0	0		0	0
Greg Myers			2	9 0	0-0	0		0	0
Marco Battaglia				8 0	0-0	0		0	0
		-	•	- ^				•	_

ı	SPECIAL TEAMS*	SI	ΑI	ш	FF	FR-YDS	BP	BFG	BXF
ı	Billy Granville	10	2	12	1	1-0	0	0	C
ı	Eric Bieniemy	10	0	10	0	0-0	0	0	0
ı	Greg Myers	7	2	9	0	0-0	0	0	0
ı	Marco Battaglia	6	2	8	0	0-0	0	0	0
ı	Adrian Ross	7	0	7	0	0-0	0	0	0
ı	Sam Shade	6	1	7	0	0-0	0	0	0
ı	Thomas Randolph	5	0	5	0	0-0	0	0	C
ı	Brian Simmons	5	0	5	0	0-0	0	0	C
ı	Steve Foley	3	0	3	1	0-0	0	0	0
ı	Damon Gibson	3	0		0	0-0	0	0	C
ı	Jimmy Sprotte	3	0	3	0	0-0	0	0	C
ı	Steve Bush		0	2	0	0-0	0	0	C
ı	Canute Curtis	2	0	2	0	0-0	0	0	C
ı	Tremain Mack	2	0	2	0	0-0	0	0	C
ı	Takeo Spikes	2	0	2	0	0-0	0	0	C
ı	Myron Bell		0	1	0	0-0	0	0	C
ı	Roosevelt Blackmon		0	1	0	0-0	0	0	C
ı	Brad Costello		0	1	0	0-0	0	0	C
ı	Corey Dillon		0	1	0	0-0	0	0	C
ı	Artrell Hawkins	1	0	1	0	0-0	0	0	C
ı	Lee Johnson		0	1	0	0-0	0	0	0
ı	Tony McGee		0	1	0	0-0	0	0	C
ı	Brian Milne		0	1	0	0-0	0	0	C
ı	Greg Truitt	1	0	1	0	0-0	0	0	C
ı	Tom Tumulty	0	1	1	0	0-0	0	0	C

WIISCELLANEOUS DEFENSE	31	Αı		гг	LK-1D9
Carl Pickens	3	0	3	0	0-0
Eric Bieniemy	2	0	2	0	0-0
Corey Dillon			2	0	0-0
Brandon Bennett	1	0	1	0	0-0
Anthony Brown	1	0	1	0	0-0
Tony McGee			1	0	0-0
Neil O'Donnell	1	0	1	0	0-0

 $^{^{\}star}$ $\,$ NOTE: All defensive statistics above are press box statistics produced at the games.

					REC	CORD:	4-12	2-0				
	HE	EAD COA	CH: BRUCE COSLE	Г	RUSHING	ATT	YDS	AVG	LG	TD	USUAL STARTERS	
DATE	W-L	SCORE	OPPONENT	ATTENDANCE	Corey Dillon		1200	4.6	50	5	OFFENSE DEFENSE	
9-12-99	L	35-36	at Tennessee	65,272	Jeff Blake Michael Basnight		332 308	5.3 5.0	16 46	2	WR Carl Pickens LDE John Copeland	
9-19-99	Ļ	7-34	SAN DIEGO	47,660	Akili Smith		114	6.0	24	1	LOT Rod Jones NT Oliver Gibson	
9-26-99 10-3-99	L L	3-27 10-38	at Carolina ST. LOUIS	61,269 45,481	Brian Milne		30	10.0	26	Ö	LG Matt O'Dwyer RDE Michael Bankstor	١,
10-3-99	W	18-17	at Cleveland	73.048	Nick Luchey		30	3.0	8	0	C Rich Braham Jevon Langford	
10-10-33	Ľ	3-17	PITTSBURGH	59,669	Clif Groce		22	2.8	8	1	RG Jay Leeuwenburg, LOLB Steve Foley Brian DeMarco LILB Brian Simmons	
10-24-99	L	10-31	at Indianapolis	55,996	Sedrick Shaw Ki-Jana Carter		20 15	5.0 2.5	10 8	1	ROT Willie Anderson RILB Takeo Spikes	
10-31-99	Ļ	10-41	JACKSONVILLE	49,138	Scott Covington		-4	-2.0	-2	0	TE Tony McGee ROLB Adrian Ross	
11-7-99 11-14-99	L L	20-37 14-24	at Seattle TENNESSEE	66,303 46,017	Craig Yeast		-16	-8.0	-3	Ö	WR Darnay Scott LCB Rodney Heath	
11-14-99	Ĺ	31-34	BALTIMORE	43.279	BENGALS		2051	4.6	50	11	QB Jeff Blake RCB Artrell Hawkins	
11-28-99	w	27-20	at Pittsburgh	50,907	OPPONENTS	454	1699	3.7	67t	22	HB Corey Dillon SS Myron Bell FB Clif Groce FS Cory Hall	
12-5-99	W	44-30	SAN FRANCISCO	53,463	RECEIVING	REC	YDS	AVG	LG	TD	FB CIII Gloce F3 Coly Hall	
12-12-99	W	44-28	CLEVELAND	59,972	Darnay Scott	68	1022	15.0	76t	7	DEFENSE* ST AT TT SKS-YDS INT-YDS PD FF	ED_VN9
12-19-99		0.00	— BYE —	C0 02C	Carl Pickens	57	737	12.9	75t	6		
12-26-99 1-2-00	L L	0-22 7-24	at Baltimore at Jacksonville	68,036 70,532	Willie Jackson		369	11.9	29	2	Brian Simmons90 21 111 3-20 0-0 5 0 Takeo Spikes82 23 105 3-14 2-7 6 4	1-0 4-0
					Corey Dillon		290 344	9.4	23 35	1 2	Myron Bell54 19 73 2-14.5 1-5 3 0	0-0
TEAM S			BENGALS	OPPONENTS	Tony McGee		344 154	13.2 6.2	აი 14	0	Artrell Hawkins61 7 68 0-0 0-0 16 2	1-0
			293	316	Michael Basnight		172	10.8	47	ő	Michael Bankston 39 17 56 6-30 0-0 1 0	0-0
			111 161	99 189	Marco Battaglia		153	10.9	30	0	Cory Hall	0-0
			21	28	Damon Griffin	12	112	9.3	20	0	Rodney Heath43 3 46 0-0 3-72 18 2 Oliver Gibson31 10 41 4.5-31 0-0 1 0	1-(-4) 1-0
			93-235	85-209	Nick Luchey		96	9.6	19	0	Oliver Gibson31 10 41 4.5-31 0-0 1 0 John Copeland31 7 38 4-22.5 2-16 3 2	1-0 0-0
3rd Dov	vn Pct		39.6	40.7	Ki-Jana Carter		24 20	8.0 6.7	11 8	0	Steve Foley	2-0
			7-23	5-13	Craig Yeast Sedrick Shaw		-4	6.7 -4.0	-4	0	Greg Myers	1-21
			30.4	38.5	Akili Smith		6	6.0	6	0	Kimo von Oelhoffen24 2 26 4-30 0-0 0 1	1-0
			29:59	30:01 5497	James Hundon		5	5.0	5	Ö	Ty Howard25 0 25 0-0 0-0 4 0	0-0
			329.8	343.6	Steve Bush	1	4	4.0	4	0	Jevon Langford19 6 25 0-0 0-0 1 0 Reinard Wilson14 6 20 3-24 0-0 0 1	0-0 0-0
			1039	1011	BENGALS		3504	11.7	76t	18	Adrian Ross	0-0
			5.1	5.4	OPPONENTS		4027	12.9	73	28	Roosevelt Blackmon.13 5 18 0-0 1-0 4 0	0-0
			2051	1699	INTERCEPTIONS	NO	YDS	AVG	LG	TD	Rico Clark13 2 15 0-0 0-0 5 0	0-0
			128.2	106.2	Rodney Heath		72	24.0	58t	1	Glen Steele13 1 14 0-0 0-0 0 0	0-0
			442	454 3798	John Copeland		16	8.0	12	0	Tremain Mack9 2 11 0-0 0-0 1 0	0-0
			201.6	237.4	Takeo Spikes		7	3.5	7	0	Tom Carter	0-0 0-0
Sacked	I-Yards Lo	ost	49-278	35-229	Myron Bell Roosevelt Blackmon		5 0	5.0 0.0	5 0	0	Canute Curtis	0-0
Gross \	Yards		3504	4027	Tom Carter		0	0.0	0	0	Charles Fisher	0-0
			548-300	522-312	Cory Hall		Ö	0.0	Ö	Ö	Andre Purvis1 1 2 0-0 0-0 0	0-0
			54.7	59.8	Greg Myers	1	0	0.0	0	0	Billy Granville1 0 1 0-0 0-0 0	0-0
			18 84-38.3	12 71-44.2	BENGALS		100	8.3	58t	1	SPECIAL TEAMS* ST AT TT FF FR-YDS BP BF	G BXP
			84-31.2	71-36.1	OPPONENTS	18	305	16.9	44	1	Lawrence Wright 14 1 15 0 1-0 0	0 0
PENALTIES	S-YARDS	3	126-1027	105-835	PUNTING NO	YDS AVG	NET 1	TB IN-20	LG I	BLK.		0 0
			34-14	27-15	Will Brice 60	2475 41.3	32.1	4 12	72	2	2, G.a	0 0
			33	53	Brad Costello22	744 33.8		1 1		0		0 0
			11 18	22 28	BENGALS 84	3219 38.3		5 13		2		0 0
			4	3	OPPONENTS71			8 25	-	0		0 0
SCORE			1 2 3	4 OT PTS	PUNT RETURNS	NO FC	YDS	AVG	LG	TD	Tremain Mack 5 0 5 0 0-0 0	1 0
			-		Damon Griffin			8.5	34	0		0 0
			91 70 58 124 166 92	64 0 283 78 0 460	Craig Yeast			20.9	86t	2		0 0
					Willie Jackson BENGALS		-	3.0 11.7	8 86t	2		0 0
SCORIN			R TD-P TD-Rt K-PAT		OPPONENTS			11.1	84t	1		0 0
Doug Pelfre				18-27 0 81	KICKOFF RETURN		YDS	AVG	LG	TD	Rico Clark 3 0 3 0 0-0 0	0 0
Darnay Sco Corey Dillor				- 0 42 - 0 36					-		Brad Costello 3 0 3 0 0-0 0	0 0
Carl Picken	 18				Tremain Mack Damon Griffin		1382 296	27.1 19.7	99t 42	1 0		0 0
Willie Jacks		2 0) 2 0 —	- 0 14	Nick Luchey		109	13.6	24	0	Trouncy Trouti Times 2 1 3 0 1-0 0	0 0
Jeff Blake		2 2	2 0 0 —	- 0 12	Willie Jackson	6	179	29.8	46	Ŏ		0 0
Tony McGe				- 0 12	Craig Yeast		50	16.7	22	0		0 0
Craig Yeas) 0 2 — 1 0 0 —	- — 0 12 - — 0 6	Corey Dillon		4	4.0	4	0	Ben Peterson2 0 2 0 0-0 0	0 0
Ki-Jana Ca Clif Groce			1 0 0 —	0 6 0 6	BENGALS OPPONENTS		2020 1068	24.0 18.7	99t 39	1	,	0 0
Rodney He										_		0 (
Tremain Ma	ack	1 0	0 1 –	- 0 6	FIELD GOALS				10-49	50+		0 0
Sedrick Sha	aw	1 1		- 0 6	Doug Pelfrey			7-12	0-2	1-1	, ,	
Akili Smith.				- 0 6	BENGALS OPPONENTS			7-12	0-2	1-1 2-2	MISCELLANEOUS DEFENSE* ST AT TT FF	
Brian Milne BENGALS.				- 0 2 1 18-27 0 283			1-12	6-8	7-7		Darnay Scott	0-0
OPPONEN				29-32 1 460	Doug Pelfrey: (33G, (27G, 26G), (37G, 41N),						Willie Anderson 2 0 2 0 Corey Dillon 2 0 2 0	0-0 0-0
				n, Brian Milne.	(27G, 26G), (37G, 41N), (29G, 29G, 25N), (29G, 24				(JJD,	JU),	Rich Braham	0-0
		ONENTS 2-		., 1111110.	Opponents: (50G, 33			. ,	21G) /	9G)	Willie Jackson 1 0 1 0	0-0
					(33G), (43G), (22G, 37B)						Matt O'Dwyer1 0 1 0	0-0
					50G), (35G, 33G), (47G),						Carl Pickens	0-0
					28N).				, ,		Jamain Stephens	0-0
DASSIN	IG.		ATT CMD V	ne CMPs/	/DC/ATT TO TOO/	INT INT		SKD /	/ne	DAT		
PASSIN					YDS/ATT TD TD%	INT INT%				RAT		
				70 55.3	6.86 16 4.1	12 3.1				77.6		
				05 52.3 23 80.0	5.26 2 1.3 4.60 0 0.0	6 3.9 0 0.0				55.6 85.8		
				6 100.0	6.00 0 0.0	0 0.0				91.7		
BENGALS.			548 300 35	04 54.7	6.39 18 3.3	18 3.3	3 76t	49-	278	71.6		
OPPONEN	ITS		522 312 40	27 59.8	7.71 28 5.4	12 2.3	3 73	35-	-229	92.3	1	

^{*} NOTE: All defensive statistics above are press box statistics produced at the games.

RECORD: 4-12-0

HEAD COACH: BRUCE COSLET (GAMES 1-3; RECORD 0-	3),
DICK LAREAU (GAMES 4-16: RECORD 4-9)	

	DICK	LeBEA	U (GAI	MES 4-1	6; RE	CORD 4	4-9)		
DATE	W-L	SCOF	RE	OPF	ONE	NT	ΑT	TEND	ANCE
9-3-00				— B	YE —				
9-10-00	L	7-	24		VELA			6	4,006
9-17-00	Ē	0-			acksor				5,653
9-24-00	Ē	0-			altimo				8,481
10-1-00	L	16-	31	MIA					1,535
10-8-00	L	14-		TEN	INESS	SEE			3,406
10-15-00	L	0-			ittsbur				4,328
10-22-00	W	31-	21		IVER	5			1,603
10-29-00	W	12	2-3	at C	levela	nd		7	3,118
11-5-00	L	7-	27	BAL	TIMO	RE		5	4,759
11-12-00	L	6-	23	at D	allas			6	2,170
11-19-00	L	13-		at N	ew Er	gland		6	0,292
11-26-00	L	28-		PIT	ISBUF	RGH			3,925
12-3-00	W	24-	13	ARI	ZONA			5	0,289
12-10-00	L	3-			ennes				8,498
12-17-00	W	17-				IVILLE		5	0,469
12-24-00	L	7-	16	at P	hilade	lphia		6	4,902
TEAM S	TATIS	TICS			BEN	IGALS	C	PPON	FNTS
							_		
TOTAL FIRS									307
									101 182
									182
								10	2-239
								10	42.7
4th Dow	n: Mada	Λ#				10 25			4-13
									30.8
POSSESSIO									32:47
TOTAL NET									5487
									342.9
									1068
									5.1
NET YARDS									1925
									120.3
									504
NET YARDS									3562
									222.6
Sacked-	Yards L	ost				52-273			6-168
								_	3730
								53	8-318
									59.1
									9
PUNTS-AVO								80	0-41.7
Punting	Avg					33.1			35.5
PENALTIĔS								11	5-924
FUMBLES-E	BALLS L	TSO.				. 37-21			22-12
TOUCHDO	NNS					21			40
Rushing						13			12
Passing						6			26
Returns						2			2
SCORE I	BY PE	RIOD	S	1	2	3	4	OT	PTS
BENGALS				24	74	41	46	0	185
OPPONENT					106	91	70	0	359
SCORIN	G	טו	TD-R		D-Rt	K-PAT		FG S	PTS
Neil Rackers			0	0	0	21-21	12	-21 0	57
Corey Dillon			7	0	0	_		– 0	42
Peter Warrio			2	4	1	_		- 0	42
Brandon Be			3	0	0	_		- 0	18
Ron Dugans	3	1	0	1	0	_		– 0	6
Tony McGe			0	1	0	_		- 0	6
Scott Mitche			1	0	0	_		- 0	6
Darryl Willia			0	0	1	_		- 0	6
(team)				_	_	-		_ 1	2
BENGALS			13	6	2	21-21		-21 1	185
OPPONENT			12	26	2	39-40		-36 1	359
Two-poi	nt co	nvers	ions	None.	BENG	GALS 0	-0, C	OPPON	ENTS
0-0.									

RUSHING	Α	TT	YDS		AVG	LG	TD
Corey Dillon			1435		4.6	80t	7
Brandon Bennett Akili Smith			324 232		3.6 5.7	37t 21	3 0
Peter Warrick			148		9.3	77t	2
Scott Mitchell			61		6.1	12t	1
Nick Luchey Curtis Keaton			54 24		5.4 4.0	13 8	0
Daniel Pope		2	22		11.0	22	0
Craig Yeast			15 4		15.0 1.3	15 5	0
Neil Rackers			-5		-5.0	-5	0
BENGALS			2314		4.7	80t	13
OPPONENTS		004 EC	1925 YDS		3.8 AVG	30 LG	12 TD
Peter Warrick			592		11.6	46	4
Tony McGee			309		11.9	39	1
Craig Yeast Danny Farmer			301 268		12.5 14.1	27 38	0
Brandon Bennett			168		8.8	25	0
Corey Dillon			158		8.8	31	0
Ron Dugans Marco Battaglia			125 105		8.9 8.1	17 15	1 0
Clif Groce		.11	45		4.1	14	0
Nick Luchey Steve Bush			84 39		12.0 13.0	20 18	0
Damon Griffin			25		12.5	16	0
BENGALS			2219		10.7	46	6
OPPONENTS		NO	3730 YDS		11.7 AVG	77t LG	26 TD
Tom Carter			40		20.0	30	0
Takeo Spikes		2	12		6.0	7	Ō
Darryl Williams			36 12		36.0 12.0	36t 12	1 0
Cory Hall Chris Carter			6		6.0	6	0
Steve Foley		1	1		1.0	1	0
Robert Bean BENGALS			0 107		0.0 11.9	0 36t	0 1
OPPONENTS			138		9.9	39	Ö
		. 17	130		0.0		U
PUNTING NO YE	OS A	VG	NET	ТВ	IN-20	LG	BLK.
Daniel Pope 94 37	OS A	VG 10.2	NET 33.1	14	IN-20	LG	BLK. 0
	75 4 75 4	VG	NET		IN-20	LG 3 57 3 57	BLK.
Daniel Pope 94 37' BENGALS 94 37' OPPONENTS 80 33' PUNT RETURNS	75 4 75 4 75 4 38 4	0.2 0.2 1.7 FC	NET 33.1 33.1 35.5 YDS	14 14 7	18 18 30 AVG	LG 3 57 3 57 0 70 LG	BLK. 0 0 0 TD
Daniel Pope 94 37 BENGALS 94 37 OPPONENTS 80 33 PUNT RETURNS Craig Yeast	75 4 75 4 75 4 38 4 NO 34	VG 10.2 10.2 11.7	NET 33.1 33.1 35.5 YDS 225	14 14 7	18 18 30 AVG 6.6	LG 57 57 70 LG 27	0 0 0
Daniel Pope 94 37 BENGALS 94 37 OPPONENTS 80 33 PUNT RETURNS Craig Yeast Peter Warrick Damon Griffin Pamon Griffin	75 4 75 4 38 4 NO 7	10.2 10.2 11.7 FC 14 1 0	NET 33.1 33.1 35.5 YDS 225 123	14 14 7	18 18 30 AVG 6.6 17.6 9.0	LG 3 57 3 57 70 LG 27 82t 9	0 0 0 0 TD 0 1
Daniel Pope 94 37 BENGALS 94 37 OPPONENTS 80 33 PUNT RETURNS Craig Yeast Peter Warrick Damon Griffin BENGALS	75 4 75 4 38 4 NO 7 1	10.2 10.2 11.7 FC 14 1	NET 33.1 33.1 35.5 YDS 225 123	14 14 7	18 18 30 AVG 6.6 17.6	LG 57 57 70 LG 27 82t	BLK. 0 0 0 TD 0 1
Daniel Pope 94 37 BENGALS 94 37 OPPONENTS 80 33 PUNT RETURNS Craig Yeast Peter Warrick Damon Griffin Pamon Griffin	75 4 75 4 38 4 NO 34 7 1 42	10.2 10.2 11.7 FC 14 1 0 15	NET 33.1 33.1 35.5 YDS 225 123 9 357	14 14 7	18 18 30 AVG 6.6 17.6 9.0 8.5	LG 3 57 3 57 0 70 LG 27 82t 9 82t	0 0 0 TD 0 1
Daniel Pope	75 4 75 4 38 4 NO 34 7 1 42 40	NO 10.2 10.2 11.7 FC 14 1 0 15 17 NO	NET 33.1 33.1 35.5 YDS 225 123 9 357 387 YDS	14 14 7	18 18 30 AVG 6.6 17.6 9.0 8.5 9.7 AVG 20.7	LG 3 57 3 57 0 70 LG 27 82t 9 82t 39 LG 50	BLK. 0 0 0 TD 1 0 1 0 TD 0 TD 0 0 0
Daniel Pope	75 4 75 4 38 4 NO 34 7 1 42 40	10.2 10.2 11.7 FC 14 1 0 15 17 NO 50 8	NET 33.1 33.1 35.5 YDS 225 123 9 357 387 YDS	14 14 7	18 18 30 AVG 6.6 17.6 9.0 8.5 9.7 AVG	LG 3 57 3 57 0 70 LG 27 82t 9 82t 39 LG	BLK. 0 0 0 TD 1 0 1 0 TD
Daniel Pope	75 4 75 4 38 4 NO 34 7 1 42 40	10.2 10.2 11.7 FC 14 1 0 15 17 NO 50 8 7	33.1 33.1 35.5 YDS 225 123 9 357 387 YDS 1036 129 106 100	14 14 7	18-20 18 30 AVG 6.6 17.6 9.0 8.5 9.7 AVG 20.7 16.1 15.1 16.7	27 82t 9 82t 9 82t 39 LG 50 29 29 25	BLK. 0 0 1 0 1 0 1 0 1 0 1 0 0 0 0 0 0 0 0
Daniel Pope	75 4 75 4 38 4 NO 34 7 1 42 40	VG 10.2 10.2 11.7 FC 14 1 0 15 17 NO 50 8 7 6 3	33.1 33.1 35.5 YDS 225 123 9 357 387 YDS 1036 129 106 100 18	14 14 7	18-20 18 30 AVG 6.6 17.6 9.0 8.5 9.7 AVG 20.7 16.1 15.1 16.7 6.0	27 82t 9 82t 39 LG 50 29 25 8	BLK. 0 0 1 0 1 0 1 0 1 0 TD 0 0 0 0 0 0 0 0 0 0
Daniel Pope	OS A 75 4 75 4 38 4 NO 7 1 42 40	VG 10.2 10.2 11.7 FC 14 1 0 15 17 NO 50 8 7 6 3 2 1	33.1 33.1 35.5 YDS 225 123 9 357 387 YDS 1036 129 106 100	14 14 7	18-20 18 30 AVG 6.6 17.6 9.0 8.5 9.7 AVG 20.7 16.1 15.1 16.7	27 82t 9 82t 9 82t 39 LG 50 29 29 25	BLK. 0 0 0 TD 0 1 0 1 0 TD 0 0 0 0 0 0 0 0 0 0 0 0 0
Daniel Pope	OS A 4775 4 4775 4 338 4 4 NO 7 1 42 40	VG 10.2 10.2 11.7 FC 14 1 0 15 17 NO 50 8 7 6 3 2 1	NET 33.1 33.1 35.5 YDS 225 123 357 387 YDS 1036 129 106 100 18 12 22 0	14 14 7	18 18 30 AVG 6.6 17.6 9.0 8.5 9.7 AVG 20.7 16.1 16.7 6.0 0.22.0	LG 3 57 3 57 5 70 LG 27 82t 9 82t 39 LG 50 29 29 25 8 12 22	BLK. 0 0 0 TD 0 1 0 1 0 TD 0 0 0 0 0 0 0 0 0 0 0 0 0
Daniel Pope	OS A 775 4 338 4 NO 7 1 42 40	VG 10.2 10.2 11.7 FC 14 1 0 15 17 NO 50 8 7 6 3 2 1	NET 33.1 33.1 35.5 YDS 225 123 9 357 387 YDS 1036 129 106 100 18 12 22	14 14 7	18-20 18 18 30 AVG 6.6 17.6 9.0 8.5 9.7 AVG 20.7 16.1 15.1 16.7 6.0 6.0	LG 3 57 3 57 70 LG 27 82t 9 82t 39 LG 50 29 29 25 8	BLK. 0 0 0 TD 0 1 0 1 0 TD 0 0 0 0 0 0 0 0 0 0 0 0 0
Daniel Pope	OS A 775 4 775 4 338 4 NO 34 7 1 42 40	VG 10.2 10.2 11.7 FC 14 1 0 15 17 NO 50 8 7 6 3 2 1 0f 77 .42	NET 33.1 33.1 35.5 YDS 2255.5 YDS 255.5 YDS 255.5 YDS 255.6 YDS 25	14 14 7	18.5 21.4 18.5 18.30 AVG 6.6 9.0 8.5 9.7 AVG 20.7 6.0 6.0 22.0 18.5 21.4	LG S S S S S S S S S	BLK. 0 0 0 TD 0 1 1 0 0 1 0 TD 0 0 0 0 0 0 0 0 0 0 0 0 0 0 50+
Daniel Pope	OS A 775 4 775 4 338 4 NO 3471 4.4240	VG 10.2 10.2 11.7 FC 14 1 0 15 17 NO 50 8 7 6 3 2 1 0f 77 .42	NET 33.1 33.1 35.5 YDS 2255 1233 9 9 34 129 106 1000 18 12 22 22 22 898 25.5 5	14 14 7	18.30 AVG 6.6 6.7.6 9.0 8.5 9.7 AVG 20.7 6.0 6.0 22.0 18.5 21.4	LG S S T T T T T T T T	BLK. 0 0 0 TD 0 1 1 0 1 0 TD 0 0 0 0 0 0 0 0 0 0 0 0 0 0 0 0 0
Daniel Pope	OS A 775 4 775 4 775 4 800 0 100	VG 10.2 10.2 11.7 FC 14 1 0 15 17 NO 50 8 7 6 3 2 1 0f 77 .42	NET 33.1 33.1 35.5 YDS 2255.5 YDS 255.5 YDS 255.5 YDS 255.6 YDS 25	14 14 7	18. 30 AVG 6.6 17.6 9.0 8.5 9.7 AVG 20.7 16.1 15.1 16.0 6.0 22.0 22.0 18.5 21.4	LG S S S S S S S S S	BLK. 0 0 0 TD 0 1 1 0 0 1 0 TD 0 0 0 0 0 0 0 0 0 0 0 0 0 0 50+
Daniel Pope	75 4 75 4 38 4 NO .347 1 42 40 I	VG 10.2 10.2 11.7 FC 14 1 0 15 17 NO 50 3 2 1 0f 7 42 20 7N),	NET 33.1 33.1 35.5 YDS 225 523 89 357 387 YDS 1036 100 1423 898 222 0 1423 898 2-29 5-5 5-5 5-6 (—), (()	14 14 7 5 5 12-	18.30 AVG 6.66 9.00 8.5 9.7 AVG 20.7 16.1 15.1 15.1 15.1 15.1 15.1 15.1 16.7 6.0 6.0 18.5 21.4 39 99 99 18.5	B 57 70 LG 27 70 82tt 39 82t 39 LG 50 29 29 25 8 8 12 22 — 50 37 40-49 2-7 2-7 34G), 34G),	BLK. 0 0 0 TD 0 1 1 0 1 0 0 TD 0 0 0 0 0 0 0 0 0 0 0 0 0 0 0 0
Daniel Pope	OS A 75 4 775 4 38 4 NO 3471424011190-00-03-334414141424042424042 .	10.2 10.2 10.2 11.7 FC 14 1 0 15 17 NO 50 8 7 6 3 1 0f 7 42	NET 33.1 33.1 33.5 YDS 225 123 9 3577 YDS 1036 129 106 100 1423 898 0-29 6 6 (—), (26 (—), (26	14 14 7 5 5 5 12 23G, 30	N-20 18 18 30 AVG 6.6 6.7 6.9 9.0 8.5 9.7 AVG 20.7 6.0 6.0 6.0 22.0 8.5 21.4 9 9 16 6.7 7 8 8 9 9 16 7 8 9 9 16 7 8 9 9 16 8 9 9 16 9 16 9 17 18 18 18 18 18 18 18 18 18 18 18 18 18	B LG 27 82t 82t 82t 82t 82t 82t 82t 82t 82t 82t	BLK. 0 0 0 TD 0 1 1 0 0 TD 0 0 0 TD 0 0 0 0 0 0 0 0 0 0 0 0
Daniel Pope	OS A 75 4 775 4 38 4 NO 3471424011190-00-03-334414141424042424042 .	10.2 10.2 10.2 11.7 FC 14 1 0 15 17 NO 50 8 7 6 3 1 0f 7 42	NET 33.1 33.1 33.5 YDS 225 123 9 3577 YDS 1036 129 106 100 1423 898 0-29 6 6 (—), (26 (—), (26	14 14 7 5 5 5 12 23G, 30	18. 18. 30. AVG 6.6 6.7. 6.9. 0 8.5 9.7 AVG 20.7 6.0 0 22.0 22.0 8.5 121.4 9-9 166 7.8 18.5 18.5 18.5 18.5 18.5 18.5 18.5 18	B LG 27 82t 82t 82t 82t 82t 82t 82t 82t 82t 82t	BLK. 0 0 0 TD 0 1 1 0 0 TD 0 0 0 TD 0 0 0 0 0 0 0 0 0 0 0 0
Daniel Pope	OS A 75 4 775 4 38 4 NO .34	VG 10.2 10.2 11.7 FC 14 1 0 15 17 NO 8 7 6 3 2 1 0f 7 42 7N), 37G	NET 33.1 33.1 33.5 YDS 2255 1232 9 3577 387 YDS 1036 129 106 100 1423 898 225 5-5 5-5 5-5 6-(-), (; (28G	14 14 7 5 5 5 12- 23G, 30 0G, N),	N-20 18 18 30 AVG 6.6 6.9 9.0 8.5 9.7 20.7 16.1 16.7 6.0 6.0 22.0 18.5 21.4 21.4 38 9.9 16 16 16 16 16 16 16 16 16 16	B 57 B 57 B 57 C 27 82t 9 82t 39 82t 50 29 29 29 25 8 8 12 22 22 22 22 27 40-49 2-7 2-7 6-10 34G), (—),	BLK. 0 0 0 1 0 1 0 1 0 1 0 1 0 0 0 0 0 0 0
Daniel Pope	OS A 75 4 75 4 38 4 NO 1.42 .40 1-19 0-0 0-0 3-3 14(22-G, 2).3, 33NN 3, 33NN	VG 10.2 10.2 11.7 FC 14 1 0 15 17 NO 8 7 6 3 2 1 0f 7 42 7N), 37G	NET 33.1 33.1 33.5 YDS 2255 1232 9 3577 387 YDS 1036 129 106 100 1423 898 225 5-5 5-5 5-5 6-(-), (; (28G	14 14 7 5 5 5 12- 23G, 30 0G, N),	N-20 18 18 30 AVG 6.6 6.9 9.0 8.5 9.7 20.7 16.1 16.7 6.0 6.0 22.0 18.5 21.4 21.4 38 9.9 16 16 16 16 16 16 16 16 16 16	B 57 B 57 B 57 C 27 82t 9 82t 39 82t 50 29 29 29 25 8 8 12 22 22 22 22 27 40-49 2-7 2-7 6-10 34G), (—),	BLK. 0 0 0 1 0 1 0 1 0 1 0 1 0 0 0 0 0 0 0

	USUAL STARTERS										
OFFE	NSE	DEFE	NSE								
WR	Craig Yeast	LDE	Vaughn Booker,								
LOT	Rod Jones		Michael Bankston								
LG	Matt O'Dwyer,	LDT	Oliver Gibson								
1	Scott Rehberg	RDT	John Copeland								
С	Rich Braham,	RDE	Michael Bankston,								
	Brock Gutierrez		John Copeland								
RG	Mike Goff	LLB	Steve Foley								
ROT	Willie Anderson	MLB	Armegis Spearman								
TE	Tony McGee	RLB	Takeo Spikes								
WR	Peter Warrick	LCB	Tom Carter								
QB	Akili Smith,	RCB	Rodney Heath								
	Scott Mitchell		Artrell Hawkins								
HB	Corey Dillon	SS	Chris Carter,								
FB	Clif Groce,		Cory Hall								
1	M. Battaglia (TE),	FS	Darryl Williams								
	Nick Luchey										

ST AT TT SKS-YDS INT-YDS PD FF FR-YDS

DEFENSE*

DEFENSE	J.	ΑI	- 11	or	13-11	DO	1141-	נטו	Fυ	П	ΓN	-וטט
Takeo Spikes	804650494243363119171315	19 21 24 11 11 10 4 4 7 9 5 7 2 3 2 6 4 4 1 1 6 5 2 2 0 0 0 0 0 0 0 0 0 0 0 0 0 0 0 0 0	128 101 70 64 60 52 47 44 43 33 32 22 19 18 17 17 16 15 12 10 9		1-1-1-1-1-1-1-1-1-1-1-1-1-1-1-1-1-1-1-	-16 0-0 -12 0-0 1-9 -17 0-0 0-0 0-0 -16 -32 1-8 1-6 0-0 0-0 0-16 0-0 0-16 0-0 0-17 0-0 0-16 0-0 0-17 0-0 0-17 0-0 0-17 0-0 0-0 0-0 0-0 0-0 0-0 0-0 0-	:	2-12 1-36 0-0 0-0 1-6 0-0 0-0 0-0 2-40 1-1 1-12 0-0 0-0 0-0 0-0 0-0 0-0 0-0 0-0 0-0 0-	4 5 4 2 2 1 9 12 11 8 2 2 1 0 0 0 0 0 0 0 0 0 0 0 0 0 0 0 0 0	$\begin{smallmatrix} 0 & 3 & 0 & 0 & 2 & 0 \\ 0 & 0 & 0 & 0 & 0 & 0 & 0 \\ 0 & 0 &$		3-0 0-0 0-0 1-0 0-0 1-12 1-0 0-0 1-4 0-0 0-0 0-0 0-0 0-0 0-0 0-0 0-0 0-0 0
SPECIAL TEA		*	ST /	ΑТ	TT	FF	FR-	YDS	ВР	BF	G	ВХР
Artrell Hawkins			7 6 7 6 5 5 4 4 4 2 1	3 2 2 0 0 0 1 1 0 0 0 0 1 0 0 0 0 0 0 0 0	12 9 8 7 6 6 6 6 5 5 4 4 4 2 2 1 1 1 1 1	0 0 0 0 0 0 0 0 0 0 0 0 0 0 0 0 0 0 0		0-0 0-0 1-0 0-0 0-0 1-0 0-0 0-0 0-0 0-0	0 0 0 0 0 0 0 0 0 0 0 0 0 0 0 0 0 0 0		0 0 0 0 0 0 0 0 0 0 0 0 0 0 0 0 0 0 0	0 0 0 0 0 0 0 0 0 0 0 0 0 0 0 0 0 0 0
MISCELLANE	OU	SE)EF	ΕN	ISE	*	ST	ΑT	TT I	FF	FR	-YDS
Peter Warrick. Corey Dillon John Jackson Willie Anderson Marco Battaglia Brandon Bennett Steve Bush Mike Goff Damon Griffin Brock Gutierrez Rod Jones Matt O'Dwyer Jamain Stephens Craig Yeast							2 1 1 1 1 1 1		5 2 2 1 1 1 1 1 1 1 1 1	0 0 0 0 0 0 0 0 0 0 0 0		0-0 0-0 0-0 0-0 0-0 0-0 0-0 0-0 0-0 0-0

PASSING	ATT	CMP	YDS	CMP%	YDS/ATT	TD	TD%	INT	INT%	LG	SKD-YDS	RAT
Akili Smith	267	118	1253	44.2	4.69	3	1.1	6	2.2	46	36-191	52.8
Scott Mitchell	187	89	966	47.6	5.17	3	1.6	8	4.3	38	16-82	50.8
BENGALS	454	207	2219	45.6	4.89	6	1.3	14	3.1	46	52-273	52.0
OPPONENTS	538	318	3730	59.1	6.93	26	4.8	9	1.7	77t	26-168	89.4

NOTE: All defensive statistics above are press box statistics produced at the games.

						ORD: 6-1	0-0			<u></u>
			H: DICK LeBEAU		RUSHING	ATT YE			TD	USUAL STARTERS
DATE	W-L	SCORE	OPPONENT	ATTENDANCE	Corey Dillon Brandon Bennett			96t 36	10 0	OFFENSE DEFENSE
9-9-01 9-16-01	W	23-17 —	NEW ENGLAND at Tennessee	51,521 RESCHEDULED.	Jon Kitna	27	73 2.7	20	1	WR Darnay Scott LDE Vaughn Booker LOT Richmond Webb LDT Oliver Gibson
				FOR JAN. 6	Curtis Keaton Akili Smith		18 9.6 20 3.3	21 6	0	LOT Richmond Webb LDT Oliver Gibson LG Matt O'Dwyer RDT Tony Williams
9-23-01 9-30-01	W L	21-10 14-28	BALTIMORE at San Diego	51,121 56,048	Peter Warrick		1.8	13	0	C Rich Braham RDE Justin Smith
10-7-01	Ĺ	7-16	at Pittsburgh	62,335	Lorenzo Neal		10 2.0	4 96t	0 11	RG Mike Goff LLB Steve Foley ROT Willie Anderson MLB Brian Simmons
10-14-01	W	24-14	CLEVELAND	64,217	BENGALS OPPONENTS			48	10	TE Tony McGee RLB Takeo Spikes
10-21-01 10-28-01	L W	0-24 31-27	CHICAGO at Detroit	63,408 69,343	RECEIVING	REC YE			TD	WR Peter Warrick LCB Mark Roman QB Jon Kitna RCB Artrell Hawkins
11-4-01			— BYE —		Peter Warrick			33	1	QB Jon Kitna RCB Artrell Hawkins HB Corey Dillon SS JoJuan Armour
11-11-01 11-18-01	L L	13-30 7-20	at Jacksonville TENNESSEE	57,161 63,865	Darnay Scott	57 8	19 14.4	49	2	FB Lorenzo Neal FS Cory Hall
11-25-01	Ĺ	0-18	at Cleveland	72,918	Corey Dillon Chad Johnson		28 6.7 29 11.8	17 28	3	
12-2-01	Ļ	13-16 (OT)		52,135	Ron Dugans			31	2	DEFENSE* ST AT TT SKS-YDS INT-YDS PD FF FR-YD
12-9-01 12-16-01	L L	10-14 14-15	JACKSONVILLE at N.Y. Jets	44,920 77,745	T.J. Houshmandzadeh			23	0	Takeo Spikes80 29 109 6-58 1-66 5 1 0- Brian Simmons51 32 83 6.5-41 1-5 5 2 0-
12-23-01	L	0-16	at Baltimore	68,987	Brandon Bennett Lorenzo Neal			15 12	0	Artrell Hawkins49 10 59 0-0 3-26 6 2 1
12-30-01 1-6-02	W W	26-23 (OT) 23-21	PITTSBURGH at Tennessee	63,751 68,798	Danny Farmer	15 22	28 15.2	27	1	Oliver Gibson45 10 55 3-16 0-0 3 0 1
			BENGALS		Tony McGee		18 10.6 18 9.1	25t 17	1	Justin Smith41 13 54 8.5-76 2-28 5 0 0- Mark Roman44 7 51 2-10 1-0 7 0 1-(-
	STATIS		294		Marco Battaglia Kirk McMullen		15 7.5	11	0	Chris Carter34 15 49 0-0 1-10 6 0 1-1
			96	86	Curtis Keaton	1	9 9.0	9	0	JoJuan Armour36 11 47 0-0 0-0 3 0 0- Cory Hall31 16 47 0-0 0-0 3 0 1-7
Passi	ng		176	173	BENGALS OPPONENTS			49 47	12 23	Robert Bean
					INTERCEPTIONS	NO YE			TD	Vaughn Booker34 6 40 1.5-8 0-0 2 1 0-
3rd D	own Pct		38.3	38.2	Kevin Kaesviharn		11 13.7	29	0	Steve Foley
			6-23 26.1		Artrell Hawkins	3 2	26 8.7	22	0	Reinard Wilson 26 11 37 9-47.5 0-0 3 1 2
			29:16		Justin Smith		28 14.0 66 66.0	21 66t	0	Kevin Kaesviharn22 3 25 0-0 3-41 6 0 0- Darryl Williams19 6 25 3.5-22 1-16 2 1
TOTAL N	ET YARDS	3	4800	4832	Takeo Spikes Darryl Williams		16 16.0	16	0	Bernard Whittington17 4 21 0-0 0-0 1 0 0
			300.0 1071	302.0 1013	Chris Carter		10.0	10	0	Rodney Heath16 3 19 0-0 0-0 4 1 1
Avg. F	Per Play		4.5	4.8	Brian Simmons Mark Roman		5 5.0 0 0.0	5 0	0	Canute Curtis
			1712 107.0		BENGALS	13 19	92 14.8	66t	1	Adrian Ross4 5 9 1-6 0-0 0 0
			441		OPPONENTS		92 15.1	64	0	Tom Carter
NET YAR	DS PASSII	NG	3088	3157		YDS AVG NET				Jevon Langford3 0 3 0-0 0-0 0 0 0
Avg. I Sackr	Per Game . ed-Yards I c	nst	193.0 28-203	197.3 48-320	Nick Harris 84 Neil Rackers 1	3372 40.1 33.9 32 32.0 12.0			1	Mario Monds
Gross	Yards		3291	3477	BENGALS 86			57	1	(team)
			602-322 53.5		OPPONENTS86	3541 41.2 34.8	3 13 29	76	0	SPECIAL TEAMS* ST AT TT FF FR-YDS BP BFG BX
			26		PUNT RETURNS	NO FC Y	OS AVG		TD	Ron Dugans
			86-39.6		Peter Warrick		16 6.4	31	0	Chris Carter 8 2 10 0 1-0 0
			33.6 103-870		T.J. Houshmandzadeh Danny Farmer		63 13.6 11 11.0	86 11	0	Canute Curtis
FUMBLE:	S-BALLS L	OST	28-11	33-15	BENGALS	31 16 2	90 9.4	86	0	Kevin Kaesviharn7 0 7 0 0-0 0
			25 11		OPPONENTS	-	74 8.0	24	0	Ligarius Jennings
			12	. 23	KICKOFF RETURNS				TD	Brandon Bennett
Retur	ns		2		Curtis Keaton T.J. Houshmandzadeh		91 21.2 35 18.5	64 23	0	Darryl Williams 3 1 4 0 0-0 0 0
	E BY PE		1 2 3	4 OT PTS	Brandon Bennett	4	30 15.0	19	0	Cory Hall
				65 3 226 77 3 309	Rudi Johnson Brock Gutierrez		79 19.8 15 7.5	25 8	0	Riall Johnson
SCORI			D-P TD-Rt K-PA		BENGALS	62 123	30 19.8	64	0	Lorenzo Neal
		13 10	3 0 –		OPPONENTS			101t	1	Randy Chevrier 1 1 2 0 0-0 0
Neil Rack	ers	0 0	0 0 23-24	4 17-28 0 74	FIELD GOALS	1-19 20-29			i0 +	Steve Foley
	ans		2 0 -	0 14	Neil Rackers		8-11 8-11		1-2 1-2	Rodney Heath
	cottarmer		2 0 -	- — 0 12 - — 0 6	BENGALS OPPONENTS		6-9		1-2	Brian Simmons
Chad Joh	nson	1 0	1 0 -	0 6	Neil Rackers: (36G,	47G, 33G), (43N	, 39N, 45N)	, (—), (51	N),	Peter Warrick
	 Gee		0 0 -	- — 0 6 - — 0 6	(27G, 22N, 42G, 21G), (39N	I), (47N, 39G), (26	G, 52G), (—)), (43N, 47	N),	MISCELLANEOUS DEFENSE* ST AT TT FF FR-YD
Lorenzo N	Veal	1 0	1 0 -	0 6	(23G, 41G), (47G), (—), (—) Opponents: (39G)(38G					Corey Dillon
	mons oikes		0 1 -	0 6 0 6	(51G, 24G), (—), (41G, 370	G), (23G, 27G, 230	G, 33G), (43	N, 38G, 48	ЗĠ,	Chad Johnson
	rrick		1 0 -	0 6	51N, 21G), (44N), (40N, 24G					Darnay Scott
RENGAL	S			4 17-28 0 226						Ron Dugans
				1 22-30 1 309 BENGALS 1-1,						Mike Goff
OPPONE Two-pe	oint co	JIIVEI SIOIIS	Non Dugans.							Deter Warrick 2 0 2 0 0
OPPONE	oint co NTS 1-4.				 YDS/ATT TD TD%	INT INT%	LG SKD-	YDS R	ΑT	Peter Warrick 2 0 2 0 0 Richmond Webb 2 0 2 0 0 0 Randon Bennett 1 1 2 0 0 0
Two-po OPPONE PASSI	oint co :NTS 1-4. NG		TT CMP Y		 YDS/ATT				AT 1.1	Richmond Webb. 2 0 2 0 0 Brandon Bennett 1 1 2 0 0 Marco Battaglia 1 0 1 0 0
OPPONE Two-po OPPONE PASSI Jon Kitna Scott Mito	oint co INTS 1-4. NG	Α	TT CMP Y 581 313 32 12 4	CDS CMP% 216 53.9 38 33.3	5.54 12 2.1 3.17 0 0.0	22 3.8 3 25.0	49 25 16	-185 6 2-15	1.1 3.5	Richmond Webb. 2 0 2 0 0 Brandon Bennett 1 1 2 0 0 Marco Battaglia 1 0 1 0 0 Robert Bean 1 0 1 0 0
OPPONE Two-pe OPPONE PASSII Jon Kitna Scott Mitc Akili Smit	oint co NTS 1-4. NG chell	Α	TT CMP Y 581 313 32 12 48 5	DS CMP% 216 53.9 38 33.3 37 62.5	5.54 12 2.1 3.17 0 0.0 4.63 0 0.0	22 3.8 3 25.0 0 0.0	49 25	-185 6 2-15 1-3 7	1.1	Richmond Webb. 2 0 2 0 0 Brandon Bennett 1 1 2 0 0 Marco Battaglia 1 0 1 0 0
OPPONE Two-po OPPONE PASSI Jon Kitna Scott Mito Akili Smit Corey Dill BENGAL	oint co NTS 1-4. NG Chellhh	Α	TT CMP Y 581 313 32 12 48 51 0 502 322 32	DS CMP% 216 53.9 38 33.3 37 62.5	5.54 12 2.1 3.17 0 0.0 4.63 0 0.0	22 3.8 3 25.0 0 0.0 1 100.0 26 4.3	49 25 16 14 — 49 28	1-185 6 2-15 1-3 7 0-0 1-203 5	1.1 3.5 3.4	Richmond Webb. 2 0 2 0 0 Brandon Bennett 1 1 2 0 0 Marco Battaglia 1 0 1 0 0 Robert Bean 1 0 1 0 0 Danny Farmer 1 0 1 0 0

^{*} NOTE: All defensive statistics above are press box statistics produced at the games.

										R	E	OR	D.	2-14	I-O
	Н	EAD C	OAC	CH: DI	CK Le	BEAU				RUSHING			ATT	YDS	AVG
DATE	W-L	SCORE		OPP	ONE	TV	A ⁻	TTENDA	NCE	Corey Dillon			314	1311	4.2
9-8-02	L	6-34		SAN	DIEG	90		53	3,705	Brandon Bennett				155	4.7
9-15-02	Ē	7-20			evela				3,358	Rudi Johnson				67	3.9
9-22-02	L	3-30		at At	lanta			68	3,129	Nick Luchey				59	4.9 2.4
9-29-02	L	7-35			IPA B				7,234	Jon Kitna Lorenzo Neal				57 31	3.4
10-6-02	Ļ	21-28			diana				3,570	Gus Frerotte				22	5.4 5.5
10-13-02	L	7-34			SBUF			63	3,900	Peter Warrick				22	2.8
10-20-02		04.00			YE —					Akili Smith				5	1.3
10-27-02	L	24-30			NESS				2,822	Michael Westbrook				1	1.0
11-3-02	W L	38-3 27-38			oustor				9,827	BENGALS				1730	4.1
11-10-02 11-17-02	L	20-27			altimo VELA				9,024 4,060	OPPONENTS			498	2003	4.0
11-24-02	Ĺ	21-29			ttsbur				,,000),473	RECEIVING			REC	YDS	AVG
12-1-02	ī	23-27			TIMOI				1,878					-	
12-8-02	Ē	31-52			arolina				5,799	Chad Johnson Peter Warrick				1166 606	16.9 11.4
12-15-02	L	15-29				IVILLE			2,092	Ron Dugans				421	9.0
12-22-02	W	20-13		NEV	/ ORL	EANS.		43	3,544	Corey Dillon				298	6.9
12-29-02	L	9-27		at Bı	uffalo			47	7,850	T.J. Houshmandzade				492	12.0
TEAM S	TATIS	TICS			BEN	IGALS	(OPPONE	NTS	Matt Schobel				212	7.9
									315	Lorenzo Neal				133	6.3
TOTAL FIRS									104	Brandon Bennett			18	109	6.1
									182	Danny Farmer			9	115	12.8
									29	Michael Westbrook				94	11.8
		-Att						83	3-199	Nick Luchey				46	6.6
									41.7	Rudi Johnson				34	5.7
4th Dow	n: Made-	Att				. 11-30			7-14	Tony Stewart				2722	6.0
4th Dow	n Pct					36.7			50.0	BENGALS OPPONENTS				3732 3415	10.7 11.9
POSSESSIO									31:05						
TOTAL NET									5265	INTERCEPTIO	NS		NO	YDS	AVG
								3	329.1	Artrell Hawkins			2	102	51.0
									976 5.4	Kevin Kaesviharn				17	8.5
NET YARDS									2003	Brian Simmons				51	51.0
									125.2	Oliver Gibson				6	6.0
									498	Jeff Burris				5 4	5.0
NET YARDS									3262	Lamont Thompson Cory Hall				2	4.0 2.0
Avg. Per	Game					217.3		2	203.9	BENGALS				187	20.8
Sacked-	Yards Lo	st				37-256		24	1-153	OPPONENTS				428	19.5
									3415						
								454	1-287	PUNTING	NO	YDS	AVG	NET	TB IN-2
									63.2	Nick Harris		2608	40.1	31.4	4 1
								CF	9	Travis Dorsch		162	32.4	1.8	0
PUNTS-AVO								00	-41.8 37.9	Neil Rackers		17	8.5	6.5	0
PENALTIES								101	37.9 1-867	BENGALS OPPONENTS		2787	38.2 41.8	28.7 37.9	4 1
FUMBLES-E									21-11						
TOUCHDOV								-	55	PUNT RETURN	IS	NO	FC	YDS	AVG
									16	T.J. Houshmandzade	h	24	4	117	4.9
									30	Peter Warrick		4	0	14	3.5
Returns						4			9	Jeff Burris			1	0	_
SCORE I	RY PF	RIODS		1	2	3	4	OT	PTS	Danny Farmer			4	0	
BENGALS					91	50	77	0	279	BENGALS			9	131	
OPPONENT					٠.	95	94	0	456	OPPONENTS			8	611	14.9
SCORIN		TD TD						FG S	PTS	KICKOFF RET			NO	YDS	AVG
										Brandon Bennett				1231	25.1
Neil Rackers			0	0	0	30-32	2 15	5-18 0	75	T.J. Houshmandzade				288	22.2
Corey Dillon			7 0	0 6	0	_	-	— 0 — 0	42 36	Rudi Johnson				277	21.3
Peter Warrio Chad Johns			0	5	0			— 0 — 0	30	Lorenzo Neal				52	10.4
Jon Kitna			4	0	Ö			_ 0	24	Nick Luchey Ron Dugans			د	40 6	13.3 6.0
Nick Luchey			2	Ö	Ö	_	_	_ ŏ	12	Brock Gutierrez				11	11.0
Matt Schobe			ō	2	Ŏ	_	-	_ ŏ	12	BENGALS				1905	22.4
Michael Wes			0	2	0	_	-	— 0	12	OPPONENTS				1191	20.9
Brandon Bei			0	0	1	_	-	<pre>— 0</pre>	6						
Artrell Hawk			0	0	1	_	-	— 0	6	FIELD GOALS		1-1			30-39
T.J. Houshm			0	1	0	_	-	- 0	6	Neil Rackers				5-5	3-3
Lorenzo Nea			0	1	0	_	-	— 0	6	BENGALS				5-5	3-3
Brian Simmo			0	0	1	_	-	— 0	6	OPPONENTS				7-8	8-11
Takeo Spike			0	0	1	20.00	-	_ 0	6	Neil Rackers:	(21G	54G),	(-), (2	24G), (4	5N), (—)
BENGALS			13 16	17 30	4 9	30-32			279 456	(25G), (43G, 35G),	(37G,	31G),	(—), ((40G), (5	2N, 24G
OPPONENT				30		51-52			456	25G), (—), (19G).					
Two-poi	nt cor	iversio	ns:	ivone.	RFIN(ALS (1-2, (JYYUNE	ENIS	Opponents: (28	G. 27	'G), (52	G. 450	G). (44G)	. 26G. 3

RUSHING	ATT	YDS	AVG	LG	TD	USUAL STARTERS
Corey Dillon		1311	4.2	67t	7	OFFENSE DEFENSE
Brandon Bennett		155	4.7	29	0	WR Chad Johnson LDE Bernard Whittington
Rudi Johnson Nick Luchey		67 59	3.9 4.9	13 10	2	LOT Levi Jones LDT Oliver Gibson,
Jon Kitna		57	2.4	12t	4	LG Matt O'Dwyer Glen Steele
Lorenzo Neal		31	3.4	9	0	C Rich Braham RDT Tony Williams
Gus Frerotte	4	22	5.5	9	0	RG Mike Goff RDE Justin Smith
Peter Warrick		22	2.8	11	0	ROT Willie Anderson LLB Canute Curtis TE Matt Schobel MLB Brian Simmons
Akili Smith Michael Westbrook		5 1	1.3 1.0	3	0	WR Peter Warrick RLB Takeo Spikes
BENGALS		1730	4.1	67t	13	QB Jon Kitna LCB Jeff Burris
OPPONENTS		2003	4.0	41t	16	HB Corey Dillon RCB Artrell Hawkins
RECEIVING	REC	YDS	AVG	LG	TD	FB Lorenzo Neal SS JoJuan Armour, Marquand Manuel
Chad Johnson		1166	16.9	72t	5	FS Cory Hall
Peter Warrick		606	11.4	37t	6	
Ron Dugans Corey Dillon		421 298	9.0 6.9	31 19	0	DEFENSE* ST AT TT SKS-YDS INT-YDS PD FF FR-YDS
T.J. Houshmandzadeh		492	12.0	31	1	Takeo Spikes81 32 113 1.5-12 0-0 1 1 4-45
Matt Schobel		212	7.9	20t	2	Brian Simmons65 21 86 3-12 1-51 7 0 0-0
Lorenzo Neal	21	133	6.3	15	1	Artrell Hawkins
Brandon Bennett		109	6.1	15	0	Jeff Burris 50 12 62 0-0 1-5 11 2 1-32 Justin Smith 48 13 61 6.5-56 0-0 3 2 0-0
Danny Farmer		115 94	12.8	51	0 2	Justin Smith48 13 61 6.5-56 0-0 3 2 0-0 Cory Hall43 15 58 2-6 1-2 1 1 0-0
Michael Westbrook Nick Luchey		94 46	11.8 6.6	26t 15	0	JoJuan Amour32 20 52 0-0 0-0 2 1 0-0
Rudi Johnson		34	5.7	14	0	Kevin Kaesviharn43 7 50 0-0 2-17 10 1 0-0
Tony Stewart		6	6.0	6	Ō	Canute Curtis38 8 46 0-0 0-0 0 0 0-0
BENGALS	350	3732	10.7	72t	17	Tony Williams30 12 42 5-34 0-0 0 0 0-0
OPPONENTS		3415	11.9	69	30	Bernard Whittington22 14 36 1-3 0-0 0 0 2-0 Marquand Manuel26 8 34 0-0 0-0 2 1 0-0
INTERCEPTIONS	NO	YDS	AVG	LG	TD	Mark Roman23 7 30 0-0 0-0 1 1 0-0
Artrell Hawkins		102	51.0	102t	1	Oliver Gibson
Kevin Kaesviharn Brian Simmons		17 51	8.5 51.0	17 51t	0 1	Glen Steele
Oliver Gibson		6	6.0	6	Ó	Reinard Wilson
Jeff Burris		5	5.0	5	ő	Lamont Thompson 10 0 10 0-0 1-4 1 0 0-0
Lamont Thompson		4	4.0	4	0	Vaughn Booker5 2 7 0-0 0-0 1 0 0-0
Cory Hall		2	2.0	2	0	Reggie Myles4 0 4 0-0 0-0 0 0 0-0
BENGALS		187	20.8	102t	2	Jason Perry
OPPONENTS		428 NET T	19.5	98t		Ligarius Jennings1 2 3 0-0 0-0 1 0 0-0 Eric Ogbogu
PUNTING NO Nick Harris		NET TI 31.4	B IN-20 4 11	LG 57	1	(team) — — 3-18 — — —
Travis Dorsch 5	162 32.4		0 0	46	Ó	SPECIAL TEAMS* ST AT TT FF FR-YDS BP BFG BXP
Neil Rackers 2	17 8.5		0 1	19	Ō	Ron Dugans12 3 15 0 0-0 0 0
BENGALS 73			4 12	57	1	Brandon Bennett
OPPONENTS65			6 24	64	0	JoJuan Armour
PUNT RETURNS	NO FC	YDS	AVG	LG	TD	Brad St. Louis
T.J. Houshmandzadeh		117	4.9	34	0	Ligarius Jennings 5 1 6 0 0-0 0 0 0
Peter Warrick Jeff Burris		14 0	3.5	10	0	Riall Johnson
Danny Farmer		0	_	_	0	Reggie Myles
BENĞALS	28 9	131	4.7	34	0	Adrian Ross4 1 5 0 0-0 0 0 0
OPPONENTS		611	14.9	95t	3	Cory Hall4 0 4 0 0-0 0 0
KICKOFF RETURN	NO NO	YDS	AVG	LG	TD	Neil Rackers
Brandon Bennett		1231	25.1	94t	1	Chris Edmonds
T.J. Houshmandzadeh		288	22.2	44	0	Lorenzo Neal
Rudi Johnson		277	21.3	42	0	Jeff Burris
Lorenzo Neal		52	10.4	17	0	Kevin Kaesviharn2 0 2 0 0-0 0 0
Nick Luchey		40 6	13.3 6.0	17 6	0	Armegis Spearman2 0 2 0 0-0 0 0
Ron Dugans Brock Gutierrez		11	11.0	11	0	Sean Brewer
BENGALS		1905	22.4	94t	1	T.J. Houshmandzadeh
OPPONENTS		1191	20.9	99t	1	Nick Luchey
FIELD GOALS	1-19 2	0-29 30	0-39 4	0-49	50+	Peter Warrick1 0 1 0 0-0 0 0
Neil Rackers	2-2	5-5	3-3	3-5	2-3	Reinard Wilson 1 0 1 0 0-0 0 0 0
BENGALS	2-2	5-5	3-3	3-5	2-3	MISCELLANEOUS DEFENSE* ST AT TT FF FR-YDS
OPPONENTS			3-11	7-9	1-3	Matt O'Dwyer
Neil Rackers: (21G						T.J. Houshmandzadeh
(25G), (43G, 35G), (37G 25G), (—), (19G).	, 316), (—),	(40G), (52	in, 24G),	(51G,	, ΊδĠ,	Peter Warrick
, , , , , , , , , , , , , , , , , , ,	7C) (50C 45	2) (440	260 240		١ / ١	Chad Johnson 2 0 2 0 0-0 Lorenzo Neal 2 0 2 0 0-0
Opponents: (28G, 27) (34G, 32N, 30G), (33G, 28)	16), (326, 45) 8G 46G) 1231	3), (44G, 3 AGR 53	20G, 34G N) (33C)	ı), (—) (24N), (—), 27G	Willie Anderson
40G), (33G, 51N, 43G, 4						Corey Dillon
(32G, 25G).	,, (,	<i>,</i> , , , , (,, (555)	,	,,	Ron Dugans 1 0 1 0 0-0
• •						Danny Farmer 1 0 1 0 0-0

	IIE	114	\ I	STAR	repe							
	OFFENSE	<u>U,</u>	<u> </u>		ENSE							
	WR Chad Johnson			LDE LDT								
	LG Matt O'Dwyer C Rich Braham RG Mike Goff			RDT RDE	Tony W Justin S	illian						
	ROT Willie Anderso TE Matt Schobel			LLB MLB	Brian Si	Canute Curtis Brian Simmons						
	WR Peter Warrick QB Jon Kitna HB Corey Dillon			RLB LCB RCB	Jeff Bur	Takeo Spikes Jeff Burris Artrell Hawkins						
ı	HB Corey Dillon FB Lorenzo Neal			SS	JoJuan Margua	Arm	our,	el				
				FS	Cory Ha		iaiiu	Ci				
	DEFENSE* ST	ΑT	TT	SKS-YDS	INT-YDS	PD	FF	FR-YDS				
			113	1.5-12	0-0	1	1	4-45				
		21	86 76	3-12 2-12	1-51 2-102	7 6	0	0-0 2-19				
		12	62	0-0	1-5		2	1-32				
		13	61	6.5-56	0-0		2	0-0				
		15 20	58 52	2-6	1-2	1	1	0-0				
	JoJuan Amour32 Kevin Kaesviharn43	7	52	0-0 0-0	0-0 2-17	10	1	0-0 0-0				
	Canute Curtis38	8	46	0-0	0-0	0	0	0-0				
	Tony Williams30	12	42	5-34	0-0	Õ	Õ	0-0				
	Bernard Whittington22	14	36	1-3	0-0	0	0	2-0				
ı	Marquand Manuel26 Mark Roman23	8	34 30	0-0	0-0	2	1	0-0				
1	Oliver Gibson19	7 10	29	0-0 0-0	0-0 1-6	2	0	0-0 0-0				
	Glen Steele15	13	28	0-0	0-0	1	0	0-0				
	Adrian Ross17	3	20	0-0	0-0	1	Ō	0-0				
	Reinard Wilson11	2	13	0-0	0-0	2	0	0-0				
	Lamont Thompson 10	0	10 7	0-0 0-0	1-4 0-0	1	0	0-0 0-0				
	Vaughn Booker5 Reggie Myles4	0	4	0-0	0-0	0	0	0-0				
	Jason Perry2	2	4	0-0	0-0	-	0	1-15				
	Ligarius Jennings1	2	3	0-0	0-0	1	Ō	0-0				
ı	Eric Ogbogu1 (team)—	2	3	0-0 3-18	0-0	0	0	0-0				

SPECIAL TEAMS*	ST	ΑT	TT	FF	FR-YDS	BP	BFG	BXP
Ron Dugans	12	3	15	0	0-0	0	0	0
Brandon Bennett		0	10	0	0-0	0	0	0
JoJuan Armour	6	2	8	0	0-0	0	1	0
Marquand Manuel		2	8	0	0-0	0	0	0
Brad St. Louis		2	8	0	0-0	0	0	0
Ligarius Jennings		1	6	0	0-0	0	0	0
Riall Johnson		2	6	0	0-0	0	0	0
Reggie Myles		2	6	0	0-0	0	0	0
Canute Curtis		1	5	0	0-0	0	0	0
Adrian Ross		1	5	0	0-0	0	0	0
Cory Hall		0	4	0	0-0	0	0	0
Neil Rackers		1	4	0	0-0	0	0	0
Chris Edmonds		0	3	0	0-0	0	0	0
Lorenzo Neal		0	3	0	0-0	0	0	0
Lamont Thompson		1	3	0	0-0	0	0	0
Jeff Burris		0	2	0	0-0	0	0	0
Kevin Kaesviharn		0	2	0	0-0	0	0	0
Armegis Spearman		0	2	0	0-0	0	0	0
Sean Brewer		0	1	0	0-0	0	0	0
T.J. Houshmandzadeh		0	1	0	0-0	0	0	0
Nick Luchey		0	1	0	0-0	0	0	0
Mark Roman		0	1	0	0-0	0	0	Ü
Peter Warrick		0	1	0	0-0	0	0	U
Reinard Wilson	1	0	1	0	0-0	0	0	U

MISCELLANEOUS DELENSE.	δı	ΑI	11	rr	FK-TUS
Matt O'Dwyer	4	0	4	0	0-0
T.J. Houshmandzadeh	3	0	3	1	0-0
Peter Warrick	3	0	3	0	1-0
Chad Johnson	2	0	2	0	0-0
Lorenzo Neal	2	0	2	0	0-0
Willie Anderson	1	0	1	0	0-0
Corey Dillon	1	0	1	0	0-0
Ron Dugans	1	0	1	0	0-0
Danny Farmer	1	0	1	0	0-0
Gus Frerotte	1	0	1	0	0-0
Brock Gutierrez	1	0	1	0	0-0
Levi Jones	1	0	1	0	0-0
Jon Kitna	1	0	1	0	0-0
Matt Schobel	1	0	1	0	0-0
Richmond Webb	1	0	1	0	0-0
Michael Westbrook	1	0	1	0	0-0

RAT

79.1 46.1

34.5 71.8 99.9

24-159 10-74 3-23 37-256 24-153

YDS

3178

CMP%

62.2 51.8 36.4 59.2 63.2

6.72 5.14 3.55 6.31 7.52

16 1

0 17 30

3.4 1.2

0.0

473

.85

...33

.454

PASSING

Jon Kitna..... Gus Frerotte

Akili Smith OPPONENTS 3.4 5.9

3.0 3.7 2.0

72t 51 24 72t 69

^{*} NOTE: All defensive statistics above are press box statistics produced at the games.

											R	\equiv	CO
	HE	AD C	OAC	H: MA	RVIN	LEWIS	3			RUSHING	;		
DATE	W-L	SCORE		OPF	ONE	NT	AT	TENDA	ANCE	Rudi Johnsor			
9-7-03	L	10-30)	DEN	IVER			6	3,820	Corey Dillon.			
9-14-03	Ē	20-23			akland	d			0,135	Brandon Ben			
9-21-03	L	10-17	7	PIT	TSBUF	RGH			4,596	Peter Warrick Jon Kitna			
9-28-03	W	21-14	1	at C	levela	nd		7	3,428	Jon Kitna Jeremi Johns			
10-5-03	L	16-22	2 (OT)		uffalo			7	2,615	Kelley Washi			
10-12-03	147	24.00			YE —			_	0 550	BENGALS			
10-19-03	W	34-26 27-24			TIMO				3,553	OPPONENTS			
10-26-03 11-2-03	L	14-17			rizona				2,131 3,531	RECEIVII	AC.		
11-9-03	w	34-27			JSTO				0,437				
11-16-03	W	24-19			ISAS (4,923	Chad Johnso Peter Warrick			
11-23-03	W	34-27	7		an Die			5	2,069	Brandon Ben			
11-30-03	W	24-20		at P	ittsbur	gh			8,797	Matt Schobel			
12-7-03	L	13-31			altimo		_		9,468	Kelley Washi			
12-14-03	W	41-38				NCISC	0		4,666	Tony Stewart			
12-21-03	L	10-27			t. Loui				6,061	Rudi Johnson	١		
12-28-03	L	14-22			VELA				5,362	Jeremi Johns			
TEAM S	TATIS	TICS			BEN	IGALS	0	PPON	ENTS	Reggie Kelly			
TOTAL FIR									320	Corey Dillon. Kevin Walter			
]								119	BENGALS			
	ļ								177	OPPONENTS			
	vn: Made-							0	24				
	vn: iviade- vn Pct							ō	5-206 41.3	INTERCE			
	vn: Made-								9-14	Tory James			
	n Pct								64.3	Jeff Burris			
POSSESSI									29:08	Brian Simmon Rogers Becke			
TOTAL NET	T YARDS					5329			5620	Kevin Kaesvi			
	r Game								351.3	Artrell Hawkin			
	ays								999	Terrell Rober			
Avg. Pe NET YARD	r Play								5.6 2218	Mark Roman			
	s Rushii r Game								138.6	BENGALS			
	ushes								461	OPPONENTS	3		
NET YARD									3402	PUNTING	•	NO	YDS
	r Game								212.6	Kyle Richards	on	49	1961
	-Yards Lo							3	0-196	Nick Harris			1084
	'ards								3598	BENGALS		77	3045
	npletions							50	8-297	OPPONENTS	3	67	2845
	tion Pct								58.5	PUNT RE	TURN	s	NO
PUNTS-AV	ercepted .							67	14 42.5-7	Peter Warrick			
	iting Avg.							01	35.1	Jeff Burris			
PENALTIES								10	8-921	BENGALS			
FUMBLES-I									26-10	OPPONENTS			
TOUCHDO									43	KICKOFF			
]								18	Brandon Ben			
	l								23	Terrell Rober			
Returns						2			2	Kenny Watso			
SCORE	BY PE	RIODS	3	1	2	3	4	OT	PTS	Rudi Johnson	 1		
BENGALS				83	115	49	99	0	346	Carl Powell			
OPPONEN [*]	TS			71	117	74	116	6	384	Jeremi Johns			
SCORIN	G	TD TI	D-R T	D-P T	D-Rt	K-PAT		G S	PTS	Glen Steele			
Shayne Gra			0	0	0	40-40		-	106	Tony Stewart			
Chad Johns			0	10	0	40-40	. 22-	_ 0	60	BENGALS OPPONENTS			
Rudi Johnso			9	0	0	_		— 0	54			•••••	
Peter Warrie			Ŏ	7	1	_	-	_ ŏ	48	FIELD GO	ALS		1-
Kelley Wash	hington	4	0	4	0	_	-	— 0	24	Shayne Grah	am		0
Corey Dillor	າ	2	2	0	0	_	-	– 0	12	BENGALS			
Jeremi Johr			1	1	0	_	-	- 0	12	OPPONENTS			
Matt Schobe			0	2	0	_	-	<pre>- 0</pre>	12	Shayne (
Brandon Be			0	1	0	_	-	— 0	6	54N, 30G), (4			
Kevin Hardy			0	0 1	1	_	-	<pre>- 0 - 0</pre>	6 6	47G), (44G),			
Reggie Kelly BENGALS.			12	26	2	40-40	-) 22-		346	Opponen			
OPPONEN			18	23	2	38-38			384	(27G, 38G, 2			
Two-poi										39G, 44N), (48G, 260	i), (2	23G, 3
2-4.			J J .	. 10/10.	J_14(LO U	. 0, 0		,,,,	42G, 18G).			

RUSHING ATT YDS AVG LG TD Rudi Johnson 215 957 4.5 54 9 Corey Dillon 138 541 3.9 39 2 Brandon Bennett 56 173 3.1 19 0 Peter Warrick 18 157 8.7 50 0 Jon Kitna 38 113 3.0 15 0 Joremi Johnson 15 41 2.7 12 1 Kelley Washington 1 5 5.0 5 0 BENGALS 481 1987 4.1 54 12 12 OPPONENTS 461 2218 4.8 78t 18 RECEIVING REC YDS AVG LG TD Chad Johnson 90 1355 15.1 82t 18 RECEIVING REC YDS AVG LG TD Chad Johnson 90	Rudi Johnson	TT YE	DS AV		
Corey Dillon 138 541 3.9 39 2 Brandon Bennett 56 173 3.1 19 0 Peter Warrick 18 157 8.7 50 0 Jon Kitna 38 113 3.0 15 0 Jeremi Johnson 15 41 2.7 12 1 Kelley Washington 1 5 5.0 5 0 BENGALS 481 1987 4.1 54 12 OPPONENTS 461 2218 4.8 78t 18 RECEIVING REC YDS AVG LG TD Chad Johnson 90 1355 15.1 82t 10 Peter Warrick 79 819 10.4 77t 7 Brandon Bennett 25 176 7.0 16 1 Matt Schobel 24 332 13.8 45t 2 Kelley Washington 22 299<					TD
Brandon Bennett. 56 173 3.1 19 0 Peter Warrick. 18 157 8.7 50 0 Jon Kitha 38 113 3.0 15 0 Joremi Johnson 15 41 2.7 12 1 Kelley Washington 1 5 5.0 5 0 BENGALS. 481 1987 4.1 54 12 OPPONENTS 461 2218 4.8 78t 18 RECEIVING REC YDS AVG LG TD Chad Johnson 90 1355 15.1 82t 10 Peter Warrick 79 819 10.4 77t 17 Brandon Bennett 25 176 7.0 16 1 Matt Schobel 24 332 13.8 45t 2 Kelley Washington 22 299 13.6 51t 4 Tony Stewart 21 <td< td=""><td></td><td></td><td></td><td></td><td></td></td<>					
Peter Warrick 18 157 8.7 50 0 Jon Kitha 38 113 3.0 15 0 Jeremi Johnson 15 41 2.7 12 1 Kelley Washington 1 5 5.0 5 0 BENGALS 481 1987 4.1 54 12 OPPONENTS 461 2218 4.8 78t 18 PECELVING REC YDS AVG LG TD Chad Johnson 90 1355 15.1 82t 10 Peter Warrick 79 819 10.4 77t 7 Brandon Bennett 25 176 7.0 16 1 Matt Schobel 24 332 13.8 45t 2 Kelley Washington 22 299 13.6 51t 4 Tory Stewart 21 212 10.1 21 0 Rediey Washington 21					
Jon Kitna					
Jeremi Johnson					
BENGALS 481 1987 4.1 54 12 OPPONENTS 461 2218 4.8 78t 18 RECEIVING RC YDS AVG LG TD Chad Johnson 90 1355 15.1 82t 10 Peter Warrick 79 819 10.4 77t 7 Brandon Bennett 25 176 7.0 16 1 Matt Schobel 24 332 13.8 45t 2 Kelley Washington 22 299 13.6 51t 4 Tony Stewart 21 212 10.1 21 0 Regie Kelly 13 81 6.2 13 1 Orey Dillon 11 71 6.5 14 0 BENGALS 324 3591 11.1 82t 26 OPDONENTS 297 3598 12.1 73t 23 INTERCEPTIONS NO YDS <td></td> <td></td> <td></td> <td></td> <td></td>					
OPPONENTS 461 2218 4.8 78t 18 RECEIVING REC YDS AVG LG TD Chad Johnson 90 13555 15.1 82t 10 Peter Warrick 79 819 10.4 77t 7.0 16 1 Brandon Bennett .25 176 7.0 16 1 Matt Schobel .24 332 13.8 45t 2 Kelley Washington .22 299 13.6 51t 4 Tony Stewart .21 212 10.1 21 0 Rudi Johnson .21 146 7.0 17 0 Jeremi Johnson .15 82 5.5 16 1 Reggie Kelly .13 81 6.2 13 1 Corey Dillon .11 71 6.5 14 0 Kevin Walter .3 18 6.0 9 0 DPONEN					
RECEIVING REC YDS AVG LG TD					
Chad Johnson 90 1355 15.1 82t 10 Peter Warrick 79 819 10.4 77t 7 Brandon Bennett 25 176 7.0 16 1 Matt Schobel 24 332 13.8 45t 2 Kelley Washington 22 299 13.6 51t 4 Tony Stewart 21 212 10.1 21 0 Rudi Johnson 21 146 7.0 17 0 Jeremi Johnson 15 82 5.5 16 1 Reggie Kelly 13 81 6.2 13 1 Corey Dillon 11 71 6.5 14 0 ENGALS 324 3591 11.1 82t 26 OPDONENTS 297 3598 12.1 73t 23 INTERCEPTIONS NO YDS AVG LG TD Tory James 4 56 </td <td></td> <td></td> <td>-</td> <td></td> <td>18</td>			-		18
Peter Warrick 79 819 10.4 77t 7 Brandon Bennett 25 176 7.0 16 1 7 Matt Schobel 24 332 13.8 45t 2 Kelley Washington 22 299 13.6 51t 4 Tony Stewart 21 212 10.1 21 0 Rudi Johnson 21 146 7.0 17 0 Jeremi Johnson 15 82 5.5 16 1 Reggie Kelly 13 81 6.2 13 1 Kevin Walter 3 18 6.0 9 0 BENGALS 324 3591 11.1 82t 26 OPPONENTS 297 3598 12.1 73t 23 INTERCEPTIONS NO YDS AVG LG TD Tory James 4 56 14.0 31 0 Jeff Burris 2	RECEIVING R	EC Y	DS AV	G LG	TD
Brandon Bennett 25 176 7.0 16 1 Matt Schobel 24 332 13.8 45t 2 Kelley Washington 22 299 13.6 51t 4 Tony Stewart 21 212 10.1 21 0 Rudi Johnson 15 82 5.5 16 1 Jeremi Johnson 15 82 5.5 16 1 Reggie Kelly 13 81 6.2 13 1 Kevin Walter 3 18 6.0 9 0 BENGALS 324 3591 11.1 82t 26 OPPONENTS 297 3598 12.1 73t 23 INTERCEPTIONS NO VDS AVG LG TD Tory James 4 56 14.0 31 0 Jeff Burnis 2 17 8.5 17 0 Brian Simmons 2 14 </td <td></td> <td></td> <td></td> <td></td> <td></td>					
Matt Schobel. 24 332 13.8 45t 2 Kelley Washington 22 299 13.6 51t 4 Tony Stewart 21 212 210.1 21 0 Rudi Johnson. 21 146 7.0 17 0 Jeremi Johnson 15 82 5.5 16 1 1 7 0 21 146 7.0 17 0 0 0 10 1 7 0 17 0 0 0 0 0 0 0 0 0 0 0 0 0 9 0 8 0 9 0 13 8 6.0 9 0 1 1 0 1 1 0 0					
Kelley Washington 22 299 13.6 51t 4 Tony Stewart 21 212 10.1 21 17 0 Rudi Johnson 21 146 7.0 17 0 Jeremi Johnson 15 82 5.5 16 1 Reggie Kelly 13 81 6.2 13 1 Corey Dillon 11 71 6.5 14 0 Kewin Walter 3 18 6.0 9 0 BENGALS 324 3591 11.1 82t 26 OPPONENTS 297 3598 12.1 73t 23 INTERCEPTIONS NO YDS AVG LG TD Tory James 4 56 14.0 31 0 Jeff Buris 2 17 8.5 17 0 Brian Simmons 2 14 7.0 13 0 Rogers Beckett 2					
Tony Stewart 21 212 10.1 21 0 Rudi Johnson 21 146 7.0 17 0 Jeremi Johnson 15 82 5.5 16 1 Reggie Kelly 13 81 6.2 13 1 Corey Dillon 11 71 6.5 14 0 BENGALS 324 3591 11.1 82t 26 OPPONENTS 297 3598 12.1 73t 23 INTERCEPTIONS NO YDS AVG LG TD Tory James 4 56 14.0 31 0 Jeff Burris 2 17 8.5 17 0 Brian Simmons 2 14 7.0 13 0 Rogers Beckett 2 11 5.5 11 0 Kevin Kaeswiharn 1 10 10 0 Artrell Hawkins 1 8 8.0 8 </td <td>Kelley Washington</td> <td>.24 3 22 2</td> <td></td> <td></td> <td></td>	Kelley Washington	.24 3 22 2			
Rudi Johnson. 21 146 7.0 17 0 Jeremi Johnson. 15 82 5.5 16 1 Reggie Kelly 13 81 6.2 13 1 Corey Dillon. 11 71 6.5 14 0 Kevin Walter 3 18 6.0 9 0 Kevin Walter 324 3591 11.1 82 26 OPPONENTS 297 3598 12.1 73t 23 INTERCEPTIONS NO YDS AVG LG TD Tory James 4 56 14.0 31 0 Beff Burris 2 17 8.5 17 0 Brian Simmons 2 14 7.0 13 0 Rogers Beckett 2 11 5.5 11 0 Kevin Kaesviharn 1 10 10 0 Artrell Hawkins 1 8 8 0<	Tony Stewart	.21 2			
Reggie Kelly 13 81 6.2 13 1 Corey Dillon 11 71 6.5 14 0 Kevin Walter 3 18 6.0 9 0 BENGALS 324 3591 11.1 82t 26 OPPONENTS 297 3598 12.1 73t 23 INTERCEPTIONS NO YDS AVG LG TD Tory James 4 56 14.0 31 0 Beff Burris 2 17 8.5 17 0 Brian Simmons 2 14 7.0 13 0 Rogers Beckett 2 11 5.5 11 0 Kevin Kaeswiharn 1 10.0 10 0 Artrell Hawkins 1 8 8.0 8 0 Terrell Roberts 1 6 6.0 6 0 Mark Roman 1 1 1 1 </td <td></td> <td></td> <td></td> <td></td> <td>0</td>					0
Corey Dillon 11 71 6.5 14 0 Kevin Walter 3 18 6.0 9 0 BENGALS 324 3591 11.1 82t 26 OPPONENTS 297 3598 12.1 73t 23 INTERCEPTIONS NO YDS AVG LG TD Tory James 4 56 14.0 31 0 Beff Burris 2 17 8.5 17 0 Brian Simmons 2 14 7.0 13 0 Rogers Beckett 2 11 5.5 11 0 Kevin Kaesviharn 1 10 10 0 0 Artrell Hawkins 1 8 8 0 Terrell Roberts 1 6 6.0 6 0 Mark Roman 1 1 1 1 1 1 1 1 BENGALS 14 123					
Kevin Walter 3 18 6.0 9 0 BENGALS 324 3591 11.1 82t 26 OPPONENTS 297 3598 12.1 73t 23 INTERCEPTIONS NO YDS AVG LG TD Tory James 4 56 14.0 31 0 Jeff Burris 2 17 8.5 17 0 Brian Simmons 2 14 7.0 13 0 Rogers Beckett 2 11 5.5 11 0 Kevin Kaesviham 1 10 10.0 10 0 Artrell Hawkins 1 8 8.0 8 0 Terrell Roberts 1 6 6.0 6 0 Mark Roman 1 1 1 1 1 1 0 BENGALS 14 123 8.8 31 0					
BENGALS 324 3591 11.1 82t 26 OPPONENTS 297 3598 12.1 73t 23 INTERCEPTIONS NO YDS AVG LG TD Tory James 4 56 14.0 31 0 Jeff Burris 2 17 8.5 17 0 Brian Simmons 2 14 7.0 13 0 Rogers Beckett 2 11 5.5 11 0 Kevin Kaeswihar 1 1 10.0 10 0 Artrell Hawkins 1 8 8.0 8 0 Terrell Roberts 1 6 6.0 6 0 Mark Roman 1 1 1 1 1 1 1 BENGALS 14 123 8.8 31 0					
OPPONENTS 297 3598 12.1 73t 23 INTERCEPTIONS NO YDS AVG LG TD Tory James 4 56 14.0 31 0 Jeff Burris 2 17 8.5 17 0 Brian Simmons 2 14 7.0 13 0 Rogers Beckett 2 11 5.5 11 0 Kevin Kaesviharn 1 10.0 10 0 0 Artrell Hawkins 1 8 8.0 8 0 Terrell Roberts 1 6 6.0 6 0 Mark Roman 1 1 1 1 1 1 0 BENGALS 14 123 8.8 31 0					
Tory James 4 56 14.0 31 0 Jeff Burris 2 17 8.5 17 0 Brian Simmons 2 14 7.0 13 0 Rogers Beckett 2 11 5.5 11 0 Kevin Kaesviharn 1 10 10.0 10 0 Artrell Hawkins 1 8 8.0 8 0 Artrell Roberts 1 6 6.0 6 0 Mark Roman 1 1 1 1 1 0 BENGALS 14 123 8.8 31 0					
Tory James 4 56 14.0 31 0 Jeff Burris 2 17 8.5 17 0 Brian Simmons 2 14 7.0 13 0 Rogers Beckett 2 11 5.5 11 0 Kevin Kaesviharn 1 10 10.0 10 0 Artrell Hawkins 1 8 8.0 8 0 Artrell Roberts 1 6 6.0 6 0 Mark Roman 1 1 1 1 1 0 BENGALS 14 123 8.8 31 0	INTERCEPTIONS	NO YI	OS AV	G IG	TD
Jeff Burris 2 17 8.5 17 0 Brian Simmons 2 14 7.0 13 0 Rogers Beckett 2 11 5.5 11 0 Kevin Kaesviharn 1 10 10.0 10 0 Artrell Hawkins 1 8 8.0 8 0 Terrell Roberts 1 6 6.0 6 0 Mark Roman 1 1 1 1 0 1 0 BENGALS 14 123 8.8 31 0					
Rogers Beckett 2 11 5.5 11 0 Kevin Kaesviharn 1 10 10.0 10 0 Artrell Hawkins 1 8 8.0 8 0 Terrell Roberts 1 6 6.0 6 0 Mark Roman 1 1 1.0 1 0 BENGALS 14 123 8.8 31 0					
Kevin Kaesviharn 1 10 10.0 10 0 Artrell Hawkins 1 8 8.0 8 0 Terrell Roberts 1 6 6.0 6 0 Mark Roman 1 1 1.0 1 0 BENGALS 14 123 8.8 31 0	Brian Simmons	2	14 7.	.0 13	
Artrell Hawkins 1 8 8.0 8 0 Terrell Roberts 1 6 6.0 6 0 Mark Roman 1 1 1 1 1 0 1 0 BENGALS 14 123 8.8 31 0	Rogers Beckett	2			
Terrell Roberts 1 6 6.0 6 0 Mark Roman 1 1 1.0 1 0 BENGALS 14 123 8.8 31 0					
Mark Roman 1 1 1.0 1 0 BENGALS 14 123 8.8 31 0					
BENGALS14 123 8.8 31 0					
PUNTING NO YDS AVG NET TB IN-20 LG BLK.	PUNTING NO YDS A	VG NE	TB IN	-20 LG	BLK.
Kyle Richardson 49 1961 40.0 33.5 5 9 58 0	Kyle Richardson 49 1961	40.0 33.	5 5	9 58	0
Kyle Richardson 49 1961 40.0 33.5 5 9 58 0 Nick Harris 28 1084 38.7 30.0 3 5 53 0					
BENGALS					
OPPONENTS67 2845 42.5 35.1 8 21 72 0					
PUNT RETURNS NO FC YDS AVG LG TD	PUNT RETURNS NO	FC Y	DS AV		
D-1 W 0 070 100 CO1 1	Peter Warrick25		273 10		
Jeff Burris5 0 58 11.6 34 0					
Jeff Burris 5 0 58 11.6 34 0 BENGALS 30 8 331 11.0 68t 1					
Jeff Burris 5 0 58 11.6 34 0 BENGALS 30 8 331 11.0 68t 1 OPPONENTS 47 7 403 8.6 37 0		-			
Jeff Burris 5 0 58 11.6 34 0 BENGALS 30 8 331 11.0 68t 1 OPPONENTS 47 7 403 8.6 37 0 KICKOFF RETURNS NO YDS AVG LG TD					
Jeff Burris 5 0 58 11.6 34 0 BENGALS 30 8 331 11.0 68t 17 OPPONENTS 47 7 403 8.6 37 0 KICKOFF RETURNS NO YDS AVG LG TD Brandon Bennett .53 1146 21.6 46 0					
Jeff Burris 5 0 58 11.6 34 0 BENGALS 30 8 331 11.0 68t 1 OPPONENTS .47 7 403 8.6 37 0 KICKOFF RETURNS NO YDS AVG LG TD Brandon Bennett .53 1146 21.6 46 0 Terrell Roberts .7 128 18.3 23 0					Ō
Jeff Burris 5 0 58 11.6 34 0 BENGALS 30 8 331 11.0 68t 1 OPPONENTS .47 7 403 8.6 37 0 KICKOFF RETURNS NO YB AVG LG TD Brandon Bennett .53 1146 21.6 46 0 Terrell Roberts .7 128 18.3 23 0 Kenny Watson .7 113 16.1 27 0					0
Jeff Burris 5 0 58 11.6 34 0 BENGALS 30 8 331 11.0 68t 1 OPPONENTS .47 7 403 8.6 37 0 KICKOFF RETURNS NO YDS AVG LG TD Brandon Bennett .53 1146 21.6 46 0 Terrell Roberts .7 128 18.3 23 0 Kenny Watson .7 113 16.1 27 0 Rudi Johnson .2 23 11.5 15 0 Carl Powell .2 33 16.5 20 0					
Jeff Burris 5 0 58 11.6 34 0 BENGALS 30 8 331 11.0 68t 1 OPPONENTS .47 7 403 8.6 37 0 KICKOFF RETURNS NO YDS AVG LG TD Brandon Bennett .53 1146 21.6 46 0 Terrell Roberts .7 128 18.3 23 0 Kenny Watson .7 113 16.1 27 0 Rudi Johnson .2 23 11.5 15 0 Carl Powell .2 23 16.5 20 0 Jeremi Johnson .1 16 16.0 16 0					
Jeff Burris 5 0 58 11.6 34 0 BENGALS 30 8 331 11.0 68t 17 OPPONENTS 47 7 403 8.6 37 0 KICKOFF RETURNS NO YDS AVG LG TD Brandon Bennett .53 1146 21.6 46 0 Terrell Roberts .7 128 18.3 23 0 Kenny Watson .7 113 16.1 27 0 Rudi Johnson .2 23 11.5 15 0 Carl Powell .2 33 16.5 20 0 Jeremi Johnson .1 16 16.0 0 16 Glen Steele .1 2 2.0 2 0					
Jeff Burris 5 0 58 11.6 34 0 BENGALS 30 8 331 11.0 68t 37 0 OPPONENTS .47 7 403 8.6 37 0 KICKOFF RETURNS NO YDS AVG LG TD Brandon Bennett .53 1146 21.6 46 0 Terrell Roberts .7 128 18.3 23 0 Kenny Watson .7 113 16.1 27 0 Rudi Johnson .2 23 11.5 15 0 Carl Powell .2 33 16.5 20 0 Jeremi Johnson .1 16 16.0 16 0 Glen Steele .1 2 2.0 2 0 Tony Stewart .1 13 13.0 13 0					Ö
Jeff Burris 5 0 58 11.6 34 0 BENGALS 30 8 331 11.0 68t 1 OPPONENTS .47 7 403 8.6 37 0 POPONENTS .47 7 403 8.6 37 0 KICKOFF RETURNS NO YDS AVG LG TD Brandon Bennett .53 1146 21.6 46 0 Terrell Roberts .7 128 18.3 23 0 Kenny Watson .7 113 16.1 27 0 Rudi Johnson .2 23 11.5 15 0 0 Garl Powell .2 23 16.5 20 0 0 Jeremi Johnson .1 16 16.0 16 0 Glen Steele .1 2 20 2 0 Tony Steward .1 13 33 0 <t< td=""><td></td><td></td><td>30-39</td><td>40-49</td><td>50+</td></t<>			30-39	40-49	50+
Jeff Burris 5 0 58 11.6 34 0 BENGALS 30 8 331 11.0 68t 1 OPPONENTS .47 7 403 8.6 37 0 OPPONENTS .47 7 403 8.6 37 10 KICKOFF RETURNS NO YDS AVG LG TD Brandon Bennett .53 1146 21.6 46 0 Terrell Roberts .7 128 18.3 23 0 Kenny Watson .7 113 16.1 27 0 Rudi Johnson .2 23 11.5 15 0 0 Garl Powell .2 23 16.5 20 0 0 Jeremi Johnson .1 16 16.0 16 0 Glen Steele .1 2 2.0 2 0 Tony Stewart .1 13 313.0 13					
Jeff Burris 5 0 58 11.6 34 0 BENGALS 30 8 331 11.0 68t 1 OPPONENTS .47 7 403 8.6 37 0 POPONENTS .47 7 403 8.6 37 0 KICKOFF RETURNS NO YDS AVG LG TD Brandon Bennett .53 1146 21.6 46 0 Terrell Roberts .7 128 18.3 23 0 Kenny Watson .7 113 16.1 27 0 Rudi Johnson .2 23 11.5 15 0 0 Garl Powell .2 23 16.5 20 0 0 Jeremi Johnson .1 16 16.0 16 0 Glen Steele .1 2 20 2 0 Tony Steward .1 13 313 0		5-5		7-8	
Jeff Burris 5 0 58 11.6 34 0 BENGALS 30 8 331 11.0 68t 37 0 KICKOFF RETURNS NO YDS AVG LG TD Brandon Bennett .53 1146 21.6 46 0 Terrell Roberts .7 128 18.3 23 0 Kenny Watson .7 113 16.1 27 0 Rudi Johnson .2 23 11.5 15 0 Carl Powell .2 33 16.5 20 0 Jeremi Johnson .1 16 16.0 16 0 Glen Steele .1 2 2.0 2 0 Tony Stewart .1 13 13.0 13 0 BENGALS .74 1474 19.9 46 0 OPPONENTS .71 1470 20.7 45 0 <t< td=""><td>OPPONENTS1-1</td><td>11-12</td><td>9-11</td><td>5-7</td><td>2-2</td></t<>	OPPONENTS1-1	11-12	9-11	5-7	2-2
Jeff Burris 5 0 58 11.6 34 0 BENGALS 30 8 331 11.0 68t 1 OPPONENTS .47 7 403 8.6 37 0 KICKOFF RETURNS NO YDS AVG LG TD Brandon Bennett .53 1146 21.6 46 0 Terrell Roberts .7 128 18.3 23 0 Kenny Watson .7 113 16.1 27 0 Rudi Johnson .2 23 11.5 15 0 Carl Powell .2 23 11.5 15 0 0 Jeremi Johnson .1 16 16.0 16 0		IG, 22G).	, (44G), (-	—), (39G	, 37G,
Jeff Burris	Shayne Graham: (26G), (3'	(_) (400	3. 40G). (2		
Jeff Burris	Shayne Graham: (26G), (3'54N, 30G), (44G, 37G), (30G, 25G),	(-), (+00			
Jeff Burris 5 0 58 11.6 34 0 BENGALS 30 8 331 11.0 68t 37 0 KICKOFF RETURNS NO YDS AVG LG TD Brandon Bennet 53 1146 21.6 46 0 Terrell Roberts 7 128 18.3 23 0 Kenny Watson 7 113 16.1 27 0 Rudi Johnson 2 23 11.5 15 0 Carl Powell 2 33 16.5 20 0 Jeremi Johnson 1 16 16.0 16 0 Glen Steele 1 2 2.0 2 0 Tony Stewart 1 13 13.0 13 0 DENGALS 74 1474 19.9 46 0 OPPONENTS 71 1470 20.7 45 0 PShayne G	54N, 30G), (44G, 37G), (30G, 25G), 47G), (44G), (25G, 38G), (34G, 30G)				
Jeff Burris 5 0 58 11.6 34 0 BENGALS 30 8 331 11.0 68t 1 OPPONENTS .47 7 403 8.6 37 0 KICKOFF RETURNS NO YDS AVG LG TD Brandon Bennett .53 1146 21.6 46 0 Terrell Roberts .7 128 18.3 23 0 Kenny Watson .7 113 16.1 27 0 Rudi Johnson .2 23 11.5 15 0 Carl Powell .2 23 16.5 20 0 Jeremi Johnson .1 16 16.0 16 0 Glen Steele .1 2 2.0 2 0 2 Tony Stewart .1 13 13.0 13 0 0 0 DPONENTS .71 1470 20.7 45 0	54N, 30G), (44G, 37G), (30G, 25G), 47G), (44G), (25G, 38G), (34G, 30G) Opponents: (51G, 27G, 39G), (40G, 26G	i, 39G), (24	1N, 33G),	(35N),
Jeff Burris 5 0 58 11.6 34 0 BENGALS 30 8 331 11.0 68t 37 0 KICKOFF RETURNS NO YDS AVG LG TD Brandon Bennet 53 1146 21.6 46 0 Terrell Roberts 7 128 18.3 23 0 Kenny Watson 7 113 16.1 27 0 Rudi Johnson 2 23 11.5 15 0 Carl Powell 2 33 16.5 20 0 Jeremi Johnson 1 16 16.0 16 0 Glen Steele 1 2 2.0 2 0 Tony Stewart 1 13 13.0 13 0 DENGALS 74 1474 19.9 46 0 OPPONENTS 71 1470 20.7 45 0 PShayne G	54N, 30G), (44G, 37G), (30G, 25G), 47G), (44G), (25G, 38G), (34G, 30G) Opponents: (51G, 27G, 39G), (40G, 26G	i, 39G), (24	4N, 33G), iG, 33G),	(35N), (37G,

	<u>USUAL</u>	START	TERS
OFFI	ENSE	DEFE	INSE
WR	Peter Warrick	LDE	Duane Clemons
LOT	Levi Jones	LDT	John Thornton
LG	Eric Steinbach	RDT	Tony Williams
С	Rich Braham	RDE	Justin Smith
RG	Mike Goff	SLB	Adrian Ross
ROT	Willie Anderson	MLB	Kevin Hardy
TE	Reggie Kelly	WLB	Brian Simmons
WR	Chad Johnson	LCB	Jeff Burris,
QB	Jon Kitna		Artrell Hawkins
HB	Corey Dillon	RCB	Tory James
FB	Jeremi Johnson	SS	Rogers Beckett, Kevin Kaesviharn
		FS	Mark Roman

ST AT TT SKS-YDS INT-YDS PD FF FR-YDS

DEFENSE*

SKD-YDS

37-249 37-249 30-196

RAT

87.4 87.4 83.9

Brian Simmons 72 Kevin Hardy 59 Mark Roman 55 Rogers Beckett 50 Tory James 57 Justin Smith 41 Artrell Hawkins 50 Adrian Ross 33 Kevin Kaesviharn 42 Duane Clemons 35 Tony Williams 28 Jeff Burris 33 John Thornton 19 Oliver Gibson 17 Clen Steele 17 Carl Powell 10 Terrell Roberts 13 Marquand Manuel 9 Dwayne Levels 5 Riall Johnson 2 Reggie Myles 4	31 33 19 17 6 19 5 21 9 7 10 3 12 7 5 10 3 2 5 6 6 0 0 0 0 0 0 0 0 0 0 0 0 0 0 0 0 0	103 92 74 67 63 60 55 54 51 42 38 36 31 24 22 20 16 11 10 8 4		1.5- 0.5- 3- 5-11 6- 0.5- 0.5- 1- (5-5 -24 1-1 6.5 0-0 0-0 1-8 -46 2-9 0-0 -42 3.5 5.5 5.5 2.5 -13 0-0 0-0	2	2-14 0-0 1-1 1-2-11 4-56 0-0 1-8 0-0 1-10 0-0 0-0 0-0 0-0 0-0 1-6 0-0 0-0 0-0 0-0 0-0	6 4 7 7 5 18 3 6 0 4 4 4 0 6 3 3 0 1 1 1 0 0 0 0 PB	2 1 1 1 0 1 1 1 2 0 0 1 1 1 0 0 0 0 0 0	1	4-13 1-10 0-0 0-0 0-0 0-0 0-0 0-0 1-0 1-0 2-2 2-2 0-0 0-0 0-0 0-0 0-0 0-0 0-0 0
Rogers Beckett			Τ 4	TT 16	FF 1	FR-	0-0	BP	BFC	ا ف 0	BXP 0
Reggie Myles		12	4	16	Ó		0-0	0	(0	0
Riall Johnson			2	13	0		0-0	0		0	0
Kevin Kaesviharn Khalid Abdullah			3	13 10	0		0-0 0-0	0		0 0	0
Brandon Bennett			2	8	0		0-0	0		0	Ö
Brad St. Louis		. 7	0	7	0		0-0	0		0	0
Shayne Graham			1	6	0		0-0	0		0	0
Kevin Walter Dwayne Levels			3	6 5	0		0-0 0-0	0		0 0	0
Marquand Manuel			2	5	0		0-0	0		0	Ö
Tory James			0	4	0		0-0	0		0	Ō
Terrell Roberts			0	4	0		0-0	0		0	0
Kenny Watson Jeff Burris			0	4	0		0-0	0		0	0
Chris Edmonds		. 2	2	4	0		0-0 0-0	0		0 0	0
Chris Edmonds Adrian Ross		. 3	2	4	0		0-0 0-0	0	(0	0
Adrian Ross Tony Stewart		. 3 . 3	0	4 3 3	0		0-0 0-0 0-0	0 0	(0	0 0
Adrian Ross Tony Stewart Artrell Hawkins		.3 .3 .1	2 0 0 2	4 3 3 3	0 0 0		0-0 0-0 0-0 0-0	0 0 0	(0	0 0 0 0
Adrian Ross Tony Stewart		.3 .3 .1	0	4 3 3	0		0-0 0-0 0-0	0 0	(0	0 0
Adrian Ross Tony Stewart Artrell Hawkins Frank Chamberlin John Thornton		.3 .1 .1	2 0 0 2 0	4 3 3 1 0	0 0 0 0 0	ST	0-0 0-0 0-0 0-0 0-0 0-0	0 0 0 0 0	(0 0 0 0 0 1	0 0 0 0 0
Adrian Ross	S D	.3 .1 .1 .0	2 0 0 2 0 0	4 3 3 1 0	0 0 0 0 0 0	4	0-0 0-0 0-0 0-0 0-0 0-0	0 0 0 0 0 0 TT	(0 0 0 0 0 1	0 0 0 0 0 0 YDS
Adrian Ross	SD	.3 .1 .1 .0	2 0 0 2 0 0	4 3 3 1 0 SE	0 0 0 0 0 0	4	0-0 0-0 0-0 0-0 0-0 0-0 0-0 AT	0 0 0 0 0 0 TT 4 2	FF F 0 0	0 0 0 0 0 1	0 0 0 0 0 0 YDS
Adrian Ross. Tony Stewart Artrell Hawkins Frank Chamberlin John Thornton MISCELLANEOU Peter Warrick Brandon Bennett Levi Jones	SD	.3 .1 .1 .0 DEFI	2 0 0 2 0 0 0	4 3 3 1 0 SE	0 0 0 0 0	4 2	0-0 0-0 0-0 0-0 0-0 0-0 AT	0 0 0 0 0 0 TT 4 2 2	FF F 0 0 0	0 0 0 0 0 1	0 0 0 0 0 0 0 YDS 0-0 0-0
Adrian Ross	SD	.3 .1 .1 .0 DEFI	2 0 0 2 0 0 0	4 3 3 3 1 0 SE	0 0 0 0 0 0	4 2 2	0-0 0-0 0-0 0-0 0-0 0-0 0-0 AT	0 0 0 0 0 0 TT 4 2	FF F 0 0	0 0 0 0 0 1	0 0 0 0 0 0 YDS
Adrian Ross. Tony Stewart Artrell Hawkins Frank Chamberlin John Thornton MISCELLANEOU Peter Warrick Brandon Bennett Levi Jones Matt Schobel Mike Goff. Chad Johnson	SD	.3 .1 .1 .0 DEFI	2 0 0 2 0 0 0	4 3 3 3 1 0	0 0 0 0 0 0 0 **	4 2 2 1	0-0 0-0 0-0 0-0 0-0 0-0 AT 0 0 0	0 0 0 0 0 0 0 TT 4 2 2 2 1 1	FF F 0 0 0 0 0 0 0 0	0 0 0 0 0 1	0 0 0 0 0 0 YDS 0-0 0-0 0-0 0-0
Adrian Ross. Tony Stewart Artrell Hawkins Frank Chamberlin John Thornton MISCELLANEOU Peter Warrick Brandon Bennett Levi Jones Matt Schobel Mike Goff Chad Johnson Rudi Johnson	SD	.3 .3 .1 .1 .0 DEFI	2 0 0 2 0 0 EN	4 3 3 3 1 0 SE	0 0 0 0 0 0 0 0 0 0 0 0 0 0 0 0 0 0 0 0	4 2 2 1 1	0-0 0-0 0-0 0-0 0-0 0-0 0-0 0 0 0 0	0 0 0 0 0 0 TT 4 2 2 2 1 1	FF F 0 0 0 0 0 0 0 0 0	0 0 0 0 0 1	0 0 0 0 0 0 0 YDS 0-0 0-0 0-0 0-0 0-0
Adrian Ross. Tony Stewart Artrell Hawkins Frank Chamberlin John Thornton MISCELLANEOU Peter Warrick Brandon Bennett Levi Jones Matt Schobel Mike Goff. Chad Johnson	SD	.3 .3 .1 .1 .0 DEFI	2 0 0 2 0 0 EN	4 3 3 3 1 0 SE	0 0 0 0 0 0 0 0 0 0 0 0 0 0 0 0 0 0 0 0	4 2 2 1 1	0-0 0-0 0-0 0-0 0-0 0-0 AT 0 0 0	0 0 0 0 0 0 0 TT 4 2 2 2 1 1	FF F 0 0 0 0 0 0 0 0	0 0 0 0 0 1	0 0 0 0 0 0 YDS 0-0 0-0 0-0 0-0

.520

.520

CMP

324 324 297

YDS

3591 3591

CMP%

62.3 62.3 58.5

YDS/ATT

6.91 6.91

TD

26 26 23

5.0 5.0 4.5

INT

15 15 14

INT%

2.9 2.9 2.8

LG

82t 82t 73t

PASSING

Jon Kitna..... BENGALS..... OPPONENTS

^{*} NOTE: All defensive statistics above are press box statistics produced at the games.

RECORD: 8-8-0

				CH: MA						RUSH
DATE	W-L	SCO			PONE		ATT		ANCE	Rudi Jo
9-12-04	L	24			.Y. Je	ts			7,230	Kenny \
9-19-04	W		-13 -23	MIA		DE			5,705	Carson
9-26-04 10-3-04	L	-	-23 -28		.TIMO ittsbur				5,575 2,402	Jon Kitr
10-3-04	L	17	-20		illabui BYE —			U	2,402	Chad Jo
10-17-04	L	17-	-34		levela			7	3,263	Cliff Ru
10-25-04	W		-10		VER				5,806	Peter W
10-31-04	L	20-	-27	at T	ennes	see		6	8,932	Kyle La Jeremi
11-7-04	W		6-3		LAS				5,721	Chris P
11-14-04	W		-10		/ashin				7,786	Kelley \
11-21-04	L		-19		TSBU				5,780	BENGA
11-28-04	W		-48 -26		VELA				5,677	OPPON
12-5-04 12-12-04	L VV	28			altimo lew Er				9,695 8,756	RECE
12-12-04	Ĺ		-33		FALC				5,378	
12-26-04	w		-22		. GIAN				4,606	Chad J
1-2-05	W	38-			hilade				7,074	T.J. Ho
TEAM ST				ω		IGALS	OP		ENTS	Kelley \ Kenny \
TOTAL FIRS									303	Matt Sc
Rushing									123	Jeremi
Passing.									158	Reggie
Penalty									22	Rudi Jo Peter W
3rd Dow								8	0-218	Tony St
3rd Dow									36.7	Kevin V
4th Dowr									5-15	Chris P
4th Down									33.3 30:40	Cliff Ru
TOTAL NET									5365	BENGA
Avg. Per									335.3	OPPON
Total Pla									1031	INTE
Avg. Per									5.2	Tory Ja
NET YARDS									2062	Deltha (
Avg. Per									128.9	Madieu
Total Ru									474	Brian S
NET YARDS									3303	Robert
Avg. Per									206.4	Kim He
Sacked-								3	7-257	Carl Po
Gross Ya								52	3560 0-313	BENGA
AttCom Completi								52	60.2	OPPON
Had Inter									20	PUNT
PUNTS-AVO								79	9-41.9	Kyle La
Net Punt									35.7	BENGA
PENALTIES								10	6-887	OPPON
FUMBLES-B	ALLS L	.0ST				. 17-10			40-16	
TOUCHDOV									41	PUNT
Rushing									11	Keiwan
Passing.									23	T.J. Ho
Returns.						5			7	Deltha (BENGA
SCORE E	BY PE	RIO	DS	1	2	3	4	OT	PTS	OPPON
BENGALS							101	0	374	KICK
OPPONENT						82	98	0	372	Cliff Ru
SCORING				TD-P T				G S	PTS	Kenny \
Shayne Graf			0	0	0	41-41	27-3		122	T.J. Ho
Rudi Johnso			12	0	0	_	-	- 0	72	Tony St
Chad Johnson			0	9	0	_	-	- 0	54	Reggie
T.J. Houshm			0	4 4	0	_	_	- 0	24	Langsto
Matt Schobe Kelley Wash			0	3	0	_	-	- 0 - 0	24 18	Deltha
Robert Geat			0	0	1	_		_ 0	6	BENGA OPPON
Jeremi Johns			Ö	1	ò	_	_	_ 0	6	
Kevin Kaesv			0	Ö	1	_	_	_ 0	6	FIELI
Kyle Larson.			1	Ŏ	Ö	_	-	_ ŏ	6	Shayne
Deltha O'Ne	al	1	0	0	1	_	-	- 0	6	BENGA
Carson Palm	ner	1	1	0	0	_	-	- 0	6	OPPON
Brian Simmo			0	0	1	_	-	- 0	6	Shay
Tony Stewar			0	1	0	_	-	- 0	6	(34G),
Kenny Watso			0	1	0	_	-	- 0	6	30G)(4
Madieu Willia			14	0	1	41 44	77 7	- 0	6 274	(37N, 5
BENGALS OPPONENT			14 11	23 23	5 7	41-41			374 372	Oppo
						40-40				29G), (
Two-point 0-1.	nt co	nver	sions	None.	RFN(ALS 0	-1, OF	YYUN	ENIS	38G, 48 (45N, 4)
										(43IN, 4I

RUSHING		ATT	YDS	AVG	LG	TD
Rudi Johnson			1454	4.0	52	12
Kenny Watson T.J. Houshmandzadeh			161 51	6.2 8.5	25 16	0
Carson Palmer		18	47	2.6	14	1
Jon Kitna Chad Johnson			42 39	4.2 9.8	15 18	0
Cliff Russell		3	15	5.0	13	0
Peter Warrick Kyle Larson			14 11	7.0 11.0	8 11t	0 1
Jeremi Johnson			5	1.7	4	Ó
Chris Perry			1 -1	0.5 -1.0	1 -1	0
Kelley Washington BENGALS			1839	4.2	52	14
OPPONENTS			2062	4.4	75t	11
RECEIVING		REC	YDS	AVG	LG	TD
Chad Johnson T.J. Houshmandzadeh			1274 978	13.4 13.4	53t 62	9
Kelley Washington		31	378	12.2	28	3
Kenny Watson Matt Schobel			171 201	6.8 9.6	21 76t	1
Jeremi Johnson		16	53	3.3	9	1
Reggie Kelly Rudi Johnson			85 84	5.7 5.6	14 30	0
Peter Warrick		11	127	11.5	30	0
Tony Stewart			48	4.8 8.4	9 18	1 0
Kevin Walter Chris Perry			67 33	11.0	13	0
Cliff Russell			21	21.0	21	0
BENGALS OPPONENTS			3520 3560	10.9 11.4	76t 99t	23 23
INTERCEPTIONS		NO	YDS	AVG	LG	TD
Tory James			66	8.3	23	0
Deltha O'Neal Madieu Williams			60 51	15.0 17.0	31t 51t	1
Brian Simmons		2	61	30.5	50t	1
Robert Geathers Kim Herring			36 0	36.0 0.0	36t 0	1
			0			
Carl Powell			-2	-2.0	-2	0
BENGALS		20	272	13.6	51t	0 4 4
BENGALS		20	272 446		51t 62t	4
BENGALS	/DS 1499	20 22 AVG 42.2	272 446 NET 1 35.5	13.6 20.3 TB IN-20 7 21	51t 62t) LG	4 4 BLK.
### BENGALS	/DS 1499	20 22 AVG 42.2 41.7	272 446 NET 1 35.5 35.5	13.6 20.3 TB IN-20 7 21 7 21	51t 62t LG 1 66 1 66	4 4 BLK. 1
BENGALS	/DS , 1499 1499 1309	20 22 AVG 42.2 41.7 41.9	272 446 NET 1 35.5 35.5 35.7	13.6 20.3 FB IN-20 7 21 7 22 8 23	51t 62t LG 1 66 1 66 3 69	4 4 BLK. 1 1 0
### BENGALS	/DS / 499 499 309 NO	20 22 AVG 42.2 41.7	272 446 NET 1 35.5 35.5	13.6 20.3 TB IN-20 7 21 7 21	51t 62t LG 1 66 1 66	4 4 BLK. 1
### BENGALS	/DS / 499 499 309 NO 17	20 22 AVG 42.2 41.7 41.9 FC 5 7	272 446 NET 1 35.5 35.5 35.7 YDS 207 88	13.6 20.3 TB IN-20 7 21 7 22 8 23 AVG 12.2 8.0	51t 62t 1 66 1 66 3 69 LG 49 28	4 4 BLK. 1 1 0 TD
### BENGALS OPPONENTS PUNTING NO NO NO NO NO NO NO NO NO NO NO NO NO	YDS ,499 ,499 ,309 NO17117	20 22 AVG 42.2 41.7 41.9 FC 5 7 6	272 446 NET 1 35.5 35.5 35.7 YDS 207 88 33	13.6 20.3 TB IN-20 7 21 7 22 8 23 AVG 12.2 8.0 4.7	51t 62t 1 66 1 66 8 69 LG 49 28 17	4 4 BLK. 1 1 0 TD 0 0
### BENGALS OPPONENTS PUNTING NO Note: 1	7DS ,499 ,499 ,309	20 22 AVG 42.2 41.7 41.9 FC 5 7	272 446 NET 1 35.5 35.5 35.7 YDS 207 88 33 328 378	13.6 20.3 TB IN-20 7 21 7 22 8 23 AVG 12.2 8.0	51t 62t 1 66 1 66 3 69 LG 49 28	4 4 BLK. 1 1 0 TD
### BENGALS OPPONENTS PUNTING	NO171173551	20 22 AVG 42.2 41.7 41.9 FC 5 7 6 18 10 NO	272 446 NET 1 35.5 35.5 35.7 YDS 207 88 33 328 378 YDS	13.6 20.3 TB IN-2C 7 2' 7 2' 8 23 AVG 12.2 8.0 4.7 9.4 7.4 AVG	51t 62t 1 66 1 66 3 69 LG 28 17 49 63 LG	4 4 BLK. 1 0 TD 0 0 0 0 0 0 TD
BENGALS OPPONENTS. PUNTING NO Y Kyle Larson 83 3 BENGALS 84 3 OPPONENTS 79 3 PUNT RETURNS Keiwan Ratliff 1. Houshmandzadeh Deltha O'Neal BENGALS OPPONENTS KICKOFF RETURNS Cliff Russell	NO171173551	20 22 AVG 42.2 41.7 41.9 FC 5 7 6 18 10 NO 39	272 446 NET 1 35.5 35.5 35.7 YDS 207 88 33 328 378	13.6 20.3 TB IN-20 7 22 8 23 AVG 12.2 8.0 4.7 9.4 7.4 AVG 22.4	51t 62t 62t 66 66 69 69 69 28 17 49 63	4 4 BLK. 1 1 0 TD 0 0 0 0 0
BENGALS OPPONENTS PUNTING NO Kyle Larson	YDS	20 22 AVG 42.2 41.7 41.9 FC 5 7 6 18 10 NO 13 10	272 446 NET 1 35.5 35.7 YDS 207 88 33 328 378 YDS 872 240 227	13.6 20.3 TB IN-20 7 21 7 22 8 23 AVG 12.2 8.0 4.7 9.4 7.4 AVG 22.4 18.5 22.7	51t 62t 66 1 66 1 66 1 67 49 28 17 49 63 LG 40 32 32	4 4 BLK. 1 1 0 TD 0 0 0 0 0 0 0 0
BENGALS OPPONENTS PUNTING NO Kyle Larson 83 33 OPPONENTS 79 PUNT RETURNS Keiwan Ratliff T.J. Houshmandzadeh Deltha O'Neal BENGALS OPPONENTS KICKOFF RETURNS KICKOFF RETURNS KICKOFF RETURNS Cliff Russell Kenny Watson T.J. Houshmandzadeh Tony Stewart	YDS	20 22 AVG 42.2 41.7 41.9 FC 5 7 6 18 10 NO 39 13	272 446 NET 1 35.5 35.5 35.7 YDS 207 88 33 328 378 YDS 872 240 227 20	13.6 20.3 TB IN-20 7 22 8 23 AVG 12.2 8.0 4.7 9.4 7.4 AVG 22.4 18.5 22.7 6.7	51t 62t 66 1 66 69 69 LG 49 28 17 49 63 LG 32 32 10	4 4 BLK. 1 1 0 TD 0 0 0 0 0 0 0 0
BENGALS OPPONENTS PUNTING NO Kyle Larson. 83 33 BENGALS 84 30 OPPONENTS 79 3 PUNT RETURNS Keiwan Ratliff T.J. Houshmandzadeh Deltha O'Neal BENGALS OPPONENTS KICKOFF RETURNS Cliff Russell Kenny Watson. T.J. Houshmandzadeh Tony Stewart Reggie Kelly Langston Moore	YDS ,4499 ,4499 ,499 ,309	20 22 AVG 42.2 41.7 41.9 FC 5 7 6 18 10 NO 39 10	272 446 NET 1 35.5 35.5 35.7 YDS 207 88 33 328 378 YDS 872 240 227 20 14 15	13.6 20.3 TB IN-20 7 2 2 8 23 AVG 12.2 8.0 4.7 9.4 7.4 AVG 22.4 18.5 22.7 6.7 14.0 15.0	51t 62t 1 66 1 66 3 69 LG 49 28 17 49 63 LG 40 32 32 10 14 15	4 4 4 4 4 4 4 4 4 4 4 4 4 4 4 4 4 4 4
BENGALS OPPONENTS PUNTING NO S Kyle Larson BENGALS B4 3 OPPONENTS 79 3 PUNT RETURNS Keiwan Ratliff C S C S C S C S C S C S C S C S C S C	YOS ,499 ,499 ,499 ,309	20 22 AVG 42.2 41.7 41.9 FC 5 7 6 18 10 NO 39 13 10 3	272 446 NET 1 35.5 35.5 35.7 YDS 207 88 33 328 378 YDS 872 240 227 20 14 15 15	13.6 20.3 TB IN-20 7 22 8 23 AVG 12.2 8.0 4.7 9.4 7.4 AVG 22.4 18.5 22.7 6.7 14.0 15.0	51t 62t 62t 62t 62t 62t 62t 62t 62t 62t 62	44444444444444444444444444444444444444
BENGALS OPPONENTS PUNTING NO Kyle Larson. 83 33 BENGALS 84 30 OPPONENTS 79 3 PUNT RETURNS Keiwan Ratliff T.J. Houshmandzadeh Deltha O'Neal BENGALS OPPONENTS KICKOFF RETURNS Cliff Russell Kenny Watson. T.J. Houshmandzadeh Tony Stewart Reggie Kelly Langston Moore	YDS ,499 ,499 ,499 ,309	20 AVG 42.2 41.7 41.9 FC 5 7 6 8 10 NO 39 13 10 13	272 446 NET 1 35.5 35.5 35.7 YDS 207 88 33 328 378 YDS 872 240 227 20 14 15	13.6 20.3 TB IN-20 7 2 2 8 23 AVG 12.2 8.0 4.7 9.4 7.4 AVG 22.4 18.5 22.7 6.7 14.0 15.0	51t 62t 1 66 1 66 3 69 LG 49 28 17 49 63 LG 40 32 32 10 14 15	4 4 4 4 4 4 4 4 4 4 4 4 4 4 4 4 4 4 4
BENGALS OPPONENTS PUNTING NO Style Larson BENGALS BENGALS BENGALS BENGALS BENGALS BENGALS BENGALS BENGALS BENGALS BENGALS CIFF RETURNS KICKOFF RETURNS KICKOFF RETURNS CIFF RUSSELL Kenny Watson T.J. Houshmandzadeh Tony Stewart Reggie Keily Langston Moore Deltha O'Neal BENGALS	YDS	20 AVG 42.2 41.7 41.9 FC 5 7 6 18 10 NO NO391310116880	272 446 NET 1 35.5 35.5 35.7 YDS 207 88 338 328 378 YDS 872 240 227 20 14 15 15 1403 1573	13.6 20.3 7 2.7 7 2.7 8 23 8 23 AVG 12.2 8.0 4.7 9.4 7.4 AVG 22.4 6.7 6.7 6.7 15.0 15.0 15.0 20.6 19.7	51t 62t 62t 62t 62t 62t 62t 62t 62t 62t 62	4 4 4 4 4 4 4 4 4 4 4 4 4 4 4 4 4 4 4
BENGALS OPPONENTS PUNTING NO Kyle Larson BENGALS 83 3 BENGALS 84 3 OPPONENTS 79 3 PUNT RETURNS Keiwan Ratliff T.J. Houshmandzadeh Deltha O'Neal BENGALS OPPONENTS KICKOFF RETURNS Cliff Russell Kenny Watson T.J. Houshmandzadeh Tony Stewart Reggie Kelly Langston Moore Deltha O'Neal BENGALS OPPONENTS FIELD GOALS Shayne Graham	//DS //499 /	20 AVG 42.2 41.7 41.9 FC 5 7 6 18 10 NO NO391310116880	272 446 NET 1 35.5 35.7 YDS 207 88 33 328 872 240 227 20 14 15 15 15 15 16 37 7-7	13.6 20.3 TB IN-2C 7 2 2 8 8 23 AVG 12.2 8.0 4.7 9.4 7.4 AVG 22.4 18.5 22.7 6.7 14.0 15.0 20.6 19.7 30-39	51t 62t 1 66 66 68 69 69 63 288 49 288 63 10 14 15 15 40 41 40-49 7-8	4 4 4 4 4 4 4 4 4 4 4 4 4 4 4 4 4 4 4
BENGALS OPPONENTS PUNTING NO Style Larson BENGALS BEN	//DS / 4499 / 44	2022 AVG 42.2 41.7 41.9 FC 5 7 6 18 10 10 NO NO39111	272 446 NET 1 35.5 35.5 35.7 YDS 207 88 33 328 378 YDS 240 227 20 24 15 1403 1573 1573 	13.6 20.3 TB IN-2C 20.3 TB IN-2C 20.3 TB IN-2C 20.3 TB IN-2C 20.4 TC 20.4 TC 20.4 TC 20.4 TC 20.4 TC 20.4 TC 20.4 TC 20.4 TC 20.5 TC 2	51t 62t 62t 62t 62t 62t 62t 62t 62t 62t 62	4 4 4 4 4 4 4 4 4 4 4 4 4 4 4 4 4 4 4
BENGALS OPPONENTS PUNTING NO Kyle Larson	NO NO NO NO NO NO NO NO NO NO NO NO NO N	20 22 AVG 42.2 41.7 41.9 FC 5 7 6 18 10 NO 39 13 10 1 1 1 1 1	272 446 NET 1 35.5 35.7 YDS 207 88 33 328 872 240 227 20 15 15 15 157 7-7 7-7 7-7 3.13 3.36G, 3	13.6 20.3 7FB IN-2C 7 2 2 8 8 23 AVG 12.2 8.0 4.7 4 7.4 AVG 22.4 18.5 22.7 6.7 14.0 15.0 15.0 20.6 19.7 30-39 10-12 8-8 8-8 8-39G), (299	51t 62t 1 General Gen	4 4 4 4 8 LK. 1 1 1 1 0 0 0 0 0 0 0 0 0 0 0 0 0 0 0
BENGALS OPPONENTS PUNTING NO S Kyle Larson BENGALS 84 3 OPPONENTS 79 3 PUNT RETURNS Keiwan Ratliff T.J. Houshmandzadeh Deltha O'Neal BENGALS OPPONENTS KICKOFF RETURNS Ciff Russell Kenny Watson T.J. Houshmandzadeh Tony Stewart Reggie Kelly Langston Moore Deltha O'Neal BENGALS OPPONENTS FIELD GOALS Shayne Graham BENGALS OPPONENTS Shayne Graham: (220 (34G), (32G, 44N), (53G, 33 30G)(41G), (—), (21G, 32G,	NO NO NO NO NO NO NO NO NO NO NO NO NO N	20 22 AVG 42.2 41.7 41.9 FC 5 7 6 18 10 NO 39 13 10 1 1 1 1 1	272 446 NET 1 35.5 35.7 YDS 207 88 33 328 872 240 227 20 15 15 15 157 7-7 7-7 7-7 3.13 3.36G, 3	13.6 20.3 7FB IN-2C 7 2 2 8 8 23 AVG 12.2 8.0 4.7 4 7.4 AVG 22.4 18.5 22.7 6.7 14.0 15.0 15.0 20.6 19.7 30-39 10-12 8-8 8-8 8-39G), (299	51t 62t 1 General Gen	4 4 4 4 8 LK. 1 1 1 1 0 0 0 0 0 0 0 0 0 0 0 0 0 0 0
BENGALS OPPONENTS PUNTING NO Skyle Larson BENGALS BENGALS BENGALS BENGALS BENGALS BENGALS BENGALS BENGALS BENGALS BENGALS BENGALS BENGALS BENGALS BENGALS BENGALS OPPONENTS KICKOFF RETURNS CHIFT RUSSELL Kenny Watson T.J. Houshmandzadeh Tony Stewart Reggie Kelly Langston Moore Deltha O'Neal BENGALS OPPONENTS FIELD GOALS Shayne Graham BENGALS DPPONENTS FIELD GOALS Shayne Graham BENGALS DPPONENTS Shayne Graham: (220 (34G), (32G, 44N), (53G, 33G) (41G), (-), (21G, 32G, (37N, 50G).	ryps , 4499	20 22 AVG 42.2 41.7 41.9 FC 5 7 6 18 10 NO 39 13 10 13 10 13 10 13 14 15 168 180 	272 446 NET 1 35.5 35.7 YDS 207 88 33 328 378 YDS 872 240 227 20 115 1403 1573 -29 17-7 3-13 3, 36G, 5(28G, 5) 41G, 24	13.6 20.3 TB IN-2C 20.3 TB IN-2C 20.3 TB IN-2C 20.3 TB IN-2C 8.0 4.7 4.4 4.8 5.2 2.7 6.7 14.0 15.0 15.0 15.0 15.0 15.0 15.0 20.6 19.7 30-39 10-12 10-12 10-12 10-12 10-13 8-8 39G), (290G), (355 1G), (—),	51t 62t 62t 62t 62t 62t 62t 62t 62t 62t 62	4 4 4 4 BLK. 1 1 1 0 0 0 0 0 0 0 0 0 0 0 0 0 0 0 0
BENGALS OPPONENTS PUNTING NO S Kyle Larson BENGALS 84 3 OPPONENTS 79 3 PUNT RETURNS Keiwan Ratliff T.J. Houshmandzadeh Deltha O'Neal BENGALS OPPONENTS KICKOFF RETURNS Ciff Russell Kenny Watson T.J. Houshmandzadeh Tony Stewart Reggie Kelly Langston Moore Deltha O'Neal BENGALS OPPONENTS FIELD GOALS Shayne Graham BENGALS OPPONENTS Shayne Graham: (220 (34G), (32G, 44N), (53G, 33 30G)(41G), (—), (21G, 32G,	ryps , 4499	20 22 AVG 42.2 41.7 41.9 FC 5 7 6 18 10 NO 39 13 10 13 10 13 10 13 14 15 168 180 	272 446 NET 1 35.5 35.7 YDS 207 88 33 328 378 YDS 872 240 227 20 115 1403 1573 -29 17-7 3-13 3, 36G, 5(28G, 5) 41G, 24	13.6 20.3 TB IN-2C 20.3 TB IN-2C 20.3 TB IN-2C 20.3 TB IN-2C 8.0 4.7 4.4 4.8 5.2 2.7 6.7 14.0 15.0 15.0 15.0 15.0 15.0 15.0 20.6 19.7 30-39 10-12 10-12 10-12 10-12 10-13 8-8 39G), (290G), (355 1G), (—),	51t 62t 62t 62t 62t 62t 62t 62t 62t 62t 62	4 4 4 4 BLK. 1 1 1 0 0 0 0 0 0 0 0 0 0 0 0 0 0 0 0

C RG ROT TE WR QB HB FB	Rich Brahar Jerry Fontel Bobbie Willie Willie Ander Reggie Kell T.J. Houshr Carson Palr Rudi Johns Jeremi Johr Tony Stewa	not ams son / nandzadeł ner on son,	S M W		Jus Kev Lar Bria Del Tor Kin Kev	ngsto stin S vin H ndon an Si Itha (ry Jar n Her vin K gers dieu	ardy Johr mmo O'Nea mes ring, aesv Beck	nson ons al ihari		
DEFEN	ISE* ST	TAT TT	SKS-	YDS	INT-Y	/DS	PD	FF	FR-	YDS
Madieu V Landon J Justin Sm Kevin Ha Tory Jam Kim Herri Kevin Ka John Tho Duane C Deltha O' Keiwan R Langston Caleb Mil Carl Pow Nate Well Rogers B Tony Will Robert G Terrell R Anthony I Larry Ste Marcus V Shaun S Shaun S	1	6 15 91 7 27 84 2 29 71 8 2 27 69 8 13 62 27 8 14 14 58 7 2 18 50 57 5 5 5 40 7 7 8 35 6 6 22 7 8 9 31 7 11 28 8 6 6 22 8 7 6 16 16 8 7 7 1 1 28 8 8 1 5 19 9 6 16 16 1 3 5 2 1 4 5 19 9 7 6 13 8 7 7 1 1 5 8 8 1 5 9 7 6 13 8 8 1 5 9 8 3 9 9 6 16 9 10 16 9 1	8- 6.5-	1-9 2-19 2-14 70.5 4-18 0-0 0-0 3-16 41.5 1-8 0-0 1-7 0-0 2-14 1-8 0-0 0-0 0-0 0-0 0-0 0-0 0-0 0-0 0-0 0	2	2-61 3-51 0-0 0-0 0-0 0-0 3-66 1-0 0-0 0-0 0-0 0-0 0-0 0-0 0-0 0-0 0-0	11 22 4 13 6 8 4 1 15 5 0 0 0 1 2 1 0 0 0 0 0 0 0 0 0 0 0 0 0 0	3 0 2 2 0 2 1 0 0 1 0 0 1 0 0 0 0 0 0 0 0	2	1-18 2-(-3) 1-0 2-0 0-0 0-0 1-3 0-0 0-0 1-0 0-0 0-0 0-0 0-0 0-0 0-0 0-0
(team)				2-5		_	_	_		_
	AL TEAM	S* ST /	AT TI		FR-Y	_	BP	BF	G	BXP
Reggie M Marcus V Anthony I Kenny W Madieu V Kevin Wa Larry Ste Tony Ste Caleb Mil Landon J Shayne G Matt Sch Keiwan R Robert G Brad St. I Kyle Larss Rashad E Kim Herri Elton Pat Terrell Rc Cliff Russ	AL TEAM: lyles	20	3 23 6 19 5 14 5 13 2 12 0 11 2 2 8 4 8 2 7 0 5 1 4 1 2 4 1 3 3 3 0 0 1 1 1 2 0 0 1 1 1 2 0 0 1 1 1 2 0 0 1 1 1 2 0 0 1 1 1 0 0 0 0 1 1 0 0 0 0 0 0 1 0 0 0 0	FF 3 2 2 3 3 4 0 0 1 0 0 0 0 0 0 0 0 0 0 0 0 0 0 0 0			0 0 0 0 0 0 0 0 0 0 0 0 0 0 0 0 0 0 0		000000000000000000000000000000000000000	0 0 0 0 0 0 0 0 0 0 0 0 0 0 0 0 0 0 0
Reggie M Marcus V Anthony I Kenny W Madieu V Kevin Wa Kevin Kai Larry Ste Tony Ste Caleb Mil Landon J Shayne G Matt Scho Keiwan R Robert G Brad St. I Kyle Lars Rashad E Kim Herri Elton Pat Terrell Rc Cliff Russ MISCE Eric Steir	AL TEAM: lyles	20	3 23 6 199 5 144 5 132 122 122 122 122 122 122 122 122 122	FF 3 2 2 3 2 4 0 0 1 0 1 0 1 0 1 0 1 0 1 0 1 0 1 0 1	ST4		0 0 0 0 0 0 0 0 0 0 0 0 0 0 0 0 0 0 0		000000000000000000000000000000000000000	0 0 0 0 0 0 0 0 0 0 0 0 0 0 0 0 0 0 0

USUAL STARTERS

DEFENSE LDE LDT RDT

Duane Clemons

John Thornton Tony Williams, Langston Moore

OFFENSE WR Chad

LOT LG C

Chad Johnson

Levi Jones Eric Steinbach Rich Braham,

..432 ..104 ..536

.520

YDS

60.9 58.7 60.4 60.2

6.71 5.99 6.57 6.85

4.2 4.8 4.3 4.4

4.2 3.8 4.1 3.8 76t 30 76t 99t

PASSING

Carson Palmer... Jon Kitna..... BENGALS...... OPPONENTS...

SKD-YDS

25-178 6-41 31-219 37-257

RAT

77.3 75.9 77.0 79.5

 $^{^{\}star}$ $\,$ NOTE: All defensive statistics above are press box statistics produced at the games.

RECORD: 11-5-0

			RTH DIVISION; SEE PO SECTION FOR POSTS	
DATE	W-L	SCORE	OPPONENT	ATTENDANCE
9-11-05	W	27-13	at Cleveland	73,013
9-18-05	W	37-8	MINNESOTA	65,763
9-25-05	W	24-7	at Chicago	62,045
10-2-05	W	16-10	HOUSTŎN	65,714
10-9-05	L	20-23	at Jacksonville	66,137
10-16-05	W	31-23	at Tennessee	69,149
10-23-05	L	13-27	PITTSBURGH	66,104
10-30-05	W	21-14	GREEN BAY	65,940
11-6-05	W	21-9	at Baltimore	70,540
11-13-05			— BYE —	
11-20-05	L	37-45	INDIANAPOLIS	65,995
11-27-05	W	42-29	BALTIMORE	65,680
12-4-05	W	38-31	at Pittsburgh	63,044
12-11-05	W	23-20	CLEVELAND	65 788

HEAD COACH: MARVIN LEWIS

12-11-05	W	23-20	CLEVE	LAND			5,788
12-18-05	W	41-17	at Detro			6	1,749
12-24-05	L	27-37	BUFFA	LO		6	5,485
1-1-06	L	3-37	at Kans	as City		7	7,211
TEAM S	TATIS'	TICS	В	ENGALS	0	PPON	ENTS
TOTAL FIRS	ST DOWN	۱S		342			321
Rushina				109			109
							185
							27
		Att				8	1-190
							42.6
4th Dow	n: Made-	Att		3-10			6-14
							42.9
							29:09
TOTAL NET	YARDS.			5730			5419
Avg. Per	r Game			358.1			338.7
Total Pla	ays			1018			976
Avg. Per	r Play			5.6			5.6
NET YARDS	S RÚSHIN	۱G		1910			1850
							115.6
Total Ru	shes			459			429
NET YARDS	SPASSIN	IG		3820			3569
Avg. Per	r Game			238.8			223.1
Sacked-	Yards Lo	st		21-115		2	8-180
Gross Ya	ards			3935			3749
AttCom	pletions.			. 538-362		51	9-324
Complet	ion Pct			67.3			62.4
Had Inte	rcepted			14			31
PUNTS-AVO	3			61-42.5		50	0-42.1
Net Punt	ting Avg			35.6			37.4
							0-985
)ST					31-13
TOUCHDOV	NNS			48			39
Rushing				15			16
Passing				32			21
Returns				1			2
SCORE I	BY PEI	RIODS	1	2 3	4	OT	PTS

SCORING	TD	TD-R	TD-P	TD-Rt	K-PAT	FG	S	PTS
Shayne Graham	0	0	0	0	47-47	28-32	0	131
Rudi Johnson	12	12	0	0	_	_	0	72
Chad Johnson	9	0	9	0	_	_	0	54
T.J. Houshmandzade	h8	1	7	0	_	_	0	48
Chris Henry	6	0	6	0	_	_	0	36
Jeremi Johnson	3	0	3	0	_	_	0	18
Chris Perry	2	0	2	0	_	_	0	12
Tab Perry	2	1	1	0	_	_	0	12
Matt Schobel	1	0	1	0	_	_	0	8
Reggie Kelly	1	0	1	0	_	_	0	6
Carson Palmer	1	1	0	0	_	_		6
Odell Thurman	1	0	0	1	_	_	0	6
Kevin Walter	1	0	1	0	_	_	0	6
Kelley Washington	1	0	1	0	_	_	0	6
BENGALS	48	15	32	1	47-47	28-32	0	421
OPPONENTS	39	16	21	2	37-37	25-28	0	350
Two-point co	nve	rsion	s: M	latt Sc	hobel.	BENGA	LS	1-1,

BENGALS.

OPPONENTS SCORING

Carson Palmer. Jon Kitna.....

OPPONENTS.

BENGALS.

..84 147 98 92 ..60 102 89 99

TD TD-R TD-P TD-Rt K-PAT FG S PTS

421 350

0

OPPONENTS 2-2.	ns: Ma	itt Schol	oei. BEi	NGALS 1-	1,
PASSING	ATT	CMP	YDS	CMP%	YDS/ATT

.509 ...29

.538

RUSHING			ATT	YDS	AVG	LG	TD
Rudi Johnson			337	1458	4.3	33	12
Chris Perry				279	4.6	30	0
T.J. Houshmand				62	7.8	17	1
Carson Palmer			34	41	1.2	14	1
Chad Johnson			5	33	6.6	11	0
Jeremi Johnson				14	1.8	5	0
Jon Kitna				14	7.0	11	0
Tab Perry				9	3.0	7	1
Nick Luchey				0	0.0	0	.0
BENGALS				1910	4.2	33	15
OPPONENTS			429	1850	4.3	49t	16
RECEIVING	}		REC	YDS	AVG	LG	TD
Chad Johnson			97	1432	14.8	70t	9
T.J. Houshmand				956	12.3	43t	7
Chris Perry				328	6.4	28	2
Chris Henry				422	13.6	47	6
Rudi Johnson				90	3.9	15	0
Kevin Walter				211	11.1	33	1
Matt Schobel				193 90	10.7 6.0	28 16	1
Reggie Kelly Jeremi Johnson				65	5.4	27t	3
Kelley Washingt				101	10.1	18t	1
Tony Stewart				26	6.5	10	Ó
Tab Perry				21	5.3	13	1
BENGALS				3935	10.9	70t	32
OPPONENTS				3749	11.6	68t	21
INTERCEP			NO	YDS	AVG	LG	TD
				-			
Deltha O'Neal				103	10.3 11.8	37	0
Odell Thurman				59 5	11.8	30t	1
Tory James Keiwan Ratliff				52	17.3	5 35	0
Kevin Kaesvihar				9	3.0	6	0
Brian Simmons .				15	7.5	16	0
Ifeanyi Ohalete .				15	15.0	15	Õ
Madieu Williams				2	2.0	2	Ō
John Thornton			1	0	0.0	0	0
BENGALS				260	8.4	37	1
OPPONENTS							
			14	247	17.6	55	1
PUNTING	NO	YDS	AVG		17.6 TB IN-20	55 LG	BLK.
PUNTING Kyle Larson	NO			NET 35.6			
Kyle Larson BENGALS	NO 60	YDS 2591 2591	AVG 43.2 42.5	NET 35.6 35.6	TB IN-20 8 13 8 13	LG	BLK. 1
Kyle Larson	NO 60	YDS 2591	AVG 43.2	NET 35.6	TB IN-20 8 13	LG 75	BLK. 1
Kyle Larson BENGALS	NO 60 61	YDS 2591 2591	AVG 43.2 42.5	NET 35.6 35.6	TB IN-20 8 13 8 13	LG 75 75	BLK. 1
Kyle Larson BENGALS OPPONENTS	NO 60 50	YDS 2591 2591 2106 NO	AVG 43.2 42.5 42.1	NET 35.6 35.6 37.4 YDS	8 13 8 13 4 18 AVG	75 75 56 LG	BLK. 1 1 0 TD
Kyle Larson BENGALS OPPONENTS	NO 60 61 50	YDS 2591 2591 2106 NO 28	43.2 42.5 42.1 FC	35.6 35.6 37.4	TB IN-20 8 13 8 13 4 18	75 75 56	BLK. 1 1 0
Kyle Larson BENGALS OPPONENTS PUNT RETU Keiwan Ratliff	NO 60 50 URNS	YDS 2591 2591 2106 NO 28	43.2 42.5 42.1 FC	NET 35.6 35.6 37.4 YDS	TB IN-20 8 13 8 13 4 18 AVG 5.6	75 75 56 LG 13	BLK. 1 1 0 TD 0
Kyle Larson BENGALS OPPONENTS PUNT RETI Keiwan Ratliff BENGALS OPPONENTS	NO 60 61 50	YDS 2591 2591 2106 NO 28 32	43.2 42.5 42.1 FC 14 14 7	NET 35.6 35.6 37.4 YDS 157 157 260	8 13 8 13 4 18 AVG 5.6 5.6 8.1	75 75 56 LG 13 13 27	BLK. 1 1 0 TD 0 0 0
Kyle Larson BENGALS OPPONENTS PUNT RETU Keiwan Ratliff BENGALS OPPONENTS KICKOFF R	NO 60 50 URNS	2591 2591 2106 NO 28 28 32	43.2 42.5 42.1 FC 14 14 7 NO	35.6 35.6 37.4 YDS 157 157 260 YDS	8 13 8 13 4 18 AVG 5.6 5.6 8.1 AVG	LG 75 75 56 LG 13 13 27 LG	BLK. 1 1 0 TD 0 TD 0 TD
Kyle Larson BENGALS OPPONENTS PUNT RETU Keiwan Ratliff BENGALS OPPONENTS KICKOFF R Tab Perry	NO 60 50 URNS	2591 2591 2106 NO 28 28 32	43.2 42.5 42.1 FC 14 14 7 NO	35.6 35.6 37.4 YDS 157 260 YDS 1562	8 13 8 13 4 18 AVG 5.6 5.6 8.1 AVG 24.4	LG 75 75 56 LG 13 13 27 LG 94	BLK. 1 1 0 TD 0 TD 0 TD 0 0 TD
Kyle Larson BENGALS OPPONENTS PUNT RETU Keiwan Ratliff BENGALS OPPONENTS KICKOFF R Tab Perry Matt Schobel	NO 60 61 50 URNS	2591 2591 2106 NO 28 28 32	43.2 42.5 42.1 FC 14 14 7 NO 64	35.6 35.6 37.4 YDS 157 260 YDS 1562 4	8 13 8 13 4 18 AVG 5.6 5.6 8.1 AVG 24.4 2.0	LG 75 75 56 LG 13 13 27 LG 94 4	BLK. 1 1 0 TD 0 TD 0 TD 0 0 0 0 TD
Kyle Larson BENGALS OPPONENTS PUNT RETI Keiwan Ratliff BENGALS OPPONENTS KICKOFF R Tab Perry Matt Schobel Deltha O'Neal	NO 60 61 50 URNS	YDS 2591 2591 2106 NO 282832	43.2 42.5 42.1 FC 14 14 7 NO 64 2	35.6 35.6 37.4 YDS 1577 260 YDS 1562 4 14	8 13 8 13 4 18 AVG 5.6 5.6 8.1 AVG 24.4 2.0 14.0	LG 75 75 56 LG 13 13 27 LG 94 4 14	BLK. 1 1 0 TD 0 0 TD 0 0 0 0 0 0 0 0 0 0 0 0 0 0
Kyle Larson	NO	YDS 2591 2591 2106 NO 282832	AVG 43.2 42.5 42.1 FC 14 14 7 NO642167	35.6 35.6 37.4 YDS 157 260 YDS 1562 4	8 13 8 13 4 18 AVG 5.6 5.6 8.1 AVG 24.4 2.0	LG 75 75 56 LG 13 13 27 LG 94 4	BLK. 1 1 0 TD 0 TD 0 TD 0 0 0 0 TD
Kyle Larson	NO	YDS 2591 2591 2106 NO	AVG 43.2 42.5 42.1 FC 14 14 7 NO646785	35.6 35.6 37.4 YDS 157 260 YDS 1562 4 14 1580 1787	TB IN-20 8 13 8 13 4 18 AVG 5.6 5.6 8.1 AVG 24.4 2.0 14.0 23.6 21.0	LG 75 75 56 LG 13 13 27 LG 94 4 14 94 99t	BLK. 1 1 0 TD 0 0 TD 0 0 0 1 1
Kyle Larson BENGALS OPPONENTS PUNT RETI Keiwan Ratliff Keiwan Ratliff OPPONENTS KICKOFF R Tab Perry Matt Schobel Deltha O'Neal BENGALS OPPONENTS FIELD GOA	NO	YDS 2591 2591 2106 NO2832 IS	AVG 43.2 42.5 42.1 FC 14 14 7 NO6426785	NET 35.6 35.6 37.4 YDS 157 260 YDS 1562 4 14 1580 1787	TB IN-20 8 13 8 13 4 18 AVG 5.6 5.6 8.1 AVG 24.4 2.0 14.0 23.6 21.0 30-39 4	LG 75 75 56 LG 13 13 27 LG 94 4 14 94 99t	BLK. 1 1 0 TD 0 0 TD 0 0 0 1 50+
Kyle Larson	NO	YDS 2591 2591 2106 NO2832 IS 1-190-6	AVG 43.2 42.5 42.1 FC 14 14 7 NO64216785	NET 35.6 35.6 37.4 YDS 1577 260 YDS 1562 4 14 1580 1787 0-29	TB IN-20 8 13 8 13 4 18 AVG 5.6 5.6 8.1 AVG 24.4 2.0 14.0 23.0 21.0 30-39 4	LG 75 75 56 LG 13 13 27 LG 94 4 14 94 99t 0-49 7-9	BLK. 1 1 0 TD 0 0 0 TD 0 0 1 50+ 0-1
Kyle Larson	NO	YDS 2591 2591 2106 NO2832 IS	AVG 43.2 42.5 42.1 FC 14 14 7 NO646785	NET 35.6 35.6 37.4 YDS 157 157 260 YDS 1562 4 14 1580 1787 0-29	TB IN-20 8 13 8 13 4 18 AVG 5.6 8.1 AVG 24.4 2.0 14.0 23.6 21.0 10-11	LG 75 75 56 LG 13 13 27 LG 94 4 14 99 99 0-49 7-9	BLK. 1 1 0 TD 0 0 0 TD 0 0 1 50+ 0-1
Kyle Larson BENGALS OPPONENTS PUNT RETI Keiwan Ratilfi Keiwan Ratilfi KICKOFF R Tab Perry Matt Schobel Deltha O'Neal BENGALS OPPONENTS FIELD GOA Shayne Graham BENGALS OPPONENTS	NO	YDS 2591 2591 2106 NO2832 IS0-(0-(1-1-1-1-1-1-1-1-1-1-1-1-1-1-1-1-1-	AVG 43.2 42.5 42.1 FC 14 14 7 NO6467	NET 35.6 35.6 37.4 YDS 157 260 YDS 1562 4 14 1580 1787 0-29 1-11 1-11 2-12	TB IN-20 8 13 8 13 4 18 AVG 5.6 6.8.1 AVG 24.4 2.0 14.0 23.6 21.0 30-39 4 10-11 17-8	13 13 27 LG 94 4 14 99t 99t 0-49 7-9 3-4	BLK. 1 1 0 TD 0 0 TD 0 1 50+ 0-1 0-1 2-3
Kyle Larson	NO	YDS 2591 2591 2106 NO2832 IS0-(0-(1-(32G, 2 2 3 2 5 9 1	AVG 43.2 42.5 42.1 FC 14 14 7 7 NO6785 9 20 11 1 12 3GG, (43 3GG), (43 3GG), (44 3GG), (45 3GG)	NET 35.6 35.6 37.4 YDS 157 260 YDS 1562 4 14 1580 1787 D-29 1-11 1-11 2-12 10G, 29	TB IN-20 8 13 8 13 4 18 AVG 5.6 8.1 AVG 24.4 2.0 14.0 23.6 21.0 30-39 4 10-11 10-11 7-8 G, 30G), (6	13 13 27 LG 94 4 14 99 10-49 7-9 3-4 333G).	BLK. 1 1 0 0 0 0 0 0 0 1 1 50+ 0-1 2-3 (24G.
Kyle Larson	NO	YDS 2591 2591 2106 NO2832 IS0-(AVG 43.2 42.5 42.1 FC 14 14 7 NO6785 9 20 0 11 1 12 3GG), (4	NET 35.6 35.6 37.4 YDS 157 260 YDS 1562 4 1580 1787 0-29 1-11 1-11 2-12 10G, 29, (30N,	TB IN-20 8 13 8 13 4 18 AVG 5.6 8.1 AVG 24.4 2.0 14.0 23.6 21.0 30-39 4 10-11 7-8 6, 30G), (26G, 39G),	LG 75 75 56 LG 13 13 27 LG 94 4 14 94 99 10 00 00 00 00 00 00 00 00 00 00 00 00	BLK. 1 1 0 TD 0 0 0 TD 0 0 1 50+ 0-1 0-1 2-3 (24G, (48N),
Kyle Larson	NO	YDS 2591 2591 2106 NO2832 IS0-(AVG 43.2 42.5 42.1 FC 14 14 7 7 NO6785 9 20 11 1 12 3GG), (4 3G, 1, 21G)	NET 35.6 35.6 37.4 YDS 157 260 YDS 1562 4 1580 1787 0-29 1-11 1-11 2-12 10G, 29, (30N,	TB IN-20 8 13 8 13 4 18 AVG 5.6 8.1 AVG 24.4 2.0 14.0 23.6 21.0 30-39 4 10-11 7-8 6, 30G), (26G, 39G),	LG 75 75 56 LG 13 13 27 LG 94 4 14 94 99 10 00 00 00 00 00 00 00 00 00 00 00 00	BLK. 1 1 0 TD 0 0 0 TD 0 0 1 50+ 0-1 0-1 2-3 (24G, (48N),
Kyle Larson	NO	YDS 2591 2591 2106 NO 28 32 28 32 32 32 32 32 33 36 36 37 37 38 38 39 30 30 30 30 30 30 30 30 30 30 30 30 30	AVG 43.2 42.5 42.1 FC 14 14 7 NO6421 1 12 33G), (4 1, 21G)	NET 35.6 35.6 37.4 YDS 157 260 YDS 1562 4 14 1580 7187 1-11 1-11 2-12 100G, 29 1, 21G, 21G, 21G, 21G, 21G, 21G, 21G, 2	TB IN-20 8 13 8 13 4 18 AVG 5.6 8.1 AVG 24.4 2.0 14.0 23.6 21.0 30-39 4100-11 7-8 G, 30G), (26G, 39G), (7G, 37G),	LG 75 75 56 LG 13 13 27 LG 94 4 14 94 99t 0-49 7-9 3-3 33G), ((-), (28G,	BLK. 1 1 0 TD 0 0 0 TD 0 1 1 50+ 0-1 2-3 (24G, (24R)), (33G),
Kyle Larson	NO	YDS 2591 2591 2106 NO2832 S33 S32 S33 S32 S33 S	### AVG ### 43.2	NET 35.6 35.6 37.4 YDS 1577 157 260 YDS 1562 4 14 1580 1787 -29 1-11 1-11 2-12 (28G), (30N, 21G, 22 (428G), (28G), (28G), (28G), (28G), (386, 37.6 (28G), (28G), (38G), (38G), (28G), (3	TB IN-20 8 13 8 13 4 18 AVG 5.6 8.1 AVG 24.4 2.0 14.0 23.6 21.0 30-39 4 10-11 10-11 7-8 G, 30G), (26G, 39G), (G, 37G), (32G, 51G,	LG 75 75 56 LG 13 13 27 LG 94 4 14 94 99t 7-9 3-4 33G), (—), ((28G,	BLK. 1 1 1 0 0 0 0 0 0 0 0 0 0 1 1 50+ 1 2-3 (24G, (48N), 33G), (24G, (24G,
Kyle Larson	NO	YDS 2591 2591 2106 NO2832 S33 S32 S33 S32 S33 S	### AVG ### 43.2	NET 35.6 35.6 37.4 YDS 1577 157 260 YDS 1562 4 14 1580 1787 -29 1-11 1-11 2-12 (28G), (30N, 21G, 22 (428G), (28G), (28G), (28G), (28G), (386, 37.6 (28G), (28G), (38G), (38G), (28G), (3	TB IN-20 8 13 8 13 4 18 AVG 5.6 8.1 AVG 24.4 2.0 14.0 23.6 21.0 30-39 4 10-11 10-11 7-8 G, 30G), (26G, 39G), (G, 37G), (32G, 51G,	LG 75 75 56 LG 13 13 27 LG 94 4 14 94 99t 7-9 3-4 33G), (—), ((28G,	BLK. 1 1 1 0 0 0 0 0 0 0 0 0 0 1 1 50+ 1 2-3 (24G, (48N), 33G), (24G, (24G,
Kyle Larson	NO	YDS 2591 2591 2106 NO2832 S33 S32 S33 S32 S33 S	### AVG ### 43.2	NET 35.6 35.6 37.4 YDS 1577 157 260 YDS 1562 4 14 1580 1787	TB IN-20 8 13 8 13 4 18 AVG 5.6 8.1 AVG 24.4 2.0 14.0 23.6 21.0 30-39 4 10-11 10-11 7-8 G, 30G), (26G, 39G), (G, 37G), (32G, 51G,	LG 75 75 56 LG 13 13 27 LG 94 4 14 94 99t 7-9 3-4 33G), (—), ((28G,	BLK. 1 1 1 0 0 0 0 0 0 0 0 0 0 1 1 50+ 1 2-3 (24G, (48N), 33G), (24G, (24G,
Kyle Larson	NO	YDS 2591 2591 2106 NO2832 S33 S32 S33 S32 S33 S	### AVG ### 43.2	NET 35.6 35.6 37.4 YDS 1577 157 260 YDS 1562 4 14 1580 1787	TB IN-20 8 13 8 13 4 18 AVG 5.6 8.1 AVG 24.4 2.0 14.0 23.6 21.0 30-39 4 10-11 10-11 7-8 G, 30G), (26G, 39G), (G, 37G), (32G, 51G,	LG 75 75 56 LG 13 13 27 LG 94 4 14 94 99t 7-9 3-4 33G), (—), ((28G,	BLK. 1 1 1 0 0 0 0 0 0 0 0 0 0 1 1 50+ 1 2-3 (24G, (48N), 33G), (24G, (24G,
Kyle Larson	NO	YDS 2591 2591 2106 NO2832 S33 S32 S33 S32 S33 S	### AVG ### 43.2	NET 35.6 35.6 37.4 YDS 1577 157 260 YDS 1562 4 14 1580 1787	TB IN-20 8 13 8 13 4 18 AVG 5.6 8.1 AVG 24.4 2.0 14.0 23.6 21.0 30-39 4 10-11 10-11 7-8 G, 30G), (26G, 39G), (G, 37G), (32G, 51G,	LG 75 75 56 LG 13 13 27 LG 94 4 14 94 99t 7-9 3-4 33G), (—), ((28G,	BLK. 1 1 1 0 0 0 0 0 0 0 0 0 0 1 1 50+ 1 2-3 (24G, (48N), 33G), (24G, (24G,
Kyle Larson	NO	YDS 2591 2591 2106 NO2832 S33 S32 S33 S32 S33 S	### AVG ### 43.2	NET 35.6 35.6 37.4 YDS 1577 157 260 YDS 1562 4 14 1580 1787	TB IN-20 8 13 8 13 4 18 AVG 5.6 8.1 AVG 24.4 2.0 14.0 23.6 21.0 30-39 4 10-11 10-11 7-8 G, 30G), (26G, 39G), (G, 37G), (32G, 51G,	LG 75 75 56 LG 13 13 27 LG 94 4 14 94 99t 7-9 3-4 33G), (—), ((28G,	BLK. 1 1 1 0 0 0 0 0 0 0 0 0 0 1 1 50+ 1 2-3 (24G, (48N), 33G), (24G, (24G,
Kyle Larson	NO	YDS 2591 2591 2106 NO2832 S33 S32 S33 S32 S33 S	### AVG ### 43.2	NET 35.6 35.6 37.4 YDS 1577 157 260 YDS 1562 4 14 1580 1787	TB IN-20 8 13 8 13 4 18 AVG 5.6 8.1 AVG 24.4 2.0 14.0 23.6 21.0 30-39 4 10-11 10-11 7-8 G, 30G), (26G, 39G), (G, 37G), (32G, 51G,	LG 75 75 56 LG 13 13 27 LG 94 4 14 94 99t 7-9 3-4 33G), (—), ((28G,	BLK. 1 1 1 0 0 0 0 0 0 0 0 0 0 1 1 50+ 1 2-3 (24G, (48N), 33G), (24G, (24G,
Kyle Larson	NO	YDS 2591 2591 2106 NO2832 S33 S32 S33 S32 S33 S	### AVG ### 43.2	NET 35.6 35.6 37.4 YDS 1577 157 260 YDS 1562 4 14 1580 1787	TB IN-20 8 13 8 13 4 18 AVG 5.6 8.1 AVG 24.4 2.0 14.0 23.6 21.0 30-39 4 10-11 10-11 7-8 G, 30G), (26G, 39G), (G, 37G), (32G, 51G,	LG 75 75 56 LG 13 13 27 LG 94 4 14 94 99t 7-9 3-4 33G), (—), ((28G,	BLK. 1 1 1 0 0 0 0 0 0 0 0 0 0 1 1 50+ 1 2-3 (24G, (48N), 33G), (24G, (24G,
Kyle Larson	NO	YDS 2591 2591 2106 NO2832 S 32 S 1-190-01-11-1326, 2.66), (5226, (5266),	### AVG ### 43.2	NET 35.6 35.6 37.4 YDS 1577 157 260 YDS 1562 4 14 1580 1787	TB IN-20 8 13 8 13 4 18 AVG 5.6 8.1 AVG 24.4 2.0 14.0 23.6 21.0 30-39 4 10-11 10-11 7-8 G, 30G), (26G, 39G), (G, 37G), (32G, 51G,	LG 75 75 56 LG 13 13 27 LG 94 4 14 94 99t 7-9 3-4 33G), (—), ((28G,	BLK. 1 1 1 0 0 0 0 0 0 0 0 0 0 1 1 50+ 1 2-3 (24G, (48N), 33G), (24G, (24G,
Kyle Larson	NO	YDS 2591 2591 2106 NO2832 S 32 S 1-190-01-11-1326, 2.66), (5226, (5266),	### AVG ### 43.2	NET 35.6 35.6 37.4 YDS 1577 157 260 YDS 1562 4 14 1580 1787	TB IN-20 8 13 8 13 4 18 AVG 5.6 8.1 AVG 24.4 2.0 14.0 23.6 21.0 30-39 4 10-11 10-11 7-8 G, 30G), (26G, 39G), (G, 37G), (32G, 51G,	LG 75 75 56 LG 13 13 27 LG 94 4 14 94 99t 7-9 3-4 33G), (—), ((28G,	BLK. 1 1 1 0 0 0 0 0 0 0 0 0 0 1 1 50+ 1 2-3 (24G, (48N), 33G), (24G, (24G,

	<u>USUAL S</u>	TART	<u>rers</u>
OFFE	NSE	DEFE	NSE
WR	Chad Johnson	LDE	Justin Smith
LOT	Levi Jones	LDT	Bryan Robinson,
LG	Eric Steinbach		Shaun Smith
С	Rich Braham	RDT	John Thornton
RG	Bobbie Williams	RDE	Robert Geathers
ROT	Willie Anderson	SLB	Landon Johnson,
TE	Reggie Kelly		David Pollack
WR	T.J. Houshmandzadeh	MLB	Odell Thurman
QB	Carson Palmer	WLB	Brian Simmons
HB	Rudi Johnson	LCB	Deltha O'Neal
FB	Jeremi Johnson	RCB	Tory James
		SS	Ifeanyi Ohalete
		FS	Kevin Kaesviharn

DEFENSE*	ST	ΑT	TT	SKS-Y	DS	INT-YDS	PD	FF	FR-YDS
Odell Thurman	68	37	105	1.5	-13	5-59	9	4	0-0
Kevin Kaesviharn	63	24	87		1-6	3-9	8	0	3-0
Brian Simmons	52	32	84	4	-29	2-15	7	3	0-0
Landon Johnson	58	24	82		0-0	0-0	2	1	0-0
Justin Smith	45	21	66	6-	-24	0-0	2	1	1-0
Deltha O'Neal	56	9	65		0-0	10-103	20	0	1-26
Tory James	49	8	57		0-0	5-5	14	1	1-26
Ifeanyi Ohalete		15	51	(0-0	1-15	2	0	0-0
Keiwan Ratliff		6	43		0-0	3-52	3	1	1-0
John Thornton	24	18	42	2	-14	1-0	1	2	1-0
Robert Geathers	25	9	34	3.	-20	0-0	1	1	0-0
David Pollack	22	6	28	4.5	-34	0-0	1	0	1-6
Shaun Smith	18	8	26		0-0	0-0	0	0	0-0
Madieu Williams		5	21		0-0	1-2	3	0	0-0
Anthony Mitchell		2	19		1-4	0-0	0	0	0-0
Bryan Robinson	9	9	18		0-0	0-0	0	0	0-0
Carl Powell		4	13		1-4	0-0	1	0	0-0
Duane Clemons		2	12	2-	-12	0-0	1	0	1-0
Rashad Bauman		0	8		0-0	0-0	1	0	0-0
Caleb Miller		1	7		0-0	0-0	0	0	1-0
Matthias Askew		2	4		0-0	0-0	0	1	0-0
Jonathan Fanene		1	3		0-0	0-0	0	0	0-0
Patrick Body		0	1		0-0	0-0	0	0	0-0
Hannibal Navies		0	1		0-0	0-0	0	0	0-0
(team)	—	_	_	2	-20	_	_	_	_
SPECIAL TEA	AMS	*	ST A	AT TT	FF	FR-YDS	BP	BF	G BXP
Maraua Wilkina			4.4	F 40	4	0.0	^		0 0

	SPECIAL TEAMS*	ST	ΑT	TT	FF	FR-YDS	BP	BFG	BXP
	Marcus Wilkins	11	5	16	1	0-0	0	0	0
	Kevin Walter	10	6	16	0	0-0	0	0	0
	Tab Perry	10	2	12	1	1-0	0	0	0
	Shayne Graham			11	0	0-0	0	0	0
	Anthony Mitchell			11	0	0-0	0	0	0
	Hannibal Navies			10	1	1-0	0	0	0
	Caleb Miller		3	9	0	0-0	0	0	0
	Greg Brooks		1	8	0	0-0	0	0	0
	Tony Stewart		4	8	0	0-0	0	0	0
	Reggie Myles	5	0	5	0	0-0	0	0	0
	Landon Johnson		2	5	0	0-0	0	0	0
	Ifeanyi Ohalete		0	4	0	0-0	0	0	0
	Rashad Bauman		1	4	0	0-0	0	0	0
	Patrick Body			3	0	0-0	0	0	0
	Keiwan Ratliff		0	3	0	0-0	0	0	0
	Larry Stevens			3	0	0-0	0	0	0
	Kyle Larson			2	0	0-0	0	0	U
	Brad St. Louis		0	2	0	0-0	0	0	0
	Madieu Williams		1	2	0	0-0	0	Ü	U
	Reggie Kelly Matt Schobel		0	1	0	0-0 0-0	0	0	0
			۰	1	0		•	0	0
	Kenny Watson		0	1	0	0-0	0	0	0
-	Tory James	U	- 1	- 1	U	0-0	U	U	U

MISCELLANEOUS DEFENSE*	ST	ΑT	TT	FF	FR-YDS
T.J. Houshmandzadeh	4	0	4	0	0-0
Bobbie Williams	4	0	4	0	0-0
Willie Anderson	2	0	2	0	0-0
Matt Schobel	2	0	2	0	0-0
Levi Jones	1	0	1	1	0-0
Reggie Kelly	1	0	1	0	0-0
Carson Palmer	1	0	1	0	0-0
Chris Perry	1	0	1	0	0-0
Eric Steinbach	1	0	1	0	0-0
Tony Stewart	1	Λ	1	Λ	0-0

345 17

362

3836 99

3935

67.8 58.6 67.3 INT

6.3 0.0 5.9 4.0

TD TD%

7.54 3.41 7.31 32 0 32 21 INT%

2.4 6.9 2.6 6.0 70t 16 70t 68t

LG

SKD-YDS

19-105 2-10 21-115

RAT

101.1 36.4 97.6 72.8

^{*} NOTE: All defensive statistics above are press box statistics produced at the games.

					RECOR	D: 8-8	-0					
	н	EAD COA	ACH: MARVIN LEWIS			TT YDS	AVG	LG TD	- 1 1	USUAL S	TART	TERS
DATE	W-L	SCORE	OPPONENT	ATTENDANCE	Rudi Johnson		3.8 5.5	22t 12 18 1		OFFENSE	DEFE	
9-10-06	W	23-10	at Kansas City	77,956	Kenny Watson Chris Perry		5.5 5.7	18 1 18 0		WR Chad Johnson	LDE	Bryan Robinson
9-17-06 9-24-06	W	34-17 28-20	CLEVELAND at Pittsburgh	66,072 64,922	Jeremi Johnson	.15 56	3.7	15 1		LOT Andrew Whitworth,	LDT	Sam Adams
10-1-06	ï	13-38	NEW ENGLAND	66,035	Carson Palmer		1.4	11 0		Levi Jones LG Eric Steinbach	RDT RDE	John Thornton Justin Smith
10-8-06			— BYE —_		Chad Johnson Reggie McNeal		4.0 8.0	8 0		C Eric Ghiaciuc	SLB	Rashad Jeanty
10-15-06 10-22-06	L W	13-14 17-14	at Tampa Bay CAROLINA	65,732 65,964	T.J. Houshmandzadeh		2.0	13 0		RG Bobbie Williams	MLB	Brian Simmons,
10-22-06	VV L	27-29	ATLANTA	65,978	Tab Perry	2 4	2.0	2 0		ROT Willie Anderson TE Reggie Kelly		Ahmad Brooks, Caleb Miller
11-5-06	L	20-26	at Baltimore	70,792	Quincy Wilson Anthony Wright		1.0 -3.0	5 C		TE Reggie Kelly WR T.J. Houshmandzadeh	WLB	Landon Johnson
11-12-06	L	41-49	SAN DIEGO	65,917	BENGALS		3.7	22t 14		QB Carson Palmer	LCB	Johnathan Joseph,
11-19-06 11-26-06	W	31-16 30-0	at New Orleans at Cleveland	68,001 72,926	OPPONENTS		4.2	41 15		HB Rudi Johnson	DOD	Deltha O'Neal
11-30-06	w	13-7	BALTIMORE	65,973	RECEIVING F	EC YDS	AVG	LG TD		FB Jeremi Johnson	RCB SS	Tory James Dexter Jackson,
12-10-06	w	27-10	OAKLAND	65,882	T.J. Houshmandzadeh	.90 1081	12.0	40t 9	- I I		00	Kevin Kaesviharn
12-18-06 12-24-06	L L	16-34 23-24	at Indianapolis at Denver	57,292 75,759	Chad Johnson		15.7	74t 7			FS	Madieu Williams
12-31-06	Ĺ	17-23 (C		66,049	Chris Henry Kenny Watson		16.8 9.3	71 9 46 0				
TEAM S	STATIS	TICS	BENGALS	OPPONENTS	Rudi Johnson		5.4	18 0	, I I			INT-YDS PD FF FR-YDS
			313	337	Reggie Kelly	.21 254	12.1	32 1		Landon Johnson73 34 107 Caleb Miller61 30 91	0.5-4 1-7	1-2 5 3 0-0 0-0 3 1 1-0
Rushin	g		88	109	Tony Stewart		8.6 12.8	26 1 22t 1		Madieu Williams63 19 82	0-0	3-33 13 1 0-0
			200	206	Kelley Washington Chris Perry		4.7	12 0	,	Justin Smith49 31 80	7.5-50.5	0-0 3 1 2-0
			25	22 88-211	Jeremi Johnson	6 37	6.2	17 C	j [Brian Simmons34 27 61	0-0	2-5 5 1 1-0 6-24 9 1 0-0
			35.8	41.7	Tab Perry		16.2	30 0	, I	Kevin Kaesviharn 46 14 60 Johnathan Joseph 45 12 57	4-23 0-0	6-24 9 1 0-0 0-0 20 0 1-0
4th Dov	wn: Made	-Att	6-9	11-21	Antonio Chatman		7.3 3.0	10 0 3 0	ílí	Dexter Jackson39 16 55	1-4	1-46 4 0 1-0
			66.7	52.4 31:26	BENGALS	327 4066	12.4	74t 28	3 1	Rashad Jeanty35 20 55	0-0	0-0 2 1 0-0
			5462	5681	OPPONENTS	349 4029	11.5	75 24	1	Tory James34 9 43 John Thornton28 15 43	0-0 2-13	4-44 14 0 0-0 0-0 3 1 1-0
Avg. Pe	er Game .		341.4	355.1	INTERCEPTIONS	NO YDS	AVG	LG TD		Domata Peko21 22 43	2.5-19	0-0 0 1 0-0
Total P	lays		994	1038	Kevin Kaesviharn	6 24	4.0	22 0) [Bryan Robinson29 13 42	3-14	0-0 2 1 0-0
			5.5	5.5 1863	Tory James		11.0	28 0			10.5-62.5 0-0	0-0 0 0 0-0 1-42 10 0 1-0
			101.8	116.4	Madieu Williams Brian Simmons		11.0 2.5	25 C		Deltha O'Neal 30 7 37 Ahmad Brooks 20 9 29	1-6	0-0 2 0 0-0
Total R	lushes		435	448	Ethan Kilmer		52.0	52t 1	H	Keiwan Ratliff13 4 17	0-0	0-0 2 0 0-0
NET YARD	OS PASSI	NG		3818 238.6	Dexter Jackson		46.0	46 0		Sam Adams10 4 14	2-8	0-0 0 0 0-0
Sacked	d-Yards L	ost		35-211	Deltha O'Neal Landon Johnson		42.0 2.0	42 0		Shaun Smith	0-0 0-0	0-0 1 0 0-0 0-0 0 0 0-0
Gross \	Yards		4066	4029	BENGALS		13.1	52t 1		Herana-Daze Jones 2 2 4	0-0	0-0 0 0 0-0
			523-327	555-349	OPPONENTS		13.8	49t 1		Andre Frazier2 1 3	0-0	0-0 1 0 0-0
			62.5	62.9 19	PUNTING NO YDS A	VG NET	ΓB IN-20	LG BLK		Ethan Kilmer	0-0 0-0	1-52 1 0 0-0 0-0 0 0 0-0
			77-44.5	72-43.5	Kyle Larson 77 3428	14.5 38.6	11 26	67 0		David Pollack0 1 1	0-0	0-0 0 0 0-0
			38.6	37.4	BÉNGALS77 3428	14.5 38.6	11 26) (SPECIAL TEAMS* ST AT	TT FF	FR-YDS BP BFG BXP
			92-717 25-11	97-836 24-12	OPPONENTS72 3131		10 22		_ 7	Herana-Daze Jones 12		0-0 0 0 0
			43	40	PUNT RETURNS NO	FC YDS	AVG	LG TD		Ethan Kilmer12		1-0 0 0 0
			14	15	Keiwan Ratliff27	9 176	6.5	38 0			6 14 0	2-0 0 0 0
			28	24 1	Antonio Chatman8 Deltha O'Neal1	3 53 2 10	6.6 10.0	19 0 10 0		Marcus Wilkins 8 6 Kenny Watson 8 2		0-0 0 0 0 0-0 0 0 0
SCORE			1 2 3	4 OT PTS	BENGALS36	14 239	6.6	38 0			4 10 0	0-0 0 0 0
			86 111 58		OPPONENTS42	9 236	5.6	43 (5 10 0	0-0 0 0 0
				114 6 331	KICKOFF RETURNS	NO YDS	AVG	LG TD		Madieu Williams5 3 Landon Johnson5		0-0 0 0 0 0-0 0 0 0
SCORIN			R TD-P TD-Rt K-PAT		Chris Perry		19.6	36 0) F	Rashad Jeanty4		1-0 0 0 0
Shayne Gr			-	25-30 0 115	Glenn Holt Kenny Watson		24.6 19.8	38 0 34 0		John Busing 3 1	1 4 0	0-0 0 0 0
Rudi Johns	son	12 12		— 0 72	Antonio Chatman		23.3	31 0	, ,	Kevin Kaesviharn3 1 Tab Perry2 (0-0 0 0 0 0-0 0 0 0
Chris Henr	у	9 () 9 0 —		Tab Perry	4 69	17.3	34 0) H	Kelley Washington2		0-0 0 0 0
T.J. Housh Chad John	mandzad	eh9 (- 0 54 - 0 42	Reggie Kelly Tony Stewart		4.0	8 0 10 0) /	Ahmad Brooks1	1 2 0	0-0 0 0 0
Jeremi Joh				-0.42	Keiwan Ratliff		10.0	10 C	, I '	Glenn Holt 1 1 Keiwan Ratliff 1		0-0 0 0 0 0-0 0 0 0
Reggie Kel				- 0 6	BENGALS	.59 1209	20.5	38		Shayne Graham1 (0-0 0 0 0 0-0 0 0 0
Ethan Kilm Tony Stewa				0 6 0 6	OPPONENTS	.70 1472	21.0	49 () (Greg Brooks 0 1	1 1 0	0-0 0 0 0
Kelley Was					FIELD GOALS 1-19	20-29	30-39	40-49 50+		Johnathan Joseph0		0-0 0 0 1
Kenny Wat	tson	1 1	0 0 —	- 0 6	Shayne Graham0-0	9-9	8-9	6-8 2-4	٠ ١ -	John Thornton0 (0-0 0 1 0
BENGALS				25-30 0 373 18-25 0 331	BENGALS0-0 OPPONENTS0-0	9-9 5-6	8-9 9-9	6-8 2-4 4-8 0-2		MISCELLANEOUS DEFE		ST AT TT FF FR-YDS
OPPONEN Two-no			5 24 1 37-38 I s: None. BENGALS 0		Shayne Graham: (37G, 42G				,	Carson Palmer Eric Steinbach		
1 wo-po 0-1.	int CO	version	IS: NUIE. DENGALS U	-1, OFFUNENIS	45G), (37G, 47G, 62N), (23G), (5	1G, 26G). (5	1G, 31G)	,, (—), (4 0G , (51N. 21G	, I i	Eric Ghiaciuc		
-					44G), (21G), (24G), (23G, 27G, 4	6N), (—), (27	'G, 30G,	28G), (46G)	,	Jeremi Johnson		2 0 2 0 0-0
					(34G, 39N).					Reggie Kelly		
					Opponents: (29G, 51N), (30G				,	Willie Anderson Stacy Andrews		
					(43N), (—), (42G, 40G, 39G), (43G, (29N), (51N, 33G), (30G, 44G), (24G)		JO), (—),	(240), (48N)	' (Chris Henry		1 0 1 0 0-0
						, ,		/DO		T.J. Houshmandzadeh		
PASSIN						NT% LG			_	Levi Jones		1 0 1 0 0-0
				35 62.3 31 100.0	7.76 28 5.4 13 10.33 0 0.0 0	2.5 74t 0.0 22		-233 93.9 0-0 109.7				
				66 62.5	7.77 28 5.4 13	2.5 74t		-233 94.1				
				29 62.9	7.26 24 4.3 19	3.4 75		-211 84.9				
-												

^{*} NOTE: All defensive statistics above are press box statistics produced at the games.

RECORD: 7-9-0

TE		EAD CO		RVIN I		A	ND.	NOT
ATE	W-L	SCORE				AIIE		ANCE
10-07	W	27-20		TIMOF				6,093
16-07 23-07	L L	45-51 21-24		levelan eattle	ia			2,801 8,110
	Ĺ	13-34			I AND			6.113
-1-07	L	13-34		V ENG BYE —	LAND		Ö	0,113
-7-07 -14-07	L	20-27		ansas (City.		7	6,846
-14-07	w	38-31		. JETS	City		_	5,868
-28-07	Ľ	13-24		TSBUR	CH			6,188
-4-07	Ĺ	21-33		uffalo	GH			0,745
-11-07	w	21-33		altimor				1,130
-18-07	Ľ	27-35		ZONA	5			5,403
-25-07	w	35-6		INESSI	FF			5,489
-2-07	ï	10-24		ittsburg				8.842
-9-07	w	19-10		LOUIS	,			5,143
-15-07	ï	13-20		an Frai	ncisco			8,053
-23-07	w	19-14		VELAN				6,023
-30-07	W	38-25		liami				0,461
EAM S					GALS	OPI		ENTS
		NS				0	0.11	313
								98
								200
								15
		Att					8	6-201
								42.8
		Att						9-17
								52.9
								30:34
								5580
								348.8
								1011
								5.5
Ava Da	r Como	NG			1000			1893
								118.3 449
		 NG						3687
		NG						230.4
		st						2-128
								3815
							54	0-353
							J-1	65.4
								19
							58	3-39.7
Net Punt	ting Avg.				35.2			36.7
ENALTIES	S-YARDS			9	0-670		8	8-712
		DST						28-16
								44
Rushing								11
								29 4
Passing								PTS
Passing Returns				2	3	4 (T	
Passing Returns	BY PE	RIODS	1	2 109	3 90 1	4 (T	380
Passing Returns CORE I	BY PE	RIODS	1 78 64	109 146	90 1 68 1			
Passing Returns CORE I NGALS PONENT	BY PE	RIODS	1 78 64	109 146	90 1 68 1 K-PAT	03 07 FG	0 0 S	380 385 PTS
Passing Returns CORE I NGALS PONENT CORING	BY PE	TD TD-F	1 64 R TD-P T	109 146 D-Rt 1	90 1 68 1	03 07	0 0 s s	380 385 PTS 130
Passing Returns CORE I ENGALS PPONENT CORING ayne Graf J. Houshm	BY PE	TD TD-F	1 64 R TD-P T 0 0 0 12	109 146 D-Rt 0 0	90 1 68 1 K-PAT	03 07 FG	0 0 s S 4 0	380 385 PTS 130 72
Passing Returns CORE I ENGALS PPONENT CORING ayne Gral J. Houshmad Johnson	BY PE	TD TD-F	1 64 R TD-P T 0 0 0 12 0 8	109 146 D-Rt 1 0 0 0	90 1 68 1 K-PAT	03 07 FG	0 0 S 0 - 0	380 385 PTS 130 72 48
Passing Returns CORE I NGALS PONENT CORING ayne Gral . Houshmad Johnsonny Wats	BY PE	TD TD-F0 eh.1287	1 64 R TD-P T 0 0 0 12 0 8 7 0	109 146 D-Rt 0 0 0 0	90 1 68 1 K-PAT	03 07 FG	0 0 5 S 4 0 - 0 - 0	380 385 PTS 130 72 48 42
Passing Returns CORE I ENGALS PPONENT CORING ayne Graid J. Houshmand Johnson and Johnson di Johnson	BY PE	TD TD-F0 eh.12874	1	109 146 D-Rt 0 0 0 0 0	90 1 68 1 K-PAT	03 07 FG	0 0 5 5 0 0 0 0 0	380 385 PTS 130 72 48 42 26
Passing Returns CORE I NGALS PONENT CORIN ayne Gra I. Houshm ad Johnsonny Wats di Johnsonis Henry	BY PE	TD TD-F	1	109 146 D-Rt 0 0 0 0 0	90 1 68 1 K-PAT	03 07 FG	0 0 5 S - 0 - 0 - 0 - 0	380 385 PTS 130 72 48 42 26 12
Passing Returns CORE I NGALS PONENT CORIN ayne Gral . Houshmad Johnsonny Wats di Johnsons Henry enn Holt	BY PE	TD TD-F0 eh.1287422	1	109 146 D-Rt 0 0 0 0 0	90 1 68 1 K-PAT	03 07 FG	0 0 5 5 - 0 - 0 - 0 - 0 - 0	380 385 PTS 130 72 48 42 26 12
Passing Returns CORE I NGALS PONENT CORIN ayne Gral 1. Houshm ad Johnsonny Wats di Johnso ris Henry enn Holt tonio Cha	BY PE	TD TD-II0 eh.12874221	1	109 146 D-Rt 0 0 0 0 0 0	90 1 68 1 K-PAT	03 07 FG	0 0 5 5 0 0 0 0 0 0 0 0 0	380 385 PTS 130 72 48 42 26 12 12 6
Passing Returns CORE I NGALS PONENT CORINI ayne Gral Houshmad Johnsonny Wats di Johnsonny Wats di Johnsonny Holt tonio Cha De Dorse	BY PE	TD TD-F0 :::::::::::::::::::::::::::::::	1	109 146 D-Rt 0 0 0 0 0 0 0 1	90 1 68 1 K-PAT	03 07 FG	0 0 5 S 4 0 - 0 - 0 - 0 - 0 - 0 - 0	380 385 PTS 130 72 48 42 26 12 12 6 6
Passing Returns CORE I NGALS PONENT CORINI avne Gral . Houshmad Johnsonny Wats di Johnsoris Henry enn Holt tonio Cha De Dorse emi John	BY PE	TD TD-F0	1	109 146 D-Rt 0 0 0 0 0 0 0 1 0	90 1 68 1 K-PAT	03 07 FG	0 0 5 S 0 - 0 - 0 - 0 - 0 - 0	380 385 PTS 130 72 48 42 26 12 12 6 6 6
Passing Returns CORE INGALS PONENT CORINI ayne Grai . Houshmad Johnson; Wats di Johnsoris Henry enn Holt tonio Cha De Dorse emi John hodon John Hold John John Hold John John Hold J	BY PE IS G ham on on stman ey sson	TD TD-F0 bh.127 42	1	109 146 D-Rt 0 0 0 0 0 0 0 1 0 1	90 1 68 1 K-PAT	03 07 FG	0 0 5 S 4 0 - 0 - 0 - 0 - 0 - 0 - 0 - 0	380 385 PTS 130 72 48 42 26 12 12 6 6 6 6
Passing Returns ORE I NGALS PONENT Anyne Grai Houshmad Johnson Houshmad Johnson Houshmad Johnson Houshmad Johnson Houshmad Johnson Houshmad Johnson Houshmad Johnson Houshmad Johnson Houshmad Johnson Houshmad Johnson Houshmad Johnson Houshmad Johnson Houshmad Johnson Houshmad Johnson	BY PEI	TD TD-80 sh.12874	1	109 146 D-Rt 0 0 0 0 0 0 0 1 0 1 0	90 1 68 1 K-PAT	03 07 FG	0 0 5 5 5 0 0 0 0 0 0 0 0 0 0 0 0 0 0 0	380 385 PTS 130 72 48 42 26 12 12 6 6 6 6
Passing Returns CORE I NGALS PONENT CORINI ayne Gra Johnsonny Wats di Johnsonny Wats di Johnsonno Cha De Dorse emi John nothon John nnathan J inedum N	BY PEI	TD TD-F0	1	109 146 0 0 0 0 0 0 0 1 0 1 0 1	90 1 68 1 K-PAT	03 07 FG	0 0 5 5 0 0 0 0 0 0 0 0 0 0 0 0 0 0 0 0	380 385 PTS 130 72 48 42 26 12 12 6 6 6 6 6
Passing Returns CORE I NGALS PPONENT CORINI ad Johnson if Henry enn Holt tonio Cha De Dorse eremi John ndon John nndnhan J inedum N mar Marsi	BY PEI FS G ham nandzade on on on stman yy isson nson loseph ldukwe hall	TD TD-F	178	109 146 D-Rt 0 0 0 0 0 0 0 1 1 0 1 1 0	90 1 68 1 K-PAT 37-37 — — — — — — — — — — — — — — — — — — —	03 07 FG 31-34 	0 0 5 5 7 7 8 9 9 9 9 9 9 9 9 9 9 9 9 9 9 9 9 9	380 385 PTS 130 72 48 42 26 12 12 6 6 6 6 6
Passing Returns CORE I NGALS PONENT CORINI auyne Gral . Houshm ad Johnso ris Henry	BY PEI	TD TD-F	1	109 146 D-Rt 0 0 0 0 0 0 0 1 1 0 1 1 1 0 0	90 1 68 1 K-PAT 37-37 — — — — — — — — — — — — — — — — — — —	03 07 FC 31-34 	0 0 5 5 7 7 8 9 9 9 9 9 9 9 9 9 9 9 9 9 9 9 9 9	380 385 PTS 130 72 48 42 26 12 12 6 6 6 6 6 6 6
Passing Returns Returns Passing Returns Passin	BY PEI	TD TD-F TD TD TD-F TD TD TD-F TD TD TD	1	109 146 0 0 0 0 0 0 1 0 1 0 1 1 0 0 5	90 1 68 1 K-PAT 37-37 — — — — — — — — — — — — — — — — — — —	03 07 FG 31-34 	0 0 5 5 5 0 - 0 - 0 - 0 - 0 - 0 - 0 - 0 - 0 - 0 -	380 385 PTS 130 72 48 42 26 12 12 6 6 6 6 6 6 6 6 6 6 3 80 3 80 80 80 80 80 80 80 80 80 80 80 80 80
Passing Returns CORE I NGALS PONENT CORINI ayne Gral . Houshmad Johnson any Wats di Johnson is Henry enn Holt tonio Cha De Dorse emi John ndon John nathan John John John John John John John John	BY PEI	TD TD-F	1	109 146 D-Rt 0 0 0 0 0 0 0 1 1 0 1 1 1 0 0	90 1 68 1 K-PAT 37-37 — — — — — — — — — — — — — — — — — — —	03 07 FC 31-34 	0 0 5 5 5 0 - 0 - 0 - 0 - 0 - 0 - 0 - 0 - 0 - 0 -	380 385 PTS 130 72 48 42 26 12 12 6 6 6 6 6 6 6
Passing Returns Returns CORE IN MIGALS PONENT Add Johnson Wats di Johnson Henry Wats di Johnson Henry De Dorse remi John Innedum M. Mar Mars Mars Mars Mars M. Mar Mars M. Mar Mars M. M. Mar Mars M. M. M. M. M. M. M. M. M. M. M. M. M.	BY PE TS G ham nandzade on on on sison nson looseph idukwe hall TS nt co	TD TD-F TD TD TD-F TD TD TD-F TD TD TD	1	109 146 0 0 0 0 0 0 0 0 0 1 1 0 1 1 1 1 1 1 1	90 1 1 68 1 1 37-37	03 07 FG 31-34 	0 0 0 5 5 5 0 0 0 0 0 0 0 0 0 0 0 0 0 0	380 385 PTS 130 72 48 42 26 12 12 6 6 6 6 6 6 6 6 6 6 3 80 3 80 80 80 80 80 80 80 80 80 80 80 80 80
Passing Returns CORE I STANDARD RETURN RETUR	BY PE TS G ham handzade on on on on hon stman loseph ldukwe hall FS nt co	TD TD-B0	1	109 146 0 0 0 0 0 0 0 0 1 1 0 1 1 1 1 1 0 0 5 4 4 Joha	90 1 1 68 1 1 37-37 — — — — — — — — — — — — — — — — — — —	03 07 FG 31-34 	0 0 1 3 3 4 0 0 0 0 0 0 0 0 0 0 0 0 0 0 0 0 0	380 385 PTS 130 72 48 42 26 6 6 6 6 6 6 6 6 2 0 380 385 1-3,
Passing Returns ORE NGALS PONENT ORIN ayne Grai . Houshmad Johnson my Wats di Johnson mis Henry min Holt conio Cha De Dorse emi John don John mar Marsi e Larson NGALS PONENT PONENT TONENT	BY PE IS G hamandzade onon nn by ssonnson ldukwehall rS nt co rS 2-2. s-balls	TD TD-F	1	109 146 0 0 0 0 0 0 0 1 1 0 1 1 1 1 1 0 0 5 4 4 4 5 1 1 1 1 1 1 1 1 1 1 1 1 1 1 1	90 1 1 68 1 1 37-37 — — — — — — — — — — — — — — — — — — —	03 07 FC 31-34 	0 0 5 S 4 0 - 0 - 0 - 0 - 0 - 0 - 0 - 0 - 0 - 0 -	380 385 PTS 130 72 48 42 266 66 66 66 66 22 380 385 1-3,

					•							
PASSING A	TT	CMP	YDS	CMP%	YDS/ATT	TD	TD%	INT	INT%	LG	SKD-YDS	RAT
Carson Palmer5	75	373	4131	64.9	7.18	26	4.5	20	3.5	70t	17-119	86.7
BENGALS5	75	373	4131	64.9	7.18	26	4.5	20	3.5	70t	17-119	86.7
OPPONENTS5	540	353	3815	65.4	7.06	29	5.4	19	3.5	73	22-128	89.2

RUSHING	ATT	YDS	AVG	LG	TD		USI
Kenny Watson	170	763 497	4.3 2.9	24 22	7	OFFI WR	ENSE Chad Johnson
DeDe Dorsey Chad Johnson Jeremi Johnson	6	183 47 25	8.7 7.8 3.6	45 16 12	0	LOT LG	Levi Jones Andrew Whitw
T.J. Houshmandzadeh Carson Palmer	24	10	2.8 0.4 9.0	8 10 9	0	RG ROT	Eric Ghiaciuc Bobbie William Stacy Andrews
Tab Perry Antonio Chatman Glenn Holt	1 2	5 2	5.0 1.0	5	0	TE WR	Willie Anderso Reggie Kelly T.J. Houshmar
Skyler Green BENGALS OPPONENTS	416	1 1556 1893	1.0 3.7 4.2	1 45 66t	0 10 11	QB HB	Carson Palmer Rudi Johnson,
DECEIVING	DEC	VDC	AVC	1.0	TD	1	Kenny Watson

RECEIVING REC	YDS	AVG	LG	TD
T.J. Houshmandzadeh112	1143	10.2	42t	12
Chad Johnson93	3 1440	15.5	70t	8
Kenny Watson52	2 374	7.2	43	0
Chris Henry2	343	16.3	52t	2
Reggie Kelly20		10.6	26	0
Antonio Chatman19			15	1
Glenn Holt16		8.9	22	1
Rudi Johnson13		8.5	33	1
Daniel Coats12			25	0
Jeremi Johnson		5.3	14	1
DeDe Dorsey		4.8	17	0
Skyler Green		11.0	18	0
Tab Perry		7.0	7	0
Marcus Maxwell		5.0	5	0
BENGALS		11.1	70t	26
OPPONENTS353	3815	10.8	73	29

INTERCEPTIONS	NO	YDS	AVG	LG	TD
Leon Hall	5	16	3.2	12	0
Johnathan Joseph	4	76	19.0	42t	1
Chinedum Ndukwe	3	44	14.7	44	0
Madieu Williams	2	40	20.0	35	0
Dexter Jackson	2	7	3.5	7	0
Robert Geathers	1	30	30.0	30	0
Deltha O'Neal	1	7	7.0	7	0
Michael Myers	1	0	0.0	0	0
BENGALS	19	220	11.6	44	1
OPPONENTS	20	294	14.7	55t	3

DUNTING	NO	VDC	41/0	NET	TD	INI OO	10	DLV
PUNTING	NO	YDS	AVG	NEI	IB	IN-20	LG	BLK.
Kyle Larson	59	2437	41.3	35.2	3	21	55	0
BÉNGALS			41.3	35.2	3	21	55	0
OPPONENTS				36.7	2	20	58	1
PUNT RETUR	MC	NO	FC	YD	e	AVG	LG	TD
PUNI REIUR	143	NO	FU	יטו	3	AVG	LG	טו
Antonio Chatman		18	8	9	3	5.2	19	0
Skyler Green		9	10	3	8	4.2	9	0
BÉNGALS		27	18	13	1	4.9	19	0
OPPONENTS		33	10	29	9	9.1	63t	1

Skyler Green SBENGALS 27 OPPONENTS 33	10 7 18	38 131 299	4.2 4.9 9.1	9 19 63t	0 0 1
KICKOFF RETURNS	NO	YDS	AVG	LG	TD
Glenn Holt Tab Perry Reggie Kelly Antonio Chatman Debe Dorsey BENGALS OPPONENTS	7 2 2 2	1432 145 38 49 20 1684 1732	24.3 20.7 12.7 24.5 10.0 23.1 22.8	100t 26 15 34 20 100t 85	1 0 0 0 0 1

FIELD GOALS	1-19	20-29	30-39	40-49	50+
Shayne Graham BENGALS			13-13 13-13	6-7 6-7	0-1 0-1
OPPONENTS			9-9	3-4	1-2

nayne Graham: (53N, 23G, 40G), (20G), (43G, 24G), (40G, 3), (33G, 36G), (20G), (31G, 20G), (—), (34G,19G, 22G, 35G, 35G, 33G), (41G, 38G), (26N), (43N, 24G), (27G, 38G, 32G, 46G), (24G, 3), (29G, 38G), (30G).

pponents: (36G, 23G), (39G, 39G, 18G), (23G), (31G, 36G), G, 20G), (24G, 35G, 43G), (40G), (23G, 21G, 29G, 38G), (—), (54N), G, 23G), (21G), (40N, 50G), (29G, 38G), (—), (49G).

	USUAL STARTERS										
OFFI	ENSE	DEF	ENSE								
WR	Chad Johnson	LDE	Robert Geathers								
LOT	Levi Jones	LDT	Domata Peko								
LG	Andrew Whitworth	RDT	John Thornton								
С	Eric Ghiaciuc	RDE	Justin Smith								
RG	Bobbie Williams	SLB	Rashad Jeanty								
ROT	Stacy Andrews,	MLB	Landon Johnson,								
l	Willie Anderson		Anthony Schlegel								
TE	Reggie Kelly	WLB	Dhani Jones,								
WR	T.J. Houshmandzadeh		Landon Johnson								
QB	Carson Palmer	LCB	Deltha O'Neal,								
HB	Rudi Johnson,		Johnathan Joseph								
l	Kenny Watson	RCB	Leon Hall,								
FB	Jeremi Johnson		Johnathan Joseph								
I		SS	Dexter Jackson,								
I		FS	Madieu Williams								

DEFENSE* ST	· AT	TT	SKS-YDS	INT-YDS	PD	FF	FR-YDS
Landon Johnson66	38	104	1-8	0-0	4	0	2-34
Dhani Jones56	30	86	1-2	0-0	3	2	0-0
Justin Smith49	29	78	2-6	0-0	3	0	0-0
Dexter Jackson43		71	0.5-3.5	2-7	3	1	2-19
Madieu Williams 57			2-4	2-40	7	1	1-2
Leon Hall48			0-0	5-16	12	1	0-0
Johnathan Joseph45			0-0	4-76	15	0	0-0
Deltha O'Neal48				1-7	9	1	1-0
Domata Peko36				0-0	1	0	1-0
Robert Geathers25			3.5-26	1-30	3	1	1-0
Chinedum Ndukwe 27			2-15	3-44	6	1	1-54
Michael Myers20				1-0	2	0	0-0
John Thornton24	-		1-6	0-0	1	0	1-0
Rashad Jeanty21			0-0	0-0	1	1	2-0
Anthony Schlegel 16			0-0	0-0	0	0	0-0
Bryan Robinson13		20	1.5-11	0-0	2	1	0-0
Marvin White10			0-0	0-0	4	0	0-0
Caleb Miller		8	0-0	0-0	3	0	0-0
Frostee Rucker7		8	0-0	0-0	0	1	1-0
Lemar Marshall5			1-6	0-0	1	1	0-0
Blue Adams6			1-7	0-0	0	0	0-0
Ahmad Brooks5		6	1-7	0-0	0	1	0-0
Jonathan Fanene4		5	1-8	0-0	1	0	1-0
John Busing		4	0-0	0-0	0	0	0-0
Herana-Daze Jones 3		4	0-0	0-0	0	0	0-0
Corey Mays			0-0	0-0	1	0	0-0
David Jones1			0-0	0-0	0	0	0-0
Keiwan Ratliff1		1	0-0	0-0	0	0	0-0
(team)	_	_	1-11		_	_	

SPECIAL TEAMS*	ST	ΑT	TT	FF	FR-YDS	BP	BFG	BXP
Herana-Daze Jones	. 13	2	15	0	0-0	0	0	0
Corey Mays	5	6	11	0	0-0	0	0	0
John Busing	7	3	10	0	0-0	0	0	0
Leon Hall	8	1	9	0	0-0	0	0	0
Blue Adams		2	9	0	0-0	0	0	0
Chinedum Ndukwe	7	2	9	2	0-0	0	0	0
Rashad Jeanty		2	7	1	0-0	0	0	0
Marvin White	5	2	7	0	1-0	0	0	0
Daniel Coats	6	0	6	0	0-0	0	0	0
Roy Manning		2	6	0	0-0	0	0	0
Landon Johnson	5	0	5	0	0-0	0	0	0
Johnathan Joseph	4	0	4	0	0-0	0	0	0
Caleb Miller	4	0	4	0	0-0	0	0	0
Madieu Williams	1	3	4	0	0-0	0	0	0
Clifton Dawson	3	0	3	0	0-0	0	0	0
Dhani Jones	2	1	3	0	0-0	0	0	0
Anthony Schlegel	1	2	3	0	0-0	0	0	0
Jim Maxwell		3	3	0	0-0	0	0	0
Marcus Maxwell		0	2	0	0-0	0	0	0
Glenn Holt		2	2	0	0-0	0	0	0
DeDe Dorsey		0	1	0	0-0	1	0	0
Dexter Jackson		0	1	0	0-0	0	0	0
David Jones		0	1	0	0-0	0	0	0
Lemar Marshall	1	0	1	0	0-0	0	0	0
Andre Frazier	0	1	1	0	0-0	0	0	0
Kyle Larson	0	1	1	0	0-0	0	0	0
Tab Perry	0	1	1	0	0-0	0	0	0

MISCELLANEOUS DEFENSE*	ST	ΑT	TT	FF	FR-YDS
Stacy Andrews	1	0	1	0	0-0
Glenn Holt	1	0	1	0	0-0
T.J. Houshmandzadeh	8	0	8	0	0-0
Jeremi Johnson	1	0	1	0	0-0
Dhani Jones	1	0	1	0	0-0
Levi Jones	1	0	1	0	0-0
Roy Manning	1	0	1	0	0-0
Marcus Maxwell	1	0	1	0	0-0
Chinedum Ndukwe	1	0	1	0	0-0
Carson Palmer	1	0	1	0	0-0
Kenny Watson	3	0	3	0	0-0
Robbie Williams	1	Λ	1	Λ	0-0

NOTE: All defensive statistics above are press box statistics produced at the games.

	HE	AD CO	AC	H: MA	RVIN	LEWIS			
DATE	W-L S	CORE		OPP	ONE	NT	ATT	END/	ANCE
9-7-08	L	10-17		at Ba	altimor	re		7	0,978
9-14-08	L	7-24			NESS				4,540
9-21-08	L	23-26 ((OT)		Y. Gia				9,276
9-28-08	L	12-20			VELAI	ND			5,541
10-5-08 10-12-08	L	22-31 14-26		at Da	alias .Y. Jet	e			2,655 8,161
10-12-00	Ĺ	10-38			SBUF				5,860
10-26-08	ī	6-35			oustor				0,112
11-2-08	W	21-19				VILLE		6	4,238
11-9-08	_				YE —			_	
11-16-08 11-20-08	T	13-13	(01)		ADEL				4,633
11-20-08	L L	10-27 3-34			ittsburg TIMOF				9,854 3,871
12-7-08	Ĺ	3-35			dianar				6,402
12-14-08	w	20-13			SHING				3,996
12-21-08	W	14-0			levelar			7	2,361
12-28-08	W	16-6		KAN	ISAS (-			3,984
TEAM ST						IGALS	OP	PONI	ENTS
TOTAL FIRS									296
									106 169
									21
	n: Made-A							9:	3-218
	n Pct								42.7
	n: Made-A								5-11
	n Pct								45.5 31:20
POSSESSIC TOTAL NET									5208
	Game								325.5
Total Pla	vs					984			1013
Avg. Per	Play					4.0			5.1
NET YARDS									1921
	Game shes								120.1 490
NET YARDS									3287
	Game								205.4
	Yards Lost							1	7-122
	ards								3409
	pletions ion Pct							50	6-315 62.3
	rcepted								12
PUNTS-AVO								79	-43.6
Net Punt	ing Avg					34.1			37.6
PENALTIES									2-772
FUMBLES-B									20-12 43
TOUCHDOV	VINO								15
									23
									5
SCORE E	BY PER	IODS		1	2	3	4	OT	PTS
BENGALS OPPONENT					92 94		41 31	0 3	204 364
SCORING		TD TD				K-PAT	F		PTS
Shayne Graf			0	0	0	15-15	21-2		78
T.J. Houshm	andzadeh	4	0	4	0	_	_	- 0	24
Chad Johnso			0	4	0	_	-	- 0	24
			2	0	0	_		- 0 - 0	12 12
Cedric Bense			0	2	0	_		- U - 0	12
Ryan Fitzpat								·	14
Ryan Fitzpat Chris Henry.			2	0	0	_		- 0	12
Ryan Fitzpat		2	2 0	0	1	_	_	- 0 - 0	12 6
Ryan Fitzpat Chris Henry. Chris Perry Leon Hall Glenn Holt		2 1 1	0	0 1	1	_	=	- 0 - 0	6 6
Ryan Fitzpat Chris Henry. Chris Perry Leon Hall Glenn Holt Johnathan Jo	oseph	2 1 1 1	0 0 0	0 1 0	1 0 1	_ _ _	=	- 0 - 0 - 0	6 6 6
Ryan Fitzpat Chris Henry. Chris Perry Leon Hall Glenn Holt Johnathan Jo Chinedum N	oseph	2 1 1 1	0 0 0	0 1 0 0	1 0 1 1	_ _ _ _	 1	- 0 - 0 - 0 - 0	6 6 6
Ryan Fitzpat Chris Henry. Chris Perry Leon Hall Glenn Holt Johnathan Jo Chinedum N Dave Rayne	oseph dukwe	2 1 1 1 1	0 0 0 0	0 1 0 0	1 0 1 1 0	- - - 3-3 18-18	 1- 22-2	- 0 - 0 - 0 - 0 1 0	6 6 6 6
Ryan Fitzpat Chris Henry. Chris Perry Leon Hall Glenn Holt Johnathan Jo Chinedum N Dave Rayne BENGALS	oseph dukwer	2 1 1 1 0 20	0 0 0	0 1 0 0	1 0 1 1	 3-3 18-18 40-40	 1- 22-2 22-2	- 0 - 0 - 0 - 0 1 0 5 0	6 6 6
Ryan Fitzpat Chris Henry. Chris Perry Leon Hall Glenn Holt Johnathan Jo Chinedum N Dave Rayne	oseph dukwe r	2 1 1 1 1 0 20	0 0 0 0 0 6	0 1 0 0 0 11 23	1 0 1 1 0 3 5	18-18 40-40	22-2 22-2	- 0 - 0 - 0 - 0 1 0 5 0 3 0	6 6 6 6 204 364

Fumbles-Iost: Ryan Fitzpatrick 11-5, Chris Perry 5-3, Eric Ghiaciuc 4-0, Cedric Benson 2-1, Carson Palmer 2-0, Antonio Chatman 1-1, Glenn Holt 1-1, Ben Utecht 1-0. BENGALS 27-11, OPPONENTS 20-12.

.372

...129

.506

PASSING

Ryan Fitzpatrick... Carson Palmer.... Jordan Palmer BENGALS.....

OPPONENTS.

RECOR	D: 4	4-11	-1		
RUSHING	ATT	YDS	AVG	LG	TD
Cedric Benson		747	3.5	46	2
Ryan Fitzpatrick Chris Perry		304 269	5.1 2.6	22 25t	2
Kenny Watson	13	55	4.2	7	0
Andre Caldwell Carson Palmer		53 38	10.6 6.3	26 15	0
James Johnson		29	3.2	12	0
T.J. Houshmandzadeh DeDe Dorsey		9 8	9.0 1.6	9 7	0
Antonio Chatman		4 4	2.0	2	0
Jordan Palmer BENGALS		1520	4.0 3.6	46	0 6
OPPONENTS		1921	3.9	51	15
RECEIVING T.J. Houshmandzadeh	REC	YDS 904	AVG 9.8	LG 46	TD 4
Chad Johnson		540	10.2	26	4
Reggie Kelly		207	6.7	31 25	0
Antonio Chatman Cedric Benson		194 185	9.2 9.3	79	0
Chris Perry		71 220	3.6 11.6	12 22	0
Chris Henry Ben Utecht		123	7.7	14	0
Andre Caldwell		78 47	7.1 7.8	15 16	0
Glenn Holt		26	8.7	10t	1
Kenny Watson		4 49	1.3 24.5	3 36	0
DeDe Dorsey Daniel Coats		19	9.5	11	0
Nate Lawrie		11 2	5.5 2.0	7 2	0
Jerome Simpson Ryan Fitzpatrick		-3	-3.0	-3	0
BÉNGALS		2677 3409	8.8 10.8	79 70t	11 23
OPPONENTS	315 NO	3409 YDS	AVG	LG	TD
Leon Hall	-	87	29.0	50t	1
Brandon Johnson		35	17.5	35	0
Keith Rivers		39 22	39.0 22.0	39 22	0
Johnathan Joseph	1	22	22.0	22	0
Dhani Jones Chinedum Ndukwe		13 12	13.0 12.0	13 12	0
Corey Lynch	1	6	6.0	6	0
Marvin White BENGALS		0 236	0.0 19.7	0 50t	0 1
OPPONENTS		279	18.6	85t	2
PUNTING NO YDS	AVG	NET T			BLK.
Kyle Larson	39.5 39.1		3 28 3 28	57 57	1
OPPONENTS79 3443	43.6		1 22	70	Ö
PUNT RETURNS NO	FC	YDS	AVG	LG	TD
Antonio Chatman21 T.J. Houshmandzadeh8	5 2	158 79	7.5 9.9	34 15	0
Leon Hall3 BENGALS32	0 7	16 253	5.3 7.9	12	0
OPPONENTS48	22	436	9.1	34 73t	1
KICKOFF RETURNS	NO	YDS	AVG	LG	TD
Glenn Holt		1110 338	24.1 26.0	60 43	0
Kenny Watson	4	63	15.8	24	0
Daniel CoatsLeon Hall		18 1	18.0 1.0	18 1	0
James Johnson	1	13	13.0	13	0
Jerome Simpson Daniel Coats		8 0	8.0	8	0
BENGALS	67	1551	23.1	60	0
OPPONENTS		1059	22.5	87	0
FIELD GOALS 1-19 Shayne Graham1-1		0-29 3 0 5-5		0-49 9-11	50+ 0-0
Dave Rayner0-0		1-1	0-0	0-0	0-0
BENGALS1-1 OPPONENTS0-0	1	6-6 2-12	6-7 6-6	9-11 3-4	0-0 1-1
Shayne Graham: (43G), (3					
(41G, 31G, 40G), (—), (—), (43G,	, 32G),	, (—), (20	IG, 41G, 4	17N), (2	26G),
(21G), (19G), (32G, 45G), (48N), (—), (—), (—), (—), (26G), (—), (—	(38G,	30G, 430 (—), (—)). Kayne) (خ ۱—) (—)	r: (—), . (—) ((—), —).
Opponents: (47N, 21G), (34G					
(30G), (38G, 43G), (21G), (—), (5	52G, 2				
(27G, 21G), (—), (23G, 36G), (—),	().				

		<u>USUAL S</u>	TAR1	<u>rers</u>
	OFFE	NSE	DEFE	NSE
	WR	Chad Johnson	LDE	Robert Geathers
	LOT	Levi Jones,	LDT	Domata Peko
		Anthony Collins	RDT	John Thornton,
	LG	Andrew Whitworth,		Pat Sims
		Nate Livings	RDE	Antwan Odom
	С	Eric Ghiaciuc	SLB	Rashad Jeanty
	RG	Bobbie Williams	MLB	Dhani Jones
	ROT	Stacy Andrews	WLB	Brandon Johnson,
	TE	Reggie Kelly		Keith Rivers
	WR	T.J. Houshmandzadeh	LCB	Johnathan Joseph,
	QB	Ryan Fitzpatrick		David Jones
	HB	Cedric Benson,	RCB	Leon Hall
		Chris Perry	SS	Chinedum Ndukwe
	FB	(no player started	FS	Marvin White,
		more than 4 games)		Chris Crocker
П	1			

DEFENSE*	ST	ΑT	TT	SKS-	YDS	INT-YDS	PD	FF	FR	-YDS
Dhani Jones		41	114		0-0	1-13		1		1-0
Rashad Jeanty	54	32	86		0-0	0-0		2		0-0
Brandon Johnson		35	77	1.	5-4.5	2-35		0		0-0
Leon Hall		14 15	71 67		0-0	3-87		0		1-0
Marvin White Domata Peko		38	67	٥	0-0 5-0.5	1-0 0-0		0		0-0 0-0
Chinedum Ndukwe		21	63	0.	3-25	1-12		0		1-15
Johnathan Joseph		11	42		0-0	1-22		1		1-65
David Jones		5	38		0-0	0-0	6	0		1-12
Robert Geathers		16	38	2.5	-19.5	0-0		1		1-0
Keith Rivers		12	36		0-0	1-39		1		0-0
Pat Sims		13	35	4.5	1-2	0-0		0		0-0
Chris Crocker Jonathan Fanene		9 10	34 31	1.5	-10.5 0-0	1-22 0-0		1		0-0 0-0
John Thornton		6	30		3-25	0-0		0		0-0
Antwan Odom		7	26		3-28	0-0	_	2		0-0
Frostee Rucker		8	23		1-7	0-0		2		1-6
Dexter Jackson	14	7	21		0-0	0-0	1	0		0-0
Jamar Fletcher		2	15		0-0	0-0		0		1-0
Kyries Hebert		7	15		0-0	0-0		0		1-0
Orien Harris		10	14		0-0	0-0		0		0-0
Darryl Blackstock Simeon Castille		6 2	13 7		0-0 0-0	0-0 0-0		0		0-0 0-0
Corey Mays		2	5		0-0	0-0		1		1-0
Jason Shirley		2	4		0-0	0-0	-	0		0-0
Corey Lynch		0	3		0-0	1-6	1	0		0-0
Mike Doss		1	2		0-0	0-0	1	0		0-0
Eric Henderson		1	2		0-0	0-0	-	0		0-0
John Busing		0	1 er /	ΛT T	0-0 F EE	0-0		0	F.G.	0-0
SPECIAL TEA	MS	*	ST A	AT T	Γ FF	FR-YDS	ВР	BI	F G	ВХР
SPECIAL TEA	MS	*	ST /	7 2	FF	FR-YDS	BP	BI	0	BXP 0
SPECIAL TEA Kyries Hebert Rashad Jeanty	MS	*	ST / 14 9	7 2 4 1	FF 1 0 3 0	FR-YDS 0-0 1-0	BP	В	0	BXP 0 0
SPECIAL TEA	MS	* ;	ST / 14 9 8	7 2 4 1 3 1	FF 1 0 3 0	FR-YDS 0-0 1-0	BP 0 0	В	0	BXP 0
SPECIAL TEA Kyries Hebert Rashad Jeanty Corey Mays	MS	*	ST / 14 9 8 6	7 2 4 1 3 1 2	F FF 1 0 3 0 1 0	0-0 1-0 0-0	BP 0 0 0 0 0 0 0 0 0 0 0 0 0 0	BI	0 0 0	0 0 0
Kyries Hebert Kyries Hebert Rashad Jeanty Corey Mays Brad St. Louis Darryl Blackstock Brandon Johnson	MS	*	14 9 8 6	7 2 4 1 3 1 2 4 2	FF 1 0 3 0 1 0 3 0 7 0 6 0	FR-YDS 0-(1-(0-(0-(0-(BP 0 0 0 0 0 0 0 0 0 0 0 0 0 0 0 0 0 0 0	BI	0 0 0 0 0	0 0 0 0 0 0
Kyries Hebert. Rashad Jeanty Corey Mays. Brad St. Louis. Darryl Blackstock Brandon Johnson. Corey Lynch	MS	* !	14 9 8 6 3	7 2 4 1 3 1 2 4 4 2 4	FF 1 0 3 0 1 0 3 0 7 0 6 0	FR-YDS 0-(1-(0-(0-(0-(0-(0-(BP 0 0 0 0 0 0 0 0 0 0 0 0 0 0 0 0 0 0 0	BI	0 0 0 0 0 0	0 0 0 0 0 0
Kyries Hebert. Rashad Jeanty. Corey Mays Brad St. Louis. Darryl Blackstock. Brandon Johnson. Corey Lynch. John Busing	MS	* ;	ST / 14 9 8 6 3 4 2	7 2 4 1 3 1 2 4 2 4 2 4	T FF 1 0 3 0 1 0 3 0 7 0 6 0 6 0 5 0	FR-YDS 0-(1-(0-(0-(0-(0-(0-(0-(BP 0 0 0 0 0 0 0 0 0 0 0 0 0 0 0 0 0 0 0	BI	0 0 0 0 0 0	0 0 0 0 0 0 0 0
SPECIAL TEA Kyries Hebert	MS	* ;	ST / 149863423	7 2 4 1 3 1 2 4 2 4 2 2	T FF 1 0 3 0 11 0 3 0 7 0 6 0 6 0 5 0	FR-YDS 0-(1-(0-(0-(0-(0-(0-(0-(0-(BP 0 0 0 0 0 0 0 0 0 0 0 0 0 0 0 0 0 0 0	BI	0 0 0 0 0 0 0	0 0 0 0 0 0 0 0
Kyries Hebert	MS	* ;	ST / 1498634234	7 2 4 1 3 1 2 4 2 4 2 2 0	T FF 1 0 3 0 1 0 8 0 7 0 6 0 6 0 5 0 4 0	FR-YDS 0-0 1-0 0-0 0-0 0-0 0-0 0-0 0-0 0-0 0-	BP 0 0 0 0 0 0 0 0 0 0 0 0 0 0 0 0 0 0 0	BI	0 0 0 0 0 0 0	0 0 0 0 0 0 0 0 0 0
Kyries Hebert	MS	* ;	ST / 14986342342344	7 2 4 1 3 1 2 4 2 4 2 2 0 0	T FF 1 0 3 0 1 0 3 0 7 0 6 0 6 0 6 0 5 0 4 0 4 0	FR-YDS 0-(1-(0-(0-(0-(0-(0-(0-(0-(0-(0-(0	BP 0 0 0 0 0 0 0 0 0 0 0 0 0 0 0 0 0 0 0	BI	0 0 0 0 0 0 0 0	0 0 0 0 0 0 0 0 0 0 0 0
Kyries Hebert	MS	;* ;	ST / 14 9 8 6 3 4 2 3 3 4	7 2 4 1 3 1 2 4 2 4 2 2 0 0 2	T FF 1 0 3 0 1 0 8 0 7 0 6 0 6 0 5 0 4 0	FR-YDS 0-(1-(0-(0-(0-(0-(0-(0-(0-(0-(0-(0	BP 0 0 0 0 0 0 0 0 0 0 0 0 0 0 0 0 0 0 0	BI	0 0 0 0 0 0 0	0 0 0 0 0 0 0 0 0 0
Kyries Hebert	MS	*	14 9 8 6 3 4 2 3 4 2	7 2 4 1 3 1 2 4 2 4 2 2 0 0 2 2	T FF 1 0 3 0 1 0 8 0 7 0 6 0 6 0 5 0 5 0 4 0 4 0 3 0	FR-YDS 0-(1-(0-(0-(0-(0-(0-(0-(0-(0-(0-(0	BP 0 0 0 0 0 0 0 0 0 0 0 0 0 0 0 0 0 0 0	BI	0 0 0 0 0 0 0 0 0 0	0 0 0 0 0 0 0 0 0 0 0 0 0 0 0 0 0 0 0
SPECIAL TEA Kyries Hebert	MS	* ;	14 9 8 6 3 4 2 3 4 1	7 2 4 1 3 1 2 4 2 4 2 2 0 0 2 2 3 0 2 3 0 2 1 1 1 1 1 1 1 1 1 1 1 1 1 1 1 1 1 1	T FF 11 0 0 1 1 1 0 0 1 1 1 1 1 1 1 1 1 1 1	FR-YDS 0-(1-(0-(0-(0-(0-(0-(0-(0-(0-(0-(0	BPP 0 0 0 0 0 0 0 0 0 0 0 0 0 0 0 0 0 0	BI	0 0 0 0 0 0 0 0 0 0	0 0 0 0 0 0 0 0 0 0 0 0 0 0 0 0 0 0 0
Kyries Hebert	MS	**	14 9 8 6 3 4 2 3 4 1 1	7 2 4 1 3 1 2 4 2 2 0 0 2 2 3 0 0 0 0 0 0 0 0 0 0 0 0 0	T FF 11 0 0 1 1 1 0 0 1 1 1 1 1 1 1 1 1 1 1	FR-YDS 0-(1-(0-(0-(0-(0-(0-(0-(0-(0-(0-(0	BP	BI	0 0 0 0 0 0 0 0 0 0 0 0 0 0 0	0 0 0 0 0 0 0 0 0 0 0 0 0 0 0 0 0 0 0
Kyries Hebert	MS	***	14 9 8 6 3 4 2 3 4 1 1	7 2 4 1 1 3 1 2 4 2 4 2 2 2 3 0 0 0 0 0 0 0 0 0 0 0 0 0 0 0 0	T FF 11 0 0 0 0 0 0 0 0 0 0 0 0 0 0 0 0 0 0	FR-YDS 0-(1-(0-(0-(0-(0-(0-(0-(0-(0-(0-(0	BP	BI	0 0 0 0 0 0 0 0 0 0 0 0 0 0 0 0 0	0 0 0 0 0 0 0 0 0 0 0 0 0 0 0 0 0 0 0
Kyries Hebert	MS	***	14 9 8 6 3 4 2 3 4 1 1	7 2 4 11 3 1 2 4 4 2 2 4 4 2 2 3 0 0 2 2 3 0 0 0 0 0 0 0 0 0 0 0 0	T FF 1 0 0 3 0 0 1 1 0 0 0 1 1 0 0 0 1 1 0 0 0 1 1 0 0 0 1 1 0 0 1 1 0 0 1 1 0 1 0 1 1 0 1 1 0 1 1 0 1 1 1 0 1 1 1 1 0 1	FR-YDS 0-(1-(0-(0-(0-(0-(0-(0-(0-(0-(0-(0	BP	BI	0 0 0 0 0 0 0 0 0 0 0 0 0 0 0 0 0 0 0	0 0 0 0 0 0 0 0 0 0 0 0 0 0 0 0 0 0 0
Kyries Hebert	MS	***	14 9 8 6 3 4 1 1 1 1 1 2 2 2 2 2 1	7 2 4 11 3 1 1 2 4 4 2 2 2 0 0 0 2 2 3 0 0 0 0 1 1 1 1 1 1 1 1 1 1 1 1 1 1 1	T FF 1 0 0 3 0 0 1 1 0 0 0 1 1 0 0 0 1 1 0 0 1 1 0 0 1 1 1 0 0 1	FR-YDS 0-0 1-1 0-1 0-1 0-1 0-1 0-1 0-1 0-1 0-	BP	BI	0 0 0 0 0 0 0 0 0 0 0 0 0 0 0 0 0 0 0	0 0 0 0 0 0 0 0 0 0 0 0 0 0 0 0 0 0 0
Kyries Hebert	MS	5* !	14 9 8 6 3 4 1 1 0 2 2 2 2 1 1	7 2 4 11 3 1 1 2 4 4 2 2 2 0 0 0 0 0 0 0 1 0 0 0 1 0 0 0 1 0	T FF 1 0 0 1 1 0 0 1 1 1 0 0 1 1 1 1 0 1	FR-YDS 0-(1-(0-(0-(0-(0-(0-(0-(0-(0-(0-(0	BP	Bi	0 0 0 0 0 0 0 0 0 0 0 0 0 0 0 0 0 0 0	8XP 0 0 0 0 0 0 0 0 0 0 0 0 0 0 0 0 0 0 0
Kyries Hebert	MS	5* ;	14 9 8 6 3 4 1 1 1 2 2 2 2 1 1 1	7 2 4 11 3 1 1 2 4 4 2 2 4 4 2 2 2 0 0 0 0 0 0 0 1 1 0 0 0 0 0 0 0 0	T FF 1 0 0 1 1 0 0 1 1 1 0 0 1 1 1 0 0 1 1 1 0 0 1 1 1 0 0 1 1 1 0 0 1 1 1 1 0 0 1 1 1 1 0 0 1 1 1 1 0 1 1 1 1 0 1 1 1 1 0 1 1 1 1 0 1 1 1 1 0 1 1 1 1 0 1 1 1 1 0 1 1 1 1 0 1 1 1 1 0 1 1 1 1 0 1 1 1 1 0 1 1 1 1 0 1 1 1 1 1 0 1	FR-YDS 0-(1-(0-(0-(0-(0-(0-(0-(0-(0-(0-(0	BP	Bi	0 0 0 0 0 0 0 0 0 0 0 0 0 0 0 0 0 0 0	0 0 0 0 0 0 0 0 0 0 0 0 0 0 0 0 0 0 0
Kyries Hebert	MS	5* ;	14 9 8 6 3 4 1 1 1 1 1 1	7 2 4 11 3 1 3 2 4 4 2 2 2 4 4 2 2 2 3 3 0 2 2 3 3 0 0 0 0 0 0 0 0 0 0	T FF 1 0 0 1 1 0 0 1 1 1 0 0 1 1 1 1 0 0 1 1 1 0 1 1 1 0 1 1 1 1 0 1 1 1 1 0 1 1 1 1 1 0 1 1 1 1 1 0 1 1 1 1 1 1 1 0 1 1 1 1 1 0 1 1 1 1 1 1 0 1 1 1 1 1 0 1 1 1 1 1 0 1	FR-YDS 0-(1-(0-(0-(0-(0-(0-(0-(0-(0-(0-(0	BP	BI	0 0 0 0 0 0 0 0 0 0 0 0 0 0 0 0 0 0 0	8XP 0 0 0 0 0 0 0 0 0 0 0 0 0 0 0 0 0 0 0
Kyries Hebert	MS		ST 14 9 8 6 3 4 2 3 4 1 1 1 1 1 1 1	7 2 4 1 3 1 1 2 4 4 2 2 4 4 1 2 2 2 3 3 0 0 0 0 0 0 0 0 0 0 0 0 0 0 0	T FF 1 0 0 1 1 1 1 0 0 1 1 1 1 1 0 0 1 1 1 1 1 0 1 1 1 1 1 0 1	FR-YDS 0-(1-(0-(0-(0-(0-(0-(0-(0-(0-(0-(0	BPP	BI	0 0 0 0 0 0 0 0 0 0 0 0 0 0 0 0 0 0 0	8XP 0 0 0 0 0 0 0 0 0 0 0 0 0 0 0 0 0 0 0
Kyries Hebert	MS		ST 14 9 8 6 3 4 1 1 1 1 1 1 1 1	7 2 4 1.1 3 1 1 2 4 4 2 2 0 0 0 0 0 0 0 0 0 0 0 0 0 0 0	T FF 1	FR-YDS 0-(1-(0-(0-(0-(0-(0-(0-(0-(0-(0-(0	BP	BI	0 0 0 0 0 0 0 0 0 0 0 0 0 0 0 0 0 0 0	BXP 0 0 0 0 0 0 0 0 0 0 0 0 0 0 0 0 0 0 0
Kyries Hebert	MS	***	ST 14 9 8 4 1 1 1	7 2 4 1.1 3 1 1 2 4 4 2 2 0 0 0 0 0 0 0 0 0 0 0 0 0 1 1 1 1 1	T FF 11 0 0 11 11 0 0 11 11 0 0 11 11 0 0 11 11	FR-YDS 0-(1-(0-(0-(0-(0-(0-(0-(0-(0-(0-(0	BP	BI		BXP 0 0 0 0 0 0 0 0 0 0 0 0 0 0 0 0 0 0 0
Kyries Hebert	MS	***	ST 14 9 8 6 3 4 4 1 1 1 2 2 2 2 1 1 1 1 1 1 0 0 0	7 2 4 1.1 3 1 1 2 4 2 2 2 2 3 3 0 0 0 0 0 0 0 0 0 0 0 0 0 0	T FF 1 3 3 0 0 1 1 0 0 1 1 1 0 0 1 1 1 0 0 1 1 1 0 0 1 1 1 1 0 0 1 1 1 1 0 0 1 1 1 1 0 0 1 1 1 1 0 0 1 1 1 1 0 0 1 1 1 1 0 0 1 1 1 0 0 1 1 1 1 0 0 1 1 1 0 0 1 1 1 1 1 0 0 1 1 1 1 1 0 0 1 1 1 1 1 0 0 1 1 1 1 1 0 0 1 1 1 1 1 0 0 1 1 1 1 1 0 1	FR-YDS 0-(1-(0-(0-(0-(0-(0-(0-(0-(0-(0-(0	BPP	BI		BXP 0 0 0 0 0 0 0 0 0 0 0 0 0 0 0 0 0 0 0

MISCELLANEOUS DEFENSE*	ST	ΑT	TT	FF	FR-YDS
Eric Ghiaciuc	3	0	3	0	0-0
T.J. Houshmandzadeh	3	0	3	0	0-0
Andrew Whitworth	3	0	3	0	0-0
Ben Utecht	2	0	2	0	0-0
Cedric Benson	1	0	1	0	0-0
Daniel Coats	1	0	1	0	0-0
Ryan Fitzpatrick			1	0	0-0
Chris Henry			1	0	0-0
James Johnson	1	0	1	0	0-0
Levi Jones	1	0	1	0	0-0
Reggie Kelly			1	0	0-0
Carson Palmer	1	0	1	0	0-0
Chris Perry	1	0	1	1	0-0
Bobbie Williams	1	0	1	0	0-0
Chad Johnson	0	0	0	0	1-0

221

75 7 303

YDS

1905

731 41 2677

3409

59.4

58.1 58.3 59.1

5.12

5.67 3.42 5.22

2.4 79

3.1 16.7 2.9

36 13 79

2.2

2.3 0.0 2.1

RAT

70.0

69.0 25.3 68.0

87.3

SKD-YDS

38-193

11-67 2-11 51-271

17-122

^{*} NOTE: All defensive statistics above are press box statistics produced at the games.

HEAD COACH: MARVIN LEWIS

(BENGALS WON AFC NORTH DIVISION; SEE POSTSEASON PORTION OF TEAM HISTORY SECTION FOR POSTSEASON STATS)

DATE	W-L	SCOR	E	OPP	ONE	١T	Αī	TENI	DANCE
9-13-09	L	7-1	2	DEN	VER				62,831
9-20-09	W	31-2			reen E				70,678
9-27-09	W	23-2			SBUF				64,538
10-4-09	W		0 (OT)		evela				69,844
10-11-09 10-18-09	W	17-1 17-2			altimo: JSTON				71,161 64,019
10-16-09	W	45-1			CAGO				64,900
11-1-09	**	40-1	0		YE —				04,500
11-8-09	W	17-	7		TIMOI	RE			64,313
11-15-09	W	18-1	2	at Pi	ttsbur	gh			65,392
11-22-09	L	17-2			akland				34,112
11-29-09	W	16-			VELA	ND			64,553
12-6-09	W	23-1			ROIT				62,545
12-13-09 12-20-09	L	10-3 24-2			inneso an Die				63,854
12-20-09	w	17-1			SAS (68,889 64,333
1-3-10	Ľ	0-3			Y. Jet				79,106
TEAM S						IGALS	C	PPO	NENTS
TOTAL FIRS									276
Rushing	- 					109			95
Passing						159			165
Penalty.						27			16
3rd Dow	n: Made	-Att			9	33-229			81-210 38.6
4th Dow									7-15
4th Dow									46.7
POSSESSIO									28:01
TOTAL NET	YARDS	3				4946			4822
Avg. Per Total Pla	r Game .					.309.1			301.4
Total Pla	ays					1011			980
Avg. Per	r Play					4.9			4.9
NET YARDS Avg. Per	r Came	ING				128 5			1573 98.3
Total Ru									399
NET YARDS	S PASSI	NG				2890			3249
Avg. Per	r Game .					.180.6			203.1
Sacked-	Yards Lo	ost				29-244			34-237
Gross Y AttCom	ards					3134		_	3486
AttCom Complet	ion Det				4	60.0		5	547-318 58.1
Had Inte									19
PUNTS-AV	3				8	6-43.2			83-43.9
Net Pun	tina Ava					36.3			35.3
PENALTIES FUMBLES-E	S-YARDS	3			1	14-863			99-767
FUMBLES-E	BALLS L	T2O				24-12			17-6
TOUCHDO	WNS					34			32 12
Rusning Passing						9 21			18
Returns									2
SCORE I	BY PE	RIOD	S	1	2	3	4	OT	PTS
BENGALS					118	49	74	3	305
OPPONENT					96	61	79	0	291
SCORIN			D-R			K-PAT		FG S	-
Shayne Gra Chad Johns			0	0 9	0	28-29	23		0 97 0 54
Cedric Bens			6	0	0				36
Laveranues			0	5	0				30
Carson Paln	ner	3	3	0	Õ	_			0 20
Andre Caldy	vell	3	0	3	0	_			18
J.P. Foschi.			0	3 2 2	0	_			0 12
Chris Henry			0	2	0	_			12
Jonathan Fa			0	0	1	_			0 6
Robert Geat Johnathan J			0	0	1	_			0 6
Bernard Sco			0	0	1				0 6
Brian Leona			0	0	Ó	_) 2
BENGALS		34	9	21	4	28-29	23	-28	305
OPPONENT	ΓS	32	12	18	2	30-30	23	-29	0 291
Two-noi	nt co	nvare	ions	. Bria	n ler	nard	Car	eon	Palmer

Two-point conversions: Brian Leonard, Carson Palmer. BENGALS 2-5, OPPONENTS 0-2.

Fumbles-lost: Carson Palmer 6-2, Andre Caldwell 4-2, Chad Johnson 2-2, J.T. O'Sullivan 2-2, Daniel Coats 2-1, Quan Cosby 2-0, J.P. Foschi 1-1, Jeremi Johnson 1-1, Brian Leonard 1-1, Cedric Benson 1-0, Kevin Huber 1-0, Bernard Scott 1-0. BENGALS 24-12, OPPONENTS 17-6.

J			J	ì	·		7			•
1	-	U	U	к	L,	н	11	UΞ	6-	U

	117	OR	-	10-(
RUSHING			ATT	YDS	AVG	LG	TD	l
Cedric Benson				1251	4.2	42	6	
Bernard Scott Larry Johnson				321 204	4.3 4.4	61 27	0	
Carson Palmer			39	93	2.4	15	3	
Brian Leonard				84		11	0	
Chad Johnson Andre Caldwell				32 22		26 15	0	
Chris Crocker			1	21	21.0	21	0	
J.T. O'Sullivan Laveranues Coles.				12 10		6 8	0	
Jeremi Johnson				8		4	0	
Kevin Huber			1	0	0.0	0	0	
Quan Cosby BENGALS				-2 2056		-2 61	0 9	
OPPONENTS				1573		57	12	
RECEIVING			REC	YDS	AVG	LG	TD	
Chad Johnson			72	1047	14.5	50	9	L
Andre Caldwell				432		24	3	П
Laveranues Coles. Brian Leonard				514 217		40 18	5 0	
J.P. Foschi				260	—	27	2	
Cedric Benson				111	6.5	19	0	
Daniel Coats Chris Henry				150 236		23 73	0 2	
Jeremi Johnson			6	41	6.8	9	0	
Bernard Scott Quan Cosby				67 55		23 23	0	
Larry Johnson				4		6	0	
BENGALS			286	3134	11.0	73	21	
OPPONENTS				3486		87t	18	
INTERCEPTI			NO	YDS		LG	TD	
Johnathan Joseph Leon Hall				92 47		32 26	1 0	
Chris Crocker				38		20	0	
Jonathan Fanene								L
				45		45t	1	
Frostee Rucker			1	26	26.0	26	0	
			1 1		26.0 9.0			
Frostee Rucker Chinedum Ndukwe Tom Nelson Keith Rivers			1 1 1	26 9 2 0	26.0 9.0 2.0 0.0	26 9 2 0	0 0 0 0	
Frostee Rucker Chinedum Ndukwe Tom Nelson Keith Rivers BENGALS			1 1 1 1	26 9 2	26.0 9.0 2.0 0.0 13.6	26 9 2 0 45t	0 0 0	
Frostee Rucker Chinedum Ndukwe Tom Nelson Keith Rivers			1 1 1 1	26 9 2 0 259	26.0 9.0 2.0 0.0 13.6	26 9 2 0 45t 52t	0 0 0 0 2	
Frostee Rucker Chinedum Ndukwe Tom Nelson Keith Rivers BENGALS OPPONENTS	NO		1 1 1 19 13	26 9 2 0 259 184	26.0 9.0 2.0 0.0 13.6 14.2	26 9 2 0 45t 52t	0 0 0 0 2 2	
Frostee Rucker Chinedum Ndukwe Tom Nelson Keith Rivers BENGALS OPPONENTS PUNTING Kevin Huber BENGALS	NO 86 86	YDS 3713 3713	1 1 1 19 13 AVG 43.2 43.2	26 9 2 0 259 184 NET 36.3 36.3	26.0 9.0 2.0 0.0 13.6 14.2 TB IN-20 10 24 10 24	26 9 2 0 45t 52t LG 461 61	0 0 0 0 2 2 2 BLK.	
Frostee Rucker Chinedum Ndukwe Tom Nelson Keith Rivers BENGALS OPPONENTS PUNTING Kevin Huber BENGALS OPPONENTS OPPONENTS	NO8683	YDS 3713 3713 3641	1 1 1 13 AVG 43.2 43.2 43.9	26 9 2 0 259 184 NET 36.3 36.3 35.3	26.0 9.0 2.0 0.0 13.6 14.2 TB IN-20 10 24 10 24 12 25	26 9 2 0 45t 52t LG 461 661 666	0 0 0 2 2 2 BLK. 0 0	
Frostee Rucker Chinedum Ndukwe Tom Nelson Neison Neison Neison Neith Rivers BENGALS OPPONENTS PUNTING Kevin Huber BENGALS OPPONENTS OPPONENTS PUNT RETUI	NO 86 86 83	YDS 3713 3713 3641 NO	111113 AVG 43.2 43.2 43.9 FC	26 9 25 0 259 184 NET 36.3 36.3 35.3	26.0 9.0 2.0 0.0 13.6 14.2 TB IN-20 10 24 10 24 12 25 6 AVG	26 9 2 0 45t 52t 1 61 6 61 6 66 LG	0 0 0 2 2 2 BLK. 0 0 0	
Frostee Rucker	NO 86 86 83	YDS 3713 3713 3641 NO 40	1 1 1 13 AVG 43.2 43.2 43.9	26 9 2 0 259 184 NET 36.3 36.3 35.3	26.0 9.0 2.0 0.0 13.6 14.2 TB IN-20 10 24 10 24 12 25 AVG 4 11.9	26 9 2 0 45t 52t LG 461 661 666	0 0 0 2 2 2 BLK. 0 0	
Frostee Rucker Chinedum Ndukwe Tom Nelson Neison Neison Neison Neith Rivers BENGALS OPPONENTS PUNTING Kevin Huber BENGALS OPPONENTS OPPONENTS PUNT RETUI	NO 86 86 83	YDS 3713 3713 3641 NO 40	111913 AVG 43.2 43.2 43.9 FC	26 9 25 0 259 184 NET 36.3 36.3 35.3 YDS	26.0 9.0 2.0 0.0 13.6 14.2 TB IN-2C 10 24 10 24 12 25 3 AVG 4 11.9	26 9 2 0 45t 52t LG 4 61 6 66 LG	0 0 0 2 2 2 BLK. 0 0 0 TD	
Frostee Rucker Chinedum Ndukwe Tom Nelson. Keith Rivers BENGALS OPPONENTS PUNTING Kevin Huber BENGALS OPPONENTS PUNT RETUI Quan Cosby BENGALS	NO86838383	YDS 3713 3713 3641 NO 40 40	111913 AVG 43.2 43.2 43.9 FC 19 19	26 9 259 184 NET 36.3 36.3 35.3 YDS	26.0 9.0 2.0 0.0 13.6 14.2 TB IN-2C 10 24 10 24 12 25 3 AVG 4 11.9 3 10.1	26 9 2 0 45t 52t LG 4 61 6 66 LG 60 60	0 0 0 2 2 2 BLK. 0 0 0 TD	
Frostee Rucker Chinedum Ndukwet Tom Nelson Keith Rivers BENGALS OPPONENTS PUNTING Kevin Huber BENGALS OPPONENTS PUNT RETUI Quan Cosby BENGALS OPPONENTS KICKOFF RE Andre Caldwell	NO868883838TURN	YDS 3713 3713 3641 NO 40 40 39	111913 AVG 43.2 43.9 FC 19 15 NO 29	26 9 2 0 259 184 NET 36.3 36.3 35.3 YDS 472 472 393 YDS	26.0 9.0 2.0 0.0 13.6 14.2 TB IN-2C 10 24 11 2 25 3 AVG 4 11.9 4 11.9 4 11.9 4 11.9 8 10.1	26 9 2 0 45t 52t 1 61 6 66 LG 60 60 50	0 0 0 2 2 BLK. 0 0 0 TD 0 0	
Frostee Rucker Chinedum Ndukwe Tom Nelson Keith Rivers BENGALS OPPONENTS PUNTING Kevin Huber BENGALS OPPONENTS PUNT RETUI Quan Cosby BENGALS OPPONENTS Chickoff Read Chineduck .	NO868383838TURN	YDS 3713 3713 3641 NO 40 40	111913 AVG 43.2 43.9 FC 19 15 NO 2916	26 9 2 0 259 184 NET 36.3 36.3 35.3 YDS 474 472 393 YDS 539 504	26.0 9.0 2.0 0.0 13.6 14.2 TB IN-2C 10 24 11 2 25 3 AVG 4 11.9 3 10.1 AVG 18.6 31.5	26 9 2 0 45t 52t 1 61 6 66 LG 60 50 LG 39 96t	0 0 0 2 2 BLK. 0 0 0 TD 0 0 0	
Frostee Rucker Chinedum Ndukwer Ch	NO868683 RNS	YDS 3713 3713 3641 NO 40 40	11111111	26 9 25 184 NET 36.3 36.3 35.3 YDS 474 472 472 472 472 472 472 393 504 239 38	26.0 9.0 2.0 0.0 13.6 14.2 TB IN-2C 10 24 11 225 S AVG 4 11.9 4 11.9 3 10.1 AVG 18.6 31.5 18.6 31.5 18.6 19.0	26 9 2 0 45t 52t 1 61 6 66 LG 60 60 50 LG 39 96t 31 24	0 0 0 0 2 2 2 BLK. 0 0 0 TD 0 0 TD	
Frostee Rucker Chinedum Ndukwet Tom Nelson Neison Keith Rivers BENGALS OPPONENTS PUNTING Kevin Huber BENGALS OPPONENTS PUNT RETUI Quan Cosby BENGALS OPPONENTS KICKOFF RE Andre Caldwell Bernard Scott Quan Cosby Brian Leonard Laveranues Coles Auveranues Coles Punting Minister	NO868683 RNS	YDS 3713 3713 3641 NO 40 40	111111111913	26 9 22 184 NET 36.3 36.3 35.3 YDS 472 472 393 YDS 539 504 239 38 14	26.0 9.0 0.0 13.6 14.2 TB IN-20 10 24 11 2 25 3 AVG 4 11.9 4 11.9 3 10.1 AVG 18.6 31.5 18.4 19.0 14.0 14.0	266 9 2 2 0 0 45tt 5t 5t 5t 6t 6t 6t 6t 6t 6t 6t 6t 6t 6t 6t 6t 6t	0 0 0 2 2 2 BLK. 0 0 0 TD 0 0 1 0 0	
Frostee Rucker Chinedum Ndukwe Tom Nelson. Keith Rivers BENGALS OPPONENTS PUNTING Kevin Huber BENGALS OPPONENTS PUNT RETUI Quan Cosby BENGALS OPPONENTS KICKOFF RE Andre Caldwell Bernard Scott Quan Cosby Grant Leonard Laveranues Coles Leon Hall	NO 86 83 RNS	YDS 3713 3713 3641 NO 40 39	111111111111111111	266 9 2 2 2 2 2 2 2 2 2 2 2 2 2 2 2 2 2 2 2	26.0 9.0 2.0 0.0 13.6 14.2 TB IN-2C 10 24 112 25 3 AVG 4 11.9 3 10.1 AVG 18.6 31.5 18.4 19.0 14.0 22.0	26 9 2 0 45t 52t 1 61 6 66 LG 60 60 50 LG 39 96t 31 24	0 0 0 0 2 2 2 BLK. 0 0 0 TD 0 0 TD	
Frostee Rucker Chinedum Ndukwet Tom Nelson ENGALS OPPONENTS PUNTING Revin Huber BENGALS OPPONENTS PUNT RETUI Quan Cosby BENGALS OPPONENTS KICKOFF RE Andre Caldwell Bernard Scott Quan Cosby Brian Leonard Laveranues Coles Leon Hall Daniel Coats BENGALS	NO868688 83 87 RNS	YDS 3713 3713 3641 NO 40 40 39	111913 AVG 43.2 43.9 FC 19 19 15 NO29	26 9 22 184 NET 36.3 36.3 35.3 YDS 472 472 393 YDS 539 504 239 38 14	26.0 9.0 2.0 0.0 13.6 14.2 TB IN-20 10 24 11 25 3 AVG 4 11.9 4 11.9 3 10.1 AVG 18.6 31.5 18.4 19.0 14.0 22.0	266 9 2 2 0 0 45tt 5t 5t 5t 6t 6t 6t 6t 6t 6t 6t 6t 6t 6t 6t 6t 6t	0 0 0 0 2 2 2 BLK. 0 0 0 0 0 0 0 0 0 0 0 0 0 0 0 0 0 0 0	
Frostee Rucker Chinedum Ndukwer Tom Nelson Keith Rivers BENGALS OPPONENTS PUNTING Kevin Huber BENGALS OPPONENTS PUNT RETUI Quan Cosby BENGALS OPPONENTS WICKOFF RE Andre Caldwell Bernard Scott Quan Cosby Brian Leonard Laveranues Coles Leon Hall Daniel Coats BENGALS OPPONENTS	NO	YDS 3713 3713 3641 NO 40 40 39 39	111913 AVG 43.2 43.2 43.9 FC 19 15 NO2916	266 99 229 1844 NET 36.3 36.3 35.3 YDS 504 474 239 38 144 229 0 1356 1289	26.0 9.0 2.0 0.0 13.6 14.2 TB IN-20 10 24 11 2 25 3 AVG 4 11.9 4 11.9 4 11.9 18.6 31.5 18.4 19.0 14.0 22.0 21.9 22.2	266 9 9 2 2 0 0 45tt 52tt 52tt 661 666 660 50	0 0 0 0 2 2 2 BLK. 0 0 0 0 0 0 0 0 0 0 0 0 0 0 0 0 0 0 0	
Frostee Rucker Chinedum Ndukwer Chinedum Ndukwer Chinedum Ndukwer Chinedum Ndukwer ENGALS OPPONENTS PUNT ING Kevin Huber ENGALS OPPONENTS PUNT RETUI Quan Cosby BENGALS OPPONENTS KICKOFF RE Andre Caldwell Bernard Scott Quan Cosby Brian Leonard Laveranues Coles Leon Hall Daniel Coats EENGALS OPPONENTS FIELD GOAL:	NO	YDS 3713 3713 3641 NO 40 40 39	1	266 99 259 184 NET 36.3 36.3 35.3 YDS 504 474 472 393 504 239 38 144 229 0 1356 1289	26.0 9.0 2.0 0.0 13.6 14.2 TB IN-2C 10 24 112 25 3 AVG 4 11.9 3 10.1 AVG 18.4 19.0 14.0 22.0 22.0 22.2 30-39	26 9 2 2 0 45t 52t 52t 52t 52t 6 66 66 66 66 66 66 66 66 66 66 66 67 50 50 50 50 50 50 50 50 50 50 50 50 50	0 0 0 0 2 2 2 2 2 5 6 7 7 7 7 0 0 0 0 0 0 0 0 0 0 0 0 0 0 0	
Frostee Rucker Chinedum Ndukur Tom Nelson Keith Rivers BENGALS OPPONENTS PUNT ING Kevin Huber BENGALS OPPONENTS PUNT RETUI Quan Cosby BENGALS OPPONENTS KICKOFF RE Andre Caldwell Andre Caldwell Chineduc Ch	NO	YDS 3713 3713 3641 NO 40 40 40 40 39 IS	1 1 1 1 1 1 1 1 1 1 1 1 1 1 1 1 1 1 1	266 99 2 20 0 259 184 36.3 35.3 YDS 474 477 393 539 539 544 222 0 1356 1389 141 222 0 0 10 1356 1389 1499 1299 1399 1399 1399 1399 1399 1399 13	26.0 9.0 2.0 0.0 13.6 14.2 25 3 AVG 4 11.9 4 11.9 4 11.9 18.6 31.5 18.4 19.0 14.0 22.9 22.9 23.9 8-10	26 9 2 2 0 45t 52t 52t 52t 52t 660 600 600 500 600 31 244 422 — 958 600 600 600 600 600 600 600 600 600 60	0 0 0 0 0 2 2 2 2 2 8 B L K . 0 0 0 0 0 0 0 0 0 0 0 0 0 0 0 0 0 0	
Frostee Rucker Chinedum Ndukwer Chinedum Ndukwer Chinedum Ndukwer Chinedum Ndukwer ENGALS OPPONENTS PUNT ING Kevin Huber ENGALS OPPONENTS PUNT RETUI Quan Cosby BENGALS OPPONENTS KICKOFF RE Andre Caldwell Bernard Scott Quan Cosby Brian Leonard Laveranues Coles Leon Hall Daniel Coats EENGALS OPPONENTS FIELD GOAL:	NO	YDS 3713 3713 3641 NO 40 40 40 40 40 40 40 40 40 40 40 40 40		266 99 259 184 NET 36.3 36.3 35.3 YDS 504 474 472 393 504 239 38 144 229 0 1356 1289	26.0 9.0 2.0 0.0 13.6 14.2 TB IN-2C 10 24 112 25 3 AVG 4 11.9 3 10.1 AVG 18.4 19.0 14.0 22.0 22.0 22.2 30-39	26 9 2 2 0 45t 52t 52t 52t 52t 6 66 66 66 66 66 66 66 66 66 66 66 67 50 50 50 50 50 50 50 50 50 50 50 50 50	0 0 0 0 2 2 2 2 2 5 6 7 7 7 7 0 0 0 0 0 0 0 0 0 0 0 0 0 0 0	
Frostee Rucker Chinedum Ndukwer Chinedum Ndukwer Chinedum Ndukwer Chinedum Ndukwer ENGALS COPPONENTS PUNT ING Kevin Huber ENGALS COPPONENTS PUNT RETUI Quan Cosby BENGALS COPPONENTS KICKOFF RE Andre Caldwell Bernard Scott Quan Cosby Brian Leonard Laveranues Coles Leon Hall Daniel Coats EENGALS COPPONENTS FIELD GOAL Shayne Graham BENGALS COPPONENTS	NO	YDS 3713 3713 3713 3641 NO 40 40 40 40 00 10 11 11 11 11 11 11 11 11 11 11 11	1 1 1 1 1 1 1 1 1 1 1 1 1 1 1 1 1 1 1	266 9 2 259 184 NET 36.3 36.3 35.3 YDS 47/47/47/47/47/47/47/47/47/47/47/47/47/4	26.0 9.0 2.0 0.0 13.6 14.2 TB IN-2C 10 24 112 25 S AVG 4 11.9 3 10.1 AVG 18.6 31.5 18.4 19.0 14.0 22.0 22.2 30-39 8-10 8-9	26 9 9 2 2 0 45t 52t 52t 52t 660 660 600 600 50 LG 39 96t 31 24 14 22 2 96t 58 3 3 3 3 3 3 3 5 5 5 5	0 0 0 0 0 2 2 2 BLK. 0 0 0 0 0 0 TD 0 0 0 1 1 0 0 0 0 0 0 1 1 0 0 0 0 0 0	
Frostee Rucker Chinedum Ndukwer Tom Nelson Keith Rivers BENGALS OPPONENTS PUNTING Kevin Huber BENGALS OPPONENTS PUNT RETU! Quan Cosby BENGALS OPPONENTS KICKOFF RE Andre Caldwell Bernard Scott Quan Cosby Brian Leonard Laveranues Coles Leon Hall Daniel Coats BENGALS OPPONENTS FIELD GOALS OPPONENTS Shayne Graham BENGALS OPPONENTS Shayne Graham BENGALS OPPONENTS Shayne Graham Shayne Graham Shayne Gral 22G (29G 23G 23G (29G 23G 23G (29G 23G 23G (29G 23G 23G (29G 23G 23G 23G (29G 23G 23G (29G 23G 23G (29G 23G 23G (29G 23G 23G (29G 23G 23G (29G 23G 23G (29G 23G 23G (29G 23G 23G (29G 23G 23G (29G 23G 23G (29G 23G 23G (29G 23G 23G 23G (29G 23G 23G 23G (29G 23G 23G 23G (29G 23G 23G 23G (29G 23G 23G 23G (29G 23G	NO 86 86 83 87 88 85 85 85 85 85 85 85 85 85 85 85 85	YDS 3713 3713 3641 NO 40 40 40 40 40 40 40 40 40 40 40 40 40	111111111111111111	266 9 2 2 0 0 2599 184 NET 36.3 36.3 36.3 35.3 YDS 474 474 393 YDS 539 504 22 20 1356 1367 1368 10-11 10-11 6-17 6-17 6-3 32G. 3	26.0 9.0 2.0 0.0 13.6 14.2 TB IN-20 10 24 11 25 6 AVG 4 11.9 4 11.9 8 10.1 AVG 18.6 31.5 18.6 31.5 18.4 19.0 14.0 22.2 30-39 8-10 8-10 8-10 8-20 8-10 8-20 8-10 8-20 8-10 8-20 8-10 8-20 8-10 8-20 8-10 8-20 8-10 8-20 8-10 8-20 8-10 8-20 8-20 8-10 8-20 8-20 8-20 8-20 8-3 8-10 8-2	26 9 9 2 2 0 0 45tt 5 45tt 5 66 66 60 60 60 60 60 60 60 60 60 60 60	0 0 0 0 2 2 2 BLK. 0 0 0 0 0 0 0 0 0 0 0 0 0 0 0 0 0 0 0	
Frostee Rucker Chinedum Ndukwer Tom Nelson Keith Rivers BENGALS OPPONENTS PUNT ING Kevin Huber BENGALS OPPONENTS PUNT RETU! Quan Cosby Sender Chine	NO 86 86 83 83 87 88 85 88 88 88 88 88 88 88 88 88 88 88	YDS 3713 3713 3641 NO 40 40 40 00 00 01 1-1! (-), (51N, (51N, 6G, 23G)	1111111111111111111111	266 9 2 2 0 2599 184 NET 36.3 36.3 36.3 35.3 YDS 472 474 479 539 504 239 38 142 20 0 1356 1367 1667 67 67 67 67 67 67 67 67 67	26.0 9.0 2.0 0.0 13.6 14.2 TB IN-20 10 24 11 2 25 3 AVG 4 11.9 4 11.9 3 10.1 AVG 18.6 31.5 18.4 19.0 14.0 22.0 22.2 30-39 8-10 8-10 8-10 8-10 8-20 8-20 8-10 8-20 8-3 8-10 8-3 8-10 8-3 8-10 8-3 8-10 8-3 8-10 8-3 8-10 8-3 8-10 8-3 8-10 8-3 8-10 8-3 8-10 8-3 8-10 8-3 8-10 8-3 8-10 8-3 8-10 8-3 8-3 8-10 8-3 8-10 8-3 8-3 8-3 8-3 8-4 8-5 8-10 8-5 8-10 8-5 8-10 8-5 8-10 8-5 8-10 8-5 8-10 8-5 8-10 8-5 8-10 8-5 8-10 8-5 8-10 8-5 8-10 8-5 8-5 8-10 8-5 8-10 8-5 8-10 8-5 8-5 8-5 8-10 8-5 8-5 8-5 8-5 8-5 8-5 8-5 8-5	26 9 9 2 2 0 0 45tt 5 4 61 1 1 6 6 6 6 6 0 50 50 6 1 2 4 1 4 2 2 2 9 9 6 1 3 3 3 3 3 5 5 6 3 1 3 1 3 1 6 1 , (29G)	0 0 0 0 2 2 2 BLK. 0 0 0 0 0 0 0 0 0 0 0 0 0 0 0 0 0 0 0	
Frostee Rucker Chinedum Ndukwer Tom Nelson Keith Rivers BENGALS OPPONENTS PUNTING Kevin Huber BENGALS OPPONENTS PUNT RETU! Quan Cosby BENGALS OPPONENTS KICKOFF RE Andre Caldwell Bernard Scott Quan Cosby Brian Leonard Laveranues Coles Leon Hall Daniel Coats BENGALS OPPONENTS FIELD GOALS OPPONENTS Shayne Graham BENGALS OPPONENTS Shayne Graham BENGALS OPPONENTS Shayne Graham Shayne Graham Shayne Gral 22G (29G 23G 23G (29G 23G 23G (29G 23G 23G (29G 23G 23G (29G 23G 23G 23G (29G 23G 23G (29G 23G 23G (29G 23G 23G (29G 23G 23G (29G 23G 23G (29G 23G 23G (29G 23G 23G (29G 23G 23G (29G 23G 23G (29G 23G 23G (29G 23G 23G (29G 23G 23G 23G (29G 23G 23G 23G (29G 23G 23G 23G (29G 23G 23G 23G (29G 23G 23G 23G (29G 23G	NO86838383838383838384	YDS 3713 3713 3713 3641 NO 40 40 40 10 11 11 (-), (4), (51N, 6, 23G)	1	266 9 2 2599 1844 NET 36.3 36.3 35.3 YDS 474 472 399 5399 38 14 22 20 1356 1289 0-11 6-7 34G, 5, 5, 32G, 5, 1, (19G, 1,	26.0 9.0 2.0 0.0 13.6 14.2 TB IN-2C 10 24 112 25 6 AVG 1 11.9 3 10.1 AVG 18.6 31.5 18.4 19.0 14.0 22.0 22.2 30-39 8-10 8-9 2N), (23B, 12G, 43G), 22G, 34G), 34G)	266 9 2 2 0 0 45ti 52tt 52tt 52tt 52tt 52tt 52tt 52tt 5	0 0 0 0 0 2 2 2 2 BLK. 0 0 0 0 0 TD 0 0 0 0 1 1 0 0 0 0 0 0 1 0 0 0 0 0 0	
Frostee Rucker Chinedum Ndukur Chinedum Ndukur Chinedum Ndukur Chinedum Ndukur ERIGALS COPPONENTS PUNTING Kevin Huber BENGALS COPPONENTS PUNT RETUI Quan Cosby BENGALS COPPONENTS KICKOFF RE Andre Caldwell Bernard Scott Quan Cosby Brian Leonard Laveranues Coles Leon Hall Daniel Coats COPPONENTS FIELD GOAL Shayne Graham BENGALS COPPONENTS Shayne Graham Stayne Graham Sanyae Graham	NO	YDS 3713 3713 3713 3641 NO 40 40 40 39 IS	11	266 9 2 2599 184 NET 36.3 36.3 35.3 YDS 47/47/393 549/504 229 0 356 1356 6-7 1289 1-11 1-11 6-7 32G, 5, (266, 6, 1), (266, 6, 1), (266, 6, 1), (266, 6, 1)	26.0 9.0 2.0 0.0 13.6 14.2 10 24 10 25 3 AVG 4 11.9 4 11.9 3 10.1 AVG 18.6 31.5 18.4 19.0 14.0 22.0 — 21.9 22.2 23.3 8-10 8-10 8-9 22.5 30.3 8-10 8-10 8-9 22.5 30.3 8-10	26 9 9 2 2 0 0 45tt 5tt 5t 6t 6t 6t 6t 6t 6t 6t 6t 6t 6t 6t 6t 6t	0 0 0 0 0 2 2 2 2 BLK. 0 0 0 0 0 TD 0 0 0 0 1 1 0 0 0 0 0 0 1 0 0 0 0 0 0	

USUAL STARTERS DEFENSE OFFENSE Chad Johnson Robert Geathers LDE Andrew Whitworth Domata Peko Nate Livings, Evan Mathis RDT Tank Johnson Jonathan Fanene, RDE Kyle Cook Bobbie Williams Antwan Odom SLB Rey Maualuga Dhani Jones Dennis Roland, MLB Anthony Collins Daniel Coats, WLB Keith Rivers LCB RCB Johnathan Joseph J.P. Foschi Leon Hall Laveranues Coles SS FS Chinedum Ndukwe Chris Crocker

WR

LG

C RG

ROT

ΤE

WR QB

HB

FΒ

Carson Palmer

Cedric Benson

Jeremi Johnson

DEFENSE*	ST	ΑT	TT	SKS-YDS	INT-YDS	PD	FF	FR-YDS
Dhani Jones	.77	36	113	3.5-26	0-0	4	1	2-0
Chinedum Ndukwe	.60	25	85	2-18.5	1-9	5	0	0-0
Keith Rivers	.45	26	71	1-8	1-0	2	0	0-0
Johnathan Joseph	.58	11	69	0-0	6-92	20	1	0-0
Leon Hall	.52	13	65	0-0	6-47	24	2	0-0
Rey Maualuga	.35	24	59	1-8	0-0	2	2	0-0
Chris Crocker	.39	10	49	0-0	2-38	9	1	0-0
Brandon Johnson	.31	16	47	1.5-11.5	0-0	4	0	1-0
Robert Geathers	.21	15	36	3.5-28.5	0-0	3	1	2-113
Jonathan Fanene	.18	18	36	6-33	1-45	2	0	0-0
Pat Sims	.19	15	34	0.5-2.5	0-0	0	0	1-0
Tank Johnson		13	29	2-7	0-0	1	0	0-0
Roy Williams	.17	9	26	0-0	0-0	2	0	0-0
Domata Peko		11	23	0-0	0-0	1	0	0-0
Tom Nelson		4	22	0-0	1-2	2	0	0-0
Morgan Trent		4	22	1-7	0-0	4	0	0-0
Antwan Odom	.18	1	19	8-51	0-0	2	0	0-0
Frostee Rucker	7	6	13	1-10	1-26	2	0	0-0
Michael Johnson	7	5	12	3-26	0-0	5	0	0-0
Rashad Jeanty			9	0-0	0-0	0	0	0-0
Kyries Hebert	7	2	9	0-0	0-0	0	0	0-0
Shaun Smith	3		8	0-0	0-0	0	0	0-0
Orien Harris		2	7	0-0	0-0	0	0	0-0
David Jones	3		5	0-0	0-0	1	0	0-0
Abdul Hodge	2	3	5	0-0	0-0	0	0	0-0
Rico Murray		0	1	0-0	0-0	0	0	0-0
Geoffrey Pope	0	0	0	0-0	0-0	1	0	0-0
CRECIAL TEAL	MC	*	CT /	T TT CC	ED VDC	DD	DE	O DVD

ı	SPECIAL TEAMS*	ST	ΑT	TT	FF	FR-YDS	BP	BFG	BXP
ı	Abdul Hodge	. 10	1	11	1	0-0	0	0	0
ı	Brandon Johnson	9	2	11	0	0-0	0	0	0
ı	Kyries Hebert	7	4	11	0	0-0	0	0	0
ı	Rashad Jeanty	5	5	10	0	0-0	0	0	0
ı	Brian Leonard	7	1	8	0	0-0	0	0	0
ı	Dan Skuta	6	2	8	0	0-0	0	0	0
ı	Leon Hall	6	0	6	0	0-0	0	0	C
ı	David Jones	4	2	6	0	0-0	0	0	C
ı	Maurice Purify	4	2	6	0	0-0	0	0	C
ı	Morgan Trent	4	2	6	0	0-0	0	0	0
ı	Michael Johnson	4	1	5	0	0-0	0	0	0
ı	Rey Maualuga		0	4	1	0-0	0	0	C
ı	Chinedum Ndukwe	3	1	4	0	0-0	0	0	C
ı	Quan Cosby		1	3	0	0-0	0	0	C
ı	Tom Nelson		1	3	0	0-0	0	0	C
ı	Shayne Graham		0	2	0	0-0	0	0	C
ı	Kevin Huber		0	2	0	0-0	0	0	C
ı	Bernard Scott		0	2	0	0-0	0	0	C
ı	Roy Williams		0	2	0	0-0	0	0	C
ı	Chris Crocker		1	2	0	0-0	0	0	C
ı	Clark Harris		0	1	0	0-0	0	0	C
ı	Johnathan Joseph		0	1	0	0-0	0	0	C
ı	Keith Rivers		0	1	0	0-0	0	0	C
ı	Brad St. Louis		0	1	0	0-0	0	0	0
ı	Antwan Odom	0	0	0	0	0-0	0	1	C
ı	Antwan Odom	0	U	U	U	0-0	U	1	

MISCELLANEOUS DEFENSE*	ST	ΑT	TT	FF	FR-YDS
Laveranues Coles	4	0	4	0	0-0
Andre Caldwell	3	0	3	0	0-0
Anthony Collins	2	0	2	0	0-0
Kyle Cook	2	0	2	0	0-0
Brian Leonard			2	0	0-0
Carson Palmer			2	0	0-0
Cedric Benson	1	0	1	0	0-0
J.P. Foschi	1	0	1	0	0-0
Chad Johnson	1	0	1	0	0-0
Jerome Simpson	1	0	1	0	0-0
Bobbie Williams	1	0	1	1	0-0

PASSING ATT	CMP	YDS	CMP%	YDS/ATT	TD	TD%	INT	INT%	LG	SKD-YDS	RAT
Carson Palmer466	282	3094	60.5	6.64	21	4.5	13	2.8	73	26-213	83.6
J.T. O'Sullivan11	4	40	36.4	3.64	0	0.0	0	0.0	16	3-31	47.5
BENGALS477	286	3134	60.0	6.57	21	4.4	13	2.7	73	29-244	82.7
OPPONENTS547	318	3486	58.1	6.37	18	3.3	19	3.5	87t	34-237	73.6

NOTE: All defensive statistics above are press box statistics produced at the games.

- 1	 	-1	- 1	12-	•

DATE W-L SCORE OPPONENT ATTENDANCE 9-12-10		HE	AD C	:OA	CH: M	ARVIN	LEWI	S			
9-19-10 W 15-10 BALTIMOŘE 64,071 9-26-10 W 20-7 at Carolina 72,887 10-3-10 L 20-23 at Cleveland 66,731 10-10-10 L 21-24 TAMPA BAY 63,888 10-17-10 — BYE — 10-24-10 L 32-39 at Atlanta 67,665 10-31-10 L 14-22 MIAMI 63,179 11-8-10 L 21-27 PITTSBURGH 65,626 11-14-10 L 31-49 BUFFALO 55,654 11-25-10 L 10-26 at N.Y. Jets 78,903 12-5-10 L 30-34 NEW ORLEANS 59,963 12-5-10 L 30-34 NEW ORLEANS 59,963 12-12-10 L 7-23 at Pittsburgh 57,501 12-19-10 W 19-17 CLEVELAND 56,342 12-26-10 W 34-20 SAN DIEGO 54,194 11-21-11 L 7-13 at Baltimore 71,088 TEAM STATISTICS BENGALS OPPONENTS TOTAL FIRST DOWNS 317 290 Rushing 85 97 Passing 206 170 Penalty 26 26 23 3rd Down Pct 38,88 37,9 4th Down Made-Att 13-19 2-7 4th Down Pct 68,4 28,6 POSSESSION AVG 31-14 2Ay Per Game 330,6 332,0 Total Plays 1046 957 Avg. Per Play 51,51 Avg. Per Play 51,51 Avg. Per Play 51,51 Avg. Per Game 95,1 1152 Total Rushes 428 Avg. Per Game 95,1 1152 Total Rushes 428 Avg. Per Game 95,1 1152 Total Rushes 428 Avg. Per Game 95,1 1152 Total Rushes 428 Avg. Per Game 95,1 1152 Total Rushes 428 Avg. Per Game 95,1 1152 Total Rushes 428 Avg. Per Game 95,1 1152 Total Rushes 428 Avg. Per Game 95,1 1152 Total Rushes 99,388 Avg. Per Game 95,1 1152 Total Rushes 99,388 Avg. Per Game 95,1 1152 Total Rushes 99,388 Avg. Per Game 95,1 1152 Total Rushes 99,388 Avg. Per Game 95,1 1152 Rushing 88 Avg. Per Game 95,1 1152 Rushing 99,388 Avg. Per Game 95,1 1152 Avg. Per Game 95,1 1152 Rushing 88 Avg. Per Game 95,1 1152 Rushing 88 Avg. Per Game 95,1 1152 Rushing 88 Avg. Per Game 95,1 1152 Rushing 88 Avg. Per Game 95,1 1152 Rushing 99,388 Avg. Per Game 95,1 1152 Avg. Per Game 95,1 1152 Avg. Per Game 95,1 1152 Avg. Per Bushus 99,388 Avg. Per Game 95,1 1152 Avg. Per Game 95,1 1152 Avg. Per Game 95,1 1152 Avg. Per Game 95,1 1152 Avg. Per Game 95,1 1152 Avg. Per Game 95,1 1152 Avg. Per Game 95,1 1152 Avg. Per Bushus 99,388 Avg. Per Game 95,1 1152 Avg. Per Game 95,1 1152 Avg. Per Game 95,1 1152 Avg. Per Game 95,1 1152 Avg. Per Game 95,1 1152 Avg. Per Game 95,1 1152 Avg. Per Game 95,1 1152 Avg. Per	DATE	W-L	SCOR	E	OP	PONE	NT	A	TTEN	IDA	NCE
9-26-10 W 20-7 at Carolina 72,887 10-3-10 L 20-23 at Cleveland 66,731 10-3-10 L 20-23 at Cleveland 66,731 10-10-10 L 21-24 TAMPA BAY 63,888 10-17-10	9-12-10	L	24-3	8	at I	New Er	gland			68	3,756
10-3-10											
10-10-10											
10-17-10		_									
10-24-10		L	21-2							0.	,000
10-31-10		L	32-3	9						67	7,665
11-14-10	10-31-10	L									
11-21-10		_									
11-25-10		_									
12.5-10		_									
12-12-10								:			
12-19-10 W 19-17 CLEVELĂND 56,342 12-26-10 W 34-20 SAN DIEGO 54,194 12-211 L 7-13 at Baltimore 71,088 TEAM STATISTICS BENGALS OPPONENTS TOTAL FIRST DOWNS .317 290 Rushing .85 97 97 97 97 97 97 97 9								,			
12-26-10 W 34-20 SAN DIEGO 54,194 1-2-11 L 7-13 at Baltimore 71,088											
TEAM STATISTICS		W	34-2	0.							
TOTAL FIRST DOWNS	1-2-11	L	7-1	3	at I	Baltimo	re				
Rushing	TEAM ST	TATIS'	TICS			BEN	IGALS	6 (OPPO	ONE	ENTS
Passing 206 170 Penalty 26 23 3rd Down: Made-Att 87-224 75-198 3rd Down Pct 38.8 37.9 4th Down: Made-Att 13-19 2-7 4th Down: Made-Att 13-19 2-8 26 28-28 8-16 TOTAL NET YARDS 3528 5312 Avg. Per Game 351 55 MET YARDS RUSHING 1522 1843 Avg. Per Game 95.1 115.2 Total Rushes 428 416 NET YARDS PASSING 33767 3469 Avg. Per Game 235.4 216.8 Sacked-Yards Los											290
Penalty											
3rd Down: Made-Att											
3rd Down Pct 38.8 37.9 4th Down: Made-Att 13-19 2-7 4th Down Pct 68.4 28.6 POSSESSION AVG 31:14 28:46 TOTAL NET YARDS 5289 5312 Avg. Per Game 330.6 332.0 Total Plays .04 957 Avg. Per Game .95.1 152 NET YARDS RUSHING 1522 1843 Avg. Per Game .95.1 115.2 Total Rushes .428 416 NET YARDS PASSING .3767 3469 Avg. Per Game .235.4 216.8 Sacked-Yards Lost .28-221 27-179 Gross Yards .3988 3648 AttCompletions .590.365 514-326 Completion Pct. .61.9 63.4 Had Intercepted .20 16										71	
4th Down: Made-Att 13.19 2.7 4th Down Pct. 68.4 28.6 POSSESSION AVG. 31:14 28:46 TOTAL NET YARDS 5289 5312 Avg. Per Game 330.6 332.0 Total Plays 1046 957 Avg. Per Play 5.1 5.6 NET YARDS RUSHING 1522 1843 Avg. Per Game 95.1 115.2 Total Rushes 428 416 NET YARDS PASSING 3767 3469 Avg. Per Game 235.4 216.8 Sacked-Yards Lost 28-221 27-179 Gross Yards 3988 3648 AttCompletions 590-365 514-326 Completion Pct 61.9 63.4 Hald Intercepted 20 16 PUNTS-AVG 72-41.6 76-41.3 Net Punting Avg. 38.2 36.6 PEMBLES-BALLS LOST 21-14 20-10 TOUCHDOWNS 36 44 Rushing										13	
4th Down Pct											
TOTAL NET YARDS. 5289 5312 Avg. Per Game											
Avg. Per Game	POSSESSIC	ON AVG.					31:14	1		2	28:46
Total Plays											
Avg. Per Play										;	
NET YARDS RUSHING 1522 1843 Avg. Per Game 95.1 115.2 Total Rushes 428 416 NET YARDS PASSING 3767 3469 Avg. Per Game 235.4 216.8 Sacked-Yards Lost 28-221 27-179 Gross Yards 3988 3648 AttCompletions 590-365 514-326 Completion Pct 61.9 63.4 Had Intercepted 20 16 PUNTS-AVG 72-41.6 76-41.3 Net Punting Avg 38.2 36.6 PENALTIES-YARDS 90-725 95-776 FUMBLES-BALLS LOST 21-14 20-10 TOUCHDOWNS 36 44 Rushing 8 15 Passing 26 21 Returns 2 3 4 OT SCORE BY PERIODS 1 2 3 4 OT PTS BENGALS 45 102 57 118 0 322											
Avg. Per Game											
Total Rushes											
NET YARDS PASSING 3767 3469 Avg. Per Game 235.4 216.8 Sacked-Yards Lost 28-221 27-179 Gross Yards 3988 3648 AttCompletions 590-365 514-326 Completion Pct 61.9 63.4 Had Intercepted 20 16 PUNTS-AVG 72-41.6 76-41.3 Net Punting Avg 38.2 36.6 PENALTIES-YARDS 90-725 95-776 FUMBLES-BALLS LOST 21-14 20-10 TOUCHDOWNS 36 44 Rushing 8 15 Passing 26 21 Returns 2 3 4 OT SCORE BY PERIODS 1 2 3 4 OT PTS BENGALS 45 102 57 118 0 322 OPPONENTS 30 3 0 395 SCORING TD TD-R TD-P TD-Rt K-PAT FG S PTS											
Sacked-Vards Lost	NET YARDS	S PASSIN	۱G				3767	7			3469
Gross Yards											
AttCompletions											
Completion Pct											
Had Intercepted										D 14	
PUNTS-AVG. 72-41.6 76-41.3 Net Punting Avg. 38.2 36.6 PENAL TIES-YARDS. 90-725 99-776 FUMBLES-BALLS LOST. 21-14 20-10 TOUCHDOWNS 36 44 Rushing 8 15 Passing 26 21 Returns 2 8 SCORE BY PERIODS 1 2 3 4 OT PTS BENGALS 45 102 57 118 0 322 OPPONENTS 63 113 93 126 9 395 SCORING TD TD-R TD-P TD-Rt K-PAT FG S PTS Mike Nugent 0 0 0 17-17 15-19 0 62 Terrell Owens 9 0 9 0 - 0 50 Clint Stitser 0 0 0 8-10 7-8 0 29 Jermaine Gresham 4 0 4 <td></td> <td></td> <td></td> <td></td> <td></td> <td></td> <td></td> <td></td> <td></td> <td></td> <td></td>											
Net Punting Avg. 38.2 36.6										76	
PENALTIES-YARDS 90-725 95-776 FUMBLES-BALLS LOST 21-14 20-10 TOUCHDOWNS 36 44 Rushing .8 15 Passing .26 21 Returns .2 8 SCORE BY PERIODS 1 2 3 4 OT PTS BENGALS .45 102 57 118 0 322 OPPONENTS .63 113 93 126 0 395 SCORING TD TD-R TD-P TD-Rt K-PAT FG S PTS Mike Nugent .0 0 0 17-17 15-19 0 62 Terrell Owens .9 0 9 0 - - 0 54 Cedric Benson .8 7 1 0 - - 0 55 Cedric Benson .8 7 1 0 - - 0 50 Clint Stitser .0	Net Punt	ting Avg.					38.2	2			
TOUCHDOWNS	PENALTIES	-YARDS					90-72	5			
Rushing										2	
Passing											
Returns											
BENGALS 45 102 57 118 0 322 OPPONENTS 63 113 93 126 0 395 SCORING TD TD-R TD-R TD-P TD-Rt K-PAT FG S PTS Mike Nugent 0 0 0 17-17 15-19 0 62 Cedric Benson 8 7 1 0 — — 0 50 Clint Sitiser 0 0 0 0 8-10 7-8 0 29 Jermaine Gresham 4 0 4 0 — — 0 24 Chad Johnson 4 0 4 0 — — 0 18 Jerome Simpson 3 0 3 0 — — 0 18 Jerome Simpson 3 0 0 5-5 2-4 0 11 Adam Jones 1 0 0 1 — —											
BENGALS. 45 102 57 118 0 322 OPPONENTS 63 113 93 126 0 395 SCORING TD TD-R TD-R TD-P TD-Rt K-PAT FG S PTS Mike Nugent 0 0 0 17-17 15-19 0 62 Cedric Benson 8 7 1 0 — — 0 54 Cedric Benson 8 7 1 0 — — 0 50 Ciint Sitiser 0 0 0 0 8-10 7-8 0 29 Jermaine Gresham 4 0 4 0 — — 0 20 Chad Johnson 4 0 4 0 — — 0 18 Jerome Simpson 3 0 3 0 — — 0 18 Jerome Simpson 3 0 0 0 5-5	SCORE E	BY PE	RIOD	S	1	1 2	3	4	01	Г	PTS
SCORING TD TD-R TD-R TD-R TD-R TD-R TD-R TD-R TD	BENGALS										
Mike Nugent 0 0 0 17-17 15-19 0 62 Terrell Owens 9 0 9 0 - -0 54 Cedric Benson 8 7 1 0 - -0 50 Cinti Stitser 0 0 0 0 8-10 7-8 0 29 Jermaine Gresham 4 0 4 0 - -0 26 Chad Johnson 4 0 4 0 - -0 26 Lordan Shipley 3 0 3 0 - -0 18 Jorna Pettrey 0 0 0 5-5 2.4 0 18 Adam Jones 1 0 0 1 - -0 16 Johnathan Joseph 1 0 0 1 - -0 6 Brian Leonard 1 0 0 1 - -0 6 Brian Leonard 1 1 0 - -0 6											
Terrell Owens 9 0 9 0 — — 0 50 Cedric Benson 8 7 1 0 — — 0 50 Cinti Stitser 0 0 0 8-10 7-8 0 29 Jermaine Gresham 4 0 4 0 — — 0 26 Chad Johnson 4 0 4 0 — — 0 26 Jordan Shipley 3 0 3 0 — — 0 18 Jorome Simpson 3 0 3 0 — — 0 18 Aaron Pettrey 0 0 0 5-5 2.4 0 1 Johnathan Joseph 1 0 0 1 — — 0 6 Brian Leonard 1 0 0 1 — — 0 6 Bermard Scott		-									
Cedric Benson 8 7 1 0 — — 0 50 Clint Stitser 0 0 0 0 8-10 7-8 0 29 Jermaine Gresham 4 0 4 0 — — 0 26 Chad Johnson 4 0 4 0 — — 0 124 Jordan Shipley 3 0 3 0 — — 0 18 Jerome Simpson 3 0 3 0 — — 0 18 Aaron Pettrey 0 0 0 0 5-5 2-4 0 11 Adam Jones 1 0 0 1 — — 0 6 Johnathan Joseph 1 0 0 1 — — 0 6 Bernard Scott 1 1 0 0 — — 0 6 Andrew Whitworth 1 0 1 0 — — 0 6 </td <td></td> <td></td> <td></td> <td></td> <td></td> <td></td> <td>17-1</td> <td>7 1</td> <td>5-19</td> <td></td> <td></td>							17-1	7 1	5-19		
Clint Stitser .0 0 0 8-10 7-8 0 29 Jermaine Gresham .4 0 4 0 — — 0 24 Chad Johnson .4 0 4 0 — — 0 24 Jordan Shipley .3 0 3 0 — — 0 18 Jerome Simpson .3 0 3 0 — — 0 18 Adaron Pettrey .0 0 0 0 5-5 2-4 0 11 Adam Jones .1 0 0 1 — — 0 6 Brian Leonard .1 0 0 1 — — 0 6 Bernard Scott .1 1 0 0 — — 0 6 Andrew Whitworth .1 0 1 0 — — 0 6 BENGALS .36 8 26 2 30-32 24-31 0 32									_	-	
Jermaine Gresham 4 0 4 0 — — 0 26 Chad Johnson 4 0 4 0 — — 0 18 Jordan Shipley 3 0 3 0 — — 0 18 Jordan Shipley 3 0 3 0 — — 0 18 Aaron Pettrey 0 0 0 0 5-5 2.4 0 11 Addm Jones 1 0 0 1 — — 0 6 Johnathan Joseph 1 0 0 1 — — 0 6 Brian Leonard 1 0 1 0 — — 0 6 Bermard Scott 1 1 0 0 — — 0 6 BENGALS 36 8 26 2 30-32 24-31 0 3 OPPONENTS .44 15 21 8 43-43 28-33 1 39							8-1	0	7-8		
Chad Johnson							-	_	_		
Jordan Shipley 3 0 3 0 - - 0 18 Jerome Simpson 3 0 3 0 - - 0 18 Adaron Pettrey 0 0 0 0 5-5 2-4 0 11 Adam Jones 1 0 0 1 - - 0 6 Johnathan Joseph 1 0 0 1 - - 0 6 Berian Leonard 1 0 1 0 - - 0 6 Bernard Scott 1 1 0 0 - - 0 6 Andrew Whitworth 1 0 1 0 - - 0 36 BENGALS 36 8 26 2 30-32 24-31 0 322 OPPONENTS 44 15 21 8 43-43 28-33 1 395 Two-point conversions: Cedric Benson, Jermaine Gresham.				0		0	_	_	_	0	24
Aaron Pettrey 0 0 0 5-5 2-4 0 1 Adam Jones 1 0 0 1 - - 0 6 Johnathan Joseph 1 0 0 1 - - 0 6 Brian Leonard 1 0 1 0 - - 0 6 Bernard Scott 1 1 0 0 - - 0 6 Andrew Whitworth 1 0 1 0 - - 0 6 BENGALS 36 8 26 2 30-32 24-31 0 322 OPPONENTS 44 15 21 8 43-43 28-33 1 395 Two-point conversions: Cedric Benson, Jermaine Gresham.	Jordan Shipl	ley	3				-	-	_		
Adam Jones 1 0 0 1 — 0 6 Johnathan Joseph 1 0 0 1 — 0 6 Brian Leonard 1 0 1 0 — 0 6 Bernard Scott 1 1 0 0 — 0 6 Andrew Whitworth 1 0 1 0 — 0 0 6 BENGALS 36 8 26 2 30-32 24-31 0 322 OPPONENTS 44 15 21 8 43-43 28-33 1 395 Two-point conversions: Cedric Benson, Jermaine Gresham.	Jerome Sim	pson	3				_	_	_		
Johnathan Joseph 1 0 0 1 - - 0 6 Brian Leonard 1 0 1 0 - - 0 6 Bernard Scott 1 1 0 0 - - 0 6 Andrew Whitworth 1 0 1 0 - - 0 36 BENGALS 36 8 26 2 30-32 24-31 0 32 OPPONENTS 44 15 21 8 43-43 28-33 1 395 Two-point conversions: Cedric Benson, Jermaine Gresham.							5-	5	2-4		_
Brian Leonard 1 0 1 0 — — 0 6 Bernard Scott 1 1 0 0 — — 0 6 Andrew Whitworth 1 0 1 0 — — 0 6 BENGALS 36 8 26 2 30-32 24-31 0 322 OPPONENTS 44 15 21 8 43-43 28-33 1 395 Two-point conversions: Cedric Benson, Jermaine Gresham.							-	-	_		
Bernard Scott 1 1 0 0 — — 0 6 Andrew Whitworth 1 0 1 0 — — 0 6 BENGALS 36 8 26 2 30-32 24-31 0 322 OPPONENTS 44 15 21 8 43-43 28-33 1 395 Two-point conversions: Cedric Benson, Jermaine Gresham.							-	-	_		
Andrew Whitworth							_	_	_		
BENGALS								_	_		
OPPONENTS				-			30.3	2 2	1_31	-	
	BENGALS		ახ	U			00-0			U	SZZ
RENICAL S 2.4 OPPONENTS 1.1										-	

BENGALS 2-4, OPPONENTS 1-1.

Fumbles-lost: Cedric Benson 7-5, Carson Palmer 7-3, Jerome Simpson 2-2, Jermaine Gresham 2-1, Andre Caldwell 1-1, Reggie Nelson 1-1, Bernard Scott 1-1. BENGALS 21-14, OPPONENTS 20-10.

REC	OR	DF a	4-12	2-0		
RUSHING		ATT	YDS	AVG	LG	TD
Cedric Benson			1111	3.5	26	7
Bernard Scott			299	4.9	18	1
Brian Leonard Carson Palmer			61 50	6.8 1.6	42 9	0
Jerome Simpson			2	2.0	2	0
Cedric Peerman		2	1	0.5	1	0
Chris Pressley			0	0.0	0	0
Andre Caldwell BENGALS			-2 1522	-2.0 3.6	-2 42	0 8
OPPONENTS			1843	4.4	61	15
RECEIVING		REC	YDS	AVG	LG	TD
Terrell Owens		72	983	13.7	78t	9
Chad Johnson			831	12.4	42	4
Jordan Shipley Jermaine Gresham			600 471	11.5 9.1	64t 27	3 4
Cedric Benson			178	6.4	24	1
Andre Caldwell			345	13.8	53	0
Jerome Simpson			277	13.9	59t	3
Brian Leonard Bernard Scott			137 60	6.9 5.5	20 25	1
Reggie Kelly			42	4.2	9	Ö
Chase Coffman			30	10.0	14	0
Quan Cosby Cedric Peerman			16 11	8.0 11.0	11 11	0
Chris Pressley			6	6.0	6	0
Andrew Whitworth		1	1	1.0	1t	1
BENGALS			3988	10.9	78t	26
OPPONENTS			3648	11.2	54	21
INTERCEPTIONS		NO	YDS	AVG	LG	TD
Leon Hall Johnathan Joseph			19 38	4.8 12.7	22 21t	0 1
Reggie Nelson			63	31.5	56	Ó
Rey Maualuga			58	29.0	47	0
Brandon Johnson Adam Jones			12 10	12.0 10.0	12 10	0
Chinedum Ndukwe			0	0.0	0	0
Morgan Trent			0	0.0	0	0
Roy Williams			0	0.0	0	0
BENGALS			200 424	12.5 21.2	56 59t	1 5
	YDS	AVG		TB IN-20	LG	BLK.
	2992	42.1	38.2	6 28	72	1
BENGALS72	2992	41.6	38.2	6 28	72	1
	3137	41.3	36.6	5 29	61	0
PUNT RETURNS	NO	FC	YDS	AVG	LG	TD
Quan Cosby Adam Jones		21 0	225 33		20 27	0
Andre Caldwell		Ö	0	2.2	0	Ŏ
BENGALS		21	258		27	0
OPPONENTS		14	124	4.8	20	0
Bernard Scott		NO 56	YDS 1257	AVG 22.4	LG	TD 0
Adam Jones			134	19.1	29	0
Andre Caldwell		3	79	26.3	32	0
Quan Cosby			44	14.7	18	0
Leon Hall Reggie Kelly			29 8	29.0 8.0	29 8	0
BENGALS			1551	21.8	60	0
OPPONENTS		64	1504	23.5	97t	2
FIELD GOALS	1-19				10-49	50+
Mike Nugent			5-5	7-7	1-3	2-4
Clint Stitser			4-5 1-2	2-2 0-0	1-1 0-1	0-0 0-0
BENGALS	1-	1 1	0-12	9-9	2-5	2-4
OPPONENTS			2-12	8-9	6-9	2-3
Mike Nugent: (54G), (24G, 44B, 25G), (31G, 35G)	(36G,	30G,	46G, 3	BG, 25G),	(33G,	50G),
(24G, 44B, 25G), (31G, 35G (—), (—), (—), (—), (—)	i), (200) (\	53N, ف	, 33G), i	(—), (51N,	45N),	(27G),
Aaron Pettrey: (—), (—)		١ / ١	() (\		(400

Opponents: (32G, 47N, 56N), (38G), (—), (30G, 31G, 22G), (31G), (45G), (38G, 42G, 24G, 54G, 31G), (25G, 53G, 46N), (28G, 47G, 23G), (33N), (27G, 44N), (48G, 24G), (23G, 35G, 41G), (23G), (20G, 28G), (25G, 47G).

PASSING	ATT	CMP	YDS	CMP%	YDS/ATT	TD	TD%	INT	INT%	LG	SKD-YDS	RAT
Carson Palmer	586	362	3970	61.8	6.77	26	4.4	20	3.4	78t	26-201	82.4
Jordan Palmer	3	3	18	100.0	6.00	0	0.0	0	0.0	7	2-20	91.7
Chad Johnson	1	0	0	0.0	0.00	0	0.0	0	0.0	_	0-0	39.6
BENGALS	590	365	3988	61.9	6.76	26	4.4	20	3.4	78t	28-221	82.4
OPPONENTS	514	326	3648	63.4	7.10	21	4.1	16	3.1	54	27-179	85.2

	USUAL	STAR	TERS
OFF	ENSE	DEFI	ENSE
WR	Chad Johnson	LDE	Robert Geathers
LOT	Andrew Whitworth	NT	Domata Peko
LG	Nate Livings	DT	Pat Sims,
С	Kyle Cook		Tank Johnson
RG	Bobbie Williams	RDE	Michael Johnson
ROT	Dennis Roland	SLB	Rey Maualuga
TE	Jermaine Gresham	MLB	Dhani Jones
TE	Reggie Kelly	WLB	Keith Rivers
WR	Terrell Owens	LCB	Johnathan Joseph
QB	Carson Palmer	RCB	Leon Hall
НВ	Cedric Benson	SS	Roy Williams
I		FS	Chris Crocker

ST AT TT SKS-YDS INT-YDS PD FF FR-YDS

DEFENSE*

DEFENSE*	SI	ΑI	ш	SKS-YL)5	INT-YDS	טץ	FF	FR	-YDS
Dhani Jones	.86	39	125	1	-9	0-0	2	1		0-0
Keith Rivers		24	75		-5	0-0	2	0		0-0
Rey Maualuga		31	75	1-		2-58	2	Ô		0-0
Roy Williams		21	58		-3	1-0	ī	0		3-1
Chinedum Ndukwe		18	55	0.5		1-0	3	0		1-0
Reggie Nelson		18	49		-0	2-63	7	2		0-0
Johnathan Joseph		5	42	-	-0	3-38	8	0		0-0
Domata Peko		18	42	0.5		0-0	1	Ö		0-0
Chris Crocker		12	41		-8	0-0	5	2		0-0
Leon Hall		10	39		1-0	4-19	11	2		0-0
Michael Johnson		9	34	2.5-1		0-0	4	0		0-0
Robert Geathers		11	33		-9	0-0	2	1		1-5
Brandon Johnson		16	32	0.5-0		1-12	3	0		0-0
Pat Sims		12	31	2.5-2		0-0	1	0		0-0
Carlos Dunlap		5	24	9.5-77		0-0	3	Õ		1-0
Morgan Trent		5	23		1-0	1-0	3	Ō		1-0
Frostee Rucker		9	17		-8	0-0	1	Ö		0-0
Geno Atkins		6	16	3-		0-0	i	Õ		0-0
Jonathan Wade		2	14		-0	0-0	2	Ö		0-0
Adam Jones		3	14		-0	1-10	3	1		1-59
Rico Murray		1	12		-0	0-0	3	ò		0-0
Keiwan Ratliff		6	12		1-0	0-0	0	0		0-0
Tank Johnson		5	10	-	1-0	0-0	Õ	0		0-0
Tom Nelson		2	6		-0	0-0	Õ	Ö		0-0
Antwan Odom		ī	4		1-0	0-0	1	Ö		0-0
Clinton McDonald		2	4		-0	0-0	Ö	Ö		0-0
Brandon Ghee		0	2		-0	0-0	Õ	Ö		0-0
Fred Bennett		0	1		-0	0-0	Ö	Ö		0-0
Jonathan Fanene		1	i		-0	0-0	Ö	Ö		0-0
								Õ		
Roddrick Muckelrov	0	1	1	0	I-U	0-0	0	U		0-0
Roddrick Muckelroy		1	1		I-0 I-0	0-0 0-0	0	0		0-0 0-0
Dan Skuta	0	1	1	0	-0	0-0	0	Ō	-G	0-0
SPECIAL TEA	0 MS	1	i ST /	O AT TT	-0 FF	0-0 FR-YDS	0 BP	-		0-0 BXP
SPECIAL TEA Dan Skuta	0 MS	1 * ;	1 ST / 11	0 AT TT 1 4 15	-0 FF	0-0 FR-YDS 0-0	0 BP 0	Ō	0	0-0 BXP 0
SPECIAL TEA Dan Skuta Quan Cosby	0 MS	1	1 ST / 11 6	0 AT TT 1 4 15 3 9	FF 1 0	0-0 FR-YDS 0-0 0-0	0 BP 0 0	Ō	0	0-0 BXP 0 0
Dan Skuta	0 MS	1	1 ST / 11 6 4	0 AT TT 1 4 15 3 9 5 9	FF 1 0 2	0-0 FR-YDS 0-0 0-0 0-0	0 BP 0 0	Ō	0 0 0	0-0 BXP 0 0 0 0
Dan Skuta	0 MS	1	1 ST / 11 6 4 7	0 AT TT 1 4 15 3 9 5 9 0 7	FF 1 0 2 0	0-0 FR-YDS 0-0 0-0 0-0 0-0	0 BP 0 0 0	Ō	0 0 0 0	0-0 BXP 0 0 0 0 0
Dan Skuta	0 MS	1	1 ST 1 11 6 4 7	0 AT TT 1 4 15 3 9 5 9 0 7 2 6	FF 1 0 2 0	0-0 FR-YDS 0-0 0-0 0-0 0-0	0 BP 0 0 0	Ō	0 0 0 0	0-0 BXP 0 0 0 0 0 0
Dan Skuta	0 MS	1	1 ST / 11 6 4 7 4	0 AT TT 1 4 15 3 9 5 9 0 7 2 6 2 6	FF 1 0 2 0 0	0-0 FR-YDS 0-0 0-0 0-0 0-0 0-0	0 BP 0 0 0 0	Ō	0 0 0 0 0	0-0 BXP 0 0 0 0 0
Dan Skuta SPECIAL TEA Dan Skuta Quan Cosby Roddrick Muckelroy Brandon Ghee Reggie Nelson Cedric Peerman Brandon Johnson	0 MS	1	1 ST / 11 6 4 7 4 4	0 AT TT 1 4 15 3 9 5 9 0 7 2 6 2 6 3 6	FF 1 0 2 0 0 0	0-0 FR-YDS 0-0 0-0 0-0 0-0 0-0 0-0	0 BP 0 0 0 0 0	Ō	0 0 0 0 0	0-0 BXP 0 0 0 0 0 0 0
Dan Skuta	0 MS	1;*;	1 ST / 11 6 4 7 4 4 4 4	0 AT TT 4 15 3 9 5 9 0 7 2 6 2 6 3 6 1 5	FF 1 0 2 0 0 0 0 0 0	0-0 FR-YDS 0-0 0-0 0-0 0-0 0-0 0-0 0-0	0 BP 0 0 0 0 0 0	Ō	0 0 0 0 0 0	0-0 BXP 0 0 0 0 0 0 0 0 0 0 0
Dan Skuta	0 MS	1 :* :	11 6 4 7 4 4 4	0 AT TT 4 15 3 9 5 9 0 7 2 6 2 6 3 6 1 5 1 5	FF 1 0 2 0 0 0 0 0 0 0	0-0 FR-YDS 0-0 0-0 0-0 0-0 0-0 0-0 0-0 0-0	0 BP 0 0 0 0 0 0 0	Ō	0 0 0 0 0 0 0	0-0 BXP 0 0 0 0 0 0 0 0 0 0 0 0 0
Dan Skuta	0 MS	1 :* :	11 6 4 7 4 4 3 4	0 AT TT 4 15 3 9 5 9 0 7 2 6 2 6 3 6 1 5 1 5 1 5	FF 1 0 2 0 0 0 0 0 0 0 0 0	0-0 FR-YDS 0-0 0-0 0-0 0-0 0-0 0-0 0-0 0-0 0-0 0-	0 BP 0 0 0 0 0 0 0 0	Ō	0 0 0 0 0 0 0	0-0 BXP 0 0 0 0 0 0 0 0 0 0 0 0 0 0
Dan Skuta	0 MS	1 :* :	1 ST 1 6 4 7 4 4 4 4	0 AT TT 4 15 3 9 5 9 0 7 2 6 6 2 6 3 6 1 5 1 5 1 5 1 5	FF 1 0 2 0 0 0 0 0 0 0 0 0	0-0 FR-YDS 0-0 0-0 0-0 0-0 0-0 0-0 0-0 0-0 0-0 0-	0 BP 0 0 0 0 0 0 0 0 0	Ō	0 0 0 0 0 0 0 0 0	0-0 BXP 0 0 0 0 0 0 0 0 0 0 0 0 0 0 0 0
Dan Skuta Dan Skuta Quan Cosby Roddrick Muckelroy Brandon Ghee Reggie Nelson Cedric Peerman Brandon Johnson Leon Hall Brian Leonard Rico Murray Chinedum Ndukwe Jeromy Miles	0 MS	1 1 1 1 1 1 1 1 1 1 1 1 1 1 1 1 1 1 1 1	11 6 4 7 4 4 4 4 4 4 4 4	0 AT TT 4 15 3 9 5 9 0 7 2 6 2 6 3 6 1 5 1 5 1 5 1 4	FF 1 0 2 0 0 0 0 0 0 0 0 0 0 0	0-0 FR-YDS 0-0 0-0 0-0 0-0 0-0 0-0 0-0 0-0 0-0 0-	0 BP 0 0 0 0 0 0 0 0 0 0 0 0 0 0 0 0 0 0	Ō	0 0 0 0 0 0 0 0 0	0-0 BXP 0 0 0 0 0 0 0 0 0 0 0 0 0 0 0 0 0
Dan Skuta	0 MS	1 1 1 1 1 1 1 1 1 1 1 1 1 1 1 1 1 1 1 1	1 ST / 1164 44 44 44	0 AT TT 4 15 3 9 0 7 2 6 2 6 3 6 1 5 1 5 1 5 1 4 0 3	FF 1 0 2 0 0 0 0 0 0 0 0 0 0 0 0 0 0 0 0 0	0-0 FR-YDS 0-0 0-0 0-0 0-0 0-0 0-0 0-0 0-0 0-0 0-	0 BP 0 0 0 0 0 0 0 0 0 0 0 0 0 0 0 0 0 0	Ō	0 0 0 0 0 0 0 0 0 0	0-0 BXP 0 0 0 0 0 0 0 0 0 0 0 0 0
Dan Skuta	0 MS	1 :* :	1 11 6 4	0 AT TT 4 15 3 9 5 5 9 0 7 2 6 2 6 3 6 1 5 1 5 1 5 1 5 1 5 1 5 1 5 1 5 1 5 1	FF 1 0 2 0 0 0 0 0 0 0 0 0 0 0 0 0 0 0 0 0	0-0 FR-YDS 0-0 0-0 0-0 0-0 0-0 0-0 0-0 0-0 0-0 0-	0 BPP 0 0 0 0 0 0 0 0 0 0 0 0 0 0 0 0 0	Ō	0 0 0 0 0 0 0 0 0 0 0 0	0-0 BXP 0 0 0 0 0 0 0 0 0 0 0 0 0 0 0 0 0 0
Dan Skuta Dan Skuta Quan Cosby Roddrick Muckelroy Brandon Ghee Reggie Nelson Cedric Peerman Brandon Johnson Leon Hall Brian Leonard Rico Murray Chinedum Ndukwe Jeromy Miles Clark Harris Tom Nelson Morgan Trent	0 MS	1 :* :	1 11 .6 .4 7 4 4 4 4 4 4	0 AT TT 4 15 3 9 0 7 2 6 2 6 3 1 5 1 5 1 5 1 5 1 4 4 0 3 3 0 3 3 0 3	FF 1 0 2 0 0 0 0 0 0 0 0 0 0 0 0 0 0 0 0 0	0-0 FR-YDS 0-0 0-0 0-0 0-0 0-0 0-0 0-0 0-0 0-0 0-	0 BPP 0 0 0 0 0 0 0 0 0 0 0 0 0 0 0 0 0 0 0	Ō	0 0 0 0 0 0 0 0 0 0 0 0 0 0 0 0	0-0 BXP 0 0 0 0 0 0 0 0 0 0 0 0 0 0 0 0 0 0
Dan Skuta	0 MS	1 :* :	1 ST 1 11 1.6 4 4 4 4 4 4 4	0 AT TT 4 15 3 9 0 7 2 6 2 6 3 6 6 1 5 1 5 1 5 1 5 1 4 4 0 3 3 0 3 3 1 3	FF 1 0 2 0 0 0 0 0 0 0 0 0 0 0 0 0 0 0 0 0	0-0 FR-YDS 0-0 0-0 0-0 0-0 0-0 0-0 0-0 0	0 BP 0 0 0 0 0 0 0 0 0 0 0 0 0 0 0 0 0 0 0	Ō	0 0 0 0 0 0 0 0 0 0 0 0 0 0 0 0 0	0-0 BXP 0 0 0 0 0 0 0 0 0 0 0 0 0 0 0 0 0 0
Dan Skuta	0 MS	1 :* :	1 ST 1 11 6 4	0 AT TT 4 15 3 9 5 9 0 7 2 6 6 3 6 1 5 1 5 1 5 1 5 1 4 4 0 3 0 0 3 0 0 3 0 0 3 0 0 2	FF 1 0 2 0 0 0 0 0 0 0 0 0 0 0 0 0 0 0 0 0	0-0 FR-YDS 0-0 0-0 0-0 0-0 0-0 0-0 0-0 0-0 0-0 0-	0 BP 0 0 0 0 0 0 0 0 0 0 0 0 0 0 0 0 0 0 0	Ō	0 0 0 0 0 0 0 0 0 0 0 0 0 0 0 0 0 0 0	0-0 BXP 0 0 0 0 0 0 0 0 0 0 0 0 0 0 0 0 0 0
Dan Skuta	0 MS	1 :* :	1 ST 1 11 6 4	0 AT TT 4 15 3 9 5 9 0 7 6 2 6 6 3 6 5 1 5 5 1 5 5 1 5 5 1 5 1 4 3 0 0 3 0 3 1 3 2 0 0 2	FF 1 0 2 0 0 0 0 0 0 0 0 0 0 0 0 0 0 0 0 0	0-0 FR-YDS 0-0 0-0 0-0 0-0 0-0 0-0 0-0 0-0 0-0 0-	0 BP 0 0 0 0 0 0 0 0 0 0 0 0 0	Ō	0 0 0 0 0 0 0 0 0 0 0 0 0 0 0 0 0 0 0 0	0-0 BXP 0 0 0 0 0 0 0 0 0 0 0 0 0 0 0 0 0 0
Dan Skuta Dan Skuta Dan Skuta Quan Cosby Roddrick Muckelroy Brandon Ghee Reggie Nelson. Brandon Johnson Leon Hall Brian Leonard Rico Murray Chinedum Ndukwe Jeromy Miles Clark Harris Tom Nelson Morgan Trent Vincent Rey Andrew Caldwell Chris Crocker Mike Nugent	0 MS	1 1 1 1 1 1 1 1 1 1 1 1 1 1 1 1 1 1 1 1	1 ST 1 11 6 4	0 AT TT 4 15 3 9 5 9 0 7 6 2 6 6 3 6 5 1 5 1 5 5 1 5 1 5 5 1 5 1 5 5 1 5 1 5 5 1 5 1 5 5 1 5 1 5 5 1 5 5 1 5 1 5 5 1 5 1 5 5 1	FF 1 0 2 0 0 0 0 0 0 0 0 0 0 0 0 0 0 0 0 0	0-0 FR-YDS 0-0 0-0 0-0 0-0 0-0 0-0 0-0 0-0 0-0 0	0 0 0 0 0 0 0 0 0 0 0 0 0 0 0 0 0 0 0	Ō	0 0 0 0 0 0 0 0 0 0 0 0 0 0 0 0 0 0 0 0	0-0 BXP 0 0 0 0 0 0 0 0 0 0 0 0 0 0 0 0 0 0
Dan Skuta	0 MS	1 1 1 1 1 1 1 1 1 1 1 1 1 1 1 1 1 1 1 1	1 ST 1 11 6 4 4 4 4 4 4 4 4 4 3 3 3 3 3 2 2 2 2 3	0 AT TT	FF 1 0 2 0 0 0 0 0 0 0 0 0 0 0 0 0 0 0 0 0	0-0 FR-YDS 0-0 0-0 0-0 0-0 0-0 0-0 0-0 0	0 BP 0 0 0 0 0 0 0 0 0 0 0 0 0	Ō	0 0 0 0 0 0 0 0 0 0 0 0 0 0 0 0 0 0 0 0	0-0 BXP 0 0 0 0 0 0 0 0 0 0 0 0 0 0 0 0 0 0
Dan Skuta Dan Skuta Quan Cosby Roddrick Muckelroy, Brandon Ghee Reggie Nelson Cedric Peerman Brandon Johnson Leon Hall Brian Leonard Rico Murray Chinedum Ndukwe Jeromy Miles Clark Harris Tom Nelson Morgan Trent Vincent Rey Andrew Caldwell Chris Crocker Mike Nugent Clint Stitser Keith Rivers	0 MS	1 1 1 1 1 1 1 1 1 1 1 1 1 1 1 1 1 1 1 1	11 ST 11 6 4 4 4 4 4 4 4 4 3 3 3 3 2 2 1 10	0 AT TT	FF 1 0 2 0 0 0 0 0 0 0 0 0 0 0 0 0 0 0 0 0	0-0 FR-YDS 0-0 0-0 0-0 0-0 0-0 0-0 0-0 0	BP 0 0 0 0 0 0 0 0 0 0 0 0 0 0 0 0 0 0 0	Ō	000000000000000000000000000000000000000	0-0 BXP 0 0 0 0 0 0 0 0 0 0 0 0 0 0 0 0 0 0
Dan Skuta Dan Skuta Quan Cosby Roddrick Muckelroy. Brandon Ghee Reggie Nelson. Brandon Johnson Leon Hall Brian Leonard Rico Murray. Chinedum Ndukwe Jeromy Miles Clark Harris Tom Nelson Morgan Trent Vincent Rey. Andrew Caldwell Chris Crocker Mike Nugent Clint Stitser Keith Rivers Michael Johnson	0	1 1 1 1 1 1 1 1 1 1 1 1 1 1 1 1 1 1 1 1	11 ST 11 6 4 7 4 4 4 4 4	0 AT TT	FF 1 0 2 0 0 0 0 0 0 0 0 0 0 0 0 0 0 0 0 0	0-0 FR-YDS 0-0 0-0 0-0 0-0 0-0 0-0 0-0 0	0 BP 0 0 0 0 0 0 0 0 0 0 0 0 0	Ō	000000000000000000000000000000000000000	0-0 BXP 0 0 0 0 0 0 0 0 0 0 0 0 0 0 0 0 0 0
Dan Skuta	0	1 1 1 1 1 1 1 1 1 1 1 1 1 1 1 1 1 1 1 1	1 1 1 1 1 1 1 1 1 1 1 1 1 1 1 1 1 1 1	0 AT TT 4 15 3 9 9 0 7 2 6 6 2 3 6 6 1 5 5 1 5 1 5 5 1 5 1 5 5 1 5	FF 1 0 2 0 0 0 0 0 0 0 0 0 0 0 0 0 0 0 0 0	0-0 FR-YDS 0-0 0-0 0-0 0-0 0-0 0-0 0-0 0	0 BP 0 0 0 0 0 0 0 0 0 0 0 0 0	Ō	000000000000000000000000000000000000000	0-0 BXP 0 0 0 0 0 0 0 0 0 0 0 0 0 0 0 0 0 0
Dan Skuta Dan Skuta Quan Cosby Roddrick Muckelroy, Brandon Ghee Reggie Nelson Cedric Peerman Brandon Johnson Leon Hall Brian Leonard Rico Murray Chinedum Ndukwe Jeromy Miles Clark Harris Tom Nelson Morgan Trent Vincent Rey Andrew Caldwell Chits Crocker Mike Nugent Clint Stitser Keith Rivers Michael Johnson Reggie Kelly Keiwan Ratliff	0 MS	1 :* :	ST 1 1 6 1 4 1	0 0 1 1 1 1 1 1 1 1 1 1 1 1 1 1 1 1 1 1	FF 1 0 2 0 0 0 0 0 0 0 0 0 0 0 0 0 0 0 0 0	0-0 FR-YDS 0-0 0-0 0-0 0-0 0-0 0-0 0-0 0	0 BP 0 0 0 0 0 0 0 0 0 0 0 0 0 0 0 0 0 0 0	Ō	000000000000000000000000000000000000000	0-0 BXP 0 0 0 0 0 0 0 0 0 0 0 0 0 0 0 0 0 0
Dan Skuta Dan Skuta Dan Skuta Quan Cosby Roddrick Muckelroy, Brandon Ghee Reggie Nelson. Cedric Peerman Brandon Johnson Leon Hall Brian Leonard Rico Murray. Chinedum Ndukwe Jeromy Miles Clark Harris Tom Nelson Morgan Trent Vincent Rey. Andrew Caldwell Chris Crocker Mike Nugent Clint Stitser Keith Rivers Michael Johnson Reggie Kelly Keiwan Ratiff Keiwan Scott	0	1 :* :	ST 1 1 6 1 4 1	0 0 1 1 1 1 1 1 1 1 1 1 1 1 1 1 1 1 1 1	FF 1 0 2 0 0 0 0 0 0 0 0 0 0 0 0 0 0 0 0 0	0-0 FR-YDS 0-0 0-0 0-0 0-0 0-0 0-0 0-0 0	0 BP 0 0 0 0 0 0 0 0 0 0 0 0 0 0 0 0 0 0 0	Ō	000000000000000000000000000000000000000	0-0 BXP 0 0 0 0 0 0 0 0 0 0 0 0 0 0 0 0 0 0 0
Dan Skuta Dan Skuta Quan Cosby Roddrick Muckelroy, Brandon Ghee Reggie Nelson Cedric Peerman Brandon Johnson Leon Hall Brian Leonard Rico Murray Chinedum Ndukwe Jeromy Miles Clark Harris Tom Nelson Morgan Trent Vincent Rey Andrew Caldwell Chits Crocker Mike Nugent Clint Stitser Keith Rivers Michael Johnson Reggie Kelly Keiwan Ratliff	0 MS	1 :* :	1 ST 1 1164744444	0 0 1 1 1 1 1 1 1 1 1 1 1 1 1 1 1 1 1 1	FF 1 0 2 0 0 0 0 0 0 0 0 0 0 0 0 0 0 0 0 0	0-0 FR-YDS 0-0 0-0 0-0 0-0 0-0 0-0 0-0 0	0 BP 0 0 0 0 0 0 0 0 0 0 0 0 0 0 0 0 0 0 0	Ō	000000000000000000000000000000000000000	0-0 BXP 0 0 0 0 0 0 0 0 0 0 0 0 0 0 0 0 0 0

7.00 0000			•	•	
MISCELLANEOUS DEFENSE*	ST	ΑT	TT	FF	FR-YDS
Terrell Owens	4	0	4	0	0-0
Carson Palmer	3	0	3	0	0-0
Andre Caldwell	2	0	2	0	0-0
Jermaine Gresham	2	0	2	0	0-0
Chad Johnson	2	0	2	0	0-0
Andre Smith	2	0	2	0	0-0
Chase Coffman	1	0	1	0	0-0
Kyle Cook	1	0	1	0	0-0
Cedric Peerman			1	0	0-0
Dennis Roland	1	0	1	0	0-0
Bernard Scott	1	0	1	0	0-0
Jordan Shipley	1	0	1	0	0-0
Andrew Whitworth	1	0	1	0	0-0

NOTE: All defensive statistics above are press box statistics produced at the games.

HEAD COACH: MARVIN LEWIS
(BENGALS WERE WILD CARD QUALIFIER; SEE POSTSEASON
PORTION OF TEAM HISTORY SECTION FOR POSTSEASON STATS)

FUNITION	OF TEAM	HIST	DRY SI	ECTION	FOR P	OSTS	EAS	ON	ST	ATS)
DATE	W-L	SCOF			ONENT					NCE
9-11-11	W	27-		at Cle	eveland				67	7,321
9-18-11	Ļ	22-2		at De		21000				3,281
9-25-11 10-2-11	L W	8-7 23-2			FRANC FALO	1500)			3,363 1,142
10-9-11	w	30-2			cksonvi	lle				1,799
10-16-11	W	27-	17		ANAPO	LIS			52	2,068
10-23-11	W	24	10		/E —				c	004
10-30-11 11-6-11	W	34-1 24-1		at Se	allie nnesse	۵				5,004 9,143
11-13-11	Ë	17-2			SBURG					3,262
11-20-11	L	24-3			Itimore	_				1,320
11-27-11 12-4-11	W L	23-2 7-3			/ELANI tsburgh					3,260 3,697
12-11-11	Ĺ	19-2			STON					1,202
12-18-11	W	20-			Louis				56	5,431
12-24-11 1-1-12	W	23-1 16-2		ARIZ		_				1,273
	L				IMORE		^	DDC		3,439
TEAM S							U	PPC	NE	284
	3 1 DOWI									94
Passing	, 					.160				170
									70	20
	vn: Made- vn Pct								76	3-220 35.5
	n: Made-									4-11
	n Pct									36.4
POSSESSI TOTAL NE										29:41 5060
	r Game									316.3
Total PI	ays					1015				1009
Avg. Pe NET YARD	r Play					5.0				5.0
	ır Game									1675 104.7
										425
NET YARD	S PASSIN	۱G				3340				3385
NET YARD Avg. Pe	S PASSIN r Game	۱G			2	3340 208.8			2	3385 211.6
NET YARD Avg. Pe Sacked	S PASSIN	VG st			25	3340 908.8 i-167			45	3385
NET YARD Avg. Pe Sacked Gross Y AttCor	S PASSIN r Game -Yards Lo 'ards npletions	VG st			25	3340 208.8 3-167 3507 3-308			45	3385 211.6 5-277 3662 9-319
NET YARD Avg. Pe Sacked Gross Y AttCor Comple	S PASSING GameYards Lo 'ards npletions tion Pct	NG			25 535	3340 208.8 3-167 3507 3-308 57.6			45	3385 211.6 5-277 3662 9-319 59.2
NET YARD Avg. Pe Sacked Gross Y AttCor Comple Had Inte	S PASSING PASSING PASSING PASSING PASSING PCT	st			25 535	3340 908.8 i-167 3507 i-308 .57.6 14			45 539	3385 211.6 5-277 3662 9-319 59.2 10
NET YARD Avg. Pe Sacked Gross Y AttCor Comple Had Inte PUNTS-AV Net Pur	S PASSIN or Game -Yards Lo 'ards mpletions tion Pct ercepted . G ting Avg.	st			535	3340 98.8 i-167 3507 i-308 57.6 14 44.2 39.2			45 539 98	3385 211.6 5-277 3662 3-319 59.2 10 -46.6 38.9
NET YARD Avg. Pe Sacked Gross Y AttCor Comple Had Intr PUNTS-AV Net Pur PENALTIES	S PASSIN or Game -Yards Lo 'ards mpletions tion Pct ercepted . G ting Avg. S-YARDS	st			535 91	3340 98.8 i-167 3507 i-308 57.6 14 44.2 39.2 i-874			45 539 98 101	3385 211.6 5-277 3662 9-319 59.2 10 -46.6 38.9 1-878
NET YARD Avg. Pe Sacked Gross Y AttCor Comple Had Inte PUNTS-AV Net Pur PENALTIES FUMBLES-	S PASSIN or Game -Yards Lo 'ards mpletions tion Pct ercepted . G ting Avg. S-YARDS BALLS LO	st			535 91	3340 98.8 i-167 3507 i-308 .57.6 14 44.2 39.2 i-874 17-8			45 539 98 101	3385 211.6 5-277 3662 9-319 59.2 10 -46.6 38.9 1-878 26-12
NET YARD Avg. Pe Sacked Gross Y AttCor Comple Had Inte PUNTS-AV Net Pun PENALTIES FUMBLES- TOUCHDO	S PASSIN or Game -Yards Lo 'ards mpletions tion Pct ercepted . G ting Avg. S-YARDS BALLS LO	st			535 91	3340 208.8 i-167 3507 i-308 57.6 14 -44.2 .39.2 i-874 17-8 35			45 539 98 101	3385 211.6 5-277 3662 9-319 59.2 10 -46.6 38.9 1-878
NET YARD Avg. Pe Sacked Gross Y AttCor Comple Had Intr PUNTS-AV Net Pur PENALTIES FUMBLES TOUCHDO Rushing Passing	S PASSIN GameYards Lo 'ards	st			25 535 91	3340 208.8 i-167 3507 i-308 57.6 14 44.2 39.2 i-874 17-8 35 10			45 539 98 101	3385 211.6 5-277 3662 9-319 59.2 10 -46.6 38.9 1-878 26-12 37 14 21
NET YARD Avg. Pe Sacked Gross Y AttCor Comple Had Intr PUNTS-AV Net Pur PENALTIES FUMBLES TOUCHDO Rushing Passing Returns	S PASSIN GameYards Lo 'ards	st			25 25 535 91	3340 908.8 i-167 3507 i-308 .57.6 14 -44.2 .39.2 i-874 17-8 35 10 21			98 101 2	3385 211.6 5-277 3662 3-319 59.2 10 -46.6 38.9 1-878 26-12 37 14 21
NET YARD Avg. Pe Sacked Gross Y AttCor Comple Had Intel PUNTS-AV Net Pur PENALTIE: FUMBLES- TOUCHDO Rushing Passing Returns	S PASSIN IT Game Yards Lo Yards Lo Yards stion Pct Percepted G. S-YARDS BALLS LO WNS BY PE	st	os es	1	25 25 535 91 99	3340 908.8 i-167 3507 i-308 57.6 14 44.2 39.2 i-874 17-8 35 10 21 4	4	O 1	98 101 2	3385 211.6 5-277 3662 9-319 59.2 10 -46.6 38.9 1-878 26-12 37 14 21 2
NET YARD Avg. Pe Sacked Gross Y AttCor Comple Had Intr PUNTS-AV Net Pur PENALTIES FUMBLES TOUCHDO Rushing Passing Returns	S PASSIN IT Game Yards Lo Yards Lo Yards stion Pct Percepted G. G. S-YARDS BALLS LO WNS BY PE	st)S	183	25 25 535 91	3340 108.8 1-167 1-33507 1-308 157.6 1.14 144.2 39.2 1-874 17-8 17-8 17-8 17-8 17-8 18-10 19-10 1	4 16 90	01	98 101 2	3385 211.6 5-277 3662 3-319 59.2 10 -46.6 38.9 1-878 26-12 37 14 21
NET YARD Avg. Pe Sacked Gross Y AttCor Comple Had Inth PUNTS-AV Net Pur PENALTIES: FUMBLES- TOUCHDO Rushing Passing Returns SCORE BENGALS.	S PASSIN r Game/Yards Lo 'ards mpletions tion Pctercepted . G G S-YARDS BALLS LC WNS BY PE	St)S	183	25 91 99	3340 108.8 1-167 1-33507 1-308 157.6 1.14 144.2 39.2 1-874 17-8 17-8 17-8 17-8 17-8 18-10 19-10 1	16 90	01	98 101 2	3385 211.6 5-277 3662 9-319 59.2 10 -46.6 38.9 1-878 26-12 37 14 21 2
NET YARD Avg. Pe Sacked Gross Y AttCor Compole Had Intelled Had Inte	S PASSIN r GameYards Lo 'ards npletions tion Pct ercepted . G SBALLS LC WNS BY PE	NGsst	PS 0	18351 TD-P TE	2 25 59 59 132 N-Rt K 0	3340 108.8 1-167 3507 1-308 57.6 14 44.2 39.2 1-874 17-8 35 10 3 86 1 50	16 90	01 ((FG	98 101 2 539 98 101 2	3385 211.6 5-277 3662 9-319 59.2 10 -46.6 38.9 1-878 26-12 37 14 21 2 PTS 344 323 PTS
NET YARD Avg. Pe Sackaed Gross Y AttCor Comple Had Inth PUNTS-AV Net Pur PENALTIE: FUMBLES- TOUCHDO Rushing Passing Returns SCORE BENGALS. OPPONEN SCORIN Mike Nuger A.J. Green.	S PASSIN r Game r	NG	DS 0 0 0 0 0 0 0 0 0 0 0 0 0 0 0 0 0 0 0	18351 TD-P TE	2 25 59 132 D-Rt K 0 0 0 0 0 0 0 0 0 0 0 0 0 0 0 0 0 0	3340 108.8 1-167 3507 1-308 57.6 14 44.2 39.2 17-8 35 10 3 86 1 1 5 1 1 1 1 1 1 1 1 1	16 90	01 ((FG	98 101 2 539 98 101 2	3385 211.6 5-277 3662 9-319 59.2 10 -46.6 38.9 1-878 16-12 2 PTS 344 323 PTS
NET YARD Avg. Pes Sacked Gross Y AttCor Comple Had Intr PUNITS-AV Net Pur PENALTIES FUMBLES- TOUCHDO Rushing Passing Returns SCORE BENGALS. OPPONEN SCORIN Mike Nuger AJ. Green. Cedric Ben:	S PASSIN r GameYards Lo ards npletions tion Pct ercepted G S-YARDS BALLS LC WNS BY PE TS IG	TD	TD-R 0 0 6	18351 TD-P TC 0 7 7 0	2 25 59 132 D-Rt K 0 0 0 0 0	3340 108.8 1-167 3507 1-308 57.6 14 44.2 39.2 17-8 35 10 3 86 1 1 5 1 1 1 1 1 1 1 1 1	16 90	01 ((FG	98 101 2 7 8 0 0 0	3385 211.6 5-277 33662 3-319 59.2 10 -46.6 10 -46.6 21 21 2 2 PTS 344 323 PTS
NET YARD Avg. Pe Sackaed Gross Y AttCor Comple Had Inth PUNTS-AV Net Pur PENALTIE: FUMBLES- TOUCHDO Rushing Passing Returns SCORE BENGALS. OPPONEN SCORIN Mike Nuger A.J. Green.	S PASSIN r Game r	TD 0	DS 0 0 0 0 0 0 0 0 0 0 0 0 0 0 0 0 0 0 0	18351 TD-P TC 0 7 0 6 4	2 25 59 132 D-Rt K 0 0 0 0 0 0 0 0 0 0 0 0 0 0 0 0 0 0	3340 108.8 1-167 3507 1-308 57.6 14 44.2 39.2 17-8 35 10 3 86 1 1 5 1 1 1 1 1 1 1 1 1	16 90	01 ((FG	98 101 2 539 98 101 2	3385 211.6 5-277 3662 9-319 59.2 10 -46.6 38.9 1-878 16-12 2 PTS 344 323 PTS
NET YARD Avg. Pe Sacked Gross Y AttCor Comple Had Intelled Had Intel	S PASSIN r Game r	TD 0	TID-R 0 0 6 6 0 0 0 0 0 0 0	18351 TD-P TE 0 7 7 0 6 4 4 3	2 59 132 D-Rt K 0 0 0 0 0 0 0 0	3340 108.8 1-167 3507 1-308 57.6 14 44.2 39.2 17-8 35 10 3 86 1 1 5 1 1 1 1 1 1 1 1 1	16 90	01 ((FG	98 101 2 539 98 101 2 0 0 0 0	3385 211.6 2-277 3662 2-319 59.2 10 -46.6 38.9 1-878 26-12 2 7 7 14 21 2 PTS 344 343 343 343 36 36 36 36 36 36 31 31 31 31 31 31 31 31 31 31 31 31 31
NET YARD Avg. Pe Sacked Gross Y AttCor Comple Had Int PUNTS-AV Net Pur PENAL TIES FUMBLES- TOUCHDO Rushing Passing Returns SCORE BENGALS. OPPONEN SCORIN Mike Nuger A.J. Green. Cedir Beng Jermaine G Jerome Sim Andre Caldi Bernard Sco	S PASSIN r Game r	TD 0 0 6 6 6 4 3 3 3 3 3	TD-R 0 0 6 0 0 0 0 3 3	1 18351 TD-P TI	25 535 91. 95 132 2 2 2 59 132 0 0 0 0 0 0 0 0 0 0 0 0 0 0 0 0 0 0 0	3340 108.8 1-167 3507 1-308 57.6 14 44.2 39.2 17-8 35 10 3 86 1 1 5 1 1 1 1 1 1 1 1 1	16 90	01 ((FG	98 101 2 539 98 101 2 0 0 0 0 0	3385 211.6 3662 3-319 59.2 46.6 38.9 1-878 26-12 2 7 7 8 9 9 14 21 2 2 7 7 8 9 9 9 9 9 9 9 9 9 9 9 9 9 9 9 9 9
NET YARD Avg. Pe Sacked Gross Y Att-Cor Compble Had Intel PUNTS-AV Net Pur PENAL TIE: FUMBLES- TOUCHDO Rushing Returns SCORE BENGALS. OPPONEN SCORIN Mike Nuger A.J. Green. Cedric Ben- Jermaine G Jerome Sim Andre Caldi Ben- Andre Caldi Ben- Andre Caldi Ben- Andre Caldi Ben- Andre Caldi Ben- Andre Caldi Ben- Andre Caldi Ben- Andre Caldi Ben- Andre Caldi Ben- Andre Caldi Ben- Andre Caldi Ben- Andre Caldi Ben- Andre Caldi Ben- Andre Caldi Ben- Andre Caldi Ben- Andre Caldi Ben- Andre Caldi Ben- Andre Caldi Ben- Ben- Ben- Ben- Ben- Ben- Ben- Ben-	S PASSIN r Game r	TD TD 6 6 6 4 4 3 3 3 1 1	TID-R 0 0 6 6 0 0 0 0 0 0 0	18351 TD-P TE 0 7 7 0 6 4 4 3	2 59 132 D-Rt K 0 0 0 0 0 0 0 0	3340 108.8 1-167 3507 1-308 57.6 14 44.2 39.2 17-8 35 10 3 86 1 1 5 1 1 1 1 1 1 1 1 1	16 90	01 ((FG	98 101 2 539 98 101 2 0 0 0 0	3385 211.6 5-277 3662 9-319 59.2 10 -46.6 38.9 1-878 26-12 37 14 21 2 PTS 344 323 PTS
NET YARD Avg. Pe Sacked Gross Y AttCor Comple Had Int PUNTS-AV Net Pur PENAL TIES FUMBLES- TOUCHDO Rushing Passing Passing Returns SCORE BENGALS. OPPONEN SCORIN Mike Nuger A.J. Green. Cedir Ben Jermaine G Jerome Sim Andre Caldi Bernard Sc Geno Atkinic Colin Cooks Andy Daltol	S PASSIN r Game Yards Lo Y	TD TD G G G G G G G G G G G G G G G G G	DS 00 0 0 0 0 0 0 0 0 0 0 0 0 0 0 0 0 0	1 1 8351 TD-P TI 0 6 4 4 3 0 0 0 1 1 0 0	25 535 95 95 132 P-Rt K 0 0 0 0 0 0 0 0 0 0 0 0 0 0 0 0 0 0	3340 108.8 1-167 3507 1-308 57.6 14 44.2 39.2 17-8 35 10 3 86 1 1 5 1 1 1 1 1 1 1 1 1	16 90	01 ((FG	98 101 2 539 98 101 2 5 0 0 0 0 0 0 0 0 0	3385 211.6 3662 3-319 59.2 10 -46.6 38.9 10-46.6 38.9 21 21 2 2 PTS 344 323 PTS 132 42 42 42 42 42 42 42 42 42 42 46 46 46 46 46 46 46 46 46 46 46 46 46
NET YARD Avg. Pe Sacked Gross Y Att-Cor Compble Had Intel PUNTS-AV NET PUNTS-AV NET PUNTS-AV NET PUNTS-AV Restrum Restrum SCORE BENGALS. OPPONEN SCORIN Mike Nuger A.J. Green. Cedric Ben- Jermaine G Jerome Sim Andre Cald Bernard Sc Geno Atkins Colin Cocha Andy Dalto Carlos Duni Carlos Duni Carlos Duni Carlos Duni Carlos Duni Carlos Duni Carlos Duni	S PASSIN r Game Yards Lo Y	TD 0 0 4 4 3 3 3 1 1 1 1 1 1 1	0 0 0 0 0 0 0 0 0 1 1 0 0 0 0 0 0 0 0 0	1 1 83	25 535 99 132 2 59 132 0 0 0 0 0 0 0 0 0 0 1 1 0 0 0 1 1	3340 108.8 1-167 3507 1-308 57.6 14 44.2 39.2 17-8 35 10 3 86 1 1 5 1 1 1 1 1 1 1 1 1	16 90	01 ((FG	98 101 2 539 98 101 2 7 0 0 0 0 0 0 0 0 0	3385 211.6 2
NET YARD Avg. Pe Sacked Gross Y AttCor Comple Had Inte PUNITS-AV Net Pur PENALTIES FUMBLES- TOUCHDO Rushing Passing Returns SCORE BENGALS. OPPONEN SCORIN Mike Nuger A.J. Green. Cedric Ben Jermaine G Jerome Sim Andre Cald Bernard So Geno Atkinin. Colin Cocha Andy Dattor Carlos Dunl Reggie Neis	S PASSIN r Game Yards Lo 'ards npletions tion Pct ercepted G S-YARDS BALLS LC WNS J TS IG tt son resham nplott npson well n art n lap son	TD 0 0 0 0 0 0 0 0 0 0 0 0 0 0 0 0 0 0 0	TID-R 0 0 6 6 0 0 0 0 0 0 1 1 0 0 0 0 0 0 0 0	1 18351 TD-P TU 0 7 7 0 6 4 4 3 3 0 0 0 1 1 0 0 0 0 0 0 0 0 0 0 0 0 0	25 991 32 2 59 132 0 0 0 0 0 0 0 1 1 0 0 0 0 0 1 1 1 1 1	3340 108.8 1-167 3507 1-308 57.6 14 44.2 39.2 17-8 35 10 3 86 1 1 5 1 1 1 1 1 1 1 1 1	16 90	01 ((FG	98 101 2 539 98 101 2 7 0 0 0 0 0 0 0 0 0 0	3385 211.6 2277 3662 2-319 59.2 510 46.6 246.6 217 22 PTS 344 323 PTS 132 42 42.6 36 36 36 66 66 66
NET YARD Avg. Pe Sacked Gross Y Att-Cor Compble Had Intel PUNTS-AV NET PUNTS-AV NET PUNTS-AV NET PUNTS-AV Restrum Restrum SCORE BENGALS. OPPONEN SCORIN Mike Nuger A.J. Green. Cedric Ben- Jermaine G Jerome Sim Andre Cald Bernard Sc Geno Atkins Colin Cocha Andy Dalto Carlos Duni Carlos Duni Carlos Duni Carlos Duni Carlos Duni Carlos Duni Carlos Duni	S PASSIN r Game Yards Lo Y	TD 0 0 4 4 3 3 1 1 1 1 1 1 1 1 1 1 1 1 1 1 1 1	0 0 0 0 0 0 0 0 0 1 1 0 0 0 0 0 0 0 0 0	1 1 83	25 535 99 132 2 59 132 0 0 0 0 0 0 0 0 0 0 1 1 0 0 0 1 1	3340 108.8 1-167 3507 1-308 57.6 14 44.2 39.2 17-8 35 10 3 86 1 1 5 1 1 1 1 1 1 1 1 1 1	16 90	01 ((FG	98 101 2 539 98 101 2 7 0 0 0 0 0 0 0 0 0	3385 211.6 2
NET YARD Avg. Pe Sacked Gross Y AttCor Comple Had Int PUNTS-AV Net Pur PENALTIES FUMBLES- TOUCHDO Rushing Passing Returns SCORE BENGALS. OPPONEN SCORIN Mike Nuger A.J. Green. Cedric Bens Jerome Sir Andre Caldi Bernard Sc Geno Atkin: Colin Cochis Andy Daltot Carlos Dunl Reggie Nelle Brandon Ta	S PASSIN r Game Yards Lo 'ards npletions tion Pct ercepted G S-YARDS BALLS LO WNS BY PE TS IG tt son npletions well npletions tit son npletions tit son npletions tit son npletions tit son npletions tit son npson well npson son well npson son son son son son well npson son	TD TO 6 6 6 4 3 3 3 1 1 1 1 1 1 1 1 1 1 1 1 1 1 1 1	TID-R 0 0 6 6 0 0 0 0 0 0 1 1 0 0 0 0 0 0 0 0	1 18351 TD-P TU 0 7 7 0 6 4 4 3 3 0 0 0 1 1 0 0 0 0 0 0 0 0 0 0 0 0 0	2 2559 132	3340 108.8 1-167 3507 1-308 57.6 14 44.2 39.2 17-8 35 10 3 86 1 1 5 1 1 1 1 1 1 1 1 1 1	16 90	OT (() () () () () () () () () () () () ()	98 101 2 539 98 101 2 50 0 0 0 0 0 0 0 0 0 0	3385 211.6 2777 3662 3-319 59,2 10 46.6 21 21 22 37 14 21 21 2 PTS 132 42 42 18 18 6 6 6 6 6 6

Two-point conversions: None. BENGALS 0-1 (0-0 R, 0-1 P), OPPONENTS 0-2 (0-1 R, 0-1 P).

Fumbles-lost: Cedric Benson 5-2, Andy Dalton 4-2, Brandon Tate 3-1, Geno Alkins 1-1, Nate Clements 1-1, Jermaine Gresham 1-1, A.J. Green 1-0, Jordan Shipley 1-0. BENGALS 17-8, OPPONENTS 26-12.

	\mathbf{G}	126	J-1	-0		
RUSHING		ATT	YDS	AVG	LG	TD
Cedric Benson		273	1067	3.9	42	6
Bernard Scott		112	380	3.4	25t	3
Andy Dalton			152	4.1	17	1
Brian Leonard			85	5.0	14	0
A.J. Green			53	10.6	22	0
Andrew Hawkins			25	5.0	. 8	0
Cedric Peerman			15 1	5.0	11	0
Bruce Gradkowski BENGALS			1778	0.3 3.9	42	0 10
OPPONENTS			1675	3.9	70t	14
RECEIVING		REC	YDS	AVG	LG	TD
A.J. Green			1057	16.3	58	7
Jermaine Gresham			596	10.5	31	6
Jerome Simpson			725	14.5	84	4
Andre Caldwell			317	8.6	49t	3
Andrew Hawkins			263	11.4	26	0
Brian Leonard			210	9.5	37	0
Cedric Benson			82	5.5	11	0
Bernard Scott			38	2.9	14	0
Donald Lee			115	10.5	26	0
Colin Cochart Rvan Whalen			44 27	8.8 6.8	25 13	1
Jordan Shipley			14	3.5	5	0
Chris Pressley			19	6.3	9	0
BENGALS			3507	11.4	84	21
OPPONENTS			3662	11.5	74t	21
INTERCEPTIONS		NO	YDS	AVG	LG	TD
Reggie Nelson		4	115	28.8	75t	1
Leon Hall			15	7.5	15	0
Nate Clements			5	2.5	7	0
Rey Maualuga		1	2	2.0	2	0
Michael Johnson			0	0.0	0	0
BENGALS OPPONENTS			137 159	13.7 11.4	75t 43t	1 1
PUNTING NO						BLK.
		AVG				
Kevin Huber91 BENGALS91	4023 4023	44.2 44.2	39.2 39.2		4 71 4 71	0
OPPONENTS98		46.6	38.9		3 65	0
PUNT RETURNS	NO	FC	YDS	AVG		TD
Brandon Tate		17	543	10.6		1
Adam Jones		0	67	33.5		0
Nate Clements		1	0	33.0		0
BENGALS		18	610	11.5	63	1
OPPONENTS		26	273	7.2	60t	1
KICKOFF RETUR	NS	NO	YDS	AVG	LG	TD
Brandon Tate		42	998	23.8	45	0
Nate Clements		1	4	4.0	4	0
Cedric Peerman			10	10.0	10	0
Bernard Scott			26	26.0		0
Adam Jones			^-12		-12	0
BENGALS			1026	22.8	45	0
OPPONENTS *\text{\Lateral}.		44	916	20.8	51	U
Latorar.					40-49	50+
FIFI D GOALS	1_11	a 21	1-20			
	1-19	_		30-39		
FIELD GOALS Mike Nugent BENGALS	0-	0 14)-29 : 1-14 1-14	5-8 5-8	14-16 14-16	0-0 0-0

8-8 Mike Nugent: (24G, 47G), (45G, 37G, 23G), (22G, 23G), (31G, 21G, 43G), (47G), (20G, 43G, 43WR), (34G, 48G), (36G), (43G), (27G), (23G, 40G, 26G), (33B), (22G, 47G, 49G, 28G), (21G, 41G), (24G, 35WR, 48WR, 41G, 32G), (46G, 36WR, 46G, 23G).

4-4

7-9 2-5

...1-1

Opponents: (206), (34G), (23G, 53G), (43G, 23G), (19G, 20G), (46G, 52B), (47G, 25G), (43G), (39G), (22G), (32G, 54G, 55SH), (50WR), (46G, 47WR, 33G), (45WR, 26G, 43G), (29G), (42G).

USUAL STARTERS OFFENSE DEFENSE Jerome Simpson LDE Robert Geathers Andrew Whitworth Domata Peko Geno Atkins Frostee Rucker Nate Livings Kyle Cook DT C RG ROT RDE Manny Lawson Rey Maualuga Thomas Howard Bobbie Williams SLB MLB Andre Smith Jermaine Gresham WLB A.J. Green Andy Dalton Cedric Benson LCB RCB Nate Clements Leon Hall Adam Jones

Chris Crocker Reggie Nelson

WR

LG

TE

WR QB

HB

FB

Chris Pressley

П	DEFENSE* ST	ΑT	TT	SK	S-Y	DS	INT-YDS	PD	FF	FR	-YDS
	Thomas Howard64	35	99			1-4	0-0	3	2		0-0
	Rey Maualuga53	35	88			0-0	1-2	2 2			1-0
	Reggie Nelson57	25	82		2	-16	4-115	5 12	2		0-0
	Domata Peko34	32	66		2.5	-19	0-0	0 (1		1-0
	Chris Crocker45	16	61		3.5	-14	0-0) 5	1		0-0
	Nate Clements49	6	55			1-8	2-5	5 12	2		2-0
	Manny Lawson30	21	51		1.	5-6	0-0		0		0-0
	Geno Atkins26	21	47	7	7.5-3	7.5	0-0	3	2		2-19
	Frostee Rucker32	12	44		4	-24	0-0		0		0-0
	Michael Johnson28	14	42		6-3	9.5	1-0		1		1-0
	Leon Hall29	3	32			0-0	2-15		0		1-10
	Kelly Jennings24	7	31			1-2	0-0) 5	0		0-0
	Robert Geathers10	19	29		2.	5-8	0-0) 1	0		0-0
	Adam Jones26	2	28			0-0	0-0) 6	0		0-0
	Brandon Johnson 16	10	26			0-0	0-0) 3	0		0-0
	Jonathan Fanene 17	7	24		6.5	-48	0-0) 1	0		2-0
	Gibril Wilson12	11	23			0-0	0-0	0 (1		1-0
	Carlos Dunlap11	12	23		4.5	-42	0-0	3	0		1-35
	Pat Sims11	9	20			1-5	0-0	0 (0		0-0
	Dan Skuta9	11	20		0.	5-4	0-0	0 (1		0-0
	Morgan Trent3					0-0	0-0	0 (0		0-0
	Taylor Mays1					0-0	0-0) 1	0		0-0
	Nick Hayden2	0				0-0	0-0	0 (0		0-0
	Jeromy Miles2	0	2			0-0	0-0	0	0		0-0
П	SPECIAL TEAMS	*	ST A	٩T	TT	FF	FR-YDS	S BP	BI	FG	BXP
	Jeromy Miles		. 13	1	14	0	0-0) (i	0	C
	Cedric Peerman		a	3	12	Λ	0-0) (i	Λ	(

Cedric Peerman	9	3	12	0	0-0	0	0	0
Dan Skuta	7	4	11	0	0-0	0	0	0
Gibril Wilson	9	1	10	0	0-0	0	0	0
Brian Leonard	6	1	7	0	0-0	0	0	0
Taylor Mays	6	0	6	0	0-0	0	0	0
Vincent Rey	6	0	6	0	0-0	0	0	0
Brandon Johnson	4	1	5	1	0-0	0	0	0
Andrew Hawkins	2	2	4	0	0-0	0	0	0
Reggie Nelson	2	1	3	0	0-0	0	0	0
Clark Harris	1	2	3	0	0-0	0	0	0
Kelly Jennings	2	0	2	0	0-0	0	0	0
Andre Caldwell	1	0	1	0	0-0	0	0	0
Colin Cochart	1	0	1	0	0-0	0	0	0
Manny Lawson	1	0	1	0	0-0	0	0	0
Rico Murray	1	0	1	0	0-0	0	0	0
Morgan Trent	1	0	1	0	0-0	0	0	0
Brandon Ghee	0	1	1	0	0-0	0	0	0
Nate Clements	0	0	0	0	0-0	0	1	0
MISCELLANEOUS	DEF	EN	ISE	*	ST AT	TT FF	FR-	YDS

MISCELLANEOUS DEFENSE*	ST	ΑT	TT	FF	FR-YDS
Andre Caldwell	2	0	2	0	0-0
Andy Dalton	2	0	2	0	0-0
A.J. Green	2	0	2	0	0-0
Jermaine Gresham	2	0	2	0	0-0
Nate Livings	2	0	2	0	0-0
Jerome Simpson	2	0	2	0	0-0
Andre Smith	2	0	2	0	0-0
Cedric Benson	1	1	2	0	0-0
Andrew Hawkins	1	0	1	0	0-0
Cedric Peerman	1	0	1	0	0-0
Andrew Whitworth	1	0	1	0	0-0
Robbie Williams	Λ	1	1	Λ	0-0

PASSING	ATT	CMP	YDS	CMP%	YDS/ATT	TD	TD%	INT	INT%	LG	SKD-YDS	RAT
Andy Dalton	516	300	3398	58.1	6.59	20	3.9	13	2.5	84	24-160	80.4
Bruce Gradkowski	18	8	109	44.4	6.06	1	5.6	1	5.6	41t	1-7	59.7
Bernard Scott	1	0	0	0.0	0.00	0	0.0	0	0.0	_	0-0	39.6
BENGALS	535	308	3507	57.6	6.56	21	3.9	14	2.6	84	25-167	79.6
OPPONENTS	539	319	3662	59.2	6.79	21	3.9	10	1.9	74t	45-277	85.0

OPPONENTS..

NOTE: All defensive statistics above are press box statistics produced at the games.

RECORD: 10-6-0

HEAD COACH: MARVIN LEWIS	
(BENGALS WERE WILD CARD QUALIFIER; SEE POSTSEASON	
PORTION OF TEAM HISTORY SECTION FOR POSTSEASON STATS	3)

		HIST	ORY S	SECTION	I FOR	POSTS	EASON	STA	41S)
DATE	W-L	SCO	RE	OPI	PONE	NT	ATTEN	NDA	NCE
9-10-12	L	13-			altimo				,064
9-16-12	W	34-			VELA				3,036
9-23-12 9-30-12	W	38- 27-			/ashin acksor				0,060 3,030
10-7-12	Ľ	13-		MIA		IVIIIE			1,162
10-14-12	Ĺ	24-			levela	nd			7,060
10-21-12	Ĺ	17-			TSBUF				3,411
10-28-12					BYE —				
11-4-12	L	23-			VER	Τ0			3,623
11-11-12 11-18-12	W	31-	-13 3-6		. GIAN ansas				3,614 3,336
11-10-12	W	34-			.aiisas KLANE				5,503
12-2-12	w	20-			an Die				1,980
12-9-12	L	19-			LAS	•			3,590
12-13-12	W	34-			hilade				9,144
12-23-12	W	13-			ittsbur				3,236
12-30-12	W	23-			TIMO		000		1,565
TEAM S							OPP	UNE	
TOTAL FIR									307 99
] 								183
									25
3rd Dov	vn: Made-	Att				74-217		79	9-219
	vn Pct								36.1
	n: Made-								5-12
POSSESSI	/n Pct ON ∆VG								41.7 29:34
TOTAL NE									5115
	r Game								319.7
	ays								1034
	r Play								4.9
NET YARD	S RUSHII r Game	NG				1/45			1715 107.2
	ushes								423
NET YARD	S PASSIN	NG				3578			3400
Avg. Pe	r Game					.223.6			212.5
	-Yards Lo								-361
	ards npletions								3761)-346
								500	61.8
Had Inte	ercepted.					16			14
Had Inte	ercepted. G				7	16 6-46.6		86-	-44.4
Had Inte	ercepted. G nting Avg.				7	16 6-46.6 42.0			-44.4 36.8
Net Pur	ercepted. G nting Avg.				7	16 6-46.6 42.0		90	-44.4 36.8)-779
Net Pur PENALTIES FUMBLES-	ercepted . G nting Avg. S-YARDS BALLS LO	TSC			7	16 6-46.6 42.0 99-857 .19-10		90	-44.4 36.8)-779 26-16
Net Pur PENALTIES FUMBLES- TOUCHDO	ercepted . G hting Avg. S-YARDS BALLS LO WNS	OST			7	16 6-46.6 42.0 99-857 .19-10 43		90	-44.4 36.8)-779
Net Pun PENALTIES FUMBLES- TOUCHDO' Rushing Passing	ercepted . G ting Avg. S-YARDS BALLS LC WNS	DST				16 '6-46.6 42.0 '99-857 . 19-10 43 11		90	-44.4 36.8 36.779 26-16 34 13
Net Pur PENALTIES FUMBLES- TOUCHDO' Rushing Passing Returns	ercepted . G hting Avg. S-YARDS BALLS LO WNS	OST			7	16 '6-46.6 42.0 '99-857 . 19-10 43 11		90	-44.4 36.8 36.779 26-16 34 13
Net Pur PENALTIES FUMBLES- TOUCHDO' Rushing Passing Returns	ercepted . G hting Avg. S-YARDS BALLS LC WNS	DST)S	1	2	16 6-46.6 42.0 99-857 .19-10 43 11 28	4 0	90 2	-44.4 36.8 36.779 26-16 34 13 16 5
Net Pur PENALTIES FUMBLES- TOUCHDO' Rushing Passing Returns SCORE BENGALS.	ercepted . G hting Avg. S-YARDS BALLS LC WNS	DST	os	1 113	2 104	16 6-46.6 42.0 99-857 19-10 43 11 28 4 3	11	90 2 T 0	-44.4 36.8 0-779 26-16 34 13 16 5 PTS 391
Net Pur PENALTIES FUMBLES- TOUCHDO' Rushing Passing Returns SCORE BENGALS. OPPONEN	ercepted . G sting Avg. S-YARDS BALLS LO WNS J BY PE	DST	os	1 113 12	2 104 102	16 6-46.6 42.0 99-857 19-10 43 11 28 4 3 63 1 80	11 96	90 2 T 0	-44.4 36.8 0-779 26-16 34 13 16 5 PTS 391 320
Net Pur PENALTIES FUMBLES- TOUCHDO' Rushing Passing Returns SCORE BENGALS. OPPONEN'	ercepted . G. G. S-YARDS BALLS LO WNS BY PE	DST	DS TD-R	1 113 42	2 104 102 'D-Rt	16 '6-46.6 42.0 '99-857 .19-10 43 11 28 4 3 63 1 80 K-PAT	11 96 FG	90 2 T 0 0	-44.4 36.8 0-779 26-16 34 13 16 5 PTS 391 320
Net Pur PENALTIES FUMBLES- TOUCHDO' Rushing Passing Returns SCORE BENGALS. OPPONEN' SCORIN Mike Nuger	ercepted . Gtiting Avg. S-YARDS BALLS LC WNS J	RIOI TD	os	1 113 42 TD-P T	2 104 102	16 6-46.6 42.0 99-857 19-10 43 11 28 4 3 63 1 80	11 96	90 2 T 0 0 S	-44.4 36.8 0-779 26-16 34 13 16 5 PTS 391 320
Net Pur PENALTIES FUMBLES- TOUCHDO' Rushing Passing Returns SCORE BENGALS. OPPONEN'	ercepted . G. G. SYARDS BALLS LO WNS BY PE	TD0	TD-R	1 113 42	2 104 102 'D-Rt 0	16 '6-46.6 42.0 '99-857 .19-10 43 11 28 4 3 63 1 80 K-PAT	11 96 FG	90 2 T 0 0	-44.4 36.8 0-779 26-16 34 13 16 5 PTS 391 320 PTS
Net Pur PENALTIES FUMBLES- TOUCHDO' Rushing Passing Returns SCORE BENGALS. OPPONEN' SCORIN Mike Nuger A.J. Green. Josh Brown BenJarvus	BY PE	TD0 is6	TD-R 0 0 0 6	111342 TD-P T 0 11 0 0	2 104 102 'D-Rt 0 0 0	16 '6-46.6 42.0 99-857 19-10 11 28 4 3 63 1 80 K-PAT 35-35	11 96 FG 19-23	90 2 T 0 0 0 0 0	-44.4 36.8 36.779 26-16 34 13 16 5 PTS 391 320 PTS 92 66 41 36
Net Pur PENALTIES FUMBLES- TOUCHDO' Rushing Passing Returns SCORE BENGALS. OPPONEN' SCORIN Mike Nuger A.J. Green. Josh Brown BenJarvus Jermaine G	BY PE Green-Ell Green-Ell Green-Ell Green-Ell	TD0 is6 is5	TD-R 0 0 0 6 0	111342 TD-P 1 0 11 0 0 5	2 104 102 2D-Rt 0 0 0 0	16 '6-46.6 42.0 99-857 19-10 11 28 4 3 63 1 80 K-PAT 35-35	11 96 FG 19-23	90 2 T 0 0 0 0 0 0	-44.4 36.8 0-779 26-16 34 13 16 5 PTS 92 66 41 36 30
Net Pur PENALTIES FUMBLES- TOUCHDO' Rushing Passing Returns SCORE BENGALS. OPPONEN' SCORIN Mike Nuger AJ. Green. Josh Brown BenJarvus u Jermaine G Andy Dalto'	BY PE Green-Ell Green-Ell	TD0 is64	TD-R 0 0 0 6 0 4	111342 TD-P 1 0 11 0 0 5 0	2 104 102 D-Rt 0 0 0 0 0	16 '6-46.6 42.0 99-857 19-10 11 28 4 3 63 1 80 K-PAT 35-35	11 96 FG 19-23	90 2 T 0 0 0 0 0 0	-44.4 36.8 0-779 26-16 34 13 16 5 PTS 391 320 PTS 92 66 41 36 30 24
Net Pur PENALTIES FUMBLES- TOUCHDO' Rushing Passing Returns SCORE BENGALS. OPPONEN' SCORIN Mike Nuger A.J. Green. Jermaine G Andy Daltor Andy Daltor Androw Hax	BY PE TS Green-Ell Green-Ell wkins wkins mercepted Green-Ell wkins mercepted Green-Ell wkins mercepted Green-Ell wkins mercepted Green-Ell wkins mercepted Green-Ell mercepted green-Ell mercepted me	TD0 is6	TD-R 0 0 0 6 0 4 0	111342 TD-P 1 0 0 5 0 0 4	2 104 102 (D-Rt 0 0 0 0 0 0	16 '6-46.6 42.0 99-857 19-10 11 28 4 3 63 1 80 K-PAT 35-35	11 96 FG 19-23	90 22 TT 00 00 S 00 00 00 00 00	-44.4 36.8 0-779 26-16 34 13 16 5 PTS 391 320 PTS 92 66 41 36 30 24 24
Net Pur PENALTIES FUMBLES- TOUCHDO' Rushing Passing Returns SCORE BENGALS. OPPONEN' Mike Nuger A.J. Green. Josh Brown BenJarvus Jermaine G Andy Daltor Andrew Hau Mohamed S	BY PE Green-Ell Green-Ell Green-Ell Green-Ell Green-Ell Green-Ell Green-Ell Green-Ell	TD0	TD-R 0 0 0 6 0 4 4 0 0 0	11113	2 104 102 D-Rt 0 0 0 0 0 0	16 '6-46.6 42.0 99-857 19-10 11 28 4 3 63 1 80 K-PAT 35-35	11 96 FG 19-23	90 22 T 0 0 0 0 0 0 0 0 0 0	-44.4 36.8 0-779 26-16 34 13 16 5 PTS 391 320 PTS 92 66 41 36 30 24 24 24
Net Pur PENALTIES FUMBLES- TOUCHDO' Rushing Passing Returns SCORE BENGALS. OPPONEN' SCORIN Mike Nuger A.J. Green. Jermaine G Andy Daltor Andy Daltor Androw Hax	BY PE Green-Ell Green-Ell Green-Ell resham wkins sanu ss	TD0	TD-R 0 0 0 6 0 4 0	111342 TD-P 1 0 0 5 0 0 4	2 104 102 D-Rt 0 0 0 0 0 0 0 0	16 '6-46.6 42.0 99-857 19-10 11 28 4 3 63 1 80 K-PAT 35-35	11 96 FG 19-23	90 22 TT 00 00 S 00 00 00 00 00	-44.4 36.8 0-779 26-16 34 13 16 5 PTS 391 320 PTS 92 66 41 36 30 24 24
Net Pur PENALTIES FUMBLES- TOUCHDO' Rushing Passing Returns SCORE BENGALS. OPPONEN' Mike Nuger A.J. Green. Josh Brown BenJarvus Jermaine G Andy Daltor Andrew Hat Amohamed S Armon Binn Carlos Dunil Carlos Dunil Vallace Gil	BY PE Green-Ell resham hwins sanu sanu	TD0	TD-R 0 0 0 4 0 0 0 0 0 0 0 0 0 0 0 0 0 0 0	113342 TD-P 1 0 11 0 0 5 0 4 4 4 1 0 0 0 0	2 104 102 D-Rt 0 0 0 0 0 0 0 0 0 0	16 '6-46.6 42.0 99-857 19-10 11 28 4 3 63 1 80 K-PAT 35-35	11 96 FG 19-23	900 T 000 S 000 000 000 000 000	-44.4 36.8 3-779 26-16 34 13 16 5 PTS 391 320 PTS 92 66 41 36 30 24 24 24 66 66
Net Pur PENALTIES FUMBLES- TOUCHDO' Rushing Passing Returns SCORE BENGALS. OPPONEN' SCORIM Mile Nuger A.J. Green. Josh Brown BenJarus G Andy Daltor Andrew Hat Mohamed S Armon Binn Carlos Dunl Wile Nuger Land Land Land Land Land Land Land Land	BY PE BY PE TS Green-Ell resham berry wkins san approximately grey resham berry san grey	TD 0	TD-R 0 0 0 6 0 0 0 0 0 0 0 0 0 0 0 0 0 0 0	113 42 TD-P T 0 0 11 0 0 4 4 4 1 1 0 0 0 0 0 0	2 104 102 2D-Rt 0 0 0 0 0 0 0 0 0 0	16 '6-46.6 42.0 99-857 19-10 11 28 4 3 63 1 80 K-PAT 35-35	11 96 FG 19-23	900 T 000 S 000 000 000 000 000	-44.4 36.8 3-779 26-16 34 13 16 5 PTS 391 320 PTS 92 66 41 36 30 24 24 24 66 66
Net Pur PENALTIES FUMBLES- TOUCHDO' Rushing Passing Returns SCORE BENGALS. OPPONEN' SCORIN Mike Nuger A.J. Green. Jermaine G Andy Daltor Andrew Hat Mohamed SI Androm Binn Carlos Dunl Wallace Gil Ladam Jones Adam Jones	BY PE BY PE Green-Ell Green-Ell wkins	TD0	TD-R 0 0 0 6 0 4 4 0 0 0 0 0 0 0 0 0 0 0 0 0	11	2 104 102 100 0 0 0 0 0 0 0 0 1 1 1 1 1 1	16 '6-46.6 42.0 99-857 19-10 11 28 4 3 63 1 80 K-PAT 35-35	11 96 FG 19-23	900 22 TT 0000 S 00000000000000000000000000000	-44.4 36.8 36.779 26-16 34 13 16 5 PTS 391 320 PTS 92 66 41 36 30 24 24 24 66 66 66
Net Pur PENALTIES FUMBLES- TOUCHDO' Rushing Passing Returns SCORE BENGALS. OPPONEN' SCORIN Mike Nuger A.J. Green. Josh Brown BenJarvus I. Jermaine G Andy Daltor Andrew Hal Mohamed S Armon Binn Carlos Dunil Wallace Gil Leon Hall Adam Jone.	BY PE TS Green-Ell resham wkins sanu ss sanu ss sanu ss sanu ss sanu ss sanu ss sanu ss sanu ss sanu ss sanu ss sanu ss sanu ss sanu ss sanu ss sanu	TD	TD-R 0 0 0 0 0 0 0 0 0 0 0 0 0 0 0 0 0 0 0	1 113	2 104 102 D-Rt 0 0 0 0 0 0 0 0 0 1 1 1 1	16 '6-46.6 42.0 99-857 19-10 11 28 4 3 63 1 80 K-PAT 35-35	11 96 FG 19-23	900 22 T 000 S 000 000 000 000 000 000	-44.4 36.8 30-779 26-16 34 13 16 5 PTS 391 320 PTS 92 66 41 36 30 24 24 24 66 66 66 66
Net Pur PENALTIES FUMBLES- TOUCHDO' Rushing Passing Returns SCORE BENGALS. OPPONEN' SCORIN Mike Nuger A.J. Green. Jermaine G Andy Daltor Andrew Hat Mohamed SI Androm Binn Carlos Dunl Wallace Gil Ladam Jones Adam Jones	BY PE TS Green-Ell resham. san san san san san san san sa	TD	TD-R 0 0 0 6 0 4 4 0 0 0 0 0 0 0 0 0 0 0 0 0	11	2 104 102 100 0 0 0 0 0 0 0 0 1 1 1 1 1 1	16 '6-46.6 42.0 99-857 19-10 11 28 4 3 63 1 80 K-PAT 35-35	11 96 FG 19-23	900 22 TT 0000 S 00000000000000000000000000000	-44.4 36.8 36.779 26-16 34 13 16 5 PTS 391 320 PTS 92 66 41 36 30 24 24 24 66 66 66
Net Pur PENALTIES FUMBLES- TOUCHDO' Rushing Passing Returns SCORE BENGALS. OPPONEN' SCORIM Mike Nuger A.J. Green. Josh Brown BenJarvus Jermaine G Andy Daltor Andrew Haw Mohamed S Armon Binn Carlos Dunl Wallace Gill Leon Hall Adam Jone: Marvin Jone Cedric Peer	BY PE BY PE TS Green-Ell resham h wkins sanu sanu sap ses ses ley	TD0 is6 s6 s4 4 41 11 11 11 11 11 11 11 11	TD-R 0 0 0 6 6 0 4 0 0 0 0 0 0 0 0 0 0 0 0 0	1 113 42 TD-P 1 0 11 1 0 0 0 0 4 4 4 1 1 0 0 0 0 1 1 0 0 1 1 1 1	2 104 102 0 0 0 0 0 0 0 1 1 1 1 0 0 0 0 0 0 0		11 96 FG 19-23 11-12 —————————————————————————————————	900 S 00000000000000000000000000000000000	-44.4 36.8 30-779 26-16 34 13 16 5 PTS 391 320 PTS 92 66 41 36 30 24 24 24 66 66 66 66 66
Net Pur PENALTIES FUMBLES-TOUCHDO' Rushing Passing Returns SCORE BENGALS. SCORIN Mike Nuger A.J. Green. John James Andy Dalton Andrew Haw Mohamed St. Amond Both Amond Both Amond Both Marvin Jone Cedric Peer Cdris Press	BY PE BY PE TS Green-Ell resham sap berry ss ss ss ss ss ss ss ss ss	TD	TD-R 0 0 6 0 4 4 0 0 0 0 0 0 1 1 0	11342 TD-P 1 0 1 1 0 0 0 0 4 4 4 1 1 0 0 0 0 0 1 0 1	2 104 102 100 0 0 0 0 0 0 0 0 1 1 1 1 0 0 0 0	16 '6-46.6 42.0 99-857 19-10 11 28 4 3 63 1 80 K-PAT 35-35	11 96 FG 19-23	900 2 T 000 S 000 000 000 000 000 000 000	-44.4 36.8 30-779 26-16 34 13 16 5 PTS 92 92 92 66 41 36 30 24 24 24 6 6 6 6 6 6

Fumbles-lost: Andy Dalton 4-4, Brandon Tate 4-1, BenJarvus Green-Ellis 3-2, A.J. Green 2-1, Jermaine Gresham 2-1, Armon Binns 1-1, Bruce Gradkowski 1-0, Andrew Hawkins 1-0, Trevor Robinson 1-0. BENGALS 19-10. OPPONENTS 26-16.

BENGALS 19-10, OPPONENTS		KIIIS 1-0,	TIEVOI IX	ODINSON 1-0	<i>.</i>							
PASSING	ATT	CMP	YDS	CMP%	YDS/ATT	TD	TD%	INT	INT%	LG	SKD-YDS	RAT
Andy Dalton	528	329	3669	62.3	6.95	27	5.1	16	3.0	59t	46-229	87.4
Bruce Gradkowski	11	5	65	45.5	5.91	0	0.0	0	0.0	44	0-0	64.6
Mohamed Sanu	1	1	73	100.0	73.00	1	100.0	0	0.0	73t	0-0	158.3
BENGALS	540	335	3807	62.0	7.05	28	5.2	16	3.0	73t	46-229	88.1
OPPONENTS	560	346	3761	61.8	6.72	16	2.9	14	2.5	71t	51-361	80.7

Mike Nugent

Josh Brown.

RUSHING		ATT	YDS		AVG	LG	TD	ш
BenJarvus Green-Ellis			1094		3.9	48	6	
Cedric Peerman			258 120		7.2	48 17	1	
Andy Dalton Brian Leonard			106		2.6 3.2	11	0	
Marvin Jones			47		15.7	37	0	
A.J. Green		4	38		9.5	20	0	
Bernard Scott			35		4.4	29	0	
Andrew Hawkins Mohamed Sanu			30 15		5.0 3.0	11 7	0	
Daniel Herron			5		1.3	6	0	
Brandon Tate		1	0		0.0	0	0	
Kevin Huber			-1		-1.0	-1	0	ı
Bruce Gradkowski BENGALS			-2 1745		-0.5 4.1	0 48	0 11	ı
OPPONENTS			1715		4.1	32t	13	ı
RECEIVING		REC	YDS		AVG	LG	TD	ı
A.J. Green			1350		13.9	73t	11	ı
Jermaine Gresham Andrew Hawkins			737 533		11.5 10.5	55t 59t	5 4	
BenJarvus Green-Ellis			104		4.7	13	0	
Armon Binns			210		11.7	48t	1	
Marvin Jones			201		11.2	23	1	ı
Mohamed Sanu Brandon Tate			154 211		9.6 16.2	34 44t	4	ı
Brian Leonard			67		6.1	16	0	ı
Cedric Peerman			85		9.4	16	0	
Orson Charles			101		12.6	25	0	ı
Ryan Whalen Chris Pressley			53 1		7.6 1.0	10 1t	0	ı
BENGALS			3807		11.4	73t	28	ı
ODDONENTS		0.40	0704		400	-4.	40	
OPPONENTS		346	3761		10.9	71t	16	ı
INTERCEPTIONS		NO	YDS		AVG	LG	TD	ı
INTERCEPTIONS Chris Crocker		NO	YDS 52		AVG 17.3	LG 29	TD	I
INTERCEPTIONS Chris CrockerReggie Nelson		NO 3	YDS 52 10		AVG 17.3 3.3	LG 29 10	TD 0 0	I
INTERCEPTIONS Chris Crocker		NO 3 3	YDS 52		AVG 17.3	LG 29	TD	
INTERCEPTIONS Chris CrockerReggie NelsonLeon HallTerence NewmanNate Clements		NO 3 2 2	YDS 52 10 61 0 21	,	17.3 3.3 30.5 0.0 21.0	29 10 44 0 21	0 0 1 0	
INTERCEPTIONS Chris Crocker Reggie Nelson Leon Hall Terence Newman Nate Clements Carlos Dunlap		NO 3 2 2 1	7DS 52 10 61 0 21 14	,	17.3 3.3 30.5 0.0 21.0 14.0	29 10 44 0 21 14t	TD 0 0 1 0 0 1	
INTERCEPTIONS Chris Crocker		NO32211	7DS 52 10 61 0 21 14 3		17.3 3.3 30.5 0.0 21.0 14.0 3.0	29 10 44 0 21 14t 3	TD 0 0 1 0 0 1 0 0 0 0 0 0 0 0 0 0 0 0 0	
INTERCEPTIONS Chris Crocker. Reggie Nelson Leon Hall Terence Newman Nate Clements Carlos Dunlap. Michael Johnson Pat Sims BENGALS		NO32111	YDS 52 10 61 0 21 14 3 3 164		AVG 17.3 3.3 30.5 0.0 21.0 14.0 3.0 3.0 11.7	29 10 44 0 21 14t 3 3 44	TD 0 0 1 0 0 1 0 0 0 2	
INTERCEPTIONS Chris Crocker. Reggie Nelson Leon Hall Terence Newman Nate Clements Carlos Dunlap. Michael Johnson. Pat Sims. BENGALS OPPONENTS.		NO321111416	YDS 52 10 61 0 21 14 3 3 164 187		17.3 3.3 30.5 0.0 21.0 14.0 3.0 3.0 11.7	29 10 44 0 21 14t 3 3 44 37	TD 0 0 1 1 0 0 1 1 0 0 2 4	
INTERCEPTIONS Chris Crocker Reggie Nelson Leon Hall Terence Newman Nate Clements Carlos Dunlap. Michael Johnson Pat Sims BENGALS OPPONENTS PUNTING NO	YDS	NO321111416 AVG	YDS 52 10 61 0 21 14 3 3 164 187	ТВ	17.3 3.3 30.5 0.0 21.0 14.0 3.0 3.0 11.7 11.7	29 10 44 0 21 14t 3 3 44 37	TD 0 0 1 0 1 0 0 2 4 BLK.	
INTERCEPTIONS Chris Crocker	YDS 3540	NO321111416 AVG	YDS 52 10 61 0 21 14 3 3 164 187 NET	TB 7	17.3 3.3 30.5 0.0 21.0 14.0 3.0 3.0 11.7 11.7	LG 29 10 44 0 21 14t 3 3 44 37 LG	TD 0 0 1 1 0 0 2 4 BLK. 0	
INTERCEPTIONS Chris Crocker Reggie Nelson Leon Hall Terence Newman Nate Clements Carlos Dunlap. Michael Johnson Pat Sims BENGALS OPPONENTS PUNTING NO	YDS	NO321111416 AVG	YDS 52 10 61 0 21 14 3 3 164 187	ТВ	17.3 3.3 30.5 0.0 21.0 14.0 3.0 3.0 11.7 11.7	LG 29 10 44 0 21 14t 3 3 44 37 LG 8 69 8 69	TD 0 0 1 0 1 0 0 2 4 BLK.	
INTERCEPTIONS Chris Crocker	YDS 3540 3540	NO3211116 AVG 46.6 46.6	YDS 52 10 61 0 21 14 3 3 164 187 NET 42.0 42.0	TB 7 7 7	17.3 3.3 30.5 0.0 21.0 14.0 3.0 3.0 11.7 11.7 IN-20	LG 29 10 44 0 21 14t 3 3 44 37 LG 8 69 8 69	TD 0 0 1 0 1 0 0 2 4 BLK. 0 0	
INTERCEPTIONS Chris Crocker	YDS 3540 3540 3816 NO	NO32111416 AVG 46.6 44.4 FC 0	YDS 52 10 61 14 3 3 164 187 NET 42.0 42.0 36.8 YDS	TB 7 7 7	AVG 17.3 3.3 30.5 0.0 21.0 14.0 3.0 3.0 11.7 11.7 IN-20 AVG 11.6	LG 29 10 44 40 21 14t 3 3 44 37 0 LG 8 69 8 69 8 68 LG 81t	TD 0 0 1 1 0 0 0 2 4 4 BLK. 0 0 1 1 TD 1	
INTERCEPTIONS Chris Crocker	YDS 3540 3540 3816 NO 26	NO3211416 AVG 46.6 44.4 FC 0 11	YDS 52 10 61 0 21 14 3 3 164 187 NET 42.0 42.0 36.8 YDS 301 187	TB 7 7 7	AVG 17.3 3.3 30.5 0.0 21.0 14.0 3.0 3.0 11.7 11.7 IN-20 33 32 22 AVG	LG 29 10 44 0 21 14t 3 3 44 37 LG 8 69 8 69 168 LG 81t 32	TD 0 0 0 1 1 0 0 0 0 0 0 0 0 0 0 0 0 0 0	
INTERCEPTIONS Chris Crocker	YDS 3540 3540 3816 NO 26 21	NO32111416 AVG 46.6 44.4 FC 0	YDS 52 10 61 14 3 3 164 187 NET 42.0 42.0 36.8 YDS	TB 7 7 7	AVG 17.3 3.3 30.5 0.0 21.0 14.0 3.0 3.0 11.7 11.7 IN-20 AVG 11.6	LG 29 10 44 40 21 14t 3 3 44 37 0 LG 8 69 8 69 8 68 LG 81t	TD 0 0 1 1 0 0 0 2 4 4 BLK. 0 0 1 1 TD 1	
INTERCEPTIONS Chris Crocker	YDS 3540 3540 3816 NO 26 21 47 27	NO322111416 AVG 46.6 44.4 FC 0 11 11	YDS 52 10 61 0 21 14 3 3 164 187 NET 42.0 42.0 36.8 YDS 301 187 488	TB 7 7 8	AVG 17.3 3.3 30.5 0.0 21.0 14.0 3.0 3.0 11.7 11.7 IN-20 33 32 22 AVG 11.6 8.9 10.4	LG 29 10 44 0 21 14t 3 44 37 0 LG 8 69 8 69 8 11 32 81t	TD 0 0 0 1 1 0 0 0 0 1 1 0 0 0 0 1 1 0 0 0 0 1 1 0 0 0 0 1 1 0 0 0 0 0 0 1 1 0 0 0 0 0 1 1 0	
INTERCEPTIONS Chris Crocker	YDS 3540 3540 NO26 47 4727 S	NO32211416 AVG 46.6 44.4 FC 0 11	52 10 61 0 21 14 3 3 34 187 NET 42.0 42.0 36.8 YDS 3011 1877 488 210 YDS 795	TB 7 7 8	AVG 17.3 3.3 30.5 0.0 21.0 14.0 3.0 11.7 11.7 IN-20 33 32 22 AVG 11.6 8.9 10.4 7.8 AVG 24.8	29 10 44 0 21 144 37 3 3 444 37 9 LG 8 69 8 16 60 LG 45	TD 0 0 1 1 0 0 1 1 0 0 1 1 0 0 1 1 0 1 1 0 0 1 1 TD 0 TD	
INTERCEPTIONS Chris Crocker	YDS 3540 3816 NO	NO3211111141644.44644.4 FC444	YDS 52 10 61 1 0 21 144 3 3 164 187 NET 42.0 36.8 YDS 301 187 488 210 YDS 64	TB 7 7 8	17.3 3.3 3.0.5 0.0 21.0 14.0 3.0 11.7 11.7 IN-20 33 32 24 AVG 11.6 8.9 10.4 7.8 AVG 24.8 21.3	29 10 44 0 0 21 14t 3 3 3 44 4 37 0 LG 8 69 8 169 2 68 81t 32 81t 60 LG 45 31	TD 0 0 1 1 0 0 0 1 1 0 0 0 1 1 1 0 0 0 1 1 1 1 0 1 0 1 0 0 TD 0 0 0	
INTERCEPTIONS Chris Crocker	YDS 3540 3540 NO -26 -21 47 75 S	NO321111416 AVG 46.6 44.4 FC 0 1111411111410	YDS 52 10 61 1 0 1 14 3 3 3 164 187 NET 42.0 42.0 36.8 3011 187 488 210 YDS 64 17	TB 7 7 8	AVG 17.3 3.3 30.5 0.0 21.0 14.0 3.0 3.0 11.7 11.7 IN-20 33 32 22 AVG 11.6 8.9 17.8 4.7 8 8 9 4 7.8 8 8 9 1.8 8 8 8 9 8 9 8 8 9 8 9 8 8 9 8 9 8 9 8	LG 29 10 44 4 0 21 14t 3 3 3 44 4 37 D LG 8 69 8 69 8 1t 60 LG 45 31 10	TD 0 0 0 0 1 1 0 0 0 0 1 1 0 0 0 0 1 1 0	
INTERCEPTIONS Chris Crocker	YDS 3540 3540 3816 NO 21 27 S	NO32	YDS 52 10 61 1 0 21 144 3 3 164 187 NET 42.0 36.8 YDS 301 187 488 210 YDS 64	TB 7 7 8	17.3 3.3 3.0.5 0.0 21.0 14.0 3.0 11.7 11.7 IN-20 33 32 24 AVG 11.6 8.9 10.4 7.8 AVG 24.8 21.3	29 10 44 0 0 21 14t 3 3 3 44 4 37 0 LG 8 69 8 169 2 68 81t 32 81t 60 LG 45 31	TD 0 0 1 1 0 0 0 1 1 0 0 0 1 1 1 0 0 0 1 1 1 1 0 1 0 1 0 0 TD 0 0 0	
INTERCEPTIONS Chris Crocker	YDS 3540 3540 3816 NO 26 21 47 27	NO32	YDS 52 10 61 14 4 3 3 3 164 14 14 2.0 42.0 36.8 YDS 64 17 37 15 928 928	TB 7 7 8	AVG 17.3 3.3 30.5 0.0 14.0 3.0 3.0 3.0 11.7 11.7 IN-20 AVG 11.6 8.9 10.4 8.9 10.4 8.9 10.4 8.9 10.4 8.9 10.4 8.5 18.5 18.5 22.6 8.5 8.5 8.5 8.5 8.5 8.5 8.5 8.5 8.5 8.5	LG 29 10 44 40 0 21 14t 3 3 44 4 3 1 10 16 60 LG 81t 60 LG 45 31 10 19 8 45 45 45	TD 0 0 0 1 1 0 0 0 1 1 0 0 0 0 0 0 0 0 0	
INTERCEPTIONS Chris Crocker	YDS 3540 3540 3816 NO 26 21 47 27	NO3	YDS 52 10 61 14 4 3 3 3 164 4 18 14 2.0 42.0 36.8 YDS 64 17 37 15 928 1468	TB 7 7 8	AVG 17.3 3.3 30.5 0.0 14.0 3.0 3.0 3.0 11.7 11.7 IN-20 AVG 11.6 8.9 10.4 10.4 8.9 10.4 10.4 8.9 10.4 8.9 10.4 8.9 10.4 8.5 10.5 8.5 10.5 8.5 8.5 8.5 8.5 8.5 8.5 8.5 8.5 8.5 8	LG 29 10 444 0 0 121 14tt 3 3 3 444 377 1 LG 8 69 2 68 81tt 322 81tt 160 65 45 31 10 19 8	TD 0 0 0 1 1 0 0 0 1 1 0 0 0 0 0 0 0 0 0	

BENGALS 2-2 8-8 9-9 9-12 2-4 OPPONENTS 1-1-1 6-7 7-7 11-12 2-5 Mike Nugent: (34G, 19G), (39G, 37G), (47G), (35G, 35G), (42G, 24G, 41WR), (44G), (48G), (28G, 46WR, 49G, 41G), (28G), (50WL), (48WR, 55G, 20G), (19G, 24G), (—), (—), (—), (—).

.2-2

.0-0

5-5 3-3 5-5 4-4 1-2 1-2

6-9

3-3

Opponents: (46G, 40G, 39G), (50G, 25G), (36G), (21G), (46G, 53WL), (41G, 38G), (42G, 47G, 42G), (43G), (23G, 31G), (34G, 33G), (55G), (20G, 19G, 54HRU), (37G, 40G), (22G, 20G), (24WL, 40G, 53SH), (45WL, 49G).

	USUAL S	TAR	<u>rers</u>					
OFFI	ENSE	DEFENSE						
WR	Marvin Jones	LDE	Robert Geathers					
l	Armon Binns	NT	Domata Peko					
LOT	Andrew Whitworth	DT	Geno Atkins					
LG	Clint Boling	RDE	Michael Johnson					
С	Jeff Faine	SLB	Manny Lawson					
l	Trevor Robinson	MLB	Rey Maualuga					
RG	Kevin Zeitler	WLB	Vontaze Burfict					
ROT	Andre Smith	LCB	Terence Newman					
TE	Jermaine Gresham	RCB	Leon Hall					
WR	A.J. Green	SS	Chris Crocker					
QB	Andy Dalton	FS	Reggie Nelson					
HB	BenJarvus Green-Ellis		••					
FB	Chris Pressley							
l	Orson Charles (2nd TE)							

DEFENSE* ST	ΑT	TT	SKS-YDS	INT-YDS	PD	FF	FR-YDS
Vontaze Burfict73	54	127	1-11	0-0	2	0	1-0
Rey Maualuga62	60	122	1-0	0-0	4	0	1-0
Reggie Nelson54	29	83	1-8	3-10	9	2	0-0
Terence Newman 52	21	73	0-0	2-0	10	1	2-8
Geno Atkins39	15	54	12.5-90	0-0	2	4	0-0
Domata Peko23		53	2-14	0-0	3	0	1-0
Michael Johnson35	17	52	11.5-71	1-3	2	0	1-0
Nate Clements30	21	51	0-0	1-21	5	1	0-0
Carlos Dunlap34	7	41	6-55	1-14	3	4	3-2
Chris Crocker29	12	41	0-0	3-52	5	0	1-12
Manny Lawson29 Adam Jones32	9 5	38 37	2-16 1-6	0-0 0-0	1	1	0-0 0-0
Leon Hall23	•	37	0-0	2-61	11	0	0-0
Robert Geathers12	18	30	3-15.5	0-0	0	0	0-0
Wallace Gilberry15	9	24	6.5-48	0-0	0	1	3-31
Pat Sims12	5	17	0.5-40	1-3	1	Ó	0-0
Taylor Mays11	6	17	0-0	0-0	Ó	0	0-0
Jeromy Miles10	5	15	0-0	0-0	0	0	0-0
Devon Still5	9	14	0.5-2.5	0-0	0	1	0-0
Vincent Rey8		12	1-8	0-0	1	0	0-0
Emmanuel Lamur7	4	11	0-0	0-0	1	Ō	0-0
Dan Skuta5	5	10	0-0	0-0	1	0	0-0
Thomas Howard3	0	3	1-6	0-0	1	0	0-0
Jamaal Anderson1	2	3	0-0	0-0	0	0	0-0
Jason Allen2	0	2	0-0	0-0	0	0	0-0
Dre Kirkpatrick2	0	2	0-0	0-0	0	0	0-0
Chris Lewis-Harris2	0	2	0-0	0-0	0	0	0-0
Brandon Thompson1	0	1	0-0	0-0	0	0	0-0
(team)—	_	_	1-10		_	_	

SPECIAL TEAMS* ST	ΑT	TT	FF	FR-YDS	BP	BFG	BXP
Dan Skuta11	6	17	0	0-0	0	0	0
Jeromy Miles 11	2	13	0	0-0	0	0	0
Vincent Rey8	1	9	0	0-0	0	0	0
Emmanuel Lamur3	5	8	0	0-0	0	0	0
Cedric Peerman6	0	6	0	0-0	0	0	0
Taylor Mays3	2	5	0	1-0	0	0	0
Ryan Whalen1	4	5	0	0-0	0	0	0
Clark Harris4	0	4	0	0-0	0	0	0
Daniel Herron3	1	4	0	0-0	1	0	0
Brian Leonard3	0	3	0	0-0	0	0	0
Adam Jones 1	2	3	0	0-0	0	0	0
Andrew Hawkins2	0	2	0	0-0	0	0	0
Dre Kirkpatrick2	0	2	0	0-0	0	0	0
Reggie Nelson2	0	2	0	0-0	0	0	0
Terence Newman2	0	2	0	0-0	0	0	0
Mohamed Sanu 1	1	2	0	0-0	0	0	0
George Iloka0	2	2	0	0-0	0	0	0
Jason Allen1	0	1	0	0-0	0	0	0
Leon Hall1	0	1	0	0-0	0	0	0
Marvin Jones 1	0	1	0	0-0	0	0	0
Manny Lawson 1	0	1	0	0-0	0	0	0
Mike Nugent1	0	1	0	0-0	0	0	0
Brandon Tate1	0	1	0	0-0	0	0	0
Nate Clements0	1	1	0	0-0	0	0	0
Roddrick Muckelroy0	1	1	0	0-0	0	0	0
Vontaze Burfict 0	0	0	0	1-0	0	0	0

MISCELLANEOUS DEFENSE*	ST	ΑT	TT	FF	FR-YDS
Andrew Hawkins	3	0	3	0	0-0
Andre Smith	3	0	3	0	1-0
A.J. Green	2	0	2	0	0-0
Armon Binns	1	0	1	0	0-0
Clint Boling	1	0	1	0	0-0
Jeff Faine	1	0	1	0	0-0
BenJarvus Green-Ellis	1	0	1	0	0-0
Jermaine Gresham	1	0	1	0	0-0
Marvin Jones	1	0	1	0	0-0
Cedric Peerman	1	0	1	0	0-0
Andrew Whitworth		0	1	0	0-0
Kevin Zeitler	1	0	1	0	0-0

^{*} NOTE: All defensive statistics above are press box statistics produced at the games.

RECORD: 11-5-0

HEAD COACH: MARVIN LEWIS
(BENGALS WON AFC NORTH DIVISION; SEE POSTSEASON
ORTION OF TEAM HISTORY SECTION FOR POSTSEASON STATS)

(BENG PORTION (ALS WON OF TEAM								
DATE	W-L	sco	RE	OP	PONE	NT	AT	TEND/	NCE
9-8-13 9-16-13	L W	20	-24 -10	PIT	Chicago TSBUI	RGH		6	2,213 4,585
9-22-13	W		-30		EEN B				4,633
9-29-13 10-6-13	L W		-17 3-6		Clevela	ina GLAND			1,481 4,259
10-6-13	W		3-6 -24 (O1		w ⊑ivo Buffalo	JLAND			7,739
10-20-13	w		-24		Detroit				3,207
10-27-13	W		9-9		. JETS	3			2,576
10-31-13	L		-22 (01		Miami				2,388
11-10-13	L		-20 (01		Baltimo				0,992
11-17-13 11-24-13	W	41	-20		EVELA	ND		6	3,856
12-1-13	W	17	-10		BYE — San Die	-		6	1,536
12-8-13	W		-28		DIANAF				2,507
12-15-13	Ĺ		-30		Pittsbur				5,873
12-22-13	W		-14		NNESC			6	1,555
12-29-13	W		-17	BA	LTIMO				2,406
TEAM S						NGALS	OI	PPONI	
TOTAL FIRE									282 72
									178
									32
3rd Dow	n: Made-A	۸tt				92-225		7	1-225
	n Pct								32.9
	n: Made-A								5-16
4th Dow POSSESSIO	n Pct					5/.1			31.3 28:02
TOTAL NET									4888
	r Game								305.5
	ays								1042
	r Play								4.7
NET YARDS									1544
	r Game ishes								96.5 385
NET YARDS									3344
	r Game								209.0
	Yards Los							4	3-279
	ards								3623
	npletions .							614	1-362 59.0
	tion Pct ercepted								20
PUNTS-AV								90	-44.3
	ting Avg								39.3
PENALTIES									9-692
FUMBLES-E TOUCHDO\									16-11 32
	/VINO 								6
									22
						7			4
SCORE					_	3	4	OT	PTS
BENGALS OPPONENT						103	114 58	3 5	430 305
SCORIN				TD-P				GS	PTS
Mike Nugen			0	0	0	52-53			106
A.J. Green			Ö	11	Ö	JZ-50	. 10-	_ 0	66
Marvin Jone			0	10	0	_		— 0	60
Giovani Ber			5	3	0	_		— 0	48
BenJarvus (7	0	0	_		— <u>0</u>	42
Jermaine G			0	4	0	_		- 0	24
Andy Dalton Tyler Eifert .			2	0 2	0			— 0 — 0	12 12
Mohamed S			0	2	Ö			_ 0	12
Vontaze Bu			0	0	1	_		_ ŏ	6
Chris Crock	er	1	0	0	1	_		– 0	6
Tony Dye			0	0	1	_		- 0	6
Adam Jones			0	0	1	_		— 0 — 0	6
Dre Kirkpatr Terence Ne			0	0	1	_		— 0 — 0	6 6
Vincent Rey			0	0	1			— 0 — 0	6
Alex Smith			Ő	1	Ö	_		— 0	6
BENGALS			14	33	7	52-53	18-	22 0	430
OPPONENT			6	22	4 DEN	31-31	26-3		305

Fumbles-lost: Andy Dalton 4-3, Jermaine Gresham 3-3, BenJarvus Green-Ellis 2-2, Reggie Nelson 2-0, Brandon Tate 2-0, Giovani Bernard 1-1, Mohamed Sanu 1-1, A.J. Green 1-0, Andrew Hawkins 1-0, Kevin Huber 1-0, Josh Johnson 1-0, Al.Smith 1-0. BENGALS 20-10, OPPONENTS 16-11.

REC	OR	אניו)-0			
RUSHING		ATT	YDS	A۱	/G	LG	TD
BenJarvus Green-Ellis		220	756		3.4	25	7
Giovani Bernard			695		4.1	35t	5
Andy Dalton Marvin Jones			183 65		3.0 3.1	12 34	2
Josh Johnson			20		2.9	10	0
Cedric Peerman			17		2.1	5	Ő
Mohamed Sanu		4	16	4	4.0	9	0
Andrew Hawkins			3		1.5	6	0
Kevin Huber			0 1755		0.0 3.6	0 35t	0 14
BENGALS			1544		4.0	51	6
RECEIVING		REC	YDS		/G	LG	TD
A.J. Green			1426		4.6	82t	11
Giovani Bernard			514		9.2	41	3
Marvin Jones			712		4.0	45	10
Mohamed Sanu			455		9.7	32	2
Jermaine Gresham			458		0.0	30	4
Tyler Eifert			445 199		1.4 3.6	61 50	2
Dane Sanzenbacher			61		0.0	23	0
BenJarvus Green-Ellis			22		5.5	10	ő
Alex Smith		3	12		4.0	7	1
Orson Charles			8		3.0	8	0
Brandon Tate			4240		6.0	6	0
BENGALS			4318 3623		1.9 0.0	82t 74t	33 22
		502 NO	YDS		/G	LG	TD
INTERCEPTIONS							
Adam Jones Dre Kirkpatrick			60 21		0.0 7.0	60t 21t	1
Chris Crocker			41).5	32t	1
Vincent Rey			29		4.5	25t	1
Terence Newman			8		4.0	9	0
Reggie Nelson			0		0.0	0	0
Rey Maualuga Vontaze Burfict		1 1	14 12		4.0 2.0	14 12	0
James Harrison			9		9.0	9	0
Michael Johnson		1	7		7.0	7	Ö
Leon Hall			0		0.0	0	0
George Iloka			-1		1.0	-1	0
BENGALS			200 369		0.0 3.5	60t 94t	4
PUNTING NO	YDS	AVG			N-20	LG	BLK.
				4	-		
Kevin Huber 66 Shawn Powell 7	2982 268	45.2 38.3	40.5 34.7	0	24 3	75 52	0
Mike Nugent2	80	40.0	40.0	0	0	43	Ö
BENGALS 75	3330	44.4	39.9	4	27	75	Ō
OPPONENTS 90	3984	44.3	39.3	1	37	65	1
PUNT RETURNS	NO	FC	YDS	A	VG	LG	TD
Brandon Tate	36	16	336		9.3	43	0
Adam Jones		0	88		8.0	27	0
BENGALS		16	424		9.0	43	0
OPPONENTS		22	254		9.4	67t	1
KICKOFF RETURN	_	NO	YDS		/G	LG	TD
Brandon Tate			914		3.1	71	0
Cedric Peerman BENGALS			66 980		5.5 5.1	26 71	0
OPPONENTS			1219		3.4	48	0
FIELD GOALS	1-19			30-39	-	10-49	50+
Mike Nugent			2-2	6-7	-	7-9	3-4
BENGALS			2-2 2-2	6-7		7-9 7-9	3-4
OPPONENTS			6-6	5-8		9-11	4-4
Mike Nugent: (—), (41G, 25	G), (5	52WL), (2	25G, 4	3G).	(39G.	50G).
(46G, 34WR, 43G), (47WL	., 48G,	54G),	(-), (31)	G, 54	G), (42WL.	32G).

Mike Nugent: (—), (41G, 25G), (52WL), (25G, 43G), (39G, 50G), (46G, 34WR, 43G), (47WL, 48G, 54G), (—), (31G, 54G), (42WL, 32G), (41G, 38G), (46G), (—), (—), (—), (39G, 38G).

Opponents: (586), (44G), (41G, 19G, 26G), (37WL, 49B, 51G), (42G, 19G), (51G), (36G, 34B), (45G, 47G, 50G), (34WL, 36G, 44G), (36G, 46G), (20G, 28G), (48WR), (25G, 45G, 26G), (—), (38G, 22G, 34G).

	USUAL S	TAR	TERS
OFFE	INSE	DEFE	ENSE
WR	Mohamed Sanu	LDE	Carlos Dunlap
LOT	Andrew Whitworth	NT	Domata Peko
	Anthony Collins	DT	Geno Atkins
LG	Clint Boling		Brandon Thompson
С	Kyle Cook	RDE	Michael Johnson
RG	Kevin Zeitler	SLB	James Harrison
ROT	Andre Smith	MLB	Rey Maualuga
TE	Jermaine Gresham	WLB	Vontaze Burfict
TE	Tyler Eifert	LCB	Terence Newman
WR	A.J. Green	RCB	Adam Jones
QB	Andy Dalton	SS	George Iloka
HB	BenJarvus Green-Ellis	FS	Reggie Nelson

DEFENSE* ST	ΑT	TT	SKS-YDS	INT-YDS	PD	FF	FR-YDS
Vontaze Burfict114	57	171	3-20	1-12	8	1	2-13
Rey Maualuga52	23	75	1-0	1-14	2	0	0-0
George Iloka41		66	0-0	1-(-1)	6	2	1-0
Reggie Nelson44	15	59	1-11	2-0	8	1	2-12
Carlos Dunlap39		58	7.5-40.5	0-0	6	4	1-42
Michael Johnson35		56	3.5-23	1-7	9	2	0-0
Adam Jones43	12	55	0-0	3-60	13	1	2-43
Terence Newman 45	7	52	0-0	2-8	13	0	0-0
Domata Peko24		52	3-16.5	0-0	0	0	0-0
Vincent Rey30		47	4-28		5	1	1-0
Chris Crocker28	9	37	1.5-11.5		7	0	0-0
James Harrison16	14	30	2-2	1-9	1	0	1-0
Dre Kirkpatrick20	7	27	1-1	3-21	6	0	0-0
Wallace Gilberry 18	6	24	7.5-56.5	0-0	3	1	0-0
Brandon Thompson14	9	23	1.5-12.5	0-0	1	0	0-0
Leon Hall14	6	20	0-0	1-0	6	0	0-0
Geno Atkins9	11	20	6-52.5	0-0	0	0	0-0
Taylor Mays11	6	17	0-0	0-0	3	0	0-0
Michael Boley7	1	8 7	0-0	0-0	0	0	0-0
Devon Still	4		0-0	0-0	3	0	0-0
Brandon Ghee3		6	0-0	0-0	5	0	0-0
Jayson DiManche2	2	4	0-0 0.5-4	0-0 0-0	0	0	0-0 0-0
Margus Hunt1 Shawn Williams1	1	2	0.5-4	0-0	0	0	0-0
J.K. Schaffer0	1	1	0-0	0-0	0	0	0-0
					_	_	
SPECIAL TEAMS	*	ST /	AT TT FF	FR-YDS	BP	BF	G BXP
Javson DiManche		. 8	6 14 0	0-0	1		0 0

o.rt. Conditor				0 0	0 0	٠	•	0 0
SPECIAL TEAMS*	ST	ΑT	TT	FF	FR-YDS	BP	BFG	BXP
Jayson DiManche		6	14	0	0-0	1	0	0
Cedric Peerman		1	12	0	0-0	0	0	0
Shawn Williams	7	3	10	0	0-0	0	0	0
Vincent Rey		4	10	0	0-0	0	0	0
Reggie Nelson		1	6	0	0-0	0	0	0
J.K. Schaffer		1	6	0	0-0	0	0	0
Orson Charles		2	6	0	0-0	0	0	0
Andrew Hawkins		0	3	0	0-0	0	0	0
Dre Kirkpatrick			3	0	0-0	0	0	0
Mike Nugent		0	3	0	0-0	0	0	0
Marvin Jones		1	3	0	0-0	0	0	0
Chris Lewis-Harris		1	3	0	0-0	0	0	0
Alex Smith		1	3	0	0-0	0	0	0
Taylor Mays		1	2	0	1-0	0	0	0
Michael Boley		2	2	0	0-0	0	0	0
Brandon Ghee		0	1	0	0-0	0	0	0
Clark Harris		0	1	0	0-0	0	0	0
Adam Jones		0	1	0	0-0	0	0	0
Jeromy Miles		0	1	0	0-0	0	0	0
Ryan Whalen		0	1	0	0-0	0	0	0
Tony Dye			1	0	0-0	0	0	0
Carlos Dunlap	0	0	0	0	0-0	0	2	0

MISCELLANEOUS DEFENSE*	ST	ΑT	TT	FF	FR-YDS
Tyler Eifert	5	0	5	0	0-0
A.J. Green	3	0	3	0	0-0
BenJarvus Green-Ellis	2	0	2	0	0-0
Marvin Jones	2	0	2	0	0-0
Mohamed Sanu	2	0	2	0	0-0
Andre Smith	2	0	2	0	0-0
Andrew Whitworth	2	0	2	0	0-0
Clint Boling	1	1	2	0	0-0
Andy Dalton	1	1	2	0	0-0
Giovani Bernard	1	0	1	0	0-0
Jermaine Gresham	1	0	1	0	0-0
Andrew Hawkins	1	0	1	0	0-0
Dane Sanzenbacher	1	0	1	0	0-0
Kevin Zeitler	1	0	1	0	0-0

PASSING A	ATT	CMP	YDS	CMP%	YDS/ATT	TD	TD%	INT	INT%	LG	SKD-YDS	RAT
Andy Dalton	586	363	4293	61.9	7.33	33	5.6	20	3.4	82t	29-182	88.8
Mohamed Sanu	1	1	25	100.0	25.00	0	0.0	0	0.0	25	0-0	118.8
BENGALS	587	364	4318	62.0	7.36	33	5.6	20	3.4	82t	29-182	89.0
OPPONENTS	614	362	3623	59.0	5.90	22	3.6	20	3.3	74t	43-279	74.2

^{*} NOTE: All defensive statistics above are press box statistics produced at the games.

PORTION	I OF I EAR	M HIS TORY SEC	TION FOR POSTS	SEASON STATS)
DATE	W-L	SCORE	OPPONENT	ATTENDANCE
9-7	W	23-16	at Baltimore	70,925
9-14	W	24-10	ATLANTA	58,574
9-21	W	33-7	TENNESSEE	56,743
9-28			— BYE —	
10-5	L	17-43	at New England	68,756
10-12	T	37-37 (OT)	CAROLINĂ	57,053
10 10	1	0.27 ` ′	at Indiananalia	66 530

HEAD COACH: MARVIN LEWIS (BENGALS WERE WILD CARD QUALIFIER; SEE POSTSEASON

10-12 10-19 10-26 11-2 11-6 11-16 11-23 11-30 12-7 12-14 12-22 12-28	T W W L W W L	37-37 (OT) 0-27 27-24 33-23 3-24 27-10 22-13 14-13 21-42 30-0 37-28 17-27	CAROLINA at Indianapolis BALTIMORE JACKSONVILLE CLEVELAND at New Orleans at Houston at Tampa Bay PITTSBURGH at Cleveland DENVER at Pittsburgh	57,053 66,539 55,711 60,057 65,871 73,073 71,777 56,340 65,512 67,431 66,107 64,697
TEAM S			BENGALS	OPPONENTS
Rushing Passing Penalty 3rd Dov 3rd Dov	yn: Made- <i>i</i>	4tt		337 105 197 35 79-215 36.7 10-19
POSSESSI TOTAL NE	ON AVG T YARDS.		53.8 30:04 5568	52.6 29:56 5749
Total Pi Avg. Pe	ays r Play		348.0	359.3 1067 5.4
Avg. Pe Total R	er Game ushes		2147 134.2 492	1861 116.3 439
Avg. Pe Sacked	er Game -Yards Los	st	3421 213.8 23-130	3888 243.0 20-125
AttCor Comple	mpletions . tion Pct			4013 608-365 60.0
PUNTS-AV Net Pur	Gnting Avg		73-46.8 42.1	20 75-43.7 36.0
			102-812	105-876 15-6

BENGALS OPPONENTS				7 112 7 65			3 3	365 344
SCORING	TD	TD-R	TD-P	TD-Rt	K-PAT	FG	s	PTS
Mike Nugent		0	0	0	39-39	26-33	0	117
Jeremy Hill	9	9	0	0	_	_	0	54
Giovani Bernard	7	5	2	0	_	_	0	42
A.J. Green	6	0	6	0	_	_	0	36
Mohamed Sanu	5	0	5	0	_	_	0	32
Andy Dalton	5	4	1	0	_	_	0	30
Jermaine Gresham	5	0	5	0	_	_	0	30
Rex Burkhead	1	1	0	0	_	_	0	6
Dre Kirkpatrick	1	0	0	1	_	_	0	6
Brandon Tate	1	0	1	0	_	_	0	6
Geno Atkins	0	0	0	0	_	_	1	2
Taylor Mays	0	0	0	0	_	_	1	2
(team)	0	0	0	0	_	_	1	2
BENGALS	.40	19	20	1	39-39	26-33	3	365
OPPONENTS	.38	16	18	4	34-34	26-32	0	344

..40

.19

.20

1 2 3 4 OT

38

16 18

TOUCHDOWNS

Rushing

Passing

Returns . SCORE BY PERIODS

Two-point conversions: Sanu 1 (1 P). BENGALS 1-1 (0-0 R, 1-1 P), OPPONENTS 2-4 (1-2 R, 1-2 P).

Fumbles-lost: Jeremy Hill 5-2, Andy Dalton 3-2, A.J. Green 3-2, Jermaine Gresham 3-0, Brandon Tate 2-1, Jason Campbell 1-1, Dane Sanzenbacher 1-1, Adam Jones 1-0, Cedric Peerman 1-0. BENGALS 20-9, OPPONENTS 15-6.

		14	_				
RUSHING		ATT	YDS	-	AVG	LG	TD
Jeremy Hill		222	1124		5.1	85t	9
Giovani Bernard			680		4.0	89t	5
Andy Dalton		60	169		2.8	20t	4
Mohamed Sanu			51		7.3	26	0
Cedric Peerman			43		2.9	21	0
James Wright Rex Burkhead		3	30 27		10.0	13 10t	0 1
Brandon Tate			21		7.0	12	0
A.J. Green			2		1.0	5	0
Jason Campbell		1	1		1.0	1	Ö
Ryan Hewitt		1	0		0.0	0	0
Dane Sanzenbacher		1	-1		-1.0	-1	0
BENGALS			2147		4.4	89t	19
OPPONENTS		439	1861		4.2	53	16
RECEIVING		REC	YDS	- 1	٩VG	LG	TD
A.J. Green		69	1041		15.1	81t	6
Jermaine Gresham		62	460		7.4	23	5 5
Mohamed Sanu			790		14.1	76t	5
Giovani Bernard			349		8.1	46	2
Jeremy Hill			215		8.0	38	0
Brandon Tate			193 86		11.4 8.6	50 19	1
Dane Sanzenbacher			105		11.7	26	0
Rex Burkhead			49		7.0	15	Ö
Greg Little			69		11.5	21	Ō
James Wright		5	91		18.2	30	0
Kevin Brock			21		4.2	10	0
Tyler Eifert		3	37		12.3	20	0
Cedric Peerman		3	27		9.0	17 18t	0 1
Andy Dalton BENGALS			18 3551		11.0	81t	20
OPPONENTS			4013		11.0	94t	18
INTERCEPTIONS		NO	YDS	- 1	AVG	LG	TD
				•			
Reggie Nelson			30		7.5	31	0
George Iloka		3	30 58		7.5 19.3	28	0
George Iloka Dre Kirkpatrick		3	30 58 32		7.5 19.3 10.7	28 30t	0 1
George Iloka Dre Kirkpatrick Adam Jones		3 3	30 58 32 23		7.5 19.3 10.7 7.7	28	0 1 0
George Iloka Dre Kirkpatrick		3 3 3	30 58 32		7.5 19.3 10.7 7.7 3.0 6.0	28 30t 12	0 1
George Iloka Dre Kirkpatrick Adam Jones Emmanuel Lamur Dane Sanzenbacher Rey Maualuga		3 3 2 1	30 58 32 23 6 6		7.5 19.3 10.7 7.7 3.0 6.0 4.0	28 30t 12 5 6 4	0 1 0 0 0
George Iloka Dre Kirkpatrick Adam Jones Emmanuel Lamur Dane Sanzenbacher Rey Maualuga Terence Newman		3 3 2 1	30 58 32 23 6 6 4		7.5 19.3 10.7 7.7 3.0 6.0 4.0 3.0	28 30t 12 5 6 4 3	0 1 0 0 0 0
George Iloka Dre Kirkpatrick Adam Jones Emmanuel Lamur Dane Sanzenbacher Rey Maualuga Terence Newman Robert Geathers		3 3 2 1 1	30 58 32 23 6 6 4 3		7.5 19.3 10.7 7.7 3.0 6.0 4.0 3.0 2.0	28 30t 12 5 6 4 3	0 1 0 0 0 0 0
George Iloka Dre Kirkpatrick Adam Jones Emmanuel Lamur Dane Sanzenbacher Rey Maualuga Terence Newman Robert Geathers Leon Hall		3 3 2 1 1	30 58 32 23 6 6 4 3 2		7.5 19.3 10.7 7.7 3.0 6.0 4.0 3.0 2.0 -3.0	28 30t 12 5 6 4 3 2	0 1 0 0 0 0 0
George Iloka Dre Kirkpatrick Adam Jones Emmanuel Lamur Dane Sanzenbacher Rey Maualluga Terence Newman Robert Geathers Leon Hall BENGALS		3 3 2 1 1 1	30 58 32 23 6 6 4 3 2 -3		7.5 19.3 10.7 7.7 3.0 6.0 4.0 3.0 2.0 -3.0 8.1	28 30t 12 5 6 4 3 2 -3 31	0 1 0 0 0 0 0 0
George Iloka Dre Kirkpatrick Adam Jones Emmanuel Lamur Dane Sanzenbacher Rey Maualluga Terence Newman Robert Geathers Leon Hall BENGALS OPPONENTS		3 3 2 1 1 1 1	30 58 32 23 6 6 4 3 2 -3 161 348		7.5 19.3 10.7 7.7 3.0 6.0 4.0 3.0 2.0 -3.0 8.1 20.5	28 30t 12 5 6 4 3 2 -3 31 80	0 1 0 0 0 0 0 0 0 0
George Iloka Dre Kirkpatrick Adam Jones Emmanuel Lamur Dane Sanzenbacher Rey Maualluga Terence Newman Robert Geathers Leon Hall BENGALS OPPONENTS PUNTING NO	YDS	3 3 2 1 1 1 1 1 1 1	30 58 32 23 6 6 4 3 2 -3 161 348	ТВ	7.5 19.3 10.7 7.7 3.0 6.0 4.0 3.0 2.0 -3.0 8.1 20.5	28 30t 12 5 6 4 3 2 -3 31 80	0 1 0 0 0 0 0 0 0 1 2 BLK.
George Iloka Dre Krikpatrick Adam Jones Emmanuel Lamur Dane Sanzenbacher Rey Maualuga Terence Newman Robert Geathers Leon Hall BENGALS OPPONENTS PUNTING NO Kevin Huber	YDS 3419	3 3 1 1 1 1 1 1 1 17 AVG	30 58 32 23 6 6 4 3 2 -3 161 348 NET	TB 6	7.5 19.3 10.7 7.7 3.0 6.0 4.0 3.0 2.0 -3.0 8.1 20.5 IN-20	28 30t 12 5 6 4 3 2 -3 31 80 D LG	0 1 0 0 0 0 0 0 0 1 2 BLK.
George Iloka Dre Kirkpatrick Adam Jones Emmanuel Lamur Dane Sanzenbacher Rey Maualuga Terence Newman Robert Geathers Leon Hall BENGALS OPPONENTS PUNTING NO Kevin Huber	YDS 3419 3419	3 3 1 1 1 1 1 1 1 1 1 1 1 1	30 58 32 23 6 6 4 3 2 -3 161 348 NET 42.1	TB 6 6 6	7.5 19.3 10.7 7.7 3.0 6.0 4.0 3.0 2.0 -3.0 8.1 20.5 IN-20	28 30t 12 5 6 4 3 2 -3 31 80 D LG	0 1 0 0 0 0 0 0 0 1 2 BLK.
George Iloka Dre Kirkpatrick Adam Jones Emmanuel Lamur Dane Sanzenbacher Rey Maualluga Terence Newman Robert Geathers Leon Hall BENGALS OPPONENTS PUNTING NO Kevin Huber	YDS 3419 3419 3277	3 3 1 1 1 1 1 17 AVG 46.8 46.8 43.7	30 58 32 23 6 6 4 3 2 -3 161 348 NET 42.1 42.1 36.0	TB 6 6 7	7.5 19.3 10.7 7.7 3.0 6.0 4.0 3.0 2.0 -3.0 8.1 20.5 IN-20	28 30t 12 5 6 4 3 2 -3 31 80 D LG 7 69 7 69 7 7	0 1 0 0 0 0 0 0 1 2 BLK. 0
George Iloka Dre Kirkpatrick Adam Jones Emmanuel Lamur Dane Sanzenbacher Rey Maualuga Terence Newman Robert Geathers Leon Hall BENGALS OPPONENTS PUNTING NO Kevin Huber 33 OPPONENTS 73 OPPONENTS 75 PUNT RETURNS	YDS 3419 3419 3277 NO	3 3 2 1 1 1 1 17 AVG 46.8 46.8 43.7 FC	30 58 32 23 6 6 4 3 2 -3 161 348 NET 42.1 42.1 42.1 42.1 YDS	TB 6 6 7 7 3	7.5 19.3 10.7 7.7 3.0 6.0 4.0 3.0 2.0 -3.0 8.1 20.5 IN-20 27 19	28 30t 12 5 6 4 3 2 -3 31 80 D LG 7 69 7 69 7 4 LG	0 1 0 0 0 0 0 0 1 2 BLK. 0 0 1 TD
George Iloka Dre Kirkpatrick Adam Jones Emmanuel Lamur Dane Sanzenbacher Rey Maualluga Terence Newman Robert Geathers Leon Hall BENGALS OPPONENTS PUNTING NO Kevin Huber 73 BENGALS	YDS 3419 3419 3277 NO	3 3 2 1 1 1 1 17 AVG 46.8 46.8 43.7 FC	30 58 32 23 6 6 4 3 2 -3 161 348 NET 42.1 42.1 36.0 YDS	TB 6 6 7 7 3 5 5	7.5 19.3 10.7 7.7 3.0 6.0 4.0 2.0 2.0 2.0 5 IN-20 27 19 AVG	28 30t 12 5 6 4 3 2 2 -3 31 80 LG 7 69 7 69 7 47	0 1 0 0 0 0 0 0 1 2 BLK. 0 0 1 1
George Iloka Dre Kirkpatrick Adam Jones Emmanuel Lamur Dane Sanzenbacher Rey Maualuga Terence Newman Robert Geathers Leon Hall BENGALS OPPONENTS PUNTING NO Kevin Huber	YDS 3419 3419 3277 NO 22	3 3 2 1 1 1 1 17 AVG 46.8 46.8 43.7 FC	30 58 32 23 6 6 4 3 2 -3 161 348 NET 42.1 42.1 36.0 YDS	TB 6 6 7 7 3 5 5 4	7.5 19.3 10.7 7.7 3.0 6.0 4.0 2.0 -3.0 8.1 20.5 IN-20 27 19 AVG 12.0 9.7	28 30t 12 5 6 4 3 2 -3 31 80 LG 7 69 7 69 7 47 49	0 1 0 0 0 0 0 0 1 2 BLK. 0 0 1 TD
George Iloka Dre Kirkpatrick Adam Jones Emmanuel Lamur Dane Sanzenbacher Rey Maualluga Terence Newman Robert Geathers Leon Hall BENGALS OPPONENTS PUNTING NO Kevin Huber	YDS 3419 3419 3277 NO 	3 3 2 1 	30 58 32 23 6 6 4 3 2 -3 161 348 NET 42.1 42.1 36.0 YDS 265 174 439	TB 6 6 7 7 5 14 9	7.5 19.3 10.7 7.7 3.0 6.0 4.0 3.0 2.0 -3.0 8.1 20.5 IN-20 27 27 15 AVG 12.0 9.7 11.0	28 30t 12 5 6 4 3 2 -3 31 80 0 LG 7 69 7 69 7 69 7 49 49	0 1 0 0 0 0 0 0 1 2 BLK. 0 0 1 TD
George Iloka Dre Kirkpatrick Adam Jones Emmanuel Lamur Dane Sanzenbacher Rey Maualuga Terence Newman Robert Geathers Leon Hall BENGALS OPPONENTS PUNTING NO Kevin Huber 33 OPPONENTS 75 PUNT RETURNS Adam Jones Brandon Tate BENGALS OPPONENTS OPPONENTS	YDS 3419 3419 3277 NO 	3 3 3 3 2 2 1 1 1 1 1 1 1 1 1 1 1 1 1 1	30 58 32 23 6 6 6 4 4 3 3 2 2 -3 -3 11 11 13 48 42.1 42.1 36.0 YDS 17 44 43 2 2 2 2 2 3 4 4 4 4 4 4 1 4 1 4 1 4 1 4 1 4 1 4 1	TB 6 6 7 7 5 4 9 9 9 9 9 9 9 9 9 9 9 9 9 9 9 9 9 9	7.5 19.3 10.7 7.7 3.0 6.0 4.0 3.0 -3.0 8.1 20.5 IN-20 27 15 15 AVG 9.7 11.0 7.5	28 30t 12 5 6 4 3 2 -3 3 31 80 LG 7 69 7 69 7 47 49 49 71t	0 1 0 0 0 0 0 0 0 0 1 2 2 BLK. 0 1 1 TD 0 0 0 1
George Iloka Dre Kirkpatrick Adam Jones Emmanuel Lamur Dane Sanzenbacher Rey Maualuga Terence Newman Robert Geathers Leon Hall BENGALS OPPONENTS PUNTING NO Kevin Huber 33 OPPONENTS 75 PUNT RETURNS Adam Jones Brandon Tate BENGALS OPPONENTS KICKOFF RETURN	YDS 3419 3419 3277 NO	33333	30 58 32 23 6 6 6 4 4 3 3 2 2 -3 -3 161 348 42.1 42.1 42.1 36.0 7 YDS 265 177 433 226 YDS	TB 6 6 7 7 5 5 4 9 9 5 5 7	7.5 19.3 10.7 7.7 3.0 6.0 4.0 3.0 2.0 -3.0 8.1 20.5 IN-20 19.7 11.0 7.5 AVG	28 30t 12 5 6 4 3 3 2 2 -3 3 180 0 LG 7 69 9 74 LG LG LG LG LG LG LG LG LG LG LG LG LG	0 1 0 0 0 0 0 0 0 0 1 2 BLK. 0 0 1 1 TD
George Iloka Dre Kirkpatrick Adam Jones Emmanuel Lamur Dane Sanzenbacher Rey Maualluga Terence Newman Robert Geathers Leon Hall BENGALS OPPONENTS PUNTING NO Kevin Huber 73 BENGALS 73 OPPONENTS 75 PUNT RETURNS Adam Jones BENGALS OPPONENTS KICKOFF RETURN Adam Jones	YDS 3419 3277 NO	3332111111111	30 58 32 23 66 4 4 33 2 -3 -3 -161 348 NET 42.1 42.1 36.0 YDS 17/ 43 226 YDS 844	TB 6 6 7 7 5 4 9 6 5 7	7.5 19.3 10.7 7.7 3.0 6.0 4.0 3.0 2.0 -3.0 2.7 27 15 IN-20 9.7 11.0 7.5 AVG 31.3	28 30t 12 5 6 4 4 3 3 2 3 31 80 D LG 7 69 9 74 LG 47 49 971t LG 97	0 1 0 0 0 0 0 0 0 1 2 BLK. 0 0 1 1 TD 0 0
George Iloka Dre Kirkpatrick Adam Jones Emmanuel Lamur Dane Sanzenbacher Rey Maualuga Terence Newman Robert Geathers Leon Hall BENGALS OPPONENTS PUNTING NO Kevin Huber 73 BENGALS 73 OPPONENTS 75 PUNT RETURNS Adam Jones BENGALS OPPONENTS KICKOFF RETURN Adam Jones KICKOFF RETURN Adam Jones Brandon Tate Brandon Tate	YDS 3419 3419 3277 NO 222 330 340 340 340 340 340 340 340 340 340	3332111111111	30 58 32 23 6 6 6 6 4 4 3 3 161 36.0 NET 42.1 42.1 36.0 YDS 268 177 43.22 22 27 YDS	TB 6 6 7 7 5 4 9 9 9 9 9 9 9 9 9 9 9 9 9 9 9 9 9 9	7.5 19.3 10.7 7.7 3.0 6.0 4.0 3.0 2.0 -3.0 2.7 27 15 IN-20 9.7 11.0 7.5 AVG 31.3 22.1	28 30t 12 5 6 4 3 3 2 2 3 31 80 0 LG 7 69 9 74 49 49 71t LG LG 97 31	0 1 1 0 0 0 0 0 0 0 1 1 2 BLK. 0 0 0 1 1 TD 0 0 1 1 TD 0 0 0 0 0 0 0 0 0 0 0 0 0 0 0 0 0 0
George Iloka Dre Kirkpatrick Adam Jones Emmanuel Lamur Dane Sanzenbacher Rey Maualuga Terence Newman Robert Geathers Leon Hall BENGALS OPPONENTS PUNTING NO Kevin Huber 33 OPPONENTS 73 OPPONENTS 75 PUNT RETURNS Adam Jones Brandon Tate BENGALS OPPONENTS KICKOFF RETURN Adam Jones Brandon Tate BENGALS BENGALS BENGALS BENGALS BENGALS BENGALS BENGALS BENGALS BENGALS BENGALS BENGALS BENGALS BENGALS BENGALS BENGALS BENGALS BENGALS	YDS 3419 3277 NO	33 33 22 31 1 1 1 1 1 1 1 1 1 1 1 1 1 1	30 58 32 23 3 6 6 6 6 4 4 3 3 2 2 -3 -3 161 13 48 42.1 42.1 36.0 YDS 266 YDS 27 47 43 22 27 43 27 43 43 44 43 43 43 43 43 43 43 43 43 43	TB 6 6 7 7 5 4 4 9 6 5 7	7.5 19.3 10.7 7.7 3.0 6.0 4.0 3.0 2.0 -3.0 8.1 20.5 IN-2C 15 AVG 9.7 11.0 7.5 AVG 31.3 22.1 27.6	28 30t 12 5 6 4 4 3 3 11 80 0 LG 47 49 49 71t LG 97 31 97 19	0 1 0 0 0 0 0 0 1 2 BLK. 0 0 1 1 TD
George Iloka Dre Kirkpatrick Adam Jones Emmanuel Lamur Dane Sanzenbacher Rey Maualuga Terence Newman Robert Geathers Leon Hall BENGALS OPPONENTS PUNTING NO Kevin Huber 33 OPPONENTS 75 PUNT RETURNS Adam Jones Brandon Tate BENGALS OPPONENTS KICKOFF RETURN Adam Jones Brandon Tate BENGALS OPPONENTS KICKOFF RETURN Adam Jones Brandon Tate BENGALS OPPONENTS OPPONENTS BENGALS OPPONENTS OPPONENTS	YDS 3419 3419 3277 NO	3332111112017 AVG 46.8 43.7 FC 1 14 15 15 15 NO27184544	30 58 32 23 3 6 6 6 6 4 4 3 3 2 2 -3 -3 161 13 48 42.1 42.1 42.1 42.1 42.1 42.1 42.1 43.2 226 43 43 226 44 44.1 43.2 43.2 43.2 43.2 43.2 43.2 43.2 43.2	TB 6 6 7 5 1 1 1 1 1 1 1 1 1 1 1 1 1 1 1 1 1 1	7.5 19.3 10.7 7.7 3.0 6.0 4.0 2.0 -3.0 8.1 20.5 IN-20 15 AVG 12.0 9.7 11.0 7.5 AVG 31.3 22.1 27.6 25.5	28 30t 122 5 6 6 4 4 3 3 1 1 80 0 LG 7 69 9 74 LG 47 7 1 1 LG 97 7 7 7 7 7 7 7 7 7 7 7 7 7 7 7 7 7 7	0 1 0 0 0 0 0 0 0 1 2 BLK. 0 0 0 1 1 TD 0 0 0 0 0 0 0 1 1 1 1 1 1 1 1 1 1 1 1
George Iloka Dre Kirkpatrick Adam Jones Emmanuel Lamur Dane Sanzenbacher Rey Maualuga Terence Newman Robert Geathers Leon Hall BENGALS OPPONENTS PUNTING NO Kevin Huber 73 OPPONENTS 75 PUNT RETURNS Adam Jones Brandon Tate BENGALS OPPONENTS KICKOFF RETURN Adam Jones Brandon Tate BENGALS OPPONENTS KICKOFF RETURN Adam Jones Brandon Tate BENGALS OPPONENTS FIELD GOALS	YDS 3419 3419 3277 NO	333321111112017 AVG 46.8 43.7 FC 1 14 15 15 15 NO271844 49 20 20 20 20 20 20 20 20 20 20 20 20 20	300 588 322 233 66 66 66 64 43 32 23 1611 3488 42.1 36.0 YDS 266 177 432 226 YDS 8444 397 1241 1123 0-29	TB 6 6 7 7 5 5 5 5 5 5 5 5 5 5 5 5 5 5 5 5	7.5 19.3 10.7 7.7 3.0 4.0 4.0 3.0 2.0 -3.0 8.1 20.5 IN-20 27 27 11.0 7.5 AVG 31.3 322.1 27.6 25.5	28 30t 122 5 6 6 4 4 3 3 3 1 80 0 LG 7 69 9 74 LG 479 11 19 77 77 31 97 77 740-49	0 1 0 0 0 0 0 0 0 1 2 BLK. 0 0 0 1 1 TD 0 0 0 0 0 0 0 0 1 1 1 0 0 0 0 0 0 0 0
George Iloka Dre Kirkpatrick Adam Jones Emmanuel Lamur Dane Sanzenbacher Rey Maualluga Terence Newman Robert Geathers Leon Hall BENGALS OPPONENTS PUNTING NO Kevin Huber 73 BENGALS 73 OPPONENTS 75 PUNT RETURNS Adam Jones BENGALS OPPONENTS KICKOFF RETURN Adam Jones BENGALS OPPONENTS KICKOFF RETURN Adam Jones BENGALS OPPONENTS KICKOFF RETURN Adam Jones BENGALS OPPONENTS FIELD GOALS Mike Nugent	YDS 3419 3277 NO	33 33 33 33 34 34 35 35 35 35 35 35 35 35 35 35 35 35 35	30 58 32 23 33 6 6 6 4 4 3 3 161 348 NET 42.1 36.0 YDS 265 177 433 226 YDS 844 397 1241 1123 66-66	TB 6 6 7 7 5 1 1 1 1 1 1 1 1 1 1 1 1 1 1 1 1 1	7.5 19.3 10.7 7.7 3.0 4.0 4.0 3.0 2.0 -3.0 8.1 20.5 IN-20 27 27 11.0 7.5 AVG 31.3 322.1 227.6 225.5	28 30t 122 5 6 6 4 3 3 2 2 -3 31 80 0 LG 7 69 9 7 74 49 49 71t LG 97 77 77 740-49 10-12	0 1 0 0 0 0 0 0 0 1 1 2 2 BLK. 0 0 0 1 1 TD 0 0 0 0 1 1 1 0 0 0 0 1 1 1 1 0 0 0 0
George Iloka Dre Kirkpatrick Adam Jones Emmanuel Lamur Dane Sanzenbacher Rey Maualluga Terence Newman Robert Geathers Leon Hall BENGALS DPPONENTS PUNTING NO Kevin Huber 73 DPPONENTS 73 OPPONENTS 75 PUNT RETURNS Adam Jones BENGALS OPPONENTS KICKOFF RETURN Adam Jones BENGALS OPPONENTS FIELD GOALS Mike Nugent BENGALS PIELD GOALS	YDS 3419 3277 NO	33332111117 AVG 46.8 46.8 43.7 FC 1 14 15 15 NO1845494949 0 0	30 58 32 23 6 6 6 4 4 3 3 161 348 42.1 42.1 36.0 YDS 266 YDS 844 433 226 YDS	TB 6 6 7 5 4 9 6 5 10-11 10-11 10-1	7.5 19.3 10.7 7.7 3.0 4.0 3.0 2.0 -3.0 20.5 IN-2C 27 15 AVG 12.0 9.7 11.0 7.5 AVG 31.3 32.1 22.1 22.5 5	28 30t 122 5 6 6 4 3 3 2 2 -3 3 3 80 0 LG 7 69 9 74 49 49 77tt LG 97 7 15 LG 97 7 15 LG 10-12 10-12 10-12	0 1 1 0 0 0 0 0 0 1 2 2 BLK. 0 0 1 1 TD 0 0 0 1 1 TD 0 0 0 0 1 1 TD 0 0 0 0 0 0 0 0 0 0 0 0 0 0 0 0 0 0
George Iloka Dre Kirkpatrick Adam Jones Emmanuel Lamur Dane Sanzenbacher Rey Maualluga Terence Newman Robert Geathers Leon Hall BENGALS OPPONENTS PUNTING NO Kevin Huber 73 BENGALS 73 OPPONENTS 75 PUNT RETURNS Adam Jones Brandon Tate BENGALS OPPONENTS KICKOFF RETURN Adam Jones Brandon Tate BENGALS OPPONENTS FIELD GOALS Mike Nugent BENGALS OPPONENTS Mike Nugent BENGALS OPPONENTS	YDS 3419 3419 3277 NO	333321111117 AVG 46.8 46.8 43.7 FC 1 14 15 151 NO27184549 0 0 0 1	30 58 32 23 6 6 6 4 4 3 3 161 348 42.1 36.0 YDS 266 177 433 226 YDS 844 1123 29-29 6-6 6-6 7-7	TB 6 6 7 7 5 1 10-11 10-11 8-	7.5 19.3 10.7 7.7 3.0 6.0 4.0 3.0 8.1 20.5 IN-20 27 15 AVG 31.3 22.1 27.5 4 VG 31.3 22.5 5	28 30t 12 5 6 4 4 3 3 2 2 3 31 80 0 LG 97 76 99 74 49 49 77tt LG 97 77 40-49 10-12 7-11	0 1 1 0 0 0 0 0 0 1 2 2 BLK. 0 0 0 1 1 TD 0 0 0 0 1 1 TD 0 0 0 0 0 0 0 0 0 0 0 0 0 0 0 0 0 0
George Iloka Dre Kirkpatrick Adam Jones Emmanuel Lamur Dane Sanzenbacher Rey Maualuga Terence Newman Robert Geathers Leon Hall BENGALS OPPONENTS PUNTING NO Kevin Huber 73 BENGALS 73 OPPONENTS 75 PUNT RETURNS Adam Jones BENGALS OPPONENTS KICKOFF RETURN Adam Jones KICKOFF RETURN Adam Jones BENGALS OPPONENTS FIELD GOALS Mike Nugent BENGALS OPPONENTS FIELD GOALS Mike Nugent BENGALS OPPONENTS	YDS 3419 3419 3277 NO	333333211	30 58 32 23 6 6 6 4 4 3 3 161 348 42.1 42.1 36.0 YDS 266 YDS 844 433 226 YDS 844 1123 1241 1123 66-66 66-66	TB 6 6 7 7 5 4 9 9 9 10 -11 10 -1 8 -	7.5 19.3 10.7 7.7 3.0 4.0 3.0 2.0 -3.0 8.1 20.5 IN-2C 15 12.0 9.7 11.0 9.7 11.0 9.7 15 12.7 15 12.7 15 15 16 16 17 17 18 18 18 18 18 18 18 18 18 18 18 18 18	28 30t 12 5 6 6 4 3 3 2 2 3 31 80 0 7 69 7 69 7 7 49 49 771t LG 97 7 40-49 10-12 10-12 7-11	0 1 1 0 0 0 0 0 0 1 2 2 BLK. 0 0 0 1 1 TD 0 0 0 0 0 1 1 TD 0 0 0 0 0 0 0 0 0 0 0 0 0 0 0 0 0 0
George Iloka Dre Kirkpatrick Adam Jones Emmanuel Lamur Dane Sanzenbacher Rey Maualluga Terence Newman Robert Geathers Leon Hall BENGALS OPPONENTS PUNTING NO Kevin Huber 73 BENGALS 73 OPPONENTS 75 PUNT RETURNS Adam Jones Brandon Tate BENGALS OPPONENTS KICKOFF RETURN Adam Jones Brandon Tate BENGALS OPPONENTS FIELD GOALS Mike Nugent BENGALS OPPONENTS Mike Nugent BENGALS OPPONENTS	YDS 3419 3419 3277 NO	333333211	30 58 32 23 6 6 6 4 4 3 3 161 348 42.1 42.1 36.0 YDS 266 YDS 844 433 226 YDS 844 1123 1241 1123 66-66 66-66	TB 6 6 7 7 5 4 9 9 9 10 -11 10 -1 8 -	7.5 19.3 10.7 7.7 3.0 4.0 3.0 2.0 -3.0 8.1 20.5 IN-2C 15 12.0 9.7 11.0 9.7 11.0 9.7 15 12.7 15 12.7 15 15 16 16 17 17 18 18 18 18 18 18 18 18 18 18 18 18 18	28 30t 12 5 6 6 4 3 3 2 2 3 31 80 0 7 69 7 69 7 7 49 49 771t LG 97 7 40-49 10-12 10-12 7-11	0 1 1 0 0 0 0 0 0 1 1 2 2 BLK. 0 0 0 1 1 TD 0 0 0 0 1 1 TD 0 0 0 0 0 0 0 0 0 0 0 0 0 0 0 0 0 0

Opponents: (55WR, 38G), (46G), (40WR, 44WR), (48G, 19G, 23G, 47G, 35G), (39G, 38WR, 44G, 36G), (23G, 50G), (45G, 50G, 53G), (25G), (32G, 44WR), (31G), (36G, 25G), (32G, 42G), (22G, 44G), (—), (49WL), (29G, 25G). (37G, 49G, 23G), (39G, 50WR).

	USUAL STARTERS								
OFFENSE		DEFE	ENSE						
WR	A.J. Green	LDE	Carlos Dunlap						
LOT	Andrew Whitworth	NT	Domata Peko						
LG	Clint Boling	DT	Geno Atkins						
С	Russell Bodine	RDE	Wallace Gilberry						
RG	Kevin Zeitler	SLB	Emmanuel Lamur						
ROT	Andre Smith	MLB	Rey Maualuga						
TE	Jermaine Gresham	WLB	Vincent Rey						
H-B	Ryan Hewitt	LCB	Terence Newman						
WR	Mohamed Sanu	RCB	Leon Hall						
QB	Andy Dalton	SS	George Iloka						
НВ	Giovani Bernard Jeremy Hill	FS	Reggie Nelson						

DEFENSE*	ST.	ΑT	TT	SKS-YDS	INT-YDS	PD	FF	FR	-YDS
Vincent Rey	61	60	121	0-0	0-0	5	0		0-0
Reggie Nelson		32	92	1.5-12.5	4-30	13	0		0-0
Emmanuel Lamur			90	0-0	2-6	7	0		0-0
George Iloka	48	26	74	0-0	3-58	10	0		0-0
Terence Newman4	47	24	71	0-0	1-3	14	0		0-0
Leon Hall	48	19	67	0-0	1-(-3)	8	0		0-0
Carlos Dunlap	40	26	66	8-49.5	Ò-Ó	5	2		1-0
Adam Jones	51	12	63	0-0	3-23	11	0		1-0
Rey Maualuga	33	26	59	0-0	1-4	4	0		0-0
Wallace Gilberry	19	29	48	1.5-8.5	0-0	2	0		1-0
Domata Peko	26	20	46	1-0	0-0	0	0		0-0
Geno Atkins	20	14	34	3-23.5	0-0	1	1		0-0
Vontaze Burfict	15	14	29	0-0	0-0	2	1		1-0
Robert Geathers	10	11	21	1-7	1-2	3	0		0-0
Brandon Thompson	10	11	21	1-9	0-0	0	0		0-0
Devon Still	11	8	19	0-0	0-0	0	0		0-0
Dre Kirkpatrick	12	2	14	0-0	3-32	7	0		0-0
Nico Johnson	.7	4	11	0-0	0-0	0	0		0-0
Darqueze Dennard		1	7	1-3	0-0	1	0		0-0
Jayson DiManche		3	7	0-0	0-0	0	0		0-0
Margus Hunt		2	6	1-6	0-0	1	0		0-0
Marquis Flowers	.3	2	5	0-0	0-0	1	0		0-0
Will Clarke		1	3	0-0	0-0	0	0		1-0
Taylor Mays			3	1-6	0-0	0	0		0-0
Shawn Williams	.0	1	1	0-0	0-0	0	0		0-0
Dane Sanzenbacher	.0	0	0	0-0	1-6	1	0		0-0
SPECIAL TEAM	IS	*	ST A	AT TT FF	FR-YDS	BP	BI	-G	BXP
Cedric Peerman			14	1 15 0	0-0	0		0	0

SPECIAL TEAMS*	ST	ΑT	П	FF	FR-YDS	BP	BFG	BXP
Cedric Peerman	14	1	15	0	0-0	0	0	0
Darqueze Dennard	8	2	10	0	0-0	0	0	0
Dre Kirkpatrick	8	1	9	0	0-0	0	0	0
Shawn Williams		3	9	0	1-0	0	0	0
Taylor Mays	5	1	6	0	0-0	1	0	0
James Wright	5	0	5	1	0-0	0	0	0
Rex Burkhead	1	3	4	0	0-0	0	0	0
Nico Johnson	1	3	4	0	0-0	0	0	0
Chris Carter	2	1	3	0	0-0	0	0	0
Jayson DiManche	2	1	3	1	0-0	0	0	0
Ryan Hewitt	2	1	3	0	0-0	0	0	0
Reggie Nelson		1	3	0	0-0	0	0	0
Marquis Flowers	1	2	3	0	0-0	0	0	0
Mike Nugent	1	1	2	0	0-0	0	0	0
Kevin Brock	1	0	1	0	0-0	0	0	0
Clark Harris	1	0	1	0	0-0	0	0	0
Margus Hunt		0	1	0	0-0	0	0	0
Emmanuel Lamur		0	1	0	0-0	0	0	0
Terence Newman	1	0	1	0	0-0	0	0	0

MISCELLANEOUS DEFENSE*	ST	ΑT	TT	FF	FR-YDS
Jeremy Hill	5	0	5	0	0-0
Giovani Bernard			2	1	0-0
Clint Boling	2	0	2	0	0-0
Andy Dalton	2	0	2	0	0-0
Mohamed Sanu	2	0	2	0	0-0
Brandon Tate	2	0	2	0	0-0
Marshall Newhouse			2	0	0-0
Kevin Brock	1	0	1	0	0-0
A.J. Green	1	0	1	0	0-0
Ryan Hewitt	1	0	1	0	0-0
Andre Smith	1	0	1	0	0-0
James Wright	1	0	1	0	0-0
Russell Bodine	0	1	1	0	0-0
Pay Burkhaad	Λ	1	1	Λ	0-0

PASSING	ATT	CMP	YDS	CMP%	YDS/ATT	TD	TD%	INT	INT%	LG	SKD-YDS	RAT
Andy Dalton	481	309	3398	64.2	7.06	19	4.0	17	3.5	81t	21-124	83.5
Jason Campbell	19	11	74	57.9	3.89	0	0.0	0	0.0	38	1-0	66.6
Mohamed Sanu	3	3	79	100.0	26.33	1	33.3	0	0.0	50	1-6	158.3
BENGALS	503	323	3551	64.2	7.06	20	4.0	17	3.4	81t	23-130	84.2
OPPONENTS	608	365	4013	60.0	6.60	18	3.0	20	3.3	94t	20-125	75.8

NOTE: All defensive statistics above are press box statistics produced at the games.

RECORD: 12-4-0

HEAD COACH: MARVIN LEWIS
(BENGALS WON AFC NORTH DIVISION; SEE POSTSEASON
PORTION OF TEAM HISTORY SECTION FOR POSTSEASON STATS)

PORTION OF TEAM HISTORY SECTION FOR POSTSEASON STATS)							
DATE	W-L	SCORE	OPPONENT	ATTENDANCE			
9-13	W	33-13	at Oakland	54,500			
9-20	W	24-19	SAN DIEGO	57,579			
9-27	W	28-24	at Baltimore	70,970			
10-4	W	36-21	KANSAS CITY	57,498			
10-11	W	27-24 (OT)	SEATTLE	65,004			
10-18 10-25	W	34-21	at Buffalo — BYE —	69,593			
11-1	W	16-10	at Pittsburgh	64,750			
11-5	W	31-10	CLEVELAND	65,816			
11-16	L	6-10	HOUSTON	61,381			
11-22	L	31-34	at Arizona	64,745			
11-29	W	31-7	ST. LOUIS	61,022			
12-6	W	37-3	at Cleveland	64,775			
12-13	L	20-33	PITTSBURGH	65,564			
12-20	W	24-14	at San Francisco				
12-28	L	17-20 (OT)		76,868			
1-3	W	24-16	BALTIMORE	57,254			
TEAM S	STATIS	TICS	BENGALS	OPPONENTS			
TOTAL FIF	RST DOW	NS	324	307			
Rushin	g		99				
			191				
Penalt	V		34	31			
3rd Do	wn: Made	-Att	81-201 86-				
3rd Do	wn Pct		40.3 39				

TOTAL FIRST DOWNS	324	307
Rushing	99	74
Passing		202
Penalty		31
3rd Down: Made-Att		86-218
3rd Down Pct		39.4
4th Down: Made-Att	7-12	9-20
4th Down Pct		45.0
POSSESSION AVG	30:41	29:19
TOTAL NET YARDS		5453
Avg. Per Game		340.8
Total Plays		1032
Avg. Per Play		5.3
NET YARDS RUSHING	1805	1477
Avg. Per Game		92.3
Total Rushes		344
NET YARDS PASSING		3976
Avg. Per Game	245.2	248.5
Sacked-Yards Lost		42-288
Gross Yards		4264
AttCompletions		646-415
Completion Pct		64.2
Had Intercepted		21
PUNTS-AVG		77-44.8
Net Punting Avg		77-38.9
PENALTIES-YARDS		116-1063
FUMBLES-BALLS LOST		11-7
TOUCHDOWNS		29
Rushing		8
Passing		18

BENGALS			9	90 126	92 1	08	3	419
OPPONENTS			3	37 70	76	93	3	279
SCORING	TD	TD-R	TD-P	TD-Rt	K-PAT	FG	s	PTS
Mike Nugent	0	0	0	0	48-49	23-28	0	117
Tyler Eifert		0	13	0	_	_	0	78
Jeremy Hill	12	11	1	0	_	_	0	74
A.J. Green	10	0	10	0	_	_	0	60
Marvin Jones	4	0	4	0	_	_	0	24
Andy Dalton	3		0	0	_	_	0	18
Giovani Bernard	2		0	0	_		0	12
Mohamed Sanu	2		0	0	_	_	0	12
Rex Burkhead	1	0	1	0	_	_	0	6
Leon Hall	1	0	0	1	_	_	0	6
Tyler Kroft		0	1	0	_	_	0	6
Brandon Tate	1	0	1	0	_	_	0	6
BENGALS	50	18	31	1	48-49	23-28	0	419
OPPONENTS	29	8	18	3	27-27	26-31	0	279

1 2 3 4 OT

Returns
SCORE BY PERIODS

Two-point conversions: Jeremy Hill 1 (1 R). BENGALS 1-1 (1-1 R, 0-0 P), OPPONENTS 0-2 (0-0 R, 0-2 P).

Fumbles-lost: Andy Dalton 5-2, Jeremy Hill 3-3, Giovani Bernard 2-0, Russell Bodine 2-0, Mohamed Sanu 2-0, Rex Burkhead 1-1, A.J. Green 1-1, AJ McCarron 1-1, Brandon Tate 1-0. BENGALS 18-8, OPPONENTS 11-7.

RUSHING	ATT	YDS	AVG	LG	TD
Jeremy Hill		794	3.6	38t	11
Giovani Bernard		730	4.7	28	2
Andy Dalton		142	2.5	12	3
Mohamed Sanu		71	7.1	25t	2
Marvin Jones		33	6.6	30	0
AJ McCarron	14	31	2.2	16	0
Rex Burkhead		4	1.0	2	0
BENGALS		1805	3.9	38t	18
OPPONENTS	344	1477	4.3	69t	8
RECEIVING F	REC	YDS	AVG	LG	TD
A.J. Green		1297	15.1	80t	10
Marvin Jones		816	12.6	47	4
Tyler Eifert		615	11.8	31	13
Giovani Bernard		472	9.6	45	0
Mohamed Sanu		394	11.9	52	Õ
Jeremy Hill		79	5.3	14	1
Tyler Kroft		129	11.7	22	1
Rex Burkhead		94	9.4	27	1
Ryan Hewitt	8	99	12.4	22	0
Brandon Tate		59	29.5	55t	1
Jake Fisher	1	31	31.0	31	0
Mario Alford		15	15.0	15	0
C.J. Uzomah		4	4.0	4	0
BENGALS		4104	12.3	80t	31
OPPONENTS	415	4264	10.3	64t	18
INTERCEPTIONS	NO	YDS	AVG	LG	TD
Reggie Nelson	8	115	14.4	37	0
Adam Jones		14	4.7	14	0
Leon Hall		19	9.5	19t	1
Vontaze Burfict		16	8.0	16	Ö
Shawn Williams		14	7.0	14	Õ
Rey Maualuga		15	15.0	15	Ŏ
Darqueze Dennard		10	10.0	10	0
George Iloka		0	0.0	0	0
Vincent Rey		0	0.0	0	0
Chris Lewis-Harris	0	^-1	_	-1	0
BENGALS		202	9.6	37	1
OPPONENTS	9	136	15.1	42	1
^Lateral.					
PUNTING NO YDS /	AVG	NICT T			
Marria Huban 00 0440		NET 1	B IN-2	D LG	BLK.
Nevin Huner 68 3116	45.8				
	45.8 45.2	40.5	6 2	2 67	1
BENGALS 69 3116	45.2	40.5 40.5	6 22	2 67 2 67	1
BENGALS 69 3116 OPPONENTS 77 3449	45.2 44.8	40.5 40.5 38.9	6 22 6 22 5 28	2 67 2 67 5 64	1 1 0
BENGALS	45.2 44.8 FC	40.5 40.5 38.9 YDS	6 22 6 22 5 29 AVG	2 67 2 67 5 64 LG	1 1 0 TD
BENGALS	45.2 44.8 FC 11	40.5 40.5 38.9 YDS 171	6 22 6 22 5 29 AVG 6.3	2 67 2 67 5 64 LG 18	1 1 0 TD
BENGALS	45.2 44.8 FC 11 1	40.5 40.5 38.9 YDS 171 179	6 22 6 22 5 29 AVG 6.3 11.2	2 67 2 67 5 64 LG 18 35	1 1 0 TD 0 0
BENGALS 69 3116 OPPONENTS 77 3449 PUNT RETURNS NO Brandon Tate 27 Adam Jones 16 BENGALS 43	45.2 44.8 FC 11 1 12	40.5 40.5 38.9 YDS 171 179 350	6 22 5 25 AVG 6.3 11.2 8.1	2 67 2 67 5 64 LG 18 35 35	1 1 0 TD 0 0 0
BENGALS	45.2 44.8 FC 11 1	40.5 40.5 38.9 YDS 171 179	6 22 6 22 5 29 AVG 6.3 11.2	2 67 2 67 5 64 LG 18 35	1 1 0 TD 0 0
BENGALS 69 3116 OPPONENTS 77 3449 PUNT RETURNS NO Brandon Tate 27 Adam Jones 16 BENGALS 43	45.2 44.8 FC 11 1 12	40.5 40.5 38.9 YDS 171 179 350	6 22 5 25 AVG 6.3 11.2 8.1	2 67 2 67 5 64 LG 18 35 35	1 1 0 TD 0 0 0
BENGALS 69 3116 OPPONENTS 77 3449 PUNT RETURNS NO Brandon Tate 27 Adam Jones 16 BENGALS 43 OPPONENTS 32	45.2 44.8 FC 11 1 12 15 NO	40.5 40.5 38.9 YDS 171 179 350 203	6 2: 6 2: 5 2: AVG 6.3 11.2 8.1 6.3	2 67 2 67 5 64 LG 18 35 35 21	1 1 0 TD 0 0 0
BENGALS	45.2 44.8 FC 11 1 12 15 NO 18	40.5 40.5 38.9 YDS 171 179 350 203 YDS	6 2: 6 2: 5 2: AVG 6.3 11.2 8.1 6.3 AVG	2 67 2 67 5 64 LG 18 35 35 21 LG	1 1 0 TD 0 0 0 0 TD
BENGALS	45.2 44.8 FC 11 1 12 15 NO 18 10	40.5 40.5 38.9 YDS 171 179 350 203 YDS 413	6 22 6 22 5 28 AVG 6.3 11.2 8.1 6.3 AVG 22.9	2 67 2 67 5 64 LG 18 35 35 21 LG 58	1 1 0 TD 0 0 0 0 0 TD
BENGALS 69 3116 OPPONENTS 77 3449 PUNT RETURNS NO Brandon Tate 27 Adam Jones 16 BENGALS 43 OPPONENTS 32 KICKOFF RETURNS Brandon Tate Adam Jones	45.2 44.8 FC 11 1 12 15 NO 18 10	40.5 40.5 38.9 YDS 171 179 350 203 YDS 413 235	6 2: 6 2: 5 2: AVG 6.3 11.2 8.1 6.3 AVG 22.9 23.5	2 67 2 67 5 64 LG 18 35 35 21 LG 58 49	1 1 0 TD 0 0 0 0 0 TD
BENGALS 69 3116 OPPONENTS 77 3449 PUNT RETURNS NO Brandon Tate 27 Adam Jones 16 BENGALS 43 OPPONENTS 32 KICKOFF RETURNS Brandon Tate Adam Jones Cedric Peerman. Giovani Bernard. Mohamed Sanu	45.2 44.8 FC 11 12 15 NO 18 10 4 1	40.5 40.5 38.9 YDS 171 179 350 203 YDS 413 235 44	6 22 5 27 AVG 6.3 11.2 8.1 6.3 AVG 22.9 23.5 11.0	2 67 2 67 5 64 LG 18 35 35 21 LG 58 49 20	1 1 0 TD 0 0 0 0 0 TD
BENGALS	45.2 44.8 FC 11 12 15 NO 18 10 4 1	40.5 40.5 38.9 YDS 171 179 350 203 YDS 413 235 44 6	6 22 5 27 AVG 6.3 11.2 8.1 6.3 AVG 22.9 23.5 11.0 6.0	2 67 2 67 5 64 LG 18 35 35 21 LG 58 49 20 6	1 1 0 TD 0 0 0 0 TD
BENGALS 69 3116 OPPONENTS 77 3449 PUNT RETURNS NO Brandon Tate 27 Adam Jones 16 BENGALS 43 OPPONENTS 32 KICKOFF RETURNS Brandon Tate Adam Jones Cedric Peerman. Giovani Bernard. Mohamed Sanu	45.2 44.8 FC 11 12 15 NO 18 10 4 1	40.5 40.5 38.9 YDS 171 179 350 203 YDS 413 235 44 6 2	6 22 6 22 5 28 AVG 6.3 11.2 8.1 6.3 AVG 22.9 23.5 11.0 6.0 2.0	2 67 2 67 5 64 LG 18 35 35 21 LG 58 49 20 6	1 1 0 TD 0 0 0 0 0 TD
BENGALS 69 3116 OPPONENTS 77 3449 PUNT RETURNS NO Brandon Tate 27 Adam Jones 16 BENGALS 43 OPPONENTS 32 KICKOFF RETURNS Brandon Tate Adam Jones Cedric Peerman. Giovani Bernard. Mohamed Sanu BENGALS OPPONENTS.	45.2 44.8 FC 11 12 15 NO 18 10 4 1 4 1	40.5 40.5 38.9 YDS 171 179 350 203 YDS 413 235 44 6 2 700 1041	6 22 5 24 AVG 6.3 11.2 8.1 6.3 AVG 22.9 23.5 11.0 6.0 2.0 20.6 22.6	2 67 2 67 5 64 LG 18 35 35 21 LG 58 49 20 6 2 58 35	1 1 0 TD 0 0 0 0 0 TD
BENGALS	45.2 44.8 FC 11 12 15 NO 18 10 4 1 4 1	40.5 40.5 38.9 YDS 171 179 350 203 YDS 413 235 44 6 2 700 1041	6 22 5 28 AVG 6.3 11.2 8.1 6.3 AVG 22.9 23.5 11.0 6.0 2.0 20.6 22.6 80-39	2 67 2 67 5 64 LG 18 35 35 21 LG 58 49 20 6 2 58 35	1 1 0 TD 0 0 0 0 0 0 0 0 0 0 0 0 0 0 0 0 0 0 0
BENGALS	45.2 44.8 FC 11 12 15 NO 18 10 4 1 4 1	40.5 40.5 38.9 YDS 171 179 350 203 YDS 413 235 44 6 2 700 1041 0-29	6 22 5 22 AVG 6.3 11.2 8.1 6.3 AVG 22.9 23.5 11.0 6.0 2.0 20.6 22.6 80-39 5-6	2 67 2 67 5 64 LG 18 35 35 21 LG 58 49 20 6 2 58 35 40-49 10-13	1 1 0 TD 0 0 0 0 0 TD 0 0 0 0 0 0 0 0 0 0 0 0 0 0 0 0 0 0 0
BENGALS 69 3116 OPPONENTS 77 3449 PUNT RETURNS NO Brandon Tate 27 Adam Jones 16 BENGALS 43 OPPONENTS 32 KICKOFF RETURNS Brandon Tate Adam Jones Cedric Peerman Giovani Bernard Mohamed Sanu BENGALS 0PPONENTS 1-19 KIELD GOALS 1-19 Mike Nugent 0-0 BENGALS 0-0	45.2 44.8 FC 11 12 15 NO 18 10 4 1 4 1	40.5 40.5 38.9 YDS 171 1779 350 203 YDS 413 235 44 6 2 700 1041 0-29 3 6-6 6-6	6 22 5 20 AVG 6.3 11.2 8.1 6.3 AVG 22.9 23.5 11.0 6.0 20.0 20.6 22.6 80-39	2 67 2 67 5 64 LG 18 35 35 21 LG 58 49 20 6 2 58 35 40-49 10-13 10-13	1 1 1 0 0 0 0 0 0 0 0 0 0 0 0 0 0 0 0 0
BENGALS 69 3116 OPPONENTS 77 3449 PUNT RETURNS NO Brandon Tate 27 Adam Jones 16 BENGALS 43 OPPONENTS 32 KICKOFF RETURNS Brandon Tate Adam Jones Cedric Peerman. Giovani Bernard. Mohamed Sanu BENGALS 9PPONENTS 1-19 Mike Nugent 0-0 BENGALS 0-0 OPPONENTS 0-0	45.2 44.8 FC 11 12 15 NO 18 10 4 1 1 1 1 1	40.5 40.5 38.9 YDS 171 1779 350 203 YDS 413 235 44 6 6 2 700 1041 0-29 3 6-6 6-6 9-9	6 22 6 22 5 22 AVG 6.3 11.2 8.1 6.3 AVG 22.9 23.5 11.0 6.0 20.6 20.6 22.6 80-39 5-6 6-6	2 67 2 67 5 64 LG 18 35 35 21 LG 58 49 20 6 2 2 585 35 40-49 10-13 10-13 8-12	1 1 0 0 0 0 0 0 0 0 0 0 0 0 0 0 0 0 0 0
BENGALS	45.2 44.8 FC 11 12 15 NO 18 10 4 1 34 46 2	40.5 40.5 38.9 YDS 1711 179 350 203 YDS 413 235 44 6 2 700 1041 0-29 3 6-6 6-6 9-9 21G) (-	6 2: 6 2: 5 2: AVG 6.3 11.2 8.1 6.3 AVG 22.9 23.5 11.0 6.0 20.0 20.6 22.6 80-39 5-6 6-6	2 67 2 67 5 64 LG 18 35 35 21 LG 58 49 20 6 6 2 58 35 40-49 10-13 10-13 8-12), (31G.	1 1 1 0 0 0 0 0 0 0 0 0 0 0 0 0 0 0 0 0
BENGALS	45.2 44.8 FC 11 12 15 NO 18 10 4 1 34 46 2	40.5 40.5 38.9 YDS 1711 179 350 203 YDS 413 235 44 6 2 700 1041 0-29 3 6-6 6-6 9-9 21G) (-	6 2: 6 2: 5 2: AVG 6.3 11.2 8.1 6.3 AVG 22.9 23.5 11.0 6.0 20.0 20.6 22.6 80-39 5-6 6-6	2 67 2 67 5 64 LG 18 35 35 21 LG 58 49 20 6 6 2 58 35 40-49 10-13 10-13 8-12), (31G.	1 1 1 0 0 0 0 0 0 0 0 0 0 0 0 0 0 0 0 0
BENGALS 69 3116 OPPONENTS 77 3449 PUNT RETURNS NO Brandon Tate 27 Adam Jones 16 BENGALS 43 OPPONENTS 32 KICKOFF RETURNS Brandon Tate Adam Jones. Cedric Peerman. Giovani Bernard. Mohamed Sanu BENGALS OPPONENTS 1-19 Mike Nugent 0-0 BENGALS 0-0 OPPONENTS 0-0 Mike Nugent: (32G, 35G), (36(47G, 39G), (44G, 45G, 42B, 44G, 44G, 40G, 20G), (54SH, 46G, 27G)	45.2 44.8 FC 11 1 12 15 NO 18 10 4 1 1 4 1 2	40.5 40.5 38.9 YDS 171 179 350 203 YDS 413 235 44 6 2 700 1041 0-29 21G), (—22G), (42WG)	6 2: 6 2: 5 2: AVG 6.3 11.2 8.1 6.3 AVG 22.9 23.5 11.0 6.0 20.6 22.6 80-39 5-6 6-6 6-7, (44LU 5, 39G), R, 52G), R, 52G),	2 67 67 64 LG LG 18 35 35 21 LG 58 49 200 6 2 2 8 35 10-13 10-13 8-12 (43G), (43G), (43G), (452G).	1 1 1 0 0 TD 0 0 0 0 0 0 0 0 0 0 0 0 0 0 0 0
BENGALS 69 3116 OPPONENTS 77 3449 PUNT RETURNS NO Brandon Tate 27 Adam Jones 166 BENGALS 43 OPPONENTS 32 KICKOFF RETURNS Brandon Tate Adam Jones Cedric Peerman. Giovani Bernard. Mohamed Sanu BENGALS 1-19 Mike Nugent 0-0 BENGALS 0-0 OPPONENTS 0-0 Mike Nugent: (32G, 35G), (36(47G, 39G), (44G, 45G, 42B, 44G) (44G, 40G, 20G), (54SH, 46G, 27G) Opponents: (-), (40G, 32G,	45.2 44.8 FC 11 1 12 15 NO 18 10 4 1 1 4 1 2 SWR, (280 47W	40.5 40.5 38.9 YDS 1711 179 350 203 YDS 413 235 44 6 2 2 700 1041 0-29 3 6-6 9-9 21G), (-2 3 3G), (42 9 (6), (42 9 (6), (42 9 (6), (42 9 (6), (42 9 9), (42 9 9), (42 9 9), (42 9 9), (42 9 9), (42 9 9), (42 9 9), (42 9 9), (42 9 9), (42 9 9), (42 9 9), (42 9 9), (42 9 9), (42 9 9), (42 9 9), (42 9 9), (42 9 9 9 9 10 10 10 10 10 10 10 10 10 10 10 10 10	6 2: 6 2: 5 2: AVG 6.3 11.2 8.1 6.3 AVG 22.9 23.5 11.0 20.6 20.6 22.6 80-39 5-6 6-6 -), (44LU, 5, 39G), 7, (44LU, 7, 47, 52G),	2 67 67 64 LG 18 355 21 LG 58 49 200 6 6 2 58 310-13 8-12 (), (316, (43G), (43G),), (22G,), (2(2G,),), (2(2G,),), (2(2G,),), (2(2G,),), (2(2G,),), (2(2G,),), (2(2G,),), (2(2(2G, ,),), (2(2(2G,),), (2(2(G,),),	1 1 1 0 0 TD 0 0 0 0 0 0 0 0 0 0 0 0 0 0 0 0
BENGALS 69 3116 OPPONENTS 77 3449 PUNT RETURNS NO Brandon Tate 27 Adam Jones 166 BENGALS 43 OPPONENTS 32 KICKOFF RETURNS Brandon Tate Adam Jones Cedric Peerman. Giovani Bernard. Mohamed Sanu BENGALS 1-19 Mike Nugent 0-0 BENGALS 0-0 OPPONENTS 0-0 Mike Nugent: (32G, 35G), (36(47G, 39G), (44G, 45G, 42B, 44G) (44G, 40G, 20G), (54SH, 46G, 27G) Opponents: (-), (40G, 32G,	45.2 44.8 FC 11 1 12 15 NO 18 10 4 1 1 4 1 2 SWR, (280 47W	40.5 40.5 38.9 YDS 1711 179 350 203 YDS 413 235 44 6 2 2 700 1041 0-29 3 6-6 9-9 21G), (-2 3 3G), (42 9 (6), (42 9 (6), (42 9 (6), (42 9 (6), (42 9 9), (42 9 9), (42 9 9), (42 9 9), (42 9 9), (42 9 9), (42 9 9), (42 9 9), (42 9 9), (42 9 9), (42 9 9), (42 9 9), (42 9 9), (42 9 9), (42 9 9), (42 9 9), (42 9 9 9 9 1 1 1 1 1 1 1 1 1 1 1 1 1 1 1	6 2: 6 2: 5 2: AVG 6.3 11.2 8.1 6.3 AVG 22.9 23.5 11.0 20.6 20.6 22.6 80-39 5-6 6-6 -), (44LU, 5, 39G), 7, (44LU, 7, 47, 52G),	2 67 67 64 LG 18 355 21 LG 58 49 200 6 6 2 58 310-13 8-12 (), (316, (43G), (43G),), (22G,), (2(2G,),), (2(2G,),), (2(2G,),), (2(2G,),), (2(2G,),), (2(2G,),), (2(2G,),), (2(2(2G, ,),), (2(2(2G,),), (2(2(G,),),	1 1 1 0 0 TD 0 0 0 0 0 0 0 0 0 0 0 0 0 0 0 0
BENGALS 69 3116 OPPONENTS 77 3449 PUNT RETURNS NO Brandon Tate 27 Adam Jones 16 BENGALS 43 OPPONENTS 32 KICKOFF RETURNS Brandon Tate Adam Jones. 60 Giovani Bernard Mohamed Sanu BENGALS OPPONENTS 1-19 Mike Nugent 0-0 BENGALS 0-0 OPPONENTS 1-19 Mike Nugent 0-0 BENGALS 0-0 OPPONENTS 0-0 Mike Nugent 32G, 35G), (36 (47G, 39G), (44G, 45G, 42B, 44G (44G, 40G, 20G), (54SH, 46G, 27G) Opponents: (-), (40G, 32G, 51G, 34G, 40G, 29G, 51G), (24G, 47G, 47G, 47G, 47G, 47G, 47G, 47G, 4	45.2 44.8 FC 11 1 12 15 NO 18 10 4 1 1 4 1 2 SWR, (280 47W	40.5 40.5 38.9 YDS 1711 179 350 203 YDS 413 235 44 6 2 2 700 1041 0-29 3 6-6 9-9 21G), (-2 3 3G), (42 9 (6), (42 9 (6), (42 9 (6), (42 9 (6), (42 9 9), (42 9 9), (42 9 9), (42 9 9), (42 9 9), (42 9 9), (42 9 9), (42 9 9), (42 9 9), (42 9 9), (42 9 9), (42 9 9), (42 9 9), (42 9 9), (42 9 9), (42 9 9), (42 9 9 9 9 1 1 1 1 1 1 1 1 1 1 1 1 1 1 1	6 2: 6 2: 5 2: AVG 6.3 11.2 8.1 6.3 AVG 22.9 23.5 11.0 20.6 20.6 22.6 80-39 5-6 6-6 -), (44LU, 5, 39G), 7, (44LU, 7, 47, 52G),	2 67 67 64 LG 18 355 21 LG 58 49 200 6 6 2 58 310-13 8-12 (), (316, (43G), (43G),), (22G,), (2(2G,),), (2(2G,),), (2(2G,),), (2(2G,),), (2(2G,),), (2(2G,),), (2(2G,),), (2(2(2G, ,),), (2(2(2G,),), (2(2(G,),),	1 1 1 0 0 TD 0 0 0 0 0 0 0 0 0 0 0 0 0 0 0 0
BENGALS 69 3116 OPPONENTS 77 3449 PUNT RETURNS NO Brandon Tate 27 Adam Jones 166 BENGALS 43 OPPONENTS 32 KICKOFF RETURNS Brandon Tate Adam Jones Cedric Peerman. Giovani Bernard. Mohamed Sanu BENGALS 1-19 Mike Nugent 0-0 BENGALS 0-0 OPPONENTS 0-0 Mike Nugent: (32G, 35G), (36(47G, 39G), (44G, 45G, 42B, 44G) (44G, 40G, 20G), (54SH, 46G, 27G) Opponents: (-), (40G, 32G,	45.2 44.8 FC 11 1 12 15 NO 18 10 4 1 1 4 1 2 SWR, (280 47W	40.5 40.5 38.9 YDS 1711 179 350 203 YDS 413 235 44 6 2 2 700 1041 0-29 3 6-6 9-9 21G), (-2 3 3G), (42 9 (6), (42 9 (6), (42 9 (6), (42 9 (6), (42 9 9), (42 9 9), (42 9 9), (42 9 9), (42 9 9), (42 9 9), (42 9 9), (42 9 9), (42 9 9), (42 9 9), (42 9 9), (42 9 9), (42 9 9), (42 9 9), (42 9 9), (42 9 9), (42 9 9 9 9 1 1 1 1 1 1 1 1 1 1 1 1 1 1 1	6 2: 6 2: 5 2: AVG 6.3 11.2 8.1 6.3 AVG 22.9 23.5 11.0 20.6 20.6 22.6 80-39 5-6 6-6 -), (44LU, 5, 39G), 7, (44LU, 7, 47, 52G),	2 67 67 64 LG 18 355 21 LG 58 49 200 6 6 2 58 310-13 8-12 (), (316, (43G), (43G),), (22G,), (2(2G,),), (2(2G,),), (2(2G,),), (2(2G,),), (2(2G,),), (2(2G,),), (2(2G,),), (2(2(2G, ,),), (2(2(2G,),), (2(2(G,),),	1 1 1 0 0 TD 0 0 0 0 0 0 0 0 0 0 0 0 0 0 0 0

	USUAL STARTERS									
OFFENSE		DEF	ENSE							
WR	A.J. Green	LDE	Carlos Dunlap							
LOT	Andrew Whitworth	NT	Domata Peko							
LG	Clint Boling	DT	Geno Atkins							
С	Russell Bodine	RDE	Michael Johnson							
RG	Kevin Zeitler	SLB	A.J. Hawk							
ROT	Andre Smith	MLB	Rey Maualuga							
TE	Tyler Eifert	WLB	Vontaze Burfict							
H-B	Ryan Hewitt		Vincent Rey							
WR	Marvin Jones	LCB	Dre Kirkpatrick							
QB	Andy Dalton	RCB	Adam Jones							
HB	Jeremy Hill	SS	George Iloka							
I	•	FS	Reggie Nelson							

DEFENSE* ST	ΑT	TT	SKS-YDS	INT-YDS	PD	FF	FR-YDS
Vincent Rey62	33	95	1-8	1-0	5	0	0-0
Rey Maualuga43	32	75	0-0	1-15	3	0	1-0
Vontaze Burfict57	17	74	1-10	2-16	5	0	0-0
Reggie Nelson50	22	72	0-0	8-115	14	0	2-2
Dre Kirkpatrick63	7	70	0-0	0-0	16	0	0-0
Adam Jones53	9	62	1-1	3-14	12	1	0-0
Leon Hall44		55	0-0	2-19	9	0	0-0
Carlos Dunlap37		55	13.5-91.5	0-0	1	2	1-2
George Iloka35	12	47	0-0	1-0	4	0	0-0
Geno Atkins31	11	42	11-86	0-0	0	1	0-0
Michael Johnson 29	13	42	5-42	0-0	2	3	1-(
Domata Peko17	18	35	5-32	0-0	1	0	0-0
Emmanuel Lamur20	12	32	0.5-4	0-0	3	1	0-0
Shawn Williams22	6	28	0-0	2-14	5	0	0-0
A.J. Hawk16	8	24	1-8	0-0	0	0	0-0
Wallace Gilberry 16	7	23	2-4	0-0	1	1	0-0
Darqueze Dennard12	4	16	0-0	1-10	3	0	0-0
Pat Sims4	12	16	0-0	0-0	0	0	0-0
Josh Shaw13	2	15	0-0	0-0	1	0	0-0
Brandon Thompson4		8	0.5-0	0-0	0	0	0-0
Chris Carter4	2	6	0-0	0-0	0	0	1-0
P.J. Dawson3		5	0-0	0-0	1	0	0-0
Will Clarke3		4	0.5-1.5	0-0	1	0	0-0
Chris Lewis-Harris3		3	0-0	0-(-1)	0	0	0-0
Troy Hill2		3	0-0	0-0	0	0	0-0
Cedric Peerman2		2	0-0	0-0	0	1	0-0
Margus Hunt1	1	2	0-0	0-0	0	0	0-0
SPECIAL TEAMS	*	ST A	T TT FF	FR-YDS	BP	BF	G BXF

П	Cedric Peerman13	4	17	0	0-0	0	0	0
	Rex Burkhead6	5	11	0	0-0	0	0	0
	Tyler Kroft4	6	10	0	0-0	0	0	0
	Emmanuel Lamur7	1	8	0	1-0	0	0	0
	Josh Shaw 4	4	8	0	0-0	0	0	0
	P.J. Dawson 4	3	7	0	0-0	0	0	0
П	Clark Harris4	1	5	0	0-0	0	0	0
1	Reggie Nelson2	3	5	0	0-0	0	0	0
	Chris Carter3	1	4	0	0-0	0	0	0
	Shawn Williams3	1	4	0	0-0	0	0	0
	Darqueze Dennard2	2	4	0	0-0	0	0	0
	Derron Smith 0	4	4	0	0-0	0	0	0
	Troy Hill3	0	3	0	0-0	0	0	0
	Vincent Rey2	1	3	0	0-0	0	0	0
. 1	C.J. Uzomah1	1	2	0	0-0	0	0	0
П	Kevin Huber1	0	1	0	0-0	0	0	0
	Mike Nugent 1	0	1	0	0-0	0	0	0
	Chris Lewis-Harris1	0	1	0	0-0	0	0	0
	Brandon Tate0	1	1	0	0-0	0	0	0
	Carlos Dunlap0	0	0	0	0-0	0	2	0
	MISCELLANEOUS DEF	ΕN	ISE	*	ST AT	TT FF	FR-	YDS

MISCELLANEOUS DEFENSE	31	Αı		ГГ	LK-IDS
Marvin Jones	3	1	4	0	0-0
A.J. Green	2	0	2	0	0-0
Ryan Hewitt	2	0	2	0	0-0
Andy Dalton				0	0-0
Tyler Eifert			2	0	0-0
Mohamed Sanu			1	0	0-0
Clint Boling	0	1	1	0	0-0

PASSING	ATT	CMP	YDS	CMP%	YDS/ATT	TD	TD%	INT	INT%	LG	SKD-YDS	RAT
Andy Dalton	386	255	3250	66.1	8.42	25	6.5	7	1.8	80t	20-118	106.3
AJ McCarron	119	79	854	66.4	7.18	6	5.0	2	1.7	66t	12-63	97.1
BENGALS	505	334	4104	66.1	8.13	31	6.1	9	1.8	80t	32-181	104.1
OPPONENTS	646	415	4264	64.2	6.60	18	2.8	21	3.3	64t	42-288	78.9

^{*} NOTE: All defensive statistics above are press box statistics produced at the games.

SKD-YDS

41-264 41-264

33-185

RAT

91.8 91.8 83.1

								R€	COF	RD:	6-9-	1 _		
	HEA	D COAC	H: MARVIN	LEWIS			RUSHING			ATT	YDS	AVG	LG	TD
DATE	W-L S	CORE	OPPONE	TV	ATTENI	DANCE	Jeremy Hill				839	3.8	74t	9
9-11	W	23-22	at N.Y. Je	ts		78,160	Rex Burkhead				344 337	4.6 3.7	17 17	2
9-18	Ļ	16-24	at Pittsbur	gh		65,072	Giovani Bernard Andv Dalton				184	4.0	15	4
9-25	L	17-29	DENVER			63,850	Tyler Boyd				58	14.5	39	0
9-29 10-9	W	22-7 14-28	MIAMI at Dallas			60,834	Cedric Peerman				15	2.5	4	0
10-9 10-16	L L	17-35	at Dallas at New Er	nland		91,653 66,829	Brandon LaFell				-2	-2.0	-2	0
10-10	w	31-17	CLEVELA			65,047	James Wright				-6	-3.0	2	0
10-30	Ť	27-27 (OT)					BENGALS				1769	4.0	74t	
11-6		(,	— BYE —		(==:::-,	- 1, 1	OPPONENTS				1812	4.4	60t	12
11-14	L	20-21	at N.Y. Gi			76,218	RECEIVING			REC	YDS	AVG	LG	TD
11-20	Ļ	12-16	BUFFALC			61,356	A.J. Green			66	964	14.6	54t	4
11-27	L	14-19	at Baltimo			70,903	Brandon LaFell			64	862	13.5	86t	6
12-4 12-11	W	32-14	PHILADEI			55,456	Tyler Boyd				603	11.2	30	1
12-11	W L	23-10 20-24	at Clevela PITTSBUI			60,028 62,096	Giovani Bernard				336	8.6	32	1
12-10	Ĺ	10-12	at Houston			71,836	Tyler Eifert				394	13.6	71	5
1-1	w	27-10	BALTIMO			54,944	C.J. Uzomah				234	9.4	54	1
					0000		Jeremy Hill				174	8.3	25	0
	STATIST			NGALS	OPPO	NENTS	Cody Core				200	11.8	50	0
TOTAL FIF	RST DOWNS	S		341		327	Rex Burkhead				145 106	8.5 8.2	18 15	0
	ıg					95	James Wright Tyler Kroft				92	9.2	21	0
	g					196	Alex Erickson				71	11.8	20	0
	y					36	Rvan Hewitt				13	6.5	8	0
	wn: Made-At					86-217	Jake Fisher				12	12.0	12	0
	wn Pct					39.6	BENGALS				4206	11.6	86t	18
	wn: Made-At					9-19 47.4	OPPONENTS				3985	10.7	74t	22
	wn Pct ION AVG					30:08	INTERCEPTION			NO	YDS	AVG	LG	TD
	T YARDS					5612								
	er Game					350.8	George Iloka				21	7.0	21	0
	Plays					1038	Dre Kirkpatrick				21	7.0	21	0
	er Play					5.4	Shawn Williams Vontaze Burfict				14 54	4.7 27.0	13 47	0
	OS RUSHING					1812	Chris Lewis-Harris				11	11.0	11	0
Avg. P	er Game			110.6		113.3	Rey Maualuga				9	9.0	9	0
Total R	Rushes			446		412	Vincent Rey				6	6.0	6	0
	OS PASSING					3800	Adam Jones				2	2.0	2	0
	er Game					237.5	KeiVarae Russell				0	0.0	0	0
	d-Yards Lost					33-185	Josh Shaw				Ō	0.0	Ō	Ō
	Yards				_	3985	BENGALS			17	138	8.1	47	0
	mpletions				5	93-374	OPPONENTS			8	92	11.5	49	0
	etion Pct					63.1 17	PUNTING	NO	YDS	AVG	NET TI	3 IN-20) LG	BLK.
	tercepted /ERAGE					74-45.0		-					-	
	inting Avg					74-45.0 74-40.9	Kevin Huber BENGALS		3613 3613	46.3 46.3		B 23		0
	S-YARDS					105-950	OPPONENTS			45.0		3 3		0
	-BALLS LOS					12-3								
	DWNS					34	PUNT RETUR	RNS	NO	FC	YDS	AVG	LG	TD
	ıg					12	Alex Erickson		28	19	195	7.0	24	0
	ğ					22	Adam Jones			0	51	5.1	15	0
Return	S			0		0	BENGALS			19	246	6.5	24	
SCORE	BY PER	ions	1 2	3	4 OT	PTS	OPPONENTS		38	20	369	9.7	28	0
				-	-		KICKOFF RE	TURN	IS	NO	YDS	AVG	LG	TD
					65 0	325 315	Alex Erickson			-	810	27.9	84	0
	NTS				94 0		Rex Burkhead				114	19.0	26	0
SCORI	NG	TD TD-R 1	D-P TD-Rt	K-PAT	FG S	S PTS	Adam Jones				79	19.8	23	0
Mike Nuge	nt	0 0	0 0	23-29	23-29	0 92	BENGALS				1003	25.7	84	0
	I		0 0	_		0 54	OPPONENTS				891	22.3	65	0
	aFell		6 0	_	_ (0 36								
	lock		0 0	6-6	5-6	0 21	FIELD GOALS		1-19				40-49	50+
Tyler Eifert	t	5 0	5 0	_		0 30	Mike Nugent					9-10	5-7	0-3
	on		0 0	_		0 24	Randy Bullock				4-4	0-0	1-2	0-0
	١		4 0	_		0 24	BENGALS					9-10	6-9	0-3
	ernard		1 0	_		0 18	OPPONENTS				9-10	5-6	9-9	4-6
	ead		0 0	_		0 12	Mike Nugent							
	l		1 0	_		0 6	(42G, 22G, 43G,							
	ah		1 0	_		0 6	(51WL), (25G, 38G	€), (),	(23G, 3	86G),	(32G, 33G	, 26G, 3	38G), (36WR,
			0 0	20.25		1 2	44G), (—), (—).							
	i NTS		18 0			1 325	Randy Bulloc	:k: (—)	, (—), (-	—), (—	-), (—), (—), (—), (—), (—	-), (—).
			22 0		27-31		Randy Bulloc (), (), (), (230	3, 22G),	(43G, 4	3WR)	, (23G, 240	Ġ).`´´`		, ,,
Two-po	int conv	ersions:	None BFN	GALS 0.	-0 (0-0 R	0-0 P)	Opponents: (

LG	TD						<u></u>		TER							
74t	9			US	U/	4L	<u>ə</u>		TERS	<u> </u>						
17	2		ENSE						ENSE							
17	2	WR	A.J. G					LDE		s Duni						
15	4	LOT LG	Andre		wort	n		NT DT		Domata Peko Geno Atkins						
39	0	C	Clint B Russe		2			RDE								
4 -2	0	RG	Kevin		iie			LB		Michael Johnson Vincent Rey						
-2 2	0		ROT Cedric Ogbuehi					LB		Vincent Rey Vontaze Burfict						
74t	17	TE	TE Tyler Kroft					NDB	Josh							
60t	12	H-B	H-B Ryan Hewitt						Dre K	irkpatr	ick					
		WR	Brando	on LaF	ell			RCB		Jones						
LG	TD	QB	Andy [SS		n Willi						
54t 86t	4 6	HB	Jerem	y Hill				FS	Georg	ge Ilok	а					
30	1	DEFEI	NCE*	CT	ΑT	тт	CI	C VDC	INT-YD	c nn	FF	FD	-YDS			
32	1		_	-			on			-		FK				
71	5		ansby			114		1-0 2-11			0		1-0 0-0			
54	1		Burfict Villiams			81		2-11 1-4					0-0			
25 50	0		Rey			79		0-0					1-10			
18	0		loka			73		0-0			0		0-0			
15	0		nes			66		0-0					0-0			
21	0	Carlos D	unlap	30	19	49		8-45	5 0-	0 15	3		0-0			
20	0		awws		16	47		0-0			0		0-0			
-8	Ŏ		oatrick			46		0-0			0		0-0			
12	0		Johnson .			45		3.5-19			0		0-0			
86t	18		e Dennar		13	41		0-0			0		0-0			
74t	22		Peko			37		0-0					1-0			
LG	TD					37		1.5-6.5					0-0			
21	0		kins ıaluga		11 10	32 27		9-63 0-0					0-0 0-0			
21	0		iaiuya ke		5	15		4-15			0		0-0			
13	0		l		3	14		0-0		-	0		0-0			
47	ő		- -lunt		7	14		0-0		-			0-0			
11	0		Gilberry		2	10	2	.5-20.5	5 0-	0 0	0		0-0			
9	0		mith		4	7		0-0) 0-		0		0-0			
6	0		wis-Harris		1	4		0-0					0-0			
2	0		Fejedelen		0	3		0-0			-		0-0			
0	0		n William		1	2		0.5-1					0-0			
0 47	0		Russell.		0	0		0-0		• •	0		0-0			
47	0		AL TE			ST A		TT F				G	BXP			
LG	BLK.		khead				5		1 0-			0	0			
	DLIN.	James V	/right			. 4	7	11	0 0-	0 0)	0	0			

SPECIAL TEAMS*	ST	ΑT	TT	FF	FR-YDS	BP	BFG	BX
Rex Burkhead	7	5	12	1	0-0	0	0	(
James Wright	4	7	11	0	0-0	0	0	(
Josh Shaw		2	9	0	0-0	0	0	(
Marquis Flowers	8	0	8	0	0-0	0	0	(
Tyler Kroft	5	2	7	0	0-0	0	0	(
Clayton Fejedelem	4	3	7	0	0-0	0	0	(
Nick Vigil	4		7	0	0-0	0	0	(
Vincent Rey	3		7	0	0-0	0	0	(
Darqueze Dennard	4	2	6	0	0-0	0	0	(
Clark Harris	3		6	0	0-0	0	0	(
Margus Hunt	2	1	3	0	0-0	0	1	
Cedric Peerman	2	1	3	0	0-0	0	0	(
Chykie Brown	2	0	2	0	0-0	0	0	(
Ryan Hewitt	2		2	0	0-0	0	0	(
Mike Nugent		1	2	0	0-0	0	0	(
Randy Bullock		0	1	0	0-0	0	0	(
P.J. Dawson	1	0	1	0	0-0	0	0	(
George Iloka		0	1	0	0-0	0	0	(
Trevor Roach		0	1	0	0-0	0	0	(
KeiVarae Russell		0	1	0	0-0	0	0	(
Derron Smith		0	1	0	0-0	0	0	(
Cody Core	0	1	1	0	0-0	0	0	(

MISCELLANEOUS DEFENSE*	ST	ΑT	TT	FF	FR-YDS
Giovani Bernard	3	0	3	0	0-0
Andrew Whitworth	2	0	2	0	0-0
Clint Boling	1	0	1	0	0-0
Tyler Boyd	1	0	1	0	0-0
Rex Burkhead	1	0	1	0	0-0
Andy Dalton	1	0	1	0	0-0
Tyler Eifert	1	0	1	0	0-0
Ryan Hewitt	1	0	1	0	0-0
Tyler Kroft	1	0	1	0	0-0
Brandon LaFell	1	0	1	0	0-0
C.J. Uzomah	1	0	1	0	0-0
Kevin Zeitler	1	0	1	0	0-0

364 364

YDS

4206

4206

3985

CMP%

64.7 64.7

63.1

OPPONENTS 0-2 (0-1 R, 0-1 P).

PASSING

Andy Dalton. BENGALS ...

OPPONENTS.

Fumbles-lost: Andy Dalton 9-3, Adam Jones 3-1, Alex Erickson 3-0, Giovani Bernard 1-1, Tyler Boyd 1-1, Rex Burkhead 1-1, Jake Fisher 1-1, Shawn Williams 1-1. BENGALS 20-9, OPPONENTS 12-3.

563

563

. 593

(7), (-7), (-7), (23G), 22G), (43G, 43WK), (23G, 24G). **Opponents:** (22B, 45G, 20G, 23G), (49G), (20G), (--), (--), (46G, 31G), (28G), (20G, 55SH, 40G, 34WL), (--), (26G, 54G, 20G), (52G, 57G, 54G, 36G), (51RU), (30G), (45G, 49G, 49G, 40G, 49G, 30G), (25G, 22G), (30G).

1.4 1.4 2.9 86t 86t 74t

3.2 3.2 3.7

8 17

YDS/ATT

7.47 7.47 18

6.72 22

18

³⁷⁴ NOTE: All defensive statistics above are press box statistics produced at the games.

RECO	RD:	7-9-	0
	ATT	YDS	

178

105

38

11

..377 1366 2046

REC

.75 1078

52

43

42

30

626

458

116

99 37

16 12 2

YDS

548

389 404 287

AVG LG TD

3.5 4.4

3.1 2.6 3.4

3.2 12.0 1.0 14 12 4

3.6 4.2 25 49t 6 13

AVG

14.4 77t 8

10.5 45

9.0 61t

9.6 59 67 0

LG TD

0

0

0

RUSHING

Giovani Bernard.

Joe Mixon

Jeremy Hill.

Andy Ďalton . Brian Hill

Alex Erickson

John Ross III. Josh Malone

BENGALS **OPPONENTS** RECEIVING

A.J. Green

Joe Mixon

Brandon LaFell

Giovani Bernard.

HEAD COACH: MARVIN LEWIS											
DATE	W-L	SCOR	E	OPP	ONE	NT	ΑT	TENDA	ANCE		
9-10-17	L	0-2	0	BAL	TIMO	RE		5	5,254		
9-14-17	L	9-1			JSTO				2,942		
9-24-17	L		7 (01		reen E				8,323		
10-1-17 10-8-17	W	31- 20-1			levela FALC			5	7,431 2,367		
10-6-17	VV	20-1	U		YE —			0.	2,307		
10-22-17	L	14-2	9		ittsbur			6	5,363		
10-29-17	W	24-2				OLIS			7,901		
11-5-17	L	7-2			acksor			6	0,720		
11-12-17	L	20-2			ennes	see			7,432		
11-19-17	W	20-1			enver	ND			5,707		
11-26-17 12-4-17	W L	30-1 20-2			VELA SBUI				1,710		
12-4-17	Ĺ	7-3			CAGC				6,029 2.002		
12-10-17	Ĺ	7-3			innes				6,833		
12-24-17	W	26-1			ROIT				7,732		
12-31-17	W	31-2		at B	altimo	re			0,507		
TEAM S	TATIS'	TICS			BEN	IGALS	C	PPONI	ENTS		
TOTAL FIR	ST DOWN	NS				267			325		
]								111		
Passing						165			173		
Penalty.	n: Made-	V ++				30		0	41 8-241		
	/n. iviaue /n Pct							9	40.7		
	n: Made-								9-19		
	n Pct								47.4		
POSSESSI									32:48		
TOTAL NET									5425		
	r Game								339.1		
	ays								1091		
Avg. Per Play											
NET YÄRDS RÜSHING											
Total Rushes											
NET YARD									3379		
	r Game								211.2		
	-Yards Lo							4	1-278		
	ards								3657		
	npletions.							56	1-336		
	tion Pct ercepted								59.9 11		
PUNTS-AV								82	2-45.2		
	ting Avg.								2-38.7		
PENALTIES	S-YARDS				11	0-1027			6-906		
FUMBLES-I									7-3		
TOUCHDO									35		
]								13		
									20 2		
SCORE				1	2	3	4	ОТ	PTS		
BENGALS				•	111	44	68	0	290		
OPPONEN					103		108	3	349		
SCORIN	G	TD T	D-R	TD-P T	D-Rt	K-PAT	•	FG S	PTS		
Randy Bullo	ck	0	0	0	0	31-33	18	-20 0	85		
A.J. Green			0	8	0	_	-	— 0	48		
Tyler Kroft			0	7	0	_	-	— 0	42		
Giovani Ber			2	2	0	_	-	_ 0 _ 0	24 24		
Joe Mixon Brandon La	Eall	3	0	3	0			_ 0	18		
Tyler Boyd	1 611	3	0	2	0	_		_ 0	12		
Darqueze D			0	0	1	_		— 0	6		
Carlos Dunl			0	0	1	_		— 0	6		
Alex Erickso			0	1	0	_	-	— 0	6		
William Jack			0	0	1	_	-	– 0	6		
Josh Malon			0	1	0	_	•	– 0	6		
C.J. Uzoma			0	1	0	1 1	-	_ 0	6		
Marshall Ko BENGALS			0 6	0 25	3	1-1 32-34		0-0 0	1 290		
OPPONENT			13	20	2	34-35		-40 0	349		
Two-poi											
OPPONEN							- (-	, -	/,		

OPPONENTS 0-0 (0-0 R, 0-0 P).

Sacks-yards: Geno Atkins 9-65.5, Carl Lawson 8.5-57, Carlos Dunlap 7.5-41, Michael Johnson 5-36, Chris Smith 3-36, Darqueze Dennard 2-6, Vontaze Burfict 1.5-12, William Jackson III 1-7, Nick Vigil 1-7, Jordan Willis 1-4, Dre Kirkpatrick 1-2, Pat Sims 0.5-4.5. BENGALS 41-278, OPPONENTS 40-264.

Fumbles-lost: Alex Erickson 6-1, Andy Dalton 4-4, Joe Mixon 3-2, A.J. Green 2-2, William Jackson III 1-1, John Ross III 1-1, Russell Bodine 1-0, Darqueze Dennard 1-0, Jeremy Hill 1-0, Dre Kirkpatrick 1-0, Brandon LaFell 1-0. BENGALS 22-11. OPPONENTS 7-3.

496

.14

510

. 561

PASSING

Andy Dalton.

AJ McCarron

OPPONENTS

BENGALS

	Joe Mixon Tyler Boyd Alex Erickson C.J. Uzomah Josh Malone Tyler Eifert Jeremy Hill Brian Hill Brian Hill BRYAN Hewitt BENGALS OPPONENTS INTERCEPTIONS Darqueze Dennard Dre Kirkpatrick William Jackson III Carlos Dunlap George Iloka Vincent Rey		2 112 110 6 4 4 2 2 2 2 2 2 1 1 1	287 225 180 92 63 46 16 36 22 3386 3657 YDS 109 101 75 16 14 12	1 1 1 1 1 1 1 1 1 1 1 1 1 1 1 1 1 1 1	9.6 0.2 5.0 9.2 0.5 1.5 4.0 8.0 1.0 9.9 VG 4.5 6.0 4.0 2.0	67 49t 37 21 25t 22 10 34 16 77t 72 LG 89t 101 75t 16t 14 12	0 2 1 1 0 0 0 0 25 20 TD 1 0 0
	Shawn Williams Clayton Fejedelem. Adam Jones Nick Vigil BENGALS OPPONENTS		1 1 1 .11	7 5 0 0 339 151		7.0 5.0 0.0 0.0 0.8 2.6	7 5 0 0 101 31t	0 0 0 0 3 1
ı	PUNTING NO Y	DS A	VG	NET T	ТВ	N-20	LG	BLK.
	BENGALS 89 4	101 4	16.6 16.1 15.2	40.8 40.8 38.7	3 3 6	32 32 29	63 63 74	1 1 1
ı	PUNT RETURNS	NO	FC	YDS	F	VG	LG	TD
	Alex Erickson	6 1 1 47	19 0 0 0 19 23	278 131 0 0 409 410	2	7.1 21.8 0.0 0.0 8.7 9.5	29 40 0 0 40 63t	0 0 0 0 0
ı	KICKOFF RETURNS		NO	YDS	Α	VG	LG	TD
	Alex Erickson		1 1 .34	663 7 0 670 811	1	0.7 7.0 0.0 9.7 3.2	41 7 0 41 87	0 0 0 0
ı		1-19	20	-29 :	30-39	4	0-49	50+
	Randy Bullock	0-0 0-0 (39G,), (—), 5G, 510 , (26G)	16 29G, (—), G), (32	30G), (—), (3 2G).	i, 270	VR, 4 49G, G), (4	8WL),	(31G,
	38G, 28G), (22G, 24G, 41G, 25G), (48WR, 44G), (61B, 438G), (34G, 27G), (53G, 35G)	5G), (2	7G, 4	13WL, 2	21G,	39G),	, (32G (30G,	, 56G 37G,

	USUAL STARTERS										
OFFI	ENSE	DEFE	INSE								
WR	A.J. Green	LDE	Carlos Dunlap								
LOT	Cedric Ogbuehi	NT	Pat Sims .								
LG	Clint Boling		Andrew Billings								
С	Russell Bodine	DT	Geno Atkins								
RG	Trey Hopkins	RDE	Michael Johnson								
ROT	Jake Fisher	SLB	Nick Vigil								
	Andre Smith	MLB	Kevin Minter								
TE	Tyler Kroft	WLB	Vincent Rey								
WR	Josh Malone	LCB	Dre Kirkpatrick								
WR	Brandon LaFell	RCB	Adam Jones								
QB	Andy Dalton	SS	Shawn Williams								
НВ	Jeremy Hill Joe Mixon	FS	George Iloka								

DEFENSE* ST	Α	ТТ	Т	SKS-YDS	INT-YDS	PD	FF	FR-YDS
Vincent Rey52	2 3	2 8	34	0-0	1-12	1	0	0-0
Darqueze Dennard59		4 8	3	2-6	2-109	6	0	0-0
George Iloka54	1 2	5 7	9	0-0	1-14	5	0	0-0
Nick Vigil43	3		7	1-7	1-0	5	0	0-0
Vontaze Burfict48	3 2		9	1.5-12	0-0	2	1	0-0
Dre Kirkpatrick47			5	1-2	1-101	14	1	0-0
Michael Johnson 35			9	5-36	0-0	1	0	0-0
Shawn Williams34		-	19	0-0	1-7	3	0	2-0
Carlos Dunlap3			6	7.5-41	1-16	7	1	0-0
Geno Atkins29			6	9-65.5	0-0	0	0	0-0
Clayton Fejedelem 22			2	0-0	1-5	2	0	0-0
Josh Shaw28			34	0-0	0-0	3	0	0-0
Jordan Evans24			3	0-0	0-0	2	0	0-0
Kevin Minter16			2	0-0	0-0	0	0	0-0
Chris Smith1			26	3-36	0-0	2	1	0-0
William Jackson III 19			25	1-7	1-75	14	0	0-0
Jordan Willis1			25	1-4	0-0 0-0	0	0	0-0
Pat Sims			25	0.5-4.5 0-0	1-0	4	0	0-0 0-0
			3	0-0	0-0	0	0	0-0
Ryan Glasgow 12 Carl Lawson 10			6	8.5-57	0-0	0	0	0-0
Hardy Nickerson12			4	0.5-57	0-0	1	0	0-0
Andrew Billings			3	0-0	0-0	0	0	0-0
KeiVarae Russell		0	8	0-0	0-0	0	0	0-0
Brandon Bell		3	7	0-0	0-0	0	0	0-0
Tony McRae		0	2	0-0	0-0	0	0	0-0
Alex Erickson		0	1	0-0	0-0	0	0	0-0
A.J. Green		Ö	Ö	0-0	0-0	1	Ö	0-0
SPECIAL TEAMS	S *	ST	Α	T TT FF	FR-YDS	BP	BF	G BXP

ı	SPECIAL IEANS" S	Ι,	ΑI	ш	FF	FK-TUS	BP	BrG	BXP
ı	Clayton Fejedelem1		3	15	0	0-0	0	0	0
ı	C.J. Uzomah	9	3	12	0	0-0	0	0	0
ı	Cethan Carter		2	9	0	0-0	0	0	0
ı	Brandon Wilson	4	1	5	0	0-0	0	0	0
ı	Jordan Evans	3	2	5	0	0-0	0	0	0
ı	Cody Core		0	4	0	0-0	0	0	0
ı	Clark Harris		2	4	0	0-0	0	0	0
ı	Hardy Nickerson		4	4	0	0-0	0	0	0
ı	Brian Hill		0	3	0	0-0	0	0	0
ı	Brandon Bell	2	1	3	0	0-0	0	0	0
ı	Darqueze Dennard	2	0	2	0	0-0	0	0	0
ı	Alex Erickson	2	0	2	0	0-0	0	0	0
ı	William Jackson III	2	0	2	0	0-0	0	0	0
ı	Josh Shaw	2	0	2	0	0-0	0	0	0
ı	Nick Vigil	2	0	2	0	0-0	0	0	0
ı	Ryan Hewitt		1	2	0	0-0	0	0	0
ı	Tony McRae		1	2	0	0-0	0	0	0
ı	Kevin Huber		0	1	0	0-0	0	0	0
ı	Marshall Koehn		0	1	0	0-0	0	0	0
ı	Tyler Kroft		0	1	0	0-0	0	0	0
ı	KeiVarae Russell		0	1	0	0-0	0	1	0
ı	Derron Smith		0	1	0	0-0	0	0	0
ı	George Iloka		1	1	0	0-0	0	0	0
ı	Josh Malone		1	1	0	0-0	0	0	0
ı	Vincent Rey		1	1	0	0-0	0	0	0
ı	Jordan Willis	0	0	0	0	0-0	1	0	0

Clint Boling4	0	4	0	0-0
Tyler Kroft3	0	3	0	0-0
Andy Dalton2	0	2	0	0-0
Cedric Ogbuehi2	0	2	0	0-0
Joe Mixon1	1	2	0	0-0
Giovani Bernard1	0	1	0	0-0
Tyler Boyd1	0	1	0	0-0
Trey Hopkins1	0	1	0	0-0
Brandon LaFell1	0	1	0	0-0
Alex Redmond1	0	1	0	0-0
Andre Smith1	0	1	0	0-0
A.J. Green0	1	1	0	0-0

MISCELLANEOUS DEFENSE* ST AT TT FF FR-YDS

297

304

336

YDS

3320

3386

3657

66

CMP%

59.9

50.0 59.6

59.9

YDS/ATT

6.69 25

4.71

6.64

6.52

TD TD%

0

25 20

5.0

0.0

4.9

12

0

12 11

NT%

2.4 77t

0.0 2.4 2.0

LG

27 77t

SKD-YDS

39-255

40-264

41-278

1-9

RAT

86.6

63.4 86.0

82.9

NOTE: All defensive statistics above are press box statistics produced at the games.

RECORD: 6-10-0

	НЕ	AD COA	ACH: MA	RVIN	LEWIS			
DATE	W-L	SCORE	OPP	ONE	NT	ATTE	ND/	ANCE
9-9-18	W	34-23	at In	diana	oolis		5	8,699
9-13-18	W	34-23		TIMOI				0,018
9-23-18 9-30-18	L W	21-31 37-36		arolina :lanta	1			2,161 1,985
10-7-18	W	27-17	MIA					2,708
10-14-18	L	21-28		SBUF			6	0,594
10-21-18	L	10-45		ansas				5,676
10-28-18 11-4-18	W	37-34		IPA BA YE —			4	5,134
11-11-18	L	14-51			EANS		5	2,492
11-18-18	L	21-24		altimo				0,077
11-25-18	L	20-35		VELA	ND			6,122
12-2-18 12-9-18	L	10-24 21-26		VER ∆ Ch:	argers			4,392 5,358
12-16-18	w	30-16		LAND				4,568
12-23-18	L	18-26		evela				7,431
12-30-18	L	13-16	at Pi	ttsbur	_			3,874
TEAM ST					IGALS	OPF	PONI	ENTS
TOTAL FIRS		NS						372 125
								221
								26
3rd Dowr	n: Made	-Att		(69-187		10	9-223
		A 44						48.9
		Att						11-17 64.7
POSSESSIC								32:33
TOTAL NET								6618
								413.6
								1084 6.1
NET YARDS								2204
Avg. Per	Game				.105.1			137.8
								466
NET YARDS		NG						4414 275.9
		st						4-173
Gross Ya	ards				3569			4587
							58	4-389
								66.6 12
PUNTS-AVG							54	1-42.3
							54	-37.6
PENALTIES-							11	3-944
FUMBLES-B TOUCHDOV								14-6 51
								17
								32
					5			2
SCORE E			1	2	3		TC	PTS
BENGALS OPPONENT				125 203	55 1 109	19 84	0	368 455
SCORING			TD-P T				S	PTS
Randy Bulloo	ck			0	39-41	19-23	3 0	96
Joe Mixon				Ō	_	_	- 0	54
Tyler Boyd				0	_	-	- 0	42
John Ross II				0	_	_	- 0	42
A.J. Green Giovani Bern				0	_		- 0 - 0	36 18
C.J. Uzomah				0	_	_	- 0	18
Jeff Driskel		2 2		0	_	_	- 0	12
Cody Core				0	_	_	- 0	8
Jessie Bates Tyler Eifert				1	_	_	- 0 - 0	6 6
Clayton Feje				1	_	_	- 0	6
Sam Hubbar	d	1 0	0	1	_	_	- 0	6
Michael John				1	_	_	- 0	6
Matt Lengel. Shawn Willia				0 1	_	_	- 0 - 0	6 6
BENGALS				5	39-41	19-23		368
OPPONENT				2	44-46	33-36		455
Two-poir				. BEN	GALS 1	-4 (0-0	R,1	-4 P),
OPPONENT	S 3-5 (1	-1 R, 2-4 P)						
Sacke-ve		O AII .	- 40	0		-1 ^	20	Sam

RUSHING		ATT	YDS		AVG	LG	TD
Joe Mixon		237	1168		4.9	51	8
Giovani Bernard			211		3.8	23	3
Jeff Driskel			130 99		5.2 6.2	27t 21	2
Andy Dalton Mark Walton			34		2.4	10	0
Alex Erickson			22		7.3	14	Õ
John Ross III			9		2.3	7	0
Clayton Fejedelem Tyler Boyd			6		3.0 1.5	6 5	0
BENGALS			1682		4.7	51	13
OPPONENTS			2204		4.7	65t	17
RECEIVING		REC	YDS		AVG	LG	TD
Tyler Boyd			1028		13.5	49	7
A.J. Green C.J. Uzomah			694 439		15.1 10.2	38t 29	6 3
Joe Mixon			296		6.9	29	ა 1
Giovani Bernard			218		6.2	26	Ö
John Ross III			210		10.0	39t	7
Alex Erickson			167		8.4	28	0
Tyler Eifert Cody Core			179 160		11.9 12.3	29 30t	1 1
Mark Walton			41		8.2	24	Ó
Tyler Kroft		4	36		9.0	16	Õ
Auden Tate			35		8.8	15	0
Matt Lengel			17		5.7	9	1
Jordan Franks Josh Malone			37 12		18.5 12.0	32 12	0
BENGALS			3569		10.8	49	27
OPPONENTS			4587		11.8	72t	32
INTERCEPTIONS		NO	YDS		AVG	LG	TD
Shawn Williams			131		26.2	58t	1
Jessie Bates III			42		14.0	21t	1
Preston Brown Michael Johnson			20 22		10.0 22.0	18 22t	0 1
Jordan Evans			7		7.0	7	Ó
BENGALS			222		18.5	58t	3
OPPONENTS			221		17.0	78	1
PUNTING NO	YDS	AVG		TB	IN-20	LG	BLK.
Kevin Huber71 BENGALS72	3119 3119	43.9 43.3	39.4 39.4	3	29 29	69 69	1 1
OPPONENTS54	2284	42.3	37.6	1	22	69	i
PUNT RETURNS	NO	FC	YDS		AVG	LG	TD
Alex Erickson		20	212		10.6	38	0
Darius Phillips		1	24		12.0	16	0
BENGALS OPPONENTS		21 24	236 220		10.7 7.3	38 71t	1
KICKOFF RETURN		NO	YDS		AVG	LG	TD
Alex Erickson		-	1049		26.2	77	0
Giovani Bernard		2	25		12.5	14	0
Brandon Wilson			-3		-3.0	-3	0
BENGALS OPPONENTS			1071 705		24.9 22.7	77 53	0
FIELD GOALS	1-19			30-3		0-49	50 +
Randy Bullock			4-4		-8	6-6	2-5
BENGALS			4-4		-8	6-6	2-5
OPPONENTS			1-11	9	-9	7-7	6-9
Daniel Dalla de (40)	C 30C	1 /20/	2 400)	/5	3////	(36C)	(37B,
Randy Bullock: (42)	G, 39G	1), (200	J, 400)	, (JVVL),	(300),	(37 D,
51G, 20G), (—), (33G), (44 46G), (34G, 38G, 23G), (51	4G), (–	-), (201 -), (521 C 320	WR), (54	, (3 4B),	(35G),	(30G), (47G,	23G,

	USUAL STARTERS												
OFFENSE DEFENSE													
WR	A.J. Green	LDE	Carlos Dunlap										
	John Ross	NT	Andrew Billings										
LOT	Cordy Glenn	DT	Geno Atkins										
LG	Clint Boling	RDE	Michael Johnson										
С	Billy Price	LB	Nick Vigil										
	Trey Hopkins	LB	Preston Brown										
RG	Alex Redmond		Hardy Nickerson										
ROT	Bobby Hart	NCB	Darqueze Dennard										
TE	C.J. Úzomah	LCB	Dre Kirkpatrick										
WR	Alex Erickson	RCB	William Jackson										
WR	Tyler Boyd	SS	Shawn Williams										
QB	Andy Dalton	FS	Jessie Bates										
НВ	Joe Mixon												

TIB JOE WIIXOII						
DEFENSE* ST	ΑT	TT	SKS-YDS	INT-YDS	PD F	F FR-YD
Jessie Bates III73	38	111	0-0	3-42	7	0 0-
Shawn Williams79	29	108	1-0	5-131	9	1 0-
Nick Vigil62	22 14	84	0-0	0-0	3	0 1- 2 1-
Darqueze Dennard53 Jordan Evans38	21	67 59	0-0 1.5-0	0-0 1-7	6 3	2 1-
Hardy Nickerson36	18	54	0-0	0-0	1	1 0-
Carlos Dunlap31	16	47	8-32	0-0	8	2 1-
Geno Atkins24	21	45	10-55	0-0	0	0 0-
Preston Brown27	15	42	0-0	2-20	4	0 0-
Dre Kirkpatrick35	6	41	0-0	0-0	9	0 0-
William Jackson III34 Sam Hubbard27	7 12	41 39	0-0 6-37	0-0 0-0	13 2	0 0- 1 1-1
Michael Johnson 18	15	33	0.5-0	1-22	2	0 0-
Vontaze Burfict16	17	33	0-0	0-0	3	0 0-
Andrew Billings22	10	32	2.5-14.5	0-0	0	0 0-
Clayton Fejedelem 18	4	22	0-0	0-0	0	1 1-8
Jordan Willis15	5	20	1-7	0-0	1	0 1-
Darius Phillips18	1	19 14	0-0	0-0 0-0	2	1 0- 0 0-
Vincent Rey8 KeiVarae Russell9	6 3	12	0-0 0-0	0-0	1	0 0-
Ryan Glasgow6	5	11	0-0	0-0	Ó	0 0-
Christian Ringo6	4	10	1.5-12.5	0-0	Ö	0 0-
Josh Tupou6	3	9	0-0	0-0	0	0 0-
Carl Lawson4	2	6	1-7	0-0	0	0 0-
Adolphus Washington 2	4	6	1-8	0-0	0	0 0-
Niles Scott4	0 1	4	0-0	0-0	0 1	0 0-
Tony McRae2 Malik Jefferson1	2	3	0-0 0-0	0-0 0-0	0	0 0-
Brandon Wilson0	2	2	0-0	0-0	0	0 0-
SPECIAL TEAMS			AT TT FF	FR-YDS		BFG BX
Clayton Fejedelem			8 13 0	0-0	1	0
Brandon Wilson			3 9 0	0-0	Ö	Õ
Malik Jefferson		. 4	3 7 0	0-0	0	0
Tony McRae			4 6 1	0-0	0	0
Mark Walton			1 5 0 2 5 0	0-0	0	0
Vincent Rey Brandon Bell			2 5 0 2 4 0	0-0 0-0	0	0
Cody Core			1 3 0	0-0	0	0
Hardy Nickerson			1 3 0	0-0	Ö	Ŏ
Clark Harris			2 3 0	0-0	0	0
Darius Phillips			2 3 0	0-0	0	0
Alex Erickson			0 2 0	0-0	0	0
Jordan Evans Shawn Williams			0 2 0 0 2 0	0-0 0-0	0	0
Chris Worley			1 2 0	0-0	Ö	Ö
Tra Carson			0 1 0	0-0	Õ	Ö
Darqueze Dennard			0 1 0	0-0	0	0
Jordan Franks			0 1 0	0-0	0	0
Davontae Harris			0 1 0	0-0	0	0
Tyler Kroft			0 1 0 1 1 0	0-0 0-0	0	0
Matt Lengel Auden Tate			1 1 0	0-0	0	0
MISCELLANEOU				ST AT	TT F	
John Ross III				3 0	3	0 0-
Tyler Boyd				2 0	2	0 0-
Andy Dalton						0 0-
Alex Erickson						0 0-
Giovani Bernard						0 0- 0 0-
Bobby Hart Joe Mixon						0 0-
Clint Boling						0 0-
Trey Hopkins						0 0-
riey riopkins						-

i wo-point conversions:	Core i.	. DENGA	LO 1-4 ((<i>)</i> -U PK, I	-4 P),	
OPPONENTS 3-5 (1-1 R, 2-4 P).			•		,	
Sacks-varde: Geno Atkins	10-55	Carlos	Dunlan	8-32	Sam	

Sacks-yards: Geno Atkins 10-55, Carlos Dunlap 8-32, Sam Hubbard 6-37, Andrew Billings 2.5-14.5, Christian Ringo 1.5-12.5, Jordan Evans 1.5-0, Adolphus Washington 1-8, Carl Lawson 1-7, Jordan Willis 1-7, Shawn Williams 1-0, Michael Johnson 0.5-0. BENGALS 34-173, OPPONENTS 37-279.

Fumbles-lost: Jeff Driskel 4-1, A.J. Green 2-1, Alex Erickson 1-1, Billy Price 1-1, Andy Dalton 1-0, Clayton Fejedelem 1-0, Darius Phillips 1-0. BENGALS 11-4. OPPONENTS 14-6.

PASSING ATT	CMP	YDS	CMP%	YDS/ATT	TD	TD%	INT	INT%	LG	SKD-YDS	RAT
Andy Dalton	226	2566	61.9	7.03	21	5.8	11	3.0	49	21-157	89.6
Jeff Driskel	105 0	1003 0	59.7 0.0	5.70 0.00	0	3.4 0.0	0	0.0	37	16-122 0-0	82.2 39.6
BENGALS 542		3569	61.1	6.58	27	5.0	13	2.4	49	37-279	87.0
OPPONENTS584	389	4587	66.6	7.85	32	5.5	12	2.1	72t	34-173	100.0

NOTE: All defensive statistics above are press box statistics produced at the games.

Opponents: (21G, 38G, 51G, 55SH), (55G), (40G), (55G, 28G, 32G), (42G), (21G, 24G), (53WL, 26G), (25G, 38G), (29G, 42G, 41G), (28G, 56G, 24G), (—), (50WL, 29G), (59G, 31G, 32G, 45G), (50G, 27G, 40G), (37G, 31G), (39G, 47G, 35G).

RECORD: 2-14-0

HEAD COACH: ZAC TAYLOR											
DATE	W-L	SCOR		OPP	ONE	NT	A ⁻	TTENDA	ANCE		
9-8-19	L	20-2	1	at Se	attle			6	8,710		
9-15-19	L	17-4	1	SAN	FRAN	NCISC	C		0,666		
9-22-19	L	17-2	1	at Bu	ffalo				9,448		
9-30-19	L	3-2	7		tsbur	gh		5	7,959		
10-6-19	L	23-2		ARIZ					6,012		
10-13-19	L	17-2			Itimo				0,051		
10-20-19	L	17-2				VILLE			2,784		
10-27-19	L	10-2	4			ams (Lo	ondo	n) 8	3,720		
11-3-19			_		YE —						
11-10-19	L	13-4			ΓIΜΟΙ				5,918		
11-17-19	L	10-1			ikland				1,921		
11-24-19	L	10-1			SBUF				7,423		
12-1-19	W	22-			JETS				9,804		
12-8-19	L	19-2			evela				7,431		
12-15-19	L	13-3				LAND			7,066		
12-22-19	L		B (OT)	at Mi					0,968		
12-29-19	W	33-2	3	CLE	/ELA	ND		4	7,759		
TEAM S						IGALS	(OPPON	ENTS		
TOTAL FIRS									328		
Rushing									124		
Passing									183		
Penalty.									21		
3rd Dow								8	9-209		
3rd Dow									42.6		
4th Dow									5-10		
4th Dow									50.0		
POSSESSIO									30:41		
TOTAL NET									6299		
Avg. Per									393.7		
Total Pla									1034		
Avg. Per									6.1		
NET YARDS									2382		
Avg. Per									148.9		
Total Ru									504		
NET YARDS									3917		
Avg. Per									244.8		
Sacked-								3	1-204		
Gross Ya								40	4121		
AttCom								49	9-308		
Complet									61.7		
Had Inte								c	11 9-44.5		
PUNTS-AVO											
Net Punt PENALTIES	IIIY AVG.				/	J-4∠.1 33.761			9-40.4 2-988		
FUMBLES-E								12	.2-900 11-5		
TOUCHDOV									47		
Rushing									17		
Passing									25		
Returns									20		
				1	2	3	4	ОТ			
SCORE I BENGALS				-			4	-	PTS		
BENGALS OPPONENT					87 132	36 96	90 91	0 3	279 420		
SCORIN				D-P TI		K-PAT		FG S	PTS		
Randy Bullo	-		0	0	0	24-25		7-31 0	105		
Joe Mixon			5	3	0	Z 4 -Z0		-31 0	48		
Joe Mixon Tyler Boyd			0	5 5	0	_		_ 0 _ 0	30		
Andy Dalton			4	0	0	_		_ 0 _ 0	26		
Tyler Eifert .			0	3	0	_		— 0 — 0	20		
			0	3	0	_		_ 0 _ 0	18		
John Ross II C.J. Uzomal	1 1	ວ	0	2	0	_		_ 0	12		
C.J. UZUMAN Cethan Cart			0	1	0	_		— 0 — 0	6		
Cethan Cart Auden Tate			0	1	0	_		_ 0 _ 0	6		
Brandon Wil			0	Ó	1	_		_ 0	6		
(team)			_	_		_		— 0 — 1	2		
(lean) BENGALS			9	18	1	24-25	27	_ ı 7-31 1	279		
OPPONENT			9 17	25	5	44-45)-34 0	420		
_		_									
Two-poi											
(1 P). BENG											
Sacks-ya Lawson 5-36	ards:	Carlos [Dunlap	9-63,	Sam	Hubba	rd 8	3.5-56.5	, Car		
	Cono	Atkins 4	5-23.5	Andrev	v Billi	ngs 1-1	3, D	re Kirkp	oatrick		
Lawson 5-36	, Geno i										
1-9, Shawı	n Willia	ms 1-3		k Vigi				ALS 3	1-204		
Lawson 5-36 1-9, Shawi OPPONENT	n Willia	ms 1-3						ALS 3			

HEAD COACH, 7AC TAVIOR

RUSHING		ATT	YDS		AVG	LG	TD
Joe Mixon			1137		4.1	41	5
Giovani Bernard			170		3.2	25	0
Ryan Finley Andy Dalton			77 73		7.7 2.3	24 17	0 4
Alex Erickson			33		6.6	17	0
Tyler Boyd		4	23		5.8	10	0
John Ross III			4		1.3	5	0
BENGALS OPPONENTS			1517 2382		3.9 4.7	41 57	9 17
RECEIVING		REC	YDS	1	AVG	LG	TD
Tyler Boyd			1046		11.6	47	5
Alex Erickson			529		12.3	52	0
Tyler Eifert Auden Tate			436 575		10.1 14.4	27 33	3 1
Joe Mixon			287		8.2	33	3
Giovani Bernard			234		7.8	35	0
John Ross III			506		18.1	66t	3
C.J. Uzomah Damion Willis			242 82		9.0 9.1	36 17	2
Drew Sample			30		6.0	21	0
Stanley Morgan		3	18		6.0	9	0
Cethan Carter			13		6.5	8t	1
Andy Dalton BENGALS		356	-4 3994		-4.0 11.2	-4 66t	0 18
OPPONENTS			4121		13.4	79t	25
INTERCEPTIONS		NO	YDS	1	AVG	LG	TD
Darius Phillips			82		20.5	28	0
Jessie Bates III			33 34		11.0 34.0	20 34	0
Nick VigilWilliam Jackson III			34 19		34.0 19.0	19	0
Shawn Williams			12		12.0	12	0
B.W. Webb			1		1.0	1	0
BENGALS			181 314		16.5 19.6	34	0 4
OPPONENTS	YDS	AVG		ТВ	IN-20	89t	BLK.
Kevin Huber75	3394	45.3	42.1	5	30		0
BENGALS75	3394	45.3	42.1	5	30		0
OPPONENTS 69	3073	44.5	40.4	6	23		0
PUNT RETURNS Alex Erickson	NO	FC	YDS 157		AVG 6.3	LG 17	TD
Darius Phillips		1	8		2.7	9	0
Tyler Boyd	1	0	-1		-1.0	-1	0
BENGALS		17	164		5.7	17	0
OPPONENTS KICKOFF RETURN		30 NO	136 YDS		5.7 AVG	17 LG	0 TD
Brandon Wilson			625		31.3	92t	1
Darius Phillips			373		21.9	37	Ö
Alex Erickson			79		19.8	26	0
Giovani Bernard			14 1091		14.0 26.0	14 92t	0
BENGALS OPPONENTS			401		21.1	47	0
FIELD GOALS	1-19	20)-29	30-3	9 4	40-49	50+
Randy Bullock)-10	6-		10-12	1-3
BENGALS)-10	6-		10-12	1-3
OPPONENTS			2-12	8-1		9-10	1-2
Randy Bullock: (396) (23G, 48G, 23G), (22G), (3							
(24G 48WR 47G) (34G	440	200, (4	EC) (2	م), (د ۱۸	400\	(200	(27C),

(24G, 48WR, 47G), (34G, 44G, 28G, 46G), (34G, 48G), (20G, 57G), (47G, 46G). Opponents: (—), (33G, 38G, 39WR), (34G, 45G, 62WL), (29G, 49G), (37WR, 23G, 20G, 22G, 31G), (40G, 49G, 21G), (21G, 29G, 37G, 26G), (23G), (—), (20G), (26G, 47G, 26G), (42G, 39G), (53G, 31G), (40G, 46G), (47WL, 37G), (42G).

	USUAL STARTERS												
OFFENSE DEFENSE													
WR	Auden Tate	LDE	Carlos Dunlap										
LOT	Andre Smith	NT	Andrew Billings										
	John Jerry	DT	Geno Atkins										
	Cordy Glenn	DT	Josh Tupou										
LG	Michael Jordan	RDE	Sam Hubbard										
	Billy Price	LB	Nick Vigil										
С	Trey Hopkins	LB	Preston Brown										
RG	John Miller		Germaine Pratt										
ROT	Bobby Hart	CB	B.W. Webb										
TE	C.J. Úzomah		Dre Kirkpatrick										
WR	Tyler Boyd	CB	William Jackson										
WR	John Ross	S	Shawn Williams										
	Alex Erickson	S	Jessie Bates										
QB	Andy Dalton												
HB	Joe Mixon												

DEFENSE* ST AT TT SKS-YDS INT-YDS PD FF FR-YDS

Shawn Williams Nick Vigil Jessie Bates III Sam Hubbard Germaine Pratt Carlos Dunlap Preston Brown Geno Atkins B.W. Webb William Jackson III Darqueze Dennard Andrew Billings Dre Kirkpatrick Josh Tupou Carl Lawson Brandon Wilson Tony McRae Andrew Brown Clayton Fejedelem Renell Wren Ryan Glasgow Jordan Evans Anthony Zettel Darius Phillips Hardy Nickerson LaRoy Reynolds Tory McTyer Kerry Wynn Greg Mabin	50 71 647 739 618 714 711 711 711 711 711 711 711 711 711	33 51 29 30 25 24 26 29 7 11 21 6 13 6 7 2 4 1 4 6 4 2 0 1 1 0 1 0 2 0 1 0 1 0 2 0 1 0 1 0 2 0 0 1 0 1	112 111 100 76 72 63 52 47 37 37 37 33 27 23 18 15 14 13 8 7 6 6 5 4 4 4 4 3 2 2 2 1 1 4 1 4 1 4 1 4 1 4 1 4 1 4 1 4		99 9 1 1-1 1-1 1-1 1-1 1-1 1-1 1-1 1-1 1	0-0 -63 0-0	0 0 0 0 0 0 0 0 0 0 0 0 0 0 0 0 0 0 0	34 33 -0 -0 -0 -1 19 -0 -0 -0 -0 -0 -0 -0 -0 -0 -0 -0 -0 -0	35930800735040001000010701001	0 1 1 1 1 0 0 0 0 0 0 0 0 0 0 0 0 0 0 0	0-0 2-13 1-0 0-0 0-0 0-0 1-0 0-0 0-0 0-0 0-0 0-0
SPECIAL TEAM	IS	*	ST A	٩Т	TT	FF	FR-YE	S	ВР	BFG	BXP
Cethan Carter Tony McRae Jordan Evans Brandon Wilson Stanley Morgan Samaje Perine Germaine Pratt LaRoy Reynolds Hardy Nickerson Preston Brown Clayton Fejedelem Shawn Williams Greg Mabin Trayvon Henderson Darius Phillips C.J. Uzomah Kerry Wynn			443433211100	3 3 2 3 1 1 1 0 0 1 1 1 1 1 1	7 7 6 6 5 4 4 3 2 2 2 2 1 1 1 1	0 0 0 0 0 0 0 0 0 0 0 0 0 0 0 0 0 0 0 0	0 0 0 0 0 0 0 0 0 0 0 0 0 0 0 0 0 0 0	-0 -0 -0 -0 -0 -0 -0 -0 -0 -0 -0 -0 -0 -	0 0 0 0 0 0 0 0 0 0 0	0 0 0 0 0 0 0 0 0 0	0 0 0 0 0 0 0 0 0 0 0

MISCELLANEOUS DEFENSE*	ST	ΑT	TT	FF	FR-YDS
Tyler Boyd	3	0	3	0	0-0
Tyler Eifert	3	0	3	0	0-0
Andy Dalton	2	0	2	0	0-0
Trey Hopkins	1	1	2	0	0-0
Giovani Bernard	1	0-	1	0	0-0
Alex Erickson	1	0-	1	0	0-0
Cordy Glenn	1	0-	1	0	0-0
John Jerry	1	0-	1	0	0-0
John Ross	1	0-	1	0	0-0
Drew Sample	1	0-	1	0	0-0
Andre Smith	1	0-	1	0	0-0
C.J. Uzomah	1	0	1	0	0-0
John Miller	0	1	1	0	0-0

PASSING	ATT	CMP	YDS	CMP%	YDS/ATT	TD	TD%	INT	INT%	LG	SKD-YDS	RAT
Andy Dalton	528	314	3494	59.5	6.62	16	3.0	14	2.7	66t	37-249	78.3
Ryan Finley	87	41	474	47.1	5.45	2	2.3	2	2.3	47	11-93	62.1
Alex Erickson	1	1	26	100.0	26.00	0	0.0	0	0.0	26	0-0	118.8
BENGALS	616	356	3994	57.8	6.48	18	2.9	16	2.6	66t	48-342	76.2
OPPONENTS	499	308	4121	61.7	8.26	25	5.0	11	2.2	79t	31-204	95.4

NOTE: All defensive statistics above are press box statistics produced at the games.

Fumbles-lost: Andy Dalton 8-4, Ryan Finley 4-3, Alex Erickson 4-2, Tyler Boyd 2-2, Giovani Bernard 2-1, Trey Hopkins 2-0, John Ross III 1-1, Auden Tate 1-1, Brandon Wilson 1-0. BENGALS 24-13, OPPONENTS 11-5.

OFFENSE/DEFENSE YEAR-BY-YEAR TOTALS

		OFF	ENSE						DEF	ENSE			
			NET	NET	TOTAL					NET	NET	TOTAL	
VEAD	DI AVO	FIRST	YDS	YDS	NET	DTO	VEAD	DI AVO	FIRST	YDS	YDS	NET	DTO
YEAR	PLAYS		RUSH	PASS	YDS	PTS	YEAR	PLAYS	DOWNS	RUSH	PASS	YDS	PTS
	772 728	171 172	1807 1523	1619 2345	3426 3868	215 280		916 935	275 278	2097 2651	2620 2686	4717 5337	329 367
	831	210	2057	1870	3927	312		874	236	1543	2635	4178	255
	867	236	2142	2124	4266	284		811	213	1778	2128	3906	265
	899	255	1996	2321	4317	299		794	207	1815	1737	3552	229
	871	252	2236	2276	4512	286	1973	840	219	1807	1898	3705	231
		260 295	1978 1819	2511 3241	4489 5060	283 340		892 889	256 241	2152 2194	1790 1729	3942 3923	259 246
	878	238	2109	2191	4300	335		930	234	1912	1758	3670	210
	904	248	1861	2333	4194	238		901	253	1897	2227	4124	235
	1034	271	2131	2741	4872	252	1978	1036	269	2396	2236	4632	284
	1049	289	2329	2310	4639	337		1052	334	2219	3692	5911	421
	1060	283	2069	2815	4884	244		995	286	1680	3124	4804	312
	1078	361 207	1973 949	3995 2339	5968 3288	421 232		1055 551	324 170	1881 850	3408 2043	5289 2893	304 177
	1036	327	2104	3183	5287	346		973	276	1499	2828	4327	302
	1081	339	2179	3301	5480	339		1034	322	1868	3391	5259	339
	1062	344	2183	3717	5900	441		1019	337	1999	3664	5663	437
	1046	348	2533	3957	6490	409		1051	336	2122	3152	5274	394
	1045	319	2164	3213	5377	285		937	286	1641	3056	4697	370
	985 1083	351 348	2710 2483	3347 3618	6057 6101	448 404		1059 997	322 280	2048 2162	3134 3135	5182 5297	329 285
	943	277	2120	2943	5063	360		1010	308	2085	3520	5605	352
	993	286	1811	3158	4969	263		980	308	1662	3990	5652	435
	934	248	1976	1943	3919	274		1024	319	2007	3326	5333	364
	986	239	1511	2541	4052	187		1000	306	2220	2798	5018	319
	990	267	1556	3236	4792	276		1053	310	1906	3248	5154	406
	975 1088	288 332	1439 1793	3753 3432	5192 5225	349 372		1127 1047	355 317	2104 1643	4245 3826	6349 5469	374 369
	1000	310	1966	3316	5282	355		1091	351	2223	3459	5682	405
	979	271	1639	3185	4824	268		992	310	2612	3151	5763	452
	1039	293	2051	3226	5277	283	1999	1011	316	1699	3798	5497	460
	1001	254	2314	1946	4260	185		1068	307	1925	3562	5487	359
	1071	294	1712	3088	4800	226		1013	281	1675	3157	4832	309
	1054	315 313	1730 1987	3476 3342	5206 5329	279 346		976 999	315 320	2003 2218	3262 3402	5265 5620	456 384
	1036	286	1839	3301	5140	374		1031	303	2062	3303	5365	372
	1018	342	1910	3820	5730	421		976	321	1850	3569	5419	350
	994	313	1629	3833	5462	373		1038	337	1863	3818	5681	331
	1008	320	1556	4012	5568	380	2007	1011	313	1893	3687	5580	385
	984	245	1520	2406	3926	204		1013	296	1921	3287	5208	364
	1011	295 317	2056 1522	2890 3767	4946 5289	305 322		980 957	276 290	1573 1843	3249 3469	4822 5312	291 395
	1046	285	1778	3340	5118	344		1009	284	1675	3385	5060	323
	1016	292	1745	3578	5323	391		1034	307	1715	3400	5115	320
	1097	330	1755	4136	5891	430	2013	1042	282	1544	3344	4888	305
2014	1018	313	2147	3421	5568	365	2014	1067	337	1861	3888	5749	344
	1004	324	1805	3923	5728	419		1032	307	1477	3976	5453	279
	1050	341 267	1769 1366	3942	5711	325 290		1038	327 325	1812	3800 3379	5612 5425	315
	927 938	304	1366 1682	3122 3290	4488 4972	290 368		1091	325 372	2046 2204	3379 4414	5425 6618	349 455
	1049	312	1517	3652	5169	279		1034	328	2382	3917	6299	420

OFFENSE/DEFENSE YEAR-BY-YEAR RANKINGS

	OFFENSE				DEFENSE		
YEAR	TOTAL	RUSH	PASS	YEAR	TOTAL	RUSH	PASS
1968 (AFL/10 teams)		3 (129.1)	9 (115.6)	1968 (AFL/10 teams)		9 (149.8)	6 (187.1)
1969 (AFL/10 teams)		7 (108.8)	T-7 (167.5)	1969 (AFL/10 teams)		10 (189.4)	7 (191.9)
1970 (26 teams)		4 (146.9)	21 (133.6)	1970 (26 teams)	, ,	9 (110.2)	25 (188.2)
1971 (26 teams)		6 (153.0)	T-14 (151.7)	1971 (26 teams)		13 (127.0)	13 (152.0)
1972 (26 teams)		14 (142.6)	9 (165.8)	1972 (26 teams)		12 (129.6)	4 (124.1)
1973 (26 teams) 1974 (26 teams)		7 (159.7) 12 (141.3)	8 (162.6) 4 (179.4)	1973 (26 teams)	` ,	8 (129.1) 22 (153.7)	13 (135.6) 4 (127.9)
1975 (26 teams)		12 (141.3) 17 (129.9)	*1 (231.5)	1974 (26 teams)		18 (156.7)	2 (123.5)
1976 (28 teams)	` ,	15 (150.6)	13 (156.5)	1976 (28 teams)		11 (136.6)	3 (125.6)
1977 (28 teams)	, ,	T-18 (132.9)	7 (166.6)	1977 (28 teams)		13 (135.5)	23 (159.1)
1978 (28 teams)		18 (133.2)	10 (171.3)	1978 (28 teams)	` ,	T-19 (149.8)	3 (139.8)
1979 (28 teams)	` '	11 (145.6)	24 (144.4)	1979 (28 teams)	, ,	16 (138.7)	27 (230.8)
1980 (28 teams)		12 (129.3)	21 (175.9)	1980 (28 teams)	9 (300.3)	4 (105.0)	13 (195.3)
1981 (28 teams)	2 (373.0)	17 (123.3)	3 (249.7)	1981 (28 teams)	12 (330.6)	9 (117.6)	22 (213.0)
1982 (28 teams)	2 (365.3)	20 (105.4)	3 (259.9)	1982 (28 teams)	18 (321.4)	3 (94.4)	22 (227.0)
1983 (28 teams)		16 (131.5)	14 (198.9)	1983 (28 teams)	` ,	T-2 (93.7)	3 (176.8)
1984 (28 teams)		T-6 (136.2)	T-13 (206.3)	1984 (28 teams)	, ,	11 (116.8)	18 (211.9)
1985 (28 teams)		12 (136.4)	4 (232.3)	1985 (28 teams)		15 (124.9)	24 (229.0)
1986 (28 teams)		2 (158.3)	3 (247.3)	1986 (28 teams)		22 (132.6)	10 (197.0)
1987 (28 teams)	\ ,	4 (144.3)	9 (214.2)	1987 (28 teams)	, ,	8 (109.4)	14 (203.7)
1988 (28 teams) 1989 (28 teams)		*1 (169.4) *1 (155.2)	11 (209.2) 7 (226.1)	1988 (28 teams)	` ,	18 (128.0) 10 (135.1)	10 (195.9) 9 (195.9)
1990 (28 teams)		5 (132.5)	15 (183.9)	1990 (28 teams)	` ,	22 (130.3)	26 (220.0)
1991 (28 teams)		12 (113.2)	11 (197.4)	1991 (28 teams)	, ,	13 (103.9)	28 (249.4)
1992 (28 teams)	, ,	8 (123.5)	27 (121.4)	1992 (28 teams)		24 (125.4)	25 (207.9)
1993 (28 teams)		24 (94.4)	27 (158.8)	1993 (28 teams)		27 (138.8)	2 (174.9)
1994 (28 teams)	` '	18 (97.3)	18 (202.3)	1994 (28 teams)	, ,	23 (119.1)	9 (203.0)
1995 (30 teams)	17 (324.5)	24 (89.9)	11 (234.6)	1995 (30 teams)	30 (396.8)	26 (131.5)	29 (265.3)
1996 (30 teams)	10 (326.6)	13 (112.1)	12 (214.5)	1996 (30 teams)	25 (341.8)	12 (102.7)	29 (239.1)
1997 (30 teams)		9 (122.9)	13 (207.3)	1997 (30 teams)		29 (138.9)	21 (216.2)
1998 (30 teams)		19 (102.4)	17 (199.1)	1998 (30 teams)		30 (163.3)	12 (196.9)
1999 (31 teams)		T-6 (128.2)	23 (201.6)	1999 (31 teams)	, ,	16 (106.2)	28 (237.4)
2000 (31 teams)		2 (144.6)	31 (121.6)	2000 (31 teams)	` ,	24 (120.3)	23 (222.6)
2001 (31 teams)		T-18 (107.0)	23 (193.0)	2001 (31 teams)	` ,	11 (104.7)	12 (197.3)
2002 (32 teams) 2003 (32 teams)		21 (108.1) 13 (124.2)	13 (217.3) 12 (208.9)	2002 (32 teams)	, ,	22 (125.2) T-25 (138.6)	13 (203.9) 24 (212.6)
2004 (32 teams)	, ,	17 (114.9)	17 (206.3)	2003 (32 teams) 2004 (32 teams)		26 (128.9)	13 (206.4)
2005 (32 teams)		11 (119.4)	5 (238.8)	2005 (32 teams)		20 (126.5)	26 (223.1)
2006 (32 teams)		26 (101.8)	6 (239.6)	2006 (32 teams)		15 (116.4)	T-31 (238.6)
2007 (32 teams)		24 (97.3)	7 (250.8)	2007 (32 teams)	` ,	21 (118.3)	26 (230.4)
2008 (32 teams)		29 (95.0)	30 (150.4)	2008 (32 teams)		21 (120.1)	15 (205.4)
2009 (32 teams)		9 (128.5)	26 (180.6)	2009 (32 teams)		7 `(98.3)	6 (203.1)
2010 (32 teams)		27 (95.1)	13 (235.4)	2010 (32 teams)	15 (332.0)	19 (115.2)	T-14 (216.8)
2011 (32 teams)	20 (319.9)	19 (111.1)	20 (208.8)	2011 (32 teams)	7 (316.3)	10 (104.7)	9 (211.6)
2012 (32 teams)		18 (109.1)	17 (223.6)	2012 (32 teams)		12 (107.2)	7 (212.5)
2013 (32 teams)		18 (109.7)	8 (258.5)	2013 (32 teams)		5 (96.5)	5 (209.0)
2014 (32 teams)	, ,	6 (134.2)	21 (213.8)	2014 (32 teams)		20 (116.3)	20 (243.0)
2015 (32 teams)		13 (112.8)	15 (245.2)	2015 (32 teams)		7 (92.3)	20 (248.5)
2016 (32 teams)		13 (110.6)	15 (246.4)	2016 (32 teams)		21 (113.3)	11 (237.5)
2017 (32 teams)	, ,	31 (85.4) 21 (105.1)	27 (195.1) 24 (205.6)	2017 (32 teams)	` ,	30 (127.9) 29 (137.8)	8 (211.2) 32 (275.9)
2018 (32 teams) 2019 (32 teams)		21 (105.1) 25 (94.8)	24 (205.6) 19 (228.3)	2018 (32 teams) 2019 (32 teams)		32 (148.9)	32 (275.9) 21 (244.8)
2013 (02 (Gallia)	20 (020.1)			orago vardo por gamo	20 (030.1)	JZ (140.3)	21 (244.0)

Rankings based on average yards per game. T — tied; * — led league.

YEAR-BY-YEAR INDIVIDUAL LEADERS

		SC	ORIN	NG									PA	SSING							
YEAR	PLAYER	TD TD	-R TD-P	TD-Rt	PAT	FG	S PTS	YEAF	RPLAYER	ATT	CMP	YDS	CMP%	YDS/ATT	TD	TD%	INT	INT%	LG	SKD-YDS	RAT
1968	Dale Livingston	0	0 0	0 0	20-20	13-26	0 59	1968	John Stofa	177	85	896	48.0	5.06	5	2.8	5	2.8	60	17-140	60.8
1969	Horst Muhlmann		0 0			16-24		1969	Greg Cook		106	1854	53.8	9.41	15	7.6	11	5.6	78t	29-195	88.3
1970	Horst Muhlmann		0 0			25-37		1970	Virgil Carter		143	1647	51.4	5.92	9	3.2	9	3.2	56t	21-154	66.9
1971	Horst Muhlmann		0 0				0 91	1971	Virgil Carter		138	1624	62.2	7.32	10	4.5	7	3.2	90t	13-122	86.2
1972 1973	Horst Muhlmann Horst Muhlmann		0 0				0 111	1972 1973	Ken Anderson		171 179	1918 2428	56.8 54.4	6.37 7.38	7 18	2.3 5.5	7 12	2.3 3.6	65t 78t	18-155 24-163	74.0 81.2
1973	Horst Muhlmann		0 0				0 65	1973	Ken Anderson Ken Anderson		213	2667	64.9	8.13	18	5.5	10	3.0	77t	36-292	95.7
1975	Dave Green		0 0		40-45		0 70	1975	Ken Anderson		228	3169	60.5	8.41	21	5.6	11	2.9	55	32-247	93.9
1976	Chris Bahr		Õ Ö	, ,			0 81	1976	Ken Anderson		179	2367	53.0	7.00	19	5.6	14	4.1	85t	34-235	76.9
1977	Chris Bahr		0 0	0		19-27	0 82	1977	Ken Anderson		166	2145	51.4	6.64	11	3.4	11	3.4	94t	28-197	69.7
1978	Chris Bahr	0	0 0	0 (26-29	16-30	0 74	1978	Ken Anderson	319	173	2219	54.2	6.96	10	3.1	22	6.9	57	30-237	58.0
1979	Pete Johnson		14 1				0 90	1979	Ken Anderson		189	2340	55.8	6.90	16	4.7	10	2.9	73t	46-324	80.7
1980	lan Sunter		0 0			11-20		1980	Ken Anderson		166	1778	60.4	6.47	6	2.2	13	4.7	67t	24-174	66.9
1981	Jim Breech		0 0				0 115	1981	Ken Anderson		300	3754	62.6	7.84	29	6.1	10	2.1	74t	25-140	98.4
1982 1983	Jim Breech		0 0			14-18 16-23	0 67 0 87	1982 1983	Ken Anderson		218 198	2495 2333	70.6 66.7	8.07 7.86	12 12	3.9 4.0	9 13	2.9 4.4	56t 80t	26-154 25-187	95.3 85.6
1983	Jim Breech Jim Breech		0 0					1983	Ken Anderson Ken Anderson		175	2333 2107	63.6	7.86 7.66	10	3.6	12	4.4 4.4	80t	25-187 24-191	81.0
1985	Jim Breech		0 0			24-33		1985	Boomer Esiason		251	3443	58.2	7.00	27	6.3	12	2.8	68t	32-289	93.2
1986	Jim Breech		0 0			17-32		1986	Boomer Esiason		273	3959	58.2	8.44	24	5.1	17	3.6	57	26-194	87.7
1987	Jim Breech		0 0	0			0 97	1987	Boomer Esiason		240	3321	54.5	7.55	16	3.6	19	4.3	61t	26-209	73.1
1988	Ickey Woods	15	15 0	, ,			0 90	1988	Boomer Esiason		223	3572	57.5	9.21	28	7.2	14	3.6	86t	30-245	97.4
1989	Jim Breech		0 0			12-14		1989	Boomer Esiason		258	3525	56.7	7.75	28	6.2	11	2.4	74t	36-288	92.1
1990	Jim Breech		0 0				0 92	1990	Boomer Esiason		224	3031	55.7	7.54	24	6.0	22	5.5	53	31-198	77.0
1991	Jim Breech		0 0	, ,			0 96	1991	Boomer Esiason		233	2883	56.4	6.98	13	3.1	16	3.9	53	25-190	72.5
1992 1993	Jim Breech Doug Pelfrey		0 0			19-27 24-31	0 88 0 85	1992 1993	Boomer Esiason		144 190	1407 1935	51.8 55.4	5.06	11 6	4.0 1.7	15 9	5.4 2.6	38 51	19-150 40-202	57.0 66.6
1993	Doug Pelfrey		0 0				0 108	1993	David Klingler Jeff Blake		156	2154	51.0	5.64 7.04	14	4.6	9	2.0	76	40-202 19-120	76.9
1995	Doug Pelfrey		0 0				0 100	1995	Jeff Blake		326	3822	57.5	6.74	28	4.9	17	3.0	88t	24-152	82.1
1996	Doug Pelfrey		0 0				0 110	1996	Jeff Blake		308	3624	56.1	6.60	24	4.4	14	2.6	61t	44-278	80.3
1997	Doug Pelfrey		0 0	Ö	41-43		0 77	1997	Jeff Blake		184	2125	58.0	6.70	8	2.5	7	2.2	50t	39-244	77.6
1998	Doug Pelfrey	0	0 0	0 (21-21		0 78	1998	Neil O'Donnell	343	212	2216	61.8	6.46	15	4.4	4	1.2	76t	30-217	90.2
1999	Doug Pelfrey		0 0				0 81	1999	Jeff Blake		215	2670	55.3	6.86	16	4.1	12	3.1	76t	30-168	77.6
2000	Neil Rackers		0 0				0 57	2000	Akili Smith		118	1253	44.2	4.69	3	1.1	6	2.2	46	36-191	52.8
2001	Corey Dillon		10 3				0 78 0 75	2001	Jon Kitna		313	3216	53.9	5.54	12	2.1	22	3.8	49	25-185	61.1
2002 2003	Neil Rackers Shayne Graham.		0 0				0 75 0 106	2002 2003	Jon Kitna Jon Kitna		294 324	3178 3591	62.2 62.3	6.72 6.91	16 26	3.4 5.0	16 15	3.4 2.9	72t 82t	24-159 37-249	79.1 87.4
2003	Shayne Graham.		0 0	, ,		27-31		2003	Carson Palmer		263	2897	60.9	6.71	18	4.2	18	4.2	76t	25-178	77.3
2005	Shayne Graham.		0 0	, ,			0 131	2005	Carson Palmer		345	3836	67.8	7.54	32	6.3	12	2.4	70t	19-105	101.1
2006	Shayne Graham.		0 0	Ö			0 115	2006	Carson Palmer		324	4035	62.3	7.76	28	5.4	13	2.5	74t	36-233	93.9
2007	Shayne Graham.	0	0 0	0 0	37-37	31-34		2007	Carson Palmer	575	373	4131	64.9	7.18	26	4.5	20	3.5	70t	17-119	86.7
2008	Shayne Graham.		0 0				0 78	2008	Ryan Fitzpatrick		221	1905	59.4	5.12	8	2.2	9	2.4	79	38-193	70.0
2009	Shayne Graham.		0 0				0 97	2009	Carson Palmer		282	3094	60.5	6.64	21	4.5	13	2.8	73	26-213	83.6
2010	Mike Nugent		0 0				0 62	2010	Carson Palmer		362	3970	61.8	6.77	26	4.4	20	3.4	78t	26-201	82.4
2011 2012	Mike Nugent		0 0				0 132 0 92	2011 2012	Andy Dalton		300 329	3398 3669	58.1 62.3	6.59 6.95	20 27	3.9 5.1	13 16	2.5 3.0	84 59t	24-160 46-229	80.4 87.4
2012	Mike Nugent Mike Nugent		0 0		52-53		0 106	2012	Andy Dalton		363	4293	61.9	7.33	33	5.6	20	3.4	82t	29-182	88.8
	Mike Nugent		0 0				0 100	2013	Andy Dalton		309	3398	64.2	7.06	19	4.0	17	3.5	81t	21-124	83.5
	Mike Nugent		0 0				0 117	2015	Andy Dalton		255	3250	66.1	8.42	25	6.5	7	1.8	80t	20-118	106.3
	Mike Nugent		0 0		23-29		0 92	2016	Andy Dalton		364	4206	64.7	7.47	18	3.2	8	1.4	86t	41-264	91.8
2017	Randy Bullock		0 0	0	31-33	18-20	0 85	2017	Andy Dalton		297	3320	59.9	6.69	25	5.0	12	2.4	77t	39-255	86.6
	Randy Bullock		0 0			19-23		2018	Andý Dalton		226	2566	61.9	7.03	21	5.8	11	3.0	49	21-157	89.6
2019	Randy Bullock	0	0 0	0 0	24-25	27-31	0 105	2019	Andy Dalton	528	314	3494	59.5	6.62	16	3.0	14	2.7	66t	37-249	78.3

YEAR PLAYER							
1968 Paul Robinson 238 1023 4.3 87t 8 1969 Jess Phillips 118 578 4.9 8.3 3 3 1970 Jess Phillips 163 648 4.0 76t 4 77t 4 77t							
1969 Jess Phillips	YEAR	PLAYER	ATT	-	AVG	LG	TD
1970 Jess Phillips 163 648 4.0 76t 4 1971 Fred Willis 135 590 4.4 36 7 1972 Essex Johnson 212 825 3.9 19 4 1973 Essex Johnson 195 997 5.1 46 4 1975 Bobie Clark 167 594 3.6 17 4 1976 Boobie Clark 151 671 4.4 24 7 1977 Pete Johnson 153 585 3.8 65 4 1978 Pete Johnson 180 762 4.2 50t 7 1979 Pete Johnson 180 762 4.2 50t 7 1979 Pete Johnson 186 747 4.0 57t 6 1981 Pete Johnson 166 622 4.0 21 7 1982 Pete Johnson 210 763 3.6							
1971 Fred Willis 135 590 4.4 36 7 1972 Essex Johnson 212 825 3.9 19 4 1973 Essex Johnson 195 997 5.1 46 4 1974 Charlie Davis .72 375 5.2 29 0 1976 Bobie Clark .167 594 3.6 17 4 1976 Bobie Clark .151 671 4.4 24 7 1977 Pete Johnson .183 585 3.8 65 4 1978 Pete Johnson .180 762 4.2 50t 7 1979 Pete Johnson .243 865 3.6 35t 14 1980 Pete Johnson .274 1077 3.9 39t 12 1981 Pete Johnson .274 1077 3.9 39t 12 1982 Pete Johnson .216 622 4.0							
1972 Essex Johnson							
1973 Essex Johnson 195 997 5.1 46 4 1974 Charlie Davis 72 375 5.2 29 0 1975 Boobie Clark 167 594 3.6 17 4 1976 Boobie Clark 151 671 4.4 24 7 1977 Pete Johnson 153 585 3.8 65 4 1978 Pete Johnson 180 762 4.2 50t 7 1979 Pete Johnson 180 762 4.2 50t 7 1980 Pete Johnson 186 747 4.0 57t 6 1981 Pete Johnson 156 622 4.0 21 7 1982 Pete Johnson 210 763 3.6 16t 14 1982 Pete Johnson 210 763 3.6 16t 14 1982 Pete Johnson 210 763 3.6 <							
1974 Charlie Davis .72 375 5.2 29 0 1975 Boobie Clark .167 594 3.6 17 4 1976 Boobie Clark .151 671 4.4 24 7 1977 Pete Johnson .153 585 3.8 65 4 1979 Pete Johnson .180 762 4.2 50t 7 1980 Pete Johnson .186 747 4.0 57t 6 1981 Pete Johnson .274 1077 3.9 39t 12 2 1982 Pete Johnson .156 622 4.0 21 7 1981 Pete Johnson .210 763 3.6 16t 14 1982 Pete Johnson .210 763 3.6 16t 14 1982 Jave Pete Johnson .210 763 3.6 16t 14 1982 James Brooks .205							
1975 Boobie Clark 167 594 3.6 17 4 1976 Boobie Clark 151 671 4.4 24 77 1977 Pete Johnson 153 585 3.8 65 4 1978 Pete Johnson 180 762 4.2 50t 7 1979 Pete Johnson 243 865 3.6 35t 14 1980 Pete Johnson 186 747 4.0 57t 6 1981 Pete Johnson 156 622 4.0 21 7 1982 Pete Johnson 156 622 4.0 21 7 1983 Pete Johnson 210 763 3.6 16t 14 1983 Pete Johnson 210 763 3.6 16t 14 1983 Pete Johnson 156 622 4.0 23 9 1984 Larry Kinnebrew 154 623 4.0							
1976 Boobie Clark 151 671 4.4 24 7 1977 Pete Johnson 153 585 3.8 65 4 1978 Pete Johnson 180 762 4.2 50t 7 1979 Pete Johnson 243 865 3.6 35t 14 1980 Pete Johnson 186 747 4.0 57t 6 1981 Pete Johnson 156 622 4.0 21 7 1982 Pete Johnson 274 1077 3.9 39t 12 1982 Pete Johnson 210 763 3.6 16t 14 1984 Larry Kinnebrew 154 623 4.0 23 9 1985 James Brooks 205 1087 5.3 56t 5 1987 James Brooks 203 1066 5.3 56t 5 1988 Jakey Wods 203 1066 5.3							
1977 Pete Johnson 153 585 3.8 65 4 1978 Pete Johnson 180 762 4.2 50t 7 1979 Pete Johnson 243 865 3.6 35t 14 1980 Pete Johnson 274 1077 3.9 39t 12 1981 Pete Johnson 156 622 4.0 21 7 1983 Pete Johnson 210 763 3.6 16t 14 1984 Lary Kinnebrew 154 623 4.0 23 9 7 1985 James Brooks 192 292 4.8 39 7 1986 James Brooks 205 1087 5.3 56t 5 1987 Larry Kinnebrew 145 570 3.9 52 8 1988 Lary Kinnebrew 145 570 3.9 52 8 1988 James Brooks 203 1066							
1978 Pete Johnson 180 762 4.2 50t 7 1979 Pete Johnson 243 865 3.6 35t 14 1880 Pete Johnson 186 747 4.0 57t 6 1981 Pete Johnson 274 1077 3.9 39t 12 1982 Pete Johnson 156 622 4.0 21 7 1983 Pete Johnson 210 763 3.6 16t 14 1984 Larry Kinnebrew 154 623 4.0 23 9 1985 James Brooks 192 929 4.8 39 7 1986 James Brooks 205 1087 5.3 56t 5 1987 Larry Kinnebrew 145 570 3.9 52 8 1988 James Brooks 221 1039 5.6 65t 7 1989 James Brooks 221 1239 4.6 <th></th> <th></th> <th></th> <th></th> <th></th> <th></th> <th></th>							
1979 Pete Johnson 243 865 3.6 35t 14 1980 Pete Johnson 186 747 4.0 57t 6 1981 Pete Johnson 274 1077 3.9 39t 12 1982 Pete Johnson 156 622 4.0 21 7 1983 Pete Johnson 210 763 3.6 16t 14 1984 Larry Kinnebrew 154 623 4.0 23 9 1985 James Brooks 205 1087 5.3 56t 5 1987 Larry Kinnebrew 145 570 3.9 52 8 1988 Ickey Woods 203 1066 5.3 56t 15 1989 James Brooks 221 1239 5.6 65t 7 1990 James Brooks 195 1004 5.1 56t 5 1991 Harold Green 158 731 4.6 75t 2 1992 Harold Green 265 1170 4.4 53 2							
1981 Pete Johnson 274 1077 3.9 39t 12 1982 Pete Johnson 156 622 4.0 21 763 3.6 16t 14 1984 Larry Kinnebrew 154 623 4.0 23 9 1985 James Brooks 192 929 4.8 39 7 1986 James Brooks 205 1087 5.3 56t 5 1987 Larry Kinnebrew 145 570 3.9 52 8 1988 James Brooks 203 1066 5.3 56t 5 1989 James Brooks 221 1239 5.6 65t 7 1990 James Brooks 221 1239 5.6 65t 7 1991 Harold Green 158 731 4.6 75t 2 1992 Harold Green 158 731 4.6 75t 2 199 1992	1979			865	3.6	35t	14
1982 Pete Johnson 156 622 4.0 21 7 1983 Pete Johnson 210 763 3.6 16t 14 1984 Larry Kinnebrew 154 623 4.0 23 9 1985 James Brooks 192 929 4.8 39 7 1986 James Brooks 205 1087 5.3 56t 5 1987 Larry Kinnebrew 145 570 3.9 52 8 1988 Ickey Woods 203 1066 5.3 56t 15 1989 James Brooks 221 1239 5.6 65t 7 1990 James Brooks 195 1004 5.1 56t 5 1991 Harold Green 158 731 4.6 75t 2 1991 Harold Green 265 1170 4.4 53 2 1 1992 Harold Green 215 589	1980	Pete Johnson	186	747	4.0	57t	6
1983 Pete Johnson .210 763 3.6 16t 14 1984 Larry Kinnebrew .154 623 4.0 23 9 1985 James Brooks .192 929 4.8 39 7 1986 James Brooks .205 1087 5.3 56t 5 1987 Larry Kinnebrew .145 570 3.9 52 8 1988 Lakey Woods .203 1066 5.3 56 15 1989 James Brooks .221 1239 5.6 65t 7 1990 James Brooks .195 1004 5.1 56t 5 1991 Harold Green .158 731 4.6 75t 2 1991 Harold Green .265 1170 4.4 53 2 1992 Harold Green .215 589 2.7 25 0 1994 Derrick Fenner .141 468		Pete Johnson	274				
1984 Larry Kinnebrew 154 623 4.0 23 9 1986 James Brooks 192 929 4.8 39 7 1986 James Brooks 205 1087 5.3 56t 5 1987 Larry Kinnebrew 145 570 3.9 52 8 1987 Larry Kinnebrew 145 570 3.9 52 8 1988 James Brooks 203 1066 5.3 56 15 1989 James Brooks 221 1239 5.6 65t 7 1990 James Brooks 221 1239 5.6 65t 7 1991 James Brooks 221 1239 4.6 75t 2 1991 James Brooks 221 1233 4.6 75t 2 1992 Harold Green 158 731 4.6 75t 2 199 1992 Harold Green 171 661<							
1985 James Brooks 192 929 4.8 39 7 1986 James Brooks 205 1087 5.3 56t 7 1987 Larry Kinnebrew 145 570 3.9 52 8 1988 Ickey Woods 203 1066 5.3 56 15 1980 James Brooks 221 1239 5.6 65t 7 1990 James Brooks 195 1004 5.1 56t 5 1991 Harold Green 158 731 4.6 75t 2 1991 Harold Green 265 1170 4.4 53 2 1993 Harold Green 215 589 2.7 25 0 1994 Derrick Fenner 141 468 3.3 21 1 1995 Harold Green 171 661 3.9 23t 2 1996 Garrison Hearst 225 847 3.8							
1986 James Brooks 205 1087 5.3 56t 5 1987 Larry Kinnebrew 145 570 3.9 52 8 1988 Lakey Woods 203 1066 5.3 56 15 1989 James Brooks 221 1239 5.6 65t 7 1990 James Brooks 195 1004 5.1 56t 5 1991 Harold Green 158 731 4.6 75t 2 1992 Harold Green 265 1170 4.4 53 2 1993 Harold Green 215 589 2.7 25 0 1994 Derrick Fenner 141 468 3.3 21 1 1995 Harold Green 171 661 3.9 23t 2 1995 Harold Green 171 661 3.9 23t 2 1996 Garrison Hearst 225 847 3.8 <th></th> <th></th> <th></th> <th></th> <th></th> <th></th> <th></th>							
1987 Larry Kinnebrew 145 570 3.9 52 8 1988 Ickey Woods 203 1066 5.3 56 15 1989 James Brooks 221 1239 5.6 65t 7 1990 James Brooks 195 1004 5.1 56t 5 1991 Harold Green 158 731 4.6 75t 2 1992 Harold Green 265 1170 4.4 53 2 1 1993 Harold Green 215 589 2.7 25 0 1994 Derrick Fenner 141 468 3.3 21 1 1995 Harold Green 171 661 3.9 23t 2 1995 Harold Green 171 661 3.9 23t 2 1995 Garrison Hearst 225 847 3.8 24 0 1997 Corey Dillon 233 1129							
1988 Ickeý Woods .203 1066 5.3 56 15 1989 James Brooks .221 1239 5.6 65t 75 1990 James Brooks .195 1004 5.1 56t 5 1991 Harold Green .158 731 4.6 75t 2 1992 Harold Green .265 1170 4.4 53 2 2 1993 Harold Green .215 589 2.7 25 0 1994 Derrick Fenner .141 468 3.3 21 1 1995 Garrison Hearst .225 847 3.8 24 0 1997 Corey Dillon .233 1120 4.8 71t 10 1998 Corey Dillon .263 1200 4.6 50 5 1999 Corey Dillon .315 1435 4.6 80t 7 2000 Corey Dillon .315 1435 4.6 80t 7 2001 Corey Dillon .315 1315 3.9 <td< th=""><th></th><th></th><th></th><th></th><th></th><th></th><th></th></td<>							
1989 James Brooks .221 1239 5.6 65t 7 1990 James Brooks .195 1004 5.1 56t 7 1991 Harold Green .158 731 4.6 75t 2 1992 Harold Green .265 1170 4.4 53 2 1993 Harold Green .215 589 2.7 25 0 1994 Derrick Fenner .141 468 3.3 21 1 1995 Harold Green .171 661 3.9 23t 2 1996 Garrison Hearst .225 847 3.8 24 0 1997 Corey Dillon .233 1129 4.8 71t 10 1998 Corey Dillon .263 1200 4.6 50 5 2000 Corey Dillon .315 1435 4.6 80t 7 2001 Corey Dillon .341 1311 4.2 67t 7 2002 Corey Dillon .314 1311 4.2 67t <t< th=""><th></th><th></th><th></th><th></th><th></th><th></th><th></th></t<>							
1990 James Brooks 195 1004 5.1 56t 5 1991 Harold Green 158 731 4.6 75t 2 1992 Harold Green 265 1170 4.4 53 2 1993 Harold Green 215 589 2.7 25 0 1994 Derrick Fenner 141 468 3.3 21 1 1995 Harold Green .171 661 3.9 23t 2 1996 Garrison Hearst .225 847 3.8 24 0 1997 Corey Dillon .233 1129 4.8 71t 10 1998 Corey Dillon .262 1130 4.6 50 5 2000 Corey Dillon .315 1435 4.6 80t 7 2001 Corey Dillon .340 1315 3.9 96t 10 2001 Corey Dillon .340 1315 <td< th=""><th></th><th></th><th></th><th></th><th></th><th></th><th></th></td<>							
1991 Harold Green 158 731 4.6 75t 2 1992 Harold Green 265 1170 4.4 53 2 1993 Harold Green 215 589 2.7 25 0 1994 Derrick Fenner 141 468 3.3 21 1 1995 Harold Green 171 661 3.9 23t 2 1996 Garrison Hearst 225 847 3.8 24 0 1997 Corey Dillon 233 1129 4.8 7tl 10 1998 Corey Dillon 262 1130 4.3 66 4 1999 Corey Dillon 315 1435 4.6 80t 7 2000 Corey Dillon 315 1435 4.6 80t 7 2001 Corey Dillon 314 1311 4.2 67t 7 2002 Corey Dillon 314 1311 4.2 <th></th> <th></th> <th></th> <th></th> <th></th> <th></th> <th></th>							
1992 Harold Green .265 1170 4.4 53 2 1993 Harold Green .215 589 2.7 25 0 1994 Derick Fenner .141 468 3.3 21 1 1995 Harold Green .171 661 3.9 23t 2 1996 Garrison Hearst .225 847 3.8 24 0 1997 Corey Dillon .233 1129 4.8 71t 10 1998 Corey Dillon .263 1200 4.6 50 5 1999 Corey Dillon .315 1435 4.6 80t 7 2000 Corey Dillon .314 1315 3.9 96t 10 2001 Corey Dillon .314 1311 4.2 67t 7 2002 Corey Dillon .314 1311 4.2 67t 7 2003 Rudi Johnson .361 1454							
1994 Derrick Fenner 141 468 3.3 21 1 1995 Harold Green 171 661 3.9 23t 2 1996 Garrison Hearst 225 847 3.8 24 0 1997 Corey Dillon 233 1129 4.8 71t 10 1998 Corey Dillon 262 1130 4.3 66 4 1999 Corey Dillon 315 1435 4.6 80t 7 2001 Corey Dillon 340 1315 3.9 96t 10 2002 Corey Dillon 341 311 4.2 67t 7 2001 Corey Dillon 341 311 4.2 67t 7 2002 Corey Dillon 341 311 4.2 67t 7 2003 Rudi Johnson 215 957 4.5 54 9 2004 Rudi Johnson 361 1454 4.0 52 12 2005 Rudi Johnson 341 1309 3.8 22t 12	1992			1170		53	
1995 Harold Green .171 661 3.9 23t 2 1996 Garrison Hearst .225 847 3.8 24 0 1997 Corey Dillon .233 1129 4.8 71t 10 1998 Corey Dillon .262 1130 4.3 66 4 1999 Corey Dillon .263 1200 4.6 50 5 2000 Corey Dillon .315 1435 4.6 80t 7 2001 Corey Dillon .340 1315 3.9 96t 10 2002 Corey Dillon .341 1311 4.2 67t 7 7 2003 Rudi Johnson .361 1454 4.0 52 12 2 2005 Rudi Johnson .337 1458 4.3 33 12 2 2007 Kenny Watson .178 763 4.3 24 7 2007 Kenny Wats	1993	Harold Green	215	589	2.7	25	0
1996 Garrison Hearst .225 847 3.8 24 0 1997 Corey Dillon .233 1129 4.8 71t 10 1998 Corey Dillon .262 1130 4.6 50 5 2000 Corey Dillon .263 1200 4.6 50 5 2000 Corey Dillon .315 1435 4.6 80t 7 2001 Corey Dillon .340 1315 3.9 96t 10 2002 Corey Dillon .314 1311 4.2 67t 7 2003 Rudi Johnson .215 957 4.5 54 9 60t 10 2004 Rudi Johnson .361 1454 4.0 52 12 205 Rudi Johnson .341 1309 3.8 22t 12 200 Rudi Johnson .341 1309 3.8 22t 12 2007 Kenny Watson .178 763 4.3		Derrick Fenner	141	468		21	
1997 Corey Dillon .233 1129 4.8 71t 10 1998 Corey Dillon .262 1130 4.3 66 4 1999 Corey Dillon .263 1200 4.6 50 5 2000 Corey Dillon .315 1435 4.6 80t 7 2001 Corey Dillon .340 1315 3.9 96t 10 2002 Corey Dillon .341 1311 4.2 67t 7 2003 Rudi Johnson .215 957 4.5 54 9 2004 Rudi Johnson .361 1454 4.0 52 12 2006 Rudi Johnson .341 1309 3.8 22t 12 2006 Rudi Johnson .341 1309 3.8 22t 12 2006 Rudi Johnson .341 1309 3.8 22t 12 2006 Rudi Johnson .341 1309							
1998 Corey Dillon 262 1130 4.3 66 4 1999 Corey Dillon 263 1200 4.6 50 5 2000 Corey Dillon 315 1435 4.6 80t 7 2001 Corey Dillon 340 1315 3.9 96t 10 2002 Corey Dillon 314 1311 4.2 67t 7 7 2003 Rudi Johnson .215 957 4.5 54 9 2004 Rudi Johnson .361 1454 4.0 52 12 2005 Rudi Johnson .337 1458 4.3 33 12 2007 Kenny Watson .178 763 4.3 24 7 2008 Cedric Benson .214 747 3.5 46 2 2010 Cedric Benson .321 1111 3.5 26 7 2011 Cedric Benson .321 1111							
1999 Corey Dillon 263 1200 4.6 50 5 2000 Corey Dillon 315 1435 4.6 80t 7 2001 Corey Dillon 340 1315 3.9 96t 10 2002 Corey Dillon 314 1311 4.2 67t 7 2003 Rudi Johnson 215 957 4.5 54 9 2004 Rudi Johnson 361 1454 4.0 52 12 2005 Rudi Johnson 337 1458 4.3 33 12 2007 Kenny Watson 178 763 4.3 24 7 2007 Kenny Watson 178 763 4.3 24 7 2007 Kenny Watson 178 763 4.3 24 7 2007 Cedric Benson 214 747 3.5 46 2 2009 Cedric Benson 321 1111 3.5							
2000 Corey Dillon 315 1435 4.6 80t 7 2001 Corey Dillon 340 1315 3.9 96t 10 2002 Corey Dillon 314 1311 4.2 67t 7 2003 Rudi Johnson 215 957 4.5 54 9 2004 Rudi Johnson 361 1454 4.0 52 12 2005 Rudi Johnson 337 1458 4.3 33 12 2006 Rudi Johnson 341 1309 3.8 22t 12 2007 Kenny Watson 178 763 4.3 24 7 2008 Cedric Benson 214 747 3.5 46 2 2 2019 Cedric Benson 301 1251 4.2 42 6 2010 Cedric Benson 321 1111 3.5 26 7 2011 Cedric Benson 273 1067 <th></th> <th></th> <th></th> <th></th> <th></th> <th></th> <th></th>							
2001 Corey Dillon 340 1315 3.9 96t 10 2002 Corey Dillon 314 1311 4.2 67t 7 2003 Rudi Johnson 215 957 4.5 54 9 2004 Rudi Johnson 361 1454 4.0 52 12 2005 Rudi Johnson 337 1458 4.3 33 12 2006 Rudi Johnson 341 1309 3.8 22t 12 2007 Kenny Watson 178 763 4.3 24 7 2008 Cedric Benson 214 747 3.5 46 2 2010 Cedric Benson 321 1111 3.5 26 7 2011 Cedric Benson 321 1111 3.5 26 7 2011 Cedric Benson 321 1111 3.5 26 7 2012 BenJarvus Green-Ellis 278 1094 <							
2002 Corey Dillon .314 1311 4.2 67t 7 2003 Rudi Johnson .215 957 4.5 54 9 2004 Rudi Johnson .361 1454 4.0 52 12 2005 Rudi Johnson .337 1458 4.3 33 12 2007 Renny Watson .178 763 4.3 24 7 2008 Cedric Benson .214 747 3.5 46 2 2010 Cedric Benson .301 1251 4.2 42 46 6 2011 Cedric Benson .321 1111 3.5 26 7 2011 Cedric Benson .321 1111 3.5 26 7 2011 Cedric Benson .273 1067 3.9 42 6 2012 BenJarvus Green-Ellis .278 1094 3.9 48 6 2013 BenJarvus Green-Ellis .22							
2003 Rudi Johnson. 215 957 4.5 54 9 2004 Rudi Johnson. 361 1454 4.0 52 12 2005 Rudi Johnson. 337 1458 4.3 33 12 2006 Rudi Johnson. 341 1309 3.8 22t 12 2007 Kenny Watson 178 763 4.3 24 7 2008 Cedric Benson 214 747 3.5 46 2 2009 Cedric Benson 301 1251 4.2 42 6 2010 Cedric Benson 321 1111 3.5 26 7 2011 Cedric Benson 273 1067 3.9 42 6 2012 BenJarvus Green-Ellis 278 1094 3.9 48 6 2013 BenJarvus Green-Ellis 220 756 3.4 25 7 2014 Jeremy Hill 222 1124							
2004 Rudi Johnson. 361 1454 4.0 52 12 2005 Rudi Johnson. 337 1458 4.3 33 12 2006 Rudi Johnson. 341 1309 3.8 22t 12 2007 Kenny Watson 178 763 4.3 24 7 2008 Cedric Benson 214 747 3.5 46 2 2009 Cedric Benson 301 1251 4.2 42 6 2010 Cedric Benson 321 1111 3.5 26 7 2011 Cedric Benson 273 1067 3.9 42 6 2012 BenJarvus Green-Ellis 278 1094 3.9 48 6 2013 BenJarvus Green-Ellis 220 756 3.4 25 7 2014 Jeremy Hill 222 1124 5.1 85t 9 2015 Jeremy Hill 222 839							
2005 Rudi Johnson .337 1458 4.3 33 12 2006 Rudi Johnson .341 1309 3.8 22t 12 2007 Kenny Watson .178 763 4.3 24 7 2008 Cedric Benson .214 747 3.5 46 2 2009 Cedric Benson .301 1251 4.2 42 6 2010 Cedric Benson .321 1111 3.5 26 7 2011 Cedric Benson .273 1067 3.9 42 6 2012 BenJarvus Green-Ellis .278 1094 3.9 48 6 2013 BenJarvus Green-Ellis .220 756 3.4 25 7 2014 Jeremy Hill .222 1124 5.1 85t 9 2015 Jeremy Hill .223 794 3.6 38t 11 2016 Jeremy Hill .222 393	2004					52	
2007 Kenny Watson .178 763 4.3 24 7 2008 Cedric Benson .214 747 3.5 46 2 2009 Cedric Benson .301 1251 4.2 42 6 2010 Cedric Benson .321 1111 3.5 26 7 2011 Cedric Benson .273 1067 3.9 42 6 2012 BenJarvus Green-Ellis .278 1094 3.9 48 6 2013 BenJarvus Green-Ellis .220 756 3.4 25 7 2014 Jeremy Hill .222 1124 5.1 85t 9 2015 Jeremy Hill .223 794 3.6 38t 11 2016 Jeremy Hill .222 839 3.8 74t 9 2017 Joe Mixon .178 626 3.5 25 4	2005			1458	4.3	33	12
2008 Cedric Benson .214 747 3.5 46 2 2009 Cedric Benson .301 1251 4.2 42 6 2010 Cedric Benson .321 1111 3.5 26 7 2011 Cedric Benson .273 1067 3.9 42 6 2012 BenJarvus Green-Ellis .278 1094 3.9 48 6 2013 BenJarvus Green-Ellis .220 756 3.4 25 7 2014 Jeremy Hill .222 1124 5.1 85t 9 2015 Jeremy Hill .223 794 3.6 38t 11 2016 Jeremy Hill .222 839 3.8 74t 9 2017 Je Mixon .178 626 3.5 25 4	2006	Rudi Johnson	341				12
2009 Cedric Benson .301 1251 4.2 42 6 2010 Cedric Benson .321 1111 3.5 26 7 2011 Cedric Benson .273 1067 3.9 42 6 2012 BenJarvus Green-Ellis .278 1094 3.9 48 6 2013 BenJarvus Green-Ellis .220 756 3.4 25 7 2014 Jeremy Hill .222 1124 5.1 85t 9 2015 Jeremy Hill .223 794 3.6 38t 11 2016 Jeremy Hill .222 839 3.8 74t 19 2017 Joe Mixon .178 626 3.5 25 4							
2010 Cedric Benson 321 1111 3.5 26 7 2011 Cedric Benson 273 1067 3.9 42 6 2012 BenJarvus Green-Ellis 278 1094 3.9 48 6 2013 BenJarvus Green-Ellis 220 756 3.4 25 7 2014 Jeremy Hill 222 1124 5.1 85t 9 2016 Jeremy Hill 223 794 3.6 38t 11 2016 Jeremy Hill 222 839 3.8 74t 9 2017 Joe Mixon 178 626 3.5 25 4							
2011 Cedric Benson .273 1067 3.9 42 6 2012 BenJarvus Green-Ellis .278 1094 3.9 48 6 2013 BenJarvus Green-Ellis .220 756 3.4 25 7 2014 Jeremy Hill .222 1124 5.1 85t 9 2015 Jeremy Hill .223 794 3.6 38t 11 2016 Jeremy Hill .222 839 3.8 74t 9 2017 Joe Mixon .178 626 3.5 25 4							
2012 BenJarvus Green-Ellis 278 1094 3.9 48 6 2013 BenJarvus Green-Ellis 220 756 3.4 25 7 2014 Jeremy Hill 222 1124 5.1 85t 9 2015 Jeremy Hill 223 794 3.6 38t 11 2016 Jeremy Hill 222 839 3.8 74t 9 2017 Joe Mixon 178 626 3.5 25 4							
2013 BenJarvus Green-Ellis 220 756 3.4 25 7 2014 Jeremy Hill 222 1124 5.1 85t 9 2015 Jeremy Hill 223 794 3.6 38t 11 2016 Jeremy Hill 222 839 3.8 74t 9 2017 Joe Mixon 178 626 3.5 25 4							
2014 Jeremy Hill .222 1124 5.1 85t 9 2015 Jeremy Hill .223 794 3.6 38t 11 2016 Jeremy Hill .222 839 3.8 74t 9 2017 Joe Mixon .178 626 3.5 25 4							
2015 Jeremy Hill 223 794 3.6 38t 11 2016 Jeremy Hill 222 839 3.8 74t 9 2017 Joe Mixon 178 626 3.5 25 4							
2016 Jeremy Hill 222 839 3.8 74t 9 2017 Joe Mixon 178 626 3.5 25 4							
2017 Joe Mixon							
	2018			1168		51	8
2019 Joe Mixon278 1137 4.1 41 5	2019	Joe Mixon	278	1137	4.1	41	5

YFAR	REC PLAYER	REC	YDS	AVG	LG	TD
1968	Bob Trumpy		639	17.3	80t	3
1969	Eric Crabtree		855	21.4	73t	7
1970	Chip Myers		542	16.9	56t	1
1971	Bob Trumpy		531	13.3	44	3
1972	Chip Myers	57	792	13.9	42	3
1973	Isaac Curtis	45	843	18.7	77t	9
	Boobie Clark		347	7.7	39	0
1974	Chip Myers		383	12.0	22	1
1975	Isaac Curtis		934	21.2	55	7
976	Isaac Curtis		766	18.7	85t	6
977	Billy Brooks		772	19.8	94t	4
978	Isaac Curtis		737	15.7	57	3
979	Don Bass		724	12.5	50	3
980	Dan Ross		724	12.9	37	4
981	Dan Ross		910	12.8	37	5
982	Cris Collinsworth		700	14.3	50	1
983	Cris Collinsworth		1130	17.1	63	5
984	Cris Collinsworth		989	15.5	57t	6
985	Cris Collinsworth		1125	17.3	71	5 10
986 987	Cris Collinsworth		1024 608	16.5 13.8	46t 47t	3
98 <i>1</i> 988	Eddie Brown		1273	24.0	47t 86t	ა 9
988 989	Eddie Brown		1213	24.0 18.6	74t	8
990	Eddie Brown		706	16.0	74t 50t	9
991	Eddie Brown		827	14.0	53	2
92	Harold Green		214	5.2	19	0
993	Jeff Query		654	11.7	51	4
94	Carl Pickens		1127	15.9	70t	11
95	Carl Pickens		1234	12.5	68t	17
96	Carl Pickens		1180	11.8	61t	12
997	Darnay Scott		797	14.8	77t	5
998	Carl Pickens		1023	12.5	67t	5
999	Darnay Scott		1022	15.0	76t	7
000	Peter Warrick		592	11.6	46	4
001	Peter Warrick		667	9.5	33	i
002	Chad Johnson		1166	16.9	72t	5
003	Chad Johnson		1355	15.1	82t	10
004	Chad Johnson		1274	13.4	53t	9
005	Chad Johnson	97	1432	14.8	70t	9
006	T.J. Houshmandzadeh	90	1081	12.0	40t	9
007	T.J. Houshmandzadeh	112	1143	10.2	42t	12
800	T.J. Houshmandzadeh	92	904	9.8	46	4
009	Chad Johnson	72	1047	14.5	50	9
010	Terrell Owens	72	983	13.7	78t	9
011	A.J. Green	65	1057	16.3	58	7
2012	A.J. Green		1350	13.9	73t	11
2013	A.J. Green		1426	14.6	82t	11
2014	A.J. Green		1041	15.1	81t	6
2015	A.J. Green		1297	15.1	80t	10
2016	A.J. Green		964	14.6	54t	4
	A.J. Green	75	1078	14.4	77t	8
2017						
2017 2018 2019	Tyler Boyd	76	1028 1046	13.5 11.6	49 47	7 5

		REC	EIVING	YARI	os		
TD	YEAR	PLAYER	YDS	REC	AVG	LG	TD
3	1968	Bob Trumpy		37	17.3	80t	3
7	1969	Eric Crabtree		40	21.4	73t	7
1	1970	Chip Myers		32	16.9	56t	1
3	1971	Bob Trumpy		40	13.3	44	3
3	1972	Chip Myers		57	13.9	42	3
9	1973 1974	Isaac CurtisIsaac Curtis		45 30	18.7 21.1	77t 77t	9 10
1	1974	Isaac Curtis		30 44	21.1	77t 55	7
7	1976	Isaac Curtis		41	18.7	85t	6
6	1977	Billy Brooks		39	19.8	94t	4
4	1978	Isaac Curtis		47	15.7	57	3
3	1979	Don Bass		58	12.5	50	3
3	1980	Dan Ross	724	56	12.9	37	4
4	1981	Cris Collinsworth	1009	67	15.1	74t	8
5	1982	Cris Collinsworth		49	14.3	50	1
1	1983	Cris Collinsworth		66	17.1	63	5
5	1984	Cris Collinsworth		64	15.5	57t	6
6	1985	Cris Collinsworth		65	17.3	71	. 5
5	1986	Cris Collinsworth		62	16.5	46t	10
10	1987	Eddie Brown		44	13.8	47t	3
3	1988 1989	Eddie Brown Tim McGee		53	24.0 18.6	86t 74t	8
9	1989	Tim McGee		65 43	17.1	74t 52	1
9	1991	Eddie Brown		59	14.0	53	2
2	1992	Tim McGee		35	11.7	36	3
0	1993	Jeff Query		56	11.7	51	4
4	1994	Carl Pickens		71	15.9	70t	11
11	1995	Carl Pickens	1234	99	12.5	68t	17
17	1996	Carl Pickens	1180	100	11.8	61t	12
12	1997	Darnay Scott		54	14.8	77t	5
5	1998	Carl Pickens		82	12.5	67t	5
5	1999	Darnay Scott		68	15.0	76t	7
7	2000	Peter Warrick		51	11.6	46	4
4 1	2001 2002	Darnay Scott		57 69	14.4 16.9	49 72t	2
1 5	2002	Chad Johnson Chad Johnson		90	15.1	72t 82t	10
10	2003	Chad Johnson		95	13.4	53t	ç
9	2004	Chad Johnson		97	14.8	70t	ç
9	2006	Chad Johnson		87	15.7	74t	7
9	2007	Chad Johnson		93	15.5	70t	8
12	2008	T.J. Houshmandzad		92	9.8	46	4
4	2009	Chad Johnson	1047	72	14.5	50	ç
9	2010	Terrell Owens		72	13.7	78t	ç
9	2011	A.J. Green		65	16.3	58	.7
7	2012	A.J. Green		97	13.9	73t	11
11	2013	A.J. Green		98	14.6	82t	11
11	2014 2015	A.J. Green		69 86	15.1 15.1	81t 80t	10
6 10	2015	A.J. Green		66	14.6	54t	4
4	2016	A.J. Green		75	14.6	77t	8
8	2018	Tyler Boyd		76	13.5	49	7
7	2019	Tyler Boyd		90	11.6	47	5
5		, .,.			-		

		Ð	UN'	TIN	G				
YEAR	PLAYER	NO	YDS	AVG	NET	ТВ	IN-20	LG	BLK.
1968	Dale Livingston	70	3036	43.4	_	2	_	66	0
1969	Dale Livingston		2769	39.6	_	5	_	55	1
1970	Dave Lewis		3651	46.2	_	9	_	63	0
1971	Dave Lewis	72	3229	44.8	_	8	_	56	0
1972	Dave Lewis		2777	42.1	_	6	_	60	0
1973	Dave Lewis		2790	41.0	_	4	_	60	0
1974	Dave Green		2701	40.9	_	10	_	53	0
1975	Dave Green		2655	39.0	_	6	_	57	1
1976	Pat McInally		2999	39.5	_	6 3	_	61	0
1977 1978	Pat McInally		2802 3919	41.8 43.1	_	10	_	67 65	1 0
1979	Pat McInally Pat McInally		3678	41.3	_	12	_	61	2
1980	Pat McInally		3390	40.8	_	12	_	61	2
1981	Pat McInally		3272	45.4	_	11	_	62	1
1982	Pat McInally		1201	38.7	_	4	_	53	ò
1983	Pat McInally		2804	41.9	_	9	13	60	2
1984	Pat McInally		2832	42.3	_	8	19	61	0
1985	Pat McInally		2410	42.3	_	7	8	64	1
1986	Jeff Hayes	56	1965	35.1	_	3	11	52	2
1987	Scott Fulhage		2168	41.7	_	5	10	58	0
1988	Scott Fulhage		1672	38.0		5	13	53	2
1989	Lee Johnson		2446	40.1	30.2	11	14	62	2
1990	Lee Johnson		2705	42.3	34.3	8	12	70	0
1991	Lee Johnson		2795	43.7	34.7	6	15	62	0
1992 1993	Lee Johnson		3196 3954	42.1 43.9	35.9 36.6	9 12	15 24	64 60	0
1993	Lee Johnson		3461	43.8	35.3	9	19	64	1
1995	Lee Johnson		2861	42.1	38.6	4	26	61	Ó
1996	Lee Johnson		3630	45.4	34.4	17	16	67	1
1997	Lee Johnson		3471	42.9	35.9		27	66	ò
1998	Lee Johnson		3083	44.7	35.6	8	14	69	1
1999	Will Brice	60	2475	41.3	32.1	4	12	72	2
2000	Daniel Pope	94	3775	40.2	33.1	14	18	57	0
2001	Nick Harris		3372	40.1	33.9	6	21	57	1
2002	Nick Harris		2608	40.1	31.4	4	11	57	1
2003	Kyle Richardson		1961	40.0	33.5	5	9	58	0
2004	Kyle Larson		3499	42.2	35.5	7	21	66	1
2005	Kyle Larson		2591	43.2	35.6	8 11	13 26	75 C7	1 0
2006 2007	Kyle Larson Kyle Larson		3428 2437	44.5 41.3	38.6 35.2	3	21	67 55	0
2007	Kyle Larson		3945	39.5	34.1	3	28	57	1
2009	Kevin Huber		3713	43.2	36.3	10	24	61	ó
2010	Kevin Huber		2992	42.1	38.2	6	28	72	1
2011	Kevin Huber		4023	44.2	39.2	9	24	71	ò
2012	Kevin Huber		3540	46.6	42.0	7	33	69	Ö
2013	Kevin Huber		2982	45.2	40.5	4	24	75	0
2014	Kevin Huber		3419	46.8	42.1	6	27	69	0
2015	Kevin Huber		3116	45.8	40.5	6	22	67	1
2016	Kevin Huber		3613	46.3	39.5	8	23	72	0
2017	Kevin Huber		4101	46.6	40.8	3	32	63	1
2018	Kevin Huber		3119	43.9	39.4	3	29	69	1
2019	Kevin Huber	75	3394	45.3	42.1	5	30	63	0

				JRNS			
	PLAYER	NO	FC	YDS	AVG	LG	TD
1968	Essex Johnson		2	111	5.0	45	0
1969	Essex Johnson		6	85	5.0	17	0
1970	Lemar Parrish		15	194	8.4	79t	1
1971	Lemar Parrish		9	93	7.8	47	0
1972	Tommy Casanova		19	289	9.6	66t	1
1973	Lemar Parrish		1	200	8.0	47	0
1974	Lemar Parrish		1	338	18.8	90t	2
1975	Lyle Blackwood		0	123	5.3	31	0
1976	Willie Shelby		4	162	7.7	30	0
1977	Tony Davis		6	220	11.6	70	0
1978 1979	Tony Davis		8 4	130 260	5.9 8.1	12 40	0
1979	Vaughn Lusby		7	200	7.2	40 42	0
1980	Cleotha Montgomer		13	223 177	7.7	42 34	0
1981	Mike Fuller Mike Fuller		8	95	7.7 5.6	13	0
1983	Mike Martin		3	227	9.9	19	0
1984	Mike Martin		5 5	376	9.9 15.7	55	0
1985	Mike Martin		8	268	8.4	26	0
1986	Ray Horton		3	111	10.1	25	0
1987	Mike Martin		5	277	9.9	21	Õ
1988	Ira Hillary		5	166	9.8	20	Ö
1989	Mike Martin		4	107	7.1	17	0
1990	Mitchell Price		14	251	8.7	66t	1
1991	Mitchell Price		6	203	14.5	78t	i
1992	Carl Pickens		9	229	12.7	95t	i
1993	Patrick Robinson		6	305	7.1	36	Ó
1994	Corey Sawyer		16	307	11.8	82t	1
1995	Eric Bieniemy		1	47	6.7	10	Ó
1996	Corey Sawyer		5	117	7.8	62	Ō
1997	Greg Myers	26	19	201	7.7	18	0
1998	Damon Gibson	27	19	218	8.1	65t	1
1999	Damon Griffin	23	3	195	8.5	34	0
2000	Craig Yeast	34	14	225	6.6	27	0
2001	T.J. Houshmandzad	eh12	5	163	13.6	86	0
2002	T.J. Houshmandzad		4	117	4.9	34	0
2003	Peter Warrick		8	273	10.9	68t	1
2004	Keiwan Ratliff		.5	207	12.2	49	0
2005	Keiwan Ratliff		14	157	5.6	13	0
2006	Keiwan Ratliff		9	176	6.5	38	0
2007	Antonio Chatman		8	93	5.2	19	0
2008	Antonio Chatman		5	158	7.5	34	0
2009	Quan Cosby		19	474	11.9	60	0
2010	Quan Cosby		21	225	7.5	20	0
2011	Brandon Tate		17	543	10.6	56t	1
2012	Adam Jones		0	301	11.6	81t	1
2013	Brandon Tate		16	336	9.3	43	0
2014	Adam Jones		1	265	12.0	47	0
2015	Brandon Tate		11	171	6.3	18	0
2016	Alex Erickson		19 19	195 278	7.0	24 29	0
2017 2018			20	2/8	7.1	38	0
2018	Alex Erickson			157	10.6 6.3		0
2019	Alex Erickson		16			17	

YEAR	KICKOFF R		YDS	AVG	LG	TD
1968	Warren McVea1	4	310	22.1	30	0
1969	Ken Riley1	4	334	23.9	40	0
1970	Lemar Parrish1		482	30.1	95t	1
1971	Paul Robinson1		335	18.6	37	0
1972	Bernard Jackson2		509	24.2	62	0
1973	Bernard Jackson2		520	24.8	41	0
1974	Bernard Jackson		682	23.5	45	0
1975 1976	Bernard Jackson		587 761	23.5 25.4	39 97t	0
1976	Willie Shelby		403	25.4 21.2	38	0
1978	Willie Shelby		787	21.2	39	0
1979	Deacon Turner5		1149	20.9	36	0
1980	Cleotha Montgomery4		843	19.2	40	0
1981	David Verser		691	23.8	78	0
1982	Rodney Tate		314	22.4	55	0
1983	John Simmons1		317	22.6	36	0
1984	Stanford Jennings		452	20.5	46	Õ
1985	Mike Martin4		1104	23.0	45	Ō
1986	Tim McGee4		1007	23.4	94	0
1987	Barney Bussey 2		406	19.3	34	0
1988	Stanford Jennings3	32	684	21.4	98t	1
1989	Stanford Jennings2	26	525	20.2	33	0
1990	Stanford Jennings2	29	584	20.1	33	0
1991	Eric Ball1		262	20.2	24	0
1992	Eric Ball2		411	20.6	48	0
1993	Eric Ball2		501	21.8	45	0
1994	Eric Ball4		915	21.8	43	0
1995	David Dunn5		1092	21.8	45	0
1996	David Dunn3		782	22.3	90t	1
1997	Eric Bieniemy3		789	23.2	102t	1
1998 1999	Tremain Mack4		1165	25.9	97t	1
2000	Tremain Mack5		1382 1036	27.1	99t 50	0
2000 2001	Tremain Mack5 Curtis Keaton4		1036 891	20.7 21.2	64	0
2001 2002	Brandon Bennett4		1231	25.1	94t	1
2002	Brandon Bennett5		1146	21.6	941 46	0
2003	Cliff Russell		872	22.4	40	0
2005	Tab Perry6		1562	24.4	94	0
2006	Chris Perry		412	19.6	36	0
2007	Glenn Holt 5		1432	24.3	100t	1
2008	Glenn Holt4		1110	24.1	60	Ö
2009	Andre Caldwell2	9	539	18.6	39	0
2010	Bernard Scott5		1257	22.4	60	0
2011	Brandon Tate4		998	23.8	45	Ō
2012	Brandon Tate3	32	795	24.8	45	0
2013	Brandon Tate3		914	26.1	71	0
2014	Adam Jones2		844	31.3	97	0
2015	Brandon Tate1		413	22.9	58	0
2016	Alex Erickson2		810	27.9	84	0
2017	Alex Erickson3		663	20.7	41	0
2018	Alex Erickson4		1049	26.2	77	0
2019	Brandon Wilson2	20	625	31.3	92t	1

	EII	316	GO	ALS			
YEAR	PLAYER	1-19	20-29	30-39	40-49	50÷	TOT
1968	Dale Livingston	4-6	5-7	3-6	1-6	0-1	13-26
1969	Horst Muhlmann		5-5	3-4	1-3	1-6	16-24
1970	Horst Muhlmann		5-7	9-11	3-9	4-6	25-37
1971	Horst Muhlmann		5-8	4-9	4-10	1-3	20-36
1972	Horst Muhlmann	6-7	6-10	9-12	5-8	1-3	27-40
1973	Horst Muhlmann	5-5	6-7	5-9	4-6	1-4	21-31
1974	Horst Muhlmann		2-2	5-9	3-6	0-0	11-18
1975	Dave Green		5-8	1-7	3-5	0-0	10-21
1976	Chris Bahr		6-8	2-4	3-8	2-6	14-27
1977	Chris Bahr		10-11	4-8	4-6	0-1	19-27
1978	Chris Bahr		5-7	4-8	6-12	1-3	16-30
1979 1980	Chris Bahr		4-6 7-7	3-7 3-7	4-8 1-5	2-2 0-1	13-23 11-20
1981	Ian Sunter Jim Breech		9-11	3-7 7-9	5-11	1-1	22-32
1982	Jim Breech		3-3	5-6	3-11	1-2	14-18
1983	Jim Breech		7-7	5-7	2-5	0-2	16-23
1984	Jim Breech		9-10	10-12	3-4	0-5	22-31
1985	Jim Breech		7-8	12-13	4-6	1-6	24-33
1986	Jim Breech		4-5	5-7	5-14	2-4	17-32
1987	Jim Breech	0-0	6-7	12-12	6-11	0-0	24-30
1988	Jim Breech	1-1	5-5	3-4	2-5	0-1	11-16
1989	Jim Breech		9-9	3-4	0-1	0-0	12-14
1990	Jim Breech		6-6	5-6	6-9	0-0	17-21
1991	Jim Breech		9-10	8-10	5-6	1-3	23-29
1992	Jim Breech		8-8	7-7	4-11	0-1	19-27
1993 1994	Doug Pelfrey		8-8 8-8	6-10 8-10	8-10 9-10	2-3 2-4	24-31 28-33
1994	Doug Pelfrey		8-9	10-11	9-10 10-14	2-4 1-2	20-33 29-36
1996	Doug Pelfrey Doug Pelfrey		7-7	10-11	5-9	0-0	23-28
1997	Doug Pelfrey		4-4	3-3	5-7	0-0	12-16
1998	Doug Pelfrey		4-4	6-7	6-10	2-5	19-27
1999	Doug Pelfrey		9-11	7-12	0-2	1-1	18-27
2000	Neil Rackers	0-0	5-5	5-9	2-7	0-0	12-21
2001	Neil Rackers	0-0	4-6	8-11	4-9	1-2	17-28
2002	Neil Rackers		5-5	3-3	3-5	2-3	15-18
2003	Shayne Graham		5-5	10-10	7-8	0-2	22-25
2004	Shayne Graham		7-7	10-12	7-8	3-4	27-31
2005	Shayne Graham		11-11	10-11	7-9	0-1	28-32
2006 2007	Shayne Graham		9-9 11-12	8-9 13-13	6-8 6-7	2-4 0-1	25-30 31-34
2007	Shayne Graham		5-5	6-7	9-11	0-1	21-24
2009	Shayne Graham Shayne Graham		10-11	8-10	3-11	2-4	23-28
2010	Mike Nugent		5-5	7-7	1-3	2-4	15-19
2011	Mike Nugent		14-14	5-8	14-16	0-0	33-38
2012	Mike Nugent		5-5	5-5	6-9	1-2	19-23
2013	Mike Nugent		2-2	6-7	7-9	3-4	18-22
2014	Mike Nugent	0-0	6-6	10-12	10-12	0-3	26-33
2015	Mike Nugent	0-0	6-6	5-6	10-13	2-3	23-28
2016	Mike Nugent		9-9	9-10	5-7	0-3	23-29
2017	Randy Bullock		6-6	7-8	4-5	1-1	18-20
2018	Randy Bullock		4-4	7-8	6-6	2-5	19-23
2019	Randy Bullock	U-U	10-10	6-6	10-12	1-3	27-31

	INTERCEPT	TION:	S		
YEAR	PLAYER NO	YDS	AVG	LG	TD
1968	Jess Phillips3	26	8.7	23	0
1969	Fletcher Smith4 Bobby Hunt4	67 66	16.8 16.5	29 27	0
	Ken Riley4	66	16.5	66	0
	Bill Peterson4	23	5.8	17	Ċ
1970	Lemar Parrish5	28	5.6	19	0
1971	Lemar Parrish7	105	15.0	65t	1
1972	Tommy Casanova5 Lemar Parrish5	108 90	21.6 18.0	33 33t	2
1973	Tommy Casanova4	33	8.3	331 16	0
1974	Ken Riley5	33	6.6	19	Č
1975	Ken Riley6	76	12.7	30t	1
1976	Ken Riley9	141	15.7	53t	1
1977	Lemar Parrish	95 67	31.7 22.3	47t 54t	1
1978	Dick Jauron4	52	13.0	24t	1
1979	Dick Jauron6	41	6.8	12	Ċ
1980	Louis Breeden7	91	13.0	29	C
1981	Ken Riley5	6	1.2	6	C
1982	Ken Riley5	88	17.6	56t	1
1983 1984	Ken Riley8 Louis Breeden4	89 96	11.1 24.0	42t 70	2
1904	Robert Jackson4	32	8.0	28t	1
	Bobby Kemp4	27	6.8	14	Ċ
1985	James Griffin7	116	16.6	33	1
1986	Louis Breeden7	72	10.3	36t	1
1987	Robert Jackson3	49	16.3	29	(
1988	David Fulcher3 Eric Thomas7	30 61	10.0 8.7	28 37	0
1989	David Fulcher8	87	10.9	22	C
1990	Barney Bussey4	37	9.3	18	Č
	David Fulcher4	20	5.0	18	0
1991	David Fulcher4	51	12.8	27t	1
1992 1993	Darryl Williams4 Mike Brim3	65 74	16.3 24.7	30 30	1
1994	Louis Oliver3	36	12.0	19	Ċ
1995	Bracey Walker4	56	14.0	23	Ċ
1996	Ashlev Ambrose8	63	7.9	31t	1
1997	Corey Sawyer4	44	11.0	37	0
1998	Sam Shade	33 21	11.0 7.0	32 12	0
1999	Rodney Heath3	72	24.0	58t	1
2000	Tom Carter2	40	20.0	30	Ċ
	Takeo Spikes2	12	6.0	7	C
2001	Kevin Kaesviharn3	41	13.7	29	0
2002	Artrell Hawkins3	26 102	8.7	22 102t	1
2002	Artrell Hawkins2 Kevin Kaesviharn2	102	51.0 8.5	1021	(
2003	Tory James4	56	14.0	31	(
2004	Tory James8	66	8.3	23	Ċ
2005	Deltha O'Neal10	103	10.3	37	C
2006	Kevin Kaesviharn6	24	4.0	22	0
2007 2008	Leon Hall	16 87	3.2 29.0	12 50t	1
2009	Johnathan Joseph6	92	15.3	32	1
	Leon Hall6	47	7.8	26	Ċ
2010	Leon Hall4	19	4.8	22	C
2011	Reggie Nelson4	115	28.8	75t	1
2012	Chris Crocker3	52	17.3	29	0
2013	Reggie Nelson3 Adam Jones3	10 60	3.3 20.0	10 60t	1
2013	Dre Kirkpatrick3	21	7.0	21t	1
2014	Reggie Nelson4	30	7.5	31	Ċ
2015	Reggie Nelson8	115	14.4	37	Č
2016	George Iloka3	21	7.0	21	(
	Dre Kirkpatrick3	21	7.0	21	0
2017	Shawn Williams3 Darqueze Dennard	14 109	4.7 54.5	13 89t	1
2018	Shawn Williams5	131	26.2	58t	1
2019	Darius Phillips4	82	20.5	28	Ċ
	•			-	

	SACKS	
YEAR	PLAYER SKS	YDS
1976	Coy Bacon	217
1977	Gary Burley	71.5
1978	Ross Browner6.5	73.5
1979	Ross Browner6	36.5
1980	Eddie Edwards12	105
1981	Reggie Williams11	90
1982	Eddie Edwards6	53
1983	Eddie Edwards13	94.5
1984	Eddie Edwards9	68
	Reggie Williams9	55
1985	Ross Browner9	69
1986	Emmanuel King9	88
1987	Reggie Williams6	45
1988	Jim Škow	86.5
1989	Jason Buck6	46
1990	James Francis8	65
1991	Tim Krumrie4	26
1992	Alfred Williams10	70
1993	Daniel Stubbs5	31
1994	Alfred Williams	62
1995	John Copeland9	61
1996	Dan Wilkinson6.5	51.5
1997	Gerald Dixon8.5	55.5
1998	Reinard Wilson6	39.5
1999	Michael Bankston6	30
2000	Steve Foley4	16
	Oliver Gibson4	17
	Cory Hall4	32
2001	Reinard Wilson9	47.5
2002	Justin Smith6.5	56
2003	Duane Clemons6	46
	John Thornton6	42
2004	Justin Smith8	70.5
2005	Justin Smith6	24
2006	Robert Geathers	62.5
2007	Robert Geathers3.5	26
2008	Chinedum Ndukwe	25
	Antwan Odom3	28
	John Thornton	25
2009	Antwan Odom8	_ 51
2010	Carlos Dunlap	77.5
2011	Geno Atkins7.5	37.5
2012	Geno Atkins	90
2013	Carlos Dunlap	40.5
	Wallace Gilberry7.5	56.5
2014	Carlos Dunlap8	49.5
2015	Carlos Dunlap	91.5
2016	Geno Atkins9	63
2017	Geno Atkins9	65.5
2018	Geno Atkins	55
2019	Carlos Dunlap9	63

ALL-TIME INDIVIDUAL STATISTICS

ALL-TIME SCORING

								- 11	M =	SCORING	
Order based on total	al noin	ts Un	dated	through 20	19 seas	con				Boomer Esiason, QB 1984-92, 97 0 0 0 0 0 — 0 — 0	30
Players active with Be				•						Eric Kattus, TE 1986-91	30
-				TD- TD-	noteu m					Jon Kitna, QB 2001-05 5 0 0 0 0 0 — 0 — 0	30
NAME, POS., YEARS R	ιυ- P	PR	KR	INT FR*	PAT*	2-PT. CON.	FG	s	PTS	Pat McInally, P/WR 1976-850 5 0 0 0 0 — 0 — 0	30
										Ken Riley, CB 1969-83	30
Jim Breech, K 1980-920 Shayne Graham, K 2003-090	0	0	0	0 0	476 248	0	225 177	0	1151 779	Bernard Scott, RB/KOR 2009-13	30 29
Mike Nugent, K 2010-160	0	0	0	0 0	247	0	157	0	718	Virgil Carter, QB 1970-73	25
Doug Pelfrey, K 1993-990	Ō	Ō	Ō	0 0	201	Ō	153	Ō	660	Brian Milne, RB 1996-994 0 0 0 0 0 — 1 — 0	26
Horst Muhlmann, K 1969-740	0	0	0	0 0	189	0	120	0	549	Rex Burkhead, RB 2013-16 1 0 0 0 0 — 0 — 0	24
Pete Johnson, RB 1977-8364	6	0	0	0 0	_	0	_	0	420	Tommy Casanova, S/PR 1972-77	24
Chad Johnson, WR 2001-100 Carl Pickens, WR/PR 1992-990	66 63	0 1	0	0 0	=	0 2	_	0	396 388	Damon Gibson, WR/PR 1998	24 24
James Brooks, RB 1984-9137	27	Ó	0	0 0	_	0	_	0	384	James Hundon, WR/KOR 1996-99	24
A.J. Green, WR 2011-190	63	0	0	0 0	_	0	_	0	378	Johnathan Joseph, CB 2006-10 0 0 0 0 3 1 — 0 — 0	24
Isaac Curtis, WR 1973-840	53	0	0	0 0	_	0	_	0	318	Anthony Munoz, OT 1980-92 4 0 0 0 0 — 0 — 0	24
Chris Bahr, K 1976-790	0 0	0 0	0 0	0 0 0 0	130	0 0	62	0 0	316 307	Chris Perry, RB 2004-082 2 0 0 0 0 — 0 — 0 Brandon Tate, WR/KOR/PR 2011-150 3 1 0 0 0 — 0 — 0	24 24
Randy Bullock, K 2016-190 Corey Dillon, RB 1997-200345	5	0	0	0 0	100	0	69 —	0	300	Brandon Tate, WR/KOR/PR 2011-150 3 1 0 0 0 — 0 — 0 Reggie Williams, LB 1976-890 0 0 0 1 1 — 0 — 2	**22
Rudi Johnson, RB 2001-0748	1	Ö	Õ	0 0	_	1	_	Õ	296	Ron Dugans, WR 2000-02	20
Eddie Brown, WR 1985-910	41	0	0	0 0	_	0	_	0	246	James Francis, LB 1990-98 0 0 0 0 3 0 — 0 — 1	20
Larry Kinnebrew, RB 1983-8737	3	0	0	0 0	_	0	_	0	240	Jim Gallery, K 1989	19
T.J. Houshmandzadeh, WR/PR 2001-081 Cris Collinsworth, WR 1981-880	37 36	0	0	0 0	_	0	_	0	228 216	Al Beauchamp, LB 1968-750 0 0 0 2 1 — 0 — 0 Carlos Dunlap, DE 2010-190 0 0 0 2 1 — 0 — 0	18 18
Darnay Scott, WR 1994-2001	36	0	Ö	0 0	_	ő	_	Ö	216	Carlos Dunlap, DE 2010-19 0 0 0 2 1 - 0 0 James Griffin, S 1983-85 0 0 0 0 3 0 0 0 0	18
Bob Trumpy, TE/WR 1968-770	35	0	0	0 0	_	0	_	0	210	Ray Griffin, CB/KOR 1978-84 0 0 0 0 3 0 — 0 — 0	18
Neil Rackers, K 2000-020	0	0	0	0 0	74	0	44	0	206	León Hall, CB 2007-15	18
Rodney Holman, TE 1982-920	34 1	0	0	0 0	_	0 1	_	0	204 182	Adam Jones, CB/PR/KOR 2010-17 0 0 1 0 1 1 — 0 — 0	18 18
Jeremy Hill, RB 2014-1729 Essex Johnson, RB 1968-7518	11	0	0	0 0	_	0	_	0	174		18
Giovani Bernard, RB 2013-1919	8	ŏ	ŏ	ŏ ŏ	_	ŏ	_	ŏ	162	Warren McVea, WR/KOR 1968	**18
Boobie Clark, FB 1973-7825	2	0	0	0 0	_	0	_	0	162	Turk Schonert, QB 1980-85, 87-893 0 0 0 0 0 — 0 — 0	18
Ickey Woods, FB 1988-9127	0	0	0	0 0	=	0	_	0	162	Jordan Shipley, WR 2010-11 3 0 0 0 0 — 0 — 0	18
Tim McGee, WR/KOR 1986-92, 94-950 Tyler Eifert, TE 2013-190	25 24	0	0	0 0	_	0	_	0	150 146	Brian Simmons, LB 1998-2006	**18 18
Jermaine Gresham, TE 2010-140	24	0	0	0 0		1	_	0	146		18
Andy Dalton, QB 2011-1922	1	Ö	Ő	0 0	=	i	_	Ö	140	David Verser, WR/KOR 1981-84	18
Cedric Benson, RB 2008-1121	1	0	0	0 0	_	0	_	1	134	Sam Wyche, QB 1968-703 0 0 0 0 0 — 0 — 0	18
Peter Warrick, WR/PR 2000-042	18	2	0	0 0	_	0	_	0	132	Steve Broussard, RB 1994	14
Chris Henry, WR 2005-090 Joe Mixon, RB 2017-1917	21 4	0 0	0 0	0 0 0 0	_	0 0	_	0 0	126 126	David Fulcher, S 1986-92	14 14
Paul Robinson, RB/KOR 1968-7219	2	0	0	0 0	_	0	=	0	126		14
Tony McGee, TE 1993-2001	20	Ö	ŏ	0 0	=	ĭ	_	ŏ	122	Darryl Williams, S 1992-95, 2000-010 0 0 0 2 0 — 0 — 1 Marco Battaglia, TE 1996-20010 2 0 0 0 0 — 0 — 0	12
Ken Anderson, QB 1971-8620	0	0	0	0 0	_	0	_	0	120	Mike Barber, WR 1990-920 2 0 0 0 0 — 0 — 0	12
Stanford Jennings, RB/KOR 1984-909	9	0	1	0 0	=	0	_	0	114	Royce Berry, DE 1969-75	12
Ki-Jana Carter, RB 1995-9916 Dan Ross, TE 1979-83, 850	1 16	0	0	0 0	_	0	_	0	102 96	Louis Breeden, CB 1977-87	12 **12
Charles Alexander, HB/FB 1979-8513	2	0	0	0 0		0	_	0	90		12
Tyler Boyd, WR 2016-190	15	Ŏ	Ŏ	Ŏ Ŏ	=	ŏ	_	Ŏ	90	Jeff Driskel, QB 2016-192 0 0 0 0 0 — 0 — 0	12
Marvin Jones, WR 2012-150	15	0	0	0 0	_	0	_	0	90	Ryan Fitzpatrick, QB 2007-082 0 0 0 0 0 0 0 0 0 0 0 0	12
Don Bass, WR/TE 1978-810	13	0	0	0 1	=	0	_	0	84 80	J.P. Foschi, TE 2009-10	12 12
Mohamed Sanu, WR 2012-152 Stan Fritts, RB 1975-7611	11 2	0	0	0 0	_	1	_	0	78	Robert Geathers, DE/LB 2004-14	12
BenJarvus Green-Ellis, RB 2012-1313	0	0	Õ	0 0		ő	_	Õ	78		12
Archie Griffin, RB 1976-837	6	0	0	0 0	_	0	_	0	78	Robert Jackson, S 1981-87, 89 0 0 0 0 2 0 — 0 — 0	12
Lemar Parrish, CB/PR/KOR 1970-770	0	4	1	4 4	_	0	_	0	78	Dre Kirkpatrick, CB 2012-19	12
Stanley Wilson, RB 1983-84,86,8811 Lenvil Elliott, RB 1973-783	2 9	0	0	0 0	=	0	_	0	78 72	Nick Luchey, FB/H-B 1999-2002, 05	12 12
Chip Myers, WR 1969-760	12	0	0	0 0	_	0	_	0	72	Chinedum Ndukwe, S 2007-10	12
Dave Green, P/K 1974-750	0	0	0	0 0	40	Ō	10	Ō	70	Lorenzo Neal, RB 2001-02 0 2 0 0 0 0 — 0 — 0	12
Eric Ball, FB/KOR 1989-948	3	0	0	0 0	_	0	_	0	66		12
Eric Crabtree, WR 1969-710	11	0	0	0 0	_	0	_	0	66	Mitchell Price, CB/PR 1990-93	12
Derrick Fenner, FB 1992-949 Harold Green, RB 1990-958	3	0	0	0 0	_	0	_	0	66 66	John Reaves, QB 1975-78	12 12
Jeff Blake, QB 1994-9910	0	0	0	0 0	_	2	_	Ö	64	Willie Shelby, RB/KOR/PR 1976-77 0 0 0 1 0 0 — 0 — 0	**12
Doug Dressler, RB 1970-749	1	0	0	0 0	_	0	_	0	60	Takeo Spikes, LB 1998-2002 0 0 0 0 1 1 — 0 — 0	12
M.L. Harris, TE 1980-850	10	0	0	0 0	_	0	_	0	60	Tony Stewart, TE 2002-06	12
Jess Phillips, RB/DB 1968-728	2	0 0	0 0	0 0 0 0	_	0	_	0	60 60	Deacon Turner, RB/KOR 1978-80	12 12
John Ross III, WR 2017-190 Craig Taylor, RB 1989-917	10 3	0	0	0 0	_	0 0	_	0 0	60	Michael Westbrook, WR 2002	12
Dale Livingston, P/K 1968-690	0	0	0	0 0	20	Ő	13	0	59	Aaron Pettrey, K 2010 0 0 0 0 0 5 0 2 0	11
Steve Kreider, WR 1979-860	9	0	0	0 0	2	0	_	0	56	Rod Sherman, WR/K 1968 0 1 0 0 0 4 0 0 0	10
Matt Schobel, TE 2002-050 Bruce Coslet, TE 1969-760	9	0	0	0 0	_	1 0	_	0	56 54	Geno Atkins, DT 2010-19 0 0 0 0 1 — 0 — 1 Cody Core, WR 2016-18 0 1 0 0 0 0 — 1 — 0	8 8
Brandon LaFell, WR 2016-170	9	0	0	0 0	_	0	_	0	54 54	Cody Core, WR 2016-18 0 1 0 0 0 0 — 1 — 0 Harry Gunner, DE 1968-69 0 0 0 0 1 0 — 0 — 1	8
Terrell Owens, WR 20100	9	Ö	ő	0 0	_	ő	_	ŏ	54	Garrison Hearst, RB 1996	8
Speedy Thomas, WR 1969-721	8	0	0	0 0	_	0	_	0	54	Brian Leonard, RB 2009-12 0 1 0 0 0 0 — 1 — 0	8
Kelley Washington, WR 2003-060	9	0	0	0 0	_	0	_	0	54	Leon White, LB 1986-91	8
Kenny Watson, RB 2003-088	1 6	0	0	0 0	_	0	_	0	54 48	Ashley Ambrose, CB 1996-98	6 6
Jeremi Johnson, FB 2003-092 Tyler Kroft, TE 2015-180	8	0	0	0 0	_	0	_	0	48	Estes Banks, RB 1968	6
lan Sunter, K 19800	0	0	0	0 0	15	0	11	0	48	Jessie Bates III, S 2019	6
Eric Bieniemy, RB/KOR 1995-986	0	0	1	0 0	_	0	_	0	42	Ray Bentley, LB 19920 0 0 0 1 — 0 — 0	6
Brandon Bennett, RB/KOR 1998-20035	1	0	1	0 0	_	0	_	0	42	Lewis Billups, CB 1986-910 0 0 0 1 — 0 — 0	6
Billy Brooks, WR 1976-790 Jeff Query, WR 1992-950	7 7	0	0	0 0	_	0	_	0	42 42	Armon Binns, WR 2012	6 6
Jerome Simpson, WR 2008-110	7	0	0	0 0	_	0	_	0	42	Brian Brennan, WR 1992	6
C.J. Uzomah, TE 2015-190	7	0	0	0 0	_	ŏ	_	ŏ	42	Glenn Bujnoch, G 1976-82	6
Ed Williams, RB 1974-755	2	0	0	0 0	_	0	_	0	42	Vontaze Burfict, LB 2012-180 0 0 0 1 — 0 — 0	6
Fred Willis, RB 1971-727	0	0	0	0 0	_	0	11	0	42	Cethan Carter, TE/H-B 2017-19	6
Josh Brown, K 20120 Andre Caldwell, WR/KOR 2008-110	0 6	0	0	0 0	8	0	11	0	41 36	Antonio Chatman, WR/PR 2006-09	6 6
Charlie Joiner, WR 1972-750	6	0	0	0 0	_	0	_	0	36	Wayne Clark, QB 1974	6
Mike Martin, WR/PR/KOR 1983-890	6	0	0	0 0	_	0	_	0	36	Colin Cochart, TE 2011 0 1 0 0 0 0 — 0 — 0	6
Jack Thompson, QB 1979-826	0	0	0	0 0	_	0	_	0	36	Greg Cook, QB 1969-741 0 0 0 0 0 — 0 — 0	6
Carson Palmer, QB 2003-105 Laveranues Coles, WR 20090	0 5	0	0	0 0	_	1	_	0	32 30	John Copeland, DE/DT 1993-2000	6 6
Tony Davis, RB/PR 1976-785	0	0	0	0 0	_	0	_	0	30	John Copeland, DE/DT 1993-2000. 0 0 0 0 1 — 0 0 Jim Corbett, TE 1977-80	6
David Dunn, WR/KOR 1995-980	4	Ö	1	0 0	_	0	_	Ö	30	Chris Crocker, S 2008-13	6

Fred Willis, RB 1971-72

Chris Perry, RB/KOR 2004-08

.177 717 4.1

Darqueze Dennard, CB 2014-19	0 1 0 0 0 1 0	0 0 0 0 0 0	0 0 0 0 0 0	1 0 0 0 0 0 0	0 0 0 0 1 0 0 0	- - - - - - -	0 0 0 0 0 0	- - - - - - -	0 0 0 0 0 0	**
Jim Griffin, DE 19680 Clif Groce, FB 1999-20001	0	0	0	0	1 0	_	0	_	0	
Kevin Hardy, LB 2003-04	0	0	0	0	1	_	0	_	0	
Jim Hargrove, RB 19811 Bo Harris, LB 1975-820	0	0	0	0 1	0	_	0	_	0	
Artrell Hawkins, CB 1998-20030	0	0	0	1	0	_	0	_	0	
Jeff Hayes, P 19861	Õ	Õ	Ö	Ó	Ö	_	ő	_	Ö	
Rodney Heath, CB 1999-20010	Ō	Ō	Ō	1	Ō	_	Ö	_	Ō	
Sam Hubbard, DE 2018-190	0	0	0	0	1	_	0	_	0	
Bobby Hunt, S 1968-691	0	0	0	0	0	_	0	_	0	
William Jackson III, CB 2016-190	0	0	0	1	0	_	0	_	0	
Lynn James, WR 1990-91	1	0	0	0	0	_	0	_	0	
Dick Jauron, S 1978-810	0	0	0	1	0	_	0	_	0	
Bill Johnson, RB 1985-871 Landon Johnson, LB 2004-070	0	0	0	0	1	_	0	_	0	
Lee Johnson, P/K 1988-980	0	0	0	0	ó	_	0	2	0	
Michael Johnson, DE/LB 2009-13, '15-180	Ö	Ö	Ö	1	Ö	_	0	_	Ö	
Roger Jones, CB 1994-960	Õ	Ô	Õ	1	Õ	_	Ö	_	Õ	
Kevin Kaesviharn, S/CB 2001-060	0	0	0	0	1	_	0	_	0	
Ethan Kilmer, S 2006-080	0	0	0	1	0	_	0	_	0	
Charlie King, CB 1968-690	0	0	0	1	0	_	0	_	0	
Howie Kurnick, LB 1979-800	0	0	0	0	1	_	0	_	0	
Kyle Larson, P 2004-08	0	0	0	0	0	_	0	_	0	
Jim LeClair, LB 1972-830	0 1	0	0	0	1	_	0	_	0	
Matt Lengel, TE 20180 Marc Logan, RB 1987-881	0	0	0	0	0	_	0	_	0	
Bob Maddox, DE 19740	0	0	0	0	0	_	0	_	0	*
Josh Malone, WR 2017-18	1	Õ	Õ	0	0	_	ő	_	Ö	
Massimo Manca, K 19870	0	Ō	Ō	Ō	Ō	3	Ō	1	Ō	
David McCluskey, RB 19871	0	0	0	0	0	_	0	_	0	
John McDaniel, WR 1974-770	1	0	0	0	0	_	0	_	0	
Ostell Miles, RB 1992-931	0	0	0	0	0	_	0	_	0	
Scott Mitchell, QB 2000-01	0	0	0	0	0 1	_	0	_	0	*
Melvin Morgan, CB 1976-780 Reggie Nelson, S 2010-150	0	0	0	1	0	_	0	_	0	
Terence Newman, CB 2012-140	0	0	0	Ó	0	_	0	_	0	*
Deltha O'Neal, CB 2004-07	Ö	Õ	Ö	1	Ö	_	ő	_	Ö	
Cedric Peerman, RB 2010-171	Õ	Õ	Õ	Ö	Õ	_	Ö	_	Õ	
Chris Pressley, FB 2010-130	1	0	0	0	0	_	0	_	0	
Dave Rayner, K 20080	0	0	0	0	0	3	0	1	0	
Reggie Rembert, WR 1991-930	1	0	0	0	0	_	0	_	0	
Vincent Rey, LB 2010-18	0	0	0	1	0	_	0	_	0	
Wade Russell, TE 19870	1	0	0	0	0 1	_	0	_	0	
Mike St. Clair, DE 1980-820 Sam Shade, S 1995-98	0	0	0	0	1	_	0	_	0	
Sedrick Shaw, RB 19991	0	0	0	0	0	_	0	_	0	
John Simmons, CB/PR/KOR 1981-860	0	Ö	0	1	Ö	_	Ö	_	Ö	
Tom Smiley, RB 19681	Ö	Ö	Ö	Ö	Ö	_	Ö	_	Ö	
Akili Smith, QB 1999-20021	Ō	Ö	Ō	Ō	Ö	_	Ō	_	Ö	
Alex Smith, TE 2013-140	1	0	0	0	0	_	0	_	0	

ı	Kendal Smith, WR 1989-900	1	0	0	0	0	_	0	_	0	6
ı	Jimmy Spencer, CB 1996-970	0	0	0	0	1	_	0	_	0	6
ı	Milt Stegall, WR/KOR 1992-940	1	0	0	0	0	_	0	_	0	6
ı	Auden Tate, WR 2018-190	1	0	0	0	0	_		_	0	6
ı	Eric Thomas, CB 1987-920	0	0	0	1	0	_	0	_	0	6
ı	Odell Thurman, LB 20050	0	0	0	1	0	_	0	_	0	6
ı	Melvin Tuten, OT/TE 1995-960	1	0	0	0	0	_	0	_	0	6
ı	Fernandus Vinson, S 1991-940	0	0	0	0	1	_	0	_	0	6
ı	Kevin Walter, WR 2003-050	1	0	0	0	0	_	0	_	0	6
ı	Andrew Whitworth, OT/G 2006-160	1	0	0	0	0	_	0	_	0	6
ı	Madieu Williams, S/CB 2004-070	0	0	0	1	0	_	0	_	0	6
ı	Shawn Williams, S 2013-190	0	0	0	1	0	_	0	_	0	6
ı	Stepfret Williams, WR 19980	1	0	0	0	0	_	0	_	0	6
ı	Brandon Wilson, S/KOR 2017-190	0	0	1	0	0	_		_	0	6
ı	Alfred Williams, LB/DE 1991-940	0	0	0	0	0	_	0	_	2	4
ı	Ross Browner, DE 1978-860	0	0	0	0	0	1	0	_	1	3
ı	Coy Bacon, DE 1976-770	0	0	0	0	0	_	0	_	1	2
ı	Gary Burley, DE 1975-830	0	0	0	0	0	_	0	_	1	2
ı	Ron Carpenter, DT/DE 1970-76 0 Alex Gordon, LB 1991-93 0	0	0	0	0	0	_	0	_	1	2
ı		0	0	0	0	0	_	0	_	1	2
ı	Paul Justin, QB 19980	0	0	0	0	0	_	1	_	0	2
ı	Lemar Marshall, LB 20070	0	0	0	0	0	_	0	_	1	2
ı	Taylor Mays, S 2011-140	0	0	0	0	0	_	0	_	1	2
ı	Scott Schutt, LB 19870		0	0	0	0	_	0	_	1	2
l	Sherman White, DE 1972-750	0	0	0	0	0	_	0	_	1	2
l	Marshall Koehn, K 20170	0	0	0	0	0	1	0	0	0	1
l	Sandro Vitiello, K 19800	0	0	0	0	0	1	0	0	0	1

* STATISTICS NOTES:

6 6 6

6 6 6

6

6

6** 6

6

6 6

6**6

6** 6

6

6

6

6

ALL-TIME RUSHING

- TDs noted in the TD-FR column were TDs scored on defense or special teams on recoveries of opponents'
- The two-point conversion existed in the AFL when Cincinnati was an AFL team from 1968-69. but it was not instituted in the NFL until 1994. Thus, all Bengals PATs scored from 1970-1993 were worth one point, regardless of whether they were scored by kick, run or pass.

** PLAYER POINT TOTAL NOTES:

- Barney Bussey scored a TD on a blocked punt recovery in the end zone vs. Detroit in 1989 (Bussey was not credited with the blocked punt itself).
- DeDe Dorsey scored a TD on a 19-yard blocked punt recovery return vs. Arizona in 2007 (Dorsey also was credited with the blocked punt itself)
- Tony Dye scored a TD on a 24-yard blocked punt recovery return vs. Cleveland in 2013 (Dye was not credited with the blocked punt itself).

 Bob Maddox scored a TD on a 3-year blocked punt recovery return vs. Kansas City in 1974 (Maddox also
- vas credited with the blocked punt itself).
- Melvin Morgan scored a TD on a 32-yard fumble recovery return at Houston in 1976 after receiving a lateral from Coy Bacon, who recovered the fumble and returned it 48 yards himself (Morgan was not credited with the recovery itself but he received 32 fumble recovery return yards and the score, while Bacon received the recovery and 48 return yards).
- Terence Newman scored a TD on a 58-yard fumble recovery return vs. Green Bay in 2013. On the play, Reggie Nelson recovered a Packers fumble and returned it six yards before fumbling himself, then Newman recovered Nelson's fumble and returned it for the score. Nelson was credited for the opponent's fumble recovery and a six-yard return on the defensive statistics, while Newman did not receive credit defensively for the fumble recovery or the return yardage.
- Scott Perry scored a TD on a 25-yard blocked punt recovery return vs. Kansas City in 1978 (Perry also was credited with the blocked punt itself).
- Willie Shelby scored a TD on a blocked punt recovery in the end zone vs. Houston in 1977 (Shelby was not credited with the blocked punt itself).

 Brian Simmons received a lateral from CB Robert Bean, who recovered a fumble on a Steelers FG attempt,
- and returned it 56 yards for a TD vs. Pittsburgh in 2001 (Bean had returned the fumble recovery 10 yards before lateralling the ball to Simmons)
- Reggie Williams scored a TD on a blocked punt recovery in the end zone at Pittsburgh in 1977 (Williams was not credited with the blocked punt itself).

Order based on total vards. Updated through 2019 season. Eric Ball, FB/KOR 1989-94 156 576 27 Estes Banks, RB 1968 131 Stan Fritts, RB 1975-76 141 142 575 549 4.1 3.9 22 65 11 Jeff Driskel, QB 2016-19 25 130 125 5.2 3.7 27t Players active with Bengals as of July 21, 2020 are listed in bold. Deacon Turner, RB/KOR 1978-80 34 Brian Milne, FB 1996-99 PLAYER, POS., YEARS ATT **YDS** AVG LG TD 480 105 Craig Taylor, RB 1989-91 34t Clem Turner, RB 1969 23 4.6 475 420 5.5 6.1 Ron Lamb, RB 1968-71 100 94 3.0 Corey Dillon, RB 1997-2003 4.3 4.8 96t Bill Johnson, RB 1985-87 86 34 29 33 17 12 1865 8061 45 37 1344 6447 65t James Brooks, RB 1984-91 David Klingler, QB 1992-95 .69 David McCluskey, RB 1987 29 Rudi Johnson, RB 2001-07 1441 4.0 Steve Broussard, RB 1994 403 4.3 37t A.J. Green, WR 2011-19 11 Pete Johnson, FB 1977-83 1402 5421 4176 3.9 3.8 65 46 64 21 Rex Burkhead, RB 2013-16 Charlie Davis, RB 1974-75. .87 .72 375 375 4.3 5.2 17 29 3 Jeff Hayes, P 1986 92 91 30.7 4.3 61t 21 1109 Mike Dingle, RB 1991-92. 21 Cedric Benson, RB 2008-11 75t 374 4.0 19 Tyler Boyd, WR 2016-19 Harold Green, RB 1990-95 Ed Williams, RB 1974-75. 10 Giovani Bernard, RB 2013-19..... Essex Johnson, RB/PR/KOR 1968-75 .**797** ..675 **3281** 3070 **4.1** 4.5 **89t** 86t 70 52 371 355 5.3 6.8 24 77t Rodney Tate, RB 1982-83 Ostell Miles, RB 1992-93... 27 30 2.9 2.6 **19** 18 Akili Smith, QB 1999-2002 79 78 13 15 Peter Warrick, WR/PR 2000-04 Boobie Clark, FB 1973-78. 2978 3.8 25 Cedric Peerman, RB 2010-17 70 349 5.0 Ryan Finley, QB 2019 10 Joe Mixon, RB 2017-19 Jeremy Hill, RB 2014-17 **2931** 2873 **4.2** 4.1 **51** 85t Virgil Carter, QB 1970-73 ... Brian Leonard, RB 2009-12 345 336 6.4 3.9 Isaac Curtis, WR 1973-84 Dana Wright, RB 1987 3.0 3.1 693 **17** 29 73 42 4 0 76 74 20 10 25 24 86 .704 Archie Griffin, RB 1976-83 .691 2808 4.1 77t Tony Davis, RB/PR 1976-78 84 316 3.8 16 Andre Caldwell, WR/KOR 2008-11 73 8.1 Charles Alexander, HB/FB 1979-85. Larry Kinnebrew, FB 1983-87..... 2645 2582 3.5 4.0 37 52 1.8 5.0 6.5 **5.5** 748 13 37 Carson Palmer, QB 2003-10 179 316 308 304 299 299 15 46 Curtis Keaton, RB/KOR 2000-01 11 72 **71** 21 **17** .62 Alex Erickson, WR/PR/KOR 2016-19. .639 Michael Basnight, RB 1999-2000 13 Paul Robinson, RB/KOR 1968-72 2441 4.0 87t 19 Ryan Fitzpatrick, QB 2007-08. .60 22 Dave Walter, QB 1987 70 4.4 16 .617 16 Erik Wilhelm, QB 1989-91. '93-97 Ken Anderson, QB 1971-86... Jess Phillips, RB/DB 1968-72 .397 2220 5.6 4.4 29 83 20 8 Jon Kitna, QB 2001-05 Sam Wyche, QB 1968-70 101 3.0 7.0 20 23 19 69 3.6 4.1 18 27 0 424 1860 Jim Hargrove, RB 1981 16 66 BenJarvus Green-Ellis, RB 2012-13 .498 1850 3.7 48 13 Turk Schonert, QB 1980-85, '87-89 .62 276 4.5 19 John Reaves, QB 1975-78 17 63 3.7 20 56 30 Marc Logan, RB 1987-88. Larry Johnson, RB 2009... 213 204 5.5 4.4 12t 8 Ickey Woods, FB 1988-91 .332 1525 4.6 27 10 39 51 Scott Mitchell, QB 2000-01 10 61 59 6.1 Dan Rice, RB 1987 Jeff Blake, QB 1994-99. 5.3 27 3.3 18 200 191 191 Derrick Fenner, FB 1992-94 374 1450 3.9 35t Jack Thompson, QB 1979-82 30 5.1 21 Andrew Hawkins, WR 2011-13. 13 58 4.5 4.3 4.0 32 24 15 48 Lenvil Elliott, RB 1973-78 .324 1395 Jeff Cothran, FB 1994-96 57 3.4 David Verser, WR/KOR 1981-84 6.9 29 Boomer Esiason, QB 1984-92, '97 DeDe Dorsey, RB 2007-08 Lorenzo Neal, FB 2001-02 340 1355 45 41 20t 25 5.5 7.3 Stanford Jennings, RB/KOR 1984-90 308 1225 4.0 Donald Hollas, QB 1991-94 32 175 27 0 Jay Schroeder, QB 1993 10 41 4.1 20 22 5 26 Don Bass, WR/TE 1978-81 Andy Dalton, QB 2011-19 1221 24 175 40 6.7 14 394 3.1 Chad Johnson, WR 2001-10 Brandon Bennett, RB/KOR 1998-2003 .306 1127 3.7 37t Eddie Brown, WR 1985-91 25 164 35 James Joseph, RB 1995 40 Stanley Wilson, RB 1983-84, '86, '88. 253 1118 44 58t 25 11 Mohamed Sanu, WR 2012-15 26 153 5.9 26 Joe Wilson, RB 1973. 10 39 39 11 0 149 Kenny Watson, RB 2003-08 .242 1117 4.6 8 9 Jeremi Johnson, FB 2003-09 Champ Henson, RB 1975 11 38 3.5 Greg Cook, QB 1969-74 Doug Dressler, RB 1970-74 1101 4.0 43t 25 148 30 Brian Hill, RB 2017 37 3.4 Bernard Scott, RB/KOR 2009-13 255 1035 4.1 61 24 Tom Smiley, RB 1968. 63 146 23 11 Tom Dinkel, LB 1978-83, '85 34 11.3 20 3.8 4.2 Marvin Jones, WR 2012-15 9.1 4.3 Neil O'Donnell, QB 1998 2.6 2.4 Garrison Hearst, RB 1996 .225 847 0 145 37 13 10 0 0 2 Eric Bieniemy, RB/KOR 1995-98 192 803 33t Nick Luchey, FB/H-B 1999-2002, '05 143 13 Mark Walton, RB 2018 34 10 79t 36 16 7 2 6.2 6.5 17 2.2 3.2 Ki-Jana Carter, RB 1995-99 227 747 3.3 T.J. Houshmandzadeh, WR/PR 2001-08 23 142 AJ McCarron, QB 2014-16 14 31 16 0

137

14.8

23 0 James Johnson, RB 2008

Dale Livingston, P/K 1968-69

12

Darnay Scott, WR 1994-2001

Warren McVea, WR/KOR 1968

Clif Groce, FB 1999-2000 11 26 2.4 8 1 John Ross III, WR 2017-19 8 25 3.1 12 0 Eric Crabtree, WR 1969-71 4 24 6.0 16 0 Mike Martin, WR/PR/KOR 1983-89 3 24 8.0 15 0 James Wright, WR 2014-16 5 24 4.8 13 0 Steve Kreider, WR 1979-86 4 23 5.8 21 0 Gus Frerotte, QB 2002 4 22 5.5 9 0 Charlie Joiner, WR 1972-75 5 22 4.4 8 10 Dave Lewis, P/QB 1970-73 12 22 1.8 15 0 Dave Lewis, P/QB 1970-73 12 22 1.8 15 0 Dave Lewis, P/QB 1970-73 12 22 1.8 15 0 Tab Perry, WR/KOR 2005-07 6 22 3.7 9 1 Daniel Pope, P 2000 2 2 22 11.0 22 0 Speedy Thomas, WR 1969-72 8 22 2.8 16t 10 Chris Crocker, S 2008-13 1 21 21.0 21 0 Saint Saffold, WR 1968. 1 21 21.0 21 0 Saint Saffold, WR 1968. 1 21 21.0 21 0 John Holifield, RB 1988-89 11 20 1.8 11 0 Josh Johnson, QB 2013 7 20 2.9 10 0 Sedrick Shaw, RB 1999 4 20 5.0 10 1 Greg Meehan, WR 1987 6 18 3.0 9 0 Fim McGee, WR/KOR 1986-92, '94-95 8 18 2.3 25 0 Ben Bennett, QB 1987 6 18 3.0 9 0 Tim McGee, WR/KOR 1986-92, '94-95 8 18 2.3 25 0 Ben Bennett, QB 1987 6 18 3.0 9 0 Tim McGee, WR/KOR 1986-92, '94-95 8 18 2.3 25 0 Ben Bennett, QB 1987 6 18 3.0 9 0 Tim McGee, WR/KOR 1986-92, '94-95 8 18 2.3 25 0 Ben Bennett, QB 1987 6 18 3.0 9 0 Tim McGee, WR/KOR 1986-92, '94-95 8 18 2.3 25 0 Ben Bennett, QB 1987 6 18 3.0 9 0 Tim McGee, WR/KOR 1986-92, '94-95 8 18 2.3 25 0 Ben Bennett, QB 1987 6 18 3.0 9 0 Tim McGee, WR/KOR 1986-92, '94-95 8 18 2.3 25 0 Ben Bennett, QB 1987 7 6 18 3.0 9 0 Dewey Warren, QB 1968 4 17 4.3 12 0 Cliff Russell, WR/KOR 2004 3 15 5.0 13 0 Jeff Query, WR 1992-95 3 14 4.7 8 0 Reece Morrison, RB 1972-73 4 13 3.3 8 0 Cleotha Montgomery, RB/KOR/PR 1980 1 12 12.0 12	Kyle Larson, P 2004-08	Bruce Coslet, TE 1969-76
Order based on passer rating. Updated through Players active with Bengals as of July 21, 2020 at 500 OR MORE ATTEME PLAYER, POS., YEARS ATT CMP YDS TD Andy Dalton, QB 2011-19	2019 season. re listed in bold. PTS INT LG SKD-YDS RAT 118 86t 278-1738 87.5 100 78t 160-1116 86.9 131 86t 237-1858 83.1 160 94t 398-2875 81.9 162 88t 171-1044 79.3 2 20 90t 40-313 74.9 59 82t 94-644 74.6	91 1 26 0 0 26 0-0 118.8
PLAYER, POS., YEARS ATT CMP YDS TD AJ McCarron, QB 2014-17 133 86 920 6 Neil O'Donnell, QB 1998 343 212 2216 15 Greg Cook, QB 1969-74 200 107 1865 15 Jeff Driskel, QB 2016-19 176 105 1003 6 Sam Wyche, QB 1968-70 220 115 1743 12 Turk Schonert, QB 1980-85, 87-89 350 216 2756 7 Erik Wilhelm, QB 1989-91, 93-97 136 77 912 5 Ryan Fitzpatrick, QB 2007-08 372 221 1905 8 Jay Schroeder, QB 1993 159 78 832 5 Donald Hollas, QB 1991-94 115 67 645 3 Ryan Finley, QB 2019 87 41 474 2 John Stofa, QB 1968-69 177 85 896 5 Paul Justin, QB 1998 63 34 426 1 Dewey Warren, QB 1968 880 47 506 1 Jack Thompson, QB 1979-82 370 175 2072 13 Akili Smith, QB 1999-200 461 215 2212 5 John Reaves, QB 1975-78 276 131 1546 7 Gus Frerotte, QB 2000-01 199 93 1004 3	INT LG SKD-YDS RAT SkD-YDS RAT	
FEWER THAN 50 ATTEN PLAYER, POS., YEARS ATT CMP YDS TD Mohamed Sanu, WR 2012-15	9 73t 1-6 158.3 Todd Philcox, QB 1990 9 0 18t 1-3 144.8 Eddie Brown, WR 1985-91	1 0 0 0 1 — 1-4 0.0
Order based on total receptions. Updated through 2019 season. Players active with Bengals as of July 21, 2020 are listed in bold. PLAYER, POS., YEARS REC YDS AVG LG TD Chad Johnson, WR 2001-10 751 10,783 14.4 82t 66 A.J. Green, WR 2011-19 602 8907 14.8 82t 63 Carl Pickens, WRPR 1992-99 530 6887 13.0 75t 63 T.J. Houshmandzadeh, WR/PR 2001-08 507 5782 11.4 62 37 Cris Collinsworth, WR 1981-88 417 6698 16.1 74t 36 Isaac Curtis, WR 1973-84 416 7101 17.1 85t 53 Eddie Brown, WR 1985-91 363 6134 16.9 86t 41 Rodney Holman, TE 1982-92 318 4329 13.6 73t 34 Tony McGee, TE 1993-2001 299 3795 12.7 54 20 Bob Trumpy, TE/WR 1968-77 298 4600 15.4 80t 35<	Chip Myers, WR 1969-76. 218 3079 14.1 63 12 Corey Dillon, RB 1997-2003. 192 1482 7.7 41 5 Archie Griffin, RB 1976-83. 192 1607 8.4 52t 6 Tyler Eifert, TE 2013-19. 185 2152 11.6 71 24 Pete Johnson, FB 1977-83 173 1327 7.7 34 6 Charles Alexander, HB/FB 1979-85. 165 1130 6.8 65t 2 Mohamed Sanu, WR 2012-15 152 1793 11.8 76t 11 Boobie Clark, FB 1973-78. 151 1139 7.5 39 2 Steve Kreider, WR 1979-86 150 2119 14.1 56 9 Harold Green, RB 1990-95 145 100 6.9 34 3 Marvin Jones, WR 2012-15 134 1729 12.9 47 15 Eric Bieniemy, RB/KOR 1995-98 133 1098 8.3 42 0 Reggie Kelly, TE 2003-10 125 970 7.8 32 3 Andre Caldwell, WRIKOR 2008-11 124 172 9.5 53 6 Essex Johnson, RB/PRIKOR 1968-75. 121 1541 12.7 78t 11 Chris Henry, WR 2005-09 119 1826 15.3 73 21 Don Bass, WR/TE 1978-81 117 1580 13.5 55t 13 Brandon LaFell, WR 2016-17 116 1410 12.2 86t 9 Joe Mixon, RB 2017-19 108 870 8.1 67 4 Stanford Jennings, RB/KOR 1984-90 107 1027 9.6 43t 9 C.J. Uzomah, TE 2015-19 106 1011 9.5 54 7 Kenny Watson, RB 2003-08 103 762 7.4 46 1	Rudi Johnson, RB 2001-07

All-time individual stats — receptions, cont.	Armon Binns, WR 2012. 18 210 11.7 48 Rodney Tate, RB 1982-83. 18 142 7.9 2 James Wright, WR 2014-16. 18 197 10.9 3 Kendal Smith, WR 1989-90. 17 185 10.9 4 Michael Basnight, RB 1999-2000. 16 172 10.8 4 Brian Brennan, WR 1999. 16 166 10.4 2 Brian Brennan, WR 1999. 16 166 10.4 2 Bill Johnson, RB 1985-87 16 122 7.6 1 Saint Saffold, WR 1968 16 172 10.8 2 Ben Utecht, TE 2008-09. 16 123 7.7 1 Tony Davis, RB/PR 1976-78 15 135 9.0 2 Stan Fritts, RB 1975-76 15 138 9.2 1 Dane Sanzenbacher, WR 2013-14 15 166 11.1 2 Damon Griffin, WR/PR 1999-2000. 14 137 9.8 2 Rick Walker, TE 1977-79. 14 153 10.9 2 Cedric Peerman, RB 2010-17 13 123 9.5 14 Rick Walker, TE 1977-79. 14 153 10.9 2 Cedric Peerman, RB 2010-17 13 123 9.5 12 Donald Lee, TE 2011. 11 15 10.5 2 Ryan Whalen, WR 2011-13 11 80 7.3 1 Tab Perry, WR/KOR 2005-07 10 109 10.9 3 Orson Charles, TE 2012-13 9 10.9 12.1 2 Damion Willis, WR 2019 9 82 9.1 1 Steve Bush, TE/FB/LS 1997-2000. 8 82 10.3 1 Patrick Robinson, WR/PR/ROR 1993 8 7 9.0 1 Steve Bush, TE/FB/LS 1997-2000 8 82 10.3 1 Patrick Robinson, WR/PR/ROR 1993 8 7 9.0 1 Michael Westbrook, WR 2002 8 94 11.8 2 Josh Malone, WR 2017-18 7 75 10.7 2 Anthony Munoz, OT 1980-92 7 18 2.6 1 Mesley Carroll, WR 1993 6 81 13.5 2 Anthony Munoz, OT 1980-92 7 18 2.6 1 Debe Dorsey, RB 2007-08 6 81 13.5 2 Denis Law, WR/PR 2099-10 6 77 18. 2 Steyfret Williams, WR 1998 6 81 13.5 1 Kevin Brock, TE 1988 6 81 13.5 1 Kevin Brock, TE 2011 5 44 8.8 2 Dennis Law, WR/PR 1998 5 34 6.8 1 Michael Wellsmis, WR 1998 6 81 13.5 1 Kevin Brock, TE 2011 5 44 8.8 2 Dennis Law, WR/PR 1978 5 34 6.8 1	Skyler Green, WR 2007
BenJarvus Green-Ellis, RB 2012-13 26 4.8 13 0 John McDaniel, WR 1974-77 26 459 17.7 60 1 Jim Corbett, TE 1977-80 25 376 15.0 51 1 Deacon Turner, RB/KOR 1978-80 25 141 5.6 15t 1	Chris Pressley, FB 2010-13 5 26 5.2 Drew Sample, TE 2019 5 30 6.0 2 Clem Turner, RB 1969 5 14 2.8 Mark Walton, RB 2018 5 41 8.2 2	0 Carl Parker, WR 1988-89
Nick Luchey, FB/H-B 1999-2002, '05	Estes Banks, RB 19684 15 3.8 1	1 Sedrick Shaw, RB 1999 1 -4 -4.0 -4 0 Willie Shelby, RB/KOR/PR 1976-77
Eric Ball, FB/KOR 1989-94 22 216 9.8 48t 3 Ryan Hewitt, H-B 2014-17 22 220 10.0 22 0 Warren McVea, WR/KOR 1968 21 264 12.6 55t 2	Jeff Thomason, TE 1992-93 4 22 5.5 1 Gunnard Twyner, WR 1997 4 45 11.3 1	0 Andrew Whitworth, OT/G 2006-16
Glenn Holt, WR/KOR 2006-08	Chase Coffman, TE 2009-10 3 30 10.0 1	0
Order based on total yards. Updated through 2019 season. Players active with Bengals as of July 21, 2020 are listed in bold.	ALL-TIME RECEIVING YAR Stanford Jennings, RB/KOR 1984-90 1027 107 9.6 43	9 Tony Stewart, TE 2002-06412 50 8.2 26 2
	Mike Martin, WR/PR/KOR 1983-89 1017 67 15.2 5	6 Lickey Woods, FB 1988-91
PLAYER, POS., YEARS YDS REC AVG LG TO	- Halold Green, ND 1990-951004 145 0.9 0	7 Jim Corbett, TE 1977-80
PLAYER, POS., YEARS YDS REC AVG LG TD Chad Johnson, WR 2001-10 10,783 751 14.4 82t 66 A.J. Green, WR 2011-19 8907 602 14.8 82t 63	C.J. Uzomah, TE 2015-19	7 Jim Corbett, TE 1977-80
PLAYER, POS., YEARS YDS REC AVG LG TD Chad Johnson, WR 2001-10 10,783 751 14.4 82t 66 A.J. Green, WR 2011-19 8907 602 14.8 82t 63 Isaac Curtis, WR 1973-84 7101 416 17.1 85t 53 Carl Pickens, WR/PR 1992-99 6887 530 13.0 75t 63	C.J. Uzomah, TE 2015-19	7 Jim Corbett, TE 1977-80
PLAYER, POS., YEARS YDS REC AVG LG TD Chad Johnson, WR 2001-10 10,783 751 14.4 82t 66 A.J. Green, WR 2011-19 8907 602 14.8 82t 63 Isaac Curtis, WR 1973-84 7101 416 17.1 85t 55 Carl Pickens, WR/PR 1992-99 6887 530 13.0 75t 63 Cris Collinsworth, WR 1981-88 .6698 417 16.1 74t 36 Eddie Brown, WR 1985-91 .6134 363 16.9 86t 41	C.J. Uzomah, TE 2015-19	7 Jim Corbett, TE 1977-80
PLAYER, POS., YEARS YDS REC AVG LG TL Chad Johnson, WR 2001-10 10,783 751 14.4 82t 66 A.J. Green, WR 2011-19 .8907 602 14.8 82t 63 Isaac Curtis, WR 1973-84 .7101 416 17.1 85t 53 Carl Pickens, WR/PR 1992-99 .6887 530 13.0 75t 63 Cris Collinsworth, WR 1981-88 .6698 417 16.1 74t 36 Eddie Brown, WR 1985-91 .6134 363 16.9 86t 41 Darnay Scott, WR 1994-2001 .5975 386 15.5 88t 36 T.J. Houshmandzadeh, WR/PR 2001-08 .5782 507 11.4 62 37	C.J. Uzomah, TE 2015-19	7 Jim Corbett, TE 1977-80 376 25 15.0 51 1 3 Ki-Jana Carter, RB 1995-99 375 52 7.2 35 1 7 Rod Sherman, WR/K 1968 374 31 12.1 27t 1 4 Antonio Chatman, WR/PR 2006-09 365 43 8.5 25 1 9 Cody Core, WR 2016-18 360 30 12.0 50 1 3 Craig Yeast, WR/PR 1999-2000 321 27 11.9 27 0 7 Jeremi Johnson, FB 2003-09 310 61 5.1 27t 6 1 Ira Hillary, WR/PR 1987-89 303 27 11.2 31 2 9 Kevin Walter, WR 2003-05 296 30 9.9 33 1 9 Daniel Coats, TE/FB 2007-10 291 30 9.7 25 0
PLAYER, POS., YEARS YDS REC AVG LG TL Chad Johnson, WR 2001-10 10,783 751 14.4 82t 66 A.J. Green, WR 2011-19 8907 602 14.8 82t 63 Isaac Curlsi, WR 1973-84 7101 416 17.1 85t 53 Carl Pickens, WR/PR 1992-99 6887 530 13.0 75t 68 Cris Collinsworth, WR 1981-88 6698 417 16.1 74t 36 Eddie Brown, WR 1985-91 6134 363 16.9 86t 41 Damay Scott, WR 1994-2001 5975 386 15.5 88t 36 T.J. Houshmandzadeh, WR/PR 2001-08 5782 507 11.4 62 37 Tim McGee, WR/KOR 1986-92 94-95 4703 282 16.7 78t 25 Bob Trumpy, TE/WR 1968-77 4600 298 15.4 80t 38	C.J. Uzomah, TE 2015-19	7 Jim Corbett, TE 1977-80 376 25 15.0 51 1 3 Ki-Jana Carter, RB 1995-99 375 52 7.2 35 1 7 Rod Sherman, WR/R 1968 374 31 12.1 27t 1 4 Antonio Chatman, WR/PR 2006-09 365 43 8.5 25 1 9 Cody Core, WR 2016-18 360 30 12.0 50 1 3 Craig Yeast, WR/PR 1999-2000 321 27 11.9 27 0 7 Jeremi Johnson, FB 2003-09 310 61 5.1 27t 6 1 Ira Hillary, WR/PR 1987-89 303 27 11.2 31 2 9 Kevin Walter, WR 2003-05 296 30 9.9 33 1 9 Daniel Coats, TE/FB 2007-10 291 30 9.7 25 0 9 Brian Milne, FB 1996-99 291 52 5.6 20 0 9 Rex Burkhead, RB 2013-16 288 34 8.5 27 1
PLAYER, POS., YEARS YDS REC AVG LG TL Chad Johnson, WR 2001-10 10,783 751 14.4 82t 66 A.J. Green, WR 2011-19 8907 602 14.8 82t 63 Isaac Curtis, WR 1973-84 7101 416 17.1 85t 53 Carl Pickens, WR/PR 1992-99 .6887 530 13.0 75t 66 Cris Collinsworth, WR 1981-88 .6698 417 16.1 74t 36 Eddie Brown, WR 1985-91 .6134 363 16.9 86t 41 Darmay Scott, WR 1994-2001 .5975 386 15.5 88t 36 T.J. Houshmandzadeh, WR/PR 2001-08 .5782 507 11.4 62 37 Tim McGee, WR/KOR 1986-92, '94-95 .4703 282 16.7 78t 25 Bob Trumpy, TE/WR 1968-77 .4600 298 15.4 80t 36 Rodney Holman, TE 1982-92 .4329 318 13.6 73t 34	C.J. Uzomah, TE 2015-19	7 Jim Corbett, TE 1977-80 376 25 15.0 51 1 3 Ki-Jana Carter, RB 1995-99 375 52 7.2 35 1 7 Rod Sherman, WR/K 1968 374 31 12.1 27t 1 4 Antonic Chatman, WR/PR 2006-09 365 43 8.5 25 1 9 Cody Core, WR 2016-18 360 30 12.0 50 1 3 Craig Yeast, WR/PR 1999-2000 321 27 11.9 27 0 7 Jeremi Johnson, FB 2003-09 310 61 5.1 27t 6 1 Ira Hillary, WR/PR 1987-89 303 27 11.2 31 2 9 Kevin Walter, WR 2003-05 296 30 9.9 33 1 9 Daniel Coats, TE/FB 2007-10 291 30 9.7 25 0 9 Brian Milne, FB 1996-99 291 52 5.6 20 0 9 Rex Burkhead, RB 2013-16 288 34 8.5 27 1 4 Craig Thompson, TE 1992-93 281 36 7.8 32 3 5 Stanley Wilson, RB 1983-84, '86, '88 277 27 10.3 34 2
PLAYER, POS., YEARS YDS REC AVG LG TL Chad Johnson, WR 2001-10 10,783 751 14.4 82t 66 A.J. Green, WR 2011-19 .8907 602 14.8 82t 63 Isaac Curtis, WR 1973-84 .7101 416 17.1 85t 53 Carl Pickens, WRIPR 1992-99 .6887 530 13.0 75t 65 Cris Collinsworth, WR 1981-88 .6698 417 16.1 74t 36 Eddie Brown, WR 1985-91 .6134 363 16.9 86t 41 Damay Scott, WR 1994-2001 .5975 386 15.5 88t 36 15.5 88t 36 T.J. Houshmandzadeh, WR/PR 2001-08 .5782 507 11.4 62 37 Tim McGee, WR/KOR 1986-92, '94-95 .4703 282 16.7 78t 25 Bob Trumpy, TE/WR 1986-77 .4600 298 15.4 80t 36 Rodney Holman, TE 1982-92 .4329 318 13.6 <td> C.J. Uzomah, TE 2015-19</td> <td>7 Jim Corbett, TE 1977-80</td>	C.J. Uzomah, TE 2015-19	7 Jim Corbett, TE 1977-80
PLAYER, POS., YEARS YDS REC AVG LG TL Chad Johnson, WR 2001-10 10,783 751 14.4 82t 66 A.J. Green, WR 2011-19	C.J. Uzomah, TE 2015-19	7 Jim Corbett, TE 1977-80 376 25 15.0 51 1 3 Ki-Jana Carter, RB 1995-99 375 52 7.2 35 1 7 Rod Sherman, WR/K 1968 374 31 12.1 27t 1 4 Antonic Chatman, WR/PR 2006-09 365 43 8.5 25 1 9 Cody Core, WR 2016-18 360 30 12.0 50 1 3 Craig Yeast, WR/PR 1999-2000 321 27 11.9 27 0 7 Jeremi Johnson, FB 2003-09 310 61 5.1 27t 6 1 Ira Hillary, WR/PR 1987-89 303 27 11.2 31 2 9 Kevin Walter, WR 2003-05 296 30 9.9 33 1 10 Janiel Coats, TE/FB 2007-10 291 30 9.7 25 0 9 Brian Milne, FB 1996-99 291 52 5.6 20 0 9 Rex Burkhead, RB 2013-16 288 34 8.5 27 1 4 Craig Thompson, TE 1992-93 281 36 7.8 32 3 5 Stanley Wilson, RB 1983-84, '86, '88 277 27 10.3 34 2 3 Jim Riggs, TE 1987-92 274 37 7.4 21 0 1 Fred Willis, RB 1971-72 269 33 8.2 29 0 1 Warren McVea, WR/KOR 1968 264 21 12.6 55t 2 2 J.P. Foschi, TE 2009-10 260 27 9.6 27 2
PLAYER, POS., YEARS YDS REC AVG LG TL Chad Johnson, WR 2001-10 10,783 751 14.4 82t 66 A.J. Green, WR 2011-19 .8907 602 14.8 82t 63 Isaac Curtis, WR 1973-84 .7101 416 17.1 85t 53 Carl Pickens, WR/PR 1992-99 .6887 530 13.0 75t 65 Cris Collinsworth, WR 1981-88 .6698 417 16.1 74t 36 Eddie Brown, WR 1985-91 .6134 363 16.9 86t 41 Damay Scott, WR 1994-2001 .5975 366 15.5 88t 36 T.J. Houshmandzadeh, WR/PR 2001-08 .5782 507 11.4 62 37 Tim McGee, WR/KOR 1986-92 .94-95 .4703 282 16.7 78t 25 Bob Trumpy, TE/WR 1968-77 .4600 298 15.4 80t 35 Rodney Holman, TE 1982-92 .4329 318 13.6 73t 34	C.J. Uzomah, TE 2015-19	7 Jim Corbett, TE 1977-80 376 25 15.0 51 1 3 Ki-Jana Carter, RB 1995-99 375 52 7.2 35 1 7 Rod Sherman, WR/K 1968 374 31 12.1 27t 1 4 Antonio Chatman, WR/PR 2006-09 365 43 8.5 25 1 9 Cody Core, WR 2016-18 360 30 12.0 50 1 3 Craig Yeast, WR/PR 1999-2000 321 27 11.9 27 0 7 Jeremi Johnson, FB 2003-09 310 61 5.1 27t 6 1 Ira Hillary, WR/PR 1987-89 303 27 11.2 31 2 9 Kevin Walter, WR 2003-05 296 30 9.9 33 1 9 Daniel Coats, TE/FB 2007-10 291 30 9.7 25 0 9 Brian Milne, FB 1996-99 291 52 5.6 20 0 9 Rex Burkhead, RB 2013-16 288 34 8.5 27 1 4 Craig Thompson, TE 1992-93 281 36 7.8 32 3 5 Stanley Wilson, RB 1983-84, '86, '88 277 27 10.3 34 2 3 Jim Riggs, TE 1987-92 274 37 7.4 21 0 1 Fred Willis, RB 1971-72 269 33 8.2 29 0 1 Warren McVea, WR/KOR 1968 264 21 12.6 55t 2 2 J.P. Foschi, TE 2009-10 260 27 9.6 27 2 10 Damon Gibson, WR/PR 1998 258 19 13.6 76t 3 15 Lorenzo Neal, FB 2001-02 234 40 5.9 15 2
PLAYER, POS., YEARS YDS REC AVG LG TL Chad Johnson, WR 2001-10 10,783 751 14.4 82t 66 A.J. Green, WR 2011-19 .8907 602 14.8 82t 63 Isaac Curtis, WR 1973-84 .7101 416 17.1 85t 53 Carl Pickens, WRPR 1992-99 .6887 530 13.0 75t 55 Cris Collinsworth, WR 1981-88 .6698 417 16.1 74t 36 Eddie Brown, WR 1985-91 .6134 363 16.9 86t 41 Damay Scott, WR 1994-2001 .5975 386 15.5 88t 36 15.7 82t 507 11.4 62 37 11.4 <td>C.J. Uzomah, TE 2015-19</td> <td>7 Jim Corbett, TE 1977-80</td>	C.J. Uzomah, TE 2015-19	7 Jim Corbett, TE 1977-80
PLAYER, POS., YEARS YDS REC AVG LG TL Chad Johnson, WR 2001-10 10,783 751 14.4 82t 66 A.J. Green, WR 2011-19	C.J. Uzomah, TE 2015-19	7 Jim Corbett, TE 1977-80 376 25 15.0 51 1 3 Ki-Jana Carter, RB 1995-99 375 52 7.2 35 1 7 Rod Sherman, WR/K 1968 374 31 12.1 27t 1 4 Antonic Chatman, WR/PR 2006-09 365 43 8.5 25 1 9 Cody Core, WR 2016-18 360 30 12.0 50 1 3 Craig Yeast, WR/PR 1999-2000 321 27 11.9 27 0 7 Jeremi Johnson, FB 2003-09 310 61 5.1 27t 6 1 Ira Hillary, WR/PR 1987-89 303 27 11.2 31 2 9 Kevin Walter, WR 2003-05 296 30 9.9 33 1 10 paniel Coats, TE/FB 2007-10 291 30 9.7 25 0 9 Brian Milne, FB 1996-99 291 52 5.6 20 0 9 Rex Burkhead, RB 2013-16 288 34 8.5 27 1 4 Craig Thompson, TE 1992-93 281 36 7.8 32 3 5 Stanley Wilson, RB 1983-84, '86, '88 277 27 10.3 34 2 3 Jim Riggs, TE 1987-92 274 37 7.4 21 0 1 Fred Willis, RB 1971-72 269 33 8.2 29 0 1 Warren McVea, WR/KOR 1968 264 21 12.6 55t 2 2 J.P. Foschi, TE 2009-10 260 27 9.6 27 2 10 Damon Gibson, WR/PR 1998 258 19 13.6 76t 3 5 Lorenzo Neal, FB 2001-02 234 40 5.9 15 2 Nick Luchey, FB/H-B 1999-2002, '05 226 24 9.4 20 0 8 Ryan Hewitt, H-B 2014-17 220 22 10.0 22 0 1 Eric Ball, FB/KOR 1989-94 216 25 8.8 8t 3
PLAYER, POS., YEARS YDS REC AVG LG TL Chad Johnson, WR 2001-10 10,783 751 14.4 82t 66 A.J. Green, WR 2011-19 .8907 602 14.8 82t 63 Isaac Curtis, WR 1973-84 .7101 416 17.1 85t 53 Carl Pickens, WRIPR 1992-99 .6887 530 13.0 75t 56 Cris Collinsworth, WR 1981-88 .6698 417 16.1 74t 36 Eddie Brown, WR 1985-91 .6134 363 16.9 86t 41 Damay Scott, WR 1994-2001 .5975 386 15.5 88t 36 14.5 T.J. Houshmandzadeh, WR/PR 2001-08 .5782 507 11.4 62 37 T.J. Houshmandzadeh, WR/PR 2001-08 .5782 507 11.4 62 37 T.J. Houshmandzadeh, WR/PR 2001-08 .5782 507 11.4 62 37 Tim McGee, WR/KOR 1986-92, 94-95 .4703 282 16.7 78t	C.J. Uzomah, TE 2015-19	7 Jim Corbett, TE 1977-80 376 25 15.0 51 1 3 Ki-Jana Carter, RB 1995-99 375 52 7.2 35 1 7 Rod Sherman, WR/K 1968 374 31 12.1 27t 1 4 Antonio Chatman, WR/R 2006-09 365 43 8.5 25 1 9 Cody Core, WR 2016-18 360 30 12.0 50 1 3 Craig Yeast, WR/PR 1999-2000 321 27 11.9 27 0 7 Jeremi Johnson, FB 2003-09 310 61 5.1 27t 6 1 Ira Hillary, WR/PR 1997-89 303 27 11.2 31 2 9 Kevin Walter, WR 2003-05 296 30 9.9 33 1 9 Daniel Coats, TE/FB 2007-10 291 30 9.7 25 0 9 Brian Milne, FB 1996-99 291 52 5.6 20 0 9 Rex Burkhead, RB 2013-16 288 34 8.5 27 1 4 Craig Thompson, TE 1992-93 281 36 7.8 32 3 5 Stanley Wilson, RB 1983-84, '86, '88 277 27 10.3 34 2 3 Jim Riggs, TE 1987-92 274 37 7.4 21 0 1 Fred Willis, RB 1971-72 269 33 8.2 29 0 1 Warren McVea, WR/KOR 1968 264 21 12.6 55t 2 2 J.P. Foschi, TE 2009-10 260 27 9.6 27 2 10 Damon Gibson, WR/PR 1998 288 13 6 76 3 5 Lorenzo Neal, FB 2010-02 234 40 5.9 15 2 1 Nick Luchey, FB/H-B 1999-2002, '05 226 24 9.4 20 0 2 Steve Broussard, RB 1994 218 34 6.4 25 0 1 Eric Ball, FB/KOR 1989-94 218 34 6.5 5.5 14 0
PLAYER, POS., YEARS YDS REC AVG LG TL Chad Johnson, WR 2001-10 10,783 751 14.4 82t 66 A.J. Green, WR 2011-19 .8907 602 14.8 82t 63 Isaac Curtis, WR 1973-84 .7101 416 17.1 85t 53 Carl Pickens, WRPR 1992-99 .6887 530 13.0 75t 56 Cris Collinsworth, WR 1981-88 .6698 417 16.1 74t 36 Eddie Brown, WR 1985-91 .6134 363 16.9 86t 41 Damay Scott, WR 1994-2001 .5975 386 15.5 88t 36 14.5 62 37 T.J. Houshmandzadeh, WR/PR 2001-08 .5782 507 11.4 62 37 T.J. Houshmandzadeh, WR/PR 2001-08 .5782 507 11.4 62 37 T.J. Houshmandzadeh, WR/PR 2001-08 .5782 507 11.4 62 37 T.J. Houshmandzadeh, WR/PR 2001-3 .391 318	C.J. Uzomah, TE 2015-19	7 Jim Corbett, TE 1977-80 376 25 15.0 51 1 3 Ki-Jana Carter, RB 1995-99 375 52 7.2 35 1 7 Rod Sherman, WR/K 1968 374 31 12.1 27t 1 4 Antonio Chatman, WR/R 2006-09 365 43 8.5 25 1 9 Cody Core, WR 2016-18 360 30 12.0 50 1 3 Craig Yeast, WR/PR 1999-2000 321 27 11.9 27 0 Jeremi Johnson, FB 2003-09 310 61 5.1 27t 6 1 Ira Hillary, WR/PR 1998-89 303 27 11.2 31 2 9 Kevin Walter, WR 2003-05 296 30 9.9 33 1 9 Daniel Coats, TE/FB 2007-10 291 30 9.7 25 0 9 Brian Milne, FB 1996-99 291 52 5.6 20 0 9 Rex Burkhead, RB 2013-16 288 34 8.5 27 1 4 Craig Thompson, TE 1992-93 281 36 7.8 32 3 1 Jim Riggs, TE 1987-92 274 37 7.4 21 0 1 Fred Willis, RB 1971-72 269 33 8.2 29 0 1 Warren McVea, WR/KOR 1968 264 21 12.6 55t 2 2 J.P. Foschi, TE 2009-10 260 27 9.6 27 2 10 Damon Gibson, WR/PR 1998 258 13 46 25 2 1 Nick Luchey, FB/H-B 1999-2002 25 26 24 9.4 20 0 1 Ryan Hewitt, H-B 2014-17 20 22 0 2 Steve Broussard, RB 1994 218 34 6.4 25 0 1 James Wright, WR 2014-16 197 18 10.9 30 0 1 Ed Williams, RB 1989-900 199 36 5.5 14 0 1 James Wright, WR 2014-16 197 18 10.9 30 0 1 Craig Taylor, RB 1989-91 188 28 6.7 20 3
PLAYER, POS., YEARS YDS REC AVG LG TL Chad Johnson, WR 2001-10 10,783 751 14.4 82t 66 A.J. Green, WR 2011-19 .8907 602 14.8 82t 63 Isaac Curlis, WR 1973-84 .7101 416 17.1 85t 53 Cris Collinsworth, WR 1981-88 .6698 417 16.1 74t 36 Eddie Brown, WR 1985-91 .6134 363 16.9 86t 41 Damay Scott, WR 1994-2001 .5975 386 15.5 88t 36 T.J. Houshmandzadeh, WR/PR 2001-08 .5782 507 11.4 62 37 Tim McGee, WR/KOR 1986-92 .94-95 .4703 282 16.7 78t 25 Rodney Holman, TE 1982-92 .4329 318 13.6 73t 34 Tony McGee, TE 1993-2001 .3795 299 12.7 54 20 Dan Ross, TE 1979-83, '85 .3004 263 12.2 41 16 <	C.J. Uzomah, TE 2015-19	7 Jim Corbett, TE 1977-80
PLAYER, POS., YEARS YDS REC AVG LG TL Chad Johnson, WR 2001-10 10,783 751 14.4 82t 66 A.J. Green, WR 2011-19	C.J. Uzomah, TE 2015-19	7 Jim Corbett, TE 1977-80 376
PLAYER, POS., YEARS YDS REC AVG LG TL Chad Johnson, WR 2001-10 10,783 751 14.4 82t 66 A.J. Green, WR 2011-19 .8907 602 14.8 82t 63 Isaac Curtis, WR 1973-84 .7101 416 17.1 85t 53 Carl Pickens, WRPR 1992-99 .6887 530 13.0 75t 55 Cris Collinsworth, WR 1981-88 .6698 417 16.1 74t 36 Eddie Brown, WR 1985-91 .6134 363 16.9 86t 41 Damay Scott, WR 1994-2001 .5975 336 15.5 88t 36 15.5 88t 41 20 37 11.4 62 37 11.4 62	C.J. Uzomah, TE 2015-19	7 Jim Corbett, TE 1977-80 376
PLAYER, POS., YEARS YDS REC AVG LG TL Chad Johnson, WR 2001-10 10,783 751 14.4 82t 66 A.J. Green, WR 2011-19	C.J. Uzomah, TE 2015-19	7 Jim Corbett, TE 1977-80
PLAYER, POS., YEARS YDS REC AVG LG TL Chad Johnson, WR 2001-10 10,783 751 14.4 82t 66 A.J. Green, WR 2011-19	C.J. Uzomah, TE 2015-19	7

CAll-time individual stats — receiving yards, cont.	Colin Cochart, TE 2011 Jeff Hill, WR 1994-96 Jake Fisher, OT/H-B 2015-18 David Frisch, TE 1993-94 Milt Stegall, WR/KOR 1992-94 Tommie Smith, WR 1969 Mark Walton, RB 2018 Jordan Franks, TE 2018 Brian Hill, RB 2017 Derek Ware, TE 1995 Marc Logan, RB 1987-88 Jack Novak, TE 1975 Skyler Green, WR 2007 Shane Garrett, WR 2007 Shane Garrett, WR 2009-10 Mike Levenseller, WR 1979-80 Drew Sample, TE 2019 John Garrett, WR 1989 Tim George, WR 1973 Dana Wright, RB 1987 Wade Russell, TE 1987 Chris Pressley, FB 2010-13 Greg Meehan, WR 1987 Mike Dingle, RB 1991-92 Bernard Jackson, S/CB/KOR 1972-7 Jeff Thomason, TE 1992-93 Kevin Brock, TE 2014 Cliff Russell, WR/KOR 2004 John Holifield, RB 1988-89 Ed Marshall, WR 1971 Stanley Morgan, WR 2019 Anthony Munoz, OT 1988-92 Andre White, TE 1968 Matt Lengel, TE 2018 Ryan Benjamin, RB 1993 Mario Alford, WR 2015	44 4 11.0 18 0 43 2 21.5 31 0 43 6 7.2 12 0 43 4 10.8 13 1 41 1 41.0 41 0 41 5 8.2 24 0 37 2 18.5 32 0 36 2 18.0 34 0 36 2 18.0 21 0 34 5 6.8 18 0 34 5 6.8 18 0 34 1 5 6.8 18 0 34 2 17.0 19 0 32 3 10.7 13 0 30 3 10.0 14 0 32 3 10.7 13 0 30 3 10.0 14 0 29 2 14.5 18 0 29 2 14.5 18 0 28 4 7.0 11 0 27 2 13.5 23 1 26 5 5.2 9 1 27 2 13.5 23 1 26 5 5.2 9 1 27 2 13.5 23 1 28 2 14.0 19 0 28 4 7.0 11 0 27 2 13.5 23 1 26 5 5.2 9 1 27 2 13.5 23 1 28 2 14.0 19 0 28 4 7.0 11 0 27 2 13.5 23 1 26 5 5.2 9 1 27 2 13.5 23 1 28 2 14.0 19 0 28 4 7.0 11 0 27 2 13.5 23 1 26 5 5.2 9 1 27 2 13.5 23 1 28 2 14.0 19 0 28 4 7.0 11 0 27 2 13.5 23 1 28 2 14.0 19 0 28 4 7.0 11 0 27 2 13.5 23 1 28 2 14.0 19 0 28 4 7.0 11 0 27 2 13.5 23 1 28 2 14.0 19 0 28 4 7.0 11 0 27 2 13.5 23 1 28 2 14.0 19 0 28 4 7.0 11 0 27 2 13.5 23 1 28 2 14.0 19 0 28 9.0 14 0 29 2 1 20 22 0 20 22 4 5.5 10 0 21 1 21.0 21 0	Estes Banks, RB 1968 Kirk McMullen, TE 2001 Ken Riley, CB 1969-83 Andy Dalton, QB 2011-19 Don Kem, TE 1984-85 Clem Turner, RB 1969 Cethan Carter, TE/H-B 2017-19 Alex Smith, TE 2013-14 Melvin Tuten, OT/TE 1995-96. John Farley, RB 1984 Nate Lawrie, TE 2007-08 Bill Peterson, LB 1968-72 Al Chandler, TE 1973-74 Curtis Keaton, RB/KOR 2000-01 Mike Kelly, TE 1970-72 David McCluskey, RB 1987 Michael Blair, FB 1998 Akili Smith, QB 1999-2002 Drew Buie, WR 1972 Marcus Maxwell, WR 2007-08 Sam Wyche, QB 1968-70 Brian Blados, G/OT 1984-91 Larry Johnson, RB 2009 Rece Morrison, RB 1972-73 Bob Johnson, C 1968-79 Willie Shelby, RB/KOR/PR 1976-77 Scottie Graham, RB 1997 Andrew Whitworth, OT/G 2006-16 Jim Hargrove, RB 1981 Champ Henson, RB 1975 Ryan Fitzpatrick, QB 2007-08 Sedrick Shaw, RB 1999 David Klingler, QB 1992-95 Nathan Poole, RB 1979-80	15
	ALL-TIME	PUNTING		
Order based on punting average. Updated througi Players active with Bengals as of July 21, 2020 ar		Brad Costello, P 1998-99 Jeff Hayes, P 1986		30.06 4 1 73 1 29.71 3 11 52 2
PLAYER, POS., YEARS NO YDS AVG RET YDS	*NET TB IN-20 LG BLK. 40.00 67 296 75 4	PLAYER, POS., YEARS Mike Nugent, K 2010-16 Greg Horne, P 1987. Shawn Powell, P 2013 Terry Swanson, P 1969 Doug Dressler, RB 1970-74. Chris Bahr, K 1976-79 Travis Dorsch, P/K 2002 Boomer Esiason, QB 1984-92, '97 Jim Breech, K 1980-92 Ron Lamb, RB 1968-71 Fletcher Smith, CB/S/P 1968-71 Rex Keeling, P 1968 Horst Muhlmann, K 1969-74. Doug Pelfrey, K 1993-99 Neil Rackers, K 2000-02 * NOTE: Net punting average was no	19 759 39.95 10 71 .7 268 38.29 2 25 12 459 38.25 — — .1 34 34.00 — — .6 196 32.67 2 -1 .5 162 32.40 3 153 .4 120 30.00 1 12 14 409 29.21 2 21 .1 29 29.00 — — .6 170 28.33 — — .6 170 28.33 — — .2 38 1900 — — .3 56 18.67 0 0 .3 49 16.33 1 4	*NET TB IN-20 LG BLK. 40.00 0 0 43 0 32.00 4 2 57 0 34.71 0 3 52 0 1 55 0 0 34 0 29.50 1 4 45 0 1.80 0 0 46 0 27.00 0 2 41 0 20.57 5 5 43 0 0 29 0 0 45 0 0 35 0 0 38 1 18.67 0 0 27 0 8.33 1 1 32 0
Scott Fulhage, P 1987-8896 3840 40.00 55 436			ot an official NFL statistic until 1976.	
Order based on return average. Updated through 2019 season. Players active with Bengals as of July 21, 2020 are listed in bold. 50 OR MORE PUNT RETURNS PLAYER, POS., YEARS NO FC YDS AVG LG TD Adam Jones, CB/PR/KOR 2010-17 Adam Jones, CB/PR/KOR 2010-17 Adam Jones, CB/PR/KOR 2010-17 Adam Jones, CB/PR/KOR 2010-17 Adam Jones, CB/PR/KOR 2010-17 Adam Jones, CB/PR/KOR 2010-10 Adam Jones, CB/PR/KOR 2010-10 Adam Jones, CB/PR/ROR 1983-89 Adam Jones, CB/PR/ROR 1983-89 Adam Jones, CB/PR 1994-98 Bold 1381 Bold	Antonio Chatman, WR/PR 2006-09. Lyle Blackwood, S/PR 1973-75 Dennis Law, WR/PR 1978	37 8 164 4.43 31 0 25 4 106 4.24 17 0 PUNT RETURNS NO FC YDS AVG LG TD 1 2 41 41.00 41 0 1.1 0 38 38.00 35 0 2 4 51 25.50 40 0 5 1 58 11.60 34 0 1.1 5 11 11.00 11 0 4 4 4 210.50 15 0 24 3 204 8.50 34 0 24 3 204 8.50 34 0 24 3 204 8.50 34 0 25 9 9.67 13 0 26 10 10 10 10 10 10 10 10 10 10 10 10 10	Skyler Green, WR 2007 Bryan Hicks, S 1980-84. Darryl Williams, S 1992-95, 2000-01. Marvin Cobb, S 1975-79 Speedy Thomas, WR 1969-72 Ken Brown, WR 1987. Willie Jackson, WR 1998-99 Don Bass, WR/TE 1978-81. Sandy Durko, S 1970-72 Dave Lewis, P/QB 1970-73 Paul Robinson, RB/KOR 1968-72. Jerry Anderson, S 1977. Greg Bright, S 1980-81. Scott Burk, S 1979. Andre Caldwell, WR/KOR 2008-11 Al Coleman, S 1969-71. Darqueze Dennard, CB 2014-19 John Guillory, DB 1969-70. William Jackson III, CB 2016-19 Lynn James, WR 1990-19. Roger Jones, CB 1994-96. Marcello Simmons, CB 1993 Fletcher Smith, CB/S/P 1968-71. Reggie Williams, LB 1976-89. Tyler Boyd, WR 2016-19 Louis Breeden, CB 1977-87. James Hundon, WR 1996-99. Thomas Bailey, WR 1995 Nate Clements, CB/S 2011-12. Jack Gehrke, WR 1969 Robert Jackson, S 1981-87, 89 Jeff Query, WR 1992-95.	1 0 4 4.00 4 0 1 1 0 4 4.00 4 0 1 1 0 4 4.00 4 0 1 1 0 4 4.00 4 0 1 5 5 19 3.80 7 0 1 2 17 45 3.75 12 0 5 3 16 3.20 10 0 2 1 6 3.00 8 0 3 0 8 2.67 7 0 6 11 14 2.33 7 0 1 2 2 2.00 2 0 2 0 1 0.50 1 0 1 0 0 0.00 0 0 1 1 0 0 0.00 0 0 1 1 0 0 0.00 0 0 1 1 0 0 0.00 0 0 1 0 0 0 0 0 0 1 0 0 0 0 0 0 1 0 0 0 0

	ALL-TIME KICKOFF	RETURNS		
Order based on return average. Updated through 2019 season.	John Guillory, DB 1969-708	170 21.25 28 0	James Johnson, RB 20081	13 13.00 13 0
Players active with Bengals as of July 21, 2020 are listed in bold.	Steve Holden, WR 1977	42 21.00 24 0 461 20.95 31 0	Jeff Query, WR 1992-951 Doug Dressler, RB 1970-748	13 13.00 13 0 100 12.50 22 0
50 OR MORE KICKOFF RETURNS	Lynn James, WR 1990-919	186 20.67 43 0	Nick Luchey, FB/H-B 1999-2002, '05 13	161 12.38 24 0
PLAYER, POS., YEARS NO YDS AVG LG TD Adam Jones, CB/PR/KOR 2010-17	Jess Phillips, RB/DB 1968-726 Dana Wright, RB 198713	124 20.67 31 0 266 20.46 30 0	Jim Browner, S 1979-808 Louis Breeden, CB 1977-871	97 12.13 26 0 12 12.00 12 0
Alex Erickson, WR/PR/KOR 2016-19 105 2601 24.77 84 0	Corey Sawyer, CB/PR 1994-9815 James Hundon, WR 1996-9920	305 20.33 33 0 406 20.30 31 0	M.L. Harris, TE 1980-851 Ron Hunt, OT 1976-782	12 12.00 12 0 24 12.00 17 0
Lemar Parrish, CB/PR/KOR 1970-7761 1504 24.66 95t 1 Tremain Mack, S/CB/KOR 1997-2000146 3583 24.54 99t 2	Charlie Davis, RB 1974-7512	243 20.25 28 0	Jim Riggs, TE 1987-923	35 11.67 15 0
Bernard Scott, RB/KOR 2009-1373 1787 24.48 96t 1 Glenn Holt, WR/KOR 2006-08122 2961 24.27 100t 1	Fred Willis, RB 1971-724 John Simmons, CB/PR/KOR 1981-8617	81 20.25 32 0 342 20.12 36 0	Tony Davis, RB/PR 1976-78	114 11.40 21 0 34 11.33 17 0
Brandon Tate, WR/KOR/PR 2011-15145 3517 24.26 71 0	Stepfret Williams, WR 19981 Rudi Johnson, RB 2001-0719	20 20.00 20 0 379 19.95 42 0	Boobie Clark, FB 1973-78 1 Jeff Cothran, FB 1994-96 1	11 11.00 11 0 11 11.00 11 0
Bernard Jackson, S/CB/KOR 1972-7696 2298 23.94 62 0 Tab Perry, WR/KOR 2005-07	Harold Green, RB 1990-959	179 19.89 31 0	Guy Dennis, G 1969-721	11 11.00 11 0
Brandon Bennett, RB/KOR 1998-2003109 2498 22.92 94t 1 David Dunn, WR/KOR 1995-98104 2361 22.70 90t 1	Lenvil Elliott, RB 1973-7820 Don Bass, WR/TE 1978-817	395 19.75 46 0 138 19.71 33 0	Pete Johnson, FB 1977-831 Wayne McClure, LB 1968, '701	11 11.00 11 0 11 11.00 11 0
Mike Martin, WR/PR/KOR 1983-8975 1643 21.91 45 0	Chris Perry, RB/KOR 2004-0821 Ryan Benjamin, RB 19934	412 19.62 36 0 78 19.50 24 0	Dennis Randall, DE 1968 1 Eric Kattus, TE 1986-91 3	11 11.00 11 0 32 10.67 13 0
Tim McGee, WR/KOR 1986-92, '94-9558 1249 21.53 94 0 Eric Ball, FB/KOR 1989-94115 2474 21.51 48 0	Rex Burkhead, RB 2013-166	114 19.00 26 0	Mike Barber, WR 1990-922	21 10.50 14 0
David Verser, WR/KOR 1981-84	Derrick Fenner, RB 1992-942 Steve Kreider, WR 1979-861	38 19.00 19 0 19 19.00 19 0	Craig Taylor, RB 1989-912 Giovani Bernard, RB 2013-195	21 10.50 16 0 52 10.40 14 0
Stanford Jennings, RB/KOR 1984-90136 2752 20.24 98t 1	Brian Leonard, RB 2009-122 Carl Zander, LB 1985-911	38 19.00 24 0 19 19.00 19 0	Lorenzo Neal, FB 2001-02	52 10.40 17 0 20 10.00 20 0
25-49 KICKOFF RETURNS	Damon Griffin, WR/PR 1999-200023	425 18.48 42 0	Stan Fritts, RB 1975-761	10 10.00 10 0
PLAYER, POS., YEARS NO YDS AVG LG TD	Dave Lewis, P/QB 1970-73	55 18.33 27 0 128 18.29 23 0	Kimo von Oelhoffen, NT/DT 1994-99 1 Reggie Kelly, TE 2003-10	10 10.00 10 0 68 9.71 15 0
Jeff Hill, WR 1994-96	Phil Spiller, S 19685 Daniel Coats, TE/FB 2007-101	91 18.20 28 0 18 18.00 18 0	Ki-Jana Carter, RB 1995-991 Greg Meehan, WR 1987	9 9.00 9 0 9 9.00 9 0
Paul Robinson, RB/KOR 1968-7240 924 23.10 74 0 Cliff Russell, WR/KOR 200439 872 22.36 40 0	Rickey Dixon, DB 1988-921	18 18.00 18 0	Brock Gutierrez, C/G 1996-20023	26 8.67 11 0
Eric Bieniemy, RB/KOR 1995-9847 1044 22.21 102t 1	Gunnard Twyner, WR 19974 Mitchell Price, CB/PR 1990-9317	72 18.00 24 0 302 17.76 33 0	Tony Stewart, TE 2002-06	43 8.60 13 0 17 8.50 10 0
Andre Caldwell, WR/KOR 2008-1145 956 21.24 43 0 T.J. Houshmandzadeh, WR/PR 2001-0833 700 21.21 44 0	Quan Cosby, WR/PR 2009-1016	283 17.69 31 0	Jerome Simpson, WR 2008-111	8 8.00 8 0
Ray Griffin, CB/KOR 1978-8440 833 20.83 39 0	Estes Banks, RB 1968	88 17.60 25 0	Steve Tovar, LB 1993-971 Chris Pressley, FB 2010-13	15 7.50 8 0
Essex Johnson, RB/PR/KOR 1968-7536 649 20.81 51 0 Curtis Keaton, RB/KOR 2000-0148 991 20.65 64 0	Bryan Hicks, S 1980-845 Richard Carey, CB 19896	87 17.40 21 0 104 17.33 23 0	Larry Kinnebrew, FB 1983-871 Marco Battaglia, TE 1996-012	7 7.00 7 0 13 6.50 8 0
Rodney Tate, RB 1982-8327 532 19.70 55 0 Cleotha Montgomery, RB/KOR/PR 198044 843 19.16 40 0	Leon Hall, CB 2007-153	52 17.33 29 0	Ron Simpkins, LB 1980-865	32 6.40 15 0
Patrick Robinson, WR/PR/KOR 199330 567 18.90 42 0	Lyle Blackwood, S/PR 1973-751 James Brooks, RB 1984-9124	17 17.00 17 0 408 17.00 37 0	Eddie Brown, WR 1985-91 1 Steve Bush, TE/FB/LS 1997-2000 3	6 6.00 6 0 18 6.00 8 0
Kenny Watson, RB 2003-08	Jo-Jo Heath, DB 19803 James Joseph, RB 19951	51 17.00 21 0 17 17.00 17 0	Ron Dugans, WR 2000-02 1 Greg Fairchild, G 1976-77 1	6 6.00 6 0 6 6.00 6 0
Milt Stegall, WR/KOR 1992-9426 446 17.15 39 0 Ira Hillary, WR/PR 1987-8927 433 16.04 29 0	Nathan Poole, RB 1979-808	136 17.00 24 0	Clem Turner, RB 19693	15 5.00 13 0
FEWER THAN 25 KICKOFF RETURNS	Rodney Holman, TE 1982-922 Carl Powell, DE 2003-05	33 16.50 18 0 33 16.50 20 0	Nate Clements, CB/S 2011-12 1 Tony McGee, TE 1993-01 1	4 4.00 4 0 4 4.00 4 0
PLAYER, POS., YEARS NO YDS AVG LG TD	Ed Williams, RB 1974-752 Shane Garrett, WR/KOR 1991-92	33 16.50 22 0 214 16.46 24 0	Troy Sadowski, TE 1994-962 Mohamed Sanu, WR 2012-151	7 3.50 7 0 2 2.00 2 0
Tommy Casanova, S/PR 1972-77	Steve Broussard, RB 19947	115 16.43 24 0	Matt Schobel, TE 2002-052	4 2.00 4 0
Willie Jackson, WR 1998-99	Ron Lamb, RB 1968-719 Jerry Anderson, S 19778	147 16.33 25 0 129 16.13 21 0	Glen Steele, DT/DE 1998-20031 Ted Vincent, DT 19781	2 2.00 2 0 2 2.00 2 0
Bill Peterson, LB 1968-72	Ostell Miles, RB 1992-9312 Jeremi Johnson, FB 2003-091	193 16.08 27 0 16 16.00 16 0	Eric Shaw, LB 1992-94	1 1.00 1 0 1 0.50 1 0
Ray Horton, CB 1983-885 128 25.60 49 0	Marc Logan, RB 1987-887	111 15.86 24 0	Cethan Carter, TE/H-B 2017-191	0 0.00 0 0
Mike Dingle, RB 1991-92	Craig Yeast, WR/PR 1999-200010 John Farley, RB 19846	156 15.60 29 0 93 15.50 32 0	Bruce Coslet, TE 1969-76 1 Brad Cousino, LB 1975 1	0 0.00 0 0 0 0.00 0 0
Antonio Ćhatman, WR/PR 2006-09	Vaughn Lusby, CB/PR 19796 Ken Brown, WR 19873	92 15.33 28 0 45 15.00 20 0	David Fulcher, S 1986-921 James Griffin, S 1983-851	0 0.00 0 0 0 0.00 0 0
Stanley Wilson, RB 1983-84, '86, '88	Marvin Cobb, S 1975-791	15 15.00 15 0	Harry Gunner, DE 1968-691	0 0.00 0 0
Darnay Scott, WR 1994-2001	Jim Corbett, TE 1977-801 Howie Kurnick, LB 1979-804	15 15.00 15 0 60 15.00 20 0	John Holifield, RB 1988-89	0 0.00 0 0 0 0.00 0 0
John McDaniel, WR 1974-77	Dennis Law, WR/PR 19782 Langston Moore, DT 20041	30 15.00 17 0 15 15.00 15 0	Bobby Kemp, S 1981-86 1 Saint Saffold, WR 1968 1	0 0.00 0 0 0 0.00 0 0
Rodney Heath, CB 1999-2001 22 22.00 22 0	Ross Browner, DE 1978-862	29 14.50 15 0	Gary Williams, WR 19841	0 0.00 0 0
Darius Phillips, CB 2018-1917 373 21.94 37 0 Damon Gibson, WR/PR 199817 372 21.88 30 0	Deltha O'Neal, CB 2004-072 Kendal Smith, WR 1989-907	29 14.50 15 0 100 14.29 20 0	Eric Thomas, CB 1987-92 1 Andre Collins, LB 1995-97 1	-1 -1.00 -1 0 -3 -3.00 -3 0
Joe Wilson, RB 1973	Cedric Peerman, RB 2010-1711 Laveranues Coles, WR 20091	157 14.27 26 0	Robert Jackson, S 1981-87, '890f Keiwan Ratliff, CB/PR 2004-07, '09-100f	$\begin{array}{cccccccccccccccccccccccccccccccccccc$
Clarence Chapman, CB 1980-81	Melvin Morgan, CB 1976-781	14 14.00 14 0 14 14.00 14 0	Rick Razzano, LB 1980-840f	0 — — 0
	ALL-TIME INTERC	EPTIONS		
Order based on total interceptions. Updated through 2019 season.	Barney Bussey, S/KOR 1986-9210	77 7.7 19 0	Takeo Spikes, LB 1998-20025	85 17.0 66t 1
Players active with Bengals as of July 21, 2020 are listed in bold.	Dre Kirkpatrick, CB 2012-1910	175 17.5 101 2 64 6.4 21 0	Odell Thurman, LB 2005	59 11.8 30t 1 46 11.5 25 0
PLAYER, POS., YEARS NO YDS AVG LG TD	Jim LeClair, LB 1972-83	163 18.1 58 0	Michael Johnson, DE/LB 2009-13, '15-184	32 8.0 22t 1
Ken Riley, CB 1969-83	Lewis Billups, CB 1986-919 James Griffin, S 1983-859	86 9.6 29 0 214 23.8 57t 3	Greg Myers, S/PR 1996-99	35 8.8 25 0 70 17.5 39t 2
David Fulcher, S 1986-92	Artrell Hawkins, CB 1998-20039	157 17.4 102t 1 92 10.2 28 0	Darius Phillips, CB 2018-194 Sam Shade, S 1995-98	82 20.5 28 0 54 13.5 32 0
Lemar Parrish, CB/PR/KOR 1970-7725 354 14.2 65t 4	George Iloka, S 2012-179 Bernard Jackson, S/CB/KOR 1972-769	114 12.7 34 0	Doug Adams, LB 1971-743	44 14.7 19 0
Reggie Nelson, S 2010-1523 333 14.5 75t 1 Tory James, CB 2003-0621 171 8.1 31 0	Bobby Kemp, S 1981-869 Fletcher Smith, CB/S/P 1968-719	53 5.9 26 0 100 11.1 29 0	Leo Barker, LB 1984-91	36 12.0 29 0 22 7.3 17 0
Tommy Casanova, S/PR 1972-7717 276 16.2 33t 2	Madieu Williams, S/CB 2004-079	126 14.0 51t 1	Tom Carter, CB 1999-20013	40 13.3 30 0
Deltha O'Neal, CB 2004-07	Chris Crocker, S 2008-138 Bo Harris, LB 1975-827	153 19.1 32t 1 168 24.0 62t 1	Nate Clements, CB/S 2011-123 John Copeland, DE/DT 1993-2000	26 8.7 21 0 19 6.3 12 0
Al Beauchamp, LB 1968-75	Rey Maualuga, LB 2009-167 Steve Tovar, LB 1993-977	102 14.6 47 0 69 9.9 24 0	Darqueze Dennard, CB 2014-19	119 39.7 89t 1 45 15.0 22 0
Kevin Kaesviham, S/CB 2001-0615 101 6.7 29 0	Jessie Bates III, S 2018-196	75 12.5 21t 1	Robert Geathers, DE/LB 2004-143	68 22.7 36t 1
Eric Thomas, CB 1987-92	Rickey Dixon, DB 1988-92	122 20.3 47 0 40 6.7 24 0	Kenny Graham, S 1970	31 10.3 31 0 14 4.7 12 0
Johnathan Joseph, CB 2006-10	Chinedum Ndukwe, Ś 2007-10	65 10.8 44 0 46 7.7 34 0	Rodney Heath, CB 1999-2001	72 24.0 58t 1 53 17.7 46 0
Marvin Cobb, S 1975-7913 240 18.5 52t 1	Bracey Walker, S 1994-966	91 15.2 35 0	Brandon Johnson, LB 2008-113	47 15.7 35 0
Adam Jones, CB/PR/KOR 2010-17	Mike Brim, CB 1993-955 Vontaze Burfict, LB 2012-185	146 29.2 49 1 82 16.4 47 0	Louis Oliver, S 1994	36 12.0 19 0 3 1.0 3 0
James Francis, LB 1990-98 11 205 18.6 66t 3 Ray Griffin, CB/KOR 1978-84 11 305 27.7 96t 3	Glenn Cameron, LB 1975-85	58 11.6 27 0 128 25.6 63t 1	Jess Phillips, RB/DB 1968-723 Keiwan Ratliff, CB/PR 2004-07, '09-103	26 8.7 23 0 52 17.3 35 0
Dick Jauron, S 1978-8111 104 9.5 24t 1	Bobby Hunt, S 1968-695	81 16.2 27 0	Carl Zander, LB 1985-913	33 11.0 18 0
Corey Sawyer, CB/PR 1994-9811 163 14.8 61 1 Brian Simmons, LB 1998-200611 169 15.4 51t 2	Terence Newman, CB 2012-14	11 2.2 9 0 39 7.8 17 0	Ken Avery, LB 1969-74	11 5.5 11 0
Darryl Williams, S 1992-95, 2000-0111 289 26.3 97t 2	Vincent Rey, LB 2010-185	47 9.4 25t 1	Lyle Blackwood, S/PR 1973-752	44 22.0 40 0

(All-time individual stats — interceptions, cont.)					Greg Bright, S 1980-811	5	5.0	5	0	Corey Lynch, S 2008	6	6.0	6	0
· ·					Jim Browner, S 1979-801	15	15.0	15	0	Tremain Mack, S/CB/KOR 1997-20001		29.0	29	0
D	00	40.0	40	^	Ross Browner, DE 1978-861	29	29.0	29	0	Ricardo McDonald, LB 1992-971	0	0.0	0	0
Preston Brown, LB 2018-192	20	10.0	18	0	Richard Carey, CB 19891	5	5.0	5	0	Michael Myers, DT 20071	0	0.0	0	Ü
Chris C. Carter, S 2000-012	16	8.0	10	0	Al Coleman, \$ 1969-711	15	15.0	15	0	Tom Nelson, S 2009-10	2	2.0	2	Ü
Andre Collins, LB 1995-972	3	1.5	3	0	Ricky Davis, S 19751	26	26.0	26	0	Rob Niehoff, S 19871	19	19.0	19	0
Carlos Dunlap, DE 2010-192	30	15.0	16t	2	Chris Devlin, LB 1975-781	2	2.0	2	0	Ifeanyi Ohalete, S 20051	15	15.0	15	0
Mike Fuller, S/PR 1981-822	31	15.5	31	0	Tom Dinkel, LB 1978-83, '851	. 1	1.0	1	0	Carl Powell, DE 2003-051	-2	-2.0	-2	0
Harry Gunner, DE 1968-692	90	45.0	70t	1	Gerald Dixon, LB 1996-971	10	10.0	10	0	Ron Pritchard, LB 1972-771	0	0.0	0	0
William Jackson III, CB 2016-192	94	47.0	75t	1	Eddie Edwards, DE/DT 1977-881	2	2.0	2	0	Thomas Randolph, CB 19981	0	0.0	0	0
Roger Jones, CB 1994-962	47	23.5	30	1	Jordan Evans, LB 2017-191	7	7.0	7	0	Rick Razzano, LB 1980-841	11	11.0	11	0
Joe Kelly, LB 1986-892	31	15.5	25	0	Richard Fain, CB 19911	1	1.0	1	0	Terrell Roberts, CB 2003-041	6	6.0	6	0
Emmanuel Lamur, LB 2012-152	6	3.0	5	0	Jonathan Fanene, DE/DT 2005-111	45	45.0	45t	1	Adrian Ross, LB 1998-20031	11	11.0	11	0
Alonzo Mitz, DE 1991-922	11	5.5	8	0	Clayton Fejedelem, S 2016-191	5	5.0	5	0	Frostee Rucker, DE 2006-111	26	26.0	26	0
Melvin Morgan, CB 1976-782	64	32.0	64	0	Steve Foley, LB 1998-20021	1	1.0	1	0	KeiVarae Russell, CB 2016-171	0	0.0	0	0
Mitchell Price, CB/PR 1990-932	0	0.0	0	0	Oliver Gibson, DT/NT 1999-20031	6	6.0	6	0	Dane Sanzenbacher, WR 2013-141	6	6.0	6	0
Keith Rivers, LB 2008-112	39	19.5	39	0	Alan Grant, CB 19931	17	17.0	17	0	Jeff Schuh, LB 1981-851	0	0.0	0	0
Mark Roman, CB/S 2000-032	1	0.5	1	0	David Grant, NT 1988-911	0	0.0	0	0	Josh Shaw, CB 2015-171	0	0.0	0	0
John Simmons, CB/PR/KOR 1981-862	43	21.5	43t	1	John Guillory, DB 1969-701	0	0.0	0	0	Ron Shumon, LB 19781	48	48.0	48	0
Daryl Smith, CB 1987-882	0	0.0	0	0	James Harrison, LB 20131	9	9.0	9	0	Pat Sims, DT 2008-12, '15-171	3	3.0	3	0
Justin Smith, DE 2001-072	28	14.0	21	0	Sherrill Headrick, LB 19681	0	0.0	0	0	Lamont Thompson, S 20021	4	4.0	4	0
Jimmy Turner, CB 1983-862	44	22.0	40	0	Kim Herring, S 2004-051	0	0.0	0	0	John Thornton, DT 2003-081	0	0.0	0	0
Nick Vigil, LB 2016-192	34	17.0	34	0	Bryan Hicks, S 1980-841	8	8.0	8	0	Morgan Trent, CB 2009-111	0	0.0	0	0
Leon White, LB 1986-912	43	21.5	22	0	Landon Johnson, LB 2004-071	2	2.0	2	0	B.W. Webb, CB 20191	1	1.0	1	0
Sheldon White, CB 19932	19	9.5	14	0	Dhani Jones, LB 2007-101	13	13.0	13	0	Leonard Wheeler, CB 1992-961	36	36.0	24	0
Solomon Wilcots, S/CB 1987-902	43	21.5	37	Ó	Ethan Kilmer, S 2006-081	52	52.0	52t	1	Marvin White, S 2007-08, '101	0	0.0	0	0
Robert Bean, CB 2000-011	0	0.0	0	0	Charlie King, CB 1968-691	32	32.0	32t	1	Wilson Whitley, DT 1977-82 1	2	2.0	2	0
Myron Bell, S 1998-991	5	5.0	5	Ō	Jevon Langford, DE 1996-011	0	0.0	0	Ó	Dan Wilkinson, DT/DE 1994-971	7	7.0	7	0
Roosevelt Blackmon, CB 1998-991	Õ	0.0	Ō	Ō	Chris Lewis-Harris, CB 2012-161	10	10.0	11	Ō	Roy Williams, S 2009-101	Ö	0.0	0	Ō
										•				

Order based on total sacks. Updated through 2019 season. Players active with Bengals as of July 21, 2020 are listed in bold.

Deligais as of July 21, 2020 are list	.cu III L	ioiu.
PLAYER, POS., YEARS	SKS	YDS
Eddie Edwards, DE/DT 1977-88	83.5	675.5
Carlos Dunlap, DE 2010-19		537.0
Geno Atkins, DT 2010-19	75.5	507.5
Reggie Williams, LB 1976-89	62.5	496.0
Ross Browner, DE 1978-86	59.0	508.0
Justin Smith, DE 2001-07		299.5
Michael Johnson, DE/LB 2009-13, '15-18	40.5	266.5
Tim Krumrie, NT 1983-94 Robert Geathers, DE/LB 2004-14	34.5	238.0
Robert Geathers, DE/LB 2004-14	34.0	223.0
James Francis, LB 1990-98	33.0	224.5
Gary Burley, DE 1975-83*		268.0
Coy Bacon, DE 1976-77Alfred Williams, LB/DE 1991-94	27.5	262.5
Dan Wilkinson, DT/DE 1994-97	26.5	176.0 165.5
John Copeland, DE/DT 1993-2000	25.0	150.0
Reinard Wilson, LB/DE 1997-2002	24.0	150.0
Brian Simmons, LB 1998-06	22.0	148.0
Jim Skow, DE 1986-89		180.0
Wallace Gilberry, DE 2012-16	20.0	137.5
Domata Peko, DT 2006-16	18.5	108.5
Daniel Stubbs, DE 1991-93	17.0	117.0
John Thornton, DT 2003-08	17.0	116.0
Bo Harris, LB 1975-82*	15.5	115.0
Emmanuel King, LB 1985-88	15.0	139.0
Jason Buck, DE 1987-90	14.5	115.0
Duane Clemons, DE 2003-05	14.5	99.5
Sam Hubbard, DE 2018-19	14.5	93.5
Carl Lawson, DE/LB 2017-19	14.5	100.0
Takeo Spikes, LB 1998-2002	14.5	119.0
Jonathan Fanene, DE/DT 2005-11	13.5	89.0
Ricardo McDonald, LB 1992-97	13.0	62.0
Oliver Gibson, DT/NT 1999-2003	12.0	67.5
Tony Williams, DT 2001-04		68.0
Barney Bussey, S/KOR 1986-92	11.5	93.5
Wilson Whitley, DT 1977-82	11.5	89.5
Antwan Odom, DE 2008-10	11.0	79.0
Michael Bankston, DE 1998-00	10.5	49.5
Steve Foley, LB 1998-2002	9.5	62.0
Darryl Williams, S 1992-95, 2000-01	9.5	79.0
Glen Collins, DE 1982-85	9.0	81.0
Natu Tuatagaloa, DE 1989-91		56.0
Vontaze Burfict, LB 2012-18		64.0 44.0
Chris Crocker, S 2008-13 Gerald Dixon, LB 1996-97	ō.ɔ	44.U 55.5
David Fulcher. S 1986-92		74.5
David I dictiet, G 1900-92	0.5	74.0

	Α	45	Ш
D	avid Grant, NT 1988-91	8.5	67
	m LeClair, LB 1972-83*		84
M	ike St. Clair, DE 1980-82	8.0	67
C	arl Zander, LB 1985-91	8.0	73
С	hinedum Ndukwe, S 2007-10	7.5	62
Aı	ndre Collins I B 1995-97	7.0	40
Fı	rostee Rucker, DE 2006-11	7.0	49
Pa	at Sims, DT 2008-12, '15-17	7.0	40
St	teve Tovar, LB 1993-97	7.0	39
G	teve Tovar, LB 1993-97 lenn Cameron, LB 1975-85*	6.0	48
С	ory Hall, S 1999-2002	6.0	38
K	evin Kaesviharn, , S/CB 2001-06	6.0	37
Vi	incent Rey, LB 2010-18	6.0	44
Je	eff Schuh, LB 1981-85	6.0	52
Le	eon White, LB 1986-91on N. Carpenter, DT/DE 1970-76*	6.0	45
K	on N. Carpenter, D1/DE 19/0-/6*	5.5	54
	evin Hardy, LB 2003-04		29
M	like Hammerstein, DE/NT 1986-90	5.5	42
ט	hani Jones, LB 2007-10	5.5	37
5	kip McClendon, DE 1987-91	5.5	54
K	eggie Nelson, S 2010-15	5.5	47 33
2	am Shade, S 1995-98lyde Simmons, DE 1998	5.0	37
L/S	imo von Oelhoffen, NT/DT 1994-99	5.U	32
IV.	/ill Clarke, DE 2014-16	4.5	16
	om Dinkel, LB 1978-83, '85		32
ח	avid Pollack, LB 2005-07	4.5	34
R	ryan Robinson, DE/DT 2005-07ryan Robinson, DE/DT 2005-07	4.5	25
R	on Simpkins, LB 1980-86	4.5	3
10	ouis Breeden, CB 1977-87	4.0	36
B	obby Kemp, S 1981-86	4.0	23
R	ey Maualuga, LB 2009-16	4.0	18
La	amar Rogers, DE 1991-92	4.0	28
K	eith Rucker, DT 1994-95	4.0	20
M	adieu Williams. S/CB 2004-07	4.0	23
A	ndrew Billings, DT 2016-19	3.5	27
В	randon Johnson, LB 2008-11	3.5	16
La	andon Johnson, LB 2004-07	3.5	26
R	oger Jones, CB 1994-96	3.5	24
Je	evon Langford, DE 1996-2001	3.5	25
	anny Lawson, LB 2011-12		22
C	arl Powell, DE 2003-05	3.5	20
	orey Sawyer, CB/PR 1994-98		33
	len Steele, DT/DE 1998-2003		27
Le	eo Barker, LB 1984-91	3.0	33
R	ogers Beckett, S 2003-04	3.0	24
М	yron Bell, S 1998-99	3.0	22
C	anute Curtis, LB 1997-2002	3.0	17
D	arqueze Dennard, CB 2014-19	3.0	(
G	uy Frazier, LB 1981-84	3.0	29

ALL-TIME SACKS 8.5 67.5 Alex Gordon, LB 1991-93				• •	
8.5 84.0 Artrell Hawkins, CB 1998-2003 3.0 21.0 8.0 67.0 Joe Kelly, LB 1986-89 3.0 15.0 8.0 73.0 Dro Kirkpatrick, CB 2012-19 3.0 12.0 7.5 62.5 Mack Mitchell, DE 1979 3.0 14.0 7.0 40.0 Alonzo Mitz, DE 1991-92 3.0 23.5 7.0 40.5 Adrian Ross, LB 1998-03 3.0 19.0 7.0 39.0 Artie Smith, DE 1994-96 3.0 12.0 6.0 48.0 Chris Smith, DE 1994-96 3.0 12.0 6.0 48.0 Chris Smith, DE 1994-98 3.0 24.0 6.0 30.0 Ramondo Stallings, DE 1994-98 3.0 24.0 6.0 30.0 Ramondo Thompson, DT 2012-16 3.0 25.0 6.0 30.0 Eric Thomas, CB 1987-92 3.0 28.0 5.5 5.5 5.0 Bill Berthusen, DE 1987-92 3.0 25.1 6.0 45.0 Bill Berthusen, DE 1987-92 <	A	LL-	ТІМІ	E SACKS	
8.5 84.0 Artrell Hawkins, CB 1998-2003 3.0 21.0 8.0 67.0 Joe Kelly, LB 1986-89 3.0 15.0 8.0 73.0 Dro Kirkpatrick, CB 2012-19 3.0 12.0 7.5 62.5 Mack Mitchell, DE 1979 3.0 14.0 7.0 40.0 Alonzo Mitz, DE 1991-92 3.0 23.5 7.0 40.5 Adrian Ross, LB 1998-03 3.0 19.0 7.0 39.0 Artie Smith, DE 1994-96 3.0 12.0 6.0 48.0 Chris Smith, DE 1994-96 3.0 12.0 6.0 48.0 Chris Smith, DE 1994-98 3.0 24.0 6.0 30.0 Ramondo Stallings, DE 1994-98 3.0 24.0 6.0 30.0 Ramondo Thompson, DT 2012-16 3.0 25.0 6.0 30.0 Eric Thomas, CB 1987-92 3.0 28.0 5.5 5.5 5.0 Bill Berthusen, DE 1987-92 3.0 25.1 6.0 45.0 Bill Berthusen, DE 1987-92 <		8.5	67.5	Alex Gordon I B 1991-93 3.0	15.0
8.0 67.0 Joe Kelly, LB 1986-89 3.0 15.0					
8.0 73.0 Dre Kirkpatrick, CB 2012-19 3.0 12.0 7.5 62.5 Mack Mitchell, DE 1979 3.0 14.0 14.0 Alonzo Mitz, DE 1991-92 3.0 9.0 7.0 40.5 Alonzo Mitz, DE 1991-92 3.0 9.0 7.0 40.5 Adrian Ross, LB 1998-03 3.0 19.0 7.0 40.5 Adrian Ross, LB 1998-03 3.0 19.0 6.0 48.0 Chris Smith, DE 1994-96 3.0 24.0 6.6 3.0 30.0 Ramondo Stallings, DE 1994-98 3.0 24.0 6.6 3.0 37.0 Eirc Thomas, CB 1987-92 3.0 28.0 6.0 44.0 Brandon Thompson, DT 2012-16 3.0 21.5 5.5 5.5 5.0 Shawn Williams, S 2013-19 3.0 7.0 8.0 5.5 5.5 5.0 Jorney Catchings, LB 1987 2.5 12.5 5.5 5.5 5.0 Jorney Catchings, LB 1987 2.5 12.5 12.5 5.5 5.5 5.5 5.0 Mark Roman, CB/S 2000-03 2.5 15.0 Mark Roman, CB/S 2000-03 2.5 15.0 Sam Adams, DT 2006 2.0 8.0 Lewis Billups, CB 1986-91 2.0 18.0 4.5 32.0 Thomas Howard, LB 2011-12 2.0 10.0 Ken Johnson, DE 1977* 2.0 21.0 James Harrison, LB 2013 2.0 2.0 7.0 Adam Jones, CB/PR/KOR 2010-17 2.0 7.0 4.0 36.0 Bo Orlando, S 1996-97 2.0 13.0 Keith Rivers, LB 2008-11 2.0 18.0 4.0 28.5 4.0 20.0 Mike White, DT 1979-80 2.0 16.0 4.0 28.5 4.0 10 Mike White, DT 1979-80 2.0 16.0 3.5 27.5 Jordan Evans, LB 2013-16 1.5 10.0 Dexter Jordan Evans, LB 2013-16 1.5 10.0 3.3 5 26.0 Margus Hunt, DE 2013-16 1.5 10.0 Dexter Jordan Evans, LB 2006-07 1.0 10.0 Keith Rivers, LB 2008-11 2.0 11.0 3.3 5 27.5 Jordan Evans, LB 2013-16 1.5 10.0 Dexter Jordan Evans, LB 2007-19 1.5 0.0 3.3 5 26.0 Margus Hunt, DE 2013-16 1.5 10.0 2.5 2.0 1.0 Christian Ringo, DT 2018-1 1.5 10.0 Dexter Jordan Evans, LB 2007-19 1.5 10.0 Christian Ringo, DT 2018-1 1.0 10.0 Christ C-Carter, S 2000-01 1.0 9.0 3.3 5 24.0 Christian Ringo, DT 2018-1 1.0 10.0 Christ C-Carter, S 2000-01 1.0 9.0 Kiki DeAyala, LB 2016-17 1.0 10.0 Kiki DeAyala, LB 2016-17 1.0 10.0 Kiki DeAyala, LB 2016-7 1.0 11.0 10.0 Kiki DeAyala, LB 2016-7 1.0 11.0 10.0 Kiki DeAyala, LB 2016-7 1.0 11.0 10.0 Kiki DeAyala, LB 2016-7 1.0 11.0 10.0 Kiki DeAyala, LB 2016-7 1.0 11.0 10.0 Kiki DeAyala, LB 2016-7 1.0 11.0 10.0 Kiki DeAyala, LB 2016-7 1.0 11.0 10.0 10.0 Kiki DeAyala, LB 2016-7 1.0 11.0 10.0 10.0 Kiki DeAyala, LB 2016-7 1.0 11.0 10.0					
7.5 62.5 Mack Mitchell, DE 1979 3.0 14.0 7.0 40.0 Alonzo Mitz, DE 1991-92 3.0 23.5 7.0 49.0 Elston Ridgle, DE 1992 3.0 29.0 7.0 40.5 Adrian Ross, LB 1998-03 3.0 19.0 6.0 48.0 Chris Smith, DE 2017 3.0 36.0 6.0 48.0 Chris Smith, DE 2017 3.0 26.0 6.0 38.0 Ramondo Stallings, DE 1994-98 3.0 24.0 6.0 30.0 Eric Thomas, CB 1987-92 3.0 28.0 6.0 40.0 Brandon Thompson, DT 2012-16 3.0 21.5 5.0 5.0 Shawn Williams, S 2013-19 3.0 7.0 6.0 45.0 Bill Berthusen, DE 1987 2.5 12.5 5.5 5.5 5.0 Jerry Boyarsky, NT 1982-85 2.5 27.5 5.5 5.5 29.0 Toney Catchings, LB 1987 2.5 12.5 5.5 5.5 37.0 Mark Roman, C					
7.0 49.0 Elston Ridgle, DE 1992 3.0 9.0 7.0 40.5 Adrian Ross, LB 1998-03 3.0 19.0 7.0 39.0 Artic Smith, DE 1994-96 3.0 36.0 6.0 48.0 Chris Smith, DE 2017 3.0 36.0 6.0 37.0 Eric Thomas, CB 1987-92 3.0 28.0 6.0 44.0 Brandon Thompson, DT 2012-16 3.0 21.5 6.0 52.0 Shawn Williams, S 2013-19 3.0 7.0 6.0 45.0 Bill Berthusen, DE 1987 2.5 12.5 6.5 5.5 54.0 Jerry Boyarsky, NT 1982-85 2.5 27.5 7.5 5.5 54.0 Jerry Boyarsky, NT 1982-85 2.5 27.5 7.5 5.5 54.0 Jerry Boyarsky, NT 1982-85 2.5 12.5 7.5 54.5 Sam Adams, DT 2006 2.0 8.0 8.5 54.5 Sam Adams, DT 2006 2.0 8.0 8.5 54.5 Sam Adams, DT 2006 2.0 8.0 8.5 54.5 Sam Adams, DT 2006 2.0 8.0 8.5 Sam Adams, DT 2006 2.0 8.0 8.5 Sam Adams, DT 2006 2.0 8.0 8.5 Sam Adams, DT 2006 2.0 8.0 8.5 Sam Adams, DT 2006 2.0 8.0 8.5 Sam Adams, DT 2006 2.0 8.0 8.5 Sam Adams, DT 2006 2.0 8.0 8.5 Sam Adams, DT 2006 2.0 8.0 8.5 Sam Adams, DT 2006 2.0 8.0 8.5 Sam Adams, DT 2006 2.0 8.0 8.5 Sam Adams, DT 2006 2.0 8.0 8.5 Sam Adams, DT 2006 2.0 8.0 8.0 Sam Adams, DT 2006 2.0 8.0 8.0 Sam Adams, DT 2006 2.0 8.0 8.0 Sam Adams, DT 2008-12 2.0 18.0 8.0 Sam Adams, DT 2008-12 2.0 18.0 8.0 Sam Adams, DT 2008-12 2.0 18.0 8.0 Sam Adams, DT 2008-12 2.0 18.0 8.0 Sam Adams, DT 2008-12 2.0 18.0 8.0 Sam Adams, DT 2008-12 2.0 18.0 8.0 Sam Adams, DT 2008-12 2.0 18.0 8.0 Sam Adams, DT 2008-12 2.0 18.0 8.0 Sam Adams, DT 2008-12 2.0 19.0 8.0 Sam Adams, DT 2008-12 2.0 19.0 8.0 Sam Adams, DT 2008-13 2.0 2.0 19.0 8.0 Sam Adams, DT 2008-13 2.0 2.0 19.0 8.0 Sam Adams, DT 2008-10 2.0 7.0 8.0 Sam Adams, DT 2008-10 2.0 7.0 8.0 Sam Adams, DT 2008-10 2.0 7.0 8.0 Sam Adams, DT 2008-10 2.0 7.0 8.0 Sam Adams, DT 2008-10 2.0 7.0 8.0 Sam Adams, DT 2008-10 2.0 7.0 8.0 Sam Adams, DT 2008-10 2.0 7.0 8.0 Sam Adams, DT 2008-10 2.0 7.0 8.0 Sam Adams, DT 2008-10 2.0 7.0 8.0 Sam Adams, DT 2008-10 2.0 7.0 8.0 Sam Adams, DT 2008-10 2.0 7.0 8.0 Sam Adams, DT 2008-10 2.0 7.0 8.0 Sam Adams, DT 2008-10 2.0 7.0 8.0 Sam Adams, DT 2008-10 2.0 7.0 8.0 Sam Adams, DT 2008-10 2.0 7.0 8.0 Sam Adams, DT 2008-10 2.0 7.0 8.0 Sam Adams, DT 2008-10 2.0 7.0 8.0 Sam A			40.0		
			49.0		9.0
6.0 48.0 Chris Smith, DE 2017 3.0 36.0 6.0 3.0 Ramondo Stallings, DE 1994-98 3.0 24.0 5.6 6.0 37.0 Eric Thomas, CB 1987-92 3.0 28.0 6.0 44.0 Brandon Thompson, DT 2012-16 3.0 21.5 5.0 5.0 5.0 Shawn Williams, S 2013-19 3.0 7.0 8.0 5.5 5.0 5.0 Jerry Boyarsky, NT 1982-85 2.5 27.5 7.5 5.5 5.0 Jerry Boyarsky, NT 1982-85 2.5 27.5 7.0 Jerry Boyarsky, NT 1982-85 2.5 12.5 12.5 12.5 12.5 12.5 12.5 12.5		7.0	40.5		19.0
Section Sect		7.0	39.0	Artie Smith, DE 1994-963.0	12.0
6.6.0 37.0 Eric Thomas, CB 1987-92 3.0 28.0 6.0 6.0 44.0 Brandon Thompson, DT 2012-16 3.0 21.5 6.0 52.0 Shawn Williams, S 2013-19 3.0 7.0 6.0 45.0 Bill Berthusen, DE 1987 2.5 12.5 5.5 5.5 54.0 Jerry Boyarsky, NT 1982-85 2.5 27.5 5.5 5.5 42.0 Tim Johnson, DT 1996 2.5 22.0 5.5 37.0 Mark Roman, CB/S 2000-03 2.5 15.0 5.5 54.5 Sam Adams, DT 2006 2.0 18.0 5.5 54.5 Sam Adams, DT 2006-07 2.0 18.0 5.0 33.0 Ahmad Brooks, LB 2006-07 2.0 18.0 5.0 37.0 Bob Brown, DT 1975-76** 2.0 21.0 4.5 16.5 Ray Horton, CB 1983-88 2.0 19.0 4.5 32.0 Thomas Howard, LB 2011-12 2.0 10.0 4.5 33.0 Tank Johnson, D		6.0	48.0		36.0
6.0 44.0 Brandon Thompson, DT 2012-16 3.0 21.5 6.0 52.0 Shawn Williams, S 2013-19 3.0 7.0 6.0 45.0 Bill Berthusen, DE 1987 2.5 12.5 12.5 5* 5.5 54.0 Toney Catchings, LB 1987 2.5 14.5 0.5 5.5 42.0 Tim Johnson, DT 1996 2.5 22.0 5.5 37.0 Mark Roman, CB/S 2000-03 2.5 15.0 5.5 54.5 Sam Adams, DT 2006 2.0 8.0 5.5 54.5 Sam Adams, DT 2006 2.0 8.0 5.5 54.5 Sam Adams, DT 2006 2.0 8.0 5.5 37.5 Bob Brown, DT 1975-76* 2.0 13.0 5.0 33.0 Ahmad Brooks, LB 2006-07 2.0 13.0 4.5 16.5 Ray Horton, CB 1983-88 2.0 19.0 4.5 32.0 Thomas Howard, LB 2011-12 2.0 10.0 4.5 34.0 Ken Johnson, DE 1971-77*		6.0	38.0	Ramondo Stallings, DE 1994-983.0	24.0
6.0 52.0 Shawn Williams, S 2013-19 3.0 7.0 Bill Berthusen, DE 1987 2.5 12.5 Jerry Boyarsky, NT 1982-95 2.5 27.5 5.5 54.0 Jerry Boyarsky, NT 1982-95 2.5 14.5 Toney Catchings, LB 1987 2.5 14.5 14.5 15.5 54.0 Jerry Boyarsky, NT 1982-96 2.5 22.0 Tim Johnson, DT 1996 2.5 22.0 Mark Roman, CB/S 2000-03 2.5 15.0 5.5 54.5 Sam Adams, DT 2006 2.0 8.0 5.5 37.0 Mark Roman, CB/S 2000-03 2.5 15.0 3.0 5.0 33.0 Ahmad Brooks, LB 2006-07 2.0 18.0 Ahmad Brooks, LB 2006-07 2.0 13.0 Bob Brown, DT 1975-76* 2.0 21.0 3.0 Home State Sta	ì	6.0	37.0	Eric Thomas, CB 1987-923.0	28.0
6.0 45.0 Bill Berthusen, DE 1987 2.5 12.5 12.5 55.5 54.0 Jerry Boyarsky, NT 1982-85 2.5 27.5 7.5 55.5 54.0 Jerry Boyarsky, NT 1982-85 2.5 27.5 7		6.0	44.0	Brandon Thompson, DT 2012-163.0	21.5
6* 5.5 54.0 Jerry Boyarsky, NT 1982-85 2.5 27.5 30 5.5 29.0 Toney Catchings, LB 1987 2.5 14.5 30 5.5 42.0 Tim Johnson, DT 1996 2.5 22.0 5.5 37.0 Mark Roman, CB/S 2000-03 2.5 15.0 5.5 54.5 Sam Adams, DT 2006 2.0 18.0 5.0 33.0 Ahmad Brooks, LB 2006-07 2.0 13.0 5.0 37.0 Bob Brown, DT 1975-76* 2.0 21.0 99 5.0 32.5 James Harrison, LB 2013 2.0 2.0 4.5 16.5 Ray Horton, CB 1983-88 2.0 19.0 4.5 32.0 Thomas Howard, LB 2011-12 2.0 10.0 4.5 34.0 Ken Johnson, DE 1971-77* 2.0 23.0 4.5 31.0 Adam Jones, CB/PR/KOR 2010-17 2.0 7.0 4.0 23.0 Keith Rivers, LB 2008-11 2.0 13.0 4.0 23.0 <t< td=""><td></td><td> 6.0</td><td>52.0</td><td>Shawn Williams, S 2013-193.0</td><td>7.0</td></t<>		6.0	52.0	Shawn Williams, S 2013-193.0	7.0
5.5 29.0 Toney Catchings, LB 1987 2.5 14.5 20.0 5.5 37.0 Mark Roman, CB/S 2000-03 2.5 15.0 5.5 37.0 Mark Roman, CB/S 2000-03 2.5 15.0 5.5 45.5 45.5 Sam Adams, DT 2006 2.0 8.0 Lewis Billups, CB 1986-91 2.0 18.0 Ahmad Brooks, LB 2006-07 2.0 13.0 5.0 33.0 Ahmad Brooks, LB 2006-07 2.0 13.0 Bob Brown, DT 1975-76* 2.0 21.0 James Harrison, LB 2013 2.0 19.0 45.5 16.5 Ray Horton, CB 1983-88 2.0 19.0 45.5 25.0 Thomas Howard, LB 2011-12 2.0 10.0 45.5 34.0 Ken Johnson, DE 1971-77* 2.0 23.0 Tank Johnson, DT 1970-10 2.0 7.0 4.5 34.0 Ken Johnson, DT 2009-10 2.0 7.0 4.5 34.0 Ken Johnson, DT 2009-10 2.0 7.0 4.0 36.0 Bo Orlando, S 1996-97 2.0 13.0 Keith Rivers, LB 2008-11 2.0 13.0 Keith Rivers, LB 2008-11 2.0 13.0 Keith Walker, LB 1988-92 2.0 11.0 Mike White, DT 1979-80 2.0 16.0 Jordan Willis, DE 2017-18 2.0 11.0 3.5 27.5 Vaughn Booker, DE 2000-02 1.5 8.0 Jordan Evans, LB 2017-19 1.5 0.0 Dexter Jackson, S 2006-08 1.5 7.5 Christian Ringo, DT 2018 1.5 12.5 3.5 25.0 Christian Ringo, DT 2018 1.5 12.5 3.5 25.0 Christian Ringo, DT 2018 1.5 12.5 3.5 24.0 Dexter Jackson, S 2006-08 1.5 13.0 Greg Bright, S 1980-81 1.0 10.0 Greg Bright, S 1980-81 1.0 10.0 Greg Bright, S 1980-81 1.0 10.0 Chris C. Carter, S 2000-01 1.0 9.0 3.0 22.5 Nate Clements, CB/S 2011-12 1.0 8.0 Kiki DeAyala, LB 1986-87 1.0 11.0 10.0		6.0	45.0	Bill Berthusen, DE 19872.5	
30 5.5 42.0 Tim Jónnson, ĎT 1996 2.5 22.0 5.5 5.5 37.0 Mark Roman, CB/S 2000-03 2.5 15.0 5.5 54.5 Sam Adams, DT 2006 2.0 8.0 5.5 47.5 Lewis Billups, CB 1986-91 2.0 18.0 5.0 33.0 Ahmad Brooks, LB 2006-07 2.0 13.0 99 5.0 32.5 James Harrison, LB 2013 2.0 2.0 4.5 16.5 Ray Horton, CB 1983-88 2.0 19.0 4.5 32.0 Thomas Howard, LB 2011-12 2.0 19.0 4.5 34.0 Ken Johnson, DE 1971-77* 2.0 23.0 4.5 31.0 Adam Jones, CB/PR/KOR 2010-17 2.0 7.0 4.0 36.0 Bo Orlando, S 1996-97 2.0 13.0 4.0 18.0 Nick Vigil, LB 2016-19 2.0 7.0 4.0 28.5 Kevin Walker, LB 1988-92 2.0 11.0 4.0 23.0 Jordan Willis, DE 2017-	ô*	5.5	54.0		
5.5 37.0 Mark Roman, CB/S 2000-03 2.5 15.0 5.5 54.5 Sam Adams, DT 2006 2.0 8.0 5.5 54.5 Sam Adams, DT 2006 2.0 8.0 5.5 47.5 Lewis Billups, CB 1986-91 2.0 18.0 5.0 37.0 Bob Brown, DT 1975-76* 2.0 13.0 99 5.0 32.5 James Harrison, LB 20113 2.0 2.0 4.5 16.5 Ray Horton, CB 1983-88 2.0 19.0 4.5 32.0 Thomas Howard, LB 2011-12 2.0 10.0 4.5 34.0 Ken Johnson, DE 1971-77* 2.0 20.0 10.0 4.5 31.0 Adam Jones, CB/PR/KOR 2010-17 2.0 7.0 4.5 31.0 Adam Jones, CB/PR/KOR 2010-17 2.0 7.0 4.0 23.0 Keith Rivers, LB 2008-11 2.0 13.0 4.0 23.0 Keith Rivers, LB 2008-11 2.0 13.0 4.0 23.0 Mike White, DT 1979-80			29.0		14.5
5.5 54.5 Sam Adams, DT 2006. 2.0 8.0 5.5 47.5 Lewis Billups, CB 1986-91. 2.0 18.0 5.0 33.0 Manda Brooks, LB 2006-07. 2.0 18.0 5.0 37.0 Bob Brown, DT 1975-76* 2.0 21.0 99 5.0 32.5 James Harrison, LB 2013. 2.0 2.0 4.5 16.5 Ray Horton, CB 1983-88. 2.0 19.0 4.5 32.0 Thomas Howard, LB 2011-12. 2.0 19.0 4.5 34.0 Ken Johnson, DE 1971-77* 2.0 23.0 4.5 31.0 Adam Jones, CB/PR/KOR 2010-17 2.0 7.0 4.0 36.0 Bo Orlando, S 1996-97. 2.0 13.0 4.0 23.0 Keith Rivers, LB 2008-11. 2.0 13.0 4.0 28.5 Kevin Walker, LB 1988-92. 2.0 11.0 4.0 28.5 Kevin Walker, LB 1988-92. 2.0 11.0 4.0 23.0 Jordan Willis, DE 2017-18. 2.0 </td <td></td> <td></td> <td>42.0</td> <td></td> <td>22.0</td>			42.0		22.0
5.5 47.5 Lewis Billups, CB 1986-91 2.0 18.0 5.0 33.0 Ahmad Brooks, LB 2006-07 2.0 13.0 5.0 37.0 Bob Brown, DT 1975-76** 2.0 21.0 99 5.0 32.5 James Harrison, LB 2013 2.0 2.0 4.5 16.5 Ray Horton, CB 1983-88 2.0 19.0 4.5 32.0 Thomas Howard, LB 2011-12 2.0 10.0 4.5 34.0 Ken Johnson, DE 1971-77* 2.0 23.0 4.5 31.0 Adam Jones, CB/PR/KOR 2010-17 2.0 7.0 4.5 31.0 Adam Jones, CB/PR/KOR 2010-17 2.0 7.0 4.0 36.0 Bo Orlando, S 1996-97 2.0 13.0 4.0 23.0 Keith Rivers, LB 2008-11 2.0 7.0 4.0 28.5 Kevin Walker, LB 1988-92 2.0 11.0 4.0 23.0 Jordan Willis, DE 2017-18 2.0 11.0 4.0 23.0 Jordan Willis, DE 2017-18 2.0<					15.0
5.0 33.0 Ahmad Brooks, LB 2006-07. 2.0 13.0 5.0 37.0 Bob Brown, DT 1975-76* 2.0 21.0 21.0 299 5.0 32.5 James Harrison, LB 2013 2.0 2.0 19.0 4.5 16.5 Ray Horton, CB 1983-88 2.0 19.0 19.0 4.5 32.0 Thomas Howard, LB 2011-12. 2.0 10.0 4.5 34.0 Ken Johnson, DE 1971-77* 2.0 23.0 10.0 4.5 34.0 Ken Johnson, DE 1971-77* 2.0 23.0 10.0 4.5 31.0 Adam Jones, CB/PR/KOR 2010-17 2.0 7.0 30.0 10.0 Keith Rivers, LB 2008-11 2.0 13.0 10.0 10.0 10.0 10.0 10.0 10.0 10					
99 5.0 32.5 James Harrison, LB 2013. 2.0 2.0 4.5 16.5 Ray Horton, CB 1983-88. 2.0 19.0 4.5 32.0 Thomas Howard, LB 2011-12. 2.0 10.0 4.5 34.0 Ken Johnson, DE 1971-77*. 2.0 23.0 4.5 25.0 Tank Johnson, DT 2009-10. 2.0 7.0 4.5 31.0 Adam Jones, CB/PR/KOR 2010-17. 2.0 7.0 4.0 36.0 Bo Orlando, S 1996-97. 2.0 13.0 4.0 18.0 Nick Vigil, LB 2016-19. 2.0 7.0 4.0 28.5 Kevin Walker, LB 1988-92. 2.0 11.0 4.0 20.0 Mike White, DT 1979-80. 2.0 16.0 4.0 23.0 Jordan Willis, DE 2017-18. 2.0 11.0 4.0 23.0 Jordan Willis, DE 2017-18. 2.0 11.0 4.0 23.0 Jordan Willis, DE 2017-19. 1.5 10.0 4.0 Jordan Willis, DE 2017-19. 1.5 10.0 4.0 23.0 Jordan Favans, LB 2017-19. 1.5 10.0 4.0 25.0 Margus Hunt, DE 2013-16. 1.5 10.0 4.0 Jordan Willis, DE 2013-16. 1.5 10.0 4.0 20.0 Margus Hunt, DE 2013-16. 1.5 10.0 4.0 20.0 Margus Hunt, DE 2018-16. 1.5 12.5 4.0 Dester Jackson, S 2006-08. 1.5 13.0 4.0 Torn Turnulty, LB 1996-99. 1.5 10.0 4.0 3.0 3.0 3.0 2.0 Christian Ringo, DT 2018. 1.0 10.0 4.0 3.0 13.0 24.0 Chris C. Carter, S 2000-01. 1.0 9.0 4.0 3.0 2.5 Nate Clements, CB/S 2011-12. 1.0 8.0 4.0 2.0 Kiki DeAyala, LB 1986-87. 1.0 10.0					
4.5 16.5 Ray Horton, CB 1983-88. 2.0 19.0 4.5 32.0 Thomas Howard, LB 2011-12. 2.0 10.0 4.5 34.0 Ken Johnson, DE 1971-77* 2.0 23.0 4.5 35.0 Johnson, DT 2009-10. 2.0 7.0 4.5 31.0 Adam Jones, CB/PR/KOR 2010-17. 2.0 7.0 4.0 36.0 Bo Orlando, S 1986-97. 2.0 13.0 4.0 23.0 Keith Rivers, LB 2008-11. 2.0 13.0 4.0 18.0 Nick Vigil, LB 2016-19. 2.0 7.0 4.0 28.5 Kevin Walker, LB 1988-92. 2.0 11.0 4.0 20.0 Mike White, DT 1979-80. 2.0 16.0 4.0 23.0 Jordan Willis, DE 2017-18. 2.0 11.0 3.5 27.5 Vaughn Booker, DE 2000-02. 1.5 8.0 3.5 24.0 Dexter Jackson, S 2006-08. 1.5 7.5 3.5 25.0 Christian Ringo, DT 2018. 1.5 12.			37.0		21.0
4.5 32.0 Thomas Howard, LB 2011-12 2.0 10.0 4.5 34.0 Ken Johnson, DE 1971-77* 2.0 23.0 4.5 25.0 Tank Johnson, DT 2009-10 2.0 7.0 4.5 31.0 Adam Jones, CB/PR/KOR 2010-17 2.0 7.0 4.0 36.0 Bo Orlando, S 1996-97 2.0 13.0 4.0 18.0 Nick Vigil, LB 2016-19 2.0 7.0 4.0 18.0 Nick Vigil, LB 2016-19 2.0 7.0 4.0 28.5 Kevin Walker, LB 1988-92 2.0 11.0 4.0 20.0 Mike White, DT 1979-80 2.0 16.0 4.0 23.0 Jordan Willis, DE 2017-18 2.0 11.0 3.5 27.5 Vaughn Booker, DE 2000-02 1.5 8.0 3.5 26.0 Margus Hunt, DE 2013-16 1.5 10.0 3.5 24.0 Dexter Jackson, S 2006-08 1.5 7.5 3.5 25.0 Christian Ringo, DT 2018 1.5 12.5					
4.5 34.0 Ken Johnson, DE 1971-77* 2.0 23.0 4.5 25.0 Tank Johnson, DT 2009-10. 2.0 7.0 4.5 31.0 Adam Jones, CB/PR/KOR 2010-17 2.0 7.0 4.0 36.0 Bo Orlando, S 1996-97. 2.0 13.0 4.0 18.0 Nick Vigil, LB 2016-19. 2.0 7.0 4.0 28.5 Kevin Walker, LB 1988-92. 2.0 11.0 4.0 20.0 Mike White, DT 1979-80. 2.0 16.0 4.0 23.0 Jordan Evans, LB 2017-18. 2.0 11.0 3.5 27.5 Vaughn Booker, DE 2000-02. 1.5 8.0 3.5 16.5 Jordan Evans, LB 2017-19. 1.5 0.0 Margus Hunt, DE 2013-16. 1.5 10.0 3.5 26.0 Margus Hunt, DE 2013-16. 1.5 10.0 3.5 25.0 Christian Ringo, DT 2018. 1.5 12.5 3.5 20.0 Odell Thurman, LB 2005. 1.5 13.0 3.5 20.5 Tom Tumulty, LB 1996-99. 1.5 10.0 3.0 3.0 3.0 3.0 Greg Bright, S 1980-81. 1.0 10.0 3.0 3.0 24.0 Kiki DeAyala, LB 2011-12. 1.0 8.0 3.0 17.0 Karlos Dansby, LB 2011-12. 1.0 8.0 3.0 17.0 Karlos Dansby, LB 2016. 1.0 0.0				Ray Horton, CB 1983-882.0	
4.5 25.0 Tank Johnson, DT 2009-10. 2.0 7.0 4.5 31.0 Adam Jones, CB/PR/KOR 2010-17 2.0 7.0 4.0 36.0 Bo Orlando, S 1996-97 2.0 13.0 4.0 23.0 Keith Rivers, LB 2008-11 2.0 13.0 4.0 18.0 Nick Vigil, LB 2016-19 2.0 7.0 4.0 28.5 Kevin Walker, LB 1988-92 2.0 11.0 4.0 23.0 Mike White, DT 1979-80 2.0 16.0 4.0 23.0 Jordan Willis, DE 2017-18 2.0 11.0 3.5 27.5 Vaughn Booker, DE 2000-02 1.5 8.0 3.5 16.5 Jordan Evans, LB 2017-19 1.5 0.0 3.5 24.0 Dexter Jackson, S 2006-08 1.5 7.5 3.5 24.0 Dexter Jackson, S 2006-08 1.5 7.5 3.5 22.0 Odell Thurman, LB 2005 1.5 13.0 3.5 22.0 Odell Thurman, LB 2005 1.5 13.0				Thomas Howard, LB 2011-122.0	
4.5 31.0 Adam Jones, CB/PR/KOR 2010-17 2.0 7.0 4.0 36.0 Bo Orlando, S 1996-97 2.0 13.0 4.0 23.0 Keith Rivers, LB 2008-11 2.0 13.0 4.0 18.0 Nick Vigil, LB 2016-19 2.0 7.0 4.0 28.5 Kevin Walker, LB 1988-92 2.0 11.0 4.0 20.0 Mike White, DT 1979-80 2.0 16.0 4.0 23.0 Jordan Willis, DE 2017-18 2.0 11.0 3.5 27.5 Vaughn Booker, DE 2000-02 1.5 8.0 3.5 16.5 Jordan Evans, LB 2017-19 1.5 0.0 3.5 26.0 Margus Hunt, DE 2013-16 1.5 10.0 3.5 24.0 Dexter Jackson, S 2006-08 1.5 7.5 3.5 25.0 Christian Ringo, DT 2018 1.5 12.5 3.5 22.0 Odell Thurman, LB 2005 1.5 13.0 3.5 20.5 Tom Tumulty, LB 1996-99 1.5 11.0					
4.0 36.0 Bo Orlando, S 1996-97. 2.0 13.0 4.0 23.0 Keith Rivers, LB 2008-11. 2.0 13.0 4.0 18.0 Nike Vigil, LB 2016-19. 2.0 7.0 4.0 28.5 Kevin Walker, LB 1988-92. 2.0 11.0 4.0 20.0 Mike White, DT 1979-80. 2.0 16.0 Jordan Willis, DE 2017-18. 2.0 11.0 3.5 27.5 Vaughn Booker, DE 2000-02. 1.5 8.0 3.5 16.5 Jordan Evans, LB 2017-19. 1.5 0.0 Margus Hunt, DE 2013-16. 1.5 10.0 2.3 Jordan Evans, LB 2017-19. 1.5 10.0 Margus Hunt, DE 2013-16. 1.5 10.0 Odell Thurman, LB 2005. 1.5 13.0 Christian Ringo, DT 2018. 1.5 12.5 0.0 Margus Hunt, DE 2009-91. 1.5 10.0 3.5 22.0 Odell Thurman, LB 2005. 1.5 13.0 3.5 20.5 Tom Turnutly, LB 1996-99. 1.5 10.0 3.0 3.0 3.0 3.0 Greg Bright, S 1980-81. 1.0 10.0 3.0 3.0 24.0 Chris C. Carter, S 2000-01. 1.0 9.0 3.0 17.0 Karlos Dansby, LB 2016. 1.0 0.0 8.0 17.0 Karlos Dansby, LB 2016. 1.0 10.0 3.0 17.0 Karlos Dansby, LB 2016. 1.0 10.0 3.0 17.0 Karlos Dansby, LB 2016. 1.0 10.0 10.0 10.0 2.0 17.0 Kiki DeAyala, LB 1986-87. 1.0 11.0 10.0					
4.0 23.0 Keith Rivers, LB 2008-11. 2.0 13.0 Nick Vigil, LB 2016-19. 2.0 7.0 Nick Vigil, LB 2016-19. 2.0 17.0 4.0 28.5 Kevin Walker, LB 1988-92. 2.0 11.0 4.0 23.0 Mike White, DT 1979-80. 2.0 16.0 Jordan Willis, DE 2017-18. 2.0 11.0 3.5 27.5 Vaughn Booker, DE 2000-02. 1.5 8.0 3.5 16.5 Jordan Evans, LB 2017-19. 1.5 0.0 Margus Hunt, DE 2013-16. 1.5 10.0 Dester Jackson, S 2006-08. 1.5 7.5 25.0 Christian Ringo, DT 2018. 1.5 12.5 0.0 Gell Thurman, LB 2005. 1.5 13.0 3.5 20.5 Tom Tumulty, LB 1996-99. 1.5 11.0 7.0 3.5 27.0 Ashley Ambrose, CB 1996-98. 1.0 10.0 3.0 3.0 24.0 Chris C. Carter, S 2000-01. 1.0 9.0 3.0 3.0 24.0 Chris C. Carter, S 2000-01. 1.0 9.0 3.0 17.0 Karlos Dansby, LB 2016. 1.0 10.0 8.0 3.0 17.0 Karlos Dansby, LB 2016. 1.0 10.0 3.0 9.0 Kiki DeAyala, LB 1986-87. 1.0 11.0 10.0					
4.0 18.0 Nick Vigil, LB 2016-19 2.0 7.0 4.0 28.5 Kevin Walker, LB 1988-92 2.0 11.0 4.0 20.0 Mike White, DT 1979-80 2.0 16.0 4.0 23.0 Jordan Willis, DE 2017-18 2.0 11.0 3.5 27.5 Vaughn Booker, DE 2000-02 1.5 8.0 3.5 26.0 Margus Hunt, DE 2013-16 1.5 10.0 3.5 24.0 Dexter Jackson, S 2006-08 1.5 7.5 3.5 25.0 Christian Ringo, DT 2018 1.5 12.5 3.5 22.0 Odell Thurman, LB 2005 1.5 13.0 3.5 20.5 Tom Tumulty, LB 1996-99 1.5 11.0 3.5 27.0 Ashley Ambrose, CB 1996-98 1.0 10.0 3.0 33.0 Greg Bright, S 1980-81 1.0 10.0 3.0 24.0 Chris C. Carter, S 2000-01 1.0 9.0 3.0 22.5 Nate Clements, CB/S 2011-12 1.0 8.0					
4.0 28.5 Kevin Walker, LB 1988-92 2.0 11.0 4.0 20.0 Mike White, DT 1979-80 2.0 16.0 4.0 23.0 Jordan Willis, DE 2017-18 2.0 11.5 3.5 27.5 Vaughn Booker, DE 2000-02 1.5 8.0 3.5 26.0 Margus Hunt, DE 2013-16 1.5 10.0 3.5 24.0 Dexter Jackson, S 2006-08 1.5 7.5 3.5 22.0 Christian Ringo, DT 2018 1.5 12.5 3.5 22.0 Odell Thurman, LB 2005 1.5 13.0 3.5 20.5 Tom Tumulty, LB 1996-99 1.5 11.0 7.0 3.5 27.0 Ashley Ambrose, CB 1996-98 1.0 10.0 3.0 33.0 33.0 Greg Bright, S 1980-81 1.0 10.0 3.0 24.0 Chris C. Carter, S 2000-01 1.0 9.0 3.0 25.0 Nate Clements, CB/S 2011-12 1.0 8.0 3.0 30.0 9.0 Kiki De					
4.0 20.0 Mike White, DT 1979-80. 2.0 16.0 4.0 23.0 Jordan Willis, DE 2017-18. 2.0 11.0 3.5 27.5 Vaughn Booker, DE 2000-02. 1.5 8.0 3.5 16.5 Jordan Evans, LB 2017-19. 1.5 0.0 3.5 26.0 Margus Hunt, DE 2013-16. 1.5 10.0 2.5 24.0 Dexter Jackson, S 2006-08. 1.5 7.5 2.5 25.0 Christian Ringo, DT 2018. 1.5 12.5 2.5 20.5 Christian Ringo, DT 2018. 1.5 12.5 2.5 20.5 Tom Tumulty, LB 1996-99. 1.5 13.0 2.5 20.5 Tom Tumulty, LB 1996-99. 1.5 10.0 7.0 2.5 27.0 Ashley Ambrose, CB 1996-98. 1.0 10.0 2.5 27.0 Ashley Ambrose, CB 1996-98. 1.0 10.0 2.5 27.0 Karlos Carter, S 2000-01. 1.0 9.0 2.5 2.5 Nate Clements, CB/S 2011-12. 1.0 8.0 2.5 Nate Clements, CB/S 2011-12. 1.0 8.0 2.5 Nate Clements, CB/S 2011-12. 1.0 8.0 2.5 Kiki DeAyala, LB 1986-87. 1.0 11.0					
4.0 23.0 Jordan Willis, DE 2017-18 2.0 11.0 3.5 27.5 Vaughn Booker, DE 2000-02 1.5 8.0 3.5 26.0 Jordan Evans, LB 2017-19 1.5 0.0 3.5 26.0 Margus Hunt, DE 2013-16 1.5 10.0 3.5 25.0 Dexter Jackson, S 2006-08 1.5 7.5 3.5 25.0 Christian Ringo, DT 2018 1.5 12.5 3.5 22.0 Odell Thurman, LB 2005 1.5 11.0 3.5 33.5 Subject of the State of					
3.5 27.5 Vaughn Booker, DE 2000-02 1.5 8.0 3.5 16.5 Jordan Evans, LB 2017-19 1.5 0.0 3.5 26.0 Margus Hunt, DE 2013-16 1.5 10.0 3.5 24.0 Dexter Jackson, S 2006-08 1.5 7.5 3.5 25.0 Christian Ringo, DT 2018 1.5 12.5 3.5 20.0 Odell Thurman, LB 2005 1.5 13.0 3.5 20.5 Tom Tumulty, LB 1996-99 1.5 11.0 3.5 33.5 Blue Adams, CB 2007 1.0 7.0 3.0 33.0 33.0 Harbore, CB 1996-98 1.0 10.0 3.0 33.0 24.0 Chris C. Carter, S 2000-01 1.0 9.0 3.0 22.5 Nate Clements, CB/S 2011-12 1.0 8.0 3.0 17.0 Karlos Dansby, LB 2016 1.0 10.0 3.3 9.0 Kiki DeAyala, LB 1986-87 1.0 11.0 11.0					
3.5 16.5 Jordan Evans, LB 2017-19 1.5 0.0 3.5 26.0 Margus Hunt, DE 2013-16 1.5 10.0 3.5 24.0 Dexter Jackson, S 2006-08 1.5 1.5 12.5 3.5 25.0 Christian Ringo, DT 2018 1.5 12.5 3.5 22.0 Odell Thurman, LB 2005 1.5 13.0 3.5 32.5 Tom Tumulty, LB 1996-99 1.5 11.0 7.0 3.5 27.0 Ashley Ambrose, CB 1996-98 1.0 10.0 3.0 3.0 33.0 Greg Bright, S 1980-81 1.0 10.0 9.0 3.0 24.0 Chris C, Carter, S 2000-01 1.0 9.0 3.0 22.5 Nate Clements, CB/S 2011-12 1.0 8.0 3.0 17.0 Karlos Dansby, LB 2016 1.0 10.0 3.0 9.0 Kiki DeAyala, LB 1986-87 1.0 11.0 11.0					
3.5 26.0 Margus Hunt, DE 2013-16 1.5 10.0 3.5 24.0 Dexter Jackson, S 2006-08 1.5 7.5 3.5 25.0 Christian Ringo, DT 2018 1.5 12.5 3.5 22.0 Odell Thurman, LB 2005 1.5 13.0 3.5 20.5 Tom Tumulty, LB 1996-99 1.5 11.0 3.5 33.5 Blue Adams, CB 2007 1.0 7.0 3.0 33.0 Greg Bright, S 1980-81 1.0 10.0 3.0 33.0 Cris C Carter, S 2000-01 1.0 9.0 3.0 24.0 Chris C Carter, S 2000-01 1.0 8.0 3.0 17.0 Karlos Dansby, LB 2016 1.0 0.0 3.0 17.0 Kiki DeAyala, LB 1986-87 1.0 11.0 10.0					
3.5 24.0 Dexfer Jackson, S 2006-08 1.5 7.5 3.5 25.0 Christian Ringo, DT 2018 1.5 12.5 3.5 22.0 Odell Thurman, LB 2005 1.5 13.0 3.5 20.5 Tom Tumulty, LB 1996-99 1.5 11.0 3.5 33.5 Blue Adams, CB 2007 1.0 7.0 3.0 33.0 Greg Bright, S 1980-81 1.0 10.0 3.0 33.0 Greg Bright, S 1980-81 1.0 10.0 3.0 24.0 Chris C. Carter, S 2000-01 1.0 9.0 3.0 17.0 Karlos Dansby, LB 2011-12 1.0 8.0 3.0 17.0 Karlos Dansby, LB 2016 1.0 0.0 3.0 9.0 Kiki DeAyala, LB 1986-87 1.0 11.0 11.0					
3.5 25.0 Christian Ringo, DT 2018 1.5 12.5 3.5 22.0 Odell Thurman, LB 2005 1.5 13.0 3.5 20.5 Tom Tumulty, LB 1996-99 1.5 11.0 1.0 7.0 3.5 33.5 Blue Adams, CB 2007 1.0 7.0 3.0 27.0 Ashley Ambrose, CB 1996-98 1.0 10.0 3.0 33.0 Greg Bright, S 1980-81 1.0 10.0 3.0 24.0 Chris C. Carter, S 2000-01 1.0 9.0 3.0 17.0 Karlos Dansby, LB 2011-12 1.0 8.0 3.0 17.0 Karlos Dansby, LB 2016 1.0 0.0 3.0 9.0 Kiki DeAyala, LB 1986-87 1.0 11.0 11.0					
3.5 20.5 Tom Tumulty, LB 1996-99 1.5 11.0 3.5 33.5 Blue Adams, CB 2007 1.0 7.0 3.5 27.0 Ashley Ambrose, CB 1996-98 1.0 10.0 3.0 33.0 Greg Bright, S 1980-81 1.0 10.0 3.0 24.0 Chris C. Carter, S 2000-01 1.0 9.0 3.0 25.0 Nate Clements, CB/S 2011-12 1.0 8.0 3.0 17.0 Karlos Dansby, LB 2016 1.0 0.0 3.0 9.0 Kiki DeAyala, LB 1986-87 1.0 1.0 1.0					
3.5 3.5 Blue Adams, CB 2007 1.0 7.0 3.5 27.0 Ashley Ambrose, CB 1996-98 1.0 10.0 3.0 33.0 Greg Bright, S 1980-81 1.0 10.0 3.0 24.0 Chris C. Carter, S 2000-01 1.0 9.0 3.0 22.5 Nate Clements, CB/S 2011-12 1.0 8.0 3.0 17.0 Karlos Dansby, LB 2016 1.0 0.0 3.0 9.0 Kiki DeAyala, LB 1986-87 1.0 1.0 1.0					
				Kiki DeAvala, LB 1986-871.0	
1,				Mike Frier, DE 1992-941.0	
				,	

James Griffin, S 1983-85	1.0	11.0
Ray Griffin, CB/KOR 1978-84		10.0
A.J. Hawk, LB 2015	1.0	8.0
Bryan Hicks, S 1980-84	1.0	10.0
George Hinkle, DE 1993	1.0	8.0
William Jackson III, CB 2016-19	1.0	7.0
Tory James, CB 2003-06	1.0	1.0
Dick Jauron, S 1978-81	1.0	15.0
Kelly Jennings, CB 2011	1.0	2.0
Walter Johnson, DT 1977	1.0	11.0
Todd Kelly, DE 1995-96		11.0
Bill Kollar, DT 1974-76* Lemar Marshall, LB 2007	1.0	10.0 6.0
Taylor Mays, S 2011-14	1.0	6.0
Caleb Miller, LB 2004-07	1.0	7.0
Anthony Mitchell, S 2004-06	1.0	4.0
Langston Moore, DT 2004		7.0
Michael Myers, DT 2007	1.0	4.0
Roosevelt Nix, DE 1992-93	1.0	2.0
Alfred Oglesby, DT 1995		3.0
Louis Oliver S 1994	1 0	1.0
Deltha O'Neal. CB 2004-07	1.0	8.0
Deltha O'Neal, CB 2004-07 Ron Pritchard, LB 1972-77*	1.0	12.0
Andre Purvis. DT/DE 1997-99	1.0	6.0
Terrell Roberts, CB 2003-04	1.0	13.0
Scott Schutt, LB 1987	1.0	18.0
John Simmons, CB/PR/KOR 1981-86		15.0
Armegis Spearman, LB 2000-02		12.0
Morgan Trent, CB 2009-11		7.0
Fernandus Vinson, S 1991-94	1.0	15.0
David Ward, LB 1987 Adolphus Washington, DT 2018	1.0	3.0
		8.0
Nate Webster, LB 2004-05		8.0
Bernard Whittington, DT/DE 2001-02		3.0
Solomon Wilcots, S/CB 1987-90	1.0	18.0
Roy Williams, S 2009-10 Tommy Casanova, S/PR 1972-77*	1.0	3.0 5.0
Emmanuel Lamur, LB 2012-15	0.5	5.0 4.0
Tim Morabito, DT 1996		0.0
Dan Skuta, LB 2009-12	0.5	4.0
Devon Still, DT 2012-14		2.5
Mike Thompson, NT 1998		6.0
DeShawn Williams, DT 2016	0.5	1.0
(team)		81.0
(tourn)		01.0

* NOTE: Regular-season defensive statistics were not kept regularly until 1976, thus sack information is not available for the Bengals from '68-75.

SUPERLATIVE PERFORMANCES

SINGLE SEASON

			SINGLE SEA				<i>!</i>		
1000-YARD RUSHERS			3000-YARD PA	SSERS	1000-YARD RECEIVERS				
YARDS	PLAYER	YEAR	S PLAYER	YEAR	YARDS PLA	YER	YEAR		
1458	Rudi Johnson	2005 4293	Andy Dalton	2013 1	1440 Chao	d Johnson	2007		
1454	Rudi Johnson		Andy Dalton		1432 Chao	d Johnson	2005		
1435	Corey Dillon	2000 4131	Carson Palmer	2007 1	1426 A.J.	Green	2013		
315	Corey Dillon	2001 4035	Carson Palmer	2006	1369 Chao	d Johnson	2006		
311	Corey Dillon	2002 3970	Carson Palmer			d Johnson	2003		
309	Rudi Johnson		Boomer Esiason		1350 A.J.	Green	2012		
251	Cedric Benson	2009 3836	Carson Palmer	2005 1	1297 A.J.	Green	2015		
239	James Brooks	1989 3822	Jeff Blake	1995 1	1274 Chao	d Johnson	2004		
200	Corey Dillon	1999 3754	Ken Anderson			ie Brown			
170	Harold Green	1992 3669	Andy Dalton	2012 1	1234 Carl	Pickens	1995		
168	Joe Mixon	2018 3624	Jeff Blake	1996 1		McGee			
137	Joe Mixon		Jon Kitna		1180 Carl	Pickens	1996		
130	Corey Dillon		Boomer Esiason			d Johnson			
129	Corey Dillon		Boomer Esiason	1989 1		Houshmandzadeh			
124	Jeremy Hill	2014 3494	Andy Dalton			Collinsworth			
111	Cedric Benson	2010 3443	Boomer Esiason			Pickens			
094	BenJarvus Green-Ellis	2012 3398	Andy Dalton	2011 1		Collinsworth			
087	James Brooks		Andy Dalton		1081 T.J. I	Houshmandzadeh	2006		
077	Pete Johnson		Boomer Esiason	1987 1	1078 A.J.	Green	2017		
067	Cedric Benson		Andy Dalton			Green			
066	Ickey Woods		Andy Dalton			d Johnson			
023	Paul Robinson		Jon Kitna			r Boyd			
004	James Brooks	1990 3178	Jon Kitna			Green	2014		
		3169	Ken Anderson		1028 Tyler	r Boyd	2018		
		3094	Carson Palmer	2009 1		Collinsworth	1986		
		3031	Boomer Esiason	1990 1		Pickens			
						nay Scott			
				1	1009 Cris	Collinsworth	1981		

SINGLE GAME

100-YARD RUSHERS

Or	der is chrono	ological. Updated th	hrough 201	19 seas	son.		11-27-88 12-4-88	Buff. S.D.	Ickey Woods Ickey Woods	26 19	129 141	17 30	3 2	11-28-04 12-19-04	Cle. Buff.	Rudi Johnson Rudi Johnson	26 23	202 130	52 31	2
DATE	OPP	PLAYER	ATT	YDS	LG	TD	12-4-00	S.D. Wash.	Ickey Woods	18	115	24	0	9-11-05	@Cle.	Rudi Johnson Rudi Johnson	23 26	126	13	1
10-27-68	@Oak.	Paul Robinson	17	159	87	1	9-17-89	Pitt.	James Brooks	20	113	16	1	11-27-05	Balt.	Rudi Johnson	27	114	28	2
11-3-68	Hou.	Paul Robinson	21	156	31	1	10-8-89	@Pitt.	James Brooks	17	127	65	2	12-11-05	Cle.	Rudi Johnson	30	169	32	1
11-10-68	K.C.	Paul Robinson	24	115	36	0	10-29-89	T.B.	James Brooks	17	131	41	1	12-18-05	@Det.	Rudi Johnson	24	117	33	2
11-17-68	@Mia.	Paul Robinson	22	134	54	3	11-13-89	@Hou.	James Brooks	19	141	58	1	9-17-06	Cle.	Rudi Johnson	26	145	20	2
10-4-69	@S.D.	Jess Phillips	13	103	49	0	11-26-89	@Buff.	James Brooks	20	105	30	0	10-22-06	Car.	Rudi Johnson	26	101	21	0
11-2-69 11-30-69	Oak. @Buff.	Jess Phillips Paul Robinson	15 24	120 117	83 17	0	11-18-90 12-23-90	Pitt. Hou.	James Brooks James Brooks	20 20	105 201	21 56	0	11-19-06 12-10-06	@N.O. Oak.	Rudi Johnson Rudi Johnson	27 30	111 117	22 11	0 2
9-20-70	@buii. Oak.	Jess Phillips	15	130	76	1	9-8-91	Hou.	James Brooks	20	101	14	0	12-10-06	@Den.	Rudi Johnson	30	129	13	1
11-15-70	Cle.	Virgil Carter	9	110	73	Ó	9-15-91	@Cle.	James Brooks	18	111	25	0	9-16-07	@Cle.	Rudi Johnson	23	118	20	Ó
11-22-70	Pitt.	Paul Robinson	18	119	24	1	10-13-91	@Dall.	Harold Green	12	124	75	1	10-21-07	NYJ	Kenny Watson	31	130	12	3
9-19-71	Phil.	Essex Johnson	8	113	68	1	10-21-91	@Buff.	Harold Green	26	141	28	0	12-23-07	Cle.	Kenny Watson	30	130	24	1
12-5-71	@Cle.	Essex Johnson	4	109	86	1	11-3-91	Čle.	Harold Green	24	135	29	0	11-2-08	Jax.	Cedric Benson	24	104	30	1
10-29-72	Hou.	Doug Dressler	19	110	16	1	9-6-92	@Sea.	Harold Green	21	123	52	0	12-21-08	@Cle.	Cedric Benson	38	171	46	0
10-29-72	Hou.	Essex Johnson	16	103	19	1	9-20-92	@G.B.	Harold Green	21	101	15	0	12-28-08	K.C.	Cedric Benson	25	111	14	1
9-23-73 9-30-73	Hou. @S.D.	Essex Johnson Essex Johnson	15 21	131 121	19 29	0	11-8-92 11-29-92	@Chi. Pitt.	Harold Green Harold Green	25 16	117 116	16 34	0	9-20-09 10-11-09	@G.B. @Balt.	Cedric Benson Cedric Benson	29 27	141 120	14 28	0 1
10-14-73	യ്രാ.ഗ. Pitt.	Boobie Clark	28	112	11	1	12-20-92	N.E.	Harold Green	31	190	53	1	10-11-09	@ван. Chi.	Cedric Benson	37	189	26	1
10-14-73	K.C.	Boobie Clark	26	104	11	i	9-21-97	@Den.	Ki-Jana Carter	13	104	79	i	11-8-09	Balt.	Cedric Benson	34	117	21	i
10-31-76	Cle.	Boobie Clark	21	100	24	2	11-2-97	S.D.	Corey Dillon	19	123	71	1	11-22-09	@Oak.	Bernard Scott	21	119	61	Ö
11-21-76	@K.C.	Archie Griffin	13	139	77	1	11-30-97	@Phil.	Corey Dillon	19	114	37	0	11-29-09	Čle.	Larry Johnson	22	107	13	0
10-23-77	Den.	Pete Johnson	16	108	65	1	12-4-97	Tenn.	Corey Dillon	39	246	59	4	12-6-09	Det.	Cedric Benson	36	110	11	0
11-5-78	@S.D.	Deacon Turner	16	116	58	0	12-14-97	Dall.	Corey Dillon	26	127	14	1	12-27-09	K.C.	Cedric Benson	29	133	32	0
12-17-78	Cle.	Pete Johnson	27	160	25	1	9-27-98	@Balt.	Corey Dillon	25	116	14	0	10-10-10	T.B.	Cedric Benson	23	144	22	0
10-28-79 11-18-79	Phil.	Archie Griffin Pete Johnson	6 14	103 113	63 35	0	10-18-98 11-1-98	@Tenn. Den.	Corey Dillon Corey Dillon	14 35	124 110	66 27	0	11-21-10 12-19-10	Buff. Cle.	Cedric Benson Cedric Benson	25 31	124 150	26 18	1 1
11-16-79	@Hou. StL.	Archie Griffin	17	105	36	0	11-1-96	Jax.	Corey Dillon	35 16	107	61	0	9-11-11	@Cle.	Cedric Benson	25	121	39	1
10-19-80	Minn.	Pete Johnson	26	115	25	1	9-26-99	@Car.	Corey Dillon	20	113	30	0	10-2-11	Buff.	Cedric Benson	19	104	28	Ó
11-30-80	@K.C.	Pete Johnson	17	112	57	1	10-10-99	@Cle.	Corey Dillon	28	168	38	Õ	11-27-11	Cle.	Cedric Benson	21	106	33	1
12-7-80	Balt.	Pete Johnson	32	118	9	2	11-28-99	@Pitt.	Corey Dillon	23	120	20	0	11-18-12	@K.C.	BenJarvus Green-Ellis	25	101	21	1
12-14-80	@Chi.	Pete Johnson	28	134	18	1	12-5-99	S.F.	Corey Dillon	25	133	27	1	11-25-12		BenJarvus Green-Ellis		129	48	1
11-1-81	Hou.	Pete Johnson	26	114	15	1	12-12-99	Cle.	Corey Dillon	28	192	50	3	12-2-12	@S.D.	BenJarvus Green-Ellis		118	41	0
11-29-81 11-28-82	@Cle.	Pete Johnson	21 23	105 129	18 19	2	10-1-00 10-22-00	Mia. Den.	Corey Dillon	22 22	110 278	19 65	0	12-13-12 10-12-14	@Phil.	BenJarvus Green-Ellis Giovani Bernard	25 18	106 137	29 89	1 1
10-30-83	G.B.	Pete Johnson Pete Johnson	23 26	112	11	2	10-22-00	@Cle.	Corey Dillon Corey Dillon	22 27	137	05 25	1	11-2-14	Car. Jax.	Jeremy Hill	24	154	60	2
11-20-83	Hou.	Pete Johnson	30	137	15	2	11-26-00	Pitt.	Corey Dillon	23	128	20	2	11-16-14	@N.O.	Jeremy Hill	27	152	62	0
12-4-83	@Pitt.	Pete Johnson	38	126	16	2	12-3-00	Ariz.	Corey Dillon	35	216	57	1	12-14-14	@Cle.	Jeremy Hill	25	148	21	2
12-11-83	Det.	Pete Johnson	26	118	16	2	9-9-01	N.E.	Corey Dillon	24	104	40	1	12-22-14	Den.	Jeremy Hill	22	147	85	1
11-18-84	Sea.	Larry Kinnebrew	22	119	12	0	10-14-01	Cle.	Corey Dillon	31	140	25	1	12-28-14	@Pitt.	Jeremy Hill	23	100	22	0
9-8-85	Sea.	Larry Kinnebrew	18	101	16	1	10-28-01	@Det.	Corey Dillon	27	184	96	2	9-20-15	S.D.	Giovani Bernard	20	123	26	0
9-30-85	@Pitt.	James Brooks	18	133	32	2	12-23-01	@Balt.	Corey Dillon	24	127	19	0	10-23-16	Cle.	Jeremy Hill	9	168	74	1
11-3-85 12-8-85	@Buff. Dall.	Larry Kinnebrew James Brooks	30 13	128 109	10 32	1	9-15-02 10-6-02	@Cle. @Ind.	Corey Dillon Corey Dillon	22 23	108 164	14 67	0	12-11-16 1-1-16	@Cle. Balt.	Jeremy Hill Rex Burkhead	25 27	111 119	11 17	2
9-18-86	@Cle.	James Brooks	14	118	53	0	10-0-02	Tenn.	Corey Dillon	30	138	31	1	11-26-17		Joe Mixon	23	114	19	1
10-19-86	Hou.	James Brooks	18	133	24	2	11-10-02	@Balt.	Corey Dillon	21	102	19	ó	12-24-17	Det.	Giovani Bernard	23	116	25	i
11-2-86	@Det.	James Brooks	15	120	55	0	12-22-02	N.O.	Corey Dillon	18	126	26	0	10-28-18	T.B.	Joe Mixon	21	123	43	2
12-7-86	@N.E.	James Brooks	18	163	56	1	10-26-03	Sea.	Rudi Johnson	27	101	18	1	12-9-18	@LAC	Joe Mixon	26	111	19	1
12-7-86	@N.E.	Stanley Wilson	16	120	58	1	11-9-03	Hou.	Rudi Johnson	43	182	21	2	12-16-18	Oak.	Joe Mixon	27	129	47	2
10-11-87	@Sea.	Marc Logan	16	103	30	1	11-16-03	K.C.	Rudi Johnson	22	165	54	0	12-30-18	@Pitt.	Joe Mixon	13	105	51	0
11-15-87	@Atl.	Larry Kinnebrew	27 30	100 139	17 21	1	11-23-03	@S.D.	Corey Dillon Rudi Johnson	18 21	108 174	39 49	0	11-10-19	Balt.	Joe Mixon	30	114 146	15 26	0 1
10-9-88 10-23-88	NYJ Hou.	Ickey Woods James Brooks	30 16	102	18	3	12-14-03 10-3-04	S.F. @Pitt.	Rudi Johnson Rudi Johnson	21	174	49 15	<u>ا</u>	12-8-19 12-15-19	@Cle. N.E.	Joe Mixon Joe Mixon	23 25	136	29	0
11-6-88	Pitt.	Ickey Woods	10	110	56	0	10-3-04	ωειιι. Den.	Rudi Johnson	24	119	36	1	12-13-19	Cle.	Joe Mixon	26	162	41	2
11-20-88	@Dall.	James Brooks	16	148	51	1	11-14-04	@Wash.	Rudi Johnson	31	102	16	i	12 20-10	OIO.	JOO INIAO/I	20	102		_
50	<u></u>							J						1						

	300-YARD PASSERS															
DATE	OPP	Order is chronological.			, TD	10	INIT	12-20-98 12-5-99	@Pitt. S.F.		(e	30 21	367 334	1 4	61 58	1 0
DATE 9-21-69	S.D.	PLAYER Greg Cook	ATT 22	14 32°		LG 78	INT 1	11-11-01 12-30-01	@Jax. Pitt.		a a		303 411	0 2	32 49	1
10-27-74 11-2-75	Hou. Pitt.	Ken Anderson Ken Anderson	44	30 35: 19 33:		37 35	1	1-6-02 12-1-02	@Tenn. Balt.	Jon Kitn	aa	47 28	340 308	0 2	39 35	1
11-17-75	Buff.	Ken Anderson	46	30 44	7 2	55	0	9-14-03	@Oak.	Jon Kitn	a	41 25	303	1	34	2
12-10-77 11-13-78	Pitt. Oak.	Ken Anderson Ken Anderson		15 30 30 38		57 34	1 4	9-26-04 12-5-04	Balt. @Balt.		Palmer Palmer		316 382	0 3	23 51	3 1
10-21-79	@Cle.	Ken Anderson	32	20 31	3 2	50	0	9-18-05	Minn.	Carson I	Palmer	40 27	337	3	70	1
11-4-79 9-27-81	@Balt. Buff.	Ken Anderson Ken Anderson	40	17 32 28 32	3	67 23	2 0	11-20-05 11-27-05	Ind. Balt.		Palmer Palmer	30 22	335 302	2	68 54	1
10-18-81 11-22-81	Pitt. Den.	Ken Anderson Ken Anderson		16 34 25 39		73 65	0	9-17-06 11-12-06	Cle. S.D.		Palmer Palmer		352 440	2	43 74	2
9-12-82	Hou.	Ken Anderson	40	29 35	4 2	50	0	9-16-07	@Cle.	Carson I	Palmer	50 33	401	6	32	2
9-19-82 12-20-82	@Pitt. @S.D.	Ken Anderson Ken Anderson		27 32: 40 41		35 49	3 1	9-23-07 10-14-07	@Sea. @K.C.		Palmer Palmer		342 320	1 2	35 42	2
1-2-83 10-2-83	@Hou. Balt.	Ken Anderson Ken Anderson		27 32: 21 33:		44 63	0	11-18-07 12-30-07	Ariz. @Mia.		Palmer Palmer		329 316	2	37 70	4
11-28-83	@Mia.	Ken Anderson	36	23 34	2 1	80	2	12-20-09	@S.D.	Carson I	Palmer	40 27	314	2	49	1
9-2-84 9-9-84	@Den. K.C.	Ken Anderson Ken Anderson		25 32 24 31		28 35	1 0	9-12-10 10-3-10	@N.E. @Cle.		Palmer Palmer		345 371	2	51 78	1 0
9-16-84 9-22-85	@NYJ S.D.	Ken Anderson Boomer Esiason	22	16 310 26 320		80 26	4	10-24-10 1-2-11	@Atl. @Balt.	Carson I	Palmer Palmer	50 36	412 305	3 1	64 39	0
10-20-85	@Hou.	Boomer Esiason	52	30 38	1 3	39	3	9-18-11	@Den.	Andy Da	alton	41 27	332	2	84	0
12-1-85 12-15-85	Hou. @Wash.	Boomer Esiason Boomer Esiason		18 320 22 35		64 56	0 2	11-20-11 9-16-12	@Balt. Cle.		altonalton		373 318	1 3	49 50	3 1
11-16-86	Sea.	Boomer Esiason	33	22 33	4 1	57	1	9-23-12	@Wash.	Andy Da	alton	27 19	328	3	59	1
11-30-86 12-21-86	@Den. NYJ	Boomer Esiason Boomer Esiason	30	21 30 23 42	5 5	46 49	1 1	10-14-12 10-13-13			altonalton	40 26	381 337	3	57 54	3 1
10-25-87 11-1-87	@Pitt. Hou.	Boomer Esiason Boomer Esiason		20 303 26 38		43 47	2	10-20-13 10-27-13		Andy Da	altonalton	34 24	372 325	3 5	82 53	0
11-22-87	Pitt.	Boomer Esiason	53	30 409	9 0	49	3	10-31-13	@Mia.	Andy Da	alton	53 32	338	0	26	3
12-6-87 12-13-87	K.C. @Cle.	Boomer Esiason Boomer Esiason		28 36 22 36		26 54	0	12-22-13 9-7-14	Minn. @Balt.		altonalton		363 301	4 1	41 77	0
9-11-88 10-2-88	@Phil.	Boomer Esiason Boomer Esiason	32	20 36 21 33		78 37	1	10-12-14 12-7-14	Car. Pitt.	Andy Da	alton	43 33	323 302	2	34 81	2
11-6-88	Pitt.	Boomer Esiason	23	16 31	3	86	2	9-27-15	@Balt.	Andy Da	altonalton	32 20	383	3	80	1
9-17-89 11-19-89	Pitt. Det.	Boomer Esiason Boomer Esiason		16 32 30 39		45 55	0 1	10-4-15 10-11-15	K.C. Sea.		altonalton		321 331	1 2	55 44	0
12-17-89	Hou.	Boomer Esiason	27	20 32	6 4	74	0	11-22-15	@Ariz.	Andy Da	alton	39 22	315	2	42	0
12-25-89 10-7-90	@Minn. @L.A. Rams	Boomer Esiason Boomer Esiason		31 36° 31 490		65 32	3 0	9-11-16 9-18-16	@NYJ @Pitt.		altonalton		366 366	1 1	54 29	1 0
11-10-91 12-22-91	Pitt. N.E.	Boomer Esiason Boomer Esiason		32 36 20 33		52 53	1	10-23-16 12-4-16	Čle. Phil.		altonalton		308 332	2	48 50	0
11-6-94	@Sea.	Jeff Blake	43	31 38	7 0	76	1	10-8-17	Buff.	Andy Da	alton	36 22	328	1	77	2
11-13-94 9-24-95	Hou. Hou.	Jeff Blake Jeff Blake		23 35- 24 35-		50 56	0	9-23-18 9-30-18	@Car. @Atl.		altonalton	41 29	352 337	2	49 39	4 1
11-24-96 12-1-96	Atl. @Jax.	Jeff Blake Jeff Blake		21 349 23 319		61 48	0	9-8-19 9-15-19	@Sea. S.F.		altonalton		418 311	2	55 66	0
9-7-97	@Balt.	Jeff Blake	45	25 31	7 1	36	2	10-27-19	@LARams	Andy Da	alton	52 32	329	1	52	0
11-30-97 9-13-98	@Phil. @Det.	Boomer Esiason Neil O'Donnell		27 378 25 308		52 70	1 0	12-22-19	@Mia.	Andy Da	alton	56 33	396	4	34	0
					100-	YAI	RD	RECE	VERS							
Oi	rder is chronolo	gical. Updated through 2	2019 season.	9-13-81	@NYJ	lsa	ac Curti	is	5 108	42 0	11-19-89 Det.	Tim McGee	11		55	1
DATE		PLAYER NO	YDS LG TD	9-27-81 10-11-81	Buff. @Balt.		s Collin: n Ross	swortn	10 111 7 106	23 1 36 1	12-10-89 Sea. 12-17-89 Hou.	Tim McGee Eddie Brown	7 6	109 107	23 35	1 2
9-15-68 9-14-69		Bob Trumpy Eric Crabtree 3	4 114 58 1 3 113 69 2	11-8-81 11-22-81	@S.D. Den.		ac Curti n Ross	is	8 147 7 123	68 1 37 0	12-17-89 Hou. 12-25-89 @Mi		6 6	147 109	74 34	1
9-21-69	S.D. E	Bob Trumpy 3	3 118 78 1	12-20-81	@Atl.	Cri	s Collins		5 128	74 1	9-16-90 @S.	D. Eddie Brown	10	178	30	2
9-28-69 10-12-69		Bob Trumpy 4 Eric Crabtree 6	3 133 35 1	9-19-82 12-20-82	@Pitt. @S.D.		s Collin: s Collin:		9 144 9 156	35 0 49 1	9-23-90 N.E. 10-7-90 @L.	Tim McGee A. Rams James Brooks	6 7		52 30	0 2
10-19-69 11-9-69		Speedy Thomas S Bob Trumpy 5		1-2-83 10-2-83	@Hou. Balt.		n Ross s Collin	sworth	9 101 9 206	18 1 63 1		A. Rams Rodney Holman A. Rams Tim McGee	10 8		27 32	0
11-9-69	@Hou. E	Eric Crabtrée 5	5 117 70 1	10-16-83	@Den.	Cri	s Collins	sworth	7 149	48 0	10-6-91 Sea.	Eddie Brown	7	117	43	0
12-14-69 9-19-71	@Den. S Phil. S	Speedy Thomas 7 Speedy Thomas 4		11-13-83 11-28-83	@K.C. @Mia.		s Collina ac Curti		7 118 4 114	32 1 80 1	11-10-91 Pitt. 9-26-93 Sea.	Tim McGee Tony McGee	3 7	101 102	52 37	0
11-14-71 12-9-72	@Den. E	Bruce Coslet 5 Chip Myers 8		11-28-83 12-17-83	@Mia. @Minn.		s Collina eve Krei		8 127 9 109	48 0 21 0	10-24-93 @Ho 10-30-94 Dall.	ou. Carl Pickens	7 4	127 155	36 67	0
9-30-73	@S.D. E	Essex Johnson 2	2 116 78 2	9-2-84	@Den.	Cri	s Collin	sworth	10 141	24 0	11-6-94 @Se	a. Darnay Scott	7	157	76	0
10-21-73 12-9-73		saac Curtis 8 saac Curtis 5		9-16-84 11-25-84	@NYJ Atl.	M.I Cri:	 Harris Collins 	s sworth	4 148 6 134	80 1 57 2	11-13-94 Hou. 11-20-94 Ind.	Carl Pickens Carl Pickens	11 6		50 53	3
12-16-73	@Hou. I	saac Curtis 2		9-8-85	Sea.	Cri	s Collins	sworth	4 101	71 0	11-27-94 @De	en. Carl Pickens	6	132	70	1
9-15-74 11-3-74		saac Curtis 5 saac Curtis 5	5 166 77 2	9-22-85	@StL. S.D.		die Brov s Collin:		5 106 10 161	44 1 26 2	12-4-94 Pitt. 12-24-94 Phil.	Carl Pickens Carl Pickens	4 9	135	56 51	1 1
9-21-75 11-2-75		saac Curtis 6 Charlie Joiner 5		10-20-85 11-10-85	@Hou. Cle.		die Brov s Collin:		7 124 8 135	39 1 27 0	9-3-95 @Inc 9-10-95 Jax.	d. Tony McGee Carl Pickens	6 5	118 102	41 68	0
11-17-75	Buff. I	saac Curtis	7 139 55 0	12-8-85	Dall.	Cri	s Collin	sworth	7 123	58 1	9-24-95 Hou.	Tony McGee	8	109	35	1
11-17-75 11-23-75		Chip Myers Charlie Joiner		12-22-85 9-28-86	@N.E. Chi.		die Brov s Collin:		5 129 6 115	44 1 43 0	9-24-95 Hou. 10-1-95 Mia.	Darnay Scott Carl Pickens	4	125 117	56 44	1
10-31-76 11-14-76	Čle. I	saac Curtis 6 saac Curtis 4		11-9-86 11-30-86	@Hou. @Den.	Edd	die Brov s Collin:	vn	9 132 8 138	26 0 46 2	10-19-95 @Pi 11-12-95 @Ho	t. Carl Pickens	8 7		41 30	1
12-6-76	@Oak.	John McDaniel 9	9 201 46 1	12-7-86	@N.E.	Jar	nes Bro	oks	6 101	30 0	11-19-95 Pitt.	Carl Pickens	8	129	26	1
9-25-77 11-13-77		saac Curtis 3 Billy Brooks 7		12-21-86 11-1-87	ÑYJ Hou.		dney Ho nes Bro		6 129 6 103	34 1 46 0	11-10-96 Pitt. 11-24-96 Atl.	Carl Pickens Carl Pickens	12 11		21 61	0
12-10-77	Pitt. E	Billy Brooks 6	6 166 57 0	11-1-87	Hou.	Cri	s Collins	sworth	8 121	22 0	12-1-96 @Ja	x. Carl Pickens	7	109	26	3
10-29-78 11-13-78	Oak. I	saac Curtis 2 saac Curtis 7	7 101 25 1	11-8-87 11-22-87	Mia. Pitt.	Tin	die Brov n McGe	е	8 105 8 139	21 0 49 0	12-8-96 Balt. 9-21-97 @De	en. Carl Pickens	8 8	125	27 48	0
12-17-78 9-9-79	Cle. I	saac Curtis 7 Billy Brooks 6		12-13-87 12-27-87	@Cle. @Hou.		n McGe s Collin		4 117 4 119	44 0 53 0	11-30-97 @Ph 12-14-97 Dall.		5 4	118 112	52 48	2
9-30-79	@Dall. [Oon Bass 8	3 108 21 1	9-4-88	Phx.	Ede	die Brov	vn	6 143	61 1	12-21-97 Balt.	Darnay Scott	6	129	77	1
10-21-79 10-21-79		Don Bass saac Curtis		9-11-88 9-25-88	@Phil. Cle.		n McGe die Brov		4 114 4 127	78 2 46 0	9-13-98 @De 9-27-98 @Ba		5 7		70 67	2
11-4-79 11-4-79	@Balt. I	saac Curtis Dan Ross	5 144 67 3	10-9-88 11-6-88	NYJ Pitt.	Edd	die Brov die Brov	vn	5 103 7 216	60 2 86 2	10-11-98 Pitt. 12-20-98 @Pi	Carl Pickens	13	204	50 55	1
12-2-79	@Pitt. I	saac Curtis 5	5 119 32 2	12-17-88	Wash.	Ede	die Brov	vn	2 115	69 1	12-20-98 @Pi	t. Darnay Scott	7	152	61	1
10-19-80 12-7-80		Oon Bass 7 saac Curtis 7		9-17-89 10-29-89	Pitt. T.B.		n McGe n McGe		6 100 5 127	27 0 46 2	10-10-99 @CI 11-7-99 @Se		8 4	110 104	19 75	0 1
50			5 51 1	. 0 20 00				•	- 121				,	.01		

(Superl	ative perfo	rmances — 100-ya	l. rec	eivers	s, con	t.)	12-10-06 12-10-06	Oak. Oak.	T.J. Houshmandzadeh Chad Johnson	8	118 101	36 42	1	10-27-13 10-27-13	NYJ NYJ	Marvin Jones A.J. Green	8	122 115	45 53	4
							12-31-06	Pitt.	Chris Henry	4	124	66	1	10-27-13	@Mia.	A.J. Green	11	128	21	n
11-28-99	@Pitt.	Darnay Scott	4	123	76	1	9-16-07	@Cle.	Chad Johnson	11	209	32	2	11-10-13	@Balt.	A.J. Green	8	151	51	1
12-5-99	S.F.	Carl Pickens	7	107	37	2	9-10-07	@Sea.	T.J. Houshmandzadeh	12	141	35	1	9-7-14	@Balt.	A.J. Green	6	131	77	1
12-3-99	Jax.	Danny Farmer	5	102	38	0	9-23-07	@Sea.	Chad Johnson	0	138	20	0	9-21-14	Tenn.	A.J. Green	6	102	29	0
9-9-01	N.E.	Darnay Scott	5	104	34	0	10-1-07	WSea. N.E.	T.J. Houshmandzadeh	10	100	23	1	10-12-14	Car.	Mohamed Sanu	10	120	34	1
12-30-01	N.⊑. Pitt.	Peter Warrick	10	104	20	0	10-1-07	®K.C.	T.J. Houshmandzadeh	8	145	42	2	10-12-14	Balt.	Mohamed Sanu	5	125	53	1
12-30-01	Pitt.		7	113	49	0	10-14-07	WK.C. NYJ		3	102	56	0	11-16-14			6	127	38	1
1-6-02		Darnay Scott	9			0			Chad Johnson	•			3		@N.O.	A.J. Green	-			1
	@Tenn.	Darnay Scott	9	152	39	0	11-25-07	Tenn.	Chad Johnson Chad Johnson	12 4	103	22	2	11-23-14 12-7-14	@Hou.	A.J. Green	12	121	20 81	0
11-10-02	@Balt.	Chad Johnson	/	110	39	1	12-30-07	@Mia.			131	70	2		Pitt.	A.J. Green	11	224		1
11-17-02	Cle.	Chad Johnson	4	103	72	1	9-21-08	@NYG	T.J. Houshmandzadeh	12	146	26	1	9-13-15	@Oak.	Tyler Eifert	9	104	31	2
11-24-02	@Pitt.	Chad Johnson	/	152	55	0	11-16-08	Phil.	T.J. Houshmandzadeh	12	149	26	1	9-27-15	@Balt.	A.J. Green	10	227	80	2
12-8-02	@Car.	Chad Johnson	6	114	32	0	10-18-09	Hou.	Chad Johnson	5	103	50	0	11-1-15	@Pitt.	A.J. Green	11	118	38	1
12-29-02	@Buff.	Chad Johnson	6	123	50	0	10-25-09	Chi.	Chad Johnson	10	118	19	2	11-22-15	@Ariz.	Giovani Bernard	8	128	41	0
9-14-03	@Oak.	Chad Johnson	8	131	34	0	12-6-09	Det.	Chad Johnson	9	137	36	1	12-6-15	@Cle.	A.J. Green	5	128	57	1
9-14-03	@Oak.	Peter Warrick	8	109	30	1	9-12-10	@N.E.	Chad Johnson	12	159	28	1	12-13-15	Pitt.	A.J. Green	6	132	66	1
10-19-03	Balt.	Chad Johnson	5	130	82	1	10-3-10	@Cle.	Terrell Owens	10	222	78	1	9-11-16	@NYJ	A.J. Green	12	180	54	1
11-16-03	K.C.	Peter Warrick	6	114	77	1	10-10-10	T.B.	Terrell Owens	7	102	43	1	9-18-16	@Pitt.	Giovani Bernard	9	100	25	1
11-23-03	@S.D.	Chad Johnson	10	107	22	3	10-24-10	@Atl.	Chad Johnson	10	108	18	1	9-29-16	Mia.	A.J. Green	10	173	51	1
11-30-03	@Pitt.	Chad Johnson	6	117	58	1	10-24-10	@Atl.	Jordan Shipley	6	131	64	1	10-23-16	Cle.	A.J. Green	8	169	48	1
12-21-03	@StL.	Chad Johnson	7	115	47	0	11-8-10	Pitt.	Terrell Owens	10	141	27	2	10-30-16	Wash.	A.J. Green	9	121	40	0
9-26-04	Balt.	T.J. Houshmandzadeh	7	116	22	0	12-26-10	S.D.	Jerome Simpson	6	124	59	2	10-30-16	Wash.	Tyler Eifert	9	102	22	1
10-25-04	Den.	Chad Johnson	7	149	50	1	1-2-11	@Balt.	Jerome Simpson	12	123	21	1	12-24-16	@Hou.	Brandon LaFell	6	130	86	1
11-28-04	Cle.	Chad Johnson	10	117	46	1	9-18-11	@Den.	A.J. Green	10	124	26	1	9-24-17	@G.B.	A.J. Green	10	111	20	1
12-5-04	@Balt.	T.J. Houshmandzadeh	10	171	34	1	9-18-11	@Den.	Jerome Simpson	4	136	84	0	10-8-17	Buff.	A.J. Green	7	189	77	1
12-5-04	@Balt.	Chad Johnson	10	161	51	2	10-2-11	Buff.	A.J. Green	4	118	58	0	11-12-17	@Tenn.	A.J. Green	5	115	70	1
12-12-04	@N.E.	T.J. Houshmandzadeh	12	145	33	0	10-16-11	Ind.	Jerome Simpson	6	101	32	0	9-23-18	@Car.	Tyler Boyd	6	132	49	1
9-18-05	Minn.	Chad Johnson	7	139	70	1	11-20-11	@Balt.	Jerome Simpson	8	152	47	0	9-30-18	@Atl.	Tyler Boyd	11	100	13	0
10-2-05	Hou.	T.J. Houshmandzadeh	8	105	22	0	11-27-11	Čle.	A.J. Green	3	110	51	0	10-7-18	Mia.	A.J. Green	6	112	23	0
10-16-05	@Tenn.	Chad Johnson	8	135	35	1	12-18-11	@StL.	A.J. Green	6	115	55	0	10-21-18	@K.C.	A.J. Green	7	117	31	0
11-20-05	Ind.	Chad Johnson	8	189	68	1	9-23-12	@Wash.	A.J. Green	9	183	73	1	10-28-18	T.B.	Tyler Boyd	9	138	28	1
11-27-05	Balt.	T.J. Houshmandzadeh	9	147	30	1	9-30-12	@Jax.	A.J. Green	6	117	42	1	9-8-19	@Sea.	John Ross III	7	158	55	2
12-24-05	Buff.	Chad Johnson	9	117	41	1	10-14-12	@Cle.	A.J. Green	7	135	57	2	9-15-19	S.F.	Tyler Boyd	10	122	47	0
9-17-06	Cle.	Chris Henry	5	113	43	ó	11-4-12	Den.	Jermaine Gresham	6	108	52	0	9-15-19	S.F.	John Ross III	4	112	66	1
10-15-06	@T.B.	T.J. Houshmandzadeh		102	33	1	11-25-12	Oak.	A.J. Green	3	111	48	Õ	10-6-19	Ariz.	Tyler Boyd	10	123	42	1
11-12-06	S.D.	Chad Johnson	11	260	74	2	12-23-12	@Pitt.	A.J. Green	10	116	21	0	10-20-19	Jax.	Alex Erickson	8	137	48	'n
11-12-06	@N.O.	Chad Johnson	6	190	60	3	9-8-13	@Chi.	A.J. Green	9	162	45	2	11-24-19	Pitt.	Tyler Boyd	5	101	47	1
11-13-06	@Cle.	Chad Johnson	7	123	43	0	10-13-13	@Buff.	A.J. Green	6	103	54	1	12-22-19	@Mia.	Tyler Boyd	9	128	34	2
11-20-00	Balt.	T.J. Houshmandzadeh		106	40	1	10-13-13	@Det.	A.J. Green	6	155	82	1	12-22-13	wiviia.	i yici buyu	9	120	J -1	4
11-30-00	Dail.	i.s. riousiiiiaiiuzaueli	10	100	40	1 1	10-20-13	முப்பே.	A.J. GIEEII	U	100	02	1							

LAST TIMES

(Updated through 2019 season.)

BENGALS

RETURNED KICKOFF FOR TOUCHDOWN

Oct. 13, 2019 at Baltimore - Brandon Wilson, 92 yards

RETURNED PUNT FOR TOUCHDOWN

Sept. 16, 2012 vs. Cleveland — Adam Jones, 81 vards

RETURNED INTERCEPTION FOR TOUCHDOWN

Dec. 30, 2018 at Pittsburgh — Shawn Williams, 58 yards

RECOVERED OPPONENT'S FUMBLE IN END ZONE FOR TOUCHDOWN

Nov. 16. 1986 vs. Seattle - Eddie Edwards

RETURNED OPPONENT'S FUMBLE FOR TOUCHDOW

Oct. 7, 2018 vs. Miami — Sam Hubbard, 19 yards

BLOCKED A PUNT

Dec. 23, 2018 at Cleveland — Clayton Fejedelem blocked Britton Colquitt punt

RETURNED BLOCKED PUNT FOR TOUCHDOWN

Nov. 17, 2013 vs. Cleveland — Tony Dye, 14 yards (block by Jayson DiManche)

BLOCKED FIELD GOAL ATTEMPT

Nov. 19, 2017 at Denver — KeiVarae Russell blocked a Brandon McManus 61-yard FG attempt

RETURNED BLOCKED FIELD GOAL ATTEMPT FOR TOUCHDOWN

Nov. 8, 1970 at Buffalo - Lemar Parrish, 83 yards

BLOCKED AN EXTRA POINT ATTEMPT

Dec. 24, 2016 at Houston — Margus Hunt blocked a Nick Novak PAT attempt

SCORED SAFETY

Dec. 1, 2019 vs. N.Y. Jets — Jets penalized for holding in end zone for Bengals team safety

WON SHUTOUT

Dec. 14, 2014 at Cleveland (30-0)

OPPONENTS

RETURNED KICKOFF FOR TOUCHDOWN

Nov. 4, 2012 vs. Denver — Trindon Holliday, 105 yards

RETURNED PUNT FOR TOUCHDOWN

Oct. 7, 2018 vs. Miami — Jakeem Grant, 71 vards

RETURNED INTERCEPTION FOR TOUCHDOWN

Dec. 15, 2019 vs. New England — Stephon Gilmore, 64 yards

COVERED BENGALS FUMBLE IN END ZONE FOR TOUCHDOWN

Dec. 8, 2002 at Carolina — Al Wallace recovered Jon Kitna fumble

RETURNED BENGALS FUMBLE FOR TOUCHDOWN

Nov. 10, 2019 vs. Baltimore — Tyus Bowser, 33 yards

BLOCKED A PUNT

Sept. 30, 2018 at Atlanta — Keith Tandy blocked Kevin Huber punt

RETURNED BLOCKED PUNT FOR TOUCHDOWN

Sept. 14, 2008 vs. Tennessee — Keith Bulluck blocked Kyle Larson punt and recovered ball in end zone

BLOCKED FIELD GOAL ATTEMPT

Nov. 25, 2018 vs. Cleveland — Myles Garrett blocked a Randy Bullock 54-yard FG attempt

RETURNED BLOCKED FIELD GOAL ATTEMPT FOR TOUCHDOWN

Dec. 1, 1996 at Jacksonville - Mickey Washington, 65 yards

BLOCKED AN EXTRA POINT ATTEMPT

Sept. 13, 2015 at Oakland — Justin Tuck blocked a Mike Nugent PAT attempt

SCORED SAFETY

Oct. 16, 2016 at New England — Andy Dalton tackled in end zone by Dont'a Hightower

WON SHUTOUT

Sept. 10, 2017 vs. Baltimore (20-0)

LONGEST

(All plays are touchdowns unless noted otherwise. Updated through 2019 season.)

BENGALS

- Louis Breeden interception at San Diego, 11-8-81 1. 102 yds.
- Eric Bieniemy kickoff return at N.Y. Giants, 10-26-97 Artrell Hawkins interception at Houston, 11-3-02
- 102 vds. Dre Kirkpatrick — interception at Denver, 11-19-17 (not a TD)
- **4.** 101 yds.
- 100 yds.
 99 yds. Glenn Holt — kickoff return at Buffalo, 11-4-07 Tremain Mack — kickoff return vs. Tennessee, 11-14-99
- Stanford Jennings kickoff return at Kansas City, 11-13-88 98 yds.
- Darryl Williams interception vs. Pittsburgh, 11-7-93 Willie Shelby kickoff return at Cleveland, 10-3-76
- 97 yds. 97 yds.
- Tremain Mack kickoff return at Baltimore, 9-27-98 Adam Jones kickoff return vs. Carolina, 10-12-14 (not a TD) Ray Griffin interception vs. San Diego, 11-11-79
- 97 yds. 96 yds.
- 96 yds. Corey Dillon - rush at Detroit, 10-28-01
- 96 yds. 95 yds.
- Bernard Scott kickoff return at Pittsburgh, 11-15-09
 Carl Pickens punt return at Green Bay, 9-20-92
 Lemar Parrish kickoff return at Buffalo, 11-8-70
 Tim McGee kickoff return at Buffalo, 11-8-70
 Ken Anderson to Billy Brooks pass at Minnesota, 11-13-77
- 94 yds. 94 yds.
- 94 yds. Brandon Bennett — kickoff return at Baltimore, 11-10-02
- Tab Perry kickoff return at Pittsburgh, 12-4-05 (not a TD)
 Brandon Wilson kickoff return at Baltimore, 11-10-19 94 yds. 92 yds.
- 90 yds. Lemar Parrish — punt return vs. Washington, 10-6-74
 - Virgil Carter to Speedy Thomas pass vs. Philadelphia, 9-19-71 David Dunn kickoff return vs. Pittsburgh, 11-10-96

OPPONENTS

- Mercury Morris (Miami) kickoff return at Cincinnati, 9-14-69 **1.** 105 yds. —
- Trindon Holliday (Denver) kickoff return at Cincinnati, 11-4-12 Bob Gresham (Houston) kickoff return at Cincinnati, 9-23-73 105 yds. 103 vds.
- Derrick Mason (Tennessee) kickoff return at Cincinnati, 11-18-01 4. 101 yds.
- **5.** 100 yds.
- Max Anderson (Buffalo) kickoff return at Cincinnati, 9-22-68 Jon Vaughn (New England) kickoff return at Cincinnati, 12-20-92 100 yds.
- Antwaan Randle El (Pittsburgh) kickoff return at Cincinnati, 10-13-02 99 yds.
- Jeff Garcia to Andre' Davis (Cleveland) pass at Cleveland, 10-17-04 Terrence McGee (Buffalo) kickoff return at Cincinnati, 12-24-05 Chad Williams (Baltimore) interception at Cincinnati, 12-1-02 99 yds.
- 99 ýds.
- 98 yds.
- 97 yds. 97 yds.
- Darren Lewis (Chicago) kickoff return at Chicago, 11-8-92 Brandon Tate (New England) kickoff return at New England, 9-12-10
- Carl Roaches (Houston) kickoff return at Houston, 10-4-81 Bobby Humphrey (N.Y. Jets) kickoff return at Cincinnati, 12-21-86 Aaron Bailey (Indianapolis) kickoff return at Cincinnati, 12-22-96 96 yds.
- 96 yds. 95 yds.
- 95 yds.
- Lamont Brightful (Baltimore) punt return at Baltimore, 11-10-02 Herschel Walker (Philadelphia) kickoff return at Cincinnati, 12-24-94 Brent Grimes (Miami) interception return at Miami, 10-31-13 94 yds. — 94 yds. —
- 94 yds.
- Ben Roethlisberger to Martavis Bryant (Pittsburgh) pass at Cincinnati, 12-7-14 Robert Lyles (Houston) fumble return at Cincinnati, 10-19-86 Billy Lefear (Cleveland) kickoff return at Cleveland, 11-23-75 (not a TD) 93 yds.
 - Bo Jackson (L.A. Raiders) rush at Los Angeles, 11-5-89
 - Eric Metcalf (Cleveland) punt return at Cincinnati, 9-4-94

PRO BOWL HISTORY

Below is a list of the Bengals selected for the NFL Pro Bowl (1970-present) and AFL All-Star games (1968-69) — listed both by player and by year. The years listed are the seasons during which the selections were earned, not the calendar years in which the games were played.

	PLAYER		BY YEAR
PLAYER	SELECTIONS	YEAR(S)	YEAR PLAYER(S)
Anthony Munoz, OT	11	1981-91	1968 — C Bob Johnson, RB Paul Robinson, TE Bob Trumpy
Geno Atkins. DT		2011-12. '14-19	1969 — LB Bill Bergey, RB Paul Robinson, TE Bob Trumpy
A.J. Green, WR		2011-17	1970 — CB Lemar Parrish, TE Bob Trumpy
Chad Johnson, WR		2003-07, '09	1971 — CB Lemar Parrish
Lemar Parrish, CB		1970-71, '74-77	1972 — WR Chip Myers, DT Mike Reid
Ken Anderson, QB		1975-76, '81-82	1973 — WR Isaac Curtis, DT Mike Reid, TE Bob Trumpy
Willie Anderson, OT		2003-06	1974 — S Tommy Casanova, WR Isaac Curtis, CB Lemar Parrish
James Brooks, RB		1986. '88-90	1975 — QB Ken Anderson, WR Isaac Curtis, CB Lemar Parrish
Isaac Curtis, WR		1973-76	1976 — QB Ken Anderson, DE Coy Bacon, S Tommy Casanova, WR Isaac Curtis, LB Jim LeClair, CB Lemar Parrish
Bob Trumpy, TE		1968-70. '73	1977 — DE Coy Bacon, S Tommy Casanova, CB Lemar Parrish
Tommy Casanova, S	3	1974. '76-77	1978 — (none)
Cris Collinsworth, WR		1981-83	1979 (none)
Andy Dalton, QB		2011. '14. '16	1980 — (none)
Corey Dillon, RB		1999-2001	1981 — QB Ken Anderson, WR Cris Collinsworth, FB Pete Johnson, P Pat McInally, OT Anthony Munoz
Boomer Esiason, QB		1986, '88-89	1982 — QB Ken Anderson, WR Cris Collinsworth, OT Anthony Munoz, TE Dan Ross
David Fulcher, S		1988-90	1983 — WR Cris Collinsworth, OT Anthony Munoz
Rodney Holman, TE		1988-90	1983 — WR Cris Collinsworth, OT Anthony Munoz 1984 — OT Anthony Munoz
Max Montoya, G		1986. '88-89	1904 — Of Artinony Munoz 1985 — OT Artinony Munoz
Max Montoya, G Andrew Whitworth, OT	3	2012, '15-16	1986 — RB James Brooks, QB Boomer Esiason, G Max Montoya, OT Anthony Munoz
Coy Bacon, DE		1976-77	1987 — NT Tim Krumrie, OT Anthony Munoz
Carlos Dunlap, DE		2015-16	1988 — RB James Brooks, WR Eddie Brown, QB Boomer Esiason, S David Fulcher, TE Rodney Holman, NT Tim Krumrie, G Max Montoya,
Jermaine Gresham, TE		2011-12	OT Anthony Munoz, CB Eric Thomas
Tim Krumrie, NT		1987-88	1989 — RB James Brooks, QB Boomer Esiason, S David Fulcher, TE Rodney Holman, G Max Montoya, OT Anthony Munoz
Carson Palmer, QB		2005-06	1990 — RB James Brooks, S David Fulcher, TE Rodney Holman, OT Anthony Munoz
Carl Pickens, WR		1995-96	1991 — OT Anthony Munoz
Mike Reid, DT		1972-73	1992 — RB Harold Green
Paul Robinson, RB		1968-69	1993 — (none)
Ashley Ambrose, CB		1996	1994 — (none)
Bill Bergey, LB		1969	1995 — QB Jeff Blake, WR Carl Pickens
Jeff Blake, QB		1995	1996 — CB Ashley Ambrose, WR Carl Pickens
Eddie Brown, WR		1988	1997 — (none)
Vontaze Burfict, LB		2013	1998 — (none)
Tyler Eifert, TE		2015	1999 — RB Corey Dillon, KR Tremain Mack
Shayne Graham, K		2005	2000 — RB Corey Dillon
Harold Green, RB		1992	2001 — RB Corey Dillon
Clark Harris, LS	1	2017	2002 — FB Lorenzo Neal
T.J. Houshmandzadeh, WR		2007	2003 — OT Willie Anderson, WR Chad Johnson
Kevin Huber, P		2014	2004 — OT Willie Anderson, CB Tory James, WR Chad Johnson, RB Rudi Johnson
Tory James, CB		2004	2005 — OT Willie Anderson, K Shayne Graham, WR Chad Johnson, CB Deltha O'Neal, QB Carson Palmer
Bob Johnson, C		1968	2006 — OT Willie Anderson, WR Chad Johnson, QB Carson Palmer (Pro Bowl Player of the Game)
Pete Johnson, FB		1981	2007 — WR T.J. Houshmandzadeh, WR Chad Johnson
Rudi Johnson, RB	1	2004	2008 — (none)
Adam Jones, CB		2015	2009 — WR Chad Johnson
Jim LeClair, LB		1976	2010 — (none)
Tremain Mack, KR		1999	2011 — DT Geno Atkins, QB Andy Dalton, WR A.J. Green, TE Jermaine Gresham
Pat McInally, P		1981	2012 — DT Geno Atkins, WR A.J. Green, TE Jermaine Gresham, OT Andrew Whitworth
Chip Myers, WR		1972	2013 — LB Vontaze Burfict, WR A.J. Green
Lorenzo Neal, FB		2002	2014 — DT Geno Atkins, QB Andy Dalton, WR A.J. Green, P Kevin Huber
Reggie Nelson, S		2015	2015 — DT Geno Attkins, DE Carlos Dunlan, TE Tyler Eifert, WR A.J. Green, CB Adam Jones, S Reggie Nelson, RB Cedric Peerman.
Deltha O'Neal, CB		2005	OT Andrew Whitworth
Cedric Peerman, RB		2005	2016 — DT Geno Atkins, QB Andy Dalton, DE Carlos Dunlap, WR A.J. Green, OT Andrew Whitworth
Dan Ross, TE		1982	2017 — DT Geno Atkins, WR AJJ, Green, LS Clark Harris
Eric Thomas. CB	1	1988	2017 — DT Geno Akins, WR A.J. Green, LS Clark nams 2018 — DT Geno Akins
_IIC IIIOIIIa5, CD	I	1900	2019 — DT Geno Atkins

HALL OF FAME HISTORY

ANTHONY MUNOZ

The Bengals' **Anthony Munoz**, who defined the art of playing offensive tackle in the National Football League, was inducted on Aug. 1, 1998 to the Pro Football Hall of Fame. It was the first year of Hall eligibility for Munoz, whose final NFL season was 1992 with the Bengals. There currently are 346 Hall of Famers, and Munoz is one of only 87 players selected in their first year of eligibility.

Munoz was a consensus All-American at the University of Southern California, and the Bengals claimed him with the third overall pick in the 1980 draft, despite the fact some teams considered him damaged goods due



to past knee surgery. The move turned out as one of the best draft gambles in franchise history, as Munoz went on to play 13 Bengals seasons (1980-92), including 11 ('81-91) in which he was chosen for the AFC-NFC Pro Bowl game. At the time of his retirement (1992), that was the most selections of any player in NFL history. He also earned All-Pro honors (full NFL, not just the AFC) every season from 1981 through '91.

"Anthony's induction was very gratifying to our organization and to all of our fans," said Mike Brown, Bengals president. "It was particularly so because the selectors recognized Anthony as a truly special player and person who deserved election on his first try. During his playing days, no one in the NFL was better. It's justifiable to consider him as the best offensive lineman ever, and he has conducted his personal and family life in a way that is a great credit to the Bengals and the NFL."

Munoz's off-field efforts earned him the NFL's prestigious Man of the Year Award in 1991.

Munoz played for the Bengals in both of their Super Bowl appearances, as a second-year player in Super Bowl XVI at Pontiac, Mich., and as a ninth-year vet in Super Bowl XXIII at Miami.

In 1994, he was one of three offensive tackles named to the NFL's official 75th Anniversary Team. He joined his fellow tackles from that 75th Anniversary Team — Forrest Gregg and Roosevelt Brown — in the Hall of Fame.

Munoz's exceptional agility and athleticism is reflected by his entry line in the Bengals' all-time pass receiving statistics. He caught seven passes in his career, playing as a tackle-eligible, and four of those receptions were for touchdowns.

In six of his 13 Bengals seasons, Munoz earned at least one major award as



NFL Offensive Lineman of the Year. One award citation, issued by NFL Alumni, reads: "The NFL has three levels of offensive linemen. The bottom rung is for players aspiring to make the Pro Bowl. The next step is for those who have earned all-star status. Then there's Anthony Munoz. He's alone at the top, a sure Hall of Famer."

Though there are other Hall of Fame members with some Hispanic ancestry, Munoz is considered the first player of primarily Hispanic background to enter the Hall. Munoz was born in Ontario, Calif. His parents also are native Californians, and his grandparents were born in Chihuahua, Mexico.

OTHER PLAYER/COACH CONNECTIONS

Munoz is the only player who performed primarily for the Bengals to gain entry to the Hall. Two other Hall of Fame players — wide receivers **Charlie Joiner** and **Terrell Owens** — are former Bengals, but both played the majority of their careers with other teams. Joiner, who was with the Bengals from 1972-75, played the majority of his career with San Diego. He was inducted in 1996. Owens, who was a Bengal in 2010, also was with San Francisco, Philadelphia, Dallas and Buffalo. He was inducted as a member of the 2018 class.

Paul Brown, founder and first head coach of the Bengals and the Browns, is in the Hall, but he was inducted in 1967, before the Bengals' first season.

Three other Hall of Famers also spent time as Bengals coaches. **Bill Walsh**, inducted for his success as head coach of the San Francisco 49ers, was a Bengals assistant under Paul Brown from 1968-75. He was inducted in 1993. **Forrest Gregg**, Bengals head coach from 1980-83, was inducted in '77, based on his playing career as an offensive tackle, primarily with Green Bay. And **Dick LeBeau**, a Bengals coach for 19 seasons, was inducted in 2010 for his exploits as a cornerback for the Detroit Lions. LeBeau was Bengals head coach for the last 13 games of 2000, as well as '01-02. LeBeau was a Cincinnati assistant coach from 1980-91 and from '97 through the first three games of 2000.

More on Paul Brown: Brown was not only the founder and first coach of both the Bengals and the Browns, but he was one of the great innovators in pro football history.

"Whether they know it or not, nearly everyone in football has been affected by Paul Brown," former NFL Commissioner Pete Rozelle said in 1991. "His wealth of ideas changed the game."

Elected in 1967 to the Pro Football Hall of Fame, Brown also was founder and first coach of the Cleveland Browns, whom he guided to seven league championships in their first 12 seasons. He posted a .665 winning percentage over 25 years of pro coaching (222-112-9, including playoffs). Earlier in his career, he created an Ohio dynasty at Massillon High School and coached Ohio State University to a national championship (1942).

Brown pioneered coaching as a year-round profession, invented the draw play, introduced the use of face masks on helmets, initiated film study and classroom instruction of players, and was the first coach to call plays from the sidelines. He also broke the color barrier in modern American pro sports, as his Cleveland team featured black stars Marion Motley and Bill Willis in 1946, a year before Jackie Robinson's debut in Major League Baseball.

Born in Norwalk, Ohio, and reared in Massillon, Ohio, Brown was Bengals coach and general manager from 1968-75. He stepped down as coach following an 11-3 season in 1975, and continued in the GM's role until his death at age 82 on Aug. 5, 1991.

BENGALS ITEMS IN THE HALL

The Hall of Fame houses many pieces of Bengals history, including:

- Full uniform including jersey, pants, and helmet of OT Anthony Munoz during the last season of his Hall of Fame career.
 - Coach Paul Brown's "signature" hat he wore on the sidelines.
 - QB Boomer Esiason's jersey from his MVP season in 1988.
- RB Corey Dillon's jersey from Dec. 4, 1997 when he established a rookie single-game rushing record vs. Tennessee.
- The jersey, pants, and shoes worn by Dillon on Oct. 22, 2000 when he set the then-NFL record of 278 rushing yards in Bengals' 31-21 win vs. Denver.
- The football used on the opening kickoff of the Bengals' inaugural regularseason home game on Sept. 14, 1968. Cincinnati defeated Denver, 24-10.
- QB Andy Dalton's jersey from Nov. 1, 2015 when he defeated Pittsburgh for his 23rd road win, tying Dan Marino, Ben Roethlisberger, and Matt Ryan for most road wins in their first five NFL seasons.
 - Jerseys worn by RB Archie Griffin and CB Ken Riley.
 - Back rest of seat from Cinergy Field, formerly Riverfront Stadium.
- Shovel used for the groundbreaking of Paul Brown Stadium, which took place on Cincinnati's riverfront on April 25, 1998.
- Autographed metal bucket from the groundbreaking ceremony of PBS, signed by Bengals president Mike Brown, Hamilton County Commissioners Bob Bedinghaus and Tom Neyer, Cincinnati Mayor Roxanne Qualls and others.
 - Framed water color drawing of WR Isaac Curtis.
- Draft cards. The cards were written on by a team representative and turned into NFL officials to identify each draft pick.

STADIUM HISTORY

PAUL BROWN STADIUM — 2000-PRESENT

Paul Brown Stadium, home of the Bengals on Cincinnati's downtown riverfront, plays host to its 21st NFL season in 2020. PBS, as it's known for short, opened in 2000. The first game was an Aug. 19 preseason contest vs. Chicago, a 24-20 Bengals win. The first regular-season game was a 24-7 loss to Cleveland on Sept. 10.

Named for the NFL legend who was Bengals founder, chief executive and first head coach, the stadium has won numerous honors and has helped keep Cincinnati in the national sports spotlight. Over the last 15 seasons (2004-18), PBS has hosted 23 nationally televised Bengals games, and

one nationally televised game is scheduled at PBS for 2020.

From 2003-10 at PBS, the Bengals sold out a franchise-record 57 consecutive home games (regular and postseason).

The stadium features a sleek design and blends seamlessly with the city, open to views of downtown to the north and the Ohio River to the south.


National recognition for PBS has come in various modes. In 2007, PBS was the only football stadium to make a Harris Interactive list of "America's favorite 150 buildings and structures." PBS ranked 101st on a list whose range included all manner of major structures — skyscrapers, museums, churches, hotels, bridges, national memorials and more. No other football stadium was voted among the top 150, and among all sports venues, only two historic baseball parks — Wrigley Field and the old Yankee Stadium — ranked higher than PBS.

In 2002, in an industry rarity, the stadium was singled out by both of the nation's premier architecture magazines, Architectural Record and Architecture. The two stories came on the heels of PBS receiving the 2001 Merit Award from the American Institute of Architects (California Council). It marked the first time an NFL stadium received the award from the prestigious AIA.

The acclaim began well before the stadium's 2000 opening. In May of 1998, studies of PBS' design led to it being among 15 winners from a field of more than 300 projects for an American Architecture Award.

In closer-to-home reaction, the stadium also debuted to rave reviews.

After a tour of PBS in June of 2000, some two months before the first game, Cincinnati Enquirer columnist Paul Daugherty wrote:



"The place is gorgeous. If the Bengals were trying to butter me up by giving me the tour, it worked. Every seat is good."

At roughly the same time, Cincinnati Post columnist Bill Koch wrote:

"The views come at you from every angle. Unlike Cinergy Field (formerly Riverfront Stadium), which cut you off from the city once you were inside, this stadium celebrates its setting.

"From the west side, you gaze into Price Hill, with Union Terminal off in the distance. From the east, you walk through the club lounge, where you can see the river, the Roebling Suspension Bridge

and the downtown skyline. You are not in Anytown, USA. You are unmistakably in Cincinnati."

Mike Brown, a son of Paul Brown and the club's chief executive since 1991, puts it this way:

"In the best stadiums, the experience of just walking in wakes you up. It's exciting just to be there. From day one, we made this a goal for our stadium. We want it to be the best setting for pro football in the country, and we think our fans will agree that it is."

Though proud of PBS' much-hailed outer design, the Bengals are prouder still that the stadium has fulfilled a primary goal of serving as a premier venue for watching football. Almost 70 percent of the seats are along the sidelines, positioned for the best possible sight lines to the action.

PBS also serves as a link to the past. In an era when many sports facilities carry corporate names, Cincinnati's stadium bears only the name of Paul Brown.

"We like the fact that our stadium name honors the tradition of the NFL," says Mike Brown. "Many names now don't have anything to do with the game."


The stadium includes 132 suites and 7600 club seats.

Additional facts and figures on PBS:

SEATING CAPACITY: 65,515.

DIMENSIONS: The stadium site covers approximately 22 acres, and Paul Brown Stadium itself reaches a height of 157 feet.

PLAYING SURFACE: Twenty-Four/Seven synthetic turf system by Shaw Sports Turf (installed by The Motz Group in 2018).



RIVERFRONT STADIUM/CINERGY FIELD — 1970-99

(Was called Riverfront Stadium from 1970-95, and renamed Cinergy Field in '96.)

Like Paul Brown Stadium, Riverfront Stadium was located in downtown Cincinnati on the bank of the Ohio



River. Its site was about a quarter-mile east of the PBS site. It was renamed Cinergy Field in 1996.

Housing the Bengals and baseball's Cincinnati Reds, Riverfront/Cinergy was one of a number of circular, dual-sport facilities built in the U.S. in the 1960s and early '70s. Seating capacity for Bengals games was 60,389 in the stadium's full football configuration and 56,759 during shared periods with baseball.

Riverfront hosted the most celebrated victory in Bengals history, the 1981 season AFC Championship game known as the "Freezer Bowl." The Bengals defeated San Diego 27-7 on a day with the lowest wind chill (minus-59 degrees) and second-coldest temperature reading (minus-9) in NFL history. The Bengals won their second AFC title at Riverfront in 1988, defeating Buffalo 21-10.

The longest Bengals sellout streak at Riverfront was 43 games, from the 1988 season opener through the '92 home finale.

The Reds continued playing in Cinergy Field for three seasons (2000-02) after the Bengals departed for PBS, and Cinergy was imploded in December of '02 to make room for new riverfront development.

NIPPERT STADIUM — 1968-69

The Bengals played their first two seasons in Nippert Stadium on the campus of the University of Cincinnati. When the Bengals played at Nippert, its seating capacity was listed as 31,301.



The Nippert Stadi-

um site began hosting UC games in 1902. It remains the home of the Bearcats today, and still stands is the third-oldest NCAA FBS stadium. Nippert has been expanded and upgraded many times over the years. Its current seating capacity is approximately 40,000, and its most recent major renovation took place from 2014 through early '15 (the Bearcats played their 2014 home games at Paul Brown Stadium, but returned to Nippert for the '15 season).

The stadium began in 1902 as Carson Field, named after Arch Carson, who played a significant role in starting football on the UC campus in 1885. In 1901, as physical director of the university, Carson guided the construction of the first field, which was later named for him (to this day, Nippert's playing surface still is called Carson Field). Fans watched from wooden bleachers constructed on the hillside adjacent to the field.

Construction began in 1916 on a permanent brick-and-mortar stadium, and the structure was completed in '24. The new stadium was named after Jimmy Nippert, a UC player who sustained a spike wound injury during the 1923 season finale and died a month later from blood poisoning. His grandfather, James N. Gamble of Procter & Gamble, provided the funds necessary to complete construction, and Nippert Stadium was dedicated the following November.

STADIUM FIRSTS AND LASTS

PAUL BROWN STADIUM

FIRST PRESEASON GAME: Aug. 19, 2000 / Bengals 24, Chicago 20 (attendance: 56,180)

FIRST REGULAR-SEASON GAME: Sept. 10, 2000 / Cleveland 24, Bengals 7 (attendance: 64,006)

First Bengals scoring play: Ron Dugans four-yard TD pass from Akili Smith (second quarter, 14:33)

First opponent scoring play: Travis Prentice 16-yard TD run (first quarter, 3:43)

RECORD AT PBS (REGULÁR SEASON, THROUGH 2019): 85-72-2 (.541)

LARGEST CROWD AT PBS: 66,188 on Oct. 28, 2007 / Pittsburgh 24, Bengals 13

RIVERFRONT STADIUM/CINERGY FIELD

(Stadium was called Riverfront Stadium from 1970-95 and was renamed Cinergy Field in '96.)

FIRST PRESEASON GAME: Aug. 8, 1970 / Bengals 27, Washington 12 (attendance: 52,299)

FIRST REGULAR-SEASON GAME: Sept. 20, 1970 / Bengals 31, Oakland 21 (attendance: 56,616)

First Bengals scoring play: Sam Wyche five-yard TD run (first quarter, 13:08)

First opponent scoring play: Fred Biletnikoff 20-yard TD pass from Daryle Lamonica (first quarter, 0:30)

LAST REGULAR-SEASON GAME: Dec. 12, 1999 / Bengals 44, Cleveland 28 (attendance: 59,972)

Last Bengals scoring play: Darnay Scott 52-yard TD pass from Jeff Blake; Doug Pelfrey PAT kick (third quarter, 3:15)

Last opponent scoring play: Darrin Chiaverini 19-yard TD pass from Ty Detmer; Phil Dawson PAT kick (fourth quarter, 0:49)

RECORD AT RIVERFRONT/CINERGY (REGULAR SEASON): 128-100-0 (.561)

LARGEST CROWD AT RIVERFRONT/CINERGY: 60,284 on Oct. 17, 1971 / Cleveland 27, Bengals 24

NIPPERT STADIUM

FIRST PRESEASON GAME: Aug. 3, 1968 / Kansas City 38, Bengals 14 (attendance: 21,682)

FIRST REGULAR-SEASON GAME: Sept. 15, 1968 / Bengals 24, Denver 10 (attendance: 25,049)

First Bengals scoring play: Dale Livingston 49-yard FG (third quarter, 12:02)

First Bengals touchdown: Bob Trumpy 58-yard pass from John Stofa (third quarter, 8:58)

First opponent scoring play: Bob Humphreys 33-yard FG (third quarter, 3:07)

First opponent touchdown: Eric Crabtree five-yard pass from Jim LeClair (fourth quarter, 11:57)

LAST REGULAR-SEASON GAME: Nov. 16, 1969 / Boston 25, Bengals 14 (attendance: 25,913)

Last Bengals scoring play: Jess Phillips four-yard TD run; Horst Muhlmann PAT kick (fourth quarter, 13:10)

Last opponent scoring play: Gino Cappelletti 43-yard FG (third quarter, 7:58)

Last opponent touchdown: Charley Frazier six-yard pass from Mike Taliaferro; Gino Cappelletti PAT kick (first quarter, 1:24)

RECORD AT NIPPERT (REGULAR SEASON): 6-8-0 (.429)

LARGEST CROWD AT NIPPERT: 28,642 on Sept. 29, 1968 / San Diego 31, Bengals 10

PRO FOOTBALL HISTORY IN CINCINNATI

Cincinnati was home to two other teams in the National Football League prior to the present-day Bengals.

One of the teams, known as the Cincinnati Celts, was a member of the NFL — then known as the American Professional Football Association — in the league's second season in 1921. That team finished with a 1-3-0 record in its only season.

In 1933, the NFL granted the city another franchise, this time called the Cincinnati Reds. They competed in the league for two seasons before folding. The Reds finished with a 3-6-1 record and fourth place in the league's Western Division in 1933. In 1934, they lost their first eight games before suspending operations. The St. Louis Gunners, an independent team, joined the NFL by buying the Cincinnati franchise and went 1-2 the last three weeks of the season.

It was a third team, however — one which was not a member of the NFL — that eventually proved to be the closest link to today's modern-era team.

In 1937, a team called the Cincinnati Bengals was formed as a member of the rival American Football League. It was that team's nickname which was later adopted by today's NFL franchise.

The 1937 Bengals finished with a 2-4-2 record in their first year, but the AFL folded after the season. The Bengals continued as an independent team in 1938,

playing three NFL teams that year. They beat the Chicago Bears 17-13, and the Pittsburgh Pirates 38-0, and tied the Chicago Cardinals 7-7.

In 1939, the Bengals joined a new AFL, finishing in second place with a 6-2 record. But again, the league folded after the season.

Once again, in 1940, another new AFL emerged, and again the Bengals joined. They recorded 1-7-0 and 1-5-2 marks in 1940 and '41, respectively. That AFL suffered the fate of the two AFLs before it, folding after the 1941 season as the United States entered World War II. Only this time, the Bengals folded along with it.

Pro football returned to Cincinnati 26 years later in 1967, when Paul Brown headed an ownership group which landed an expansion franchise in the modernera American Football League. Brown, a Pro Football Hall of Famer who founded and coached the Cleveland Browns from 1946-62, picked the name Bengals for the new team "to give it a link with past professional football in Cincinnati."

Hundreds of names were suggested by fans in an effort to name the new Cincinnati team, the most popular being Buckeyes. It was rejected to avoid confusion with the Ohio State Buckeyes.

The Bengals began play in the $\stackrel{.}{\text{AFL}}$ in 1968. The AFL merged with the NFL in 1970.



1938 Cincinnati Bengals

Front row (left to right): 65-Tarz Carlson, 84-Bud Payne, 60-Cole Wilging, 85-Sig Sigillo, 55-Freddy Wunderlich, 69-Joe Kruse, 14-Blond Blizzard Owen, 80-Norm Cable, 41-Irish Paykov, 54-Horse Chesney, 64-Pat Howlett, 51-Tiger Martinovich.

Back row: 70-Homer Reynolds, 72-Jug Brown, 75-King Bernard, 73-Socko Wiethe, 88-Bumper McPhail, 61-Earl Warwick, 83-Connie Mack Berry, 81-Phil Bucklew, 82-Bill Muellner, 52-Russ Sweeney, 87-Wild Bill Gerdes, 86-Turk Russ, Coach Dana M. King.

MISCELLANEOUS FACTS AND FIGURES

ENTERING 2020 SEASON

Bengals franchise firsts:

- FIRST HEAD COACH: Paul Brown, who coached from 1968 through '75.
- FIRST PLAYER: QB John Stofa, who was acquired in December, 1967, from the Miami Dolphins in a trade for two draft choices. Stofa played for the Bengals in 1968 and '69.
- FIRST DRAFT CHOICE: Center Bob Johnson, from the University of Tennessee, was the Bengals' No. 1 draft choice in their 1968 inaugural season.
- FIRST GAME: Aug. 3, 1968 a preseason home game against the Kansas City Chiefs at Nippert Stadium. The Chiefs won 38-14 in front of 21,682.
- FIRST REGULAR-SEASON GAME: On Friday night, Sept. 6, 1968, in San Diego, the Bengals began play in the American Football League. They lost to the Chargers, 29-13.
- FIRST BENGALS REGULAR-SEASON SCORING PLAY: On the Bengals' first possession of their first regular-season game Sept. 6, 1968 at San Diego RB Paul Robinson scored a touchdown on a two-yard run. Dale Livingston kicked the extra point for a 7-0 Cincinnati lead. The Chargers came back to win, 29-13.
- FIRST REGULAR-SEASON VICTORY: On Sunday, Sept. 15, 1968, the Bengals won their home opener, defeating the Denver Broncos, 24-10. A crowd of 25,049 watched at Nippert Stadium.
- FIRST PLAYOFF GAME: On Saturday, Dec. 26, 1970, the Bengals lost to the Baltimore Colts, 17-0, at Memorial Stadium in Baltimore in an AFC Divisional Playoff. The Bengals reached the playoffs in just the franchise's third season by winning the AFC Central Division with an 8-6 regular-season record.
- FIRST PLAYOFF VICTORY: On Jan. 3, 1982, the Bengals beat the Buffalo Bills, 28-21, at Riverfront Stadium in an AFC Divisional Playoff Game. A week later, the Bengals won the AFC title to earn a trip to Super Bowl XVI.

In the beginning: The Bengals' inaugural season was 1968, when they played in the American Football League (which merged with the NFL in '70).

That first Bengals team had a seven-person coaching staff (in contrast to the 23-person staff heading into the 2020 season). Head coach Paul Brown was joined by Bill Johnson (offensive line coach), Rick Forzano (offensive backfield), Jack Donaldson (defensive line), Tom Bass (defensive backfield), Bill Walsh (offensive ends) and Frank Smouse (linebackers).

Munoz made Pro Bowl history: Former Bengals OT Anthony Munoz was selected to play in 11 AFC-NFC Pro Bowl games, the most by any Cincinnati player by a margin of three. DT Geno Atkins is second with eight, and WR A.J. Green is third with seven.

At the time of his retirement after the 1992 season, Munoz's total of 11 selections was the most of any player in NFL history. To this day, Munoz still is tied for 13th in most Pro Bowl selections all time. The leaders (each with 14) are New England QB Tom Brady, Kansas City/Atlanta TE Tony Gonzalez, Indianapolis/Denver QB Peyton Manning and Houston Oilers/Tennessee OL Bruce Matthews.

Hold that line: Over Games 5-12 of the 2009 season, the Bengals set a franchise record by holding eight straight opponents under the 100-yard mark in rushing. Prior to 2009, the franchise record for consecutive games in this category was six, and that spanned two seasons (1981-82). The previous record for one season was five straight games, set in 1983.

Sellout streaks: The Bengals sold out 57 consecutive home games (regular and postseason) from Nov. 16, 2003 through Nov. 8, 2010. That Paul Brown Stadium run stands as the longest in club history, topping a 43-game streak accomplished at Riverfront Stadium between 1988 and '92.

Bengals hold winning mark in overtime: The Bengals are 17-16-3 in regular-season overtime games, for a winning percentage of .514.

Overtime was put in place for regular-season games in 1974. The Bengals have not played an overtime game in postseason.

In 2013, Cincinnati played three overtime games in the same season, the only such instance in franchise history. In all other regular seasons in which overtime existed (1974-2012 and '14-19), the Bengals played in two OT games just six times ('90, '92, '95, '01, '08 and '15).

Playing until the very end: The Bengals have played four 75-minute games (60 minutes of regulation time, plus one full 15-minute overtime

period) in team history. Of those four contests, only one resulted in a definitive outcome, while the other three resulted in ties.

The definitive outcome was a 38-35 Bengals loss to the Miami Dolphins on Dec. 22, 2019 at Hard Rock Stadium. The Dolphins earned the win when K Jason Sanders converted a 37-yard field goal as the overtime period expired.

The three ties were a 13-13 tie with Philadelphia on Nov. 16, 2008, a 37-37 tie with Carolina on Oct. 12, 2014, and a 27-27 tie with Washington on Oct. 30, 2016. The only other tie in team history — a 31-31 deadlock in 1969 at Houston — took place before overtime was instituted in the regular season.

The Bengals' 23-20 win at Cleveland Oct. 4, 2009 was the longest game the Bengals ever won. Four seconds remained in overtime when K Shayne Graham booted a 31-yard FG to break a 20-all tie.

Passing fancy: The Bengals' individual career record for most games passing for 300 or more yards is 28, held by QB Andy Dalton (2011-19).

Boomer Esiason (1984-92, '97) ranks second in 300-yard passing games with 23, followed by Ken Anderson ('71-86) with 19.

Bengals double-digit club: Entering 2020, 32 players shared the distinction of having played 10 or more campaigns for the Bengals:

PLAYER, POSITION	YEARS	SEASONS
Ken Anderson, QB	16	1971-86
Ken Riley, CB	15	1969-83
Reggie Williams, LB	14	1976-89
Jim Breech, K		1980-92
Rich Braham, C-G	13	1994-2006
Anthony Munoz, OT	13	1980-92
Joe Walter, OT	13	1985-97
Willie Anderson, OT	12	1996-2007
Isaac Curtis, WR		1973-84
Eddie Edwards, DE-DT	12	1977-88
Bob Johnson, C	12	1968-79
Bruce Kozerski, OL	12	1984-95
Tim Krumrie, NT	12	1983-94
Jim LeClair, LB		1972-83
Glenn Cameron, LB		1975-85
Robert Geathers, DE	11	2004-14
*-Clark Harris, LS		2009-19
Rodney Holman, TE	11	1982-92
*-Kevin Huber, P	11	2009-19
Lee Johnson, P-K		1988-98
Max Montoya, G-OT	11	1979-89
Domata Peko, DT		2006-16
Andrew Whitworth, OT	11	2006-16
*-Geno Atkins, DT	10	2010-19
Louis Breeden, CB		1978-87
*-Carlos Dunlap, DE	10	2010-19
Boomer Esiason, QB		1984-92, 97
Chad Johnson, WR	10	2001-10
Dave Lapham, G	10	1974-83
Pat McInally, P-WR	10	1976-85
Brad St. Louis, LS-TE		2000-09
Bob Trumpy, TE-WR	10	1968-77
NOTE 4 () () () ()		

NOTE: Asterisks note players who still were active Bengals as of July 21, 2020.

The name game: The most common last name among players on the Bengals' all-time roster is Johnson. Twenty-seven players named Johnson are on the all-time roster, including Chad Johnson, who changed his last name to Ochocinco in 2008 (then back to Johnson in '11, after his Bengals career).

Smith is second with 18, and Williams is third with 16 (not including Nick Luchey, who changed his name from Williams in 2002).

The Bengals' all-time roster has more last names start with the letter B than any other letter — a total of 106. The letter S is second with 99 names.

The only letter without a player on the team's all-time roster is X.

A rare runner: The only Bengals quarterback ever to rush for 100 yards in a game was Virgil Carter, who gained 110 on nine carries against Cleveland on Nov. 15, 1970 (it was Cincinnati's first-ever win over its Ohio rival).

Coldest NFL games on record:

- Minus-13 degrees (-48 degrees wind chill) Dec. 31, 1967, Lambeau Field, Green Bay, Wis., NFL Championship — Green Bay 21, Dallas 17
- Minus-9 degrees (-59 degrees wind chill) Jan. 10, 1982, Riverfront Stadium, Cincinnati, Ohio, AFC Championship — Cincinnati 27, San Diego 7.
- Minus-6 degrees (-25 degree wind chill) Jan. 10, 2016, TČF Bank Stadium, Minneapolis, Minn., NFC Wild Card — Seattle 10, Minnesota 9.

10 wins, no playoffs: The best Bengals team to miss out on postseason play was coach Bill Johnson's 1976 club, which went 10-4 but lost a tiebreaker to Pittsburgh for the AFC Central Division title.

Only one Wild Card team made the playoffs from each conference at that time, and it went to 11-3 New England, which lost an AFC East tiebreaker.

One other Bengals team — the 1986 club — won 10 games (10-6) and failed to make the playoffs.

Long distance leaders: Former Bengals Chris Bahr and Doug Pelfrey are the only kickers in team history to convert two field goals of 50 or more yards in the same game.

Bahr booted field goals of 55 and 52 yards vs. Houston on September 23, 1979. Pelfrey connected on attempts from 53 and 50 yards at Houston on October 24, 1993.

Talent isn't everything: The 1989 Bengals were a talented team, but never could put it all together on a weekly basis. They outscored opponents 404-285, but finished only 8-8.

Not since the 1950 Philadelphia Eagles had a break-even team outscored its foes by such a large point margin (7.4) per game.

All-time biggest crowds: Here are the Bengals' 10 largest home crowds in franchise history:

AT	TENDANCE	DATE	OPPONENT	RESULT
1.	66,188	10-28-07	Pittsburgh	L, 13-24
2.	66,113	10-1-07	New England	L, 13-34
3.	66,107	12-22-14	Denver	W, 37-28
4.	66,104	10-23-05	Pittsburgh	L, 13-27
5.	66,093	9-10-07	Baltimore	W, 27-20
6.	66,072	9-17-06	Cleveland	W, 34-17
7.	66,049	12-31-06	Pittsburgh	L, 17-23 (OT)
8.	66,035	10-1-06	New England	L, 13-38
9.	66,023	12-23-07	Cleveland	W, 19-14
10.	65,995	11-20-05	Indianapolis	L, 37-45

100 x 3 = team first: The Bengals' 27-10 win over Oakland on Dec. 10, 2006 at Paul Brown Stadium was the team's only game ever with a 100-yard rusher (Rudi Johnson, 117 yards) and two 100-yard receivers (T.J. Houshmandzadeh, 118; Chad Johnson, 101).

Fond farewell: The Bengals played their final game at Cinergy Field (previously known as Riverfront Stadium) on Dec. 12, 1999, and they made the facility's finale a memorable one.

Before a sellout crowd of 59,972, the Bengals defeated Cleveland, 44-28, as the Cincinnati defense set a team record by allowing only 11 net rushing yards (11 carries). The Browns' longest rush of the day was three yards. The previous low by a Bengals opponent had been 22 yards by Houston on Dec. 23, 1990.

Offensively, that game saw the Bengals roll for 279 rushing yards (on 53 carries) — the second-most rushing yards in team history at the time and most ever in a home game (now fourth-best in history and third-highest at home).

	BENGAL	9 SING	LE-9E	ASON LEAGUE		KENC	E LEADERS	
				— NFL —				
	R RATING		RECE	PTIONS	I	KICKO	OFF RETURN AVERAGE	
(Curren	t rating system in place since 1973)		2007	T.J. Houshmandzadeh	*^112	2014	Adam Jones	
1974	Ken Anderson					2019	Brandon Wilson	31.3
1975	Ken Anderson			VING YARDS				
1981	Ken Anderson		2006	Chad Johnson	1369	PUNT	ING AVERAGE	
1982	Ken Anderson	95.3				1970	Dave Lewis	46.
1988	Boomer Esiason	97.4	INTER	CEPTIONS		1971	Dave Lewis	44.
			2005	Deltha O'Neal		1978	Pat McInally	43.
PASSIN	IG YARDS		2015	Reggie Nelson	*8	1981	Pat McInally	45.
1974	Ken Anderson	2667					•	
1975	Ken Anderson	3169	PUNT	RETURN AVERAGE				
			1974	Lemar Parrish				
TOUCH	DOWN PASSES		1984	Mike Martin	15.7			
2005	Carson Palmer	32						
				— AFC —				
SCORI	IG		I PASSI	NG YARDS	I	INTER	CEPTIONS	
1981	Jim Breech	*115	1974	Ken Anderson	#2667	1976	Ken Riley	
1987	Jim Breech	97	1975	Ken Anderson	#3169	1982	Ken Riley	*
2005	Shayne Graham					1983	Ken Riley	
	,		TOUC	HDOWN PASSES		2005	Deltha O'Neal	#*^1
RUSHIN	IG YARDS		1988	Boomer Esiason	*28	2015	Reggie Nelson	#*:
1968	Paul Robinson	**1023	1989	Boomer Esiason		2010	rtoggio rtolcon	
2018	Joe Mixon		1995	Jeff Blake		PUNT	ING AVERAGE	
			2005	Carson Palmer		1970	Dave Lewis	#46
топсн	DOWNS		-000	Carcon r annor		1971	Dave Lewis	
1983	Pete Johnson	*1⊿	RECE	PTIONS		1978	Pat McInally	#43
1988	Ickey Woods		1995	Carl Pickens	aa	1981	Pat McInally	
1995	Carl Pickens	^17	1996	Carl Pickens		1301	Tat Worlany	
1000	Carr lokers	17	2005	Chad Johnson		PLINT	RETURN AVERAGE	
DASSE	R RATING		2007	T.J. Houshmandzadeh		1974	Lemar Parrish	#^18
	t rating system in place since 1973)		2001	1.0. 1100311110110200011	π 112	1984	Mike Martin	
1974	Ken Anderson	#95.7	RECE	VING YARDS		2014	Adam Jones	
1975	Ken Anderson		1973	Isaac Curtis	8/13	2014	Adam Jones	12.
1981	Ken Anderson	#00.3	1988	Eddie Brown		KICK	OFF RETURN AVERAGE	
1982	Ken Anderson		2003	Chad Johnson		1999	Tremain Mack	27
1988	Boomer Esiason	#07.4	2003	Chad Johnson		2014	Adam Jones	
1989 2015	Boomer Esiason	9Z.1	2005 2006	Chad Johnson Chad Johnson	1432	2016 2019	Alex Erickson Brandon Wilson	
2015	Andy Dalton	^100.3	2006	Chad Johnson	#1309	2019	Brandon Wilson	#31.
				KEY				
		#	Also led/t	ied NFI * Tied	for lead			
					erican Football Lea	امس		
		I ~ 1	misu a be	niyais iecolu Alli	CITCAIT FUULDAII LEA	iyut		

Get the point? Only three times in the Bengals' 49 seasons has a non-kicker led the team in scoring.

In 1979, FB Pete Johnson was the team's leading scorer with 90 points (15 TDs). FB Ickey Woods led the 1988 Bengals with 90 points (15 TDs). And in 2001, HB Corey Dillon scored a team-high 78 points (13 TDs).

A special explosion: The Bengals' record for most points scored in a game by special teams units is 31, in a 43-14 win at Buffalo on Nov. 8, 1970.

CB Lemar Parrish scored two special teams TDs, one on a 95-yard kickoff return and another on an 83-yard return of a blocked field goal attempt. K Horst Muhlmann added 15 points on five field goals, and four PATs by Muhlmann completed the special teams onslaught.

The offense scored only one TD, on a one-yard run by RB Jess Phillips. The defense scored a TD on an eight-yard fumble return by DE Royce Berry.

Perfection at home: The Bengals have gone undefeated (and untied) at home during the regular season four times in team history:

- 8-0 in the Super Bowl season of 1988
- 8-0 in the 2013 playoff season
- 7-0 in the 1973 playoff season
- 4-0 in the strike-shortened 1982 playoff campaign

Bengals QB MVPS: Two Bengals, both quarterbacks from the club's Super Bowl teams, have been named by nationwide panels of media as winners of the Associated Press NFL Most Valuable Player Award.

Ken Anderson was the winner in 1981, leading the NFL with a 98.4 passer rating. He completed 300 of 479 passes (62.6 percent) for 3754 yards, with a then-club record 29 TD passes against 10 INTs.

Boomer Esiason was the 1988 winner, leading the league with a 97.4 rating and tying for the AFC lead in TDs with 28. He completed 223 of 388 passes (57.5 percent) for 3572 yards, with 14 INTs.

Both QBs led their teams to 12-4 records in the regular season.

This record holds the record: The oldest individual season record in Bengals history — and the only one still standing from Nippert Stadium — is QB Greg Cook's average of 9.41 yards gained per passing attempt in 1969.

Parrish hits paydirt: The only Bengals player ever to score two touchdowns in a game on returns and/or recoveries is Lemar Parrish — and he did it three times.

Parrish, a Bengals cornerback and kick returner from 1970-77, scored two TDs on Nov. 8, 1970 at Buffalo (95-yard kickoff return and 83-yard return of a blocked FG attempt); on Dec. 17, 1972 at Houston (25-yard interception return and 33-yard interception return); and on Oct. 6, 1974 vs. Washington (90-yard punt return and 47-yard fumble return).

Double whammy: Twice in Bengals history, two Cincinnati players have broken the 100-yard rushing mark in the same game.

On Oct. 29, 1972, in a 30-7 win vs. Houston, RB Doug Dressler gained 110 yards and HB Essex Johnson ran for 103 yards. On Dec. 7, 1986, in a 31-7 victory at New England, HB James Brooks rushed for 163 yards and FB Stanley Wilson gained 120 yards.

The longest shots: The latest-drafted player ever to make the Bengals' all-time roster was K-P Dave Green of Ohio University.

Green was the 418th selection in the 1972 draft, taken in the 17th round. He didn't make the roster in 1972, and had a brief stint (no games played) with Houston in '73 before being re-acquired by Cincinnati. Green played for the Bengals from 1974-75, scoring 70 points and averaging 40.1 yards on 134 punts. He was acquired by Tampa Bay in 1976, and stayed in the NFL through '79.

The latest-drafted player ever to make the Bengals roster in the same season of his selection was LB Larry Ely of Iowa. Ely was the 397th selection in 1970, a 16th-round pick. He played for Cincinnati in 1970 and '71.

BENGALS PLAYOFF RESULTS

	Reco	ord: 5-14		
SEASON DAT	E OPPONENT	W-L	SCORE	PLAYOFF GAME
1970Dec.	26 at Baltimore	L	0-17	Divisional Playoff
1973Dec.	23 at Miami	L	16-34	Divisional Playoff
1975Dec.	28 at Oakland Raide	rsL	28-31	Divisional Playoff
1981Jan.	3 BUFFALO	W	28-21	Divisional Playoff
Jan.	10 SAN DIEGO	W	27-7	AFC Championship
Jan.	24 SAN FRANCISCO	O 49ERS L	21-26	Super Bowl XVI
1982Jan.	9 N.Y. JETS	L	17-44	First-Round Playoff
1988Dec.	31 SEATTLE	W	21-13	Divisional Playoff
Jan.	8 BUFFALO	W	21-10	AFC Championship
Jan.	22 San Francisco 49	ersL	16-20	Super Bowl XXIII
1990Jan.	6 HOUSTON	W	41-14	Wild Card Playoff
Jan.			10-20	Divisional Playoff
2005Jan.	8 PITTSBURGH	L	17-31	Wild Card Playoff
2009Jan.	9 N.Y. JETS	L	14-24	Wild Card Playoff
2011Jan.	7 at Houston	L	10-31	Wild Card Playoff
2012Jan.	5 at Houston	L	13-19	Wild Card Playoff
2013Jan.			10-27	Wild Card Playoff
2014Jan.			10-26	Wild Card Playoff
2015Jan.	9 PITTSBURGH	L	16-18	Wild Card Playoff

High-scoring affairs: The two highest-scoring games (combined point totals of both teams) in Bengals history have both come against the Cleveland Browns. Here are the five highest-scoring games in franchise history:

TC	TAL POINTS	DATE AND OPPONENT	RESULT
1.	106	Nov. 28, 2004 vs. Cleveland	W, 58-48
2.	96	Sept. 16, 2007 at Cleveland	L, 45-51
3.	90	Nov. 12, 2006 vs. San Diego	L, 41-49
4.	86	Nov. 30, 1997 at Philadelphia	L, 42-44
5.	85	Sept. 22, 1985 vs. San Diego	L, 41-44

Riley reigns supreme: In the Bengals record book, the most dominant lead in a major career category belongs to CB Ken Riley. His 65 interceptions nearly double the total (33) of second-place CB Louis Breeden.

Bengals tap the Buckeye pipeline: Ohio State is by far the top supplier of college talent to the Bengals, with 34 former Buckeyes having qualified for the team's official all-time roster.

Notable former Buckeye Bengals include Pro Bowl FB Pete Johnson (1977-83), the No. 4 rusher in Bengals history, as well as RB Archie Griffin ('76-83), CB Ray Griffin ('78-84), OT Rufus Mayes ('70-78), K Mike Nugent (2010-16) and DT Dan Wilkinson ('94-97).

The school with the next highest number of alumni is Florida, with 19. Four schools — Arizona State, Michigan, Penn State and West Virginia — are tied for third with 18 Bengals alumni each.

Record crowd: The official attendance figure of 91,653 for Cincinnati's 28-14 loss at Dallas on Oct. 9, 2016 at AT&T Stadium was the largest ever for a Bengals regular-season game.

The previous record was 87,786 at Cincinnati's 17-10 win on Nov. 14, 2004 at FedExField in Washington.

The record for all Bengals games remains 92,045, recorded at the Los Angeles Coliseum for the 1990 season Divisional Playoff game against the L.A. Raiders on Jan. 13, 1991.

Go long ... real long: The Bengals' record book lists two pass plays of 90 or more yards:

- QB Ken Anderson hooked up with WR Billy Brooks for a team-record 94-yarder for a touchdown Nov. 13, 1977 at Minnesota.
- QB Virgil Carter connected with WR Speedy Thomas for a 90-yard TD strike on Sept. 19, 1971 vs. Philadelphia at Riverfront Stadium.

Worst to first: Four times in their history, the Bengals have finished first in their division (in 1970, '81, '88 and '90) after finishing in last place the season before.

BE	BENGALS SUPER BOWL STARTERS								
	SUPER BOWL XVI								
OFF	ENSE	DEFE	NSE						
WR	Cris Collinsworth	LDE	Eddie Edwards						
LOT	Anthony Munoz	NT	Wilson Whitley						
LG			Ross Browner						
C	Blair Bush	LOLB	Bo Harris						

Max Montoya Jim LeClair ROT Mike Wilson RII B Glenn Cameron Dan Ross ROLB Reggie Williams ΤE Isaac Curtis LCB Louis Breeden OR Ken Anderson RCB Ken Riley Bobby Kemp Charles Alexander Bryan Hicks Pete Johnson FS

SUPER BOWL XXIII OFFENSE DEFENSE WR Tim McGee LDE Jim Skow

Anthony Munoz

LG	Bruce Řeimers	RDE	Jason Buck
0	Bruce Kozerski	LOLB	Leon White
RG	Max Montoya	LILB	Carl Zander
ROT	Brian Blados	RILB	Joe Kelly
ΤE	Rodney Holman	ROLB	Reggie Williams
WR	Eddie Brown	LCB	Lewis Billups
QB	Boomer Esiason	RCB	Eric Thomas
НВ	James Brooks	SS	David Fulcher
FB	Ickey Woods	FS	Solomon Wilcots

Tim Krumrie

DL TDs to remember: On Oct. 7, 2018, Bengals DEs Michael Johnson and Sam Hubbard both scored TDs in the fourth quarter, leading Cincinnati to a comeback win over the Miami Dolphins at Paul Brown Stadium.

Johnson struck first and knotted the game at 17 when he picked off a Ryan Tannehill pass and returned it 22 yards for a TD. Later in the quarter, Hubbard recovered a Tannehill fumble (forced by DE Carlos Dunlap) and returned it 19 yards for a score, putting the Bengals ahead by the final 27-17 margin.

It marked the first time in Bengals history, and just the second time since the 1970 AFL/NFL merger, that two defensive linemen scored TDs in the same quarter. The only other instance came on Dec. 10, 1989, when Minnesota's Keith Millard and Tim Newton both scored in a Vikings win vs. Atlanta.

1000-yard duos ... and a trio: Sixteen times in the Bengals' 52 years (1968-2019), the team has had both a 1000-yard rusher and a 1000-yard receiver in the same season.

In 2006, the Bengals had a 1000-yard rusher and two 1000-yard receivers.

YEAR	RUSHER	YARDS	RECEIVER	VADDE
ICAK	RUSHER	TAKUS	RECEIVER	YARDS
1981	Pete Johnson	1077	Cris Collinsworth	1009
1986	James Brooks	1087	Cris Collinsworth	1024
1988	Ickey Woods	1066	Eddie Brown	1273
1989	James Brooks	1239	Tim McGee	1211
1998	Corey Dillon	1130	Carl Pickens	1023
1999	Corey Dillon	1200	Darnay Scott	1022
2002	Corey Dillon	1311	Chad Johnson	1166
2004	Rudi Johnson	1454	Chad Johnson	1274
2005	Rudi Johnson	1458	Chad Johnson	1432
2006	Rudi Johnson	1309	Chad Johnson	1369
			T.J. Houshmandzadeh	1081
2009	Cedric Benson	1251	Chad Johnson	1047
2011	Cedric Benson	1067	A.J. Green	1057
2012	BenJarvus Green-Elli	s1094	A.J. Green	1350
2014	Jeremy Hill	1124	A.J. Green	1041
2018	Joe Mixon		Tyler Boyd	1028
2019	Joe Mixon	1137	Tyler Boyd	

No TDs; no problem: Five times in their history, the Bengals have won without scoring a touchdown:

- On Sept. 24, 1972, K Horst Muhlmann's five FGs (41, 32, 20, 32, 34) fueled a 15-10 victory over Pittsburgh at Riverfront Stadium (later renamed Cinergy Field).
- On Oct. 21, 1984, K Jim Breech kicked four FGs (24, 23, 25, 33) for all the Bengals' points in a 12-9 victory over Cleveland at Riverfront.
- On Nov. 6, 1994, K Doug Pelfrey booted six FGs (36, 44, 36, 47, 28, 26) and LB-DE Alfred Williams scored on a safety as the Bengals posted a 20-17 overtime victory at Seattle.
- On Nov. 11, 2007, K Shayne Graham kicked a team-record seven FGs (34, 19, 22, 35, 35, 21, 33) for all of Cincinnati's points in a 21-7 win at Baltimore.
- On Sept. 19, 2010, K Mike Nugent kicked five FGs (36, 30, 46, 38, 25) for all the Bengals' points in a 15-10 win over Baltimore at Paul Brown Stadium.

Doubling up: Twice in Bengals history, a Cincinnati player has managed 100-plus yards both rushing and receiving on the same day.

HB Essex Johnson was the first, rushing for 121 yards on 21 carries and getting 116 yards on two receptions on Sept. 30, 1973 at San Diego. He stood alone in the category until Dec. 7, 1986, when HB James Brooks burned the Patriots at New England for 163 yards on 18 rushes and 101 yards on six receptions. Cincinnati won both games.

Bengals opponents have managed double 100-yard performances twice, and Cincinnati lost both of those games.

On Nov. 23, 1975, Cleveland HB Greg Pruitt had 121 yards on 17 rushes and 106 yards on seven receptions in a 35-23 Browns win at Cleveland Stadium. On Sept. 22, 1985, San Diego RB Lionel James became the one player to record dual 100s at Riverfront Stadium (later renamed Cinergy Field) in the Chargers' 44-41 win. James had 127 yards on 12 rushes and 118 yards on five catches.

Kirkpatrick's 2017 INT a historical oddity: In the first quarter of the Bengals' win at Denver on Nov. 19, 2017, with the Broncos facing a third-and-three at the Cincinnati four-yard line, CB Dre Kirkpatrick picked off a pass from QB Brock Osweiler in the end zone and sprinted down the field toward

what would've been his third career pick-six.

However, with about 15 yards to go before reaching the end zone, Kirkpatrick fumbled the ball without any disruption by a Bronco. He did manage to recover his own fumble at the Denver one-yard line, but before the Bengals punched it into the end zone three plays later on a TD pass, the blooper had already spread around the internet like wildfire.

At the time, Kirkpatrick's 101-yard return, which he shared a laugh about after the game, was the longest INT return in NFL history to not result in a TD (it now is the second-longest; N.Y. Jets S Marcus Maye had a 104-yard INT in 2018 without scoring).

CBS-TV reported shortly after Kirkpatrick's play that the visibly fatigued cornerback became sick upon returning to the sideline, a victim of exhaustion and the Denver altitude (he did not miss any game time).

After the game, Kirkpatrick was the target of good-natured ribbing by teammates and fans. And he was not above a little self-deprecation. As the team boarded its flight back to Cincinnati, Kirkpatrick posted a photo to one of his social media accounts of a gift someone had left on his seat — an oxygen tank, with a note attached that read, "Who Dey. Great game."

Call it the 'Breezer Bowl': Though it was no match for the famous "Freezer Bowl" in Bengals lore, the Tennessee Titans' 2008 visit to Cincinnati perhaps should be remembered — with due seriousness — as the "Breezer Bowl."

The wind speed at kickoff of the Titans' 24-7 win at Paul Brown Stadium on Sept. 14, 2008 was 21 mph. However, it drastically changed very soon after the game started. The remnants of Hurricane lke combined with another strong weather system to produce a powerful windstorm by the end of the first quarter. The final three quarters of the game were played in sustained winds of over 70 mph, which nearly qualified as a Category 1 hurricane (defined as sustained winds of 74-95 mph). The Bengals and Titans managed only 127 and 118 passing yards, respectively.

Though the game was played without incident or other weather conditions such as rain, the windstorm was extremely damaging to areas outside the stadium. It left more than a million people without power in the Greater Cincinnati area, some for more than a month. It was the worst disaster in the region in 2008, with damage estimates nearing \$1 billion.

P.B. and the hall of fame: Paul Brown, founder of the Cincinnati Bengals, was enshrined in the Pro Football Hall of Fame in 1967, and numerous other Hall of Fame members played and/or coached under Brown.

The most recent addition to P.B.'s disciples in the Hall of Fame was former Bengals assistant coach and head coach Dick LeBeau, a 2010 inductee. LeBeau's assistant coaching tenure with the Bengals began in '80, when Brown was the team's general manager. He was an assistant coach (defensive backfield and defensive coordinator) with the Bengals from 1980-91 and '97-2000 (three games in '00), and he was the team's head coach from the fourth game of '00 through '02. LeBeau, who also spent many seasons as an assistant coach with the Pittsburgh Steelers, is widely considered to be one of the best defensive coaches in league history. And though he did not play under Brown, LeBeau recorded 62 career interceptions, which ranked third all-time at the time of his retirement as a player.

Other former assistant coaches under Paul Brown who are in the Hall of Fame are Weeb Ewbank and Bill Walsh. Also in the Hall of Fame is Forrest Gregg, hired by Brown as Bengals head coach in 1980.

The most recent player disciple of Brown's to be inducted was tackle Anthony Munoz, considered by many to be the greatest offensive lineman in NFL history. Munoz, a 1998 inductee, played his entire 13-year pro career ('80-92) with the Bengals. Some analysts thought he was too risky a prospect for an early first-round draft selection because he had experienced knee injuries in college. But Brown, as Bengals general manager in 1980, selected Munoz No. 3 overall.

The 1997 Hall of Fame class included Don Shula, winningest coach in NFL history, who played defensive back in the NFL and was a rookie on Brown's defending NFL champion Cleveland Browns in '51.

WR Charlie Joiner, who played for the Bengals under Brown from 1972-75, was elected to the Hall of Fame in the '96 class of inductees. Also, 15 other players Brown coached for the Cleveland Browns are in the Hall of Fame. These players, and the years Brown coached them in Cleveland, are: DE Doug Atkins (1953-54), FB Jim Brown ('57-62), DE Willie Davis ('58-59), QB Len Dawson ('60-61), WR Len Ford ('50-57), C Frank Gatski ('46-56), QB Otto Graham ('46-55), T/PK Lou Groza ('46-59 and '61-62), G Gene Hickerson ('58-60 and '62), DT Henry Jordan ('57-58), WR Dante Lavelli ('46-56), T Mike McCormack ('54-62), RB/WR Bobby Mitchell ('58-61), FB/LB Marion Motley ('46-53) and G Bill Willis ('46-53).

Dunlap's PD frenzy: In the first 40 seasons in which Bengals defensive statistics were recorded (1976-2015), no defensive lineman ever led the team in passes defensed for a season. Really, none were even close. But it happened in 2016, and it wasn't close.

DE Carlos Dunlap had five more PDs — 15 — than anyone else on the team in '16. And he had seven more PDs than any other NFL defensive lineman that

year. The players ahead of Dunlap in the NFL were all cornerbacks, and the next-highest total by an NFL defensive lineman was eight. The next-highest total by a Bengals player in 2016 was 10, by CB Dre Kirkpatrick.

"Passes defensed" include interceptions as well as passes broken up. When a player makes an INT, he also is credited with a PD. What makes this stat even more noteworthy is the fact that Dunlap had no INTs in '16. And in the category of PDs without counting INTs, only four NFL players — all CBs — were ahead of Dunlap.

BENGALS POSTSEASON INDIVIDUAL RECORDS

- * AFC Wild Card Playoff

 ** AFC Divisional Playoff

 *** AFC Championship

 + AFC First-Round Playoff (Super Bowl Tournament)

 # Super Bowl XVI (at Pontiac, Mich.)

 ## Super Bowl XXIII (at Miami, Fla.)

NOTES: Years listed are seasons in which playoff berths were earned, not calendar years in which playoff games were played. Career records include only seasons in which players played in playoffs.

playon gamoo w	oro piayou.	Ourcor records medac on	y doubline in which playore playou in playone.
		SCORI	NG
		TOTAL PO	
CAREER	52 24 18 16 12	Jim Breech	
GAME	12 12 12 12 11	Dan RossStanley WilsonIckey WoodsJim Breech	
		TOUCHDO	WNS
CAREER	4 3 2	Dan Ross(seven times)	
GAME	2 2 2 2 1	Dan Ross Stanley Wilson Ickey Woods (many times)	
	PC	DINTS AFTER TO	
CAREER	25 4 4 4 1	Dave Green Shayne Graham	
GAME	5 4 3	Jim Breech Jim Breech (five times)	
		FIELD GO	ALS
CAREER	9 4 3 2 1	Mike Nugent Horst Muhlmann Josh Brown	
GAME	3 2 2 2	Jim Breech Jim Breech Jim Breech Josh Brown	
		LONGEST FIEL	
	57 47 46 46 43	Josh Brown Horst Muhlmann Mike Nugent	

RUSHING						
TOTAL RUSHING ATTEMPTS						
CAREER	89 61 43 34 28	Ickey Woods 1988, '90 Pete Johnson 1981, '82 James Brooks 1988, '90 Charles Alexander 1981, '82 Cedric Benson 2009, '11				
GAME	29 23 21 21 20	Ickey Woods 1988 (Jan. 8, 1989 vs. Buff.)*** Ickey Woods 1988 (Dec. 31, 1988 vs. Sea.)** Pete Johnson 1981 (Jan. 10, 1982 vs. S.D.)*** Cedric Benson 2009 (Jan. 9, 2010 vs. NYJ)* Ickey Woods 1988 (Jan. 22, 1989 against S.F.)##				
		RUSHING YARDS				
CAREER	391 187 183 145 125	Ickey Woods 1988, '90 Pete Johnson 1981, '82 Cedric Benson 2009, '11 James Brooks 1988, '90 Charles Alexander 1981, '82				
GAME	169 126 102 80 79	Cedric Benson. 2009 (Jan. 9, 2010 vs. NYJ)* Ickey Woods. 1988 (Dec. 31, 1988 vs. Sea.)** Ickey Woods. 1988 (Jan. 8, 1989 vs. Buff.)*** Pete Johnson 1981 (Jan. 10, 1982 vs. S.D.)*** Ickey Woods. 1988 (Jan. 22, 1989 against S.F.)##				
A\	/ERAG	E YARDS PER RUSHING ATTEMPT				
NOTE: Minimum	4.39 3.68 3.37 3.07 3.07 3.03 attem	Ickey Woods (391 yards/89 att.) 1988, '90 Charles Alexander (125 yards/34 att.) 1981, '82 James Brooks (145 yards/43 att.) 1988, '90 Pete Johnson (187 yards/61 att.) 1981, '82 ofs.				
GAME	8.05 5.48 3.95 3.81 3.52	Cedric Benson (169/21)				
NOTE: Minimum	15 attem					
CAREER	4 2	RUSHING TOUCHDOWNS Ickey Woods1988, '90 (five times)				
GAME	2 2 2 1	Charles Alexander. 1981 (Jan. 3, 1982 vs. Buff.)** Stanley Wilson. 1988 (Dec. 31, 1988 vs. Sea.)** Ickey Woods. 1988 (Jan. 8, 1989 vs. Buff.)*** (many times) 1988 (Jan. 8, 1989 vs. Buff.)***				
		LONGEST RUSHES				
	47-td 38 30 29 29	Cedric Benson 2009 (Jan. 9, 2010 vs. NYJ)* Jeremy Hill 2015 (Jan. 9, 2016 vs. Pitt.)* Ickey Woods 1988 (Dec. 31, 1988 vs. Sea.)** Boomer Esiason 1988 (Jan. 8, 1989 vs. Buff.)*** BenJarvus Green-Ellis 2012 (Jan. 5, 2013 at Hou.)*				

* AFC Wild Card Playoff

** AFC Divisional Playoff

** AFC Championship

+ AFC First-Round Playoff (Super Bowl Tournament)

** Super Bowl XVI (at Pontiac, Mich.)

Super Bowl XXIII (at Miami, Fla.)

NOTES: Years listed are seasons in which playoff berths were earned, not calendar years in which playoff garnes were played. Career records include only seasons in which players played in playoffs.

playoff games were played. Career records include only seasons in which players played in playoffs.					
		BAGGING			
		PASSING			
		TOTAL PASSING ATTEMPTS			
CAREER	166 158 99	Ken Anderson 1973, '75, '81, '82 Andy Dalton 2011, '12, '13, '14 Boomer Esiason 1988, '90			
	99 41	AJ McCarron2015			
	40	Jon Kitna2005			
GAME	51	Andy Dalton2013 (Jan. 5, 2014 vs. S.D.)*			
OAML	42	Andy Dalton2011 (Jan. 7, 2012 at Hou.)*			
	41	AJ McCarron2015 (Jan. 9, 2016 vs. Pitt.)*			
	40	Jon Kitna			
	36	Carson Palmer			
CAREER	110	COMPLETIONS Von Anderson 1072 '75 '91 '92			
CAREER	88	Ken Anderson			
	51	Boomer Esiason			
	24	Jon Kitna			
	23	AJ McCarron2015			
GAME	29	Andy Dalton2013 (Jan. 5, 2014 vs. S.D.)*			
	27	Andy Dalton			
	26 25	Ken Anderson			
	25 24	Nen Anderson			
		COMPLETION PERCENTAGE			
CAREER	66.27	Ken Anderson (110 comp./166 att.)1973, '75, '81, '82			
VAILLIN	60.00	Jon Kitna (24 comp./40 att.)2005			
	56.10	AJ McCarron (23 comp./41 att.)2015			
	55.70	Andy Dalton (88 comp./158 att.)			
	51.52	Boomer Esiason (51 comp./99 att.)			
NOTE: Minim	51.35	Carson Palmer (19 comp./37 att.)2005, '09			
GAME	74.29	Ken Anderson (26/35)			
	73.53 70.00	Ken Anderson (25/34)1981 (Jan. 24, 1982 against S.F.)# Boomer Esiason (14/20)1990 (Jan. 6, 1991 vs. Hou.)*			
	66.67	Ken Anderson (14/21)1981 (Jan. 3, 1982 vs. Buff.)**			
	64.29	Andy Dalton (27/42)2011 (Jan. 7, 2012 at Hou.)*			
NOTE: Minim	um 15 atten	npts.			
		PASSING YARDS			
CAREER	1321	Ken Anderson			
	873 600	Andy Dalton			
	212	Carson Palmer			
	212	AJ McCarron2005, 05			
GAME	354	Ken Anderson			
GAIVIE	334	Andy Dalton			
	300	Ken Anderson			
	257	Andy Dalton2011 (Jan. 7, 2012 at Hou.)*			
	212	AJ McCarron2015 (Jan. 9, 2016 vs. Pitt.)*			
		SE YARDS PER PASSING ATTEMPT			
CAREER	7.96	Ken Anderson (1321 yards/166 att.)			
	6.06 5.73	Boomer Esiason (600 yards/99 att.)			
	5.73	Carson Palmer (212 yards/37 att.)			
	5.17	AJ McCarron (212 yards/41 att.)2015			
NOTE ::::	4.93	Jon Kitna (197 yards/40 att.)			
NOTE: Minim	um 30 atten	npts.			
GAME	10.11	Ken Anderson (354/35)			
	9.14	Ken Anderson (192/21)1981 (Jan. 3, 1982 vs. Buff.)**			
	8.82 7.50	Ken Anderson (300/34)1981 (Jan. 24, 1982 against S.F.)#			
	7.50 7.44	Boomer Esiason (150/20)			
NOTE: Minim					
		TOUCHDOWN PASSES			
CAREER	9	Ken Anderson			
	4	Boomer Esiason1988, '90			
	1	(four times)			
GAME	2	Ken Anderson1975 (Dec. 28, 1975 at Oak.)**			
	2	Ken Anderson			
	2	Ken Anderson1981 (Jan. 24, 1982 against S.F.)#			
	2	Ken Anderson 1982 (Jan. 9, 1983 vs. NYJ)+			
	2	Boomer Esiason			
		— 3 (

	F	PASSES HAD INTE	RCEPTED
CAREER	6	Ken Anderson	1973, '75, '81, '82
	6 3	Andy Dalton	2011, '12, '13, '14 1988. '90
	2		2005
	1	(three times)	
GAME	3	Ken Anderson	
	3 2	(four times)	2011 (Jan. 7, 2012 at Hou.)*
	_	PASSER RAT	ING
CAREER	93.5		1973, '75, '81, '82
	71.1		1988, '90
	68.3 66.5		2015 2005, '09
	60.1	Jon Kitna	2005
NOTE: Minimu	57.8 ım 30 əttəri		2011, '12, '13, '14
GAME	125.0	1	1990 (Jan. 6, 1991 vs. Hou.)*
OANL	115.9	Ken Anderson	
	111.6	Ken Anderson	
	110.3 97.6	Boomer Esiason	1975 (Dec. 28, 1975 at Oak.)** 1990 (Jan. 13, 1991 at L.ARaid.)**
NOTE: Minimu		ipts.	,
		LONGEST PAS	SSES
66 Carson	Palmer to	Chris Henry	2005 (Jan. 8, 2006 vs. Pitt.)*
53 Ken An 49 Ken An	iderson to (Cris Collinsworth	1982 (Jan. 9, 1983 vs. NYJ)+ 1981 (Jan. 24, 1982 against S.F.)#
49 Andy D	alton to Ma	arvin Jones	2013 (Jan. 5, 2014 vs. S.D.)*
46 Boome	r Esiason t	o Rodney Holman	1990 (Jan. 6, 1991 vs. Hou.)*
		RECEIVIN	NG
		TOTAL RECEP	TIONS
CAREER	28		1981, '82
	21 18		1981, '82, '88 2011, '12, '13, '15
	17	Giovani Bernard	2013, '14, '15
	15	Marvin Jones	2012, '13, '15
GAME	11	Dan Ross	1981 (Jan. 24, 1982 against S.F.)#
	9 8		
	8	Giovani Bernard	
	7	(three times)	
CAREER	254	RECEIVING Y	ARDS 1981, '82, '88
CAREER	354 333		1961, 62, 66
	232		2011, '12, '13, '15
	196 184	(two times)	2012, '13, '15
GAME	130	,	2013 (Jan. 5, 2014 vs. S.D.)*
GAIVIE	120		
	107	Cris Collinsworth	
	104 89		1981 (Jan. 24, 1982 against S.F.)# 1982 (Jan. 9, 1983 vs. NYJ)+
		RAGE YARDS PER	· · · /
			C IXEOUR I IOI
CAREER	16.86		ards/21 rec.)1981, '82, '88
CAREER	16.73	Rodney Holman (184 ya	ards/21 rec.)1981, '82, '88 ards/11 rec.)1982, '88, '90
CAREER		Rodney Holman (184 ya Isaac Curtis (184 yards/ Marvin Jones (196 yards	ards/21 rec.)
CAREER	16.73 14.15 13.07 12.89	Rodney Holman (184 yards/ Isaac Curtis (184 yards/ Marvin Jones (196 yards/ A.J. Green (232 yards/1	ards/21 rec.) 1981, '82, '88 Irds/11 rec.) 1982, '88, '90 13 rec.) 1973, '75, '81, '82 Is/15 rec.) 2012, '13, '15 8 rec.) 2011, '12, '13, '15
	16.73 14.15 13.07 12.89 11.89	Rodney Holman (184 yards/ Isaac Curtis (184 yards/ Marvin Jones (196 yards/ A.J. Green (232 yards/1) Dan Ross (333 yards/28	ards/21 rec.)
NOTE: Minimu	16.73 14.15 13.07 12.89 11.89 Im 8 recept	Rodney Holman (184 yards/ Isaac Curtis (184 yards/ Marvin Jones (196 yards A.J. Green (232 yards/1. Dan Ross (333 yards/28	ards/21 rec.)
	16.73 14.15 13.07 12.89 11.89 <i>pm</i> 8 recept 21.40 17.14	Rodney Holman (184 yards/ Isaac Curtis (184 yards/ Marvin Jones (196 yards A.J. Green (232 yards/1 Dan Ross (333 yards/28 ions. Cris Collinsworth (107/5 Cris Collinsworth (120/7	ards/21 rec.)
NOTE: Minimu	16.73 14.15 13.07 12.89 11.89 <i>am 8 recept</i> 21.40 17.14 16.50	Rodney Holman (184 yards/ Isaac Curtis (184 yards/ Marvin Jones (196 yards A.J. Green (232 yards/1) Dan Ross (333 yards/28 ions. Cris Collinsworth (107/5 Cris Collinsworth (120/7 Chip Myers (66/4)	ards/21 rec.)
NOTE: Minimu	16.73 14.15 13.07 12.89 11.89 <i>pm</i> 8 recept 21.40 17.14	Rodney Holman (184 yards/ Isaac Curtis (184 yards/ Marvin Jones (196 yards A.J. Green (232 yards/1) Dan Ross (333 yards/28 ions. Cris Collinsworth (107/5 Cris Collinsworth (120/7 Chip Myers (66/4) Marvin Jones (130/8)	ards/21 rec.)
NOTE: Minimu	16.73 14.15 13.07 12.89 11.89 18 recept 21.40 17.14 16.50 16.25 16.00 18 recept	Rodney Holman (184 yards/ lsaac Curtis (184 yards/ Marvin Jones (196 yards A.J. Green (232 yards/1 Dan Ross (333 yards/28 ions. Cris Collinsworth (107/5 Cris Collinsworth (120/7 Chip Myers (66/4) Marvin Jones (130/8) A.J. Green (80/5)	ards/21 rec.)
NOTE: Minimu	16.73 14.15 13.07 12.89 11.89 11.89 21.40 21.40 17.14 16.50 16.25 16.00 10 4 recept	Rodney Holman (184 yards/ lsaac Curtis (184 yards/ Marvin Jones (196 yards A.J. Green (232 yards/1 Dan Ross (333 yards/28 ions. Cris Collinsworth (107/5 Cris Collinsworth (120/7 Chip Myers (66/4) Marvin Jones (130/8) A.J. Green (80/5)	ards/21 rec.)
NOTE: Minimu	16.73 14.15 13.07 12.89 11.89 <i>m 8 recept</i> 21.40 17.14 16.50 16.25 16.00 <i>m 4 recept</i>	Rodney Holman (184 yards/ lsaac Curtis (184 yards/ Marvin Jones (196 yards A.J. Green (232 yards/1 Dan Ross (333 yards/28 ions. Cris Collinsworth (107/5 Cris Collinsworth (120/7 Chip Myers (66/4) Marvin Jones (130/8) A.J. Green (80/5)	ards/21 rec.)
NOTE: Minimu GAME NOTE: Minimu	16.73 14.15 13.07 12.89 11.89 11.89 21.40 21.40 17.14 16.50 16.25 16.00 10 4 recept	Rodney Holman (184 yards/ lsaac Curtis (184 yards/ Marvin Jones (196 yards A.J. Green (232 yards/1 Dan Ross (333 yards/28 ions. Cris Collinsworth (107/5 Cris Collinsworth (120/7 Chip Myers (66/4) Marvin Jones (130/8) A.J. Green (80/5)	ards/21 rec.)
NOTE: Minimu GAME NOTE: Minimu	16.73 14.15 13.07 12.89 11.89 <i>m</i> 8 recept 21.40 17.14 16.50 16.25 16.00 <i>m</i> 4 recept	Rodney Holman (184 yards/ lsaac Curtis (184 yards/ Marvin Jones (196 yards A.J. Green (232 yards/1) Dan Ross (333 yards/28 ions. Cris Collinsworth (107/5 Cris Collinsworth (120/7 Chip Myers (66/4) Marvin Jones (130/8) A.J. Green (80/5)ions. RECEIVING TOUC Dan Ross	ards/21 rec.)
NOTE: Minimu GAME NOTE: Minimu CAREER	16.73 14.15 13.07 12.89 11.89 <i>m 8 recept</i> 21.40 17.14 16.50 16.25 16.00 <i>m 4 recept</i>	Rodney Holman (184 yards/ lsaac Curtis (184 yards/ Marvin Jones (196 yards A.J. Green (232 yards/1) Dan Ross (333 yards/28 ions. Cris Collinsworth (107/5 Cris Collinsworth (120/7 Chip Myers (66/4) Marvin Jones (130/8) A.J. Green (80/5)ions. RECEIVING TOUC Dan Ross	ards/21 rec.)
NOTE: Minimu GAME NOTE: Minimu CAREER GAME	16.73 14.15 13.07 12.89 11.89 <i>m 8 recept</i> 21.40 17.14 16.50 16.25 16.00 <i>m 4 recept</i> 3 2 1	Rodney Holman (184 yards/ Marvin Jones (196 yards/ Marvin Jones (196 yards/ A.J. Green (232 yards/1) Dan Ross (333 yards/28 ions. Cris Collinsworth (107/5 Cris Collinsworth (120/7 Chip Myers (66/4) Marvin Jones (130/8) A.J. Green (80/5) ions. RECEIVING TOUC Dan Ross	ards/21 rec.)
NOTE: Minimu GAME NOTE: Minimu CAREER GAME	16.73 14.15 13.07 12.89 11.89 <i>m</i> 8 recept 21.40 17.14 16.50 16.25 16.00 <i>m</i> 4 recept	Rodney Holman (184 yards/ Marvin Jones (196 yards/ Marvin Jones (196 yards/ A.J. Green (232 yards/1) Dan Ross (333 yards/28 ions. Cris Collinsworth (107/5 Cris Collinsworth (120/7 Chip Myers (66/4)	ards/21 rec.)
NOTE: Minimu GAME NOTE: Minimu CAREER GAME 66 Chris H 53 Cris Cc 49 Cris Cc	16.73 14.15 13.07 12.89 11.89 m 8 recept 21.40 17.14 16.50 16.25 16.00 m 4 recept 3 2 1 Henry from olllinsworth illinsworth	Rodney Holman (184 yards/ Marvin Jones (196 yards A.J. Green (232 yards/1) Dan Ross (333 yards/28 ions. Cris Collinsworth (107/5 Cris Collinsworth (120/7 Chip Myers (66/4) Marvin Jones (130/8) A.J. Green (80/5) RECEIVING TOUC Dan Ross	ards/21 rec.)
NOTE: Minimu GAME NOTE: Minimu CAREER GAME 66 Chris H 53 Cris Co 49 Cris Co 49 Marvin	16.73 14.15 13.07 12.89 11.89 11.89 11.650 16.25 16.00 17.14 16.50 18.25 16.00 19.17 19.18	Rodney Holman (184 yards/ Marvin Jones (196 yards/ Marvin Jones (196 yards/ A.J. Green (232 yards/1) Dan Ross (333 yards/28 ions. Cris Collinsworth (107/5 Cris Collinsworth (120/7 Chip Myers (66/4) Marvin Jones (130/8) A.J. Green (80/5) ions. RECEIVING TOUC Dan Ross	ards/21 rec.)
NOTE: Minimu GAME NOTE: Minimu CAREER GAME 66 Chris H 53 Cris Co 49 Cris Co 49 Marvin	16.73 14.15 13.07 12.89 11.89 11.89 11.650 16.25 16.00 17.14 16.50 18.25 16.00 19.17 19.18	Rodney Holman (184 yards/ Marvin Jones (196 yards/ Marvin Jones (196 yards/ A.J. Green (232 yards/1) Dan Ross (333 yards/28 ions. Cris Collinsworth (107/5 Cris Collinsworth (120/7 Chip Myers (66/4) Marvin Jones (130/8) A.J. Green (80/5) ions. RECEIVING TOUC Dan Ross	ards/21 rec.)

* AFC Wild Card Playoff

** AFC Divisional Playoff

*** AFC Championship

+ AFC First-Round Playoff (Super Bowl Tournament)

Super Bowl XVII (at Pontiac, Mich.)

Super Bowl XXIII (at Miami, Fla.)

NOTES: Years listed are seasons in which playoff berths were earned, not calendar years in which playoff games were played. Career records include only seasons in which playoffs.

prayon games were played. Career records include only seasons in which players played in playons.				
		PUNTI	NG	
		TOTAL PU	INTS	
CAREER	26 25 15 12 6	Kevin Huber Lee Johnson Dave Lewis Pat McInally Dave Green		
GAME	8 8 7 6	Kevin Huber		
CAREER	1205 1111 567 487 215	Kevin Huber Lee Johnson Dave Lewis Pat McInally	2009, '11, '12, '14, '15 1988, '90 1970, '73 1981, '82 1975	
GAME	380 313 276 258 255	Dave Lewis Lee Johnson Lee Johnson		
	A	VERAGE YARDS	-	
CAREER	46.35 44.44 40.58 37.80	Lee Johnson (1111 ya Pat McInally (487 yard	rds/26 punts)2009, '11, '12, '14, '15 ards/25 punts)	
NOTE: Minimu	ım 8 punts.			
GAME	51.60 48.00 47.50 46.60 46.00	Kevin Huber (192/4) Kevin Huber (380/8) Kevin Huber (233/5)		
NOTE: Minimu	ım 4 punts.	NII VADDO D		
CAREER	41.9 38.6 37.0 34.2	Lee Johnson Pat McInally	ER PUNT	
NOTE: Minimu	ım 8 punts.			
GAME	43.8 43.6 43.1 41.2 41.0	Kevin Huber		
NOTE: Minimu	ım 4 punts.			
CAREER	10 8 2 2	Pat McInally Zoltan Mesko	2009, '11, '12, '14, '15 2009, '11, '12, '14, '15 1988, '90 1981, '82 2013 1970, '73	
GAME	3 3 3 3	Kevin Huber Kevin Huber Kevin Huber		
	64	LONGEST P	1990 (Jan. 13, 1991 at L.ARaid.)**	
	64 63 62 60 58 56	Lee Johnson Kevin Huber Pat McInally		

		PUNT RETURNS	
		TOTAL PUNT RETURNS	
CAREER	10 6 5 3	Brandon Tate	
GAME	4 3 3 3 3	Mike Fuller 1981 (Jan. 24, 1982 against S.F.)# Ira Hillary 1988 (Dec. 31, 1988 vs. Sea.)** Mitchell Price 1990 (Jan. 6, 1991 vs. Hou.)* Brandon Tate 2011 (Jan. 7, 2012 at Hou.)* Brandon Tate 2013 (Jan. 5, 2014 vs. S.D.)*	
		PUNT RETURN YARDS	
CAREER	67 62 43 42 25	Brandon Tate 2011, '12, '13, '14, '15 Mike Fuller 1981, '82 Ira Hillary 1988 Mitchell Price 1990 Adam Jones 2012, '14, '15	
GAME	42 35 27 24 24	Mitchell Price 1990 (Jan. 6, 1991 vs. Hou.)* Mike Fuller 1981 (Jan. 24, 1982 against S.F.)# Mike Fuller 1981 (Jan. 3, 1982 vs. Buff.)*** Ira Hillary 1988 (Jan. 8, 1989 vs. Buff.)*** Adam Jones 2015 (Jan. 9, 2016 vs. Pitt.)*	
	AVER/	AGE YARDS PER PUNT RETURN	
NOTE: Minimum	12.40 7.17 6.70 1 4 returns.	Mike Fuller (62 yards/5 ret.) 1981, '82 Ira Hillary (43 yards/6 ret.) 1988 Brandon Tate (67 yards/10 ret.) 2011, '12, '13, '14, '15	
GAME	14.00 12.00 8.75 7.50 6.67	Mitchell Price (42/3)	
NOTE: Minimum 2 returns.			
	L	LONGEST PUNT RETURNS	
	34 27 24 23 19	Mitchell Price 1990 (Jan. 6, 1991 vs. Hou.)* Mike Fuller 1981 (Jan. 3, 1982 vs. Buff)** Adam Jones 2015 (Jan. 9, 2016 vs. Pitt.)* Rico Murray 2009 (Jan. 9, 2010 vs. NYJ)* Brandon Tate 2014 (Jan. 4, 2015 at Ind.)*	

- * AFC Wild Card Playoff

 ** AFC Divisional Playoff

 *** AFC Championship

 + AFC First-Round Playoff (Super Bowl Tournament)

 # Super Bowl XVII (at Pontiac, Mich.)

 ## Super Bowl XXIII (at Miami, Fla.)

NOTES: Years listed are seasons in which playoff berths were earned, not calendar years in which playoff games were played. Career records include only seasons in which players played in playoffs.

		KICKOFF RETURNS
	Т	OTAL KICKOFF RETURNS
CAREER	17 9 8 7 5	David Verser 1981, '82 Adam Jones 2011, '12, '13, '14, '15 Stanford Jennings 1988, '90 Brandon Tate 2011, '12, '13, '14 Tab Perry 2005
GAME	7 5 5 5 4	David Verser 1982 (Jan. 9, 1983 vs. NYJ)+ David Verser 1981 (Jan. 24, 1982 against S.F.)# Tab Perry 2005 (Jan. 8, 2006 vs. Pitt.)* Brandon Tate 2013 (Jan. 5, 2014 vs. S.D.)* (two times)
		KICKOFF RETURN YARDS
CAREER	302 240 233 193 119	David Verser 1981, '82 Stanford Jennings 1988, '90 Adam Jones 2011, '12, '13, '14, '15 Brandon Tate 2011, '12, '13, '14, '15 Tab Perry 2005
GAME	128 119 117 116 103	Brandon Tate .2013 (Jan. 5, 2014 vs. S.D.)* Tab Perry. .2005 (Jan. 8, 2006 vs. Pitt.)* Stanford Jennings .1988 (Jan. 22, 1989 against S.F.)## David Verser .1982 (Jan. 9, 1983 vs. NYJ)+ Adam Jones .2012 (Jan. 5, 2013 at Hou.)*
	VERAG	E YARDS PER KICKOFF RETURN
CAREER NOTE: Minimun	30.00 27.57 25.89 23.80 17.76 14 returns.	Stanford Jennings (240 yards/8 ret.) 1988, '90 Brandon Tate (193 yards/7 ret.) 2011, '12, '13, '14, '15 Adam Jones (233 yards/9 ret.) 2011, '12, '13, '14, '15 Tab Perry (119 yards/5 ret.) 2005 David Verser (302 yards/17 ret.) 1981, '82
GAME NOTE: Minimum	58.50 37.00 26.67 25.75 25.60 1 2 returns.	Stanford Jennings (117/2) 1988 (Jan. 22, 1989 against S.F.)## Bernard Scott (74/2) 2009 (Jan. 9, 2010 vs. NYJ)* Adam Jones (80/3) 2014 (Jan.4, 2015 at Ind.)* Adam Jones (103/4) 2012 (Jan. 5, 2013 at Hou.)* Brandon Tate (128/5) 2013 (Jan. 5, 2014 vs. S.D.)*
	LO	NGEST KICKOFF RETURNS
	93-td 56 43 40 40	Stanford Jennings 1988 (Jan. 22, 1989 against S.F.)## Bernard Scott 2009 (Jan. 9, 2010 vs. NYJ)* Brandon Tate 2012 (Jan. 5, 2013 at Hou.)* David Verser 1981 (Jan. 3, 1982 vs. Buff.)** David Verser 1981 (Jan. 10, 1982 vs. S.D.)***

INTERCEPTIONS			
		TOTAL INTERC	EPTIONS
CAREER	3 3 2 1	Ken Riley	
GAME	1	(many times)	
	INT	ERCEPTION RE	TURN YARDS
CAREER	54 45 34 26 24	Neal Craig Ken Riley Eric Thomas	
GAME	45 43 34 26 24	Neal Craig David Fulcher Ken Riley Eric Thomas Bobby Kemp	
LONGEST INTERCEPTION RETURNS			
	45-td 43 34 26 24	David Fulcher Ken Riley Eric Thomas	
		SACK	S
		TOTAL SA	CKS
CAREER	4.0 3.0 3.0 2.5 2.0	David Grant Reggie Williams Geno Atkins	
GAME	1	(many times)	

	BE	NGALS POSTSEA
		SCORING
		POINTS SCORED
GAME	41	1990 (Jan. 6, 1991 vs. Hou.)*
HALF	21	1975 (Dec. 28, 1975 at Oak.)**2nd hal
QUARTER	16	2015 (Jan. 9, 2016 vs. Pitt.)*4th quarter
		TOUCHDOWNS
GAME	5	1990 (Jan. 6, 1991 vs. Hou.)*
HALF	3	1975 (Dec. 28, 1975 at Oak.)**2nd hal
	3 3	1981 (Jan. 24, 1982 against S.F.)#
	3	1981 (Jan. 24, 1982 against S.F.)# 2nd hal 1988 (Dec. 31, 1988 vs. Sea.)** 1st hal 1990 (Jan. 6, 1991 vs. Hou.)* 2nd hal
		RUSHING TOUCHDOWNS
GAME	3	1981 (Jan. 3, 1982 vs. Buff.)**
	3 3	1988 (Dec. 31, 1988 vs. Sea.)** 1990 (Jan. 6, 1991 vs. Hou.)*
HALF	3	1988 (Dec. 31, 1988 vs. Sea.)**1st hal
		PASSING TOUCHDOWNS
GAME	2	1975 (Dec. 28, 1975 at Oak.)**
	2 2	1981 (Jan. 10, 1982 vs. S.D.)*** 1981 (Jan. 24, 1982 against S.F.)#
	2	1982 (Jan. 9, 1983 vs. NYJ)+
	2	1990 (Jan. 6, 1991 vs. Hou.)*
HALF	2	1975 (Dec. 28, 1975 at Oak.)**2nd hal 1981 (Jan. 24, 1982 against S.F.)#2nd hal
	2 2	1981 (Jan. 24, 1982 against S.F.)#
	_	FIELD GOALS
GAME	3	1973 (Dec. 23, 1973 at Mia.)**
	3	1988 (Jan. 22, 1989 against S.F.)##
HALF	3	1973 (Dec. 23, 1973 at Mia.)**1st hal
		OFFENSE
		FIRST DOWNS
GAME	27	2013 (Jan. 5, 2014 vs. S.D.)*
HALF	17	1981 (Jan. 24, 1982 against S.F.)#2nd hal 2015 (Jan. 9, 2016 vs. Pitt.)*2nd hal
	17	
GAME	439	TOTAL NET YARDS 2013 (Jan. 5, 2014 vs. S.D.)*
HALF	257	1981 (Jan. 24, 1982 against S.F.)#2nd hal
ПАLГ	237	NET YARDS RUSHING
GAME	254	1988 (Dec. 31, 1988 vs. Sea.)**
HALF	165	1988 (Dec. 31, 1988 vs. Sea.)**1st hal
IALI	100	RUSHING ATTEMPTS
GAME	50	1988 (Jan. 8, 1989 vs. Buff.)***
HALF	29	1988 (Jan. 8, 1989 vs. Buff.)***2nd hal
		NET YARDS PASSING
GAME	333	1982 (Jan. 9, 1983 vs. NYJ)+
HALF	197	1982 (Jan. 9, 1983 vs. NYJ)+1st hal
		PASSING ATTEMPTS
GAME	51	2013 (Jan. 5, 2014 vs. S.D.)*
HALF	34	2013 (Jan. 5, 2014 vs. S.D.)*2nd hal
		COMPLETIONS
GAME	29	2013 (Jan. 5, 2014 vs. S.D.)*
HALF	17	1981 (Jan. 24, 1982 against S.F.)#2nd hal
	17	2013 (Jan. 5, 2014 vs. S.D.)*
CAME		PASSES HAD INTERCEPTED
GAME	3 3	1982 (Jan. 9, 1983 vs. NYJ)+ 2011 (Jan. 7, 2012 at Hou.)*
HALF	2	
	2	1988 (Jan. 8, 1989 vs. Buff.)***
	2 2	2005 (Jan. 8, 2006 vs. Pitt.)*
	2	1982 (Jan. 9, 1983 vs. NYJ)+ 2nd hal 1988 (Jan. 8, 1989 vs. Buff.)*** 1st hal 2005 (Jan. 8, 2006 vs. Pitt.)* 2nd hal 2011 (Jan. 7, 2012 at Hou.)* 2nd hal 2013 (Jan. 5, 2014 vs. S.D.)* 2nd hal
		SACKS ALLOWED
GAME	5	1975 (Dec. 28, 1975 at Oak.)**
	5 5	1981 (Jan. 24, 1982 against S.F.)# 1988 (Jan. 22, 1989 against S.F.)##
		1300 (Jan. 22, 1303 ayanısı 3.F.)##

HALF

		AM ALCOADS	
		DEFENSE	
	ı	EWEST POINTS ALLOWED	
GAME	7	1981 (Jan. 10, 1982 vs. S.D.)***	
HALF	0	1981 (Jan. 10, 1982 vs. S.D.)***	2nd half
	0	1988 (Dec. 31, 1988 vs. Sea.)**	1st half
	0	1981 (Jan. 10, 1982 vs. S.D.)*** 1988 (Dec. 31, 1988 vs. Sea.)** 1988 (Jan. 8, 1989 vs. Buff.)*** 1990 (Jan. 6, 1991 vs. Hou.)*	1st half
	FEW	EST FIRST DOWNS ALLOWED	
GAME	10	1988 (Jan. 8, 1989 vs. Buff.)***	
HALF	1	1990 (Jan. 6, 1991 vs. Hou.)*	1st half
	FEWES	ST TOTAL NET YARDS ALLOWED	
GAME	181	1988 (Jan. 8, 1989 vs. Buff.)***	
HALF	36	1990 (Jan. 6, 1991 vs. Hou.)*	1st half
		NET YARDS RUSHING ALLOWED	
GAME	22	1988 (Dec. 31, 1988 vs. Sea.)**	
HALF	0	1988 (Dec. 31, 1988 vs. Sea.)**	1st half
		T NET YARDS PASSING ALLOWED	
GAME	122	2013 (Jan. 5, 2014 vs. S.D.)*	
HALF	16	1981 (Jan. 24, 1982 against S.F.)#	2nd half
	_	INTERCEPTIONS	
GAME	3	1988 (Jan. 8, 1989 vs. Buff.)***	
HALF	2 2	1981 (Jan. 3, 1982 vs. Buff.)** 1981 (Jan. 10, 1982 vs. S.D.)***	1st half
	2	1988 (Jan. 8, 1989 vs. Buff.)***	1st half
		SACKS	
GAME	4	1988 (Jan. 22, 1989 against S.F.)##	
	4	2015 (Jan. 9, 2016 vs. Pitt.)*	
HALF	3	1988 (Dec. 31, 1988 vs. Sea.)**	2nd half
		MISCELLANEOUS	
	M	OST PENALTIES INCURRED	
GAME	8	1981 (Jan. 24, 1982 against S.F.)#	
	8	2015 (Jan. 9, 2016 vs. Pitt.)*	0 11 16
HALF	6 6	1988 (Jan. 22, 1989 against S.F.)## 2015 (Jan. 9, 2016 vs. Pitt.)*	2nd half
		T PENALTY YARDS INCURRED	
GAME	90	2005 (Jan. 8, 2006 vs. Pitt.)*	
HALF	50	1988 (Jan. 22, 1989 against S.F.)##	2nd half
	50	1988 (Jan. 22, 1989 against S.F.)## 2005 (Jan. 8, 2006 vs. Pitt.)*	2nd half
		IOST TIME OF POSSESSION	
GAME	39:45	1990 (Jan. 6, 1991 vs. Hou.)*	

NOTE: Time of possession was not recorded until 1977, and thus is not available for the Bengals' 1970, '73 and '75 playoff games.

1990 (Jan. 6, 1991 vs. Hou.)*1st half

KEY

- ***
- AFC Wild Card Playoff
 AFC Divisional Playoff
 AFC Championship
 AFC First-Round Playoff (Super Bowl Tournament)
 Super Bowl XVII (at Pontiac, Mich.)
 Super Bowl XXIII (at Miami, Fla.)

25:04

NOTES: Years listed are seasons in which playoff berths were earned, not calendar years in which playoff games were played. Career records include only seasons in which players played in playoffs.

HALF

OPPONENTS POSTSEASON

- AFC Wild Card Playoff
 AFC Divisional Playoff
 AFC Championship
 AFC First-Round Playoff (Super Bowl Tournament)
 Super Bowl XVI (at Pontiac, Mich.)
 Super Bowl XXIII (at Miami, Fla.)

NOTES: Years listed are seasons in which playoff berths were earned, not calendar years in which playoff games were played. Career records include only seasons in which playoff playoff in playoff.

playoff games we	ere played. (Career records include only sea	sons in which players played in playoffs.
		SCORING	1
		TOTAL POIN	
GAME	14 14 14 13 12	Ray Wersching Pat Leahy Adam Vinatieri	1981 (Jan. 24, 1982 against S.F.)# 1982 (Jan. 9, 1983 vs. NYJ)+ 2014 (Jan.4, 2015 at Ind.)* 2012 (Jan. 5, 2013 at Hou.)*
		TOUCHDOW	
GAME	2 2 2 1	Ernest Givens	
		INTS AFTER TOU	
GAME	5 4	Pat Leahy (five times)	1982 (Jan. 9, 1983 vs. NYJ)+
		FIELD GOAL	.S
GAME	4 4 4 4 3	Shayne Graham Adam Vinatieri Chris Boswell	1981 (Jan. 24, 1982 against S.F.)# 2012 (Jan. 5, 2013 at Hou.)* 2014 (Jan.4, 2015 at Ind.)* 2015 (Jan. 9, 2016 vs. Pitt.)* 1982 (Jan. 9, 1983 vs. NYJ)+
		LONGEST FIELD	GOALS
	53 50 49 48 47	Garo Yepremian Jeff Jaeger Shayne Graham	
		RUSHING	
	T	OTAL RUSHING AT	TTEMPTS
GAME	32 25 24 23 21	Arian Foster Norm Bulaich Arian Foster	
		RUSHING YAR	
GAME	202 153 140 140 135	Arian Foster	
		E YARDS PER RUS	
GAME NOTE: Minimum	9.62 6.67 6.43 6.38 6.00	Marcus Allen (140/21) Shonn Greene (135/21) Arian Foster (153/24) Joe Cribbs (90/15)	
INOTE. IVIIIIIIIIIIII	,	RUSHING TOUCH	DOWNS
GAME	2 2 1	Joe Cribbs	
		LONGEST RUS	HES
	58-td 44-td 44 42-td 39-td	Ronnie Brown	2013 (Jan. 5, 2014 vs. S.D.)* 1981 (Jan. 3, 1982 vs. Buff.)** 2015 (Jan. 9, 2016 vs. Pitt.)* 2011 (Jan. 7, 2012 at Hou.)* 2009 (Jan. 9, 2010 vs. NYJ)*

		IDUAL	RECORDS			
	PASSING					
		TOTAL PASSING	ATTEMPTS			
GAME	50 44 38 36 33	Andrew Luck Matt Schaub Joe Montana				
		COMPLETI	ONS			
GAME	31 29 24 23 20	Matt Schaub Dave Krieg Joe Montana Richard Todd				
		COMPLETION PE				
GAME	80.00 76.32 75.00 73.91 73.68	Matt Schaub (29/38) Philip Rivers (12/16) Ken Stabler (17/23) Ben Roethlisberger (1				
NOTE: M	linimum 15 atten	,	4 P.D.O.			
GAME	276	PASSING Y	ARDS 2014 (Jan.4, 2015 at Ind.)*			
GAME	376 357 297 269 262	Joe Montana Dave Krieg Richard Todd				
			ASSING ATTEMPT			
GAME NOTE: M	12.13 10.95 9.92 9.61 8.83 Iinimum 15 atten	Ben Roethlisberger (2 Joe Montana (357/36) Richard Todd (269/28) Bob Griese (159/18)	5)			
		TOUCHDOWN	PASSES			
GAME	3 3 2	Ben Roethlisberger (five times)				
		PASSES HAD INT	-			
GAME	3 2 2 2 1	Joe Ferguson Dan Fouts Dave Krieg (seven times)				
0.115	440.7	PASSER RA	-			
GAME	148.7 139.4 121.2 118.8 115.2 linimum 15 atten	Mark Sanchez Ken Stabler Philip Rivers Joe Montana				
NOTE. W	IIIIIIIIIII IJ all e ii	LONGEST PA	ASSES			
54 Jo 54 B 53-td Jo	pe Ferguson to come Roethlisberge ohnny Unitas to	er to Antonio Brown lerry Butler er to Cedrick Wilson Ed Hinton				

- * AFC Wild Card Playoff

 ** AFC Divisional Playoff

 *** AFC Championship

 + AFC First-Round Playoff (Super Bowl Tournament)

 # Super Bowl XVII (at Pontiac, Mich.)

 ## Super Bowl XXIII (at Miami, Fla.)

NOTES: Years listed are seasons in which playoff berths were earned, not calendar years in which playoff games were played. Career records include only seasons in which players played in playoffs.

playon	games were played	. ca. co coo. as morado omy oc	asons in which players played in playeris.
		RECEIVIN	lG
		TOTAL RECEPT	
GAME	11 11 10 9 8	John L. Williams	
04145	045	RECEIVING Y	
GAME	215 145 137 119 104	Wesley Walker John L. Williams Antonio Brown	1988 (Jan. 22, 1989 against S.F.)## 1982 (Jan. 9, 1983 vs. NYJ)+ 1988 (Dec. 31, 1988 vs. Sea.)** 2015 (Jan. 9, 2016 vs. Pitt.)* 2005 (Jan. 8, 2006 vs. Pitt.)*
GAME			
	24.50 23.75 19.55 19.25 18.13 Minimum 4 recep	Paul Warfield (95/4) Jerry Rice (215/11) Ethan Horton (77/4) Wesley Walker (145/8)	
	·	RECEIVING TOUC	HDOWNS
GAME	2 1	Ernest Givens(many times)	
		LONGEST RECEI	
60 54 54 53-td 49	Jerry Butler from Cedrick Wilson fr Ed Hinton from J	Joe Fergusonom Ben Roethlisberger ohnny Unitas	
		PUNTIN	G
		TOTAL PUN	
GAME	7 7 6	Jay Feely Jordan Berry(five times)	
		PUNTING YA	RDS
GAME	293 271 265 259 256	John Kidd Ruben Rodriguez Mike Scifres Greg Montgomery	
GAME		AVERAGE YARDS I	PER PUNT2014 (Jan.4, 2015 at Ind.)*
-	50.20 46.25 45.17 44.17	Matt Turk (251/5) Jim Miller (185/4) John Kidd (271/6) Ruben Rodriguez (265/6	
NOTE:	Minimum 4 punts		DUNT
GAME NOTE:	42.20 42.17 41.17 41.00 37.50 Minimum 4 punts	Mike Scifres John Kidd Ruben Rodriguez Jim Miller	
	1	INSIDE-20 PU	NTS
GAME	3 3 2	Jav Feelv	
		LONGEST PU	NTS
	68 59 56 56 55	Pat McAfee Matt Turk Matt Turk	

		PUNT RETU	IDNE
		TOTAL PUNT RE	-
GAME	7 5 5 4 3	Ron Gardin	
GAME	64 56 40 35 30	John Taylor Tim Brown Josh Cribbs Bobby Joe Edmonds	1975 (Dec. 28, 1975 at Oak.)**1988 (Jan. 22, 1989 against S.F.)##1990 (Jan. 13, 1991 at L.ARaid.)**2014 (Jan.4, 2015 at Ind.)*1988 (Dec. 31, 1988 vs. Sea.)**
		AGE YARDS PER	
GAME NOTE: Minin	18.67 16.00 13.33 13.00 10.50 num 2 returns.	Neal Colzie (64/4) Tim Brown (40/3) Jerricho Cotchery (26/2) Antwaan Randle El (21/2	1988 (Jan. 22, 1989 against S.F.)## 1975 (Dec. 28, 1975 at Oak.)** 1990 (Jan. 13, 1991 at L.ARaid.)** 2009 (Jan. 9, 2010 vs. NYJ.)* 2) 2005 (Jan. 8, 2006 vs. Pitt.)*
TTOTE: WIIIIII		ONGEST PUNT F	RETURNS
	45 24 20 19 17	John Taylor Neal Colzie Neal Colzie	
		KICKOFF RET	TURNS
	1	OTAL KICKOFF I	RETURNS
GAME	4 4 4 3	Robb Riddick James Brooks(three times)	1975 (Dec. 28, 1975 at Oak.)**1981 (Jan. 3, 1982 vs. Buff.)**1981 (Jan. 10, 1982 vs. S.D.)***
GAME	93	Clarance Davis	N YARDS 1975 (Dec. 28, 1975 at Oak.)**
GAME	93 87 68 67 57	James Brooks Robb Riddick Josh Cribbs	
0445		E YARDS PER KI	
NOTE: Minin	33.50 27.00 24.00 23.50 22.50 num 2 returns.	Brad Smith (54/2) Allen Pinkett (48/2) Danieal Manning (47/2). Ronnie Harmon (45/2)	
	_	NGEST KICKOFF	
	38 37 37 36 36	Clarence Davis Allen Pinkett James Brooks	
		INTERCEPT	IONS
		TOTAL INTERCE	
GAME	2 1 INT	Johnny Lynn(many times) ERCEPTION RET	1982 (Jan. 9, 1983 vs. NYJ)+ URN YARDS
GAME	98 40 35 30 29	Darrol Ray Johnny Lynn Antwon Blake Shareece Wright J.J. Watt	
		EST INTERCEPT	ION RETURNS 1982 (Jan. 9, 1983 vs. NYJ)+
	35 30 29-td 27	Antwon BlakeShareece Wright	
		SACKS	
GAME	3 3 2 2 2 2	Greg Townsend Bob Matheson Bruce Smith	

OPPONENTS POSTSEASON TEAM RECORDS

- * AFC Wild Card Playoff

 ** AFC Divisional Playoff

 *** AFC Championship

 + AFC First-Round Playoff (Super Bowl Tournament)

 # Super Bowl XVI (at Pontiac, Mich.)

 ## Super Bowl XXIII (at Miami, Fla.)

NOTES: Years listed are seasons in which playoff berths were earned, not calendar years in which playoff games were played. Career records include only seasons in which players played in playoffs.

		SCORING
		POINTS SCORED
GAME	44	1982 (Jan. 9, 1983 vs. NYJ)+
HALF	24	1982 (Jan. 9, 1983 vs. NYJ)+2nd half
QUARTER	21	1982 (Jan. 9, 1983 vs. NYJ)+4th quarter
QUARTER	21	
GAME	5	TOUCHDOWNS
		1982 (Jan. 9, 1983 vs. NYJ)+
HALF	3 3	1973 (Dec. 23, 1973 at Mia.)**
		RUSHING TOUCHDOWNS
GAME	2	1973 (Dec. 23, 1973 at Mia.)**
· · · · · ·	2	1981 (Jan. 3, 1982 vs. Buff.)**
	2 2	1982 (Jan. 9, 1983 vs. NYJ)+
	2	2009 (Jan. 9, 2010 vs. NYJ)* 2011 (Jan. 7, 2012 at Hou.)*
	2	2013 (Jan. 5, 2014 vs. S.D.)*
HALF	2	1973 (Dec. 23, 1973 at Mia.)**1st half
	2	1982 (Jan. 9, 1983 vs. NYJ)+2nd half
		PASSING TOUCHDOWNS
GAME	3 3	1975 (Dec. 28, 1975 at Oak.)**
		2005 (Jan. 8, 2006 vs. Pitt.)*
HALF	2 2	1975 (Dec. 28, 1975 at Oak.)**
	2	1988 (Jan. 22, 1989 against S.F.)##2nd half
	2	1990 (Jan. 6, 1991 vs. Hou.)*2nd half
	2	2005 (Jan. 8, 2006 vs. Pitt.)*
0445		FIELD GOALS
GAME	4 4	1981 (Jan. 24, 1982 against S.F.)# 2012 (Jan. 5, 2013 at Hou.)*
	4	2014 (Jan.4, 2015 at Ind.)*
	4	2015 (Jan. 9, 2016 vs. Pitt.)*
HALF	3	2012 (Jan. 5, 2013 at Hou.)*1st half
		OFFENSE
		FIRST DOWNS
GAME	27	1973 (Dec. 23, 1973 at Mia.)**
	27	1975 (Dec. 28, 1975 at Oak.)**
	27	1982 (Jan. 9, 1983 vs. NYJ)+
HALF	16	1973 (Dec. 23, 1973 at Mia.)**
	16 16	1975 (Dec. 28, 1975 at Oak.)**
		TOTAL NET YARDS
GAME	517	1982 (Jan. 9, 1983 vs. NYJ)+
HALF	285	1982 (Jan. 9, 1983 vs. NYJ)+1st half
		NET YARDS RUSHING
GAME	241	1973 (Dec. 23, 1973 at Mia.)**
HALF	155	1982 (Jan. 9, 1983 vs. NYJ)+2nd half
IIALI	100	RUSHING ATTEMPTS
GAME	52	1973 (Dec. 23, 1973 at Mia.)**
HALF		,
ПАЦГ	26 26	1973 (Dec. 23, 1973 at Mia.)**
	26	1975 (Dec. 28, 1975 at Oak.)**1st half
		NET YARDS PASSING
GAME	368	2014 (Jan.4, 2015 at Ind.)*
HALF	238	1988 (Jan. 22, 1989 against S.F.)##2nd half
		, , , , , , , , , , , , , , , , , , , ,

04115		PASSING ATTEMPTS	
GAME	50	1988 (Dec. 31, 1988 vs. Sea.)**	
HALF	37	1988 (Dec. 31, 1988 vs. Sea.)**	2nd half
CAME	24	COMPLETIONS	
GAME	31	2014 (Jan.4, 2015 at Ind.)*	4 11 15
HALF	19	2012 (Jan. 5, 2013 at Hou.)*	1st half
GAME	3	PASSES HAD INTERCEPTED 1988 (Jan. 8, 1989 vs. Buff.)***	
HALF	2	,	1ct half
HALF	2	1981 (Jan. 3, 1982 vs. Buff.)** 1981 (Jan. 10, 1982 vs. S.D.)*** 1988 (Jan. 8, 1989 vs. Buff.)***	1st half
	2		1st half
04115		SACKS ALLOWED	
GAME	4 4	1988 (Jan. 22, 1989 against S.F.)## 2015 (Jan. 9, 2016 vs. Pitt.)*	
HALF	3	1988 (Dec. 31, 1988 vs. Sea.)**	2nd half
			2
		DEFENSE	
		EWEST POINTS ALLOWED	
GAME	0	1970 (Dec. 26, 1970 at Balt.)**	
HALF	0	(nine times)	
CAME		/EST FIRST DOWNS ALLOWED	
GAME	7	1970 (Dec. 26, 1970 at Balt.)**	4 11 15
HALF	2 2	1970 (Dec. 26, 1970 at Balt.)**	1st half
	FEWES	ST TOTAL NET YARDS ALLOWED	
GAME	139	1970 (Dec. 26, 1970 at Balt.)**	
HALF	21	1970 (Dec. 26, 1970 at Balt.)**	
	FEWEST	NET YARDS RUSHING ALLOWED	
GAME	62	1982 (Jan. 9, 1983 vs. NYJ)+	
HALF	10	2015 (Jan. 9, 2016 vs. Pitt.)*	
		T NET YARDS PASSING ALLOWED	
GAME	58	1990 (Jan. 13, 1991 at L.ARaid.)**	
HALF	-6	2012 (Jan. 5, 2013 at Hou.)*	1st half
GAME	3	INTERCEPTIONS 1982 (Jan. 9, 1983 vs. NYJ)+	
GAIVIE	3	2011 (Jan. 7, 2012 at Hou.)*	
HALF	2	1982 (Jan. 9, 1983 vs. NYJ)+	2nd half
	2 2	1982 (Jan. 9, 1983 vs. NYJ)+ 1988 (Jan. 8, 1989 vs. Buff.)*** 2005 (Jan. 8, 2006 vs. Pitt.)* 2011 (Jan. 7, 2012 at Hou.)*	1st half
	2	2011 (Jan. 7. 2012 at Hou.)*	2nd half
	2	2013 (Jan. 5, 2014 vs. S.D.)*	2nd half
	_	SACKS	
GAME	5 5	1975 (Dec. 28, 1975 at Oak.)** 1981 (Jan. 24, 1982 against S.F.)#	
	5	1988 (Jan. 22, 1989 against S.F.)##	
HALF	4	1982 (Jan. 9, 1983 vs. NYJ)+ 1988 (Jan. 22, 1989 against S.F.)##	1st half
	4	1988 (Jan. 22, 1989 against S.F.)##	2nd half
		MISCELLANEOUS	
	M	OST PENALTIES INCURRED	
GAME	12	1982 (Jan. 9, 1983 vs. NYJ)+	
HALF	7	1982 (Jan. 9, 1983 vs. NYJ)+	2nd half
		T PENALTY YARDS INCURRED	
GAME	142	2015 (Jan. 9, 2016 vs. Pitt.)*	
HALF	87	2015 (Jan. 9, 2016 vs. Pitt.)*	2nd half
CAME		OST TIME OF POSSESSION	
GAME	38:49	2012 (Jan. 5, 2013 at Hou.)*	4-1115
HALF NOTF: Tin	22:53 ne of possessio	2012 (Jan. 5, 2013 at Hou.)*on was not recorded until 1977, and thus is not availa	
Bengals' 1	970, '73 and '75	5 playoff games.	IOI LIIG

ALL-TIME POSTSEASON STATISTICS

ALL-TIME POSTSEASON RECORD: 5-14

DATE	W-L	SCORE	OPPONENT A	TTENDANCE
12-26-70**	L	0-17	at Baltimore	51,127
12-23-73**	L	16-34	at Miami	74,770
12-28-75**	L	28-31	at Oakland	53,039
1-3-82**	W	28-21	BUFFALO	55,420
1-10-82***	W	27-7	SAN DIEGO	46,302
1-24-82#	L	21-26	VS. SAN FRANCISC	0 81,270
1-9-83+	L	17-44	N.Y. JETS	57,560
12-31-88**	W	21-13	SEATTLE	58,560
1-8-89***	W	21-10	BUFFALO	59,747
1-22-89##	L	16-20	vs. San Francisco	75,129
1-6-91*	W	41-14	HOUSTON	60,012
1-13-91**	L	10-20	at L.A. Raiders	92,045
1-8-06*	L	17-31	PITTSBURGH	65,870
1-9-10*	L	14-24	N.Y. JETS	63,686
1-7-12*	L	10-31	at Houston	71,725
1-5-13*	L	13-19	at Houston	71,738
1-5-14*	L	10-27	SAN DIEGO	62,277
1-4-15*	L	10-26	at Indianapolis	63,385
1-9-16*	L	16-18	PITTSBURGH	63,257
* AFC Wil	d Card F	Plavoff		

- AFC Divisional Playoff
- *** AFC Championship + AFC First-Round Playoff (Super Bowl Tournament) # Super Bowl XVI (at Pontiac, Mich.)
- ## Super Bowl XXIII (at Miami, Fla.)

TEAM STATISTICS	BENGALS	OPPONENTS
TOTAL FIRST DOWNS	347	376
Rushing	145	157
Passing		194
Penalty	32	25
3rd Down: Made-Att	95-243	92-233
3rd Down: Pct	39.1	39.5
4th Down: Made-Att	8-20	4-9
4th Down: Pct		44.4
OSSESSION AVG		(*NA)
TOTAL NET YARDS	5397	6657
Avg. Per Game	284.1	350.4
Total Plays	1155	1189
Avg. Per Play		5.6
IET YARDS RUSHING	2241	2826
Avg. Per Game	117.9	148.7
Total Rushes		631
IET YARDS PASSING	3156	3831
Avg. Per Game	166.1	201.6
Sacked-Yards Lost	60-378	29-208
Gross Yards	3534	4039
AttCompletions	569-325	529-316
Completion Pct.		59.7
Had Intercepted	20	17
PUNTS-AVG	90-42.6	77-42.3
Net Punting Avg	37.2	36.8
PENALTIES-YARDS	88-814	112-1016
FUMBLES-BALLS LOST	32-13	23-11
FOUCHDOWNS	40	48
Rushing	20	18
Passing	17	28
Returns	3	2

SCORE BY PERIOR	DS		1 2	3	4	ОТ	PTS
BENGALS				54	92	0	336
OPPONENTS				104	127	0	433
SCORING TD	TD-R	TD-P	TD-Rt	PA	ΓFO	3 S	PTS
Jim Breech0	0	0	0	25-2	5 9-1		52
Ickey Woods4	4	0	0	-		- 0	24
Dan Ross3	0	3	0	4-4		- 0	18
Mike Nugent0 Charles Alexander2	2	0	0	4-4	4 4-	50 -0	16 12
Cedric Benson2	2	0	0			- 0 - 0	12
Isaac Curtis2	0	2	0	_		- 0	12
Jeremy Hill2	2	0	0	_		- 0	12
Stanford Jennings2	0	1	1	_		- 0	12
Pete Johnson2	2	0	0	-		- 0	12
Stanley Wilson2	2	0	0			- 0	12
Horst Muhlmann0	0	0	0	1-			10
Josh Brown0	0	0	0	1-1 4-4			7 7
Shayne Graham0 Ken Anderson1	1	0	0	4-4	4 1-	3 U - 0	6
Eric Ball1	i	0	0			- 0 - 0	6
Don Bass1	Ö	1	0	_		- 0	6
James Brooks1	Ō	1	Ō	_		- Ō	6
Laveranues Coles1	0	1	0	-		- 0	6
Cris Collinsworth1	0	1	0	_		- 0	6
Neal Craig1	0	0	1	-		- 0	6
Lenvil Elliott1	1	0	0	_		- 0	6
Boomer Esiason1 Stan Fritts1	1	0	0	_		- 0 - 0	6
A.J. Green1	0	1	0			- 0 - 0	6
Harold Green1	0	i	0	_		- 0	6
Jermaine Gresham1	Õ	1	Ö	_		- Ŏ	6
Leon Hall1	0	0	1	_		- 0	6
M.L. Harris1	0	1	0	-		- 0	6
T.J. Houshmandzadeh1	0	1	0	_		- 0	6
Rudi Johnson1	1	0	0	-		- 0	6
Charlie Joiner1	0	1	0	-		- 0 - 0	6 6
Eric Kattus1 Dave Green0	0	1	0	4-4	 4 0-	-	4
BENGALS40	20	17	3	39-39			336
OPPONENTS48	18	28	2	46-4			433
**Two-point conv			_)-1 R,
0.0 D) ODDONENTS 0.1 (INUITE.	DEING	nLO U-	1 (0	r-ı rx,

0-0 P), OPPONENTS 0-1 (0-0 R, 0-1 P).

Sacks-yards: Jason Buck 4-22, Reggie Williams 3-21, David Grant 3-17, Geno Atkins 2.5-9, Reggie Nelson 2-17, Vontaze Burfict 1.5-15, Bob Brown 1-14, Jim Skow 1-10, Carl Zander 1-10, Ross Browner 1-9, Royce Berry 1-8, Steve Chomyszak 1-8, Eddie Edwards 1-7, David Fulcher 1-6, David Pollack 1-6, Bo Harris 1-5, Carlos Dunlap 0.5-5.5, Pat Sims 0.5-5.5, Margus Hunt 0.5-4, Chris Crocker 0.5-3, (team) 1-6. BENGALS 29-208, OPPONENTS 60-378.

Fumbles-lost: Andy Dalton 4-2, Boomer Esiason 3-1, AJ McCarron 7-4 Hillary 2-1, AJ McCarlon 3-1, Glovani Bernard 2-2, Archie Griffin 2-2, Cris Collinsworth 2-1, Ira Hillary 2-1, Laveranues Coles 1-1, Jeremy Hill 1-1, Dan Ross 1-1, Lyle Blackwood 1-0, Rickey Dixon 1-0, David Fulcher 1-0, Stanford Jennings 1-0, Pete Johnson 1-0, Jon Kitna 1-0, Carson Palmer 1-0, Lemar Parrish 1-0, Brad St. Louis 1-0, Brandon Tate 1-0, David Verser 1-0. BENGALS 32-13, OPPONENTS, 23-11.

PASSING /	ATT	CMP	YDS	CMP%	YDS/ATT	TD	TD%	INT	INT%	LG	SKD-YDS	RAT
Ken Anderson	166	110	1321	66.3	7.96	9	5.4	6	3.6	53	21-116	93.5
Boomer Esiason	99	51	600	51.5	6.06	4	4.0	3	3.0	46	14-104	71.1
AJ McCarron	41	23	212	56.1	5.17	1	2.4	1	2.4	25t	3-24	68.3
Carson Palmer	37	19	212	51.4	5.73	1	2.7	1	2.7	66	3-36	66.5
Jon Kitna	40	24	197	60.0	4.93	1	2.5	2	5.0	24	4-20	60.1
Andy Dalton		88	873	55.7	5.53	1	0.6	6	3.8	49	12-61	57.8
Virgil Carter	20	7	64	35.0	3.20	0	0.0	1	5.0	16	3-17	23.8
Jack Thompson	1	1	14	100.0	14.00	0	0.0	0	0.0	14	0-0	118.8
Sam Wyche	1	1	29	100.0	29.00	0	0.0	0	0.0	29	0-0	118.8
Turk Schonert	1	0	0	_	_	0	_	0	_	_	0-0	39.6
Erik Wilhelm	5	1	12	20.0	2.40	0	0.0	0	0.0	12	0-0	39.6
BENGALS	569	325	3534	57.1	6.21	17	3.0	20	3.5	66	60-378	70.9
OPPONENTS	529	316	4039	59.7	7.64	28	5.3	17	3.2	60	29-208	87.9

Р	14					
П	RUSHING	ATT	YDS	AVG	LG	TD
	Ickey Woods	89	391	4.4	30	4
ı	Pete Johnson	61	187	3.1	14	2
ı	Cedric Benson	28	183	6.5	47t	2
П	James Brooks		145	3.4	26	0
ı	Charles Alexander		125	3.7	20t	2
ı	Ken Anderson		112	5.9	22	1
ı	BenJarvus Green-Ellis		105	5.5	29	0
ı	Boomer Esiason		105	5.5	29	1
ı	Jeremy Hill		97	3.9	38	2
ı	Andy Dalton		92	5.8	16	0
ı	Boobie Clark		86	5.7	15	0
ı	Giovani Bernard		79	3.8	14	0
ı	Stanley Wilson		74	6.2	20	2
ı	Rudi Johnson		56	4.3	20t	1
ı	Harold Green		55	5.0	12	0
ı	Eric Ball		47	3.9	14	1
ı	Lenvil Elliott		40	3.6	9	1
ı	Brian Leonard		36 31	9.0 3.4	19 10	0
ı	Stanford Jennings Rex Burkhead		31 27	13.5	23	0
ı	Archie Griffin		27 25	5.0	23 8	0
ı	Jon Kitna		25 25	6.3	12	0
ı	Paul Robinson		25	5.0	9	0
ı	Essex Johnson		17	2.4	14	0
ı	Virgil Carter		16	8.0	9	0
ı	Stan Fritts		14	2.3	6	1
ı	Jess Phillips		12	1.2	4	Ò
ı	Bernard Scott		11	1.8	4	Õ
ı	Dave Lewis	3	10	3.3	9	0
ı	AJ McCarron	5	9	1.8	6	0
ı	Chris Perry		3	1.5	2	0
ı	Cris Collinsworth	1	2	2.0	2	0
ı	Carson Palmer	1	2	2.0	2	0
ı	Kyle Larson	1	0	0.0	0	0
1	Ed Williams	1	0	0.0	0	0
1	Isaac Curtis	1	-1	-1.0	-1	0
ı	Erik Wilhelm	3	-2	-0.7	0	0
ı	BENGALS		2241	4.3	47t	20
ı	OPPONENTS	631	2826	4.5	58t	18
- 1						

	(All-time	postseason	statistics.	continued
--	-----------	------------	-------------	-----------

RECEIVING REC	YDS	AVG	LG	TD
Dan Ross28	333	11.9	26	3
Cris Collinsworth21	354	16.9	53	1
A.J. Green18	232	12.9	45	1
Giovani Bernard17	121	7.1	17	0
Marvin Jones15	196	13.1	49	0
Jermaine Gresham14	117	8.4	16	1
Isaac Curtis13	184	14.2	32t	2
Rodney Holman11	184	16.7	46	0
Lenvil Elliott10	62	6.2	16	0
Pete Johnson9	52	5.8	14	0
Eddie Brown8	87	10.9	23	0
Brian Leonard8	43	5.4	16	0
Chip Myers7	133	19.0	37	0
Mohamed Sanu7	61	8.7	13	0
Tim McGee7	60	8.6	19	0
Steve Kreider6	119	19.8	42	0
Chad Johnson6	87	14.5	24	0
James Brooks6	84	14.0	22	1
Boobie Clark6	56	9.3	26	0
averanues Coles6	48	8.0	13	1
Andrew Hawkins6	43	7.2	10	0
Charles Alexander6	38	6.3	16	0
Chris Perry6	11	1.8	6	0
Charlie Joiner5	93	18.6	28	1
Kevin Walter5	73	14.6	24	0
yler Eifert5	58	11.6	18	0
Rex Burkhead4	39	9.8	26	0
F.J. Houshmandzadeh4	25	6.3	8	1
Cedric Benson4	10	2.5	5	0
Ryan Hewitt3	37	12.3	14	0
lerome Simpson3	33	11.0	16	0
Bernard Scott3	29	9.7	11	0
leremy Hill3	27	9.0	13	0
Quan Cosby3	26	8.7	14	0 1
Stanford Jennings3	23	7.7	12	
lim Riggs3	18 18	6.0	13 9	0
ckey Woods3	14	6.0 4.7	-	-
Archie Griffin3	14 28	4.7 14.0	6	0
M.L. Harris2			20	0
Andre Caldwell2	25	12.5	13	
Ryan Whalen2	24	12.0	20	0
Eric Kattus2	19 15	9.5	10	1
Harold Green2 Bruce Coslet2	15	7.5	13	
	14 14	7.0	9	0
Rudi Johnson2	12	7.0	11	0
less Phillips	11	6.0	6 8	0
Matt Schobel2	-9	5.5		
BenJarvus Green-Ellis2	-9 66	-4.5 66.0	-3 66	0
Chris Henry1 Donald Lee1	36	36.0	36	0
ra Hillary1	36 17	17.0	17	0
	12	12.0	12	0
Mike Barber1 Speedy Thomas1	9	9.0	9	0
Kevin Brock1	7	7.0	7	0
Essex Johnson1	6	6.0	6	0
	4	4.0	4	0
Reggie Kelly1				1
Don Bass1	3 -7	3.0 -7.0	3t	0
Bob Trumpy1	-/ 3534	-7.0 10.9	7 66	17
BENGALS325 OPPONENTS316	3534 4039	10.9	66 60	28
			nu	

INTERCEPTIONS		NO	YDS		AVG	LG	TD
INTERCEPTIONS David Fulcher Ken Riley. Fric Thomas Neal Craig Bobby Kemp Leon Hall Bo Harris Louis Breeden Vontaze Burfict Tommy Casanova Solomon Wilcots Lewis Billups BENGALS OPPONENTS		3 2 1 1 1 1 1 	YDS 54 34 26 45 24 21 16 0 0 0 -3 217 395		18.0 11.3 13.0 45.0 24.0 21.0 16.0 0.0 0.0 0.0 0.0 -3.0 12.8 19.8	43 34 26 45t 24 21t 16 0 0 0 -3 45t 98t	TD 0 0 0 1 0 0 0 0 0 0 0 0 0 2 2
PUNTING NO	YDS	AVG	NET	ТВ	IN-20	LG	BLK.
Kevin Huber 26 Lee Johnson 25 Kyle Larson 3 Pat McInally 12 Zoltan Mesko 3 Dave Lewis 15 Dave Green 6 BENGALS 90 OPPONENTS 77	1205 1111 131 487 118 567 215 3834 3251	46.3 44.4 43.7 40.6 39.3 37.8 35.8 42.6 42.3	41.9 38.6 36.7 37.0 32.7 34.2 21.8 37.2 36.8	1 0 0 1 1 1 5 5	10 8 0 2 2 1 0 23 18	62 64 51 60 50 53 44 64 68	0 0 0 0 0 0 0
PUNT RETURNS	NO	FC	YDS	,	AVG	LG	TD
Rico Murray Tommy Casanova Mitchell Price Mike Fuller Adam Jones Keiwan Ratliff Ira Hillary Lyle Blackwood Brandon Tate Lemar Parrish Ray Horton Rickey Dixon Quan Cosby Speedy Thomas BENGALS OPPONENTS	1 3 	0 0 0 2 1 0 1 0 6 1 0 0 3 2 16 20	23 15 42 62 25 15 43 7 67 17 5 0 0 321 384		23.0 15.0 14.0 12.4 8.3 7.5 7.2 7.0 6.7 5.7 5.0 0.0 — 8.7 8.2	23 15 34 27 24 8 16 7 19 11 5 0 — 34 45	0 0 0 0 0 0 0 0 0 0 0 0 0 0 0 0 0 0 0 0

ı	KICKOFF RETURNS	N	10	YDS	A\	/G	LG	TD
	Bernard Scott		.2 .8 .7 .9 .5 .1 .2 .3 .1 .1 .2 .1 .1 .1 .1 .1 .1 .1 .1 .1 .1 .1 .1 .1	744 240 193 233 119 222 42 60 388 544 188 302 35 17 33 299 12 24 8 0 0 0 1553	33333333333333333333333333333333333333	7.0 7.0 7.6 5.9 3.8 2.0 11.0 9.0 9.0 9.0 7.5 7.0 6.5 9.0 7.5 7.0 6.5 9.0 9.0 9.0 9.0 9.0 9.0 9.0 9.0	56 93t 43 34 32 22 28 25 23 25 18 40 25 17 23 24 12 13 8 0 93t	TD 0 1 1 0 0 0 0 0 0 0 0 0 0 0 0 0 0 0 0
	OPPONENTS	1-19		1102 0-29	30-39	9.0	38 40-49	0 50 +
			2		00.00			-00.
	Josh Brown Jim Breech Shayne Graham Horst Muhlmann Mike Nugent BENGALS OPPONENTS	0-0 0-0 1-1 0-0	1:	0-0 3-3 1-2 1-1 0-0 5-6 5-16	1-1 4-5 0-1 0-0 2-2 7-9 9-10		1-1 2-3 0-0 1-1 1-1 5-6 7-11	0-0 0-0 0-0 0-1 1-2 1-3 2-4
	DEFENSE ST AT	TT SKS	S-Y	DS INT	-YDS	PD	FF FR	-YDS
	(NA***) — —	_		_	_	_	_	_
	BLOCKED KICKS					ВР	BFG	ВХР
	Bill Bergey (1970) Sherman White (1975)							0

^{*} NOTE: It is not possible to accurately list all-time postseason possession averages because time of possession was not recorded until 1977. Postseason possession averages after 1977 are listed in the year-by-year breakdowns on the following pages.

^{**} NOTE: The Bengals' and their opponents' two-point conversion totals listed here were recorded in 2005 and thereafter. Prior to that season, all of the Bengals' playoff appearances had occurred in years in which the two-point conversion did not exist. The two-point conversion, which existed in the AFL when the Bengals were members in 1968 and '69, was not instituted in the NFL until '94.

^{***} NOTE: It is not possible to accurately list all-time postseason defensive statistics because the three types of defensive statistics — defense, special teams and miscellaneous — were combined through 1987, but separated in '88 and thereafter. Defensive statistics are, however, listed in each of the year-by-year breakdowns on the following pages. All defensive statistics on the following pages are press box statistics produced at the games.

1970 POSTSEASON STATISTICS **POSTSEASON RECORD: 0-1**

HEAD COACH: PAUL BROWN REGULAR-SEASON RECORD: 8-6 (1ST IN AFC CENTRAL)

DATE SCORE 12-26-70** L 0-17 at Baltimore 51,127 ** AFC Divisional Playoff BENGALS OPPONENTS **TEAM STATISTICS** TOTAL FIRST DOWNS 15 12 Rushing Passing .5 .0 3 Penalty.....3rd Down: Made-Att. 3-14 6-14 3rd Down: Pct. 4th Down: Made-Att. .21.4 42.9 0-0 . 0-1 4th Down: Pct. .0.0 POSSESSION AVG. TOTAL NET YARDS .(*NA)139 (*NA) 299 Avg. Per Game 139.0 299.0 Total Plays..... Avg. Per Play..... NET YARDS RUSHING. ..46 .3.0 66 4.5 .63 170 Avg. Per Game Total Rushes.... .63.0 170.0 47 NET YARDS PASSING .76 129 Avg. Per Game Sacked-Yards Lost .76.0 3-17 129.0 2-16 Gross Yards. .93 145 Att.-Completions Completion Pct. 21-8 .38.1 17-6 35.3 Had Intercepted n PUNTS-AVG..... Net Punting Avg. 6-38.3 37.3 8-39.1 35.6 PENALTIES-YARDS...... FUMBLES-BALLS LOST 1-5 6-63 1-0 0-0 TOUCHDOWNS .0 2 Rushing 0

PassingReturns			0 0			2 0
SCORE BY PERIODS	1	2	3	4	OT	PTS
BENGALS		0	0	0	0	0
OPPONENTS	/	3	0		0	1/

SCORING ID	א-עו	ישוו	וט-אנ	PAI	го	3	713
(none)0	0	0	0	0-0	0-0	0	0
BENGALS0	0	0	0	0-0	0-1	0	0
OPPONENTS2	0	2	0	2-2	1-3	0	17

Two-point conversions: (NA**). Fumbles-lost: Lemar Parrish 1-0. BENGALS 1-0, OPPONENTS

RUSHING		ATT	YDS		AVG	LG	TD
Paul Robinson			25		5.0	9	0
Virgil Carter			16 12		8.0 1.2	9 4	0
Jess Phillips Dave Lewis		10	10		3.3	9	0
Essex Johnson			0		0.0	3	Ö
BENGALS			63		2.9	9	0
OPPONENTS		47	170		3.6	17	0
RECEIVING		REC	YDS		AVG	LG	TD
Chip Myers			66		16.5	29	0
Jess Phillips			12		6.0	6	0
Speedy Thomas Essex Johnson			9		9.0 6.0	9	0
BENGALS			93		11.6	29	0
OPPONENTS			145		24.2	53t	2
INTERCEPTIONS		NO	YDS		AVG	LG	TD
(none)		0	0		_	_	0
BENGALS			0		_	_	0
OPPONENTS		1	0		0.0	0	0
PUNTING NO	YDS	AVG	NET	TB	IN-20	LG	BLK.
Dave Lewis 8	313	39.1	35.6	0	1	-	0
BENGALS 8 OPPONENTS 6	313 230	39.1 38.3	35.6 37.3	0	1		0
	NO	FC	YDS		AVG	LG	TD
Lemar Parrish		1	6		3.0	3	0
Speedy Thomas BENGALS		2	(•	3.0	3	0
OPPONENTS		0	28		4.0	10	0
KICKOFF RETURN	S	NO	YDS		AVG	LG	TD
Paul Robinson		2	29		14.5	24	0
Ron Lamb			17		17.0	17	0
BENGALS			46		15.3	24	0
OPPONENTS			0		0.0	0	0
	1-19)-29	30-3		40-49	50+
Horst Muhlmann	0-0)	0-0	0	-0	0-0	0-1

0-0

0-0

.0-0

0-0

0-0

0-0 0-1

1-2 0-1

DEFENSE*** ST AT TT SKS-YDS INT-YDS PD ^FF FR-YDS Bill Bergey Steve Chomyszak 0-0 1-8 0-0 0-0 0-0 0 (^NA) 6 0-0 (^NA) 0-0 0-0 1-8 0 (^NA) 0 (^NA) 1 (^NA) 0-0 0-0 0-0 4 2 4 0-0 0-0 Ken Avery. Al Beauchamp .6 8 Royce Berry 8 0-0 0-0 0-0 0-0 0-0 0-0 0 (^NA) 0 (^NA) 5 1 0-0 0-0 0-0 0-0 0-0 0-0 0-0 0-0 0-0 Mike Reid 6 0-0 0 (^NA) Ron Carpenter 0-0 0-0 0-0 0-0 0-0 1 (^NA) 0 (^NA) Lemar Parrish. 0 3 Fletcher Smith Nick Roman. 0-0 0 (^NA) 0-0 0-0 0-0 Martin Baccaglio 0 0-0 0-0 0 (^NA) 0 (^NA) Ron Lamb. John Guillory 0 0-0 0 (^NA) Essex Johnson Bill Peterson 0-0 0-0 0-0 0-0 0 (^NA) 0 (^NA) 0 Ken Riley 2 (^NA)

BLOCKED KICKS	BP	BFG	BXP
Bill Bergey	0	1	0

PASSING ATT	CMP	YDS	CMP%	YDS/ATT	TD	TD%	INT	INT%	LG	SKD-YDS	RAT
Virgil Carter20	7	64	35.0	3.20	0	0.0	1	5.0	16	3-17	23.8
Sam Wyche1	1	29	100.0	29.00	0	0.0	0	0.0	29	0-0	118.8
BENGÁLS21	8	93	38.1	4.43	0	0.0	1	4.8	29	3-17	32.4
OPPONENTS17	6	145	35.3	8.53	2	11.8	0	0.0	53	2-16	106.3

BENGALS

Horst Muhlmann: (50B). Opponents: (50B, 44G, 44WR).

NOTE: Time of possession was not recorded until 1977.

NOTE: The two-point conversion was not instituted in the NFL until 1994.

NOTE: It was not standard practice to separate the three types of defensive statistics — defense, special teams and miscellaneous — until 1988. Thus, the defensive statistics listed above include the combined totals of all three types. All defensive statistics above are press box statistics produced at the games.

NOTE: Forced fumbles were not recorded until 1976.

HEAD COACH: PAUL BROWN REGULAR-SEASON RECORD: 10-4 (1ST IN AFC CENTRAL) SCORE **OPPONENT** ATTENDANCE

DATE

12-23-73**	L	16-34	at Mia	ami				74,770
** AFC Divisi				REN	GALS	0	DDO	NENTS
_						U	FFOI	
TOTAL FIRST								27
								18
								9
		Att						10-14
		Au						71.4
		Att						0-0
								0-0
POSSESSION								*NA
TOTAL NET Y								400
								400.0
								71
								5.6
NET YARDS F								241
								241.0
								52
NET YARDS F								159
								159.0
		st						0-0
Gross Yan	ds				113			159
AttComp	letions				27-14			19-11
								57.9
								2
PUNTS-AVG.					7-36.3			2-49.0
								36.0
PENALTIES-Y								1-5
FUMBLES-BA								2-1
TOUCHDOWN								4
								2
								2
Returns					1			0
SCORE B	Y PE	RIODS	1	2	3	4	OT	PTS
BENGALS			3	13	0	0	0	16
OPPONENTS			14	7	10	3	0	34

Neal Craig...... BENGALS...... OPPONENTS 2 Two-point conversions: **NA.

0 0 0 0 1-1

SCORING

Ken Anderson BENGALS.....

Horst Muhlmann .

Fumbles-lost: None. BENGALS 0-0, OPPONENTS 2-1.

TD TD-R TD-P TD-Rt

0

FG S PTS

CMP%

51.9 51.9

10

3-3 0

- 0 3-3 0 2-2 0 6 16 34

1-1

4-4

YDS

113 113

Opponents: (50G, 46G).

TD TD%

> 2 10.5

0.0

YDS/ATT

4.19 4.19

POISE			_	JKU		
RUSHING		ATT	YDS	AVG	LG	TD
Boobie Clark			40	5.7	15	0
Ken Anderson			26 17	8.7	22 14	0
Essex Johnson Lenvil Elliott			17	8.5 2.1	14 5	0
Isaac Curtis			-1	-1.0	-1	0
BENGALS			97	4.9	22	0
OPPONENTS			241	4.6	27	2
RECEIVING		REC	YDS	AVG	LG	TD
Lenvil Elliott			53	5.9	16	0
Charlie Joiner Boobie Clark			33 18	16.5 9.0	18 12	0
Isaac Curtis			9	9.0	9	0
BENGALS		14	113	8.1	18	Ō
OPPONENTS		11	159	14.5	48	2
INTERCEPTIONS	3	NO	YDS	AVG	LG	TD
Neal Craig			45	45.0	45t	1
Tommy Casanova			0	0.0	0	0
BENGALS OPPONENTS			45	22.5	45t	1
			19	19.0	19	0
PUNTING N	O YDS	AVG	NET :	ΓΒ IN-20	LG	BLK.
PUNTING N	O YDS 7 254	AVG 36.3	NET 32.6	ΓΒ ΙΝ-20	LG 50	BLK. 0
PUNTING N	O YDS 7 254 7 254	AVG	NET :	ΓΒ IN-20	LG 50 50	BLK.
PUNTING N Dave Lewis BENGALS	O YDS 7 254 7 254 2 98	AVG 36.3 36.3	NET 32.6 32.6	ΓΒ ΙΝ-20 1 0 1 0	LG 50 50	BLK. 0 0
PUNTING N Dave Lewis BENGALS OPPONENTS PUNT RETURNS	O YDS 7 254 7 254 2 98 NO	36.3 36.3 49.0	NET 32.6 32.6 36.0 YDS	TB IN-20 1 0 1 0 0 0 AVG	LG 50 50 54 LG	0 0 0
PUNTING N Dave Lewis	O YDS 7 254 7 254 2 98 NO1	36.3 36.3 49.0	NET 32.6 32.6 36.0	TB IN-20 1 0 1 0 0 0	50 50 54	0 0 0 TD
PUNTING N Dave Lewis. BENGALS. OPPONENTS. PUNT RETURNS Tommy Casanova. Lemar Parrish BENGALS.	O YDS 7 254 7 254 2 98 6 NO1	36.3 36.3 49.0 FC 0 0	NET 32.6 32.6 36.0 YDS 15 11 26	TB IN-20 1 0 1 0 0 0 AVG 15.0 11.0 13.0	LG 50 50 54 LG 15 11 15	BLK. 0 0 0 TD 0 0
PUNTING N Dave Lewis. BENGALS. OPPONENTS. PUNT RETURNS Tommy Casanova Lemar Parrish BENGALS. OPPONENTS.	O YDS 7 254 7 254 2 98 6 NO112	AVG 36.3 36.3 49.0 FC 0 0 4	NET 32.6 32.6 32.6 36.0 YDS 15 11 26 6	TB IN-20 1 0 0 0 AVG 15.0 11.0 13.0 3.0	LG 50 50 54 LG 15 11 15 4	BLK. 0 0 0 TD 0 0 0
PUNTING N Dave Lewis. BENGALS. OPPONENTS. PUNT RETURNS Tommy Casanova Lemar Parrish BENGALS. OPPONENTS. KICKOFF RETURNS	O YDS 7 254 7 254 2 98 8 NO1122	AVG 36.3 36.3 49.0 FC 0 0 4 NO	NET 32.6 32.6 36.0 YDS 15 11 26 6	TB IN-20 1 0 0 0 AVG 15.0 11.0 13.0 3.0 AVG	LG 50 50 54 LG 15 11 15 4 LG	BLK. 0 0 0 TD 0 0 0 TD
PUNTING N Dave Lewis. BENGALS. OPPONENTS. PUNT RETURNS Tommy Casanova Lemar Parrish BENGALS. OPPONENTS. KICKOFF RETURN Lemar Parrish.	O YDS 7 254 7 254 2 98 6 NO1122	AVG 36.3 36.3 49.0 FC 0 0 4 NO1	NET 32.6 32.6 36.0 YDS 15 11 26 6 YDS 25	TB IN-20 1 0 0 1 0 0 AVG 15.0 11.0 13.0 3.0 AVG 25.0	LG 50 50 54 LG 15 11 15 4 LG 25	BLK. 0 0 0 TD 0 0 0 TD
PUNTING N Dave Lewis BENGALS OPPONENTS PUNT RETURNS Tommy Casanova Lemar Parrish BENGALS OPPONENTS KICKOFF RETUR Lemar Parrish Bernard Jackson.	O YDS 7 254 7 254 2 98 NO 1 1 2 2 2 2 3 3 3 3 3 3 3 3 3 3 3 3 3 3 3 3	AVG 36.3 36.3 49.0 FC 0 0 4 NO1	NET 32.6 32.6 32.6 36.0 YDS 15 11 26 6 YDS 25 17	TB IN-20 1 0 0 0 AVG 15.0 11.0 13.0 3.0 AVG 25.0 17.0	LG 50 50 54 LG 15 11 15 4 LG 25 17	BLK. 0 0 0 TD 0 0 TD 0 TD 0 0 0 0 0 0
PUNTING N Dave Lewis. BENGALS. OPPONENTS. PUNT RETURNS Tommy Casanova Lemar Parrish. BENGALS. OPPONENTS. KICKOFF RETURNS Lemar Parrish.	O YDS 7 254 7 254 2 98 NO 11 2 2 RNS	AVG 36.3 36.3 49.0 FC 0 0 4 NO11	NET 32.6 32.6 36.0 YDS 15 11 26 6 YDS 25	TB IN-20 1 0 0 1 0 0 AVG 15.0 11.0 13.0 3.0 AVG 25.0	LG 50 50 54 LG 15 11 15 4 LG 25	BLK. 0 0 0 TD 0 0 0 TD
PUNTING N Dave Lewis. BENGALS. OPPONENTS. PUNT RETURNS Tommy Casanova Lemar Parrish. BENGALS. OPPONENTS. KICKOFF RETUR Lemar Parrish. Bernard Jackson BENGALS.	O YDS 7 254 7 254 2 98 NO 11 2 2 RNS	AVG 36.3 36.3 49.0 FC 0 0 4 NO112	NET 32.6 32.6 36.0 YDS 15 11 26 6 YDS 25 17 42 14	TB IN-20 1 0 0 0 WAVG 15.0 11.0 13.0 3.0 AVG 25.0 17.0 21.0 7.0	LG 50 50 54 LG 15 11 15 4 LG 25 17 25	BLK. 0 0 0 TD 0 0 TD 0 0 0 0 0 0 0 0 0 0 0 0
PUNTING N Dave Lewis. BENGALS. OPPONENTS. PUNT RETURNS Tommy Casanova Lemar Parrish. BENGALS. OPPONENTS. KICKOFF RETUR Lemar Parrish. BERGALS. OPPONENTS. BENGALS. OPPONENTS.	O YDS 7 254 7 254 2 98 NO 1 1 2 2 RNS	AVG 36.3 36.3 49.0 FC 0 0 4 NO12 9 20	NET 32.6 32.6 36.0 YDS 15 11 26 6 YDS 25 17 42 14	TB IN-20 1 0 0 0 WAVG 15.0 11.0 13.0 3.0 AVG 25.0 17.0 21.0 7.0	LG 50 50 54 LG 15 11 15 4 LG 25 17 25 14	BLK. 0 0 0 TD 0 0 TD 0 0 TD 0 0 0 0
PUNTING N Dave Lewis. BENGALS. OPPONENTS. PUNT RETURNS Tommy Casanova Lemar Parrish. BENGALS. OPPONENTS. KICKOFF RETUF Lemar Parrish. BERGALS. OPPONENTS. FIELD GOALS HOST Muhlmann BENGALS.	O YDS 7 254 7 254 2 98 NO 1 1 2 2 RNS	AVG 36.3 36.3 49.0 FC 0 0 4 NO12 9 20	NET 32.6 32.6 32.6 36.0 YDS 15 11 26 6 YDS 25 17 42 14 D-29 3	TB IN-20 1 0 0 0 AVG 15.0 11.0 13.0 3.0 3.0 AVG 25.0 17.0 21.0 7.0 30-39	LG 50 50 54 LG 15 11 15 4 LG 25 17 25 14 10-49	BLK. 0 0 0 TD 0 0 0 TD 0 0 0 0 TD 0 0 50+
PUNTING N Dave Lewis BENGALS OPPONENTS PUNT RETURNS Tommy Casanova Lemar Parrish BENGALS OPPONENTS KICKOFF RETUF Lemar Parrish Bernard Jackson BENGALS OPPONENTS FIELD GOALS Horst Muhlmann	O YDS 7 254 7 254 2 98 8 NO 1 1 2 2 2 2 2 2 2 2 2 2 2 2 2 2 2 2 2 2	AVG 36.3 36.3 49.0 FC 0 0 4 NO122 9 20 1 1 0	NET 32.6 32.6 36.0 YDS 15 11 26 6 6 YDS 25 17 422 14 1-1 0-0	TB IN-20 1 0 1 0 0 0 AVG 15.0 11.0 13.0 3.0 AVG 25.0 17.0 21.0 7.0 30-39 4	LG 50 50 54 LG 15 11 15 4 LG 25 17 25 14 10-49	BLK. 0 0 0 TD 0 0 0 TD 0 0 0 TD 0 0 0 TD 0 0 0 0

	DEFENSE*** ST	· AT	TT	SKS-YDS	INT-YDS	PD	^FF	FR-YDS
ı	Bill Bergey7	5	12	0-0	0-0	0	(^NA)	0-0
ı	Ron Carpenter7	5	12	0-0	0-0	0	(^NA)	0-0
ı	Al Beauchamp9	2	11	0-0	0-0	0	(^NA)	0-0
ı	Tommy Casanova9	1	10	0-0	1-0	1	(^NA)	0-0
ı	Royce Berry5	5 1	6	0-0	0-0	0	(^NA)	0-0
ı	Sherman White5	0	5	0-0	0-0		(^NA)	0-0
ı	Ken Riley4	1	5	0-0	0-0	0	(^NA)	0-0
ı	Ken Avery3	3 2	5	0-0	0-0	0	(^NA)	0-0
ı	Neal Craig		5	0-0	1-45	1	(^NA)	0-0
ı	Lemar Parrish3	3 2	5	0-0	0-0	0	(^NA)	0-0
ı	Ron Pritchard3	3 2	5	0-0	0-0	0	(^NA)	0-0
ı	Doug Adams1	0	1	0-0	0-0	0	(^NA)	0-0
ı	Tom DeLeone1	0	1	0-0	0-0	0	(^NA)	0-0
ı	Bernard Jackson1	0	1	0-0	0-0	0	(^NA)	0-0
ı	Jim LeClair1	0	1	0-0	0-0		(^NA)	1-0
ı	Bob Trumpy1		1	0-0	0-0		(^NA)	0-0
	Mike Reid) 1	1	0-0	0-0	0	(^NA)	0-0
ı	BLOCKED KICK	cs					BP BF	G RXP

(none)0	0	0

CMP

14 14

ATT

2

INT%

3.7 3.7

10.5

LG

18 18

48

SKD-YDS

3-16 3-16 47.3 47.3

0-0 80.7

RAT

^{.27} .27 OPPONENTS ..19 11 159 57.9 8.37 * NOTE: Time of possession was not recorded until 1977.

^{**} NOTE: The two-point conversion was not instituted in the NFL until 1994. *** NOTE: It was not standard practice to separate the three types of defensive statistics — defense, special teams and miscellaneous — until 1988. Thus, the defensive statistics listed above include the combined totals of all three types. All defensive statistics above are press box statistics produced at the games.

NOTE: Forced fumbles were not recorded until 1976.

POSTSEASON RECORD: 0-1

	• • • • • • • • • • • • • • • • • • • •		OIII AGE BROWN	•					
REGULAR-SEASON RECORD: 11-3									
	(2ND IN	AFC CENTRA	L; WILD CARD QUA	LIFIER)					
DATE	W-L	SCORE	OPPONENT	ATTENDANG					

HEAD COACH: PAUL BROWN

12-28-75**	L	28-31	at Oal	dand				53,039
** AFC Divisi	onal Pl	layoff						
TEAM ST	ATIS	TICS		BENG	ALS	0	PPOI	NENTS
TOTAL FIRST	DOW	NS			17			27
Rushing					8			9
								15
								3
3rd Down:	Made-	Att			3-11			6-14
								42.9
4th Down:	Made-	Att			1-2			0-0
								_
POSSESSION								*NA
TOTAL NET Y	ARDS				258			358
								358.0
								75
								4.8
NET YÄRDS F	RÚSHII	NG			97			173
								173.0
Total Rush	nes				25			51
NET YARDS F	PASSIN	۱G			161			185
								185.0
Sacked-Ya	ards Lo	st			5-40			1-14
Gross Yar	ds				201			199
								23-17
Completio	n Pct				63.0			73.9
Had Interc	epted.				0			1
PUNTS-AVG.								1-38.0
								31.0
PENALTIES-Y								7-64
FUMBLES-BA								2-1
TOUCHDOWN								4
								1
								3
								Ö
SCORE B	Y PE	RIODS	1	2	3	4	ОТ	PTS
DENCALC			0	7	7	4.4	^	20

FUMBLES-BALLS LOS							Z- I
TOUCHDOWNS				4			4
Rushing				2			1
Passing				2			3
Returns				0			0
SCORE BY PER	IODS		1 2	3	4	OT	PTS
BENGALS			.0 7	7	14	0	28
OPPONENTS			.3 14	7	7	0	31
SCORING	TD TD-R	TD-P	TD-Rt	PAT		FG S	PTS
SCORING Isaac Curtis			TD-Rt 0	PAT		FG S	
	1 0		TD-Rt 0 0	PAT			6
Isaac Curtis	1 0	1	TD-Rt 0 0 0	PAT 	· · · · · · · · · · · · · · · · · · ·	— 0	6
Isaac Curtis Lenvil Elliott	1 0 1 1	1 0 0	TD-Rt 0 0 0 0 0	PAT	· - -	— 0 — 0	6
Isaac Curtis Lenvil Elliott Stan Fritts	1 0 1 1 1 1	1 0 0	0 0 0 0 0	PAT — — — — — — 4-4		— 0 — 0	6 6 6
Isaac Curtis Lenvil Elliott Stan Fritts Charlie Joiner	1 01 11 11 01 01 2	1 0 0	0 0 0 0	- - - -	- - -	- 0 - 0 - 0	6 6 6 6 4

Two-point conversions: **NA.

PASSING

Ken Anderson

OPPONENTS.

BENGALS.

Fumbles-lost: Lyle Blackwood 1-0. BENGALS 1-0, OPPONENTS 2.1

.27

.23

YDS

201

201 199

17

17 17 CMP%

63.0

63.0

73.9

TD

2 2 3

7.44

7.44 8.65 TD%

7.4

7.4

RUSHING Boobie Clark Lenvil Elliott Stan Fritts Ken Anderson Essex Johnson Ed Williams BENGALS				YDS 46	I	5.8	LG	TD 0
Lenvil Elliott Stan Fritts Ken Anderson Essex Johnson Ed Williams						5.8	10	0
Stan Fritts Ken Anderson Essex Johnson Ed Williams								
Ken Anderson Essex Johnson Ed Williams				25 14		6.3 2.3	9	1 1
Ed Williams				12		4.0	8	Ó
				0		0.0	6	0
DENGALS				0 97		0.0 3.9	0 10	0 2
OPPONENTS				173		3.4	18	1
RECEIVIN	G		REC	YDS	1	AVG	LG	TD
Boobie Clark			4	38		9.5	26	0
Chip Myers				67		22.3	37	0
Charlie Joiner Isaac Curtis				60 20		20.0 6.7	28 14t	1
Bruce Coslet				14		7.0	9	Ó
Lenvil Elliott			1	9		9.0	9	0
Bob Trumpy BENGALS				-7 201		-7.0 11.8	7 37	0 2
OPPONENTS				199		11.7	36	3
INTERCE	PTIONS		NO	YDS	-	AVG	LG	TD
Ken Riley			1	34		34.0	34	0
BENGALS				34		34.0	34	0
OPPONENTS				0		_	_	0
PUNTING	NO		AVG		ТВ	IN-20	LG	BLK.
Dave Green BENGALS		215 215	35.8 35.8	21.8 21.8	1	0	44 44	0
OPPONENTS		38	38.0	31.0	Ö	0	38	0
PUNT RET	TURNS	NO	FC	YDS		AVG	LG	TD
Lyle Blackwoo			0	7		7.0	7	0
			0					0
KICKOFF Bernard Jacks			NO	YDS 43	-	AVG 21.5	LG 25	TD
Lenvil Elliott	•			18		18.0	18	0
Lemar Parrish			1	10		10.0	10	Ō
BENGALS OPPONENTS				71 121		17.8 24.2	25 37	0
FIELD GO		1-19			30-39		0-49	50+
Dave Green	-			0-29	0-0		0-49	0-0
BENGALS				0-0	0-0	-	0-0	0-0
				1-2	0-		0-1	0-0
OPPONENTS								
OPPONENTS Dave Gree	en: (—).							
PUNT RET	TURNS	NO 1	FC 0	YDS		AVG	LG	TD 0

DEFENSE*** ST AT TT SKS-YDS INT-YDS PD ^FF FR-YDS .lim LeClair 0 13 0 9 0-0 0-0 0-0 0-0 1 (^NA) 1 (^NA) 0-0 0-0 .13 Bernard Jackson .. 1 (*NA) 1 (*NA) 0 (*NA) 2 (*NA) 0 (*NA) 0 (*NA) Tommy Casanova 7 0 0-0 0-0 0-0 0-0 0-0 1-14 0-0 0-0 0-0 0-0 0-0 0-0 1-34 0-0 0-0 0-0 0-0 0-0 0-0 0-0 0-0 0-0 0-0 1-0 0-0 0-0 0-0 Ron Pritchard Ken Riley. Ō Sherman White. 0 4 3 2 2 2 Al Beauchamp. Ken Johnson .. Ō 0 (^NA) 0 (^NA) 1 (^NA) Bob Brown. 0 Ron Carpenter Lemar Parrish. Ō 0-0 0-0 0-0 Brad Cousino. 0 0 (^NA) 0 (^NA) Dave Green. Bo Harris .. 0 (^NA) 0-0 Jack Novak. 0 0-0 0 (^NA) **BLOCKED KICKS** BXP BP BFG

INT%

0.0

0.0

0

LG

37 37 36 SKD-YDS

5-40

5-40 110.3 1-14 121.2

RAT

110.3

^{*} NOTE: Time of possession was not recorded until 1977.

^{**} NOTE: The two-point conversion was not instituted in the NFL until 1994.

^{***} NOTE: It was not standard practice to separate the three types of defensive statistics — defense, special teams and miscellaneous — until 1988. Thus, the defensive statistics listed above include the combined totals of all three types. All defensive statistics above are press box statistics produced at the games.

[^] NOTE: Forced fumbles were not recorded until 1976.

HEAD COACH: FORREST GREGG REGULAR-SEASON RECORD: 12-4 (1ST IN AFC CENTRAL)

DATE	W-L	SCORE	OPPONENT A	TTENDANCE
1-3-82**	W	28-21	BUFFALO	55,420
1-10-82***	W	27-7	SAN DIEGO	46,302
1-24-82#	L	21-26	VS. SAN FRANCISC	O 81,270
** AFC Dia	icional F	Dlaveff		

** AFC Divisional Playoff

*** AFC Championship

Super Bowl XVI (at Pontiac, Mich.)

TEAM OF A TIOTION	DENOM	_	DDONENTO
TEAM STATISTICS	BENGALS	U	PPONENTS
TOTAL FIRST DOWNS	65		59
Rushing	26		31
Passing	33		24
Penalty	6		4
3rd Down: Made-Att	17-34		16-36
3rd Down: Pct			44.4
4th Down: Made-Att	1-2		0-0
4th Down: Pct	50.0		_
POSSESSION AVG	30:28		29:32
TOTAL NET YARDS	979		912
Avg. Per Game	326.3		304.0
Total Plays			183
Avg. Per Play			5.0
NET YARDS RUSHING	351		389
Avg. Per Game			129.7
Total Rushes			99
NET YARDS PASSING	628		523
Avg. Per Game			174.3
Sacked-Yards Lost			3-21
Gross Yards	667		544
AttCompletions			81-44
Completion Pct			54.3
Had Intercepted			4
PUNTS-AVG	10-40.1		9-41.1
Net Punting Avg			34.2
PENALTIES-YARDS			16-136
FUMBLES-BALLS LOST			6-3
TOUCHDOWNS			6
Rushing			
Passing			3
Returns			0
SCORE BY PERIODS	1 2 3	4	OT PTS

BENGALS OPPONENTS					17 7	28 13		0 n	76 54
SCORING				TD-Rt	PAT	10		_	PTS
Jim Breech	0	0	0	0	10-10)	2-3		16
Charles Alexander	2	2	0	0	_	-	_	0	12
Pete Johnson	2	2	0	0	_	-	_	0	12
Dan Ross	2	0	2	0	_	-	_	0	12
Ken Anderson	1	1	0	0	_	-	_	0	6
Don Boss	- 1	0	- 1	0				Λ	6

OPPONENTS 3 Two-point conversions: *NA.

10

Cris Collinsworth . M.L. Harris BENGALS

Fumbles-lost: Cris Collinsworth 2-1, Archie Griffin 1-1, Dan Ross 1-1, Pete Johnson 1-0. BENGALS 5-3, OPPONENTS 6-3.

5

0

Ö 10-10

0

0 0 5

RUSHING	ATT	YDS	AVG	LG	TD
Pete Johnson	52	161	3.1	11	2
Charles Alexander	27	111	4.1	20t	2
Ken Anderson		69	6.3	13	1
Archie Griffin		8	4.0	4	0
Cris Collinsworth		2	2.0	2	0
BENGALS		351	3.8	20t	5
OPPONENTS	99	389	3.9	44t	3
RECEIVING	REC	YDS	AVG	LG	TD
Dan Ross	22	244	11.1	19	2
Cris Collinsworth	9	159	17.7	49	1
Isaac Curtis	6	92	15.3	22	0
Pete Johnson	6	45	7.5	14	0
Charles Alexander	•	38	6.3	16	0
Steve Kreider		78	26.0	42	0
M.L. Harris		8	8.0	8t	1
Don Bass		3	3.0	3t	1
BENGALS		667	12.4	49	5
OPPONENTS	44	544	12.4	54	3
INTERCEPTIONS	NO	YDS	AVG	LG	TD
Bobby Kemp	1	24	24.0	24	0
Bo Harris	1	16	16.0	16	0
Louis Breeden	1	0	0.0	0	0
Ken Riley	1	0	0.0	0	0
BENGALS		40	10.0	24	0
OPPONENTS	2	52	26.0	27	0
PUNTING NO	YDS AVG	NET T	B IN-20	LG	BLK.

Pat McInally BENGALS OPPONENTS	10	401 401 370	40.1 40.1 41.1	36.0 36.0 34.2	1 1 0		2 60 2 60 0 50	0
PUNT RETUI		NO	FC	YDS		AVG	LG	TD
Mike Fuller BENGALS OPPONENTS		5	2 2 1	62 62 2	2	12.4 12.4 5.3	27 27 7	0 0 0
KICKOFF RE	TURN	S	NO	YDS	;	AVG	LG	TD
David Verser Guy Frazier Archie Griffin BENGALS OPPONENTS			1 1	186 0 186 254)) 6	18.6 0.0 0.0 15.5 18.1	40 0 0 40 36	0 0 0 0
FIELD GOAL	S	1-19	9 2	0-29	30-	39	40-49	50+
.lim Breech		0-0	n	0-0	2	-3	0-0	0-0

2-3 0-1

0-0 1-1

0-0 0-1

0

0-0 3-3 BENGALS OPPONENTS. ..0-0 Jim Breech: (33B), (31G, 38G), (—).

Opponents: (—), (37S, 50S), (22G, 26G, 40G, 23G).

1		_							
ı	DEFENSE** S	T	ΑT	TT	SKS-YDS	INT-YDS	PD	FF	FR-YDS
ı	Ross Browner2	0	4	24	1-9	0-0	0	0	1-0
ı	Reggie Williams1	2	7	19	0-0	0-0	3	1	0-0
ı	Bryan Hicks1	4	4	18	0-0	0-0	2	1	0-0
ı	Bo Harris1	3	5	18	1-5	1-16	1	0	0-0
ı	Glenn Cameron	9	9	18	0-0	0-0	3	1	0-0
ı	Louis Breeden1	4	1	15	0-0	1-0	7	0	0-0
ı	Bobby Kemp	9	6	15	0-0	1-24	7	0	0-0
ı	Jim LeClair	6	6	12	0-0	0-0	3	0	0-0
ı	Eddie Edwards	5		8	1-7	0-0	0	0	0-0
ı	Ken Riley	6		7	0-0	1-0	6	0	0-0
ı	Wilson Whitley			7	0-0	0-0	0	0	0-0
ı	Ray Griffin			6	0-0	0-0	1	0	0-0
ı	Tom Dinkel			6	0-0	0-0	0	0	0-0
ı	Rick Razzano			4	0-0	0-0	0	1	0-0
ı	Mike St. Clair			4	0-0	0-0	0	0	0-0
ı	Oliver Davis			3	0-0	0-0	0	0	0-0
ı	Mike Fuller			2	0-0	0-0	0	0	0-0
ı	Guy Frazier			2	0-0	0-0	0	0	0-0
ı	John Simmons		1	2	0-0	0-0	0	0	1-0
ı	Jim Breech		0	1	0-0	0-0	0	0	0-0
ı	Jim Hargrove		0	1	0-0	0-0	0	0	0-0
ı	Max Montoya		0	1	0-0	0-0	0	1	0-0
ı	David Verser		0	1	0-0	0-0	0	0	0-0
ı	Mike Wilson		0	1	0-0	0-0	0	0	0-0
ı	Blair Bush			1	0-0	0-0	0	0	0-0
ı	Don Bass	0	0	0	0-0	0-0	1	0	1-0

BLOCKED KICKS BP BFG BXP . 0 0 0 (none)

PASSING A	ATT	CMP	YDS	CMP%	YDS/ATT	TD	TD%	INT	INT%	LG	SKD-YDS	RAT
Ken Anderson	.77	53	653	68.8	8.48	5	6.5	2	2.6	49	9-39	105.6
Jack Thompson	1	1	14	100.0	14.00	0	0.0	0	0.0	14	0-0	118.8
BENGALS	78	54	667	69.2	8.55	5	6.4	2	2.6	49	9-39	106.1
OPPONENTS	81	44	544	54.3	6.72	3	3.7	4	4.9	54	3-21	67.1

6 6 76

- 0 - 0 2-3 0

4-6 0 54

NOTE: The two-point conversion was not instituted in the NFL until 1994.

^{**} NOTE: It was not standard practice to separate the three types of defensive statistics — defense, special teams and miscellaneous — until 1988. Thus, the defensive statistics listed above include the combined totals of all three types. All defensive statistics above are press box statistics produced at the games.

HEAD COACH: FORREST GREGG REGULAR-SEASON RECORD: 7-2 (3RD IN AFC)

DATE WI SCORE ODDONENT ATTENDANCE

DAIL	VV-L	SCURE	OPPONENT	ATTENDANCE
1-9-83+	L	17-44	N.Y. JETS	57,560
+ AFC Firs	t-Round	l Playoff (Sup	er Bowl Tournament)	
TEAM ST	TATIS	TICS	BENGALS	OPPONENTS
TOTAL FIRS	ST DOW	NS	23	27
Rushing			3	12
Doccing			10	12

TEAM STATISTICS	BENGALS	OPPONENTS
TOTAL FIRST DOWNS	23	27
Rushing	3	12
Passing		13
Penalty		2
3rd Down: Made-Att		6-9
3rd Down: Pct	70.0	66.7
4th Down: Made-Att	0-0	0-0
4th Down: Pct		_
POSSESSION AVG	31:16	28:44
TOTAL NET YARDS	395	517
Avg. Per Game	395.0	517.0
Total Plays		63
Avg. Per Play	6.5	8.2
NET YARDS RUSHING	62	234
Avg. Per Game		234.0
Total Rushes		34
NET YARDS PASSING	333	283
Avg. Per Game		283.0
Sacked-Yards Lost	4-21	0-0
Gross Yards	354	283
AttCompletions	36-26	29-21
Completion Pct	72.2	72.4
Had Intercepted		1
PUNTS-AVG.	2-43.0	0-0.0
Net Punting Avg	42.0	_
PENALTIES-YARDS	7-60	12-95
FUMBLES-BALLS LOST		2-1
TOUCHDOWNS	2	5
Rushing	0	2
Passing	2	2
Returns	0	1

SCURE BY P	EKIU	บอ		1	2	3	4	U	1	112
BENGALS			1	14	0	3	0		0	17
OPPONENTS				.3	17	3	21		0	44
SCORING	TD	TD-R	TD-P	TD-F	Rt	PAT		FG	S	PTS
Isaac Curtis	1	0	1		0	_		_	0	6
Dan Ross	- 1	Λ	- 1		Λ				Λ	6

0 0 1-2 0 1-2 0 3-3 0 Jim Breech. BENGALS... 2-2 2-2 5-5 5 17 44 0 2 OPPONENTS 2

Two-point conversions: *NA

Fumbles-lost: Archie Griffin 1-1, David Verser 1-0. BENGALS 2-1, OPPONENTS 2-1.

PASSING	ATT	CMP	YDS	CMP%	YDS/ATT	TD	TD%	INT	INT%	LG	SKD-YDS	RAT
Ken Anderson	35	26	354	74.3	10.11	2	5.7	3	8.6	53	4-21	89.5
Turk Schonert	1	0	0	0.0	0.0	0	0.0	0	0.0	_	0-0	39.6
BENGALS	36	26	354	72.2	9.83	2	5.6	3	8.3	53	4-21	87.0
OPPONENTS	29	21	283	72.4	9.76	2	6.9	1	3.4	49	0-0	111.7

POSTSEASON RECORD: 0-1

Pete Johnson						
Archie Griffin	RUSHING	ATT	YDS	AVG	LG	TD
Charles Alexander						-
Ken Anderson 2 5 2.5 3 0 BENGALS 21 62 3.0 14 0 OPPONENTS 34 234 6.9 35 22 RECEIVING REC YDS AVG LG TD Cris Collinsworth 7 120 17.1 53 0 Dan Ross 6 89 14.8 26 1 Isaac Curtis 3 63 21.0 32t 1 Isaac Curtis 3 63 21.0 32t 1 Steve Kreider 3 41 13.7 17 0 Archie Griffin 3 14 4.7 6 0 Pete Johnson 3 7 2.3 9 0 ML. Harris 1 20 20.0 20 0 DENGALS 26 354 13.6 53 2 OPPONENTS 21 283 13.5 49						•
BENGALS						
RECEIVING			-			
Cris Collinsworth 7 120 17.1 53 0 Dan Ross 6 89 14.8 26 1 Isaac Curtis 3 63 21.0 32t 1 Steve Kreider 3 41 13.7 17 6 0 Archie Griffin 3 14 4.7 6 0 0 Pete Johnson 3 7 2.2 9 0 ML. Harris 1 20 20.0 20 0 BENGALS 26 354 13.6 53 2 OPPONENTS 21 283 13.5 49 2 INTERCEPTIONS NO VDS AVG LG TD Ken Riley 1 0 0.0 0 0 0 BENGALS 1 0 0.0 0 0 0 0 1 0 0.0 0 0 0 PD N VB <td< td=""><td>OPPONENTS</td><td>34</td><td>234</td><td>6.9</td><td>35</td><td>2</td></td<>	OPPONENTS	34	234	6.9	35	2
Dan Ross	RECEIVING	REC	YDS	AVG	LG	TD
Saac Curtis	Cris Collinsworth	7				
Steve Kreider						
Archie Griffin						
Pete Johnson						
BENGALS						
NO PONENTS .						
INTERCEPTIONS						
Nen Riley						
BENGALS						
No			-		-	-
PUNTING NO YDS AVG NET TB IN-20 LG BLK. Pat McInally 2 86 43.0 42.0 0 0 45 0 BENGALS 2 86 43.0 42.0 0 0 45 0 OPPONENTS 0 0 0 0 0 PUNT RETURNS NO FC YDS AVG LG TD (none) 0 0 0 0 BENGALS 0 0 0 0 DENGALS 0 0 0 0 OPPONENTS 1 1 2 2.0 2 0 KICKOFF RETURNS NO YDS AVG LG TD David Verser 7 116 16.6 21 0 Rodney Tate 1 22 22.0 22 0 BENGALS 8 138 17.3 22 0 BENGALS 8 138 17.3 22 0 OPPONENTS 4 69 17.3 20 0 FIELD GOALS 1-19 20-29 30-39 40-49 50+ Jim Breech 0-0 1-1 0-0 0-1 0-0 BENGALS 0-0 1-1 0-0 0-1 0-0 OPPONENTS 0-0 1-1 1-1 1-1 0-0 OPPONENTS 0-0 1-1 1-1 1-1 1-1 0-0 OPPONENTS 0-0 1-1 1-1 1-1 1-1 0-0 OPPONENTS 0-0 1-1 1-1 1-1 1-1 0-0 OPPONENTS 0-0 1-1 1-1 1-1 1-1 0-0 OPPONENTS 0-0 1-1 1-1 1-1 1-1 0-0 OPPONENTS 0-0 1-1 1-1 1-1 1-1 0-0 OPPONENTS 0-0 1-1 1-1 1-1 1-1 0-0 OPPONENTS 0-0 1-1 1-1 1-1 1-1 0-0 OPPONENTS 0-0 1-1 1-1 1-1 1-1 0-0 OPPONENTS 0-0 1-1 1-1 1-1 1-1 0-0 OPPONENTS 0-0 1-1 0-0 0-1 0-0 OPPONENTS 0-0 1-1 0-0 0-1 0-0 OPPONENTS 0-0 1-1 0-0 0-1 0-0 OPPONENTS 0-0 1-1 0-0 0-1 0-0 OPPONENTS 0-0 1-1 0-0 0-1 0-0 OPPONENTS 0-0 1-1 0-0 0-1 0-0 OPPONENTS 0-0 0-1 0-0 0-1 0-0 OPPONENTS 0-0 0-1 0-0 0-1 0-0 OPPONENTS 0-0 0-1 0-0 0-1 0-0 OPPONENTS 0-0 0-1 0-0 0-1 0-0 OPPONENTS 0-0 0-1 0-0 0-1 0-0 OPPONENTS 0-0 0-1 0-0 0-1 0-0 OPPONENTS 0-0 0-1 0-0 0-1 0-0 0-1 0-0 OPPONENTS 0-0 0-1 0-0 0-1 0-0 0-1 0-0 OPPONENTS 0-0 0-1 0-0 0-1 0-0 0-1			•		•	•
Pat McInally	***************************************	•				
BENGALS		-				
OPPONENTS 0 0 - 0 0 - 0 0 - 0 0 - 0 0 D TD TD TD NO VB AVG LG TD TD LG TD AVG LG TD DD DD AVG LG TD DD						
None				-		-
BENGALS 0 0 0 — — — 0 0 COPPONENTS 1 1 2 2.0 2 0 KICKOFF RETURNS NO YDS AVG LG TD David Verser 7 116 16.6 21 0 Rodney Tate 1 22 22.0 22 0 BENGALS 8 138 17.3 22 0 OPPONENTS 4 69 17.3 20 0 FIELD GOALS 1-19 20-29 30-39 40-49 50+ Jim Breech .0-0 1-1 0-0 0-1 0-0 BENGALS .0-0 1-1 0-0 0-1 0-0 OPPONENTS .0-0 1-1 0-0 0-1 1-0	PUNT RETURNS N					
NO NO NO NO NO NO NO NO		IO FC	YDS	AVG	LG	TD
David Verser	(none)	0 0	0	_	LG —	0
David Verser 7 116 16.6 21 0 Rodney Tate 1 22 22.0 22 0 BENGALS 8 138 17.3 22 0 OPPONENTS 4 69 17.3 20 0 FIELD GOALS 1-19 20-29 30-39 40-49 50+ Jim Breech 0-0 1-1 0-0 0-1 0-0 DENGALS 0-0 1-1 0-0 0-1 0-0 OPPONENTS 0-0 1-1 1-1 1-1 0-0	(none)BENGALS	0 0	0	_	_	0
Rodney Tate 1 22 22.0 22 0 BENGALS 8 138 17.3 22 0 OPPONENTS 4 69 17.3 20 0 FIELD GOALS 1-19 20-29 30-39 40-49 50+ Jim Breech 0-0 1-1 0-0 0-1 0-0 BENGALS 0-0 1-1 0-0 0-1 0-0 OPPONENTS 0-0 1-1 1-1 1-1 0-0	(none)	0 0 0 0	0 0 2	_ _ 2.0	_ _ 2	0 0 0
BENGÁLS 8 138 17.3 22 0 OPPONENTS 4 69 17.3 20 0 FIELD GOALS 1-19 20-29 30-39 40-49 50+ Jim Breech. 0-0 1-1 0-0 0-1 0-0 BENGALS. 0-0 1-1 0-0 0-1 0-0 OPPONENTS. 0-0 1-1 1-1 1-1 0-0	(none) BENGALS OPPONENTS KICKOFF RETURNS	.0 0 .0 0 .1 1	0 0 2 YDS	2.0 AVG		0 0 0 TD
OPPONENTS 4 69 17.3 20 0 FIELD GOALS 1-19 20-29 30-39 40-49 50+ Jim Breech 0-0 1-1 0-0 0-1 0-0 BENGALS 0-0 1-1 0-0 0-1 0-0 OPPONENTS 0-0 1-1 1-1 1-1 0-0	(none)	0 0 0 0 1 1 NO	0 0 2 YDS 116	2.0 AVG 16.6	2 LG 21	0 0 0 TD
Jim Breech. 0-0 1-1 0-0 0-1 0-0 BENGALS 0-0 1-1 0-0 0-1 0-0 OPPONENTS 0-0 1-1 1-1 1-1 0-0	(none) BENGALS OPPONENTS KICKOFF RETURNS David Verser Rodney Tate	.0 0 .0 .0 .1 1 NO 71	0 0 2 YDS 116 22	2.0 AVG 16.6 22.0	2 LG 21 22	0 0 0 TD 0
BENGALS	(none) BENGALS OPPONENTS KICKOFF RETURNS David Verser Rodney Tate BENGALS	.0 0 0 0 1 1 NO	0 0 2 YDS 116 22 138	2.0 AVG 16.6 22.0 17.3	2 LG 21 22 22	0 0 0 TD 0 0
OPPONENTS0-0 1-1 1-1 1-1 0-0	(none) BENGALS OPPONENTS KICKOFF RETURNS David Verser Rodney Tate BENGALS OPPONENTS	.0 0 .0 .0 .1 1 1 NO	0 0 2 YDS 116 22 138 69	2.0 AVG 16.6 22.0 17.3 17.3	2 LG 21 22 22 22 20	0 0 0 TD 0 0 0
	(none) BENGALS OPPONENTS KICKOFF RETURNS David Verser Rodney Tate BENGALS OPPONENTS FIELD GOALS 1	.0 0 0 .0 0 .1 1 1 NO	0 0 2 YDS 116 22 138 69	2.0 AVG 16.6 22.0 17.3 17.3	2 LG 21 22 22 20 40-49	0 0 0 TD 0 0 0 0
Line Dun In (200 40MD)	(none) BENGALS OPPONENTS KICKOFF RETURNS David Verser Rodney Tate BENGALS OPPONENTS FIELD GOALS 1 Jim Breech BENGALS	.0 0 0.0 .0 .0 1 1 NO	0 0 2 YDS 116 22 138 69 0-29 1-1 1-1	2.0 AVG 16.6 22.0 17.3 17.3 30-39 0-0 0-0	2 LG 21 22 22 20 40-49 0-1 0-1	0 0 0 TD 0 0 0 0 0 50+ 0-0 0-0

Jim Breech: (20G, 46WR). Opponents: (32G, 24G, 47G). **DEFENSE**** ST AT TT SKS-YDS INT-YDS PD FF FR-YDS Glenn Cameron 0-0 0-0 0 8 0-0 0-0 0 0 0-0 0-0 Ross Browner. 0-0 1-0 0-0 Reggie Williams. 0-0 0-0 0 1 0 0 0 Ken Riley... Ray Griffin 5 6 5 4 4 0 0-0 Bobby Kemp. Mike Fuller.... 0-0 0-0 0-0 0-0 2 0 0 0 1 Bo Harris 0 0-0 0-0 0-0 0-0 0-0 0-0 0 0 0 0 0 Jim LeClair 4 3 2 2 0 Louis Breeden Eddie Edwards 0-0 0-0 0 0 0 0 Bryan Hicks. 0 2 2 1 0-0 0-0 0-0 0-0 John Simmons. Oliver Davis. 0-0 0-0 0-0 0-0 0-0 0-0 0 Guy Frazier 0 0 Robert Jackson Anthony Munoz 0-0 0-0 Dan Ross David Verser. 0-0 0-0 0-0 0-0 0 0 0 Wilson Whitley 0-0 0-0 0-0 0 Rick Razzano 0 0-0 0 **BLOCKED KICKS** ВХР BP BFG

(none) . 0 0 0

NOTE: The two-point conversion was not instituted in the NFL until 1994.

NOTE: It was not standard practice to separate the three types of defensive statistics — defense, special teams and miscellaneous — until 1988. Thus, the defensive statistics listed above include the combined totals of all three types. All defensive statistics above are press box statistics produced at the games.

HEAD COACH: SAM WYCHE REGULAR-SEASON RECORD: 12-4 (1ST IN AFC CENTRAL)

DATE	W-L	SCORE	OPPONENT	ATTENDANCE
12-31-88**	W	21-13	SEATTLE	58,560
1-8-89***	W	21-10	BUFFALO	59,747
1-22-89##	L	16-20	vs. San Francisco	75,129
** AFC Div	isional F	Playoff		

*** AFC Championship ## Super Bowl XXIII (at Miami, Fla.)

TEAM STATISTICS	BENGALS	OPPONENTS
TOTAL FIRST DOWNS	58	52
Rushing	39	9
Passing		40
Penalty		3
3rd Down: Made-Att	17-41	6-35
3rd Down: Pct		17.1
4th Down: Made-Att	1-3	2-5
4th Down: Pct		40.0
POSSESSION AVG		24:10
TOTAL NET YARDS	823	928
Avg. Per Game		309.3
Total Plays		186
Avg. Per Play	4.1	5.0
NET YARDS RUSHING		179
Avg. Per Game		59.7
Total Rushes		60
NET YARDS PASSING		749
Avg. Per Game	96.0	249.7
Sacked-Yards Lost		10-68
Gross Yards		817
AttCompletions		116-61
Completion Pct		52.6
Had Intercepted		5
PUNTS-AVG		16-42.8
Net Punting Avg		39.8
PENALTIES-YARDS		14-127
FUMBLES-BALLS LOST		5-2
TOUCHDOWNS		5
Rushing		1
Passing		4
Returns	1	0

i otai Piays								186
Avg. Per Play				4.1				5.0
NET YARDS RUSHING								179
Avg. Per Game								59.7
Total Rushes								60
NET YARDS PASSING								749
Avg. Per Game				96.0				49.7
Sacked-Yards Lost .							1	0-68
Gross Yards								817
AttCompletions								6-61
Completion Pct								52.6
Had Intercepted				3				. 5
PUNTS-AVG								42.8
Net Punting Avg				37.1				39.8
PENALTIES-YARDS	······································			13-139			14-	-127
FUMBLES-BALLS LOS								5-2
TOUCHDOWNS								5
Rushing								1
Passing								4
Returns				1				0
SCORE BY PERI	ODS		1 2	3	4	OT	.	PTS
BENGALS		1	4 24	10	10	0	ı	58
OPPONENTS			.3 10	3	27	0	i	43
SCORING 1	D TD-R	TD-P	TD-Rt	PAT		FG	S	PTS
Ickey Woods			0	_		_	0	18
Jim Breech			Ŏ	7-7		3-3		16
Stanley Wilson			Ö				0	12
James Brooks			0	_			0	6
Stanford Jennings			ĭ	_			0	6
BENGALS		1	1	7-7		3-3	0	58
OPPONENTS			0	4-5	i	3-6	0	43
Two-point conve	ersion	s: *NA.						
Fumbles-lost: Box			1 Ira Hi	llary 2-1	Ri	ckev	Dixc	nn 1-
0. BENGALS 6-2, OPPO	DNENTS	5-2.	ι, πα ι π	iidi y Z-	, 131	CKCy	DIAC)II I-
PASSING		ATT	CMF	Y	DS	C	MP ⁹	%
							-	

POSTS	77-	\mathbf{G}		170	ORD		
RUSHING			ATT	YDS	AVG	LG	TD
Ickey Woods James Brooks Stanley Wilson Boomer Esiason Stanford Jennings BENGALS OPPONENTS			26 12 12 3 125	307 102 74 37 15 535 179	4.3 3.9 6.2 3.1 5.0 4.3 3.0	26 2 20 2 29 3 8 3 30	3 0 2 0 0 5 1
RECEIVING			REC	YDS	AVG	LG	TD
Rodney Holman Cris Collinsworth James Brooks Eddie Brown Tim McGee Jim Riggs Ira Hillary BENGALS OPPONENTS			5 4 4 3 1	82 75 62 55 37 18 17 346 817	11.7 15.0 12.4 13.8 9.3 6.0 17.0 11.9	30 4 20 3 23 8 18 0 13 0 17 9 30	0 0 1 0 0 0 0 1 4
INTERCEPTION	ONS		NO	YDS	AVG	LG	TD
Eric Thomas			1 1 1	26 0 0 -3 23 25	13.0 0.0 0.0 -3.0 4.6 8.3	0 0 0 3 3 3 26	0 0 0 0 0
PUNTING	NO	YDS	AVG	NET	TB IN-	20 LG	BLK.
Lee Johnson BENGALSOPPONENTS	17	718 718 684	42.2 42.2 42.8	37.1 37.1 39.8	0 0 0	7 63 7 63 2 55	0 0 0
PUNT RETUR	NS	NO	FC	YDS	AV0	G LG	TD
Ira Hillary Ray Horton Rickey Dixon BENGALS OPPONENTS		1 1 8	1 0 0 1 2	43 5 0 48 88	5.0 0.0 3 6.0	0 5 0 0 0 16	0 0 0
KICKOFF RE	ΓURN	S	NO	YDS	AVG	LG	TD
Stanford Jennings Ira Hillary James Brooks BENGALS OPPONENTS			3 2 9	154 24 38 216 200	38.5 8.0 19.0 24.0 18.2) 13) 23) 93t	1 0 0 1 0
FIELD GOALS		1-19		0-29	30-39	40-49	50+
Jim Breech		0-0	0	0-0 0-0 0-0	1-1 1-1 2-2	2-2 2-2 1-3	0-0 0-0 0-0

Opponents: (—), (43WL, 39G), (41G, 19WL, 32G, 49WR).

3 3 5

1.6 1.6 3.4

SKD-YDS

10-58 10-58

30 30 44

4.7 4.7 4.3

RAT

48.0 48.0

DEFENSE**	ST	ΑT	TT	SK	S-YDS	INT	-YDS	PD	FF	FR	-YDS
Reggie Williams	13	4	17		3-21		0-0	0	0		0-0
Solomon Wilcots		2	14		0-0)	1-0	2	0		0-0
David Fulcher	10	3	13		1-6	;	1-0	4	1		0-0
Tim Krumrie	8	5	13		0-0)	0-0	0	1		0-0
Lewis Billups	9	3	12		0-0)	1-(-3)	7	0		0-0
Eric Thomas		1	11		0-0		2-26	10	0		0-0
Jason Buck		5	11		3-19		0-0	0	0		0-0
Barney Bussey		1	9		0-0		0-0	1	0		0-0
Leon White		1	9		0-0		0-0	0	0		0-0
Carl Zander		2	9		0-0		0-0	0	0		0-0
Ray Horton	6	2	8		0-0		0-0	0	1		0-0
David Grant		1	6		2-12		0-0	0	0		0-0
Leo Barker		1	5		0-0		0-0	0	0		0-0
Rickey Dixon		1	5		0-0		0-0	1	0		0-0
Joe Kelly Jim Skow	2	2	4		0-0 1-10		0-0 0-0	0	0		0-0 2-0
								-			0-0
Skip McClendon			2		0-0		0-0	0	0		
Emmanuel King	0	1	1		0-0		0-0	0	Ō		0-0
	0	1	1	ΑT				-	Ō	FG	
SPECIAL TEA Barney Bussey	0 MS	1 ** \$	1 ST /	0	0-0 TT FI	F FF	0-0 R-YDS 0-0	0 BP	0 BI	0	0-0 BXP
SPECIAL TEA Barney Bussey Leo Barker	0 MS	1	1 ST / .4 .2	0	0-0 TT FI 4 4	F FF	0-0 R-YDS 0-0 0-0	0 BP 0	0 BI	0	0-0 BXP 0 0
SPECIAL TEA Barney Bussey Leo Barker Carl Parker	0 MS	1	1 ST / .4 .2 .3	0 2 0	0-0 TT FI 4 4 3	F FF	0-0 R-YDS 0-0 0-0 0-0	0 BP 0 0	0 BI	0 0 0	0-0 BXP 0 0 0
SPECIAL TEA Barney Bussey Leo Barker Carl Parker Ed Brady	0 MS	1	.4 .2 .3	0 2 0 1	0-0 TT FI 4 4 3 3	F FF	0-0 R-YDS 0-0 0-0 0-0 0-0	0 BP 0 0	0 BI	0 0 0 0	0-0 BXP 0 0 0 0
Emmanuel King SPECIAL TEA Barney Bussey Leo Barker Carl Parker Ed Brady Jim Riggs	0 MS	1	.4 .2 .3 .2	0 2 0 1	0-0 TT FI 4 4 3 3 2	F FF	0-0 R-YDS 0-0 0-0 0-0 0-0 0-0	0 BP 0 0	0 BI	0 0 0 0	0-0 BXP 0 0 0 0 0
Emmanuel King	0 MS	1	.4 .2 .3 .2 .2	0 2 0 1 0 0	0-0 TT FI 4 4 3 3 2 2	F FF	0-0 R-YDS 0-0 0-0 0-0 0-0 0-0	0 BP 0 0 0	0 BI	0 0 0 0 0	0-0 BXP 0 0 0 0 0 0 0
Emmanuel King	0 MS	1	.4 .2 .3 .2 .2	0 2 0 1 0 0	0-C TT FI 4 4 4 3 3 3 2 2 2	F FF	0-0 R-YDS 0-0 0-0 0-0 0-0 0-0 0-0 0-0	0 BP 0 0 0 0	0 BI	0 0 0 0 0 0	0-0 BXP 0 0 0 0 0 0 0 0 0
Emmanuel King	0 MS	1	.4 .2 .3 .2 .2 .2	0 2 0 1 0 0 0	0-C TT FI 4 4 3 3 2 2 2 1	F FF	0-0 R-YDS 0-0 0-0 0-0 0-0 0-0 0-0 0-0	0 BP 0 0 0 0 0	0 BI	0 0 0 0 0 0	0-0 BXP 0 0 0 0 0 0 0 0 0 0
Emmanuel King SPECIAL TEA Barney Bussey Leo Barker Carl Parker Ed Brady Jim Riggs Daryl Smith Leon White Ray Horton Stanley Wilson.	0 MS	1	.4 .2 .3 .2 .2 .2	0 2 0 1 0 0 0 0	0-0 TT FI 4 4 (3 3 2 2 2 1	F FF	0-0 R-YDS 0-0 0-0 0-0 0-0 0-0 0-0 0-0 0-	0 BP 0 0 0 0 0	0 BI	0 0 0 0 0 0 0	0-0 BXP 0 0 0 0 0 0 0 0 0
Emmanuel King SPECIAL TEA Barney Bussey Leo Barker Carl Parker Ed Brady Jim Riggs Daryl Smith Leon White Ray Horton Stanley Wilson Stanford Jennings	0 MS	1	.4 .2 .3 .2 .2 .2 .2 .1	0 2 0 1 0 0 0 0 0	0-0 TT FI 4 4 4 3 3 2 2 2 1 1	F FF	0-0 R-YDS 0-0 0-0 0-0 0-0 0-0 0-0 0-0 0-	0 BP 0 0 0 0 0 0	BI	0 0 0 0 0 0 0	0-0 BXP 0 0 0 0 0 0 0 0 0 0 0
Emmanuel King SPECIAL TEA Barney Bussey Leo Barker Carl Parker Ed Brady Jim Riggs Daryl Smith Leon White Ray Horton Stanley Wilson Stanford Jennings Emmanuel King	0 MS	1	1 ST / .4 .2 .3 .2 .2 .2 .2 .1 .1	0 2 0 1 0 0 0 0 0 1 1	0-C TT FI 4 4 3 3 2 2 2 1 1 1	F FF	0-0 R-YDS 0-0 0-0 0-0 0-0 0-0 0-0 0-0 0-	0 BP 0 0 0 0 0	BI	0 0 0 0 0 0 0	0-0 BXP 0 0 0 0 0 0 0 0 0
Emmanuel King SPECIAL TEA Barney Bussey Leo Barker Carl Parker Ed Brady Jim Riggs Daryl Smith Leon White Ray Horton Stanley Wilson Stanford Jennings	0 MS	1	1 ST / .4 .2 .3 .2 .2 .2 .2 .1 .1	0 2 0 1 0 0 0 0 0 1 1	0-C TT FI 4 4 3 3 2 2 2 1 1 1	F FF	0-0 R-YDS 0-0 0-0 0-0 0-0 0-0 0-0 0-0 0-	0 BP 0 0 0 0 0 0	BI	0 0 0 0 0 0 0 0	0-0 BXP 0 0 0 0 0 0 0 0 0 0 0

MISCELLANEOUS DELENSE	ÐΙ	ΑI	ш	FF	FR-TUS
Eddie Brown	1	0	1	0	0-0
Rodney Holman	1	0	1	0	0-0

..64 ..64

Boomer Esiason BENGALS.....

OPPONENTS

29 29

346 346

45.3 45.3

5.41 5.41

^{*} NOTE: The two-point conversion was not instituted in the NFL until 1994.

^{**} NOTE: All defensive statistics above are press box statistics produced at the games.

POSTSEASON RECORD: 1-1 HEAD COACH: SAM WYCHE REGULAR-SEASON RECORD: 9-7 RUSHING ATT YDS AVG LG TD

	(1ST IN A	AFC CENTRAL)	
W-L	SCORE	OPPONENT	ATTENDANCE
W	41-14	HOUSTON	60,012
L	10-20	at L.A. Raiders	92,045

* AFC Wild Card Playoff
** AFC Divisional Playoff

DATE 1-6-91* 1-13-91**

TEAM STATISTICS		BEN	GALS		PPO	NENTS
TOTAL FIRST DOWNS			36			33
Rushing			22			15
Passing						18
Penalty						0
3rd Down: Made-Att			. 9-25			7-20
3rd Down: Pct						35.0
4th Down: Made-Att			2-2			1-2
4th Down: Pct						50.0
POSSESSION AVG			34:01			25:59
TOTAL NET YARDS			531			615
Avg. Per Game						307.5
Total Plays						103
Avg. Per Play						6.0
NET YARDS RUSHING			311			302
Avg. Per Game						151.0
Total Rushes						45
NET YARDS PASSING			220			313
Avg. Per Game						156.5
Sacked-Yards Lost			4-46			4-24
Gross Yards						337
AttCompletions						54-27
Completion Pct						50.0
Had Intercepted			0			2
PUNTS-AVG						8-41.9
Net Punting Avg						34.1
PENALTIES-YARDS			5-45			5-33
FUMBLES-BALLS LOST			2-0			2-1
TOUCHDOWNS						- 2
Rushing						(
Passing						2
Returns						(
SCORE BY PERIODS		2		4	ОТ	PTS
RENGALS	10			14	٥	51

						•			•
CORE BY PE	RIO	DS		1 2	3	4	0	Т	PTS
BENGALS DPPONENTS					14 10	14 17		0	51 34
SCORING	TD	TD-R	TD-P	TD-Rt	PA	Т	FG	S	PTS
lim Breech	0	0	0	0	6-	6	3-3	0	15
ric Ball	1	1	0	0	-	_	_	0	6
Boomer Esiason	1	1	0	0	_	_	_	0	6
larold Green	1	0	1	0	-	_	_	0	6
Stanford Jennings	1	0	1	0	_	_	_	0	6
ric Kattus	1	0	1	0	_	_	_	0	6
ckey Woods	1	1	0	0	-	_	_	0	6
BENGALS	6	3	3	0	6-	6	3-3	0	51
OPPONENTS	4	0	4	0	4-	4	2-2	0	34

0 OPPONENTS Two-point conversions: *NA.

Fumbles-lost: David Fulcher 1-0, Stanford Jennings 1-0. BENGALS 2-0, OPPONENTS 2-1.

	KUSHING		AII	פעו	A	VG	LU	עו
	Ickey Woods		17	84		4.9	18	1
	Boomer Esiason			68		9.7	14	1
	Harold Green			55		5.0	12	0
	Eric Ball			47		3.9	14	1
	James Brooks			43		2.5	14	0
	Stanford Jennings Erik Wilhelm			16 -2		2.7 ·0.7	10 0	0
	BENGALS			-2 311		4.3	18	3
п	OPPONENTS			302		6.7	34	0
١	RECEIVING		REC	YDS		•		TD
					-	VG	LG	
	Rodney Holman Eddie Brown			102 32		25.5 8.0	46 15	0
	Stanford Jennings			23		7.7	12	1
	Tim McGee			23		7.7	19	0
	Ickey Woods			18		6.0	9	0
	Eric Kattus			19		9.5	10	1
	Harold Green			15		7.5	13	1
	James Brooks			22	2	2.0	22	0
	Mike Barber		1	12	1	2.0	12	0
	BENGALS			266		1.6	46	3
	OPPONENTS		27	337	1	2.5	41t	4
	INTERCEPTIONS		NO	YDS	Α	VG	LG	TD
	David Fulcher		2	54	2	7.0	43	0
	BENGALS			54	_	7.0	43	0
	OPPONENTS		0	0		_	_	0
	PUNTING NO	YDS	AVG	NET	TB	N-20	LG	BLK.
	Lee Johnson 8	393	49.1	41.8	0	1	64	0
	BENGALS 8	393	49.1	41.8	0	1	64	0
	OPPONENTS8	335	41.9	34.1	1	4	52	0
	PUNT RETURNS	NO	FC	YDS) <i>F</i>	VG	LG	TD
	Mitchell Price	3	0	42	2 .	14.0	34	0
	BENGALS		0	42		14.0	34	0
	OPPONENTS	4	2	59	•	14.8	19	0
	KICKOFF RETURN	_	NO	YDS	Α	VG	LG	TD
	Stanford Jennings		4	86		1.5	30	0
	Eric Ball			42		1.0	28	0
	Eddie Brown			12		2.0	12	0
ш	BENGALS			140		0.0	30	0
	OPPONENTS			132		8.9	37	0
.		1-19		0-29	30-39		0-49	50+
IJ	Jim Breech			2-2	1-1		0-0	0-0
	BENGALS			2-2	1-1		0-0	0-0
	OPPONENTS			1-1	0-0	1	1-1	0-0
	Jim Breech: (27G, 30	,	نا).					
	Opponents: (—), (490	6, 25G).						

DEFENSE** ST	AT	TT	SKS-Y	DS	INT-YDS	PD	FF	FR-YDS
Barney Bussey 12	0	12	(0-0	0-0	0	0	0-0
Eric Thomas8		9	(0-0	0-0	1	0	0-0
David Grant7	2	9		1-5	0-0	2	0	0-0
David Fulcher5	4	9	(0-0	2-54	4	0	0-0
James Francis6	2	8	(0-0	0-0	1	0	1-0
Tim Krumrie6	1	7	(0-0	0-0	0	0	0-0
Kevin Walker4	- 1	5	(0-0	0-0	0	0	0-0
Carl Zander4	- 1	5	1-	-10	0-0	1	0	0-0
Lewis Billups4	. 0	4	(0-0	0-0	1	0	0-0
Rod Jones3		4	(0-0	0-0	1	0	0-0
Skip McClendon3	1	4	(0-0	0-0	0	0	0-0
Leon White3		3	(0-0	0-0	0	0	0-0
Solomon Wilcots1	1	2	(0-0	0-0	1	0	0-0
Jason Buck1	0	1		1-3	0-0	0	0	0-0
Carl Carter1	0	1		0-0	0-0	0	0	0-0
(team)	_	_	•	1-6	_	_	_	_
SPECIAL TEAMS	**	ST /	AT TT	FF	FR-YDS	BP	BF	G BX
Ed Brady		. 3	0 3	0	0-0	0		0 (
Carl Zander		1	1 2	Ō	0-0	n		0 0

OI EGIAE I EAIIIO	٠.	,	• •	• •		υ.	D. 0	D/(i
Ed Brady	3	0	3	0	0-0	0	0	C
Carl Zander	1	1	2	0	0-0	0	0	0
Eric Ball	1	0	1	0	0-0	0	0	(
Leo Barker	1	0	1	0	0-0	0	0	0
Barney Bussey	1	0	1	0	0-0	0	0	C
Carl Carter	1	0	1	0	0-0	0	0	C
Mitchell Price	1	0	1	0	0-0	0	0	(
Natu Tuatagaloa	1	0	1	0	0-0	0	0	(
Kevin Walker	0	1	1	0	0-0	0	0	(

MISCELLANEOUS DEFENSE**	SI.	ΑI	ш	FF	FR-YUS
(none)	0	0	0	0	0-0

PASSING	ATT	CMP	YDS	CMP%	YDS/ATT	TD	TD%	INT	INT%	LG	SKD-YDS	RAT
Boomer Esiason	35	22	254	62.9	7.26	3	8.6	0	0.0	46	4-46	113.3
Erik Wilhelm	5	1	12	20.0	2.40	0	0.0	0	0.0	12	0-0	39.6
BENGALS	40	23	266	57.5	6.65	3	7.5	0	0.0	46	4-46	102.7
OPPONENTS	54	27	337	50.0	6.24	4	7.4	2	3.7	41t	4-24	79.0

^{*} NOTE: The two-point conversion was not instituted in the NFL until 1994.

^{**} NOTE: All defensive statistics above are press box statistics produced at the games.

HEAD COACH: MARVIN LEWIS REGULAR-SEASON RECORD: 11-5 (1ST IN AFC NORTH) DATE W-L SCORE OPPONENT ATTENDANCE

DAIL	44-L	300	IVL.	O.	FONL		~	LIND	AITOL
1-8-06*	L	17-	-31	Pl	TTSBU	RGH		(65,870
AFC W	ild Card F	Plavoff							,
TEAM S			5		BEN	IGALS	OI	PPON	IENTS
OTAL FIR	_		-			-			19
	g								9
	g]								8
	'								2
	vn: Made								6-11
	vn Pct								54.5
4th Dov	vn: Made	-Att				0-1			0-0
	vn Pct								_
OSSESS									28:57
OTAL NE									346
	er Game .								346.0
	lays								56
	er Play								6.2
NET YARD									144
	er Game .								144.0
	ushes								34
NET YARD									202
	er Game .								202.0
Sacked	l-Yards Lo	nst				4-20			1-6
	rards								208
	mpletions								21-14
	etion Pct.								66.7
	ercepted								0
PUNTS-AV									3-47.0
	nting Avg								35.3
PENALTIE									6-39
UMBLES-									0-0
TOUCHDO									4
	q								1
]								3
	5								Ö
SCORE	BY PE	RIO	DS		1 2	3	4	ОТ	PTS
BENGALS				1	0 7	0	0	0	17
OPPONEN	TS				.0 14	14	3	0	31
SCORIN	IG	TD	TD-R	TD-P	TD-Rt	K-PAT	F	G S	PTS
Γ.J. Housh	mandzad	eh1	0	1	0	_		— 0	6
Rudi Johns			1	0	Ō	_		_ ō	
Shayne Gr			Ö	Õ	Ŏ	2-2	1	-1 Õ	
BENGALS			1	1	Ō	2-2	1	-1 0	
ODDONEN					ň	4.4		1 0	

DY O	STS	I ≓ 4¥:	:ON	₽ ₹1=	ca	RD	- 0-4
- A-		7-5	1-11				

I GO I OLA	<u>UU</u>	, I		JND	V-	
RUSHING		ATT	YDS	AVG	LG	TD
Rudi Johnson Jon Kitna Chris Perry Kyle Larson		4 2	56 25 3 0	4.3 6.3 1.5 0.0	20t 12 2 0	1 0 0 0
BENGALS OPPONENTS			84 144	4.2 4.2	20t 26	1 1
RECEIVING		REC	YDS	AVG	LG	TD
Chris Perry Kevin Walter Chad Johnson T.J. Houshmandzadeh Rudi Johnson. Matt Schobel Chris Henry Reggie Kelly BENGALS OPPONENTS		5 4 2 2 1 1	11 73 59 25 14 11 66 4 263 208	1.8 14.6 14.8 6.3 7.0 5.5 66.0 4.0 10.5 14.9	6 24 24 8 11 8 66 4 66 54	0 0 1 0 0 0 0 1 3
INTERCEPTIONS		14 NO	YDS	AVG	LG	TD.
(none)		0	0 0 31	- 15.5	_ _ 22	0 0
PUNTING NO	YDS	AVG	NET	TB IN-20	LG	BLK.
Kyle Larson	131 131 141	43.7 43.7 47.0	36.7 36.7 35.3	0 0 0 0 1 1	51	0 0 0
PUNT RETURNS	NO	FC	YDS	AVG	LG	TD
Keiwan Ratliff BENGALS OPPONENTS	2	0 0 0	15 15 21	7.5 7.5 10.5	8 8 14	0 0 0
KICKOFF RETURN	IS	NO	YDS	AVG	LG	TD
Tab Perry Kevin Walter BENGALS OPPONENTS		1 6	119 8 127 94	23.8 8.0 21.2 23.5	32 8 32 36	0 0 0
FIELD GOALS	FIELD GOALS 1-19				40-49	50+
Shayne Graham BENGALS OPPONENTS Shayne Graham: (2		0-0	1-1 1-1 1-1	0-0 0-0 0-0	0-0 0-0 0-0	0-0 0-0 0-0

Opponents: (21G).

TD%

2.5

0.0 2.4 14.3

0 1 3

INT

INT%

5.0

0.0 4.9 0.0 66 66 54

LG

24

SKD-YDS

4-20

0-0 4-20 1-6 118.8 67.4 138.5

RAT

60.1

DEFENSE*	ςт	ΑT	тт	. cı	(S-V	פת	INT-Y	/ns	DΠ	EE	ED	vns
_							114 1 - 1				ΓK	
David Pollack			8			1-6		0-0	0	0		0-0
Odell Thurman			8			0-0		0-0	0	0		0-0
Kevin Kaesviharn			6			0-0		0-0	0	0		0-0
Ifeanyi Ohalete			4			0-0		0-0	0	0		0-0
Deltha O'Neal		-	4			0-0		0-0	1	0		0-0
Tory James			4			0-0		0-0	0	0		0-0
Brian Simmons			4			0-0		0-0	0	0		0-0
Justin Smith	3	1	4			0-0		0-0	0	0		0-0
Robert Geathers			2			0-0		0-0	1	0		0-0
Landon Johnson	0	2	2			0-0		0-0	0	0		0-0
Bryan Robinson	1	0	1			0-0		0-0	0	0		0-0
Rashad Bauman	0	1	1			0-0		0-0	0	0		0-0
Hannibal Navies	0	1	1			0-0		0-0	0	0		0-0
Shaun Smith	0	1	1			0-0		0-0	0	0		0-0
SPECIAL TEA	MS	*	ST	ΑT	TT	FF	FR-	/DS	BP	BI	-G	BXP
Tony Stewart			2	0	2	0		0-0	0		0	0
Patrick Body				0	1	0		0-0	0		0	Õ
Shayne Graham				0	i	Õ		0-0			Ô	Õ
				0	1	0		0-0	Ô		Ô	ñ
Anthony Mitchell				-		-		0-0	U		J	0
Anthony Mitchell Marcus Wilkins				0	1	0		0-0	0		0	0
Marcus Wilkins			1	_		_	ет	-	0 TT		_	
	οu	S E	1 DEF	ΈN	ISE	*		0-0 AT	_		_	0 YDS

CMP

24

1 25 14

3 Ö

Two-point conversions: None. BENGALS 0-0 (0-0 R, 0-0 P), OPPONENTS 0-0 (0-0 R, 0-0 P). Fumbles-lost: Jon Kitna 1-0, Brad St. Louis 1-0. BENGALS 2-0, OPPONENTS 0-0.

40

.41

.21

OPPONENTS.

PASSING

Carson Palmer BENGALS......

OPPONENTS.

Jon Kitna.

1-1 0 31

CMP%

60.0 100.0 61.0

66.7

YDS/ATT

4.93

66.00 6.41 9.90

2-2 2-2 4-4

YDS

197

66 263 208

^{*} NOTE: All defensive statistics above are press box statistics produced at the games.

POSTSEASON RECORD: 0-1 **HEAD COACH: MARVIN LEWIS** RUSHING YDS AVG LG TD **DEFENSE*** ST AT TT SKS-YDS INT-YDS PD FF FR-YDS **REGULAR-SEASON RECORD: 10-6** Chinedum Ndukwe .. Cedric Renson 8.0 2.0 0-0 21 169 47t 3 10 0-0 0-0 0 (1ST IN AFC NORTH) Carson Palmer 0-0 0-0 0-0 Dhani Jones 0-0 0-0 0-0 DATE OPPONENT **ATTENDANCE BENGALS** 22 171 7.8 4.2 47t Leon Hall. 0-0 0-0 0-0 0-0 0 0 2 2 3 OPPONENTS .41 171 39t 2 Johnathan Joseph. 5 5 N.Y. JETS 1-9-10* L 14-24 63,686 Tank Johnson.. 0-0 0-0 0 RECEIVING REC YDS AVG LG TD AFC Wild Card Playoff 0-0 0-0 0-0 0-0 0-0 0-0 Jonathan Fanene 0 0 Laveranues Coles 48 8.0 13 .6 BENGALS 0 **TEAM STATISTICS** OPPONENTS Chris Crocker 14 Quan Cosby 26 8 7 0 0-0 0-0 0 0-0 Keith Rivers. TOTAL FIRST DOWNS 12 28 25 .18 15 Cedric Benson 4.0 5 19 0 0-0 0-0 0-0 0-0 0-0 0-0 Brandon Johnson 2 0 Rushing .6 Chad Johnson 14.0 0 Domata Peko. Passing 13 0 Andre Caldwell 12.5 Robert Geathers 3 0-0 0-0 0 0-0 Penalty. 0 3.5 6 19 Brian Leonard Morgan Trent. 2 0-0 0-0 0 0 0-0 3rd Down: Made-Att. 3-12 BENGALS 18 146 8.1 **SPECIAL TEAMS*** ВХР 3rd Down Pct. 4th Down: Made-Att. .35.7 .. 0-1 25.0 0-0 /DS OPPONENTS 182 12 15 2 45t Michael Johnson INTERCEPTIONS NO 'DS LG AVG ΓD 4th Down Pct. .0.0 Keith Rivers 0 0-0 POSSESSION AVG 26:58 33:02 .0 0 0 Dan Skuta 0 0 0-0 0 0 TOTAL NET YARDS .281 BENGALS OPPONENTS 353 .0 Λ Brandon Johnson 0 0-0 Avg. Per Game 281.0 353.0 20 20.0 20 Brian Leonard. 0-0 0 ٥ Total Plays Avg. Per Play .61 56 0 0-0 **PUNTING** NO YDS AVG NET TB IN-20 LG BLK. Morgan Trent. 0 1 0 0 .4.6 6.3 MISCELLANEOUS DEFENSE DS NET YARDS RUSHING. 171 171 Kevin Huber 192 48.0 36.5 0 56 0 BENGALS 192 48.0 36.5 0 56 0-0 0-0 Avg. Per Game 171.0 171.0 J.P. Foschi 0 0 OPPONENTS 220 31.4 28.1 0 37 0 Total Rushes. .22 0 Dennis Roland 0 NET YARDS PASSING .110 182 **PUNT RETURNS** FC LG TD Avg. Per Game Sacked-Yards Lost 182.0 0-0 110.0 Rico Murray 23 23.0 23 0 0 3-36 0 Gross Yards. .146 182 23 23.0 **BENGALS** 3 23 0 Att.-Completions Completion Pct. 36-18 15-12 15 **OPPONENTS** 26 13.0 0 .50.0 80.0 Had Intercepted **KICKOFF RETURNS** YDS AVG LG TD 4-48.0 PUNTS-AVG. 7-31.4 Brian Leonard Bernard Scott. 18.0 37.0 25 56 54 74 0 Net Punting Avg. 28.1 0 PENALTIES-YARDS 6-55 9-76 **BENGALS** 128 25.6 56 0 FUMBLES-BALLS LOST 2-1 0-0 OPPONENTS 56 18.7 31 Λ TOUCHDOWNS FIELD GOALS 1-19 Rushing 50+ Passing Shayne Graham .0-0 0-0 Ó **RENGALS** 0-0 0-1 0-1 0-0 0-0 **OPPONENTS** 0-0 0-0 0-0 **SCORE BY PERIODS** .0-0 3 ОТ PTS 1-1 Shayne Graham: (35WL, 28WR). BENGALS 0 0 7 14 0 OPPONENTS Ō 24 Opponents: (20G) **SCORING** TD TD-R TS Cedric Benson 0 0 0 6 6 2 14 Laveranues Coles 0 0 Shayne Graham BENGALS..... 2-2 0-2 0 0 Λ 0 2-2 0-2 0 0 **OPPONENTS** 0 3-3 1-1 Ö 24 Two-point conversions: BENGALS 0-0 (0-0 R. 0-0 P). OPPONENTS 0-0 (0-0 R, 0-0 P). Fumbles-lost: Laveranues Coles 1-1, Carson Palmer 1-0. BENGALS 2-1, OPPONENTS 0-0

0

0

0

18

18

12

36

15

YDS

146

146

182

CMP%

50.0

50.0

80.0

YDS/ATT

4.06

4.06

12.13

TD

TD%

2.8

2.8

6.7

INT

0

INT%

2.8 19

0.0 45t

LG

19

SKD-YDS

3-36

3-36

0-0 139.4

RAT

58.3

58.3

PASSING

Carson Palmer

OPPONENTS

BENGALS

NOTE: All defensive statistics above are press box statistics produced at the games.

POSTSEASON RECORD: 0-1

HEAD COACH: MARVIN LEWIS RUSHING YDS AVG LG **DEFENSE*** ST AT TT SKS-YDS INT-YDS PD FF FR-YDS TD REGULAR-SEASON RECORD: 9-7 (3RD IN AFC NORTH; WILD CARD QUALIFIER) Brian Leonard 34 11.3 19 Λ Thomas Howard 6 0 6 0-0 0-0 0 ٥ 0-0 17 15 0-0 0-0 0-0 Andy Dalton. 5.7 Jonathan Fanene 0-0 0-0 0-0 **SCORE** OPPONENT **ATTENDANCE** Cedric Benson 14 11 2.0 Reggie Nelson 0-0 0-0 0 0 Bernard Scott. .6 1.8 0 Manny Lawson 5 0-0 0 1-7-12* L 10-31 at Houston 71,725 BENGALS 76 4.0 19 0 0-0 0-0 0 19 Adam Jones AFC Wild Card Playoff 0-0 0-0 0-0 Domata Peko 0-0 1-0 0-0 0-0 OPPONENTS 35 188 5.4 42t 2 0 0 BENGALS 0 **TEAM STATISTICS OPPONENTS** RECEIVING Geno Atkins. REC /DS VG I G ΓD 3 0-0 0-0 0 Nate Clements TOTAL FIRST DOWNS .21 19 Brian Leonard .6 36 6.0 0-0 0-0 0-0 0-0 0-0 0-0 16 Robert Geathers 3 0 Rushing A.J. Green 47 46 0 Rey Maualuga Passing .11 Jermaine Gresham 92 16 16 11 20 0 Chris Crocker 0-0 0-0 0 0-0 Penalty. 33 29 24 36 11.0 Jerome Simpson. 0 Kelly Jennings 0 2 0-0 0-0 0-0 0-0 0 0 0-0 0-0 3rd Down: Made-Att. 6-13 6-12 Bernard Scott 9.7 0 Frostee Rucker 3rd Down Pct. 4th Down: Made-Att. 46.2 50.0 0 Rvan Whalen 12 0 0-0 0-0 0-0 Carlos Dunlap. 0-2 36.0 36 Donald Lee . Dan Skuta 0 0-0 0-0 0 0 0-0 4th Down Pct. .0.0 Andrew Hawkins 8 8.0 8 0 SPECIAL TEAMS* ВХР30:17 POSSESSION AVG 29:43 /DS Cedric Benson -2 -20 -2 0 TOTAL NET YARDS 340 257 36 **BENGALS** 9.5 0 Clark Harris . 0 0 0 Avg. Per Game 300.0 340.0 **OPPONENTS** 159 14.5 40t 0 0 0-0 Total Plays Avg. Per Play 65 57 Gibril Wilson 0 1 0 0-0 0 0 INTERCEPTIONS YDS AVG LG NO TD 6.0 .4.6 **MISCELLANEOUS DEFENSE*** DS ΑT NET YARDS RUSHING. 188 0 (none). Avg. Per Game 76.0 188.0 BENGALS 0 0 (none) .0 0 0 0 0-0 Total Rushes. 9.3 .19 29t 35 OPPONENTS 28 NET YARDS PASSING .224 152 **PUNTING** LG NO YDS AVG Avg. Per Game Sacked-Yards Lost 224 0 152.0 145 145 48.3 48.3 44.3 44.3 Kevin Huber 55 4-33 0 0 55 0 Gross Yards. .257 159 BENGALS OPPONENTS 251 50.2 42.2 56 0 Att.-Completions Completion Pct. 42-27 20-11 .64.3 55.0 **PUNT RETURNS** AVG LG TD YDS Had Intercepted Brandon Tate 3 20 67 8 0 PUNTS-AVG. 3-48.3 5-50.2 20 **BENGALS** 0 Net Punting Avg. 6.7 8 **OPPONENTS** .3 0 12 4.0 0 PENALTIES-YARDS 3-25 5-87 **KICKOFF RETURNS** FUMBLES-BALLS LOST VG 1-0 0-0 DS I G ΓD TOUCHDOWNS Brandon Tate 22 22.0 0 22 Rushing 22 22.0 22 0 Passing .0 OPPONENTS ٥ Λ Λ .0 FIELD GOALS 1-19 50+ **SCORE BY PERIODS** 3 OT PTS Mike Nugent .0-0 BENGALS 3 0 7 0 7 10 0 BENGALS 0-0 0-0 1-1 0-0 0-1 OPPONENTS 10 Ō 31 **OPPONENTS** .0-0 0-0 1-1 0-0 0-0 **SCORING** TD TD-R Rt TS Mike Nugent: (50WR, 37G). Cedric Benson 0 0 0 6 Opponents: (39G) 1-2 0 Mike Nugent. 1-2 0 BENGALS 0 0 1-1 10 31 OPPONENTS 4-4 1-1 0 Two-point conversions: None. BENGALS 0-0 (0-0 R, 0-0 P), OPPONENTS 0-0 (0-0 R. 0-0 P) Fumbles-lost: Andy Dalton 1-0. BENGALS 1-0, OPPONENTS 0-0. **PASSING** RAT Andy Dalton 42 27 257 64.3 6 12 0 0.0 3 36 4-33 51.4 BENGALS 42 27 257 64.3 6.12 0 0.0 36 4-33 51.4

0

0.0 40t

97.7

55.0

7.95

OPPONENTS

^{*} NOTE: All defensive statistics above are press box statistics produced at the games.

2012 POSTSEASON STATISTICS POSTSEASON RECORD: 0-1

HEAD COACH: MARVIN LEWIS REGULAR-SEASON RECORD: 10-6 (2ND IN AFC NORTH; WILD CARD QUALIFIER)

at Houston

ATTENDANCE

71 738

SCORE

13-19

L

DATE

1-5-13*

1-5-13	L	13-19	at Houston	11,130
* AFC Wild	d Card Pla	yoff		
TEAM ST	TATIST	ICS	BENGALS	OPPONENTS
TOTAL FIRS	T DOWNS	S	12	24
			5	8
			5	13
			2	3
			0-9	8-17
			0.0	47.1
4th Dowr	n: Made-A	tt	1-2	0-1
			50.0	0.0
POSSESSIC	N AVG		21:11	38:49
			198	420
Avg. Per	Game		198.0	420.0
Total Pla	vs		48	77
Avg. Per	Play		4.1	5.5
NET YARDS	RUSHING	G	80	158
			80.0	158.0
Total Rus	shes		16	39
NET YARDS	PASSING	3	118	262
Avg. Per	Game		118.0	262.0
Sacked-\	rds Lostγ	İ	2-9	0-0
Gross Ya	ards		127	262
			30-14	38-29
			46.7	76.3
			1	1
			5-46.6	3-42.0
Net Punt	ing Avg		43.8	38.0
PENALTIES:	-YARDS		5-51	7-55
FUMBLES-B	ALLS LOS	ST	1-0	0-0
			1	1
			0	1
			0	0
Returns.			1	0

SCORE BY PERIODS 3 4 OT PTS BENGALS. ..0 ..3 13 3 7 3 OPPONENTS Ō 19 **SCORING** TD TD-R TD-P TD -Rt K-PAT FG S PTS

Josh Brown 0 0 1-1 2-2 0 0 0 Leon Hall. 0 1-1 2-2 0 13 19 **BENGALS** 0 0 OPPONENTS 0 0 1-1 4-4 0

Two-point conversions: None. BENGALS 0-0 (0-0 R, 0-0 P), OPPONENTS 0-0 (0-0 R, 0-0 P).

Fumbles-lost: Brandon Tate 1-0. BENGALS 1-0, OPPONENTS 0-0

30

.30

PASSING

Andy Dalton

BENGALS..

O	PPONENTS	38	29	262	76.3	6.89

RUSHING	- 1	ATT	YDS	AVG	LG	TD
BenJarvus Green-Ellis			63	5.7	29	0
Andy Dalton Brian Leonard			15 2	3.8 2.0	12 2	0
BENGALS		16	80	5.0	29	Ō
OPPONENTS		39	158	4.1	17	1
RECEIVING	F	REC	YDS	AVG	LG	TD
A.J. Green			80	16.0	45	0
Marvin Jones Andrew Hawkins			34 15	11.3 7.5	15 8	0
Jermaine Gresham		2	7	3.5	6	Ō
BenJarvus Green-Ellis BENGALS			-9 127	-4.5 9.1	-3 45	0
OPPONENTS			262	9.1	45 22	0
INTERCEPTIONS		NO	YDS	AVG	LG	TD
Leon Hall		1	21	21.0	21t	1
BENGALS			21	21.0	21t	1
OPPONENTS			14	14.0	14	0
		AVG		ΓB IN-20		BLK.
Kevin Huber5 BENGALS		46.6 46.6	43.8 43.8	0 3		0
OPPONENTS3		42.0	38.0	0 1		0
PUNT RETURNS	NO	FC	YDS	AVG	LG	TD
Brandon Tate	2	-			12	0
		0	12	6.0	12	U
Adam Jones	1	Ö	0	0.0	0	Ō
BENGALS	1 3	0		0.0 4.0	12	
BENGALSOPPONENTS	1 3 2	0 0 3	12 14	0.0 4.0 7.0	12 11	0 0 0
BENGALSOPPONENTSKICKOFF RETURNS	1 3 2	0 0 3 NO	12 14 YDS	0.0 4.0 7.0 AVG	12 11 LG	0 0 0 TD
BENGALS	1 3 2	0 0 3 NO 4 1	12 14	0.0 4.0 7.0	12 11	0 0 0
BENGALS OPPONENTS. KICKOFF RETURNS Adam Jones. Cedric Peerman. Brandon Tate.	1 3 2	0 0 3 NO 4 1	0 12 14 YDS 103 10 43	0.0 4.0 7.0 AVG 25.8 10.0 43.0	0 12 11 LG 34 10 43	0 0 0 TD 0 0
BENGALS	1 3 2	0 0 3 NO 4 1 1	0 12 14 YDS 103 10	0.0 4.0 7.0 AVG 25.8 10.0	12 11 LG 34 10	0 0 0 TD 0
BENGALS OPPONENTS KICKOFF RETURNS Adam Jones Cedric Peerman Brandon Tate BENGALS	1 3 2	0 0 3 NO 4 1 1 6 2	12 14 YDS 103 10 43 156 47	0.0 4.0 7.0 AVG 25.8 10.0 43.0 26.0 23.5	0 12 11 LG 34 10 43 43	0 0 0 TD 0 0 0
BENGALS OPPONENTS KICKOFF RETURNS Adam Jones Cedric Peerman Brandon Tate BENGALS OPPONENTS	1 3 2 S	0 0 3 NO 4 1 1 6 2	12 14 YDS 103 10 43 156 47	0.0 4.0 7.0 AVG 25.8 10.0 43.0 26.0 23.5	0 12 11 LG 34 10 43 43 26	0 0 0 TD 0 0 0
BENGALS OPPONENTS KICKOFF RETURNS Adam Jones Cedric Peerman Brandon Tate BENGALS OPPONENTS FIELD GOALS Josh Brown BENGALS	1-19 0-0	0 0 3 NO 4 1 1 6 2	103 103 103 1043 156 47 0-29 3 0-0 0-0	0.0 4.0 7.0 AVG 25.8 10.0 43.0 26.0 23.5 30-39	12 11 LG 34 10 43 43 26 40-49 1-1 1-1	0 0 0 0 0 0 0 0 0 0 50+
BENGALS OPPONENTS. KICKOFF RETURNS Adam Jones. Cedric Peerman. Brandon Tate BENGALS OPPONENTS. FIELD GOALS Josh Brown.	1-19 0-0 0-0	0 0 3 NO 4 1 1 6 2	103 103 103 1043 156 47 0-29 3	0.0 4.0 7.0 AVG 25.8 10.0 43.0 26.0 23.5	12 11 LG 34 10 43 43 26 40-49	0 0 0 0 0 0 0 0 0 0 0 0 0

SKD-YDS

2-9 44.7

2-9

0-0 83.4

3.3 45

3.3 45 2.6 22 RAT

44 7

Opponents: (48G, 27G, 22G, 24G).

YDS/ATT

4.23

4.23

0.0

0

0.0

0.0

DEFENSE* ST AT TT SKS-YDS INT-YDS PD FF FR-YDS Reggie Nelson. Rey Maualuga. 0-0 0-0 10 0-0 0-0 0 0 10 0-0 0-0 0-0 0-0 0-0 Nate Clements. 9 0-0 0-0 0-0 0-0 0 1 0 0 Terence Newman 0 Vontaze Burfict. 6 0-0 0-0 0 0-0 0-0 1-21 0-0 Leon Hall 0 0 0-0 0-0 0-0 0-0 0-0 0-0 0-0 444 1 Pat Sims. Domata Peko. 0-0 0-0 0 0-0 0-0 0-0 0-0 0 0 0 Robert Geathers 4 0 Carlos Dunlap.. Geno Atkins.. 3 2 2 2 0-0 0-0 0 Manny Lawson 0 0-0 0-0 0-0 0-0 0 Michael Johnson Emmanuel Lamur 0-0 0-0 0-0 0-0 0-0 0-0 0-0 0-0 Adam Jones 0 1 0 Dan Skuta Wallace Gilberry. 0-0 0 SPECIAL TEAMS* ST AT TT FF F YDS BXP BP BFG Rvan Whalen... 2 0 2 0-0 0 0 0 0 0 Clark Harris .. 0 0-0 ñ Cedric Peerman 0-0 Λ

14

14

YDS

127

127

46.7

46.7

^{*} NOTE: All defensive statistics above are press box statistics produced at the games.

2013 POSTSEASON STATISTICS

POSTSEASON RECORD: 0-1

HEAD COACH: MARVIN LEWIS REGULAR-SEASON RECORD: 11-5 (1ST IN AFC NORTH)

DATE	W-L	SCORE	OPPONENT	ATTENDANCE
1-5-14*	L	10-27	SAN DIEGO	62,277
* AFC W	ild Card I	Playoff		
TEAM S	STATIS	STICS	BENGALS	OPPONENTS
TOTAL FIF	RST DOW	/NS	27	16
Rushin	g		6	6
Passin	q		20	9
			1	1
			3-12	4-12
3rd Do	wn Pct		25.0	33.3
4th Do	wn: Made	-Att	1-3	0-0
4th Do	wn Pct		33.3	0.0
POSSESS	ION AVG	i	30:32	29:28
TOTAL NE	T YARDS	3	439	318
Avg. P	er Game		439.0	318.0
Total P	lays		79	57
Avg. P	er Play		5.6	5.6
NET YARD)s rúsh	ING	113	196
Avg. P	er Game		113.0	196.0
Total R	lushes		25	40
NET YARD	S PASS	NG	326	122
			326.0	122.0
Sacked	d-Yards L	ost	3-8	1-6
Gross '	Yards		334	128
AttCo	mpletions	3	51-29	16-12
			56.9	75.0
Had In	tercepted		2	0
			3-39.3	6-43.2
Net Pu	nting Avg		32.7	42.2
PENALTIE	S-YARD	S	4-38	5-28
FUMBLES	-Balls L	.0ST	3-2	0-0
			1	3
Rushin	g		0	2
Passin	ā		1	1

SCORE BY PERIODS 2 3 PTS BENGALS. 10 0 0 10 0 10 ..0 ..7 0 10 OPPONENTS 27 SCORING TD TD-R TD-P TD-Rt K-PAT FG S PTS

Rushing Passing. Returns.

Jermaine Gresham .. 0 0 0 6 4 10 27 Mike Nugent.... BENGALS...... OPPONENTS 0 1-1 1-1 3-3 1-1 0 1-1 0 2-2 0 Ö 0 2 0

Two-point conversions: None. BENGALS 0-0 (0-0 R, 0-0 P). OPPONENTS 0-0 (0-0 R, 0-0 P).

Fumbles-lost: Andy Dalton 2-1, Giovani Bernard 1-1. BENGALS 3-2, OPPONENTS 0-0.

PASSING	ATT	CMP	YDS	CMP%	YDS/ATT
Andy Dalton	51	29	334	56.9	6.55

RUSHING		ATT	YDS	AVG	LG	TD
Giovani Bernard		8 5 25	45 42 26 113 196	3.8 5.3 5.2 4.5 4.9	12 12 12 12 58t	0 0 0 0 2
RECEIVING		REC	YDS	AVG	LG	TD
Marvin Jones Giovani Bernard Jermaine Gresham A.J. Green Andrew Hawkins Mohamed Sanu BENGALS OPPONENTS		7 3 3 1	130 73 64 34 20 13 334 128	16.3 10.4 9.1 11.3 6.7 13.0 11.5	49 17 13 14 10 13 49 33	0 0 1 0 0 0 1 1
INTERCEPTIONS		NO	YDS	AVG	LG	TD
(none)BENGALSOPPONENTS		0 2	0 0 33	16.5	_ 30	0 0 0
PUNTING NO Y	YDS	AVG	NET T	TB IN-20	LG	BLK.
BENGALS 3	118 118 259	39.3 39.3 43.2	32.7 32.7 42.2	1 2 1 2 0 2	50	0 0 0
PUNT RETURNS	NO	FC	YDS	AVG	LG	TD
Brandon Tate BENGALS OPPONENTS	3	3 3 2	6 6 0	2.0	12 12 —	0 0 0
KICKOFF RETURNS	,	NO	YDS	AVG	LG	TD
Brandon Tate		1	128 23 151 23	25.6 23.0 25.2 23.0	33 23 33 23	0 0 0 0
FIELD GOALS	1-19) 20	0-29	30-39 4	40-49	50+
Mike Nugent BENGALS OPPONENTS	0-0)	0-0 0-0	0-0 0-0	1-1 1-1 0-0	0-0 0-0 0-0
011011211101111111111111111111111111111)	2-2	0-0	0-0	0-0
Mike Nugent: (46G).	0-(J	2-2	0-0	0-0	0-0

DEFENSE*	ST	ΑT	TT	SKS-YE	S	INT-Y	DS	PD	FF	FR	-YDS
Rey Maualuga			15	-	-0		0-0	0	0		0-0
Adam Jones			7	-	-0		0-0	0	0		0-0
Vontaze Burfict			7	0.5	-		0-0	0	0		0-0
Brandon Thompson			5	-	-0		0-0	0	0		0-0
Reggie Nelson			4	-	-0		0-0	0	0		0-0
Carlos Dunlap			4		-0		0-0	0	0		0-0
James Harrison			3	-	-0		0-0	0	0		0-0
Wallace Gilberry			3	-	-0		0-0	0	0		0-0
George Iloka			2	-	-0		0-0	0	0		0-0
Dre Kirkpatrick			2	-	-0		0-0	0	0		0-0
Domata Peko			2	-	-0		0-0	0	0		0-0
Chris Crocker			2	0.5	-		0-0	0	0		0-0
Michael Johnson	1	0	1		-0		0-0	0	0		0-0
SPECIAL TEA	MS	* (ST A	AT TT	FF	FR-Y	DS	BP	BI	-G	BXP
Vincent Rey			. 1	0 1	0		0-0	0		0	0
MISCELLANE	οu	S D	EF	ENSE [®]	k	ST A	ΑT	TT	FF	FR	-YDS
Giovani Bernard						1	0	1	0		0-0
Tyler Eifert						1	0	1	0		0-0
Marvin Jones							0	1	0		0-0
Mohamed Sanu							0	1	0		0-0

BEŃGALS51 29 334 56.9 6.55 1 2.0 2 3.9 49 3-8 67	PASSING ATT	CMP	YDS	CMP%	YDS/ATT	TD	TD%	INT	INT%	LG	SKD-YDS	RAT
	BENGALS51					1 1 1		2 2 0			3-8	67.0 67.0 118.8

NOTE: All defensive statistics above are press box statistics produced at the games.

2014 POSTSEASON STATISTICS **POSTSEASON RECORD: 0-1**

YDS

AVG LG TD

> 3 3 0 62 62 68 0

26.7 32 0

26.7

80

LG TD

19

19 15 0

LG TD

32 0

0

Clint Boling

REGULAR-SEASON RECORD: 10-5-1 (2ND IN AFC NORTH; WILD CARD QUALIFIER) Jeremy Hill... Andy Dalton 3.6 8.5 .13 47 18 16 34 W-L SCORE OPPONENT ATTENDANCE 23.0 2.0 5.2 DATE Rex Burkhead. 23 0 23 6 23 27 Giovani Bernard. BENGALS . 21 110 OPPONENTS .25 114 4.6 RECEIVING REC YDS LG AVG ΓD Giovani Bernard. .8 5.8 12.3 13 37 34 31 14 26 11 7 Ryan Hewitt 11.3 10.3 7.0 0 Rex Burkhead. Mohamed Sanu Kevin Brock 155 8.6 26 **BENGALS** 18 0 OPPONENTS .31 376 12.1 45 INTERCEPTIONS NO YDS AVG LG TD (none)..... 0.0 0 0 N-20 LG

RUSHING

7 trg. 1 or Ourio		102.0	DEIVOALO					,		
Total Plays			OPPONENTS			0	()	_	
Avg. Per Play			PUNTING	NO	YDS	ΔVG	NFT	TR	IN-20	l
NET YARDS RUSHING				-		-			114-20	i
Avg. Per Game	110.0	114.0	Kevin Huber						3	
Total Rushes	21	25	BENGALS	8	380	47.5	43.1	0	3	
NET YARDS PASSING	144	368	OPPONENTS	4	206	51.5	36.5	2	0	
Avg. Per Game			PUNT RETUR	NS	NO	FC	YD	S	AVG	ĺ
Sacked-Yards Lost	3-11	1-8			-					
Gross Yards	155	376	Brandon Tate						19.0	
AttCompletions			Adam Jones		1	0		1	1.0	
Completion Pct.			BENGALS		2	0	2	0	10.0	
Had Intercepted			OPPONENTS		5	2	3	5	7.0	
PUNTS-AVG			KICKOFF RET	TIIDN	16	NO	YDS		AVG	į
01410-7440	0-71.0	7-01.0	KICKOFF KEI	OILI		140	IDC	,	710	

OPPONENTS		3	76 25	5.3 38	0
FIELD GOALS	1-19	20-29	30-39	40-49	50+
Mike Nugent	0-0	0-0	0-0	0-0	1-1
BENGALS	0-0	0-0	0-0	0-0	1-1
OPPONENTS	0-0	2-2	1-1	0-0	1-1

Mike Nugent: (57G).

Adam Jones.

BENGALS

Opponents: (38G, 29G, 22G, 53G).

DATE	W-L	SCURE	OPPONENT	ATTENDANCE
1-4-15*	L	10-26	at Indianapolis	63,385
* AFC Wi	ld Card F	Playoff		
TEAM S	TATIS	TICS	BENGALS	OPPONENTS
TOTAL FIR	ST DOW	/NS	14	22
			6	6
			7	15
			1	1
			6-15	6-14
3rd Dov	vn Pct		40.0	42.9
			0-0	0-0
4th Dow	n Pct		0.0	0.0
POSSESSI	ON AVG		25:50	34:10
TOTAL NET	T YARDS	S	254	482
Avg. Pe	r Game .		254.0	482.0
			59	70
Avg. Pe	r Play		4.3	6.9
			110	114
			110.0	114.0
			21	25
			144	368
			144.0	368.0
			3-11	1-8
			155	376
			35-18	44-31
			51.4	70.5
			0	0
			8-47.5	4-51.5 36.5
DENIAL TIE			43.1 6-45	9-66
ELIMBLE C	DVII GI	o ∩e⊤	1-1	9-00 2-1
TOMBLES	MNIC MNIC	.031	1	2-1
			1	1
			0	1
			0	Ó
i (Cluirio				U

HEAD COACH: MARVIN LEWIS

BENGALS. 0 10 3 6 0 3 0 OPPONENTS 10 0 26 **SCORING** TD TD-R TD-P TD Rt PTS Jeremy Hill. 0 0 0 6 Mike Nugent 1-1 0 1-1 0 4-4 0 Ö 10 26 1-1 2-2 0 0 OPPONENTS 0

3

OT PTS

SCORE BY PERIODS

Two-point conversions: None. BENGALS 0-0 (0-0 R, 0-0 P), OPPONENTS 0-0 (0-0 R, 0-0 P).

Fumbles-lost: Andy Dalton 1-1. BENGALS 1-1, OPPONENTS 2-1.

					INT	INT%	LG	SKD-YDS	RAT
18 155	51.4	4.43	0	0.0	0	0.0	26	3-11	63.4
18 155	51.4	4.43	0	0.0	0	0.0	26	3-11	63.4
376	70.5	8.55	1	2.3	0	0.0	45	1-8	104.0
:	18 155	18 155 51.4	18 155 51.4 4.43	18 155 51.4 4.43 0	18 155 51.4 4.43 0 0.0	18 155 51.4 4.43 0 0.0 0	18 155 51.4 4.43 0 0.0 0 0.0	18 155 51.4 4.43 0 0.0 0 0.0 26	18 155 51.4 4.43 0 0.0 0 0.0 26 3-11

Ī	DEFENSE* S	Т	ΑТ	T	r si	(S-Y	DS	INT-YDS	PD	FF	FR	-YDS
	Vincent Rey	5	6	1	1		0-0	0-0	0	1		0-0
	Emmanuel Lamur	6	0	6	3		0-0	0-0	0	0		0-0
	Adam Jones		2	6			0-0	0-0		0		0-0
	Reggie Nelson		1				0-0	0-0	-	0		1-6
	Marquis Flowers						0-0	0-0	-	0		0-0
	George Iloka		3				0-0	0-0		0		0-0
ı	Brandon Thompson		2	4			0-0	0-0	-	0		0-0
1	Terence Newman			3			0-0	0-0		0		0-0
	Geno Atkins		1		3		5-4	0-0		0		0-0
	Dre Kirkpatrick Domata Peko		1	3			0-0 0-0	0-0 0-0		0		0-0 0-0
	Darqueze Dennard		0		2		0-0	0-0		1		0-0
	Rey Maualuga		0	-	2		0-0	0-0		0		0-0
	Carlos Dunlap		1		2		0-0	0-0		0		0-0
	Leon Hall		i		2		0-0	0-0	-	0		0-0
П	Wallace Gilberry		2		5		0-0	0-0		Õ		0-0
١	Margus Hunt		2	2	2	0.	5-4	0-0	0	0		0-0
	SPECIAL TEAM	S	* (ST	ΑT	TT	FF	FR-YDS	BP	В	FG	BXP
	Clark Harris			. 1	2	3	0	0-0) ()	0	0
П	Taylor Mays			. 2	0	2	0	0-0) ()	0	0
1	Cedric Peerman			. 0	2	2	0	0-0) ()	0	0
	Ryan Hewitt				0	1	0	0-0) ()	0	0
	Dre Kirkpatrick				0	1	0	0-0			0	0
ı	Nico Johnson				1	1	0	0-0			0	0
ı	Shawn Williams			. 0	1	1	0	0-0) ()	0	0
	MISCELLANEO	U	SD	E	E	NSE	*	ST AT	TT	FF	FR	-YDS

..1 0 1 0

0-0

^{*} NOTE: All defensive statistics above are press box statistics produced at the games.

2015 POSTSEASON STATISTICS

POSTSEASON RECORD: 0-1

HEAD COACH: MARVIN LEWIS REGULAR-SEASON RECORD: 12-4 (1ST IN AFC NORTH) DATE W-L SCORE OPPONENT ATTENDANCE

DAIL	11-L	OOOKL	0110	ITEIT	Λ1	LIND	ANOL
1-9-16*	L	16-18	PITTS	BURGH		6	3,257
* AFC W	ild Card F	Playoff					
TEAM S	TATIS	TICS		BENGALS	3 0	PPON	IENTS
TOTAL FIR	ST DOW	/NS		19	9		21
Rushing	g			5	5		6
							10
							5
		-Att					2-13
3rd Dov	vn Pct			33.3	3		15.4
		-Att					1-1
							100.0
							30:37
		S					369
							369.0
							69
		INC					5.3
		ING					167 167.0
							29
NET VADO	usnes	NG		100	1		202
							202.0
Avg. Pe	Vorde L	ost		ا ١٥٥٠	4		4-38
							240
		·					36-20
							55.6
							1
							7-41.9
							7-37.0
PENALTIE	S-YARDS	3		8-79	9		10-142
		OST					2-1
							1
							0
							1
							0
SCORE	BY PE	RIODS	1	2 3	4	OT	PTS
BENGALS.			0	0 0	16	0	16
OPPONEN	TS		0	6 9	3	0	18

Jeremy Hill ... Mike Nugent BENGALS.... - 0 1-1 0 1-1 0 1-1 1-1 0 16 OPPONENTS. Ö Ö 0-0 4-4 0 18 **Two-point conversions:** None. BENGALS 0-1 (0-1 R, 0-0 P), OPPONENTS 0-1 (0-0 R, 0-1 P).

0

TD TD-R TD-P TD-Rt K-PAT

Ō 0

0

0

SCORING

A.J. Green.

Fumbles-lost: AJ McCarron 3-1, Giovani Bernard 1-1, Jeremy Hill 1-1. BENGALS 5-3 OPPONENTS 2-1.

RUSHING		ATT	YDS		AVG	LG	TD	ı
Jeremy Hill			50 28		4.2 4.7	38 14	1	F
AJ McCarron			28 9		4.7 1.8	6	0	3
Rex Burkhead		1	4		4.0	4	Ö	(
BENGALS			91		3.8	38	1	П
OPPONENTS			167		5.8	44	0	L
RECEIVING		REC	YDS		AVG	LG	TD	H
A.J. Green			71		14.2	25t	1	Ī
Tyler Eifert			58 32		11.6 8.0	18 13	0	(
Marvin Jones Jeremy Hill			32 27		9.0	13	0	Ľ
Mohamed Sanu		3	17		5.7	8	Ö	Ľ
Giovani Bernard		2	2		1.0	4	0	ĺ
Rex Burkhead			5		5.0	5	0	١
BENGALS OPPONENTS			212 240		9.2 12.0	25t 60	1	1
		•					TD	П
INTERCEPTIONS		-	YDS		AVG	LG	TD	L
Vontaze Burfict			0		0.0	0	0	H
BENGALS OPPONENTS			0 35		0.0 35.0	0 35	0	Н
				ТВ	IN-20	LG	BLK.	L
		AVG		-				Н
Kevin Huber6 BENGALS6	255 255	42.5 42.5	41.2 41.2	0	3	51 51	0	١,
OPPONENTS7	293	41.9	37.0	0	3	47	0	П
	NO	FC	YDS	_	AVG	LG	TD	L
								П
Adam Jones Brandon Tate		1	24 10		24.0 10.0	24 10	0	1
BENGALS		3	34		17.0	24	0	l
OPPONENTS		2	8		4.0	6	Ö	l

1-19

..0-0

.0-0

NO YDS

50 50

16

0-0

0-0 0-0

AVG LG TD

25.0 25.0 28 28 0

16.0 16 0

1-1

1-1 4-4

40-49 50+

> 0-0 0-0

0-0 0-0 0-0 0-0

OPPONENTS. Mike Nugent: (36G).

KICKOFF RETURNS

Adam Jones. BENGALS ...

OPPONENTS

Mike Nugent

FIELD GOALS

Opponents: (39G, 30G, 34G, 35G).

DEFENSE*	ST	ΑT	TT	Sł	(S-Y	DS	INT-	YDS	PD	FF	FR	-YDS
DEFENSE* Rey Maualuga Vontaze Burfict Shawn Williams George Iloka Michael Johnson Geno Atkins Reggie Nelson Derron Smith Der Kirkpatrick Chris Lewis-Harris Carlos Dunlap Leon Hall Adam Jones Vincent Rey Will Clarke J. Hawk	754332211	3 1 0 1 1 0 0 0	10 6 5 5 5 5 3 3 3 3 3 2 2 2 1 1	SP	1 0.5-	0-0 -12 0-0 0-0 0-0 1-5 -10 0-0 0-0	INT-	0-0 1-0 0-0 0-0 0-0 0-0 0-0 0-0 0-0 0-0	0 1 0 0 0 0 0 0 0 0 0 1 1 1 1 1 1 0 0 0 0 0 0 0 0 0 0 0 0 0 0 0 0 0	0 1 1 0 0 0 0 0 0 0 0 0 0 0 0 0 0 0 0 0	FR	0-0 0-0 0-0 1-0 0-0 0-0 0-0 0-0 0-0 0-0
Wallace Gilberry Pat Sims		1	1		0.5-	0-0 5.5		0-0 0-0	0	0		0-0 0-0
SPECIAL TEA	MS	*	ST /	٩T	TT	FF	FR-	YDS	BP	В	-G	ВХР
P.J. Dawson			0 0 0	0 1 1 1	1 1 1 1	0 0 0 0		0-0 0-0 0-0 0-0 0-0	0		0 0 0 0	0 0 0 0
MISCELLANE	οu	SE)EF	E١	ISE	*	ST	ΑT	TT	FF	FR	-YDS
Clint Boling							1	1	2	0		0-0

-	MISCELLANEOUS DELENSE.	ગ	ΑI	ш	FF	FK-TUS
	Clint Boling	1	1	2	0	0-0
	Giovani Bernard	1	0	1	0	0-0
	A.J. Green	0	1	1	0	0-0

PASSING ATT	CMP	YDS	CMP%	YDS/ATT	TD	TD%	INT	INT%	LG	SKD-YDS	RAT
AJ McCarron41	23	212	56.1	5.17	1	2.4	1	2.4	25t	3-24	68.3
BENGALS41	23	212	56.1	5.17	1	2.4	1	2.4	25t	3-24	68.3
OPPONENTS36	20	240	55.6	6.67	1	2.8	1	2.8	60	4-38	73.8

FG S PTS

6

— 0 6

NOTE: All defensive statistics above are press box statistics produced at the games.

POSTSEASON GAME SUMMARIES

NA

SCORE BY PERIODS

1970 SEASON

AFC DIVISIONAL PLAYOFF

Baltimore Colts 17, Cincinnati Bengals 0 Saturday, Dec. 26, 1970 at Memorial Stadium

In their first season in the NFL after two in the American Football League, the Bengals made a furious run to reach the playoffs, winning their last seven games after a 1-6 start and claiming the first AFC Central Division title. But the powerful Colts, who would go on to defeat Dallas in Super Bowl V, were too much for Cincinnati. Legendary Baltimore QB Johnny Unitas threw TD passes to WRs Roy Jefferson and Ed Hinton in the first and fourth quarters, and the Baltimore defense came through on a cold, windy day, limiting Cincinnati to 63 yards rushing and 76 passing. Colts rookie RB Norm Bulaich rushed for 116 yards on 25 carries. Jim O'Brien, the Colts kicker from the University of Cincinnati, kicked a 44-yard FG. O'Brien would wind up making the game-winning FG as time expired in Super Bowl V. Cincinnati's lone scoring attempt, a 50-yard FG try by K Horst Muhlmann, was blocked by LB Ray May

1	2	3	4	OT	PTS.
0	0	0	0	_	0
7	3	0	7	_	17
				QTF	RLEFT
as (O'Brie	en kick)				. 1-0:59
					. 2-7:37
(O'Brien	kick)				. 4-7:07
	7 as (O'Bri	as (O'Brien kick)	7 3 0 as (O'Brien kick)	7 3 0 7 as (O'Brien kick)	7 3 0 7 —

Missed FGs: O'Brien (50B, 44WR), Muhlmann (50B). Attendance: 51,127. Time: 2:19.

TEAM STATISTICS	CIN.	BALT.
First downs	7	15
Third down conversions-attempts	3-14	6-14
Total net yards	139	299
Net yards rushing	63	170
Net yards passing	76	129
Pass attempts-completions-interceptions	21-8-1	17-6-0
Sacks against-yards lost		2-16
Punts-average		6-38.3
Punt returns-vards		7-28
Kickoff returns-yards	3-46	1-0
Penalties-yards		6-63
Fumbles-lost		0-0

				RUS	HING				
CIN.	ATT	YDS	LG	TD	BALT.	ATT	YDS	LG	TD
Robinson	5	25	9	0	Bulaich	25	116	13	0
Carter	2	16	9	0	Nowatzke	10	25	6	0
Phillips	10	12	4	0	Unitas	2	18	17	0
Lewis	3	10	9	0	Hill	3	11	8	0
Johnson	2	0	3	0	Jefferson	3	5	8	0
					Havrilak	3	0	1	0
					Hinton	1	-5	-5	0
TOTALS	22	63	9	0	TOTALS	47	170	17	0
				PAS	SING				

				PAS	SING				
CIN.	ATT	CMP	YDS	TD-I	BALT.	ATT	CMP	YDS	TD-I
Carter	20	7	64	0-1	Unitas	17	6	145	2-0
Wyche	_1	1	29	0-0					
TÓTALS	21	8	93	0-1	TOTALS	17	6	145	2-0
			ı	RECE	IVING				
CIN.	NO	YDS	LG	TD	BALT.	NO	YDS	LG	TD
Myers	4	66	29	0	Hinton	3	86	53t	1
Phillips	2	12	6	0	Jefferson	2	51	45t	1
Thomas	1	9	9	0	Mackey	1	8	8	0
Johnson	1	6	6	0	•				
0011110011	- 1	U	U	U					

DEFENSE

Cincinnati (press box stats) — ST-AT-TT: Bergey 7-7-14, Chomyszak 5-6-11, Avery 5-4-9, Beauchamp 6-2-8, Berry 4-4-8, Dyer 3-5-8, Reid 6-1-7, Carpenter 4-2-6, Parrish 4-0-4, Smith 3-0-3, Roman 2-1-3, Baccaglio 2-0-2, Lamb 1-1-2, Guillory 1-0-1, Johnson 1-0-1, Peterson 1-0-1, Riley 0-1-1. SKS.-YDS.: Berry 1-8, Chomyszak 1-8. INT.-YDS.: None. PD: Riley 2, Berry 1, Chomyszak 1, Parrish 1. FF: NA. FR-YDS.: None. Baltimore (press box stats) — ST-AT-TT: M.Curtis 5-3-8, Volk 6-1-7, May 5-0-5, Hilton 1-4-5, Duncan 3-1-4, Bi.Smith 3-1-4, Logan 2-1-3, Bu.Smith 2-1-3, Hendricks 1-1-2, Miller 1-1-2, Grant 2-0-2, Gardin 1-0-1, Newsome 1-0-1, Nichols 1-0-1. SKS.-YDS.: Bu.Smith 1-9, Miller 1-3, Hilton 0.5-2-5, Bi.Smith 0.5-2.5. INT.-YDS.: M.Curtis 1-0. PD: Puncan 3-1 cogan 2. Stukes 2 M.Curtis 1, Volk 1, EF: NA FR.-YDS.: None

Duncan 3, Logan 2, Stukes 2, M.Curtis 1, Volk 1. FF: NA. FR-YDS.: None.

1973 SEASON

AFC DIVISIONAL PLAYOFF

Miami Dolphins 34, Cincinnati Bengals 16 Sunday, Dec. 23, 1973 at the Orange Bowl

As was the case in their first postseason appearance three years earlier, the Bengals As was the case in their hist postseason appearance three years earlier, the Bengals lost in the opening playoff round to the team that would go on to win the Super Bowl. The Bengals had tied Pittsburgh at 10-4 atop the AFC Central Division and won the title by virtue of a better AFC record. Miami took the first step toward a Super Bowl VIII win over Minnesota by outgaining Cincinnati 400-194 in net yards and posting 27 first downs to Cincinnati's 11. Cincinnati trailed only 21-16 at halftime after being down 21-3 midway through the second quarter, but the Dolphins shut out Cincinnati in the second half while getting a seven-yard TD pass from QB Bob Griese to TE Jim Mandich and a pair of FGs from K Garo Yepremian. Miami RB Mercury Morris rushed for 106 yards on 20 carries and FB Larry Csonka had 71 yards on 20 carries. The Bengals did not score an offensive TD, getting their only TD on a 45-yard INT return by S Neal Craig. Horst Muhlmann kicked three FGs for Cincinnati.

Cincinnati	13 7	0 10	0 3	_	16 34
TEAM — SCORING PLAY				QTR	LEFT
Mia. — Warfield 13 pass from Griese (Yepre Cin. — Muhlmann 24 field goal	nn kick) mian kick)				.1-5:38 .1-0:21 .2-7:37 .2-3:26 .2-0:08 .2-0:04 .3-9:42 .3-4:48
Missed FGs: None. Attendance: 74	1,770. Ti	me: 2:36).		

TEAM STATISTICS	CIN.	MIA.
First downs	11	27
Third down conversions-attempts	5-14	10-14
Total net yards		400
Net yards rushing	97	241
Net yards passing	97	159
Pass attempts-completions-interceptions	27-14-1	19-11-2
Sacks against-yards lost	3-16	0-0
Punts-average	7-36.3	2-49.0
Punt returns-yards	2-26	2-6
Kickoff returns-yards	2-42	2-14
Penalties-yards	2-19	1-5
Fumbles-lost		2-1
Time of possession	NA	NA
RUSHING		

CIN.	ATT	YDS	LG	TD	MIA.	ATT	YDS	LG	TD
Clark	7	40	15	0	Morris	20	106	18	1
Anderson	3	26	22	0	Csonka	20	71	12	1
E.Johnson	2	17	14	0	Kiick	10	51	27	0
Elliott	7	15	5	0	Leigh	1	8	8	0
Curtis	1	-1	-1	0	Nottingham	1	5	5	0
TOTALS	20	97	22	0	TOTAĽS	52	241	27	2

	PASSING													
CIN.	ATT	CMP	YDS	TD-I	MIA.	ATT	CMP	YDS	TD-I					
Anderson	27	14	113	0-1	Griese Briscoe	18 1	11 0	159 0	2-1 0-1					
TOTALS	27	14	113	0-1	TOTALS	19	11	159	2-2					
				RECE	IVING									
CIN.	NO	YDS	LG	TD	MIA.	NO	YDS	LG	TD					
Elliott	9	53	16	0	Warfield	4	95	48	1					
Joiner	2	33	18	0	Mandich	3	28	13	1					
Clark	2	18	12	0	Kiick	3	19	8	0					
Curtis	1	9	9	0	Briscoe	1	17	17	0					

TOTALS **DEFENSE**

11

159 48

0

Cincinnati (press box stats) — ST-AT-TT: Bergey 7-5-12, Carpenter 7-5-12, Cincinnati (press box stats) — SI-AI-II: Bergey /-5-12, Carpenter /-5-12, Beauchamp 9-2-11, Casanova 9-1-10, Berry 5-1-6, White 5-0-5, Riley 4-1-5, Avery 3-2-5, Craig 3-2-5, Parrish 3-2-5, Pritchard 3-2-5, Adams 1-0-1, DeLeone 1-0-1, Jackson 1-0-1, LeClair 1-0-1, Trumpy 1-0-1, Reid 0-1-1. SKS.-YDS.: None. INT.-YDS.: Craig 1-45, Casanova 1-0. PD: Casanova 1, Craig 1, White 1. FF: NA. FR-YDS.: LeClair 1-0.

Miami (press box stats) — ST-AT-TT: Kolen 6-2-8, Scott 5-2-7, Anderson 5-1-6, Den Herder 5-1-6, Matheson 3-3-6, Bouniconti 3-1-4, Mumphord 2-2-4, Stanfill 2-2-4, Heinz 1-2-3, Bannon 2-0-2, Swift 1-1-2, M.Moore 0-2-2, Babb 1-0-1, Ball 1-0-1, Mandich 1-0-1, Johnson 0-1-1. SKS.-YDS.: Whatheson 2-11, Stanfill 1-5. INT.-YDS.: Anderson 1-19.

PD: Scott 2, Anderson 1, Johnson 1, Matheson 1. FF: NA. FR-YDS.: None.

TOTALS

14

113 18

AFC DIVISIONAL PLAYOFF

Oakland Raiders 31, Cincinnati Bengals 28 Sunday, Dec. 28, 1975 at Oakland Coliseum

The 1975 Bengals posted the best regular-season winning percentage in franchise history (.786), and they led the NFL in passing yards. But their 11-3 record earned them only a Wild Card spot behind 12-2 Pittsburgh in the AFC Central Division, and they drew a road game at 12-2 Oakland in the first playoff round. QB Ken Stabler, who went on to lead the Raiders to the AFC Championship game for the third straight year, passed for three TDs against Cincinnati. The Bengals closed a 31-14 fourth-quarter deficit to 31-28 with QB Ken Anderson's TD passes of 25 and 14 yards to WRs Charlie Joiner and Isaac Curtis, and Cincinnati had a chance to win after DT Ron Carpenter recovered a Raiders fumble on the Oakland 38 with 4:19 left. But a sack by future Hall-of-Fame LB Ted Hendricks helped the Raiders hold the Bengals without a first down, and after failing on a fourth-down try, the Bengals never regained possession. Stabler completed 17 of 23 attempts for 199 yards, three TDs and just one INT, while the Raiders totaled for 173 yards rushing. Anderson completed 17 of 27 passes for 201 yards, two TDs and no INTs, but was sacked five times.

SCORE BY PERIODS	1	2	3	4	ОТ	PTS.
Cincinnati	0	7	7	14	_	28
Oakland	3	14	7	7	_	31

TEA	M — SCORING PLAY	QTRLEFT
Oak.	— Blanda 27 field goal	1-2:13
	Siani 9 pass from Stabler (Blanda kick)	
Cin.	— Fritts 1 run (Green kick)	2-5:50
Oak.	Moore 8 pass from Stabler (Blanda kick)	2-1:54
Oak.	Banaszak 6 run (Blanda kick)	3-10:00
Cin.	— Elliott 6 run (Green kick)	3-4:46
Oak.	Casper 2 pass from Stabler (Blanda kick)	4-13:03
Cin.	Joiner 25 pass from Anderson (Green kick)	4-10:13
Cin.	— Curtis 14 pass from Anderson (Green kick)	4-5:44

Missed FGs: Blanda (41SH, 21B). Attendance: 53,039. Time: 2:50.

TEAM STATISTICS	CIN.	OAK.
First downs	17	27
Third down conversions-attempts	3-11	6-14
Total net yards	258	358
Net yards rushing	97	173
Net yards passing	161	185
Pass attempts-completions-interceptions		23-17-1
Sacks against-yards lost	5-40	1-14
Punts-average	6-35.8	1-38.0
Punt returns-yards	1-7	4-64
Kickoff returns-vards	4-71	5-121
Penalties-yards	5-37	7-64
Fumbles-lost	1-0	2-1
Time of possession	NA	NA

	RUSHING												
CIN.	ATT	YDS	LG	TD	OAK.	ATT	YDS	LG	TD				
Clark	8	46	10	0	Davis	16	63	18	0				
Elliott	4	25	9	1	Banaszak	17	62	18	1				
Fritts	6	14	6	1	Hubbard	12	33	8	0				
Anderson	3	12	8	0	J.Phillips	3	16	8	0				
E.Johnson	3	0	6	0	Van Eeghen	1	3	3	0				
Williams	1	0	0	0	Stabler	2	-4	-2	0				
TOTALS	25	97	10	2	TOTALS	51	173	18	1				

PASSING												
CIN.	ATT	CMP	YDS	TD-I	OAK.	ATT	CMP	YDS	TD-I			
Anderson	27	17	201	2-0	Stabler	23	17	199	3-1			
TOTALS	27	17	201	2-0	TOTALS	23	17	199	3-1			
RECEIVING												

			_						
CIN.	NO	YDS	LG	TD	OAK.	NO	YDS	LG	TD
Clark	4	38	26	0	Moore	6	57	17	1
Myers	3	67	37	0	Branch	5	89	36	0
Joiner	3	60	28	1	Siani	3	35	15	1
Curtis	3	20	14t	1	Davis	2	16	10	0
Coslet	2	14	9	0	Casper	1	2	2t	1
Elliott	1	9	9	0	·				
Trumpy	1	-7	-7	0					
TOTÁĹS	17	201	37	2	TOTALS	17	199	36	3

DEFENSE

Cincinnati (press box stats) — ST-AT-TT: LeClair 13-0-13, Jackson 9-0-9, Casanova 7-0-7, Pritchard 7-0-7, Riley 4-0-4, White 4-0-4, Beauchamp 3-0-3, K.Johnson 3-0-3, Brown 2-0-2, Carpenter 2-0-2, Parrish 2-0-2, Cousino 1-0-1, Green 1-0-1, Harris 1-0-1, Novak 1-0-1. SKS.-YDS.: Brown 1-14. INT.-YDS.: Riley 1-34. PD: Riley 2, Casanova 1, Jackson 1, LeClair 1, Parrish 1, FE: NA FR-YDS: Carpenter 1-0

Jackson 1, LeClair 1, Parrish 1. FF: NA. FR-YDS.: Carpenter 1-0.

Oakland (press box stats) — ST-AT-TT: Hendricks 7-0-7, Johnson 5-0-5, C.Phillips 5-0-5, Irons 4-1-5, Colzie 4-0-4, Thoms 4-0-4, Villapiano 3-1-4, Sistrunk 3-0-3, Thomas 3-0-3, Atkinson 2-0-2, Jones 2-0-2, Tatum 2-0-2, Banaszak 1-0-1, Dennery 1-0-1, Van Eeghen 1-0-1. SKS.-YDS.: Hendricks 3-26, Thoms 1-8, Sistrunk 1-6. INT.-YDS.: None. PD: Johnson 3, Colzie 2, Thomas 2, C.Phillips 1, Tatum 1, Villapiano 1. FF: NA. FR-YDS.: None.

1981 SEASON

AFC DIVISIONAL PLAYOFF

Cincinnati Bengals 28, Buffalo Bills 21 Sunday, Jan. 3, 1982 at Riverfront Stadium

It took four tries, but the AFC Central Division Champion Bengals finally won a playoff game — their first-ever postseason home contest — when they held off a rallying Bills Wild Card team, taking the first step toward Super Bowl XVI. Cincinnati, which failed to produce a postseason win in its first three playoff appearances — in 1970, '73 and '75 — lost leads of 14-0 and 21-14 before eventually winning with what was a solid performance by the entire team. The offense didn't yield a turnover while the defense intercepted two Buffalo passes, and the special teams played soundly the entire game. QB Ken Anderson, who was the NFL's top-rated quarterback and its consensus MVP in the regular season, connected on a 16-yard TD pass to rookie WR Cris Collinsworth with 10:39 remaining in the fourth quarter to break a tie and take a 28-21 lead. The Bills were again poised to tie the game and set up an overtime period after driving 50 yards to the Bengals' 20 with just over three minutes left. But a costly delay-of-game penalty on fourth down led to giving the ball back to Cincinnati, and Buffalo was unable to mount another serious threat. Anderson completed 14 of 21 passes for 192 yards and directed a 305-yard attack, and TE Dan Ross recorded a game-high six receptions for 71 yards. The Bills held Bengals FB Pete Johnson, who had a career-high 1077 rushing yards in the regular season, to just 45 yards on 17 carries. But HB Charles Alexander — Johnson's blocker for the majority of the regular season — responded for Cincinnati with a season-high 72 yards, with two TD runs.

Buffal	lo0	7	7	7	_	21
Cincin	nnati14	0	7	7	_	28
TEA	M — SCORING PLAY				QTR.	LEFT
Cin.	- Alexander 4 run (Breech kick)					1-8:56
Cin.	Johnson 1 run (Breech kick)					1-2:40
Buff.	 Cribbs 1 run (Mike-Mayer kick) 					2-0:20
	 Cribbs 44 run (Mike-Mayer kick) 					
	 Alexander 20 run (Breech kick) 					
	 Butler 21 pass from Ferguson (Mike-I 					
Cin.	 Collinsworth 16 pass from Anderson 	(Breech k	ićk)		4	1-10:39

Missed FGs: Breech (33B). Attendance: 55,420. Time: 2:50.

SCORE BY PERIODS

TEAM STATISTICS BUI	FF. CIN.
First downs	21 22
Third down conversions-attempts	3-9 6-11
Total net yards	305
Net yards rushing1	34 136
Net yards passing2	.02 169
Pass attempts-completions-interceptions	5-2 21-14-0
Sacks against-yards lost	0-0 4-23
Punts-average 3-4	2.0 4-44.5
Punt returns-yards	2-8 1-27
Kickoff returns-vards5-	82 4-94
Penalties-yards6-	-56 5-44
Fumbles-lost	0-0
Time of possession	:19 31:41

				KU2	HING				
BUFF.	ATT	YDS	LG	TD	CIN.	ATT	YDS	LG	TD
Cribbs	15	90	44t	2	Alexander	13	72	20t	2
Hooks	9	30	7	0	Johnson	17	45	9	1
Leaks	3	12	6	0	Anderson	2	15	13	0
Brown	1	2	2	0	A.Griffin	1	4	4	0
TOTALS	28	134	44t	2	TOTALS	33	136	20t	3
				DAG	CINC				

111001110												
BUFF.	ATT	CMP	YDS	TD-I	CIN.	ATT	CMP	YDS	TD-I			
Ferguson	31	15	202	1-2	Anderson	21	14	192	1-0			
TOTALS	31	15	202	1-2	TOTALS	21	14	192	1-0			
RECEIVING												
BUFF.	NO	YDS	LG	TD	CIN.	NO	YDS	LG	TD			
Butler	4	98	54	1	Ross	6	71	18	0			
Lewis	3	38	19	0	Johnson	3	23	9	0			
Brammer	3	23	11	0	Collinsworth	2	24	16t	1			
Leaks	2	16	9	0	Kreider	1	42	42	0			
Hooks	2	15	9	0	Curtis	1	22	22	0			

DEFENSE

Alexander

TOTALS

10

12

202

15

Buffalo (press box stats) — **ST-AT-TT**: Haslett 3-6-9, Robertson 5-3-8, Simpson 2-5-7, Villapiano 2-5-7, Freeman 4-2-6, Sanford 3-1-4, Smerlas 2-2-4, White 1-3-4, Kush 1-2-3, Brown 1-1-2, Nixon 1-1-2, Ritcher 1-1-2, Johnson 1-0-1, Jones 1-0-1, Kadish 1-0-1, Romes 1-0-1, C. Williams 1-0-1, Cater 0-1-1, B. Williams 0-1-1. **SKS.-YDS.**: Johnson 1-NA, Smerlas 1-NA, White 1-NA, B. Williams 1-NA. **INT.-YDS.**: None. **PD**: Romes 2, Simpson 2, Freeman 1, Kush 1, Sanford 1, FF: None. **FR-YDS**: None.

Freeman 1, Kush 1, Sanford 1. FF: None. FR.YDS.: None. FC. Rollies 2, Simpsol 2, Freeman 1, Kush 1, Sanford 1. FF: None. FR.YDS.: None. Cincinnati (press box stats) — ST-AT-TT: B.Harris 6-2-8, Cameron 3-4-7, Williams 2-4-6, Browner 4-1-5, Hicks 3-2-5, LeClair 2-3-5, Edwards 2-2-4, Kemp 0-4-4, Breeden 3-0-3, Dinkel 1-2-3, R.Griffin 2-0-2, Riley 2-0-2, Simmons 1-1-2, Whitley 1-1-2, Davis 0-2-2, Fuller 1-0-1, Verser 1-0-1, Bush 0-1-1. SKS.-YDS.: None. INT.-YDS.: B.Harris 1-16, Riley 1-0. PD: Breeden 4, Kemp 3, Riley 2, Williams 2, Cameron 1, B.Harris 1, LeClair 1. FF: None. FR-YDS.: None.

Jessie

TOTALS

SCORE BY PERIODS

1981 SEASON

AFC CHAMPIONSHIP

"The Freezer Bowl" Cincinnati Bengals 27, San Diego Chargers 7 Sunday, Jan. 10, 1982 at Riverfront Stadium

This game not only brought the Bengals their first AFC Championship and a berth in Super Bowl XVI, it was played in conditions that made the 46,302 fans on hand feel like champions themselves. With a frigid temperature of minus-9 degrees, winds gusting from 20 to 35 miles per hour and an incredible wind-chill factor of minus-59, this famous game became known as the "Freezer Bowl." To this day, no NFL game has been played with a wind chill so cold. More than 13,000 ticket holders stayed home, but those who came saw the Bengals dominate their opponents from sunny San Diego. The Bengals first attacked them mentally, as every Cincinnati offensive and defensive lineman — along with FB Pete Johnson — took the psychological initiative to tough the cold and play in short sleeves. The teams were relatively even in yards gained with Cincinnati leading 318-301, but the Bengals won the turnover battle 4-0 with two INTs and two FRs. Chargers QB Dan Fouts struggled more in the arctic atmosphere than Bengals QB Ken Anderson, who completed 14 of 22 passes for 161 yards, two TDs and no INTs. Only one player suffered a weatherrelated injury in the game — Bengals DE Eddie Edwards with a frostbitten right ear.

San Diego Cincinnati	0 10	7 7	0 3	0 7	_	7 27
TEAM — SCORING PLAY	Y				QTR	LEFT
Cin. — Breech 31 field goal Cin. — M.Harris 8 pass from And S.D. — Winslow 33 pass from Fo Cin. — Johnson 1 run (Breech ki Cin. — Breech 38 field goal Cin. — Bass 3 pass from Anders	derson (Breed outs (Benirsch ck)	ch kick) nke kick)			2	1-7:06 2-13:34 2-9:57 3-7:47

Missed FGs: Benirschke (37SH, 50SH). Attendance: 46,302. Time: 2:47.

TEAM STATISTICS	S.D.	CIN.
First downs	18	19
Third down conversions-attempts	5-12	5-11
Total net vards	301	318
Net yards rushing	128	143
Net yards passing	173	175
Pass attempts-completions-interceptions	15-2	23-15-0
Sacks against-vards lost	2-12	0-0
Punts-average2-	29.5	3-30.6
Punt returns-vards	1-7	0-0
Kickoff returns-yards	-132	1-40
Penalties-yards	2-15	3-25
Fumbles-lost	. 4-2	3-1
Time of possession	9:42	30:18

	RUSHING												
S.D.	ATT	YDS	LG	TD	CIN.	ATT	YDS	LG	TD				
Muncie	23	94	11	0	Johnson	21	80	11	1				
Brooks	6	23	9	0	Alexander	9	22	4	0				
Fouts	1	6	6	0	Anderson	5	39	13	0				
Cappelletti	1	5	5	0	Collinsworth	1	2	2	0				
TOTALS	31	128	11	0	TOTALS	36	143	13	1				

TOTALO	01	120		U	TOTALO	00	140	10					
PASSING													
S.D.	ATT	CMP	YDS	TD-I	CIN.	ATT	CMP	YDS	TD-I				
Fouts	28	15	185	1-2	Anderson Thompson	22 1	14 1	161 14	2-0 0-0				
TOTALS	28	15	185	1-2	TOTALS	23	15	175	2-0				
RECEIVING													
S.D.	NO	YDS	LG	TD	CIN.	NO	YDS	LG	TD				
Chandler	6	79	25	0	Ross	5	69	19	0				
Winslow	3	47	33t	1	Alexander	3	25	16	0				
Joiner	3	41	21	0	Collinsworth	2	28	16	0				
Brooks	2	5	4	0	Curtis	2	28	15	0				
Sievers	1	13	13	0	Johnson	1	14	14	0				
					M.Harris Bass	1	8	8t 3t	1				
TOTALS	15	185	33t	1	TOTALS	15	175	19	2				

DEFENSE

San Diego (press box stats) — ST-AT-TT: King 6-3-9, Johnson 7-1-8, Kelcher 5-1-6, Edwards 4-1-5, Lowe 4-0-4, Woodcock 3-1-4, Young 3-1-4, Buchanon 2-1-3, Laslavic 2-1-3, Shaw 2-1-3, M.Williams 2-1-3, Horn 2-0-2, Preston 1-1-2, Fouts 1-0-1, Jones 1-0-1, Ferguson 0-1-1. SKS.-YDS.: None. INT.-YDS.: None. PD: Shaw 2, Buchanon 1, Edwards 1, King 1, Lowe 1. FF: Buchanon 1, Edwards 1. FR-YDS.: Buchanon 1-8.

Cincinnati (press box stats) — ST-AT-TT: Hicks 8-1-9, Browner 6-3-9, Williams 5-2-7, Cameron 3-4-7, B.Harris 5-1-6, Breeden 4-1-5, Kemp 3-2-5, LeClair 3-1-4, Whitley 2-2-4, R.Griffin 3-0-3, Dinkel 2-0-2, Frazier 1-1-2, Edwards 1-1-2, Breech 1-0-1, Davis 1-0-1, Fuller 1-0-1, St. Clair 1-0-1, Riley 0-1-1. SKS.-YDS.: Edwards 1-7, B.Harris 1-5. INT.-YDS.: Kemp 1-24 Breeden 1-0 PD: Kemp 4 Riley 3 Breeden 2 Hicks 2 LeClair 2 Bass YDS.: Kemp 1-24, Breeden 1-0. PD: Kemp 4, Riley 3, Breeden 2, Hicks 2, LeClair 2, Bass 1, R.Griffin 1. FF: Cameron 1, Hicks 1, Razzano 1, Williams 1. FR-YDS.: Bass 1-0, Browner 1-0.

1981 SEASON

SUPER BOWL XVI

San Francisco 49ers 26, Cincinnati Bengals 21 Sunday, Jan. 24, 1982 at Pontiac Silverdome (Pontiac, Mich.)

Cincinnati outgained San Francisco by 81 yards (356-275), marking the first time in Super Bowl history the losing team led in scrimmage yardage. Bengals QB Ken Anderson set Super Bowl records (since surpassed) for completions (25) and completion percentage (73.5), and his 300 passing yards nearly doubled the 157 by 49ers QB Joe Montana, the game's MVP. But Cincinnati suffered four turnovers to San Francisco's one, and three of those giveaways led to 17 first-half points for the 49ers, who led 20-0 at intermission. Leading 20-7, San Francisco staged a memorable goal-line stand late in the third quarter, stopping Cincinnati for no gain on three straight plays from the one-yard line. The Bengals still closed the gap to 20-14 with a four-yard TD pass from Anderson to TE Dan Ross with 10:06 left, but the 49ers added FGs of 40 and 23 yards by K Ray Wersching to pull away. Cincinnati crept to within 26-21 with 16 seconds left on a second Anderson-to-Ross TD pass, but San Francisco recovered the Bengals' ensuing onside kick to seal the victory. Wersching's four FGs tied a Super Bowl record (still tied) and Ross' 11 receptions set a Super Bowl record (since broken).

		-	_	-	-						
	CO		13 0	0 7	6 14	_	26 21				
TEAM —	TEAM — SCORING PLAY										
S.F. — C S.F. — W S.F. — W Cin. — A Cin. — R S.F. — W S.F. — W	ontana 1 run (Wersching opper 11 pass from Montifersching 22 field goalfersching 26 field goalnderson 5 run (Breech kic oss 4 pass from Anderson fersching 40 field goal	ana (Wers	kick)	s)			2-6:53 2-0:15 2-0:02 3-11:25 4-10:06 4-5:25 4-1:57				
Missad	EGai None Attanda	··· 01	270 -	2:21	1						

Missed FGs: None. Attendance: 81,270. Time: 3:21.

SCORE BY PERIODS

TEAM STATISTICS	S.F.	CIN.
First downs	20	24
Third down conversions-attempts	8-15	6-12
Total net yards		356
Net yards rushing	127	72
Net yards passing	148	284
Pass attempts-completions-interceptions	22-14-0	34-25-2
Sacks against-vards lost	1-9	5-16
Punts-average	4-46.3	3-43.7
Punt returns-vards	1-6	4-35
Kickoff returns-vards	2-40	7-52
Penalties-yards	8-65	8-57
Fumbles-lost	2-1	2-2
Time of possession	30:34	29:26
RIISHING		

	ROSHING											
S.F.	ATT	YDS	LG	TD	CIN.	ATT	YDS	LG	TD			
Patton	17	55	10	0	Johnson	14	36	5	0			
Cooper	9	34	14	0	Alexander	5	17	13	0			
Montana	6	18	7	1	Anderson	4	15	6	1			
Ring	5	17	7	0	A.Griffin	1	4	4	0			
Davis	2	5	4	0								
Clark	1	-2	-2	0								
TOTALS	40	127	14	1	TOTALS	24	72	13	1			

PASSING

5.F.	AII	CIMP	YD5	ו-טו	CIN.	AII	CIMP	YD5	ו-עו
Montana	22	14	157	1-0	Anderson	34	25	300	2-2
TOTALS	22	14	157	1-0	TOTALS	34	25	300	2-2
			F	RECE	IVING				
S.F.	NO	YDS	LG	TD	CIN.	NO	YDS	LG	TD
Solomon	4	52	20	0	Ross	11	104	16	2
Clark	4	45	17	0	Collinsworth	5	107	49	0
Cooper	2	15	11t	1	Curtis	3	42	21	0
Wilson	1	22	22	0	Kreider	2	36	19	0
Young	1	14	14	0	Johnson	2	8	5	0
Patton	1	6	6	0	Alexander	2	3	3	0
Ring	1	3	3	0					
TOTALS	14	157	22	1	TOTALS	25	300	49	2

DEFENSE

San Francisco (press box stats) — ST-AT-TT: Leopold 6-1-7, Reynolds 6-1-7, Harper 6-0-6, Reese 5-1-6, Williamson 5-0-5, Wright 5-0-5, Lott 4-1-5, Hicks 2-3-5, Stuckey 3-1-4, Board 2-1-3, Gervais 2-1-3, Harty 2-0-2, Turner 2-0-2, Bunz 1-0-1, Cross 1-0-1, Dean 1-0-1, Lawrence 1-0-1, McColl 1-0-1, Puki 0-1-1. SKS.-YDS.: Stuckey 1-6, Dean 1-4, Turner 1-4, Reynolds 1-2, Leopold 1-0. INT.-YDS.: Hicks 1-27, Wright 1-25. PD: Wright 2, Hicks 1. FF: Wright 1, FR-YDS.: McCall 1-0, Thomas 1-0.

Cincinnati (press box stats) — ST-AT-TT: Browner 10-0-10, Breeden 7-0-7, Kemp 6-0-6 Williams 5-1-6 Razzano 4-0-4 Riley 4-0-4 Cameron 3-1-4 Hicks 3-1-4

Kemp 6-0-6, Williams 5-1-6, Razzano 4-0-4, Riley 4-0-4, Cameron 3-1-4, Hicks 3-1-4, B.Harris 2-2-4, LeClair 1-2-3, St. Clair 1-2-3, Edwards 2-0-2, Hargrove 1-0-1, R.Griffin 1-0-1, Montoya 1-0-1, Whitley 1-0-1, Wilson 1-0-1, Dinkel 0-1-1. SKS.-YDS.: Browner 1-9. INT.-YDS.: None. PD: Cameron 2, Breeden 1, Riley 1, Williams 1. FF: Montoya 1. FR-YDS.: Simmons 1-0.

AFC FIRST-ROUND PLAYOFF

N.Y. Jets 44, Cincinnati Bengals 17 Sunday, Jan. 9, 1983 at Riverfront Stadium

The defending AFC Champion Bengals lost an early 14-3 lead and were dismantled by the underdog Jets. The 7-2 Bengals were the AFC's No. 3 seed in 16-team "Super Bowl Tournament," organized for the strike-shortened regular season. RB Freeman McNeil led No. 6 seed New York, rushing for 202 yards and a TD against Cincinnati's No. 3-ranked rush defense. Cincinnati trailed only 23-17 after three periods, but suffered a particularly demoralizing fourth quarter, which included two INTs (one for a TD), a TD pass nullified by a false start penalty, a missed FG, a lost fumble and two rushing TDs allowed.

N.Y. Jets 3 17 3 21 — 44 Cincinnati 14 0 3 0 — 17 TEAM — SCORING PLAY QTRLEFT Cin. — Curtis 32 pass from Anderson (Breech kick) 1-8:30 NYJ — Leahy 32 field goal 1-5:59 Cin. — Ross 2 pass from Anderson (Breech kick) 1-1:46 NYJ — Gaffney 14 pass from McNeil (Leahy kick) 2-12:55 NYJ — Walker 4 pass from Todd (Leahy kick) 2-4:02 NYJ — Leahy 24 field goal 2-0:34 NYJ — Leahy 47 field goal 3-9:30 Cin. — Breech 20 field goal 3-2:28 NYJ — McNeil 20 run (Leahy kick) 4-8:24 NYJ — Ray 98 interception return (Leahy kick) 4-8:24 NYJ — Crutchfield 1 run (Leahy kick) 4-1:56 Missed FGs: Breech (46WR). Attendance: 57,560. Time: 3:13.	SCORE BY PERIODS	1	2	3	4	OT	PTS.
Cin. — Curtis 32 pass from Anderson (Breech kick). 1-8:30 NYJ — Leahy 32 field goal. 1-5:59 Cin. — Ross 2 pass from Anderson (Breech kick). 1-1:46 NYJ — Gaffney 14 pass from McNeil (Leahy kick). 2-2:55 NYJ — Walker 4 pass from Todd (Leahy kick). 2-4:02 NYJ — Leahy 24 field goal. 2-0:34 NYJ — Leahy 47 field goal. 3-9:30 Cin. — Breech 20 field goal. 3-2:28 NYJ — McNeil 20 run (Leahy kick) 4-8:24 NYJ — Ray 98 interception return (Leahy kick) 4-4:50 NYJ — Crutchfield 1 run (Leahy kick) 4-1:56						=	
NYJ — Leahy 32 field goal. 1-5:59 Cin. — Ross 2 pass from Anderson (Breech kick). 2-1:56 NYJ — Gaffney 14 pass from McNeil (Leahy kick). 2-4:02 NYJ — Walker 4 pass from Todd (Leahy kick). 2-4:02 NYJ — Leahy 24 field goal. 2-0:34 NYJ — Leahy 47 field goal. 3-9:30 Cin. — Breech 20 field goal. 3-2:28 NYJ — McNeil 20 run (Leahy kick). 4-8:24 NYJ — Ray 98 interception return (Leahy kick). 4-4:50 NYJ — Crutchfield 1 run (Leahy kick). 4-1:56	TEAM — SCORING PLAY	QTI	RLEFT				
	NYJ — Leahy 32 field goal Cin. — Ross 2 pass from Anders NYJ — Gaffney 14 pass from Mc NYJ — Walker 4 pass from Todd NYJ — Leahy 24 field goal NYJ — Leahy 47 field goal Cin. — Breech 20 field goal NYJ — McNeil 20 run (Leahy kick NYJ — Ray 98 interception return NYJ — Crutchfield 1 run (Leahy kick)	on (Breech Neil (Leahy (Leahy kick (Leahy kick () (Leahy kick)	kick)kick)kick)k)k)				1-5:59 1-1:46 2-12:55 2-4:02 2-0:34 3-9:30 3-2:28 4-8:24 4-4:50

TEAM STATISTICS	NYJ	CIN.
First downs	27	23
Third down conversions-attempts		7-10
Total net yards		395
Net yards rushing	234	62
Net vards passing	283	333
Pass attempts-completions-interceptions	9-21-1	36-26-3
Sacks against-yards lost	0-0	4-21
Punts-average	0-0.0	2-43.0
Punt returns-yards	1-2	0-0
Kickoff returns-yards	4-69	8-138
Penalties-yards	. 12-95	7-60
Fumbles-lost	2-1	2-1
Time of possession	. 28:44	31:16
BUGHING		

	KUSHING												
NYJ	ATT	YDS	LG	TD	CIN.	ATT	YDS	LG	TD				
McNeil	21	202	35	1	Johnson	9	26	14	0				
Dierking	3	11	9	0	A.Griffin	3	17	8	0				
Harper	2	9	9	0	Alexander	7	14	6	0				
Newton	2	6	4	0	Anderson	2	5	3	0				
Todd	3	3	8	0									
Augustyniak	2	2	1	0									
Crutchfield	1	1	1t	1									
TOTALS	34	234	35	2	TOTALS	21	62	14	0				
				PAS	SING								

NYJ	ATT	CMP	YDS	TD-I	CIN.	ATT	CMP	YDS	TD-I
Todd	28	20	269	1-1	Anderson	35	26	354	2-3
McNeil	1	1	14	1-0	Schonert	1	0	0	0-0
TOTALS	29	21	283	2-1	TOTALS	36	26	354	2-3
			ı	RECE	EIVING				
NYJ	NO	YDS	LG	TD	CIN.	NO	YDS	LG	TD
Walker	8	145	49	1	Collinsworth	7	120	53	0
Gaffney	4	50	20	1	Ross	6	89	26	1
Harper	2	35	19	0	Curtis	3	63	32t	1
L.Jones	2	22	12	0	Kreider	3	41	17	0
Dierking	2	9	5	0	A.Griffin	3	14	6	0
Barkum	1	9	9	0	Johnson	3	7	9	0
McNeil	1	9	9	0	M.Harris	1	20	20	0
Augustyniak	1	4	4	0					
TOTALS	21	283	49	2	TOTALS	26	354	53	2

DEFENSE

N.Y. Jets (press box stats) — ST-AT-TT: Mehl 9-1-10, Neil 7-0-7, Schroy 6-0-6, Crable 3-3-6, Buttle 4-0-4, Jackson 4-0-4, Holmes 3-0-3, Ray 3-0-3, Lynn 2-0-2, Sohn 2-0-2, Lyons, 1-1-2, Salaam 1-1-2, Barber 1-0-1, Bennett 1-0-1, Gastineau 1-0-1, Johnson 1-0-1, B.Jones 1-0-1, Newton 1-0-1, Shuler 1-0-1, Woodring 1-0-1. SKS.-YDS.: Salaam 1-8, Lynn 1-7, Gastineau 1-4, Lyons 1-2. INT.-YDS.: Lynn 2-40, Ray 1-98. PD: Lynn 2, Crable 1. Ray 1. FF: Bennett 1. B.Jones 1. FR-YDS.: Crable 1-0.

Lylin 1-7, Gastileau 1-4, Lydis 1-2, IN1-1DS.: Cynii 2-40, Ray 1-96. PD: Lylin 2, Crable 1, Ray 1. FF: Bennett 1, B.Jones 1. FR-YDS.: Crable 1-0.

Cincinnati (press box stats) — ST-AT-TT: Cameron 8-0-8, Browner 6-2-8, Williams 6-1-7, Riley 5-1-6, R.Griffin 5-0-5, Kemp 5-0-5, Fuller 4-0-4, B.Harris 4-0-4, LeClair 2-2-4, Breeden 1-2-3, Edwards 2-0-2, Hicks 2-0-2, Simmons 2-0-2, Davis 1-0-1, Frazier 1-0-1, Jackson 1-0-1, Munoz 1-0-1, Ross 1-0-1, Verser 1-0-1, Whitley 1-0-1, Razzano 0-1-1. SKS.-YDS.: None. INT.-YDS.: Riley 1-0. PD: Kemp 1, Riley 1, Whitley 1. FF: Kemp 2. FR-YDS.: Fuller 1-20.

1988 SEASON

AFC DIVISIONAL PLAYOFF

Cincinnati Bengals 21, Seattle Seahawks 13 Saturday, Dec. 31, 1988 at Riverfront Stadium

Unbeaten at home in eight regular-season games, the AFC Central Division Champion Bengals ran their Riverfront Stadium mark to 9-0 by rushing for a season-high 254 yards. They scored all three of their TDs in the first half and withstood a 13-point Seattle fourth quarter. The Seahawks pulled to within 21-13 on QB Dave Krieg's one-yard sneak with 6:05 to play, but K Norm Johnson's missed PAT left the visitors still two scores short, as the two-point conversion would not be added to NFL rules until 1994. The victory earned the Bengals their first trip to the AFC Championship game since the 1981 season. Bengals rookie FB Ickey Woods rushed for 126 yards on 23 carries, and his one-yard TD run midway through the second quarter gave Cincinnati a 21-0 halftime lead. A pair of three-yard TD runs in the first and second quarters by FB Stanley Wilson opened the Bengals' scoring. Wilson added 45 rushing yards on seven attempts, while HB James Brooks rushed for 72 yards on 13 attempts. Cincinnati's defense held Seattle to just 22 yards rushing the entire game and only 49 total net yards in the first half. The Bengals stayed on the ground to win, getting only seven completions from QB Boomer Esiason, the NFL's top-rated quarterback and its consensus MVP in the regular season, and only one reception from WR Eddie Brown, who led the AFC in the regular season with 1273 receiving yards.

SCO	RE BY PERIODS	1	2	3	4	OT	PTS.
	enati		0 14	0	13 0	=	13 21
TEA	M — SCORING PLAY					QTF	RLEFT
Cin. Cin. Sea.	Wilson 3 run (Breech kick) Wilson 3 run (Breech kick) Woods 1 run (Breech kick) Williams 7 pass from Krieg (Krieg 1 run (kick failed)	Johnson	kick)				2-11:35 2-7:40 4-11:40

Missed FGs: None. Attendance: 58,560. Time: 3:12.

TEAM STATISTICS	SEA.	CIN.
First downs	19	22
Third down conversions-attempts	2-12	6-13
Total net yards	294	345
Net yards rushing	22	254
Net vards passing	272	91
Pass attempts-completions-interceptions	50-24-2	19-7-0
Sacks against-yards lost	3-25	2-17
Punts-average	6-44.1	6-46.0
Punt returns-yards	5-30	3-19
Kickoff returns-yards	3-66	3-54
Penalties-yards	5-45	2-29
Fumbles-lost		3-2
Time of possession	24:41	35:19
RUSHING		

SEA.	ATT	YDS	LG	TD	CIN.	ATT	YDS	LG	TD
Warner	7	15	8	0	Woods	23	126	30	1
	8			0		1 <u>3</u>			0
Krieg	1	1	1t	1		(2
TOTALS	16	22	0	1					0
TOTALS	10	22	0			47	204	30	J
				PAS	SING				
SEA.	ATT	CMP	YDS	TD-I	CIN.	ATT	CMP	YDS	TD-I
Krieg	50	24	297	1-2	Esiason	19	7	108	0-0
						4.0	_	400	
TOTALS	50	24				19		108	0-0
			F	RECE	IVING				
SEA.	NO	YDS	LG	TD	CIN.	NO	YDS	LG	TD
Williams	11	137	37	1	Holman	3	44	24	0
Blades	5	78		0	2	1			0
	2					1			0
	2			-		1			0
	1				Riggs	ı	2	2	U
	i	7							
	1	-1	-1	Õ					
TOTALS	24	297	37	1	TOTALS	7	108	30	0
				DEF	ENSE				
	Warner Williams Krieg TOTALS SEA. Krieg Warner TOTALS SEA. Williams Blades Bluter Largent Skansi Clark Spagnola Warner	Warner 7 Williams 8 Krieg 1 TOTALS 16 SEA. ATT Krieg 50 Warner 0 TOTALS 50 SEA. NO Williams 11 Blades 5 Butler 2 Largent 2 Skansi 1 Clark 1 Spagnola 1 Warner 1	Warner 7 15 Williams 8 6 Krieg 1 1 TOTALS 16 22 SEA. ATT CMP Krieg 50 24 Warner 0 0 TOTALS 50 24 SEA. NO YDS Williams 11 137 Blades 5 78 Butler 2 40 Largent 2 17 Skansi 1 11 Clark 1 8 Spagnola 1 7 Warner 1 -1	Warner 7 15 8 Williams 8 6 3 Krieg 1 1 1t TOTALS 16 22 8 SEA. ATT CMP YDS Krieg 50 24 297 Warmer 0 0 0 TOTALS 50 24 297 SEA. NO YDS LG Williams 11 137 37 Blades 5 78 24 Butler 2 40 32 Largent 2 17 12 Skansi 1 11 11 Clark 1 8 8 Spagnola 1 7 7 Warner 1 -1 -1	Warner	Warner	Warner	Warner 7 15 8 0 Woods 23 126 Williams 8 6 3 0 Brooks 13 72 Krieg 1 1 1t 1 Wilson 7 45 TOTALS 16 22 8 1 TOTALS 47 254 SEA. ATT CMP YDS TD-I CIN. ATT CMP Warner 0 0 0 0-0 0-0 TOTALS 19 7 Warner 0 0 0 0-0 TOTALS 19 7 VWarner 0 VDS LG TD CIN. NO YDS SEA. NO YDS LG TD CIN. NO YDS Williams 11 137 37 1 Holman 3 44 Blades 5 78 24	Warner 7 15 8 0 Woods 23 126 30 Williams 8 6 3 0 Brooks 13 72 26 Krieg 1 1 1t 1 Wilson 7 45 20 Esiason 4 11 11 1 10 10 10 10 10 10 10 10 10 10 10 10 10 10 10 10 10 11 11 10 10 10 10 10 10 10 <

Seattle (press box stats) — ST-AT-TT: Robinson 9-2-11, Comeaux 7-1-8, Scholtz 6-1-7, Wyman 6-0-6, Green 5-1-6, Jenkins 3-1-4, Clarke 3-0-3, Woods 3-0-3, Moyer 2-1-3, Nash 2-1-3, Taylor 2-0-2, Dean 1-0-1, Spagnola 1-0-1, Gaines 0-1-1. SKS.-YDS.: Clarke 1-9, Green 1-8. INT.-YDS.: None. PD: Robinson 1, Scholtz 1. FF: Clarke 1, Green 1. FR-YDS.: Nash 1-0.

Cincinnati (press box stats) — **ST-AT-TT**: Krumrie 5-2-7, Billups 4-2-6, Fulcher 4-1-5, Buck 1-4-5, Thomas 4-0-4, Willots 4-0-4, Williams 3-1-4, White 3-0-3, Zander 1-2-3, Dixon 2-0-2, Horton 2-0-2, Grant 1-1-2, Kelly 1-1-2, Skow 1-1-2, Bussey 1-0-1, King 0-1-1. SKS.-YDS.: Williams 1-11, Skow 1-10, Buck 1-4. **INT.-YDS**.: Thomas 1-0, Wilcots 1-0. **PD**: Thomas 6, Billups 4, Dixon 1, Fulcher 1, Wilcots 1. **FF**: Krumrie 1. **FR-YDS**.: Skow 1-0.

AFC CHAMPIONSHIP

Cincinnati Bengals 21, Buffalo Bills 10 Sunday, Jan. 8, 1989 at Riverfront Stadium

The week before the AFC Championship game was filled with controversy, as Bills head coach Marv Levy convinced the NFL office that Bengals head coach Sam Wyche's no-huddle offense was illegal. Cincinnati had developed and employed the no-huddle attack all season, but shortly before kickoff, the league informed the team that game officials would severely restrict its use. Wyche eventually would prevail in this rule book battle. Nevertheless, his offense, forced to abandon its no-huddle tactics for this contest, returned to basics and led the charge in beating Buffalo for a berth in Super Bowl XXIII. It was Cincinnati's third victory of the year over Buffalo, the Bengals having also downed the Bills in the preseason and regular season. Cincinnati won with a punishing rushing game, bills in the pieceason and regular season. Circliniat won with a punishing danle, running the ball on 50 of 73 offensive plays and gaining 175 of its 249 total yards on the ground. Cincinnati's defense recorded a solid performance, holding the Bills to 181 total yards, including just 53 in the second half. Cincinnati made eight of 16 combined third-down and fourth-down conversions while allowing the Bills a debilitating none of 11. Bengals rookie FB Ickey Woods had his second 100-yard rushing game of the postseason, gaining 102 on 29 carries. The Bengals advanced to the Super Bowl from what was, at the time, the worst previous-season finish (4-11) of any Super Bowl qualifier. Even to the present time, only the 1999 St. Louis Rams (4-12 in '98) have gone farther.

TEAM — SCORING PLAY					Q	TRLEFT
Cincinnati	7	7	0	7	_	21
Buffalo	0	10	0	0	_	10
SCOKE BY PERIODS	1	2	3	4	OI	P15.

	IIII — SCORING PLAT	QIIVLLI I
Cin.	— Woods 1 run (Breech kick)	1-1:51
	Reed 9 pass from Kelly (Norwood kick)	
Cin.	Brooks 10 pass from Ésiason (Breech kick)	2-2:21
Buff.	— Norwood 39 field goal	2-0:22
	— Woods 1 run (Breech kick)	

Missed FGs: Norwood (43WL). Attendance: 59,747. Time: 3:10.

TEAM STATISTICS	BUFF.	CIN.
First downs	10	23
Third down conversions-attempts	0-10	7-15
Total net yards	181	249
Net vards rushing	45	175
Net yards passing	136	74
Pass attempts-completions-interceptions	. 30-14-3	20-11-2
Sacks against-yards lost	3-27	3-20
Punts-average	6-45.1	6-36.8
Punt returns-yards	1-2	3-24
Kickoff returns-yards	3-57	3-30
Penalties-yards	5-50	4-45
Fumbles-lost	0-0	2-0
Time of possession	20:31	39:29

RUSHING								
ATT	YDS	LG	TD	CIN.	ATT	YDS	LG	TD
8	21	13	0	Woods	29	102	16	2
2	10	5	0	Wilson	5	29	9	0
4	6	2	0	Esiason	7	26	29	0
1	4	4	0	Jennings	2	12	8	0
1	3	3	0	Brooks	7	6	5	0
1	1	1	0					
17	45	13	0	TOTALS	50	175	29	2
	8 2 4 1 1	8 21 2 10 4 6 1 4 1 3 1 1	ATT YDS LG 8 21 13 2 10 5 4 6 2 1 4 4 1 3 3 1 1 1	ATT YDS LG TD 8 21 13 0 2 10 5 0 4 6 2 0 1 4 4 0 1 3 3 0 1 1 1 0	8 21 13 0 Woods 2 10 5 0 Wilson 4 6 2 0 Esiason 1 4 4 0 Jennings 1 3 3 0 Brooks 1 1 1 0	ATT YDS LG TD CIN. ATT 8 21 13 0 Woods 29 2 10 5 0 Wilson 5 4 6 2 0 Esiason 7 1 4 4 0 Jennings 2 1 3 3 0 Brooks 7 1 1 1 0 Tennings 1	ATT YDS LG TD CIN. ATT YDS 8 21 13 0 Woods 29 102 2 10 5 0 Wilson 5 29 4 6 2 0 Esiason 7 26 1 4 4 0 Jennings 2 12 1 3 3 0 Brooks 7 6 1 1 1 0 TOWN TOWN TOWN TOWN	ATT YDS LG TD CIN. ATT YDS LG 8 21 13 0 Woods 29 102 16 2 10 5 0 Wilson 5 29 9 4 6 2 0 Esiason 7 26 29 1 4 4 0 Jennings 2 12 8 1 3 3 0 Brooks 7 6 5 1 1 1 0 0 0 0 0

PASSING									
BUFF.	ATT	CMP	YDS	TD-I	CIN.	ATT	CMP	YDS	TD-I
Kelly TOTALS	30	14	163		Esiason	20	11	94	1-2
TOTALS	30	14	163	1-3	TOTALS	20	11	94	1-2
	DECENANC								

BUFF.	NO	YDS	LG	TD	CIN.	NO	YDS	LG	TD
Reed	5	55	18	1	Holman	4	38	21	0
Riddick	3	28	14	0	Brooks	2	21	11	1
Harmon	3	18	9	0	Riggs McGee	2	16	13	0
T.Johnson	2	48	26	0	McGee	2	14	8	0
Metzelaars	1	14	14	0	Collinsworth	1	5	5	0
TOTALS	14	163	26	1	TOTALS	11	94	21	1

DEFENSE

Buffalo (press box stats) — ST-AT-TT: Talley 7-4-11, Still 9-0-9, Bentley 5-4-9, L.Smith 4-2-6, Bennett 4-1-5, B.Smith 4-1-5, Burroughs 4-0-4, Conlan 3-1-4, Odomes 3-1-4, Radecic 3-1-4, Kelso 2-1-3, Jackson 2-0-2, Cocroft 1-0-1, Davis 1-0-1, Riddick 1-0-1, Ritcher 1-0-1. SKS.-YDS.: B.Smith 2-13, Still 1-7. INT.-YDS.: Kelso 1-25, Bentley 1-0. PD: Bentley 2, Kelso 2, Burroughs 1, Talley 1, Radecic 1. FF: Odomes 1. FR-YDS.: None.

Cincinnati (press box stats) — ST-AT-TT: Krumrie 3-3-6, White 4-1-5, Thomas 4-4. Pierce 2-3-2. Review 2-1-3. Evidence 1-2-3. Williams 1-2-3.

0-4, Bussey 3-0-3, Barker 2-1-3, Fulcher 1-2-3, Horton 1-2-3, Wilcots 1-2-3, Williams 1-2-3, Buck 2-0-2, Zander 2-0-2, Dixon 1-1-2, Kelly 1-1-2, Grant 1-0-1, Skow 1-0-1, Billups 0-1-1. SKS.-YDS.: Buck 1-10, Grant 1-10, Williams 1-7. INT.-YDS.: Thomas 1-26, Fulcher 1-0, Billups 1-(-3). PD: Thomas 4, Billups 2, Fulcher 2, Wilcots 1. FF: None. FR-YDS.: None.

1988 SEASON

SUPER BOWL XXIII

San Francisco 49ers 20, Cincinnati Bengals 16 Sunday, Jan. 22, 1989 at Joe Robbie Stadium (Miami, Fla.)

NFL commissioner Pete Rozelle termed it the most exciting of the first 23 games in Super Bowl history, and the result regained some respect for the AFC, which had lost the last four contests by an average of more than 27 points. But the dominant emotion of the day still was heartbreak for head coach Sam Wyche's underdog Bengals, who took a 16-13 lead with 3:20 to play on Jim Breech's 40-yard FG before succumbing to a 92-yard, 11-play TD drive led by San Francisco QB Joe Montana. WR John Taylor's game-winning 10-yard TD catch from Montana came with just 34 seconds remaining. Never before had a Super Bowl been won on a TD so late in the game. Cincinnati played without FB Stanley Wilson, who was suspended for a substance abuse violation that occurred the night before the game. In addition, the Bengals played almost the entire contest without All-Pro NT Tim Krumrie, who suffered a severely broken leg early in the first quarter. The teams were tied 3-3 at halftime, tied again at 6-6 late in the third quarter, and then swapped TDs in quick succession. A 93-yard kickoff return by Cincinnati HB Stanford Jennings was countered by a four-play San Francisco TD drive. The third of Breech's three FGs gave Cincinnati its third lead of the day before Montana's final heroics saved the day for the 49ers. San Francisco WR Jerry Rice tied a Super Bowl record with 11 receptions (still tied; originally set by Bengals TE Dan Ross in Super Bowl XVI) for 215 yards and one TD, earning the game's MVP award. Montana completed 23 of 36 passes for 357 yards, two TDs and no INTs. The victory made San Francisco the first NFC team to win three Super Bowls.

SCORE BY PERIODS	1	2	3	4	OT	PTS.
CincinnatiSan Francisco		3	10	3 14	_	16
TEAM COORING DI AV		0	J	17		20

		Q
S.F.	— Cofer 41 field goal	1-3:14
Cin.	— Breech 34 field goal	2-1:15
Cin.	— Breech 43 field goal	3-5:39
S.F.	— Cofer 32 field goal	3-0:50
Cin.	Jennings 93 kickoff return (Breech kick)	3-0:34
S.F.	Rice 14 pass from Montanà (Cofer kick)	4-14:03
Cin.	Breech 40 field goal	4-3:20
S.F.	Taylor 10 pass from Montana (Cofer kick)	4-0:34

Missed FGs: Cofer (19WL, 49WR). Attendance: 75,129. Time: 3:24.

	TEAM STATISTICS	CIN.	S.F.
	First downs	13	23
	Third down conversions-attempts	4-13	4-13
	Total net yards	229	453
	Net yards rushing	106	112
	Net vards passing	123	341
	Pass attempts-completions-interceptions	25-11-1	36-23-0
	Sacks against-yards lost	5-21	4-16
	Punts-average	5-44.6	4-37.0
	Punt returns-vards	2-5	3-56
	Kickoff returns-vards	3-132	5-77
	Penalties-yards	7-65	4-32
П	Fumbles-lost	1-0	4-1
	Time of possession	32:43	27:17

	KUSHING										
CIN.	ATT	YDS	LG	TD	S.F.	ATT	YDS	LG	TD		
Woods	20	79	10	0	Craig	17	71	13	0		
Brooks	6	24	11	0	Rathman	5	23	11	0		
Jennings	1	3	3	0	Montana	4	13	11	0		
Esiason	1	0	0	0	Rice	1	5	5	0		
TOTALS	28	106	11	0	TOTALS	27	112	13	0		
					01110						

	FAUUNIC										
CIN.	ATT	CMP	YDS	TD-I	S.F.	ATT	CMP	YDS	TD-I		
Esiason	25	11	144	0-1	Montana	36	23	357	2-0		
TOTALS	25	11	144	0-1	TOTALS	36	23	357	2-0		
RECEIVING											
CIN.	NO	YDS	LG	TD	S.F.	NO	YDS	LG	TD		
Collinsworth	3	40	23	0	Rice	11	215	44	1		
Brown	3	32	17	0	Craig	8	101	40	0		
Brooks	2	32	20	0	Frank	2	15	8	0		
McGee	2	23	18	0	Rathman	1	16	16	0		

TÓTALS **DEFENSE**

Taylor

Cincinnati (press box stats) — ST-AT-TT: Williams 9-1-10, Wilcots 7-0-7, Billups

Cincinnati (press box stats) — ST-AT-TT: Williams 9-1-10, Wilcots 7-0-7, Billups 5-0-5, Fulcher 5-0-5, Bussey 4-1-5, Zander 4-0-4, Buck 3-1-4, Grant 3-0-3, Horton 3-0-3, Thomas 2-1-3, Barker 2-0-2, McClendon 2-0-2, Dixon 1-0-1, White 1-0-1. SKS.-YDS.: Fulcher 1-6, Buck 1-5, Williams 1-3, Grant 1-2. INT.-YDS.: None. PD: Billups 1, Bussey 1, Fulcher 1. FF: Fulcher 1, Horton 1. FR-YDS.: Skow 1-0.

San Francisco (press box stats) — ST-AT-TT: Fagan 6-0-6, Haley 6-0-6, McKyer 6-0-6, Lott 5-0-5, Fuller 4-1-5, Griffin 4-0-4, Carter 3-0-3, Roberts 3-0-3, Fahnhorst 1-1-2, Holt 1-0-1, Romanowski 1-0-1, Stubbs 1-0-1, Turner 1-0-1. SKS.-YDS.: Haley 2-10, Stubbs 1-8, Carter 1-3, Fagan 1-0. INT.-YDS.: Romanowski 1-0. PD: Fuller 1, Griffin 1, Lott 1. Romanowski 1. FF: None. FR-YDS.: None 1, Romanowski 1. **FF:** None. **FR-YDS.:** None.

Hillary TOTALS

AFC WILD CARD PLAYOFF

Cincinnati Bengals 41, Houston Oilers 14 Sunday, Jan. 6, 1991 at Riverfront Stadium

Having been involved in a feisty regular-season rivalry with Houston for several years, Cincinnati got the chance to tangle with the Oilers in the postseason and responded with the most lopsided playoff win in team history. The Bengals outgained the Oilers by 123 yards (349-226) and set team postseason records for points (still stands) and victory margin (still stands), using a well-balanced offensive attack. Cincinnati's rushing game outgained Houston 187-67, yet no Bengals rusher totaled more than 57 yards. Cincinnati's passing game added another 162 net yards, yet no Bengals receiver had more than two catches. Houston, however, failed to mount a serious threat the entire game. The Bengals led 34-0 before the Oilers scored their first point late in the third quarter. Ironically, it was the Oilers who helped put the Bengals in the playoffs the previous week. Houston beat Pittsburgh 34-14 in its Sunday night regular-season finale, allowing Cincinnati to win the AFC Central Division tiebreaker (the Bengals, Oilers and Steelers all had finished 9-7).

SCORE BY PERIODS	1	2	3	4	OT	PTS.
Houston	0	0	7	7	_	14
Cincinnati	10	10	14	7	_	41
TEAM — SCORING PLAY	•				QTI	RLEFT
Cin. — Woods 1 run (Breech kick)					1-8:36
Cin. — Breech 27 field goal	·					1-1:10
Cin. — Green 2 pass from Esiaso	n (Breech	kick)				2-9:18
Cin. — Breech 30 field goal						
Cin. — Ball 3 run (Breech kick)						3-11:34
Cin. — Esiason 10 run (Breech ki	ck)					3-11:09
Hou. — Givins 16 pass from Carls						
Cin. — Kattus 9 pass from Esiaso	n (Breech	kick)				4-14:09
Hou. — Givins 5 pass from Carlso	n (Ġarcia k	(ick)				4-6:59
Missed FGs: None. Attenda	ance: 60),012. Ti	me: 3:05	j.		
TEAM STATISTICS				HOI	J.	CIN.
First days as					2	0.4

Total net yards	CIN.
Total net yards	24
Total net yards	1-13
	349
	187
Net vards passing	162
Pass attempts-completions-interceptions	5-0
	0-0
Punts-average 6-42.6 3-4	15.0
Punt returns-yards1-19	3-42
Kickoff returns-vards 6-114	3-58
Penalties-yards	1-40
Fumbles-lost	1-0
Time of possession	9:45

RUSHING										
HOU.	ATT	YDS	LG	TD	CIN.	ATT	YDS	LG	TD	
Pinkett	5	43	16	0	Esiason	5	57	14	1	
Carlson	4	22	12	0	Green	11	55	12	0	
White	4	2	5	0	Ball	7	33	14	1	
					Brooks	6	17	14	0	
					Jennings	6	16	10	0	
					Woods	6	11	4	1	
					Wilhelm	3	-2	0	0	
TOTALS	13	67	16	0	TOTALS	44	187	14	3	
				PAS	SING					

CMD VDC TD I

165 23

16

TOTALS

HOU.	AII	CMP	YDS	ו-טו	CIN.	AII	CMP	YDS	ו-טו			
Carlson	33	16	165	2-1	Esiason Wilhelm	20 5	14 1	150 12	2-0 0-0			
TOTALS	33	16	165	2-1	TOTALS	25	15	162	2-0			
RECEIVING												
HOU.	NO	YDS	LG	TD	CIN.	NO	YDS	LG	TD			
Givins	6	60	16t	2	Holman	2	51	46	0			
Harris	4	37	17	0	McGee	2	23	19	0			
Jeffires	2	33	23	0	Kattus	2	19	10	1			
Duncan	1	15	15	0	Green	2	15	13	1			
Pinkett	1	10	10	0	Jennings	2	15	12	0			
Hill	1	5	5	0	Brown	2	14	9	0			
White	1	5	5	0	Woods	2	13	9	0			
					Rarher	1	12	12	Λ			

2 **DEFENSE**

TOTALS

Houston (press box stats) — **ST-AT-TT**: Kinard 8-4-12, McDowell 7-0-7, Grimsley 4-3-7, Lathon 6-0-6, Dishman 4-1-5, Childress 4-0-4, Meads 3-0-3, Allen 2-0-2, Fuller 2-0-2, S.Jones 2-0-2, D.Smith 2-0-2, Maggs 1-0-1, A.Smith 1-0-1, E.Johnson 0-1-1, R.Johnson 0-1-1. **SKS.-YDS.**: None. **INT.-YDS.**: None. **PD**: McDowell 2, Kinard 1, Lathon 1. **FF**: None. FR-YDS.: None.

Cincinnati (press box stats) — ST-AT-TT: Thomas 6-1-7, Bussey 5-0-5, Grant 3-1-4, Francis 3-0-3, Jones 2-1-3, Krumrie 2-1-3, Fulcher 0-3-3, Billups 2-0-2, Carter 1-0-1. SKS.-YDS.: (team) 1-6. INT.-YDS.: Fulcher 1-43. PD: Fulcher 2, Grant 2, Billups 1, Francis 1, Jones 1. FF: None. FR-YDS.: Francis 1-0.

1990 SEASON

AFC DIVISIONAL PLAYOFF

L.A. Raiders 20, Cincinnati Bengals 10 Sunday, Jan. 13, 1991 at Los Angeles Coliseum

Los Angeles QB Jay Schroeder, who would join the Bengals as a free agent in 1993, threw two TD passes to help the Raiders defeat Cincinnati and advance to the AFC Championship game. Cincinnati scored first on Jim Breech's 27-yard FG in the second quarter, but Schroeder hit WR Mervyn Fernandez with a 13-yard scoring strike to give Los Angeles a 7-3 halftime lead. The Raiders increased their lead to 10-3 on K Jeff Jaeger's 49-yard FG in the third quarter, and put the game away with 10 unanswered fourth-quarter points on a 41-yard Schroeder pass to TE Ethan Horton and a 25-yard Jaeger FG. The Raiders rushed for 235 yards, including 140 on 21 carries by RB Marcus Allen. DE Greg Townsend had three of the Raiders' four sacks. Raiders RB Bo Jackson, a popular twosport professional athlete who also played Major League Baseball, rushed for 77 yards on six carries. This game, however, is best remembered by many as the contest that ended Jackson's NFL career. He suffered a hip injury on a tackle by Cincinnati LB Kevin Walker in the third quarter and, though the injury was not considered particularly severe at the time, Jackson never fully recovered to play in the NFL again.

		-				
SCORE BY PERIODS	1	2	3	4	OT	PTS.
CincinnatiL.A. Raiders		3 7	0 3	7 10	=	10 20
TEAM — SCORING PLAY					QTF	RLEFT
Cin. — Breech 27 field goal						
LARaid. — Fernandez 13 pass from S						
LARaid. — Jaeger 49 field goal						3-5:41
Cin. — Jennings 8 pass from Esia	son (Bre	ech kick)				4-11:49
LARaid. — Horton 41 pass from Schro	eder (Ja	eger kick)				4-8:52
LARaid. — Jaeger 25 field goal						4-0:19
Missed FGs: None. Attendar	nce: 92	,045. Ti r	ne: 2:3	5.		

TEAM STATISTICS	CIN.	LARaid.
First downs	12	20
Third down conversions-attempts	5-12	5-11
Total net yards	182	389
Net yards rushing	124	235
Net yards passing	58	154
Pass attempts-completions-interceptions	15-8-0	21-11-1
Sacks against-yards lost	4-46	3-18
Punts-average	5-51.6	2-39.5
Punt returns-yards	0-0	3-40
Kickoff returns-vards	4-82	1-18
Penalties-yards	1-5	0-0
Fumbles-lost	1-0	0-0
Time of possession	28:17	31:43

RUSHING

Koomino										
CIN.	ATT	YDS	LG	TD	LARaid.	ATT	YDS	LG	TD	
Woods	11	73	18	0	Allen	21	140	20	0	
Brooks	11	26	5	0	Jackson	6	77	34	0	
Ball	5	14	6	0	Smith	5	18	5	0	
Esiason	2	11	8	0						
TOTALS	29	124	18	0	TOTALS	32	235	34	0	
PASSING										
CIN.	ATT	CMP	YDS	TD-I	LARaid.	ATT	CMP	YDS	TD-I	
Esiason	15	8	104	1-0	Schroeder	21	11	172	2-1	
TOTALS	15	8	104	1-0	TOTALS	21	11	172	2-1	
			ı	RECE	EIVING					
CIN.	NO	YDS	LG	TD	LARaid.	NO	YDS	LG	TD	
Holman	2	51	40	0	Horton	4	77	41t	1	
Brown	2	18	15	0	T.Brown	3	42	26	0	
Brooks	1	22	22	0	Fernandez	2	24	13t	1	

DEFENSE

Allen

Smith

TOTALS

24

2

5 5 0

172 41t

11

8t

5 0

0 0 0

8 104 40

Cincinnati (press box stats) — ST-AT-TT: Bussey 7-0-7, Fulcher 5-1-6, Grant 4-1-5, Walker 4-1-5, Zander 4-1-5, Francis 3-2-5, Krumrie 4-0-4, McClendon 3-1-4, White 3-0-3, Billups 2-0-2, Thomas 2-0-2, Wilcots 1-1-2, Buck 1-0-1, Jones 1-0-1. SKS.-YDS.: Zander 1-10, Grant 1-5, Buck 1-3. INT.-YDS.: Fulcher 1-11. PD: Fulcher 2, Thomas 1, Wilcots 1, Zander 1. FF: None. FR-YDS.: None.

L.A. Raiders (press box stats) — ST-AT-TT: Ellison 10-1-11, Benson 5-4-9, Golic 5-4-9, Anderson 3-3-6, Harden 4-1-5, Townsend 4-0-4, Davis 3-1-4, McDaniel 3-0-3, Gordon 1-1-2, Robinson 1-0-1, Washington 0-1-1. SKS.-YDS.: Townsend 3-1-2-4, 10 INT. YDS: None PD: Anderson 1, Page 1, 11 Ellison, EF: None EP-YDS: 36, Long 1-10. INT.-YDS.: None. PD: Anderson 1, Benson 1, Ellison. FF: None. FR-YDS.:

2

Jennings

Woods

McGee

TOTALS

AMB MBA

162 46 **SCORE BY PERIODS**

2005 SEASON

AFC WILD CARD PLAYOFF

Pittsburgh Steelers 31, Cincinnati Bengals 17 Sunday, Jan. 8, 2006 at Paul Brown Stadium

The atmosphere was super-charged at Paul Brown Stadium as the AFC North Champion Bengals made their first postseason appearance in 15 years. But Cincinnati was dealt a devastating blow on its second offensive play, as QB Carson Palmer was lost to a serious knee injury while completing his first NFL postseason pass — a club postseason-record 66 yards to WR Chris Henry. Backup QB Jon Kitna took over for Palmer and helped Cincinnati earn a 17-14 halftime lead, but Pittsburgh owned the second half. The Bengals' offense had just six first downs and 105 net yards in the final two periods and failed to score another point. The Steelers used a botched snap on a Bengals FG attempt and two INTs thrown by Kitna to control the second half and claim the first-ever postseason meeting between the divisional rivals. Pittsburgh, which finished second to the Bengals in the AFC North and entered the playoffs as No. 6-seeded Wild Card, went on to win Super Bowl XL.

			_	•		• • •	
	ourgh						
Cinci	nnati	10	7	0	0	_	17
TE#	AM — SCORING PLAY					QTF	RLEFT
	— S.Graham 23 field goal						
	 R.Johnson 20 run (S.Graha 						
	 — W.Parker 19 pass from B.R 						
	 T.Houshmandzadeh 7 pass 						
	 H.Ward 5 pass from B.Roef 						
	J.Bettis 5 run (J.Reed kick)						
	— C.Wilson 43 pass from B.R						
Pitt.	J.Reed 21 field goal						4-10:29

Missed FGs: None. Attendance: 65,870. Time: 3:03.

TEAM STATISTICS PITT.	CIN.
First downs	19
Third down conversions-attempts	9-16
Total net yards	327
Net yards rushing	84
Net yards passing	243
Pass attempts-completions-interceptions21-14-0	41-25-2
Sacks against-yards lost	4-20
Punts-average	3-43.7
Punt returns-yards2-21	2-15
Kickoff returns-yards4-94	6-127
Penalties-yards	7-90
Fumbles-lost0-0	2-0
Time of possession	31:03

	RUSHING										
PITT.	ATT	YDS	LG	TD	CIN.	ATT	YDS	LG	TD		
J.Bettis	10	52	25	1	R.Johnson	13	56	20t	1		
V.Haynes	3	46	26	0	J.Kitna	4	25	12	0		
W.Parker	16	38	7	0	C.Perry	2	3	2	0		
A.Randle El	1	5	5	0	K.Larson	1	0	0	0		
B.Roethlisberger	4	3	6	0							
TOTALS	34	144	26	1	TOTALS	20	84	20t	1		

				-									
	PASSING												
PITT.	ATT	CMP	YDS	TD-I	CIN.	ATT	CMP	YDS	TD-I				
B.Roethlisberger	19	14	208	3-0	J.Kitna	40	24	197	1-2				
J.Bettis	1	0	0	0-0	C.Palmer	1	1	66	0-0				
A.Randle El	_1	0	0	0-0									
TOTALS	21	14	208	3-0	TOTALS	41	25	263	1-2				
RECEIVING													
PITT.	NO	YDS	LG	TD	CIN.	NO	YDS	LG	TD				
C.Wilson	3	104	54	1	C.Perry	6	11	6	0				
W.Parker	3	41	19t	1	K.Walter	5	73	24	0				
H.Miller	2	15	9	0	C.Johnson	4	59	24	0				
A.Randle El	2	15	15	0	T.Houshmandz	adeh 4	25	8	1				
H.Ward	2	10	5t	1	R.Johnson	2	14	11	0				
V.Haynes	1	14	14	0	M.Schobel	2	11	8	0				
J.Tuman	1	9	9	0	C.Henry	1	66	66	0				

DEFENSE

TOTALS

14

208

R.Kelly

TOTALS

25

263 66

Pittsburgh (press box stats) — ST-AT-TT: T.Carter 7-0-7, L.Foote 4-3-7, D.Townsend 5-1-6, T.Polamalu 4-2-6, J.Farrior 3-1-4, C.Haggans 2-2-4, I.Taylor 3-0-3, C.Hope 1-2-3, A.Smith 1-2-3, J.Porter 0-3-3, C.Hampton 2-0-2, C.Hoke 1-1-2, B.McFadden 1-0-1, S.Morey 1-0-1, T.Kirschke 1-0-1, A.Frazier 0-1-1. SKS-YDS.: C.Hoke 1-2, L.Foote 0.5-4.5, C.Haggans 0.5-4.5, T.Polamalu 0.5-2.5, J.Porter 0.5-2.5, (team) 1-4. INT-YDS.: J.Farrior 1-22, T.Polamalu 1-4, C.Hope 0-5. PD: I.Taylor 2, D.Townsend 2, J.Farrior 1, C.Hope 1, T.Polamalu 1.FF: None. FR-YDS.: None.

Cincinnati (press box stats) — ST-AT-TT: D.Pollack 5-3-8, O.Thurman 3-5-8, K.Kaesviharn 4-2-6, I.Ohalete 4-0-4, D.O'Neal 4-0-4, T.James 3-1-4, B.Simmons 3-1-4, J.Smith 3-1-4, R.Geathers 2-0-2, L.Johnson 0-2-2, B.Robinson 1-0-1, R.Bauman 0-1-1, H.Navies 0-1-1, S.Smith 0-1-1. SKS-YDS.: D.Pollack 1-6. INT.-YDS.: None. PD: R.Geathers 1, D.O'Neal 1. FF: None. FR-YDS.: None.

2009 SEASON

AFC WILD CARD PLAYOFF

N.Y. Jets 24, Cincinnati Bengals 14 Saturday, Jan. 9, 2010 at Paul Brown Stadium

In a Wild Card Playoff that was relatively even in most statistical categories, the AFC North Champion Bengals were minus-two in turnover differential and could not hold an early lead against the visiting Jets. Cincinnati led 7-0 after the first quarter, on an 11-yard TD pass from QB Carson Palmer to WR Laveranues Coles, but New York gained a 14-7 halftime lead with two scores in a span of less than six minutes in the second quarter. Possession for the go-ahead TD drive was gained by the Jets on an INT by Pro Bowl CB Darrelle Revis. The Bengals' second-half comeback efforts were crippled by missed FG attempts of 35 and 28 yards by K Shayne Graham. Bengals HB Cedric Benson scored on a 47-yard run in the fourth quarter, and his 169 rushing yards for the game set a Bengals postseason record. The Jets defeated the San Diego Chargers in their Divisional Playoff the following week to advance to the AFC Championship game, where they lost to the Indianapolis Colts.

SCORE BY PERIODS	1	2	3	4	ОТ	PTS.
N.Y. Jets Cincinnati			7 0	3 7	_	24 14
TEAM — SCORING PLAY					QTI	RLEFT
Cin. — L.Coles 11 pass from C.Paln NYJ — S.Greene 39 run (J.Feely kich NYJ — D.Keller 45 pass from M.Sar NYJ — T.Jones 9 run (J.Feely kick). Cin. — C.Benson 47 run (S.Graham NYJ — J.Feely 20 field goal	ck) nchez (c nkick)	J.Feely kick	.)			2-11:52 2-6:19 3-2:18 4-11:04 4-5:47
TEAM STATISTICS				NT.	V I	CINI

TEAM STATISTICS NYJ	CIN.
First downs	18
Third down conversions-attempts3-12	5-14
Total net yards	281
Net yards rushing	171
Net yards passing	110
Pass attempts-completions-interceptions	36-18-1
Sacks against-vards lost	3-36
Punts-average	4-48.0
Punt returns-yards2-26	1-23
Kickoff returns-yards	5-128
Penalties-yards 9-76	6-55
Fumbles-lost 0-0	2-1
Time of possession	26:58

				KU3	HING							
NYJ	ATT	YDS	LG	TD	CIN.	ATT	YDS	LG	TD			
S.Greene	21	135	39t	1	C.Benson	21	169	47t	1			
T.Jones	15	34	9t	1	C.Palmer	1	2	2	0			
B.Smith	2	4	2	0								
M.Sanchez	3	-2	0	0								
TOTALS	41	171	39t	2	TOTALS	22	171	47t	1			
PASSING												
NYJ	ATT	CMP	YDS	TD-I	CIN.	ATT	CMP	YDS	TD-I			
M.Sanchez	15	12	182	1-0	C.Palmer	36	18	146	1-1			
TOTALS	15	12	182	1-0	TOTALS	36	18	146	1-1			
			F	RECE	IVING							
NYJ	NO	YDS	LG	TD	CIN.	NO	YDS	LG	TD			
J.Cotchery	6	67	18	0	L.Coles	6	48	13	1			
D.Keller [*]	3	99	45t	1	Q.Cosby	3	26	14	0			
B.Edwards	2	15	16	0	C.Benson	3	12	5	0			
B.Smith	1	1	1	0	C.Johnson	2	28	19	0			
					A.Caldwell	2	25	13	0			
					R I eonard	2	7	6	Λ			

N.Y. Jets (press box stats) — ST-AT-TT: B.Thomas 7-0-7, S.Ellis 5-1-6, L.Sheppard 5-1-6, B.Scott 2-3-5, D.Harris 3-1-4, C.Pace 3-1-4, J.Leonhard 2-2-4, D.Revis 2-1-3, D.Coleman 2-0-2, D.Lowery 1-1-2, M.Douglas 0-2-2, K.Rhodes 0-2-2, J.Ihedigbo 1-0-1, M.Devito 0-1-1, H.Green 0-1-1, S.Pouha 0-1-1. SKS.-YDS.: J.Leonhard 1-18, S.Ellis 1-10, B.Thomas 1-8. INT.-YDS.: D.Revis 1-20. PD: D.Lowery 2, L. D.Revis 1, B.Scott 1, Sheppard 1, B.Thomas 1. FF: J.Leonhard 1, B.Thomas 1. FR-YDS.: S.Ellis 1-0.

DEFENSE

TOTALS

146

Cincinnati (press box stats) — ST-AT-TT: C.Ndukwe 7-3-10, Dh.Jones 4-3-7, L.Hall 4-2-6, J.Joseph 3-2-5, T.Johnson 2-3-5, J.Fanene 4-0-4, C.Crocker 3-1-4, K.Rivers 3-1-4, B.Johnson 1-3-4, D.Peko 1-3-4, R.Geathers 1-2-3, M.Trent 1-1-2. SKS.-YDS.: None. INT.-YDS.: None. PD: B.Johnson 2. FF: None. FR-YDS.: None.

0

TOTALS

12

182 45t

AFC WILD CARD PLAYOFF

Houston Texans 31, Cincinnati Bengals 10 Saturday, Jan. 7, 2012 at Reliant Stadium

The visiting Bengals set the tone early with a one-yard Cedric Benson TD, a Mike Nugent FG and a strong defensive first half. But big plays would prove to be the difference in the game, and Houston had plenty. With 52 seconds left in the first half, Texans DE J.J. Watt intercepted an Andy Dalton pass and returned it 29 yards for a TD, stirring an alreadyraucous Reliant Stadium crowd. Trailing 17-10 entering the second half, the Bengals briefly kept the game close, but the Texans pulled ahead 24-10 when WR Andre Johnson scored on a 40-yard reception with 1:08 left in the third quarter. With 5:15 left in the contest, Texans RB Arian Foster, who had a game-high 152 rushing yards, ran 42 yards down the right sideline for a TD that completed the scoring. Bengals QB and Houston area native Andy Dalton passed 27-for-42 for 257 yards, but had three INTs. Houston advanced to the divisional round of the playoffs with the win, but lost to the Baltimore Ravens in that game,

20-13.						
SCORE BY PERIODS	1	2	3	4	ОТ	PTS.
Cincinnati		3 10	0 7	0 7	=	10 31
TEAM — SCORING PLAY					QTI	RLEFT
Cin. — C.Benson 1 run (M.Nugent k Hou. — A.Foster 8 run (N.Rackers ki Cin. — M.Nugent 37 field goal Hou. — N.Rackers 39 field goal Hou. — J.Watt 29 interception return Hou. — A.Johnson 40 pass from T.Y. Hou. — A.Foster 42 run (N.Rackers Missed FGs: M.Nugent (50WR).	(N.Rac ates (N kick)	kers kick) . Rackers k	rick)			1-4:57 2-7:09 2-1:48 2-0:52 3-1:08
TEAM STATISTICS				С	IN.	HOU.

TEAM STATISTICS	CIN.	HOU.							
First downs	21	19							
Third down conversions-attempts		6-12							
Total net yards		340							
Net yards rushing		188							
Net yards passing		152							
Pass attempts-completions-interceptions		20-11-0							
Sacks against-yards lost	4-33	2-7							
Punts-average	3-48.3	5-50.2							
Punt returns-yards	3-20	3-12							
Kickoff returns-yards	1-22	0-0							
Penalties-yards	3-25	5-87							
Fumbles-lost		0-0							
Time of possession	30:17	29:43							
RUSHING									

CIN.	ATT	YDS	LG	TD	HOU.	ATT	YDS	LG	TD		
B.Leonard	3	34	19	0	A.Foster	24	153	42t	2		
A.Dalton	3	17	15	0	B.Tate	9	37	9	0		
C.Benson	7	14	7	1	J.Casey	1	0	0	0		
B.Scott	6	11	4	0	T.Yates	1	-2	-2	0		
TOTALS	19	76	19	1	TOTALS	35	188	42t	2		
PASSING											
CIN.	ATT	CMP	YDS	TD-I	HOU.	ATT	CMP	YDS	TD-I		
A.Dalton	42	27	257	0-3	T.Yates	20	11	159	1-0		
TOTALS	42	27	257	0-3	TOTALS	20	11	159	1-0		
			F	RECE	IVING						
CIN.	NO	YDS	LG	TD	HOU.	NO	YDS	LG	TD		
B.Leonard	6	36	16	0	A.Johnson	5	90	40t	1		
A.Green	5	47	21	0	A.Foster	3	29	15	0		
J.Gresham	5	46	16	0	O.Daniels	2	29	21	0		
J.Simpson	3	33	16	0	K.Walter	1	11	11	0		

•											
B.Leonard	6	36	16	0	A.Johnson	5	90	40t			
A.Green	5	47	21	0	A.Foster	3	29	15			
J.Gresham	5	46	16	0	O.Daniels	2	29	21			
J.Simpson	3	33	16	0	K.Walter	1	11	11			
B.Scott	3	29	11	0							
R.Whalen	2	24	20	0							
D.Lee	1	36	36	0							
A.Hawkins	1	8	8	0							
C.Benson	1	-2	-2	0							
TOTALS	27	257	36	0	TOTALS	11	159	40t			
DEFENSE											

Cincinnati (press box stats) — ST-AT-TT: T.Howard 6-0-6, J.Fanene 5-1-6, R.Nelson 5-1-6, M.Lawson 4-1-5, A.Jones 4-0-4, D.Peko 4-0-4, G.Atkins 3-1-4, N.Clements 3-0-3, R.Geathers 2-1-3, R.Maualuga 1-2-3, C.Crocker 2-0-2, K.Jennings 2-0-

N.Clements 3-0-3, R.Geathers 2-1-3, R.Maualuga 1-2-3, C.Crocker 2-0-2, K.Jennings 2-0-2, F.Rucker 1-1-2, C.Dunlap 1-0-1, D.Skuta 1-0-1. SKS.-YDS.: R.Nelson 1-7, G.Akins 1-0. INT.-YDS.: None. PD: N.Clements 1, C.Crocker 1, J.Fanene 1. FF: None. FR-YDS.: None. Houston (press box stats) — ST-AT-TT: B.Cushing 5-3-8, D.Manning 5-2-7, J.Joseph 6-0-6, A.Smith 5-0-5, G.Quin 4-1-5, J.Allen 3-2-5, B.Reed 3-2-5, K.Jackson 3-1-4, E.Mitchell 3-1-4, D.Ryans 2-2-4, C.Barwin 3-0-3, S.Cody 1-2-3, J.Watt 2-0-2, T.Jamison 1-1-2, Q.Demps 1-0-1, T.Dobbins 1-0-1. SKS.-YDS.: E.Mitchell 1-9, B.Reed 1-9, A.Smith 1-8, J.Watt 1-7. INT.-YDS.: J.Watt 1-29, D.Manning 1-0, J.Joseph 1-(-1). PD: J.Joseph 2, BMC(2in 2, J.Mallen 1, T. Jamison 1, D.Manning 1-6, J.Joseph 1-(-1). PD: J.Doseph 2, BMC(2in 2, J.Mallen 1, T. Jamison 1, D.Manning 1-6, Mitchell 1, J. Watt 1, FF: None FR-B.McCain 2, J.Allen 1, T.Jamison 1, D.Manning 1, E.Mitchell 1, J. Watt 1. FF: None. FR-YDS.: None.

2012 SEASON

AFC WILD CARD PLAYOFF

Houston Texans 19, Cincinnati Bengals 13 Sunday, Jan. 5, 2013 at Reliant Stadium

The Bengals were outgained 420-198 and had only 21:11 possession time, but they hung in against the favored Texans on the strength of a defensive TD and excellent defense in the red zone. Cincinnati had a first down at the Houston 35 with 3:40 to play, looking for a TD for the lead, but the offense could get no farther, and Houston ran out the clock after Cincinnati surrendered the ball on downs. The Bengals got their lone TD on a 21-yard Leon Hall INT return in the second quarter, a play that gave Cincinnati a 7-6 lead. The defense overall was in a bend-but-not-break mode, allowing four red-zone penetrations but forcing the Texans to settle for one TD and three FGs. Houston RB Arian Foster was the day's outstanding individual performer, rushing for 140 yards on 32 carries.

OCCINE DI I EINIODO		_	•	7	٠.	
Cincinnati		7	3	3	_	13
Houston	3	6	7	3	_	19
TEAM — SCORING PLAY	Y				QT	RLEFT
Hou. — S.Graham 48 field goal						1-7:49
Hou — S Graham 27 field goal						2-13:07
Cin. — L.Hall 21 interception retu	ırn (J.Brown	kick)				2-9:30
Hou. — S.Graham 22 field goal						2-2:19
Hou. — A.Foster 1 run (S.Grahan	n kick)					.3-10:31
Cin. — J.Brown 34 field goal						3-7:48
Hou. — S.Graham 24 field goal						.4-14:17
Cin. — J.Brown 47 field goal						4-9:03
Missed FGs: None. Attend	lance: 71,	738. Tir	ne: 3:03	3.		
TEAM STATISTICS				CII	N.	HOU.

TEAM STATISTICS	CIN.	HOU.
First downs	12	24
Third down conversions-attempts	0-9	8-17
Total net yards	198	420
Net yards rushing	80	158
Net yards passing		262
Pass attempts-completions-interceptions	30-14-1	38-29-1
Sacks against-yards lost	2-9	0-0
Punts-average	5-46.6	3-42.0
Punt returns-yards	3-12	2-14
Kickoff returns-yards	6-156	2-47
Penalties-yards	5-51	7-55
Fumbles-lost	1-0	0-0
Time of possession	21:11	38:49
DIISHING		

CIN.	ATT	YDS	LG	TD	HOU.	ATT	YDS	LG	TD			
B.Green-Ellis	11	63	29	0	A.Foster	32	140	17	1			
A.Dalton	4	15	12	0	K.Martin	1	16	16	0			
B.Leonard	1	2	2	0	M.Schaub	4	1	2	0			
					B.Tate	2	1	1	0			
TOTALS	16	80	29	0	TOTALS	39	158	17	1			
PASSING												
CIN.	ATT	CMP	YDS	TD-I	HOU.	ATT	CMP	YDS	TD-I			
A Dalton	30	14	127	0-1	M Schaub	38	29	262	0-1			

TOTALS

29 262

0-1

38

14 127 0-1

RECEIVING													
	CIN.	NO	YDS	LG	TD	HOU.	NO	YDS	LG	TD			
	A.Green	5	80	45	0	O.Daniels	9	91	19	0			
	M.Jones	3	34	15	0	A.Foster	8	34	13	0			
	A.Hawkins	2	15	8	0	A.Johnson	4	62	22	0			
	J.Gresham	2	7	6	0	K.Walter	4	26	12	0			
	B.Green-Ellis	2	-9	-3	0	G.Graham	3	29	20	0			
						J.Casey	1	20	20	0			
	TOTALS	14	127	45	0	TOTALS	29	262	22	0			
	DEFENSE												

Cincinnati (press box stats) — ST-AT-TT: R.Nelson 9-1-10, R.Maualuga 6-4-10,

Cincinnati (press box stats) — SI-AI-II: R.Nelson 9-1-10, R.Maualuga 6-4-10, N.Clements 8-1-9, T.Newman 7-0-7, V.Burfict 42-6, L.Hall 4-0-4, P.Sims 4-0-4, D.Peko 3-1-4, R.Geathers 2-2-4, C.Dunlap 2-1-3, G.Atkins 1-2-3, M.Lawson 2-0-2, M.Johnson 1-1-2, E.Lamur 1-1-2, A.Jones 1-0-1, D.Skuta 1-0-1, W.Gilberry 0-1-1. SKS-YDS.: None. INT.-YDS.: L.Hall 1-21. PD: L.Hall 1, A.Jones 1, T.Newman 1. FF: None. FR-YDS.: None. Houston (press box stats) — ST-AT-TT: J.Joseph 5-0-5, J.Watt 5-0-5, B.James 4-0-4, S.Keo 2-2-4, B.Reed 3-0-3, C.Barwin 2-0-2, K.Jackson 2-0-2, G.Quin 2-0-2, A.Smith 2-0-2, B.Harris 1-0-1, D.Manning 1-0-1, E.Mitchell 1-0-1, B.Ruud 1-0-1. SKS-YDS.: J.Watt 1-9, B.Reed 1-0. INT.-YDS.: J.Joseph 1-14. PD: G.Quin 3, K.Jackson 2, J.Joseph 2, IMM14 2, C.Reavin 1, B.Harris 1, EF-None, FR-YDS: None. J.Watt 2, C.Barwin 1, B.Harris 1. FF: None. FR-YDS.: None.

TOTALS

30

AFC WILD CARD PLAYOFF

San Diego Chargers 27, Cincinnati Bengals 10 Sunday, Jan. 5, 2014 at Paul Brown Stadium

The AFC North Division champion Bengals piled up a 439-318 yardage edge in their Wild Card playoff vs. San Diego, but the Chargers won with relative ease while posting a plus-four edge in turnover differential (four takeaways, no giveaways). The Bengals held a 10-7 halftime lead, but San Diego went ahead on an 80-yard TD drive on its first possession of the third quarter. The Chargers added a third-quarter FG after Bengals QB Andy Dalton lost a fumble, and the Chargers tacked on a fourth-quarter TD following an INT. The Bengals' lone TD came on a four-yard second-quarter pass from Dalton to TE Jermaine Gresham. WR Marvin Jones set a Bengals postseason record with 130 receiving vards, topping a former mark of 120 by Cris Collinsworth, and Dalton's 334 passing yards were second-most in Bengals postseason annals. The Chargers, a Wild Card playoff entry, advanced to a Divisional round game at New England.

SCORE BY PERIODS	1	2	3	4	OT	PTS.		
San Diego	7	0	10	10	_	27		
Cincinnati		10	0	0	_	10		
TEAM — SCORING PLAY					QTF	RLEFT		
S.D. — D.Woodhead 5 run (N.Novak	D. — D.Woodhead 5 run (N.Novak kick)							
Cin. — J.Gresham 4 pass from A.Dalton (M.Nugent kick)						. 2-5:59		
Cin. — M.Nugent 46 field goal						. 2-0:00		
S.D. — L.Green 4 pass from P.River	s (N.No	vak kick)				. 3-6:46		
S.D. — N.Novak 25 field goal						. 3-2:00		
S.D. — N.Novak 23 field goal						4-14:16		
S.D. — R.Brown 58 run (Ň.Novak kid	ck)					. 4-2:17		

Missed FGs: None. Attendance: 62,277. Time: 3:10.

TEAM STATISTICS S.D.	CIN.
First downs	27
Third down conversions-attempts	3-12
Total net yards	439
Net yards rushing	113
Net vards passing	326
Pass attempts-completions-interceptions	51-29-2
Sacks against-vards lost 1-6	3-8
Punts-average 6-43.2	3-39.3
Punt returns-yards	3-6
Kickoff returns-yards	6-151
Penalties-vards 5-28	4-38
Fumbles-lost0-0	3-2
Time of possession	30:32

RUSHING S.D. YDS LG CIN YDS TD ATI TD ATT LG R.Brown 8 77 58t G Bernard 12 45 0 12 15 13 8 D.Woodhead 54 9 B.Green-Ellis 42 12 0 52 8 12 0 R.Mathews 0 A.Dalton 5 26 9 Õ E.Royal P.Rivers 4 2 0 L.McClain 0 n TOTALS 25 0 TOTALS 196 58t 113 12

PASSING												
S.D.	ATT	CMP	YDS	TD-I	CIN.	ATT	CMP	YDS	TD-I			
P.Rivers	16	12	128	1-0	A.Dalton	51	29	334	1-2			
TOTALS	16	12	128	1-0	TOTALS	51	29	334	1-2			
	RECEIVING											

RECEIVING										
S.D.	NO	YDS	LG	TD	CIN.	NO	YDS	LG	TD	
L.Green	3	34	22	1	M.Jones	8	130	49	0	
K.Allen	2	21	12	0	G.Bernard	7	73	17	0	
D.Woodhead	2	14	11	0	J.Gresham	7	64	13	1	
R.Mathews	2	12	9	0	A.Green	3	34	14	0	
E.Royal	1	33	33	0	A.Hawkins	3	20	10	0	
R.Brown	1	9	9	0	M.Sanu	1	13	13	0	
A.Gates	1	5	5	0						
TOTALS	12	128	33	1	TOTALS	29	334	49	1	

DEFENSE

San Diego (press box stats) — ST-AT-TT: D.Butler 9-3-12, M.Te'o 3-4-7, J.Addae 4-1-5, M.Gilchrist 3-2-5, J.Johnson 3-2-5, C.Liuget 3-2-5, R.Walker 3-2-5, E.Weddle 3-2-5, S.Wright 3-2-5, M.Ingram 0-3-3, R.Marshall 2-0-2, C.Thomas 2-0-2, D.Stuckey 1-1-2, L.Guy 1-0-1, K.Reyes 0-1-1. SKS.-YDS.: J.Johnson 1-4, C.Thomas 1-3, C.Liuget 1-1. INT.-YDS.: S.Wright 1-30, M.Ingram 1-3. PD: D.Stuckey 2, M.Ingram 1, K.Reyes 1, E.Weddle 1, S.Wright 1. FF: D.Butler 1. FR-YDS.: R.Marshall 1-13, J.Addae 1-0. Cincinnati (press box stats) — ST-AT-TT: R.Maualuga 12-3-15, A.Jones 7-0-7, V.Burfict 2-5-7, B.Thompson 3-2-5, R.Nelson 4-0-4, C.Dunlap 2-2-4, J.Harrison 3-0-3, W.Gilberry 2-1-3, G.Iloka 2-0-2, D.Kirkpatrick 2-0-2, D.Peko 2-0-2, C.Crocker 1-1-2, M.Johnson 1-0-1. SKS.-YDS: V.Burfict 0.5-3, C.Crocker 0.5-3. INT.-YDS:: None. PD: None. FF: None. FR-YDS: None.

None. FF: None. FR-YDS.: None.

2014 SEASON

AFC WILD CARD PLAYOFF

Indianapolis Colts 26, Cincinnati Bengals 10 Sunday, Jan. 4, 2015 at Lucas Oil Stadium

Significantly depleted in their receiving corps, the Bengals were no match for the AFC South champion Colts. Indianapolis QB Andrew Luck passed for 376 yards, re-setting a Bengals opponent playoff record previously held by QB Joe Montana from Super Bowl XXIII (357). The Colts totaled 482 yards to Cincinnati's 254. The Bengals moved the ball well on their first two possessions and were tied 7-7 late in the first quarter, after a 74-yard TD drive. At halftime, Cincinnati trailed by only 13-10, thanks to a 57-yard Mike Nugent FG near the end of the second quarter. The 57-yarder was a Bengals postseason record by 10 yards and topped by two yards the team regular-season record of 55 that Nugent shared with K Chris Bahr. But the Bengals managed only 98 net yards and no points in the second half, while the Colts struck for a Luck 36-yard TD pass and two FGs by K Adam Vinatieri. The Bengals played without their top two leaders in receptions - WR A.J. Green (concussion) and TE Jermaine Gresham (back strain).

SCORE BY PERIODS	1	2	3	4	OT	PTS.
Cincinnati	7	3	0	0	_	10
Indianapolis	7	6	10	3	_	26
TEAM — SCORING PLAY					QTF	RLEFT
Ind. —D.Herron 2 run (A.Vinatieri kick						
Cin. —J.Hill 1 run (M.Nugent kick)	, 					1-1:28
Ind. —A.Vinatieri 38 field goal						2-12:41
Ind. —A.Vinatieri 29 field goal						
Cin. —M.Nugent 57 field goal						2-0:10
Ind. —D.Moncrief 36 pass from A.Luc	k (A.Vina	tieri kick)				3-7:48
Ind. —A.Vinatieri 22 field goal						3-1:31
Ind. —A.Vinatieri 53 field goal						4-11:31
Missad ECs. None Attender	62	20F T:	2.00			

Missed FGs: None. Attendance: 63,385. Time: 3:06.

TEAM STATISTICS CIN.	IND.
First downs	22
Third down conversions-attempts	6-14
Total net yards	482
Net yards rushing110	114
Net yards passing144	368
Pass attempts-completions-interceptions	44-31-0
Sacks against-yards lost	1-8
Punts-average	4-51.5
Punt returns-yards2-20	5-35
Kickoff returns-yards	3-76
Penalties-yards6-45	9-66
Fumbles-lost 1-1	2-1
Time of possession	34:10

RUSHING											
CIN.	ATT	YDS	LG	TD	IND.	ATT	YDS	LG	TD		
J.Hill	13	47	18	1	D.Herron	12	56	27	1		
A.Dalton	4	34	16	0	Z.Tipton	11	40	11	0		
R.Burkhead	1	23	23	0	A.Luck	2	18	18	0		
G.Bernard	3	6	6	0							
TOTALS	21	110	23	1	TOTALS	25	114	27	1		
	PASSING										
CIN.	ATT	CMP	YDS	TD-I	IND.	ATT	CMP	YDS	TD-I		
A.Dalton	35	18	155	0-0	A.Luck	44	31	376	1-0		
TOTALS	35	18	155	0-0	Z IATOT	11	31	376	1_0		

TOTALS	35	18	155	0-0	TOTALS	44	31	3/6	1-0			
RECEIVING												
CIN.	NO	YDS	LG	TD	IND.	NO	YDS	LG	TD			
G.Bernard R.Hewitt R.Burkhead M.Sanu K.Brock	8 3 3 1	46 37 34 31 7	13 14 26 11 7	0 0 0 0	D.Herron T.Hilton H.Nicks D.Moncrief D.Allen J.Doyle C.Fleener R.Wayne Z.Tipton	10 6 3 3 3 1 1	85 103 59 54 30 9 18 12 6	18 30 45 36t 12 4 18 12 6	0 0 0 1 0 0 0 0			
TOTALS	18	155	26	0	TOTALS	31	376	45	1			

DEFENSE

Cincinnati (press box stats) — ST-AT-TT: V.Rey 5-6-11, E.Lamur 6-0-6, A.Jones 4-2-6, R.Nelson 4-1-5, M.Flowers 3-2-5, G.Iloka 2-3-5, B.Thompson 2-2-4, T.Newman 3-0-3, G.Atkins 2-1-3, D.Kirkpatrick 2-1-3, D.Peko 1-2-3, D.Dennard 2-0-2, R.Maualuga 2-0-2, C.Dunlap 1-1-2, L.Hall 1-1-2, W.Gilberry 0-2-2, M.Hunt 0-2-2. SKS.-YDS.: G.Atkins 0.5-4, M.Hunt 0.5-4. INT.-YDS.: None. PD: L.Hall 1, D.Kirkpatrick 1, R.Maualuga 1, T.Newman 1. FF: D.Dennard 1, V.Rey 1, FR-YDS.: R.Nelson 1-6.

Fr: D.Dennard 1, V.Rey 1. FR-YDS.: R.Nelson 1-6.

Indianapolis (press box stats) — ST-AT-TT: J.Freeman 7-8-15, M.Adams 7-2-9,
D.Jackson 2-4-6, V.Davis 4-0-4, L.Landry 1-2-3, G.Toler 2-0-2, E.Walden 2-0-2, D.Butler 11-2, C.Redding 1-1-2, A.Jones 0-2-2, J.Chapman 1-0-1, M.Hughes 1-0-1, R.Jean Francois
0-1-1, J.Newsome 0-1-1. SKS.-YDS.: J.Freeman 1.5-5.5, C.Redding 1-3, R.Jean Francois
0.5-2.5. INT.-YDS.: None. PD: G.Toler 3, C.Redding 2, M.Adams 1, V.Davis 1, D.Jackson 1, E.Walden 1. FF: J.Freeman 1. FR-YDS.: M.Hughes 1-0.

AFC WILD CARD PLAYOFF

Pittsburgh Steelers 18, Cincinnati Bengals 16 Saturday, Jan. 9, 2016 at Paul Brown Stadium

The Bengals rallied from a 15-0 deficit to take a 16-15 lead with 1:50 to play, and Cincinnati had a first down at the Steelers' 26-yard line with 1:36 left. But Pittsburgh recovered a fumble by HB Jeremy Hill on the next Bengals play, and the Steelers drove for a game-winning 37-yard FG at the 0:14 mark, aided by two personal foul penalties against Cincinnati. The Bengals had rallied to take the lead with three fourth-quarter scores — a one-yard TD run by Hill, a 36-yard Mike Nugent FG and a 25-yard TD pass from QB AJ McCarron to WR A.J. Green. McCarron, as he had in the last three regular-season games, was subbing for injured No. 1 QB Andy Dalton. The Bengals had the home field after winning the AFC North Division with a 12-4 record, but the 10-6 Steelers earned a Wild Card berth and advanced to the Divisional playoff round with the win.

SCORE BY PERIODS	1	2	3	4	ОТ	PTS.
Pittsburgh	0	6	9	3	_	18
Cincinnati	0	0	0	16	_	16

	M — SCORING PLAY	QTRLEFT
Pitt.	— C.Boswell 39 field goal	2-2:27
Pitt.	— C.Boswell 30 field goal	2-0:33
Pitt.	— C.Boswell 34 field goal	3-10:09
Pitt.	 M.Bryant 10 pass from B.Roethlisberger (pass failed) 	3-5:02
	J.Hill 1 run (M.Nugent kick)	
Cin.	— M.Nugent 36 field goal	4-5:12
Cin.	A.Green 25 pass from A.McCarron (run failed)	4-1:50
Pitt.	C.Boswell 35 field goal	4-0:14

Missed FGs: None. Attendance: 63,257. Time: 3:41.

TEAM STATISTICS	ITT.	CIN.
First downs	21	19
Third down conversions-attempts	2-13	5-15
Total net yards	369	279
Net vards rushing	167	91
Net yards passing	202	188
Pass attempts-completions-interceptions	20-1	41-23-1
Sacks against-yards lost	4-38	3-24
Punts-average7-	41.9	6-42.5
Punt returns-yards	. 2-8	2-34
Kickoff returns-vards	1-16	2-50
Penalties-yards	-142	8-79
Fumbles-lost	. 2-1	5-3
Time of possession	0:37	29:23

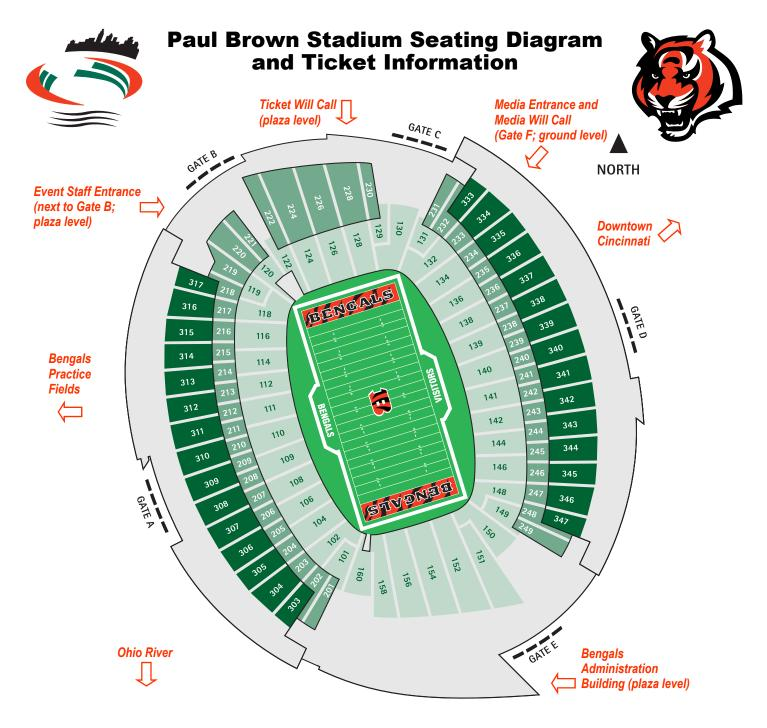
RUSHING										
PITT.	ATT	YDS	LG	TD	CIN.	ATT	YDS	LG	TD	
J.Todman	11	65	25	0	J.Hill	12	50	38	1	
F.Toussaint	17	58	9	0	G.Bernard	6	28	14	0	
M.Bryant	1	44	44	0	A.McCarron R.Burkhead	5 1	9 4	6 4	0	
TOTALS	29	167	44	0	TOTALS	24	91	38	Ĭ	

PASSING									
PITT.	ATT	CMP	YDS	TD-I	CIN.	ATT	CMP	YDS	TD-I
B.Roethlisberger L.Jones	31	18	229	1-0 0-1	A.McCarron	41	23	212	1-1
TOTALS	36	20	240	1-1	TOTALS	41	23	212	1-1

RECEIVING									
PITT.	NO	YDS	LG	TD	CIN.	NO	YDS	LG	TD
A.Brown	7	119	60	0	A.Green	5	71	25t	1
M.Bryant	5	29	10t	1	T.Eifert	5	58	18	0
F.Toussaint	4	60	27	0	M.Jones	4	32	13	0
M.Wheaton	2	23	24	0	J.Hill	3	27	13	0
H.Miller	2	9	5	0	M.Sanu	3	17	8	0
					G.Bernard	2	2	4	0
					R.Burkhead	1	5	5	0
TOTALS	20	240	60	1	TOTALS	23	212	25t	1

DEFENSE

Cincinnati (press box stats) — ST-AT-TT: R.Maualuga 7-3-10, V.Burfict 5-1-6, S.Williams 5-0-5, G.Iloka 4-1-5, M.Johnson 4-1-5, G.Atkins 3-0-3, R.Nelson 3-0-3, D.Smith 3-0-3, D.Kirkpatrick 2-1-3, C.Lewis-Harris 2-1-3, C.Dunlap 1-2-3, L.Hall 2-0-2, A.Jones 1-1-2, V.Rey 1-1-2, W.Clarke 1-0-1, A.Hawk 1-0-1, W.Gilberry 0-1-1, P.Sims 0-1-1. SKS.-YDS.: V.Burfict 1-12, R.Nelson 1-10, G.Atkins 1-5, C.Dunlap 0.5-5.5, P.Sims 0.5-5.5. INT.-YDS.: V.Burfict 1-0. PD: V.Burfict 1, C.Dunlap 1, L.Hall 1, C.Lewis-Harris 1, V.Rey 1, P.Sims 1. FF: V.Burfict 1, S.Williams 1. FR-YDS.: G.Iloka 1-0.



Paul Brown Stadium seats 65,515 for Bengals games. Ticket information is available online by visiting www.bengals.com/tickets. Fans can purchase tickets in any of the following three ways:

- 1) By telephone by contacting the Bengals ticket office at 513-621-TDTD (8383).
- 2) Online by visiting www.bengals.com/tickets or www.ticketmaster.com.
- 3) In person from 9 a.m.-5 p.m. Monday through Friday at the Bengals ticket office, located in the team's administrative offices on the Plaza Level near Gate E on the southeast side of the stadium. On game days, the ticket office is located on the Plaza Level between Gates B and C on the north side of the stadium, opening four hours prior to kickoff for day-of-game ticket purchases.

For information about season tickets, contact the Bengals ticket office at 513-621-TDTD (8383) or visit www.bengals.com/tickets. For information about club seats, private suites and hospitality opportunities, contact the team's premium seat sales department at the same number or visit www.bengals.com/tickets.

Paul Brown Stadium seating elevations are divided into three primary levels. The capacities for those levels are:

SEATING AREA	*NO. OF SEATS
Field Level (light green sections in above diagram).	28,385
Club Level (medium green; includes private suites)	17,800
Canopy Level (dark green)	19,330
17 (3)	65.515

^{*}NOTE: The capacity numbers listed here do not include additional standing room seats in private suites, or wheelchair-accessible seating locations.



CINCINNATI

BENGALS

One Paul Brown Stadium, Cincinnati, Ohio 45202
Administrative Offices: (513) 621-3550 | FAX: (513) 621-3570
Bengals Ticket Hotline: (513) 621-8383 | Toll-free Ticket Hotline: (866) 621-8383

2020 SCHEDULE

Preseason

DAY	DATE	OPPONENT	TV NETWORK	TIME
Sat.	Aug. 15	at Kansas City	Bengals TV	8 p.m.
Fri.	Aug. 21	MINNESOTA	Bengals TV	7 p.m.
Fri.	Aug. 28	at Atlanta	CBS	8 p.m.
Thurs.	Sept. 3	INDIANAPOLIS	Bengals TV	7 p.m.

Regular season

DAY	DATE	OPPONENT	TV NETWORK	TIME
Sun.	Sept. 13	L.A. CHARGERS	CBS	4:05 p.m.
Thurs.	Sept. 17	at Cleveland	NFL Network	8:20 p.m.
Sun.	Sept. 27	at Philadelphia	CBS	1 p.m.
Sun.	Oct. 4	JACKSONVILLE	CBS	1 p.m.
Sun.	Oct. 11	at Baltimore	CBS	*1 p.m.
Sun.	Oct. 18	at Indianapolis	FOX	*1 p.m.
Sun.	Oct. 25	CLEVELAND	CBS	*1 p.m.
Sun.	Nov. 1	TENNESSEE	CBS	*1 p.m.
Sun.	Nov. 8	— BYE —		
Sun.	Nov. 15	at Pittsburgh	FOX	*1 p.m.
Sun.	Nov. 22	at Washington	CBS	*1 p.m.
Sun.	Nov. 29	N.Y. GIANTS	FOX	*1 p.m.
Sun.	Dec. 6	at Miami	CBS	*1 p.m.
Sun.	Dec.13	DALLAS	FOX	*1 p.m.
Mon.	Dec. 21	PITTSBURGH	ESPN	8:15 p.m.
Sun.	Dec. 27	at Houston	CBS	*1 p.m.
Sun.	Jan. 3	BALTIMORE	CBS	*1 p.m.

All times are Eastern.

An asterisk (*) denotes a game subject to flexible scheduling.