# LAS VEGAS RAIDERS

# **WILD CARD PLAYO**



Saturday, January 15, 2022 1:30 PM (PT) Paul Brown Stadium



	SCHEDULE		
REGULAR SEASON (	10-7)		
Mon., Sept. 13	BALTIMORE RAVENS	W, 33-27(OT)	1-0
Sun., Sept. 19	at Pittsburgh Steelers	W, 26-17	2-0
Sun., Sept. 26	MIAMI DOLPHINS	W, 31-28 (OT)	3-0
Mon., Oct. 4	at Los Angeles Chargers	L, 14-28	3-1
Sun., Oct. 10	CHICAGO BEARS	L, 9-20	3-2
Sun., Oct. 17	at Denver Broncos	W, 34-24	4-2
Sun., Oct. 24	<b>PHILADELPHIA EAGLES</b>	W, 33-22	5-2
	BYE WEEK		
Sun., Nov. 7	at New York Giants	L, 16-23	5-3
Sun., Nov. 14	KANSAS CITY CHIEFS	L, 14-41	5-4
Sun., Nov. 21	CINCINNATI BENGALS	L, 13-32	5-5
Thu., Nov. 25	at Dallas Cowboys	W, 36-33 (OT)	6-5
Sun., Dec. 5	WASHINGTON	L,15-17	6-6
Sun., Dec. 12	at Kansas City Chiefs	L, 9-48	6-7
Mon.,Dec. 20	at Cleveland Browns	W, 16-14	7-7
Sun., Dec. 26	<b>DENVER BRONCOS</b>	W, 17-13	8-7
Sun., Jan. 2	at Indianapolis Colts	W, 23-20	9-7
Sun., Jan. 9	LOS ANGELES CHARGERS	W, 35-32(OT)	CBS
POSTSEASON (0-0)			
Sat., Jan. 15	at Cincinnati Bengals	1:30 p.m.	NBC

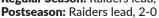
# THE SETTING


Date: Saturday, January 15, 2022

Kickoff: 1:30 p.m. PT

Site: Paul Brown Stadium (2000) Capacity/Surface: 65,535/Synthetic Turf

Regular Season: Raiders lead, 19-12





# **Broadcast Information**

### **TELEVISION**

**NBC** 

Play-by-play: Mike Tirico Color Analyst: Drew Brees Sideline Reporter: Kathryn Tappen

Producer: Rob Hyland



**Westwood One Sports** Play-by-play: Ryan Radtke Color Analyst: Mike Golic Sideline Reporter: Ben Leber **Producer:** Ivan Sokalsky

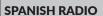


#### **RADIO**

Raiders Radio Network

Flagship: KOMP 92.3 FM "The Rock Station" and KRLV "Raider Nation Radio 920 AM" via Compass Media Network

Play-by-play: Brent Musburger Color Analyst: Lincoln Kennedy



Spanish Flagship: Deportes Vegas 1460 AM (KENO)

Play-by-play: Cristian Echeverria Color Analyst: Harry Ruiz





# RAIDERS IN THE POSTSEASON

On Saturday, the Raiders will play in their first postseason game since Jan. 7, 2017, when they played the Houston Texans in the AFC Wild Card round. The Raiders bring a 25-19 all-time postseason record into the contest, including three Super Bowl titles (Super Bowls XI, XV and XVIII). Against AFC playoff teams, the Raiders are 4-0 vs. Tennessee, 1-2 vs. Kansas City, 0-2 vs. Buffalo, 2-0 vs. Cincinnati, 1-2 vs. New England and 3-3 vs. Pittsburgh in postseason play.

In the 20 seasons since realignment in 2002, the Raiders have won one division title and earned three playoff berths.

Las Vegas QB Derek Carr makes his playoff debut after ranking fifth in passing yards (career-high 4,804) during the 2021 regular season. He became the fourth player with at least 3,000 passing yards in each of his first eight seasons in NFL history and the fifth player to reach 30,000 passing yards (31,700) in his first eight seasons all-time.

Carr has eclipsed 4,000 passing yards in each of the last four seasons and set a franchise record for passing yards (4,804) in 2021.

# **NOTABLE CONNECTIONS**

#### **Pro Connections**

- Bengals **Head Coach Zac Taylor** was an undrafted free agent QB for the Tampa Bay Buccaneers in 2007 when current Raiders Interim Head Coach Rich Bisaccia, defensive coordinator Gus Bradley and running backs coach Tim Berbenich all served on the Bucs coaching staff.
- Bengals offensive coordinator Brian Callahan served as the Raiders quarterback coach in 2018. His father, Bill Callahan, was head coach of the Raiders from 2002-03.
- Bengals offensive line/run game coordinator Frank Pollack served as the Raiders offensive line coach in 2012.

#### College Connections

- Raiders **DT Johnathan Hankins** played three seasons at Ohio State (2011-13).
- Raiders TE Foster Moreau played with Bengals QB Joe Burrow, WR Ja'Marr Chase and DT Tyler Shelvin at LSU in 2018.
- Raiders **DT Solomon Thomas** played with Bengals **WR Tren**ton Irwin at Stanford in 2015.
- Raiders WR Dillon Stoner played with Bengals CB Tre Flowers at Oklahoma State from 2016-17.
- Raiders S Dallin Leavitt played with Bengals CB Jalen Davis at Utah State from 2015-17.
- Raiders P AJ Cole played with Bengals LB Germaine Pratt (2015-18) and DT B.J. Hill (2015-17) at NC State.
- Bengals TE C.J. Uzomah played with Raiders RB Peyton Barber and K Daniel Carlson at Auburn in 2014.
- Bengals **T Jonah Williams** played with Raiders **RB Josh Jacobs** (2016-18) and **G/T Alex Leatherwood** (2017-18) at Alabama.
- Bengals WR Tee Higgins played with Raiders DE Clelin Ferrell (2017-18), WR Hunter Renfrow (2017-18) and G John Simpson (2018-19) at Clemson.

### **Hometown Connections**

- Raiders offensive assistant Taver Johnson is a native of Cincinnati, Ohio, where he coached at Miami (Ohio) from 2000-03 and 2005-06 and at Ohio State from 2007-11 and 2018.
- Raiders tight ends coach Austin King is a native of Cincinnati, Ohio, where he attended Purcell Marian High School and coached at University of Toldeo from 2012-13 and University of Dayton from 2015-19.

# RAIDERS SUPERLATIVES

### **VS. CINCINNATI BENGALS**

#### Team Single-Game Highs/Lows:

**Total Yards:** 604; Nov. 24, 1968 Rushing Yards: 309; Dec. 7, 1969 **Passing Yards:** 396; Nov. 24, 1968

Fewest Total Yards Allowed: 148; Nov. 24, 1968 Fewest Rushing Yards Allowed: 58; Sept. 4, 1983 Fewest Passing Yards Allowed: 44; Nov. 24, 1968

Points Scored: 38, Nov. 24, 1991

Fewest Points Allowed: 0; Nov. 24, 1968 Touchdowns: 5; three times; last: Nov. 24, 1991

### Individual Single-Game Highs:

Pass Attempts: 44, two times; last: Jay Schroeder; Oct. 2, 1988

Pass Completions: 26, Jim Plunkett; Nov. 28, 1982 Passing Yards: 380, Jay Schroeder; Sept. 13, 1992 Passing Touchdowns: 4, Ken Stabler; Dec. 6, 1976

Carries: 31, two times; last: Napoleon Kaufman; Oct. 25, 1998

Rushing Yards: 159, Bo Jackson; Nov. 5, 1989

Rushing Touchdowns: 2, four times; last: Bo Jackson; Nov. 5, 1989 Receptions: 8, four times; last: Ronald Curry; Dec. 10, 2006

Receiving Yards: 147, Willie Gault; Nov. 5, 1989 Receving Touchdowns: 3, Warren Wells; Dec. 7, 1969

Longest Field Goal: 55, Sebastian Janikowski; Nov. 25, 2012

#### INDIVIDUAL LEADERS **RAIDERS BENGALS Passing Yards** Derek Carr..... 4,804 Joe Burrow .....4,631 **Completion Percentage (Min. 30 Attempts)** Joe Burrow......70.4 Derek Carr.....68.4 **Passing Touchdowns** Derek Carr.....23 Justin Herbert .....34 Carries Josh Jacobs .....217 Joe Mixon.....292 Peyton Barber ...... 55 Samaje Perine.....55 Derek Carr..... 40 Joe Burrow.....40 **Rushing Yards** Josh Jacobs.....872 Joe Mixon...... 1,205 Peyton Barber ......212 Samaje Perine ......246 Derek Carr.....108 Joe Burrow.....118 **Rushing Touchdowns** Josh Jacobs .....9 Joe Mixon..... 13 Peyton Barber.....2 Joe Burrow.....2 Marcus Mariota ......1 Samaje Perine .....1 Receptions Hunter Renfrow.....103 Ja'Marr Chase.....81 Darren Waller.....55 Tee Higgins ......74 Tyler Boyd ......67 Josh Jacobs ..... 54 Zay Jones.....47 C.J. Uzomah......49 **Receiving Yards** Hunter Renfrow. 1,038 Ja'Marr Chase.....1,455 Darren Waller......665 Tee Higgins ......1,091 Bryan Edwards ...... 571 Tyler Boyd ..... 828 Zay Jones.....546 C.J. Uzomah ..... 493 **Receiving Touchdowns** Hunter Renfrow.....9 Ja'Marr Chase.....13 Tee Higgins .....6 Foster Moreau.....3 Tyler Boyd .....5 Bryan Edwards.....3 Darren Waller.....2 C.J. Uzomah.....5 Sacks Yannick Ngakoue..10.0 Trey Hendrickson . 14.0 Maxx Crosby......8.0 Sam Hubbard ......7.5 Quinton Jefferson .. 4.5 Larry Ogunjobi......7.0 Solomon Thomas.... 3.5 B.J. Hill.....5.5 D.J. Reader.....2.0 Malcolm Koonce..... 2.0 **Interceptions** Brandon Facyson......1 Logan Wilson.....4 Tre'von Moehrig......1 Mike Hilton.....2 Nate Hobbs.....1 Eli Apple.....2 Casey Hayward.....1 Chidobe Awuzie......2 **Forced Fumbles** Solomon Thomas......2 Vonn Bell ......3 Quinton Jefferson .....2 Trey Hendrickson ...... 3 Yannick Ngakoue......2 Germaine Pratt.....2

Team Rankings									
OFFENSE									
RAIDERS BENGALS									
Category	Category Stats Rank								
Total Offense	363.8	11	<b>Stat</b> 361.						
Rush Offense	95.1	28	102.						
Pass Offense	268.6	6	259.						
Points Per Game	22.0	18	27.	1 7t					
Third-Down Off. %	37.4	22	39.	6 16					
Fourth-Down Off. %		6	65.	.0 3					
Red Zone Off. (TD%)	51.7	27	59.	6 17					
	_	FFFNCI	-						
		EFENSI DERS		ENGALS					
Catacami	Stats	Rank	Stat						
Category		14							
Total Defense Rush Defense	337.2 114.3	14 19	350. 102.						
Pass Defense	222.9	13	102. 248.						
Points Per Game	25.8	26	240.						
Third-Down Def. %		15	41.						
Fourth-Down Def. %		32	38.						
Red Zone Def. (TD%		32	60.	-					
Red Zone Ben (1870	, 01.4	02	00.	7 10					
TEAM									
		DERS	BENGALS						
Category	Stats	Rank	Stat						
Turnover Ratio	-9	27		0 16t					
Penalties	124	31	•	2 2					
Penalty Yards	1,104	32	62	0 1					
(									

# LAST GAME VS. BENGALS

November 21, 2021 - Bengals 32, Raiders 13 Allegiant Stadium, Las Vegas, NV

Team Statistics	<b>BENGALS</b>	<b>RAIDERS</b>
Total Net Yards	288	278
Total Offensive Plays	70	47
Net Yards Rushing		
Total Rushing Plays		
Net Yards Passing		
Attempts-Completions-INTs		
Total First Downs	23	13
Touchdowns		
Field Goals Made-Attempted	4-4	2-2
Third Down Efficiency	8-16-50.0%	1-7-14.3%
Fourth Down Efficiency		
Red Zone Efficiency		
Penalties-Yards		
Time of Possession	37:20	22:40

	1	2	3	4	Total
Cincinnati Bengals	3	7	3	19	32
Las Vegas Raiders	3	3	0	7	13

### **Individual Leaders**

Bengals	Raiders				
Passin	g Yards				
Derek Carr215	Joe Burrow148				
Rushing Yards					
Josh Jacobs37	Joe Mixon 123				
Receiving Yards					
Darren Waller116	Tyler Boyd 49				

# **ALL-TIME SERIES**

Las Vegas Raiders vs. Cincinnati Bengals

Regular Season: Raiders lead, 19-12 Postseason: Raiders lead, 2-0

Raiders at Home: 13-3 Raiders on Road: 6-9

#### **ALL-TIME REGULAR SEASON GAMES**

Date	Location	Winner	Score
10/27/68	Oakland	Raiders	31-10
11/24/68	Cincinnati	Raiders	34-0
11/2/69	Cincinnati	Bengals	31-17
12/7/69	Oakland	Raiders	31-17
9/20/70	Cincinnati	Bengals	31-21
10/24/71	Oakland	Raiders	31-27
11/12/72	Cincinnati	Raiders	20-14
10/20/74	Oakland	Raiders	30-27
10/19/75	Cincinnati	Bengals	14-10
12/6/76	Oakland	Raiders	35-20
11/13/78	Cincinnati	Raiders	34-21
11/9/80	Oakland	Raiders	28-17
11/28/82	Cincinnati	Bengals	31-17
9/4/83	Cincinnati	Raiders	20-10
11/17/85	Los Angeles	Raiders	13-6
10/2/88	Los Angeles	Bengals	45-21
11/5/89	Los Angeles	Raiders	28-7
12/16/90	Los Angeles	Raiders	24-7
11/24/91	Cincinnati	Raiders	38-14
9/13/92	Cincinnati	Bengals	24-21
11/28/93	Cincinnati	Bengals	16-10
11/5/95	Cincinnati	Raiders	20-17
10/25/98	Oakland	Raiders	27-10
9/14/03	Oakland	Raiders	23-20
12/10/06	Cincinnati	Bengals	27-10
11/22/09	Oakland	Raiders	20-17
11/25/12	Cincinnati	Bengals	34-10
9/13/15	Oakland	Bengals	33-13
12/16/18	Cincinnati	Bengals	30-16
11/17/19	Oakland	Raiders	17-10
11/21/21	Las Vegas	Bengals	32-13





# **STANDINGS** W I T Home Road Div. Con. PF PA Streak Last 5

icaiii vv	ъ.		Home	Nuau	DIV.	Con.	FF	FA	Jucan	Last J
y- Cincinnati 10	7	-	5-4	5-3	4-2	8-4	460	376	L1	3-2
x-Pittsburgh 9	7	1	6-2-1	3-5	4-2	7-5	343	398	W2	3-2
Cleveland 8	9	-	6-3	2-6	3-3	5-7	349	371	W1	2-3
Baltimore 8	9	-	5-4	3-5	1-5	5-7	387	392	L6	0-5

# FC West Standings

_	Home	Road	Div.	Con.	PF	PA	Streak	Last 5
5	7-2	5-3	5-1	7-5	480	364	W1	4-1
7	5-4	5-3	3-3	8-4	374	439	W4	4-1
8	5-4	4-4	3-3	6-6	474	459	L1	2-3
10	4-5	3-5	1-5	3-9	335	322	L4	1-4
)	5 7 8	7-2 7 5-4 8 5-4	7-2 5-3 7 <b>5-4 5-3</b> 8 5-4 4-4	7-2 5-3 5-1 7 5-4 5-3 3-3 8 5-4 4-4 3-3	5 7-2 5-3 5-1 7-5 7 5-4 5-3 3-3 8-4 8 5-4 4-4 3-3 6-6	5 7-2 5-3 5-1 7-5 480 7 <b>5-4 5-3 3-3 8-4 374</b> 8 5-4 4-4 3-3 6-6 474	5 7-2 5-3 5-1 7-5 480 364 7 5-4 5-3 3-3 8-4 374 439 8 5-4 4-4 3-3 6-6 474 459	, , , , , , , , , , , , , , , , , , , ,

### ROSTER BREAKDOWN

Oldest Raider: Richie Incognito, 38 (born 07/05/83)

Youngest Raider: Nate Hobbs, 22 (born 06/24/99)

Most Seasons as a Raider: Derek Carr, 8

Most NFL Seasons: Richie Incognito and DeSean Jackson, 14

Tallest Raider: Kolton Miller and Brandon Parker at 6-foot-8

Shortest Raider: Jalen Richard at 5-foot-8

#### First-Round Draft Picks: 8

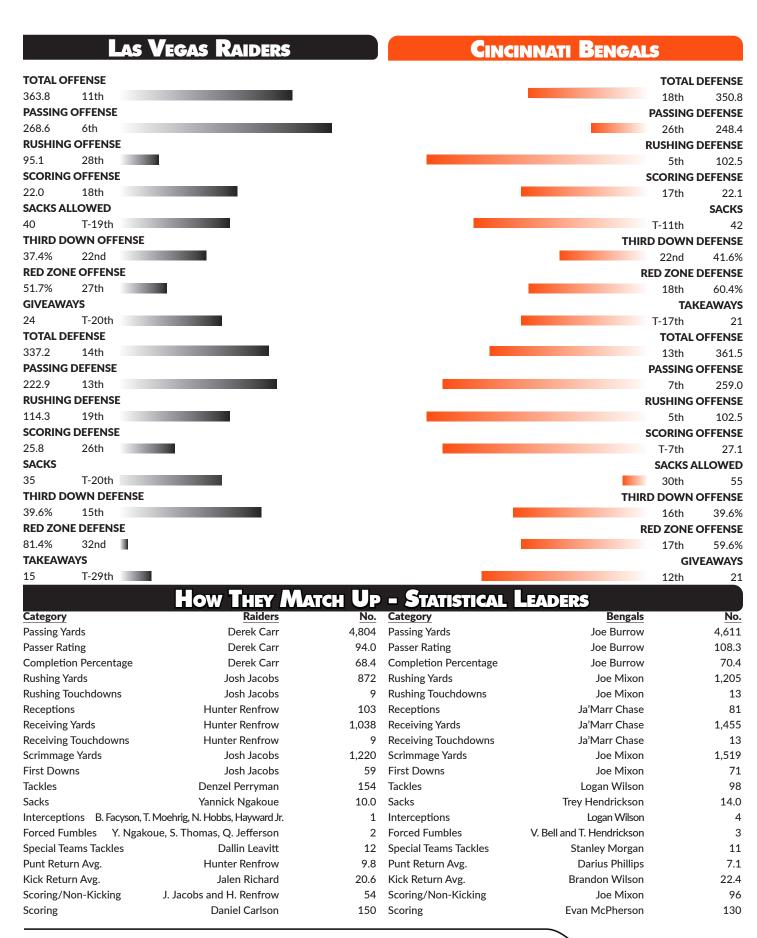
- Johnathan Abram (Oak., 2019) 27th overall
- Clelin Ferrell (Oak., 2019) 4th overall
- Josh Jacobs (Oak., 2019) 24th overall
- Alex Leatherwood (LV, 2020) 17th overall
- Marcus Mariota (Ten., 2015) 2nd overall
- Kolton Miller (Oak., 2018) 15th overall
- Solomon Thomas (SF, 2017) 3rd overall
- Desmond Trufant (Atl., 2013) 22nd overall

#### **Pro Bowlers: 12**

- Derek Carr (2015-17)
- AJ Cole (2021)
- Maxx Crosby (2021)
- Casey Hayward Jr. (2016-17)
- Richie Incognito (2012, 2015-17)
- DeSean Jackson (2009-10, 2013)
- Josh Jacobs (2021)
- Yannick Ngakoue (2017)
- Denzel Perryman (2021)
- Desmond Trufant (2015)
- Darren Waller (2021)
- K.J. Wright (2016)

# Coaching Breakdown

Coach	NFL seasons	Raiders seasons
D'Anthony Batiste	12	4
Edgar Bennett	29	4
Tim Berbenich	19	4
Rich Bisaccia	20	4
Gus Bradley	16	4
Tom Cable	17	8
Cameron Clemmons	2	2
Deuce Gruden	6	4
Nick Holz	10	10
Taver Johnson	3	3
Austin King	6	2
Addison Lynch	4	1
Rod Marinelli	26	2
Ron Milus	22	1
Ryan Milus	3	1
John Morton	19	11
A.J. Neibel	17	9
Greg Olson	20	6
Rick Slate	4	4
Richard Smith	34	1
Travis Smith	10	10
Byron Storer	11	4
Totals	310	99



Now in his 38th year of coaching, Rich Bisaccia enters his fourth season with the Silver and Black. He was named interim head coach by Raiders owner Mark Davis on Oct. 11, 2021.

Bisaccia's resume includes 19 seasons of experience as a special teams coordinator in the NFL with the Raiders (2018-20), Dallas Cowboys (2013-17), San Diego Chargers (2011-12) and Tampa Bay Buccaneers (2002-10), Bisaccia, now entering his 20th season as an NFL coach, spent the previous five seasons with the Dallas Cowboys as the special teams coordinator before joining the Raiders in 2018, including the last three with the added role of assistant head coach.

In Bisaccia's five seasons with the Cowboys, he helped the team win two NFC East titles (2014 and 2016) and guided a unit that ranked fifth in kickoff return average (24.2) and ranked in the top five in two separate seasons, finishing third in 2017 and fourth in 2013 after inheriting a unit that ranked 29th in 2012.

Before joining the Cowboys, Bisaccia spent two seasons in San Diego with the Chargers as the special teams coordinator in 2011 before adding assistant head coach duties in 2012. Bisaccia guided his unit to an immediate improvement in punting during his first season, as the Chargers went from last in the league in net average (28.7 net yards per punt) in 2010 to 10th in 2011 with a net average of 39.7. During Bisaccia's two years in San Diego, the Chargers ranked sixth in punting average (46.9) over that span.

Bisaccia entered the NFL coaching ranks as a special teams coordinator with the Tampa Bay Buccaneers in 2002. From 2002-10, Bisaccia served in various roles on the Buccaneers coaching staff. Bisaccia was the special teams coordinator from 2002-07 and he added the responsibility of associate head coach and running backs in 2008 before spending 2009-10 as the associate head coach/

During his time with the Buccaneers, Bisaccia oversaw one of the best special teams units in the NFL. He helped Tampa Bay win Super Bowl XXXVII in his first season as an NFL coach and guided three players to Pro Bowl honors (P Josh Bidwell, LS Dave Moore and KR Clifton Smith) in addition to 13 NFC Player of the Week awards and four NFC Player of the Month awards.

Prior to joining the Buccaneers, Bisaccia spent 19 seasons coaching at the collegiate level. From 1999-2001, he coached at Mississippi, serving as the running backs coach and special teams coordinator, adding the role of assistant head coach for his last two seasons.

Bisaccia spent five seasons (1994-1998) as the running backs coach, special teams coordinator and recruiting coordinator at Clemson. Over the three-year period from 1995-1997, Clemson had 15 blocked kicks, the most-ever for a three-year span in school history.

Bisaccia spent six seasons at South Carolina from 1988-93, beginning as a graduate assistant for tight ends and wide receivers in 1988. After one season in the graduate assistant role, he was a volunteer assistant for the school for three seasons, first working with defensive ends and special teams (1989-90) followed by tight ends and special teams (1991), while finishing his final two seasons (1992-93) with the school in the role of running backs/special teams coordinator

Bisaccia began his coaching career in 1983 at Wayne State College (Nebraska), coaching defensive backs and special teams. He switched to the offensive side of the ball in 1984, tutoring quarterbacks and wide receivers for the next four seasons (1984-87).

A native of Yonkers, N.Y., Bisaccia attended Yankton College in South Dakota from 1979-1982 and was a four-year starter at defensive back. He and his wife, Jeanne, have three daughters, Michele, Elizabeth and Maddie, a son, Richie, and five grandchildren, Joel, AnnaJean, Cash, Everett and Ace.

#### COACHING BACKGROUND

	COMOI III TO DACITORO	0112
Years	College/Pro Team	Position
1983	Wayne State (Neb.)	Defensive Backs/Special Teams
1984-87	Wayne State (Neb.)	Quarterbacks/Wide Receivers
1988	South Carolina	Graduate AsstTEs/WRs
1989-90	South Carolina	Volunteer AsstDEs/Special Teams
1991	South Carolina	Volunteer AsstTEs/Special Teams
1992-93	South Carolina	Running Backs/Special Teams Coord.
1994-98	Clemson	Running Backs/ Special Teams Coord.
1999	Mississippi	Running Backs/Special Teams Coord.
2000-01	Mississippi	Asst. HC/RBs/Special Teams Coord.
2002-07	Tampa Bay Buccaneers	Special Teams Coord.
2008	Tampa Bay Buccaneers	Assoc. HC/Special Teams/RBs
2009-10	Tampa Bay Buccaneers	Assoc. HC/Special Teams Coord.
2011	San Diego Chargers	Special Teams Coord.
2012	San Diego Chargers	Asst. HC/Special Teams Coord.
2013-14	Dallas Cowboys	Special Teams Coord.
2015-17	Dallas Cowboys	Asst. HC/ Special Teams Coord.
2018-19	Oakland Raiders	Asst. HC/Special Teams Coord.
2020-21	Las Vegas Raiders	Asst. HC/Special Teams Coord.
2021	Las Vegas Raiders	Interim Head Coach

Zac Taylor was named the 10th head coach in Cincinnati Bengals history on Feb. 4, 2019. He now enters his third season with a 6-25-1 record at

In 2020, Taylor guided QB Joe Burrow, the No. 1 overall pick in the draft, to one of the most productive starts to a career by a QB in NFL history, before a knee injury ended the rookie's season after 10 games. Burrow's 264 completions were the most ever by an QB through their first 10 career games, while his 404 pass attempts were second and his 2,688 passing vards were fifth.

Taylor came to Cincinnati after two seasons with the L.A. Rams, where he served as assistant wide receivers coach in 2017 and quarterbacks coach in 2018. In 2018, Taylor helped guide Rams QB Jared Goff to career highs in every major passing category — completions (364), attempts (561), passing yards (4688), passing TDs (32), completion percentage (64.9), yards per attempt (8.36) and passer rating (101.1). Goff ranked fourth in the NFL in passing yards and eighth in passer rating. The Rams' QB play was a key component to their offense, which finished the regular season ranked second in the NFL in total net yards (421.1 per game), fifth in net passing yards (281.7), second in scoring (32.9), first in first downs (401) and fifth in third-down percentage (45.0). Los Angeles won the NFC West with a 13-3 regular-season record and advanced to Super Bowl LIII against the New England Patriots.

In 2017, Taylor helped oversee an emerging Rams passing offense that ranked 10th in the NFL in pass yards per game (239.4). Taylor directed the Rams' young receiving corps, headed by rookie Cooper Kupp, who finished the season with 62 catches, a team-high 869 receiving yards and five TDs.

Prior to his time with the Rams, Taylor had a one-year stint in the college ranks, serving as offensive coordinator and quarterbacks coach at the University of Cincinnati in 2016.

Taylor broke into NFL coaching in 2012 with the Miami Dolphins as assistant quarterbacks coach. He was elevated to quarterbacks coach from 2013-15, and spent the final five games of 2015 as the Dolphins' interim offensive coordinator and primary play-caller.

Taylor's coaching career began at Texas A&M University, where he served as offensive graduate assistant and tight ends coach under head coach Mike Sherman from 2008-11. The Aggies shared the Big 12 South Championship in 2010 and played in three bowl games during Taylor's time in College Station.

As a player, Taylor began his college career at Wake Forest (2002-03), before transferring to Butler County Community College in Kansas ('04) and then playing his final two seasons (2005-06) at the University of Nebraska. Taylor joined the Tampa Bay Buccaneers as a college free agent in 2007, but he was waived prior to the start of training camp and never saw NFL action. Later that year, he joined the Winnipeg Blue Bombers of the Canadian Football League, where he spent one season.

Taylor was born on May 10, 1983, in Norman, Okla., where he was raised and later attended Norman High School. He earned a bachelor's degree in communication studies from the University of Nebraska in 2006. He and his wife, Sarah, have four children — Brooks, Luke, Emma Claire and Milly. Sarah Taylor is the daughter of former Green Bay Packers and Texas A&M head coach Mike Sherman.

#### **COACHING BACKGROUND**

Years	College/Pro Team	Position
2008-11	Texas A&M	Graduate Assistant/Tight
Ends		
2012	Miami Dolphins	Assistant Quarterbacks
2013-15	Miami Dolphins	Quarterbacks
2016	University of Cincinnati	Offensive Coordinator/
Quarterbacks		
2017	Los Angeles Rams	Assistant Wide Receivers
2018	Los Angeles Rams	Quarterbacks
2019-21	Cincinnati Bengals	Head Coach

# **(EY ACQUISITIONS**

# RB Kenyan Drake



NFL Exp.: 6 **Previous Team: Arizona Cardinals** 

### **CAREER:**

Career totals include 89 appearances with 39 starts, compiling 758 rushing attempts for 3,384 yards (4.5 avg.) and 29 TDs, while also tallying 199 receptions for 1,535 yards and an additional seven scores...Has returned 40 kickoffs for 945 yards (23.6 avg.), including

one returned 96 yards for a TD.

#### AT A GLANCE:

- On Oct. 17, 2021 became the first Raiders player with a TD catch and a TD run in the same game since RB Darren McFadden did it in Buffalo on Sept. 18, 2011.
- In 2020, registered his third-career season with 1,000-plus scrimmage yards including a team-high 955 rushing yards for the NFL's sixth-ranked offense and seventh-ranked rushing attack in 2020.
- Tallied a career-high 10 rushing TDs and joined QB Kyler Murray (11) to form the first QB/RB duo with 10-plus rushing TDs each in a season, marking just the second time in NFL history the feat has been accomplished.
- In 2019, led the Cardinals in rushing yards (643) and rushing TDs (eight) in eight games after being acquired in a Week 9 trade.
- Scored four rushing TDs against Cleveland on Dec. 15, 2019, becoming the fifth Cardinal to score four-or-more rushing TDs in a game in team history en route to earning FedEx Ground Player of the Week honors.
- Recorded a career-high 53 receptions for 477 yards and five TDs in 2018.
- Scored on a 52-yard double-lateral as time expired in the fourth guarter to give the Dolphins a 34-33 win over the Patriots in what was dubbed "The Miami Miracle" on Dec. 9, 2018.

# QUINTON JEFFERSON



NFL Exp.: 6 Previous Team: Buffalo Bills

### CAREER:

Has appeared in 72 contests and made 42 starts, compiling 129 tackles (66 solo), 15.0 sacks, three forced fumbles, three fumble recoveries and six passes defensed...In postseason action, has appeared in six con-

tests between the Seahawks and Bills, totaling nine stops (four) and two sacks.

#### AT A GLANCE:

- Has registered career highs in tackles (47), sacks (4.5) and forced fumbles
- Played in 16 contests for the second time in his career while making three starts for the Bills in 2020, totaling totaled 23 tackles (14), three sacks, one pass defensed, one forced fumble and one fumble recovery.
- Appeared in 39 games over his four seasons with the Seahawks, making 24 starts and totaling 59 tackles, 7.5 sacks, five passes defensed and two fumble recoveries from 2016-19.

# CB Casey Hayward Jr.



NFL Exp.: 10 **Previous Team: Los Angeles Chargers** 

#### CAREER:

Career totals include 146 appearances with 112 starts over his first 10 seasons in the NFL, recording 417 tackles (350 solo), 24 INTs, including two returned for TDs, 109 passes defensed, two forced fumbles and four fum-

ble recoveries...In eight postseason contests with four starts, has tallied 26 stops (22) and four passes defensed.

#### AT A GLANCE:

- Since 2012, ranks tied for fifth in the NFL in passes defensed (109) and 12th in INTs (24).
- Played in 107 consecutive games to mark an NFL record among cornerbacks, while also starting in 70 consecutive contests prior to being inactive in Week 12 of the 2020 season.
- Selected to the Pro Bowl twice (2016-17) and is a two-time second-team All-Pro selection by The Associated Press (2016-17).
- Led the NFL with a career-high seven INTs in 2016, including one returned for a TD, while adding 20 passes defensed en route to his first Pro Bowl, a second-team All-Pro honor and garnering AFC Defensive Player of the Month for November.
- As a rookie in 2012, he was named to the All-Rookie Team by the Professional Football Writers of America and garnered Defensive Rookie of the Month honors for October.

### WR DESEAN JACKSON



NFL Exp.: 14 **Previous Team: Los Angeles Rams** 

#### **CAREER:**

Has appeared in 176 games with 159 starts over his 14-

rias appeared in 1/6 games with 159 starts over his 14-year career, recording 632 receptions for 11,110 yards with 58 TDs, while adding 72 carries for 463 rushing yards and four TDs...Has also returned 140 punts for 1,315 yards and four TDs...Originally drafted by the Philadelphia Eagles in the second round (49th overall) of the 2008 NFL Draft...The 5-foot-10, 175-pound wide receiver has made stops with the Los Angeles Rams (2021), Philadelphia (2008-13, 19-20), Tampa Bay (2017-18) and Washington (2014-16).

#### AT A GLANCE:

- A three-time Pro Bowler (2010, 2011, 2014) and 2009 All-Pro.
- Has led the NFL in yards per reception four times in his career 2018 (18.9), 2016 (17.9), 2014 (20.9) and 2010 (22.5).
- Is 1 of 3 players in Eagles history to register at least three seasons with 1,000-plus receiving yards, while also ranking tied for first with the most punt return TDs (4) in Eagles' franchise history.
- Ranks second in career receiving yards (11,110) among active players.
- Has recorded 46 career receptions of 50-plus yards, the most in the NFL since at least 1991. Randy Moss is second with 43 career 50-plus yard receptions.
- Has registered 34 career touchdown of 50-plus yards, second-most in NFL history, behind Jerry Rice for most all-time (36).

# Key Acquisitions

# **DE YANNICK NGAKOUE**



NFL Exp.: 6 Previous Team: Baltimore Ravens

#### CAREER:

Career totals include 95 appearances with 87 starts, compiling 173 tackles (145 solo), 55.5 sacks, two INTs including one returned for a TD, 13 passes defensed, 20 forced fumbles and three fumble recoveries...Post-season totals include five games played with four starts, totaling four tackles, one sack, one pass defensed and

one forced fumble including one returned for a TD.

#### AT A GLANCE:

- Is one of five players since 1982 (when sacks became an official stat) to begin his career with six consecutive eight-plus sack seasons.
- His 20 career forced fumbles since entering league in 2016 are tied with Khalil Mack for fourth-most in NFL during that span.
- In 2020, appeared in 15 contests (six with Min. and nine with Bal.) and made eight starts, totaling 23 tackles, eight sacks, one pass defensed and four forced fumbles.
- Started in all 15 games in which he appeared in 2019, amassing a career-high 41 tackles (36) and adding eight sacks, six passes defensed, four forced fumbles and one fumble recovery.
- Started in all 16 contests in 2018 and posted the second-most sacks in his career, tallying 9.5 and a team-high 33 quarterback hits.
- Set career highs in 2017 when compiling 12 sacks, a league-high six forced fumbles and two fumbles recoveries en route to his first career Pro Bowl nod.
- His 37.5 career sacks with the Jacksonville Jaguars ranks second in franchise history (2016-19).
- Ranks tied for first in Jaguars history with eight multi-sack contests.
- His eight sacks in 2016 rank as the second-most by a Jaguars' player during their rookie season in franchise history.

# LB K.J. WRIGHT



NFL Exp.: 11 Previous Team: Seattle Seahawks

#### CAREER:

Career totals include 161 contests with 148 starts, totaling 985 tackles (612 solo), 68 tackles for loss, 13.5 sacks, six INTs, 54 passes defensed, 11 forced fumbles and nine fumble recoveries...In postseason action, Wright has played in 15 games with 14 starts and tallied

109 tackles (65), two sacks, six tackles for loss, one INT and four passes defensed.

#### AT A GLANCE:

- Since entering the league in 2011, has registered five 100-plus tackle seasons, including a career-best 132 tackles in 2019.
- His 985 tackles rank fifth-most among all active players in the NFL.
- His 54 career passes defensed rank tied for fourth-most among all active NFL linebackers.
- His 934 career tackles from 2011-20 ranked third-most in Seahawks' history, while his five seasons of 100-or-more tackles rank as the second-most such seasons in club history.
- Named a Pro Bowler in 2016 after starting all 16 games and recording 126 tackles (72), four sacks and five passes defensed.
- In 2013, he helped lead the Seahawks to a victory in Super Bowl XLVIII by recording seven tackles (five) in the championship game.

# LB Denzel Perryman



NFL Exp.: 7 Previous Team: Los Angeles Chargers

### CAREER:

Has appeared in 85 games with 67 starts, totaling 496 tackles (346 solo), five sacks, three INTs, nine passes defensed, four forced fumbles and three fumble recoveries.

#### AT A GLANCE:

- Finished second in the AFC and sixth in the NFL with 154 tackles.
- His 154 total tackles surpassed Greg Biekert's 146 total tackles in 1998 for most tackles in a single season in Raiders history.
- Recorded 10 games with at least 10 tackles this season, tied for third-most in the league.
- In 2016, recorded a team-high 71 tackles for the Chargers while adding two sacks, one INT and two passes defensed.

### DT SOLOMON THOMAS



NFL Exp.: 5 Previous Team: San Francisco 49ers

### **CAREER:**

Has appeared in 65 contests with 30 starts, totaling 129 tackles (90 solo), 19 tackles for loss, 9.5 sacks, two passes defensed, two forced fumbles and one fumble recovery...In three career postseason appearances, has recorded four tackles and one sack.

#### AT A GLANCE:

- Has registered career highs in sacks (3.5), forced fumbles (two) and passes defensed (two), while adding 34 tackles this season.
- In 2019, played in all 16 games for the second time in his career, totaling 21 stops (15) and two sacks during the regular season, while adding four tackles and one sack in three postseason contests en route to helping the 49ers reach Super Bowl LIV.
- Appeared in 14 games and made 12 starts as a rookie in 2017, while registering career highs in tackles (41) and sacks (three).

# **ALL-TIME POSTSEASON RESULTS**

# **ALL-TIME RECORD: 25-18**

<u>Date</u>	Opponent	Result	Score	Attendance
December 31, 1967	Houston Oilers (AFL Championship)	W	40-7	53,330
January 14, 1968	Green Bay (SB II in Miami)	L	14-33	75,546
December 22, 1968	Kansas City (AFL Playoff)	W	41-6	53,357
December 29, 1968	at N.Y. Jets (AFL Championship)	L	23-27	62,627
December 21, 1969	Houston Oilers (AFL Playoff)	W	56-7	53,539
January 4, 1970	Kansas City (AFL Championship)	L	7-17	54,544
December 27, 1970	Miami (AFC Playoff)	W	21-14	54,401
January 3, 1971	at Baltimore Colts (AFC Championship)	L	17-27	56,368
December 23, 1972	at Pittsburgh (AFC Playoff)	L	7-13	50,350
December 22, 1973	Pittsburgh (AFC Playoff)	W	33-14	53,662
December 30, 1973	at Miami (AFC Championship)	L	10-27	80,047
December 21, 1974	Miami (AFC Playoff)	W	28-26	54,020
December 29, 1974	Pittsburgh (AFC Championship)	L	13-24	54,004
December 28, 1975	Cincinnati (AFC Playoff)	W	31-28	53,994
January 4, 1976	at Pittsburgh (AFC Championship)	L	10-16	49,103
December 18, 1976	New England (AFC Playoff)	W	24-21	54,037
December 26, 1976	Pittsburgh (AFC Championship)	W	24-7	53,821
January 9, 1977	Minnesota (SB XI in Pasadena)	W	32-14	103,424
December 24, 1977	at Baltimore Colts (AFC Playoff)	W	37-31 (2 OT)	60,763
January 1, 1978	at Denver (AFC Championship)	L	17-20	75,044
December 28, 1980	Houston Oilers (AFC Wild Card Playoff)	W	27-7	54,539
January 4, 1981	at Cleveland (AFC Playoff)	W	14-12	79,473
January 11, 1981	at San Diego (AFC Championship)	W	34-27	52,675
January 25, 1981	Phildelphia (SB XV in New Orleans)	W	27-10	75,500
January 8, 1983	Cleveland (AFC Playoff, Round 1)	W	27-10	57,246
January 15, 1983	N.Y. Jets (AFC Playoff, Round 2)	L	14-17	90,688
January 1, 1984	Pittsburgh (AFC Playoff)	W	38-10	92,434
January 8, 1984	Seattle (AFC Championship)	W	30-14	92,335
January 22, 1984	Washington (SB XVIII in Tampa)	W	38-9	72,920
December 22, 1984	at Seattle (AFC Wild Card Playoff)	L	7-13	64,910
January 5, 1986	New England (AFC Playoff)	L	20-27	89,289
January 13, 1991	Cincinnati (AFC Playoff)	W	20-10	92,488
January 20, 1991	at Buffalo (AFC Championship)	L	3-51	80,632
December 28, 1991	at Kansas City (AFC Wild Card Playoff)	L	6-10	77,191
January 9, 1994	Denver (AFC Wild Card Playoff)	W	42-24	67,800
January 15, 1994	at Buffalo (AFC Playoff)	L	23-29	80,290
January 6, 2001	Miami (AFC Playoff)	W	27-0	61,998
January 14, 2001	Baltimore (AFC Championship)	L	3-16	62,784
January 12, 2002	N.Y. Jets (AFC Wild Card)	W	38-24	61,503
January 19, 2002	at New England (AFC Playoff)	L	13-16 (OT)	60,292
January 12, 2003	N.Y. Jets (AFC Playoff)	W	30-10	62,207
January 19, 2003	Tennessee (AFC Championship)	W	41-24	62,544
January 26, 2003	Tampa Bay (SB XXXVII in San Diego)	L	21-48	67,603
January 7, 2017	Houston Texans (AFC Wild Card Playoff)	L	14-27	71,790

# 2021 TEAM HIGHLIGHTS

- (9/13) vs. Bal. The Raiders improved to 42-29-1 all-time on Monday Night Football, including four consecutive wins on Monday night dating back to 2018.
- (9/13) vs. Bal. The Raiders won the season opener for the third consecutive season, marking the first time the club has done so since 2000-02.
- (9/13) vs. Bal. The Raiders snapped the Ravens five-game winning streak in season openers dating back to 2016 and handed the Ravens their first loss under John Harbaugh when leading by 14 points in the regular season (previously 81-0).
- (9/13) vs. Bal. Marked only the second time a Monday Night Football contest has gone to overtime in Week 1 of a season, last occurring in 1979.
- (9/13) vs. Bal. QB Derek Carr recorded the most wins by a Raiders quarterback in season opener games (five) in franchise history, surpassing Jim Plunkett and Ken Stabler (four).
- (9/13) vs. Bal. -Carr improved to 5-2 on Monday Night Football contests, including four consecutive wins.
- (9/13) vs. Bal. Carr's 435 yards passing are most ever in a Raiders opening game, surpassing Marc Wilson's 346 yards in Week 1 of 1986
- (9/13) vs. Bal. DE Maxx Crosby becomes just the third Raiders player since 2000 to record at least two sacks in a season opener. joining Benson Mayowa (2019) and Richard Seymour (2009,2011).
- (9/13) vs. Bal. -RB Josh Jacobs rushed for two TDs to record multiple TDs in the season opener for the third consecutive year. becoming the first Raider to accomplish the feat in three consecutive seasons while tying Marcus Allen for the most multi-TD games overall in Week 1.
- (10/19) at Pit. The Raiders started the season 2-0 in back-toback years for first time since doing it from 1982-84 and opened with both wins against playoff teams from the previous season for the first time in the Super Bowl era (since 1966).
- (10/19) at Pit. -The Raiders defense allowed the second fewest rushing yards (39) against the Steelers in the all-time series.
- (10/19) at Pit. -QB Derek Carr became the first Raiders quarterback to throw for at least 375 yards, two TDs and zero turnovers in a road contest in franchise history.
- (10/19) at Pit. -Carr became just the fourth player in NFL history with at least 380 passing yards and two touchdowns passes in each of his team's first two games of a season, joining Drew Bledsoe (1994 - Patriots), Tom Brady (2011 - Patriots) and Ryan Fitzpatrick (2018 -Buccaneers).
- (10/26) at Mia The Raiders improved to 3-0 to open the season for the first time since 2002. Las Vegas became the first team to open 3-0 versus teams that all won 10-plus games the previous season

- (10/26) at Mia Raiders became just the fourth team to win two overtime games within their first three games of a season, joining the Lions (1994), Chiefs (1995) and Falcons (1995).
- (10/26) at Mia. QB Derek Carr became just the fifth quarterback since the merger to win the first three games of a season while passing for at least 300 yards and two TDs: Derek Carr (2021), Josh Allen (2020), Patrick Mahomes (2019), Peyton Manning (2013) and Steve Young (1998).
- (10/26) at Mia. K Daniel Carlson finished 3-for-3 on field goals and scored 11 points, including a game-winning 22-yard field goal in overtime
- (10/26) at Mia. RB Peyton Barber recorded a career-high 111 rushing yards.
- (10/26) at Mia. CB Casey Hayward Jr. tackled WR Jaylen Waddle in the end zone for a loss of one yard on 1-and-10 from the Miami one-yard line in the first quarter, marking the Raiders first safety scored since December 24, 2015 (Denico Autry vs. San Diego).
- (10/26) at Mia. LB Denzel Perryman recorded a career-high 14 tackles (10 solo), marking his third-straight contest with 10-plus tackles to open the season.
- (10/17) at Den. The Raiders offense recorded seven pass plays that gained 25-plus yards, marking the most 25-plus yard passing plays in a game in the NFL since 1991. The offense averaged 8.9 yards per play, their highest average gain per offensive play in a game since 2000
- (10/17) at Den. The Raidersdefense recorded five sacks, three INTs and eight passes defensed in a single contest.
- (10/17) at Den. QB Derek Carr recorded seven completions of at least 25 passing yards, marking the most 25-plus yard passing plays in a game in the NFL since 1991.
- (10/17) at Den. DE Maxx Crosby finished with six tackles (two solo), one tackle for loss, three sacks, one pass defensed and five quarterback hits.
- (10/24) vs. Phi. The Raiders defeated the Eagles and improve d to 5-2 overall, marking their best start to the season since 2016.
- (10/24) vs. Phi. The Raiders scored 30 unanswered points after trailing by seven with 11:08 remaining in the first quarter.
- (10/24) vs. Phi. The Raiders offensive line did not allow a sack for the first time this season. The Raiders allowed 0 sacks and averaged 4-plus yards per carry in a game for the first time since Week 10 vs Broncos in 2020.
- (10/24) vs. Phi. Las Vegas has recorded back-to-back double-digit wins for the first time since Weeks 1-2 in 2017 (vs. Ten and NYJ).

# **2021 TEAM HIGHLIGHTS**

- (10/24) vs. Phi. Completed 31 of 34 pass attempts (91.2 percent) for 323 yards and two TDs with one INT for a 113.6 passer rating. Carr's 91.2 completion percentage ranked as the second-highest single-game mark all-time in NFL history in which a quarterback attempted at least 30 passes, trailing only Drew Brees' mark of 96.7 percent on Dec. 16, 2019.
- **(10/24) vs. Phi.** Carr became 1-of-4 quarterbacks in NFL history to complete 90-plus percent of his passes, pass for 300-plus yards and two-plus TDs.
- (11/25) at Dal. QB Derek Carr completed 24-of-39 passes (61.5 percent) for 373 yards and one TD with no INTs for a 101.8 passer rating. His five completions of 25-plus yards ranked first in the NFL in Week 12
- (11/25) at Dal. WR Hunter Renfrow recorded a career-high 134 receiving yards.
- **(11/25) at Dal.** K Daniel Carlson was a perfect 5-for-5 on field goals and 3-of-3 on PATs, scoring 18 points and connecting on a 29-yard game-winning field goal in overtime.
- (12/5) vs. Was. QB Derek Carr joined Peyton Manning as the only players in NFL history with eight seasons with 300 completions in their first eight years in the NFL.
- (12/5) vs. Was. Finished with 102 receiving yards and recorded 100-plus receiving yards for the second consecutive game, marking the second time in his career he has finished with 100-plus receiving yards in two straight games.
- (12/12) at KC WR Hunter Renfrow recorded a career-high 13 receptions for 117 yards, marking his third straight game with 100-plus receiving yards. His 13 catches are the third-most by a Raiders player in a single game in club history.
- (12/26) vs. Den. The Raiders swept the season series against Denver for the second consecutive season, marking their longest winning streak against the Broncos since winning four-straight games from 2009-11.
- (12/26) vs. Den. The Raiders offense recorded a season-high 160 rushing yards, their most rushing yards in a game since Week 15 of 2020 (127 rush yards vs. Chargers). The team's 40 rushes also marked a season-high.
- (12/26) vs. Den. The Raiders defense allowed a season-low 18 rushing yards, marking the second-fewest rushing yards allowed to the Broncos in the all-time series (Broncos only had 13 rushing yards on game on Oct. 22, 1972). The defense also allowed a season-low 158 total net yards, the fifth-lowest total yards allowed in the all-time series with the Broncos.
- (12/26) vs. Den. QB Derek Carr became just 1-of-4 quarterbacks to pass for 4,000-plus yards and 20-plus TDs in each of the last three seasons, joining Aaron Rodgers, Tom Brady and Patrick Mahomes.
- (12/26) vs. Den. WR Hunter Renfrow joined Tim Brown (1996, '97, '99 and 2001) and Jerry Rice (2002) as only Raiders WRs with 90-plus catches in a season.

- (1/2/22) at Ind.. WR Zay Jones finished with eight receptions for a career-high 120 yards (15.0 avg.).
- (1/2/22) at Ind.. K Daniel Carlson was a perfect 3-for-3 on field goals and 2-of-2 on PATs, scoring 11 points. Connected on a 33-yard game-winning last-second field goal, hos fourth field goal of the season in the fourth quarter or overtime when trailing by 1 or 2 points.
- **(1/9/22)** vs. LAC. The Raiders defeated the Chargers by a score of 35-32 in overtime to finish the regular season with a 10-7 record and clinch the franchise's first playoff berth since 2016.
- (1/9/22) vs. LAC. The Raiders registered their sixth win of the season on the final play of regulation or overtime.
- (1/9/22) vs. LAC. The Raiders finished the regular season with their first four-game winning streak since 2016.
- (1/9/22) vs. LAC. Las Vegas becomes the second team in NFL history to win four overtime games in a single season (Arizona Cardinals in 2011).
- (1/9/22) vs. LAC. Las Vegas recorded 15 passes defensed, which ranked as the most in a single game in the NFL this season and second-most in a game in franchise history.
- (1/9/22) vs. LAC. QB Derek Carr set the single-season franchise record for passing yards (4,804), surpassing Rich Gannon's mark of 4,689 from the 2002 season.
- (1/9/22) vs. LAC. K Daniel Carlson connected on 5-of-5 field goals and 2-of-2 on PATs for 17 points.
- (1/9/22) vs. LAC. Set the all-time single season record for made field goals (40) in franchise history, surpassing Jeff Jaeger's 35 field goals made in 1993 and also set the single season franchise record for most points scored (150), surpassing his own record of 144 points set in 2020.
- **(1/9/22)** vs. LAC. RB Josh Jacobs recorded a career high 132 rushing yards on 26 carries (5.1 avg.) with one TD.
- (1/9/22) vs. LAC. WR Hunter Renfrow joined Darren Waller and Tim Brown as the only Raiders with 100 receptions in a season. Became just the second wide receiver, and third player, in franchise history to record 100-plus receptions and 1,000-plus receiving yards in a single season, joining Tim Brown (1997) and Darren Waller (2020).
- (1/9/22) vs. LAC. LB Denzel Perryman's 154 total tackles on the season surpassed Greg Biekert's 146 total tackles in 1998 for most in a single season in Raiders history.
- (1/9/22) vs. LAC. DE Maxx Crosby finished with six tackles, three tackles for loss, two sacks and three passes defensed. His three passes defensed are a new career high and most by a defensive lineman in a single game in the NFL this season.

# NDIVIDUAL HIGHLIGHTS

# QB Derek Carr

### 4.804

Derek Carr surpassed Rich Gannon for the most passing vards in a single season. Rich Gannon's previous record set in 2002 was 4,689 passing yards.

Carr's 4,804 passing yards ranked fifth-most among all NFL QBs this season.

# **K Daniel Carlson**

#### 150

Daniel Carlson broke his own franchise record for points scored in a single season, with a total 150 points. He also now holds the record for the most field goals made in a season with 40, which was previously held by Jeff Jaeger, who kicked 35 field goals in 1993.

# **LB Denzel Perryman**

### 154

Denzel Perryman set the Raiders franchise record for most tackles in a single season by a linebacker with 154, surpassing Greg Biekert's record of 146 tackles.

# **WR Hunter Renfrow**

#### 103

The 2019 fourth-round pick was the leading receiver for the team with 1,039 receiving yards and 103 receptions.

With Renfrow's 103 catches this season, became the second wide receiver in franchise history to have 100 catches in a season, and has the third most catches for any Raider in a single season.

# **2022 PRO BOWLERS**

With the Pro Bowl in Las Vegas this year, three Raiders will be playing at their home stadium, representing the game's best at their positions.

Defensive end Maxx Crosby, linebacker Denzel Perryman and punter AJ Cole have been named 2022 Pro Bowlers, the NFL announced on Monday ahead of the Raiders-Browns game. It's the first Pro Bowl for all three of the players.

Crosby, in his third season as a Raider and first as a team captain, has accumulated eight sacks, 55 tackles, seven passes defensed and a career-high 30 quarterback hits landing him among the top-6 in the league in QB hits.

Cole is leading the way among punters, averaging a leaguehigh and career-high 50.0 yards per punt. The third-year player has also kicked the fourth-longest punt in the league this season (71 yards) and has placed the fifth-most punts inside the 20-yard line (28).

Now in his seventh season in the league, Perryman is the Raiders' leading tackler with 154 tackles (102 solo), ranking second in the AFC in total tackles and tied for third in the NFL in solo tackles, while his 10 games with at least 10 tackles this season are tied for third-most in the league.

The 2022 Pro Bowl will be played on Sunday, Feb. 6 at noon PT.



# AFC DEFENSIVE PLAYERS OF THE WEEK

#### AFC DEFENSIVE PLAYER OF THE WEEK - DE MAXX CROSBY (Week 1)

Stat line: Recorded six tackles (four solo), including two for loss, and two sacks.

#### Registered two sacks

oHis two sacks were tied for second-most in the NFL in Week 1. oHis two sacks were tied for first in the AFC in Week 1.

oBecame just the third Raiders player since 2000 to record at least two sacks in a season opener.

#### •Recorded six total tackles

oHis six total tackles ranked tied for first in the NFL amongst defensive ends in Week 1.

oHis six total tackles ranked first in the AFC amongst defensive ends in Week 1.

#### Recorded two tackles for loss

oHis two tackles for loss were tied for fourth-most in the NFL in Week 1. oHis two tackles for loss were tied for second-most in the AFC in Week 1.

#### AFC DEFENSIVE PLAYER OF THE WEEK - DE YANNICK NGAKOUE (Week 7)

Stat line: Finished with four tackles (two solo), two tackles for loss, two sacks, two quarterback hits and two passes defensed.

#### •Recorded two sacks

oHis two sacks ranked tied for second in the AFC and tied for third in the NFL in Week 7.

### •Recorded two passes defensed

oHis two passes defensed were the most in the NFL amongst defensive ends in Week 7.

oHis two passes defensed marked a new career high.

oWas the only player in the NFL with at least two sacks and two passes defensed in Week 7.

# **AFC OFFENSIVE PLAYER OF THE MONTH**

Carr was named Player of the Month for September for the first time in his eight-year NFL career.

**Stat line:** Completed 88-of-136 passes for 1,203 yards (64.7 percent) with six touchdowns against two interceptions for a passer rating of 101.4.

- His 1,203 passing yards ranked first in the NFL during the month of September.
- Became only the fourth player with at least 1,200 passing yards through his team's first three games of a season in NFL history, joining Ryan Fitzpatrick (2018), Kurt Warner (2,000) and Tom Brady (2011).
- Recorded at least 350 passing yards and two touchdowns in each of his team's first three games of the season.
- His 88 passing completions ranked tied for first in the AFC during the month of September.
- His six passing touchdowns ranked tied for fourth in the AFC during the month of September.
- His 101.4 passer rating ranked fifth in the AFC during the month of September.
- His 52 first down completions ranked tied for first in the AFC during the month of September.

# AFC Special Teams Players of the Week

#### AFC SPECIAL TEAMS PLAYER OF THE WEEK - K DANIEL CARLSON (Week 2)

Stat line: Was a perfect 4-for-4 on field goals and 2-of-2 on PATs, scoring 14 points. Converted on FG attempts of 33, 41, 45 and 46-yards.

#### Made four field goals

- o His four field goals made marked a new single-game career high.
- His four field goals made were tied for second-most in the NFL in Week 2.
- o His four field goals made were tied for first in the AFC in Week 2.
- Connected on three field goal attempts of 40-or-more yards
- o His three field goals made from 40-49 yards were the most such kicks made in the NFL in Week 2.

#### Scored 14 points

- o His 14 points scored marked a new single-game career high
- o His 14 points scored ranked third-most in the NFL in Week 2.
- o His 14 points scored ranked second-most in the AFC in Week 2.

#### AFC SPECIAL TEAMS PLAYER OF THE WEEK - K DANIEL CARLSON (Week 12)

Stat line: Was a perfect 5-for-5 on field goals and 3-of-3 on PATs, scoring 18 points. Connected on a 29-yard game-winning field goal in overtime.

- Converted on five field goals (22, 29, 30, 46 and 56-yards)
- o His five field goals made marked a new single-game career high.
- o His five field goals made were tied for most in the NFL in Week 12.
- Scored 18 points
- o His 18 points scored marked a new single-game career high.
- o His 18 points scored were tied for most in the NFL in Week 12.
- Converted on a 56-yard field goal
- o His 56-yard field goal marked a new career-long.
- o His 56-yard field goal was the longest field goal made in Week 12.

### AFC SPECIAL TEAMS PLAYER OF THE WEEK - K DANIEL CARLSON (Week 17)

Stat line: Was a perfect 3-for-3 on field goals and 2-of-2 on PATs, scoring 11 points. Connected on a 33-yard game-winning last-second field goal.

#### Converted on three field goals (47, 44 and 33-yards)

- o His three field goals made ranked third-most in the AFC and tied for fifth-most in the NFL in Week 17.
- o His three made field goals are tied third-most in single game in his career (12 times).
- Made two field goals of 40-plus yards
- His two field goals of 40-plus yards ranked tied for the most in the AFC and the NFL in Week 17.
- Scored 11 points
- His 11 points scored ranked third in the AFC and tied for seventh in the NFL in Week 17.
- o His 11 points are tied for fourth-most in a single game in his career (four times).
- Connected on a 33-yard game-winning field goal
- o Is 1-of-2 kickers in the NFL with four field goals in the fourth quarter and OT of wins when trailing by 1 or 2 points.
- o Leads the NFL with four games where he converted on a field goal in fourth quarter and OT of wins when trailing by 1 or 2 points.

# TEAM NOTES

# CARR AT THE HELM



QB Derek Carr was named the Raiders' starting QB heading into the 2014 season, becoming the first rookie QB in team history to start in Week 1. In 2016, he became the first QB in franchise history to throw for 3,000 yards in each of his first three seasons and led seven fourth-quarter comebacks en route to winning the NFL's Castrol Edge Clutch Performer of the Year award. In 2018, Carr set a new franchise mark for most consecutive pass attempts without an interception (332), while also setting an NFL record for

most completions (1,759) through a player's first five years in the NFL. In 2019, Carr became the first quarterback in franchise history to pass for 4,000 yards in multiple seasons, while also setting a new franchise record for completion percentage (70.4 percent). Through Year 7, Carr became just the 27th player in club history to record 100 starts and holds the franchise record for touchdown passes and passing yards, while setting the NFL record for most fourth quarter comebacks (21) through a player's first seven seasons in the league. In 2020, Carr completed 348-of-517 passes for a career-high 4,103 yards, 7.9 yards per attempt and the second-best passer rating (101.4) in club history...In 2021, became the fourth quarterback ever to pass for at least 3,000 yards in each of his first eight seasons, joining Pro Football Hall of Famer Peyton Manning, Cam Newton and Russell Wilson...He also became the first QB in Raiders history to pass for 30,000 career yards and only the fifth player in NFL history with at least 30,000 career passing yards in their first eight years in the NFL, while joining Peyton Manning as the only players in NFL history with eight seasons with 300 completions in their first eight years in the NFL... Is 1-of-3 quarterbacks to pass for 4,000-plus yards and 20-plus TDs in each of the last three seasons, joining Tom Brady and Patrick Mahomes.

#### ---- DEREK CARR CAREER STATISTICS -----

Year	GP/GS.	W-L	Cmp.	Att.	%	Yards	TDs	INTs	Rtg.
2014	16/16	3-13	348	599	58.1	3,270	21	12	76.6
2015	16/16	7-9	350	573	61.1	3,987	32	13	91.1
2016	15/15	12-3	357	560	63.8	3,937	28	6	96.7
2017	15/15	6-9	323	515	62.7	3,496	22	13	86.4
2018	16/16	4-12	381	553	68.9	4,049	19	10	93.9
2019	16/16	7-9	361	513	70.4	4,054	21	8	100.8
2020	16/16	8-8	348	517	67.3	4,103	27	9	101.4
2021	17/17	10-7	428	626	68.4	4,804	23	14	94.0
Career	127/127	57-70	2,896	4,456	65.0	31,700	193	85	92.4

#### ALL-TIME TOUCHDOWN LEADER

In just his seventh year and in Week 4 against the Buffalo Bills in 2020, QB Derek Carr broke legendary Raiders QB Ken Stabler's record of 150 touchdown passes as a Raider.

#### ----- TOUCHDOWN PASSES AS A RAIDER -----

Rank	Player	Pass TDs
1.	Derek Carr	193
2.	Ken Stabler	150
3.	Daryle Lamonica	148
4.	Rich Gannon	114
5.	Tom Flores	92

# MULTI-TD GAMES

In Week 9 against the Los Angeles Chargers in 2020, QB Derek Carr surpassed Daryle Lamonica for most games with at least two touchdown passes as a Raider, as he recorded his 47th such game.

### ---- RAIDERS QBs WITH MULTI-TD PASSES IN A CONTEST -----

Rank	Player	Games		
1.	Derek Carr	59		
2.	Daryle Lamonica	46		
3.	Ken Stabler	42		
4.	Rich Gannon	34		
5.	Tom Flores	29		

### FRANCHISE RECORD

In 2019, he cemented himself as the club's all-time passing yards leader, breaking the record held by Hall of Fame QB Ken Stabler since 1979. Carr became just the 15th quarterback in NFL history to surpass 19,000 passing yards in 80 career games or less, as his 19,196 yards ranked 12th through a player's first 80 career contests. A look below shows the club's top-5 passing leaders in franchise history. He surpassed the 20,000-yard barrier in his 84th game and surpassed 25,000 yards in his 104th game, the 12-fewest games to 25,000 yards in NFL history...He became the first QB in Raiders history to pass for 30,000 career yards and only the fifth player in NFL history with at least 30,000 career passing yards in their first eight years in the NFL...He surpassed the 30,000-yard mark in just his 121st career game, third-fastest to do so behind Matthew Stafford (109 games) and Dan Marino (119 games).

### ---- PASSING YARDS AS A RAIDER -----

Rank	Player	Passing Yards	Career Games
1.	Derek Carr	31,700	127
2.	Ken Stabler	19,078	130
3.	Rich Gannon	17,585	74
4.	Daryle Lamonica	16,655	95
5.	Jim Plunkett	12,665	70



# CARR'S COMPLETION

In Week 7, QB Derek Carr completed 31 of 34 pass attempts (91.2 percent) for 323 yards and two TDs with one INT for a 113.6 passer rating. At 91.2 percent, his completion mark ranks as the second-highest single-game mark all-time in NFL history in which a quarterback attempted at least 30 passes. He broke his own record for highest single-game completion percentage in franchise history when he completed 29-of-32 pass attempts (90.63 percent) against the Denver Broncos on Sept. 6, 2018.

Carr now has two games in his career with at least 30 attempts and a 90% completion percentage. Every other player in NFL history has combined for one.

Shown below is the complete list of quarterbacks to complete at least 90 percent of their attempts in a single game (min. 30 pass attempts):

### ---- TOP SINGLE-GAME COMPLETION % (NFL HISTORY)-----

Rank	Player	DATE	CMP/ATT	CMP %
1.	Drew Brees	12/16/19	29/30	96.7
2.	Derek Carr	10/24/21	31/34	91.2
3.	Derek Carr	09/16/18	29/32	90.6

# 300-Yard Games

Carr has eclipsed the 300-yard mark 31 times so far in his career. The Raiders are 21-10 when Carr reaches the 300-yard milestone, and 4-0 when Carr surpasses the 400-yard barrier. In 2021, Carr tied a career high with six 300-yard passing games, a mark he previously hit in in 2015 and 2020.

#### ----- CARR'S 300-YARD PASSING GAMES -----

	`		OU IAND I	,,,,,,,,,,,,,,,,,,,,,,,,,,,,,,,,,,,,,,,	O OAINES	
Date	Орр.	<u>Yards</u>	Cmp./Att.	TDs	Passer Rtg.	Result
10/30/16	at TB	513	40/59	4	117.4	W, 30-24 (OT)
9/30/18	Cle	437	35/58	4	92.4	W, 45-42 (OT)
9/13/21	Bal.	435	34/56	2	89.5	W, 33-27 (OT)
10/19/17	7 KC	417	29/52	3	101.2	W, 31-30
12/29/19	at Den.	391	29/46	1	97.3	L, 15-16
9/26/21	Mia.	386	26/43	2	95.7	W, 31-28 (OT)
9/19/21	at Pit.	382	28/37	2	126.2	W, 26-17
12/6/20	at NYJ	381	28/47	3	97.9	W, 31-28
11/25/21	L at Dal.	373	24/39	1	101.8	W, 36-33 (0T)
1/3/21	at Den.	371	24/38	2	91.0	W, 32-31
9/20/15	Bal.	351	30/46	3	100.9	W, 37-33
10/11/20	at KC	347	22/31	3	126.7	W, 40-32
9/23/18	at Mia.	345	27/39	1	83.8	L, 20-27
10/17/2	1 at Den.	341	27/18	2	134.4	W, 34-24
12/26/20	) Mia.	336	21/34	1	104.5	L, 25-26
11/1/15	NYJ	333	23/36	4	130.9	W, 34-20
11/29/15	at Ten.	330	24/37	3	120.3	W, 24-21
10/26/14	at Cle.	328	34/54	1	86.0	L, 13-23
10/24/2	1 Phi.	323	31/34	2	113.6	W, 33-22
12/9/18	Pit.	322	25/34	2	122.4	W, 24-21
9/11/16	at NO	319	24/38	1	98.5	W, 35-34
10/9/16	SD	317	25/40	2	93.4	W, 34-31
12/13/20	O Ind.	316	31/45	2	85.0	L, 27-44
11/27/10	6 Car.	315	26/38	2	100.2	W, 35-32
9/27/15	at Cle.	314	20/32	2	115.9	W, 27-20
10/29/17	7at Buf.	313	31/49	1	71.2	L, 14-34
10/4/20	Buf.	311	32/44	2	107.3	L, 23-30
9/10/18	LAR	303	29/40	0	62.8	L, 13-33
11/15/15	Min.	302	29/43	2	83.7	L, 14-30
11/8/15	at Pit.	301	24/44	4	96.9	L, 35-38
11/5/17	at Mia.	300	21/30	1	99.3	W, 27-24

### 20 TD PASSES

Only six quarterbacks in NFL history have passed for 20 touchdowns in seven of their first eight seasons in the NFL. That list can be found below.

### --- SEASONS WITH 20 TD PASSES THROUGH YEAR 8 ---

Rank	Player	Years	Count
1t.	Peyton Manning	1998-05	8
1t.	Dan Marino	1983-90	8
1t.	Russell Wilson	2012-19	8
4t.	Derek Carr	2014-21	7
4t.	Eli Manning	2005-11	7
4t.	Matt Ryan	2009-15	7

# THREE-TD GAMES

Though Year 8, Carr has totaled 22 career games with at least three touchdown passes. The Raiders are 15-7 when Carr tosses three touchdowns or more. The chart below shows where Carr ranks in club history.

### ---- RAIDERS QBs WITH 3-TD PASSES IN A CONTEST -----

Rank	Player	Games
1.	Derek Carr	22
2.	Ken Stabler	20
3.	Daryle Lamonica	19
4.	Rich Gannon	16
5.	Tom Flores	11

### ---- RAIDERS QBs WITH 300 YARDS AND THREE TD PASSES IN A CONTEST -----

Rank	Player	Games
1t.	Derek Carr	9
1t.	Rich Gannon	9
3.	Daryle Lamonica	6
4t.	Kerry Collins	4
4t.	Marc Wilson	4

# 3,000 Yards

Carr is one of just four quarterbacks in NFL history to pass for at least 3,000 yards in each of his first eight seasons in the league.

### ---- QBs W/ EIGHT 3,000 YARD SEASONS TO START CAREER ----

Player	Team	Years
Derek Carr	Raiders	2014-21
Peyton Manning	Colts	1998-05
Cam Newton	Panthers	2011-18
Russell Wilson	Seahwks	2012-19

# 4,000 Yards and 20 TDs

**QB Derek Carr** became just one of three quarterbacks in the NFL to pass for 4,000-plus yards and 20-plus TDs in each of the last three seasons.

#### -- 4,000 YARD/20 PASS TD SEASONS IN LAST THREE SEASONS--

Player	Team	Seasons
Derek Carr	Raiders	2019-21
Patrick Mahomes	Chiefs	2019-21
Tom Brady	Patriots/Buccaneers	2019-21

# THROWING FOR SIX

Carr has enjoyed one of the most prolific starts to a career in NFL history, especially when it comes to finding the end zone. His 53 TDs rank third-most by any NFL player through his first two seasons, trailing only Justin Herbert (69) and Dan Marino (68). His 193 TDs are 10th-most in the NFL since 2014.

### TOUCHDOWN PASSES THROUGH FIRST TWO NFL SEASONS

Rank	Player	Years	TDs
1.	Justin Herbert	2020-21	69
2.	Dan Marino (Mia.)	1983-84	68
3.	Derek Carr (Oak.)	2014-15	53
4t.	Peyton Manning (Ind.)	1998-99	52
4t.	Russell Wilson (Sea.)	2012-13	52

### TOUCHDOWN PASSES THROUGH FIRST THREE NFL SEASONS

Rank	Player	Years	TDs
1.	Dan Marino (Mia.)	<del>1983</del> -85	98
2.	Andrew Luck (Ind.)	2012-14	86
3.	Peyton Manning (Ind.)	1998-2000	85
1	Derek Carr (Oak )	2014-16	21

### TOUCHDOWN PASSES THROUGH FIRST FOUR NFL SEASONS

Player	Years	TDs
Dan Marino (Mia.)	<del>1983</del> -86	142
Patrick Mahomes (KC)	2017-20	114
Peyton Manning (Ind.)	1998-2001	111
Russell Wilson (Sea.)	2012-15	106
Deshaun Watson (Hou.)	2017-20	104
Derek Carr (Oak.)	2014-17	103
Josh Allen (Buf.)	2018-21	103
Andrew Luck (Ind.)	2012-15	101
	Dan Marino (Mia.) Patrick Mahomes (KC) Peyton Manning (Ind.) Russell Wilson (Sea.) Deshaun Watson (Hou.) Derek Carr (Oak.) Josh Allen (Buf.)	Dan Marino (Mia.)       1983-86         Patrick Mahomes (KC)       2017-20         Peyton Manning (Ind.)       1998-2001         Russell Wilson (Sea.)       2012-15         Deshaun Watson (Hou.)       2017-20         Derek Carr (Oak.)       2014-17         Josh Allen (Buf.)       2018-21

#### TOUCHDOWN PASSES THROUGH FIRST FIVE NFL SEASONS

	9	70 1 1 1 7 L 1 11 L 0	
Rank	Player	Years	TDs
1.	Dan Marino (Mia.)	1983-87	168
2.	Patrick Mahomes (KC)	2017-21	151
3.	Peyton Manning (Ind.)	1998-2002	138
4.	Andrew Luck (Ind.)	2012-16	132
5t.	Russell Wilson (Sea.)	2012-16	127
5t.	Matt Ryan (Atl.)	2008-12	127
7.	Andy Dalton (Cin.)	2011-15	124
8.	Derek Carr (Oak.)	2014-18	122

### TOUCHDOWN PASSES THROUGH FIRST SIX NFL SEASONS

Rank	Player	Years	TDs
1.	Dan Marino (Mia.)	<del>1983</del> -87	<del>196</del>
2.	Peyton Manning (Ind.)	1998-2003	167
3.	Russell Wilson (Sea.)	2012-17	161
4.	Matt Ryan (Atl.)	2008-13	153
5.	Patrick Mahomes (KC)	2017-21	151
6.	Brett Favre (GB)	1991-96	147
7t.	Derek Carr (Oak.)	2014-19	143
7t.	Dak Prescott (Dal.)	2016-21	143

#### TOUCHDOWN PASSES THROUGH FIRST SEVEN NFL SEASONS

Rank	Player	Years	TDs
1.	Dan Marino (Mia.)	1983-89	220
2.	Peyton Manning (Ind.)	1998-2004	216
3.	Russell Wilson (Sea.)	2012-18	196
4.	Brett Favre (GB)	1991-97	182
5.	Matt Ryan (Atl.)	2008-14	181
6.	Andrew Luck (Ind.)	2012-18	171
7.	Derek Carr (Oak./LV)	2014-20	170

#### TOUCHDOWN PASSES THROUGH FIRST EIGHT NFL SEASONS

Rank	Player	Years	TDs
1.	Peyton Manning (Ind.)	1998-2005	244
1.	Dan Marino (Mia.)	1983-90	241
3.	Russell Wilson (Sea.)	2012-19	227
4.	Brett Favre (GB)	1991-98	213
5.	Matt Ryan (Atl.)	2008-15	202
6.	Tom Brady (NE)	2000-07	197
7.	Derek Carr (Oak./LV)	2014-21	193

# 100 Passer Rating

Carr has posted passer ratings of at least 100 points in 44 career games (30-14 record) after his performance. With his 33rd such game in Week 1 of 2020, Carr surpassed Raiders legend Ken Stabler for most in franchise history.

#### ----- CARR'S 100-PLUS PASSER RATING GAMES -----

Date	Opp.	Passer Rtg.	Yards	TDs	INTs	Result
$\frac{345}{12/07/14*}$		140.2	254	3	0	W, 24-13
10/25/15		137.7	289	3	0	W, 37-29
10/28/14		136.6	244	3	0	L, 28-42
09/17/17	NYJ	136.6	230	3	0	W, 45-20
11/26/17	Den.	136.3	253	2	0	W, 21-14
10/17/21	Den.	134.4	341	2	0	W, 34-24
11/01/15	NYJ	130.9	333	4	0	W, 34-20
10/11/20	at KC	126.7	347	3	1	W, 40-32
09/19/21	at Pit.	126.2	382	2	0	W, 26-17
10/27/19	at Hou.		285	3	0	L, 24-27
10/02/16	at Bal.	123.4	199	4	0	W, 28-27
12/02/18	KC	123.4	285	3	0	L, 33-40
12/24/16	Ind.	122.6	228	3	0	W, 33-25
12/24/18	Pit.	122.4	322	2	0	W, 24-21
09/09/19	Den.	121.0	259	1	0	W, 24-16
09/21/20	NO	120.7	282	3	0	W, 34-24
11/29/15	at Ten.	120.7	330	3	0	W. 24-21
11/22/20	KC	119.7	275	3	1	L, 31-35
09/27/20	at NE	117.7	261	2	0	L, 20-36
10/20/19	at GB	117.4	293	2	1	L, 24-42
12/22/19	at LAC	118.2	291	1	0	W, 24-17
10/30/16	at TB	117.4	513	4	0	W, 30-24 (OT)
11/21/16	Hou.	117.4	295	3	1	W, 27-20
11/21/10	Det.	116.2	289	2	0	W, 31-24
09/27/15	at Cle.	115.9	314	2	0	W, 27-20
12/08/19	Ten.	115.7	263	2	0	L. 21-42
09/18/16	Atl.	115.2	299	3	0	L, 28-35
09/16/18	at Den.	114.6	288	1	0	L, 19-20
09/10/17	at Ten.	114.3	262	2	0	W, 26-16
10/24/21	Phi.	113.6	323	2	1	W, 33-22
11/08/20	at LAC	108.1	165	2	0	W, 31-26
10/12/14	SD	100.1	282	4	1	L, 28-31
09/13/20	at Car.	107.7	239	1	0	W, 34-30
10/04/20	Buf.	107.3	311	2	0	L, 23-30
11/17/19	Cin.	107.3	292	1	1	W, 17-10
09/29/19	at Ind.	105.7	189	2	0	W, 17-10 W, 31-24
12/26/20	Mia.	103.4	336	1	0	L, 25-26
09/22/19	Min.	104.5	242	2	1	L, 23-20 L, 14-34
11/25/21	at Dal.	103.7	373	1	0	W,36-33 (OT)
10/19/17	KC	101.7	417	3	0	W, 31-30
	Bal.	101.7	351	3	1	
09/20/15 11/18/18	ваі. Ari.	100.9	351 192	2	0	W, 37-33 W, 23-21
			315	2	1	,
11/27/16	Car.	100.2		1		W, 35-32
10/01/17	at Den.	100.0	143	1	0	L, 10-16

<sup>\* 4</sup>th highest by first-year player since 1970 AFL-NFL merger

<sup>^ 7</sup>th highest road rating in franchise history



# **COMEBACK CARR**

Carr has orchestrated 30 game-winning drives in his career. Shown below are the 30 combined drives:

- 17-play, 80-yard TD drive (7:21) vs. Kansas City on Nov. 20. 2014 (9-yard TD to James Jones)
- 9-play, 80-yard TD drive (1:44) vs. Baltimore on Sept. 20, 2015 (12-yard TD to Seth Roberts)
- 9-play, 90-yard TD drive (3:20) at Tennessee on Nov. 29, 2015 (12-yard TD to Seth Roberts)
- 3-play, 11-yard drive (0:16) at Denver on Dec. 13, 2015 (16-yard TD to Mychal Rivera)
- 15-play, 67-yard drive (6:55) in overtime vs. San Diego on Dec. 24, 2015 (31-yard Sebastian Janikowski FG)
- 11-play, 75-yard drive (5:16) at New Orleans on Sept. 11, 2016 (10-yard TD to Seth Roberts and two-point conversion to WR Michael Crabtree)
- 6-play, 66-yard drive (1:24) at Baltimore on Oct. 2, 2016 (23-yard TD to WR Michael Crabtree)
- 5-play, 60-yard drive (1:36) in overtime at Tampa Bay on Oct. 30, 2016 (41-yard TD to Seth Roberts)
- 5-play, 85-yard drive (1:32) vs. Houston on Nov. 21, 2016 (35-yard TD to WR Amari Cooper)
- 12-play, 82-yard drive (3:20) vs. Carolina on Nov. 27, 2016 (23-yard Sebastian Janikowski FG)
- 5-play, 59-yard drive (0:40) vs. Buffalo on Dec. 4, 2016 (37-yard TD to WR Amari Cooper)
- 9-play, 54-yard drive (3:47) at San Diego on Dec. 18, 2016 (44-yard Sebastian Janikowski FG)
- 11-play, 85-yard drive (2:25) vs. KC on Oct. 19, 2017 (2-yard TD to WR Michael Crabtree)
- 11-play, 70-yard drive (3:41) vs. Cle on Sept. 30, 2018 (29-yard Matt McCrane FG)
- 9-play, 63-yard drive (1:53) at Ari. on Nov. 18, 2018 (35-yard Daniel Carlson FG)
- 8-play, 75-yard drive (2:34) vs. Pit. on Dec. 9, 2018 (6-yard TD to TE Derek Carrier)
- 13-play, 97-yard drive (5:52) vs. Chi. on Oct. 6, 2019 (2-yard TD rush by RB Josh Jacobs)
- 7-play, 75-yard drive (3:12) vs. Det. on Nov. 3, 2019 (9-yard TD to WR Hunter Renfrow)
- 10-play, 75-yard drive (3:00) vs. LAC on Nov. 7, 2019 (18-yard TD rush by RB Josh Jacobs)
  9-play, 75-yard drive (4:08) vs. Car on Sept. 13, 2020 (6-
- 9 7-play, 75-yard drive (4:06) vs. Car on Sept. 13, 2020 (6: yard TD rush by RB Joseb Jacobs)
- 10-play, 45-yard drive (5:16) at KC on Oct. 11, 2020 (43-yard FG by K Daniel Carlson)
- 15-play, 75-yard drive (8:54) at Cle. on Nov. 1, 2020 (4-yard TD to WR Hunter Renfrow)
- 4-play, 61-yard drive (0:30) at NYJ on Dec. 6, 2020 (46-yard TD to WR Henry Ruggs III)
- 7-play, 77-yard drive (1:23) at Den. on Jan. 3, 2021 (1-yard TD rush by Josh Jacobs Carr to Waller 2-point conversion)
- 2-play, 31-yard drive (3:44) in overtime vs. Bal. on Sept. 13, 2021 (31-yard TD to Zay Jones)
- 8-play, 72-yard drive (2:49) in overtime vs. Mia. on Sept. 26, 2021 (22-yard FG by Daniel Carlson)
- 8-play, 67-yard drive (4:12) in overtime at Dal. on Nov. 25, 2021 (29-yard FG by Daniel Carlson)
- 8-play, 41-yard drive (1:50) at Cle. on Dec. 20, 2021 (48-yard FG by Daniel Carlson)
- 10-play, 60-yard drive (1:56) at Ind. on Jan. 2, 2022 (33-yard FG by Daniel Carlson)
- é-play, 46-yard drive (4:30) vs. LAC on Jan. 9, 2022 (47-yard FG by Daniel Carlson)

# MADD MAXX



**DE Maxx Crosby** was drafted in the fourth round (106th overall) of the 2019 NFL Draft...Ranked-fourth in franchise history for most sacks (17) by a player through his first two seasons...Tied for second in club history with four sacks in a single game...Has been awarded AFC Defensive Player of the Week two times and AFC Special Teams

Player of the Week once during his career...In 2020, started all 16 games for the first time in his career, tallying 39 stops (20 solo), a team-high seven sacks, fumble recovery and one pass defensed in addition to two blocked kicks on special teams...As a rookie in 2019, posted 46 tackles (35), a career-high 10 sacks, four forced fumbles and four passes defensed...Became just the second rookie in franchise history to record 10 sacks in a season...Also became the second player in franchise history to record at least 10 sacks and 15 tackles for loss in a single season...Finished second in the Associated Press Defensive Rookie of the Year voting for his superb campaign...Was named a 2022 Pro Bowler, marking his first career selection.

#### ---- MAXX CROSBY STATS ----

Year	GP	GS	Total	Solo	Asst.	Sacks	Yds.	INTs	PD	FF
2019	16	10	46	35	11	10.0	69.5	0	4	4
2020	16	16	38	17	18	7.0	38.0	0	1	0
2021	17	17	55	36	19	8.0	52.5	0	7	0
Totals	49	43	140	91	49	25.0	160.0	0	12	4

# YEAR 3 TOTALS

A look below shows where Crosby's sacks rank in franchise history through his first three seasons as a Raider:

#### --- RAIDERS SACK LEADERS THROUGH FIRST THREE SEASONS---

Rank	Player	Years	Sacks
1.	Bill Pickel	<del>1983</del> -85	31.0
2.	Khalil Mack	2014-16	30.0
3.	Greg Townsend	1983-85	27.5
4t.	Maxx Crosby	2019-21	25.0
4t.	Sean Jones	1984-86	25.0

# **ALL-TIME RAIDERS ROOKIES**

As a rookie in 2019, became just the second rookie in franchise history to record 10 sacks in a season

#### ---- RAIDERS ROOKIE SACK LEADERS -----

	IVAIDENS NOONIE	SACI LLADLI	
Rank	Player	Year	Sacks
1.	Greg Townsend	1983	10.5
2.	Maxx Crosby	2019	10.0
3.	Aaron Wallace	1990	9.0
4.	Bill Pickel	1983	6.0
5.	Scott Davis	1988	5.5
6t.	Lamarr Houston	2010	5.0
6t.	Trevor Scott	2008	5.0
8t.	Tony Bryant	1999	4.5
8t.	Clelin Ferrell	2019	4.5
8t.	Sio Moore	2013	4.5

3.0

# DEFENSIVE PLAYER OF THE WEEK

Crosby earned his second career AFC Defensive Player of the Week Award in Week 1 of 2021 after posting the stats below:

#### Week 1 of 2021

Stat line: Recorded six tackles (four solo), including two for loss, and two sacks.

#### Registered two sacks

oHis two sacks tied for second-most in the NFL in Week 1.

oHis two sacks tied for first in the AFC in Week 1.

oHis two sacks tied for the second-most in a single-game in his career

oBecame just the third Raiders player since 2000 to record at least two sacks in a season opener.

#### Recorded six total tackles

oHis six total tackles tied for first in the NFL amongst defensive ends in Week 1.

oHis six total tackles rank first in the AFC amongst defensive ends in Week 1.

### •Recorded two tackles for loss

oHis two tackles for loss tied for fourth-most in the NFL in Week

oHis two tackles for loss tied for second-most in the AFC in Week

Crosby earned his first award as a rookie in 2019 after setting a Raider's rookie record in Week 11 with four sacks in the contest against the Cincinnati Bengals. He became the second rookie player in franchise history (Phillip Buchanon - 2002) to earn AFC Defensive Player of the Week Honors and the first Raider to win the award since 2016.

#### Week 11 of 2019

6t.

Stat line: Posted five tackles (four solo), including three for loss, four sacks and one forced fumble.

### Recorded four sacks.

- o Crosby's four sacks in Week 11 were tied for second-most by a rookie in NFL history.
- o Crosby is just the fourth rookie in NFL history to record four sacks in a game and the first to do so since Brian Orakpo in 2009.
- Recorded three sacks in the fourth quarter in Week 11.

# 4th-Round Gem

Crosby became just the fourth player in franchise history who was drafted by the club in the fourth round or later to record double-digit sacks in a single season, joining Greg Townsend, Rod Martin and Rod Coleman.

Shown below are the best rookie single-season sack marks by players who who have been drafted in the fourth round or later in NFL history.

#### ----- ROOKIE SINGLE-SEASON SACK LEADERS DRAFTED IN FOURTH ROUND OR LATER IN NFL HISTORY -----

ROUND OR EXIER IN IN ETHISTORY					
Rank	Player	Team (Year)	Sacks		
1.	Charlie Clemons	Saints (2001)	13.5		
2.	Reggie White	Eagles (1985)	13.0		
3t.	Charles Haley	49ers (1986)	12.0		
3t.	Mark Anderson	Bears (2006)	12.0		
5.	Greg Townsend	Raiders (2006)	10.5		

**Raiders** (2019)

10.0

Maxx Crosby

# SINGLE-GAME SACKS

Crosby earned AFC Defensive Player of the Week honors in Week 11 of 2019 after recording a Raiders rookie record four sacks, a mark that is tied for second-most in NFL history among rookies.

RAIDERS SINGLE-GAME SACK LEADERS				
Rank	Player	Year	SACKS	
1t.	Howie Long	1983	5.0	
1t.	Khalil Mack	2015	5.0	
3t.	Maxx Crosby	2019	4.0	
3t.	Anthony Smith	1992	4.0	
3t.	Anthony Smith	1993	4.0	
3t.	Kamerion Wimbley	2011	4.0	
7t.	Howie Long	1982	3.5	
7t.	Bill Pickel	1984	3.5	
7t.	Greg Townsend	1989	3.5	

2021

#### ---- NFL ROOKIE SINGLE-GAME SACK LEADERS ----

**Greg Townsend** 

Maxx Crosby

10t.

Player	Year	SACKS		
Leslie O'Neil	1986	5.0		
Maxx Crosby	2019	4.0		
Cornelius Bennett	1987	4.0		
Brian Orakpo	2009	4.0		
Sean McInerney	1987	3.5		
Kendall Reyes	2012	3.5		
Jason Jones	2008	3.5		
	Player Leslie O'Neil Maxx Crosby Cornelius Bennett Brian Orakpo Sean McInerney Kendall Reyes	Player Year Leslie O'Neil 1986 Maxx Crosby 2019 Cornelius Bennett 1987 Brian Orakpo 2009 Sean McInerney 1987 Kendall Reyes 2012		

### ---- RAIDERS ROOKIE SINGLE-GAME SACK LEADERS -----

Rank	Player	Year	SACKS
1.	Maxx Crosby	2019	4.0
2.	Greg Townsend	1983	3.0
3.	Clelin Ferrell	2019	2.5

# SACKS AND 4 FORCED

Became the fifth rookie since at least 2000 to record double-digit sacks and at least four forced fumbles in their rookie campaign. The elite list Crosby joined is found below.

#### ----- ROOKIES W/ 10 SACKS AND 4 FORCED FUMBLES -----

Year	Player	Sacks	Forced Fumbles
2002	Dwight Freeney	13.0	9
2002	Julius Peppers	12.0	5
2003	Terrell Suggs	12.0	6
2006	Mark Anderson	12.0	4
2019	Maxx Crosby	10.0	4

# **2019 Rookie Sack Leaders**

Crosby finished the season as only the second defender in franchise history to record double-digit sacks as a rookie. He finished second in the NFL among rookies with 10 sacks on the season.

#### ---- 2019 ROOKIE SACK LEADERS -----

Rank	Player	Team	SACKS
1.	Josh Allen	Jaguars	10.5
2.	Maxx Crosby	Raiders	10.0
3.	Nick Bosa	49ers	9.0
4.	Brian Burns	Panthers	7.5
5.	Montez Sweat	Redskins	7.0
6.	Chase Winovich	Patriots	5.5
7.	Ed Oliver	Bills	5.0
8t.	Clelin Ferrell	Raiders	4.5
8t.	Oshane Ximines	Giants	4.5
10t.	Sam Eguavoen	Dolphins	3.5
10t.	Dre'Mont Jones	Broncos	3.5

### JOSH JACOBS



With the 24th overall selection in the 2019 NFL Draft, the Raiders selected **RB Josh Jacobs** to be their bell-cow back out of the University of Alabama. Jacobs made his rookie debut on Monday Night Football at home against the Denver Broncos. With 23 carries for 85 yards and two rushing scores, while adding one reception for 28 yards, Jacobs became the first player since RB LaDainian Tomlinson (2001) to tally two

rushing TDs and 100 yards from scrimmage in his rookie debut. Jacobs also became the first player in franchise history to score two rushing TDs in his NFL debut. Since then, Jacobs took the NFL by storm, becoming the first rookie in franchise history to earn two NFL Offensive Rookie of the Month honors (October and November), while racking up five 100yard performances and also breaking RB Marcus Allen's franchise rookie rushing record set in 1982 for total rushing yards and 100-yard contests. Jacobs also became the 21st player in NFL history with 1,000 rushing yards through his first 12 career contests. In Week 1 of 2020, he picked up right where he left off as a rookie, becoming the first player in Raiders history to score three times on the ground in a season opener. Jacobs finished 2020 appearing in 15 games and setting career highs in rush attempts (273) and touchdowns (12). His 12 scores on the ground tied for third-most in Raiders single-season history. In 2021, become the franchise's leader in rushing yards (3,087) through a player's first three seasons, surpassing Hall of Famer Marcus Allen's 2,879 yards.

JOSH JACOBS' STATS								
Year	Team	GP	GS	Att.	Yds.	Avg.	Lg.	TD
2019	Oakland	13	13	242	1,150	4.8	51	7
2020	Las Vegas	15	15	273	1,065	3.9	28t	12
2021	Las Vegas				872	4.0	28	9
Totals		43	42	732	3,087	4.2	51	28

### 100-YARD GAMES

Just 43 games into **RB Josh Jacobs** career he has tallied nine contests with at least 100 yards on the ground. As a rookie in 2019, Jacobs recorded the most 100-yard contests (five) by a first-year player in franchise history and set the rookie rushing record previously held by Marcus Allen. His nine 100-yard games tie Napoleon Kaufaman for most 100-yard rushing games by a Raider in his first three seasons. A look below highlights each of Jacob's 100-yard performances.

### ---- JACOB'S 100-YARD RUSHING GAMES -----

П				,			
	Date	Орр.	Yards	Carries	Avg.	TDs	Result
	01/09/22	LAC	132	26	5.1	1	W, 35-32 (OT)
	12/26/21	Den.	129	27	4.8	0	W, 17-13
	11/01/20	Cle.	129	31	4.2	0	W, 16-6
	10/20/10	at GB	124	21	5.9	0	L, 24-42
	10/06/19	Chi. (Lon.)	123	26	4.7	2	W, 24-21
	11/03/19	Det.	120	28	4.3	2	W, 31-24
	11/17/19	Cin.	112	23	4.9	0	W, 17-10
	11/15/20	Den.	112	21	5.3	2	W, 37-12
	12/01/19	at KC	104	17	6.1	0	L, 9-40

# Rushing TDs

**RB Josh Jacobs** has recorded 28 rushing touchdowns just 43 games into his NFL career, a mark that ranks second in franchise history through a players first three seasons with the team, trailing only Marcus Allen's 33 touchdown runs posted between 1982 and 1984.

Jacobs has rushed for multiple TDs in eight games through his first three seasons and is only 1 of 4 players in NFL with seven-plus rush TDs in each of past three seasons. Show below is the list of players to accomplish the feat:

### ---- Players with 7+ rush TDs in each of past three seasons ----

Rank	Player	Years
1t.	Josh Jacobs	2019-21
1t.	Derrick Henry	2019-21
1t.	Nick Chubb	2019-21
1t.	Melvin Gordon III	2019-21

# RAIDERS RUSHING LEADER

In Week 16 of 2021 against the Denver Broncos, **RB Josh Jacobs** surpassed Marcus Allen for most rushing yards in franchise history by a player in his first three seasons. Jacobs is the only player in franchise history to rush for 1,000 yards in each of his first two seasons.

#### ---- Most Rushing Yards In First Three Seasons (Raiders) ----

Rank	Player	Years	<b>Yards</b>
1.	Josh Jacobs	2019-21	3,087
2.	Marcus Allen	1982-84	2,879
3.	Napoleon Kaufman	1995-97	2,658
4.	Bo Jackson	1987-89	2,084
5.	Darren McFadden	2008-10	2,013

# RANKINGS

Since entering the league in 2019, RB Josh Jacobs has been one of the most productive running backs in the National Football League. Jacobs ranks in the Top-5 in both rushing yards and rushing touchdowns among all running backs:

### ---- MOST RUSHING TDs SINCE 2019 (AMONG RBs) -----

Rank	Player	Team	Rush TDs
1.	Derrick Henry	Titans	43
2.	Dalvin Cook	Vikings	35
3t.	Aaron Jones	Packers	29
3t.	Jonathan Taylor	Colts	29
5t.	Nick Chubb	Browns	28
5t.	Ezekiel Elliott	Cowboys	28
5t.	Josh Jacobs	Raiders <sup>°</sup>	28

### ---- MOST RUSHING YARDS SINCE 2019 (AMONG RBs) -----

Rank	Player	Team	Rush Yards
1.	Derrick Henry	Titans	4,504
2.	Dalvin Cook	Vikings	3,851
3.	Nick Chubb	Browns	3,820
4.	Ezekiel Elliott	Cowboys	3,338
5.	Josh Jacobs	Raiders <sup>°</sup>	3,087

# RUSHING YARDS PER GAME

Below shows where RB Josh Jacobs finished in each of his first three seasons in yards per game ranking in the NFL:

# ----- 2021 RUSHING YARDS PER GAME ----

Rank	Player	Team	Rush Yds/G
1.	Jonathan Taylor	Colts	106.5
2.	Nick Chubb	Browns	89.9
3.	Dalvin Cook	Vikings	89.2
4. 5.	Joe Mixon	Bengals	75.3
5.	Najee Harris	Steelers	70.6
6.	Alvin Kamara	Saints	69.1
7.	David Montgomery	Bears	65.3
8.	Antonio Gibson	Football Team	64.8
9.	Miles Sanders	Eagles	62.8
10.	Damien Harris	Patriots	61.9
11.	Ezekiel Elliot	Cowboys	58.9
<b>12</b> .	Josh Jacobs	Raiders <sup>'</sup>	58.1

### ---- 2020 RUSHING YARDS PER GAME ----

Rank	Player	Team	Rush Yds/G
1.	Derrick Henry	Titans	126.7
2.	Dalvin Cook	Vikings	111.2
3.	Nick Chubb	Browns	88.9
4.	Aaron Jones	Packers	78.9
5.	Jonathan Taylor	Colts	77.9
6.	James Robinson	Jaguars	76.4
7.	Miles Sanders	Eagles	72.3
8t.	David Montgomery	Bears	71.3
8t.	Joe Mixon	Bengals	71.3
10.	Josh Jacobs	Raiders	71.0

### ---- 2019 RUSHING YARDS PER GAME ----

Rank	Player	Team	Rush Yds/G
1.	Derrick Henry	Titans	102.7
2.	Nick Chubb	Browns	93.4
<b>3</b> .	Josh Jacobs	Raiders	88.5
4.	Christian McCaffrey	Panthers	86.7
5.	Ezekiel Elliott	Cowboys	84.8

# All-Time Single Season Leaders

In Week 13 of 2019, RB Josh Jacobs has become just the 12th player in Raiders lore to rush for 1,000 yards in a single season and did so in just his 12th career contest. He is one of four players in franchise history to accomplish the feat through the first 12 games of a season. Jacobs is also the only rookie in franchise history to cross 1,000 yards in a single season. Jacobs crossed the 1,000yard mark in 2020 and became just the third player in club history to record multiple seasons with 1,000 rushing yards. Jacobs is just the 33rd player in NFL history and first in club history to begin his career with back-to-back 1,000 yard campaigns. A look below shows where he ranks in Raiders history.

#### ----- RAIDERS SINGLE-SEASON RUSHING LEADERS -----

Rank	Player	Year	<b>Rushing Yards</b>
1.	Marcus Allen	1985	1,759
2.	Napoleon Kaufman	1997	1,294
3.	Mark van Eeghen	1977	1,273
4.	Marcus Allen	1984	1,168
5.	Darren McFadden	2010	1,157
6.	Josh Jacobs	2019	1,150
7.	Harvey Williams	1995	1,114
8.	Marv Hubbard	1972	1,100
9.	Clem Daniels	1963	1,099
10.	Mark van Eeghen	1978	1,080
11.	Latavius Murray	2015	1,066
<b>12</b> .	Josh Jacobs	2020	1,065
12.	Tyrone Wheatley	2000	1,046
13.	LaMont Jordan	2005	1,025
14.	Marcus Allen	1983	1,014
15.	Mark van Eeghen	1976	1,012



### **2020 NFL Rushing Leaders**

**RB Josh Jacobs** rushed for 93 yards on the ground in Week 1 against the Carolina Panthers on 25 carries and added three TDs. He became the first player in Raiders history to record three rushing TDs in a Week one contest. Additionally, Jacobs became just the second player in NFL history to notch at least two rushing TDs in Week 1 of his first and second year in the NFL. Jacobs finished ranked eighth in the NFL in rushing yards in 2020 and tied for fourth in rushing touchdowns.

#### ---- 2020 RUSHING LEADERS ----

Rank	Player	Team	Rushing Yards
1.	Derrick Henry	Titans	2,027
2.	Dalvin Cook ´	Vikings	1,557
3.	Jonathan Taylor	Colts	1,169
4.	Aaron Jones	Packers	1,104
5t.	James Robinson	Jaguars	1,070
5t.	David Montgomery	Bears	1,070
7.	Nick Chubb	Browns	1,067
8.	Josh Jacobs	Raiders	1,065
9.	Lamar Jackson	Ravens	1,005
10.	Melvin Gordon	Broncos	986

#### ---- 2020 RUSHING TOUCHDOWN LEADERS -----

Rank	Player	Team	Rushing TDs
1.	Derrick Henry	Titans	17
2t.	Dalvin Cook	Vikings	16
2t.	Alvin Kamara	Saints	16
4t.	Josh Jacobs	Raiders	12
4t.	Cam Newton	Patriots	12
4t.	Nick Chubb	Browns	12
7t.	Kyler Murray	Cardinals	11
7t.	Antonio Gibson	Washington	11
7t.	Jonathan Taylor	Colts	11

# **2019 NFL Rushing Leaders**

**RB Josh Jacobs** rushed for 1,150 yards in just his first 13 contests as a rookie, good for eighth-most in the NFL. In Week 11, Jacobs became the 12th player in NFL history with at least 900 yards (923) through a player's first 10 career games. Jacobs crossed the 1,000-yard barrier in Week 13, marking the 16th time in club history a player has rushed for 1,000 yards. Below shows a closer look at rushing leaders across the league.

### ---- 2019 NFL RUSHING LEADERS -----

Rank	Player	Team	Rushing Yards
1.	Derrick Henry	Titans	1,540
2.	Nick Chubb	Browns	1,494
3.	Christian McCaffrey	Panthers	1,387
4.	Ezekiel Elliott	Cowboys	1,357
5.	Chris Carson	Seahawks	1,230
6.	Lamar Jackson	Ravens	1,206
7.	Leonard Fournette	Jaguars	1,152
8.	Josh Jacobs	Raiders	1,150
9.	Joe Mixon	Bengals	1,137
10.	Dalvin Cook	Vikings	1.135

\*Jacobs' 1,150 yards on the ground rank first in franchise history among all rookie rushers, topping Marcus Allen's previous record of 697 yards set in 1982.

### ELITE ROOKIE SEASON

**RB Josh Jacobs** ranked among NFL history's elite when it comes to rushing yards as a 21-year-old. Shown below is the Top-15 season performances by a player 21-or-younger in a single-season in the NFL.

Rank	Player	Year	Yards
1.	Ezekiel Elliott	2016	1,631
2.	Edgerrin James	1999	1,553
3.	Clinton Portis	2002	1,508
4.	Barry Sanders	1989	1,470
5.	Jerome Bettis	1993	1,429
6.	Jamal Lewis	2000	1,364
7.	Jordan Howard	2016	1,313
8.	Saquon Barkley	2018	1,307
9.	Marshall Faulk	1994	1,282
10.	Jonathan Taylor	2020	1,169
11.	Josh Jacobs	2019	1,150
12.	Jeremy Hill	2014	1,124
13.	Marshawn Lynch	2007	1,115
14.	Todd Gurley	2015	1,106
15.	Kevin Smith	2008	976

# RAIDERS DEBUT

**RB Josh Jacobs'** 85 yards on the ground in Week 1 of 2019 ranks third in franchise history among all rookies in their NFL debut.

MOST	<b>RUSHING YARDS IN</b>	<b>IRAI</b>	<b>DERS DEBUT</b>	

Year	Player	Yards	TDs
1982	Marcus Allen	116	1
1965	Roger Hagberg	87	0
2019	Josh Jacobs	85	2
2016	Jalen Richard	84	1

\*Jacobs also became the first Raiders player since 1972 to score multiple TDs in his NFL debut.

# ROOKIE RECORD HOLDER

Just eight games into his rookie campaign, **RB Josh Jacobs** etched himself among the many Raiders greats, surpassing Marcus Allen's 37-year-old franchise record for rushing yards in a single season by a rookie. A look below is where Jacobs stands.

### ----- RAIDERS ROOKIE SINGLE-SEASON MARKS -----

Rank	Player	Year	Rushing Yards
1.	Josh Jacobs	2019	1,150
1.	Marcus Allen	1982	697
2.	Arthur Whittington	1978	661
4.	Greg Robinson	1993	591
5.	Bo Jackson	1987	554

\*Jacobs also broke a tie with Marcus Allen for the most 100-yard rushing games as a rookie in club history with his fourth in Week 11.

# ROOKIE OF THE MONTH

After a strong start to his rookie campaign in 2019, RB Josh Jacobs owned the month of October and became the first rookie in franchise history to be named NFL Offensive Rookie of the Month, joining CB Charles Woodson (1998) as the only other rookie in club history to earn the honor on either side of the ball. Take a look at some of his stats from the month of October below.

Stat line: Rushed 62 times for 313 yards and two rushing touchdowns, adding eight receptions for 45 yards in just three games during the month of October.

#### • Two 100-yard rushing contests.

- o Tied for first in the NFL among all players during the month of October.
- o First in the NFL among rookies during the month of October.
- Most rushing yards (123) by a rookie running back in the 27 NFL games played in London since 2007.

#### Averaged 104.3 rushing yards per game in October.

- o Ranked fourth in the NFL during the month of October.
- o Ranked third in the AFC during the month of October.
- o Ranked first among all rookies during the month of October.

#### • 313 rushing yards in October.

- o Ranked seventh in the NFL during the month of October.
- o Ranked fourth in the AFC during the month of October.
- o Ranked first among all rookies during the month of October.
- o Most rushing yards by a Raiders rookie during the month of October in franchise history (and did so in just three contests).

#### Averaged 5.05 yards per carry in the month of October.

o Ranked first in the NFL among all players with at least 60 carries during the month of October.

# **2**X ROOKIE OF THE MONTH

RB Josh Jacobs continued to roll in the month of November in 2019 and tacked on his second consecutive NFL Offensive Rookie of the Month Award, becoming the first Raider in club history with two Rookie of the Month honors. Jacobs is the first rookie in the NFL to win the award in consecutive months since Odell Beckham Jr. did so in November and December of 2014.

Stat line: Rushed 94 times for 441 yards and three rushing touchdowns, adding seven receptions for 44 yards from Weeks 9-13.

#### Three 100-yard rushing contests.

- o Ranked tied for first in the NFL among all players.
- o Ranked first in the NFL among rookies.

### Four 100-yard scrimmage contests.

- o Ranked second in the NFL among all players.
- o Ranked first in the AFC among all players.
- o Ranked first in the NFL among all rookies.

#### Rushed for three touchdowns.

- o Ranked tied for fifth in the NFL among all players.
- o Ranked first in the NFL among all rookies.

### Averaged 88.2 rushing yards per game.

- o Ranked fourth in the NFL among all players.
- o Ranked first in the NFL among rookies.

### 441 rushing yards.

- o Ranked second in the NFL among all players.
- o Ranked first in the NFL among all rookies.
- o And in doing so, became just the 12th player in club history with 1,000 yards in a season
- o First rookie to ever do so.
- o Fourth player in team history to do so in the first 12 games of a season.
- o Led all rookies with 1,061 rushing yards and ranked fourth in the NFL overall.

### **2019 Rookie Leader**

RB Josh Jacobs paced all rookies in the league in every major rushing category in 2019. Those stats are highlighted below.

### ----- RUSHING TDs AMONG NFL ROOKIES -----

Rk.	Player Ru	sh TDs
1.	Josh Jacobs (Oak.)	7
2.	David Montgomery (Chi.)	6
3.	Two Tied	4

#### ----- RUSHING YARDS AMONG NFL ROOKIES -----

Rk.	Player F	Rush Yards
1.	Josh Jacobs (Oak.)	1,150
2.	David Montgomery (Ch	i.) 889
3.	Miles Sanders (Phi )	818

#### ---- RUSHING YARDS/GAME AMONG NFL ROOKIES -----

Rk.	Player	Yards/Game
1.	Josh Jacobs (Oak.)	88.5
2.	Devin Singletary (Buf.)	64.6
3.	David Montgomery (Cl	ni.) 55.6

#### ----- YARDS AFTER CONTACT AMONG NFL ROOKIES -----

Rk.	Player R	Rush YAC	
1.	Josh Jacobs (Oak.)	686	
2.	David Montgomery (Chi.)	399	
3.	Devin Singletary (Buf.)	365	

### ----- RUSHING 1ST DOWNS AMONG NFL ROOKIES -----

Rk.	Player 1s	st Downs
1.	Josh Jacobs (Oak.)	53
2.	David Montgomery (Chi.	50
3.	Devin Singletary (Buf.)	37

# ROOKIE TOP SINGLE GAMES

In Week 9 of 2019, RB Josh Jacobs recorded his third game with at least 120 yards on the ground, marking a new franchise record by a rookie running back and breaking Marcus Allen's previous record of two such games. A look below shows some of Jacobs' top rushing performances in 2019 and where they rank in Raiders lore.

### ---- RAIDERS ROOKIE SINGLE-GAME MARKS -----

Rank	Player	Year F	Rushing Yards	
1.	Bo Jackson	1987	221	
2.	Darren McFadden	2008	164	
3.	Marcus Allen	1982	156	
4.	Arthur Washington	1978	134	
5.	Marcus Allen	1982	126	
6.	Josh Jacobs	2019 (Week	7) 124	
7.	Josh Jacobs	2019 (Week	5) 123	
8.	Josh Jacobs	2019 (Week	9) 120	
9.	Marcus Allen	1982	116	
10.	Josh Jacobs	2019 (Week	11) 112	
11.	Josh Jacobs	2019 (Week	13) 104	
12t.	Josh Jacobs	2019 (Week	2) 99	
12t.	DeAndré Washington	2016	99	

\*Jacobs is the first running back with at least three games of multiple rush touchdowns in his first season since Ezekiel Elliott had five in 2016.

### DARREN WALLER



In 2018, TE Darren Waller was signed by the Raiders off of the Baltimore Ravens' practice squad. In 2019, Waller led the team in receptions and receiving yards. Waller's receptions (90), receiving yards (1,145), receiving touchdowns (three) and first-down receptions (53) all led the team. Waller broke the club record and led the

NFL among his position group with five 100-yard contests. In one of the most historic receiving campaigns in franchise history, Waller earned his first Pro Bowl selection after leading the team in all major receiving categories and setting a new club record with 107 receptions, topping Tim Brown's previous mark of 104 catches in 1997. Waller also posted career highs in receiving yards (1,196) and touchdown receptions (nine). He also tied his own record set in 2019 with five games of at least 100 receiving yards. Waller finished the campaign rattling off three straight games with over 100 receiving yards, becoming only the third Raider to accomplish the feat since the merger: Hall of Famer Tim Brown in 1999, Cliff Branch in 1974 and 1976.

### ---- DARREN WALLER'S CAREER STATISTICS -----

Year	Team	GP	GS	Rec.	Yds.	Avg.	Lg.	TD
2015	Bal.	6	1	2	18	9.0	17	0
2016	Bal.	12	3	10	85	8.5	15	2
2018	Oak.	4	0	6	75	12.5	44	0
2019	Oak.	16	16	90	1,145	12.7	75	3
2020	LV	16	15	107	1,196	11.2	38t	9
2021	LV	11	11	55	665	12.1	33	2
Totals		65	46	270	3,184	11.8	75	16

# ALL-TIME RECEPTIONS

In 2020, TE Darren Waller recorded a franchise-record 107 receptions, breaking Hall of Famer WR Tim Brown's previous mark of 104 receptions set during the 1997 campaign. Waller finished fourth in the NFL and first among all tight ends.

### ---- MOST RECEPTIONS BY A PLAYER IN CLUB HISTORY -----

Rank	Player	Year	Receptions
1.	Darren Waller	2020	107
2.	Tim Brown	1997	104
3.	<b>Hunter Renfrow</b>	2021	103
4.	Todd Christensen	1986	95
5t.	Jerry Rice	2002	92
5t.	Todd Christensen	1983	92
7t.	Tom Brown	2001	91
7t.	Charlie Garner	2002	91
9t.	Darren Waller	2019	90
9t.	Tim Brown	1999	90
9t.	Tim Brown	1996	90

Waller is just 1-of-7 tight ends in NFL history to record 100 receptions in a single season.

#### ---- TIGHT ENDS WITH 100 RECEPTIONS IN A SEASON -----(NFL HISTORY)

Rank	Player `	Ýear	Receptions
1.	Zach Ertz (Phi.)	2018	116
2.	Jason Witten (Dal.)	2012	110
3t.	Darren Waller (LV)	2020	107
3t.	Mark Andrews (Bal.)	2021	107
5.	Travis Kelce (KC)	2020	105
6.	Travis Kelce (KC)	2018	103
7.	Tony Gonzalez (KC)	2004	102
8.	Dallas Clark (Ind.)	2009	100

# TIGHT END RANKINGS SINCE


Since the beginning of the 2019 campaign, TE Darren Waller has been one of the most productive tight ends in the National Football League. Waller ranked in the Top-2 in both receptions and receiving yards among all tight ends.

#### ---- MOST RECEPTIONS SINCE 2019 (AMONG TEs) ----

MOST RECEITIONS SHACE 2017 (AMONG 1ES)				
Rank	Player	Team	Receptions	
1.	Travis Kelce	Kansas City	294	
2.	Darren Waller	Las Vegas	252	
3.	Mark Andrews	Baltimore	229	
4.	George Kittle	San Francisco	204	
5.	Zach Ertz	Arizona	198	

### ---- MOST RECEIVING YARDS SINCE 2019 (AMONG TEs) -----

MOST RECEIVING MARKET LOTA MARKET LOTA				
Rank	Player	Team	Rec. Yards	
1.	Travis Kelce	Kansas City	3,770	
2.	Darren Waller	Las Vegas	3,006	
3.	Mark Andrews	Baltimore	2,914	
4.	George Kittle	San Francisco	2,597	
5.	Mike Gesicki	Miami	2,053	



### YARD CLUB

In Week 13 of 2020 against the New York Jets, TE Darren Waller became just the fourth Raider and first tight end to log 200 receiving yards in a contest. The single-game all-time leaders in franchise lore are shown below.

#### ---- MOST RECEIVING YARDS BY A TE IN CLUB HISTORY -----

Rank	Player	Year	Receptions	Yards	
1.	Art Powell	1963	10	247	
2.	Amari Cooper	2016	11	210	
3.	Art Powell	1965	11	206	
4.	Darren Waller	2020	13	200	
5.	Warren Wells	1970	7	198	
6.	Jessie Hester	1986	4	193	
7.	Tim Brown	1999	11	190	
8.	Tim Brown	1993	10	183	
9.	Art Powell	1963	7	181	
10.	Jared Cook	2018	9	180	

# Touchdown Receptions

In 2020, TE Darren Waller became just the fifth Raiders tight end in club history to log at least nine touchdown receptions and the first to do so since Rickey Dudley in 1999. Waller finished third in 2020 among tight ends with nine scores.

#### ---- MOST TD RECEPTIONS IN CLUB HISTORY (TEs) -----

Rank	Player	Year	<b>TD Receptions</b>
1.	Todd Christensen	1983	12
2t.	Dave Casper	1976	10
2t.	Billy Cannon	1967	10
4t.	Darren Waller	2020	9
4t.	Dave Casper	1978	9
4t.	Rickey Dudley	1999	9
7t.	Raymond Chester	1979	8
7t.	Todd Christensen	1986	8
7t.	Raymond Chester	1972	8

#### ---- MOST TD RECEPTIONS IN 2020 -----

Rank	Player	Team	<b>TD Receptions</b>
1.	Davante Adams	Green Bay	18
2.	Tyreek Hill	Kansas City	15
3.	Adam Thielen	Minnesota	14
4.	Mike Evans	Tampa Bay	13
5t.	A.J. Brown	Tennessee	11
5t.	Travis Kelce	Kansas City	11
5t.	Robert Tonyan	Green Bay	11
8t.	Tyler Lockett	Seattle	10
8t.	DK Metcalf	Seattle	10
10t.	Darren Waller	Las Vegas	9

# **200 Yards and Two TDs**

In Week 13 of 2020, **TE Darren Waller** logged one of the greatest performances from a tight end in NFL history, tallying 13 receptions for 200 yards and two touchdowns. He set a franchise record for most receiving yards by a tight end and became just the third player in club lore to record at least 200 receiving yards in a game. More accolades from his career day are shown below.

#### ---- 200 Receiving Yards and Two TDs (NFL HISTORY, TEs) -----Player Team **Years** Jackie Smith St. Louis Cardinals 1963 Rich Caster New York Jets 1972

Shannon Sharpe **Denver Broncos** 2002 **Darren Waller** Las Vegas Raiders 2020

#### ---- 10 Rec., 150 Rec. Yards & 2 TDs, (NFL History, TEs) ----**Player** Team **Years** Shannon Sharpe Denver Broncos 1996 & 2002 Travis Kelce Kansas City Chiefs 2018 & 2021 Kellen Winslow San Diego Chargers 1983 Todd Christensen Los Angeles Raiders 1983 **Darren Waller** Las Vegas Raiders 2020

### ---- 10 Receptions, 150 Receiving Yards & 2 TDs (Raiders) ----

	ritoconting rando at	0 \
Player	Years	Games
Art Powell	<del>1963</del> , 1965	2
Tim Brown	1993	1
Todd Christensen	1983	1
Amari Cooper	2017	1
Darren Waller	2020	1

# WALLER'S RECEPTIONS

In Week 13 of 2020 against the New York Jets, TE Darren Waller shined and hauled in a career-high 13 passes in the contest, the second-most among NFL tight ends last season.

### --- SINGLE-GAME RECEPTIONS IN 2020 ---

Rank	Player	Opponent	Week	Receptions
1.	Keenan Allen (LAC)	N.Y. Jets	11	16
2t.	George Kittle (SF)	Philadelphia	4	15
2t.	Tyler Lockett (Sea.)	Arizona	7	15
4t.	DeAndre Hopkins (Ari	.)San Francisco	1	14
4t.	Davante Adams (GB)	Indianapolis	1	14
6t.	Darren Waller (LV)	N.Y. Jets	13	13
6t.	Tyreek Hill (KC)	Tampa Bay	12	13
6t.	Keenan Allen (LAC)	Carolina	3	13
6t.	Alvin Kamara (NO)	Green Bay	3	13
6t.	Davante Adams (GB)	Houston	7	13
6t.	Logan Thomas (Was.)	Seattle	15	13
12t.	Darren Waller (LV)	New Orleans	2	12
12t.	Emmanuel Sanders (Der	n.) L.A. Chargers	5	12
12t.	Jakobi Meyers (NE)	N.Y. Jets	9	12
12t.	Amari Cooper (Dal.)	Cleveland	4	12
12t.	DK Metcalf (Sea.)	San Francisco	8	12
12t.	Diontae Johnson (Pit.)	Jacksonville	11	12
12t.	Robert Woods (LAR)	Tampa Bay	11	12
12t.	Tyler Lockett (Sea.)	San Francisco	17	12

\*\*\*Waller's 12 receptions on Monday Night Football in Week 2 rank second-most in NFL history in the primetime slot among all tight ends, trailing only TE Jason Witten.

### **2020 NFL Receiving Leaders**

Waller finished 2020 with a career-high and franchise-record 107 receptions on the year, tallying double-digit receptions in two contests, including 13 contests with at least five receptions. His 13 such contests in a single season mark a new franchise record and tied for second-most in the NFL this season.

### --- RECEPTION LEADERS IN 2020 ---

Rank	Player	Team	Receptions	<b>Targets</b>
1.	Stefon Diggs	Buffalo	127	166
2t.	DeAndre Hopkins	Arizona	115	160
2t.	Davante Adams	Green Bay	115	149
4.	Darren Waller	Las Vegas	107	145
5.	Travis Kelce	Kansas City	105	145
6.	Allen Robinson	Chicago	105	151
7t.	Keenan Allen	L.A. Chargers	100	147
7t.	Tyler Lockett	Seattle	100	132
9.	JuJu Smith-Schuster	Pittsburgh	97	136
10.	Robby Anderson	Carolina	95	124

# **ALL-TIME SINGLE-GAMES**

In Week 13 of 2020 against the New York Jets, **TE Darren Waller** recorded 13 receptions in his career day. Shown below are the all-time leaders in franchise history for most receptions in a single game.

	MOST RECEIVING	YARDS BY	A TE IN CLUB HIST	ORY
Rank	Player	Year	Receptions	Yards
1.	Darren Waller	2020	13	200
2.	Jared Cook	2018	9	180
3.	Todd Christensen	1986	11	173
4.	Todd Christensen	1986	11	158
5.	Todd Christensen	1983	11	152
6.	Darren Waller	2020	9	150
7.	Todd Christensen	1983	8	140
8.	Zach Miller	2009	6	139
9t.	Todd Christensen	1983	8	136
9t.	Dave Casper	1976	12	136
11	Darren Waller	2019	13	134

#### ---- MOST RECEPTIONS BY A PLAYER IN CLUB HISTORY -----

	OSI KECEI IIOI15 D		LICHT CLOD INSTORT
Rank	Player	Year	Receptions
1t.	Tim Brown	1997	14
1t.	Brandon Myers	2012	14
3t.	Hunter Renfrow	2021	13
3t.	Darren Waller	2020	13
3t.	Darren Waller	2019	13
3t.	Darren McFadden	2012	13
7t.	Darren Waller	2020	12
7t.	Dave Casper	1976	12
7t.	Amari Cooper	2016	12
7t.	Tim Brown	1995	12

# 12-Plus Catch Contests

**TE Darren Waller** tied Tim Brown for the most games with at least 12 receptions in franchise history.

### ----- Most Games With 12-Plus Receptions -----


Rank	Player	Games
1t.	Darren Waller	3
1t.	Tim Brown	3
3t.	Hunter Renfrow	1
3t.	Dave Casper	1
3t.	Amari Cooper	1
3t.	Darren McFadden	1
3t.	Brandon Myers	1

# STOCK'S UP ON WALL STREET

In 2019, **TE Darren Waller** became the second tight end in franchise history to record 1,000 receiving yards in a single season. In 2020, he became just the first tight end in club lore to record 90 receptions and 1,000 receiving yards in consecutive seasons.

### ---- MOST RECEIVING YARDS BY A TE IN CLUB HISTORY -----

Rank	Player	Year	Receptions	Yards	
1.	Todd Christensen	1983	92	1,247	
2.	Darren Waller	2020	107	1,196	
3.	Todd Christensen	1986	95	1,153	
4.	Darren Waller	2019	90	1,145	
5.	Todd Christensen	1984	80	1,007	
6.	Todd Christensen	1985	82	987	
7.	Jared Cook	2018	68	896	
8.	Dave Casper	1978	62	852	
9.	Brandon Myers	2012	79	806	
10.	Zach Miller	2009	66	805	



# ANNICK NGAKOUE



Defensive end enters his first season with the Silver and Black after compiling 45.5 sacks over his first five seasons in the NFL with the Jacksonville Jaguars (2016-19), Minnesota Vikings (2020) and Baltimore Ravens (2020)...Since sacks became an official stat in 1982, became just the fifth player in NFL history to record at least eight sacks in his

first six seasons in the league, joining Aaron Donald, DeMarcus Ware, Derrick Thomas and Reggie White...Ranks tied for third in the NFL with 20 forced fumbles since 2016...Ranks second in Jaguars history with 37.5 career sacks and is tied for first with eight multi-sack contests...In 2020, appeared in 15 contests (six with the Vikings and nine with the Ravens), recording his fifth season with at least eight sacks...Started in all 15 appearances in 2019, totaling a career-best 41 tackles (36 solo), while adding eight sacks, six passes defensed, four forced fumbles and one fumble recovery...In 2018, started in all 16 contests for the second consecutive season, logging the second-most sacks of his career (9.5)... Earned his first Pro Bowl nod in 2017 after recording career highs in sacks (12.0), forced fumbles (six) and fumble recoveries (two)...As a rookie in 2016, joined LB Tamba Hali (2006), LB Terrell Suggs (2003), DE Julius Peppers and LB Charles Haley (1986) as the only rookies to log at least eight sacks, four forced fumbles and one INT.

### ---- YANNICK NGAKOUE STATS -----

Year	GP	GS	Total	Solo	Asst.	Sacks	Yds.	<b>INTs</b>	PD	FF
2016	16	15	23	20	3	8.0	45.0	1	2	4
2017	16	16	30	24	6	12.0	85.0	0	0	6
2018	16	16	28	25	3	9.5	62.5	0	1	0
2019	15	15	41	36	5	8.0	56.0	1	6	4
2020	15	8	23	23	0	8.0	43.0	0	1	4
2021	17	17	28	17	11	10.0	50.0	0	3	2
Totals	95	87	173	145	28	55.5	341.5	2	13	20

# NFL Sack Leaders Since 20

**DE Yannick Ngakoue** became just the fifth player in NFL history to record at least eight sacks in each of his first six seasons in the league, joining Aaron Donald, DeMarcus Ware, Derrick Thomas and Reggie White. Below is where he ranks amongst the NFL leaders in sacks since 2016:

#### ---- NFL SACK LEADERS SINCE 2016----

<b>Rank</b>	Player	Sacks
1.	Aaron Donald	78.0
2.	T.J. Watt	72.0
3.	Chandler Jones	71.5
4.	Cameron Jordan	68.0
5.	Myles Garrett	58.5
6.	Joey Bosa	58.0
7.	Khalil Mack	57.5
8t.	Yannick Ngakoue	55.5
8t.	Von Miller	55.5
10.	Danielle Hunter	54.5

# FORCED FUMBLES

Since entering the NFL in 2016, DE Yannick Ngakoue ranks tied for fourth in the league with 20 forced fumbles.

### ---- NFL LEADERS IN FORCED FUMBLES SINCE 2016 ----

Player	Forced Fumbles
Chandler Jones	23
T.J. Watt	22
Aaron Donald	21
Yannick Ngakoue	20
Khalil Mack	20
	Chandler Jones T.J. Watt Aaron Donald <b>Yannick Ngakoue</b>

# ALL-TIME JAGUAR

DE Yannick Ngakoue owns the second-most career sacks in Jacksonville Jaguars history (2016-19), behind Tony Brackens (55.0). His 37.5 sacks were the most by a Jaguars player through 63 careeer games. Below is the list of Jaguars' all-time sack leaders:

#### ---- MOST SACKS, FRANCHISE HISTORY----

Rank	Player	Years	Sacks
1.	Tony Brackens	1996-03	55.0
2.	Yannick Ngakoue	2016-19	37.5
3.	Joel Smeenge	1995-00	34.0
4.	Calais Campbell	2017-19	31.5
5.	John Henderson	2002-09	29.0

#### ---- MOST SACKS, 63 CAREER GAMES OR FEWER, FRANCHISE HISTORY----

Rank	Player	Years	Sacks	
1.	Yannick Ngakoue	2016-19	37.5	
2.	Tony Brackens	1996-00	32.0	
3.	Bobby McCray	2004-07	22.0	

### ---- MOST SACKS, SINGLE SEASON, FRANCHISE HISTORY-----

Rank.	Player	Sacks
1.	Calais Campbell (2017)	14.5
2t.	Yannick Ngakoue (2017)	12.0
2t.	Tony Brackens (1999)	12.0
4	Tony Brackens (2001)	11.0
5t.	Josh Allen (2019)	10.5
5t.	Calais Campbell (2018)	10.5
5t.	Kevin Hardy (1999)	10.5

# AFC Defensive Player of the Week

Ngakoue earned his first career AFC Defensive Player of the Week Award in Week 7 of 2021 after posting the stats below:

Stat line: Finished with four tackles (two solo), two tackles for loss, two sacks, two quarterback hits and two passes defensed.

#### Recorded two sacks

oHis two sacks ranked tied for second in the AFC and tied for third in the NFL in Week 7.

oRegistered his 12th career multi-sack game and second multi-sack game this season.

### •Recorded two passes defensed

oHis two passes defensed were the most in the NFL amongst defensive ends and tied for fifth-most overall in the AFC in Week 7.

oHis two passes defensed marked a new career high.

oWas the only player in the NFL with at least two sacks and two passes defensed in Week 7.

#### Recorded two tackles for loss

oHis two tackles for loss ranked tied for first in the AFC and tied for second in the NFL amongst defensive ends in Week 7.

#### •Recorded four total tackles

oHis four tackles ranked tied for third-most amongst defensive ends in the AFC in Week 7.

#### •Registered two quarterback hits

oHis two quarterback hits ranked tied for second in the AFC and tied for fourth in the NFL in Week 7.

# **HUNTER RENFROW**



Elusive receiver enters his third year with the Silver and Black...In 2021, joined Darren Waller and Tim Brown as the only Raiders with 100 receptions in a season....His 103 receptions on the season rank second-most in franchise history by a wide receiver, trailing only Tim Brown's single season record of 104 receptions by a wide receiv-

er set in 1997...Became just the second wide receiver, and third player, in franchise history to record 100-plus receptions and 1,000-plus receiving yards in a single season, joining Tim Brown (1997) and Darren Waller (2020)....Is 1-of-6 players drafted in the fifth round or later in NFL history with 200-plus catches and 2,000-plus yards over his first three seasons...Appeared in 16 contests with six starts in 2020, compiling 56 receptions for 656 yards and two TDs...Became the sixth player in franchise history to record 500 receiving yards in each of his first two seasons...In 2019, appeared in 13 games with four starts, totaling 49 receptions for 605 yards and four TDs...Has also recorded 56 punt returns for 574 yards (10.3 avg.).

### ----- HUNTER RENFROW ROOKIE CAMPAIGN -----

Year	Team	GP	GS	Rec.	Yds.	Avg.	Lg.	TD
2019	LV	13	4	49	605	12.3	65t	4
2020	LV	16	6	56	656	11.7	53	2
2021	LV	17	9	103	1,038	10.1	54	9
Totals		46	19	208	2,299	11.1	65t	15

# 5th Round to the Record Books

Among players drafted in the 5th round or later in Raiders history, Renfrow ranks first in receptions (208), first in receiving yards (2,299) and second in TDs (15) over his first three seasons in the NFL.

Rank	Player	Receptions	Yards
1.	Hunter Renfrow	208	2,229
2.	Denarius Moore	130	2,054
3.	Mychal Rivera	128	1,221
4.	Jalen Richard	124	1,057
5.	Rod Streater	108	1,556

Renfrow is 1-of-7 players drafted in 5th round or later since merger with 200-plus catches and 2,000-plus yards over his first three seasons in NFL.

Rank	Player	Receptions	Yards
1.	Tyreek Hill	223	3,255
2.	George Kittle	216	2,945
3.	Marques Colston	215	3,000
4.	Davone Bess	209	2,132
5t.	Hunter Renfrow	208	2,299
5t.	Wayne Chrebet	208	2,434
7.	Stefon Diggs	200	2,472

\*(Davone Bess and Wayne Chrebet did it as undrafted players)

Shown below are the all-time leaders in franchise history for most receptions in a single game.

### ---- MOST RECEPTIONS BY A PLAYER IN CLUB HISTORY -----

MOST RECEI HOMS DI AT EATER IN CEOD HISTORY				
Player	Year	Receptions		
Tim Brown	1997	14		
Brandon Myers	2012	14		
Hunter Renfrow	2021	13		
Darren Waller	2020	13		
Darren Waller	2019	13		
Darren McFadden	2012	13		
	Tim Brown Brandon Myers <b>Hunter Renfrow</b> Darren Waller Darren Waller	Tim Brown       1997         Brandon Myers       2012         Hunter Renfrow       2021         Darren Waller       2020         Darren Waller       2019		

# **ALL-TIME RECEPTIONS**

In 2021, **WR Hunter Renfrow** became just the second wide receiver in franchise history to record at least 100 receptions in a single season. Renfrow's 103 receptions rank second-most by a wide receiver in franchise history behind only Tim Brown's 104 receptions set in 1997.

#### ---- MOST RECEPTIONS BY A WR IN CLUB HISTORY ----

Rank	Player	Year	Receptions
1.	Tim Brown	<del>199</del> 7	104
2.	<b>Hunter Renfrow</b>	2021	103
3.	Jerry Rice	2002	92
4.	Tim Brown	2001	91
5t.	Tim Brown	1999	90
5t.	Tim Brown	1996	90

#### --- MOST RECEPTIONS BY A PLAYER IN CLUB HISTORY ---

14100	I ILLCLI IIOI13 DI	AI LAI LIVII CLOD	11131311
Rank	Player	Year	Receptions
1.	Darren Waller	2020	107
2.	Tim Brown	1997	104
3.	Hunter Renfrow	2021	103
4.	Todd Christensen	1986	95
5t.	Todd Christensen	1983	92
5t.	Jerry Rice	2002	92
7t.	Tim Brown	2001	91
7t.	Charlie Garner	2002	91
9t.	Darren Waller	2019	90
9t.	Tim Brown	1999	90
9t.	Tim Brown	1996	90

Renfrow became just the third wide player in Raiders history to record at least 100 receptions and 1,000 receiving yards in a single season

#### -- RAIDERS WR WITH 90+ RECS. AND 1,000 REC. YDS IN A SEASON --

Rank	Player	Year	Receptions	Yards
1.	Darren Waller	2020	107	1,196
2.	Tim Brown	1997	104	1,408
3.	<b>Hunter Renfrow</b>	2021	103	1,038



# DESEAN JACKSON



A three-time Pro Bowler and Associated Press All-Pro honoree in 2009. Jackson hasled the NFL in yards per reception four times in his career: 2018 (18.9), 2016 (17.9), 2014 (20.9), 2010 (22.5)...Is 1 of 3 only players in Eagles history to register at least three seasons with 1,000-plus receiving yards...Is tied with for the most punt return

TDs(4) in Eagles' franchise history...Owns the second-most career receiving yards (11,110) among active players since being drafted by the Philadelphia Eagles in the second round (49th overall) of the 2008 NFL Draft...The 5-foot-10, 175-pound wide receiver has made stops with the Los Angeles Rams (2021), Philadelphia (2008-13, 19-20), Tampa Bay (2017-18) and Washington (2014-16)...A native of Long Beach, Calif., Jackson played three years at California (2005-07), starting 34-of-36 games...He finished his collegiate career with 162 receptions for 2,423 yards with 22 touchdowns, while rushing 24 times for 199 yards and one touchdown.

DESEAN JACKSON'S CAREER STATISTICS								
Year	Team	GP	GS	Rec.	Yds.	Avg.	Lg.	TD
2008	Phi.	16	15	62	912	14.7	60	2
2009	Phi.	15	15	62	1,156	18.6	71t	9
2010	Phi.	14	14	47	1,056	22.5	91t	6
2011	Phi.	15	15	58	961	16.6	62t	4
2012	Phi.	11	11	45	700	15.6	77t	2
2013	Phi.	16	16	82	1,332	16.2	61t	9
2014	Was.	15	13	56	1,169	20.9	81t	6
2015	Was.	9	9	30	528	17.6	77t	4
2016	Was.	15	15	56	1,005	17.9	80t	4
2017	TB	14	13	50	668	13.4	41	3
2018	TB	12	10	41	774	18.9	75t	4
2019	Phi.	3	3	9	159	17.7	53t	2
2020	Phi.	5	5	14	236	16.9	81t	1
2021	LAR/LV	16	5	20	454	22.7	75t	2
Totals		176	158	632	11,110	17.6	91t	58

### EXPLOSIVE PLAYS

Below is where Jackson ranks in NFL history on explosive plays of 25-plus yards all-time in NFL history, as well as where he ranks aomg active players on receptions of 40-plus and 50-plus yards since entering the league in 2008.

### --- MOST 25-PLUS YARD RECEPTIONS SINCE 1991---

Rank	Player	Years	Receptions
1.	Randy Moss	1998-2012	161
2.	Terrell Owens	1996-2010	158
3.	Steve Smith Sr.	2001-16	141
4.	Isaac Bruce	1994-2009	138
5.	DeSean Jackson	2008-21	136

#### --- MOST 40-PLUS YARD RECEPTIONS SINCE 1991---

Rank	Player	Receptions
1.	DeSean Jackson	70
2t.	Randy Moss	57
2t.	Terrell Owens	57
4.	Steve Smith	55
5t.	A.J. Green	43
5t.	Mike Wallace	43
7t.	Santana Moss	42
7t.	Andre Johnson	42
9t.	Julio Jones	41
9t.	Calvin Johnson	41
9t.	T.Y. Hilton	41

### --- MOST 50-PLUS YARD RECEPTIONS SINCE 1991---

Rank	Player	Receptions
1.	DeSean Jackson	46
2.	Randy Moss	34
3.	Steve Smith	32
4.	Terrell Owens	29
5.	Mike Wallace	26
6.	Jordy Nelson	24
7t.	A.J. Green	23
7t.	Chad Johnson	23
7t.	Calvin Johnson	23
10.	Santana Moss	22

# CAREER RECEIVING YARDS LEADERS

Among active players, the three-time Pro Bowler ranks second in career receiving yards (11,110) among active players.

### --- CAREER RECEIVING YARDS AMONG ACTIVE PLAYERS ---

Rank	Player	Years	Rec. Yds.
1.	Julio Jones	2011-21	13,330
2.	DeSean Jackson	2008-21	11,110
3.	DeAndre Hopkins	2013-21	10,581
4.	A.J. Green	2011-21	10,278
5.	T.Y. Hilton	2012-21	9,691

# CAREER RECEIVING AVG. LEADERS

Jackson's speed has been on full display through his 14 seasons in the NFL, as he leads the NFL in 40-plus yard receptions (70) since entering the league in 2008 and ranks fourth all-time in yards per reception (17.6) in NFL history. Below is where Jackson ranks in receiving average in NFL history (min. 500 receptions):

### --- RECEIVING AVERAGE LEADERS IN NFL HISTORY (min. 500 recs) ---

	,,,,,,,,,,,,,,,,,,,,,,,,,,,,,,,,,,,,,,,		(
Rank	Player	Years	Rec. Avg.
1.	Stanley Morgan	1977-90	19.2
2.	James Lofton	1978-93	18.3
3.	Harold Jackson	1968-83	18.0
4.	<b>DeSean Jackson</b>	2008-21	17.6
5.	Mark Duper	1982-92	17.4
6.	Cliff Branch	1972-85	17.3
7.	Henry Ellard	1983-98	16.9
8.	Vincent Jackson	2005-16	16.8
9t.	John Stallworth	1974-87	16.2
9t.	Charlie Joiner	1970-86	16.2

### K.J. WRIGHT



Linebacker enters his 11th season after spending his first 10 seasons (2011-20) with the Seattle Seahawks...Originally a fourth-round draft pick (99th overall) by the club in the 2011 NFL Draft...In postseason action, Wright has played in 15 games with 14 starts and tallied 109 tackles (65), two sacks, six tackles for loss, one INT and

four passes defensed...Since entering the league in 2011, he has registered five 100-plus tackle seasons, including a career-best 132 tackles in 2019...His 934 career tackles from 2011-20 ranked third-most in Seahawks' history, while his five seasons of 100-ormore tackles rank as the second-most such seasons in club history...His 54 career passes defensed rank tied for fourth-most among all active NFL linebackers.

#### ---- K.J. WRIGHT STATS ----

Year	GP	GS	<b>Total</b>	Solo	Asst.	Sacks	Yds.	<b>INTs</b>	PD	FF
2011	16	12	61	46	15	2.0	9.0	0	3	1
2012	15	15	96	66	30	1.0	13.0	1	5	1
2013	13	13	80	46	34	1.5	4.5	0	4	0
2014	16	16	106	73	33	2.0	8.0	0	4	3
2015	16	16	116	71	45	1.0	11.0	0	3	4
2016	16	16	126	72	54	4.0	7.0	0	5	1
2017	15	15	108	71	37	0.0	0.0	1	6	0
2018	5	5	23	15	8	0.0	0.0	0	3	0
2019	16	16	132	67	65	0.0	0.0	3	11	0
2020	16	16	86	60	26	2.0	8.0	1	10	1
2021	17	8	51	25	26	0.0	0.0	0	0	0
Totals	161	148	985	612	373	13.5	60.5	6	54	11

### **Honors**

- 1x Pro Bowl (2016)
- Super Bowl XLVII Champion

# All-Time Active Tackle Leaders

#### ----- ALL-TIME NFL ACTIVE LEADERS IN TACKLES-----

Rank	Player	Years	Tackles
1.	Bobby Wagner	2012-21	1,381
2.	Lavonte David	2012-21	1,220
3.	Demario Davis	2012-21	1,011
4.	Malcolm Jenkins	2009-21	1,008
5.	K.J. Wright	2011-21	985
6.	Devin McCourty	2010-21	867
7.	Harrison Smith	2012-21	852
8.	Kareem Jackson	2010-21	804
9.	Eric Kendricks	2015-21	782
10.	Calais Campbell	2008-21	765

### K Daniel Carlson



In his third year with the Silver and Black, **K Daniel Carlson** set the franchise record for most points scored in a single season (144), surpassing Sebastian Janikowski's previous mark of 142 points in 2010. Carlson played in all 16 games and converted on 33-of-35 field goals for a 94.3 field goal percentage to mark a new franchise record,

improving upon his own record set during his rookie season and first year with the Raiders in 2018. He also compiled a Player of the Week and Player of the Month Award ranking first in the NFL in points scored (144), fourth in field goals made (33) and sixth in field goal percentage (94.3 percent).

Carlson was a perfect 4-of-4 from 50 yards and beyond in 2020, while leading the NFL in field goals made between 20-29 yards, as he finished a perfect 18-for-18 on the season. His four field goals made from 50-plus yards ranked tied for seventh-most in the NFL last season, while he was only one of four players who were perfect on field goal attempts from 50 yards in beyond (min. 3 attempts).

#### --- TOTAL POINTS SCORED IN SINGLE-SEASON IN RAIDERS HISTORY ---

Rank	Player	Year	POINTS
1.	Daniel Carlson	2021	150
2.	<b>Daniel Carlson</b>	2020	144
3.	Sebastian Janikows	ki 2010	142
4.	<b>Daniel Carlson</b>	2021	133
5.	Jeff Jaeger	1993	132
6.	Sebastian Janikows	ki 2011	129
7.	Sebastian Janikows	ki 2002	128

#### --- BEST SINGLE-SEASON FG % IN RAIDERS HISTORY ---

111011 011 100111 0 701		• : ::• : • : · :
Player	Year	FG %
Daniel Carlson	2020	94.3
Daniel Carlson	2018	94.1
Daniel Carlson	2021	93.0
Sebastian Janikowski	2012	91.2
Sebastian Janikowski	2009	89.7
	Daniel Carlson Daniel Carlson Daniel Carlson Sebastian Janikowski	Daniel Carlson2020Daniel Carlson2018Daniel Carlson2021Sebastian Janikowski2012

# GAME WINNING FIELD GOALS

**K Daniel Carlson** leads the NFL with five games where he converted on a field goal in the fourth quarter and overtime of wins. He has made 15-of-16 field goals in final two minutes of regulation or overtime since joining the Raiders in 2018. Below are his game winning kicks this season:

- 8-play, 72-yard drive (2:49) in overtime vs. Mia. on Sept. 26, 2021 (22-yard FG by Daniel Carlson)
- 8-play, 67-yard drive (4:12) in overtime at Dal. on Nov. 25, 2021 (29-yard FG by Daniel Carlson)
- 8-play, 41-yard drive (1:50) at Cle. on Dec. 20, 2021 (48-yard FG by Daniel Carlson)
- 10-play, 60-yard drive (1:56) at Ind. on Jan. 2, 2022 (33-yard FG by Daniel Carlson)
- 8-play, 46-yard drive (4:30) vs. LAC on Jan. 9, 2022 (47-yard FG by Daniel Carlson)

NO.	NAME	POS	HT	WT	DOB	EXP	COLLEGE	HOMETOWN	HOW ACQ
31	Barber, Peyton	RB	5-11	225	6/27/1994	6	Auburn	Alpharetta, Ga.	FA-'21
78	Barton, Jackson	T	6-7	302	8/8/1995	3	Utah	Salt Lake City, Utah	FA-'21
82 2	Bowers, Nick Carlson, Daniel	TE K	6-4 6-5	260 215	5/26/1996 1/23/1995	1 4	Penn State Auburn	Kittanning, Pa. Colorado Springs, Colo.	FA-'20 FA-'18
4	Carr, Derek	QB	6-3	210	3/28/1991	8	Fresno State	Bakersfield, Calif.	D2-'14
85	Carrier, Derek	TE	6-3	240	7/25/1990	9	Beloit	Edgerton, Wis.	UFA-'18 (LAR)
6	Cole, AJ	P	6-4	220	11/27/1995	3	N.C. State	College Park, Ga.	FA-'19
98 5	Crosby, Maxx Deablo, Divine	DE LB	6-5 6-3	255 226	8/22/1997 8/17/1998	3 R	Eastern Michigan Virginia Tech	Colleyville, Texas	D4a-'19 D3b - '21
3 89	Edwards, Bryan	WR	6-3	215	11/13/1998	2	South Carolina	Winston-Salem, N.C. Conway, S.C.	D3b-'20
72	Eluemunor, Jermaine	OL	6-4	335	12/13/1994	5	Texas A&M	Rockaway, N.J.	FA-'21
35	Facyson, Brandon	CB	6-2	197	9/8/1994	4	Virginia Tech	Newnan, Ga.	FA-'21
99 37	Ferrell, Clelin Gillespie, Tyree	DE S	6-4 6-0	265 207	5/17/1997 5/9/1997	3 R	Clemson Missouri	Richmond, Va. Ocala, Fla.	D1a-'19 D4 - '21
90	Hankins, Johnathan	DT	6-3	340	3/30/1992	9	Ohio State	Dearborn Heights, Mich.	FA-'18
29	Hayward Jr., Casey	CB	5-11	192	9/9/1989	10	Vanderbilt	Perry, Ga.	UFA -'21 (LAC)
39	Hobbs, Nate	CB	6-1	196	6/24/1999	R	Illinois	Louisville, Ky.	D5 - '21
1 28	Jackson, DeSean Jacobs, Josh	WR RB	5-10 5-10	175 220	12/1/1986 11/2/1998	14 3	California Alabama	Long Beach, California Tulsa, Okla.	FA-'21 D1b-'19
68	James, Andre	C	6-4	300	2/5/1997	3	UCLA	Herriman, Utah	FA-'19
77	Jefferson, Quinton	DT	6-4	291	3/31/1993	6	Maryland	Pittsburgh, Pa.	UFA-'21 (Buf.)
17	Johnson, Tyron	WR	6-1	193	1/8/1996	2 5	Oklahoma State	New Orleans, La.	FA-'21
7 51	Jones, Zay Koonce, Malcolm	WR DE	6-2 6-2	200 249	3/30/1995 6/6/1998	S R	East Carolina Buffalo	Austin, Texas Peekskill, N.Y.	TR -'19 (Buf.) D3a - '21
70	Leatherwood, Alex	G/T	6-5	312	5/1/1999	R	Alabama	Pensacola, Fla.	D1 - '21
32	Leavitt, Dallin	S	5-10	195	8/8/1994	3	Utah State	Portland, Ore.	FA-'18
55	Lee, Marquel	LB	6-3	235	10/21/1995	4 6	Wake Forest	Waldorf, Md.	FA-'21
42 8	Littleton, Cory Mariota. Marcus	LB QB	6-3 6-4	228 222	11/18/1993 10/30/1993	7	Washington Oregon	Spring Valley, Calif. Honolulu, Hawaii	UFA-'20 (LAR) UFA-'20 (Ten.)
66	Martin, Nick	Č	6-4	295	4/29/1993	6	Notre Dame	Indianapolis, Ind.	UFA-'21 (Hou.)
74	Miller, Kolton	Т	6-8	325	9/10/1995	4	UCLA	Roseville, Calif.	D1-'18
25	Moehrig, Tre'von	S	6-1	202	6/16/1999	R	TCU	Spring Branch, Texas	D2 - '21
87 94	Moreau, Foster Nassib, Carl	TE DE	6-4 6-7	250 275	6/5/1997 12/4/1993	3 6	LSU Penn State	New Orleans, La. West Chester, Pa.	D4c-'19 UFA-'20 (TB)
91	Ngakoue, Yannick	DE	6-2	246	3/31/1995	6	Maryland	Washington, D.C.	UFA - 20 (18)
22	Nixon, Keisean	CB	5-10	200	6/22/1997	3	South Carolina	Compton, Calif.	FA-'19
48	Onwuasor, Patrick	LB	6-0	227	8/22/1992	6 4	Portland State	Inglewood, CA	FA-'21
75 52	Parker, Brandon Perryman, Denzel	T LB	6-8 5-11	320 240	10/21/1995 5/12/1992	7	North Carolina A&T Miami	Kannapolis, N.C. Coral Gables, Fla.	D3a-'18 TR -'21
13	Renfrow, Hunter	WR	5-10	185	12/21/1995	3	Clemson	Myrtle Beach, S.C.	D5-'19
30	Richard, Jalen	RB	5-8	205	10/15/1993	6	Southern Mississippi	Alexandria, La.	FA-'16
21	Robertson, Amik	CB LS	5-9	183 240	6/7/1998	2	Louisiana Tech	Thibodaux, La.	D4b-'20
47 60	Sieg, Trent Simmons, Jordan	G	6-3 6-4	339	5/19/1995 7/15/1994	4 4	Colorado State USC	Eaton, Colo. Inglewood, Calif.	FA-'18 FA-'21
76	Simpson, John	Ğ	6-4	330	8/19/1997	2	Clemson	North Charleston, S.C.	D4a - '20
41	Smith, Sutton	FB	6-0	235	3/22/1996	1	Northern Illinois	St. Charles, Mo.	FA-'21
33 92	Teamer, Roderic	S DT	6-0	205 295	12/5/1997	2 5	Tulane	New Orleans, La.	FA-'21
92 10	Thomas, Solomon Trufant, Desmond	CB	6-3 6-0	190	8/26/1995 9/10/1990	9	Stanford Washington	Coppell, Texas Tacoma, Wash.	UFA -'21 (SF) FA-'21
95	Vickers, Kendal	DL	6-3	295	5/23/1995	2	Tennessee	Havelock, N.C.	FA-'20
83	Waller, Darren	TE	6-6	255	9/13/1992	5	Georgia Tech	Acworth, Ga.	FA-'18
58 34	Wilber, Kyle	LB LB	6-4 6-4	240 246	4/26/1989	9 11	Wake Forest	Apopka, Fla. Olive Branch, Miss.	FA-'21 FA-'21
34	Wright, K.J.	LD	0-4	240	7/23/1989	11	Mississippi State	Olive Branch, Ivilss.	FA- 21
Practice S	iquad (16)								
38	Brown, Jordan	S	6-0	197	3/26/1996	1	South Dakota State	Scottsdale, Ari.	FA-'21
20	Brown, Tony	CB	6-0	198	7/13/1995	3	Alabama	Beaumont, Texas	FA-'21
73 67	Buggs, Isaiah Cotton Sr., Lester	DL G	6-3 6-4	295 335	8/24/1996 2/20/1996	3 1	Alabama Alabama	Ruston, LA Tuscaloosa, Ala.	D6b '19 FA-'19
43	Frazier, Kavon	DB	6-0	220	8/11/1994	6	Central Michigan	Grand Rapids, MI	FA-'21
65	Grasu, Hroniss	OL	6-3	301	8/12/1991	6	Oregon	Los Angeles, Calif.	FA-'21
56	Green, Gerri	DE	6-4	250	9/14/1995	1	Mississippi State	Jackson, Miss.	FA-'20
86 54	Helm, Daniel Johnson, P.J.	TE DL	6-4 6-3	255 320	4/20/1995 6/14/1996	2 1	Duke Arizona	Chatham, IL Sacramento, Calif.	FA-'21 FA-21
53	March-Lillard, Justin	LB	6-0	222	7/5/1993	7	Akron	Danville, Ill.	FA-'21
3	Peterman, Nathan	QB	6-2	225	4/5/1994	5	Pittsburgh	Jacksonville, Fla.	FA-'18
79	Poutasi, Jeremiah	OL	6-5	335	7/8/1994	3	Utah .	San Mateo, Calif.	FA-'21
36 97	Ragas, Trey Square, Damion	RB DT	5-10 6-2	214 293	7/11/1996 2/6/1989	R 9	Louisiana Alabama	Marrero. La. Houston, Texas	FA-'21 FA-'21
16	Stoner, Dillon	WR	6-0	194	6/2/1998	R	Oklahoma State	Tulsa, Okla.	FA-'21
19	Turner, DJ	WR	5-9	206	1/18/1997	R	Pittsburgh	Lanham, Md.	FA-'21
Injured Ro 50	eserve - Designated For Return (1) Morrow, Nicholas	LB	6-0	225	10/7/1995	5	Greenville	Huntsville, Ala.	FA-'17
Indiana d D	ocenia (0)								
Injured Ro 24	eserve (9) Abram, Johnathan	S	6-0	205	10/25/1996	3	Mississippi State	Columbia, Miss.	D1c-'19
23	Drake, Kenyan	RB	6-1	211	1/26/1994	6	Alabama	Powder Springs, Ga.	UFA-'21 (Ari.)
71	Good, Denzelle	G	6-5	340	8/3/1991	7	Mars Hill	Gaffney, S.C.	W - '18 (Ind.)
64 45	Incognito, Richie Ingold, Alec	G FB	6-3 6-1	325 240	5/7/1983 9/7/1996	14	Nebraska Wisconsin	Bogota, N.J.	FA-'19 FA-'19
45 44	Ingold, Alec Kwiatkoski, Nick	LB	6-1 6-2	240 242	5/26/1993	3 6	Wisconsin West Virginia	Green Bay, Wis. Bethel Park, Pa.	UFA-'19 UFA-'20 (Chi.)
93	McCoy, Gerald	DT	6-4	300	2/25/1988	11	Oklahoma	Oklahoma City, Okla.	FA-'21
27	Mullen Jr., Trayvon	СВ	6-2	200	9/20/1997	3	Clemson	Fort Lauderdale, Fla.	D2-'19
96	Philon, Darius	DT	6-1	286	1/22/1994	5	Arkansas	Mobile, Ala.	FA-'21

NO.	NAME	POS	нт	WT	DOB	EXP	COLLEGE	HOMETOWN	HOW ACQ
1	Jackson, DeSean	WR	5-10	175	12/1/1986	14	California	Long Beach, California	FA-'21
2	Carlson, Daniel	K	6-5	215	1/23/1995	4	Auburn	Colorado Springs, Colo.	FA-'18
4 5	Carr, Derek Deablo, Divine	QB LB	6-3 6-3	210 226	3/28/1991 8/17/1998	8 R	Fresno State Virginia Tech	Bakersfield, Calif. Winston-Salem, N.C.	D2-'14 D3b - '21
6	Cole, AJ	P	6-4	220	11/27/1995	3	N.C. State	College Park, Ga.	FA-'19
7	Jones, Zay	WR	6-2	200	3/30/1995	5	East Carolina	Austin, Texas	TR -'19 (Buf.)
8	Mariota, Marcus	QB	6-4	222	10/30/1993	7	Oregon	Honolulu, Hawaii	UFA-'20 (Ten.)
10	Trufant, Desmond	CB	6-0	190	9/10/1990	9	Washington	Tacoma, Wash.	FA-'21
13	Renfrow, Hunter	WR	5-10	185	12/21/1995	3	Clemson	Myrtle Beach, S.C.	D5-'19
17 21	Johnson, Tyron Robertson, Amik	WR CB	6-1 5-9	193 183	1/8/1996 6/7/1998	2	Oklahoma State Louisiana Tech	New Orleans, La. Thibodaux, La.	FA-'21 D4b-'20
22	Nixon, Keisean	CB	5-10	200	6/22/1997	3	South Carolina	Compton, Calif.	FA-'19
25	Moehrig, Tre'von	S	6-1	202	6/16/1999	Ř	TCU	Spring Branch, Texas	D2 - '21
28	Jacobs, Josh	RB	5-10	220	11/2/1998	3	Alabama	Tulsa, Okla.	D1b-'19
29	Hayward Jr., Casey	CB	5-11	192	9/9/1989	10	Vanderbilt	Perry, Ga.	UFA -'21 (LAC)
30	Richard, Jalen	RB	5-8	205	10/15/1993	6 6	Southern Mississippi	Alexandria, La.	FA-'16
31 32	Barber, Peyton Leavitt, Dallin	RB S	5-11 5-10	225 195	6/27/1994 8/8/1994	3	Auburn Utah State	Alpharetta, Ga. Portland. Ore.	FA-'21 FA-'18
33	Teamer, Roderic	Š	6-0	205	12/5/1997	2	Tulane	New Orleans, La.	FA-'21
34	Wright, K.J.	LB	6-4	246	7/23/1989	11	Mississippi State	Olive Branch, Miss.	FA-'21
35	Facyson, Brandon	CB	6-2	197	9/8/1994	4	Virginia Tech	Newnan, Ga.	FA-'21
37	Gillespie, Tyree	S	6-0	207	5/9/1997	R	Missouri	Ocala, Fla.	D4 - '21
39 41	Hobbs, Nate Smith, Sutton	CB FB	6-1 6-0	196 235	6/24/1999 3/22/1996	R 1	Illinois Northern Illinois	Louisville, Ky. St. Charles, Mo.	D5 - '21 FA-'21
42	Littleton, Cory	LB	6-3	228	11/18/1993	6	Washington	Spring Valley, Calif.	UFA-'20 (LAR)
47	Sieg, Trent	LS	6-3	240	5/19/1995	4	Colorado State	Eaton, Colo.	FA-'18
48	Onwuasor, Patrick	LB	6-0	227	8/22/1992	6	Portland State	Inglewood, CA	FA-'21
51	Koonce, Malcolm	DE	6-2	249	6/6/1998	Ř	Buffalo	Peekskill, N.Y.	D3a - '21
52	Perryman, Denzel	LB	5-11	240	5/12/1992	7	Miami Walsa Fassat	Coral Gables, Fla.	TR -'21
55 58	Lee, Marquel Wilber, Kyle	LB LB	6-3 6-4	235 240	10/21/1995 4/26/1989	4 9	Wake Forest Wake Forest	Waldorf, Md. Apopka, Fla.	FA-'21 FA-'21
60	Simmons, Jordan	G	6-4	339	7/15/1994	4	USC	Inglewood, Calif.	FA-'21
66	Martin, Nick	č	6-4	295	4/29/1993	6	Notre Dame	Indianapolis, Ind.	UFA-'21 (Hou.)
68	James, Andre	С	6-4	300	2/5/1997	3	UCLA	Herriman, Utah	FA-'19 ` ´
70	Leatherwood, Alex	G/T	6-5	312	5/1/1999	R	Alabama	Pensacola, Fla.	D1 - '21
72	Eluemunor, Jermaine Miller. Kolton	ΟL	6-4 6-8	335 325	12/13/1994 9/10/1995	5 4	Texas A&M UCLA	Rockaway, N.J.	FA-'21
74 75	Parker, Brandon	T T	6-8	325	10/21/1995	4	North Carolina A&T	Roseville, Calif. Kannapolis, N.C.	D1-'18 D3a-'18
76	Simpson, John	Ġ	6-4	330	8/19/1997	2	Clemson	North Charleston, S.C.	D4a - '20
77	Jefferson, Quinton	DT	6-4	291	3/31/1993	6	Maryland	Pittsburgh, Pa.	UFA-'21 (Buf.)
78	Barton, Jackson	T	6-7	302	8/8/1995	3	Utah	Salt Lake City, Utah	FA-'21
82	Bowers, Nick	TE	6-4	260	5/26/1996	1	Penn State	Kittanning, Pa.	FA-'20
83 85	Waller, Darren Carrier, Derek	TE TE	6-6 6-3	255 240	9/13/1992 7/25/1990	5 9	Georgia Tech Beloit	Acworth, Ga. Edgerton, Wis.	FA-'18 UFA-'18 (LAR)
87	Moreau, Foster	TE	6-4	250	6/5/1997	3	LSU	New Orleans, La.	D4c-'19
89	Edwards, Bryan	WR	6-3	215	11/13/1998	2	South Carolina	Conway, S.C.	D3b-'20
90	Hankins, Johnathan	DT	6-3	340	3/30/1992	9 6	Ohio State	Dearborn Heights, Mich.	FA-'18
91	Ngakoue, Yannick	DE	6-2	246	3/31/1995	6	Maryland	Washington, D.C.	UFA -'21 (Bal.)
92 94	Thomas, Solomon Nassib, Carl	DT DE	6-3 6-7	295 275	8/26/1995 12/4/1993	5	Stanford Penn State	Coppell, Texas West Chester, Pa.	UFA -'21 (SF) UFA-'20 (TB)
95	Vickers, Kendal	DL	6-3	295	5/23/1995	2	Tennessee	Havelock, N.C.	FA-'20 (16)
98	Crosby, Maxx	DE	6-5	255	8/22/1997	3	Eastern Michigan	Colleyville, Texas	D4a-'19
99	Ferrell, Clelin	DE	6-4	265	5/17/1997	3	Clemson	Richmond, Va.	D1a-'19
Dractica C	iquad (16)								
3	Peterman, Nathan	QB	6-2	225	4/5/1994	5	Pittsburgh	Jacksonville, Fla.	FA-'18
16	Stoner, Dillon	WR	6-0	194	6/2/1998	R	Oklahoma State	Tulsa, Okla.	FA-'21
19	Turner, DJ	WR	5-9	206	1/18/1997	R	Pittsburgh	Lanham, Md.	FA-'21
20	Brown, Tony	CB	6-0	198	7/13/1995	3	Alabama	Beaumont, Texas	FA-'21
36	Ragas, Trey	RB	5-10	214	7/11/1996	R	Louisiana	Marrero. La.	FA-'21
38 43	Brown, Jordan Frazier, Kavon	S DB	6-0 6-0	197 220	3/26/1996 8/11/1994	1 6	South Dakota State Central Michigan	Scottsdale, Ari. Grand Rapids, MI	FA-'21 FA-'21
53	March-Lillard, Justin	LB	6-0	222	7/5/1993	7	Akron	Danville, III.	FA-'21
54	Johnson, P.J.	DL	6-3	320	6/14/1996	1	Arizona	Sacramento, Calif.	FA-21
56	Green, Gerri	DE	6-4	250	9/14/1995	1	Mississippi State	Jackson, Miss.	FA-'20
65	Grasu, Hroniss	OL	6-3	301	8/12/1991	6	Oregon	Los Angeles, Calif.	FA-'21
67 73	Cotton Sr., Lester	G DL	6-4 6-3	335 295	2/20/1996 8/24/1996	1 3	Alabama Alabama	Tuscaloosa, Ala. Ruston, LA	FA-'19 D6b '19
73 79	Buggs, Isaiah Poutasi, Jeremiah	OL	6-5	335	7/8/1994	3	Utah	San Mateo, Calif.	FA-'21
86	Helm, Daniel	TE	6-4	255	4/20/1995	2	Duke	Chatham, IL	FA-'21
97	Square, Damion	DT	6-2	293	2/6/1989	9	Alabama	Houston, Texas	FA-'21
	eserve - Designated For Return (1)								
50	Morrow, Nicholas	LB	6-0	225	10/7/1995	5	Greenville	Huntsville, Ala.	FA-'17
Injured Re	eserve (9)								
23	Drake, Kenyan	RB	6-1	211	1/26/1994	6	Alabama	Powder Springs, Ga.	UFA-'21 (Ari.)
24	Abram, Johnathan	S	6-0	205	10/25/1996 9/20/1997	3	Mississippi State	Columbia, Miss.	D1c-'19
27	Mullen Jr., Trayvon	CB	6-2	200	9/20/1997	3 6	Clemson	Fort Lauderdale, Fla.	D2-'19
44 45	Kwiatkoski, Nick Ingold, Alec	LB FB	6-2 6-1	242 240	5/26/1993 9/7/1996	6 3	West Virginia Wisconsin	Bethel Park, Pa. Green Bay, Wis.	UFA-'20 (Chi.) FA-'19
45 64	Ingold, Alec Incognito, Richie	G	6-3	325	5/7/1983	14	Nebraska	Bogota, N.J.	FA- 19 FA-'19
71	Good, Denzelle	Ğ	6-5	340	8/3/1991	7	Mars Hill	Gaffney, S.C.	W - '18 (Ind.)
93	McCoy, Gerald	DT	6-4	300	2/25/1988	11	Oklahoma	Oklahoma City, Okla.	FA-'21
96	Philon, Darius	DT	6-1	286	1/22/1994	5	Arkansas	Mobile, Ala.	FA-'21

	(As of January 11, 2022)  OFFENSE											
WR	7 Zay Jones	1 DeSean Jackson										
LT	74 Kolton Miller	78 Jackson Barton										
LG	76 John Simpson	60 Jordan Simmons										
С	68 Andre James	66 Nick Martin										
RG	70 Alex Leatherwood	72 Jermaine Eluemunor										
RT	75 Brandon Parker	78 Jackson Barton										
TE	83 Darren Waller	87 Foster Moreau	85 Derek Carrier									
			82 Nick Bowers									
WR	89 Bryan Edwards	17 Tyron Johnson										
WR	13 Hunter Renfrow											
QB	4 Derek Carr	8 Marcus Mariota										
RB	28 Josh Jacobs	30 Jalen Richard	31 Peyton Barber									
FB	41 Sutton Smith	41 Sutton Smith										
	DEFENSE											
DE	91 Yannick Ngakoue	94 Carl Nassib	51 Malcolm Koonce									
NT	90 Johnathan Hankins											
DT	77 Quinton Jefferson	92 Solomon Thomas	95 Kendal Vickers									
DE	98 Maxx Crosby	99 Clelin Ferrell										
SLB	34 K.J. Wright	55 Marquel Lee	58 Kyle Wilber									
MLB	52 Denzel Perryman											
WLB	42 Cory Littleton	5 <u>Divine Deablo</u>	48 Patrick Onwuasor									
LCB	35 Brandon Facyson	39 Nate Hobbs	21 Amik Robertson									
RCB	29 Casey Hayward Jr.	22 Keisean Nixon	10 Desmond Trufant									
FS	25 Tre'von Moehrig	37 Tyree Gillespie										
SS	33 Roderic Teamer	32 Dallin Leavitt										
		SPECIALISTS										
Р	6 AJ Cole											
K	2 Daniel Carlson											
Н	6 AJ Cole											
LS	47 Trent Sieg											
KR	17 Tyron Johnson	30 Jalen Richard										
PR	13 Hunter Renfrow											
		PRONUNCIATION GUIDE										
Brandor Clelin Fe Tyron Jo Tre'von	e Eluemunor n Facyson rrell hnson Moehrig Ngakoue	fay-SEN Patrick Onwuason CLEE-lin FURL Jalen Richard TY-rin Amik Robertson TRAY-von MAIR-ig Trent Sieg	KEY-shawn or									

NO.	NAME	POS		MAT	465	EVA	COLLEGE	HOMETOWN	HOW ACQ.
NO.	NAIVIE	POS.	HT.	WT.	AGE	EXP.		HOWETOWN	HOW ACQ.
	2 (20)	0.0	6.3	225	QUARTER		• •		54.140
3 4	Peterman, Nathan (PS) Carr. Derek	QB QB	6-2 6-3	225 210	27 30	5 8	Pittsburgh Fresno State	Jacksonville, Fla. Bakersfield, Calif.	FA-'18 D2-'14
8	Mariota, Marcus	QB	6-4	222	28	7	Oregon	Honolulu, Hawaii	UFA-'20 (Ten.)
					RUNNING				
23 28	Drake, Kenyan (IR) Jacobs, Josh	RB RB	6-1 5-10	211 220	27 23	6 3	Alabama Alabama	Powder Springs, Ga. Tulsa, Okla.	UFA-'21 (Ari.) D1b-'19
30	Richard, Jalen	RB	5-8	205	28	6	Southern Mississippi	Alexandria, La.	FA-'16
31	Barber, Peyton	RB RB	5-11 5-10	225 214	27 25	6 R	Auburn	Alpharetta, Ga.	FA-'21
36 41	Ragas, Trey (PS) Smith, Sutton	FB	6-0	235	25	1	Louisiana Northern Illinois	Marrero. La. St. Charles, Mo.	FA-'21 FA-'21
45	Ingold, Alec (IR)	FB	6-1	240	25	3	Wisconsin	Green Bay, Wis.	FA-'19
					WIDE REC				
1 7	Jackson, DeSean Jones, Zay	WR WR	5-10 6-2	175 200	35 26	14 5	California East Carolina	Long Beach, California Austin, Texas	FA-'21 TR -'19 (Buf.)
13	Renfrow, Hunter	WR	5-10	185	26	3	Clemson	Myrtle Beach, S.C.	D5-'19
16 17	Stoner, Dillon (PS) Johnson, Tyron	WR WR	6-0 6-1	194 193	23 26	R 2	Oklahoma State Oklahoma State	Tulsa, Okla. New Orleans, La.	FA-'21 FA-'21
19	Turner, DJ (PS)	WR	5-9	206	24	R	Pittsburgh	Lanham, Md.	FA-'21
89	Edwards, Bryan	WR	6-3	215	23	2 FNDC /F	South Carolina	Conway, S.C.	D3b-'20
82	Bowers, Nick	TE	6-4	260	25	ENDS (5	Penn State	Kittanning, Pa.	FA-'20
83	Waller, Darren	TE	6-6	255	29	5	Georgia Tech	Acworth, Ga.	FA-'18
85	Carrier, Derek	TE TE	6-3 6-4	240 255	31 26	9 2	Beloit	Edgerton, Wis.	UFA-'18 (LAR)
86 87	Helm, Daniel (PS) Moreau, Foster	TE	6-4	250	24	3	Duke LSU	Chatham, IL New Orleans, La.	FA-'21 D4c-'19
					OFFENSIV	E LINE (	14)		
60	Simmons, Jordan	G	6-4	339	27	4	USC	Inglewood, Calif.	FA-'21
64 65	Incognito, Richie (IR) Grasu, Hroniss (PS)	G OL	6-3 6-3	325 301	38 30	14 6	Nebraska Oregon	Bogota, N.J. Los Angeles, Calif.	FA-'19 FA-'21
66	Martin, Nick	C	6-4	295	28	6	Notre Dame	Indianapolis, Ind.	UFA-'21 (Hou.)
67 68	Cotton Sr., Lester (PS) James, Andre	G C	6-4 6-4	335 300	25 24	1 3	Alabama UCLA	Tuscaloosa, Ala. Herriman, Utah	FA-'19 FA-'19
70	Leatherwood, Alex	G/T	6-5	312	22	R	Alabama	Pensacola, Fla.	D1 - '21
71 72	Good, Denzelle (IR) Eluemunor, Jermaine	G OL	6-5 6-4	340 335	30 27	7 5	Mars Hill Texas A&M	Gaffney, S.C. Rockaway, N.J.	W - '18 (Ind.) FA-'21
74	Miller, Kolton	T	6-8	325	26	4	UCLA	Roseville, Calif.	D1-'18
75 76	Parker, Brandon Simpson, John	T G	6-8 6-4	320 330	26 24	4 2	North Carolina A&T Clemson	Kannapolis, N.C. North Charleston, S.C.	D3a-'18 D4a - '20
78	Barton, Jackson	T	6-7	302	26	3	Utah	Salt Lake City, Utah	FA-'21
79	Poutasi, Jeremiah (PS)	OL	6-5	335	27	3	Utah	San Mateo, Calif.	FA-'21
5	Deable Divine	LB	6-3	226	LINEBAC 23	KERS (1	Virginia Tech	Winston-Salem, N.C.	D3b - '21
34	Deablo, Divine Wright, K.J.	LB	6-4	246	32	11	Mississippi State	Olive Branch, Miss.	D30 - 21 FA-'21
42	Littleton, Cory	LB LB	6-3 6-2	228 242	28 28	6 6	Washington	Spring Valley, Calif.	UFA-'20 (LAR)
44 48	Kwiatkoski, Nick (IR) Onwuasor, Patrick	LB	6-0	227	28 29	6	West Virginia Portland State	Bethel Park, Pa. Inglewood, CA	UFA-'20 (Chi.) FA-'21
50	Morrow, Nicholas (IRD)	LB	6-0	225 240	26	5 7	Greenville	Huntsville, Ala.	FA-'17
52 53	Perryman, Denzel March-Lillard, Justin (PS)	LB LB	5-11 6-0	222	29 28	7	Miami Akron	Coral Gables, Fla. Danville, Ill.	TR -'21 FA-'21
55	Lee, Marquel	LB LB	6-3 6-4	235 240	26 32	4 9	Wake Forest	Waldorf, Md.	FA-'21
58	Wilber, Kyle	LB	0-4		DEFENSIVE	-	Wake Forest	Apopka, Fla.	FA-'21
10	Trufant, Desmond	СВ	6-0	190	31	9	Washington	Tacoma, Wash.	FA-'21
20	Brown, Tony (PS)	CB	6-0	198	26	3	Alabama	Beaumont, Texas	FA-'21
21 22	Robertson, Amik Nixon, Keisean	CB CB	5-9 5-10	183 200	23 24	2	Louisiana Tech South Carolina	Thibodaux, La. Compton, Calif.	D4b-'20 FA-'19
24	Abram, Johnathan (IR)	S	6-0	205	25	3	Mississippi State	Columbia, Miss.	D1c-'19
25 27	Moehrig, Tre'von Mullen Jr., Trayvon (IR)	S CB	6-1 6-2	202 200	22 24	R 3	TCU Clemson	Spring Branch, Texas Fort Lauderdale, Fla.	D2 - '21 D2-'19
29	Hayward Jr., Casey	CB	5-11	192	32	10	Vanderbilt	Perry, Ga.	UFA -'21 (LAC)
32 33	Leavitt, Dallin Teamer, Roderic	S S	5-10 6-0	195 205	27 24	3 2	Utah State Tulane	Portland, Ore. New Orleans, La.	FA-'18 FA-'21
35	Facyson, Brandon	CB	6-2	197	27	4	Virginia Tech	Newnan, Ga.	FA-'21
37 38	Gillespie, Tyree Brown, Jordan (PS)	S S	6-0 6-0	207 197	24 25	R 1	Missouri South Dakota State	Ocala, Fla. Scottsdale, Ari.	D4 - '21 FA-'21
39	Hobbs, Nate	CB	6-1	196	22	R	Illinois	Louisville, Ky.	D5 - '21
43	Frazier, Kavon (PS)	DB	6-0	220	27	6 (= 1 181= <i>1</i>	Central Michigan	Grand Rapids, MI	FA-'21
51	Koonce, Malcolm	DE	6-2	249	DEFENSIV 23	E LINE (	15) Buffalo	Peekskill, N.Y.	D3a - '21
54	Johnson, P.J. (PS)	DL	6-3	320	25	1	Arizona	Sacramento, Calif.	FA-21
56	Green, Gerri (PS)	DE DL	6-4 6-3	250 295	26 25	1 3	Mississippi State	Jackson, Miss.	FA-'20 D6b '19
73 77	Buggs, Isaiah (PS) Jefferson, Quinton	DT	6-4	295 291	28	6	Alabama Maryland	Ruston, LA Pittsburgh, Pa.	UFA-'21 (Buf.)
90	Hankins, Johnathan	DT DE	6-3 6-2	340 246	29 26	9 6	Ohio State	Dearborn Heights, Mich.	FA-'18
91 92	Ngakoue, Yannick Thomas, Solomon	DT	6-3	295	26	5	Maryland Stanford	Washington, D.C. Coppell, Texas	UFA -'21 (Bal.) UFA -'21 (SF)
93	McCoy, Gerald (IR)	DT	6-4	300	33	11	Oklahoma	Oklahoma City, Okla.	FA-'21
94 95	Nassib, Carl Vickers, Kendal	DE DL	6-7 6-3	275 295	28 26	6 2	Penn State Tennessee	West Chester, Pa. Havelock, N.C.	UFA-'20 (TB) FA-'20
96	Philon, Darius (IR)	DT	6-1	286	27	5	Arkansas	Mobile, Ala.	FA-'21
97 98	Square, Damion (PS) Crosby, Maxx	DT DE	6-2 6-5	293 255	32 24	9 3	Alabama Eastern Michigan	Houston, Texas Colleyville, Texas	FA-'21 D4a-'19
99	Ferrell, Clelin	DE	6-4	265	24	3	Clemson	Richmond, Va.	D1a-'19
						LISTS (3	•		
2 6	Carlson, Daniel Cole, AJ	K P	6-5 6-4	215 220	26 26	4 3	Auburn N.C. State	Colorado Springs, Colo. College Park, Ga.	FA-'18 FA-'19
47	Sieg, Trent	ĹŠ	6-3	240	26	4	Colorado State	Eaton, Colo.	FA- 19 FA-'18

#### ROSTER/HOW BUILT -**DRAFTEES (17) FREE AGENTS (28) COLLEGE FREE AGENTS (6)** TRADES/WAIVERS (2) **YEAR** 2014 QB Derek Carr (2) 2016 RB Jalen Richard (FA-'16) 2018 K Daniel Carlson (FA-'18) TE Derek Carrier (UFA-'18 LAR) T Kolton Miller (1) S Dallin Leavitt (FA-'18) T Brandon Parker (3a) DT Johnathan Hankins (FA-'18) LS Trent Sieg (FA-'18) TE Darren Waller (FA-'18) 2019 DE Clelin Ferrell (1a) P AJ Cole (FA-'19) WR Zay Jones (TR -'19 Buf.) RB Josh Jacobs (1b) C Andre James (FA-'19) DE Maxx Crosby (4a) CB Keisean Nixon (FA-'19) TE Foster Moreau (4c) WR Hunter Renfrow (5) 2020 WR Bryan Edwards (3b) LB Cory Littleton (UFA-'20 LAR) TE Nick Bowers (FA-'20) G John Simpson (4a) CB Amik Robertson (4b) QB Marcus Mariota (UFA-'20 Ten.) DE Carl Nassib (UFA-'20 TB) DL Kendal Vickers (FA-'20) RB Peyton Barber (FA-'21) T Jackson Barton (FA-'21) 2021 G/T Alex Leatherwood (1) S Tre'von Moehrig (2) LB Denzel Perryman (TR -'21) DE Malcolm Koonce (3a) OL Jermaine Eluemunor (FA-'21) LB Divine Deablo (3b) CB Brandon Facyson (FA-'21) CB Casey Hayward Jr. (UFA -'21 LAC) S Tyree Gillespie (4) WR DeSean Jackson (FA-'21) DT Quinton Jefferson (UFA-'21 Buf.) WR Tyron Johnson (FA-'21) LB Marquel Lee (FA-'21) C Nick Martin (UFA-'21 Hou.) CB Nate Hobbs (5) DE Yannick Ngakoue (UFA -'21 Bal.) LB Patrick Onwuasor (FA-'21) G Jordan Simmons (FA-'21) FB Sutton Smith (FA-'21) S Roderic Teamer (FA-'21) DT Solomon Thomas (UFA -'21 SF) CB Desmond Trufant (FA-'21) LB Kyle Wilber (FA-'21) LB K.J. Wright (FA-'21)

# ROSTER/GAME-BY-GAME STARTERS & INACTIVES

				2021	REGULAR SE	ASON					
					OFFENSE						
DATE	OPPONENT	WR	LT	LG	С	RG	RT	TE	QB	RB	FB
9/13	Baltimore	Henry Ruggs III/ Bryan Edwards	Kolton Miller	John Simpson	Andre James	Denzelle Good	Alex Leatherwood	Darren Waller	Derek Carr	Josh Jacobs	Alec Ingold
9/19	at Pittsburgh	Henry Ruggs III	Kolton Miller	John Simpson	Andre James	Jermaine Eluemunor	Alex Leatherwood	Darren Waller/ Derek Carrier/ Foster Moreau	Derek Carr	Kenyan Drake	
9/26	Miami	Henry Ruggs III/ Bryan Edwards	Kolton Miller	John Simpson	Andre James	Jermaine Eluemunor	Alex Leatherwood	Darren Waller/ Foster Moreau	Derek Carr	Kenyan Drake	
10/4	at L.A. Chargers	Henry Ruggs III/ Hunter Renfrow/ Bryan Edwards	Kolton Miller	John Simpson	Andre James	Jermaine Eluemunor	Alex Leatherwood	Darren Waller	Derek Carr	Josh Jacobs	
10/10	Chicago	Henry Ruggs III/ Hunter Renfrow/ Bryan Edwards	Kolton Miller	John Simpson	Andre James	Alex Leatherwood	Brandon Parker	Darren Waller	Derek Carr	Josh Jacobs	
10/17	at Denver	Henry Ruggs III/ Bryan Edwards	Kolton Miller	John Simpson	Andre James	Alex Leatherwood	Brandon Parker	Darren Waller	Derek Carr	Josh Jacobs	Alec Ingold
10/24	Philadelphia	Henry Ruggs III/ Bryan Edwards	Kolton Miller	John Simpson	Andre James	Alex Leatherwood	Brandon Parker	Foster Moreau	Derek Carr	Josh Jacobs	Alec Ingold
11/7	at N.Y. Giants	Zay Jones/ Hunter Renfrow/ Bryan Edwards	Kolton Miller	John Simpson	Andre James	Alex Leatherwood	Brandon Parker	Darren Waller	Derek Carr	Josh Jacobs	
11/14	Kansas City	Zay Jones/ Bryan Edwards	Kolton Miller	John Simpson	Andre James	Alex Leatherwood	Brandon Parker	Darren Waller/ Foster Moreau	Derek Carr	Josh Jacobs	
11/21	Cincinnati	Zay Jones/ Hunter Renfrow/ Bryan Edwards	Kolton Miller	John Simpson	Andre James	Alex Leatherwood	Brandon Parker	Darren Waller	Derek Carr	Peyton Barber	
11/25	at Dallas	Hunter Renfrow			Andre James			Darren Waller/ Foster Moreau	Derek Carr	Josh Jacobs	
12/5	Washington	Zay Jones/ Hunter Renfrow/ Bryan Edwards/ DeSean Jackson			Andre James			Foster Moreau	Derek Carr	Josh Jacobs	
12/12	at Kansas City	Zay Jones/ Hunter Renfrow			Andre James	-		Foster Moreau	Derek Carr	Josh Jacobs	
12/20	at Cleveland	Zay Jones/ Bryan Edwards/ DeSean Jackson			Andre James			Foster Moreau/ Daniel Helm	Derek Carr	Josh Jacobs	
12/26	Denver	Zay Jones/ Hunter Renfrow/ DeSean Jackson			Andre James			Foster Moreau	Derek Carr	Josh Jacobs	
1/2	at Indianapolis	Zay Jones/ Hunter Renfrow/ DeSean Jackson			Andre James			Foster Moreau	Derek Carr	Josh Jacobs	
1/9	L.A. Chargers	Zay Jones/ Bryan Edwards/ DeSean Jackson			Andre James	-		Darren Waller/ Foster Moreau	Derek Carr	Josh Jacobs	

					2021 REGU	LAR SEASON					
					DEF	ENSE					
DATE	OPPONENT	DE	DT	DE	LB	LB	СВ	СВ	СВ	S	S
9/13	Baltimore	Maxx Crosby	Quinton Jefferson/ Johnathan Hankins	Yannick Ngakoue	Denzel Perryman	Cory Littleton	Nate Hobbs	Trayvon Mullen Jr.	Casey Hayward Jr.	Tre'von Moehrig	Johnathan Abram
9/19	at Pittsburgh	Yannick Ngakoue/ Maxx Crosby	Quinton Jefferson/ Johnathan Hankins	-	Cory Littleton		<u>Nate Hobbs/</u> Casey Hayward Jr./ Trayvon Mullen Jr.			Tre'von Moehrig/ Johnathan Abram	
9/26	Miami	Yannick Ngakoue/ Maxx Crosby	Quinton Jefferson/ Johnathan Hankins	-	Cory Littleton		<u>Nate Hobbs/</u> Casey Hayward Jr./ Trayvon Mullen Jr.			<u>Tre'von Moehrig/</u> Johnathan Abram	
10/4	at L.A. Chargers	Yannick Ngakoue/ Maxx Crosby	Quinton Jefferson/ Johnathan Hankins	-	Cory Littleton/ Denzel Perryman		<u>Nate Hobbs/</u> Casey Hayward Jr./ Trayvon Mullen Jr.			<u>Tre'von Moehrig/</u> Johnathan Abram	
10/10	Chicago	Yannick Ngakoue/ Maxx Crosby	Quinton Jefferson/ Johnathan Hankins	-	Cory Littleton/ K.J. Wright/ Denzel Perryman		Casey Hayward Jr./ Amik Robertson	-		Tre'von Moehrig/ Johnathan Abram	
10/17	at Denver	Yannick Ngakoue/ Maxx Crosby	Quinton Jefferson	-	Cory Littleton/ K.J. Wright/ Denzel Perryman		Casey Hayward Jr./ Amik Robertson	-	-	Tre'von Moehrig/ Johnathan Abram	
10/24	Philadelphia	Yannick Ngakoue/ Maxx Crosby	Quinton Jefferson/ Johnathan Hankins		Cory Littleton/ Denzel Perryman		Nate Hobbs/ Casey Hayward Jr./ Brandon Facyson			Tre'von Moehrig/ Johnathan Abram	
11/7	at N.Y. Giants	Yannick Ngakoue/ Maxx Crosby	Quinton Jefferson/ Johnathan Hankins	-	Cory Littleton/ Denzel Perryman		Nate Hobbs/ Casey Hayward Jr./ Brandon Facyson		-	Tre'von Moehrig/ Johnathan Abram	
11/14	Kansas City	Yannick Ngakoue/ Maxx Crosby	Quinton Jefferson/ Johnathan Hankins	-	Cory Littleton/ Denzel Perryman		Nate Hobbs/ Casey Hayward Jr./ Brandon Facyson			<u>Tre'von Moehrig/</u> Johnathan Abram	
11/21	Cincinnati	Yannick Ngakoue/ Maxx Crosby	Quinton Jefferson/ Johnathan Hankins	-	Cory Littleton/ K.J. Wright/ Denzel Perryman		Casey Hayward Jr./ Brandon Facyson	-	-	Tre'von Moehrig/ Johnathan Abram	
11/25	at Dallas	Yannick Ngakoue/ Maxx Crosby	Quinton Jefferson/ Johnathan Hankins	-	Cory Littleton/ K.J. Wright/ Denzel Perryman		Casey Hayward Jr./ Brandon Facyson	-	-	Tre'von Moehrig/ Johnathan Abram	
12/5	Washington	Yannick Ngakoue/ Maxx Crosby	Quinton Jefferson/ Johnathan Hankins	-	Cory Littleton/ K.J. Wright/ Denzel Perryman		Casey Hayward Jr./ Brandon Facyson	-	-	Tre'von Moehrig/ Johnathan Abram	
12/12	at Kansas City	Yannick Ngakoue/ Maxx Crosby	Quinton Jefferson/ Johnathan Hankins	-	<u>Divine Deablo/</u> Cory Littleton/ Denzel Perryman		<u>Nate Hobbs/</u> Casey Hayward Jr./ Trayvon Mullen Jr.			Tre'von Moehrig/ Johnathan Abram	
12/20	at Cleveland	Yannick Ngakoue/ Maxx Crosby	Quinton Jefferson/ Johnathan Hankins	-	Divine Deablo/ K.J. Wright		Casey Hayward Jr./ Keisean Nixon/ Brandon Facyson			Tre'von Moehrig/ Johnathan Abram	
12/26	Denver	Yannick Ngakoue/ Maxx Crosby	Quinton Jefferson/ Darius Philon	-	Divine Deablo/ K.J. Wright/ Denzel Perryman		Casey Hayward Jr.			Tre'von Moehrig/ Dallin Leavitt	
1/2	at Indianapolis	Yannick Ngakoue/ Maxx Crosby	Quinton Jefferson/ Darius Philon	-	<u>Divine Deablo/</u> Denzel Perryman		Nate Hobbs/ Casey Hayward Jr./ Brandon Facyson			Tre'von Moehrig/ Roderic Teamer	
1/9	L.A. Chargers	Yannick Ngakoue/ Maxx Crosby	Quinton Jefferson/ Johnathan Hankins	-	Divine Deablo/ K.J. Wright/ Denzel Perryman		Casey Hayward Jr./ Brandon Facyson	-	-	Tre'von Moehrig/ Roderic Teamer	

Rookies <u>underlined</u>.

	DPPONENT 1 2 3 4 5 6 7  Baltimore Nick Bowers Clelin Ferrell Richie Incognito Malcolm Koonce Nick Bowers Richie Incognito Josh Jacobs Nick Kwiatkoski Roderic Teamer													
DATE	OPPONENT	1	2	3	4	5	6	7						
09/13	Baltimore	Nick Bowers	Clelin Ferrell	Richie Incognito	Malcolm Koonce	Nathan Peterman	Roderic Teamer							
09/19	at Pittsburgh	Nick Bowers	Richie Incognito	Josh Jacobs	Nick Kwiatkoski	Roderic Teamer								
09/26	Miami	Nick Bowers	Josh Jacobs	Malcolm Koonce	Dallin Leavitt	Roderic Teamer								
10/04	at L.A. Chargers	Jackson Barton	Nick Bowers	Malcolm Koonce										
10/10	Chicago	Peyton Barber	Jackson Barton	Malcolm Koonce										
10/17	at Denver	Peyton Barber	Jackson Barton	Johnathan Hankins	Malcolm Koonce	Nathan Peterman	Darius Philon							
10/24	Philadelphia	Peyton Barber	Jackson Barton	Malcolm Koonce	Nathan Peterman	Amik Robertson	Darren Waller							
11/07	at N.Y. Giants	Peyton Barber	Jackson Barton	Malcolm Koonce	Amik Robertson									
11/14	Kansas City	Peyton Barber	Jackson Barton	Tyree Gillespie	Malcolm Koonce	Nick Kwiatkoski	Amik Robertson	Kendal Vickers						
11/21	Cincinnati	Jackson Barton	Malcolm Koonce	Nick Kwiatkoski	Keisean Nixon	Jalen Richard	Kendal Vickers							
11/25	at Dallas	Peyton Barber	Jackson Barton	Malcolm Koonce	Nick Kwiatkoski	Keisean Nixon	Kendal Vickers							
12/05	Washington	Carl Nassib	Patrick Onwuasor	Amik Robertson	Kendal Vickers	Darren Waller								
12/12	at Kansas City	Carl Nassib	Patrick Onwuasor	Amik Robertson	Kendal Vickers	Darren Waller								
12/20	at Cleveland	Jackson Barton	Will Compton	Denzel Perryman	Kendal Vickers	Darren Waller								
12/26	Denver	Will Compton	Johnathan Hankins	Malcolm Koonce	Kendal Vickers	Darren Waller		-						
01/02	at Indianapolis	Jackson Barton	Jordan Brown	Johnathan Hankins	Amik Robertson		-							
01/09	L.A. Chargers	Jackson Barton	Nick Bowers	Carl Nassib	Patrick Onwuasor	Amik Robertson		-						

<u>**Bold underline**</u> denotes rookie

N AVEDO	BAL	@ PIT	MIA	@ LAC	CHI	@ DEN	PHI	@ NYG	KC	S PLAYER CIN	@ DAL	WAS	@ KC		DEN	@ IND	LAC			
PLAYERS ohnathan Abram	9/13 SS	9/19 SS	9/26 SS	10/4 SS	10/10 SS	10/17 SS	10/24 SS	11/7 SS	11/14 SS	11/21 SS	11/25 SS	12/5 SS	12/12 SS	12/20 SS	<b>12/26</b> IR	<b>1/2</b> IR	<b>1/9</b> IR	<b>GP G</b>		
Damon Arnette	P	P	P	P	IR	IR	IR	IR	^	^	^	^	^	^	^	^	^		0 0	
Marcell Ateman	۸	۸	۸	۸	^	۸	۸	Р	PS	٨	^	۸	٨	^	۸	۸	۸		0	
eyton Barber	۸	P	P	P	N	N	N	N	N	RB	N	P	P	P	P	P	P	10 1		
ackson Barton	^	۸	^	N	N	N	N	N	N	N	N	P	P	N	X	N	N		) 1	
smar Bilal	IR	۸	۸	٨	^	۸	^	^	^	^	^	^	^	^	^	PS	PS	0 (		
lick Bowers	N N	N	N	N	P	P	IR DC	IR DC	IR	IR D/C10	IR D/C10	IR DC	IR DC	P	P	P	N		0	
ordan Brown	PS ^	PS ^	PS ^	PS ^	PS ^	PS PS	PS	PS ^	PS ^	R/C19	R/C19	PS ^	PS ^	PS ^	PS PS	N DC	PS PS	0 (	0 0	
ony Brown Matt Bushman	PS	PS	PS	PS	PS	PS	PS P	PS	PS	PS	PS	P	PS	PS	P3 ^	PS ^	P3 ^		) 0	
Paniel Carlson	P	P	P	P	P	P	P	P	P	P	P	P	P	P	P	P	P	17 (		
erek Carr	QB	QB	QB	QB	QB	QB	QB	QB	QB	QB	QB	QB	QB	QB	QB	QB	QB	17 1		
erek Carrier	P	TE	P	P	IR	IR	IR	IR	IR	IR	IR	IR	IR	IR	IR	IRD	P	5 1		
a Ha Clinton-Dix	۸	PS	Р	PS	PS	PS	R/C19	PS	Р	PS	PS	PS	٨	۸	۸	۸	^		0	j
J Cole	P	Р	Р	Р	P	Р	Р	P	P	P	P	P	Р	P	P	P	P	17 (	0	,
Vill Compton	^	۸	٨	۸	^	۸	^	^	^	٨	^	^	P	N	N	Active	P		0	
ester Cotton Sr.	PS	P	PS	PS	PS	PS	PS	PS	PS	PS	PS	PS	PS	X	P	PS	P	3 (		
1axx Crosby	DE	DE	DE	DE	DE	DE	DE	DE	DE	DE	DE	DE	DE	DE	DE	DE	DE	17 1		
ivine Deablo	P P	P	P	P P	P P	P	P	P	P	P	P	P P	WLB	WLB	WLB	WLB	WLB	17 5		
enyan Drake ryan Edwards	WR	RB P	RB WR	WR	WR	P WR	P WR	P WR	P WR	P WR	P P	WR	IR P	IR WR	IR ^	IR P	IR WR	12 2 16 1		
lex Ellis	IR	۸		^		^ ^					ν P		۸		^	Λ .			0 0	
randon Facyson	/A	^	^	^	P	P	RCB	LCB	LCB	LCB	LCB	LCB	P	LCB	R/C19	LCB	LCB	12 9		
ico Falah	^	^	^	^	۸	٨	^	^	^	^	^	^	۸	^	Λ/C19	PS	^		0 0	
elin Ferrell	N	Р	Р	Р	P	Р	Р	Р	Р	Р	Р	P	Р	P	Р	P	Р		0 0	
J. Fluker	٨	٨	٨	٨	۸	۸	PS	PS	PS	PS	PS	۸	٨	۸	۸	۸	^		0	
avon Frazier	۸	۸	۸	۸	۸	۸	۸	٨	۸	۸	۸	PS	PS	PS	P	PS	PS	1 (		
ree Gillespie	P	P	P	P	P	P	P	P	N	IR	IR	IR	IRD	IRD	P	Р	P	11 (	0	
enzelle Good	RG	IR	IR	IR	IR	IR	IR	IR	IR	IR	IR	IR	IR	IR	IR	IR	IR	1 1		
roniss Grasu	۸	۸	۸	۸	۸	۸	۸	PS	PS	PS	PS	PS	PS	PS	PS	X	PS		) 1	
erri Green	PS	PS	PS	PS	PS	PS	PS	PS	PS	PS	PS	PS	PS	PS	PS	PS	PS		0	
every Hamilton	PS	PS	A NT	A NIT	A NIT	Λ	A NIT	A NIT	A NIT	A NIT	A NIT	A NIT	^	A NT	Λ	Λ	A NIT	0 (		
hnathan Hankins	NT PS	NT NOT	NT NOT	NT ^	NT ^	N	NT ^	NT ^	NT ^	NT ^	NT ^	NT ^	NT ^	NT ^	N	N	NT ^	14 1	4 0 0 0	
ladre Harper asey Hayward Jr.	RCB	RCB	RCB	RCB	RCB	RCB	RCB	RCB	RCB	RCB	RCB	RCB	RCB	RCB	RCB	RCB	RCB	17 1		
ett Heggie	^ ^	^	^	^	^	^	^	^	^	^	^	^	^	^	^	PS	^		) 0	
aniel Helm	٨	۸	۸	۸	۸	۸	۸	Р	Р	Р	Р	P	Р	TE	Р	P	^	9 1		
ate Hobbs	LCB	LCB	LCB	LCB	P	Р	LCB	LCB	LCB	P	P	P	LCB	R/C19	P	LCB	Р	16 9		
chie Incognito	N	N	IR	IR	İR	IR	IR	IR	IR	İR	İR	İR	IR	IR	IR	IR	IR		0	
ec Ingold	FB	Р	P	Р	P	FB	FB	Р	Р	IR	IR	IR	IR	IR	IR	IR	IR	9 3	3 0	)
eSean Jackson	٨	۸	۸	۸	۸	۸	۸	۸	Р	P	Р	WR	Р	WR	WR	WR	WR	9 5		
obert Jackson	PS	PS	PS	PS	PS	NOT	NOT	NOT	NOT	NOT	NOT	^	٨	^	^	۸	^		0	
sh Jacobs	RB	N	N	RB	RB	RB	RB	RB	RB	P	RB	RB	RB	RB	RB	RB	RB	15 1		
ndre James	C	C	C	C	C	C	C	C	C	C	C	C	C	C	C	C	C	17 1		
uinton Jefferson	DT P	<b>DT</b> P	DT P	<b>DT</b> P	DT P	<b>DT</b>	DT P	DT WR	DT WR	DT WR	DT P	DT WR	DT WR	DT WR	DT WR	DT WR	DT WR	17 1 17 9		
ay Jones Ialcolm Koonce	N P	X	N	N	N	N	N	N	N	N	N	P	P	P	N	P	P	17 9 5 0		
ick Kwiatkoski	P	N	P	P	P	P	P	P	N	N	N	P	IR	IR	IR	IR	IR.		) 1	
evin Lawson	R/SUS	R/SUS	٨	۸	^	۸	^	^	^	^	^	۸	^	^	^	^	^		0 0	
lex Leatherwood	RT	RT	RT	RT	RT	RG	RG	RG	RG	RG	RG	RG	RG	RG	RG	RG	RG	17 1		_
allin Leavitt	P	Р	N	P	P	P	P	P	P	P	P	P	Р	P	FS	P	P	16 1	. 0	)
larquel Lee	۸	۸	۸	۸	^	۸	P	۸	^	۸	^	۸	۸	^	^	۸	^	1 (	0	)
ory Littleton	WLB	WLB	WLB	WLB	WLB	WLB	WLB	WLB	WLB	WLB	WLB	WLB	WLB	P	P	Р	P	17 1		
larcus Mariota	P	IR	IR	IR	IR	X	P	P	P	X	P	P	P	P	^	P	P		) 2	_
ick Martin	P	P	P	P	P	P	P	P	P	P	P	P	P	P	P	P	P	17 (		
erald McCoy	P	IR	IR	R/SUS	R/SUS	R/SUS	R/SUS	R/SUS	IR	IR	IR	IR	IR	IR	IR	IR	IR		0	
olton Miller	LT FS	LT	LT	LT	LT	LT	LT	LT	LT	LT	LT	LT	LT	LT	LT	LT	LT	17 1		
re'von Moehrig Oster Moreau	P	FS TE	FS TE	FS P	FS P	FS P	FS TE	FS P	FS TE	FS P	FS TE	FS TE	FS TE	FS TE	FS TE	FS TE	FS TE	17 1 17 1		
mmy Morrissey	PS	PS	PS	PS	PS	PS	\ \ \	۸	\ \ \	۸	\ \ \	\ \ \	^	\ \ \	\ \ \	^	\ \		0 0	
icholas Morrow	IR	IR	IR	IR	IR	IR	IR	IR	IR	IR	IR	IR	IR	IR	IR	IR	IR		0	
rayvon Mullen Jr.	LCB	LCB	LCB	LCB	IR	IR	IR	IR	IR	IR	IR	IRD	СВ	IR	IR	IR	IR		5 0	
arl Nassib	P	P	P	P	Р	Р	Р	Р	Р	Р	Р	N	N	Р	Р	R/C19	N	13 (		
annick Ngakoue	DE	DE	DE	DE	DE	DE	DE	DE	DE	DE	DE	DE	DE	DE	DE	DE	DE	17 1		
eisean Nixon	IR	IR	IR	IR	P	P	P	P	P	N	N	P	P	LCB	P	P	P	11 1		
mes Onwualu	RET	RET	RET	RET	RET	RET	RET	RET	RET	RET	RET	RET	RET	RET	RET	RET	RET		0	
atrick Onwuasor	PS	PS	P	PS	PS	PS	PS	PS	P	P	P	N	N	P	P	Active	N		0	
randon Parker	P	P	P	P	LT	RT	RT	RT	RT	RT	RT	RT	RT	RT A/	RT	RT	RT	17 1		
enzel Perryman	MLB	MLB	MLB	MLB	MLB	MLB	MLB	MLB	MLB	MLB	MLB	MLB	MLB	N DC	MLB	MLB	MLB	16 1		
athan Peterman arius Philon	N P	X P	X P	X P	P P	N	N X	PS P	PS IR	PS IR	PS IR	PS IR	<i>PS</i>	PS P	NT	PS NT	<i>PS</i>	1 (	) 4	
remiah Poutasi	PS	PS	PS	PS	PS	PS	PS	PS	PS	PS	PS	PS	PS	PS	PS	PS	PS		$\begin{pmatrix} 2 & 1 \\ 0 & 0 \end{pmatrix}$	_
rey Ragas	X	X	X	PS	PS PS	PS PS	PS	PS	PS	PS	PS	PS	PS P	PS PS	PS	PS	PS PS		) 3	
unter Renfrow	P	P	P	WR	PR	P	P	WR	P	WR	WR	WR	WR	P	WR	WR	P	17 9		
llen Richard	İR	İR	İR	IRD	P	P	P	P	P	N	P	R/C19	R/C19	P	P	P	P		0	
neo Riddick	RET	RET	RET	RET	RET	RET	RET	RET	RET	RET	RET	RET	RET	RET	RET	RET	RET		0	
mik Robertson	P	P	Р	Р	LCB	LCB	N	N	N	P	Р	N	N	Р	Р	N	N		2 0	
enry Ruggs III	WR	WR	WR	WR	PR	WR	PR	Active	^	۸	٨	^	۸	۸	^	٨	۸	7 7		
imaal Seymour	R/NFIN	R/NFIN		R/NFIN		R/NFIN	R/NFIN	R/NFIN	R/NFIN	R/NFIN		R/NFIN	R/NFIN	R/NFIN	R/NFIN		R/NFIN	0 (	0	
ent Sieg	P	Р	P	Р	P	Р	P	P	P	Р	Р	R/C19	Р	P	P	P	P		0	
rdan Simmons	^	^	^	^	^	^	^	X	^	^	^	^	^	^	^	^	^		) 1	
hn Simpson	LG ^	LG	LG	LG	LG	LG	LG ^	LG	LG ^	LG ^	LG ^	LG ^	LG ^	LG ^	LG ^	LG ^	LG ^	17 1		
le Sloter		PS	PS	PS	PS	Λ	^	^	^	^	^	^	^	^	^	^	^		0	
illie Snead IV	P ^	P ^	P ^	P ^	Ρ Λ	Ρ Λ	^	^	P	^	^	^	^	^	^	^	^	6 (		
amion Square Ilon Stoner	PS	PS	PS	PS	PS	PS	PS	P	P	P	P	P	PS	PS	P	PS	PS		0 0	
oderic Teamer	N PS	N N	N PS	PS	PS	PS	Active	Active	Active	P	P	P	PS P	PS	Active	SS	SS	10 2		
lomon Thomas	P	P	P	P	P	P	P	P	P	P	P	P	P	P	P	95 P	P		0 0	
Turner	PS	PS	PS	PS	PS	PS	PS	PS	PS	PS	PS	PS	PS	PS	PS	PS	PS		0 0	
ndal Vickers	PS	PS	PS	PS	PS	P	PS	PS	N	N N	N N	N	N N	N	N	R/C19	R/C19		0 0	
arren Waller	TE	TE	TE	TE	TE	TE	N	TE	TE	TE	TE	N	N	N	N	R/C19	TE	11 1		
vin White	IR	IR	IR	IR	IR	IR	IR	PS	PS	PS	PS	PS	P	PS	PS	۸ ۸	^		0 0	
le Wilber	^	^	^	^	^	^	^	^	^	^	^	۸	^	^	^	Р	P		0	
von Wims	٨	۸	۸	۸	۸	۸	۸	۸	PS	۸	۸	۸	٨	۸	۸	٨	^		0	
										SLB	SLB									
I. Wright	P	P	P	P	SLB	SLB	P	P	P	) JLD	JLD	SLB	P	SLB	SLB	P	SLB	17   8	3 0	

DATE DOS	DLAVED	TRANCACTION	P00	DLAVED	TRANSACTION
<b>DATE POS. 12/31</b> LB	. <b>PLAYER</b> K.J. Wright	TRANSACTION Activated from the Reserve/COVID-19 list		. PLAYER Marcus Mariota	TRANSACTION Activated from the Reserve/COVID-19 list
<b>12/30</b> OL	Nico Falah	Signed to PS	OL	Brett Heggie	Signed to PS
	Bryan Edwards Jordan Simmons	Activated from the Reserve/COVID-19 list Placed on Reserve/COVID-19 List	DE	Carl Nassib	Placed on Reserve/COVID-19 List
<b>12/29</b> LB	Justin March-Lillard	Signed as FA	LB	Kyle Wilber	Signed as FA
TE	Derek Carrier	Placed on Reserve/Designated to Return List			r Activated from Reserve/COVID-19 list Activated from the Reserve/COVID-19 list
	Brandon Facyson Kendal Vickers	Activated from Reserve/COVID-19 list Placed on Reserve/COVID-19 List	S TE	Roderic Teamer Darren Waller	Placed on Reserve/COVID-19 list
G	Lester Cotton Sr.	Placed on Practice Squad/COVID-19 List	G	Jeremiah Poutasi	Placed on Practice Squad/COVID-19 List
	Asmar Bilal Will Compton	Signed to PS Placed on Reserve/COVID-19 List			
<b>12/27</b> WR	Tyron Johnson	Reverted to PS	СВ	Casey Hayward	Placed on Reserve/COVID-19 List
	Cory Littleton Denzel Perryman	Placed on Reserve/COVID-19 List Placed on Reserve/COVID-19 List	LB DT	Patrick Onwuasor Darius Philon	Placed on Reserve/COVID-19 List Placed on Reserve/COVID-19 List
LB	K.J. Wright	Placed on Reserve/COVID-19 List	WR	Dillon Stoner	Reverted to PS
	Dillon Stoner Kavon Frazier	Reverted to PS Reverted to PS	QB DT		Reverted to PS
	Damion Square	Reverted to PS Reverted to PS	G	Damion Square Lester Cotton Sr.	Activated from PS Reverted to PS
	Bryan Edwards	Placed on Reserve/COVID-19 List	QB		Placed on Reserve/COVID-19 List
	Nathan Peterman Johnathan Abram	Activated from PS Placed on Reserve/Injured list	S	Dillon Stoner Tyree Gillespie	Activated from PS Activated from Reserve/Injured list
	Nate Hobbs	Activated from the Reserve/COVID-19 list	G	Lester Cotton Sr.	Activated from PS
	Kavon Frazier Jermaine Eluemunoi	Activated from PS r Placed on Reserve/Injured list	S	Tyron Johnson Roderic Teamer	Activated from PS Placed on Reserve/COVID-19 List
TE	Matt Bushman	Released from PS		Tony Brown	Signed to PS
	Brandon Facyson Lester Cotton Sr.	Placed on Reserve/COVID-19 List Reverted to PS	WR	Tyron Johnson	Reverted to PS
<b>12/20</b> TE	Nick Bowers	Activated from Reserve/Injured list	CB	Trayvon Mullen Jr.	Placed on Reserve/Injured list
	Tyron Johnson Nate Hobbs	Activated from PS Placed on Reserve/COVID-19 List	СВ	Lester Cotton Sr.	Activated from PS
<b>12/14</b> RB	Jalen Richard	Activated from the Reserve/COVID-19 list	DT	Damion Square	Signed to PS
	Nick Bowers Tyron Johnson	Designated to return from IR Reverted to PS	RR	Trey Ragas	Reverted to PS
LB	Javin White	Reverted to PS			
	Will Compton Darius Philon	Signed to active roster from PS Activated from Reserve/Injured list		Trayvon Mullen Jr. Tyron Johnson	Activated from Reserve/Injured list Activated from PS
RB	Trey Ragas	Activated from PS		Javin White	Activated from PS Activated from PS
	Damion Square	Waived Palesced	ıc	Trent Sing	Pastored to active restor from Passage (COVID 10
	Carson Tinker	Released	LS	Trent Sieg	Restored to active roster from Reserve/COVID-19 list
	Kenyan Drake Tyree Gillespie	Placed on Reserve/Injured list Designated to return from IR	LB DT	Nick Kwiatkoski Darius Philon	Placed on Reserve/Injured list Designated to return from IR
LB	Will Compton	Signed to PS	S	Ha Ha Clinton-Dix	Released from PS
	Matt Bushman Jalen Richard	Reverted to PS Placed on Reserve/COVID-19 List	WR	Dillon Stoner	Reverted to PS
<b>12/4</b> WR	Jeff Badet	Released	FB		Signed to active roster
	Dillon Stoner	Signed to PS Activated from PS	WR	Dillon Stoner	Activated from PS
12/2 OL	Matt Bushman D.J. Fluker	Activated from PS Released from PS		Trayvon Mullen Jr.	Designated to return from IR
DB	Kavon Frazier	Signed to PS		Dillon Stoner	Waived
	Carson Tinker Trent Sieg	Signed as FA Placed on Reserve/COVID-19 List	S	Jordan Brown	Restored to PS from Practice Squad/COVID-19 list
<b>11/26</b> FB	Sutton Smith	Reverted to PS			, ,
	Sutton Smith Jordan Brown	Activated from PS Placed on Practice Squad/COVID-19 List	FB	Sutton Smith	Reverted to PS
<b>11/20</b> S	Roderic Teamer	Activated from Reserve/Injured list	FB	Alec Ingold	Placed on Reserve/Injured list
	Sutton Smith Marcell Ateman	Activated from PS Released from PS	WR	Tyron Johnson	Signed to PS
<b>11/17</b> DL	P.J. Johnson	Signed to PS	S	Tyree Gillespie	Placed on Reserve/Injured list
	Patrick Onwuasor Gerald McCoy	Signed to active roster from PS Returned to Reserve/Injured list from Suspended by Commissioner list	S WR	Roderic Teamer Gary Jennings	Designated to return Released from PS
FB	Sutton Smith	Signed to PS	S	Ha Ha Clinton-Dix	Reverted to PS
	Patrick Onwuasor Ha Ha Clinton-Dix	Reverted to PS Activated from PS	LB	Patrick Onwuasor	Activated from PS
<b>11/11</b> WR	Gary Jennings	Signed to PS	WR	Jeff Badet	Placed on Practice Squad Reserve/Injured List
	Kendal Vickers Jeff Badet	Signed to active roster from PS Signed to PS	DT	Darius Philon	Placed on Reserve/Injured list
<b>11/8</b> WR	DeSean Jackson	Signed as FA	СВ	Damon Arnette	Waived from Reserve/Injured List
	Marcell Ateman Marcell Ateman	Reverted to PS Activated from PS			
<b>11/4</b> WR	Dillon Stoner	Signed to active roster from PS		Javin White	Signed to PS
	Marquel Lee Marcell Ateman	Signed to active roster from PS	QB T	Nathan Peterman Dan Skipper	Signed to PS Released from PS
<b>11/2</b> WR	Henry Ruggs III	Signed to PS Released	LB	Javin White	Waived
QB	Nathan Peterman	Released	c		
T1/1 CB	Tony Brown Javin White	Released from PS Activated from Reserve/Injured list	S	Ha Ha Clinton-Dix	Restored to PS from Reserve/COVID-19 list
<b>10/27</b> WR	Willie Snead	Released		Marguelle	Deverted to DC
10/25 TE S	Daniel Helm Ha Ha Clinton-Dix	Signed as FA Placed on Reserve/COVID-19 List	LB OL	Marquel Lee Hroniss Grasu	Reverted to PS Signed to PS
<b>10/23</b> TE	Nick Bowers	Placed on Reserve/Injured list	TE	Matt Bushman	Activated from PS
LB <b>10/20</b> OL	Marquel Lee D.J. Fluker	Activated from PS Signed to PS	СВ	Desmond Trufant	Signed as FA
S	Roderic Teamer	Placed on Reserve/Injured list	75	- Turding	
	Kendal Vickers Marcus Mariota	Reverted to PS Activated from Reserve/Injured list	DL	Kendal Vickers	Activated from PS
<b>10/13</b> QB	Kyle Sloter	Released	CB	Robert Jackson	Released
QB T	Marcus Mariota Dan Skipper	Designated to return Signed to PS	СВ	Tony Brown	Signed to PS
<b>10/9</b> RB	Jalen Richard	Activated from Reserve/Injured list	СВ	Keisean Nixon	Activated from Reserve/Injured list
	Damon Arnette	Placed on Reserve/Injured list Placed on Reserve/Injured list	СВ	Trayvon Mullen Jr.	Placed on Reserve/Injured list
TE <b>10/6</b> CB	Derek Carrier Brandon Facyson	Signed as FA from Los Angeles Chargers PS	СВ	Keisean Nixon	Placed on Reserve/Designated to Return List
<b>9/30</b> RB	Jalen Richard Javon Wims	Placed on Reserve/Designated to Return List			
	Gerald McCoy	Signed to PS Placed on Reserve/Suspended By Commissioner-Less than One Year List	RB	Trey Ragas	Signed to PS
<b>9/28</b> WR	David Moore	Signed by Broncos to active roster from Raiders PS	1.0	Datriel Ogume	Deverted to DC
S	Trey Ragas Ha Ha Clinton-Dix	Waived Reverted to PS	LB	Patrick Onwuasor	Reverted to PS
<b>9/25</b> LB	Patrick Onwuasor	Activated from PS	G	Richie Incognito	Placed on Reserve/Injured list
	Trey Ragas Marquel Lee	Signed to active roster from PS Signed to PS	S T	Ha Ha Clinton-Dix Devery Hamilton	Activated from PS Released from PS

n	n	u	TED:	м	п	О	А	W.	Tu-	ш	м	Ŋ
ч	и	n	IP.	"	м	а	4	111	м	ш	Νě	ï

9/22	: Т	Jackson Barton	Signed as FA from New York Giants PS	LB	Marquel Lee	Released
9/20		Lester Cotton Sr.	Reverted to PS	CB	Nevin Lawson	Released
		Trey Ragas	Reverted to PS	QB	Kyle Sloter	Signed to PS
9/18		Marcus Mariota	Placed on Reserve/Injured list	LB	Marquel Lee	Signed to active roster from PS
9/15	RB	Trey Ragas Jordan Simmons	Activated from PS Signed as FA	G DT	Lester Cotton Sr. Damion Square	Activated from PS Signed as FA
3/13	S	Ha Ha Clinton-Dix	Signed to PS	G	Denzelle Good	Placed on Reserve/Injured list
		Gerald McCoy	Placed on Reserve/Injured list	СB	Madre Harper	Released from PS
	RB	Trey Ragas	Reverted to PS		·	
		Trey Ragas	Activated from PS			
9/6	LB		Signed as FA	LB	Tanner Muse	Waived
		David Moore BJ Emmons	Signed to PS Released	LB DT	Patrick Onwuasor Niles Scott	Signed to PS Released
9/4		Peyton Barber	Signed as FA from Washington PS	01	Wiles Scott	Neicasea
9/3	LB	Marquel Lee	Signed to PS	LB	Max Richardson	Released
9/2	TE	Derek Carrier	Signed as FA	OL	Jermaine Eluemuno	
	S	Dallin Leavitt	Signed as FA	CB	Madre Harper	Signed to PS
	LB RB	Nicholas Morrow Jalen Richard	Placed on Reserve/Injured list Placed on Reserve/Injured list	CB LB	Keisean Nixon Javin White	Placed on Reserve/Injured list Placed on Reserve/Injured list
9/1	LB	Denzel Perryman	Acquired via trade with Panthers along with a 2022 seventh-round draft	S	Jordan Brown	Signed to PS
		,	Acquired via trade with Panthers along with a 2022 seventh-round draft pick in exchange for a 2022 sixth-round draft pick			•
	G	Lester Cotton Sr.	Signed to PS	RB T	BJ Emmons	Signed to PS
		Gerri Green Robert Jackson	Signed to PS Signed to PS	Ċ	Devery Hamilton Jimmy Morrissey	Signed to PS Signed to PS
		Jeremiah Poutasi	Signed to PS	DT	Niles Scott	Signed to PS
		Kendal Vickers	Signed to PS	LB	Max Richardson	Signed to PS
		Matt Bushman	Signed to PS	RB	Trey Ragas	Signed to PS
8/31		Dillon Stoner	Signed to PS Waived	DT	DJ Turner	Signed to PS Waived
0/31		Lester Cotton Sr. Keelan Doss	Waived	RB	Matt Dickerson BJ Emmons	Waived
		Gerri Green	Waived	T	Devery Hamilton	Waived
		Isaiah Johnson	Waived	G/T	Jaryd Jones-Smith	Waived
	S	Dallin Leavitt	Waived	C	Jimmy Morrissey	Waived
		Jeremiah Poutasi Kendal Vickers	Waived Waived	DT WR	Niles Scott John Brown	Waived Released
		Derek Carrier	Released	S	Karl Joseph	Released
	G/T	Patrick Omameh	Released	СВ	Blidi Wreh-Wilson	Released
	LB	Asmar Bilal	Waived/Injured	TE	Alex Ellis	Waived/Injured
		Nevin Lawson	Placed on Reserve/Suspended List	TE	Matt Bushman	Waived
		Trey Ragas Dillon Stoner	Waived Waived	LB	Max Richardson DJ Turner	Waived Waived
		Garrett Groshek	Waived	VVIN	DJ Tuffiel	vvalveu
8/26		Te'von Coney	Waived			
	WR	Marcell Ateman	Released	LB	Darron Lee	Placed on Reserve/Injured List
0/00		Darius Stills	Waived/Injured	_	0 1: 14/ ::	W * - 1
8/23		Devery Hamilton Parker Ehinger	Re-signed as FA	P CB	Corliss Waitman	Waived Released
8/17	G 'IR	Te'von Coney	Released Signed as FA	СБ	Rasul Douglas	Released
		Case Cookus	Waived	K	Dominik Eberle	Waived
	LS	Liam McCullough	Waived	RB	Bo Scarbrough	Waived
		Caleb Scott	Waived	CB	De'Vante Bausby	Released
9/12		Ethan Westbrooks Isaiah Johnson	Released Returned to practice from Active/Physically Unable to Perform List			
	DT		Signed as FA	СВ	Shaun Crawford	Waived
		Divine Deablo	Returned to practice from Active/Physically Unable to Perform List		Trey Quinn	Waived/Injured
- 1-		Case Cookus	Signed as FA	_		
8/6		Bo Scarbrough	Signed as FA	T	Devery Hamilton	Waived/NFI
8/4 8/3	DT T	Gerald McCoy Sam Young	Signed as FA Placed on Reserve/Retired List	OL	Jeremiah Poutasi	Signed as FA
8/2	LB	James Onwualu	Placed on Reserve/Retired List	RB	Jalen Richard	Returned to practice from Reserve/COVID-19 List
	RB	Darius Jackson	Waived			, , , , , , , , , , , , , , , , , , ,
8/1	K	Dominik Eberle	Re-signed as FA			
7/31	RB	Daniel Carlson Theo Riddick	Placed on Reserve/COVID-19 List Placed on Reserve/Retired List	DΩ	Kenyan Drake	Returned to practice from Active/Non-Football
,,50	, IVD	THEO MIGGICK	racea on neserve/netirea list	IND	Keriyari Drake	Injury List
<b>=</b> /20		Darius Stills	Returned to practice from Active/Non-Football Injury List			a
		BJ Emmons	Signed as FA	RB	Darius Jackson	Signed as FA
7/28	RB RB	Kenyan Drake Theo Riddick	Placed on Active/Non-Football Injury List Placed on Reserve/COVID-19 List	RB	Jalen Richard	Placed on Reserve/COVID-19 List
	K	Dominik Eberle	Waived	Р	Corliss Waitman	Signed as FA
	CB	Isaiah Johnson	Placed on Active/Physically Unable to Perform List	LB	Divine Deablo	Placed on Active/Physically Unable to Perform List
7/22	T	Devery Hamilton	Placed on Active/Non-Football Illness List	DT	Darius Stills	Placed on Active/Non-Football Injury List
	LB LB		Signed as draft pick (D3b- '21) Signed as FA	DE CB	Malcolm Koonce De'Vante Bausby	Signed as draft pick (D3a - '21) Signed as FA
0,17	CB		Waived	CD	De varite bausby	Jigned as TA
6/10	S	Kemah Siverand	Waived			
	СВ		Signed as FA	_	C V	0 1 1 5
6/7 6/4	G	Marquel Harrell Rashaan Gaulden	Waived Waived	T G	Sam Young Parker Ehinger	Re-signed as FA Signed as FA
6/3	S	Roderic Teamer	Signed as FA		Alex Ellis	Signed as FA Signed as FA
	OL	Erik Magnuson	Released	TE	Carson Williams	Waived
5/26	Т	Kamaal Seymour	Placed on Reserve/Non-Football Injury List			
5/25		Kamaal Seymour	Waived/NFI	_	Alexale	Single design (SA 194)
	OL	Patrick Omameh David Irving	Signed as FA Released	Т	Alex Leatherwood	Signed as draft pick (D1 - '21)
5/17		Tyree Gillespie	Signed as draft pick (D4 - '21)	СВ	Nate Hobbs	Signed as draft pick (D5 - '21)
	C	Jimmy Morrissey	Signed as draft pick (D7 - '21)	55		
	. WR	Caleb Scott	Signed as FA			
5/7	T	Devery Hamilton	Signed as UDFA	TE	Matt Bushman	Signed as UDFA
		Shaun Crawford T.J. Morrison	Signed as UDFA Signed as UDFA		Garrett Groshek Trey Ragas	Signed as UDFA Signed as UDFA
		Max Richardson	Signed as UDFA	DT		Signed as ODFA Signed as UDFA
		Dillon Stoner	Signed as UDFA		DJ Turner	Signed as UDFA
5/6	G	Marquel Harrell	Signed as FA			
5/5	S	Jeff Heath	Released			
5/4 4/26	CB CB	Casey Hayward Carson Williams	Signed as UFA (LAC) Signed as FA			
		Rasul Douglas	Signed as TA Signed as UFA (Car.)			
4/15	DE	Arden Key	Waived	DT	Maurice Hurst	Waived
4/0		Kyle Sloter	Released			
4/9 3/26	S WR	Karl Joseph Willie Snead	Signed as FA Signed as UFA (Bal.)			
3/24		Richie Incognito	Re-signed	G/T	Denzelle Good	Re-signed
	Č	Nick Martin	Signed as UFA (Hou.)	٠, ١		

### RUSTER/TRANSACTIONS

3/23		Nevin Lawson	Re-signed			
3/22		Darius Philon	Signed as FA	DL	Matt Dickerson	Signed as FA
- /	OL	Andre James	Signed to a multi-year contract extension			
3/20		Gabe Jackson	Traded to the Seahawks in return for a 2021 fifth-round draft pick.	DT	Johnathan Hankins	Re-signed
3/19	- 1	Trenton Brown	Traded with a 2022 seventh-round draft pick to the Patriots in return for a 2022 fifth-round draft pick	С	Rodney Hudson	Traded with a 2021 seventh-round draft pick to the Cardinals in return for a 2021 third-round draft pick
	RB	Kenyan Drake	Signed as UFA (Ari.)	LB	Nicholas Morrow	Re-signed
	RB	Theo Riddick	Re-signed		Zay Jones	Re-signed
	TE	Derek Carrier	Re-signed	DT		Signed as UFA (SF)
	DE	Yannick Ngakoue	Signed as UFA (Bal.)	WR	John Brown	Signed as UFA (Buf.)
3/17	DT	Quinton Jefferson	Signed as UFA (Buf.)			
3/9	G	Richie Incognito	Released	DB	Lamarcus Joyner	Released
3/8	S	Dallin Leavitt	Signed to a one-year contract extension			
3/3	LS	Trent Sieg	Re-signed as a restricted FA			
3/2	DE	Kendal Vickers	Signed to a one-year contract extension	DE	1:	\A/=:
3/1	LB DB	Ukeme Eligwe D.J. Killings	Waived Released	DE	Jeremiah Valoaga	Waived
2/24		Tyrell Williams	Released			
2/18		David Irving	Re-signed as FA			
2/9	G	Lester Cotton Sr.	Signed as FA			
2/4		Nathan Peterman	Signed to a one-year contract extension			
2/3	WR	Marcell Ateman	Signed to Reserve/Future contract			
1/27	LB	Asmar Bilal	Signed to Reserve/Future contract			
1/26		Keelan Doss	Signed to Reserve/Future contract			
1/15		Kyle Sloter	Signed to Reserve/Future contract			
1/12		Trey Quinn	Signed to Reserve/Future contract			
1/6	LS	Liam McCullough	Signed to Reserve/Future contract	.,	5 115	C: 1. D. /F.
1/5	TE	Nick Bowers	Signed to Reserve/Future contract	K	Dominik Eberle	Signed to Reserve/Future contract
	S OL	Rashaan Gaulden Jaryd Jones-Smith	Signed to Reserve/Future contract Signed to Reserve/Future contract	OL	Gerri Green Erik Magnuson	Signed to Reserve/Future contract Signed to Reserve/Future contract
	LB	James Onwualu	Signed to Reserve/Future contract	DT	Niles Scott	Signed to Reserve/Future contract
	T	Kamaal Seymour	Signed to Reserve/Future contract	S	Kemah Siverand	Signed to Reserve/Future contract
	ĹΒ	Javin White	Signed to Reserve/Future contract	,	Keman Siverana	Signed to neserve/ruture contract
1/4	OL	Erik Magnuson	Reverted to PS	LB	James Onwualu	Reverted to PS
1/2	S	Jeff Heath	Activated from Reserve/Injured - Designated For Return list	LB	James Onwualu	Activated from PS
	OL	Erik Magnuson	Activated from PS			
1/1	S	Erik Harris	Activated from the Reserve/COVID-19 list			

LAS VEGAS RAIDERS	/ REGULAR SEASON WEEK 18	/ THROUGH SUNDAY,	JANUARY 9, 2022
-------------------	--------------------------	-------------------	-----------------

WON 10, LOST 7				JON GRI	JDEN (5 GAMES)
09/13	W	33-27 (OT)	Baltimore		61,756
09/19	W	26-17	at Pittsburgh		63,707
09/26	W	31-28 (OT)	Miami		59,311
10/04	L	14-28	at L.A. Chargers		70,240
10/10	L	9-20	Chicago		59,122
10/17	W	34-24	at Denver		76,854
10/24	W	33-22	Philadelphia		62,000
11/07	L	16-23	at N.Y. Giants		74,512
11/14	L	14-41	Kansas City		62,125
11/21	L	13-32	Cincinnati		61,712
11/25	W	36-33 (OT)	at Dallas		93,483
12/05	L	15-17	Washington		61,607
12/12	L	9-48	at Kansas City		73,278
12/20	W	16-14	at Cleveland		67,431
12/26	W	17-13	Denver		60,972
01/02	W	23-20	at Indianapolis		65,985
01/09	W	35-32 (OT)	L.A. Chargers		62,068
		2021 TE	AM STATISTICS		
				LV	OPP.
FIRST DOWNS				349	349
Rushing				95	109
Passing				217	202
Penalty				37	38
Third Do	wn-Made	/Att		77/206	91/230
Third Do	wn Efficie	ency		37.4%	39.6%
Fourth D	own-Mad	de/Att		12/19	21/29
Fourth D	own Effic	iency		63.2%	72.4%
TOTAL NET YARDS				6,184	5,732
Avg. Per	Game			363.8	337.2
Total Pla	ys			1,082	1,103
Avg. Per	Play			5.7	5.2
<b>NET YARDS RUSHIN</b>	IG			1,617	1,943

EXTRA POINTS/ATTEMI TWO POINT CONVERSI FIELD GOALS/ATTEMPI AVG. TIME OF POSSESS SCORE BY PERIODS TEAM OPPONENTS SCORING D. Carlson J. Jacobs H. Renfrow K. Drake B. Edwards F. Moreau P. Barber H. Ruggs III D. Waller A. Ingold D. Jackson Z. Jones M. Mariota C. Hayward Jr. TEAM	ON/ATT. 'S	Q1 66 86 RU 0 9 0 2 0 0 0 2 0 0 0 1 0		98 27 RT 0 0 0 0 0 0 0 0 0 0 0 0 0 0 0 0 0 0	Q3 94 49 K-PAT 30/33 0/0 0/0 0/0 0/0 0/0 0/0 0/0 0/0 0	4	5	2	4/46 4/5 4/5 4/7/33 60:02  PTS 374 439 PTS 150 54 18 18 12 12 12 6 6 6 6 6 7 4 339
EXTRA POINTS/ATTEMI TWO POINT CONVERSIN FIELD GOALS/ATTEMPT AVG. TIME OF POSSESS SCORE BY PERIODS TEAM OPPONENTS SCORING D. Carlson J. Jacobs H. Renfrow K. Drake B. Edwards F. Moreau P. Barber H. Ruggs III D. Waller A. Ingold D. Jackson Z. Jones M. Mariota	TD 0 9 9 3 3 3 2 2 2 1 1 1 1 0	66 86 <b>RU</b> 0 9 0 2 0 0 2 0 0 0 0	PA 0 0 9 1 3 3 0 2 2 1 1 1 0 0 0	98 27 RT 0 0 0 0 0 0 0 0 0 0 0 0 0 0 0 0 0 0	94 49 K-PAT 30/33 0/0 0/0 0/0 0/0 0/0 0/0 0/0 0/0 0	44 2 Que 17: FG 40/43 0/0 0/0 0/0 0/0 0/0 0/0 0/0 0/0 0/0 0/	0/3 0/43 9:58 4 5 1 2PT 0 0 0 0 0 0 0 0 0	2 3 3 OT 21 6 S 0 0 0 0 0 0 0 0 0 0 0 0 0 0 0 0 0 0	4/46 4/5 7/33 30:02 PTS 374 439 PTS 54 54 18 18 12 12 66 66
EXTRA POINTS/ATTEMITWO POINT CONVERSIFIELD GOALS/ATTEMPT AVG. TIME OF POSSESS SCORE BY PERIODS TEAM OPPONENTS SCORING D. Carlson J. Jacobs H. Renfrow K. Drake B. Edwards F. Moreau P. Barber H. Ruggs III D. Waller A. Ingold D. Jackson Z. Jones	TD 0 9 9 3 3 3 2 2 2 1 1 1 1	66 86 <b>RU</b> 0 9 0 2 0 0 2 0 0 0 0	1 PA 0 0 9 1 3 3 0 2 2 1 1 1 1	98 27 <b>RT</b> 0 0 0 0 0 0 0 0 0 0	94 49 K-PAT 30/33 0/0 0/0 0/0 0/0 0/0 0/0 0/0 0/0 0	4/2 Q. 99: 17: FG 40/43 0/0 0/0 0/0 0/0 0/0 0/0 0/0 0/0 0/0 0/	0/3 0/43 9:58 4 5 1 2PT 0 0 0 0 0 0 0 0	23 3 OT 21 6 S 0 0 0 0 0 0 0 0 0 0 0 0 0	4/46 4/5 7/33 0:02 PTS 374 439 PTS 150 54 18 18 12 12 12
EXTRA POINTS/ATTEMI TWO POINT CONVERSI FIELD GOALS/ATTEMPI AVG. TIME OF POSSESS SCORE BY PERIODS TEAM OPPONENTS SCORING D. Carlson J. Jacobs H. Renfrow K. Drake B. Edwards F. Moreau P. Barber H. Ruggs III D. Waller A. Ingold D. Jackson	TD 0 9 9 3 3 3 2 2 2 1 1 1 1	66 86 <b>RU</b> 0 9 0 2 0 0 2 0 0 0 0	1 PA 0 0 9 1 3 3 0 2 2 1 1 1 1	98 27 <b>RT</b> 0 0 0 0 0 0 0 0 0 0	94 49 K-PAT 30/33 0/0 0/0 0/0 0/0 0/0 0/0 0/0 0/0 0	40/43 0/0 99: 177: FG 40/43 0/0 0/0 0/0 0/0 0/0 0/0 0/0 0/0 0/0 0/	0/3 0/43 9:58 4 5 1 2PT 0 0 0 0 0 0 0 0	23 3 OT 21 6 S 0 0 0 0 0 0 0 0 0 0 0 0 0	4/46 4/5 7/33 60:02 PTS 374 439 PTS 150 54 54 18 18 12 12 12
EXTRA POINTS/ATTEMI TWO POINT CONVERSING FIELD GOALS/ATTEMPI AVG. TIME OF POSSESS SCORE BY PERIODS TEAM OPPONENTS SCORING D. Carlson J. Jacobs H. Renfrow K. Drake B. Edwards F. Moreau P. Barber H. Ruggs III D. Waller A. Ingold	TD 0 9 9 3 3 3 2 2 2 1 1	66 86 <b>RU</b> 0 9 0 2 0 0 2 0 0	1 PA 0 0 9 1 3 3 0 2 2	98 27 <b>RT</b> 0 0 0 0 0 0 0 0 0 0 0 0 0 0 0 0 0 0 0	94 49 <b>K-PAT</b> 30/33 0/0 0/0 0/0 0/0 0/0 0/0 0/0 0/0	44 2 99 177 FG 40/43 0/0 0/0 0/0 0/0 0/0 0/0 0/0 0/0 0/0 0/	0/3 0/43 9:58 4 5 1 2PT 0 0 0 0 0 0 0	23 3 OT 21 6 S 0 0 0 0 0 0 0 0 0	4/46 4/5 7/33 0:02 PTS 374 439 PTS 150 54 18 18 18 12 12 6
EXTRA POINTS/ATTEMI TWO POINT CONVERSIN FIELD GOALS/ATTEMPT AVG. TIME OF POSSESS SCORE BY PERIODS TEAM OPPONENTS SCORING D. Carlson J. Jacobs H. Renfrow K. Drake B. Edwards F. Moreau P. Barber H. Ruggs III D. Waller	TD 0 9 9 3 3 3 2 2 2 1 1	66 86 <b>RU</b> 0 9 0 2 0 0 2 0 0	1 PA 0 0 9 1 3 3 0 2 2	98 27 <b>RT</b> 0 0 0 0 0 0 0 0 0 0 0 0 0 0 0 0 0 0 0	94 49 <b>K-PAT</b> 30/33 0/0 0/0 0/0 0/0 0/0 0/0 0/0 0/0	40/43 0/0 99: 17: FG 40/43 0/0 0/0 0/0 0/0 0/0 0/0 0/0 0/0	0/3 0/43 9:58 4 5 1 2PT 0 0 0 0 0 0	23 3 OT 21 6 S 0 0 0 0 0 0 0 0 0	4/46 4/5 7/33 0:02 PTS 374 439 PTS 54 54 18 18 12 12
EXTRA POINTS/ATTEMIT TWO POINT CONVERSING FIELD GOALS/ATTEMPT AVG. TIME OF POSSESS SCORE BY PERIODS TEAM OPPONENTS SCORING D. Carlson J. Jacobs H. Renfrow K. Drake B. Edwards F. Moreau P. Barber H. Ruggs III	TD 0 9 9 3 3 3 3 2 2 2 2 2	66 86 <b>RU</b> 0 9 0 2 0 0 2 0	1 PA 0 0 9 1 3 3 0 2 2	98 27 <b>RT</b> 0 0 0 0 0 0 0 0 0 0 0 0 0 0 0 0 0 0 0	94 49 <b>K-PAT</b> 30/33 0/0 0/0 0/0 0/0 0/0 0/0 0/0	4/2 Q4 99: 17: FG 40/43 0/0 0/0 0/0 0/0 0/0 0/0 0/0 0/0 0/0 0/	0/3 0/43 9:58 4 5 1 2PT 0 0 0 0 0 0	2' 3 3 OT 21 6 S O O O O O O O O O O O O O O O O O O	4/46 4/5 7/33 00:02 PTS 374 439 PTS 54 54 18 18 12
EXTRA POINTS/ATTEMIT TWO POINT CONVERSING FIELD GOALS/ATTEMPT AVG. TIME OF POSSESS SCORE BY PERIODS TEAM OPPONENTS SCORING D. Carlson J. Jacobs H. Renfrow K. Drake B. Edwards F. Moreau P. Barber H. Ruggs III	TD 0 9 9 3 3 3 2 2 2	66 86 <b>RU</b> 0 9 0 2 0 0 2	1 PA 0 0 9 1 3 3 0 2	98 27 <b>RT</b> 0 0 0 0 0 0 0 0 0 0 0 0 0 0 0 0 0 0 0	94 49 <b>K-PAT</b> 30/33 0/0 0/0 0/0 0/0 0/0 0/0 0/0	4/2 Q4 99: 17: FG 40/43 0/0 0/0 0/0 0/0 0/0 0/0 0/0 0/0 0/0 0/	0/3 0/43 9:58 4 5 1 2PT 0 0 0 0 0	2' 3 3 OT 21 6 S O O O O O O O O O O O O O O O O O O	4/46 4/5 7/33 00:02 PTS 374 439 PTS 54 54 18 18 12
EXTRA POINTS/ATTEMI TWO POINT CONVERSIN FIELD GOALS/ATTEMPI AVG. TIME OF POSSESS SCORE BY PERIODS TEAM OPPONENTS SCORING D. Carlson J. Jacobs H. Renfrow K. Drake B. Edwards F. Moreau P. Barber	TD 0 9 9 3 3 3 3 2 2	66 86 <b>RU</b> 0 9 0 2 0 0	1 PA 0 0 9 1 3 3	98 27 RT 0 0 0 0 0 0	94 49 <b>K-PAT</b> 30/33 0/0 0/0 0/0 0/0 0/0 0/0	40/43 0/0 0/0 0/0 0/0 0/0 0/0 0/0	0/3 0/43 9:58 4 5 1 2PT 0 0 0 0 0	21 6 5 0 0 0 0 0 0	4/46 4/5 7/33 :0:02 PTS 374 439 PTS 150 54 18 18
EXTRA POINTS/ATTEMI TWO POINT CONVERSI FIELD GOALS/ATTEMPT AVG. TIME OF POSSESS SCORE BY PERIODS TEAM OPPONENTS SCORING D. Carlson J. Jacobs H. Renfrow K. Drake B. Edwards F. Moreau	TD 0 9 9 3 3 3 3 3	66 86 <b>RU</b> 0 9 0 2 0	1 PA 0 0 9 1 3 3	98 27 <b>RT</b> 0 0 0 0 0	94 49 <b>K-PAT</b> 30/33 0/0 0/0 0/0 0/0 0/0	40/43 0/0 0/0 0/0 0/0 0/0 0/0 0/0	0/3 0/43 9:58 4 5 1 2PT 0 0 0 0	21 6 5 0 0 0 0	4/46 4/5 7/33 :0:02 PTS 374 439 PTS 150 54 18 18
EXTRA POINTS/ATTEMI TWO POINT CONVERSI FIELD GOALS/ATTEMPI AVG. TIME OF POSSESS SCORE BY PERIODS TEAM OPPONENTS SCORING D. Carlson J. Jacobs H. Renfrow K. Drake B. Edwards	TD 0 9 9 3 3 3	66 86 <b>RU</b> 0 9 0 2	1 PA 0 0 9 1 3	98 27 <b>RT</b> 0 0 0 0	94 49 <b>K-PAT</b> 30/33 0/0 0/0 0/0	40/43 0/0 0/0 0/0 0/0	0/3 0/43 9:58 4 5 1 2PT 0 0 0	21 6 8 0 0 0 0	4/46 4/5 7/33 00:02 PTS 374 439 PTS 150 54 54
EXTRA POINTS/ATTEMI TWO POINT CONVERSIN FIELD GOALS/ATTEMPI AVG. TIME OF POSSESS SCORE BY PERIODS TEAM OPPONENTS SCORING D. Carlson J. Jacobs H. Renfrow K. Drake	TD 0 9 9 3	66 86 <b>RU</b> 0 9 0	1 PA 0 0 9 1	98 27 <b>RT</b> 0 0 0	94 49 <b>K-PAT</b> 30/33 0/0 0/0 0/0	40/43 0/0 0/0 0/0 0/0	0/3 0/43 9:58 4 5 1 2PT 0 0 0	21 6 \$ 0 0	4/46 4/5 7/33 00:02 PTS 374 439 PTS 150 54 54
EXTRA POINTS/ATTEMI TWO POINT CONVERSI FIELD GOALS/ATTEMPT AVG. TIME OF POSSESS SCORE BY PERIODS TEAM OPPONENTS SCORING D. Carlson J. Jacobs H. Renfrow	TD 0 9 9	66 86 <b>RU</b> 0 9	1 PA 0 0 9	98 27 <b>RT</b> 0 0	94 49 <b>K-PAT</b> 30/33 0/0 0/0	40/43 0/0 0/0	0/3 0/43 9:58 4 5 1 2PT 0 0	21 6 \$ 0 0	4/46 4/5 7/33 0:002 PTS 374 439 PTS 150 54
EXTRA POINTS/ATTEMI TWO POINT CONVERSI FIELD GOALS/ATTEMPT AVG. TIME OF POSSESS SCORE BY PERIODS TEAM OPPONENTS SCORING D. Carlson J. Jacobs	ON/ATT. 'S ION  TD  0 9	66 86 <b>RU</b> 0 9	1 PA 0 0	98 27 <b>RT</b> 0 0	94 49 <b>K-PAT</b> 30/33 0/0	40/43 0/0	0/3 0/43 9:58 4 5 1 2PT 0	21 6 5 0	4/46 4/5 7/33 0:002 PTS 374 439 PTS 150
EXTRA POINTS/ATTEMI TWO POINT CONVERSI FIELD GOALS/ATTEMPI AVG. TIME OF POSSESS SCORE BY PERIODS TEAM OPPONENTS SCORING D. Carlson	ON/ATT. 'S ION  TD 0	66 86 <b>RU</b> 0	1 <b>PA</b> 0	98 27 <b>RT</b> 0	94 49 <b>K-PAT</b> 30/33	44 2 Q4 99 177 <b>FG</b> 40/43	0/3 0/43 9:58 4 5 1 2PT	21 6 5	4/46 4/5 7/33 0:02 PTS 374 439 PTS
EXTRA POINTS/ATTEMI TWO POINT CONVERSI FIELD GOALS/ATTEMPT AVG. TIME OF POSSESS SCORE BY PERIODS TEAM OPPONENTS SCORING	ON/ATT. 'S ION TD	66 86 <b>RU</b>	1 <b>PA</b>	98 27 <b>RT</b>	94 49 <b>K-PAT</b>	4 2 Q 9: 17: FG	0/3 0/43 9:58 4 5 1 2PT	2 3 OT 21 6 S	4/46 4/5 7/33 0:02 PTS 374 439
EXTRA POINTS/ATTEMI TWO POINT CONVERSI FIELD GOALS/ATTEMPT AVG. TIME OF POSSESS SCORE BY PERIODS TEAM OPPONENTS	ON/ATT. 'S	66		98	94 49	4 2 Q 99 17	0/3 0/43 9:58 4	27 3 OT 21	4/46 4/5 7/33 0:02 PTS 374 439
EXTRA POINTS/ATTEMI TWO POINT CONVERSION FIELD GOALS/ATTEMPT AVG. TIME OF POSSESS SCORE BY PERIODS	ON/ATT. 'S			•		4 2 Q	0/3 0/43 9:58	2' 3 OT	4/46 4/5 7/33 0:02
EXTRA POINTS/ATTEMI TWO POINT CONVERSION FIELD GOALS/ATTEMPT AVG. TIME OF POSSESS	ON/ATT. 'S	Q1		Q2	Q3	4	0/3 0/43 9:58	2	4/46 4/5 7/33 0:02
EXTRA POINTS/ATTEMITWO POINT CONVERSION FIELD GOALS/ATTEMPT	ON/ATT. 'S					4	0/3 0/43	2	4/46 4/5 7/33
Returns							0		4
Passing							23		29
Rushing							14		18
TOUCHDOWNS						-	37		51
FUMBLES/BALL LOST							9/10		21/9
PENALTIES/YARDS	,					124/			1021
INTERCEPTION RETURN							11.3		13.8
KICKOFF RETURN/AVG.							19.8		22.5
PUNT RETURN/AVG.							/9.7		12.2
Net Punting	Average						42.5		41.8
PUNTS/AVERAGE						64/	50.0	68/	46.7
Had Intercep						-	14	-	6
Pct. of Comp							8.3%		6.0%
Attempts/Co	mnletions						/429		/400
Gross Yards	5 2050						,808		,996
Sacked/Yard							/241		/207
Avg. Per Gan	ne						68.6		22.9
NET YARDS PASSING						4	,567	3	,789
Avg. Per Rus							3.9		4.2
Total Rushes							414		462
Avg. Per Gan	ne						95.1	1	14.3
NET YARDS RUSHING						1	,617	1	,943
Avg. Per Play	,						5.7		5.2
Total Plays							,082		,103
Avg. Per Gan	ne						63.8		37.2
							,184		,732
TOTAL NET YARDS	,						3.2%		2.4%
Fourth Dowr						1	2/19	2	1/29
TOTAL NET YARDS	n-Made/At								

#### 2-Pt Conv: TM 0-3, OPP 4-5

D. Carlson: (34G, 55G) (46G, 33G, 41G, 45G) (50G, 38G, 22G) (52WL) (31G) (50G, 43RU, 30G) (28G, 39G) (25G, 32G, 25G, 25WL) (-) (26G, 47G) (22G, 46G, 30G, 56G, 29G) (52G, 38G, 37G) (26G) (24G, 40G, 48G) (41G) (47G, 44G, 33G) (24G, 31G, 52G, 40G, 47G) (9Pe: (40G, 47G) (56G) (48RU, 46G, 50G) (46G, 46G) (32G) (35G, 32G, 38G) (40G, 46WL, 35G) (54G, 53G, 51G, 47G) (59LU, 29G, 45G) (48G) (54G, 37G) (47WR) (49G, 55G, 55WL) (46G, 41G) (51WL, 41G)

RUSHING	NO.		YDS	,	NVG	LON	G	TD
J. Jacobs	217		872		4.0	28		9
K. Drake	63		254		4.0	21		2
P. Barber	55		212		3.9	27		2
D. Carr	40		108		2.7	22		0
M. Mariota	13		87		6.7	31		1
J. Richard	9		40		4.4	23		0
H. Ruggs III	3		16		5.3	7		0
T. Ragas	1		9		9.0	9		0
D. Leavitt	2		6		3.0	4		0
D. Jackson	1		4		4.0	4		0
Z. Jones	2		3		1.5	4		0
H. Renfrow	3		3		1.0	5		0
N. Peterman	2		2		1.0	1		0
A. Ingold	2		1		0.5	1		0
B. Edwards	1		0		0.0	0		0
TEAM	414		1,617		3.9	31		14
OPPONENTS	462		1,943		4.2	511		18
RECEIVING	TAR	NC	).	YDS	AV	G	LONG	TD
H. Renfrow	128	10		1,038	10		54	9
D. Waller	93	55	;	665	12	.1	33	2
Z. Jones	70	47	,	546	11	.6	43	1
J. Jacobs	64	54	ı	348	6.	4	29	0
B. Edwards	59	34		571	16	.8	51	3
F. Moreau	44	30	)	373	12	.4	44	3
K. Drake	40	30	)	291	9.	7	31t	1
H. Ruggs III	36	24	ı	469	19		61t	2
D. Jackson	19	12	!	233	19	.4	56t	1
J. Richard	14	12	!	72	6.	0	19	0
P. Barber	13	10	)	67	6.	7	23	0
A. Ingold	12	10	)	85	8.	5	29	1
W. Snead IV	5	3		32	10	.7	15	0
D. Carrier	2	2		13	6.	5	9	0
T. Ragas	2	2		6	3.	0	4	0
D. Helm	2	1		-1	-1.	0	0	0
TEAM	603	42		4,808	11	.2	61t	23
OPPONENTS	585	40	0	3,996	10	.0	52	29
INTERCEPTIONS	NO.		YDS		NG	LON	G	TD
T. Moehrig	1		35		35.0	35		0
T. Mullen Jr.	1		18		8.0	18		0
N. Hobbs	1		9		9.0	9		0
J. Abram	1		6		6.0	6		0
C. Hayward Jr.	1		0		0.0	0		0
B. Facyson	1		0		0.0	0		0
TEAM	6 14		68 193		1.3	35 851		0
OPPONENTS FUMBLES								2 TD
D. Carr	FUM 13		LST 5		<b>FF</b> 0	REC 5	-	0
J. Jacobs	2		2		0	0		0
D. Jackson	1		1		0	0		0
H. Renfrow	5		1		0	3		0
Z. Jones	1		1		0	0		0
B. Edwards	1		0		0	0		0
K. Drake	1		0		0	1		0
P. Barber	2		0		0	1		0
J. Simpson	0		0		0	3		0
F. Moreau	1		0		1	0		0
A. Ingold	0		0		0	1		0
B. Parker	0		0		0	1		0
M. Mariota	1		0		0	0		0
D. Leavitt	0		0		0	1		0
A. James	1		0		0	0		0
TEAM	29		10		1	16		0
OPPONENTS	21		9		2	6		0
PUNTING	NO.	YDS	AVG	NET	ТВ	IN	LG	В
A. Cole	64	3,202	50.0	42.5	7	28	71	0
	6.4	2 202	E0 0	42 E	7	20	71	

OPPONENTS 1 FIELD GOALS **1-19** 0/0 **20-29** 10/11 **30-39** 12/12 **40-49** 12/13 50+ 6/7 D. Carlson TEAM 0/0 10/11 12/12 6/7 OPPONENTS 0/0 1/1 6/6 13/16 7/10

3,202

3,173

68

RET

31

32

28

NO

11

10

8 4

35

33

50.0

46.7

**FC** 20

20

17

YDS 227

156

70

694

742

42.5

41.8

**YDS** 303

309

341

**AVG** 20.6

19.2

19.5

17.5

19.8

22.5

1

**AVG** 9.8

6.0

9.7

12.2

31

LONG

41

41

37

LONG

32

31

34

22

100t

60

SACKS: Y. Ngakoue 10.0, M. Crosby 8.0, Q. Jefferson 4.5, S. Thomas 3.5, D. Philon 2.0, M. Koonce 2.0, C. Ferrell 1.5, C. Nassib 1.5, N. Hobbs 1.0, C. Littleton 0.5, D. Square 0.5, TM 35.0, OPP 40.0 FUM/LOST: D. Carr 13/5, H. Renfrow 5/1, J. Jacobs 2/2, P. Barber 2/0, Z. Jones 1/1, D. Jackson 1/1, K. Drake 1/0, B. Edwards 1/0, F. Moreau 1/0, A. James 1/0, M. Mariota 1/0, TM 29/10, OPP 21/9

TEAM

OPPONENTS

H. Renfrow N. Kwiatkoski

OPPONENTS

J. Richard

T. Johnson

H. Ruggs III

P. Barber

TEAM

K. Drake

KICKOFF RETURNS

**PUNT RETURNS** 

PASSING	ATT	CMP	YDS	CMP%	YDS/ATT	TD	TD%	INT	INT%	LONG	SACK	LOST	RATING
D. Carr	626	428	4,804	68.4	7.7	23	3.7	14	2.2	61t	40.0	241	94.0
M. Mariota	2	1	4	50.0	2.0	0	0.0	0	0.0	4	0.0	0	56.3
TEAM	628	429	4,808	68.3	7.7	23	3.7	14	2.2	61t	40	241	93.8
OPPONENTS	606	400	3,996	66.0	6.6	29	4.8	6	1.0	52	35	207	96.4

0

0 **TD** 

0

0

0

TD

0

0

0

0

0

0

#### DEFENSIVE/SPECIAL TEAMS STATS -

		2	021 REGUL		AS VEGAS OUGH WE	RAIDERS DEFENSIVE S	TATS				
POS.	PLAYER	TKL.	AST.	COMB	TFL	SACKS/SK. YDS.	PR	FR	FF	INT./YDS.	PD
LB	D. Perryman	102	52	154	5	0.0/0.0	3	2	1	0/0	3
S	J. Abram	63	51	114	5	0.0/0.0	3	1	0	1/6	4
LB	C. Littleton	50	45	95	2	0.5/0.5	2	1	0	0/0	4
СВ	N. Hobbs	50	21	71	3	1.0/6.0	4	0	1	1/9	3
DE	M. Crosby	36	19	55	13	8.0/52.5	30	0	0	0/0	7
СВ	B. Facyson	40	13	53	2	0.0/0.0	1	0	0	1/0	13
S	T. Moehrig	33	19	52	0	0.0/0.0	0	0	0	1/35	6
LB	K. Wright	25	26	51	2	0.0/0.0	0	0	0	0/0	0
DT	Q. Jefferson	17	30	47	5	4.5/31.5	16	0	2	0/0	0
СВ	C. Hayward Jr.	39	7	46	3	0.0/0.0	0	0	0	1/0	9
LB	D. Deablo	24	15	39	1	0.0/0.0	0	0	0	0/0	1
DT	J. Hankins	15	23	38	1	0.0/0.0	2	0	0	0/0	1
DT	S. Thomas	17	17	34	3	3.5/19.5	12	0	2	0/0	2
DE	Y. Ngakoue	17	11	28	8	10.0/50.0	23	0	2	0/0	3
DT	D. Philon	20	7	27	5	2.0/10.0	2	2	0	0/0	2
S	D. Leavitt	12	11	23	0	0.0/0.0	0	1	0	0/0	2
DE	C. Nassib	16	5	21	3	1.5/12.5	4	0	1	0/0	0
СВ	T. Mullen Jr.	16	3	19	0	0.0/0.0	0	0	0	1/18	4
СВ	A. Robertson	14	4	18	0	0.0/0.0	0	0	0	0/0	0
СВ	D. Trufant	12	2	14	0	0.0/0.0	0	0	0	0/0	5
S	R. Teamer	11	3	14	0	0.0/0.0	0	0	0	0/0	1
LB	N. Kwiatkoski	10	4	14	1	0.0/0.0	0	0	0	0/0	0
DE	C. Ferrell	6	6	12	1	1.5/8.0	6	0	0	0/0	1
DT	D. Square	3	6	9	0	0.5/1.5	3	0	0	0/0	0
СВ	K. Nixon	6	2	8	0	0.0/0.0	1	0	0	0/0	0
LB	M. Lee	3	3	6	0	0.0/0.0	0	0	0	0/0	0
СВ	D. Arnette	2	2	4	0	0.0/0.0	0	0	0	0/0	1
DE	M. Koonce	2	1	3	2	2.0/15.0	2	0	0	0/0	0
S	T. Gillespie	0	2	2	0	0.0/0.0	0	0	0	0/0	0
WR	H. Renfrow	0	0	0	0	0.0/0.0	0	0	0	0/0	1
	TOTALS	661	410	1071	65	35.0/207.0	114	7	9	6/68	73

2021 REGULAR	SEASON	RAIDERS	SPECIAL	TFAMS STATS	:

	2021 REGULAR SEAS			
POS.	PLAYER	TKL.	AST.	COMB.
S	Leavitt, Dallin	5	7	12
LB	Kwiatkoski, Nick	3	4	7
LB	Deablo, Divine	4	2	6
S	Gillespie, Tyree	1	5	6
LB	Lee, Marquel	3	2	5
FB	Ingold, Alec	2	2	4
S	Teamer, Roderic	2	2	4
СВ	Nixon, Keisean	1	3	4
TE	Carrier, Derek	3	0	3
S	Moehrig, Tre'von	3	0	3
TE	Moreau, Foster	2	1	3
СВ	Hobbs, Nate	1	2	3
LB	Littleton, Cory	1	2	3
СВ	Facyson, Brandon	2	0	2
DE	Ferrell, Clelin	2	0	2
S	Abram, Johnathan	1	1	2
WR	Jones, Zay	1	1	2
P	Cole, AJ	1	0	1
WR	Johnson, Tyron	1	0	1
СВ	Mullen Jr., Trayvon	1	0	1
LS	Sieg, Trent	1	0	1
FB	Smith, Sutton	1	0	1
WR	Stoner, Dillon	1	0	1
LB	Compton, Will	0	1	1
СВ	Robertson, Amik	0	1	1
LS	Tinker, Carson	0	1	1

#### **DEFENSIVE SCORES**

INT (0) FR (0)

Safety (1) (:36) (Shotgun) J.Brissett pass short left to J.Waddle tackled in End Zone for -1 yards, SAFETY (C.Hayward). vs. MIA (09/26/21)

#### SPECIAL TEAMS BIG PLAYS

FR (2)

(:45) A.Cole punts 61 yards to KC 9, Center-T.Sieg. M.Hughes to KC 46 for 37 yards (A.Cole). FUMBLES (A.Cole), RECOVERED by LV-F.Moreau at 50. LV-A.Ingold was injured during the play. vs. KC (11/14/21) (6:59) A.Cole punts 46 yards to LAC 18, Center-T.Sieg. A.Roberts to LAC 22 for 4 yards (T.Johnson). FUMBLES (T.Johnson), RECOVERED by LV-D.Deablo at LAC 23. vs. LAC (01/09/22)

REGULAR SEASON DEFENSIVE AND SPECIAL TEAMS STATISTICS ARE BASED ON PRESS BOX STATISTICS.

**TOTALS** 

			20	21 REC	SULAR	SEASO	N RAIDI	ERS GAI	VIE-BY-	GAME	OFFEN	SE						
	09/13	09/19	09/26	10/04	10/10	10/17	10/24	11/07	11/14	11/21	11/25	12/05	12/12	12/20	12/26	01/02	01/09	
		@		@		@		@			@		@	@		@		
	BAL	PIT	MIA	LAC	CHI	DEN	PHI	NYG	KC	CIN	DAL	WAS	KC	CLE	DEN	IND	LAC	Totals
SCORING	22	26	24	1.1	0	2.4	22	1.0	1.1	12	20	15	0	1.0	17	22	25	274
Points	33 0	26 3	31 2	14 0	9 3	34 10	33 0	16 7	14 0	13 3	36 14	15 0	9 0	16 7	17 0	23 7	35 10	374 66
Q1	10	5 6	10	0	0	7	17	6	7	3	3	3	3	3	7	6	7	98
Q2 Q3	0	7	7	14	0	, 14	13	3	7	0	10	3	6	0	7	0	3	94
Q4	17	10	6	0	6	3	3	0	0	7	6	9	0	6	3	10	9	95
OT	6	0	6	0	0	0	0	0	0	0	3	0	0	0	0	0	6	21
TD Rushing	2	0	1	0	1	2	2	0	0	0	2	1	0	0	1	1	1	14
TD Passing	2	2	2	2	0	2	2	1	2	1	1	0	1	1	1	1	2	23
TD KO Returns	0	0	0	0	0	0	0	0	0	0	0	0	0	0	0	0	0	0
TD Punt Returns	0	0	0	0	0	0	0	0	0	0	0	0	0	0	0	0	0	0
TD Sp. Teams	0	0	0	0	0	0	0	0	0	0	0	0	0	0	0	0	0	0
TD Def. Returns	0	0	0	0	0	0	0	0	0	0	0	0	0	0	0	0	0	0
FG Attempts	2	4	3	1	1	3	2	4	0	2	5	3	1	3	1	3	5	43
FG Made	2	4	3	0	1	2	2	3	0	2	5	3	1	3	1	3	5	40
Safety	0	0	1	0	0	0	0	0	0	0	0	0	0	0	0	0	0	1
2-Pt Attempts	0 0	0 0	0 0	0	1 0	0 0	0 0	0 0	0 0	0 0	0 0	1 0	0 0	0 0	0 0	0 0	1 0	3 0
2-Pt Made Time of Possession	34:08	34:22	38:47		27:58		32:31	29:49		22:40		26:17	26:25	33:24	36:37	31:03	38:41	527:02
	34.00	34.22	30.47	23.17	27.30	23.21	32.31	23.43	24.54	22.40	33.02	20.17	20.23	33.24	30.37	31.03	30.41	327.02
FIRST DOWNS Total	26	22	28	13	16	16	23	24	15	13	28	22	19	20	22	18	24	349
Rushing	6	4	7	2	6	4	23 7	8	3	5	7	5	2	5	10	5	9	95
Passing	17	17	18	8	7	11	16	15	11	8	14	14	13	14	11	13	10	217
Penalty	3	1	3	3	3	1	0	1	1	0	7	3	4	1	1	0	5	37
THIRD DOWNS																		
Attempts	15	13	15	13	14	11	9	12	9	7	13	8	11	13	12	14	17	206
Converted	7	5	8	4	5	4	3	4	1	1	3	2	4	6	6	6	8	77
Percentage	46.7%	38.5%	53.3%	30.8%	35.7%	36.4%	33.3%	33.3%	11.1%	14.3%	23.1%	25.0%	36.4%	46.2%	50.0%	42.9%	47.1%	37.4%
FOURTH DOWNS																		
Attempts	1	1	1	3	3	0	1	1	2	0	0	0	1	1	1	2	1	19
Converted	0	1	0	1	1	0	1	1	1	0	0	0	1	1	1	2	1	12
Percentage	0.0%	100.0%	0.0%	33.3%	33.3%	0	100.0%	100.0%	50.0%	0	0	0	100.0%	100.0%	100.0%	100.0%	100.0%	63.2%
TOT. OFFENSE																		
Net Yards	491	425	497	213	259	426	442	403	299	278	509	310	290	328	342	326	346	6,184
Plays	80	64	81	56	60	52	63	67	51	47	77	56	61	65	67	61	74	1,082
Avg./Play	6.1	6.6	6.1	3.8	4.3	8.2	7.0	6.0	5.9	5.9	6.6	5.5	4.8	5.0	5.1	5.3	4.7	5.7
RUSHING																		
Net Yards	82	52 25	140	48	71	86	119	117	50	72	143	76	44	98	160	85	174	1,617
Rush. Att.	21	25	35 4.0	18 2.7	22	23 3.7	29	20 5.9	14 3.6	18	35 4.1	16	12 3.7	25	40	27	34 5.1	414 3.9
Avg./Att.	3.9	2.1	4.0	2.1	3.2	٥./	4.1	5.9	5.0	4.0	4.1	4.8	3./	3.9	4.0	3.1	5.1	3.3
PASSING Not Yards	409	373	357	165	188	340	323	286	249	206	366	234	246	230	182	241	172	4,567
Net Yards Attempts	409 56	373 37	43	34	35	340 27	323 34	286 46	35	206	39	234 38	246 45	230 38	182 25	32	172 37	628
Completions	34	28	45 26	21	22	18	31	30	25	19	24	28	33	25	20	24	21	429
Intercepted	1	0	1	1	1	0	1	2	1	1	0	0	1	1	1	2	0	14
Gross Yards	435	382	386	196	206	341	323	296	261	215	373	249	263	236	201	255	190	4,808
Sacked	3.0	2.0	3.0	4.0	3.0	2.0	0.0	1.0	2.0	2.0	3.0	2.0	4.0	2.0	2.0	2.0	3.0	40.0
Yards Lost	26	9	29	31	18	1	0	10	12	9	7	15	17	6	19	14	18	241
PENALTIES																		
Number	10	5	8	7	10	6	7	6	9	7	14	6	9	7	3	6	4	124
Yards	62	40	104	58	82	54	65	65	68	77	110	54	85	64	37	41	38	1,104
FUMBLES																		
Number	1	2	2	2	0	1	0	2	1	2	1	0	4	5	2	2	2	29
Lost	0	0	0	0	0	0	0	1	1	1	0	0	4	1	2	0	0	10
PUNTING																		
Yards	316	190	216	256	224	228	94	100	250	186	243	202	150	177	85	104	181	3,202
Punts	6	4	4	5	4	4	2	2	5	4	5	4	3	4	2	2	4	64
Net Avg.	41.5	37.3	47.3	47.2	46.5	47.0	44.0	37.0	36.8	39.0	45.4	43.3	39.7	39.3	42.5	42.0	44.3	42.5
Gross Avg.	52.7	47.5	54.0	51.2	56.0	57.0	47.0	50.0	50.0	46.5	48.6	50.5	50.0	44.3	42.5	52.0	45.3	50.0

			20	021 REC	GULAR	SEASO	N RAID	ERS GA	ME-BY-	GAME I	DEFENS	E						
	09/13	09/19	09/26	10/04	10/10	10/17	10/24	11/07	11/14	11/21		12/05	12/12	12/20	12/26	01/02	01/09	
		@		@		@		@			@		@	@		@		
	BAL	PIT	MIA	LAC	CHI	DEN	PHI	NYG	KC	CIN	DAL	WAS	KC	CLE	DEN	IND	LAC	Totals
SCORING		4-	20	20	20			2.2		22		4-	40		40	20	22	420
Points	27	17	28	28	20	24	22	23	41	32	33	17	48	14	13	20	32	439
Q1	7	0	14	7	0	7	7	7	7	3	6	7	14	0	0	0	0	86
Q2	7	7	0 0	14	14 0	0	0	3	10	7	7	0	21	0	13	10	14 0	127
Q3	3	0		0		3	0	7	10	3	6	0	3	7	0 0	7		49
Q4	10 0	10 0	11 3	7 0	6 0	14 0	15 0	6 0	14 0	19 0	14 0	10 0	10 0	7 0	0	3 0	15 3	171 6
OT TD Bushing	2	1	2	1	1	0	1	0	0	2	1	0	3	1	1	1	1	18
TD Rushing	1	1	0	3	1	3	2	1	5	1	2	2	2	1	0	1	3	29
TD Passing TD KO Returns	0	0	0	0	0	0	0	0	0	0	1	0	0	0	0	0	0	1
TD Punt Returns	0	0	0	0	0	0	0	0	0	0	0	0	0	0	0	0	0	0
TD Sp. Teams	0	0	0	0	0	0	0	0	0	0	0	0	0	0	0	0	0	0
TD Def. Returns	0	0	1	0	0	0	0	1	0	0	0	0	1	0	0	0	0	3
FG Attempts	2	1	3	0	2	1	0	3	3	4	3	1	2	1	3	2	2	33
FG Made	2	1	2	0	2	1	0	3	2	4	2	1	2	0	2	2	1	27
Safety	0	0	0	0	0	0	0	0	0	0	0	0	0	0	0	0	0	0
2-Pt Attempts	0	0	1	0	0	0	1	0	0	0	2	0	0	0	0	0	1	5
2-Pt Made	0	0	1	0	0	0	1	0	0	0	1	0	0	0	0	0	1	4
Time of Possession	32:14	25:38			32:02	34:33	27:29	30:11	35:26	37:20		33:43	-	26:36	23:23	28:57		524:52
FIRST DOWNS								<u>.</u>										
Total	20	17	22	25	19	25	22	16	29	23	23	23	21	13	8	16	27	349
Rushing	8	3	5	11	7	6	8	8	5	10	6	7	6	3	2	9	5	109
Passing	11	13	13	13	8	18	12	6	23	10	13	12	11	9	4	6	20	202
Penalty	1	1	4	1	4	1	2	2	1	3	4	4	4	1	2	1	2	38
THIRD DOWNS																		
Attempts	12	12	18	13	13	14	13	12	15	16	13	13	13	14	10	11	18	230
Converted	3	5	6	4	6	5	6	6	9	8	3	7	9	6	1	3	4	91
Percentage			33.3%	30.8%					60.0%		23.1%	53.8%		42.9%	10.0%	27.3%	22.2%	_
FOURTH DOWNS																		
Attempts	2	1	4	3	0	3	3	0	3	0	0	0	0	1	1	1	7	29
Converted	1	0	3	2	0	1	2	0	3	0	0	0	0	1	1	1	6	21
Percentage	50.0%		75.0%		0		66.7%	0	100.0%	0	0	0			100.0%			
	30.070	0.070	73.070	00.770		33.370	00.770		100.070					100.070	100.070	100.070	03.770	7 = 1 1 / 5
TOT. OFFENSE Net Yards	406	331	330	380	252	421	358	247	516	288	437	298	372	236	158	262	440	5,732
Plays	67	56	78	75	60	77	68	54	76	70	68	61	57	54	40	54	88	1,103
Avg./Play	6.1	5.9	4.2	5.1	4.2	5.5	5.3	4.6	6.8	4.1	6.4	4.9	6.5	4.4	4.0	4.9	5.0	5.2
RUSHING																		
Net Yards	189	39	133	168	143	112	135	149	94	159	64	112	132	89	18	122	0=	1,943
Rush. Att.	34	14	27	34	37	23	32					112			10		X.	
Avg./Att.		1-1	~ /						75	38	20	30	30	24	16	122 26	85 21	
	5.6	2.8	4.9					31 4.8	25 3.8	38 4.2	20 3.2	30 3.7	30 4.4	24 3.7	16 1.1	26	21	462
PASSING	5.6	2.8	4.9	4.9	3.9	4.9	4.2	4.8	3.8	38 4.2	20 3.2	30 3.7	30 4.4	3.7	16 1.1			
Not Varde	-		-	4.9	3.9	4.9	4.2	4.8	3.8	4.2	3.2	3.7	4.4	3.7	1.1	26 4.7	21 4.0	462 4.2
Net Yards	217	292	197	4.9 212	3.9	4.9 309	4.2 223	4.8 98	3.8 422	4.2 129	3.2	3.7 186	240	3.7	1.1	26 4.7 140	21 4.0 355	462 4.2 3,789
Attempts	217 30	292 40	197 49	4.9 212 39	3.9 109 21	4.9 309 49	223 34	98 20	3.8 422 51	4.2 129 29	3.2 373 47	3.7 186 30	240 24	3.7 147 30	1.1 140 22	26 4.7 140 27	21 4.0 355 64	462 4.2 3,789 606
Attempts Completions	217 30 19	292 40 27	197 49 32	4.9 212 39 25	3.9 109 21 13	4.9 309 49 35	223 34 18	98 20 15	3.8 422 51 36	129 29 20	3.2 373 47 32	3.7 186 30 23	240 24 20	3.7 147 30 20	1.1 140 22 15	26 4.7 140 27 16	21 4.0 355 64 34	462 4.2 3,789 606 400
Attempts Completions Intercepted	217 30 19 0	292 40 27 1	197 49 32 0	4.9 212 39 25 0	3.9 109 21 13 0	309 49 35 3	223 34 18 0	98 20 15 0	3.8 422 51 36 0	129 29 20 0	3.2 373 47 32 0	3.7 186 30 23 1	240 24 20 0	3.7 147 30 20 0	1.1 140 22 15 0	26 4.7 140 27 16 0	21 4.0 355 64 34 1	3,789 606 400 6
Attempts Completions Intercepted Gross Yards	217 30 19 0 235	292 40 27 1 295	197 49 32 0 215	212 39 25 0 222	3.9 109 21 13 0 119	309 49 35 3 334	223 34 18 0 236	98 20 15 0 110	3.8 422 51 36 0 422	129 29 20 0 148	3.2 373 47 32 0 375	3.7 186 30 23 1 196	240 24 20 0 258	3.7 147 30 20 0 147	1.1 140 22 15 0 153	26 4.7 140 27 16 0 148	21 4.0 355 64 34 1 383	462 4.2 3,789 606 400 6 3,996
Attempts Completions Intercepted Gross Yards Sacked	217 30 19 0	292 40 27 1	197 49 32 0	4.9 212 39 25 0	3.9 109 21 13 0	309 49 35 3	223 34 18 0	98 20 15 0	3.8 422 51 36 0	129 29 20 0	3.2 373 47 32 0	3.7 186 30 23 1	240 24 20 0	3.7 147 30 20 0	1.1 140 22 15 0	26 4.7 140 27 16 0	21 4.0 355 64 34 1	3,789 606 400 6
Attempts Completions Intercepted Gross Yards Sacked Yards Lost	217 30 19 0 235 3.0	292 40 27 1 295 2.0	197 49 32 0 215 2.0	212 39 25 0 222 2.0	3.9 109 21 13 0 119 2.0	309 49 35 3 334 5.0	223 34 18 0 236 2.0	98 20 15 0 110 3.0	3.8 422 51 36 0 422 0.0	129 29 20 0 148 3.0	3.2 373 47 32 0 375 1.0	3.7 186 30 23 1 196 1.0	240 24 20 0 258 3.0	3.7 147 30 20 0 147 0.0	1.1 140 22 15 0 153 2.0	26 4.7 140 27 16 0 148 1.0	355 64 34 1 383 3.0	3,789 606 400 6 3,996 35.0
Attempts Completions Intercepted Gross Yards Sacked Yards Lost PENALTIES	217 30 19 0 235 3.0 18	292 40 27 1 295 2.0 3	197 49 32 0 215 2.0 18	212 39 25 0 222 2.0 10	3.9 109 21 13 0 119 2.0 10	309 49 35 3 334 5.0 25	223 34 18 0 236 2.0 13	98 20 15 0 110 3.0 12	3.8 422 51 36 0 422 0.0 0	129 29 20 0 148 3.0 19	3.2 373 47 32 0 375 1.0 2	3.7 186 30 23 1 196 1.0	240 24 20 0 258 3.0 18	3.7 147 30 20 0 147 0.0 0	1.1 140 22 15 0 153 2.0 13	26 4.7 140 27 16 0 148 1.0 8	21 4.0 355 64 34 1 383 3.0 28	3,789 606 400 6 3,996 35.0 207
Attempts Completions Intercepted Gross Yards Sacked Yards Lost PENALTIES Number	217 30 19 0 235 3.0 18	292 40 27 1 295 2.0 3	197 49 32 0 215 2.0 18	212 39 25 0 222 2.0 10	3.9 109 21 13 0 119 2.0	309 49 35 3 334 5.0 25	223 34 18 0 236 2.0 13	98 20 15 0 110 3.0 12	3.8 422 51 36 0 422 0.0 0	129 29 20 0 148 3.0 19	3.2 373 47 32 0 375 1.0 2	3.7 186 30 23 1 196 1.0 10	240 24 20 0 258 3.0 18	3.7 147 30 20 0 147 0.0 0	1.1 140 22 15 0 153 2.0 13	26 4.7 140 27 16 0 148 1.0 8	355 64 34 1 383 3.0 28	3,789 606 400 6 3,996 35.0 207
Attempts Completions Intercepted Gross Yards Sacked Yards Lost PENALTIES Number Yards	217 30 19 0 235 3.0 18	292 40 27 1 295 2.0 3	197 49 32 0 215 2.0 18	212 39 25 0 222 2.0 10	3.9 109 21 13 0 119 2.0 10	309 49 35 3 334 5.0 25	223 34 18 0 236 2.0 13	98 20 15 0 110 3.0 12	3.8 422 51 36 0 422 0.0 0	129 29 20 0 148 3.0 19	3.2 373 47 32 0 375 1.0 2	3.7 186 30 23 1 196 1.0	240 24 20 0 258 3.0 18	3.7 147 30 20 0 147 0.0 0	1.1 140 22 15 0 153 2.0 13	26 4.7 140 27 16 0 148 1.0 8	21 4.0 355 64 34 1 383 3.0 28	3,789 606 400 6 3,996 35.0 207
Attempts Completions Intercepted Gross Yards Sacked Yards Lost PENALTIES Number Yards FUMBLES	217 30 19 0 235 3.0 18	292 40 27 1 295 2.0 3	197 49 32 0 215 2.0 18	4.9 212 39 25 0 222 2.0 10 7 105	3.9 109 21 13 0 119 2.0 10	309 49 35 3 334 5.0 25 6 53	223 34 18 0 236 2.0 13	98 20 15 0 110 3.0 12 4 35	3.8 422 51 36 0 422 0.0 0	4.2 129 29 20 0 148 3.0 19 1 5	3.2 373 47 32 0 375 1.0 2 14 166	3.7 186 30 23 1 196 1.0 10	240 24 20 0 258 3.0 18	3.7 147 30 20 0 147 0.0 0	1.1 140 22 15 0 153 2.0 13	26 4.7 140 27 16 0 148 1.0 8	21 4.0 355 64 34 1 383 3.0 28	3,789 606 400 6 3,996 35.0 207
Attempts Completions Intercepted Gross Yards Sacked Yards Lost PENALTIES Number Yards FUMBLES Number	217 30 19 0 235 3.0 18 5 71	292 40 27 1 295 2.0 3 5 43	197 49 32 0 215 2.0 18 8 68	4.9 212 39 25 0 222 2.0 10 7 105	3.9  109 21 13 0 119 2.0 10  8 70	309 49 35 3 334 5.0 25 6 53	223 34 18 0 236 2.0 13 4 37	98 20 15 0 110 3.0 12 4 35	3.8 422 51 36 0 422 0.0 0	4.2 129 29 20 0 148 3.0 19 1 5	3.2 373 47 32 0 375 1.0 2 14 166	3.7 186 30 23 1 196 1.0 10 6 47	4.4 240 24 20 0 258 3.0 18 8 63	3.7 147 30 20 0 147 0.0 0	1.1 140 22 15 0 153 2.0 13 3 30	26 4.7 140 27 16 0 148 1.0 8	21 4.0 355 64 34 1 383 3.0 28 10 108	462 4.2 3,789 606 400 6 3,996 35.0 207 99 1,021
Attempts Completions Intercepted Gross Yards Sacked Yards Lost PENALTIES Number Yards FUMBLES Number Lost	217 30 19 0 235 3.0 18	292 40 27 1 295 2.0 3	197 49 32 0 215 2.0 18	4.9 212 39 25 0 222 2.0 10 7 105	3.9 109 21 13 0 119 2.0 10	309 49 35 3 334 5.0 25 6 53	223 34 18 0 236 2.0 13	98 20 15 0 110 3.0 12 4 35	3.8 422 51 36 0 422 0.0 0	4.2 129 29 20 0 148 3.0 19 1 5	3.2 373 47 32 0 375 1.0 2 14 166	3.7 186 30 23 1 196 1.0 10	240 24 20 0 258 3.0 18	3.7 147 30 20 0 147 0.0 0	1.1 140 22 15 0 153 2.0 13	26 4.7 140 27 16 0 148 1.0 8	21 4.0 355 64 34 1 383 3.0 28	462 4.2 3,789 606 400 6 3,996 35.0 207
Attempts Completions Intercepted Gross Yards Sacked Yards Lost PENALTIES Number Yards FUMBLES Number Lost PUNTING	217 30 19 0 235 3.0 18 5 71	292 40 27 1 295 2.0 3 5 43	197 49 32 0 215 2.0 18 8 68	4.9 212 39 25 0 222 2.0 10 7 105	3.9 109 21 13 0 119 2.0 10 8 70	4.9 309 49 35 3 334 5.0 25 6 53	4.2 223 34 18 0 236 2.0 13 4 37	4.8 98 20 15 0 110 3.0 12 4 35	3.8 422 51 36 0 422 0.0 0 4 34	4.2 129 29 20 0 148 3.0 19 1 5	3.2 373 47 32 0 375 1.0 2 14 166	3.7 186 30 23 1 196 1.0 10 6 47	4.4 240 24 20 0 258 3.0 18 8 63	3.7 147 30 20 0 147 0.0 0 3 61	1.1 140 22 15 0 153 2.0 13 3 30	26 4.7 140 27 16 0 148 1.0 8 3 25	21 4.0 355 64 34 1 383 3.0 28 10 108	462 4.2 3,789 606 400 6 3,996 35.0 207 99 1,021
Attempts Completions Intercepted Gross Yards Sacked Yards Lost PENALTIES Number Yards FUMBLES Number Lost PUNTING Yards	217 30 19 0 235 3.0 18 5 71 4 2	292 40 27 1 295 2.0 3 5 43	197 49 32 0 215 2.0 18 8 68 2 0	4.9  212 39 25 0 222 2.0 10  7 105  0 0	3.9  109 21 13 0 119 2.0 10  8 70  1 0	4.9 309 49 35 3 334 5.0 25 6 53	4.2 223 34 18 0 236 2.0 13 4 37	4.8  98 20 15 0 110 3.0 12  4 35	3.8  422 51 36 0 422 0.0 0 4 34 2 1	4.2 129 29 20 0 148 3.0 19 1 5	3.2 373 47 32 0 375 1.0 2 14 166 0 0	3.7 186 30 23 1 196 1.0 10 6 47 0 0	4.4 240 24 20 0 258 3.0 18 8 63	3.7 147 30 20 0 147 0.0 0 3 61	1.1 140 22 15 0 153 2.0 13 3 30	26 4.7 140 27 16 0 148 1.0 8 3 25	21 4.0 355 64 34 1 383 3.0 28 10 108	462 4.2 3,789 606 400 6 3,996 35.0 207 99 1,021 21 9
Attempts Completions Intercepted Gross Yards Sacked Yards Lost PENALTIES Number Yards FUMBLES Number Lost PUNTING Yards Punts	217 30 19 0 235 3.0 18 5 71 4 2	292 40 27 1 295 2.0 3 5 43 1 0	197 49 32 0 215 2.0 18 8 68 2 0	4.9  212 39 25 0 222 2.0 10  7 105  0 0  253 6	3.9  109 21 13 0 119 2.0 10  8 70  1 0	4.9 309 49 35 3 334 5.0 25 6 53 1 1 164 4	4.2 223 34 18 0 236 2.0 13 4 37	4.8 98 20 15 0 110 3.0 12 4 35 1 1 146 3	3.8  422 51 36 0 422 0.0 0  4 34  2 1	4.2 129 29 20 0 148 3.0 19 1 5	3.2 373 47 32 0 375 1.0 2 14 166 0 0	3.7  186 30 23 1 196 1.0 10  6 47  0 0	4.4 240 24 20 0 258 3.0 18 8 63 1 0	3.7 147 30 20 0 147 0.0 0 3 61 0 0	1.1 140 22 15 0 153 2.0 13 3 30 0	26 4.7 140 27 16 0 148 1.0 8 3 25 1 0	21 4.0 355 64 34 1 383 3.0 28 10 108	462 4.2 3,789 606 400 6 3,996 35.0 207 99 1,021 21 9
Attempts Completions Intercepted Gross Yards Sacked Yards Lost PENALTIES Number Yards FUMBLES Number Lost PUNTING Yards	217 30 19 0 235 3.0 18 5 71 4 2	292 40 27 1 295 2.0 3 5 43	197 49 32 0 215 2.0 18 8 68 2 0	4.9  212 39 25 0 222 2.0 10  7 105  0 0	3.9  109 21 13 0 119 2.0 10  8 70  1 0	4.9 309 49 35 3 334 5.0 25 6 53	4.2 223 34 18 0 236 2.0 13 4 37	4.8  98 20 15 0 110 3.0 12  4 35	3.8  422 51 36 0 422 0.0 0 4 34 2 1	4.2 129 29 20 0 148 3.0 19 1 5	3.2 373 47 32 0 375 1.0 2 14 166 0 0	3.7 186 30 23 1 196 1.0 10 6 47 0 0	4.4 240 24 20 0 258 3.0 18 8 63	3.7 147 30 20 0 147 0.0 0 3 61	1.1 140 22 15 0 153 2.0 13 3 30	26 4.7 140 27 16 0 148 1.0 8 3 25	21 4.0 355 64 34 1 383 3.0 28 10 108	462 4.2 3,789 606 400 6 3,996 35.0 207 99 1,021 21 9

#### LAS VEGAS RAIDERS SEASON HIGHS

LAS VEGAS KAIDERS S	EASON FIG	ПЭ	
CATEGORY	HIGH	DATE	OPPONENT
Points	36	11/25	at Dallas
Points in a Quarter	17	9/13	vs. Baltimore
Points in a Half	17	9/13	vs. Baltimore
Total Touchdowns	4	9/13	vs. Baltimore
Offensive Plays	81	9/26	vs. Miami
Total Net Yards	509	11/25	at Dallas
Total First Downs	28	9/26	vs. Miami
First Downs Rushing	10	12/26	vs. Denver
First Downs Passing	18	9/26	vs. Miami
First Down Penalties	7	11/25	at Dallas
Third Down Efficiency	53.3%	9/26	vs. Miami
Average Yards Per Play	8.2	10/17	at Denver
Total Net Yards Rushing	174	1/9	vs. L.A. Chargers
Rushing Attempts	40	12/26	vs. Denver
Rushing Average Yards	5.9	11/7	at N.Y. Giants
Rushing Touchdowns	2	9/13	vs. Baltimore
Total Net Yards Passing	409	9/13	vs. Baltimore
Passing Attempts	56	9/13	vs. Baltimore
Passing Completions	34	9/13	vs. Baltimore
Passing Touchdowns	2	9/13	vs. Baltimore
Yards Per Attempt	11.7	10/17	at Denver
Passes Thrown for Interception	2	11/7	at N.Y. Giants
Times Sacked	4	10/4	at L.A. Chargers
QB Sacks	4	10/4	at L.A. Chargers
Sack Yards Lost	31	10/4	at L.A. Chargers
Total Punts	6	9/13	vs. Baltimore
Total Punt Yards	316	9/13	vs. Baltimore
Gross Punting Average	57	10/17	at Denver
Net Punting Average	47.3	9/26	vs. Miami
Punt Returns	4	10/4	at L.A. Chargers
Punt Return Yards	64	1/2	at Indianapolis
Punt Return Average	21.3	1/2	at Indianapolis
Kickoff Returns	5	11/7	at N.Y. Giants
Kickoff Return Yards	107	11/7	at N.Y. Giants
Total Penalties	14	11/25	at Dallas
Penalty Yards	110	11/25	at Dallas
Total Fumbles	5	12/20	at Cleveland
Fumbles Lost	4	12/12	at Kansas City
Time of Possession	39:02	11/25	at Dallas
Turnovers	5	12/12	at Kansas City

#### **OPPONENT SEASON HIGHS**

OPPONENT SEASO	כחטוח אוכ		
CATEGORY	HIGH	DATE	OPPONENT
Points	48	12/12	at Kansas City
Points in a Quarter	21	12/12	at Kansas City
Points in a Half	35	12/12	at Kansas City
Total Touchdowns	6	12/12	at Kansas City
Offensive Plays	88	1/9	vs. L.A. Chargers
Total Net Yards	516	11/14	vs. Kansas City
Total First Downs	29	11/14	vs. Kansas City
First Downs Rushing	11	10/4	at L.A. Chargers
First Downs Passing	23	11/14	vs. Kansas City
First Down Penalties	4	9/26	vs. Miami
Third Down Efficiency	69.2%	12/12	at Kansas City
Average Yards Per Play	6.8	11/14	vs. Kansas City
Total Net Yards Rushing	189	9/13	vs. Baltimore
Rushing Attempts	38	11/21	vs. Cincinnati
Rushing Average Yards	5.6	9/13	vs. Baltimore
Rushing Touchdowns	3	12/12	at Kansas City
Total Net Yards Passing	422	11/14	vs. Kansas City
Passing Attempts	64	1/9	vs. L.A. Chargers
Passing Completions	36	11/14	vs. Kansas City
Passing Touchdowns	5	11/14	vs. Kansas City
Yards Per Attempt	8.9	12/12	at Kansas City
Passes Thrown for Interception	3	10/17	at Denver
Times Sacked	5	10/17	at Denver
QB Sacks	5	10/17	at Denver
Sack Yards Lost	28	1/9	vs. L.A. Chargers
Total Punts	7	11/25	at Dallas
Total Punt Yards	385	11/25	at Dallas
Gross Punting Average	55	11/25	at Dallas
Net Punting Average	50.1	11/25	at Dallas
Punt Returns	4	9/13	vs. Baltimore
Punt Return Yards	67	9/13	vs. Baltimore
Punt Return Average	23.0	11/14	vs. Kansas City
Kickoff Returns	4	9/19	at Pittsburgh
Kickoff Return Yards	129	11/25	at Dallas
Total Penalties	14	11/25	at Dallas
Penalty Yards	166	11/25	at Dallas
Total Fumbles	4	9/13	vs. Baltimore
Fumbles Lost	2	9/13	vs. Baltimore
Time of Possession	37:20	11/21	vs. Cincinnati
Turnovers	4	10/17	at Denver

2021 REGULAR SEASON RAIDERS INDIV	IDUAL SINGLE-	GAME HIGHS		
Touchdowns	2	Hunter Renfrow	vs. Chargers	01/09
		Kenyan Drake	at Broncos	10/17
		Josh Jacobs	vs. Ravens	09/13
Passes Attempted	56	Derek Carr	vs. Ravens	09/13
Passes Completed	34	Derek Carr	vs. Ravens	09/13
Completion Percentage	91.1	Derek Carr	vs. Eagles	10/24
Passing Yards	435	Derek Carr	vs. Ravens	09/13
Yards Per Attempt	12.6	Derek Carr	at Broncos	10/17
Touchdown Passes	2	Derek Carr	vs. Chargers	01/09
		Derek Carr	vs. Chiefs	11/14
		Derek Carr	vs. Eagles	10/24
		Derek Carr	at Broncos	10/17
		Derek Carr	at Chargers	10/04
		Derek Carr	vs. Dolphins	09/26
		Derek Carr	at Steelers	09/19
		Derek Carr	vs. Ravens	09/13
Receptions	13	Hunter Renfrow	at Chiefs	12/12
Receiving Yards	134	Hunter Renfrow	at Cowboys	11/25
Touchdown Receptions	2	Hunter Renfrow	vs. Chargers	01/09
Rushing Yards	132	Josh Jacobs	vs. Chargers vs. Chargers	01/09
Rushing Attempts	27			
		Josh Jacobs	vs. Broncos	12/26
Rushing Average	5.8	Josh Jacobs	at Giants	11/07
Rushing Touchdowns	2	Josh Jacobs	vs. Ravens	09/13
Yards From Scrimmage	144	Josh Jacobs	vs. Chargers	01/09
Combined Net Yards	170	Hunter Renfrow	at Cowboys	11/25
Interceptions Made	1	Casey Hayward Jr.	vs. Chargers	01/09
		Nate Hobbs	vs. Washington	12/05
		Johnathan Abram	at Broncos	10/17
		Brandon Facyson	at Broncos	10/17
		Tre'von Moehrig	at Broncos	10/17
		Trayvon Mullen Jr.	at Steelers	09/19
Interceptions Thrown	2	Derek Carr	at Colts	01/02
		Derek Carr	at Giants	11/07
INT Return Yards	35	Tre'von Moehrig	at Broncos	10/17
Tackles	14	Denzel Perryman	vs. Dolphins	09/26
Sacks	3.0	Maxx Crosby	at Broncos	10/17
Punts	6	AJ Cole	vs. Ravens	09/13
Punts Inside the 20	4	AJ Cole	at Cowboys	11/25
Punting Average	57.0	AJ Cole	at Broncos	10/17
Punt Returns	4	Hunter Renfrow	at Browns	12/20
Punt Return Yards	64	Hunter Renfrow	at Colts	01/02
Kickoff Returns	5	Jalen Richard	at Giants	11/07
Kickoff Return Yards	107	Jalen Richard	at Giants	11/07
Field Goals Attempted	5	Daniel Carlson	vs. Chargers	01/09
	<del>-</del>	Daniel Carlson	at Cowboys	11/25
Field Goals Made	5	Daniel Carlson	vs. Chargers	01/09
		Daniel Carlson	at Cowboys	11/25
			at compays	11/23
2021 REGULAR SEASON LAS VEGAS RA	DERS LONGEST	PLAYS		
Rushing Long	31	Marcus Mariota	vs. Ravens	09/13
Touchdown Run	18	Kenyan Drake	at Broncos	10/17
Passing Long	61	Derek Carr	at Steelers	09/19
Touchdown Pass Long	61	Derek Carr	at Steelers	09/19
Reception	61	Henry Ruggs III	at Steelers	09/19
Touchdown Reception	61	Henry Ruggs III	at Steelers	09/19
Interception Return	35	Tre'von Moehrig	at Broncos	10/17
Longest Own Fumble Return	1	Alec Ingold	vs. Dolphins	09/26
Longest Opponent's Fumble Return	30	Dallin Leavitt	vs. Bengals	11/21
Punt Return	41	Hunter Renfrow	at Colts	01/02
Kickoff Return				•
	34	Tyron Johnson	at Colts	01/02
Punt Field Cool Made	71	AJ Cole	at Broncos	10/17
Field Goal Made	56	Daniel Carlson	at Cowboys	11/25
Field Goal Attempt	56	Daniel Carlson	at Cowboys	11/25

2021 REGULAR SEASON OPPONENTS IN	IDIVIDUAL SING	GLE-GAME HIGHS		
Touchdowns	2	Austin Ekeler	vs. Chargers	01/09
		Clyde Edwards-Helaire	at Chiefs	12/12
		Joe Mixon	vs. Bengals	11/21
		Tyreek Hill	vs. Chiefs	11/14
Barrier Aller and all		Austin Ekeler	at Chargers	10/04
Passes Attempted	64	Justin Herbert	vs. Chargers	01/09
Passes Completed	35	Patrick Mahomes	vs. Chiefs	11/14
Completion Deventors	02.2	Teddy Bridgewater	at Broncos	10/17
Completion Percentage	83.3	Patrick Mahomes	at Chiefs	12/12
Passing Yards Yards Per Attempt	406 10.8	Patrick Mahomes Patrick Mahomes	vs. Chiefs at Chiefs	11/14 12/12
Touchdown Passes	5	Patrick Mahomes	vs. Chiefs	11/14
Receptions	12	Jaylen Waddle	vs. Dolphins	09/26
Receiving Yards	119	Mike Williams	vs. Chargers	01/09
necessing ratus	113	Travis Kelce	vs. Chiefs	11/14
Touchdown Receptions	2	Tyreek Hill	vs. Chiefs	11/14
Rushing Yards	123	Joe Mixon	vs. Bengals	11/21
Rushing Attempts	30	Joe Mixon	vs. Bengals	11/21
Rushing Average	7.8	Austin Ekeler	at Chargers	10/04
Rushing Touchdowns	2	Clyde Edwards-Helaire	at Chiefs	12/12
		Joe Mixon	vs. Bengals	11/21
Yards From Scrimmage	145	Austin Ekeler	at Chargers	10/04
Combined Net Yards	197	Tony Pollard	at Cowboys	11/25
Interceptions Made	2	Xavier McKinney	at Giants	11/07
Interceptions Thrown	3	Teddy Bridgewater	at Broncos	10/17
INT Return Yards	85	Elandon Roberts	vs. Dolphins	09/26
Tackles	13	Jonas Griffith	vs. Broncos	12/26
		Keanu Neal	at Cowboys	11/25
Sacks	2.0	Brandon Jones	vs. Dolphins	09/26
Punts	7	Dustin Colquitt	at Browns	12/20
		Bryan Anger	at Cowboys	11/25
Punts Inside the 20	3	Sam Martin	vs. Broncos	12/26
		Tress Way	vs. Washington	12/05
		Riley Dixon	at Giants	11/07 10/04
		Ty Long Michael Palardy	at Chargers vs. Dolphins	09/26
		Pressley Harvin III	at Steelers	09/19
Punting Average	55.0	Bryan Anger	at Cowboys	11/25
Punt Returns	4	Devin Duvernay	vs. Ravens	09/13
Punt Return Yards	67	Devin Duvernay	vs. Ravens	09/13
Kickoff Returns	4	Diontae Spencer	at Broncos	10/17
	· ·	Ray-Ray McCloud	at Steelers	09/19
Kickoff Return Yards	129	Tony Pollard	at Cowboys	11/25
Field Goals Attempted	4	Evan McPherson	vs. Bengals	11/21
Field Goals Made	4	Evan McPherson	vs. Bengals	11/21
2021 REGULAR SEASON OPPONENTS LO	NGEST DI AVS			
Rushing Long	51	Derrick Gore	at Chiefs	12/12
Touchdown Run	51	Derrick Gore	at Chiefs	12/12
Passing Long	52	Ben Roethlisberger	at Steelers	09/19
Touchdown Pass Long	45	Carson Wentz	at Colts	01/02
Reception	52	Chase Claypool	at Steelers	09/19
Touchdown Reception	45	T.Y. Hilton	at Colts	01/02
Interception Return	85	Elandon Roberts	vs. Dolphins	09/26
Longest INT Return for TD	85	Elandon Roberts	vs. Dolphins	09/26
Longest Opponent's Fumble Return	43	Sam Hubbard	vs. Bengals	11/21
Punt Return	37	Mike Hughes	vs. Chiefs	11/14
Kickoff Return	100	Tony Pollard	at Cowboys	11/25
Punt	60	Bryan Anger	at Cowboys	11/25
Field Goal Made	56	Chris Boswell	at Steelers	09/19
	59		at Cowboys	11/25



#### WEEK 1 Baltimore Ravens 27, Las Vegas Raiders 33 (OT) 61,756 @ Allegiant Stadium @ Sep 13, 2021



Baltimore Ravens ...... 7 7 27 33 Las Vegas Raiders ..... 0 10 0 **17** 

								SCORI	NG DRIVES								
TEAM	QTR	TIME	SCORING	PLAY				<u> </u>	NO BRITES							BAL	LV
Ravens	1	01:47	T.Williams	s 35 yd. r	un (J.Tuck	er kick) (6	65, 2:5	59) (2-27,	0:53) (2-27, 0:53)							7	0
Ravens	2	08:52	M.Brown	10 yd. pa	ss from L	.Jackson (J	Tucker	r kick) (6-	58, 2:38)							14	0
Raiders	2	04:14	J.Jacobs 2	yd. run (	D.Carlson	kick) (9-7	5, 4:38)	)								14	7
Raiders	2	00:00				9-48, 1:12										14	10
Ravens	3	08:24	J.Tucker 4	•	•											17	10
Raiders	4	09:18				n kick) (5-4										17	17
Ravens	4	06:04				kick) (6-75										24	17
Raiders	4	03:44		, .		.Carr (D.Ca	rlson ki	ick) (9-75	, 2:20)							24	24
Ravens	4	00:37	J.Tucker 4													27	24
Raiders	4 OT	00:02 03:38				5-38, 0:35										27 27	27 33
Raiders	UI		Z.Jones 31	, .	Trom D.C	arr										21	- 55
PASSING		ATT C	ALTIMORE RAV	SK/YD	TD	LG	INT	RTG	PASSING	ATT	CP	YDS	SK/YD	TD	LG	INT	RTG
Lamar Jackson		30 1	-	3/18	1	49	0	98.6	Derek Carr	56	34	435	3/26	2	37	1	89.5
TOTAL		30 1		3/18	1	49	0	98.6	TOTAL	56	34	435	3/26	2	37	1	89.5
RUSHING		ATT	YDS		AVG	LG		TD	RUSHING		\TT	YDS		AVG		LG	TD
Lamar Jackson		12	86		7.2	28		0	Josh Jacobs		10	34		3.4		.5t	2
Ty'Son Williams		9	65		7.2	35t		1	Marcus Mariota		1	31		31.0		31	0
Latavius Murray		10	28		2.8	8t		1	Kenyan Drake		6	11		1.8		6	0
Trenton Cannon		2	5		2.5	3		0	Derek Carr		4 21	6		1.5		4 31	0
Marquise Brown TOTAL		1 34	5 189		5.0 5.6	5 <b>35</b> T		0	TOTAL		21	82		3.9		31	2
TOTAL		34	103		5.0	331		2									
RECEIVING		NO	YDS		AVG	LG		TD	RECEIVING		OV	YDS		AVG		LG	TD
Marquise Brown		6	69		11.5	29		1	Darren Waller		10	105		10.5		24	1
Sammy Watkins		4	96		24.0	49		0	Hunter Renfrow		6	70		11.7		27	0
Ty'Son Williams		3	29		9.7	21		0	Kenyan Drake		5	59		11.8		21	0
Mark Andrews		3	20		6.7	10		0	Bryan Edwards		4	81		20.3		32	0
Patrick Ricard		2	15		7.5	9		0	Alec Ingold		4	22		5.5		9	0
Devin Duvernay		1	6		6.0	6		0	Henry Ruggs III		2	46		23.0		37	0
TOTAL		19	235		12.4	49		1	Zay Jones		2	46		23.0	3	1t	1
									Josh Jacobs		1 34	6 <b>435</b>		6.0 <b>12.8</b>		6 <b>37</b>	0
									TOTAL		34	435		12.8		3/	
PUNTING		NO	YDS	AVG	TI		20	LG	PUNTING	NC		YDS	AVG	TE		120	LG
Sam Koch		4	179	44.8		0	1	49	AJ Cole	6		316	52.7	(		2	67
TOTAL		4	179	44.0	(	0	1	49	TOTAL	6	5	316	52.0	(	)	2	67
KICKOFF RETURNS		NO	YDS		AVG	LG		TD	KICKOFF RETURNS	NC	)	YDS	AVG	TI	В	LG	TD
			Io Kickoff Retu	ırns					Henry Ruggs III	2		33	16.5	21		0	
									TOTAL	2	2	33	16.5	20	0	0	
			VD.		****							VP.0					
PUNT RETURNS		NO	YDS		AVG	LG		TD	PUNT RETURNS		NO	YDS		AVG		LG 7	TD
Devin Duvernay TOTAL		4	67 <b>67</b>		16.8 16.8	30 <b>30</b>		0	Hunter Renfrow TOTAL		2	10 10		5.0 <b>5.0</b>		7	0
TOTAL		*	07		10.0	30		U	IOIAL		2	10		3.0		,	U
TOP DEFENSE		тот	SOLO	AST	SCK		os	INT	TOP DEFENSE	TO1		SOLO	AST	SCH		YDS	INT
Marlon Humphrey		9	6	3	0.0		.0	0	Cory Littleton	10		4	6	0.0		0.0	0
Patrick Queen		9	6	3	1.0			0	Denzel Perryman	10		5	5	0.0		0.0	0
Anthony Averett		7	6	1	0.0	) (	.0	1	Johnathan Abram	9	)	5	4	0.0	)	0.0	0
FIELD GOALS		F	GM/FGA		PERCENT		RE	ESULTS	FIELD GOALS		FGN	1/FGA		PERCENT			RESULTS
Justin Tucker			2-2		100.0	)	40	G, 47G	Daniel Carlson			2-2		100.0		3	34G, 55G
TOTAL			2-2		100.0	)			TOTAL			2-2		100.0			

Maxx Crosby [2.0/12.0], Carl Nassib [1.0/6.0]

Team Statistics	Ravens	Raiders
First Downs	20	26
3rd-Down Eff. (Made/Att/Pct)	3/12/25%	7/15/47%
4th-Down Eff. (Made/Att/Pct)	1/2/50%	0/1/0%
Total Net Yards	406	491
Total Plays	67	80
Yards Per Play	6.1	6.1
Rushes/Net Yards	34/189	21/82
Net Passing	217	409
Pass Attempts/Completions	30/19	56/34
Had Intercepted	0	1
Sacked/Yards Lost	3/18	3/26
Punts/Average	4/44.8	6/52.7
Penalties/Yards	5/71	10/62
Fumbles/Lost	4/2	1/0
Possession Time	32:14	34:08

Patrick Queen [1.0/13.0], Odafe Oweh [1.0/2.0], Pernell McPhee [1.0/11.0]



# **WEEK 2** Las Vegas Raiders 26, Pittsburgh Steelers 17 63,707 ♥ Heinz Field ♥ Sep 19, 2021



Las Vegas Raiders ...... 3 10 Pittsburgh Steelers ...... 0 7 17 10

SCORING DRIVE	S
---------------	---

TEAM	QTR	TIME	SCORING PLAY	LV	PIT
Raiders	1	03:10	D.Carlson 46 yd. Field Goal (5-12, 2:34)	3	0
Raiders	2	09:34	D.Carlson 33 yd. Field Goal (8-47, 3:58)	6	0
Steelers	2	06:25	J.Smith-Schuster 3 yd. run (C.Boswell kick) (7-75, 3:09)	6	7
Raiders	2	00:02	D.Carlson 41 yd. Field Goal (13-53, 6:23)	9	7
Raiders	3	05:02	F.Moreau 9 yd. pass from D.Carr (D.Carlson kick) (7-82, 4:09)	16	7
Steelers	4	11:15	N.Harris 25 yd. pass from B.Roethlisberger (C.Boswell kick) (5-80, 1:41)	16	14
Raiders	4	09:35	H.Ruggs 61 yd. pass from D.Carr (D.Carlson kick) (5-75, 1:40)	23	14
Steelers	4	03:42	C.Boswell 56 yd. Field Goal (8-30, 2:09)	23	17
Raiders	4	00:20	D.Carlson 45 yd. Field Goal (7-46, 3:22)	26	17

		LAS	VEGAS F	RAIDERS				
PASSING	ATT	СР	YDS	SK/YD	TD	LG	INT	RTG
Derek Carr	37	28	382	2/9	2	61t	0	126.2
TOTAL	37	28	382	2/9	2	61T	0	126.2
RUSHING		ATT	Υ	'DS	AVG		LG	TD
Peyton Barber		13		32	2.5		13	0
Kenyan Drake		7		9	1.3		5	0
Derek Carr		4		9	2.3		5	0
Henry Ruggs III		1		2	2.0		2	0
TOTAL		25		52	2.1		13	0
RECEIVING		NO		DS	AVG		LG	TD
Henry Ruggs III		5		13	22.6		61t	1
Darren Waller		5		65	13.0		25	0
Hunter Renfrow		5		57	11.4		23	0
Kenyan Drake		5		46	9.2		13	0
Bryan Edwards		3		40	13.3		18	0
Foster Moreau		2		34	17.0		25	1
Derek Carrier		2		13	6.5		9	0
Willie Snead IV		1		14	14.0		14	0
TOTAL		28	3	82	13.6		61T	2
DUNTING			VDC	81/0		TD	120	1.0
PUNTING	IV	10	YDS	AVG		ТВ	120	LG
AJ Cole		4	190	47.5		1	2	55
TOTAL		4	190	47.0		1	2	55

Willie Snead IV	1	14		14.0	14	C
TOTAL	28	382		13.6	61T	2
PUNTING	NO	YDS	AVG	ТВ	120	LG
AJ Cole	4	190	47.5	1	2	55
TOTAL	4	190	47.0	1	2	55
KICKOFF RETURNS	NO	YDS		AVG	LG	TD
Henry Ruggs III	1	22		22.0	22	(
TOTAL	1	22		22.0	22	C
PUNT RETURNS	NO	YDS		AVG	LG	TO
Hunter Renfrow	2	26		13.0	16	(
TOTAL	2	26		13.0	16	C
TOP DEFENSE	TOT	SOLO	AST	SCK	YDS	INT
Denzel Perryman	12	6	6	0.0	0.0	(
Johnathan Abram	7	5	2	0.0	0.0	C
Trayvon Mullen Jr.	7	6	1	0.0	0.0	1

FIELD GOALS	FGM/FGA	PERCENT	RESULTS
Daniel Carlson	4-4	100.0	46G, 33G, 41G, 45G
TOTAL	4-4	100.0	

Solomon Thomas [2.0/3.0]

PITTSBURGH STEELERS										
PASSING	ATT	СР	YDS	SK/YD	TD	LG	INT	RTG		
Ben Roethlisberger	40	27	295	2/3	1	52	1	87.0		
TOTAL	40	27	295	2/3	1	52	1	87.0		
RUSHING	-	ATT	YDS		AVG		LG	TD		
Najee Harris		10	38		3.8		14	0		
JuJu Smith-Schuster		1	3		3.0		3t	1		
Benny Snell Jr.		2			0.5		1			
Chase Claypool		1	-3	-3.0			-3			
TOTAL		14	39	2.8			14			
RECEIVING	1	NO	YDS		AVG		LG	TD		
Diontae Johnson		9	105		11.7		41	0		
JuJu Smith-Schuster		6	41		6.8		17	0		
Najee Harris		5	43		8.6	2	.5t	1		
Pat Freiermuth		4	36		9.0		14	0		
Chase Claypool		3	70		23.3		52	0		
TOTAL		27	295		10.9		52	1		

PUNTING	NO	YDS	AVG	TB	120	LG
Pressley Harvin III	4	197	49.3	0	3	59
TOTAL	4	197	49.0	0	3	59
KICKOFF RETURNS	NO	YDS	AVG	ТВ	LG	TD
Ray-Ray McCloud	4	92	23.0	28	0	
TOTAL	4	92	23.0	28	0	
PUNT RETURNS	NO	YDS		AVG	LG	TD
Ray-Ray McCloud	2	21		10.5	15	0
TOTAL	2	21		10.5	15	0
TOP DEFENSE	TOT	SOLO	AST	SCK	YDS	INT
Joe Schobert	10	6	4	0.0	0.0	0
Robert Spillane	10	7	3	0.0	0.0	0
Cameron Heyward	7	4	3	0.0	0.0	0

FIELD GOALS	FGM/FGA	PERCENT	RESULTS
Chris Boswell	1-1	100.0	56G
TOTAL	1-1	100.0	

SACKS

Melvin Ingram III [1.0/8.0], T.J. Watt [1.0/1.0]

Team Statistics	Raiders	Steelers
First Downs	22	17
3rd-Down Eff. (Made/Att/Pct)	5/13/38%	5/12/42%
4th-Down Eff. (Made/Att/Pct)	1/1/100%	0/1/0%
Total Net Yards	425	331
Total Plays	64	56
Yards Per Play	6.6	5.9
Rushes/Net Yards	25/52	14/39
Net Passing	373	292
Pass Attempts/Completions	37/28	40/27
Had Intercepted	0	1
Sacked/Yards Lost	2/9	2/3
Punts/Average	4/47.5	4/49.3
Penalties/Yards	5/40	5/43
Fumbles/Lost	2/0	1/0
Possession Time	34:22	25:38



### WEEK 3 Miami Dolphins 28, Las Vegas Raiders 31 (OT) 59,311 🛡 Allegiant Stadium 🛡 Sep 26, 2021



Miami Dolphins ...... 14 0 0 11 28 7 31 Las Vegas Raiders ...... 2 10 6

SCORING D	RIVES
n return (I Sanders kick)	

TEAM	QTR	TIME	SCOF	RING PLAY												MIA	LV
Dolphins	1	06:34	E.Ro	berts 85 yd.	erts 85 yd. interception return (J.Sanders kick)											7	0
Dolphins	1	03:07	M.Br	own 24 yd.	run (J.Sa	anders k	ick) (4-34	1, 1:42)								14	0
Raiders	1	00:32	J.Wa	ddle tackled	l in end	zone by	C.Haywa	rd for a	Safety							14	2
Raiders	2	11:36	D.Ca	rlson 50 yd.	Field Go	oal (9-31	1, 3:56)									14	5
Raiders	2	01:56	A.Ing	old 1 yd. pa	ss from	D.Carr	D.Carlso	n kick) (1	0-95, 4:24)							14	12
Raiders	3	07:17	H.Re	nfrow 12 yo	l. pass fr	om D.C	arr (D.Ca	Ison kick	) (9-72, 5:16)							14	19
Raiders	4	13:47	P.Bai	rber 1 yd. run (kick failed, wr) (11-84, 6:05)									14	25			
Dolphins	4	08:30	J.San	nders 46 yd. Field Goal (11-47, 5:17)									17	25			
Dolphins	4	00:02	J.Bris	sett 1 yd. ri	ın (J.Bris	sett-W	Fuller pa	ss) (13-8	2, 3:20)							25	25
Raiders	OT	06:27	D.Ca	rlson 38 yd.	Field Go	oal (8-55	5, 3:33)									25	28
Dolphins	OT	02:49	J.San	ders 50 yd.	Field Go	al (11-4	3, 3:38)									28	28
Raiders	OT	00:00	D.Ca	rlson 22 yd.	Field Go	oal (8-72	2, 2:49)									28	31
		MIA	MI DOLPI	HINS							LAS V	VEGAS RA	IDERS				
PASSING	ATT	CP	YDS	SK/YD	TD	LG	INT	RTG	PASSING	ATT	CP	YDS	SK/YD	TD	LG	INT	RTG
Jacoby Brissett	40	27	215	2/18	Λ	27	Λ	7/ 0	Dorok Carr	12	26	206	2/20	2	2/	1	05.7

PASSING	ATT	CP	YDS	SK/YD	TD	LG	INT	RTG
Jacoby Brissett	49	32	215	2/18	0	27	0	74.8
TOTAL	49	32	215	2/18	0	27	0	74.8
RUSHING	Д	ATT			AVG		LG	
Myles Gaskin		13	65		5.0	15		0
Jacoby Brissett		7	37		5.3		19	
Malcolm Brown		7	31		4.4		.4t	1
TOTAL		27	133	4.9		24T		2

RECEIVING	NO	YDS	AVG	LG	TD
Jaylen Waddle	12	58	4.8	9	0
Mike Gesicki	10	86	8.6	27	0
DeVante Parker	4	42	10.5	15	0
William Fuller V	3	20	6.7	10	0
Myles Gaskin	3	9	3.0	4	0
TOTAL	32	215	6.7	27	0

PUNTING	NO	YDS	AVG	ТВ	120	LG	
Michael Palardy	4	155	38.8	0	3	50	
TOTAL	4	155	38.0	0	3	50	
KICKOFF RETURNS	NO	YDS		AVG	LG	TD	
Jakeem Grant Sr.	1	15		15.0	15	0	
TOTAL	1	15		15.0	15	0	
PUNT RETURNS	NO	YDS		AVG	LG	TD	
Jakeem Grant Sr.	3	27		9.0	12	0	
TOTAL	3	27		9.0	12	0	
TOP DEFENSE	TOT	SOLO	AST	SCK	YDS	INT	
Zach Sieler	9	4	5	0.0	0.0	0	
Jerome Baker	8	5	3	0.0	0.0	0	
Christian Wilkins	7	6	1	1.0	7.0	0	
FIELD GOALS	FGM	I/FGA	PERCE	NT	RESULTS		
Jason Sanders		2-3	6	6.7	48RU, 46G, 50G		

0, 10110		
Christian Wilkin	s [1.0/7.0]. Brandon Jones [	2.0/22.0

							28	31
		LAS	VEGAS RAII	DERS				
PASSING	ATT	СР	YDS	SK/YD	TD	LG	INT	RTG
Derek Carr	43	26	386	3/29	2	34	1	95.7
TOTAL	43	26	386	3/29	2	34	1	95.7
RUSHING	Į.	\TT	YDS		AVG		LG	TD
Peyton Barber		23	111		4.8		27	1
Kenyan Drake		8	24		3.0		6	0
Henry Ruggs III		1	7		7.0		7	0
Alec Ingold		1	0		0.0		0	0
Derek Carr		2	-2		-1.0		-1	0
TOTAL		35	140		4.0		27	1
RECEIVING	1	NO	YDS		AVG		LG	TD
Hunter Renfrow		5	77		15.4		25	1
Darren Waller		5	54		10.8		23	0
Henry Ruggs III		4	78		19.5		23	0
Bryan Edwards		3	89		29.7		34	0
Kenyan Drake		3	33		11.0		16	0
Peyton Barber		3	31		10.3		23	0
Zay Jones		1	15		15.0		15	0
Foster Moreau		1	8		8.0		8	0
Alec Ingold		1	1	1.0			1t	1
TOTAL		26	386		14.8		34	2
DUNTING	NO		VDC	41/0	Т		120	1.0
PUNTING AJ Cole	NO 4		YDS 216	AVG 54.0		0 0	120	<b>LG</b> 67
TOTAL	4		216	54.0 54.0		0	2	67
TOTAL	4		210	54.0		U		07
KICKOFF RETURNS	NO	)	YDS	AVG	Т	В	LG	TD
Henry Ruggs III	1		15	15.0	1	5	0	
TOTAL	1		15	15.0	1	5	0	
PUNT RETURNS	ı	10	YDS		AVG		LG	TD
Hunter Renfrow		2	9		4.5		7	0
TOTAL		2	9		4.5		/	0
TOP DEFENSE	тот		SOLO	AST	SC	K	YDS	INT
Denzel Perryman	14		10	4	0.	0	0.0	0
Cory Littleton	10		7	3	0.	0	0.0	0
Johnathan Abram	7		3	4	0.		0.0	0
FIELD GOALS		FGM/	FGA	PEI	RCENT			RESULTS
Daniel Carlson			3-3		100.0		50G,	38G, 22G
TOTAL			3-3		100.0			

Carl Nassib [0.5/6.5], Quinton Jefferson [1.0/5.0], Solomon Thomas [0.5/6.5]

Team Statistics	Dolphins	Raiders
First Downs	22	28
3rd-Down Eff. (Made/Att/Pct)	6/18/33%	8/15/53%
4th-Down Eff. (Made/Att/Pct)	3/4/75%	0/1/0%
Total Net Yards	330	497
Total Plays	78	81
Yards Per Play	4.2	6.1
Rushes/Net Yards	27/133	35/140
Net Passing	197	357
Pass Attempts/Completions	49/32	43/26
Had Intercepted	0	1
Sacked/Yards Lost	2/18	3/29
Punts/Average	4/38.8	4/54.0
Penalties/Yards	8/68	8/104
Fumbles/Lost	2/0	2/0
Possession Time	31:13	38:47

LAC 7

21



# **WEEK 4**Las Vegas Raiders 14, Los Angeles Chargers 28 70,240 ♥ SoFi Stadium ♥ Oct 4, 2021



Las Vegas Raiders ..... 0 14 Los Angeles Chargers ...... 7 28 0 7

		SCORING DRIVES
QTR	TIME	SCORING PLAY
1	08:01	D.Parham 4 yd. pass from J.Herbert (T.Vizcaino kick) (12-75, 6:59)
2	04:16	L Cook 10 vid. pace from L Harbort (T. Vizcaina kick) (6.90, 3:35)

			STORING DRIVES	
TEAM	QTR	TIME	SCORING PLAY	
Chargers	1	08:01	D.Parham 4 yd. pass from J.Herbert (T.Vizcaino kick) (12-75, 6:59)	
Chargers	2	04:16	J.Cook 10 yd. pass from J.Herbert (T.Vizcaino kick) (6-80, 3:35)	
Chargers	2	00:29	A.Ekeler 14 yd. pass from J.Herbert (T.Vizcaino kick) (9-69, 2:15)	
Raiders	3	09:01	H.Renfrow 10 yd. pass from D.Carr (D.Carlson kick) (11-78, 5:59)	
Raiders	3	01:44	D.Waller 3 yd. pass from D.Carr (D.Carlson kick) (6-81, 2:55)	
Chargers	4	05:20	A.Ekeler 11 yd. run (T.Vizcaino kick) (10-58, 5:18)	

Raiders		01:44 D.Waller 3 yd. pass from D.Carr (D.Carlson kick) (6-8						
Chargers 4 05:20 A.Ekeler 11 yd. run (T.Vizcaino kick) (10-58, 5:18)								
			VEGAS RAID					
PASSING	ATT	CP	YDS	SK/YD	TD	-	NT	RTG
Derek Carr	34	21	196	4/31	2	51	1	84.9
TOTAL	34	21	196	4/31	2	51	1	84.9
RUSHING		ATT	YDS		AVG	LG		TD
Josh Jacobs		13	40		3.1	10		0
Derek Carr		3	6		2.0	3		0
Kenyan Drake		1	2		2.0	2		0
Peyton Barber		1	0		0.0	0		0
TOTAL		18	48		2.7	10		0
RECEIVING		NO	YDS		AVG	LG		TD
Hunter Renfrow		6	45		7.5	12		1
Josh Jacobs		5	17		3.4	9		0
Darren Waller		4	50		12.5	21		1
Henry Ruggs III		3	60		20.0	51		0
Willie Snead IV		1	15		15.0	15		0
Zay Jones		1	5		5.0	5		0
Bryan Edwards		1	4		4.0	4		0
TOTAL		21	196		9.3	51		2
PUNTING	NO	)	YDS	AVG	ТВ	12	.0	LG
AJ Cole		5	256	51.2	0		1	56
TOTAL		5	256	51.0	0		1	56
KICKOFF RETURNS		NO	YDS		AVG	LG		TD
Kenyan Drake		3	68		22.7	31		0
Peyton Barber		1	25		25.0	25		0
TOTAL		4	93		23.3	31		0
PUNT RETURNS		NO	YDS		AVG	LG		TD
Hunter Renfrow		3	22		7.3	17		0
Nick Kwiatkoski		1	6		6.0	6		0
TOTAL		4	28		7.0	17		0
TOP DEFENSE	TO		SOLO	AST	SCK	YD	-	INT
Cory Littleton	1		8	4	0.0	0.		0
Denzel Perryman	1		8	4	0.0	0.		0
Johnathan Abram		8	4	4	0.0	0.	0	0
FIELD COALS		ECN	A/ECA		DEDCENIT		D	ECHITC

FIELD GOALS	FGM/FGA	PERCENT	RESULTS
Daniel Carlson	0-1	0.0	52WI
TOTAL	0-1	0.0	

Darius Philon [2.0/10.0]

							14	21			
							14	28			
LOS ANGELES CHARGERS											
PASSING	ATT	СР	YDS	SK/YD	TD	LG	INT	RTG			
Justin Herbert	38	25	222	2/10	3	34	0	107.6			
Ty Long	1	0	0	0/0	0	0	0	39.6			
TOTAL	39	25	222	2/10	3	34	0	104.9			
RUSHING	1	ATT	YD:	S	AVG		LG	TD			
Austin Ekeler		15	117	7	7.8		20	1			
Larry Rountree III		11	3:	1	2.8		9	0			
Jalen Guyton		2	20	)	10.0		21	0			
Justin Herbert		3	4	1	1.3		6	0			
Justin Jackson		3	-4	1	-1.3		0	0			
TOTAL		34	168	3	4.9		21	1			
RECEIVING		NO	YDS		AVG		LG	TD			
Keenan Allen		7	36		5.1		9	0			
Jared Cook		6	70		11.7		22	1			
Justin Jackson		4	17		4.3		7	0			
Austin Ekeler		3	28		9.3		14t	1			
Donald Parham Jr.		2	17		8.5		13	1			
Stephen Anderson		1	34	34 34.0			34	0			
Mike Williams		1	11	11 11.0		11		0			
Jalen Guyton		1	9	9 9.0		9		0			
TOTAL		25	222		8.9		34	3			
PUNTING	NC	)	YDS	AVG	1	ГВ	120	LG			
Tristan Vizcaino	1		32	32.0		0	1	32			
TOTAL	1		32	32.0		0	1	32			
KICKOFF RETURNS	NC		YDS	AVG		ГВ	LG	TD			
Larry Rountree III	NC 2		35	17.5		24	0	עו			
TOTAL	2		35	17.5		24 24	0				
TOTAL		-	33	17.5		24	U				
PUNT RETURNS		NO	YDS		AVG		LG	TD			
KJ Hill Jr.		2	20		10.0		11	0			
TOTAL		2	20		10.0		11	0			
IOTAL		-	20		10.0			Ū			
TOP DEFENSE	TOI		SOLO	AST	SC	.K	YDS	INT			
Derwin James Jr.			3	3		.0	0.0	1			
Drue Tranquill	5		2	3		.0	0.0	0			
Linval Joseph	5		3	2		.0	0.0	0			
FIELD GOALS			M/FGA		PERCEN	IT		RESULTS			
		1	No Field Go	als							

Christian Covington [1.0/6.0], Jerry Tillery [1.0/10.0], Kyler Fackrell [1.0/3.0], Joey Bosa [1.0/12.0]

Team Statistics	Raiders	Chargers
First Downs	13	25
3rd-Down Eff. (Made/Att/Pct)	4/13/31%	4/13/31%
4th-Down Eff. (Made/Att/Pct)	1/3/33%	2/3/67%
Total Net Yards	213	380
Total Plays	56	75
Yards Per Play	3.8	5.1
Rushes/Net Yards	18/48	34/168
Net Passing	165	212
Pass Attempts/Completions	34/21	39/25
Had Intercepted	1	0
Sacked/Yards Lost	4/31	2/10
Punts/Average	5/51.2	6/42.2
Penalties/Yards	7/58	7/105
Fumbles/Lost	2/0	0/0
Possession Time	25:17	34:43



### WEEK 5 Chicago Bears 20, Las Vegas Raiders 9 59,122 V Allegiant Stadium V Oct 10, 2021



Chicago Bears ...... 0 Las Vegas Raiders ...... 3

		DRI	

TEAM	QTR	TIME	SCORING PLAY	CHI	LV
Raiders	1	04:00	D.Carlson 31 yd. Field Goal (13-69, 6:08)	0	3
Bears	2	13:11	J.Horsted 2 yd. pass from J.Fields (C.Santos kick) (10-72, 5:49)	7	3
Bears	2	01:56	D.Williams 4 yd. run (C.Santos kick) (16-86, 8:17)	14	3
Raiders	4	09:01	J.Jacobs 1 yd. run (pass failed) (16-74, 8:19)	14	9
Bears	4	02:45	C.Santos 46 yd. Field Goal (10-57, 6:16)	17	9
Bears	4	00:56	C.Santos 46 yd. Field Goal (4-2, 0:59)	20	9

Kaiders	4	09:01				ilea) (16-74,						
Bears		4 02:45 C.Santos 46 yd. Field Goal (10-57, 6:16)										
Bears	4 00:56 C.Santos 46 yd. Field Goal (4-2, 0:59)											
CHICAGO BEARS												
PASSING	ATT	СР	YDS	SK/YD	TD	LG INT	RTG					
Justin Fields	20	12	111	2/10	1	18 0	91.9					
Andy Dalton	1	1	8	0/0	0	8 0	100.0					
TOTAL	21	13	119	2/10	1	18 0	93.2					
RUSHING		ATT	YDS		AVG	LG	TI					
Khalil Herbert		18	75		4.2	11	(					
Damien Williams		16	64		4.0	14	:					
Justin Fields		3	4		1.3	3	(					
TOTAL		37	143		3.9	14	1					
RECEIVING		NO	YDS		AVG	LG	TE					
Allen Robinson II		4	32		8.0	12	(					
Darnell Mooney		3	35		11.7	15	(					
Cole Kmet		2	22		11.0	14	(					
Damien Williams		2	20		10.0	18	(					
Marquise Goodwin		1	8		8.0	8	(					
Jesper Horsted		1	2		2.0	2t						
TOTAL		13	119		9.2	18	1					
			VP.0									
PUNTING	Г	NO	YDS	AVG	ТВ	-						
Pat O'Donnell		5	234	46.8	0							
TOTAL		5	234	46.0	0	2	53					
KICKOFF RETURNS		NO	YDS		AVG	LG	TI					
Jakeem Grant Sr.		3	69		23.0	32	(					
TOTAL		3	69		23.0	32	(					
PUNT RETURNS		NO	YDS		AVG	LG	TE					
Jakeem Grant Sr.		2	38		19.0	21	(					
TOTAL		2	38		19.0	21	(					
TOP DEFENSE	T	ОТ	SOLO	AST	SCK	YDS	IN					
Roquan Smith		10	5	5	0.0	0.0	(					
Khalil Mack		8	7	1	1.0	8.0	(					
Alec Ogletree		6	6	0	0.0	0.0	(					
FIELD GOALS		FGN	л/FGA		PERCENT		RESULTS					
Cairo Santos			2-2		100.0		46G, 460					
TOTAL			2-2		100.0		,					
SACKS												

PASSING	ATT	CP	YDS	SK/YD	TD	LG	INT	RTG
Derek Carr	35	22	206	3/18	0	29	1	67.1
TOTAL	35	22	206	3/18	0	29	1	67.1
DUCUING	,		VDC		A1/C		_	TD

LAS VEGAS RAIDERS

RUSHING						
Kenyan Drake         2         11         5.5         8         0           Derek Carr         3         10         3.3         8         0           Nathan Peterman         2         2         1.0         1         0           TOTAL         22         71         3.2         11         1           RECEIVING         NO         YDS         AVG         LG         TD           Hunter Renfrow         6         56         9.3         17         0           Darren Waller         4         45         11.3         29         0           Josh Jacobs         4         19         4.8         8         0           Josh Jacobs         4         19         4.8         8         0           Henry Ruggs III         3         51         17.0         29         0           Bryan Edwards         2         22         11.0         12         0           Zay Jones         1         6         6.0         6         0         6           Jalen Richard         1         4         4.0         4         0         4         0         1         0         0         0	RUSHING	ATT	YDS	AV	G LG	TD
Derek Carr   3	Josh Jacobs	15	48	3.	2 11	1
Nathan Peterman   2	Kenyan Drake	2	11	5.	5 8	0
RECEIVING	Derek Carr	3	10	3.	3 8	0
RECEIVING	Nathan Peterman	2	2	1.	0 1	0
Hunter Renfrow	TOTAL	22	71	3.	2 11	1
Hunter Renfrow						
Darren Waller	RECEIVING	NO	YDS	AVO	G LG	TD
Josh Jacobs	Hunter Renfrow	6	56	9.:	3 17	
Henry Ruggs III   3	Darren Waller	4	45	11.	3 29	
Bryan Edwards         2         22         11.0         12         0           Zay Jones         1         6         6.0         6         0           Jalen Richard         1         4         4.0         4         0           Willie Snead IV         1         3         3.0         3         3         0           VOTOTAL         22         206         9.4         29         0           PUNTING         NO         YDS         AVG         TB         I20         LG           AJ Cole         4         224         56.0         0         3         70           TOTAL         4         224         56.0         0         3         70           KICKOFF RETURNS         NO         YDS         AVG         TB         LG         TD           Kenyan Drake         2         35         17.5         20         0         0           TOTAL         2         35         17.5         20         0         0           PUNT RETURNS         NO         YDS         AVG         LG         TD           Hunter Renfrow         1         9         9.0         9         0 </td <td>Josh Jacobs</td> <td>4</td> <td>19</td> <td>4.8</td> <td>8 8</td> <td></td>	Josh Jacobs	4	19	4.8	8 8	
Zay Jones         1         6         6.0         6         0           Jalen Richard         1         4         4.0         4         0           Willie Snead IV         1         3         3.0         3         0           TOTAL         22         206         9.4         29         0           PUNTING         NO         YDS         AVG         TB         I20         LG           AJ Cole         4         224         56.0         0         3         70           TOTAL         4         224         56.0         0         3         70           KICKOFF RETURNS         NO         YDS         AVG         TB         LG         TD           Kenyan Drake         2         35         17.5         20         0         0           TOTAL         2         35         17.5         20         0         0           PUNT RETURNS         NO         YDS         AVG         LG         TD           Hunter Renfrow         1         9         9.0         9         0           TOP DEFENSE         TOT         SOLO         AST         SCK         YDS         INT	Henry Ruggs III		51	17.0	0 29	
Jalen Richard         1         4         4.0         4         0           Willie Snead IV         1         3         3.0         3         0           TOTAL         22         206         9.4         29         0           PUNTING         NO         YDS         AVG         TB         I20         LG           AJ Cole         4         224         56.0         0         3         70           TOTAL         4         224         56.0         0         3         70           KICKOFF RETURNS         NO         YDS         AVG         TB         LG         TD           Kenyan Drake         2         35         17.5         20         0         0           TOTAL         2         35         17.5         20         0         0           PUNT RETURNS         NO         YDS         AVG         LG         TD           Hunter Renfrow         1         9         9.0         9         0           TOTAL         1         9         9.0         9         0           TOP DEFENSE         TOT         SOLO         AST         SCK         YDS         INT </td <td>Bryan Edwards</td> <td>_</td> <td>22</td> <td>11.0</td> <td>0 12</td> <td></td>	Bryan Edwards	_	22	11.0	0 12	
Willie Snead IV TOTAL         1         3         3.0         3         0           PUNTING         NO         YDS         AVG         TB         I20         LG           AJ Cole         4         224         56.0         0         3         70           TOTAL         4         224         56.0         0         3         70           KICKOFF RETURNS         NO         YDS         AVG         TB         LG         TD           Kenyan Drake         2         35         17.5         20         0         0           PUNT RETURNS         NO         YDS         AVG         LG         TD           Hunter Renfrow         1         9         9.0         9         0           TOTAL         1         9         9.0         9         0           TOTAL         1         9         9.0         9         0           TOP DEFENSE         TOT         SOLO         AST         SCK         YDS         INT           Denzel Perryman         13         10         3         0.0         0.0         0           Amik Robertson         7         5         2         0.0 <th< td=""><td>Zay Jones</td><td>1</td><td>6</td><td>6.0</td><td>0 6</td><td></td></th<>	Zay Jones	1	6	6.0	0 6	
TOTAL         22         206         9.4         29         0           PUNTING         NO         YDS         AVG         TB         I20         LG           AJ Cole         4         224         56.0         0         3         70           TOTAL         4         224         56.0         0         3         70           KICKOFF RETURNS         NO         YDS         AVG         TB         LG         TD           Kenyan Drake         2         35         17.5         20         0         0           TOTAL         2         35         17.5         20         0         0           PUNT RETURNS         NO         YDS         AVG         LG         TD           HUNTER RETURNS         NO         YDS         AVG         LG         TD           HUNTER RETURNS         NO         YDS         AVG         LG         TD           HUNTER RETURNS         NO         YDS         AVG         LG         TD           HUNTER RETURNS         NO         YDS         AVG         LG         TD           TOTAL         1         9         9.0         9         0	Jalen Richard	1	4	4.0	0 4	
PUNTING         NO         YDS         AVG         TB         I20         LG           AJ Cole         4         224         56.0         0         3         70           TOTAL         4         224         56.0         0         3         70           KICKOFF RETURNS         NO         YDS         AVG         TB         LG         TD           Kenyan Drake         2         35         17.5         20         0         0           TOTAL         2         35         17.5         20         0         0           PUNT RETURNS         NO         YDS         AVG         LG         TD           Hunter Renfrow         1         9         9.0         9         0           TOTAL         1         9         9.0         9         0           TOP DEFENSE         TOT         SOLO         AST         SCK         YDS         INT           Denzel Perryman         13         10         3         0.0         0.0         0           Amik Robertson         7         5         2         0.0         0.0         0           Gry Littleton         6         3         3 <td>Willie Snead IV</td> <td>1</td> <td>3</td> <td>3.0</td> <td>0 3</td> <td></td>	Willie Snead IV	1	3	3.0	0 3	
AU Cole 4 224 56.0 0 3 70 TOTAL 4 224 56.0 0 3 70  KICKOFF RETURNS NO YDS AVG TB LG TD Kenyan Drake 2 35 17.5 20 0  TOTAL 2 35 17.5 20 0  PUNT RETURNS NO YDS AVG LG TD Hunter Renfrow 1 9 9.0 9 0  TOTAL 1 9 9.0 9 0  TOTAL 1 9 9.0 9 0  TOTAL 1 9 9.0 0 0 0  TOP DEFENSE TOT SOLO AST SCK YDS INT Denzel Perryman 13 10 3 0.0 0.0 0  Amik Robertson 7 5 2 0.0 0.0 0  Cory Littleton 6 3 3 3 0.0 0.0 0.0	TOTAL	22	206	9.	4 29	0
AU Cole 4 224 56.0 0 3 70 TOTAL 4 224 56.0 0 3 70  KICKOFF RETURNS NO YDS AVG TB LG TD Kenyan Drake 2 35 17.5 20 0  TOTAL 2 35 17.5 20 0  PUNT RETURNS NO YDS AVG LG TD Hunter Renfrow 1 9 9.0 9 0  TOTAL 1 9 9.0 9 0  TOTAL 1 9 9.0 9 0  TOTAL 1 9 9.0 0 0  TOP DEFENSE TOT SOLO AST SCK YDS INT Denzel Perryman 13 10 3 0.0 0.0 0 Amik Robertson 7 5 2 0.0 0.0 0  Cory Littleton 6 3 3 0.0 0.0 0.0  FIELD GOALS FGM/FGA PERCENT RESULTS						
TOTAL   4   224   56.0   0   3   70		NO				-
KICKOFF RETURNS         NO         YDS         AVG         TB         LG         TD           Kenyan Drake         2         35         17.5         20         0           TOTAL         2         35         17.5         20         0           PUNT RETURNS         NO         YDS         AVG         LG         TD           Hunter Renfrow         1         9         9.0         9         0           TOTAL         1         9         9.0         9         0           TOP DEFENSE         TOT         SOLO         AST         SCK         YDS         INT           Denzel Perryman         13         10         3         0.0         0.0         0           Amik Robertson         7         5         2         0.0         0.0         0           Cory Littleton         6         3         3         0.0         0.0         0           FIELD GOALS         FGM/FGA         PERCENT         RESULTS						
Kenyan Drake         2         35         17.5         20         0           TOTAL         2         35         17.5         20         0           PUNT RETURNS         NO         YDS         AVG         LG         TD           Hunter Renfrow         1         9         9.0         9         0           TOTAL         1         9         9.0         9         0           TOP DEFENSE         TOT         SOLO         AST         SCK         YDS         INT           Denzel Perryman         13         10         3         0.0         0.0         0           Amik Robertson         7         5         2         0.0         0.0         0           Cory Littleton         6         3         3         0.0         0.0         0           FIELD GOALS         FGM/FGA         PERCENT         RESULTS	TOTAL	4	224	56.0	0	3 70
Kenyan Drake         2         35         17.5         20         0           TOTAL         2         35         17.5         20         0           PUNT RETURNS         NO         YDS         AVG         LG         TD           Hunter Renfrow         1         9         9.0         9         0           TOTAL         1         9         9.0         9         0           TOP DEFENSE         TOT         SOLO         AST         SCK         YDS         INT           Denzel Perryman         13         10         3         0.0         0.0         0           Amik Robertson         7         5         2         0.0         0.0         0           Cory Littleton         6         3         3         0.0         0.0         0           FIELD GOALS         FGM/FGA         PERCENT         RESULTS						
TOTAL         2         35         17.5         20         0           PUNT RETURNS         NO         YDS         AVG         LG         TD           Hunter Renfrow         1         9         9.0         9         0           TOTAL         1         9         9.0         9         0           TOP DEFENSE         TOT         SOLO         AST         SCK         YDS         INT           Denzel Perryman         13         10         3         0.0         0.0         0           Amik Robertson         7         5         2         0.0         0.0         0           Cory Littleton         6         3         3         0.0         0.0         0           FIELD GOALS         FGM/FGA         PERCENT         RESULTS			-			-
PUNT RETURNS         NO         YDS         AVG         LG         TD           Hunter Renfrow         1         9         9.0         9         0           TOTAL         1         9         9.0         9         0           TOP DEFENSE         TOT         SOLO         AST         SCK         YDS         INT           Denzel Perryman         13         10         3         0.0         0.0         0           Amik Robertson         7         5         2         0.0         0.0         0           Cory Littleton         6         3         3         0.0         0.0         0           FIELD GOALS         FGM/FGA         PERCENT         RESULTS						
Hunter Renfrow         1         9         9.0         9         0           TOTAL         1         9         9.0         9         0           TOP DEFENSE         TOT         SOLO         AST         SCK         YDS         INT           Denzel Perryman         13         10         3         0.0         0.0         0           Amik Robertson         7         5         2         0.0         0.0         0           Cory Littleton         6         3         3         0.0         0.0         0           FIELD GOALS         FGM/FGA         PERCENT         RESULTS	TOTAL	2	35	17.5	20	0
Hunter Renfrow         1         9         9.0         9         0           TOTAL         1         9         9.0         9         0           TOP DEFENSE         TOT         SOLO         AST         SCK         YDS         INT           Denzel Perryman         13         10         3         0.0         0.0         0           Amik Robertson         7         5         2         0.0         0.0         0           Cory Littleton         6         3         3         0.0         0.0         0           FIELD GOALS         FGM/FGA         PERCENT         RESULTS			VDO			
TOTAL         1         9         9.0         9         0           TOP DEFENSE         TOT         SOLO         AST         SCK         YDS         INT           Denzel Perryman         13         10         3         0.0         0.0         0           Amik Robertson         7         5         2         0.0         0.0         0           Cory Littleton         6         3         3         0.0         0.0         0           FIELD GOALS         FGM/FGA         PERCENT         RESULTS						
TOP DEFENSE         TOT         SOLO         AST         SCK         YDS         INT           Denzel Perryman         13         10         3         0.0         0.0         0           Amik Robertson         7         5         2         0.0         0.0         0           Cory Littleton         6         3         3         0.0         0.0         0           FIELD GOALS         FGM/FGA         PERCENT         RESULTS						
Denzel Perryman         13         10         3         0.0         0.0         0           Amik Robertson         7         5         2         0.0         0.0         0           Cory Littleton         6         3         3         0.0         0.0         0           FIELD GOALS         FGM/FGA         PERCENT         RESULTS	IOIAL	1	9	9.0	0 9	0
Denzel Perryman         13         10         3         0.0         0.0         0           Amik Robertson         7         5         2         0.0         0.0         0           Cory Littleton         6         3         3         0.0         0.0         0           FIELD GOALS         FGM/FGA         PERCENT         RESULTS	TOP DEFENSE	TOT	5010	ACT	CCV VI	oc INIT
Amik Robertson         7         5         2         0.0         0.0         0           Cory Littleton         6         3         3         0.0         0.0         0           FIELD GOALS         FGM/FGA         PERCENT         RESULTS		-				-
Cory Littleton         6         3         3         0.0         0.0         0           FIELD GOALS         FGM/FGA         PERCENT         RESULTS						
FIELD GOALS FGM/FGA PERCENT RESULTS						
,	Cory Littleton	б	3	3	0.0	.0 0
,	FIFID GOALS	FG	M/FGA	PFR	FNT	RESULTS
Daniel Carlson 1-1 100.0 31G		10	•		-	

FIELD GOALS	FGM/FGA	PERCENT	RESULTS
Daniel Carlson	1-1	100.0	31G
TOTAL	1-1	100.0	

Khalil Mack [1.0/8.0], Tashaun Gipson Sr. [1.0/2.0], Trevis Gipson [1.0/8.0]

Yannick Ngakoue [2.0/10.0]

Team Statistics	Bears	Raiders
First Downs	19	16
3rd-Down Eff. (Made/Att/Pct)	6/13/46%	5/14/36%
4th-Down Eff. (Made/Att/Pct)	0/0/0%	1/3/33%
Total Net Yards	252	259
Total Plays	60	60
Yards Per Play	4.2	4.3
Rushes/Net Yards	37/143	22/71
Net Passing	109	188
Pass Attempts/Completions	21/13	35/22
Had Intercepted	0	1
Sacked/Yards Lost	2/10	3/18
Punts/Average	5/46.8	4/56.0
Penalties/Yards	8/70	10/82
Fumbles/Lost	1/0	0/0
Possession Time	32:02	27:58



### WEEK 6 Las Vegas Raiders 34, Denver Broncos 24 76,854 🗑 Empower Field at Mile High 🗑 Oct 17, 2021



Las Vegas Raiders ...... 10 14 3 Denver Broncos ...... 7 14 24

SC	DI	NG	DDI	VES

TEAM	QTR	TIME	SCORING PLAY	LV	DEN
Raiders	1	11:54	H.Ruggs 48 yd. pass from D.Carr (D.Carlson kick) (6-75, 3:06)	7	0
Broncos	1	06:49	T.Patrick 23 yd. pass from T.Bridgewater (B.McManus kick) (8-84, 5:05)	7	7
Raiders	1	02:40	D.Carlson 50 yd. Field Goal (8-43, 4:09)	10	7
Raiders	2	00:30	K.Drake 31 yd. pass from D.Carr (D.Carlson kick) (5-82, 0:31)	17	7
Raiders	3	11:27	K.Drake 18 yd. run (D.Carlson kick) (4-56, 1:53)	24	7
Broncos	3	06:38	B.McManus 32 yd. Field Goal (9-64, 4:49)	24	10
Raiders	3	00:07	J.Jacobs 3 yd. run (D.Carlson kick) (5-42, 2:12)	31	10
Broncos	4	11:16	C.Sutton 12 yd. pass from T.Bridgewater (B.McManus kick) (12-75, 3:51)	31	17
Raiders	4	07:57	D.Carlson 30 yd. Field Goal (7-64, 3:19)	34	17
Broncos	4	01:12	N.Fant 4 yd. pass from T.Bridgewater (B.McManus kick) (8-86, 2:51)	34	24

Maidela	07.57	D.Carison	1 30 yu. 1 le	iu doai (7	-04, 3.13)	
Broncos 4	01:12	N.Fant 4	yd. pass fro	om T.Bridg	gewater (B.I	McManus kicl
		LAS VEGAS RA	AIDERS			
PASSING	ATT	CP YDS	SK/YD	TD	LG IN	NT RTG
Derek Carr	27	18 341	2/1	2	51	0 134.4
TOTAL	27	18 341	2/1	2	51	0 134.4
RUSHING	AT	T YD	c	AVG	LG	TD
Josh Jacobs			3	3.3	6	1
Kenyan Drake			4	8.5	18t	1
Jalen Richard			0	0.0	0	0
Derek Carr		_	1	-0.5	0	0
TOTAL	2	_	6	-0.5 <b>3.7</b>	18T	2
IOIAL	-	.5	0	3.7	101	-
RECEIVING	N	O YD	S	AVG	LG	TD
Darren Waller		5 5		11.8	33	0
Henry Ruggs III		3 9	7	32.3	48t	1
Hunter Renfrow		3 3	6	12.0	25	0
Bryan Edwards		2 6	7	33.5	51	0
Kenyan Drake		2 3	9	19.5	31t	1
Josh Jacobs		1 2	9	29.0	29	0
Foster Moreau		1 1	1	11.0	11	0
Jalen Richard		1	3	3.0	3	0
TOTAL	1	8 34	1	18.9	51	2
PUNTING	NO	YDS	AVG	TI	3 12	.0 LG
AJ Cole	4	228	57.0			2 71
TOTAL	4	228	57.0			2 71
	•		37.10			_ /-
KICKOFF RETURNS	N	O YD	S	AVG	LG	TD
		No Kickoff Re	eturns			
PUNT RETURNS	N	D YD	ic .	AVG	LG	TD
Hunter Renfrow			5	5.0	5	0
TOTAL			5	5.0	5	0
		-		3.0		
TOP DEFENSE	тот	SOLO	AST	SCI	( YD	S INT
Denzel Perryman	12	6	6	0.0		
Cory Littleton	11	7	4	0.5		
Nate Hobbs	10	6	4	0.0	0.	0 0
FIELD GOALS		GM/FGA	pen	CENT		RESULTS
Daniel Carlson		2-3	PER	66.7	FO	3, 43RU, 30G
Total		2-3		66.7	500	J, 45NU, 5UU

Teddy Bridgewater			DEN	IVER BRON	cos				
RUSHING	PASSING	ATT	СР	YDS	SK/YD	TD	LG	INT	RTG
RUSHING	Teddy Bridgewater	49	35	334	5/25	3	26	3	84.9
Javonte Williams	TOTAL	49	35	334	5/25	3	26	3	84.9
Javonte Williams									
Melvin Gordon III         10         50         5.0         10         0           Teddy Bridgewater         2         9         4.5         5         6           TOTAL         23         112         4.9         30         0           RECEIVING         NO         YDS         AVG         LG         TE           Noah Fant         9         97         10.8         26         3           Courtland Sutton         8         94         11.8         18         1           Kendall Hinton         5         37         7.4         12         0           Tim Patrick         3         42         14.0         23t         1           Eric Saubert         3         23         7.7         11         0           Melvin Gordon III         3         23         7.7         11         0           Jayonte Williams         3         15         5.0         10         0           Mike Boone         1         3         3.30         3         0           TOTAL         35         334         9.5         26         3           PUNTING         NO         YDS <t< td=""><td></td><td></td><td>ATT</td><td>-</td><td></td><td>AVG</td><td></td><td>LG</td><td>TD</td></t<>			ATT	-		AVG		LG	TD
Teddy Bridgewater TOTAL         2         9         4.5         5         6           TOTAL         23         112         4.9         30         6           RECEIVING         NO         YDS         AVG         LG         TE           Noah Fant         9         97         10.8         26         1           Courtland Sutton         8         94         11.8         18           Kendall Hinton         5         37         7.4         12         0           Tim Patrick         3         42         14.0         23t         1           Eric Saubert         3         23         7.7         11         0           Melvin Gordon III         3         23         7.7         11         0           Jayonte Williams         3         15         5.0         10         0           Mike Boone         1         3         3.0         3         0           TOTAL         35         334         9.5         26         3           PUNTING         NO         YDS         AVG         TB         I20         LG           Sam Martin         4         164         41.0 <th< td=""><td></td><td></td><td>11</td><td>53</td><td></td><td></td><td></td><td>30</td><td>0</td></th<>			11	53				30	0
RECEIVING				50		5.0		10	0
RECEIVING	, 0		_	_				-	0
Noah Fant	TOTAL		23	112		4.9		30	0
Noah Fant									
Courtland Sutton         8         94         11.8         18         1           Kendall Hinton         5         37         7.4         12         0           Tim Patrick         3         42         14.0         23t         1           Eric Saubert         3         23         7.7         11         0           Melvin Gordon III         3         23         7.7         11         0           Mike Boone         1         3         3.0         3         0           Mike Boone         1         3         3.0         3         0           TOTAL         35         334         9.5         26         3           PUNTING         NO         YDS         AVG         TB         120         LC           Sam Martin         4         164         41.0         0         2         47           TOTAL         4         164         41.0         0         2         47           KICKOFF RETURNS         NO         YDS         AVG         TB         LG         TE           Diontae Spencer         4         66         16.5         23         0           TOTAL	RECEIVING		NO	YDS		AVG		LG	TD
Kendall Hinton         5         37         7.4         12         0           Tim Patrick         3         42         14.0         23t         1           Eric Saubert         3         23         7.7         11         0           Melvin Gordon III         3         23         7.7         11         0           Javonte Williams         3         15         5.0         10         0           Mike Boone         1         3         3.0         3         0           TOTAL         35         334         9.5         26         3           PUNTING         NO         YDS         AVG         TB         120         LC           Sam Martin         4         164         41.0         0         2         47           TOTAL         4         164         41.0         0         2         47           KICKOFF RETURNS         NO         YDS         AVG         TB         LG         TE           Diontae Spencer         4         66         16.5         23         0           TOTAL         4         66         16.5         23         0           PUNT RETURNS	Noah Fant		9	97		10.8		26	1
Tim Patrick         3         42         14.0         23t         1           Eric Saubert         3         23         7.7         11         0           Melvin Gordon III         3         23         7.7         11         0           Javonte Williams         3         15         5.0         10         0           Mike Boone         1         3         3.0         3         0           TOTAL         35         334         9.5         26         3           PUNTING         NO         YDS         AVG         TB         120         LG           Sam Martin         4         164         41.0         0         2         47           TOTAL         4         164         41.0         0         2         47           KICKOFF RETURNS         NO         YDS         AVG         TB         LG         TE           Diontae Spencer         4         66         16.5         23         0           TOTAL         4         66         16.5         23         0           PUNT RETURNS         NO         YDS         AVG         LG         TE           NO Punt Returns <td>Courtland Sutton</td> <td></td> <td>8</td> <td>94</td> <td></td> <td>11.8</td> <td></td> <td>18</td> <td>1</td>	Courtland Sutton		8	94		11.8		18	1
Eric Saubert         3         23         7.7         11         0           Melvin Gordon III         3         23         7.7         11         0           Javonte Williams         3         15         5.0         10         0           Mike Boone         1         3         3.0         3         0           TOTAL         35         334         9.5         26         3           PUNTING         NO         YDS         AVG         TB         I20         LG           Sam Martin         4         164         41.0         0         2         47           TOTAL         4         164         41.0         0         2         47           KICKOFF RETURNS         NO         YDS         AVG         TB         LG         TE           Diontae Spencer         4         66         16.5         23         0         0           TOTAL         4         66         16.5         23         0         0           PUNT RETURNS         NO         YDS         AVG         LG         TE           NO Punt Returns         NO         YDS         AVG         LG         TE <td>Kendall Hinton</td> <td></td> <td>5</td> <td>37</td> <td></td> <td>7.4</td> <td></td> <td>12</td> <td>0</td>	Kendall Hinton		5	37		7.4		12	0
Melvin Gordon III         3         23         7.7         11         0           Javonte Williams         3         15         5.0         10         0           Mike Boone         1         3         3.0         3         0           TOTAL         35         334         9.5         26         3           PUNTING         NO         YDS         AVG         TB         120         LG           Sam Martin         4         164         41.0         0         2         47           TOTAL         4         164         41.0         0         2         47           KICKOFF RETURNS         NO         YDS         AVG         TB         LG         TE           Diontae Spencer         4         66         16.5         23         0         0           TOTAL         4         66         16.5         23         0         0           PUNT RETURNS         NO         YDS         AVG         LG         TE           No Punt Returns         No Punt Returns         No Punt Returns         No Road Returns         10         0         0         0	Tim Patrick		3	42		14.0	- 1	23t	1
Javonte Williams         3         15         5.0         10         0           Mike Boone         1         3         3.0         3         0           TOTAL         35         334         9.5         26         3           PUNTING         NO         YDS         AVG         TB         120         LG           Sam Martin         4         164         41.0         0         2         47           TOTAL         4         164         41.0         0         2         47           KICKOFF RETURNS         NO         YDS         AVG         TB         LG         TE           Diontae Spencer         4         66         16.5         23         0         0           TOTAL         4         66         16.5         23         0         0           PUNT RETURNS         NO         YDS         AVG         LG         TE           NO Punt Returns         NO	Eric Saubert		3	23		7.7		11	0
Mike Boone         1         3         3.0         3         0           TOTAL         35         334         9.5         26         3           PUNTING         NO         YDS         AVG         TB         I20         LG           Sam Martin         4         164         41.0         0         2         47           TOTAL         4         164         41.0         0         2         47           KICKOFF RETURNS         NO         YDS         AVG         TB         LG         TE           Diontae Spencer         4         66         16.5         23         0         O           TOTAL         4         66         16.5         23         0         O           PUNT RETURNS         NO         YDS         AVG         LG         TE           No Punt Returns         NO Punt Returns         NO Punt Returns         SCK         YDS         INT           Kareem Jackson         6         4         2         1.0         0.0         C           Ronald Darby         5         4         1         0.0         0.0         C	Melvin Gordon III		3	23		7.7		11	0
TOTAL   35   334   9.5   26   3	Javonte Williams		3	15		5.0		10	0
PUNTING         NO         YDS         AVG         TB         I20         LG           Sam Martin         4         164         41.0         0         2         47           TOTAL         4         164         41.0         0         2         47           KICKOFF RETURNS         NO         YDS         AVG         TB         LG         TE           Diontae Spencer         4         66         16.5         23         0         0           TOTAL         4         66         16.5         23         0         0           PUNT RETURNS         NO         YDS         AVG         LG         TE           NO Punt Returns         NO Punt Returns         NO Punt Returns         SCK         YDS         INT           Kareem Jackson         6         4         2         1.0         0.0         0           Ronald Darby         5         4         1         0.0         0.0         0	Mike Boone		1	3		3.0		3	0
Sam Martin         4         164         41.0         0         2         47           TOTAL         4         164         41.0         0         2         47           KICKOFF RETURNS         NO         YDS         AVG         TB         LG         TE           Diontae Spencer         4         66         16.5         23         0         0           TOTAL         4         66         16.5         23         0         0           PUNT RETURNS         NO         YDS         AVG         LG         TE           No Punt Returns         No Punt Returns         TOP DEFENSE         TOT         SOLO         AST         SCK         YDS         INT           Kareem Jackson         6         4         2         1.0         0.0         0           Ronald Darby         5         4         1         0.0         0.0         0	TOTAL		35	334		9.5		26	3
Sam Martin         4         164         41.0         0         2         47           TOTAL         4         164         41.0         0         2         47           KICKOFF RETURNS         NO         YDS         AVG         TB         LG         TE           Diontae Spencer         4         66         16.5         23         0         0           TOTAL         4         66         16.5         23         0         0           PUNT RETURNS         NO         YDS         AVG         LG         TE           No Punt Returns         No Punt Returns         TOP DEFENSE         TOT         SOLO         AST         SCK         YDS         INT           Kareem Jackson         6         4         2         1.0         0.0         0           Ronald Darby         5         4         1         0.0         0.0         0	PUNTING	NO	)	YDS	AVG	ТВ		120	LG
TOTAL			1	-		0		2	47
Diontae Spencer		4	1	164	41.0	0		2	47
Diontae Spencer									
TOTAL 4 66 16.5 23 0  PUNT RETURNS NO YDS AVG LG TE  No Punt Returns  TOP DEFENSE TOT SOLO AST SCK YDS INT  Kareem Jackson 6 4 2 1.0 0.0 (  Ronald Darby 5 4 1 0.0 0.0 (	KICKOFF RETURNS	NO	)	YDS	AVG	TE	3	LG	TD
PUNT RETURNS         NO         YDS         AVG         LG         TE           No Punt Returns           TOP DEFENSE         TOT         SOLO         AST         SCK         YDS         INT           Kareem Jackson         6         4         2         1.0         0.0         0           Ronald Darby         5         4         1         0.0         0.0         0	Diontae Spencer		4	66	16.5	23	1	0	
No Punt Returns           TOP DEFENSE         TOT         SOLO         AST         SCK         YDS         INT           Kareem Jackson         6         4         2         1.0         0.0         0           Ronald Darby         5         4         1         0.0         0.0         0	TOTAL		4	66	16.5	23	}	0	
No Punt Returns           TOP DEFENSE         TOT         SOLO         AST         SCK         YDS         INT           Kareem Jackson         6         4         2         1.0         0.0         0           Ronald Darby         5         4         1         0.0         0.0         0									
TOP DEFENSE         TOT         SOLO         AST         SCK         YDS         INT           Kareem Jackson         6         4         2         1.0         0.0         0           Ronald Darby         5         4         1         0.0         0.0         0	PUNT RETURNS					AVG		LG	TD
Kareem Jackson         6         4         2         1.0         0.0         0           Ronald Darby         5         4         1         0.0         0.0         0			No	Punt Retu	rns				
Ronald Darby 5 4 1 0.0 0.0	TOP DEFENSE	TO <sup>*</sup>	Г	SOLO	AST	SCK		YDS	INT
				4	2	1.0		0.0	0
Alexander Johnson 4 2 2 0.0 0.0 0	•			-	_	0.0		0.0	0
	Alexander Johnson		1	2	2	0.0		0.0	0

1-1 1-1

PERCENT

100.0

Cory Littleton [0.5/0.5], Maxx Crosby [3.0/15.5], Quinton Jefferson [1.0/7.5], Damion Square [0.5/1.5]

FIELD GOALS

Brandon McManus

Kareem Jackson [1.0/0.0], Bryce Callahan [1.0/1.0]

Team Statistics	Raiders	<b>Broncos</b>
First Downs	16	25
3rd-Down Eff. (Made/Att/Pct)	4/11/36%	5/14/36%
4th-Down Eff. (Made/Att/Pct)	0/0/0%	1/3/33%
Total Net Yards	426	421
Total Plays	52	77
Yards Per Play	8.2	5.5
Rushes/Net Yards	23/86	23/112
Net Passing	340	309
Pass Attempts/Completions	27/18	49/35
Had Intercepted	0	3
Sacked/Yards Lost	2/1	5/25
Punts/Average	4/57.0	4/41.0
Penalties/Yards	6/54	6/53
Fumbles/Lost	1/0	1/1
Possession Time	25:27	34:33

RESULTS

32G



# **WEEK 7**Philadelphia Eagles 22, Las Vegas Raiders 33 62,000 ♥ Allegiant Stadium ♥ Oct 24, 2021



SCC	RING	DR	VES

TEAM	QTR	TIME	SCORING PLAY		PHI	LV
Eagles	1	11:01	K.Gainwell 13 yd. pass from J.Hurts (J.Elliott kick) (8-67, 3:59)		7	0
Raiders	2	11:14	F.Moreau 18 yd. pass from D.Carr (D.Carlson kick) (9-72, 4:40)		7	7
Raiders	2	01:38	J.Jacobs 8 yd. run (D.Carlson kick) (10-96, 4:26)		7	14
Raiders	2	00:02	D.Carlson 28 yd. Field Goal (7-19, 1:32)		7	17
Raiders	3	11:48	K.Drake 4 yd. run (D.Carlson kick) (6-41, 3:12)		7	24
Raiders	3	06:15	B.Edwards 1 yd. pass from D.Carr (kick failed, hlu) (7-50, 2:46)		7	30
Eagles	4	11:38	B.Scott 1 yd. run (J.Elliott kick) (8-59, 3:30)		14	30
Raiders	4	07:17	D.Carlson 39 yd. Field Goal (8-54, 4:21)		14	33
Eagles	4	03:50	J.Reagor 17 yd. pass from J.Hurts (J.Hurts-D.Goedert pass) (12-75, 3:27)		22	33
		PH	ILADELPHIA EAGLES	LAS VEGAS RAIDERS		

CP 18 18 ATT 13	YDS 236 236 YDS	SK/YD 2/13 2/13	TD 2 2	LG 27 27	INT 0 0	94.7 94.7 TD
18 ATT	236 YDS		2	27	0	94.7
ATT	YDS	2/13				
			AVG		e	TD
			AVG	1	G	TD
12					.u	ID
13	61		4.7	1	L6	0
6	30		5.0		9	0
7	24		3.4		5	1
5	20		4.0		7	0
1	0		0.0		0	0
32	135		4.2	1	16	1
	1	1 0	1 0	1 0 0.0	1 0 0.0	1 0 0.0 0

RECEIVING	NO	YDS	AVG	LG	TD
DeVonta Smith	5	61	12.2	20	C
Kenneth Gainwell	4	41	10.3	15	1
Dallas Goedert	3	70	23.3	25	C
Quez Watkins	2	37	18.5	27	C
Jalen Reagor	2	25	12.5	17t	1
Boston Scott	1	5	5.0	5	C
Miles Sanders	1	-3	-3.0	-3	C
TOTAL	18	236	13.1	27	2

PUNTING	NO	YDS	AVG	ТВ	120	LG
Arryn Siposs	3	143	47.7	0	1	52
TOTAL	3	143	47.0	0	1	52
KICKOFF RETURNS	NO	YDS		AVG	LG	TD
Jalen Reagor	2	49		24.5	26	0
TOTAL	2	49		24.5	26	0
PUNT RETURNS	NO	YDS		AVG	LG	TD
Jalen Reagor	1	6		6.0	6	0
TOTAL	1	6		6.0	6	0
TOP DEFENSE	TOT	SOLO	AST	SCK	YDS	INT
Marcus Epps	11	5	6	0.0	0.0	0
Alex Singleton	9	7	2	0.0	0.0	0
Rodney McLeod	8	5	3	0.0	0.0	0

FIELD GOALS	FGM/FGA	PERCENT	RESULTS
	No Field Goals		

2-75, 3:27)							22	33
		LAS	VEGAS RAII	DERS				
PASSING	ATT	СР	YDS	SK/YD	TD	LG	INT	RTG
Derek Carr	34	31	323	0/0	2	43	1	113.6
TOTAL	34	31	323	0/0	2	43	1	113.6
RUSHING		ATT	YDS		AVG		LG	TD
Kenyan Drake		14	69		4.9		12	1
Josh Jacobs		6	29		4.8		9	1
Jalen Richard		4	8		2.0		5	0
Henry Ruggs III		1	7		7.0		7	0
Marcus Mariota		1	4		4.0		4	0
Derek Carr		2	1		0.5		2	0
Alec Ingold		1	1		1.0		1	0
TOTAL		29	119		4.1		12	2
DECENTING.		NO	VDC		41/0		10	TD
RECEIVING		NO	YDS		AVG		LG	TD
Hunter Renfrow		7	58		8.3		16	0
Foster Moreau			60		10.0		21	0
Henry Ruggs III		4	24		6.0		10	1
Bryan Edwards Josh Jacobs		3	43 39		14.3 13.0		24 20	0
Jalen Richard		3	17		5.7		9	0
		3	10		3.3		9 7	0
Kenyan Drake Zay Jones		1	43		43.0		43	0
Alec Ingold		1	29		29.0		45 29	0
TOTAL		31	323		10.4		43	2
IOIAL		31	323		10.4		43	
PUNTING	NC	)	YDS	AVG		ТВ	120	LG
AJ Cole	- 2	2	94	47.0		0	1	59
TOTAL	2	2	94	47.0		0	1	59
KICKOFF RETURNS	NC		YDS	AVG		ТВ	LG	TD
	No	o Kicko	ff Returns					
PUNT RETURNS		NO	YDS		AVG		LG	TD
Hunter Renfrow		1	15		15.0		15	0
TOTAL		1	15		15.0		15	0
101112		_						
TOP DEFENSE	TO	Т	SOLO	AST	S	CK	YDS	INT
Brandon Facyson	8	8	7	1	(	0.0	0.0	0
Denzel Perryman	8	8	6	2	(	0.0	0.0	0
Cory Littleton	(	6	1	5	(	0.0	0.0	0

2-2 2-2 PERCENT

100.0 100.0 RESULTS

28G, 39G

SACKS

No Sacks

SACKS

FIELD GOALS

Daniel Carlson TOTAL

Yannick Ngakoue [2.0/13.0]

Team Statistics	Eagles	Raiders
First Downs	22	23
3rd-Down Eff. (Made/Att/Pct)	6/13/46%	3/9/33%
4th-Down Eff. (Made/Att/Pct)	2/3/67%	1/1/100%
Total Net Yards	358	442
Total Plays	68	63
Yards Per Play	5.3	7.0
Rushes/Net Yards	32/135	29/119
Net Passing	223	323
Pass Attempts/Completions	34/18	34/31
Had Intercepted	0	1
Sacked/Yards Lost	2/13	0/0
Punts/Average	3/47.7	2/47.0
Penalties/Yards	4/37	7/65
Fumbles/Lost	3/2	0/0
Possession Time	27:29	32:31



### WEEK 9 Las Vegas Raiders 16, New York Giants 23 74,512 ♥ MetLife Stadium ♥ Nov 7, 2021



SCODING	DDIVEC

TEAM	QTR	TIME	SCORING PLAY	LV	NYG
Giants	1	10:46	E.Engram 30 yd. pass from D.Jones (G.Gano kick) (7-75, 4:14)	0	7
Raiders	1	05:44	H.Renfrow 2 yd. pass from D.Carr (D.Carlson kick) (10-73, 5:02)	7	7
Raiders	2	14:48	D.Carlson 25 yd. Field Goal (6-24, 1:35)	10	7
Giants	2	03:24	G.Gano 35 yd. Field Goal (9-43, 5:14)	10	10
Raiders	2	00:06	D.Carlson 32 yd. Field Goal (10-56, 3:18)	13	10
Giants	3	13:28	X.McKinney 41 yd. interception return (G.Gano kick)	13	17
Raiders	3	05:20	D.Carlson 25 yd. Field Goal (15-85, 8:08)	16	17
Giants	4	14:07	G.Gano 32 yd. Field Goal (13-62, 6:13)	16	20
Giants	4	03:21	G.Gano 38 yd. Field Goal (6-30, 1:51)	16	23

Raiders	3	05:20		D.Carlson 25 yd. Field Goal (15-85, 8:08)								
Giants	4	14:07			eld Goal (1		)					
Giants	4	03:21	G.Gano	38 yd. Fi	eld Goal (6	-30, 1:51)						
LAS VEGAS RAIDERS												
PASSING	ATT	CP	YDS	SK/YD	TD	LG I	NT RTG					
Derek Carr	46	30	296	1/10	1	24	2 72.4					
TOTAL	46	30	296	1/10	1	24	2 72.4					
RUSHING		ATT	YDS		AVG	LG	TD					
Josh Jacobs		13	76		5.8	14	0					
Kenyan Drake		4	30		7.5	21	0					
Marcus Mariota		1	6		6.0	6	0					
Derek Carr		2	5		2.5	4	0					
TOTAL		20	117		5.9	21	0					
RECEIVING		NO	YDS		AVG	LG	TD					
Darren Waller		7	92		13.1	24	0					
Hunter Renfrow		7	49		7.0	20	1					
Kenyan Drake		6	70		11.7	22	0					
Josh Jacobs		4	19		4.8	8	0					
Alec Ingold		3	28	28 9.3		15	0					
Jalen Richard		2	18	9.0		10	0					
Zay Jones		1	20		20.0	20	0					
TOTAL		30	296		9.9	24	1					
PUNTING	1	NO	YDS	AVG	ТВ	12	0 LG					
AJ Cole		2	100	50.0	0		0 58					
TOTAL		2	100	50.0	0		0 58					
KICKOFF RETURNS		NO	YDS		AVG	LG	TD					
Jalen Richard		5	107		21.4	32	0					
TOTAL		5	107		21.4	32	0					
PUNT RETURNS		NO	YDS		AVG	LG	TD					
Hunter Renfrow		1	5		5.0	5	0					
TOTAL		1	5		5.0	5	0					
TOP DEFENSE	Т	ОТ	SOLO	AST	SCK	YD	S INT					
Denzel Perryman	-	10	7	3	0.0	0.0						
Johnathan Abram		8	6	2	0.0	0.0	-					
Brandon Facyson		7	4	3	0.0	0.0						
FIELD GOALS		FGM/F	GA	PERCEN	T		RESULTS					
Daniel Carlson			3-4	75.		25G, 32G	i, 25G, 25WL					
TOTAL		3	3-4	75.	0							

PASSING	ATT	СР	YDS	SK/YD	TD	LG	INT	RTG
Daniel Jones	20	15	110	2/6	1	30t	0	104.2
Kadarius Toney	0	0	0	1/6	0	0	0	0.0
TOTAL	20	15	110	3/12	1	30T	0	104.2
RUSHING		ATT	YD	S	AVG		LG	TD
Devontae Booker		21	9	9	4.7		20	0
Eli Penny		5	3	5	7.0		12	0
Daniel Jones		4	1	.7	4.3		8	0
Kadarius Toney		1	-	-2	-2.0		-2	0
TOTAL		31	14	9	4.8		20	0
RECEIVING		NO	YDS		AVG		LG	TD
Kyle Rudolph		4	20		5.0		9	0
Evan Engram		3	38	3	12.7		30t	1
Devontae Booker		3	23	3	7.7		12	0
Kenny Golladay		2	28	3	14.0	14		0
Eli Penny		2	-8		-4.0	) -1		0
Kadarius Toney		1	9		9.0	9		0
TOTAL		15	110	)	7.3	30T		1
PUNTING	N	0	YDS	AVG		ТВ	120	LG
Riley Dixon		3	146	48.7		0	3	58
TOTAL		3	146	48.0		0	3	58
KICKOFF RETURNS	N		YDS	AVG		ТВ	LG	TD
Pharoh Cooper		3	45	15.0		18	0	
TOTAL		3	45	15.0		18	0	
PUNT RETURNS		NO	YD	S	AVG		LG	TD
Pharoh Cooper		2	2	6	13.0		14	0
TOTAL		2	2	-	13.0		14	0
TOP DEFENSE	TO	T	SOLO	AST	S	CK	YDS	INT
Logan Ryan		9	6	3		0.0	0.0	0
Tae Crowder		9	5	4	(	0.0	0.0	0
Xavier McKinney		7	4	3	(	0.0	0.0	2

3-3

PERCENT

100.0 100.0

NEW YORK GIANTS

SACKS

Nate Hobbs [1.0/6.0], Yannick Ngakoue [2.0/6.0]

Quincy Roche [1.0/10.0]

FIELD GOALS

Graham Gano TOTAL

Team Statistics	Raiders	Giants
First Downs	24	16
3rd-Down Eff. (Made/Att/Pct)	4/12/33%	6/12/50%
4th-Down Eff. (Made/Att/Pct)	1/1/100%	0/0/0%
Total Net Yards	403	247
Total Plays	67	54
Yards Per Play	6.0	4.6
Rushes/Net Yards	20/117	31/149
Net Passing	286	98
Pass Attempts/Completions	46/30	20/15
Had Intercepted	2	0
Sacked/Yards Lost	1/10	3/12
Punts/Average	2/50.0	3/48.7
Penalties/Yards	6/65	4/35
Fumbles/Lost	2/1	1/1
Possession Time	29:49	30:11

**RESULTS** 

35G, 32G, 38G



#### WEEK 10 Kansas City Chiefs 41, Las Vegas Raiders 14 62,125 V Allegiant Stadium Nov 14, 2021



SC	DRIN	G D	RIV	E5
				_

TEAM	QTR	TIME	SCORING PLAY	KC	LV
Chiefs	1	02:51	T.Hill 8 yd. pass from P.Mahomes (H.Butker kick) (11-89, 5:45)	7	0
Raiders	2	12:57	H.Renfrow 6 yd. pass from D.Carr (D.Carlson kick) (5-50, 2:33)	7	7
Chiefs	2	08:24	H.Butker 40 yd. Field Goal (9-53, 4:33)	10	7
Chiefs	2	01:39	T.Hill 1 yd. pass from P.Mahomes (H.Butker kick) (10-58, 4:19)	17	7
Raiders	3	12:08	B.Edwards 37 yd. pass from D.Carr (D.Carlson kick) (5-75, 2:52)	17	14
Chiefs	3	07:09	N.Gray 1 yd. pass from P.Mahomes (H.Butker kick) (13-82, 4:59)	24	14
Chiefs	3	00:57	H.Butker 35 yd. Field Goal (8-56, 4:37)	27	14
Chiefs	4	13:11	Da.Williams 38 yd. pass from P.Mahomes (H.Butker kick) (7-56, 1:59)	34	14
Chiefs	4	07:39	B.Pringle 22 yd. pass from P.Mahomes (H.Butker kick) (7-80, 4:09)	40	14

RANSAS CITY CHIEFS										
PASSING	ATT	СР	YDS	SK/YD	TD	LG	INT	RTG		
Patrick Mahomes	50	35	406	0/0	5	38t	0	127.6		
Tommy Townsend	1	1	16	0/0	0	16	0	118.8		
TOTAL	51	36	422	0/0	5	38T	0	128.1		
RUSHING		ΔΤΤ	VΓ	25	AVG		IG	TD		

			TLUAU IL	AIDERO				
PASSING	ATT	СР	YDS	SK/YD	TD	LG	INT	RTG
Derek Carr	35	25	261	2/12	2	38	1	99.8
TOTAL	35	25	261	2/12	2	38	1	99.8

RUSHING	ATT	YDS	AVG	LG	TD
Darrel Williams	11	43	3.9	21	0
Jerick McKinnon	3	26	8.7	18	0
Derrick Gore	6	19	3.2	5	0
Blake Bell	1	3	3.0	3	0
Mecole Hardman	1	3	3.0	3	0
Tyreek Hill	1	2	2.0	2	0
Chad Henne	2	-2	-1.0	-1	0
TOTAL	25	94	3.8	21	0
DECENTING	NO	VDC	41/0		

RUSHING	ATT	YDS	AVG	LG	TD
Derek Carr	3	18	6.0	9	0
Josh Jacobs	7	16	2.3	5	0
Kenyan Drake	4	16	4.0	12	0
TOTAL	14	50	3.6	12	0

25	94	3.8	21	0
NO	YDS	AVG	LG	TD
9	101	11.2	38t	1
8	119	14.9	30	0
7	83	11.9	32	2
4	46	11.5	22t	1
3	23	7.7	13	0
2	27	13.5	27	0
1	16	16.0	16	0
1	6	6.0	6	0
1	1	1.0	1t	1
36	422	11.7	38T	5
NO	YDS	AVG	TB 12	0 LG
	NO 9 8 7 4 3 2 1 1 1 36	NO YDS 9 101 8 119 7 83 4 46 3 23 2 27 1 16 1 6 1 1 36 422	NO YDS AVG 9 101 11.2 8 119 14.9 7 83 11.9 4 46 11.5 3 23 7.7 2 27 13.5 1 16 16.0 1 6 6.0 1 1 1 1.0 36 422 11.7	NO         YDS         AVG         LG           9         101         11.2         38t           8         119         14.9         30           7         83         11.9         32           4         46         11.5         22t           3         23         7.7         13           2         27         13.5         27           1         16         16.0         16           1         6         6.0         6           1         1         1.0         1t           36         422         11.7         38T

RECEIVING	NO	YDS	AVG	LG	TD
Hunter Renfrow	7	46	6.6	15	1
Josh Jacobs	5	20	4.0	12	C
Darren Waller	4	24	6.0	11	C
Bryan Edwards	3	88	29.3	37t	1
Kenyan Drake	2	15	7.5	9	C
DeSean Jackson	1	38	38.0	38	C
Zay Jones	1	22	22.0	22	C
Alec Ingold	1	5	5.0	5	C
Jalen Richard	1	3	3.0	3	C
TOTAL	25	261	10.4	38	2

PUNTING	NO	YDS	AVG	TB	120	LC
Tommy Townsend	1	42	42.0	0	0	42
TOTAL	1	42	42.0	0	0	42
KICKOFF RETURNS	NO	YDS	A۱	/G	LG	TE
Byron Pringle	2	34	17	7.0	20	(
TOTAL	2	34	17	7.0	20	(
PUNT RETURNS	NO	YDS	A۱	/G	LG	TE
Mike Hughes	2	46	23	3.0	37	(
TOTAL	-	4.0	20		27	

140	103	710	10	120	_
5	250	50.0	1	1	6
5	250	50.0	1	1	6
NO	YDS	AVG	ТВ	LG	Т
3	60	20.0	23	0	
1	19	19.0	19	0	
4	79	19.8	23	0	
NO	YDS	Д	VG	LG	Т
	5 5 NO 3 1 4	5 250 5 250 NO YDS 3 60 1 19 4 79	5     250     50.0       5     250     50.0       NO     YDS     AVG       3     60     20.0       1     19     19.0       4     79     19.8	5     250     50.0     1       5     250     50.0     1       NO     YDS     AVG     TB       3     60     20.0     23       1     19     19.0     19       4     79     19.8     23	5     250     50.0     1     1       5     250     50.0     1     1       NO     YDS     AVG     TB     LG       3     60     20.0     23     0       1     19     19.0     19     0       4     79     19.8     23     0

PUNT RETURNS	NO	YDS		AVG	LG	TD
Mike Hughes	2	46		23.0	37	0
TOTAL	2	46		23.0 37		0
TOP DEFENSE	TOT	SOLO	AST	SCK	YDS	INT
L'Jarius Sneed	6	5	1	0.0	0.0	0
Anthony Hitchens	5	1	4	0.0	0.0	0
Armani Watts	5	3	2	0.0	0.0	0
FIELD COALC	ECNA/ECA		DED	CENT		TCI II TC

TOT	SOLO	AST	SCK	YDS	INT
11	7	4	0.0	0.0	0
10	4	6	0.0	0.0	0
6	4	2	0.0	0.0	0
	11	11 7	11 7 4	11 7 4 0.0 10 4 6 0.0	11 7 4 0.0 0.0 10 4 6 0.0 0.0

No Punt Returns

FIELD GOALS	FGM/FGA	PERCENT	RESULTS
Harrison Butker	2-3	66.7	40G, 46WL, 35G
TOTAL	2-3	66.0	

FIELD GOALS FGM/FGA PERCENT RESULTS

NO Field Goals

Derrick Nnadi [1.0/5.0], Jarran Reed [1.0/7.0]

No Sacks

Team Statistics	Chiefs	Raiders
First Downs	29	15
3rd-Down Eff. (Made/Att/Pct)	9/15/60%	1/9/11%
4th-Down Eff. (Made/Att/Pct)	3/3/100%	1/2/50%
Total Net Yards	516	299
Total Plays	76	51
Yards Per Play	6.8	5.9
Rushes/Net Yards	25/94	14/50
Net Passing	422	249
Pass Attempts/Completions	51/36	35/25
Had Intercepted	0	1
Sacked/Yards Lost	0/0	2/12
Punts/Average	1/42.0	5/50.0
Penalties/Yards	4/34	9/68
Fumbles/Lost	2/1	1/1
Possession Time	35:26	24:34

RTG 90.8

31

20 19t



## WEEK 11 Cincinnati Bengals 32, Las Vegas Raiders 13 61,712 @ Allegiant Stadium @ Nov 21, 2021



Cincinnati Bengals ...... 3 3 Las Vegas Raiders ...... 3 0 13

SCORING DRIVES	
	å

1	QTR	TIME	SCORING PLAY	CIN	LV
rs	1	10:37	D.Carlson 26 yd. Field Goal (4-1, 1:23)	0	3
als	1	07:36	E.McPherson 54 yd. Field Goal (7-39, 3:01)	3	3
rs	2	11:06	D.Carlson 47 yd. Field Goal (8-32, 3:44)	3	6
als	2	04:15	J.Mixon 11 yd. run (E.McPherson kick) (12-72, 6:51)	10	6
als	3	06:04	E.McPherson 53 yd. Field Goal (9-50, 5:34)	13	6
als	4	13:17	E.McPherson 51 yd. Field Goal (10-46, 5:23)	16	6
rs	4	11:42	F.Moreau 19 yd. pass from D.Carr (D.Carlson kick) (3-75, 1:35)	16	13
als	4	05:03	J.Chase 6 yd. pass from J.Burrow (kick failed, wr) (12-62, 6:39)	22	13
als	4	03:51	J.Mixon 20 yd. run (E.McPherson kick) (2-27, 0:52)	29	13
als	4	01:04	E.McPherson 47 yd. Field Goal (4-2, 0:19)	32	13
rs als als	4 4 4 4	11:42 05:03 03:51	F.Moreau 19 yd. pass from D.Carr (D.Carlson kick) (3-75, 1:35) J.Chase 6 yd. pass from J.Burrow (kick failed, wr) (12-62, 6:39) J.Mixon 20 yd. run (E.McPherson kick) (2-27, 0:52)	16 22 29	

Bengals	4	03:51	l J.Mixoı	ո 20 yd. rւ	ın (E.Mc	Pherson	kick) (2-	27, 0:52)						
Bengals	4	01:04	E.McPl	nerson 47	yd. Field	d Goal (4	-2, 0:19)							
		CIN	ICINNATI BEN	GALS							LAS V	EGAS RAII	DERS	
PASSING	Į.	ATT CF	YDS	SK/YD	TD	LG	INT	RTG	PASSING	ATT	СР	YDS	SK/YD	TD
Joe Burrow		29 20	148	3/19	1	17	0	92.3	Derek Carr	27	19	215	2/9	1
TOTAL		29 20	148	3/19	1	17	0	92.3	TOTAL	27	19	215	2/9	1
RUSHING		ATT	YDS		AVG		LG	TD	RUSHING	А	TT	YDS		AVG
Joe Mixon		30	123		4.1	2	.0t	2	Josh Jacobs		9	37		4.1
Tyler Boyd		1	14		14.0		14	0	Kenyan Drake		5	23		4.6
Joe Burrow		3	11		3.7		6	0	Hunter Renfrow		1	5		5.0
Ja'Marr Chase		2	8		4.0		10	0	DeSean Jackson		1	4		4.0
Samaje Perine		2	3		1.5		2	0	Peyton Barber		1	3		3.0
TOTAL		38	159		4.2	2	0T	2	Bryan Edwards		1	0		0.0
									TOTAL		18	72		4.0
			VDO		****		_					V-0		****
RECEIVING		NO	YDS		AVG		.G	TD	RECEIVING	IN	0	YDS		AVG
Tyler Boyd		6	49		8.2		14	0	Darren Waller		7	116		16.6
Ja'Marr Chase		3	32		10.7	-	17	1	Josh Jacobs		5	24		4.8
Samaje Perine		3	18		6.0		9	-	Hunter Renfrow		4	30		7.5
Tee Higgins C.J. Uzomah		2	15 9		7.5 4.5		9	0	Zay Jones Foster Moreau		1	20 19		20.0 19.0
Mike D. Thomas		1	12				, 12	0			1			
Chris Evans		1	7		12.0	-	7	0	Kenyan Drake TOTAL		1 19	6 <b>215</b>		6.0 <b>11.3</b>
Drew Sample		1	3		7.0 3.0		3	0	TOTAL		LS	215		11.5
Stanley Morgan		1	3		3.0		3	0						
TOTAL		20	148		7.4		3 17	1						
IOIAL		20	140		7.4		L/	1						
PUNTING		NO	YDS	AVG	Т	В	120	LG	PUNTING	NO		YDS	AVG	
Kevin Huber		2	105	52.5		0	0	58	AJ Cole	4		186	46.5	
TOTAL		2	105	52.0	1	0	0	58	TOTAL	4		186	46.0	
KICKOFF RETURNS		NO	YDS		AVG	ı	.G	TD	KICKOFF RETURNS	NO		YDS	AVG	
Darius Phillips		2	57		28.5	3	32	0	Kenyan Drake	3		51	17.0	
TOTAL		2	57		28.5		32	0	TOTAL	3		51	17.0	

Kevin Huber	2	105	52.5	0	0	58
TOTAL	2	105	52.0	0	0	58
KICKOFF RETURNS	NO	YDS		AVG	LG	TD
Darius Phillips	2	57		28.5	32	0
TOTAL	2	57		28.5	32	0
PUNT RETURNS	NO	YDS		AVG	LG	TD
Darius Phillips	2	10		5.0	10	0
TOTAL	2	10		5.0	10	0
TOP DEFENSE	TOT	SOLO	AST	SCK	YDS	INT
Vonn Bell	6	5	1	0.0	0.0	0
Logan Wilson	5	3	2	0.0	0.0	0
Sam Hubbard	5	3	2	1.0	4.0	0

FIELD GOALS	FGM/FGA	PERCENT	RESULTS
Evan McPherson	4-4	100.0	54G, 53G, 51G, 47G
TOTAL	4-4	100.0	

SACKS		
Sam Hubbard [1.0/4.0], Trey Hendrickso	n [1.0/5.0]	

PUNTING	NO	YDS	AVG	TB	120	LG
AJ Cole	4	186	46.5	1	2	54
TOTAL	4	186	46.0	1	2	54
KICKOFF RETURNS	NO	YDS	AVG	TB	LG	TD
Kenyan Drake	3	51	17.0	24	0	
TOTAL	3	51	17.0	24	0	
PUNT RETURNS	NO	YDS		AVG	LG	TD
Hunter Renfrow	2	23		11.5	12	0
TOTAL	2	23		11.5		0
TOP DEFENSE	TOT	SOLO	AST	SCK	YDS	INT
Denzel Perryman	12	9	3	0.0	0.0	0
Johnathan Abram	12	6	6	0.0	0.0	0
Cory Littleton	9	3	6	0.0	0.0	0
FIELD GOALS	F	GM/FGA		PERCENT		RESULTS
Daniel Carlson		2-2		100.0		26G, 47G
TOTAL		2-2		100.0		

Yannick Ngakoue [1.0/1.0], Quinton Jefferson [1.0/8.0], Solomon Thomas [1.0/10.0]

Team Statistics	Bengals	Raiders
First Downs	23	13
3rd-Down Eff. (Made/Att/Pct)	8/16/50%	1/7/14%
4th-Down Eff. (Made/Att/Pct)	0/0/0%	0/0/0%
Total Net Yards	288	278
Total Plays	70	47
Yards Per Play	4.1	5.9
Rushes/Net Yards	38/159	18/72
Net Passing	129	206
Pass Attempts/Completions	29/20	27/19
Had Intercepted	0	1
Sacked/Yards Lost	3/19	2/9
Punts/Average	2/52.5	4/46.5
Penalties/Yards	1/5	7/77
Fumbles/Lost	3/1	2/1
Possession Time	37:20	22:40



### WEEK 12 Las Vegas Raiders 36, Dallas Cowboys 33 (OT) 93,483 ♥ AT®T Stadium ♥ Nov 25, 2021



							sco	RING DRIVES								
TEAM	QTR	TIME	SCORIN												LV	DAL
Raiders	1	11:45					arlson kick) (								7	0
Cowboys	1	07:38						d) (9-75, 4:07)							7	6
Raiders	1	01:33				on kick) (8-60									14	6
Raiders	2	08:46 00:25				l (13-74, 5:57									17 17	6
Cowboys	3	00:25		•	•	ein kick) (8-80									24	13 13
Raiders	3	07:13				rlson kick) (6									24	19
Cowboys	3	07:00					led) (0-0, 0:1	3)							27	19
Raiders	4	12:00				l (9-48, 3:32) al (8-78, 2:48									27	22
Cowboys Raiders	4	08:18				l (6-63, 3:42)									30	22
Cowboys	4	02:54						Schultz pass) (4-69, 0:47)							30	30
Raiders	4	01:52				l (5-37, 1:02)		3churtz pass) (4-05, 0.47)							33	30
Cowboys	4	00:19				al (10-48, 1:3									33	33
Raiders	OT	04:28				l (8-67, 4:12)									36	33
Haracis					icia coa	(0 07, 1112)										
DACCINIC			VEGAS RA		TD	10 11	UT DIC	DACCINIC	ATT		LLAS COWB		TD	1.0	INIT	DTC
PASSING Derek Carr		TT CP 39 24	<b>YDS</b> 373	<b>SK/YD</b> 3/7	TD 1	LG II 56t	NT RTG 0 101.8	PASSING Dak Prescott	<b>ATT</b> 47	<b>CP</b> 32	<b>YDS</b> 375	SK/YD 1/2	TD 2	<b>LG</b> 51	INT 0	<b>RTG</b> 106.2
TOTAL		39 24 39 24	373 373	3/7	1	56T	0 101.8		47	32	375	1/2	2	51	0	106.2
TOTAL		55 24	3/3	3//	1	201	0 101.0	IOIAL	4/	32	3/3	1/2	2	21	U	100.3
RUSHING		ATT	YD	ς	AVG	LG	TD	RUSHING	1	ATT	YDS		AVG		LG	TD
Josh Jacobs		22	8	-	4.0	21	1		•	10	36		3.6		12	0
Kenyan Drake		7	2		3.6	4	C			9	25		2.8		8	1
Derek Carr		2	2:	1	10.5	22	C			1	3		3.0		3	0
Marcus Mariota		2		4	2.0	3t	1			20	64		3.2		12	1
Zay Jones		1		4	4.0	4	C									
Hunter Renfrow		1	;	2	2.0	2	C									
TOTAL		35	14	3	4.1	22	2									
RECEIVING		NO	YDS		AVG	LG	TD	RECEIVING		NO	YDS		AVG		LG	TD
Hunter Renfrow		8	134		16.8	54	0			7	104		14.9		51	0
Zay Jones		5	59		11.8	35	0			6	53		8.8		15	0
DeSean Jackson		3	102		34.0	56t	1			6	24		4.0		12	0
Darren Waller		2	33		16.5	21	C			5	106		21.2		41	0
Josh Jacobs		2	25		12.5	17	C	p		4	32		8.0		13	0
Kenyan Drake		2	5		2.5	10	C	Dalton Schultz		3	46		15.3		32t	1
Bryan Edwards		1	12		12.0	12	C	Sean McKeon		1	10		10.0		10t	1
Foster Moreau		1	3		3.0	3	C	TOTAL		32	375		11.7		51	2
TOTAL		24	373	;	15.5	56T	1									
DUNTING		NO	VDC	AVC		TD 12	20 LG	DUNTING	NC		VDC	AVC		ГВ	120	1.0
PUNTING AJ Cole		5	YDS 243	<b>AVG</b> 48.6		TB 12 0	4 68		7		<b>YDS</b> 385	<b>AVG</b> 55.0		0	2	<b>LG</b> 60
TOTAL		5	243	48.0		0	4 68		7		385	55.0		0	2	60
			2.0	1010				101712	•		505	55.0			_	
KICKOFF RETURNS		NO	YDS	5	AVG	LG	TD	KICKOFF RETURNS	NO	)	YDS	AVG		ТВ	LG	TD
		No	Kickoff Ref	turns				Tony Pollard	3	3	129	43.0	1	00	1	
								TOTAL	3	}	129	43.0	1	00	1	
PUNT RETURNS		NO	YDS	\$	AVG	LG	TD	PUNT RETURNS		NO	YDS		AVG		LG	TD
Hunter Renfrow		3	34		11.3	21				2	16		8.0		14	0
TOTAL		3	34		11.3	21	0			2	16		8.0		14	0
TOP DEFENSE		TOT	SOLO	AST		CK YD			TOT		SOLO	AST	sc		YDS	INT
Johnathan Abram		10	7	3		.0 0.			13		6	7	0		0.0	0
Cory Littleton		9	5	4		.0 0.			9		5	4	0		0.0	0
Denzel Perryman		7	2	5	0	0.0	.0 0	Jourdan Lewis	6	5	6	0	1	.0	0.0	0
FIELD GOALS		FGM/FG	۸	PERCENT			RESULTS	FIELD GOALS		FGM/I	EGA	DEF	RCENT			RESULTS
Daniel Carlson		5-		100.0		226 466 2	0G, 56G, 29G	Greg Zuerlein			2-3	PER	66.7			29G, 45G
TOTAL		5.		100.0		220, 400, 3	00, 300, 290	TOTAL			2-3		66.0		JJLU, 2	.50, 450

Jourdan Lewis [1.0/0.0], Micah Parsons [1.0/7.0], Tarell Basham [1.0/0.0]

Team Statistics	Raiders	Cowboys
First Downs	28	23
3rd-Down Eff. (Made/Att/Pct)	3/13/23%	3/13/23%
4th-Down Eff. (Made/Att/Pct)	0/0/0%	0/0/0%
Total Net Yards	509	437
Total Plays	77	68
Yards Per Play	6.6	6.4
Rushes/Net Yards	35/143	20/64
Net Passing	366	373
Pass Attempts/Completions	39/24	47/32
Had Intercepted	0	0
Sacked/Yards Lost	3/7	1/2
Punts/Average	5/48.6	7/55.0
Penalties/Yards	14/110	14/166
Fumbles/Lost	1/0	0/0
Desension Time	20.02	26.20

SACKS

Yannick Ngakoue [1.0/2.0]



# **WEEK 13**Washington Football Team 17, Las Vegas Raiders 15 61,607 ♥ Allegiant Stadium ♥ Dec 5, 2021



Washington Football Team ....... 7 0 0 10 - 17 Las Vegas Raiders ...... 0 3 3 9 - 15

						SCOP	ING DRIVES								
TEAM	QTR	TIME SC	ORING P	LAY			THE PRIVE							WAS	LV
Washington	1	09:39 L.	Thomas 7	yd. pass f	from T.Heinic	ke (B.Johnso	on kick) (9-75, 5:21)							7	0
Raiders	2				d Goal (10-46									7	3
Raiders	3				d Goal (8-71,									7	6
Washington	4			•	• •	•	n kick) (9-75, 6:24)							14	6
Raiders	4				ass failed) (5-7		- , , - , - ,							14	12
Raiders	4				d Goal (8-43,									14	15
Washington	4				ld Goal (8-44,									17	15
washington	-				iu doai (6-44,	1.43)									10
PASSING	ATT C	NGTON FOOTB P YDS	SK/YD	TD	LG INT	RTG	PASSING	ATT	CP CP	YDS	SK/YD	TD	LG	INT	RTG
Taylor Heinicke	30 2		1/10	2	35 1	101.5	Derek Carr	38	28	249	2/15	0	34	0	90.8
TOTAL	30 2		1/10	2	35 1	101.5	TOTAL	38	28	249	2/15	0	34	0	90.8
TOTAL	30 2.	3 190	1/10	2	33 1	101.5	IOIAL	30	20	243	2/13	U	34	U	30.0
RUSHING	ATT	YDS		AVG	LG	TD	RUSHING	A <sup>-</sup>	П	YDS		AVG	LG		TD
Antonio Gibson	23	88		3.8	22	0	Josh Jacobs		13	52		4.0	15		1
Wendell Smallwood	1	13		13.0	13	0	Derek Carr		2	24		12.0	17		0
Taylor Heinicke	3	10		3.3	7	0	Kenyan Drake		1	0		0.0	0		0
Jaret Patterson	1	2		2.0	2	0	TOTAL	1	16	76		4.8	17		1
Curtis Samuel	2	-1		-0.5	3	0									
TOTAL	30	112		3.7	22	0									
RECEIVING	NO	YDS		AVG	LG	TD	RECEIVING	N	-	YDS		AVG	LG		TD
Antonio Gibson	5	23		4.6	10	1	Hunter Renfrow		9	102		11.3	28		0
Adam Humphries	4	38		9.5	12	0	Josh Jacobs		9	38		4.2	10		0
Logan Thomas	3	48		16.0	35	1	Bryan Edwards		3	30		10.0	18		0
John Bates	3	42		14.0	23	0	Zay Jones		3	21		7.0	13		0
Terry McLaurin	3	22		7.3	13	0	Foster Moreau		1	34		34.0	34		0
Wendell Smallwood	2	12		6.0	7	0	DeSean Jackson		1	14		14.0	14		0
DeAndre Carter	1	6		6.0	6	0	Kenyan Drake		1	8		8.0	8		0
Dyami Brown	1	6		6.0	6	0	Peyton Barber		1	2		2.0	2		0
Curtis Samuel	1	-1		-1.0	-1	0	TOTAL	2	8	249		8.9	34		0
TOTAL	23	196		8.5	35	2									
PUNTING	NO	YDS	AVG	ТВ	3 120	LG	PUNTING	NO		YDS	AVG	ТВ	12	0	LG
Tress Way	4	197	49.3	1	-	54	AJ Cole	4		202	50.5	0	14	2	67
TOTAL	4	197	49.0	1		54	TOTAL	4		202	50.0	0		2	67
TOTAL	-	137	43.0	-		34	IOIAL	-		202	30.0			_	07
KICKOFF RETURNS	NO	YDS		AVG	LG	TD	KICKOFF RETURNS	NO		YDS	AVG	ТВ	L	G	TD
DeAndre Carter	1	18		18.0	18	0	Kenyan Drake	1		19	19.0	19		0	
TOTAL	1	18		18.0	18	0	Peyton Barber	1		24	24.0	24		0	
							TOTAL	2		43	21.5	24		0	
DUNT DETUDNIC	NO	VDC		41/0	10	TD	DUBLIT DETUDALS		•	VDC		11/0	10		TD
PUNT RETURNS	NO	YDS		AVG	LG	TD	PUNT RETURNS	N		YDS		AVG	LG		TD
DeAndre Carter	2	29		14.5	16	0	Hunter Renfrow		1	6		6.0	6		0
TOTAL	2	29		14.5	16	0	TOTAL		1	6		6.0	6		0
TOP DEFENSE	TOT	SOLO	AST	SCK	YDS	INT	TOP DEFENSE	тот		SOLO	AST	SCK	YE	S	INT
Cole Holcomb	10	7	3	0.0	-	0	Denzel Perryman	12		9	3	0.0	0	-	0
Kendall Fuller	8	8	0	0.0		0	Divine Deablo	10		7	3	0.0	0		0
Jamin Davis	6	5	1	0.0		0	Nate Hobbs	9		4	5	0.0	0		1
Juliili Davis	0	3		0.0	0.0	U	Nate Hobbs	3		7	3	0.0	- 0		
FIELD GOALS	F	GM/FGA		PERCENT		RESULTS	FIELD GOALS		FGM/F	FGA	PER	CENT		RE	SULTS
Brian Johnson		1-1		100.0		48G	Daniel Carlson			3-3		100.0	5	2G, 380	
TOTAL		1-1		100.0			TOTAL			3-3		100.0		2, 20	, , ,

 James Smith-Williams [0.5/4.0], Jonathan Allen [0.5/4.0], Matt Ioannidis [1.0/7.0]
 Malcolm Koonce [1.0/10.0]

 Team Statistics
 Washington
 Raiders

 First Downs
 23
 22

ream Statistics	wasnington	Kaiders
First Downs	23	22
3rd-Down Eff. (Made/Att/Pct)	7/13/54%	2/8/25%
4th-Down Eff. (Made/Att/Pct)	0/0/0%	0/0/0%
Total Net Yards	298	310
Total Plays	61	56
Yards Per Play	4.9	5.5
Rushes/Net Yards	30/112	16/76
Net Passing	186	234
Pass Attempts/Completions	30/23	38/28
Had Intercepted	1	0
Sacked/Yards Lost	1/10	2/15
Punts/Average	4/49.3	4/50.5
Penalties/Yards	6/47	6/54
Fumbles/Lost	0/0	0/0
Possession Time	33:43	26:17



# WEEK 14 Las Vegas Raiders 9, Kansas City Chiefs 48 73,278 Arrowhead Stadium Dec 12, 2021



Las Vegas Raiders ...... 0 3 6 0 - 9 Kansas City Chiefs ...... 14 21 3 10 - 48

SCO	DIM	t DE	IVES

TEAM	QTR	TIME	SCORING PLAY	LV	KC
Chiefs	1	14:43	M.Hughes 23 yd. fumble return (H.Butker kick)	0	7
Chiefs	1	03:43	Da.Williams 23 yd. pass from P.Mahomes (H.Butker kick) (5-80, 2:18)	0	14
Chiefs	2	12:13	C.Edwards-Helaire 5 yd. run (H.Butker kick) (7-80, 4:22)	0	21
Chiefs	2	06:17	J.Gordon 1 yd. pass from P.Mahomes (H.Butker kick) (9-39, 5:02)	0	28
Chiefs	2	01:40	C.Edwards-Helaire 6 yd. run (H.Butker kick) (7-62, 3:18)	0	35
Raiders	2	00:00	D.Carlson 26 yd. Field Goal (14-68, 1:40)	3	35
Chiefs	3	08:25	H.Butker 54 yd. Field Goal (10-41, 6:35)	3	38
Raiders	3	03:29	H.Renfrow 4 yd. pass from D.Carr (kick failed, wl) (10-69, 4:56)	9	38
Chiefs	4	09:52	H.Butker 37 yd. Field Goal (14-56, 8:37)	9	41
Chiefs	4	07:19	D.Gore 51 yd. run (H.Butker kick) (1-51, 0:09)	9	48

		LAS \	/EGAS RAI	DERS				
PASSING	ATT	CP	YDS	SK/YD	TD	LG	INT	RTG
Derek Carr	45	33	263	4/17	1	19	1	85.7
TOTAL	45	33	263	4/17	1	19	1	85.7
RUSHING	P	ATT.	YDS		AVG		LG	TD
Josh Jacobs		9	24		2.7		5	0
Trey Ragas		1	9		9.0		9	0
Peyton Barber		1	7		7.0		7	0
Dallin Leavitt		1	4		4.0		4	0
TOTAL		12	44		3.7		9	0

TOTAL	33	263	8.0	19	1
DeSean Jackson	1	19	19.0	19	0
Trey Ragas	2	6	3.0	4	0
Peyton Barber	2	13	6.5	11	0
Bryan Edwards	2	24	12.0	18	0
Foster Moreau	3	13	4.3	7	0
Zay Jones	5	25	5.0	9	0
Josh Jacobs	5	46	9.2	14	0
Hunter Renfrow	13	117	9.0	19	1
RECEIVING	NO	YDS	AVG	LG	TD

PUNTING	NO	YDS	AVG	TB	120	LG
AJ Cole	3	150	50.0	1	0	60
TOTAL	3	150	50.0	1	0	60
KICKOFF RETURNS	NO	YDS		AVG	LG	TD
Tyron Johnson	4	73		18.3	29	0
TOTAL	4	73		18.3	29	0
PUNT RETURNS	NO	YDS		AVG	LG	TD
Hunter Renfrow	1	6		6.0	6	0
TOTAL	1	6		6.0	6	0
TOP DEFENSE	TOT	SOLO	AST	SCK	YDS	INT
Johnathan Abram	10	4	6	0.0	0.0	0
Divine Deablo	9	4	5	0.0	0.0	0
Maxx Crosby	5	1	4	0.0	0.0	0

FIELD GOALS	FGM/FGA	PERCENT	RESULTS
Daniel Carlson	1-1	100.0	26G
TOTAL	1-1	100.0	

SACK

Clelin Ferrell [1.0/3.0], Yannick Ngakoue [1.0/10.0], Malcolm Koonce [1.0/5.0]

			ISAS CITY					
PASSING	ATT	CP	YDS	SK/YD	TD	LG	INT	RTG
Patrick Mahomes	24	20	258	3/18	2	44	0	139.2
TOTAL	24	20	258	3/18	2	44	0	139.2
RUSHING	Д	TT	YD	S	AVG		LG	TO
Derrick Gore		9	6	5	7.3		51t	1
Clyde Edwards-Helaire		10	3	7	3.7		7	2
Patrick Mahomes		4	2	)	5.0		10	(
Darrel Williams		2	1	3	4.0		7	(
Michael Burton		1		3	3.0		3	(
Mecole Hardman		1	1	)	0.0		0	(
Chad Henne		3	-	2	-0.7		0	(
TOTAL		30	13	2	4.4		51T	3
RECEIVING	N	10	YD:	6	AVG		LG	TC
Tyreek Hill		4	76	5	19.0		38	(
Darrel Williams		3	3:	1	10.3		23t	1
Travis Kelce		3	2	7	9.0		19	(
Clyde Edwards-Helaire		3		;	1.7		6	(
Mecole Hardman		2	59	)	29.5		44	C
Derrick Gore		2	23	3	11.5		16	C
Josh Gordon		2		)	4.5		8	1
Byron Pringle		1	28	3	28.0		28	C
TOTAL		20	258	3	12.9		44	2
PUNTING	NO		YDS	AVG		ТВ	120	LG
Tommy Townsend	1		52	52.0		0	1	52
TOTAL	1		52	52.0		0	1	52
KICKOFF RETURNS	NO		YDS	AVG		ТВ	LG	TD
Byron Pringle	1		24	24.0		24	0	11
TOTAL	1		24	24.0		24	0	
			1/5					
PUNT RETURNS	Г	10	YD		AVG		LG	TO
Mecole Hardman		1	1		11.0		11	C
TOTAL		1	1	L	11.0		11	C
TOP DEFENSE	тот		SOLO	AST	9	SCK	YDS	IN
Mike Hughes	9		8	1		0.0	0.0	(
Nick Bolton	6		3	3		0.0	0.0	C
Jarran Reed	5		3	2		0.0	0.0	C

SACKS

FIELD GOALS Harrison Butker TOTAL

Alex Okafor [1.5/1.5], Tershawn Wharton [1.0/5.0], Chris Jones [0.5/3.5], Frank Clark [0.5/3.5], Melvin Ingram III [0.5/3.5]

100.0 100.0 54G, 37G

Team Statistics	Raiders	Chiefs
First Downs	19	21
3rd-Down Eff. (Made/Att/Pct)	4/11/36%	9/13/69%
4th-Down Eff. (Made/Att/Pct)	1/1/100%	0/0/0%
Total Net Yards	290	372
Total Plays	61	57
Yards Per Play	4.8	6.5
Rushes/Net Yards	12/44	30/132
Net Passing	246	240
Pass Attempts/Completions	45/33	24/20
Had Intercepted	1	0
Sacked/Yards Lost	4/17	3/18
Punts/Average	3/50.0	1/52.0
Penalties/Yards	9/85	8/63
Fumbles/Lost	4/4	1/0
Possession Time	26:25	33:35



# WEEK 15 Las Vegas Raiders 16, Cleveland Browns 14 67,431 TristEnergy Stadium Dec 20, 2021



666	ADI	NG	DDI	VEC

TEAM	QTR	TIME	SCORING PLAY	LV	CLE
Raiders	1	03:41	B.Edwards 5 yd. pass from D.Carr (D.Carlson kick) (11-58, 7:12)	7	0
Raiders	2	00:56	D.Carlson 24 yd. Field Goal (13-56, 5:18)	10	0
Browns	3	04:33	N.Chubb 4 yd. run (C.McLaughlin kick) (6-47, 2:40)	10	7
Raiders	4	14:46	D.Carlson 40 yd. Field Goal (10-52, 4:47)	13	7
Browns	4	03:45	H.Bryant 6 yd. pass from N.Mullens (C.McLaughlin kick) (14-80, 8:22)	13	14
Raiders	4	00:00	D.Carlson 48 yd. Field Goal (8-41, 1:50)	16	14

Raiders	4	14:46 D.Carlson 40 yd. Field Goal (10-52, 4:47)						
Browns	4	03	:45	H.Bryant	6 yd. pas	s from N.M	Mullens (C.N	1cLaughlin k
Raiders	4	00	:00	D.Carlso	n 48 yd. F	ield Goal (	8-41, 1:50)	
			LAS	VEGAS RAII	ERS			
PASSING		ATT	СР	YDS	SK/YD	TD	LG IN	T RTG
Derek Carr		38	25	236	2/6	1	17	1 80.6
TOTAL		38	25	236	2/6	1	17	1 80.6
RUSHING		Δ	тт	YDS		AVG	LG	TD
Josh Jacobs			15	52		3.5	9	0
Peyton Barber			5	34		6.8	19	0
Derek Carr			3	7		2.3	6	0
Marcus Mariota			1	3		3.0	3	0
Dallin Leavitt			1	2		2.0	2	0
TOTAL			25	98		3.9	19	0
				VP.6		****		
RECEIVING		N	10	YDS		AVG	LG	TD
Foster Moreau			7	65		9.3	14	0
Zay Jones			6	67		11.2	16	0
Josh Jacobs			3	42		14.0	17	0
Hunter Renfrow			3	32		10.7	13	0
Bryan Edwards			3	8		2.7	8	1
Peyton Barber			1	12		12.0	12	0
DeSean Jackson			1	11		11.0	11	0
Daniel Helm			1	-1		-1.0	-1	0
TOTAL		7	25	236		9.4	17	1
PUNTING		NO		YDS	AVG	ТВ	120	LG
AJ Cole		4		177	44.3	0	1	49
TOTAL		4		177	44.0	0	1	49
KICKOFF RETURNS		N	10	YDS		AVG	LG	TD
Jalen Richard			2	37		18.5	23	0
TOTAL			2	37		18.5	23	0
		-	_					
PUNT RETURNS		N	10	YDS		AVG	LG	TD
Hunter Renfrow			4	31		7.8	29	0
TOTAL			4	31		7.8	29	0
TOP DEFENSE		тот		SOLO	AST	SCK	YDS	INT
Johnathan Abram		9		6	A51 3	0.0	0.0	
								0
K.J. Wright		8		4	4	0.0	0.0	0
Marquel Lee		5		3	2	0.0	0.0	0
FIELD GOALS			FGM/		PER	CENT		RESULTS
Daniel Carlson				3-3		100.0	240	6, 40G, 48G
TOTAL				3-3		100.0		

		CLEVE	LAND BKC	WIND				
PASSING	ATT	СР	YDS	SK/YD	TD	LG	INT	RTG
Nick Mullens	30	20	147	0/0	1	25	0	89.2
TOTAL	30	20	147	0/0	1	25	0	89.2
RUSHING		ATT	YDS		AVG		LG	TD
Nick Chubb		23	91		4.0		24	1
D'Ernest Johnson		1	-2		-2.0		-2	0
TOTAL		24	89		3.7		24	1

RECEIVING	NO	YDS		AVG	LG	TD
Donovan Peoples- Jones	4	48		12.0	25	0
D'Ernest Johnson	4	17		4.3	6	0
David Njoku	3	29		9.7	13	0
Rashard Higgins	3	24		8.0	13	0
Demetric Felton	3	16		5.3	9	0
Harrison Bryant	2	11		5.5	6t	1
Nick Chubb	1	2		2.0	2	0
TOTAL	20	147		7.4	25	1
PUNTING	NO	YDS	AVG	ТВ	120	LG
Dustin Colquitt	7	313	44.7	0	2	51
TOTAL	7	313	44.0	0	2	51
KICKOFF RETURNS	NO	YDS	AVG	TB	LG	TD
Demetric Felton	1	24	24.0	24	0	
TOTAL	1	24	24.0	24	0	
PUNT RETURNS	NO	YDS		AVG	LG	TD
Donovan Peoples- Jones	1	20		20.0	20	0
TOTAL	1	20		20.0	20	0
TOP DEFENSE	TOT	SOLO	AST	SCK	YDS	INT
M.J. Stewart Jr.	11	8	3	0.0	0.0	0
Jovante Moffatt	7	4	3	0.0	0.0	0
Sheldon Day	6	4	2	0.5	3.0	0
FIFLD GOALS	F	GM/FGA		PERCENT		RESULTS

 FIELD GOALS
 FGM/FGA
 PERCENT
 RESULTS

 Chase McLaughlin
 0-1
 0.0
 47WR

 TOTAL
 0-1
 0.0

No Sacks

SACKS

Sheldon Day [0.5/3.0], Jeremiah Owusu-Koramoah [0.5/3.0], Joe Jackson [0.5/0.0], Tommy Togiai [0.5/0.0]

Team Statistics	Raiders	Browns
First Downs	20	13
3rd-Down Eff. (Made/Att/Pct)	6/13/46%	6/14/43%
4th-Down Eff. (Made/Att/Pct)	1/1/100%	1/1/100%
Total Net Yards	328	236
Total Plays	65	54
Yards Per Play	5.0	4.4
Rushes/Net Yards	25/98	24/89
Net Passing	230	147
Pass Attempts/Completions	38/25	30/20
Had Intercepted	1	0
Sacked/Yards Lost	2/6	0/0
Punts/Average	4/44.3	7/44.7
Penalties/Yards	7/64	3/61
Fumbles/Lost	5/1	0/0
Possession Time	33:24	26:36



#### WEEK 16 Denver Broncos 13, Las Vegas Raiders 17 60,972 🛡 Allegiant Stadium 🛡 Dec 26, 2021



Denver Broncos ...... 0 7 **— 17** Las Vegas Raiders ..... 0 3

•	rn	DI	M	2	n E	т	/ES

TEAM	QTR	TIME	SCORING PLAY	DEN	LV
Raiders	2	11:01	H.Renfrow 10 yd. pass from D.Carr (D.Carlson kick) (14-76, 7:24)	0	7
Broncos	2	07:24	B.McManus 49 yd. Field Goal (5-44, 3:37)	3	7
Broncos	2	00:32	B.McManus 55 yd. Field Goal (4-4, 1:28)	6	7
Broncos	2	00:15	J.Williams 1 yd. run (B.McManus kick) (1-1, 0:03)	13	7
Raiders	3	10:22	P.Barber 5 yd. run (D.Carlson kick) (9-75, 4:38)	13	14
Raiders	4	07:35	D.Carlson 41 yd. Field Goal (13-32, 7:38)	13	17

Broncos	2										
Broncos	2	00:15									
Raiders	3	10:22	P.Barber 5 yd. run (D.Carlson kick) (9-75, 4:38)								
Raiders	4	07:35	D.Carl	son 41 ye	d. Field Go	oal (13-3	32, 7:38)				
DENVER BRONCOS											
PASSING	AT		YDS	SK/YD	TD	LG	INT	RTG			
Drew Lock		2 15	153	2/13	0	40	0	87.9			
TOTAL		2 15	153	2/13	0	40	0	87.9			
TOTAL		.2 15	155	2/13	U	40	U	67.5			
RUSHING		ATT	YDS		AVG	1	LG	TD			
Javonte Williams		7	12		1.7		3	1			
Drew Lock		2	10		5.0		5	0			
Melvin Gordon III		7	-4					0			
					-0.6		4				
TOTAL		16	18		1.1		5	1			
RECEIVING		NO	YDS		AVG		LG	TD			
Courtland Sutton		4	33		8.3		16	0			
Jerry Jeudy		3	60		20.0		40	0			
Noah Fant		3	30		10.0		20	0			
Tim Patrick		2	18		9.0		13	0			
		2									
Javonte Williams			8		4.0		7	0			
Melvin Gordon III		1	4		4.0		4	0			
TOTAL		15	153		10.2	•	40	0			
PUNTING		NO	YDS	AVG	TE	3	120	LG			
Sam Martin		5	223	44.6	(	)	3	56			
TOTAL		5	223	44.0	(	)	3	56			
KICKOFF RETURNS		NO	YDS		AVG	- 1	LG	TD			
Diontae Spencer		1	18		18.0		18	0			
TOTAL		1	18		18.0	:	18	0			
DUNT DETUDAIS		NO	VDC		41/0			TD			
PUNT RETURNS			YDS		AVG		LG	TD			
		No	Punt Retur	ns							
TOP DEFENSE		TOT	SOLO	AST	SCK		YDS	INT			
Jonas Griffith		13	6	7	0.0		0.0	0			
Baron Browning		9	1	8	0.0	)	0.0	0			
DeShawn Williams		6	1	5	0.0	)	0.0	0			
FIFT D COALS		FOR 1	FC 4	DED	CENT		_	ECLUTO			
FIELD GOALS		FGM/		PER	CENT			ESULTS			
Brandon McManus			2-3		66.7		49G, 550	, 55WL			
TOTAL			2-3		66.0						

Shelby Harris [1.5/14.5], Stephen Weatherly [0.5/4.5]

		LAS	VEGAS RA	IDERS				
PASSING	ATT	СР	YDS	SK/YD	TD	LG	INT	RTG
Derek Carr	25	20	201	2/19	1	28	1	96.8
TOTAL	25	20	201	2/19	1	28	1	96.8
RUSHING		ATT	YD	S	AVG		LG	TD
Josh Jacobs		27	12	9	4.8		19	(
Peyton Barber		5	2	2	4.4		8	1
Derek Carr		7		5	0.7		4	C
Jalen Richard		1		4	4.0		4	C
TOTAL		40	16	0	4.0		19	1
RECEIVING		NO	YDS	5	AVG		LG	TD
Zay Jones		6	50	)	8.3		15	(
Foster Moreau		4	67	7	16.8		28	C
DeSean Jackson		4	44	1	11.0		18	(
Hunter Renfrow		3	40	)	13.3		18	1
Jalen Richard		1		5	5.0		5	C
Peyton Barber		1		)	0.0		0	C
Josh Jacobs		1	_5	5	-5.0		-5	C
TOTAL		20	201	L	10.1		28	1
PUNTING	NO	)	YDS	AVG	7	ГВ	120	LG
AJ Cole		2	85	42.5		0	2	47
TOTAL	:	2	85	42.0		0	2	47
KICKOFF RETURNS	NO	)	YDS	AVG		ТВ	LG	TC
Jalen Richard		1	23	23.0		23	0	
TOTAL	:	1	23	23.0		23	0	
PUNT RETURNS		NO	YDS	5	AVG		LG	TC
Hunter Renfrow		1	6	5	6.0		6	0
TOTAL		1	(	5	6.0		6	C
TOP DEFENSE	TO.	Г	SOLO	AST	SC	CK	YDS	INT
Desmond Trufant		7	7	0	0	.0	0.0	0
Denzel Perryman		5	4	1	0	.0	0.0	C
Darius Philon		1	4	0	0	.0	0.0	C
FIELD GOALS		FGI	M/FGA		PERCEN	IT		RESULTS
Daniel Carlson			1-1		100	.0		416
TOTAL			1-1		100	.0		

SACKS
Maxx Crosby [1.0/7.0], Quinton Jefferson [1.0/6.0]

Team Statistics	Broncos	Raiders
First Downs	8	22
3rd-Down Eff. (Made/Att/Pct)	1/10/10%	6/12/50%
4th-Down Eff. (Made/Att/Pct)	1/1/100%	1/1/100%
Total Net Yards	158	342
Total Plays	40	67
Yards Per Play	4.0	5.1
Rushes/Net Yards	16/18	40/160
Net Passing	140	182
Pass Attempts/Completions	22/15	25/20
Had Intercepted	0	1
Sacked/Yards Lost	2/13	2/19
Punts/Average	5/44.6	2/42.5
Penalties/Yards	3/30	3/37
Fumbles/Lost	0/0	2/2
Possession Time	23:23	36:37



#### WEEK 17 Las Vegas Raiders 23, Indianapolis Colts 20 65,985 🦁 Lucas Oil Stadium 🕲 Jan 2, 2022



Las Vegas Raiders ...... 7 6 0 10 23 Indianapolis Colts ...... 0 10 7 3 20

SCORING DRIVES

TEAM	QTR	TIN		SCORING	PLAY												LV	IND
Raiders	1	07:5		J.Jacobs	2 yd. run	(D.Carls	on kick)	(12-75, 7	7:09)								7	0
Raiders	2	14:1		D.Carlson	n 47 yd. F	ield Goa	l (7-6, 3	:30)									10	0
Colts	2	10:0		M.Badgle	ey 46 yd.	Field Go	al (7-47,	4:05)									10	3
Raiders	2	01:4		D.Carlson													13	3
Colts	2	00:0		J.Taylor :	l yd. run	(M.Badg	ley kick)	(10-60,	1:46)								13	10
Colts	3	11:2		T.Hilton	45 yd. pa	ss from (	C.Wentz	(M.Badg	gley kick) (6-	-75, 3:32)							13	17
Raiders	4	11::	18	H.Renfro	w 11 yd.	pass fro	m D.Car	r (D.Carls	son kick) (6-	62, 3:21)							20	17
Colts	4	01:5	56	M.Badgle	ey 41 yd.	Field Go	al (14-5	3, 9:22)									20	20
Raiders	4	00:0	00	D.Carlso	n 33 yd. F	ield Goa	I (10-60	1:56)									23	20
			LAS V	EGAS RAID	ERS							INDI	ANAPOLIS	COLTS				
PASSING		ATT	СР	YDS	SK/YD	TD	LG	INT	RTG	PASSING	ATT	СР	YDS	SK/YD	TD	LG	INT	RTG
Derek Carr		31	24	255	2/14	1	42	2	84.7	Carson Wentz	27	16	148	1/8	1	45t	0	86.7
Marcus Mariota		1	0	0	0/0	0	0	0	39.6	TOTAL	27	16	148	1/8	1	45T	0	86.7
TOTAL		32	24	255	2/14	1	42	2	82.2									
RUSHING		A1	т	YDS		AVG		LG	TD	RUSHING		ATT	YD:	2	AVG		LG	TD
Josh Jacobs			16	63		3.9		9	1	Jonathan Taylor	,	20	108	-	5.4		24	1
Marcus Mariota			3	16		5.3		9	0	Carson Wentz		3	100		3.3		7	0
Jalen Richard			1	4		4.0		4	0	Nyheim Hines		2	10		2.0		3	0
Peyton Barber			6	3		0.5		3	0	Deon Jackson		1		•	0.0		0	0
Zay Jones			1	-1		-1.0		-1	0	TOTAL		26	122		4.7		24	1
TOTAL			27	85		3.1		9	1	IOTAL				-	4.7			-
TOTAL		-		03		3.1		<u> </u>	-									
RECEIVING		N	0	YDS		AVG		LG	TD	RECEIVING	1	OV	YDS		AVG		LG	TD
Zay Jones			8	120		15.0		42	0	Michael Pittman Jr.		6	47		7.8		12	0
Hunter Renfrow			7	76		10.9		24	1	Nyheim Hines		4	14		3.5		6	0
Josh Jacobs			4	17		4.3		11	0	Mo Alie-Cox		3	28		9.3		17	0
Peyton Barber			2	9		4.5		7	0	T.Y. Hilton		1	45		45.0		45t	1
Jalen Richard			1	19		19.0		19	0	Zach Pascal		1	8		8.0		8	0
Foster Moreau			1	9		9.0		9	0	Jonathan Taylor		1	6		6.0		6	0
DeSean Jackson			1	5		5.0		5	0	TOTAL		16	148		9.3	4	45T	1
TOTAL		2	4	255		10.6		42	1									
PUNTING		NO		YDS	AVG	Т	В	120	LG	PUNTING	NC	)	YDS	AVG		ТВ	120	LG
AJ Cole		2		104	52.0		1	1	60	Rigoberto Sanchez			223	44.6		0	1	55
TOTAL		2		104	52.0		1	1	60	TOTAL	5		223	44.0		0	1	55
VICKOLL BETTURNS			0	VPS		AV/C		16	TD	VICKOLL DETLIDAG			VDC	41/0		TD	10	TO
KICKOFF RETURNS		N		YDS		AVG		LG	TD	KICKOFF RETURNS	NC		YDS	AVG		TB	LG	TD
Tyron Johnson			2	43		21.5		34	0	Isaiah Rodgers	1	L	20	20.0		20	0	

0.0 Divine Deablo 0.0 Darius Philon 0.0 0.0 Roderic Teamer 0.0 FIELD GOALS FGM/FGA RESULTS PERCENT

SOLO

YDS

64

21.5

AVG

21.3

21.3

LG

41

YDS

TD

n

Daniel Carlson 100.0 47G, 44G, 33G 3-3 TOTAL

TOTAL

TOTAL

**PUNT RETURNS** 

**Hunter Renfrow** 

TOP DEFENSE

Yannick Ngakoue [1.0/8.0]

FIELD GOALS	FGM/FGA	PERCENT	RESULTS
Michael Badgley	2-2	100.0	46G, 41G
TOTAL	2-2	100.0	

YDS

SCK

0.0

0.0

0.5

YDS

0.0 0.0 5.5

n

No Punt Returns

SOLO

TOTAL **PUNT RETURNS** 

TOP DEFENSE

Bobby Okereke Darius Leonard DeForest Buckner

DeForest Buckner [0.5/5.5], Kwity Paye [1.0/7.0], Kemoko Turay [0.5/1.5]

Team Statistics	Raiders	Colts
First Downs	18	16
3rd-Down Eff. (Made/Att/Pct)	6/14/43%	3/11/27%
4th-Down Eff. (Made/Att/Pct)	2/2/100%	1/1/100%
Total Net Yards	326	262
Total Plays	61	54
Yards Per Play	5.3	4.9
Rushes/Net Yards	27/85	26/122
Net Passing	241	140
Pass Attempts/Completions	32/24	27/16
Had Intercepted	2	0
Sacked/Yards Lost	2/14	1/8
Punts/Average	2/52.0	5/44.6
Penalties/Yards	6/41	3/25
Fumbles/Lost	2/0	1/0
Possession Time	31:03	28:57



### WEEK 18

#### Los Angeles Chargers 32, Las Vegas Raiders 35 (OT) 62,068 🛡 Allegiant Stadium 🛡 Jan 9, 2022



Los Angeles Chargers ...... 0 14 32 Las Vegas Raiders ..... 10 7 3 35 9

							SCOR	ING DRIVES							
TEAM	QTR	TIME	SCORING	PLAY										LAC	LV
Raiders	1	10:50			eld Goal (	9-61, 4:10								0	3
Raiders	1	03:14					Carlson kick) (6	-23, 3:30)						0	10
Chargers	2	12:42		, ,			4-75, 5:32)	-,,						7	10
Chargers	2	01:52	A.Ekeler :	14 yd. pas	s from J.I	Herbert (D	Hopkins kick) (	13-90, 7:02)						14	10
Raiders	2	00:37	J.Jacobs 1	L yd. run (	D.Carlson	n kick) (7-7	5, 1:15)							14	17
Raiders	3	08:03	D.Carlson	n 31 yd. Fi	eld Goal (	(4-4, 0:49)								14	20
Raiders	4	14:14	H.Renfro	w 2 yd. pa	ass from D	Carr (pas	s failed) (13-83	7:17)						14	26
Raiders	4	08:23				8-30, 4:32								14	29
Chargers	4	04:28	J.Palmer	23 yd. pas	ss from J.I	Herbert (J.	Herbert-A.Ekel	er pass) (14-75, 3:55)						22	29
Chargers	4	00:00	M.Willian	ns 12 yd.	pass from	J.Herbert	(D.Hopkins kic	() (19-83, 2:06)						29	29
Raiders	OT	07:09	D.Carlson	1 40 yd. Fi	eld Goal (	7-53, 2:51	)							29	32
Chargers	OT	04:30	D.Hopkin	s 41 yd. F	ield Goal	(8-52, 2:39	)							32	32
Raiders	OT	00:00	D.Carlson	47 yd. Fi	eld Goal (	8-46, 4:30	)							32	35
		LOS	ANGELES CHA	RGERS					ı	LAS VEGAS RA	IDERS				
PASSING		ATT C	YDS	SK/YD	TD	LG	INT RTG	PASSING	ATT	CP YDS	SK/YD	TD	LG	INT	RTG
Justin Herbert		64 3	383	3/28	3	47	1 80.4	Derek Carr	36	20 186	3/18	2	44	0	88.4
TOTAL		64 3		3/28	3	47	1 80.4	Marcus Mariota	1	1 4	0/0	0	4	0	83.3
								TOTAL	37	21 190	3/18	2	44	0	88.8
RUSHING		ATT	YDS		AVG	LG		RUSHING	ATT			AVG		LG	TD
Austin Ekeler		16	64		4.0	14t		Josh Jacobs	26			5.1		28	1
Justin Jackson		3	20		6.7	11	_	Jalen Richard	2		!4	12.0		23	0
Justin Herbert		2	1		0.5	2	-	Marcus Mariota	4		!3	5.8		15	0
TOTAL		21	85		4.0	14T	1	Derek Carr	1		-1	-1.0		-1	0
								Hunter Renfrow	1		-4	-4.0		-4	0
								TOTAL	34	17	'4	5.1		28	1
RECEIVING		NO	YDS		AVG	LG	TD	RECEIVING	NO	YD	S	AVG		LG	TD
Mike Williams		9	119		13.2	47	1	Zay Jones	5	2	7	5.4		11	0
Jalen Guyton		6	52		8.7	17	0	Bryan Edwards	4	6	3	15.8		30	0
Keenan Allen		6	52		8.7	14	0	Hunter Renfrow	4	1	3	3.3	1	12t	2
Austin Ekeler		5	35		7.0	14t	1	Foster Moreau	2	5		25.0		44	0
Jared Cook		4	80		20.0	42	0	Darren Waller	2	2	2	11.0		18	0
Joshua Palmer		4	45		11.3	23t	1	Josh Jacobs	2	1		6.0		8	0
TOTAL		34	383		11.3	47	3	Jalen Richard	2		3	1.5		8	0
								TOTAL	21	19	0	9.0		44	2
PUNTING		NO	YDS	AVG	TE	3 I	20 LG	PUNTING	NO	YDS	AVG	ТВ	1	120	LG
Ty Long		3	162	54.0		)	0 56	AJ Cole	4	181	45.3	0		2	54
TOTAL		3	162	54.0		)	0 56	TOTAL	4	181	45.0	0		2	54
KICKOFF RETURNS		NO	YDS		AVG	LG	TD	KICKOFF RETURNS	NO	YDS	AVG	TE		LG	TD
Andre Roberts		2	47		23.5	24	0	Tyron Johnson	2	40	20.0	22		0	
TOTAL		2	47		23.5	24	0	TOTAL	2	40	20.0	22	2	0	
PUNT RETURNS		NO	YDS		AVG	LG	TD	PUNT RETURNS	NO	YD	S	AVG		LG	TD
Andre Roberts		2	4		2.0	4	0	Hunter Renfrow	3	3	2	10.7		13	0
TOTAL		2	4		2.0	4	0	TOTAL	3	3	2	10.7		13	0
TOP DEFENSE		тот	SOLO	AST	SCH	( VI	OS INT	TOP DEFENSE	тот	SOLO	AST	SCK		YDS	INT
Nasir Adderley		101	7	3	0.0		.0 0	Denzel Perryman	9	8	1	0.0		0.0	0
Derwin James Jr.		9	4	5	0.0		.0 0	Brandon Facyson	7	7	0	0.0		0.0	0
Kyzir White		7	2	5 5	0.0		.0 0	Nate Hobbs	7	, 5	2	0.0		0.0	0
NyZII WITHCE		,			0.0	, .	.0	Nate Hobbs				0.0		3.0	U
		FG	M/FGA	Р	ERCENT		RESULTS	FIELD GOALS	FGM,	/FGA	PERCENT			R	ESULTS
FIELD GOALS															
Dustin Hopkins			1-2		50.0		51WL, 41G	Daniel Carlson		5-5	100.0	2	4G, 310	G, 52G, 40	)G, 47G

Uchenna Nwosu [1.0/8.0], Justin Jones [1.0/0.0], Joey Bosa [1.0/10.0]

Maxx Crosby [2.0/18.0], Quinton Jefferson [0.5/5.0], Clelin Ferrell [0.5/5.0]

Team Statistics	Chargers	Raiders
First Downs	27	24
3rd-Down Eff. (Made/Att/Pct)	4/18/22%	8/17/47%
4th-Down Eff. (Made/Att/Pct)	6/7/86%	1/1/100%
Total Net Yards	440	346
Total Plays	88	74
Yards Per Play	5.0	4.7
Rushes/Net Yards	21/85	34/174
Net Passing	355	172
Pass Attempts/Completions	64/34	37/21
Had Intercepted	1	0
Sacked/Yards Lost	3/28	3/18
Punts/Average	3/54.0	4/45.3
Penalties/Yards	10/108	4/38
Fumbles/Lost	1/1	2/0
Possession Time	31:19	38:41