



# NEW ENGLAND PATRIOTS GAMERICAN GAMERICAN





NEW ENGLAND PATRIOTS VS. WASHINGTON COMMANDERS
REGULAR SEASON WEEK 9

### NEW ENGLAND PATRIOTS

# REGULAR SEASON WEEK 9 NEW ENGLAND PATRIOTS VS. WASHINGTON COMMANDERS

# **TABLE OF CONTENTS**

### **TEAM INFORMATION**

	Season Summary	3
	Broadcast Information	3
	2023 Schedule Results	3
	2023 AFC East Standings	3
	2023 Season Statistics	4
	2023 Participation and Game-by-Game Starters	6
	Rosters & Depth Chart	8
	Matchup Notes	15
	Projected Contributors	18
	What to Look For This Week	20
	Last Week's Game	21
IN	NDIVIDUAL AND TEAM NOTES	
	Robert Kraft	23
	Patriots Team Notes	28
	Home Dominance	35
	Inside the Numbers	36
	Bill Belichick	37
	Patriots Offensive Notes	41
	Patriots Defensive Notes	45
	Special Teams Notes	50
	Patriots Reference Notes	56
	Patriots Football Network	58



# GAMERAELEASE



### **MEDIA SCHEDULE**

### **ALL TIMES ARE APPROXIMATE**

### **WEDNESDAY, NOVEMBER 1**

9:15 Bill Belichick press conference
11:15-12:00 2-3 players before practice
1:10 Media access at practice
3:00 Open locker room

### **THURSDAY, NOVEMBER 2**

**11:15-12:00** 2-3 player before practice **Media access at practice 3:00** Open locker room

### FRIDAY, NOVEMBER 3

11:00 Bill Belichick press conference12:05 Media access at practice1:45 Patriots player availability

### **SATURDAY, NOVEMBER 4**

No Media Availability

### **SUNDAY, NOVEMBER 5**

Patriots vs. Commanders - 1:00 p.m. ET

### **2023 PATRIOTS SCHEDULE**

### **REGULAR SEASON (2-6)**

Sun., Sept. 10	- ,	Philadelphia	20-25	L
				_
Sun, Sept. 17		Miami	17-24	L
Sun., Sept. 24	at	N.Y. Jets	15-10	W
Sun., Oct. 1	at	Dallas	3-38	L
Sun., Oct. 8		New Orleans	0-34	L
Sun., Oct. 15	at	Las Vegas	17-21	L
Sun., Oct. 22		Buffalo	29-25	W
Sun., Oct. 29	at	Miami	17-31	L
Sun. Nov. 5		Washington	1:00 p.m.	FOX
#Sun. Nov. 12		Indianapolis	9:30 a.m.	NFLN/
		•		CBS
Sun., Nov. 19		BYE WEEK		
Sun., Nov. 26	at	N.Y. Giants	1:00 p.m.	FOX
Sun., Dec. 3		L.A. Chargers	1:00 p.m.	CBS
Thurs., Dec. 7	at	Pittsburgh	8:15 p.m.	Prime
				Video
Mon., Dec. 18		Kansas City	8:15 p.m.	ESPN
Sun., Dec. 24	at	Denver	8:15 p.m.	NFLN
Sun. Dec. 31	at	Buffalo	1:00 p.m.	CBS
TBD	at	N.Y. Jets	TBD	TBD
וסט		IV.I. JetS	טסו	עסו

\*Kickoff times for all Sunday games after Week 5 are subject to flex scheduling #Frankfurt, Germany

### **2023 AFC EAST STANDINGS**

TEAM	W	L	Т	PCT.	PF	PA
Miami Dolphins	6	2	0	.750	271	204
Buffalo Bills	5	3	0	.625	222	136
New York Jets	4	3	0	.571	126	129
<b>NEW ENGLAND</b>	2	6	0	.250	118	208

### **GAME SUMMARY**

### **NEW ENGLAND PATRIOTS (2-6) VS. WASHINGTON COMMANDERS (3-5)**

Sunday, November 5, 2023 • Gillette Stadium (64,628) • 1:00 p.m. ET

The New England Patriots will return to Gillette Stadium this week to face their third NFC East team of the season when they host the Washington Commanders. The Patriots hosted Philadelphia and traveled to Dallas earlier this year and will face the New York Giants at MetLife Stadium on Nov. 26.

Washington is one of 10 teams that New England is undefeated against at home at Gillette Stadium in regular season play with a 2-0 record. The Patriots enter this week with four straight wins against Washington.

### **BROADCAST INFORMATION**

**TELEVISION:** This week's game will be broadcast by **FOX** and can be seen locally on **WFXT-TV** Channel 25. **Kenny Albert** will handle play-by-play duties with **Jonathan Vilma** as the color analyst. **Shannon Spake** will provide analysis from the sidelines. The game will be produced by **Fran Morison** and directed by **Bryan Lilley**.

**NATIONAL RADIO:** This week's game will be broadcast to a national audience by **Sports USA.** Larry Kahn will call the game with **Rob Ninkovich** providing analysis.

**LOCAL RADIO:** 98.5 The Sports Hub is the flagship station for the Patriots Radio Network. A complete listing of the network's 33 stations can be found in this press release on page 58. Play-by-play broadcaster **Bob Socci** will call the action along with former Patriots quarterback **Scott Zolak**, who will provide color analysis. The games are produced by **Marc Cappello**.

### **UNDEFEATED AT HOME**

Washington is one of 10 teams that New England is undefeated against at home at Gillette Stadium in regular season play.

### PATRIOTS UNDEFEATED AT GILLETTE STADIUM AGAINST 10 TEAMS

Team	Record
Atlanta	2-0
Detroit	3-0
Cleveland	5-0
Houston	5-0
Jacksonville	4-0
L.A. Rams	2-0
Las Vegas	3-0
Minnesota	3-0
Tennessee	4-0
Washington	2-0

### WEEK 9 HIGHLIGHTS

**PAGE 15:** New England Patriots vs. Washington Commanders matchup notes

PAGE 20: What To Look For This Week

**PAGE 21:** Last Week's Notes

### **MEDIA CONTACTS**

Stacey James, Vice President of Communications, staceyj@patriots.com, 508-326-6868

Aaron Salkin, Director of Communications, aarons@patriots.com, 508-326-6870

Stephanie Burnham, Football Communications Strategist, stephanieb@patriots.com, 508-431-7773



# **2023 Offensive Statistics**

WON 2, LOST 6			* RUSHING	No. Yds Avg Long TD
09/10 L 20-25	Philadelphia	64,628	Stevenson	97 307 3.2 15 2
09/17 L 17-24	Miami	64,628	Elliott	67 260 3.9 17 2
09/24 W 15-10	at N.Y. Jets	80,878	Mac Jones	20 68 3.4 18 0
10/01 L 3-38	at Dallas	93,719	Taylor LG	11 31 2.8 10 0
10/01 L 3-36	New Orleans	64,628	Douglas	3 29 9.7 20 0
10/06 L 0-34 10/15 L 17-21	at Las Vegas	61,985	-	2 7 3.5 7 0
10/13 L 1/-21 10/22 W 29-25	Buffalo		Montgomery Bourne	1 4 4.0 4 0
10/22 W 29-23 10/29 L 17-31	at Miami	64,628		190 675 3.6 20 4
		65,836	TEAM	
11/05	Washington		OPPONENTS	232 783 3.4 46 7
1/12	Indianapolis		* RECEIVING	No. Yds Avg Long TD
11/26	at N.Y. Giants		Bourne	37 406 11.0 36 4
12/03	L.A. Chargers		Stevenson	25 173 6.9 34 0
12/07	at Pittsburgh		Henry	23 238 10.3 21 2
2/18	Kansas City		Douglas	19 222 11.7 42 0
2/24	at Denver		Gesicki	19 160 8.4 18 1
12/31	at Buffalo		Parker	15 158 10.5 22 0
				15 89 5.9 15 1
01/07	N.Y. Jets		Smith-Schuster	
	N.E.	Opp.	Elliott	13 59 4.5 15 0
TOTAL FIRST DOWN	NS 133	157	P. Brown	7 170 24.3 58t 1
Rushing	46	45	Taylor LG	5 28 5.6 12 0
Passing	76	98	Montgomery	4 23 5.8 11 0
Penalty	11	14	Thornton	2 8 4.0 6 0
3rd Down: Made		41/109	Reagor	1 11 11.0 11 0
3rd Down Pct.	34.0	37.6	-	0 3 3 0
			Strange	
4th Down: Made		6/10	TEAM	
4th Down Pct.	25.0	60.0	OPPONENTS	186 1893 10.2 48 11
OSSESSION AVG.	26:58	33:02	* INTERCEPTIONS	No. Yds Avg Long TD
TOTAL NET YARDS	2278	2569	Dugger	1 15 15.0 15 0
Avg. Per Game	284.8	321.1	Jackson LG	1 9 9.0 9 0
Total Plays	486	526	Peppers	1 1 1.0 1 0
Avg. Per Play	4.7	4.9	Gonzalez	1 0 0.0 0 0
ET YARDS RUSHIN		783	Ja. Tavai	1 0 0.0 0 0
Avg. Per Game	84.4	97.9	TEAM	4 16 4.0 15 0
Total Rushes	190	232	OPPONENTS	8 235 29.4 70t 3
ET YARDS PASSIN		1786	* PUNTING	No. Yds Avg Net TB In Lg B
Avg. Per Game	200.4	223.3	Baringer	40 1831 45.8 40.6 2 20 65 0
Sacked/Yards I	Lost 18/117	15/107	TEAM	40 1831 45.8 40.6 2 20 65 0
Gross Yards	1720	1893	OPPONENTS	30 1474 49.1 42.8 4 9 63 0
Att./Completic	ons 278/180	279/186	* PUNT RETURNS	Ret FC Yds Avg Long TD
Completion Pct		66.7	Douglas	6 4 49 8.2 25 0
		4		4 3 26 6.5 18 0
Had Intercepte			Peppers	3 1 21 7.0 21 0
		30/49.1	Mar. Jones	
	40/45.8			
NET PUNTING AVG.	40/40.6	30/42.8	Bryant	1 2 14 14.0 14 0
NET PUNTING AVG.				1 2 14 14.0 14 0 14 10 110 7.9 25 0
NET PUNTING AVG. PENALTIES/YARDS	. 40/40.6 54/401	30/42.8	Bryant	1 2 14 14.0 14 0
NET PUNTING AVG. PENALTIES/YARDS PUMBLES/BALL LOS	. 40/40.6 54/401	30/42.8 49/341	Bryant TEAM	1 2 14 14.0 14 0 14 10 110 7.9 25 0
NET PUNTING AVG. PENALTIES/YARDS FUMBLES/BALL LOS COUCHDOWNS	. 40/40.6 54/401 ST 7/5	30/42.8 49/341 8/3	Bryant TEAM OPPONENTS * KICKOFF RETURNS	1 2 14 14.0 14 0 14 10 110 7.9 25 0 17 11 168 9.9 25 0
NET PUNTING AVG. PENALTIES/YARDS FUMBLES/BALL LOS FOUCHDOWNS Rushing	. 40/40.6 54/401 ST 7/5 13 4	30/42.8 49/341 8/3 22 7	Bryant TEAM OPPONENTS * KICKOFF RETURNS Montgomery	1 2 14 14.0 14 0 14 10 110 7.9 25 0 17 11 168 9.9 25 0 No. Yds Avg Long TD 6 151 25.2 43 0
NET PUNTING AVG. PENALTIES/YARDS TUMBLES/BALL LOS TOUCHDOWNS Rushing Passing	. 40/40.6 54/401 5T 7/5 13 4	30/42.8 49/341 8/3 22 7 11	Bryant TEAM OPPONENTS * KICKOFF RETURNS Montgomery Bryant	1 2 14 14.0 14 0 14 10 110 7.9 25 0 17 11 168 9.9 25 0  No. Yds Avg Long TD 6 151 25.2 43 0 1 11 11.0 11 0
NET PUNTING AVG. PENALTIES/YARDS PUMBLES/BALL LOS COUCHDOWNS Rushing Passing Returns	40/40.6 54/401 5T 7/5 13 4 9	30/42.8 49/341 8/3 22 7 11 4	Bryant TEAM OPPONENTS  * KICKOFF RETURNS Montgomery Bryant TEAM	1 2 14 14.0 14 0 14 10 110 7.9 25 0 17 11 168 9.9 25 0  No. Yds Avg Long TD 6 151 25.2 43 0 1 11 11.0 11 0 7 162 23.1 43 0
NET PUNTING AVG. PENALTIES/YARDS PUMBLES/BALL LOS COUCHDOWNS Rushing Passing Returns RESCORE BY PERICE	40/40.6 54/401 5T 7/5 13 4 9 0	30/42.8 49/341 8/3 22 7 11 4 3 Q4 OT PTS	Bryant TEAM OPPONENTS  * KICKOFF RETURNS Montgomery Bryant TEAM OPPONENTS	1 2 14 14 0 14 0 14 14 10 14 10 17 9 25 0 17 11 168 9.9 25 0 0 17 11 15 25 2 43 0 1 11 11 10 0 1 10 0 7 162 23.1 43 0 8 167 20.9 30 0
NET PUNTING AVG. PENALTIES/YARDS FUMBLES/BALL LOS FOUCHDOWNS RUSHING Passing Returns SCORE BY PERIO	40/40.6 54/401 ST 7/5 13 4 9 0 DDS Q1 Q2 Q1 23 30 1	30/42.8 49/341 8/3 22 7 11 4 3 Q4 OT PTS 6 49 0 118	Bryant TEAM OPPONENTS  * KICKOFF RETURNS Montgomery Bryant TEAM OPPONENTS  * FIELD GOALS	1 2 14 14.0 14 0 14 10 110 7.9 25 0 17 11 168 9.9 25 0  No. Yds Avg Long TD 6 151 25.2 43 0 1 11 11 11.0 11 0 7 162 23.1 43 0 8 167 20.9 30 0  1-19 20-29 30-39 40-49 50+
PET PUNTING AVG. PENALTIES/YARDS PUMBLES/BALL LOS POUCHDOWNS Rushing Passing Returns SCORE BY PERIO	40/40.6 54/401 5T 7/5 13 4 9 0	30/42.8 49/341 8/3 22 7 11 4 3 Q4 OT PTS 6 49 0 118	Bryant TEAM OPPONENTS  * KICKOFF RETURNS Montgomery Bryant TEAM OPPONENTS	1 2 14 14.0 14 0 14 10 110 7.9 25 0 17 11 168 9.9 25 0  No. Yds Avg Long TD 6 151 25.2 43 0 1 11 11.0 11 0 7 162 23.1 43 0 8 167 20.9 30 0  1-19 20-29 30-39 40-49 50+ 0/ 0 2 / 2 2 / 2 4 / 6 1 / 3
NET PUNTING AVG. PENALTIES/YARDS PUMBLES/BALL LOS POUCHDOWNS Rushing Passing Returns SCORE BY PERICE PEAM PEPONENTS	40/40.6 54/401 ST 7/5 13 4 9 0 DDS Q1 Q2 Q1 23 30 1	30/42.8 49/341 8/3 22 7 11 4 3 Q4 OT PTS 6 49 0 118 6 64 0 208	Bryant TEAM OPPONENTS  * KICKOFF RETURNS Montgomery Bryant TEAM OPPONENTS  * FIELD GOALS	1 2 14 14.0 14 0 14 10 110 7.9 25 0 17 11 168 9.9 25 0  No. Yds Avg Long TD 6 151 25.2 43 0 1 11 11 11.0 11 0 7 162 23.1 43 0 8 167 20.9 30 0  1-19 20-29 30-39 40-49 50+
NET PUNTING AVG. PENALTIES/YARDS FUMBLES/BALL LOS FOUCHDOWNS Rushing Passing Returns * SCORE BY PERIO FEAM DPPONENTS * SCORING * SCORING	40/40.6 54/401  ST 7/5 13 4 9 0  DDS Q1 Q2 Q 23 30 1 46 72 2  TD-Ru-Pa-Rt K-PA'	30/42.8 49/341 8/3 22 7 11 4 3 Q4 OT PTS 6 49 0 118 6 64 0 208 T FG S PTS	Bryant TEAM OPPONENTS  * KICKOFF RETURNS Montgomery Bryant TEAM OPPONENTS  * FIELD GOALS Ryland TEAM	1 2 14 14.0 14 0 14 10 110 7.9 25 0 17 11 168 9.9 25 0  No. Yds Avg Long TD  6 151 25.2 43 0 1 11 11.0 11 0 7 162 23.1 43 0 8 167 20.9 30 0  1-19 20-29 30-39 40-49 50+ 0/ 0 2/ 2 2/ 2 4/ 6 1/ 3 0/ 0 2/ 2 2/ 2 4/ 6 1/ 3
TET PUNTING AVG. TENALTIES/YARDS TUMBLES/BALL LOS TOUCHDOWNS Rushing Passing Returns TEXAM TOPPONENTS TSCORE BY PERIO	. 40/40.6 54/401 ST 7/5 13 4 9 0  DDS Q1 Q2 Q 23 30 11 46 72 2  FD-Ru-Pa-Rt K-PA 0 0 0 0 11/1:	30/42.8 49/341 8/3 22 7 11 4  3	Bryant TEAM OPPONENTS  * KICKOFF RETURNS Montgomery Bryant TEAM OPPONENTS  * FIELD GOALS Ryland TEAM OPPONENTS	1 2 14 14.0 14 0 14 10 110 7.9 25 0 17 11 168 9.9 25 0  No. Yds Avg Long TD 6 151 25.2 43 0 1 11 11.0 11 0 7 162 23.1 43 0 8 167 20.9 30 0  1-19 20-29 30-39 40-49 50+ 0/ 0 2/ 2 2/ 2 4/ 6 1/ 3 0/ 0 5/ 5 6/ 6 1/ 3 5/ 6
ET PUNTING AVG. ENALTIES/YARDS UMBLES/BALL LOS OUCHDOWNS Rushing Passing Returns SCORE BY PERIC EAM PPONENTS SCORING Tyland ourne	. 40/40.6 54/401 ST 7/5 13 4 9 0 0 0 0 0 0 0 0 0 0 0 0 0	30/42.8 49/341 8/3 22 7 11 4 3 Q4 OT PTS 6 49 0 118 6 64 0 208 F FG S PTS 1 9/13 0 38 0 24	Bryant TEAM OPPONENTS  * KICKOFF RETURNS Montgomery Bryant TEAM OPPONENTS Ryland TEAM OPPONENTS Ryland TEAM OPPONENTS Ryland () (49G) (48	1 2 14 14.0 14 0 14 10 110 7.9 25 0 17 11 168 9.9 25 0  No. Yds Avg Long TD 6 151 25.2 43 0 1 11 11.0 11 0 7 162 23.1 43 0 8 167 20.9 30 0  1-19 20-29 30-39 40-49 50+ 0/ 0 2/ 2 2/ 2 4/ 6 1/ 3 0/ 0 5/ 5 6/ 6 1/ 3 5/ 6 8G,48N,57N,51G) (29G,52N) (48N)
ET PUNTING AVG. ENALTIES/YARDS UMBLES/BALL LOS OUCHDOWNS Rushing Passing Returns SCORE BY PERIC EAM PPONENTS SCORING SYLVAN SUMMER STORY ENALTH STOR	. 40/40.6 54/401 ST 7/5 13 4 9 0 DDS Q1 Q2 Q 23 30 1 46 72 20 FD-Ru-Pa-Rt K-PA' 0 0 0 0 11/1: 4 0 4 0 2 2 0 0	30/42.8 49/341 8/3 22 7 11 4 3 Q4 OT PTS 6 49 0 118 6 49 0 208 T FG S PTS 1 9/13 0 38 0 24 0 12	Bryant TEAM OPPONENTS  * KICKOFF RETURNS Montgomery Bryant TEAM OPPONENTS  * FIELD GOALS Ryland TEAM OPPONENTS Ryland: () (49G) (48G) (43G) (30G, 24G, 49G)	1 2 14 14.0 14 0 14 10 110 7.9 25 0 17 11 168 9.9 25 0  No. Yds Avg Long TD 6 151 25.2 43 0 1 11 11.0 11 0 7 162 23.1 43 0 8 167 20.9 30 0  1-19 20-29 30-39 40-49 50+ 0/ 0 2/ 2 2/ 2 4/ 6 1/ 3 0/ 0 2/ 2 2/ 2 4/ 6 1/ 3 0/ 0 5/ 5 6/ 6 1/ 3 5/ 6 3G,48N,57N,51G) (29G,52N) (48N)
TET PUNTING AVG. PENALTIES/YARDS PUMBLES/BALL LOS POUCHDOWNS Rushing Passing Returns F SCORE BY PERIO PENAM	. 40/40.6 54/401 ST 7/5 13 4 9 0 DDS Q1 Q2 Q 23 30 1 46 72 20 FD-Ru-Pa-Rt K-PA 0 0 0 0 11/1: 4 0 4 0 2 2 0 0 2 0 2 0	30/42.8 49/341 8/3 22 7 111 4 3 Q4 OT PTS 6 49 0 118 6 64 0 208 T FG S PTS 1 9/13 0 38 0 24 0 12 0 12	Bryant TEAM OPPONENTS  * KICKOFF RETURNS Montgomery Bryant TEAM OPPONENTS  * FIELD GOALS Ryland TEAM OPPONENTS Ryland: () (49G) (48 (43G) (30G, 24G, 49G) OPP: (32G, 56G, 48G,	1 2 14 14.0 14 0 14 10 110 7.9 25 0 17 11 168 9.9 25 0  No. Yds Avg Long TD 6 151 25.2 43 0 1 11 11.0 11 0 7 162 23.1 43 0 8 167 20.9 30 0  1-19 20-29 30-39 40-49 50+ 0/ 0 2/ 2 2/ 2 4/ 6 1/ 3 0/ 0 2/ 2 2/ 2 4/ 6 1/ 3 0/ 0 5/ 5 6/ 6 1/ 3 5/ 6 3G, 48N, 57N, 51G) (29G, 52N) (48N) 0 (38G) , 51G) (23G, 49B, 55N) (52G) (23G,
ET PUNTING AVG. ENALTIES/YARDS UMBLES/BALL LOS OUCHDOWNS Rushing Passing Returns SCORE BY PERIO EAM PPONENTS SCORING Yland ourne lliott enry tevenson	. 40/40.6 54/401 T7/5 13 4 9 0 DDS Q1 Q2 Q 23 30 11 46 72 2  TD-Ru-Pa-Rt K-PA 0 0 0 0 11/1: 4 0 4 0 2 2 0 0 2 2 0 0 2 2 0 0	30/42.8 49/341 8/3 22 7 11 4  3 Q4 OT PTS 6 49 0 118 6 64 0 208 T FG S PTS 1 9/13 0 38 0 24 0 12 0 12	Bryant TEAM OPPONENTS  * KICKOFF RETURNS Montgomery Bryant TEAM OPPONENTS  * FIELD GOALS Ryland TEAM OPPONENTS Ryland: () (49G) (48 (43G) (30G, 24G, 49G) OPP: (32G, 56G, 48G,	1 2 14 14.0 14 0 14 10 110 7.9 25 0 17 11 168 9.9 25 0  No. Yds Avg Long TD 6 151 25.2 43 0 1 11 11.0 11 0 7 162 23.1 43 0 8 167 20.9 30 0  1-19 20-29 30-39 40-49 50+ 0/ 0 2/ 2 2/ 2 4/ 6 1/ 3 0/ 0 2/ 2 2/ 2 4/ 6 1/ 3 0/ 0 5/ 5 6/ 6 1/ 3 5/ 6 3G, 48N, 57N, 51G) (29G, 52N) (48N) 0 (38G) , 51G) (23G, 49B, 55N) (52G) (23G,
TET PUNTING AVG. TENALTIES/YARDS TUMBLES/BALL LOS TOUCHDOWNS Rushing Passing Returns ESCORE BY PERIO TENAM T	. 40/40.6 54/401 ST 7/5 13 4 9 0 DDS Q1 Q2 Q 23 30 1 46 72 20 FD-Ru-Pa-Rt K-PA 0 0 0 0 11/1: 4 0 4 0 2 2 0 0 2 0 2 0	30/42.8 49/341 8/3 22 7 111 4 3 Q4 OT PTS 6 49 0 118 6 64 0 208 T FG S PTS 1 9/13 0 38 0 24 0 12 0 12	Bryant TEAM OPPONENTS  * KICKOFF RETURNS Montgomery Bryant TEAM OPPONENTS  * FIELD GOALS Ryland TEAM OPPONENTS Ryland: () (49G) (48 (43G) (30G, 24G, 49G) OPP: (32G, 56G, 48G,	1 2 14 14.0 14 0 14 10 110 7.9 25 0 17 11 168 9.9 25 0  No. Yds Avg Long TD 6 151 25.2 43 0 1 11 11.0 11 0 7 162 23.1 43 0 8 167 20.9 30 0  1-19 20-29 30-39 40-49 50+ 0/ 0 2/ 2 2/ 2 4/ 6 1/ 3 0/ 0 2/ 2 2/ 2 4/ 6 1/ 3 0/ 0 5/ 5 6/ 6 1/ 3 5/ 6 3G, 48N, 57N, 51G) (29G, 52N) (48N) 0 (38G) , 51G) (23G, 49B, 55N) (52G) (23G,
TET PUNTING AVG. PENALTIES/YARDS PUMBLES/BALL LOS PUMBLES	. 40/40.6 54/401 T7/5 13 4 9 0 DDS Q1 Q2 Q 23 30 11 46 72 2  TD-Ru-Pa-Rt K-PA 0 0 0 0 11/1: 4 0 4 0 2 2 0 0 2 2 0 0 2 2 0 0	30/42.8 49/341 8/3 22 7 11 4  3 Q4 OT PTS 6 49 0 118 6 64 0 208 T FG S PTS 1 9/13 0 38 0 24 0 12 0 12	Bryant TEAM OPPONENTS  * KICKOFF RETURNS Montgomery Bryant TEAM OPPONENTS  * FIELD GOALS Ryland TEAM OPPONENTS Ryland: () (49G) (48 (43G) (30G, 24G, 49G) OPP: (32G, 56G, 48G,	1 2 14 14.0 14 0 14 10 110 7.9 25 0 17 11 168 9.9 25 0  No. Yds Avg Long TD 6 151 25.2 43 0 1 11 11.0 11 0 7 162 23.1 43 0 8 167 20.9 30 0  1-19 20-29 30-39 40-49 50+ 0/ 0 2/ 2 2/ 2 4/ 6 1/ 3 0/ 0 2/ 2 2/ 2 4/ 6 1/ 3 0/ 0 5/ 5 6/ 6 1/ 3 5/ 6 3G, 48N, 57N, 51G) (29G, 52N) (48N) 0 (38G) , 51G) (23G, 49B, 55N) (52G) (23G,
NET PUNTING AVG. PENALTIES/YARDS PUMBLES/BALL LOS COUCHDOWNS Rushing Passing Returns SCORE BY PERIC PENALTICAL PENALTIES PROPONENTS RYLAND RYL	. 40/40.6 54/401 ST 7/5 13 4 9 0  DDS Q1 Q2 Q 23 30 1 46 72 20  FD-Ru-Pa-Rt K-PA 0 0 0 0 11/1 4 0 4 0 2 2 0 0 2 2 0 0 2 0 2 0 2 2 0 0 1 0 1 0	30/42.8 49/341 8/3 22 7 11 4  3	Bryant TEAM OPPONENTS  * KICKOFF RETURNS Montgomery Bryant TEAM OPPONENTS  * FIELD GOALS Ryland TEAM OPPONENTS Ryland: () (49G) (48 (43G) (30G, 24G, 49G) OPP: (32G, 56G, 48G,	1 2 14 14.0 14 0 14 10 110 7.9 25 0 17 11 168 9.9 25 0  No. Yds Avg Long TD 6 151 25.2 43 0 1 11 11.0 11 0 7 162 23.1 43 0 8 167 20.9 30 0  1-19 20-29 30-39 40-49 50+ 0/ 0 2/ 2 2/ 2 4/ 6 1/ 3 0/ 0 2/ 2 2/ 2 4/ 6 1/ 3 0/ 0 5/ 5 6/ 6 1/ 3 5/ 6 3G, 48N, 57N, 51G) (29G, 52N) (48N) 0 (38G) , 51G) (23G, 49B, 55N) (52G) (23G,
TET PUNTING AVG. PENALTIES/YARDS PUMBLES/BALL LOS PUMBLES/BALL LOS PUMBLES/BALL LOS PUMBLES/BALL LOS PUMBLES/BALL LOS PASSING RETURNS SCORE BY PERIO PONENTS SCORING SYLAND PONENTS SCORING STORY PONENTS PONE	. 40/40.6 54/401 ST 7/5 13 4 9 0 DDS Q1 Q2 Q 23 30 1 46 72 2 10 0 0 0 11/1: 4 0 4 0 2 2 0 0 2 0 2 0 2 2 0 0 1 0 1 0 1 0 1 0	30/42.8 49/341 8/3 22 7 11 4  3 Q4 OT PTS 6 49 0 118 6 64 0 208 T FG S PTS 1 9/13 0 324 0 12 0 12 0 12 0 6 6 6 0 6	Bryant TEAM OPPONENTS  * KICKOFF RETURNS Montgomery Bryant TEAM OPPONENTS  * FIELD GOALS Ryland TEAM OPPONENTS Ryland: () (49G) (48 (43G) (30G, 24G, 49G) OPP: (32G, 56G, 48G,	1 2 14 14.0 14 0 14 10 110 7.9 25 0 17 11 168 9.9 25 0  No. Yds Avg Long TD 6 151 25.2 43 0 1 111 11.0 11 0 7 162 23.1 43 0 8 167 20.9 30 0  1-19 20-29 30-39 40-49 50+ 0/ 0 2/ 2 2/ 2 4/ 6 1/ 3 0/ 0 2/ 2 2/ 2 4/ 6 1/ 3 0/ 0 5/ 5 6/ 6 1/ 3 5/ 6 3G, 48N, 57N, 51G) (29G, 52N) (48N) 0 (38G) , 51G) (23G, 49B, 55N) (52G) (23G,
NET PUNTING AVG. PENALTIES/YARDS PUNBLES/BALL LOS PUNBLES/BALL LOS PUNBLES/BALL LOS RUSHING Passing Returns SCORE BY PERIO PENAM PEPONENTS SCORING Ryland Bourne Elliott Henry Stevenson P. Brown Gesicki Smith-Schuster Judon	. 40/40.6 54/401 T7/5 13 4 9 0 DDS Q1 Q2 Q 23 30 11 46 72 20 FD-Ru-Pa-Rt K-PA 0 0 0 0 11/1: 4 0 4 0 2 2 0 0 2 2 0 0 2 2 0 0 1 0 1 0 1 0 1 0 0 0 0 0	30/42.8 49/341 8/3 22 7 11 4  3 Q4 OT PTS 6 49 0 118 6 64 0 208 T FG S PTS 1 9/13 0 38 0 24 0 12 0 12 0 12 0 6 0 6 0 6 0 6 1 2	Bryant TEAM OPPONENTS  * KICKOFF RETURNS Montgomery Bryant TEAM OPPONENTS  * FIELD GOALS Ryland TEAM OPPONENTS Ryland: () (49G) (48 (43G) (30G, 24G, 49G) OPP: (32G, 56G, 48G,	1 2 14 14.0 14 0 14 10 110 7.9 25 0 17 11 168 9.9 25 0  No. Yds Avg Long TD 6 151 25.2 43 0 1 11 11.0 11 0 7 162 23.1 43 0 8 167 20.9 30 0  1-19 20-29 30-39 40-49 50+ 0/ 0 2/ 2 2/ 2 4/ 6 1/ 3 0/ 0 2/ 2 2/ 2 4/ 6 1/ 3 0/ 0 5/ 5 6/ 6 1/ 3 5/ 6 3G, 48N, 57N, 51G) (29G, 52N) (48N) 0 (38G) , 51G) (23G, 49B, 55N) (52G) (23G,
NET PUNTING AVG. PENALTIES/YARDS FUMBLES/BALL LOS FUMBLES/BALL LOS FOUCHDOWNS Rushing Passing Returns * SCORE BY PERIO FEAM DPPONENTS * SCORING Ryland Bourne Elliott Henry Stevenson P. Brown Gesicki Smith-Schuster Judon FEAM 1	. 40/40.6 54/401 ST 7/5 13 4 9 0  DDS Q1 Q2 Q 23 30 1 46 72 2  FD-Ru-Pa-Rt K-PA 0 0 0 0 11/1: 4 0 4 0 2 2 0 0 2 2 0 0 1 0 1 0 1 0 1 0 1 0 1 0 1 0 1 0 0 0 0 0	30/42.8 49/341 8/3 22 7 11 4  3	Bryant TEAM OPPONENTS  * KICKOFF RETURNS Montgomery Bryant TEAM OPPONENTS  * FIELD GOALS Ryland TEAM OPPONENTS Ryland: () (49G) (48 (43G) (30G, 24G, 49G) OPP: (32G, 56G, 48G,	1 2 14 14.0 14 0 14 10 110 7.9 25 0 17 11 168 9.9 25 0  No. Yds Avg Long TD 6 151 25.2 43 0 1 11 11.0 11 0 7 162 23.1 43 0 8 167 20.9 30 0  1-19 20-29 30-39 40-49 50+ 0/ 0 2/ 2 2/ 2 4/ 6 1/ 3 0/ 0 2/ 2 2/ 2 4/ 6 1/ 3 0/ 0 5/ 5 6/ 6 1/ 3 5/ 6 3G, 48N, 57N, 51G) (29G, 52N) (48N) 0 (38G) , 51G) (23G, 49B, 55N) (52G) (23G,
Passing Returns  * SCORE BY PERIO  DPPONENTS  * SCORING  Ryland Bourne Elliott Henry Stevenson P. Brown Gesicki Smith-Schuster Judon TEAM 1 DPPONENTS 2	. 40/40.6 54/401 ST 7/5 13 4 9 0  DDS Q1 Q2 Q 23 30 1 46 72 2  FD-Ru-Pa-Rt K-PA 0 0 0 0 11/1: 4 0 4 0 2 2 0 0 2 0 2 0 1 0 1 0 1 0 1 0 1 0 1 0 1 0 1 0 1 0 1 0 1 0 1 0 1 0 1 0 1 0 1 0 1 0 1 0 1 3 4 9 0 11/1: 22 7 11 4 19/20	30/42.8 49/341 8/3 22 7 11 4  3 Q4 OT PTS 6 49 0 118 6 64 0 208 T FG S PTS 1 9/13 0 38 0 24 0 12 0 12 0 12 0 6 0 6 0 6 0 6 1 2	Bryant TEAM OPPONENTS  * KICKOFF RETURNS Montgomery Bryant TEAM OPPONENTS  * FIELD GOALS Ryland TEAM OPPONENTS Ryland: () (49G) (48 (43G) (30G, 24G, 49G) OPP: (32G, 56G, 48G,	1 2 14 14.0 14 0 14 10 110 7.9 25 0 17 11 168 9.9 25 0  No. Yds Avg Long TD 6 151 25.2 43 0 1 11 11.0 11 0 7 162 23.1 43 0 8 167 20.9 30 0  1-19 20-29 30-39 40-49 50+ 0/ 0 2/ 2 2/ 2 4/ 6 1/ 3 0/ 0 2/ 2 2/ 2 4/ 6 1/ 3 0/ 0 5/ 5 6/ 6 1/ 3 5/ 6 3G, 48N, 57N, 51G) (29G, 52N) (48N) 0 (38G) , 51G) (23G, 49B, 55N) (52G) (23G,
NET PUNTING AVG. PENALTIES/YARDS PUMBLES/BALL LOS POUCHDOWNS Rushing Passing Returns SCORE BY PERIC PENAM PPONENTS RUSHING RUS	. 40/40.6 54/401 ST 7/5 13 4 9 0 DDS Q1 Q2 Q 23 30 1 46 72 2 10 40 72 2 10 11/1: 4 0 4 0 2 2 0 0 2 0 2 0 2 0 2 0 1	30/42.8 49/341 8/3 22 7 11 4  3 Q4 OT PTS 6 49 0 118 6 64 0 0 24 0 12 0 12 0 12 0 12 0 6 0 6 0 6 0 6 1 2 1 9/13 1 118 0 17/20 1 208	Bryant TEAM OPPONENTS  * KICKOFF RETURNS Montgomery Bryant TEAM OPPONENTS  * FIELD GOALS Ryland TEAM OPPONENTS Ryland: () (49G) (48G) (30G, 24G, 49G) OPP: (32G, 56G, 48G, 23G, 33G) (54G, 53G)	1 2 14 14.0 14 0 14 10 110 7.9 25 0 17 11 168 9.9 25 0  No. Yds Avg Long TD 6 151 25.2 43 0 1 11 11.0 11 0 7 162 23.1 43 0 8 167 20.9 30 0  1-19 20-29 30-39 40-49 50+ 0/ 0 2/ 2 2/ 2 4/ 6 1/ 3 0/ 0 5/ 5 6/ 6 1/ 3 5/ 6 36,48N,57N,51G) (29G,52N) (48N) 0 (38G) .51G) (23G,49B,55N) (52G) (23G, (25G,37G,30G,24G) (36G,42N) (30G)
TET PUNTING AVG. PENALTIES/YARDS PUMBLES/BALL LOS PUMBLES/BALL LOS PUMBLES/BALL LOS PUMBLES/BALL LOS PUMBLES/BALL LOS PARTICIPATION PARTICIPATION POMBUTS POMB	. 40/40.6 54/401 ST 7/5 13 4 9 0 DDS Q1 Q2 Q 23 30 1 46 72 2 10 40 72 2 10 11/1: 4 0 4 0 2 2 0 0 2 0 2 0 2 0 2 0 1	30/42.8 49/341 8/3 22 7 11 4  3 Q4 OT PTS 6 49 0 118 6 64 0 208 T FG S PTS 1 9/13 0 38 0 24 0 12 0 12 0 12 0 12 0 6 0 6 0 6 0 6 1 2 1 9/13 1 118 0 17/20 1 208 2, Bentley 1,	Bryant TEAM OPPONENTS  * KICKOFF RETURNS Montgomery Bryant TEAM OPPONENTS  * FIELD GOALS Ryland TEAM OPPONENTS Ryland: () (49G) (48 (43G) (30G, 24G, 49G) OPP: (32G, 56G, 48G, 23G, 33G) (54G, 53G)  Bryant 1, Dugger 1,	1 2 14 14.0 14 0 14 10 110 7.9 25 0 17 11 168 9.9 25 0  No. Yds Avg Long TD 6 151 25.2 43 0 1 11 11.0 11 0 7 162 23.1 43 0 8 167 20.9 30 0  1-19 20-29 30-39 40-49 50+ 0/ 0 2/ 2 2/ 2 4/ 6 1/ 3 0/ 0 5/ 5 6/ 6 1/ 3 5/ 6 3G,48N,57N,51G) (29G,52N) (48N) 0 (38G) 0 (316) 0 (23G,49B,55N) (52G) (23G, (25G,37G,30G,24G) (36G,42N) (30G)
NET PUNTING AVG. PENALTIES/YARDS FUMBLES/BALL LOS FUMBLES	. 40/40.6 54/401 ST 7/5 13 4 9 0 DDS Q1 Q2 Q 23 30 1 46 72 2 10 40 72 2 10 11/1: 4 0 4 0 2 2 0 0 2 0 2 0 2 0 2 0 1	30/42.8 49/341 8/3 22 7 11 4  3 Q4 OT PTS 6 49 0 118 6 64 0 208 T FG S PTS 1 9/13 0 38 0 24 0 12 0 12 0 12 0 12 0 12 0 6 6 0 6 6 0 6 6 1 2 1 9/13 1 118 0 17/20 1 208 2, Bentley 1,	Bryant TEAM OPPONENTS  * KICKOFF RETURNS Montgomery Bryant TEAM OPPONENTS  * FIELD GOALS Ryland TEAM OPPONENTS Ryland: () (49G) (48 (43G) (30G, 24G, 49G) OPP: (32G, 56G, 48G, 23G, 33G) (54G, 53G)  Bryant 1, Dugger 1,	1 2 14 14.0 14 0 14 10 110 7.9 25 0 17 11 168 9.9 25 0  No. Yds Avg Long TD 6 151 25.2 43 0 1 11 11.0 11 0 7 162 23.1 43 0 8 167 20.9 30 0  1-19 20-29 30-39 40-49 50+ 0/ 0 2/ 2 2/ 2 4/ 6 1/ 3 0/ 0 5/ 5 6/ 6 1/ 3 5/ 6 36,48N,57N,51G) (29G,52N) (48N) 0 (38G) .51G) (23G,49B,55N) (52G) (23G, (25G,37G,30G,24G) (36G,42N) (30G)
NET PUNTING AVG. PENALTIES/YARDS FUMBLES/BALL LOS TOUCHDOWNS Rushing Passing Returns * SCORE BY PERIC TEAM OPPONENTS * SCORING Ryland Bourne Elliott Henry Stevenson P. Brown Gesicki Smith-Schuster Judon TEAM 1 DPPONENTS 2 2-Pt Conv: TM 0-	DDS Q1 Q2 Q 23 30 1 46 72 2 26 72 2 27 2 2 28 72 2 29 0 0 1 1/1: 4 0 4 0 2 2 0 0 0 2 2 0 0 2 2 0 0 2 2 0 0 1 0 1 0 2 2 0 0 2 2 0 0 2 2 0 0 2 2 0 0 2 3 30 11/1: 4 0 4 0 2 2 0 0 2 2 0 0 2 3 0 0 1 1/1: 4 1 1/1: 2 2 0 0 1 0 1 0 1 0 1 0 1 0 1 0 2 2 0 0 2 2 0 0 2 2 0 0 3 4 9 0 11/1: 2 7 11 4 19/2: 2 7 0PP 2-2 Barmore 3, Uche	30/42.8 49/341 8/3 22 7 11 4  3 Q4 OT PTS 6 49 0 118 6 64 0 208 T FG S PTS 1 9/13 0 38 0 24 0 12 0 12 0 12 0 12 0 12 0 6 6 0 6 6 0 6 6 1 2 1 9/13 1 118 0 17/20 1 208 2, Bentley 1,	Bryant TEAM OPPONENTS  * KICKOFF RETURNS Montgomery Bryant TEAM OPPONENTS  * FIELD GOALS Ryland TEAM OPPONENTS Ryland: () (49G) (44 (43G) (30G, 24G, 49G) OPP: (32G, 56G, 48G, 23G, 33G) (54G, 53G)  Bryant 1, Dugger 1, Yds/Att TD TD% In	1 2 14 14.0 14 0 14 10 110 7.9 25 0 17 11 168 9.9 25 0  No. Yds Avg Long TD 6 151 25.2 43 0 1 11 11.0 11 0 7 162 23.1 43 0 8 167 20.9 30 0  1-19 20-29 30-39 40-49 50+ 0/ 0 2/ 2 2/ 2 4/ 6 1/ 3 0/ 0 2/ 2 2/ 2 4/ 6 1/ 3 0/ 0 5/ 5 6/ 6 1/ 3 5/ 6 3G,48N,57N,51G) (29G,52N) (48N) 0,58G) 0,51G) (23G,49B,55N) (52G) (23G, 025G,37G,30G,24G) (36G,42N) (30G)
NET PUNTING AVG. PENALTIES/YARDS FUMBLES/BALL LOS FOUCHDOWNS Rushing Passing Returns * SCORE BY PERIO TEAM DIPPONENTS * SCORING Ryland Bourne Elliott Henry Stevenson P. Brown Gesicki Smith-Schuster Judon TEAM DPPONENTS 2 2-Pt Conv: TM 0- SACKS: Judon 4, * PASSING Mac Jones	A0/40.6 54/401 ST 7/5 13 4 9 0 DDS Q1 Q2 Q 23 30 1 46 72 2 ED-Ru-Pa-Rt K-PA 0 0 0 0 11/1: 4 0 4 0 2 2 0 0 2 2 0 0 1 0 1 0 1 0 1 0 1 0 1 0 1 0 1 0 1 0 1 0 1 0 1 0 2 2 7 11 4 19/20 -2, OPP 2-2 Barmore 3, Uche Att C	30/42.8 49/341 8/3 22 7 11 4  3	Bryant TEAM OPPONENTS  * KICKOFF RETURNS Montgomery Bryant TEAM OPPONENTS  * FIELD GOALS Ryland TEAM OPPONENTS Ryland: () (49G) (48 (43G) (30G, 24G, 49G) OPP: (32G, 56G, 48G, 23G, 33G) (54G, 53G)  Bryant 1, Dugger 1, Yds/Att TD TD% II 6.31 9 3.5 8	1 2 14 14.0 14 0 14 10 110 7.9 25 0 17 11 168 9.9 25 0  No. Yds Avg Long TD 6 151 25.2 43 0 1 11 11.0 11 0 7 162 23.1 43 0 8 167 20.9 30 0  1-19 20-29 30-39 40-49 50+ 0/ 0 2/ 2 2/ 2 4/ 6 1/ 3 0/ 0 2/ 2 2/ 2 4/ 6 1/ 3 0/ 0 5/ 5 6/ 6 1/ 3 5/ 6 83,48N,57N,51G) (29G,52N) (48N) 0(38G) (38G) (25G,37G,30G,24G) (36G,42N) (30G)  , Gonzalez 1, Ja. Tavai 1, Wise 1 Int* Long Sack/Lost Rating 3 3.1 58t 16/ 105 82.5
NET PUNTING AVG. PENALTIES/YARDS FUMBLES/BALL LOS FOUCHDOWNS Rushing Passing Returns * SCORE BY PERIO FEAM DPPONENTS * SCORING	A0/40.6 54/401 ST 7/5 13 4 9 0 DDS Q1 Q2 Q 23 30 1 46 72 20 46 72 20 40 72 20 20 0 0 0 11/1 4 0 4 0 0 2 2 0 0 0 2 2 0 0 0 1 0 1 0 1 0 1 0 1 0 1 0 1 0 1 0 1 0 1 0 1 0 1 0 1 0 1 0 1 0 1 0 2 2 7 11 4 19/20 22, OPP 2-2 Barmore 3, Uche 260 18	30/42.8 49/341 8/3 22 7 11 4  3	Bryant TEAM OPPONENTS  * KICKOFF RETURNS Montgomery Bryant TEAM OPPONENTS  * FIELD GOALS Ryland TEAM OPPONENTS Ryland: () (49G) (44 (43G) (30G,24G,49G) OPP: (32G,56G,48G,23G,33G) (54G,53G)  Bryant 1, Dugger 1, Yds/Att TD TD% II 6.31 9 3.5 6 4.39 0 0.0 (	1 2 14 14.0 14 0 14 10 110 7.9 25 0 17 11 168 9.9 25 0  No. Yds Avg Long TD 6 151 25.2 43 0 1 11 11.0 11 0 7 162 23.1 43 0 8 167 20.9 30 0  1-19 20-29 30-39 40-49 50+ 0/ 0 2/ 2 2/ 2 4/ 6 1/ 3 0/ 0 5/ 5 6/ 6 1/ 3 5/ 6 36,48N,57N,51G) (29G,52N) (48N) (38G) ,51G) (23G,49B,55N) (52G) (23G, (25G,37G,30G,24G) (36G,42N) (30G)  , Gonzalez 1, Ja. Tavai 1, Wise nt Int% Long Sack/Lost Rating 3 3.1 58t 16/ 105 82.5 0 0.0 22 1/ 7 52.8
TET PUNTING AVG.  PENALTIES/YARDS  UMBLES/BALL LOS  COUCHDOWNS  Rushing  Passing  Returns  SCORE BY PERIC  PENAM  PPONENTS  SCORING  Tyland  Bourne  Hiliott  Henry  Stevenson  Brown  Besicki  mith-Schuster  Fudon  TeAM  PPONENTS  PLONE  PASSING  ACCESSING  Tolores  The Convert of the Conver	40/40.6 54/401 ST 7/5 13 4 9 0 DDS Q1 Q2 Q 23 30 1 46 72 2  EDP-Ru-Pa-Rt K-PA 0 0 0 0 11/1: 4 0 4 0 2 2 0 0 2 0 2 0 2 0 2 0 1 0 1 0 1 0 1 0 1 0 1 0 1 0 1 0 1 0 1 0 1 0 1 0 2 2 7 11 4 19/2: -2, OPP 2-2 Barmore 3, Uche Att Ci 260 1 0 1 260 1 0 1 260 1 0 1 260 1 0 1 260 1 0 1 260 1 0 1 260 1 0 1 27 28 3	30/42.8 49/341 8/3 22 7 11 4  3 Q4 OT PTS 6 49 0 118 6 64 0 0 24 0 12 0 12 0 12 0 12 0 6 0 6 0 6 1 2 1 9/13 1 118 0 17/20 1 208  2, Bentley 1, mp Yds Cmp% 173 1641 66.5 7 79 38.9 0 0	Bryant TEAM OPPONENTS  * KICKOFF RETURNS Montgomery Bryant TEAM OPPONENTS  * FIELD GOALS Ryland TEAM OPPONENTS Ryland: () (49G) (48G, 49G, 49G, 49G, 49G, 49G, 49G, 49G, 49	1 2 14 14.0 14 0 14 10 110 7.9 25 0 17 11 168 9.9 25 0  No. Yds Avg Long TD 6 151 25.2 43 0 1 11 11.0 11 0 7 162 23.1 43 0 8 167 20.9 30 0  1-19 20-29 30-39 40-49 50+ 0/ 0 2/ 2 2/ 2 4/ 6 1/ 3 0/ 0 5/ 5 6/ 6 1/ 3 5/ 6 8G,48N,57N,51G) (29G,52N) (48N) 0 (38G) 0,51G) (23G,49B,55N) (52G) (23G, 0,25G,37G,30G,24G) (36G,42N) (30G)  7 Gonzalez 1, Ja. Tavai 1, Wise 1 11
NET PUNTING AVG. PENALTIES/YARDS PUMBLES/BALL LOS COUCHDOWNS Rushing Passing Returns SCORE BY PERIC PENALTIES PENALT	A0/40.6 54/401 ST 7/5 13 4 9 0 DDS Q1 Q2 Q 23 30 1 46 72 29 24 0 0 0 11/1: 4 0 4 0 2 2 0 0 2 2 0 0 0 2 0 2 0 2 0 0 0 1 0 1 0 1 0 1 0 1 0 1 0 1 0 1 0 1 0 1 0 1 0 1 0 2 7 11 4 19/20 -2, OPP 2-2 Barmore 3, Uche Att C 260 18 0 278	30/42.8 49/341 8/3 22 7 11 4  3 Q4 OT PTS 6 49 0 118 6 64 0 208 T FG S PTS 1 9/13 0 38 0 24 0 12 0 12 0 12 0 12 0 66 0 6 0 6 0 6 0 6 1 2 1 9/13 1 118 0 17/20 1 208 2, Bentley 1, mp Yds Cmp% 173 1641 66.5 7 799 38.9 0 0 0 180 1720 64.7	Bryant TEAM OPPONENTS  * KICKOFF RETURNS MONTGOMERY Bryant TEAM OPPONENTS  * FIELD GOALS Ryland TEAM OPPONENTS Ryland: () (49G) (48G) (48G) (30G,24G,49G) OPP: (32G,56G,48G,23G,33G) (54G,53G)  Bryant 1, Dugger 1, Yds/Att TD TD% II 6.31 9 3.5 8 4.39 0 0.00 6.19 9 3.2 8	1 2 14 14.0 14 0 14 10 110 7.9 25 0 17 11 168 9.9 25 0  No. Yds Avg Long TD 6 151 25.2 43 0 1 11 11.0 11 0 7 162 23.1 43 0 8 167 20.9 30 0  1-19 20-29 30-39 40-49 50+ 0/0 2/2 2/2 4/6 1/3 0/0 5/5 6/6 1/3 5/6 86,48N,57N,51G) (29G,52N) (48N) 0 (38G) 0,51G) (23G,49B,55N) (52G) (23G,(25G,37G,30G,24G) (36G,42N) (30G)  7 Gonzalez 1, Ja. Tavai 1,Wise 11 11 11 11 11 11 11 11 11 11 11 11 11
ET PUNTING AVG. ENALTIES/YARDS UMBLES/BALL LOS OUCHDOWNS Rushing Passing Returns SCORE BY PERIC EAM PPONENTS SCORING Juliand Ourne lliott enry tevenson . Brown esicki mith-Schuster udon EAM 1 PPONENTS 2 -Pt Conv: TM 0- ACKS: Judon 4, PASSING ac Jones appe unningham	A0/40.6 54/401 ST 7/5 13 4 9 0 DDS Q1 Q2 Q 23 30 1 46 72 29 24 0 0 0 11/1: 4 0 4 0 2 2 0 0 2 2 0 0 0 2 0 2 0 2 0 0 0 1 0 1 0 1 0 1 0 1 0 1 0 1 0 1 0 1 0 1 0 1 0 1 0 2 7 11 4 19/20 -2, OPP 2-2 Barmore 3, Uche Att C 260 18 0 278	30/42.8 49/341 8/3 22 7 11 4  3 Q4 OT PTS 6 49 0 118 6 64 0 0 24 0 12 0 12 0 12 0 12 0 6 0 6 0 6 1 2 1 9/13 1 118 0 17/20 1 208  2, Bentley 1, mp Yds Cmp% 173 1641 66.5 7 79 38.9 0 0	Bryant TEAM OPPONENTS  * KICKOFF RETURNS MONTGOMERY Bryant TEAM OPPONENTS  * FIELD GOALS Ryland TEAM OPPONENTS Ryland: () (49G) (48G) (48G) (30G,24G,49G) OPP: (32G,56G,48G,23G,33G) (54G,53G)  Bryant 1, Dugger 1, Yds/Att TD TD% II 6.31 9 3.5 8 4.39 0 0.00 6.19 9 3.2 8	1 2 14 14.0 14 0 14 10 110 7.9 25 0 17 11 168 9.9 25 0  No. Yds Avg Long TD 6 151 25.2 43 0 1 11 11.0 11 0 7 162 23.1 43 0 8 167 20.9 30 0  1-19 20-29 30-39 40-49 50+ 0/ 0 2/ 2 2/ 2 4/ 6 1/ 3 0/ 0 5/ 5 6/ 6 1/ 3 5/ 6 8G,48N,57N,51G) (29G,52N) (48N) 0 (38G) 0,51G) (23G,49B,55N) (52G) (23G, 0,25G,37G,30G,24G) (36G,42N) (30G)  7 Gonzalez 1, Ja. Tavai 1, Wise 1 11

WWW.PATRIOTS.COM 

@PATRIOTS



# **2023 Defensive Statistics**

PLAYER	T	ACKL	S		SACKS		IN	TERCE	PTIO	NS		FUM	BLES			SP	. TEA	MS	
Name	П	UT	Α	S	Yds	QH	Int	Yds	TD	PD	FF	FR	Yds	TD	П	UT	Α	FF	FR
Ja'Whaun Bentley	55	25	30	1.0	9.0	5	0	0	0	3	0	0	0	0	0	0	0	0	0
Kyle Dugger	55	37	18	1.0	6.0	2	1	15	0	3	0	0	0	0	2	1	1	0	0
Jabrill Peppers	49	33	16	0.0	0.0	1	1	1	0	4	1	0	0	0	2	1	1	0	0
Jahlani Tavai	47	28	19	1.0	9.0	3	1	0	0	3	0	0	0	0	1	1	0	0	0
Myles Bryant	41	34	7	1.0	6.0	1	0	0	0	2	2	0	0	0	0	0	0	0	0
Deatrich Wise Jr.	26	11	15	1.0	9.0	2	0	0	0	0	0	0	0	0	0	0	0	0	0
Anfernee Jennings	24	19	5	0.0	0.0	1	0	0	0	0	0	1	0	0	0	0	0	0	0
Davon Godchaux	23	10	13	0.0	0.0	1	0	0	0	0	0	0	0	0	0	0	0	0	0
Christian Barmore	22	15	7	3.0	25.0	3	0	0	0	3	0	0	0	0	0	0	0	0	0
Christian Gonzalez	17	14	3	1.0	8.0	1	1	0	0	3	0	0	0	0	0	0	0	0	0
Mack Wilson Sr.	17	9	8	0.0	0.0	0	0	0	0	0	1	0	0	0	2	1	1	0	0
Lawrence Guy Sr.	15	8	7	0.0	0.0	0	0	0	0	0	0	0	0	0	0	0	0	0	0
Jonathan Jones	15	12	3	0.0	0.0	0	0	0	0	2	0	0	0	0	0	0	0	0	0
Matthew Judon	13	10	3	4.0	25.0	9	0	0	0	0	0	0	0	0	0	0	0	0	0
Jalen Mills	13	8	5	0.0	0.0	0	0	0	0	0	0	0	0	0	0	0	0	0	0
J.C. Jackson	13	11	2	0.0	0.0	0	0	0	0	Ω	0	0	0	0	0	0	0	0	0
Shaun Wade	12	12	0	0.0	0.0	0	0	0	0	1	0	0	0	0	0	0	0	0	0
Adrian Phillips	12	8	4	0.0	0.0	0	0	0	0	0	0	0	0	0	4	2	2	0	0
Marte Mapu	8	4	4	0.0	0.0	0	0	0	0	0	0	0	0	0	0	0	0	0	0
Keion White	7	3	4	0.0	0.0	0	0	0	0	1	0	0	0	0	0	0	0	0	0
Jack Jones	7	4	3	0.0	0.0	1	0	0	0	1	0	0	0	0	0	0	0	0	0
Josh Uche	6	5	1	2.0	10.0	3	0	0	0	0	0	0	0	0	0	0	0	0	0
Marcus Jones	5	4	1	0.0	0.0	0	0	0	0	0	0	1	0	0	0	0	0	0	0
Sam Roberts	4	2	2	0.0	0.0	0	0	0	0	0	0	0	0	0	0	0	0	0	0
Daniel Ekuale	3	2	1	0.0	0.0	0	0	0	0	0	1	0	0	0	0	0	0	0	0
Ameer Speed	2	2	0	0.0	0.0	0	0	0	0	0	0	0	0	0	1	1	0	0	0
Jeremiah Pharms Jr.	1	0	1	0.0	0.0	0	0	0	0	0	0	0	0	0	0	0	0	0	0
Chris Board	0	0	0	0.0	0.0	0	0	0	0	0	0	0	0	0	4	3	1	0	0
Ty Montgomery II	0	0	0	0.0	0.0	0	0	0	0	0	0	0	0	0	2	2	0	0	0
Matthew Slater	0	0	0	0.0	0.0	0	0	0	0	0	0	0	0	0	2	2	0	0	0
Joe Cardona	0	0	0	0.0	0.0	0	0	0	0	0	0	0	0	0	1	1	0	0	0
Brenden Schooler	0	0	0	0.0	0.0	0	0	0	0	0	0	1	0	0	8	7	1	0	0
	512	330	182	15.0	107.0	33	4	16	0	29	5	3	0	0	29	22	7	0	0

FUMBLES	- LOS	Г (7-5)									
		Own									
	No.	Lost	Rec	O.B.							
Ezekiel Elliott	1	1	0	0							
Demario Douglas	1	1	0	0							
Kendrick Bourne	1	1	0	0							
Mac Jones	2	2	0	0							
Jabrill Peppers	1	0	0	1							
Marcus Jones	1	0	0	1							
	7	5	0	2							

	KEY
TT-Total Tackles	Int/Yds-Interceptions/Yards Returned
UT-Unassisted Tackles	PD-Passes Defensed
A-Assisted Tackles	FF-Forced Fumbles
A-ASSISTER TACKIES	FF-Forceu Fullibles

BLOCKE	) KICK	S	
	ΧP	FG	Р
Brenden Schooler	0	1	0
Totals	0	1	0

# NEW ENGLAND PATRIOTS 2023 STATS PACK PATRIOTS PARTICIPATION

3		Re	gular	Sea	son			•	PA		<b>U</b>											
Player	POS	В	GS	DNP	INA	PHI	MIA	at NYJ	at DAL	ON	at LV	BUF	at MIA	WAS	# IND	at NYG	LAC	at PIT	KC	at DEN	at BUF	CYN
Anderson, Calvin	OL	6	2	0	2	RT	RT	sub	sub	sub	sub	Х	Х									
Andrews, David	С	8	8	0	0	С	С	С	С	С	С	С	С									
Andrews, Jake	C	8	0	0	0	sub	sub	sub	sub	sub	sub	sub	sub									
Baringer, Bryce Barmore, Christian	DL	8	3	0	0	sub DL	sub DL	sub sub	sub sub	sub	sub DL	sub	sub									
Bentley, Ja'Whaun	LB	8	8	0	0	LB	LB	LB	LB	LB	LB	LB	LB									
Board, Chris	LB	8	0	0	0	sub	sub	sub	sub	sub	sub	sub	sub									
Bourne, Kendrick	WR	8	5	0	0	WR	sub	sub	sub	WR	WR	WR	WR									
Boutte, Kayshon	WR TE	8	0	0	7	sub	X	X	X	X	X	X	X									
Brown, Pharaoh Brown, Trent	OL	7	7	0	1	sub LT	TE x	sub LT	TE LT	TE LT	sub LT	sub LT	sub LT									
Bryant, Myles	DB	8	4	0	0	DB	sub	LCB	LCB	RCB	sub	sub	sub									
Cardona, Joe	LS	8	0	0	0	sub	sub	sub	sub	sub	sub	sub	sub									
Cunningham, Malik	QB	1	0	0	1	ps	ps	ps	ps	ps	sub	х	ps									
Davis, Cody	DB	2	0	0	0		rve lis					sub	sub									
Douglas, Demario Dugger, Kyle	WR DB	7	2	0	0	sub S	sub S	sub S	sub S	sub S	S	WR S	WR S									
Ekuale, Daniel	DL	3	0	0	0	sub	sub	sub	IR	IR	IR	IR	IR									
Elliott, Ezekiel	RB	8	0	0	0	sub	sub	sub	sub	sub	sub	sub	sub									
Gesicki, Mike	TE	8	4	0	0	TE	TE	TE	TE	sub	sub	sub	sub									
Godchaux, Davon	DL	8	8	0	0	DL	DL	DL	DL	DL	DL	DL	DL									
Gonzalez, Christian	СВ	4	4	0	0	RCB	RCB	RCB		IR	IR	IR	IR									
Grier, Will	QB	8	6	0	6	- de	9/23	3rd	3rd	3rd	X	3rd	3rd									
Guy Sr., Lawrence Henry, Hunter	DL TE	8	7	0	0	sub	sub TE	DL TE	DL TE	DL sub	DL TE	DL TE	DL TE									
Hill, Trysten	DL	1	0	0	0		Signed			ps	ps	sub	ps									
Jackson, J.C.	СВ	4	3	0	0		red via			sub	RCB	RCB	RCB									
Jennings, Anfernee	LB	6	5	0	2	х	х	LB	sub	LB	LB	LB	LB									
Jones, Jack	СВ	2	0	0	0	IR	IR	IR	IR	IR	IR	sub	sub									
Jones, Jonathan	DB	5	5	0	3	LCB	Х	X	X	LCB	LCB	LCB	LCB									
Jones, Mac Jones, Marcus	QB DB	8	8	0	0	QB sub	QB LCB	QB IR	QB IR	QB IR	QB IR	QB IR	QB IR									
Judon, Matthew	LB	4	2	0	1	LB	sub	sub	LB	X	IR	IR	IR									
Lowe, Vederian	OL	6	5	1	1	dnp	LT	RT	RT	RT	RT	sub	X									
Mafi, Atonio	OL	8	4	0	0	LG	sub	sub	LG	LG	LG	sub	sub									
Mapu, Marte	LB	8	1	0	0	sub	DB	sub	sub	sub	sub	sub	sub									
McDermott, Conor	OL	0	0	1	0								dnp									
Mills, Jalen Montgomery II, Ty	DB RB	8	0	0	0	sub	sub	sub	sub	sub	sub	DB sub	DB sub									
Munson, Calvin	LB	2	0	0	0	sub	sub sub	sub ps	sub	sub ps	ps	ps	ps									
Onwenu, Mike	OL	6	6	1	1	Х	RG	RG	RG	RG	dnp	RT	RT									
Parker, DeVante	WR	7	7	0	1	х	WR	WR	WR	WR	WR	WR	WR									
Peppers, Jabrill	DB	8	8	0	0	S	S	S	S	S	S	S	S									
Pharms, Jeremiah	DL	3	0	0	0	ps	ps	ps	sub	sub	sub	ps	ps									
Phillips, Adrian Reagor, Jalen	DB WR	8	0	1	0	sub	sub	sub	sub	DB	sub	sub	sub									
Reiff, Riley	OL	1	0	0	1	ps IR	dnp IR	ps IR	ps IR	ps sub	sub x	sub	sub									
Roberts, Sam	DL	6	1	0	2	X	X	DL		sub	sub											
Ryland, Chad	K	8	0	0	0	sub	sub	sub		sub	sub	sub	sub									
Schooler, Brenden	DB	8	0	0	0	sub	sub	sub	sub	sub	sub	sub	sub									
Slater, Matthew	WR	8	0	0	0	sub	sub	sub		sub	sub	sub	sub									
Smith-Schuster, JuJu	WR	6	3	0	2	WR	sub	WR		WR	X	X	sub									
Sow, Sidy Speed, Ameer	OL DB	5	0	0	1	RG sub	X	x sub	sub	sub sub	RG sub	RG relea	RG									
Stevenson, Rhamondre	RB	8	8	0	0	RB	RB	RB	RB	RB	RB	RB	RB									
Strange, Cole	OL	4	4	0	4	Х	LG	LG	х	X	X	LG	LG									
Tavai, Jahlani	LB	8	7	0	0	LB	LB	LB	LB	sub	LB	LB	LB									
Thornton, Tyquan	WR	2	1	0	1	IR	IR	IR	IR	IR	WR	sub	Х									
Uche, Josh	LB	6	2	0	2	sub	LB	sub		LB	sub	X	x									
Wade, Shaun	CB	7	0	0	3	X	sub	sub	DB	sub	sub	sub	sub									
Wheatley Jr., Tyrone White, Keion	OL DE	7	3	0	1	sub	sub	X DE	sub	x sub	IR DE	IR x	IR DE									
Wilson Sr., Mack	LB	8	0	0	0	sub		sub		sub	sub		sub									
Wise Jr., Deatrich	DL	8	5	0	0	DL	DL	sub		DL	sub	DL	sub									$\neg$
Zappe, Bailey	QB	2	0	5	1	dnp			sub	sub	3rd											
Totals		376	176	9	48																	

x - inactive / CAPS - starters / sub - played / dnp - did not play / ps - Practice Squad / JF - Jumbo Formation

KEY:

Not on active roster



### **NEW ENGLAND PATRIOTS 2023 STATS PACK**

### **GAME-BY-GAME STARTERS**

	•											
					20	023 OFFE	NSIVE STA	ARTERS BY GAN	1E			
Date	Opponent	WR	LT	LG	С	RG	RT	TE	TE	WR	QB	RB
09/10	Philadelphia	Bourne	T. Brown	Mafi	D. Andrews	Sow	Anderson	Henry	Gesicki	Smith-Schuster	Mac Jones	Stevens
09/17	Miami	Parker	Lowe	Strange	D. Andrews	Onwenu	Anderson	Henry	Gesicki	Brown (TE)	Mac Jones	Stevens
09/24	at NY Jets	Parker	T. Brown	Strange	D. Andrews	Onwenu	Lowe	Henry	Gesicki	Smith-Schuster	Mac Jones	Stevens
10/01	at Dallas	Parker	T. Brown	Mafi	D. Andrews	Onwenu	Lowe	Henry	Gesicki	Brown (TE)	Mac Jones	Stevens
10/08	New Orleans	Parker	T. Brown	Mafi	D. Andrews	Onwenu	Lowe	Brown	Bourne (WR)	Smith-Schuster	Mac Jones	Stevens
10/15	at Las Vegas	Parker	T. Brown	Mafi	D. Andrews	Sow	Lowe	Henry	Bourne (WR)	Thornton	Mac Jones	Stevens
10/22	Buffalo	Parker	T. Brown	Strange	D. Andrews	Sow	Onwenu	Henry	Bourne (WR)	Douglas	Mac Jones	Stevens
10/29	at Miami	Parker	T. Brown	Strange	D. Andrews	Sow	Onwenu	Henry	Bourne (WR)	Douglas	Mac Jones	Stevens
11/05	Washington											
11/12	# Indianapolis											
11/26	at NY Giants											
12/03	LA Chargers											
12/07	at Pittsburgh											
12/18	Kansas City											
12/24	at Denver											
12/31	at Buffalo											
TBD	NY Jets											
					20	023 DEFE	NSIVE STA	ARTERS BY GAN	1E			
Date	Opponent	DL	DL	DL	LB	LB	LB	DB	LCB	RCB	S	S
09/10	Philadelphia	Wise	Godchaux	Barmore	Judon	Bentley	Tavai	Bryant	Jo. Jones	Gonzalez	Dugger	Pepper
09/17	Miami	Wise	Godchaux	Barmore	Uche	Bentley	Tavai	Mapu	Marcus Jones	Gonzalez	Dugger	Peppei
09/24	at NY Jets	White	Godchaux	Guy	Roberts (DL)	Bentley	Tavai	Jennings (LB)	Bryant	Gonzalez	Dugger	Peppei
10/01	at Dallas	Wise	Godchaux	Guy	Judon	Bentley	Tavai	Wade	Bryant	Gonzalez	Dugger	Pepper
10/08	New Orleans	Wise	Godchaux	Guy	Uche	Bentley	Jennings	Phillips	Jo. Jones	Bryant	Dugger	Pepper
10/15	at Las Vegas	Barmore	Godchaux	Guy	White (DE)	Bentley	Tavai	Jennings (LB)	Jo. Jones	Jackson	Dugger	Peppei
10/22	Buffalo	Wise	Godchaux	Guy	Jennings	Bentley	Tavai	Mills	Jo. Jones	Jackson	Dugger	Peppe
10/29	at Miami	White	Godchaux	Guy	Jennings	Bentley	Tavai	Mills	Jo. Jones	Jackson	Dugger	Peppei
11/05	Washington											
11/12	# Indianapolis											
11/26	at NY Giants											
12/03	LA Chargers											
12/07	at Pittsburgh											
12/18	Kansas City											
12/24	at Denver											
12/31	at Buffalo											
TBD	NY Jets											
				202	3 GAME-BY	-GAME IN	NACTVES					
Date	Opponent											
09/10	Philadelphia	Parker	Wade	Jennings	Strange	Onwenu	Roberts					
00/17	Miami	Speed	lo lones	lonnings	Cow	Drown	Poutto	Doborto				

				202	3 GAME-BY	-GAME IN	NACTVES		
Date	Opponent								
09/10	Philadelphia	Parker	Wade	Jennings	Strange	Onwenu	Roberts		
09/17	Miami	Speed	Jo. Jones	Jennings	Sow	Brown	Boutte	Roberts	
09/24	at NY Jets	Grier (3rd QB)	Jo. Jones	Sow	Wheatley	Boutte			
10/01	at Dallas	Grier (3rd QB)	Jo. Jones	Strange	Wheatley	Boutte			
10/08	New Orleans	Grier (3rd QB)	Judon	Strange	Wheatley	Boutte	Anderson		
10/15	at Las Vegas	Zappe (3rd QB)	Smith-Schuster	Strange	Grier	Boutte	Reiff	Douglas	
10/22	Buffalo	Grier (3rd QB)	Smith-Schuster	Uche	Cunningham	Boutte	White	Anderson	
10/29	at Miami	Grier (3rd QB)	Thornton	Uche	Lowe	Boutte	Anderson		
11/05	Washington								
11/12	# Indianapolis								
11/26	at NY Giants								
12/03	LA Chargers								
12/07	at Pittsburgh								
12/18	Kansas City								
12/24	at Denver								
12/31	at Buffalo								
TBD	NY Jets								



# 2023 NEW ENGLAND PATRIOTS ROSTER AS OF OCTOBER 31, 2023

ALPHABETICAL ROSTER									
#	NAME	POS	HT	WT	BORN	YR	COLLEGE	H.S. HOMETOWN	
76	Anderson, Calvin	OL	6-5	305	3/25/1996	5	Texas	Austin, Texas	
60	Andrews, David	С	6-3	300	7/10/1992	9	Georgia	Johns Creek, Ga.	
67	Andrews, Jake	С	6-3	308	11/11/1999	R	Troy	Millbrook, Ala,	
17	Baringer, Bryce	Р	6-3	215	4/26/1999	R	Michigan State	Pontiac, Mich.	
90	Barmore, Christian	DL	6-5	315	7/28/1999	3	Alabama	Philadelphia, Pa.	
8	Bentley, Ja'Whaun	LB	6-2	250	8/24/1996	6	Purdue	Glenarden, Md.	
45	Board, Chris	LB	6-2	244	7/23/1995	6	North Dakota State	Orlando, Fla.	
84	Bourne, Kendrick	WR	6-1	205	8/4/1995	7	Eastern Washington	Portland, Ore.	
80	Boutte, Kayshon	WR	6-0	197	5/7/2002	R	Louisiana State	New Iberia, La.	
86	Brown, Pharaoh	TE	6-5	246	5/4/1994	6	Oregon	Lyndhurst, Ohio	
77	Brown, Trent	OL	6-8	370	4/13/1993	9	Florida	Albany, Ga.	
27	Bryant, Myles	DB	5-9	192	1/2/1998	4	Washington	Pasadena, Calif.	
49	Cardona, Joe	LS	6-3	245	4/16/1992	9	Navy	El Cajon, Calif.	
22	Davis, Cody	DB	6-2	205	6/6/1989	11	Texas Tech	Stephenville, Texas	
81	Douglas, Demario	WR	5-8	192	12/8/2000	R	Liberty	Jacksonville, Fla.	
23	Dugger, Kyle	DB	6-2	222	3/22/1996	4	Lenoir-Rhyne	Decatur, Ga.	
15	Elliott, Ezekiel	RB	6-0	228	7/22/1995	8	Ohio State	St. Louis, Mo.	
88	Gesicki, Mike	TE	6-6	245	10/3/1995	6	Penn State	Stafford, N.J.	
92	Godchaux, Davon	DL	6-3	330	11/11/1994	7	Louisiana State	Plaquemine, La.	
19	Grier, Will	QB	6-1	215	4/3/1995	5	West Virginia	Davidson, N.C.	
93	Guy Sr., Lawrence	DL	6-4	315	3/17/1990	13	Arizona State	Las Vegas, Nev.	
85	Henry, Hunter	TE	6-5	258	12/7/1994	8	Arkansas	Little Rock, Ark.	
29	Jackson, J.C.	СВ	6-1	198	11/17/1995	6	Maryland	Immokalee, Fla.	
33	Jennings, Anfernee	LB	6-3	255	5/1/1997	4	Alabama	Dadeville, Ala.	
13	Jones, Jack	DB	5-11	180	12/20/1997	2	Arizona State	Long Beach, Calif.	
31	Jones, Jonathan	DB	5-10	185	9/20/1993	8	Auburn	Carrollton, Ga.	
10	Jones, Mac	QB	6-3	220	9/5/1998	3	Alabama	Jacksonville, Fla.	
59	Lowe, Vederian	OL	6-6	320	4/17/1999	2	Illinois	Rockford, III.	
68	Mafi, Atonio	OL	6-3	330	10/20/2000	R	UCLA	Shoreview, Calif.	
30	Mapu, Marte	LB	6-3	230	11/8/1999	R	Sacramento State	Hawthorne, Ca.	
2	Mills, Jalen	DB	6-0	200	4/6/1994	8	Louisiana State	Dallas, Texas	
14	Montgomery II, Ty	RB	6-0	220	1/22/1993	9	Stanford	Dallas, Texas	
71	Onwenu, Mike	OL	6-3	350	12/10/1997	4	Michigan	Detroit, Mich.	
1	Parker, DeVante	WR	6-3	215	1/20/1993	9	Louisville	Louisville, Ky.	
5	Peppers, Jabrill	DB	5-11	217	10/4/1995	7	Michigan	Paramus. N.J.	
21	Phillips, Adrian	DB	5-11	208	3/28/1992	-	Texas	Garland, Texas	
83	Reagor, Jalen	WR	5-11	197	1/2/1999	4	TCU	Waxahachie, Texas	
96	Roberts, Sam	DL	6-5	300	4/14/1998	2	Northwest Missouri St.		
37	Ryland, Chad	K	6-0	195	10/15/1999	R	Maryland	Lebanon, Pa.	
41	Schooler, Brenden	DB	6-1	210	5/30/1997	2	Texas	Dana Point, Calif.	
18	Slater, Matthew	WR	6-0	205	9/9/1985		UCLA	Anaheim, Calif.	
7	Smith-Schuster, JuJu	WR	6-0 6-1	215	11/22/1996	7	Southern California	Long Beach, Calif.	
62	Sow, Sidy	OL	6-5	318	6/10/1998	r R	Eastern Michigan	Bromont, Quebec	
38	Stevenson, Rhamondre	RB	6-0	227	2/23/1998	3	Oklahoma		
69		OL.	6-5	310	7/31/1998	2	Chattanooga	Las Vegas, Nev. Knoxville, Tenn.	
	Strange, Cole						•		
48	Tavai, Jahlani	LB	6-2	255	9/28/1996	5	Hawaii	Inglewood, Calif.	
11	Thornton, Tyquan	WR	6-2	185	8/7/2000	2	Baylor	Miami, Fla.	
55	Uche, Josh	LB	6-3	240	9/18/1998	4	Michigan	Miami, Fla.	
26	Wade, Shaun	CB	6-1	195	9/16/1998	3	Ohio State	Jacksonville, Fla.	
99	White, Keion	DE	6-5	290	1/20/1999	R	Georgia Tech	Garner, N.C.	
3	Wilson Sr., Mack	LB	6-1	246	2/14/1998	5	Alabama	Montgomery, Ala.	
91	Wise Jr., Deatrich	DL	6-6	280	7/26/1994	7	Arkansas	Carrollton, Texas	
4	Zappe, Bailey	QB	6-1	215	4/26/1999	2	Western Kentucky	Victoria, Texas	

# NAME POS 1 DeVante Parker WR 2 Jalen Mills DB 3 Mack Wilson Sr. LB 4 Bailey Zappe QB 5 Jabrill Peppers DB 7 JUJU Smith-Schuster WR 8 Ja'Whaun Bentley LB 10 Mac Jones QB 11 Tyquan Thornton WR 13 Jack Jones DB 14 Ty Montgomery II RB 15 Ezekiel Elliott RB 17 Bryce Baringer P 18 Matthew Slater WR 19 Will Grier QB 10 Will Grier QB 11 Kyle Dugger DB 12 Adrian Phillips DB 13 Kyle Dugger DB 14 Ty Montgomery II RB 16 Ezekiel Elliott RB 17 Bryce Baringer P 18 Matthew Slater WR 19 Will Grier QB 10 Will Grier QB 11 Adrian Phillips DB 12 Cody Davis DB 13 Ayle Dugger DB 14 Ty Montgomery II RB 15 Ezekiel Elliott RB 16 Ezekiel Elliott RB 17 Bryce Baringer P 18 Matthew Slater WR 19 Will Grier QB 10 Adrian Phillips DB 11 Tyquan Thornton DB 12 Adrian Phillips DB 13 Ayle Dugger DB 14 Ty Montgomery II RB 15 Ezekiel Elliott RB 16 Texton RB 17 Bryce Baringer P 18 Matthew Slater WR 19 Will Grier QB 18 Tyden RB 18 Tyden Phillips DB 18 Tyden RB 18 Tyden Phillips DB 18 Tyden RB 18 Jonathan Jones DB 18 Jonathan Jones DB 18 Jonathan Jones DB 18 Jonathan Jones DB 18 Tyden RB 18 Jonathan Jones DB 18 Tyden RB 18 Jonathan Jones DB 18 J		NUMERICAL ROSTER	
2         Jalen Mills         DB           3         Mack Wilson Sr.         LB           4         Bailey Zappe         QB           5         Jabrill Peppers         DB           7         JuJu Smith-Schuster         WR           8         Ja'Whaun Bentley         LB           10         Mac Jones         QB           11         Tyquan Thornton         WR           13         Jack Jones         DB           14         Ty Montgomery II         RB           15         Ezekiel Elliott         RB           17         Bryce Baringer         P           18         Matthew Slater         WR           19         Will Grier         QB           21         Adrian Phillips         DB           22         Cody Davis         DB           23         Kyle Dugger         DB           24         Adrian Phillips         DB           25         Myles Bryant         DB           26         Shaun Wade         CB           27         Myles Bryant         DB           29         J.C. Jackson         CB           30         Marte Mapu	#	NAME	POS
3         Mack Wilson Sr.         LB           4         Bailey Zappe         QB           5         Jabrill Peppers         DB           7         JuJu Smith-Schuster         WR           8         Ja'Whaun Bentley         LB           10         Mac Jones         QB           11         Tyquan Thornton         WR           13         Jack Jones         DB           14         Ty Montgomery II         RB           15         Ezekiel Elliott         RB           16         Ezekiel Elliott         RB           17         Bryce Baringer         P           18         Matthew Slater         WR           19         Will Grier         QB           21         Adrian Phillips         DB           22         Cody Davis         DB           23         Kyle Dugger         DB           24         Adrian Phillips         DB           25         Myles Bryant         DB           26         Shaun Wade         CB           27         Myles Bryant         DB           29         J.C. Jackson         CB           31         Jonathan Jones	-		
4         Bailey Zappe         QB           5         Jabrill Peppers         DB           7         JuJu Smith-Schuster         WR           8         Ja'Whaun Bentley         LB           10         Mac Jones         QB           11         Tyquan Thornton         WR           13         Jack Jones         DB           14         Ty Montgomery II         RB           15         Ezekiel Elliott         RB           17         Bryce Baringer         P           18         Matthew Slater         WR           19         Will Grier         QB           21         Adrian Phillips         DB           22         Cody Davis         DB           23         Kyle Dugger         DB           24         Adrian Phillips         DB           25         Shaun Wade         CB           27         Myles Bryant         DB           28         Shaun Wade         CB           29         J.C. Jackson         CB           30         Marte Mapu         LB           31         Jonathan Jones         DB           32         Anfernee Jennings	_		
5         Jabrill Peppers         DB           7         JuJu Smith-Schuster         WR           8         Ja'Whaun Bentley         LB           10         Mac Jones         QB           11         Tyquan Thornton         WR           13         Jack Jones         DB           14         Ty Montgomery II         RB           15         Ezekiel Elliott         RB           17         Bryce Baringer         P           18         Matthew Slater         WR           19         Will Grier         QB           21         Adrian Phillips         DB           22         Cody Davis         DB           23         Kyle Dugger         DB           24         Adrian Phillips         DB           25         Myles Bryant         DB           26         Shaun Wade         CB           27         Myles Bryant         DB           28         J.C. Jackson         CB           29         J.C. Jackson         CB           30         Marte Mapu         LB           31         Jonathan Jones         DB           32         Anfernee Jennings	_		
7         JuJu Smith-Schuster         WR           8         Ja'Whaun Bentley         LB           10         Mac Jones         QB           11         Tyquan Thornton         WR           13         Jack Jones         DB           14         Ty Montgomery II         RB           15         Ezekiel Elliott         RB           17         Bryce Baringer         P           18         Matthew Slater         WR           19         Will Grier         QB           21         Adrian Phillips         DB           22         Cody Davis         DB           23         Kyle Dugger         DB           24         Adrian Phillips         DB           25         Anger         DB           26         Shaun Wade         CB           27         Myles Bryant         DB           29         J.C. Jackson         CB           30         Marte Mapu         LB           31         Jonathan Jones         DB           33         Anfermed Jennings         LB           34         Anfermed Jennings         LB           35         Chad Ryland         <	•		
8         Ja'Whaun Bentley         LB           10         Mac Jones         QB           11         Tyquan Thornton         WR           13         Jack Jones         DB           14         Ty Montgomery II         RB           15         Ezekiel Elliott         RB           17         Bryce Baringer         P           18         Matthew Slater         WR           19         Will Grier         QB           21         Adrian Phillips         DB           22         Cody Davis         DB           23         Kyle Dugger         DB           24         Adrian Phillips         DB           25         Shaun Wade         CB           27         Myles Bryant         DB           28         Ashaun Wade         CB           29         J.C. Jackson         CB           30         Marte Mapu         LB           31         Jonathan Jones         DB           33         Anfernee Jennings         LB           34         Rhamondre Stevenson         RB           45         Chris Board         LB           45         Chris Board	_		
10         Mac Jones         QB           11         Tyquan Thornton         WR           13         Jack Jones         DB           14         Ty Montgomery II         RB           15         Ezekiel Elliott         RB           17         Bryce Baringer         P           18         Matthew Slater         WR           19         Will Grier         QB           21         Adrian Phillips         DB           22         Cody Davis         DB           23         Kyle Dugger         DB           26         Shaun Wade         CB           27         Myles Bryant         DB           28         Shaun Wade         CB           29         J.C. Jackson         CB           30         Marte Mapu         LB           31         Jonathan Jones         DB           33         Anfernee Jennings         LB           34         Anfernee Jennings         LB           35         Chad Ryland         K           48         Rhamondre Stevenson         RB           41         Brenden Schooler         DB           45         Chris Board	-		
11         Tyquan Thornton         WR           13         Jack Jones         DB           14         Ty Montgomery II         RB           15         Ezekiel Elliott         RB           17         Bryce Baringer         P           18         Matthew Slater         WR           19         Will Grier         QB           21         Adrian Phillips         DB           22         Cody Davis         DB           23         Kyle Dugger         DB           24         Shaun Wade         CB           27         Myles Bryant         DB           29         J.C. Jackson         CB           29         J.C. Jackson         CB           30         Marte Mapu         LB           31         Jonathan Jones         DB           33         Anfernee Jennings         LB           34         Tohad Ryland         K           35         Chad Ryland         K           46         Chris Board         LB           41         Brenden Schooler         DB           45         Chris Board         LB           48         Jahlani Tavai         LB<	_		
13         Jack Jones         DB           14         Ty Montgomery II         RB           15         Ezekiel Elliott         RB           15         Ezekiel Elliott         RB           15         Ezekiel Elliott         RB           16         Ezekiel Elliott         RB           17         Bryce Baringer         P           18         Matthew Slater         WR           19         Will Grier         QB           21         Adrian Phillips         DB           22         Cody Davis         DB           23         Kyle Dugger         DB           26         Shaun Wade         CB           27         Myles Bryant         DB           28         Shaun Wade         CB           30         Marte Mapu         LB           31         Jonathan Jones         DB           33         Anfernee Jennings         LB           37         Chad Ryland         K           38         Rhamondre Stevenson         RB           41         Brenden Schooler         DB           45         Chris Board         LB           48         Jahlani Tavai			
14         Ty Montgomery II         RB           15         Ezekiel Elliott         RB           17         Bryce Baringer         P           18         Matthew Slater         WR           19         Will Grier         QB           21         Adrian Phillips         DB           22         Cody Davis         DB           23         Kyle Dugger         DB           26         Shaun Wade         CB           27         Myles Bryant         DB           28         Myles Bryant         DB           30         Marte Mapu         LB           31         Jonathan Jones         DB           33         Anfernee Jennings         LB           37         Chad Ryland         K           48         Rhamondre Stevenson         RB           41         Brenden Schooler         DB           45         Chris Board         LB           45         Chris Board         LB           48         Jahlani Tavai         LB           49         Joe Cardona         LS           55         Josh Uche         LB           60         David Andrews <td< td=""><td></td><td></td><td></td></td<>			
15         Ezekiel Elliott         RB           17         Bryce Baringer         P           18         Matthew Slater         WR           19         Will Grier         QB           21         Adrian Phillips         DB           22         Cody Davis         DB           23         Kyle Dugger         DB           26         Shaun Wade         CB           27         Myles Bryant         DB           30         Marte Mapu         LB           31         Jonathan Jones         DB           33         Anfernee Jennings         LB           34         Jonathan Jones         DB           33         Anfernee Jennings         LB           34         Anfernee Jennings         LB           45         Chad Ryland         K           48         Rhamondre Stevenson         RB           45         Chris Board         LB           45         Chris Board         LB           48         Jahlani Tavai         LB           49         Joe Cardona         LS           55         Josh Uche         LB           48         Jahlani Tavai			
17         Bryce Baringer         P           18         Matthew Slater         WR           19         Will Grier         QB           21         Adrian Phillips         DB           21         Adrian Phillips         DB           22         Adrian Phillips         DB           23         Kyle Dugger         DB           26         Shaun Wade         CB           27         Myles Bryant         DB           29         J.C. Jackson         CB           30         Marte Mapu         LB           31         Jonathan Jones         DB           33         Anfermee Jennings         LB           37         Chad Ryland         K           38         Rhamondre Stevenson         RB           41         Brenden Schooler         DB           45         Chris Board         LB           48         Jahlani Tavai         LB           49         Joe Cardona         LS           55         Josh Uche         LB           59         Vederian Lowe         OL           60         David Andrews         C           62         Sidy Sow         O			
18         Matthew Slater         WR           19         Will Grier         QB           21         Adrian Phillips         DB           22         Cody Davis         DB           23         Kyle Dugger         DB           26         Shaun Wade         CB           27         Myles Bryant         DB           29         J.C. Jackson         CB           30         Marte Mapu         LB           31         Jonathan Jones         DB           33         Anfernee Jennings         LB           37         Chad Ryland         K           38         Rhamondre Stevenson         RB           41         Brenden Schooler         DB           45         Chris Board         LB           45         Chris Board         LB           48         Jahlani Tavai         LB           49         Joe Cardona         LS           55         Josh Uche         LB           59         Vederian Lowe         OL           60         David Andrews         C           62         Sidy Sow         OL           63         Atonio Mafi         OL			
19         Will Grier         QB           21         Adrian Phillips         DB           22         Cody Davis         DB           23         Kyle Dugger         DB           26         Shaun Wade         CB           27         Myles Bryant         DB           30         Marte Mapu         LB           31         Jonathan Jones         DB           33         Anfernee Jennings         LB           37         Chad Ryland         K           48         Rhamondre Stevenson         RB           41         Brenden Schooler         DB           45         Chris Board         LB           45         Chris Board         LB           49         Joe Cardona         LS           55         Josh Uche         LB           48         Jahlani Tavai         LB           49         Joe Cardona         LS           55         Josh Uche         LB           60         David Andrews         C           62         Sidy Sow         OL           67         Jake Andrews         C           68         Atonio Mafi         OL			-
21         Adrian Phillips         DB           22         Cody Davis         DB           23         Kyle Dugger         DB           26         Shaun Wade         CB           27         Myles Bryant         DB           29         J.C. Jackson         CB           30         Marte Mapu         LB           31         Jonathan Jones         DB           33         Anfernee Jennings         LB           37         Chad Ryland         K           48         Rhamondre Stevenson         RB           41         Brenden Schooler         DB           45         Chris Board         LB           48         Jahlani Tavai         LB           49         Joe Cardona         LS           55         Josh Uche         LB           48         Jahlani Tavai         LB           49         Vederian Lowe         OL           60         David Andrews         C           62         Sidy Sow         OL           63         Atonio Mafi         OL           69         Cole Strange         OL           71         Mike Onwenu         OL			
22         Cody Davis         DB           23         Kyle Dugger         DB           26         Shaun Wade         CB           27         Myles Bryant         DB           29         J.C. Jackson         CB           30         Marte Mapu         LB           31         Jonathan Jones         DB           33         Anfernee Jennings         LB           37         Chad Ryland         K           38         Rhamondre Stevenson         RB           41         Brenden Schooler         DB           45         Chris Board         LB           49         Joe Cardona         LS           55         Josh Uche         LB           59         Vederian Lowe         OL           60         David Andrews         C           62         Sidy Sow         OL           63         Atonio Mafi         OL           69         Cole Strange         OL           71         Mike Onwenu         OL           60         Kayshon Boutte         WR           81         Demario Douglas         WR           82         Jalen Reagor         WR			
23         Kyle Dugger         DB           26         Shaun Wade         CB           27         Myles Bryant         DB           29         J.C. Jackson         CB           30         Marte Mapu         LB           31         Jonathan Jones         DB           33         Anfernee Jennings         LB           37         Chad Ryland         K           48         Rhamondre Stevenson         RB           41         Brenden Schooler         DB           45         Chris Board         LB           45         Chris Board         LB           49         Joe Cardona         LS           55         Josh Uche         LB           59         Vederian Lowe         OL           60         David Andrews         C           62         Sidy Sow         OL           63         Atonio Mafi         OL           69         Cole Strange         OL           71         Mike Onwenu         OL           66         Calvin Anderson         OL           77         Trent Brown         OL           80         Kayshon Boutte         WR			
26         Shaun Wade         CB           27         Myles Bryant         DB           29         J.C. Jackson         CB           30         Marte Mapu         LB           31         Jonathan Jones         DB           33         Anfernee Jennings         LB           37         Chad Ryland         K           48         Rhamondre Stevenson         RB           41         Brenden Schooler         DB           45         Chris Board         LB           48         Jahlani Tavai         LB           49         Joe Cardona         LS           55         Josh Uche         LB           60         David Andrews         C           61         David Andrews         C           62         Sidy Sow         OL           63         Atonio Mafi         OL           69         Cole Strange         OL           71         Mike Onwenu         OL           76         Calvin Anderson         OL           77         Trent Brown         OL           80         Kayshon Boutte         WR           81         Demario Douglas         WR <td></td> <td></td> <td></td>			
27         Myles Bryant         DB           29         J.C. Jackson         CB           30         Marte Mapu         LB           31         Jonathan Jones         DB           33         Anfernee Jennings         LB           37         Chad Ryland         K           38         Rhamondre Stevenson         RB           41         Brenden Schooler         DB           45         Chris Board         LB           48         Jahlani Tavai         LB           49         Joe Cardona         LS           55         Josh Uche         LB           59         Vederian Lowe         OL           60         David Andrews         C           62         Sidy Sow         OL           63         Atonio Mafi         OL           69         Cole Strange         OL           61         Calvin Anderson         OL           62         Sidy Sow         OL           63         Kayshon Boutte         WR           81         Demario Douglas         WR           83         Jalen Reagor         WR           84         Kendrick Bourne         WR			
29         J.C. Jackson         CB           30         Marte Mapu         LB           31         Jonathan Jones         DB           31         Jonathan Jones         DB           33         Anfernee Jennings         LB           37         Chad Ryland         K           38         Rhamondre Stevenson         RB           41         Brenden Schooler         DB           45         Chris Board         LB           48         Jahlani Tavai         LB           49         Joe Cardona         LS           55         Josh Uche         LB           59         Vederian Lowe         OL           60         David Andrews         C           61         Jake Andrews         C           62         Sidy Sow         OL           63         Atonio Mafi         OL           64         Atonio Mafi         OL           65         Atonio Mafi         OL           66         Calvin Anderson         OL           71         Mike Onwenu         OL           72         Tent Brown         OL           80         Kayshon Boutte         WR			
30         Marte Mapu         LB           31         Jonathan Jones         DB           33         Anfernee Jennings         LB           37         Chad Ryland         K           38         Rhamondre Stevenson         RB           41         Brenden Schooler         DB           45         Chris Board         LB           48         Jahlani Tavai         LB           49         Joe Cardona         LS           55         Josh Uche         LB           60         David Andrews         C           62         Sidy Sow         OL           67         Jake Andrews         C           68         Atonio Mafi         OL           69         Cole Strange         OL           71         Mike Onwenu         OL           66         Eavin Anderson         OL           77         Trent Brown         OL           80         Kayshon Boutte         WR           81         Demario Douglas         WR           83         Jalen Reagor         WR           84         Kendrick Bourne         WR           85         Hunter Henry         TE<			
31         Jonathan Jones         DB           33         Anfernee Jennings         LB           37         Chad Ryland         K           48         Rhamondre Stevenson         RB           41         Brenden Schooler         DB           45         Chris Board         LB           48         Jahlani Tavai         LB           49         Joe Cardona         LS           55         Josh Uche         LB           60         David Andrews         C           61         David Andrews         C           62         Sidy Sow         OL           63         Atonio Mafi         OL           64         Atonio Mafi         OL           65         Atonio Mafi         OL           66         Atonio Mafi         OL           76         Calvin Anderson         OL           77         Trent Brown         OL           80         Kayshon Boutte         WR           81         Demario Douglas         WR           83         Jalen Reagor         WR           84         Kendrick Bourne         WR   85         Hunter Henry         TE     <			
33 Anfernee Jennings LB 37 Chad Ryland K 38 Rhamondre Stevenson RB 41 Brenden Schooler DB 45 Chris Board LB 48 Jahlani Tavai LB 49 Joe Cardona LS 55 Josh Uche LB 59 Vederian Lowe OL 60 David Andrews C 62 Sidy Sow OL 67 Jake Andrews C 68 Atonio Mafi OL 69 Cole Strange OL 77 Trent Brown OL 77 Trent Brown OL 80 Kayshon Boutte WR 81 Demario Douglas WR 83 Jalen Reagor WR 84 Kendrick Bourne WR 85 Hunter Henry TE 86 Pharaoh Brown TE 88 Mike Gesicki TE 90 Christian Barmore DL 91 Davon Godchaux DL 92 Davon Godchaux DL			
37         Chad Ryland         K           38         Rhamondre Stevenson         RB           41         Brenden Schooler         DB           45         Chris Board         LB           48         Jahlani Tavai         LB           49         Joe Cardona         LS           55         Josh Uche         LB           59         Vederian Lowe         OL           60         David Andrews         C           62         Sidy Sow         OL           63         Atonio Mafi         OL           69         Cole Strange         OL           71         Mike Onwenu         OL           76         Calvin Anderson         OL           77         Trent Brown         OL           80         Kayshon Boutte         WR           81         Demario Douglas         WR           83         Jalen Reagor         WR           84         Kendrick Bourne         WR           85         Hunter Henry         TE           86         Pharaoh Brown         TE           87         Hunter Henry         DL           88         Mike Gesicki         TE </td <td></td> <td></td> <td></td>			
38         Rhamondre Stevenson         RB           41         Brenden Schooler         DB           45         Chris Board         LB           48         Jahlani Tavai         LB           49         Joe Cardona         LS           55         Josh Uche         LB           59         Vederian Lowe         OL           60         David Andrews         C           62         Sidy Sow         OL           67         Jake Andrews         C           68         Atonio Mafi         OL           69         Cole Strange         OL           71         Mike Onwenu         OL           76         Calvin Anderson         OL           77         Trent Brown         OL           80         Kayshon Boutte         WR           81         Demario Douglas         WR           83         Jalen Reagor         WR           84         Kendrick Bourne         WR           85         Hunter Henry         TE           86         Pharaoh Brown         TE           88         Mike Gesicki         TE           90         Christian Barmore <t< td=""><td></td><td></td><td></td></t<>			
41         Brenden Schooler         DB           45         Chris Board         LB           48         Jahlani Tavai         LB           49         Joe Cardona         LS           55         Josh Uche         LB           59         Vederian Lowe         OL           60         David Andrews         C           62         Sidy Sow         OL           67         Jake Andrews         C           68         Atonio Mafi         OL           69         Cole Strange         OL           71         Mike Onwenu         OL           76         Calvin Anderson         OL           70         Calvin Anderson         OL           80         Kayshon Boutte         WR           81         Demario Douglas         WR           83         Jalen Reagor         WR           84         Kendrick Bourne         WR           85         Hunter Henry         TE           86         Pharaoh Brown         TE           88         Mike Gesicki         TE           90         Christian Barmore         DL           91         Davon Godchaux <td< td=""><td></td><td></td><td></td></td<>			
45         Chris Board         LB           48         Jahlani Tavai         LB           49         Joe Cardona         LS           55         Josh Uche         LB           59         Vederian Lowe         OL           60         David Andrews         C           62         Sidy Sow         OL           67         Jake Andrews         C           68         Atonio Mafi         OL           69         Cole Strange         OL           71         Mike Onwenu         OL           76         Calvin Anderson         OL           77         Trent Brown         OL           80         Kayshon Boutte         WR           81         Demario Douglas         WR           83         Jalen Reagor         WR           84         Kendrick Bourne         WR           85         Hunter Henry         TE           86         Pharaoh Brown         TE           88         Mike Gesicki         TE           90         Christian Barmore         DL           91         Deatrich Wise Jr.         DL           92         Davon Godchaux         DL			
48         Jahlani Tavai         LB           49         Joe Cardona         LS           55         Josh Uche         LB           59         Vederian Lowe         OL           60         David Andrews         C           62         Sidy Sow         OL           67         Jake Andrews         C           68         Atonio Mafi         OL           69         Cole Strange         OL           71         Mike Onwenu         OL           76         Calvin Anderson         OL           77         Trent Brown         OL           80         Kayshon Boutte         WR           81         Demario Douglas         WR           83         Jalen Reagor         WR           84         Kendrick Bourne         WR           85         Hunter Henry         TE           86         Pharaoh Brown         TE           88         Mike Gesicki         TE           90         Christian Barmore         DL           91         Davon Godchaux         DL           92         Davon Godchaux         DL           93         Lawrence Guy Sr.			
49         Joe Cardona         LS           55         Josh Uche         LB           59         Vederian Lowe         OL           60         David Andrews         C           62         Sidy Sow         OL           67         Jake Andrews         C           68         Atonio Mafi         OL           69         Cole Strange         OL           71         Mike Onwenu         OL           76         Calvin Anderson         OL           77         Trent Brown         OL           80         Kayshon Boutte         WR           81         Demario Douglas         WR           83         Jalen Reagor         WR           84         Kendrick Bourne         WR           85         Hunter Henry         TE           86         Pharaoh Brown         TE           88         Mike Gesicki         TE           90         Christian Barmore         DL           91         Daavon Godchaux         DL           92         Davon Godchaux         DL			
55         Josh Uche         LB           59         Vederian Lowe         OL           60         David Andrews         C           62         Sidy Sow         OL           67         Jake Andrews         C           68         Atonio Mafi         OL           69         Cole Strange         OL           71         Mike Onwenu         OL           76         Calvin Anderson         OL           77         Trent Brown         OL           80         Kayshon Boutte         WR           81         Demario Douglas         WR           83         Jalen Reagor         WR           84         Kendrick Bourne         WR           85         Hunter Henry         TE           86         Pharaoh Brown         TE           88         Mike Gesicki         TE           90         Christian Barmore         DL           91         Deatrich Wise Jr.         DL           92         Davon Godchaux         DL           93         Lawrence Guy Sr.         DL		Jahlani Tavai	
59         Vederian Lowe         OL           60         David Andrews         C           62         Sidy Sow         OL           67         Jake Andrews         C           68         Atonio Mafi         OL           69         Cole Strange         OL           71         Mike Onwenu         OL           76         Calvin Anderson         OL           77         Trent Brown         OL           80         Kayshon Boutte         WR           81         Demario Douglas         WR           83         Jalen Reagor         WR           84         Kendrick Bourne         WR           85         Hunter Henry         TE           86         Pharaoh Brown         TE           88         Mike Gesicki         TE           90         Christian Barmore         DL           91         Deatrich Wise Jr.         DL           92         Davon Godchaux         DL           93         Lawrence Guy Sr.         DL			
60         David Andrews         C           62         Sidy Sow         OL           67         Jake Andrews         C           68         Atonio Mafi         OL           69         Cole Strange         OL           71         Mike Onwenu         OL           76         Calvin Anderson         OL           77         Trent Brown         OL           80         Kayshon Boutte         WR           81         Demario Douglas         WR           83         Jalen Reagor         WR           84         Kendrick Bourne         WR           85         Hunter Henry         TE           86         Pharaoh Brown         TE           88         Mike Gesicki         TE           90         Christian Barmore         DL           91         Daatrick Wise Jr.         DL           92         Davon Godchaux         DL           93         Lawrence Guy Sr.         DL			
62         Sidy Sow         OL           67         Jake Andrews         C           68         Atonio Mafi         OL           69         Cole Strange         OL           71         Mike Onwenu         OL           76         Calvin Anderson         OL           80         Kayshon Boutte         WR           81         Demario Douglas         WR           83         Jalen Reagor         WR           84         Kendrick Bourne         WR           85         Hunter Henry         TE           86         Pharaoh Brown         TE           88         Mike Gesicki         TE           90         Christian Barmore         DL           91         Deatrich Wise Jr.         DL           92         Davon Godchaux         DL           93         Lawrence Guy Sr.         DL			
67         Jake Andrews         C           68         Atonio Mafi         OL           69         Cole Strange         OL           71         Mike Onwenu         OL           76         Calvin Anderson         OL           77         Trent Brown         OL           80         Kayshon Boutte         WR           81         Demario Douglas         WR           83         Jalen Reagor         WR           84         Kendrick Bourne         WR           85         Hunter Henry         TE           86         Pharaoh Brown         TE           88         Mike Gesicki         TE           90         Christian Barmore         DL           91         Deatrich Wise Jr.         DL           92         Davon Godchaux         DL           93         Lawrence Guy Sr.         DL			
68         Atonio Mafi         OL           69         Cole Strange         OL           71         Mike Onwenu         OL           76         Calvin Anderson         OL           77         Trent Brown         OL           80         Kayshon Boutte         WR           81         Demario Douglas         WR           83         Jalen Reagor         WR           84         Kendrick Bourne         WR           85         Hunter Henry         TE           86         Pharaoh Brown         TE           88         Mike Gesicki         TE           90         Christian Barmore         DL           91         Deatrich Wise Jr.         DL           92         Davon Godchaux         DL           93         Lawrence Guy Sr.         DL			
69         Cole Strange         OL           71         Mike Onwenu         OL           76         Calvin Anderson         OL           77         Trent Brown         OL           80         Kayshon Boutte         WR           81         Demario Douglas         WR           83         Jalen Reagor         WR           84         Kendrick Bourne         WR           85         Hunter Henry         TE           86         Pharaoh Brown         TE           88         Mike Gesicki         TE           90         Christian Barmore         DL           91         Deatrich Wise Jr.         DL           92         Davon Godchaux         DL           93         Lawrence Guy Sr.         DL	67	Jake Andrews	С
71 Mike Onwenu OL 76 Calvin Anderson OL 77 Trent Brown OL 80 Kayshon Boutte WR 81 Demario Douglas WR 83 Jalen Reagor WR 84 Kendrick Bourne WR 85 Hunter Henry TE 86 Pharaoh Brown TE 88 Mike Gesicki TE 90 Christian Barmore DL 91 Deatrich Wise Jr. DL 92 Davon Godchaux DL 93 Lawrence Guy Sr. DL	68	Atonio Mafi	OL
76         Calvin Anderson         OL           77         Trent Brown         OL           80         Kayshon Boutte         WR           81         Demario Douglas         WR           83         Jalen Reagor         WR           84         Kendrick Bourne         WR           85         Hunter Henry         TE           86         Pharaoh Brown         TE           88         Mike Gesicki         TE           90         Christian Barmore         DL           91         Deatrich Wise Jr.         DL           92         Davon Godchaux         DL           93         Lawrence Guy Sr.         DL	69	Cole Strange	OL
77         Trent Brown         OL           80         Kayshon Boutte         WR           81         Demario Douglas         WR           83         Jalen Reagor         WR           84         Kendrick Bourne         WR           85         Hunter Henry         TE           86         Pharaoh Brown         TE           88         Mike Gesicki         TE           90         Christian Barmore         DL           91         Deatrich Wise Jr.         DL           92         Davon Godchaux         DL           93         Lawrence Guy Sr.         DL	71	Mike Onwenu	OL
80         Kayshon Boutte         WR           81         Demario Douglas         WR           83         Jalen Reagor         WR           84         Kendrick Bourne         WR           85         Hunter Henry         TE           86         Pharaoh Brown         TE           88         Mike Gesicki         TE           90         Christian Barmore         DL           91         Deatrich Wise Jr.         DL           92         Davon Godchaux         DL           93         Lawrence Guy Sr.         DL	76	Calvin Anderson	OL
81 Demario Douglas WR 83 Jalen Reagor WR 84 Kendrick Bourne WR 85 Hunter Henry TE 86 Pharaoh Brown TE 88 Mike Gesicki TE 90 Christian Barmore DL 91 Deatrich Wise Jr. DL 92 Davon Godchaux DL 93 Lawrence Guy Sr. DL	77	Trent Brown	OL
81 Demario Douglas WR 83 Jalen Reagor WR 84 Kendrick Bourne WR 85 Hunter Henry TE 86 Pharaoh Brown TE 88 Mike Gesicki TE 90 Christian Barmore DL 91 Deatrich Wise Jr. DL 92 Davon Godchaux DL 93 Lawrence Guy Sr. DL	80	Kayshon Boutte	WR
84         Kendrick Bourne         WR           85         Hunter Henry         TE           86         Pharaoh Brown         TE           88         Mike Gesicki         TE           90         Christian Barmore         DL           91         Deatrich Wise Jr.         DL           92         Davon Godchaux         DL           93         Lawrence Guy Sr.         DL	81		WR
85 Hunter Henry TE 86 Pharaoh Brown TE 88 Mike Gesicki TE 90 Christian Barmore DL 91 Deatrich Wise Jr. DL 92 Davon Godchaux DL 93 Lawrence Guy Sr. DL	83	Jalen Reagor	WR
86         Pharaoh Brown         TE           88         Mike Gesicki         TE           90         Christian Barmore         DL           91         Deatrich Wise Jr.         DL           92         Davon Godchaux         DL           93         Lawrence Guy Sr.         DL	84	Kendrick Bourne	WR
88         Mike Gesicki         TE           90         Christian Barmore         DL           91         Deatrich Wise Jr.         DL           92         Davon Godchaux         DL           93         Lawrence Guy Sr.         DL	85	Hunter Henry	TE
88         Mike Gesicki         TE           90         Christian Barmore         DL           91         Deatrich Wise Jr.         DL           92         Davon Godchaux         DL           93         Lawrence Guy Sr.         DL	86	Pharaoh Brown	TE
91         Deatrich Wise Jr.         DL           92         Davon Godchaux         DL           93         Lawrence Guy Sr.         DL	88		TE
92 Davon Godchaux DL 93 Lawrence Guy Sr. DL	90	Christian Barmore	DL
93 Lawrence Guy Sr. DL	91	Deatrich Wise Jr.	DL
93 Lawrence Guy Sr. DL	92	Davon Godchaux	DL
96 Sam Roberts DL	93		DL
	96	Sam Roberts	DL

PRAC	TICE	SOUAD
#	NAM	E

#	NAME	POS	HT	WT	BORN	YR	COLLEGE	H.S. HOMETOWN
24	Bledsoe, Joshuah	S	5-11	207	12/30/1998	3	Missouri	Houston, Texas
35	Borders, Breon	СВ	6-0	189	7/22/1995	6	Duke	Statesville, N.C.
52	Bradley-King, William	DL	6-4	248	12/22/1997	3	Baylor	Kansas Citry, Mo.
16	Cunningham, Malik	QB	6-1	198	10/6/1998	R	Louisville	Montgomery, Ala.
65	Ferentz, James	OL	6-2	290	6/5/1998	8	lowa	Iowa City, Iowa
44	Giles-Harris, Joe	LB	6-2	234	4/1/1997	3	Duke	Montvale, N.J.
36	Harris, Kevin	RB	5-10	225	11/17/2000	2	South Carolina	Hinesville, Ga.
42	Hearn, Azizi	СВ	6-1	204	6/5/1999	R	UCLA	Oceanside, Calif.
97	Hill, Trysten	DL	6-3	310	3/25/1998	5	Central Florida	Live Oak, Fla.
75	McDermott, Conor	OL	6-8	310	10/19/1992	7	UCLA	Nashville, Tenn.
43	Munson, Calvin	LB	6-0	240	12/27/1994	5	San Diego State	St. Charles, Mo.
70	Pharms Jr., Jeremiah	DL	6-3	300	10/16/1996	1	Friends	Stockton, Calif.
66	Russey, Kody	OL	6-2	295	5/14/1998	2	Houston	Burleson, Texas
87	Sokol, Matt	TE	6-5	258	11/9/1995	1	Michigan State	Rochester Hills, Mich.
64	Stueber, Andrew	OL	6-6	318	7/1/1999	2	Michigan	Darien, Conn.
34	Taylor, Patrick	RB	6-1	217	4/29/1998	3	Memphis	Humble, Texas

PRAC	CTICE SQUAD	
#	NAME	POS
16	Malik Cunningham	QB
24	Joshuah Bledsoe	s
34	Patrick Taylor	RB
35	Breon Borders	СВ
36	Kevin Harris	RB
42	Azizi Hearn	СВ
43	Calvin Munson	LB
44	Joe Giles-Harris	LB
52	William Bradley-King	DL
64	Andrew Stueber	OL
65	James Ferentz	OL
66	Kody Russey	OL
70	Jeremiah Pharms Jr.	DL
75	Conor McDermott	OL
87	Matt Sokol	TE
97	Trysten Hill	DI

DE

**Keion White** 

KESE	KVE/INJUKED							
#	NAME	POS	HT	WT	BORN	YR	COLLEGE	H.S. HOMETOWN
29	Bolden, Isaiah	СВ	6-2	205	12/16/1999	R	Jackson State	Tampa, Fla.
95	Ekuale, Daniel	DL	6-3	310	1/13/1994	5	Washington State	Pago Pago, Amer. Samoa
6	Gonzalez, Christian	CB	6-2	205	6/28/2002	R	Oregon	The Colony, Texas
25	Jones, Marcus	DB	5-8	188	10/22/1998	2	Houston	Enterprise, Ala.
9	Judon, Matthew	LB	6-3	270	8/15/1992	8	Grand Valley State	West Bloomfield, Mich.
50	McMillan, Raekwon	LB	6-2	250	11/17/1995	7	Ohio State	Hinesville, Ga.
82	Nixon, Tre	WR	6-2	190	1/26/1998	1	Central Florida	Viera, Fla.
74	Reiff, Riley	OL	6-6	310	12/1/1988	12	lowa	Parkston, S.D.
72	Wheatley Jr., Tyrone	OL	6-6	320	2/4/1997	1	Stony Brook	Buffalo, N.Y.

### DECEDVE/INTUDED

KL3LKVL/111JUKLD							
#	NAME	POS					
6	Christian Gonzalez	СВ					
9	Matthew Judon	LB					
25	Marcus Jones	DB					
29	Isaiah Bolden	СВ					
50	Raekwon McMillan	LB					
72	Tyrone Wheatley Jr.	OL					
74	Riley Reiff	OL					
82	Tre Nixon	WR					
95	Daniel Ekuale	DL					

ASSISTANTS: Cam Achord, Special Teams Coordinator; Brian Belichick, Safeties; Steve Belichick, Linebackers; V'Angelo Bentley, NFL Coaching Fellowship/Defense; Troy Brown, Wide Receivers/Kickoff Returners; Moses Cabrera, Head Strength and Conditioning; DeMarcus Covington, Defensive Line; Ross Douglas, Wide Receivers; Joe Houston, Special Teams Assistant; Keith Jones, NFL Coaching Fellowship/Defense; Joe Judge, Assistant Head Coach; Adrian Klemm, Offensive Line; Will Lawing, Tight Ends; Deron Mayo, Strength and Conditioning Assistant; Jerod Mayo, Linebackers; Bill O'Brien, Offensive Coordinator/Quarterbacks; Mike Pellegrino, Cornerbacks; Evan Rothstein, Assistant Quarterbacks; Vinnie Sunseri, Running Backs; Billy Yates, Assistant Offensive Line.



# 2023 NUMERICAL ROSTER

	October 31, 2023								
#	NAME	POS	HT	WT	AGE	YR	COLLEGE	HOW ACQ.	
1	DeVante Parker	WR	6-3	215	30	9	Louisville	TR (MIA)-22	
2	Jalen Mills	DB	6-0	200	29	8	Louisiana State	UFA (PHI)-21	
3	Mack Wilson Sr.	LB	6-1	246	25	5	Alabama	TR (CLE)-22	
4	Bailey Zappe	QB	6-1	215	24	2	Western Kentucky	D4-22	
5	Jabrill Peppers	DB	5-11	217	28	7	Michigan	UFA (NYG)-22	
7	JuJu Smith-Schuster	WR	6-1	215	26	7	Southern California	UFA (KC)-23	
8	Ja'Whaun Bentley	LB	6-2	250	27	6	Purdue	D5-18	
10	Mac Jones	QB	6-3	220	25	3	Alabama	D1-21	
11	Tyguan Thornton	WR	6-2	185	23	2	Baylor	D2-22	
13	Jack Jones	DB	5-11	180	25	2	Arizona State	D4a-22	
14	Ty Montgomery II	RB	6-0	220	30	9	Stanford	UFA (NO)-22	
15	Ezekiel Elliott	RB	6-0	228	28	8	Ohio State	FA-23	
17	Bryce Baringer	P	6-3	215	24	R	Michigan State	D6b-23	
18	Matthew Slater	WR	6-0	205	38	16	UCLA	D5-08	
19	Will Grier	QB	6-1	215	28	5	West Virginia	FA-23	
21	Adrian Phillips	QB DB	5-11	208	20 31	10	Texas	UFA (LAC)-20	
21	Cody Davis	DB DB	5-11 6-2	208	34	11	Texas Texas Tech		
23	Kyle Dugger	DB DB	6-2 6-2	205	34 27	4	Lenoir-Rhyne	UFA (JAX)-20 D2a-20	
							•		
26	Shaun Wade	CB DB	6-1 5-9	195 192	25 25	3 4	Ohio State	TR (BAL)-21	
27	Myles Bryant						Washington	FA-20	
29	J.C. Jackson	СВ	6-1	198	27	6	Maryland	TR (LAC)-23	
30	Marte Mapu	LB	6-3	230	23	R	Sacramento State	D3-23	
31	Jonathan Jones	DB	5-10	185	30	8	Auburn	FA-16	
33	Anfernee Jennings	LB	6-3	255	26	4	Alabama	D3a-20	
37	Chad Ryland	K	6-0	195	24	R	Maryland	D4b-23	
38	Rhamondre Stevenson	RB	6-0	227	25	3	Oklahoma	D4-21	
41	Brenden Schooler	DB	6-1	210	26	2	Texas	FA-22	
45	Chris Board	LB	6-2	244	28	6	North Dakota State	UFA (DET)-23	
48	Jahlani Tavai	LB	6-2	255	27	5	Hawaii	FA-21	
49	Joe Cardona	LS	6-3	245	31	9	Navy	D5-15	
55	Josh Uche	LB	6-3	240	25	4	Michigan	D2b-20	
59	Vederian Lowe	OL	6-6	320	24	2	Illinois	TR (MIN)-23	
60	David Andrews	С	6-3	300	31	9	Georgia	FA-15	
62	Sidy Sow	OL	6-5	318	25	R	Eastern Michigan	D4c-23	
67	Jake Andrews	С	6-3	308	23	R	Troy	D4a-23	
68	Atonio Mafi	OL	6-3	330	23	R	UCLA	D5-23	
69	Cole Strange	OL	6-5	310	25	2	Chattanooga	D1-22	
71	Mike Onwenu	OL	6-3	350	25	4	Michigan	D6a-20	
76	Calvin Anderson	OL	6-5	305	27	5	Texas	UFA (DEN)-23	
77	Trent Brown	OL	6-8	370	30	9	Florida	TR (LV)-21	
80	Kayshon Boutte	WR	6-0	197	21	R	Louisiana State	D6a-23	
81	Demario Douglas	WR	5-8	192	22	R	Liberty	D6c-23	
83	Jalen Reagor	WR	5-11	197	24	4	TCU	FA-23	
84	Kendrick Bourne	WR	6-1	205	28	7	Eastern Washington	UFA (SF)-21	
85	Hunter Henry	TE	6-5	258	28	8	Arkansas	UFA (LAC)-21	
86	Pharaoh Brown	TE	6-5	246	29	6	Oregon	FA-23	
88	Mike Gesicki	TE	6-6	245	28	6	Penn State	UFA (MIA)-23	
90	Christian Barmore	DL	6-5	315	24	3	Alabama	D2-21	
91	Deatrich Wise Jr.	DL	6-6	280	29	7	Arkansas	D4-17	
92	Davon Godchaux	DL	6-3	330	28	7	Louisiana State	UFA (MIA)-21	
93	Lawrence Guy Sr.	DL	6-4	315	33	13	Arizona State	UFA (BAL)-17	
96	Sam Roberts	DL	6-5	300	25	2	Northwest Missouri St.	D6b-22	
99	Keion White	DE	6-5	290	24	R	Georgia Tech	D2-23	
ئنا							CCC.gia i CCII		

PRACTICE SQUAD

#	NAME	POS	HT	WT	AGE	YR	COLLEGE	HOW ACQ.
16	Malik Cunningham	QB	6-1	198	25	R	Louisville	FA-23
24	Joshuah Bledsoe	S	5-11	207	24	3	Missouri	D6-21
34	Patrick Taylor	RB	6-1	217	25	3	Memphis	FA-23
35	Breon Borders	СВ	6-0	189	28	6	Duke	FA-23
36	Kevin Harris	RB	5-10	225	22	2	South Carolina	D6-22
42	Azizi Hearn	СВ	6-1	204	24	R	UCLA	FA-23
43	Calvin Munson	LB	6-0	240	28	5	San Diego State	FA-22
44	Joe Giles-Harris	LB	6-2	234	26	3	Duke	FA-23
52	William Bradley-King	DE	6-4	248	25	3	Baylor	FA-23
64	Andrew Stueber	OL	6-6	318	24	2	Michigan	D7-22
65	James Ferentz	OL	6-2	290	34	8	Iowa	FA-17
66	Kody Russey	OL	6-2	295	25	2	Houston	FA-22
70	Jeremiah Pharms Jr.	DL	6-3	300	27	1	Friends	FA-23
75	Conor McDermott	OL	6-8	310	31	7	UCLA	FA-22
87	Matt Sokol	TE	6-5	258	27	1	Michigan State	CW (DET)-22
97	Trysten Hill	DL	6-3	310	25	5	Central Florida	FA-23

RESERVE/INJURED

KESE	:KAE\TIJOKED							
#	NAME	POS	HT	WT	AGE	YR	COLLEGE	DATE
6	Christian Gonzalez	СВ	6-2	205	21	R	Oregon	(10/7/23)
9	Matthew Judon	LB	6-3	270	31	8	Grand Valley State	(10/14/23)
25	Marcus Jones	DB	5-8	188	25	2	Houston	(9/22/23)
29	Isaiah Bolden	СВ	6-2	205	23	R	Jackson State	(8/29/23)
50	Raekwon McMillan	LB	6-2	250	27	7	Ohio State	(5/25/23)
72	Tyrone Wheatley Jr.	OL	6-6	320	26	1	Stony Brook	(10/14/23)
74	Riley Reiff	OL	6-6	310	34	12	Iowa	(10/21/23)
82	Tre Nixon	WR	6-2	190	25	1	Central Florida	(8/23/23)
95	Daniel Ekuale	DL	6-3	310	29	5	Washington State	(9/26/23)



# 2023 Positional Roster

	3				O-t-h 21 2	022		
					October 31, 2 DEFENSE (2			
#	NAME	POS	нт	WT	BORN	YR	COLLEGE	H.S. HOMETOWN
	SIVE LINE (6)	F05	- ""	WI	BORN	IK	COLLEGE	H.S. HOMETOWN
90	Barmore, Christian	DL	6-5	315	7/28/1999	3	Alabama	Philadelphia, Pa.
92	Godchaux, Davon	DL	6-3	330	11/11/1994	7	Louisiana State	Plaguemine, La.
93	Guy Sr., Lawrence	DL	6-4	315	3/17/1990	13	Arizona State	Las Vegas, Nev.
96	Roberts, Sam	DL	6-5	300	4/14/1998	2	Northwest Missouri St.	Waynesville, Mo.
99	White, Keion	DE	6-5	290	1/20/1999	R	Georgia Tech	Garner, N.C.
91	Wise Jr., Deatrich	DL	6-6	280	7/26/1994	7	Arkansas	Carrollton, Texas
	ACKER (7)	DL	0 0	200	7/20/1334	,	Airaiisas	Carrollon, Texas
8	Bentley, Ja'Whaun	LB	6-2	250	8/24/1996	6	Purdue	Glenarden, Md.
45	Board, Chris	LB	6-2	244	7/23/1995	6	North Dakota State	Orlando, Fla.
33	Jennings, Anfernee	LB	6-3	255	5/1/1997	4	Alabama	Dadeville, Ala.
30	Mapu, Marte	LB	6-3	230	11/8/1999	R	Sacramento State	Hawthorne, Calif.
48	Tavai, Jahlani	LB	6-2	255	9/28/1996	5	Hawaii	Inglewood, Calif.
55	Uche, Josh	LB	6-3	240		4	Michigan	
3	Wilson Sr., Mack	LB	6-1	246	9/18/1998	5	Alabama	Miami, Fla.
	ISIVE BACK (11)	LD	0-1	240	2/141998	J	Alabama	Montgomery, Ala.
27	Bryant, Myles	DB	5-9	192	1/2/1998	4	Washington	Pasadena, Calif
22	Davis, Cody	DB	6-2	205	6/6/1989	11	Texas Tech	Stephenville, Texas
23	Dugger, Kyle	DB	6-2	203	3/22/1996	4	Lenoir-Rhyne	Decatur, Ga.
29		CB	6-1			6	· ·	
	Jackson, J.C.			198	11/17/1995		Maryland	Immokalee, Fla.
13	Jones, Jack	DB DB	5-11 5-10	180	12/20/1997	2	Arizona State	Long Beach, Calif.
31	Jones, Jonathan	DB	5-10	185	9/20/1993	8	Auburn	Carrollton, Ga.
2	Mills, Jalen	DB	6-0	200	4/6/1994	8	Louisiana State	Dallas, Texas
5	Peppers, Jabrill	DB	5-11	217	10/4/1995	7	Michigan	Paramus, N.J.
21	Phillips, Adrian	DB	5-11	208	3/28/1992	10	Texas	Garland, Texas
41	Schooler, Brenden	DB	6-1	210	5/30/1997	2	Texas	Dana Point, Calif.
26	Wade, Shaun	СВ	6-1	195	9/16/1998	3	Ohio State	Jacksonville, Fla.
	NAME.				OFFENSE (2		6011505	II G HOVETOWN
#	NAME	POS	HT	WT	BORN	YR	COLLEGE	H.S. HOMETOWN
	SIVE LINE (9)							
76	Anderson, Calvin	OL	6-5	305	3/25/1996	5	Texas	Austin, Texas
60	Andrews, David	С	6-3	300	7/10/1992	9	Georgia	Johns Creek, Ga.
67	Andrews, Jake	С	6-3	308	11/11/1999	R	Troy	Millbrook, Ala.
77	Brown, Trent	OL	6-8	370	4/13/1993	9	Florida	Albany, Ga.
59	Lowe, Vederian	OL	6-6	320	4/17/1999	2	Illinois	Rockford, III.
68	Mafi, Atonio	OL	6-3	330	10/20/2000	R	UCLA	Shoreview, Calif.
71	Onwenu, Mike	OL	6-3	350	12/10/1997	4	Michigan	Detroit, Mich.
62	Sow, Sidy	OL	6-5	318	6/10/1998	R	Eastern Michigan	Bromont, Quebec
69	Strange, Cole	OL	6-5	310	7/31/1998	2	Chattanooga	Knoxville, Tenn.
	TERBACK (3)							
19	Grier, Will	QB	6-1	215	4/3/1995	5	West Virginia	Davidson, N.C.
10	Jones, Mac	QB	6-3	220	9/5/1998	3	Alabama	Jacksonville, Fla.
4	Zappe, Bailey	QB	6-1	215	4/26/1999	2	Western Kentucky	Victoria, Texas
WIDE	RECEIVER (8)							
84	Bourne, Kendrick	WR	6-1	205	8/4/1995	7	Eastern Washington	Portland, Ore.
80	Boutte, Kayshon	WR	6-0	197	5/7/2002	R	Louisiana State	New Iberia, La.
81	Douglas, Demario	WR	5-8	192	12/8/2000	R	Liberty	Jacksonville, Fla.
1	Parker, DeVante	WR	6-3	215	1/20/1993	9	Louisville	Louisville, Ky.
83	Reagor, Jalen	WR	5-11	197	1/2/1999	4	TCU	Waxahachie, Texas
18	Slater, Matthew	WR	6-0	205	9/9/1985	16	UCLA	Anaheim, Calif.
7	Smith-Schuster, JuJu	WR	6-1	215	11/22/1996	7	Southern California	Long Beach, Calif.
11	Thornton, Tyquan	WR	6-2	185	8/7/2000	2	Baylor	Miami, Fla.
RUNN	ING BACK (3)							
15	Elliott, Ezekiel	RB	6-0	228	7/22/1995	8	Ohio State	St. Louis, Mo.
14	Montgomery II, Ty	RB	6-0	220	1/22/1993	9	Stanford	Dallas, Texas
38	Stevenson, Rhamondre	RB	6-0	227	2/23/1998	3	Oklahoma	Las Vegas, Nev.
	END (3)							
86	Brown, Pharaoh	TE	6-5	246	5/4/1994	6	Oregon	Lyndhurst, Ohio
88	Gesicki, Mike	TE	6-6	245	10/3/1995	6	Penn State	Stafford, N.J.
85	Henry, Hunter	TE	6-5	258	12/7/1994	8	Arkansas	Little Rock, Ark.
					SPECIALISTS			
#	NAME	POS	HT	WT	BORN	YR	COLLEGE	H.S. HOMETOWN
	ALISTS (3)	·						
17	Baringer, Bryce	Р	6-3	215	4/26/1999	R	Michigan State	Pontiac, Mich.
49	Cardona, Joe	LS	6-3	245	4/16/1992	9	Navy	El Cajon, Calif.
37	Ryland, Chad	K	6-0	195	10/15/1999	R	Maryland	Lebanon, Pa.
					ESERVE/INJUF			
#	NAME	POS	HT	WT	BORN	YR	COLLEGE	H.S. HOMETOWN
RESER	VE/INJURED (9)							
29	Bolden, Isaiah	CB	6-2	205	12/16/1999	R	Jackson State	Tampa, Fla.
95	Ekuale, Daniel	DL	6-3	310	1/13/1994	5	Washington State	Pago Pago, American Samoa
6	Gonzalez, Christian	CB	6-2	205	6/28/2002	R	Oregon	The Colony, Texas
	Jones, Marcus	DB	5-8	188	10/22/1998	2	Houston	Enterprise, Ala.
25			6-3	270	8/15/1992	8	Grand Valley State	West Bloomfield, Mich.
	Judon, Matthew	LB	0-3				,	,
25 9	Judon, Matthew				11/17/1995	7	Ohio State	Hinesville, Ga.
25 9 50	Judon, Matthew McMillan, Raekwon	LB	6-2	250	11/17/1995 1/26/1998	7 1	Ohio State Central Florida	Hinesville, Ga. Viera, Fla.
25 9 50 82	Judon, Matthew McMillan, Raekwon Nixon, Tre	LB WR	6-2 6-2	250 190	1/26/1998	1	Central Florida	Viera, Fla.
25 9 50 82 74	Judon, Matthew McMillan, Raekwon Nixon, Tre Reiff, Riley	LB WR OL	6-2 6-2 6-6	250 190 310	1/26/1998 12/1/1988	1 12	Central Florida Iowa	Viera, Fla. Parkston, S.D.
25 9 50 82	Judon, Matthew McMillan, Raekwon Nixon, Tre	LB WR	6-2 6-2	250 190	1/26/1998	1	Central Florida	Viera, Fla.



# How The Patriots Were Built

<b>UPDATED:</b>	October	31,	2023
-----------------	---------	-----	------

<u>YEAR</u> 2008	<b>DRAFTEES (25)</b> Matthew Slater (5)	<u>VETERAN FREE AGENTS (18)</u>	WAIVERS (0) / TRADES (6)	ROOKIE AND FIRST-YEAR <u>FREE AGENTS (4)</u>
2015	Joe Cardona (5)			David Andrews (fa)
2016				Jonathan Jones (fa)
2017	Deatrich Wise Jr. (4)	Lawrence Guy Sr. (7) (GB)		
2018	Ja'Whaun Bentley (5)			
2020	Kyle Dugger (2a) Josh Uche (2b) Anfernee Jennings (3a) Mike Onwenu (6a)	Cody Davis (fa) (STL) Adrian Phillips (fa) (SD)		Myles Bryant (fa)
2021	Mac Jones (1) Christian Barmore (2) Rhamondre Stevenson (4)	Kendrick Bourne (fa) (SF) Davon Godchaux (5) (MIA) Hunter Henry (2) (LAC) Jalen Mills (7) (PHI) Jahlani Tavai (2) (DET)	Trent Brown (7) (tr-LV) Shaun Wade (5) (tr-BAL)	
2022	Cole Strange (1) Tyquan Thornton (2) Jack Jones (4a) Bailey Zappe (4c) Sam Roberts (6b)	Ty Montgomery (3) (GB) Jabrill Peppers (1) (CLE)	DeVante Parker (1) (tr-MIA) Mack Wilson Sr. (5) (tr-CLE)	Brenden Schooler (fa)
		44 ) (22		
2023	Keion White (2) Marte Mapu (3) Jake Andrews (4a) Chad Ryland (4b) Sidy Sow (4c) Atonio Mafi (5) Kayshon Boutte (6a) Bryce Baringer (6b) Demario Douglas (6c)	Calvin Anderson (fa) (NE) Chris Board (fa) (BAL) Pharaoh Brown (fa) (OAK) Ezekiel Elliott (1) (DAL) Mike Gesicki (2) (MIA) Will Grier (3) (CAR) Jalen Reagor (1) (PHI) JuJu Smith-Schuster (2) (PIT)	J.C. Jackson (fa) (tr-LAC) Vederian Lowe (6) (tr-MIN)	
NOTE: Tea	am in parenthesis is the playe	er's original team	RESERVE/INJURED	RESERVE/PUP LIST
(#) – indic	ates round drafted rates non-drafted free agents		Isaiah Bolden (7) Daniel Ekuale (fa) (CLE) Christian Gonzalez (1) Marcus Jones (3) Matthew Judon (5) (BAL) Raekwon McMillan (2) (MIA) Riley Reiff (1) (DET)	Cody Davis (fa) (STL) Trey Flowers (4) (NE)

Tre Nixon (7)

Tyrone Wheatley (fa) (tr-CLE)



### Unofficial depth chart compiled by Patriots Media Relations

•	monnoiai aoptin on	iai i ooiiipiioa by i ai	rioto inicala resiationo
		OFFENSE	
WR:	1 DeVante Parker	84 Kendrick Bourne	80 Kayshon Boutte
		83 Jalen Reagor	18 Matthew Slater
LT:	77 Trent Brown	76 Calvin Anderson	
LG:	69 Cole Strange	68 Atonio Mafi	
C:	60 David Andrews	67 Jake Andrews	
RG:	62 Sidy Sow	68 Atonio Mafi	
RT:	71 Mike Onwenu	59 Vederian Lowe	
TE:	85 Hunter Henry	88 Mike Gesicki	86 Pharaoh Brown
WR:	7 JuJu Smith-Schuster	11 Tyquan Thornton	81 Demario Douglas
QB:	10 Mac Jones	4 Bailey Zappe	19 Will Grier
RB:	15 Ezekiel Elliott	14 Ty Montgomery II	

RB: 38 Rhamondre Stevenson

DE	3	7	S	Ξ
----	---	---	---	---

LE:	91 Deatrich Wise Jr.	96 Sam Roberts	
DL:	92 Davon Godchaux	96 Sam Roberts	
DL:	90 Christian Barmore	99 Keion White	
RE:	93 Lawrence Guy Sr.	99 Keion White	
LB:	33 Anfernee Jennings	55 Josh Uche	45 Chris Board
LB:	8 Ja'Whaun Bentley	3 Mack Wilson Sr.	
LB:	48 Jahlani Tavai	30 Marte Mapu	
LCB:	31 Jonathan Jones	13 Jack Jones	26 Shaun Wade
RCB:	29 J.C. Jackson	27 Myles Bryant	
S:	23 Kyle Dugger	21 Adrian Phillips	41 Brenden Schooler
S:	5 Jabrill Peppers	2 Jalen Mills	22 Cody Davis

### **SPECIAL TEAMS**

K: 37 Chad Ryland P: 17 Bryce Baringer H: 17 Bryce Baringer

PR: 5 Jabrill Peppers 81 Demario Douglas 27 Myles Bryant KR: 14 Ty Montgomery II

LS: 49 Joe Cardona

PRONUNICATION GUI	ני
BFAR-ringer	

Bryce Baringer	BEAR-ringer	Jabrill Peppers	juh-BRILL
Ja'Whaun Bentley	ja-WHAN	Jalen Reagor	RAY-gur
Kayshon Boutte	KAY-shawn BOO-tee	Chad Ryland	RYE-lind
Joe Cardona	car-DOAN-a	Sidy Sow	sih-TEE sew
Mike Gesicki	guh-SICK-ee	Rhamondre Stevenson	ruh-MON-dray
Davon Godchaux	duh-VAHN GOD-chaw	Jahlani Tavai	ja-LAN-EE TAH-vie
Atonio Mafi	MA-fee	Tyquan Thornton	tie-QUAN
Marte Mapu	mar-TAY mah-PU	Josh Uche	OO-chay
Jalen Mills	JAY-lin	Deatrich Wise Jr.	DEE-tritch
Mike Onwenu	oh-WHEN-new	Bailey Zappe	ZAPP-ee



# **2023 TRANSACTIONS**

JPDATED: OCTOBER 3	1, 2023		AUGUST 2023	(Continued)	
14NUARY 2022			8/12/2023	Vanterpool, Micah	Signed
JANUARY 2023 1/10/2023	Hall, Terez	Signed to a future contract	8/12/2023 8/12/2023	Fatukasi, Olakunle Heilig, Jourdan	Released Released
1/10/2023	Hawkins, Brad	Signed to a future contract	8/15/2023	Wells, Carson	Signed
1/10/2023	Howerton, Hayden	Signed to a future contract	8/15/2023	Addington, Tucker	Released
1/10/2023 1/10/2023	Mosely, Quandre Munson, Calvin	Signed to a future contract Signed to a future contract	8/15/2023 8/16/2023	Mitchell, DaMarcus Elliott, Ezekiel	Released Signed
1/10/2023	Nixon, Tre	Signed to a future contract	8/22/2023	McCall, Marquan	Claimed off Waivers (Carolina)
1/10/2023	Pharms Jr., Jeremiah	Signed to a future contract	8/22/2023	Nixon, Tre	Released
1/10/2023	Ray, LaBryan	Signed to a future contract	8/23/2023	McCall, Marquan	Released
1/10/2023 1/10/2023		Signed to a future contract Signed to a future contract	8/23/2023 8/27/2023	Nixon, Tre Wheatley Jr., Tyrone	Placed on Reseve/Injured Acquired Via Trade (Cleveland)
1/10/2023		Signed to a future contract	8/27/2023	Strong Jr., Pierre	Traded to Cleveland
1/12/2023	Randle Jr., Rodney	Signed to a future contract	8/27/2023	Davis Jr., Carl	Released
1/18/2023 1/24/2023	Fatukasi, Olakunle Murray, Bill	Signed to a future contract Signed to a future contract	8/27/2023 8/27/2023	Fagot, Diego Hawkins, Brad	Released Released
1/30/2023	Bowden Jr., Lynn	Signed to a future contract	8/27/2023	Lumpkin, Johnny	Released
			8/27/2023	Marable, C.J.	Released
FEBRUARY 2023 2/15/2023	Hayes, Tae	Released	8/27/2023 8/27/2023	Mosely, Quandre Randle Jr., Rodney	Released Released
2/15/2023	Nordin, Quinn	Released	8/27/2023	Tavai, Justus	Released
2/15/2023	Wilkerson, Kristian	Released	8/27/2023	Vanterpool, Micah	Released
2/17/2023	Ray, LaBryan	Released	8/27/2023 8/27/2023	Washington, Scotty Wells, Carson	Released Released
MARCH 2023			8/28/2023	Lowe, Vederian	Acquired Via Trade (Minnesota)
3/3/2023		Released	8/28/2023	McSorley	Released
3/10/2023		Reserve/Retired	8/28/2023	Waitman, Corliss	Released Traded to Tennessee
3/10/2023 3/15/2023		Released Traded to Atlanta	8/29/2023 8/29/2023	Folk, Nick Bolden, Isaiah	Placed on Reserve/Injured
3/16/2023		Signed	8/29/2023	McDermott, Conor	Placed on Reserve/Injured
3/16/2023		Released	8/29/2023	Davis, Cody	Placed on Reserve/PUP List
3/17/2023 3/17/2023	Peppers, Jabrill Robinson, James	Re-signed Signed	8/29/2023 8/29/2023	Flowers, Trey Bledsoe, Joshuah	Placed on Reserve/PUP List Released
3/17/2023		Signed	8/29/2023	Cunningham, Malik	Released
3/20/2023	Gesicki, Mike	Signed	8/29/2023	Ferentz, James	Released
3/20/2023		Signed Re-signed	8/29/2023 8/29/2023	Firkser, Anthony	Released Released
3/20/2023 3/21/2023	Wilson Sr., Mack Cardona, Joe	Re-signed	8/29/2023	Giles-Harris, Joe Harris, Kevin	Released
3/21/2023	Davis, Cody	Re-signed	8/29/2023	Hines Chasen	Released
3/22/2023		Signed	8/29/2023	Montgomery II, Ty	Released
3/23/2023 3/23/2023		Re-signed Signed	8/29/2023 8/29/2023	Munson, Calvin Murray, Bill	Released Released
5/25/2025	Traidinary Combo	5.gca	8/29/2023	Perkins, Ronnie	Released
APRIL 2023	C:		8/29/2023	Pharms Jr. Jeremiah	Released
4/5/2023 4/13/2023		Re-signed Signed	8/29/2023 8/29/2023	Pitts, Thyrick Russey, Kody	Released Released
4/17/2023		Re-signed	8/29/2023	Sokol, Matt	Released
4/27/2023		Drafted	8/29/2023	Stueber, Andrew	Released
4/28/2023 4/28/2023		Drafted Drafted	8/29/2023 8/29/2023	Taylor, J.J. Webb, Raleigh	Released Released
4/29/2023		Drafted	8/29/2023	Zappe, Bailey	Released
4/29/2023	Ryland, Chad	Drafted	8/30/2023	Bledsoe, Joshuah	Signed to the practice squad
4/29/2023	Sow, Sidy	Drafted Drafted	8/30/2023	Brown, Pharaoh	Signed to the practice squad Signed to the practice squad
4/29/2023 4/29/2023	Mafi, Atonio Boutte, Kayshon	Drafted	8/30/2023 8/30/2023	Cunningham, Malik Ferentz, James	Signed to the practice squad
4/29/2023	Baringer, Bryce	Drafted	8/30/2023	Giles-Harris, Joe	Signed to the practice squad
4/29/2023	Douglas, Demario	Drafted	8/30/2023	Harris, Kevin Montgomery II, Ty	Signed to the practice squad Signed to the practice squad
4/29/2023 4/29/2023	Speed, Ameer Bolden, Isaiah	Drafted Drafted	8/30/2023 8/30/2023	Munson, Calvin	Signed to the practice squad  Signed to the practice squad
,,_,,_,			8/30/2023	Perkins, Ronnie	Signed to the practice squad
MAY 2023	Union Ton	Cinned	8/30/2023	Pitts, Thyrick	Signed to the practice squad
5/9/2023 5/10/2023	Hayes, Tae Bowden Jr., Lynn	Signed Released	8/30/2023 8/30/2023	Russey, Kody Sokol, Matt	Signed to the practice squad Signed to the practice squad
5/12/2023	Ryland, Chad	Signed/Draft Choice	8/30/2023	Stueber, Andrew	Signed to the practice squad
5/12/2023		Signed/Draft Choice	8/30/2023	Waitman, Corliss	Signed to the practice squad
5/12/2023 5/12/2023		Signed/Draft Choice Signed/Draft Choice	8/30/2023 8/31/2023	Zappe, Bailey Corral, Matt	Signed to the practice squad Claimed off Waivers (Carolina)
5/12/2023		Signed/Draft Choice	8/31/2023	Thornton, Tyquan	Placed on Reserve/Injured
5/12/2023		Signed/Draft Choice			
5/12/2023 5/12/2023	Speed, Ameer Bolden, Isaiah	Signed/Draft Choice Signed/Draft Choice	SEPTEMBER 2023 9/1/2023	Luther, T.J.	Signed to the practice squad
5/12/2023		Signed	9/1/2023	Reagor, Jalen	Signed to the practice squad
5/12/2023		Signed	9/1/2023	Pitts, Thyrick	Released from the practice squad
5/12/2023 5/18/2023		Signed Released	9/4/2023 9/4/2023	Brown, Pharaoh Pharms Jr. Jeremiah	Signed from the practice squad Signed to the practice squad
5/19/2023		Signed	9/4/2023	Reiff, Riley	Placed on Reserve/Injured
5/24/2023	Andrews, Jake	Signed/Draft Choice	9/8/2023	McDermott, Conor	Released from Reserve/Injured
5/25/2023	Firkser, Anthony McMillan, Raekwon	Signed Placed on Reserve/Injured	9/9/2023 9/9/2023	Montgomery II, Ty Zappe, Bailey	Signed from the practice squad Signed from the practice squad
3/23/2023	MCMillan, Rackwon	Flaced on Reserve/Injured	9/9/2023	Corral, Matt	Placed on Exempt/Left Squad
JUNE 2023			9/9/2023	Jones, Jack	Placed on Reserve/Injured
	Tavai, Justus Lee, Ed	Released Signed	9/9/2023	Munson, Calvin Munson, Calvin	Elevated to the active roster Reverted back to the practice squad
6/5/2023 6/12/2023	,	Signed	9/12/2023 9/13/2023	Book, Ian	Signed to the practice squad
6/12/2023	Hayes, Tae	Released	9/13/2023	Hooper, William	Signed to the practice squad
6/12/2023	Robinson, James	Released	9/16/2023	Munson, Calvin	Elevated to the active roster
6/12/2023	Mapu, Marte	Signed/Draft Choice	9/16/2023 9/18/2023	Reagor, Jalen Munson, Calvin	Elevated to the active roster Reverted back to the practice squad
JULY 2023			9/18/2023	Reagor, Jalen	Reverted back to the practice squad
7/21/2023		Signed/Draft Choice	9/18/2023	Book, Ian	Released from the practice squad
7/21/2023 7/24/2023	White, Keion Fagot, Diego	Signed/Draft Choice Signed	9/18/2023 9/21/2023	Corral, Matt Borders, Breon	Released Signed to the practice squad
7/25/2023		Signed	9/21/2023	Hearn, Azizi	Signed to the practice squad
	•		9/23/2023	Grier, Will	Signed from Cincinati practice squad
AUGUST 2023 8/1/2023	Pitts, Thyrick	Claimed off Waivers (Chicago)	9/23/2023 9/26/2023	Jones, Marcus Ekuale, Daniel	Placed on Reserve/Injured Placed on Reserve/Injured
8/1/2023 8/1/2023		Reserve/Retired	9/26/2023	Hooper, William	Released from the practice squad
8/2/2023	Lee, Ed	Released	9/27/2023	Jones, Manny	Signed to the practice squad
8/3/2023 8/8/2023		Released Signed	9/30/2023	Pharms Jr. Jeremiah	Elevated to the active roster
8/10/2023		Signed	OCTOBER 2023		
8/12/2023		Signed	10/2/2023	Pharms Jr. Jeremiah	Reverted back to the practice squad



# **2023 TRANSACTIONS**

### OCTOBER 2023 (Continued)

10/4/2023 Hill, Trysten 10/4/2023 Waitman, Corliss 10/5/2023 Jackson, J.C. 10/7/2023 10/7/2023 Reiff, Riley Pharms Jr., Jeremiah Gonzalez, Christian Pharms Jr., Jeremiah Judon, Matthew 10/7/2023 10/9/2023 10/14/2023 10/14/2023 Wheatley Jr., Tyrone 10/14/2023 Thornton, Tyguan 10/14/2023 Cunningham, Malik 10/14/2023 Pharms Jr., Jeremiah 10/14/2023 10/16/2023 Reagor, Jalen Pharms Jr., Jeremiah Reagor, Jalen McDermott, Conor 10/16/2023 10/17/2023 10/18/2023 Bradley-King, William Taylor, Patrick 10/18/2023 10/18/2023 Jones, Manny 10/18/2023 10/19/2023 Luther, T.J. Speed, Ameer Davis, Cody Jones, Jack 10/21/2023 10/21/2023 10/21/2023 Reiff, Riley 10/21/2023 Hill, Trysten Reagor, Jalen Hill, Trysten Reagor, Jalen 10/21/2023 10/23/2023 10/23/2023 10/24/2023 10/24/2023 10/26/2023 Cunningham, Malik Flowers, Trey Reagor, Jalen 10/26/2023 Cunningham, Malik 10/28/2023 McDermott, Conor 10/30/2023 McDermott, Conor

Signed to the practice squad Released from the practice squad Acquired Via Trade (LA Chargers) Activated to the 53-man roster Elevated to the active roster Placed on Reserve/Injured Reverted back to the practice squad Placed on Reserve/Injured Placed on Reserve/Injured Activated to the 53-man roster Signed from the practice squad Elevated to the active roster Elevated to the active roster Reverted back to the practice squad Reverted back to the practice squad Signed to the practice squad Signed to the practice squad Signed to the practice squad Released from the practice squad Released from the practice squad Released Activated to the 53-man roster Activated to the 53-man roster Placed on Reserve/Injured Elevated to the active roster Elevated to the active roster Reverted back to the practice squad Reverted back to the practice squad Released Released Signed from the practice squad Signed to the practice squad Elevated to the active roster

Reverted back to the practice squad



# **PATRIOTS** VS. WASHINGTON COMMANDERS



### SERIES HISTORY

The New England Patriots and the Washington Commanders will meet in the regular season for the first time since a 33-7 New England victory at FedEx Field on Oct. 6, 2019. The Commanders will make their first trip to Gillette Stadium for a regular season game since a 27-10 Patriots win on Nov. 8, 2015.

While the two teams have played 23 times in the preseason, they have only played 11 times in the regular season. The Commanders hold a 6-5 edge in the series, but the Patriots have won the last four meetings.

The Patriots beat Washington 33-7 at FedEx Field in the last regular season meeting on Oct. 6, 2019. The Patriots are 3-4 all-time at home against Washington, including 2-0 at home against the Commanders at Gillette Stadium.

### **REGULAR SEASON · COMMANDERS 6, PATRIOTS 5**

DATE	RESULT	SCORE	H/A	STADIUM
10/01/72	W	24-23	Н	Schaefer Stadium
09/03/78	L	14-16	Н	Schaefer Stadium
10/25/81	L	22-24	Α	RFK Stadium
09/23/84	L	10-26	Н	Sullivan Stadium
12/15/90	L	10-25	Н	Foxboro Stadium
10/13/96	L	22-27	Н	Foxboro Stadium
09/28/03	L	17-20	Α	FedEx Field
10/28/07	W	52-7	Н	Gillette Stadium
12/11/11	W	34-27	Α	FedEx Field
11/08/15	W	27-10	Н	Gillette Stadium
10/06/19	W	33-7	Α	FedEx Field

### TALE OF THE TAPE

2023 Regular Season	New England	Washington
Record	2-6	3-5
Divisional Standings	4th	3rd
Total Yards Gained	2,278	2,557
Total Offense (Rank)	284.8 (26)	319.6 (20)
Rush Offense	84.4 (27)	85.9 (26)
Pass Offense	200.4 (20)	233.8 (12)
Points Per Game	14.8 (31)	21.4 (17T)
Total Yards Allowed	2,569	2,993
Total Defense (Rank)	321.1 (10)	374.1 (29)
Rush Defense	97.9 (9)	117.4 (21`)
Pass Defense	223.3 (17)	256.8 (29)
Points Allowed/Game	26.0 (26)	28.5 (31)
Possession Avg.	26:58	29:52
Sacks Allowed/Yards Lost	18/117	41/256
Sacks Made/Yards	15/107	25/110
Total Touchdowns Scored	13	20
Penalties Against/Yards	54/401	49/396
Punts/Avg.	40/45.8	37/47.8
Turnover Differential	-6 (29)	O (15t)

### **QUICK HIT**

New England's victory over Washington in 2011 was their first win in Washington. With the victory, the Patriots earned at least one road victory against every NFL team. The Patriots are now 2-2 in the nation's capital.

### **LAST MEETING: PATRIOTS 33. COMMANDERS 7**

	1	2	3	4	Score
New England	6	6	14	7	33
Washington	7	0	0	0	7

### SCORING SUMMARY

### First Quarter:

WAS: S.Sims 65 yd. run (D.Hopkins kick) (2-67, 0:52)

NE: J.Edelman 6 yd. pass from T.Brady (kick failed, wr) (6-75, 2:17)

### Second Quarter

NE: M.Nugent 37 yd. Field Goal (8-61, 2:55)

NE: M.Nugent 23 yd. Field Goal (4-6, 0:21)

### **Third Quarter**

NE: B.Bolden 29 yd. pass from T.Brady (M.Nugent kick) (7-75, 4:03)

NE: S.Michel 14 yd. run (M.Nugent kick) (6-88, 3:05)

### **Fourth Quarter**

NE: R.Izzo 10 yd. pass from T.Brady (M.Nugent kick) (10-58, 4:08)

TEAM STATISTICS	NE	WAS
First Downs	23	11
Rushes-Yds (Net)	27-130	20-145
Passing Yds (Net)	312	75
Passes Comp-Att-Int	43-28-1	27-18-1
Total Offense Plays-Yds	74-442	53-220
Fumble Returns-Yards	0-0	0-0
Punt Returns-Yards	3-49	1-9
Kickoff Returns-Yards	0-0	0-0
Interception Returns-Yards	1-16	1-0
Punts (Number-Avg)	6-47.7	10-50.0
Fumbles-Lost	0-0	3-1
Penalties-Yards	1-16	1-0
Possession Time	31:52	28:08
Third-Down Conversions	5-15	1-11
Fourth-Down Conversions	0-1	0-0
Red-Zone Scores-Chances	3-6	0-0
Sacks By: Number-Yards	6-44	4-36
Attendance: 76 483		

Attendance: 76,483

**RUSHING: NE**- S.Michel 16-91, J.White 6-26, B.Bolden 5-13. **WAS** -S.Sims 1-65, W.Smallwood 6-27, C.Thompson 4-21, A.Peterson 7-18, C.McCoy

PASSING: NE - T.Brady 42-28-348 3 TD/1 INT, J.Stidham 1-0-0 0 TD/) INT. WAS - C.McCoy 27-18-119 ) TD/1 INT.

RECEIVING: NE - J.Edelman 8-110, J.White 6-46, J.Gordon 5-59, S.Michel 3-32, R.Izzo 2-39, B.Bolden 1-29, M.LaCosse 1-22, J.Meyers 1-6, J.Johnson 1-5. WAS - C.Thompson 5-17, T.McLaurin 3-51, T.Quinn 3-15, J.Sprinkle 2-17, P.Richardson 2-14, S.Sims 2-1, K.Harmon 1-4.



# **PATRIOTS** VS. WASHINGTON COMMANDERS

### CONNECTIONS

	FOR	MER COLLEGE CONNECTION	ONS	FORMER NFL CONNECTIONS
A	NE NE NE NE NE NE NE	ST Asst. Joe Houston	2018-20 2015-19 2018-20 2016-2018 2019 1-13,2019 2021-22 2021-22	OL Conor McDermott 2017-19 TE Logan Thomas 2016-18  BALTIMORE RAVENS  DL Lawrence Guy 2014-16 G Jaryd Jones-Smith 2021 LB Chris Board 2018-21 TEs Coach Juan Castillo 2013-16
	WAS WAS WAS WAS	DT Jonathan Allen DT Daron Payne RB Brian Robinson Jr. DT Phidarian Mathis RB Derrick Gore	2013-16 2015-17 2017-21 2017-21 2015-16	LB Matthew Judon WR Ty Montgomery II 2016-20 WR Coach Bobby Engram 2014-21  CAROLINA PANTHERS  QB Will Grier 2019-20 C Tyler Larsen 2016-20 DE Efe Obada 2017-20
₩	NE WAS	DB Jack Jones TE Curtis Hodges	2019-21 2017-21	WR Curtis Samuel 2017-20 T Trent Scott 2020-21 K Joey Slye 2019-20
I	NE WAS	OT Vederian Lowe CB Jartavius Martin	2018-21 2018-22	RB Alex Armah 2017-20 DB Sean Chandler 2020-22
LSU	NE WAS	WR Kayshon Boutte LB Jabril Cox	2020-22 2020	HC Ron Rivera 2011-19 Asst. ST Coach Ben Jacobs 2013-19 Asst. RBs Coach Jennifer King 2019 Sr. Def. Asst/S Coach Richard Rodgers 2012-19
M	NE WAS WAS	RB Patrick Taylor RB Antonio Gibson Def. QC Reggie Howard	2016-19 2018-19 2017	LB Coach Steve Russ 2018-19 Asst. TEs Coach Todd Storm 2018-19 Asst. OL Coach Travelle Wharton 2018-19
M	NE NE NE NE WAS WAS WAS	OL Mike Onwenu DB Jabrill Peppers OL Andrew Stueber LB Josh Uche OT Tyrone Wheatley Jr. LS Camaron Cheeseman LB Khaleke Hudson CB Benjamin St-Juste TE Coach Juan Castillo	2016-19 2014-16 2017-21 2016-19 2015-17 2016-20 2016-19 2017-18 2019	CHICAGO BEARS  OL Riley Reiff 2022 WR Byron Pringle 2022 CB Breon Borders 2022  CLEVELAND BROWNS  TE Pharaoh Brown 2019, 22 QB Jacoby Brissett 2022 DL Daniel Ekuale 2018-19 QBs Coach Ken Zampese 2018
	NE WAS	S Joshuah Bledsoe CB Christian Holmes	2017-20 2016-19	DB Jabrill Peppers 2017-18 OL Tyrone Wheatley Jr. 2022 LB Mack Wilson Sr. 2019-22 DL Trysten Hill 2022
on Soute	NE NE NE WAS WAS	LB Raekwon McMillan CB Shaun Wade RB Ezekiel Elliott WR Terry McLaurin WR Curtis Samuel DE Chase Young	2014-16 2017-20 2013-15 2014-18 2014-16 2017-19	DALLAS COWBOYS  RB Ezekiel Elliott 2016-22 DT John Ridgeway 2022 DL Tysten Hill 2019-22 LB Jabril Cox 2021-22 QB Will Grier 2021-22
	NE NE WAS WAS	TE Mike Gesicki Coaching Asst/Def. V'Angelo Bentley WR Jahan Dotson CB Troy Apke CB Tariq Castro-Fields	2014-17 2019-21 2018-21 2014-17 2017-21	DETROIT LIONS  LB Jahlani Tavai 2019-20 T Cornelius Lucas 2014-16 DE Trey Flowers 2019-21 TE Logan Thomas 2019 DE Trey Flowers 2019-21 GM Martin Mayhew 2001-15
*	NE WAS	WR Ty Montgomery II QBs Coach Tavita Pritchard	2011-14 2010-22	OL Riley Reiff 2012-16 Asst. QB Coach Evan Rothstein 2012-20 Asst. OL Coach Billy Yates 2018-20 DE Trey Flowers 2019-21
*	NE NE WAS	DB Brenden Schooler OL Calvin Anderson G Sam Cosmi	2020-21 2018 2017-20	HOUSTON TEXANS
Ucla	NE NE NE WAS WAS	WR Matthew Slater OL Atonio Mafi OL Coach Adrian Klemm DB Azizi Hearn T Alex Akingbulu WR Kazmeir Allen OC/ Asst. HC Eric Bieniemy	2004-07 2018-22 2012-16 2022 2016-17 2018-22 2003-05	TE Pharaoh Brown 2020-21 TE Coach Will Lawing 2017-20 Off. Coord. Bill O'Brien 2014-20  K Joey Slye 2021 G Jaryd Jones-Smith 2018





# **PATRIOTS** vs. washington commanders

### **CONNECTIONS**

### **FORMER NFL CONNECTIONS**

2019 T Trent Scott 2018-19 TE Matt Sokol TE Hunter Henry 2016-20 **RB** Derrick Gore 2019, 20 DB Adrian Phillips 2014-19

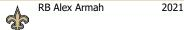
### OS ANGELES

2017 2013-17 **DB Cody Davis** T Cornelius Lucas

TE Mike Gesicki 2018-22 QB Jacoby Brissett 2021 WR DeVante Parker 2015-21 C Tyler Larsen 2014 LB Calvin Munson 2019-21 TE Logan Thomas 2015 Asst. OL Coach Billy Yates 2003 Asst. DL Coach Jeff Zgonina 2003-06

### **NEW ORLEANS SAINTS**

WR Ty Montgomery II 2020-21



### LB Calvin Munson 2017-18

C Nick Gales 2018-22 LB David Mayo **DB Jabrill Peppers** 2019-21 2019-20 Asst. HC Joe Judge 2020-21 DB Sean Chandler 2018-20 OB Jake Fromm 2021 S Joshua Kalu 2021

### NEW **JETS**

WR Ty Montgomery II 2019



G Sam Cosmi 2019-21

### **PHILADELPHIA** EAGLES

**DB Jalen Mills** 2016-20 WR Jalen Reagor 2020-22

DE Casey Toohill

2020 S Jeremy Reaves 2018 Asst. DL Coach Ryan Kerrigan 2021

### SAN FRANCISCO 49ERS

WR Kendrick Bourne 2017-20 LB David Mayo 2015-17 G Jaryd Jones-Smith OL Trent Brown

2019 2019-20 **GM Martin Mayhew** 2017-20 2017-18 Asst. DL Jeff Zgonina

WR JuJu Smith-Schuster 2022 G/T Andrew Wylie 2017-22



### PATRIOT TIES TO MARYLAND/VIRGINIA

LB Ja-Whaun Bentley Hometown: Glenarden, Md.

Head Coach Bill Belichick Hometown: Annapolis, Md.

Asst. S&C Deron Mayo Hometown: Hampton, Va. LB Coach Jerod Mayo Hometown: Hampton, Va.



### **COMMANDERS TIES TO NEW ENGLAND**

Off. Asst. Fred Walker Coach at UMass (2021)



### **FORMER PATRIOTS**

QB Jacoby Brissett 2016 LB De'Jon Harris 2020

### **FORMER COMMANDERS**

DL William Bradley-King 2021-22



# ATRIOTS PROJECTED CONTRIBUTORS: OFFENSE

**RB** 15



### MAC JONES | 6-3 | 220 | ALABAMA

- Was the Patriots first-round draft pick in the 2021 NFL Draft out of Alabama.
- Jones led all rookie quarterbacks with 3,801 passing yards in 2021, the fifth-highest total by a rookie quarterback.
- Jones' 10 wins are the most in a season by a Patriots rookie quar-
- Jones was named an offensive team captain in 2022 and 2023.
- Jones was named to the PFWA All-Rookie Team as well as his first Pro Bowl

### EZEKIEL ELLIOTT | 6-0 | 228 | OHIO STATE

- Selected by the Cowboys in the first round of the 2016 NFL Draft.
- The three-time Pro Bowler (2016, 2018 and 2019) has four 1,000yard seasons, including a career-high and NFL-leading 1,631 rushing yards as a rookie in 2016.
- Overall, he has played in 111 regular season games with 102 starts and has rushed for 8,522 yards and 70 touchdowns.
- Was the NFL's leading rusher in 2016 (1,631 yards) and 2018 (1,434



### RHAMONDRE STEVENSON | 6-0 | 227 | OKLAHOMA

- Reached 1,000 yards rushing for the first time in his career in 2022, finishing the season with 1,040 yards, marking the first 1,000-yard season for New England since LeGarrette Blount in 2016.
- Concluded the 2022 season with a team-leading 69 receptions, the fourth-most by a running back in team history
- Earned his third 100-yard rushing game in 2022 with 161 yards vs. Detroit (10/9), the most rushing yards by a Patriots running back in a game since Jonas Gray at Indianapolis on 11/16/14.



### MIKE ONWENU | 6-3 | 350 | MICHIGAN

- Selected in the sixth round in 2020 and started in 10 games at right tackle, 3 at right guard, 1 at left guard and 2 at tight end.
- Earned a spot on the PFWA All-Rookie Team and Pro Football Focus ranked him as the eighth-best tackle in the NFL in 2020.
- Started all 17 regular season games last season at right guard.

G



### SIDY SOW | 6-5 | 318 | EASTERN MICHIGAN

- Selected in the fourth round (117th overall) of the 2023 NFL Draft. Graduated as Eastern Michigan's all-time leader in games played
- (57) and games started (55) in school history.
- Ended his college career with 49 consecutive starts.



### DAVID ANDREWS | 6-3 | 300 | GEORGIA

- Signed as a rookie free agent in 2015 and has played in 111 games and started 108 at center.
- Two-time Super Bowl winner with the Patriots.
- Has been named team captain the last seven seasons (2017-23).
- Was named to the Patriots All-Decade 2010's team at center.



### COLE STRANGE | 6-5 | 310 | CHATTANOOGA

- Was the Patriots first-round draft pick in 2022 NFL Draft out of
- Started all 17 games in his rookie season at left guard.
- 2021 All-America First Team: Stats Perform, AFCA, Walter Camp, HFRO Sports & Phil Steele
- The first Patriots player drafted out of Chattanooga since 1996, as well as the highest drafted player from Chattanooga.

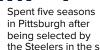


### TRENT BROWN | 6-8 | 370 | FLORIDA

- Has 92 total career starts 51 at right tackle and 41 at left tackle.
- Won Super Bowl LIIII with the Patriots as the team's starting left tackle.
- Traded to New England prior to the 2022 season for the second time in his career and is the starting left tackle.

### JUJU SMITH-SCHUSTER | 6-1 | 215

### WR





the Steelers in the second round of the 2017 NFL Draft.

- Signed with Kansas City in 2022 and recorded 53 receiving yards on seven catches in the Chiefs' Super Bowl LVII victory over Philadelphia.
- Overall, he has played in 85 regular season games with 68 starts.
- Earned Pro Bowl honors in 2018 after finishing with 111 receptions for 1,426 yards and seven touch-

### DEVANTE PARKER | 6-3 | 215

1st-round pick (14th overall) by Miami in



- the 2015 NFL Draft. Acquired by New England in a trade with the Dolphins on April 5,
- His best statistical season was in 2019 when he finished with 72 receptions for 1,202 yards and nine touchdowns.
- In 2022, Parker started 11 of the 13 games that he played and finished with 31 receptions for 539 yards and three touchdowns.

### MIKE GESICKI | 6-6 | 245

Drafted by Miami in the second round of the 2018 NFL Draft. spending five seasons with the



- Dolphins. Has played in 89 regular season games with 35 starts.
- In 2022, Gesicki played in 17 games with one start and finished with 32 receptions for 362 yards and five touchdowns.

### **HUNTER HENRY | 6-5 | 258**

### 85

Set a single season career-high mark with nine receiving



touchdowns in 2021. He tied for the NFL lead among tight ends.

- Coach Belichick has been following Henry's career since the tight end was in high school at Pulaski Academy in Little Rock, Ark., from 2009 to 2013. Belichick has a relationship with Henry's former high school coach, Kevin Kelley.
- Henry wears No. 85, which is a tribute to his former teammate and legendary tight end, Antonio Gates.



# PATRIOTS PROJECTED CONTRIBUTORS: DEFENSE



### DEATRICH WISE JR. | 6-0 | 280 | ARKANSAS

- Named a defensive team captain in 2022 and 2023.
- Named the 2022 Ron Burton Award winner for his community service.
- Selected in the fourth round of the 2017 NFL Draft by the Patriots and re-signed with New England in 2021.
- Has two brothers who played college football. Daniel and Solomon.



### LAWRENCE GUY SR. | 6-4 | 315 | ARIZONA STATE

- Three-time honorable mention All-Pac-10 selection at Arizona State.
- Was named to the Patriots All-Decade team for the 2010's.
- Was named the 2021 Ron Burton Award winner



### DAVON GODCHAUX | 6-3 | 330 | LSU

- Fifth-round pick by the Dolphins out of LSU in the 2017 NFL draft.
- Started all 17 games last season.
- Calls former Patriots nose tackle Vince Wilfork a "mentor" after training with him in the offseason in South Florida.
- His hometown of Plaquemine, Louisiana honored him in 2017 by making May 9th "Davon Godchaux Dav'"
- Started his own clothing brand called, Chauxdown, built around fitness and street



### CHRISTIAN BARMORE | 6-5 | 315 | ALABAMA

- Drafted by the Patriots in the second round (38th overall) of the 2021 NFL Draft out of Alabama.
- Earned PFWA All-Rookie Team honors in his rookie season.
- Integral part of the 2020 BCS National Champion Crimson Tide, earning Defensive Most Valuable Player in the CFP National Championship win over Ohio State.



### JONATHAN JONES | 5-10 | 185 | AUBURN

- Has emerged as a top cornerback after originally signing in New England as a rookie free agent in 2016 out of Auburn.
- Played 71% of defensive snaps and 42% of special teams snaps in 2020.
- Played in all 19 games of the 2016 and 2018 Super Bowl Championship sea-
- Established the Jonathan Jones Next Step Foundation Inc. which aims to empower the youth.



### <u>JA'WHAUN BENTLEY | 6-2 | 250 | PURDUE</u>

- Drafted by the Patriots in the fifth round of the 2018 NFL draft and was re-signed in the 2022 offseason.
- Set new single-season personnel career-high in total tackles (115) tackles in 2022 He had 108 tackles in 2021.
- Was the first three-time captain in Purdue history. Named a defensive team captain for the third time in 2023 time (2020, 2022-23).



### JAHLANI TAVAI | 6-2 | 255 | HAWAII

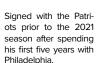
- Originally drafted by Detroit in the second round of the 2019 NFL draft out of Hawaii.
- Was signed to the New England Patriots 53-man roster in October of the 2021 season after spending time on the practice squad.
- Comes from an athletic family: older brother J.R. is a former Tennessee Titans linebacker and younger brothers, Justis and Jonah, played along the defensive line for San Diego State. Also has multiple cousins playing professional rugby.



### ADRIAN PHILLIPS | 5-11 | 208 | TEXAS

- Led the team in tackles in 2021 (107), his first season with the Patriots.
- An extremely versatile defensive player, Phillips made the Pro Bowl as a special teamer in 2018 with the Chargers.
- Scored his first career touchdown in 2021 after returning an interception 26 yards against the Los Angeles Chargers.
- Phillips' wife, Camille, is a pediatrician, joining Shahrzad Slater, wife of Matthew Slater, as two Patriots wives in the medical field.

### **JALEN MILLS | 6-0 | 200**





- Totaled nine tackles and two passes defended in Super Bowl LII against the Patri-
- Nicknamed the Green Goblin.
- Wears No. 2 to honor his late uncle Uhkoto. who preferred his nickname Two.

### JOSH UCHE | 6-3 | 240





Played in 15 games at linebacker and recorded career highs with 27 total tackles (23 solo, 4 assists), 11½ sacks for a loss of 49.5 yards and two forced fumbles in

### MYLES BRYANT | 5-9 | 192



- Originally signed by the Patriots as a rookie free agent in 2020.
- Played in all 17 games with six starts in the 2022 season.
- Walked on at Washington but quickly found a role on the team, playing in 11 games his true freshman season.



# **NEW ENGLAND PATRIOTS VS. WASHINGTON COMMANDERS**



### **PATRIOT TO WATCH**

### **BRENDEN SCHOOLER**

DB Brenden Schooler had his second straight game with two special teams tackles and his fourth game overall with two special teams tackles last week at Miami. Schooler needs at least two special teams tackles this week against Washington to become the first Patriots player since 2014 with three straight games with at least two special teams tackles. Special teams captain Matthew Slater had three straight games with three special teams tackles that season – Sept. 21 vs. Oakland, Sept. 29 at Kansas City and Oct. 5 vs. Cincinnati.

Schooler is leading the team with eight total special teams tackles. Schooler needs two special teams tackles this week to reach double-digit special teams tackle totals for the second straight season. As a rookie in 2022, he had a team-leading 14 special teams tackles. He can become the first NFL player to begin his career with two straight 10-plus special teams tackle seasons since LB Grant Stuard with 11 special teams tackles in 2021 when he played with Tampa Bay and 11 special teams tackles in 2022 when he played for Indianapolis.

### J.C. JACKSON'S INTERCEPTIONS



 DB J.C. Jackson leads the NFL in interceptions since entering the NFL in 2018 as a rookie free agent with New England out of Maryland.

### **MOST INTERCEPTIONS SINCE 2018**

PLAYER	INTERCEPTIONS
J.C. Jackson	26
Xavien Howard	25
Justin Simmons	25
Quandre Diggs	21

 Jackson enters this week ninth on New England's all-time interception list with 25. He needs two interceptions to move into a tie with Maurice Hurst with 27 interceptions. Jackson has four two-interception games.

### MOST INTERCEPTIONS IN PATRIOTS HISTORY

DI 43/ED	
PLAYER	INTERCEPTIONS
Raymond Clayborn	36
Ty Law	36
Devin McCourty	35
Ron Hall	29
Roland James	29
Fred Marion	29
Mike Haynes	28
Maurice Hurst	27
J.C. Jackson	25

### INDEFEATED AT HOME

Washington is one of 10 teams that New England is undefeated against at home at Gillette Stadium in regular season play. The Patriots are 2-0 against Washington at Gillette Stadium after a 52-7 win on Oct. 28, 2007 and a 27-10 win on Nov. 8, 2015.



# **PHARAOH BROWN** #86, TE

• TE Pharaoh Brown had a 24-yard reception in the third quarter at Miami last week. It is his fifth reception of at least 20 yards in 2023. He has seven receptions for 170 yards for the year and is averaging 24.3 yards per reception. The highest average in a season for a Patriots player was Stanley Morgan with a 23.4-yard average in 1981 (44 receptions for 1,029 yards). The Patriots have had a player finish with an average of at least 20 yards per reception 11 times. The last Patriots player to accomplish the feat was Shawn Jefferson in 1998 when he had a 22.7-yard average on 34 receptions for 771 yards. Over the last 40 seasons, the most 20-yard receptions in a season by a Patriots player is 28 by Stanley Morgan in 1986 and the most by a tight end is 22 by Rob Gronkowski in 2011 and 2015.





# **BRYCE BARINGER** #17, P

Rookie P Bryce Baringer is tied for the NFL lead with Jacksonville's Logan Cooke with 20 punts inside the 20-yard line. He is on pace to finish the year with 43 punts inside the 20-yard line. The Patriots record for most punts inside the 20-yard line in a season is 36 by Jake Bailey in 2019.

### MOST PUNTS INSIDE THE 20-YARD LINE IN A SEASON

Punts	Player	Team	Season	
51	Johnny Hekker	L.A. Rams	2016	
46	Dave Zastudil	Arizona	2012	
45	<b>Dustin Colquitt</b>	Kansas City	2012	

### **MIAMI 31, NEW ENGLAND 17**

	1	2	3	4	Fina
New England Patriots	7	0	3	7	17
Miami Dolphins	7	10	7	7	31

# **TEAM NOTES**

- DB Kyle Dugger sets up first Patriots TD with his first pick of the season
- · TE Pharaoh Brown has fifth 20-yard reception of the year.
- WR JuJu Smith-Schuster has first touchdown with the Patriots.
- DB Brenden Schooler has second straight game with two special teams tackles.

# INDIVIDUAL NOTES

### **BARMORE SETS CAREER-HIGH IN SACKS**

DL Christian Barmore had a 6-yard sack in the first quarter for his third sack of the year, a single-season career best. His previous high was his 2  $\frac{1}{2}$  sacks in 2022.

### DUGGER RECORDS HIS FIRST PICK OF THE YEAR TO HELP SET UP A TOUCHDOWN

S Kyle Dugger intercepted a Tua Tagovailoa pass in the first quarter to give the Patriots a first down at the Miami 30-yard line. The turnover set up the Patriots first touchdown three plays later when QB Mac Jones connected with WR Kendrick Bourne for a 24-yard touchdown.

### **DUGGER REGISTERS SECOND SACK OF HIS CAREER**

Dugger sacked Tagovailoa for a 6-yard loss in the second quarter for his second career sack. He recorded his first career sack vs. the New York Jets on Nov. 20, 2022, when he dropped QB Zach Wilson for an 8-yard loss in the fourth quarter.

### **BROWN KEEPS GOING LONG**

TE Pharaoh Brown had a 24-yard reception in the third quarter. It is his fifth reception of at least 20 yards. He has seven receptions for 170 yards for the year and is averaging 24.3 yards per reception. The highest average in a season for a Patriots player was Stanley Morgan with a 23.4-yard average in 1981 (44 receptions for 1,029 yards).

### SCHOOLER HAS SECOND STRAIGHT GAME WITH TWO SPE-CIAL TEAMS TACKLES

DB Brenden Schooler had his second straight game with two special teams tackles and his fourth game overall with two special teams tackles. He is leading the team with eight total special teams tackles. Schooler needs two special teams tackles for his second straight season with double-digit special teams tackles. As a rookie in 2022, he had a team-leading 14 special teams tackles, including 11 solo special teams tackles. He can become the first NFL player to begin his career with two straight 10-plus special teams tackle seasons since LB Grant Stuard with 11 special teams tackles in 2021 when he played with Tampa Bay and 11 special teams tackles in 2022 when he played for Indianapolis.

### **BARINGER HAS THIRD 60-YARD PUNT**

P Bryce Baringer had a 63-yard punt in the fourth quarter, his third 60-yard punt of the season. He had a 65-yard punt in the season opener vs. Philadelphia on Sept. 10 and a 64-yard punt vs. Buffalo on Oct. 22

### SMITH-SCHUSTER HAS FIRST TOUCHDOWN AS A PATRIOT

WR JuJu Smith-Schuster had his first touchdown as a member of the New England Patriots on a 3-yard reception from QB Mac Jones on a fourth-down play in the fourth quarter.

### **LINEUP NOTES**

- DL Keion White returned to action after missing one game due to injury and was in the starting lineup. It was his third start of the year. He also started at the New York Jets (9/24) and at Las Vegas (10/15).
- WR JuJu Smith-Schuster returned to play after missing two games due to injury.



# INDIVIDUAL AND TEAM NOTES



# ROBERT KRAFT CHAIRMAN 8 CEO

6

10

SUPER BOWL WINS CONFERENCE TITLES

THE MOST BY ANY SINGLE OWNER IN PRO FOOTBALL HISTORY

FASTEST OWNER IN NFL HISTORY TO REACH

**300 WINS** 

**23-YEAR** 

SEASON TICKET HOLDER
BEFORE BUYING THE TEAM IN 1994

Under Kraft's leadership since he purchased the team in 1994, the Patriots have experienced one of the most dramatic turnarounds in the history of sports.

Kraft has led the two most dominant decades in NFL history in terms of overall wins – 141 (2010-19) and 126 (2000-09).

Kraft is the most successful owner since he purchased the team in 1994 in terms of wins (351), division titles (19), winning percentage (.671), playoff wins (33) and playoff seasons (22).



Since Robert Kraft purchased the team in 1994, the Patriots have experienced one of the most dramatic turnarounds in the history of sports. Now in his 30th season of ownership, he is credited with transforming one of the league's least successful clubs into one of the most valuable. In the five seasons immediately preceding his purchase (1989-93), the Patriots were a moribund team, winning just 19 of 80 games (.238 pct.), the worst record in the NFL over that span. When he bought the franchise on Jan. 21, 1994, Kraft announced his intention to bring a champi-



onship to New England, a tall order considering the team's previous success rate. But under Kraft's leadership, the Patriots have won more division titles (19), conference crowns (10) and Super Bowl championships (6) than any other NFL team. Additionally, the Patriots have achieved the most winning seasons (24) since Kraft assumed ownership beginning in 1994. Super Bowl LIII was the 10th Super Bowl appearance since Kraft purchased the team, a period during which no other team has appeared in more than four Super Bowls. In Kraft's first 29 seasons, the Patriots qualified for the playoffs 22 times, more than doubling the franchise's accomplishments during its first 34 seasons.

# SINCE ROBERT KRAFT PURCHASED THE TEAM IN 1994

TOTAL VICTORIES SINCE 1994 (REGULAR SEASON) New England Patriots Green Bay Packers Pittsburgh Steelers  TOTAL VICTORIES SINCE 1994 (INCL. POSTSEASON) New England Patriots Green Bay Packers Pittsburgh Steelers Indianapolis Colts. Kansas City Chiefs  MOST HOME VICTORIES SINCE 1994 (INCL. POSTSE New England Patriots Green Bay Packers Pittsburgh Steelers Kansas City Chiefs Minnesota Vikings  WINNING PERCENTAGE SINCE 1994 (INCL. POSTSE TEAM W L T New England Patriots 351 172 0 Green Bay Packers 320 192 2 Pittsburgh Steelers 316 190 3 Kansas City Chiefs 284 215 0  PLAYOFF WINNING PERCENTAGE SINCE 1994 TEAM W L T New England Patriots 33 16 0 Supremental Since 1994 TEAM TEAM W L T New England Patriots 33 16 0 Supremental Since 1994  TEAM TEAM W L T New England Patriots 33 16 0 Supremental Since 1994  TEAM TEAM W L T New England Patriots 33 16 0 Supremental Since 1994  TEAM TEAM TEAM TEAM W L T New England Patriots 33 16 0 Supremental Since 1994  TEAM TEAM TEAM TEAM TEAM TEAM TEAM TEA					
Green Bay Packers Pittsburgh Steelers.  TOTAL VICTORIES SINCE 1994 (INCL. POSTSEASON) New England Patriots				E 1994 (R	TOTAL VICTORIES SINC
Pittsburgh Steelers.  FOTAL VICTORIES SINCE 1994 (INCL. POSTSEASON) New England Patriots. Green Bay Packers. Pittsburgh Steelers. Indianapolis Colts. Kansas City Chiefs.  MOST HOME VICTORIES SINCE 1994 (INCL. POSTSE New England Patriots. Green Bay Packers. Pittsburgh Steelers. Kansas City Chiefs. Minnesota Vikings.  WINNING PERCENTAGE SINCE 1994 (INCL. POSTSE) TEAM W L T New England Patriots 351 172 0 Green Bay Packers 320 192 2 Pittsburgh Steelers 316 190 3 Kansas City Chiefs 284 215 0 PLAYOFF WINNING PERCENTAGE SINCE 1994 TEAM W L T New England Patriots 33 16 0 Los Angeles Rams 13 7 0 Denver Broncos 14 9 0 San Francisco 49ers 18 12 0  SUPER BOWL CHAMPIONSHIPS SINCE 1994 New England Patriots. Denver Broncos Baltimore Ravens Green Bay Packers Kansas City Chiefs Los Angeles Rams Denver Broncos Los Angeles Rams Division CHAMPIONSHIPS SINCE 1994 New England Patriots. Denver Broncos Los Angeles Rams Division CHAMPIONSHIPS SINCE 1994 New England Patriots. Denver Broncos Los Angeles Rams Division CHAMPIONSHIPS SINCE 1994 New England Patriots. Denver Broncos Los Angeles Rams Division CHAMPIONSHIPS SINCE 1994 New England Patriots. Denver Broncos Los Angeles Rams Division CHAMPIONSHIPS SINCE 1994 New England Patriots. Denver Broncos Los Angeles Rams Division CHAMPIONSHIPS SINCE 1994 New England Patriots. Green Bay Packers PLAYOFF VICTORIES SINCE 1994 New England Patriots. Green Bay Packers PILAYOFF VICTORIES SINCE 1994 New England Patriots. Green Bay Packers San Francisco. PLAYOFF VICTORIES ALL TIME	29 <b>DN)</b> 3!3°3°		• • • • • • • • • • • • • • • • • • • •		New England Patriots
New England Patriots	<b>DN)</b> 3! 3' 28				
New England Patriots Green Bay Packers Pittsburgh Steelers Indianapolis Colts Kansas City Chiefs  MOST HOME VICTORIES SINCE 1994 (INCL. POSTSE New England Patriots Green Bay Packers Pittsburgh Steelers Kansas City Chiefs Minnesota Vikings  MINNING PERCENTAGE SINCE 1994 (INCL. POSTSE) TEAM W L T New England Patriots 351 172 0 Green Bay Packers 320 192 2 Pittsburgh Steelers 316 190 3 Kansas City Chiefs 284 215 0  PLAYOFF WINNING PERCENTAGE SINCE 1994 TEAM W L T New England Patriots 33 16 0 Los Angeles Rams 13 7 0 Los Angeles Rams 13 7 0 Denver Broncos 14 9 0 San Francisco 49ers 18 12 0  SUPER BOWL CHAMPIONSHIPS SINCE 1994 New England Patriots Denver Broncos Baltimore Ravens Green Bay Packers Kansas City Chiefs Los Angeles Rams Pittsburgh Steelers N.Y. Giants Tampa Bay Buccaneers CONFERENCE CHAMPIONSHIPS SINCE 1994 New England Patriots Denver Broncos Los Angeles Rams Pittsburgh Steelers N.Y. Giants Tampa Bay Buccaneers CONFERENCE CHAMPIONSHIPS SINCE 1994 New England Patriots Denver Broncos Los Angeles Rams Pittsburgh Steelers Denver Broncos Los Angeles Rams Pittsburgh Steelers Denver Broncos Los Angeles Rams Pittsburgh Steelers Denver Broncos Los Angeles Rams DIVISION CHAMPIONSHIPS SINCE 1994 New England Patriots Green Bay Packers Pittsburgh Steelers Ransas City Chiefs Denver Broncos Los Angeles Rams Pittsburgh Steelers Ransas City Chiefs PLAYOFF VICTORIES SINCE 1994 New England Patriots Green Bay Packers Pittsburgh Steelers San Francisco PLAYOFF VICTORIES SINCE 1994 New England Patriots Green Bay Packers Pittsburgh Steelers San Francisco	32 33 32	TOFAC			Pittsburgh Steelers
New England Patriots Green Bay Packers Pittsburgh Steelers	32 33 32	ISEAS	VCL. POS	E 1994 (II	OTAL VICTORIES SING
Green Bay Packers Pittsburgh Steelers Indianapolis Colts Kansas City Chiefs  MOST HOME VICTORIES SINCE 1994 (INCL. POSTSE  New England Patriots Green Bay Packers Pittsburgh Steelers Kansas City Chiefs Minnesota Vikings  MINNING PERCENTAGE SINCE 1994 (INCL. POSTSE)  TEAM W L T  New England Patriots 351 172 0  Green Bay Packers 320 192 2  Pittsburgh Steelers 316 190 3  Kansas City Chiefs 284 215 0  PLAYOFF WINNING PERCENTAGE SINCE 1994  TEAM W L T  New England Patriots 33 16 0  Los Angeles Rams 13 7 0  Denver Broncos 14 9 0  San Francisco 49ers 18 12 0  SUPER BOWL CHAMPIONSHIPS SINCE 1994  New England Patriots Denver Broncos Baltimore Ravens Green Bay Packers Kansas City Chiefs Los Angeles Rams Pittsburgh Steelers N.Y. Giants Tampa Bay Buccaneers  CONFERENCE CHAMPIONSHIPS SINCE 1994  New England Patriots Denver Broncos Los Angeles Rams Pittsburgh Steelers PLAYOFF VICTORIES SINCE 1994  New England Patriots Green Bay Packers Pittsburgh Steelers San Francisco  PLAYOFF VICTORIES SINCE 1994  New England Patriots Green Bay Packers Pittsburgh Steelers San Francisco	32 3' 28				
Pittsburgh Steelers. Indianapolis Colts. Kansas City Chiefs  MOST HOME VICTORIES SINCE 1994 (INCL. POSTSE New England Patriots. Green Bay Packers. Pittsburgh Steelers. Kansas City Chiefs. Minnesota Vikings WINNING PERCENTAGE SINCE 1994 (INCL. POSTSE) TEAM W L T New England Patriots 351 172 0 Green Bay Packers 320 192 2 Pittsburgh Steelers 316 190 3 Kansas City Chiefs 284 215 0 PLAYOFF WINNING PERCENTAGE SINCE 1994 TEAM W L T New England Patriots 33 16 0 LOS Angeles Rams 13 7 0 Denver Broncos 14 9 0 San Francisco 49ers 18 12 0 SUPER BOWL CHAMPIONSHIPS SINCE 1994 New England Patriots. Denver Broncos. Baltimore Ravens Green Bay Packers Kansas City Chiefs LOS Angeles Rams. Pittsburgh Steelers. N.Y. Giants Tampa Bay Buccaneers  CONFERENCE CHAMPIONSHIPS SINCE 1994 New England Patriots. Denver Broncos. LOS Angeles Rams. Pittsburgh Steelers. N.Y. Giants Tampa Bay Buccaneers  CONFERENCE CHAMPIONSHIPS SINCE 1994 New England Patriots. Pittsburgh Steelers. Denver Broncos. LOS Angeles Rams. Pittsburgh Steelers. San Francisco. PILAYOFF VICTORIES SINCE 1994 New England Patriots. San Francisco. PILAYOFF VICTORIES ALL TIME	3 <sup>,</sup> 28				_
Indianapolis Colts. Kansas City Chiefs  MOST HOME VICTORIES SINCE 1994 (INCL. POSTSE New England Patriots. Green Bay Packers. Pittsburgh Steelers. Kansas City Chiefs. Minnesota Vikings  WINNING PERCENTAGE SINCE 1994 (INCL. POSTSE) TEAM W L T New England Patriots 351 172 0 Green Bay Packers 320 192 2 Pittsburgh Steelers 316 190 3 Kansas City Chiefs 284 215 0  PLAYOFF WINNING PERCENTAGE SINCE 1994 TEAM W L T New England Patriots 33 16 0 LOS Angeles Rams 13 7 0 Denver Broncos 14 9 0 San Francisco 49ers 18 12 0  EUPER BOWL CHAMPIONSHIPS SINCE 1994 New England Patriots. Denver Broncos. Baltimore Ravens. Green Bay Packers Kansas City Chiefs Los Angeles Rams. Pittsburgh Steelers. N.Y. Giants Tampa Bay Buccaneers  EONFERENCE CHAMPIONSHIPS SINCE 1994 New England Patriots. Denver Broncos. Los Angeles Rams. Pittsburgh Steelers. Pittsburgh Steelers. San Fancisco. PLAYOFF VICTORIES SINCE 1994 New England Patriots. Green Bay Packers Pittsburgh Steelers. San Francisco. PLAYOFF VICTORIES ALL TIME	28				
NOST HOME VICTORIES SINCE 1994 (INCL. POSTSE New England Patriots					3
New England Patriots	28				Kansas City Chiefs
New England Patriots Green Bay Packers Pittsburgh Steelers Kansas City Chiefs Minnesota Vikings  WINNING PERCENTAGE SINCE 1994 (INCL. POSTSE) TEAM W L T New England Patriots 351 172 0 Green Bay Packers 320 192 2 Pittsburgh Steelers 316 190 3 Kansas City Chiefs 284 215 0  PLAYOFF WINNING PERCENTAGE SINCE 1994 TEAM W L T New England Patriots 33 16 0 Los Angeles Rams 13 7 0 Denver Broncos 14 9 0 San Francisco 49ers 18 12 0  SUPER BOWL CHAMPIONSHIPS SINCE 1994 New England Patriots Denver Broncos Baltimore Ravens Green Bay Packers Kansas City Chiefs Los Angeles Rams Pittsburgh Steelers N.Y. Giants Tampa Bay Buccaneers  CONFERENCE CHAMPIONSHIPS SINCE 1994 New England Patriots Denver Broncos Los Angeles Rams Pittsburgh Steelers N.Y. Giants Tampa Bay Buccaneers  CONFERENCE CHAMPIONSHIPS SINCE 1994 New England Patriots Denver Broncos Los Angeles Rams Pittsburgh Steelers POLAYOFF VICTORIES SINCE 1994 New England Patriots Green Bay Packers Kansas City Chiefs Color CHAMPIONSHIPS SINCE 1994 New England Patriots Green Bay Packers Pittsburgh Steelers Kansas City Chiefs Color CHAMPIONSHIPS SINCE 1994 New England Patriots Green Bay Packers Pittsburgh Steelers Kansas City Chiefs Color CHAMPIONSHIPS SINCE 1994 New England Patriots Green Bay Packers Pittsburgh Steelers Kansas City Chiefs Color CHAMPIONSHIPS SINCE 1994 New England Patriots Green Bay Packers Pittsburgh Steelers San Francisco  PLAYOFF VICTORIES SINCE 1994 New England Patriots Green Bay Packers Pittsburgh Steelers San Francisco  PLAYOFF VICTORIES SINCE 1994 New England Patriots San Francisco  PLAYOFF VICTORIES SINCE 1994 New England Patriots San Francisco		. DOCT	00 4 /11/4	S SINGE 4	, ,,,,,,,,,,,,,,,,,,,,,,,,,,,,,,,,,,,,
Green Bay Packers Pittsburgh Steelers Kansas City Chiefs					
Pittsburgh Steelers Kansas City Chiefs Minnesota Vikings  VINNING PERCENTAGE SINCE 1994 (INCL. POSTSE)  TEAM W L T  New England Patriots 351 172 0 Green Bay Packers 320 192 2 Pittsburgh Steelers 316 190 3 Kansas City Chiefs 284 215 0  PLAYOFF WINNING PERCENTAGE SINCE 1994  TEAM W L T  New England Patriots 33 16 0 Los Angeles Rams 13 7 0 Denver Broncos 14 9 0 San Francisco 49ers 18 12 0  SUPER BOWL CHAMPIONSHIPS SINCE 1994  New England Patriots Denver Broncos Baltimore Ravens Green Bay Packers Kansas City Chiefs Los Angeles Rams Pittsburgh Steelers N.Y. Giants Tampa Bay Buccaneers  CONFERENCE CHAMPIONSHIPS SINCE 1994  New England Patriots Pittsburgh Steelers Denver Broncos Los Angeles Rams Pittsburgh Steelers CONFERENCE CHAMPIONSHIPS SINCE 1994  New England Patriots  Pittsburgh Steelers Kansas City Chiefs  PLAYOFF VICTORIES SINCE 1994  New England Patriots  Green Bay Packers Pittsburgh Steelers San Francisco  PLAYOFF VICTORIES ALL TIME					_
Kansas Čity Chiefs Minnesota Vikings  VINNING PERCENTAGE SINCE 1994 (INCL. POSTSE/ TEAM W L T New England Patriots 351 172 0 Green Bay Packers 320 192 2 Pittsburgh Steelers 316 190 3 Kansas City Chiefs 284 215 0  PLAYOFF WINNING PERCENTAGE SINCE 1994 TEAM W L T New England Patriots 33 16 0 Los Angeles Rams 13 7 0 Los Angeles Rams 13 7 0 Denver Broncos 14 9 0 San Francisco 49ers 18 12 0  FUPER BOWL CHAMPIONSHIPS SINCE 1994 New England Patriots Denver Broncos Baltimore Ravens Green Bay Packers Kansas City Chiefs Los Angeles Rams Pittsburgh Steelers Denver Broncos Los Angeles Rams Pittsburgh Steelers Serone Bay Packers Pittsburgh Steelers San Francisco					•
Minnesota Vikings  VINNING PERCENTAGE SINCE 1994 (INCL. POSTSE)  TEAM W L T  New England Patriots 351 172 0  Green Bay Packers 320 192 2  Pittsburgh Steelers 316 190 3  Kansas City Chiefs 284 215 0  LAYOFF WINNING PERCENTAGE SINCE 1994  TEAM W L T  New England Patriots 33 16 0  Los Angeles Rams 13 7 0  Denver Broncos 14 9 0  San Francisco 49ers 18 12 0  UPER BOWL CHAMPIONSHIPS SINCE 1994  New England Patriots.  Denver Broncos.  Baltimore Ravens  Green Bay Packers  Kansas City Chiefs  Los Angeles Rams  Pittsburgh Steelers.  N.Y. Giants.  Tampa Bay Buccaneers  CONFERENCE CHAMPIONSHIPS SINCE 1994  New England Patriots.  Denver Broncos.  Los Angeles Rams.  Pittsburgh Steelers.  Denver Broncos.  Los Angeles Rams.  Pittsburgh Steelers.  Pittsburgh Steelers.  Denver Broncos.  Los Angeles Rams.  Pittsburgh Steelers.  Pittsburgh Steelers.  Denver Broncos.  Los Angeles Rams.  Pittsburgh Steelers.  Pittsburgh Steelers.  Pittsburgh Steelers.  Denver Broncos.  Los Angeles Rams.  Pittsburgh Steelers.  Pittsburgh Steelers.  Los Angeles Rams.  Pittsburgh Steelers.  Los Angeles Rams.  Pittsburgh Steelers.  Los Angeles Rams.  Pittsburgh Steelers.  Kansas City Chiefs  LAYOFF VICTORIES SINCE 1994  New England Patriots.  Green Bay Packers  Pittsburgh Steelers.  Kansas City Chiefs  LAYOFF VICTORIES SINCE 1994  New England Patriots.  Green Bay Packers  Pittsburgh Steelers.  San Francisco.  LAYOFF VICTORIES ALL TIME					
VINNING PERCENTAGE SINCE 1994 (INCL. POSTSE) TEAM W L T New England Patriots 351 172 0 Green Bay Packers 320 192 2 Pittsburgh Steelers 316 190 3 Kansas City Chiefs 284 215 0  PLAYOFF WINNING PERCENTAGE SINCE 1994 TEAM W L T New England Patriots 33 16 0 Los Angeles Rams 13 7 0 Denver Broncos 14 9 0 San Francisco 49ers 18 12 0  PLAYOFF BOWL CHAMPIONSHIPS SINCE 1994 New England Patriots 5 Baltimore Ravens 6 Green Bay Packers 7 Kansas City Chiefs 7 Los Angeles Rams 7 N.Y. Giants 7 Tampa Bay Buccaneers 7 CONFERENCE CHAMPIONSHIPS SINCE 1994 New England Patriots 7 New England Patriots 7 Nover Eng					•
New England Patriots 351 172 0 Green Bay Packers 320 192 2 Pittsburgh Steelers 316 190 3 Kansas City Chiefs 284 215 0  PLAYOFF WINNING PERCENTAGE SINCE 1994 TEAM W L T New England Patriots 33 16 0 Los Angeles Rams 13 7 0 Denver Broncos 14 9 0 San Francisco 49ers 18 12 0  PUPER BOWL CHAMPIONSHIPS SINCE 1994 New England Patriots Green Bay Packers Kansas City Chiefs Los Angeles Rams Pittsburgh Steelers N.Y. Giants Tampa Bay Buccaneers Denver Broncos Los Angeles Rams Pittsburgh Steelers Denver Broncos Los Angeles Rams Pittsburgh Steelers Denver Broncos Los Angeles Rams Pittsburgh Steelers Pittsburgh Steelers Denver Broncos Los Angeles Rams Pittsburgh Steelers Pittsburgh Steelers Denver Broncos Los Angeles Rams Pittsburgh Steelers Pittsburgh Steelers Pittsburgh Steelers Ransas City Chiefs Playoff Victories Since 1994 New England Patriots Green Bay Packers Pittsburgh Steelers San Francisco Playoff Victories All Time					· ·
New England Patriots   351   172   0	SEASO	L. POST	94 (INC	SINCE 19	VINNING PERCENTAGI
Green Bay Packers 320 192 2 Pittsburgh Steelers 316 190 3 Kansas City Chiefs 284 215 0  PLAYOFF WINNING PERCENTAGE SINCE 1994  TEAM W L T  New England Patriots 33 16 0 Los Angeles Rams 13 7 0 Denver Broncos 14 9 0 San Francisco 49ers 18 12 0  PLAYOFF BOWL CHAMPIONSHIPS SINCE 1994  New England Patriots 5 Denver Broncos 5 Baltimore Ravens 6 Green Bay Packers 5 Kansas City Chiefs 5 Los Angeles Rams 7 Pittsburgh Steelers 7 Denver Broncos 7 Denver B	Pct.	<b>T</b>	L	W	TEAM
Pittsburgh Steelers 316 190 3 Kansas City Chiefs 284 215 0  PLAYOFF WINNING PERCENTAGE SINCE 1994 TEAM W L T New England Patriots 33 16 0 Los Angeles Rams 13 7 0 Denver Broncos 14 9 0 San Francisco 49ers 18 12 0  UPER BOWL CHAMPIONSHIPS SINCE 1994 New England Patriots Denver Broncos Baltimore Ravens Green Bay Packers Kansas City Chiefs Los Angeles Rams Pittsburgh Steelers N.Y. Giants Tampa Bay Buccaneers  CONFERENCE CHAMPIONSHIPS SINCE 1994 New England Patriots Pittsburgh Steelers Denver Broncos Los Angeles Rams Pittsburgh Steelers Pittsburgh Pittsburgh Pittsb	.671	0	172	351	New England Patriots
Kansas City Chiefs 284 215 0  LAYOFF WINNING PERCENTAGE SINCE 1994  TEAM W L T  New England Patriots 33 16 0  Los Angeles Rams 13 7 0  Denver Broncos 14 9 0  San Francisco 49ers 18 12 0  UPER BOWL CHAMPIONSHIPS SINCE 1994  New England Patriots Denver Broncos Baltimore Ravens Green Bay Packers Kansas City Chiefs Los Angeles Rams Pittsburgh Steelers N.Y. Giants Tampa Bay Buccaneers  ONFERENCE CHAMPIONSHIPS SINCE 1994  New England Patriots Pittsburgh Steelers Denver Broncos Los Angeles Rams Pittsburgh Steelers Pittsburgh Steelers Denver Broncos Los Angeles Rams  IVISION CHAMPIONSHIPS SINCE 1994  New England Patriots Green Bay Packers Pittsburgh Steelers San Francisco  LAYOFF VICTORIES ALL TIME	.625	2	192	320	Green Bay Packers
TEAM W L T New England Patriots 33 16 0 Los Angeles Rams 13 7 0 Denver Broncos 14 9 0 San Francisco 49ers 18 12 0  UPER BOWL CHAMPIONSHIPS SINCE 1994 New England Patriots Denver Broncos Baltimore Ravens Green Bay Packers Kansas City Chiefs Los Angeles Rams Pittsburgh Steelers. N.Y. Giants Tampa Bay Buccaneers  CONFERENCE CHAMPIONSHIPS SINCE 1994 New England Patriots Denver Broncos Los Angeles Rams Pittsburgh Steelers. San Francisco  LAYOFF VICTORIES SINCE 1994 New England Patriots Green Bay Packers Pittsburgh Steelers. San Francisco	.624	3	190	316	Pittsburgh Steelers
New England Patriots 33 16 0  Los Angeles Rams 13 7 0  Denver Broncos 14 9 0  San Francisco 49ers 18 12 0  UPER BOWL CHAMPIONSHIPS SINCE 1994  New England Patriots	.569	0	215	284	Kansas City Chiefs
New England Patriots 33 16 0  Los Angeles Rams 13 7 0  Denver Broncos 14 9 0  San Francisco 49ers 18 12 0  UPER BOWL CHAMPIONSHIPS SINCE 1994  New England Patriots		1004	ECINCE	CENTACI	I AVOEE WINNING BE
New England Patriots 33 16 0  Los Angeles Rams 13 7 0  Denver Broncos 14 9 0  San Francisco 49ers 18 12 0  UPER BOWL CHAMPIONSHIPS SINCE 1994  New England Patriots Denver Broncos Baltimore Ravens Green Bay Packers Kansas City Chiefs Los Angeles Rams Pittsburgh Steelers N.Y. Giants Tampa Bay Buccaneers CONFERENCE CHAMPIONSHIPS SINCE 1994  New England Patriots Pittsburgh Steelers Denver Broncos Los Angeles Rams Pittsburgh Steelers Pittsburgh Steelers Stansas City Chiefs SINCE 1994  New England Patriots Green Bay Packers Pittsburgh Steelers Stansas City Chiefs SINCE 1994  New England Patriots Green Bay Packers Pittsburgh Steelers San Francisco San					
Los Angeles Rams 13 7 0 Denver Broncos 14 9 0 San Francisco 49ers 18 12 0  UPER BOWL CHAMPIONSHIPS SINCE 1994  New England Patriots Denver Broncos Baltimore Ravens Green Bay Packers Kansas City Chiefs Los Angeles Rams Pittsburgh Steelers N.Y. Giants Tampa Bay Buccaneers CONFERENCE CHAMPIONSHIPS SINCE 1994  New England Patriots Pittsburgh Steelers Denver Broncos Los Angeles Rams Pittsburgh Steelers Denver Broncos Los Angeles Rams  IVISION CHAMPIONSHIPS SINCE 1994  New England Patriots Green Bay Packers Pittsburgh Steelers Examples Rams  IVISION CHAMPIONSHIPS SINCE 1994  New England Patriots Green Bay Packers Pittsburgh Steelers Examples SINCE 1994  New England Patriots Green Bay Packers Pittsburgh Steelers Examples SINCE 1994  New England Patriots Green Bay Packers Pittsburgh Steelers San Francisco  LAYOFF VICTORIES ALL TIME	Pct.	=	_	==	
Denver Broncos 14 9 0 San Francisco 49ers 18 12 0  UPER BOWL CHAMPIONSHIPS SINCE 1994  New England Patriots Denver Broncos Baltimore Ravens Green Bay Packers Kansas City Chiefs Los Angeles Rams Pittsburgh Steelers N.Y. Giants Tampa Bay Buccaneers  ONFERENCE CHAMPIONSHIPS SINCE 1994  New England Patriots Pittsburgh Steelers Denver Broncos Los Angeles Rams  IVISION CHAMPIONSHIPS SINCE 1994  New England Patriots Green Bay Packers Pittsburgh Steelers Kansas City Chiefs  LAYOFF VICTORIES SINCE 1994  New England Patriots Green Bay Packers Pittsburgh Steelers San Francisco  LAYOFF VICTORIES ALL TIME	.673	-			•
San Francisco 49ers 18 12 0  UPER BOWL CHAMPIONSHIPS SINCE 1994  New England Patriots	.650 .609	-	•		9
New England Patriots Denver Broncos Baltimore Ravens Green Bay Packers Kansas City Chiefs Los Angeles Rams Pittsburgh Steelers. N.Y. Giants Tampa Bay Buccaneers  CONFERENCE CHAMPIONSHIPS SINCE 1994 New England Patriots Denver Broncos Los Angeles Rams  PIVISION CHAMPIONSHIPS SINCE 1994 New England Patriots Green Bay Packers Pittsburgh Steelers. Pittsburgh Steelers. Denver Broncos Los Angeles Rams  PIVISION CHAMPIONSHIPS SINCE 1994 New England Patriots Green Bay Packers Pittsburgh Steelers. Kansas City Chiefs  LAYOFF VICTORIES SINCE 1994 New England Patriots Green Bay Packers Pittsburgh Steelers. San Francisco	.600	-	-		
New England Patriots  Denver Broncos  Baltimore Ravens  Green Bay Packers  Kansas City Chiefs  Los Angeles Rams  Pittsburgh Steelers.  N.Y. Giants  Tampa Bay Buccaneers  CONFERENCE CHAMPIONSHIPS SINCE 1994  New England Patriots  Pittsburgh Steelers.  Denver Broncos  Los Angeles Rams  IVISION CHAMPIONSHIPS SINCE 1994  New England Patriots  Green Bay Packers  Pittsburgh Steelers.  Kansas City Chiefs  Kansas City Chiefs  LAYOFF VICTORIES SINCE 1994  New England Patriots  Green Bay Packers  Pittsburgh Steelers.  Kansas City Chiefs  LAYOFF VICTORIES SINCE 1994  New England Patriots  Green Bay Packers  Pittsburgh Steelers.  San Francisco	.000	U	12	10	Sali i falicisco 45eis
Denver Broncos Baltimore Ravens Green Bay Packers Kansas City Chiefs Los Angeles Rams Pittsburgh Steelers. N.Y. Giants Tampa Bay Buccaneers CONFERENCE CHAMPIONSHIPS SINCE 1994 New England Patriots Pittsburgh Steelers. Denver Broncos Los Angeles Rams DIVISION CHAMPIONSHIPS SINCE 1994 New England Patriots Green Bay Packers Pittsburgh Steelers. EARYOFF VICTORIES SINCE 1994 New England Patriots Green Bay Packers Pittsburgh Steelers. San Francisco. ELAYOFF VICTORIES ALL TIME		94	SINCE 19	NSHIPS S	<b>UPER BOWL CHAMPI</b>
Denver Broncos Baltimore Ravens Green Bay Packers Kansas City Chiefs Los Angeles Rams Pittsburgh Steelers. NY. Giants Tampa Bay Buccaneers CONFERENCE CHAMPIONSHIPS SINCE 1994 New England Patriots Pittsburgh Steelers. Denver Broncos Los Angeles Rams VIVISION CHAMPIONSHIPS SINCE 1994 New England Patriots Green Bay Packers Pittsburgh Steelers. EAYOFF VICTORIES SINCE 1994 New England Patriots Green Bay Packers Pittsburgh Steelers. Kansas City Chiefs LAYOFF VICTORIES SINCE 1994 New England Patriots Green Bay Packers Pittsburgh Steelers. San Francisco.					New England Patriots
Baltimore Ravens Green Bay Packers Kansas City Chiefs Los Angeles Rams Pittsburgh Steelers. N.Y. Giants Tampa Bay Buccaneers  ONFERENCE CHAMPIONSHIPS SINCE 1994 New England Patriots Pittsburgh Steelers. Denver Broncos Los Angeles Rams  IVISION CHAMPIONSHIPS SINCE 1994 New England Patriots Green Bay Packers Pittsburgh Steelers. Kansas City Chiefs  LAYOFF VICTORIES SINCE 1994 New England Patriots Green Bay Packers Pittsburgh Steelers. Kansas City Chiefs  LAYOFF VICTORIES SINCE 1994 New England Patriots Green Bay Packers Pittsburgh Steelers. San Francisco.					
Green Bay Packers Kansas City Chiefs Los Angeles Rams. Pittsburgh Steelers N.Y. Giants Tampa Bay Buccaneers CONFERENCE CHAMPIONSHIPS SINCE 1994 New England Patriots Pittsburgh Steelers Denver Broncos Los Angeles Rams CONFINION CHAMPIONSHIPS SINCE 1994 New England Patriots Green Bay Packers Pittsburgh Steelers Example Steelers Example Steelers Example Steelers Example Since 1994 New England Patriots Green Bay Packers Pittsburgh Steelers Example Since 1994 New England Patriots Green Bay Packers Pittsburgh Steelers San Francisco					
Kansas City Chiefs Los Angeles Rams Pittsburgh Steelers N.Y. Giants Tampa Bay Buccaneers CONFERENCE CHAMPIONSHIPS SINCE 1994 New England Patriots Pittsburgh Steelers Denver Broncos Los Angeles Rams COVISION CHAMPIONSHIPS SINCE 1994 New England Patriots Green Bay Packers Pittsburgh Steelers Pittsburgh Steelers Kansas City Chiefs Kansas City Chiefs CHAYOFF VICTORIES SINCE 1994 New England Patriots Green Bay Packers Pittsburgh Steelers San Francisco					
Los Angeles Rams Pittsburgh Steelers N.Y. Giants Tampa Bay Buccaneers  CONFERENCE CHAMPIONSHIPS SINCE 1994 New England Patriots Pittsburgh Steelers Denver Broncos Los Angeles Rams  PIVISION CHAMPIONSHIPS SINCE 1994 New England Patriots Green Bay Packers Pittsburgh Steelers Kansas City Chiefs ELAYOFF VICTORIES SINCE 1994 New England Patriots Green Bay Packers PILAYOFF VICTORIES SINCE 1994 New England Patriots Green Bay Packers Pittsburgh Steelers San Francisco ELAYOFF VICTORIES ALL TIME					
N.Y. Giants Tampa Bay Buccaneers  CONFERENCE CHAMPIONSHIPS SINCE 1994  New England Patriots Denver Broncos Los Angeles Rams  DIVISION CHAMPIONSHIPS SINCE 1994  New England Patriots Green Bay Packers Pittsburgh Steelers. Kansas City Chiefs  LAYOFF VICTORIES SINCE 1994  New England Patriots  Green Bay Packers Platsburgh Steelers. San Francisco					•
Tampa Bay Buccaneers  CONFERENCE CHAMPIONSHIPS SINCE 1994  New England Patriots Denver Broncos Los Angeles Rams  DIVISION CHAMPIONSHIPS SINCE 1994  New England Patriots Green Bay Packers Pittsburgh Steelers Kansas City Chiefs  LAYOFF VICTORIES SINCE 1994  New England Patriots  Green Bay Packers Pittsburgh Steelers San Francisco  LAYOFF VICTORIES ALL TIME					Pittsburgh Steelers
New England Patriots Denver Broncos Los Angeles Rams  New England Patriots Denver Broncos Los Angeles Rams  New England Patriots Green Bay Packers Pittsburgh Steelers Kansas City Chiefs  New England Patriots Green Bay Packers Pittsburgh Steelers Kansas City Chiefs  New England Patriots  New England Patriots SINCE 1994  New England Patriots Green Bay Packers Pittsburgh Steelers San Francisco					N.Y. Giants
New England Patriots  Pittsburgh Steelers  Denver Broncos  Los Angeles Rams  DIVISION CHAMPIONSHIPS SINCE 1994  New England Patriots  Green Bay Packers  Pittsburgh Steelers  Kansas City Chiefs  PLAYOFF VICTORIES SINCE 1994  New England Patriots  Green Bay Packers  Pittsburgh Steelers  San Francisco					Tampa Bay Buccaneers
New England Patriots  Pittsburgh Steelers  Denver Broncos  Los Angeles Rams  DIVISION CHAMPIONSHIPS SINCE 1994  New England Patriots  Green Bay Packers  Pittsburgh Steelers  Kansas City Chiefs  PLAYOFF VICTORIES SINCE 1994  New England Patriots  Green Bay Packers  Pittsburgh Steelers  San Francisco		994	SINCE 4		
Pittsburgh Steelers Denver Broncos Los Angeles Rams  PIVISION CHAMPIONSHIPS SINCE 1994  New England Patriots Green Bay Packers Pittsburgh Steelers Kansas City Chiefs  PLAYOFF VICTORIES SINCE 1994  New England Patriots Green Bay Packers Pittsburgh Steelers San Francisco				ONSHIPS	ONFEDENCE CHAMDI
Denver Broncos Los Angeles Rams  DIVISION CHAMPIONSHIPS SINCE 1994  New England Patriots Green Bay Packers Pittsburgh Steelers Kansas City Chiefs  PLAYOFF VICTORIES SINCE 1994  New England Patriots Green Bay Packers Pittsburgh Steelers San Francisco		• • • • • • • • • • • • • • • • • • • •			
Los Angeles Rams					New England Patriots
New England Patriots Green Bay Packers Pittsburgh Steelers Kansas City Chiefs  LAYOFF VICTORIES SINCE 1994 New England Patriots Green Bay Packers Pittsburgh Steelers San Francisco					New England Patriots Pittsburgh Steelers
New England Patriots Green Bay Packers Pittsburgh Steelers Kansas City Chiefs  PLAYOFF VICTORIES SINCE 1994 New England Patriots Green Bay Packers Pittsburgh Steelers San Francisco  PLAYOFF VICTORIES ALL TIME					New England Patriots Pittsburgh Steelers Denver Broncos
Green Bay Packers Pittsburgh Steelers Kansas City Chiefs  PLAYOFF VICTORIES SINCE 1994  New England Patriots Green Bay Packers Pittsburgh Steelers San Francisco					New England Patriots Pittsburgh Steelers Denver Broncos
Pittsburgh Steelers					New England Patriots Pittsburgh Steelers Denver Broncos Los Angeles Rams
Kansas City Chiefs			CE 1994	HIPS SINC	New England Patriots Pittsburgh Steelers Denver Broncos Los Angeles Rams IVISION CHAMPIONS
New England Patriots Green Bay Packers Pittsburgh Steelers San Francisco	1		E 1994	HIPS SINC	New England Patriots Pittsburgh Steelers Denver Broncos Los Angeles Rams  IVISION CHAMPIONS New England Patriots
New England Patriots			E 1994	HIPS SINC	New England Patriots Pittsburgh Steelers Denver Broncos Los Angeles Rams  IVISION CHAMPIONS New England Patriots Green Bay Packers
New England Patriots			CE 1994	HIPS SINC	New England Patriots Pittsburgh Steelers Denver Broncos Los Angeles Rams  IVISION CHAMPIONS New England Patriots Green Bay Packers Pittsburgh Steelers
Green Bay Packers			£ 1994	HIPS SINC	New England Patriots Pittsburgh Steelers Denver Broncos Los Angeles Rams IVISION CHAMPIONS New England Patriots Green Bay Packers Pittsburgh Steelers Kansas City Chiefs
Pittsburgh SteelersSan Francisco	1		CE 1994	HIPS SINC	New England Patriots Pittsburgh Steelers Denver Broncos Los Angeles Rams  NIVISION CHAMPIONS New England Patriots Green Bay Packers Pittsburgh Steelers Kansas City Chiefs
San Francisco			CE 1994	HIPS SINC	New England Patriots Pittsburgh Steelers Denver Broncos Los Angeles Rams IVISION CHAMPIONS New England Patriots Green Bay Packers Pittsburgh Steelers Kansas City Chiefs LAYOFF VICTORIES S New England Patriots
LAYOFF VICTORIES ALL TIME			CE 1994	HIPS SINC	New England Patriots Pittsburgh Steelers Denver Broncos Los Angeles Rams  IVISION CHAMPIONS New England Patriots Green Bay Packers Kansas City Chiefs  LAYOFF VICTORIES S New England Patriots Green Bay Packers
	3 2 2 2 2		E 1994	HIPS SINC	New England Patriots Pittsburgh Steelers Denver Broncos Los Angeles Rams  IVISION CHAMPIONS New England Patriots Green Bay Packers Pittsburgh Steelers Kansas City Chiefs  LAYOFF VICTORIES S. New England Patriots Green Bay Packers Pittsburgh Steelers
	3 2 2 2 2		E 1994	HIPS SINC	New England Patriots Pittsburgh Steelers Denver Broncos Los Angeles Rams  IVISION CHAMPIONS New England Patriots Green Bay Packers Pittsburgh Steelers Kansas City Chiefs  LAYOFF VICTORIES S. New England Patriots Green Bay Packers Pittsburgh Steelers San Francisco
Rooney Family, Pittsburgh (1933-present)	3 2 2 2 2		E 1994	HIPS SINC	New England Patriots Pittsburgh Steelers Denver Broncos Los Angeles Rams  Pittsion CHAMPIONS New England Patriots Green Bay Packers Pittsburgh Steelers Kansas City Chiefs LAYOFF VICTORIES S. New England Patriots Green Bay Packers Pittsburgh Steelers Pittsburgh Steelers San Francisco
Green Bay Packers (1919-present)	3 2 2 2 2		E 1994	HIPS SINC	New England Patriots Pittsburgh Steelers Denver Broncos Los Angeles Rams  PittsiON CHAMPIONS New England Patriots Green Bay Packers Pittsburgh Steelers Kansas City Chiefs PLAYOFF VICTORIES S. New England Patriots Green Bay Packers Pittsburgh Steelers Pittsburgh Steelers San Francisco
Robert Kraft, New England Patriots (1994-present)	2 2 2 3		cE 1994	NCE 1994  LL TIME (1933-pres	New England Patriots Pittsburgh Steelers Denver Broncos Los Angeles Rams  VIVISION CHAMPIONS New England Patriots Green Bay Packers Pittsburgh Steelers Kansas City Chiefs LAYOFF VICTORIES S. New England Patriots Green Bay Packers Pittsburgh Steelers San Francisco LAYOFF VICTORIES A. Rooney Family, Pittsburgh Green Bay Packers (1919-
	2 2 2 3		cE 1994	NCE 1994  LL TIME (1933-pres	New England Patriots Pittsburgh Steelers Denver Broncos Los Angeles Rams  VIVISION CHAMPIONS New England Patriots Green Bay Packers Pittsburgh Steelers Kansas City Chiefs LAYOFF VICTORIES S. New England Patriots Green Bay Packers Pittsburgh Steelers San Francisco LAYOFF VICTORIES A. Rooney Family, Pittsburgh Green Bay Packers (1919-
LAYOFF GAMES PLAYED SINCE 1994	2 2 2 3		ent)	NCE 1994 LL TIME (1933-presoresent) ad Patriots (	New England Patriots Pittsburgh Steelers Denver Broncos Los Angeles Rams  NVISION CHAMPIONS New England Patriots Green Bay Packers Pittsburgh Steelers Kansas City Chiefs  LAYOFF VICTORIES Some England Patriots Green Bay Packers Pittsburgh Steelers Pittsburgh Steelers Pittsburgh Steelers San Francisco  LAYOFF VICTORIES A Rooney Family, Pittsburgh Green Bay Packers (1919-Robert Kraft, New England
New England Patriots	2 2 3 3 3 3	sent)	ent)	NCE 1994 LL TIME (1933-pres.) ord Patriots (	New England Patriots Pittsburgh Steelers Denver Broncos Los Angeles Rams  IVISION CHAMPIONS New England Patriots Green Bay Packers Pittsburgh Steelers Kansas City Chiefs  LAYOFF VICTORIES Some England Patriots Green Bay Packers Pittsburgh Steelers  LAYOFF VICTORIES Some England Patriots San Francisco  LAYOFF VICTORIES A Rooney Family, Pittsburgh Green Bay Packers (1919-Robert Kraft, New England LAYOFF GAMES PLAY
Green Bay Packers	33 3 3 4 4	sent)	ent)	NCE 1994 LL TIME (1933-presoresent) Ind Patriots (	New England Patriots Pittsburgh Steelers Denver Broncos Los Angeles Rams  NVISION CHAMPIONS New England Patriots Green Bay Packers Pittsburgh Steelers Kansas City Chiefs  PLAYOFF VICTORIES Some England Patriots Green Bay Packers Pittsburgh Steelers
Pittsburgh Steelers	33 33 34 44	sent)	ent)	NCE 1994  LL TIME (1933-presoresent)	New England Patriots Pittsburgh Steelers Denver Broncos Los Angeles Rams  Pittsion CHAMPIONS New England Patriots Green Bay Packers Pittsburgh Steelers Kansas City Chiefs PLAYOFF VICTORIES St. Green Bay Packers Green Bay Packers Pittsburgh Steelers San Francisco PLAYOFF VICTORIES A Rooney Family, Pittsburgh Green Bay Packers (1919- Robert Kraft, New Englant LAYOFF GAMES PLAY New England Patriots Green Bay Packers
Philadelphia	3 3 3 3 3 3 3 3 3 3 3 3 3 3 3 3 3 3 3	sent)	ent)	NCE 1994  LL TIME (1933-presoresent)	New England Patriots Pittsburgh Steelers Denver Broncos Los Angeles Rams  Pittsion CHAMPIONS New England Patriots Green Bay Packers Pittsburgh Steelers Pittsburgh Steelers RAYOFF VICTORIES St. Pittsburgh Steelers Pittsburgh Foreits AROONEY Family, Pittsburgh Green Bay Packers (1919-Robert Kraft, New England Patriots Pittsburgh Steelers Green Bay Packers
A AVOPE OF A COMO CIVICE 400 5	3 3 3 3 3 3 3 3 3 3 3 3 3 3 3 3 3 3 3	sent)	ent)	NCE 1994  LL TIME (1933-presoresent)	New England Patriots Pittsburgh Steelers Denver Broncos Los Angeles Rams  Pittsion CHAMPIONS New England Patriots Green Bay Packers Pittsburgh Steelers Pittsburgh Steelers RAYOFF VICTORIES St. Pittsburgh Steelers Pittsburgh Foren Bay Packers (1919-Robert Kraft, New England Patriots Pittsburgh Steelers Pittsburgh Steelers
LAYOFF SEASONS SINCE 1994	3 3 3 3 3 3 3 3 3 3 3 3 3 3 3 3 3 3 3	sent)	ent)	NCE 1994  LL TIME (1933-presones) (194) (195) (1	New England Patriots Pittsburgh Steelers Denver Broncos Los Angeles Rams  NIVISION CHAMPIONS New England Patriots Green Bay Packers Pittsburgh Steelers Kansas City Chiefs ELAYOFF VICTORIES S. THAYOFF VICTORIES A. Pittsburgh Steelers Pittsburgh Steelers Pittsburgh Steelers Pittsburgh Steelers Playoff VICTORIES A. Rooney Family, Pittsburgh Green Bay Packers (1919- Robert Kraft, New England Playoff GAMES PLAY New England Patriots Green Bay Packers
New England Patriots	3 3 3 3 3 3 3 3 3 3 3 3 3 3 3 3 3 3 3 3	sent)	ent)	NCE 1994  LL TIME (1933-presores) and Patriots (1945) CE 1994	New England Patriots Pittsburgh Steelers Denver Broncos Los Angeles Rams  NIVISION CHAMPIONS New England Patriots Green Bay Packers Pittsburgh Steelers Kansas City Chiefs RAYOFF VICTORIES S. New England Patriots Green Bay Packers Pittsburgh Steelers Pittsburgh Steelers Pittsburgh Steelers Parancisco PAYOFF VICTORIES A Rooney Family, Pittsburgh Green Bay Packers (1919) Robert Kraft, New Englan PAYOFF GAMES PLAY New England Patriots Green Bay Packers Pittsburgh Steelers Pittsburgh Steelers Pittsburgh Steelers Philadelphia
Crane Day Daylers	33 33 33 33 33 33 33 33 33 33 33 33 33	sent)	ent)(1994-pre:	NCE 1994  LL TIME (1933-president) (1935-president) (1935-president) (1936-president) (1936-president) (1936-president) (1936-president)	New England Patriots Pittsburgh Steelers Denver Broncos Los Angeles Rams  IVISION CHAMPIONS New England Patriots Green Bay Packers Pittsburgh Steelers Kansas City Chiefs  LAYOFF VICTORIES S. New England Patriots Green Bay Packers Pittsburgh Steelers Pittsburgh Steelers San Francisco  LAYOFF VICTORIES A Rooney Family, Pittsburgh Green Bay Packers (1919- Robert Kraft, New Englan  LAYOFF GAMES PLAY New England Patriots Pittsburgh Steelers Pittsburgh Steelers Pittsburgh Steelers Philadelphia  LAYOFF SEASONS SIN New England Patriots
Green Bay Packers	3 3 3 3 3 3 3 3 3 3 3 3 3 3 3 3 3 3 3	sent)	ent)	NCE 1994 LL TIME (1933-presont) INCE D SINCE	New England Patriots Pittsburgh Steelers Denver Broncos Los Angeles Rams  VIVISION CHAMPIONS New England Patriots Green Bay Packers Pittsburgh Steelers Kansas City Chiefs  LAYOFF VICTORIES Some England Patriots Green Bay Packers Pittsburgh Steelers Pittsburgh Steelers  LAYOFF VICTORIES A Rooney Family, Pittsburgh Green Bay Packers (1919- Robert Kraft, New Englant LAYOFF GAMES PLAY New England Patriots Green Bay Packers Philadelphia  LAYOFF SEASONS SIN New England Patriots Green Bay Packers
Indianapolis ColtsPittsburgh Steelers	33 33 33 33 33	sent)	ent)	NCE 1994 LL TIME (1933-presond) and Patriots (1955) CE 1994	New England Patriots Pittsburgh Steelers Denver Broncos Los Angeles Rams  Pittsion CHAMPIONS New England Patriots Green Bay Packers Pittsburgh Steelers PLAYOFF VICTORIES Some England Patriots Green Bay Packers Pittsburgh Steelers Pittsburgh Fames Play Packers (1919-Robert Kraft, New England Patriots Green Bay Packers Pittsburgh Steelers Philadelphia  Pittsburgh Steelers Pittsburgh Steelers Philadelphia Green Bay Packers  Reen Bay Packers Indianapolis Colts

### **DYNASTY VS. DYNASTY**

Of all the great teams throughout the Super Bowl era, the New England Patriots and the San Francisco 49ers have set a standard of extended excellence above all of the others.

49ERS (1981-98)		PATRIOTS (2001-2019)
5	Super Bowl Appearances	9
5	Super Bowl Titles	6
10 in 18 years	Conference Title Games .	13 in 19 years
22-11 (.667)	Playoff Record	30-11 (.732)
13	Division Titles	17
16	Playoff Seasons	17
207-72-1 (.741)	Regular Season Record	232-72 (.763)
108	Pro Bowl Selections	94
21 in 18 years	Home Playoff Games	24 in 19 years
13 in 18 years	First-Round Byes	13 in 19 years
4 in 18 years	Playoff One-and-Dones	3 in 19 years
122 (1990-99)	Most Wins in a Decade	141 (2010-19)

	Pre-Kraft	Pre-Kraft	Kraft Era
	1960-93	1989-93	1994-23
Overall Record	225-276-9	19-61	351-172
Winning Pct.	.450	.238	.671
Super Bowl Titles	0	0	6
Conference Titles	1	0	10
Division Titles	3	0	19
Playoff Seasons	6	0	22
Playoff Record	4-6		33-16
Home Playoff Games	1	0	27
Home Playoff Record	0-1		23-4

### WHAT TO KNOW

Robert Kraft has 33 career postseason wins as an owner, third most in NFL history behind the Rooney Family in Pittsburgh (36) and the Green Bay Packers (36). Kraft needs three postseason wins to match the Rooney family and the Green Bay Packers for the most postseason wins in NFL history.

### **500TH GAME FOR KRAFT**

The game at Pittsburgh (9/18/22) was the 500th game of the Robert Kraft era. Kraft is the most successful owner since he purchased the team in 1994 in terms of Super Bowl wins (6), overall wins (351), division titles (19), winning percentage (.671), playoff wins (33) and playoff seasons (22).





### **TEN CONFERENCE TITLES**

Robert Kraft's 10 conference crowns are more than any other owner in the Super Bowl Era (since 1966).

### MOST CONFERENCE CHAMPIONSHIPS BY AN OWNER IN SUPER BOWL ERA

<b>Owner</b> Robert Kraft	<i>TEAM</i> New England	# 10	<b>SEASONS</b> 1996, 2001, 2003, 2004, 2007 2011, 2014, 2016, 2017, 2018	SUPER BOWL APPEARANCES XXXI, XXXVI, XXXVIII, XXXIX, XLII, XLVI, XLIX, LI, LII, LIII
Pat Bowlen	Denver	7	1986, 1987, 1989, 1997, 1998,	XXI, XXII, XXIV, XXXII,
			2013, 2015	XXXIII, XLVIII, 50
Jack Kent Cooke	Washington	5	1972, 1982, 1983, 1987, 1991	VII, XVII, XVIII, XXII, XXVI
Al Davis	Oakland/L.A. Raiders	5	1967, 1976, 1980, 1983, 2002	II, XI, XV, XVIII, XXXVII
Eddie DeBartolo	San Francisco	5	1981, 1984, 1988, 1989, 1994	XVI, XIX, XXIII, XXIV, XXIX
Clint Murchison	Dallas	5	1970, 1971, 1975, 1977, 1978	V, VI, X, XII, XIII
Packers Stockholders	Green Bay	5	1966, 1967, 1996, 1997, 2010	I, II, XXXI, XXXII, XLV
Joe Robbie	Miami	5	1971, 1972, 1973, 1982, 1984	VI, VII, VIII, XVII, XIX

### A WINNING TRADITION I

Robert Kraft won his 300th game overall as owner of the New England Patriots against Miami on Sept. 30, 2018. Kraft reached the milestone in his 25th NFL season and in his 432nd game, the fastest an owner has reached the mark. Al Davis of the Raiders accomplished the feat in 495 games (31 seasons) while Pat Bowlen of Denver reached 300 career wins in 501 games (30 seasons).

### A WINNING TRADITION II

Kraft's winning percentage with the Patriots (.671) since taking over the team in 1994 is the highest among all owners/ownership groups with at least 200 wins (regular and postseason) with one team. He is one of just four owners with at least 200 wins and a winning percentage over .600.

Owner	Team	Years	Winning Pct.
Robert Kraft	<b>Patriots</b>	1994-present	.671
Eddie DeBartolo, Jr.	49ers	1977-1999	.636
Clint Murchison, Jr.	Cowboys	1960-1983	.634
Joe Robbie	Dolphins	1966-1989	.609
Pat Bowlen	Broncos	1984-2018	.596

### **ALL-TIME POSTSEASON WINS**

Robert Kraft has 33 career postseason wins, which are the third-most in NFL history.

OWNERSHIP	YEARS	WINS
The Rooney Family, Pittsburgh (1933-present)	90	36
Green Bay Packers (1919-present)	104	36
Robert Kraft, New England (1994-present)	29	33
The Mara Family, N.Y. Giants (1925-present)	98	25
Eddie DeBartolo, Jr., San Francisco (1977-1999)	23	22
Al Davis, Oakland/Los Angeles (1972-2011)	40	21
Pat Bowlen, Denver (1984-2018)	35	21

### **KRAFT PASSES OTHER OWNERS**

The Patriots have 351 wins overall under Robert Kraft. He has produced more victories than every other Patriots owner combined. Under Kraft, the Patriots are 351-172 overall since he purchased the team in 1994. Kraft's predecessors in the owner's office went 225-276-9 in the 34 years prior to his purchase of the team.

### **CONTINUITY BREEDS SUCCESS**

New England is the first team in NFL history to win six Super Bowls with the same owner (Robert Kraft), head coach (Bill Belichick) and quarterback (Tom Brady).

### **PATRIOTS IN THE PLAYOFFS**

The Patriots have qualified for the playoffs 28 times in their 63-year history. Twenty-two of those playoff berths have come in the 29 seasons since Robert Kraft purchased the team in 1994, a dramatic contrast to the six total playoff berths the team earned in its first 34 years of existence. The Patriots have won 22 division crowns.

### **PATRIOTS PLAYOFF SEASONS (28)**

Year	How Qualified	Seed	Rec.	Result
2021	Wild Card	6	0-1	Wild Card Round
2019	<b>Division Champions</b>	3	0-1	Wild Card Round
2018	<b>Division Champions</b>	2	3-0	Super Bowl Champions
2017	<b>Division Champions</b>	1	2-1	AFC Champions
2016	<b>Division Champions</b>	1	3-0	Super Bowl Champions
2015	<b>Division Champions</b>	2	1-1	AFC Championship Game
2014	<b>Division Champions</b>	1	3-0	Super Bowl Champions
2013	<b>Division Champions</b>	2	1-1	AFC Championship Game
2012	<b>Division Champions</b>	2	1-1	AFC Championship Game
2011	<b>Division Champions</b>	1	2-1	AFC Champions
2010	<b>Division Champions</b>	1	0-1	AFC Divisional Round
2009	<b>Division Champions</b>	3	0-1	Wild Card Round
2007	<b>Division Champions</b>	1	2-1	AFC Champions
2006	Division Champions	4	2-1	AFC Championship Game
2005	Division Champions	4	1-1	AFC Divisional Round
2004	Division Champions	2	3-0	Super Bowl Champions
2003	<b>Division Champions</b>	1	3-0	Super Bowl Champions
2001	<b>Division Champions</b>	2	3-0	Super Bowl Champions
1998	Wild Card	6	0-1	Wild Card Round
1997	<b>Division Champions</b>	3	1-1	AFC Divisional Round
1996	Division Champions	2	2-1	AFC Champions
1994	Wild Card	5	0-1	Wild Card Round
1986	Division Champions	3	0-1	AFC Divisional Round
1985	Wild Card	5	3-1	AFC Champions
1982*	16-Team Format	7	0-1	First Round
1978	Division Champions	2	0-1	AFC Divisional Round
1976	Wild Card	4	0-1	AFC Divisional Round
1963	Division Champions		1-1	AFL Championship Game

\*-Strike Year | **Bold indicates Kraft era** 

37-22 Record

New England

### A MODEL OF CONSISTENCY

Since Kraft took ownership of the team in 1994, the Patriots have had just three head coaches - Bill Parcells (1994-96), Pete Carroll (1997-99) and current head coach Bill Belichick (2000-present). The only team with fewer head coaches since 1994 is the Pittsburgh Steelers, who have had two: Bill Cowher (1992-2006) and Mike Tomlin (2007-present).

### **FEWEST HEAD COACHES SINCE 1994**

Pittsburgh	2
New England	3
Baltimore Ravens*	3
NFL average	8.3

### AFC EAST HEAD COACHES SINCE 1994

New Lingianu	
Buffalo	11
N.Y. Jets	10
Miami	13

\*Since 1996



# WINNINGEST MEN'S PRO SPORTS TEAMS SINCE 1994

### PATRIOTS ARE WINNINGEST MEN'S PRO SPORTS FRANCHISE SINCE 1994

Since the 1994 season, the Patriots have won 67.1 percent of their regular season games (318-156), which is the highest winning percentage in men's major American professional sports over that period. Since 1994, there have been 148 franchises that have fielded teams in the five major American sports leagues (NFL, MLB, NBA, NHL and MLS) and completed more than two full seasons of competition. On the women's side the Toronto Six (29-5-3) and the Boston Pride (90-29-10) of the PHF hold the two highest winning percentages of all women's professional sports teams.

### HIGHEST WINNING PERCENTAGE IN MEN'S MAJOR AMERICAN PROFESSIONAL SPORTS, 1994-PRESENT

(Regular Season - Includes National Football League, Major League Baseball, National Basketball Association, National Hockey League and Major League Soccer)

### Records updated through games completed on October 30, 2023

Rk	Records since 1994		w	L	T/OTL	PCT.
1	New England Patriots	NFL	318	156	0	0.671
2	San Antonio Spurs	NBA	1492	821	0	0.645
3	Vegas Golden Knights	NHL	305	168	2	0.644
4	Pittsburgh Steelers	NFL	296	174	3	0.629
5	Green Bay Packers	NFL	269	152	41	0.627
6	Los Angeles FC	MLS	93	53	46	0.604
7	Detroit Red Wings	NHL	1167	729	305	0.600
8	Boston Bruins	NHL	1155	741	309	0.594
9	Colorado Avalanche/Quebec Nordiques	NHL	2665	1868	0	0.588
10	Dallas Stars	NHL	1143	764	296	0.586
11	New York Yankees	MLB	1165	787	263	0.585
12	Utah Jazz	NBA	1347	973	0	0.581
13	Pittsburgh Penguins	NHL	1146	798	260	0.579
14	St. Louis Blues	NHL	1131	785	295	0.578
15	Seattle Sounders FC	MLS	224	150	115	0.576
16	Kansas City Chiefs	NFL	1124	794	280	0.575
17	New Jersey Devils	NHL	271	201	2	0.574
18	Washington Capitals	NHL	270	203	1	0.571
19	Oklahoma City/Seattle Thunder	NBA	120	83	62	0.570
20	Indianapolis Colts	NFL	1104	800	293	0.569
21	Los Angeles Lakers	NBA	1314	999	0	0.568
22	New York Rangers	NHL	1174	869	266	0.566
23	Miami Heat	NBA	1314	1009	0	0.566
24	Philadelphia Flyers	NHL	1072	786	327	0.565
25	Baltimore Ravens	NFL	249	192	1	0.564
26	Philadelphia Eagles	NFL	265	206	2	0.562
27	Nashville FC	MLS	46	31	47	0.560
28	Atlanta Braves	MLB	862	652	228	0.560
29	Nashville Predators	NHL	943	715	239	0.560
30	Dallas Cowboys	NFL	264	209	0	0.558
31	Los Angeles Dodgers	MLB	2615	2077	0	0.557
32	Minnesota Wild	NHL	2526	2007	2	0.557
33	New York City FC	MLS	1281	1029	0	0.555
34	Seattle Seahawks	NFL	1068	839	294	0.552
35	Atlanta United FC	MLS	269	219	12	0.550
36	Dallas Mavericks	NBA	1282	1052	0	0.549
37	Toronto Maple Leafs	NHL	1068	854	283	0.549
38	Denver Broncos	NFL	259	214	1	0.547
39	Minnesota Vikings	NFL	381	301	180	0.546
40	San Jose Sharks	NHL	91	72	47	0.545
41	Boston Red Sox	MLB	2553	2139	0	0.544
42	Houston Rockets	NBA	254	213	14	0.543
43	Los Angeles Galaxy	MLS	1263	1069	12	0.541
44	Indiana Pacers	NBA	1252	1061	0	0.541
45	St. Louis Cardinals	MLB	2530	2157	0	0.540
46	Vancouver Canucks	NHL	1037	865	288	0.539
47	Carolina Hurricanes/Hartford Whalers	NHL	1031	879	297	0.534
48	Phoenix Suns	NBA	1243	1084	0	0.534
49	Anaheim Ducks	NHL	2420	2114	0	0.534
50	Montreal Canadiens	NHL	1012	868	294	0.533
	*					

**NOTES:** This analysis uses NFL rules when calculating winning percentage, counting ties as a half-win and a half-loss. For NHL teams, overtime losses (OTL) and ties from 2001-2004 (the NHL abolished ties in 2005-2006 and instituted a shootout system) are counted as ties when calculating winning percentage.

### HIGHEST WINNING PERCENTAGE AMONG BOSTON-AREA MAJOR PROFESSIONAL SPORTS TEAMS, 1994-PRESENT

(Rankings listed below are each team's overall ranking among the 148 men's major American pro sports teams that have completed more than two full seasons of competition)

### Records updated through games completed on October 30, 2023

Rank	Team	Lg.	w	L	T/OTL	Pct.
1	New England Patriots	NFL	318	156	0	0.671
8	Boston Bruins	NHL	1155	741	309	0.594
40	Boston Red Sox	MLB	2553	2139	0	0.544
57	Boston Celtics	NBA	1233	1103	0	0.528
92	New England Revolution	MLS	338	352	198	0.492



# PATRIOTS POINTS OF INTEREST 2023

### **PATRIOTS**

- The New England Patriots are tied with the Pittsburgh Steelers for the most Super Bowl wins in NFL history with six.
- The Patriots have played in 11 Super Bowls, the most by any team in NFL history. Dallas, Denver and Pittsburgh have played in eight.
- The New England Patriots have 37 postseason victories, the most in NFL history. Dallas, Pittsburgh, Green Bay and San Francisco are second with 36 playoff wins all-time.
- The Patriots are third in NFL history with 15 Conference Championship Game appearances, behind San Francisco (18) and the Pittsburgh (16).
- The New England Patriots have earned seven No. 1 seeds, trailing only San Francisco (9) and Denver (8) since playoff seeding began in 1975.
- The Patriots have earned a first-round playoff bye an NFL-best 14 times since 1990. Pittsburgh and San Francisco are second with nine byes since 1990. New England is the only team in NFL history with nine straight first-round byes (2010-18).
- The Patriots have played in 59 postseason games, tied with San Francisco for the fourth-most in NFL history behind Dallas (66), Pittsburgh (63) and Green Bay (61).
- The Patriots are second with 13 seasons of 12 wins since 1970, behind San Francisco's 14 seasons with 12 victories.
- New England has won 13 games in a single season seven times in franchise history. Only San Francisco has more 13-win seasons with 10
- The New England Patriots have won 14 or more games in a season five times, most in NFL history. San Francisco is second with four 14-win seasons.
- New England has 28 undefeated months since 2000, most in the NFL over that span. Green Bay is second with 21 undefeated months during that time.
- The Patriots have 35 winning seasons since 1970, second all-time behind Pittsburgh's 39.



- The Patriots have 576 total victories, the fourth-most wins since their inception in 1960, behind the 591 wins by Dallas, 590 by Pittsburgh and the 577 by Green Bay.
- New England (1,033) played their 1,000th game in franchise history (regular season and playoffs combined) against Cleveland on Nov. 14, 2021, and became the first original AFL team to play in 1,000 games.
- The Patriots ended a 10-year streak of finishing in the top 10 for fewest points allowed (2012-2021) after finishing 11th in 2022 with 20.4 points allowed. The Patriots and Tampa Bay (1996-2005) are the last two teams to reach 10 straight seasons in the top 10 for fewest points allowed.
- The Patriots have finished with a positive turnover ratio for 17 straight seasons (2006-22), the longest streak since the 1970 merger. Seattle is second with 12 straight seasons with a positive turnover ratio.



# PATRIOTS 2023 TEAM NOTES

# **2023 TEAM NOTES**



### 2023 TEAM CAPTAINS WERE ELECTED BY TEAMMATES

C David Andrews, TE Hunter Henry and QB Mac Jones

LB Ja'Whaun Bentley and DL Deatrich Wise Jr.

### SPECIAL TEAMS

WR Matthew Slater

Slater was chosen as a captain for the 13th consecutive season. Andrews is a captain for the seventh straight year. Bentley is a captain for the third time overall and second straight year after also serving as a captain in 2020. Jones and Wise are captains for the second straight year and Henry is a captain for the first time.

### DIFFERENT POSITIONS

The Patriots have 10 players on the roster that have played different positions in during their career.

CHRIS BOARD - Began his college career as a safety before moving to linebacker as a junior.

MARCUS JONES - Played defensive back and wide receiver in col-

MIKE ONWENU – Began his collegiate career as a defensive lineman before switching to offensive line following his freshman season.

ATONIO MAFI - Played defensive tackle in college before moving to the offensive line during his junior year.

MARTE MAPU - Played both linebacker and safety in college.

TY MONTGOMERY II - Played both wide receiver and running back during his college career at Stanford.

JABRILL PEPPERS - Played wide receiver, running back and defensive back in college.

BRENDEN SCHOOLER - Played defensive back and wide receiver in college.

**TYRONE WHEATLEY JR.** - Played tight end during his collegiate years and did not switch to the offensive line until the spring of 2021 during his stint in the Spring League.

KEION WHITE - Played tight end as a redshirt at Old Dominion in 2018 before moving to defensive end in 2019.

### **GONE AND BACK**

29 players have had at least two stints with New England since 2000 (on the active roster with the Patriots for at least one game in each stint; on the active roster with another team for at least one game in between). The Patriots current roster has two such players returning for at least a second stint on the 53-man roster: OL Trent Brown and CB J.C. Jackson. LB Calvin Munson is on the practice squad but was elevated to the active roster for the first two games of the 2023 season. In addition, the Patriots have one current player that originally signed with New England but went to other teams before playing in their first game. OL Calvin Anderson signed with the Patriots as a rookie agent in 2019 but did not go to camp with the Patriots that summer. OL Conor McDermott, who is on the practice squad, was originally drafted by New England but was released at the end of training camp and spent time with the Jets and Bills before returning last season.

### PLAYERS WITH MULTIPLE STINTS IN NEW ENGLAND

Player	Years
Tully Banta-Cain	2003-06, 2009-10
Caleb Benenoch	2019, 2020
Martelllus Bennett	2016, 2017
LeGarrette Blount	2013, 2014-16
Brandon Bolden	2012-17, 2019-21
Deion Branch	2002-05, 2010-12
Chad Brown	2005, 2007
Trent Brown	2018, 2021-23
Marcus Cannon	2011-19, 2022
Andre Carter	
Patrick Chung	2009-12, 2014-19
Thomas Clayton	2010, 2010
Michael Cloud	
Jamie Collins Sr	2013-16, 2019, 2021-22
Jonathan Freeny	
Brian Hoyer	2009-11, 2017-18, 2020-22
J.C. Jackson	2018-21, 2023
Ted Karras	2016-19, 2021
Harvey Langi	2017, 2021-22
Steve Maneri	2010, 2014
Calvin Munson	2021, 2022-23
Jordan Richards	2015-17, 2019
Mike Rivera	2012, 2012
Guss Scott	2005, 2006
Donté Stallworth	
Maugaula Tuitele	2000-01, 2002
Kyle Van Noy	•
Ken Walter	2001-03, 2006
Ben Watson	2004-09, 2019



### **KEEPING UP WITH THE JONES'**

The Patriots have four players with the last name Jones, with QB Mac Jones, DB Jonathan Jones, DB Jack Jones and DB Marcus Jones. It is the second time in team history that the team has had four players with the same last name. In 2000, the Patriots had four players with the last name Johnson, with LB Ted Johnson, LB Olrick Johnson, P Lee Johnson and NT Garrett Johnson.

### 28 ROOKIES IN STARTING LINEUP

Three 2023 draft picks were in the starting lineup on opening day in 2023 with first-round pick CB Christian Gonzalez starting at corner-back, fourth-round pick OL Sidy Sow starting at right guard and fifth-round pick OL Atonio Mafi starting at left guard. Twenty-eight rookies have now started on opening day under Bill Belichick. Gonzalez, Sow and Mafi join five current Patriots to start as a rookie on opening day - Cole Strange (2022), Mac Jones (2021), Mike Onwenu (2020), Ja'Whaun Bentley (2018), David Andrews (2015).

### ROOKIES IN THE OPENING DAY STARTING LINEUP UN-DER BILL BELICHICK WITH THE PATRIOTS

2023 - CB Christian Gonzalez (first-round), OL Sidy Sow (fourth-round) and OL Atonio Mafi (fifth-round)

2022 - OL Cole Strange (first-round)

2021 – QB Mac Jones (first-round)

2020 - OL Mike Onwenu (sixth-round)

2018 - LB Ja'Whaun Bentley (fifth-round)

2016 – OL Joe Thuney (third-round), WR Malcolm Mitchell (fourth-round) and OL Ted Karras (sixth-round)

2015 – DL Malcom Brown (first-round), OL Tre Jackson (fourth-round) and OL David Andrews (rookie free agent)

2013 - WR Kenbrell Thompkins (rookie free agent)

2012 – DL Chandler Jones (first-round) and LB Dont'a Hightower (first-round)

2011 – OL Nate Solder (first-round) and DB Ras-I Dowling (second-round)

2010 - DB Devin McCourty (first-round), TE Rob Gronkowski (second-round)

and TE Aaron Hernandez (fourth-round)

2008 – LB Jerod Mayo (first-round)

2006 - OL Ryan O'Callaghan (fifth-round)

2005 – OL Logan Mankins (first-round)

2004 - DL Vince Wilfork (first-round) and TE Ben Watson (first-round)

2002-TE Daniel Graham (first-round)

2001 - DL Jace Sayler (rookie free agent)

### **ROOKIES MAKE IMPACT**

The Patriots had 11 rookies on the opening day roster. It is the sixth time during Patriots head coach Bill Belichick's 24-year tenure that he has had at least 10 rookies on the opening day roster. CB Christian Gonzalez (first round), DL Keion White (second round), LB Marte Mapu (third round), OL Jake Andrews (fourth round), K Chad Ryland (fourth round), OL Sidy Sow (fourth round), OL Atonio Mafi (fifth round), WR Kayshon Boutte (sixth round), P Bryce Baringer (sixth round), WR Demario Douglas (sixth round) and DB Ameer Speed (sixth round) were all on the opening day roster. DB Isaiah Bolden (seventh round) was on injured reserve prior to the start of the regular season.

### THIRD GO-AHEAD TD IN FINAL 15 SECONDS

TE Mike Gesicki's go-ahead touchdown from QB Mac Jones against the Buffalo Bills on Oct. 22, 2023 was the Patriots third go-ahead touchdown in the final 15 seconds in the last 30 seasons. The others were Tom Brady to Kenbrell Thompkins with five seconds to play in a 30-27 win vs. New Orleans on Oct. 13, 2013, and Drew Bledsoe's 1-yard touchdown pass to TE Ben Coates as time expired in a 25-21 win vs. Buffalo on Nov. 29, 1998.

### **ROOKIE KICKER AND ROOKIE PUNTER**

The Patriots have a rookie kicker and a rookie punter in 2023 after drafting K Chad Ryland in the fourth round and P Bryce Baringer in the sixth round. Since 2000, eight other NFL teams have had a rookie kicker and a rookie punter on the active roster for the season opening game: 2019 – Cleveland Browns, 2015 – Miami Dolphins, 2012 – St. Louis Rams, 2011 – Philadelphia Eagles, 2005 – New York Jets, 2002 – Baltimore Ravens, 2000 – Dallas Cowboys and 2000 – Oakland Raiders. The Patriots are the first team since the 2000 Oakland Raiders to begin the year with a rookie kicker and punter that were selected in the same draft.

# **ARCHIVED TEAM NOTES**

Year	Kicker	Punter
2023 (Patriots)	Chad Ryland (Rd. 5)	Bryce Baringer (Rd. 6)
2019 (Browns)	Austin Selbert (FA)	Jamie Gillian (FA)
2015 (Dolphins)	Andrew Franks (FA)	Matt Darr (FA)
2012 (Rams)	Greg Zuerlein (Rd. 6)	Johnny Hekker (FA)
2011 (Eagles)	Alex Henery (FA)	Chas Henry (FA)
2005 (Jets)	Mike Nugent (Rd. 2)	Ben Graham (FA)
2002 (Ravens)	J.R. Jenkins (FA)	Dave Zastudi (Rd. 4)
2000 (Cowboys)	Tim Seder (FA)	Micah Knorr (FA)
2000 (Oakland)	Sebastian Janikowski (Rd. 1)	Shane Lechler (Rd. 5)

### TWO DECADES OF DOMINANCE

The Patriots finished the 2010s with 125 regular season and 16 postseason wins (141 total), the most ever in a single decade.

### **TEAMS OF THE DECADES**

Team	Years	Reg. Season	Postseason	Total
New England	2010-19	125-35 (.781)	16-7 (.696)	141-42 (.770)
New England	2000-09	112-48 (.700)	14-4 (.778)	126-52 (.708)
Indianapolis	2000-09	115-45 (.719)	9-8 (.529)	124-53 (.701)
San Francisco	1990-99	113-47 (.706)	9-7 (.563)	122-54 (.693)

### **TRIUMPH IN THE 2000S**

The Patriots record of 294-126 (.700) since Bill Belichick became head coach in 2000 is the best in the NFL over that span.

### BEST RECORDS SINCE 2000 (INCLUDING POSTSEASON)

(IIICEODIIIO I OSISEASOII)						
Team	W	L	<b>T</b>	Pct.		
New England	294	126	0	.700		
Pittsburgh	254	147	3	.632		
Green Bay	247	157	2	.611		
Baltimore	241	165	0	.594		
Philadelphia	240	166	2	.591		
Indianapolis	237	167	1	.586		

### **AFC EAST SUPREMACY**

The New England Patriots own a 102-36 (.739) record in regular season AFC East games since the beginning of the 2001 season, compiling the best intra-division record of any team in the NFL.

### **NFL'S TOP DIVISIONAL RECORDS SINCE 2001**

Team	W	L	T	Pct.
New England	102	36	0	.739
Pittsburgh	95	42	1	.692
Green Bay	91	44	2	.672
Indianapolis	89	48	1	.653

### **AFC EAST DIVISIONAL RECORDS SINCE 2001**

Team	W	L	T	Pct.	Div. Titl	les Years
New England	102	36	0	.739	17	2001, 03-07, 09-19
Miami	61	76	0	.445	1	2008
Buffalo	59	78	0	.431	3	2020-22
N.Y. Jets	53	83	0	.390	1	2002

The New England Patriots have won 16 division titles and have 17 playoff berths since realignment in 2002, most in the NFL.

### **MOST DIVISION TITLES SINCE 2002 REALIGNMENT**

Team	Division Titles	Playoff Berths
New England	16	17
Green Bay	12	15
Indianapolis	9	14
Seattle	9	15
Pittsburgh	9	13
Kansas City	9	12
Philadelphia		

### 54 SACKS IN 2022 TIED FOR THIRD

The Patriots finished tied with Dallas for third in the NFL in 2022 with 54 sacks, behind Philadelphia (70) and Kansas City (55). The 54 sacks are the most under Bill Belichick, besting the 49 sacks by the 2015 team. It is the fifth-most sacks in a season in team history.

### MOST SACKS IN NEW ENGLAND HISTORY

<u>Sacks</u>	<u>Year</u>
66	1963
58	1977
57	1979
55	1984
54	2022
51	1985

### **JUDON AND UCHE EACH RECORD 3 SACKS**

LB Matthew Judon and LB Josh Uche each recorded three sacks vs. Indianapolis (11/6/22). It is the second time in team history that the Patriots had two players reach three sacks in a game. Don Blackmon and Andre Tippett each had a three-sack game on Sept. 9, 1985 vs. Green Bay. It was the first game in the NFL with a pair of teammates with at least three sacks since Aaron Donald and Troy Reeder in Week 5 of the 2020 season with the Los Angeles Rams.

### **MOST DIVISION TITLES IN A DECADE**

The New England Patriots won 10 division titles in the 2010s, the most ever by a team in a single decade. The Patriots also won 11 straight division crowns overall from 2009-19, an NFL record.

### MOST DIVISION TITLES IN A DECADE

Team	Decade	<b>Division Titles</b>
New England	2010-19	10
Minnesota	1970-79	8
New England	2000-09	7
San Francisco	1980-89	7
Dallas	1970-79	7
L.A. Rams	1970-79	7
Pittsburah	1970-79	7
3		7

### **ALL-TIME WINNING SEASONS**

The Patriots have 35 seasons since the 1970 merger in which the team has finished above .500, second only to the Pittsburgh Steelers (39). New England also had 19 consecutive winning seasons from 2001-19, the second longest streak in NFL history.

### MOST WINNING SEASONS SINCE THE 1970 MERGER

Team	Seasons
Pittsburgh	39
New England	35
Dallas	35
Miami	33
Minnesota	32
Kansas City	30
Denver	29
San Francisco	29

### **MOST WINNING SEASONS SINCE 2001**

Team	Seasons
New England	20
Pittsburgh	17
Green Bay	16
Seattle	16
Indianapolis	15
Philadelphia	15
Baltimore	15
Kansas City	14

### **MOST CONSECUTIVE SEASONS AT .500**

# MOST CONSECUTIVE SEASONS WITH A .500 RECORD OR BETTER

Team	Seasons	Consecutive Seasons
Dallas	1965-85	21
New England	2001-19	19
Pittsburgh	2004-present	19
Cleveland	1957-73	17

### **SEVEN DEFENSIVE TDS; A TEAM RECORD**

The Patriots scored on defense seven times in 2022, the most in the NFL and the most in team history. The Patriots eight non-offensive touchdowns led the NFL in 2022 (including DB Marcus Jones' punt return for a TD).

### **PATRIOTS DEFENSIVE TOUCHDOWNS IN 2022**

- DB Jack Jones returned an interception 40 yards for a touchdown at Green Bay on Oct. 2.
- S Kyle Dugger returned a fumble 59 yards for a touchdown vs. Detroit on Oct 9
- CB Jonathan Jones returned an interception 17 yards for a touchdown vs. Indianapolis on Nov. 6.
- LB Raekwon McMillan returned a fumble 23 yards for a touchdown at Arizona on Dec. 12.
- S Kyle Dugger returned and interception 13-yard yards for a touchdown at Las Vegas on Dec. 18.
- DB Marcus Jones returned an interception 69 yards for a touchdown vs. Cincinnati on Dec. 24.
- S Kyle Dugger returned an interception 39 yards for a touchdown vs. Miami on Jan. 1.

### **PATRIOTS CORRAL COLTS WITH 9 SACKS**

The Patriots defense generated a season-high nine sacks vs. Indianapolis on Nov. 6, 2022, tied for the most under Bill Belichick. It is also tied for the second-most sacks in team history.

### MOST PATRIOTS SACKS IN BELICHICK ERA

<u>Date</u>	Opponent	Sacks
11/06/22	vs. Indianapolis	9
11/04/01	at Atlanta	9
09/14/03	at Philadelphia	8
09/20/15	at Buffalo	8
12/17/05	vs. Tampa Bay	7
09/15/19	at Miami	7
11/26/17	vs. Miami	7
12/30/12	vs. Miami	7
12/23/07	vs. Miami	7

### MOST SACKS IN TEAM HISTORY

ß

### **17 STRAIGHT 10-WIN SEASONS**

New England reached at least 10 regular season wins for 17 consecutive seasons (2003-19), most in the NFL since the 1970 merger.

### **MOST CONSECUTIVE 10-WIN SEASONS**

Team	Years	Consec. Seasons w/10+ Wins
New England	2003-19	17
San Francisco	1983-18	16
Indianapolis	2002-10	9
Kansas City	2015-22	8
Dallas	1975-81	7

### **15 WINNING STREAKS OF 6 OR MORE**

The Patriots won their seventh game in a row at Buffalo (12/6/21) and now have 15 winning streaks of six or more games in a season since 2001, the most in the NFL.

Team Winning Str at least 6 ga	
New England	15
Green Bay	8
Indianapolis	7
New Orleans	7
Philadelphia	7
Kansas City	6
Pittsburgh	6

### **MOST 11-WIN SEASONS**

The Patriots have won 11 games 21 times in team history, including an NFL record 10 consecutive seasons from 2010-19.

### **MOST 11-WIN SEASONS SINCE 1970 MERGER**

Team	11+ Win Seasons
New Englan	d 21
Dallas	19
Pittsburgh	18
San Francisc	:o17
Denver	15

### **TEN STRAIGHT 11-WIN SEASONS**

### **MOST CONSECUTIVE 11-WIN SEASONS**

Team	Years	Consec. Seasons w/11+ Wins
New England	. 2010-19 .	10
Indianapolis	2003-09	7
		6
Kansas City	2018-22.	5
San Francisco	1994-98.	5
Dallas	1991-95.	5
Philadelphia	2000-04	5

### **SEASONS WITH A DOZEN W'S**

The Patriots have 13 seasons of 12 or more wins since 1970, including an NFL-record of eight straight 12-win seasons from 2010-17.

### **MOST 12-WIN SEASONS SINCE 1970 MERGER**

Team	12+ Win Seasons
San Francisco	15
Dallas	14
New England	13
Denver	11
Pittsburgh	11



### **FLOATING ABOVE .500**

Since 2001, the New England Patriots have held a record below .500 for only 44 weeks, fewest in the NFL over that span.

### **FEWEST WEEKS UNDER .500 SINCE 2001**

Team	Weeks Under .500
New England	44
Baltimore	69
Pittsburgh	80
Green Bay	86
Seattle	102

### **MOST WINS AMONG ORIGINAL AFL TEAMS**

The Patriots have the most overall wins among the original eight AFL teams.

# OVERALL VICTORY TOTAL OF ORIGINAL AFL TEAMS (INCLUDING PLAYOFFS)

Team	W	L	<b>T</b>
New England	576	448	9
Kansas City	547	456	12
Denver	526	480	10
Las Vegas	525	483	11
L.A. Chargers	493	500	11
Tennessee	490	517	6
Buffalo	485	518	8
N.Y. Jets	437	553	8

### **FOURTH IN WINS SINCE 1960**

Since the Patriots franchise began play in 1960, they have the fourth-most wins overall with 576 total wins.

### MOST WINS IN PRO FOOTBALL SINCE 1960 (INCLUDING PLAYOFFS)

(		,	
Team	W	L	<b>T</b>
Dallas Cowboys	591	440	6
Pittsburgh Steelers	590	432	11
Green Bay Packers	577	435	15
New England Patriots	576	448	9

### **NFL'S BEST AT HOME**

Since Gillette Stadium opened in 2002, the Patriots own the NFL's best home record. The Patriots hold a 135-38 (.780) record at home in regular season games and a 154-42 (.786) record including playoffs. The Patriots are an NFL-best 198-66 at home since 1994, the year Robert Kraft purchased the team.

### **BEST HOME RECORDS SINCE 2002**

### (INCLUDING PLAYOFFS)

Team	W	L	T	Pct
New England	154	42	0	.786
Green Bay	129	55	2	.699
Pittsburgh	128	55	2	.697
Seattle	127	58	0	.686
Baltimore	125	53	0	.702

# PATRIOTS EARN 15TH STRAIGHT VICTORY OVER JETS

The Patriots secured their 15th straight win over the New York Jets with a 15-10 victory on Sept. 24, 2023. It is tied for the longest winning streak over an opponent in team history.

### PATRIOTS LONGEST WINNING STREAKS

Win Streak	Opponent	Date Begun	Date Ended
15	New York Jets	11/27/16	current
15	Buffalo Bills	12/27/03	12/26/10
11	Buffalo Bills	01/02/83	12/20/87
10	San Diego Charge	rs 12/02/73	10/14/01

### LONGEST CURRENT NFL WINNING STREAKS

<u>Team</u>	Opponent	Win Streak
<b>New England Patriots</b>	New York Jets	15
Green Bay Packers	Chicago Bears	9
San Francisco 49ers	L.A. Rams	9

# LONGEST NFL WINNING STREAKS OVER A SINGLE OPPONENT

<u>Team</u>	Opponent	Win Streak (Dates)
Miami Dolphins	Buffalo Bills	20 (1970-79)
San Francisco 49ers	St. Louis Rams	17 (1990-98)
Kansas City Chiefs	Denver Broncos	16 (2015-23))
Washington	Detroit Lions	16 (1968-97)
New England Patriots	New York Jets	15 (2016-current)
New England Patriots	Buffalo Bills	15 (2003-10)
Green Bay Packers	Chicago Cardinals	15 (1937-46)
Oakland Raiders	Denver Broncos	14 (1965-71)
Miami Dolphins	Indianapolis Colts	14 (1980-87)

### **SEVEN STRAIGHT SERIES SWEEPS**

The Patriots have 23 series sweeps over the New York Jets after a series sweep in 2022, second most in team history to the 27 series sweeps over Buffalo. The Patriots seven straight series sweeps over the Jets are tied for the third-most consecutive series sweeps in NFL history and tied for the most consecutive sweeps by New England over an opponent.

### MOST CONSECUTIVE SERIES SWEEPS IN NFL HISTORY

Seasons	Teams	<u>Years</u>
10	Miami over Buffalo	1970-1979
8	San Francisco over the Rams	1991-1998
7	New England over New York Jets	2016-present
7	Kansas City over Denver	2016-2022
7	New England over Buffalo	2004-2010
7	Oakland over Denver	1965-1971

# MOST CONSECUTIVE SERIES SWEEPS IN NEW ENGLAND HISTORY

Seasons	Teams	Years
7	New England over New York Jets	2016-present
7	New England over Buffalo	2004-10

### **MOST SEASON SERIES SWEEPS SINCE 2000**

Swe	eps Team
15	New England over Buffalo
14	New England over New York Jets
14	Pittsburgh over Cleveland
13	Minnesota over Detroit
13	Green Bay over Chicago

### **ROAD WARRIORS**

Since the start of the 1994 season when Robert Kraft purchased the team, the Patriots have the best regular season road record in the NFL. New England has finished undefeated on the road twice (2007 and 2016).

### **BEST ROAD RECORDS SINCE 1994**

Team	W	L	T	Pct
New England	143	94	0	.603
Pittsburgh	130	105	1	.553
Philadelphia	123	113	2	.521
Green Bay	121	116	0	.511
New Orleans	121	117	0	.508
Indianapolis	119	116	1	.506

### WINNING THE CLOSE ONES

Since 2001, New England owns the NFL's best record (including postseason) in games decided by three points or fewer. New England is 7-2 in those close games in the playoffs.

# BEST RECORD IN GAMES DECIDED BY 3 POINTS OR FEWER SINCE 2001 (INCLUDING PLAYOFFS)

Team	W	L	<b>T</b>	Win Pct
New England	48	23	0	.676
Indianapolis	53	36	1	.594
Pittsburgh	53	40	3	.568
Seattle	50	39	1	.561
N.Y. Jets	41	32	0	.562
Tennessee	54	44	0	.551

### **INTER-CONFERENCE RECORD**

The New England Patriots own a 63-26 (.708) record vs. NFC teams since realignment in 2002, the best inter-conference record in the NFL during that time.

### **NFL'S BEST INTER-CONFERENCE RECORD SINCE 2002**

Team	W	L	<b>T</b>	Pct.
New England	63	26	0	.708
Pittsburgh	58	28	2	.670
Baltimore	56	32	0	.636
Kansas Citv	55	34	0	.618

### **MODEL OF CONSISTENCY**

The New England Patriots have had only one head coach since 2000, showing an unparalleled level of stability in the AFC East.

### **HEAD COACHES IN AFC EAST SINCE 2000**

Team	Head Coach		
New England	1		
N.Y. Jets	7		
Buffalo	10		
Miami	11		

### **DECADES OF VICTORY**

The Patriots own nine of the 10 highest winning percentages in any 10 consecutive seasons since 1970.

### HIGHEST WINNING PERCENTAGE IN 10 CONSECUTIVE SEASONS (SINCE 1970)

Winning Percentage	Team	Years
.788	<b>Patriots</b>	2003-12
.788	<b>Patriots</b>	2007-16
.781	<b>Patriots</b>	2010-19
.775	<b>Patriots</b>	2004-13
.775	<b>Patriots</b>	2006-15
.769	<b>Patriots</b>	2002-11
.769	<b>Patriots</b>	2008-17
.769	<b>Patriots</b>	2009-18
.769	49ers	1989-98
.763	<b>Patriots</b>	2005-14

### OFFENSE

### PROTECTING THE BALL

Since 2008, the Patriots have totaled 94 regular season games without a turnover, second in the NFL to Green Bay.

# ZERO TURNOVER GAMES (SINCE 2008)

Green Bay	96
New England	94
Kansas City	
Seattle	76
San Francisco	74

### **BALL SECURITY PAYS OFF**

Since 2001, the Patriots are an NFL-best 159-33 when not throwing an interception.

### **ZERO INTERCEPTION GAMES**

	WO HAIFWOLL HO	II OAIIIL	<b>-</b>
Team	Games with No Int.	W-L-T	Win Pct.
New England	192	. 159-33-0	828
Green Bay	180	144-34-2 .	806
Kansas City	175	. 123-52-0 .	703
Seattle	173	122-50-1	708
lacksonville	169	95-74-0	562

# **DEFENSE**

### **FORCING THE ISSUE**

The Patriots lead the NFL with a plus-236 turnover margin since 1994. The Patriots have gone 17 straight seasons with a positive turnover ratio (2006-22), the longest streak since the merger. Seattle is second with 12 straight (2011-22).

### **NFL TURNOVER MARGIN SINCE 1994**

New England	+236
Kansas City	
Green Bav	+130

### **LIMITING OFFENSES**

The 2021 New England Patriots finished 2nd in the NFL for fewest points allowed with 17.8 points allowed per game. The Patriots finished in the top 10 in fewest points allowed for 10 seasons from 2012 to 2021. The last team to do that in 10 consecutive seasons was Tampa Bay (10 straight from 1996 to 2005).

### **GETTING DEFENSIVE**

The 2021 Patriots allowed 17.8 points per game, second in the NFL. Since 2001, the Patriots have recorded 14 seasons of 20.0 points allowed or fewer, second to the 15 seasons by Baltimore.

### SEASONS ALLOWING 20 POINTS PER GAME OR FEWER SINCE 2001

Team	Seasons	Years
Baltimore	15	2001, 03-06, 08-11, 14, 17-20, 22
New England	14	2001, 03-04, 06-10, 14-17, 19, 21
Pittsburgh	13	2001, 04-08, 10-12, 15, 17, 20
Denver	9	2003-06, 12, 15-16, 19, 21
Miami	8	2001-03, 05-06, 08, 11-12
Chicago	8	2001, 2005-06, 10, 12, 17-19
Seattle	8	2005, 07, 11-16
Jacksonville	8	2001-02, 04-07, 17-18
N.Y. Jets	8	2001, 03-04, 06, 09, 10, 15, 22

# **SPECIAL TEAMS**

### **BLOCKED KICKS SINCE 2014**

The Patriots lead the NFL with 22 blocked kicks since 2014.

New England	22 (10 FGs, 3 XPs & 9 Punts)
Philadelphia	21
Denver	20
Miami	19





### **REGULAR SEASON HOME RECORD SINCE 2002**

Team	W	L	T	Pct.
New England	135	38	0	.780
Green Bay	122	48	2	.715
Baltimore	123	49	0	.715
Pittsburgh	121	50	2	.705

### **HOME PLAYOFF RECORD SINCE 2002**

Team	W	L	Pct.
New England	19	4	.826
Seattle	10	2	.833
Kansas City	9	6	.600
Philadelphia	9	5	.643
Indianapolis	8	3	.727
San Francisco	7	1	.875

# HOME RECORD SINCE 2002 (INCLUDING PLAYOFFS)

Team	W	L	<b>T</b>	Pct.
New England	154	42	0	.786
Green Bay	129	55	2	.699
Pittsburgh	128	55	2	.697
Seattle	127	58	0	.686
Baltimore	125	53	0	.702
Indianapolis	121	64	0	.654

# HOME RECORD AFTER HALLOWEEN SINCE 2002 (INCLUDING PLAYOFFS)

Team	W	L	<b>T</b>	Pct.
New England	89	23	0	.795
Baltimore	75	30	0	.714
Pittsburgh	75	30	2	.706
Seattle	75	35	0	.682
Indianapolis	72	34	0	.679

### **HOME RECORD VS. NFC SINCE 2002**

Team	W	L	T	Pct.
Baltimore	34	10	0	.773
Pittsburgh	33	9	2	.773
Kansas City	33	12	0	.733
New England	31	14	0	.689

### **HOME RECORD VS. DIVISIONAL OPPONENTS SINCE 2002**

Team	W	L	<b>T</b>	Pct.
New England	52	13	0	.800
Indianapolis	48	17	0	.738
Pittsburgh	48	17	0	.738
Green Bay	45	17	2	.719
Seattle	44	21	0	.677

# POINT DIFFERENTIAL AT HOME SINCE 2002 (INCLUDING PLAYOFFS)

Team	Point Differential	
New England	1,924	
Green Bay	1,316	
Baltimore	1,286	
Seattle	1,162	
Pittsburgh	1,128	

# POINTS ALLOWED PER GAME AT HOME SINCE 2002 (INCLUDING PLAYOFFS)

Team	Point Average
Baltimore	17.3
New England	17.9
Pittsburgh	19.2
Seattle	19.2
Green Bay	19.5
Philadelphia	19.8

# POINTS SCORED PER GAME AT HOME SINCE 2002 (INCLUDING PLAYOFFS)

Team	Point Average
New England	27.7
New Orleans	27.2
Green Bay	26.7
Dallas	26.1
Seattle	25.5
Indianapolis	25.4
L.A. Chargers	25.4



### TEAM

1

The Patriots are the first team since the 2000 Raiders to take a kicker and a punter in the same draft after selecting K Chad Ryland in the fourth round and P Bryce Baringer in the sixth round in 2023. The 2000 Raiders took K Sebastian Janikowski in the first round and P Shane Lechler in the fifth round. Those are the only times that has happened since the draft moved to seven rounds in 1994.

### 2

The Patriots have two sets of twins on the team with Kyle Dugger (Kaelyn) and Davon Godchaux (Devin).

2

The Patriots have two Cliff Harris Award winners on the roster with DB Kyle Dugger (2019) and DL Sam Roberts (2021). The award is given to the best defensive player from a small school and is named after Dallas Pro Football Hall of Famer Cliff Harris. The Patriots are the third team to have at least two Cliff Harris Award winners on the same team since the award was first handed out in 2013, joining the 2021 Chicago Bears with DB Marqui Christian (2015) and DB Michael Joseph (2017) and the 2020 New York Jets with DB Marqui Christian (2015), DB Corey Ballentine (2018) and DB Pierre Desir (2013).

2

The Patriots have two Paul Hornung Award winners as the nation's most versatile player with DB Jabrill Peppers (2016) and DB Marcus Jones (2021).

2

The Patriots had two players with three sacks in the win vs. Indianapolis (11/6/22 - Matthew Judon and Josh Uche). It is the second time in team history that has happened. Andre Tippett and Don Blackmon each had three sacks vs. Green Bay on Sept. 8, 1985.

3

DB Kyle Dugger scored three touchdowns in 2022 with two interceptions and a fumble returned for touchdowns. He needs one more defensive touchdown to tie Willie McGinest and Tedy Bruschi for the second-most defensive touchdowns in team history with four to the six by Ty Law.

4

DB Marcus Jones scored on a 48-yard TD pass from QB Mac Jones vs. Buffalo on Dec. 1, 2022. He joins LB Mike Vrabel, LB Elandon Roberts and LB/DE John Tanner as the only New England defensive players to catch touchdowns.

6

Bill Belichick has had 10 or more rookies on his opening day roster six times since 2000. 2000 (10), 2009 (10), 2010 (11), 2013 (13), 2015 (10) and 2023 (11 draft picks).

10

The Patriots finished in the top 10 in fewest points allowed in ten straight seasons from 2012 through 2021. The last team to do that in 10 consecutive seasons was Tampa Bay (10 straight from 1996 to 2005).

17

The Patriots have finished with a positive turnover ratio for 17 straight seasons (2006-22), the longest streak since the 1970 merger. Seattle is second with 12 straight seasons with a positive turnover ratio (2011-22).

19

The Patriots went 19 straight seasons (2001-19) without being swept in a series by a division opponent, the longest such streak since the 1970 NFL merger.

109-3

The Patriots are 109-3 all-time at Gillette Stadium in the regular season when leading at halftime.

### **ROBERT KRAFT**

6

The number of Super Bowl championships the Patriots have won since Robert Kraft purchased the team in 1994, twice as many as any other team during that time. In the 57-year history of the Super Bowl, no franchise has won more than six.

### 10

The number of conference championships the Patriots have won since Robert Kraft purchased the team in 1994, the NFL record for most conference championships as an owner.

### 19

The number of division championships won by the Patriots since Kraft purchased the team in 1994.

### 22

The number of playoff berths earned by the Patriots in the 29 seasons since Robert Kraft purchased the team.

### 49

The number of playoff games the Patriots have appeared in since 1994, the most in the NFL. Green Bay is second with 41.

### 351

The number of games the Patriots have won, including playoffs, since Robert Kraft purchased the franchise in 1994. Prior to Kraft's ownership, the team had won 225 total games in its entire 34-year history from 1960-93.

### **BILL BELICHICK**

2

Bill Belichick's 331 wins (regular season and playoffs combined) are second among all-time NFL head coaches, and he needs just 17 wins to pass Don Shula (347).

4

Belichick is the first head coach to lead his team to four 500-point seasons (2007, 10-12).

6

Belichick has won six Super Bowls as a head coach, the most Super Bowl wins by a head coach in NFL history.

7

The number of 13-win seasons by Bill Belichick, the most among all NFL coaches.

9

Belichick has the most conference championships by a head coach with nine.

12

Super Bowl LIII was Belichick's 12th Super Bowl overall, including nine as a head coach and three as an assistant coach.

19

Bill Belichick led the Patriots to 19-straight seasons with a winning record (2001-19), second all-time behind Tom Landry, whose Dallas Cowboys accomplished the feat 20 straight seasons from 1966-85.

31


Bill Belichick has the most postseason victories by an NFL coach with 31. Tom Landry is second with 20 postseason wins.

50

Bill Belichick has won at least one game in 50 different stadiums, including the postseason. The only two current stadiums where he hasn't recorded a win are Allegiant Stadium and U.S. Bank Stadium. Andy Reid is second with wins in 43 different stadiums.



# BILL BELICHICK NEWS 8 NOTES



# **BELICHICK BY THE NUMBERS**

49<sup>TH</sup> COACHING SEASON 49<sup>TH</sup> NFL SEASON 24<sup>TH</sup> SEASON AS PATRIOTS HEAD COACH 29<sup>TH</sup> HEAD COACHING SEASON

#### **SUPER BOWL WINS (8):**

'86 | '90 | '01 | '03 | '04 | '14 | '16 | '18

#### **CONFERENCE TITLES (12):**

'86 | '90 | '96 | '01 | '03 | '04 | '07 | '11 | '14 | '16 | '17 | '18

#### **DIVISION TITLES (24):**

'75 | '78 | '86 | '89 | '90 | '96 | '98 | '01 | '03 | '04 | '05 | '06 | '07 | '09 | '10 | '11 | '12 | '13 | '14 | '15 | '16 | '17 | '18 | '19

CAREER RECORD: **331-171 (.659)**REGULAR SEASON: **300-158 (.655)**POSTSEASON: **31-13 (.705)**PATRIOTS RECORD: **294-126 (.700)** 

Bill Belichick is the only head coach in NFL history to win six Super Bowl titles. He won more games overall (141) during a 10-year stretch (2010-19) than any other coach in NFL history. In 2007, Belichick led the Patriots to the fourth undefeated and untied regular season in NFL history and the only one since the NFL established a 16-game schedule in 1978. His 49 consecutive years as an NFL coach are most in NFL history. The only other NFL coaches with at least 40 consecutive NFL coaching seasons are Dick LeBeau (45) and Tom Moore (41).



- Bill Belichick has an NFL-best six Super Bowl championships as a head coach, joining George Halas and Curly Lambeau as the only NFL coaches with six championships since the league began postseason play in 1933.
- Belichick has 331 total victories (regular season and playoffs combined), second all-time behind Don Shula (347).
- Belichick (300) is third NFL coach with 300 career regular season wins, joining Don Shula (328) and George Halas (318).
- Belichick's 17 division titles are the most by a head coach in NFL history. Andy Reid, Don Shula and Tom Landry are tied for second with 13.
- Belichick owns the NFL record with 17 seasons of 11 wins in the regular season. Andy Reid is second with 14.
- Belichick has the NFL record with 13 seasons with 12 regular season victories. Andy Reid is second with nine.

#### **BELICHICK POINTS OF INTEREST**

- Belichick is in his 24th season as the head coach of the New England Patriots the fifth-longest tenure with one team as a head coach.
- Belichick is the only head coach in NFL history with seven seasons of 13-plus wins. George Seifert is second with four 13-win seasons.
- Belichick has five 14-win seasons. George Seifert is second with three.
- Belichick has led his teams to 19 postseason berths as a head coach, tied with Don Shula for the most among NFL head coaches all-time.
- The 2023 season is Belichick's 49th consecutive NFL season as a coach, the most consecutive coaching seasons in NFL history.
- Belichick is second with 264 regular season wins with one team (Patriots), behind George Halas (318). He is the fourth coach with at least 250 career regular season wins with one team.

#### **ACCOMPLISHMENTS**

- Belichick (502) coached in his 500th game at Las Vegas on Oct. 15, 2023 and joins Don Shula (526) and George Halas (506) as the third to coach in 500 total games as a head coach.
- Belichick has 21 winning seasons as a head coach, behind George Halas (34) and Don Shula (27) and Curly Lambeau (27).
- Belichick is in his 29th season as a head coach, tied or the fourth-most seasons as a head coach, behind George Halas (40), Don Shula (33), Curly Lambeau (33) and Tom Landry (29).

#### THE THIRD HIGHEST WINNING PCT.

Bill Belichick's 331 career wins are the second-most and his .659 career winning percentage as a head coach is the third-most in NFL history.

# TOP WINNING PERCENTAGE AMONG HEAD COACHES WITH AT LEAST 160 WINS (INCL. POSTSEASON)

Team(s)	Years	W	L	T	Pct.
Chicago	1920-29, 33-41,	324	151	31	.682
	46-55, 58-67				
BLT/MIA	1963-95	347	173	6	.666
CLE/NE	1991-95, 2000-23	3 331	171	0	.659
PHI/KC	1999-23	275	155	1	.639
	Chicago  BLT/MIA  CLE/NE	Chicago 1920-29, 33-41, 46-55, 58-67 BLT/MIA 1963-95 CLE/NE 1991-95, 2000-23	Chicago 1920-29, 33-41, 324 46-55, 58-67 BLT/MIA 1963-95 347 CLE/NE 1991-95, 2000-23 331	Chicago       1920-29, 33-41, 46-55, 58-67       324       151         BLT/MIA       1963-95       347       173         CLE/NE       1991-95, 2000-23       331       171	Chicago       1920-29, 33-41, 46-55, 58-67       324       151       31         BLT/MIA       1963-95       347       173       6         CLE/NE       1991-95, 2000-23       331       171       0

**NOTE:** Winning percentage calculated using current NFL rules, counting a tie as a half-win, half-loss.

#### **MOVING ON UP**

Bill Belichick is second with 331 career wins, 16 games behind Don Shula (347).

#### MOST WINS BY NFL COACHES (INCL. POSTSEASON)

Head Coach	Team(s)	Years	W	L	T
Don Shula	BLT/MIA	1963-95	347	173	6
Bill Belichick	CLE/NE	1991-95, 2000-23	331	171	0
George Halas	Chicago	1920-29, 33-41,	324	151	31
		46-55, 58-67			
Andy Reid	PHI/KC	1999-2023	275	156	1
Tom Landry	Dallas	1960-88	270	178	6
Curly Lambeau	GB/CHI/WAS	1921-53	229	134	2

#### **SUPER SUCCESS**

Bill Belichick has won six Super Bowls, the most by a head coach.

#### MOST SUPER BOWL VICTORIES

Head Coach	Team	Titles	Seasons
Bill Belichick	New England	6	2001, 03-04, 14, 16, 18
Chuck Noll	Pittsburgh	4	1974-75, 78-79
Joe Gibbs	Washington	3	1982, 87, 91
Bill Walsh	San Francisco	3	1981, 84, 88

**NOTE:** Sorted by most recent championship. Super Bowls have determined the NFL champion since 1966.

#### **ELITE COMPANY**

Bill Belichick joined George Halas and Curly Lambeau as the only coaches with six NFL championships.

#### **HEAD COACHES WITH FOUR OR MORE NFL TITLES**

Coach	NFL Titles	Championship Teams
Bill Belichick	6	New England (SB XXXVI, XXXVIII,
		XXXIX, XLIX, LI and LIII)
George Halas	6	Chicago (1921, 33, 40, 41, 46 & 63)
Curly Lambeau	6	Green Bay (1929, 30, 31, 36, 39 & 44)
Vince Lombardi	5	Green Bay (1961, 62, 65, SB I & II)
Chuck Noll	4	Pittsburgh (SB IX, X, XII, XIV)

#### **12 SUPER BOWL APPEARANCES**

Super Bowl LIII was Bill Belichick's 12th career Super Bowl appearance, the most appearances by a coach who eventually became a head coach.

### MOST SUPER BOWL APPEARANCES AS A HEAD COACH (INCLUDING YEARS AS AN ASSISTANT)

Bill Belichick	12 (nine as a head coach)
Dan Reeves	7 (four as a head coach)
Andy Reid	6 (four as a head coach)
Don Shula	6 (six as a head coach)
Tom Landry	5 (five as a head coach)
Chuck Noll	5 (four as a head coach)
Marv Levy	5 (four as a head coach)

### NINE CONFERENCE TITLES ARE THE MOST IN SUPER BOWL ERA

#### MOST CONFERENCE CHAMPIONSHIPS BY A HEAD COACH IN SUPER BOWL ERA

HEAD COACH Bill Belichick	<i>TEAM</i> New England	# 9	<b>SEASONS</b> 2001, 2003, 2004, 2007, 2011, 2014, 2016, 2017, 2018	SUPER BOWL APPEARANCES XXXVI, XXXVIII, XXXIX, XLII, XLVI, XLIX, LI, LII, LIII
Don Shula	Baltimore/Miami	6	1968, 1971, 1972, 1973, 1982, 1984	III, VI, VII, VIII, XVII, XIX
Tom Landry	Dallas	5	1970, 1971, 1975, 1977, 1978	V, VI, X, XII, XIII
Joe Gibbs	Washington	4	1982, 1983, 1987, 1991	XVII, XVIII, XXII, XXVI
Bud Grant	Minnesota	4	1969, 1973, 1974, 1976	IV, VII, IX, XI
Marv Levy	Buffalo	4	1990, 1991, 1992, 1993	XXV, XXVI, XXVII, XXVIII
Chuck Noll	Pittsburgh	4	1974, 1975, 1978, 1979	IX, X, XIII, XIV
Dan Reeves	Denver/Atlanta	4	1986, 1987, 1989, 1998	XXI, XXII, XXIV, XXIII
Andy Reid	Philadelphia/Kansas City	4	2004, 2019, 2020, 2022	XXXIX, LIV, LV, LVII

#### POSTSEASON COACHING MARK

Bill Belichick coached in his NFL-record 37th postseason game in the 2017 AFC Divisional Playoff against Tennessee, moving past Tom Landry and Don Shula for the most in NFL history. He has now coached in 44 postseason games.

#### MOST POSTSEASON GAMES AS A HEAD COACH

Head Coach	Team(s)	Games
Bill Belichick	Cleveland/New England	44
Andy Reid	Philadelphia/Kansas City	38
Tom Landry	Dallas	36
Don Shula	Baltimore/Miami	36
Chuck Noll	Pittsburgh	24
Mike Holmgren	Green Bay/Seattle	24
Joe Gibbs	Washington	24

#### 13 CONFERENCE CHAMPIONSHIP GAME APPEARANCES

Coach Belichick reached his 13th conference championship game as a head coach in 2018, extending his record for the most since the 1970 merger.

# MOST CONFERENCE CHAMPIONSHIP GAMES AS A HEAD COACH

Head Coach	Conference Championship Games
Bill Belichick	13
Tom Landry	10
Andy Reid	10
Don Shula	7
Chuck Noll	7
John Madden	6
Bill Cowher	6

#### **MOST POSTSEASON WINS**

Coach Belichick earned his NFL-record 21st postseason victory after the Patriots defeated the Indianapolis Colts in the 2014 AFC Championship Game. He now has 31 career postseason victories.

#### MOST PLAYOFF WINS BY AN NFL HEAD COACH

Coach	Team(s)	Wins
Bill Belichick	CLE/NE	31
Andy Reid	KC/PHI	22
Tom Landry	Dallas	20
Don Shula	BLT/MIA	19
Joe Gibbs	Washington	17
Chuck Noll	Pittsburgh	16

# BEST NFL POSTSEASON WIN PERCENTAGE (MINIMUM 10 GAMES)

Head Coach	Team	W	L	PCT.
Vince Lombardi	GB/WAS	9	1	.900
Tom Flores	Oakland	8	3	.727
Bill Walsh	San Francisco	10	4	.714
Joe Gibbs	Washington	17	7	.708
Bill Belichick	CLE/NE	31	13	.705
Sean McVay	L.A. Rams	7	3	.700
Jimmy Johnson	DAL/MIA	9	4	.692

#### **DIVISION TITLES RECORD**

Coach Belichick 17 division titles are the most by a head coach in NFL history. Andy Reid, Don Shula and Tom Landry are second with 13 titles.

#### **POSTSEASON BERTHS**

Bill Belichick has led his teams to 19 postseason berths, tied for first all-time among NFL head coaches.

## NFL HEAD COACHES WITH THE MOST POSTSEASON BERTHS

<b>Head Coach</b>	Postseason Appearances
Bill Belichick	19
Don Shula	19
Tom Landry	18
	18

#### **MOST CONSECUTIVE DIVISION TITLES**

Coach Belichick is the first NFL coach to lead his team to 11 consecutive division titles, after claiming the AFC East crown in 2019. Andy Reid (2016-22) has led his team to seven straight titles.

# NFL COACHES WITH THE MOST CONSECUTIVE DIVISION TITLES

Head Coach	Team	Consec. Div. Titles
Bill Belichick	New England	11 (2009-19)
Andy Reid	Kansas Čity	7 (2016-22)
Paul Brown	Cleveland	6 (1950-55)
Tom Landry	Dallas	6 (1966-71)
Bud Grant	Minnesota	6 (1973-78)
Chuck Noll	Pittsburgh	6 (1974-79)

#### **CAREER MILESTONE - 300 REGULAR SEASON WINS**

Coach Belichick is the third NFL head coach to reach 300 regular season victories.

#### MOST REGULAR SEASON WINS, NFL HEAD COACHES

Head Coach	Team(s)	W	L	<b>T</b>
Don Shula	BLT/MIA	328	156	6
George Halas	Chicago	318	148	31
Bill Belichick	CLE/NE	300	158	0
Andy Reid	PHI/KC	253	140	1
Tom Landry	Dallas	250	162	6
Curly Lambeau	GB/CHI/WAS	226	132	22

#### **CLIMBING THE WINS LADDER**

Belichick has 264 career regular season wins with the Patriots, the second-most regular season wins with one team among head coaches.

# NFL HEAD COACHES WITH THE MOST REGULAR SEASON WINS WITH ONE TEAM

Coach	Team	W	L	<b>T</b>
George Halas	Chicago	318	148	31
Bill Belichick	New England	264	114	0
Don Shula	Miami	257	133	2
Tom Landry	Dallas	250	162	6
Curly Lambeau	Green Bay	209	104	21

#### **3X COACH OF THE YEAR**

The Associated Press named Bill Belichick the NFL's Coach of the Year in 2003, 2007 and 2010. He joined Don Shula (four-time winner) and Chuck Knox as the only three-time winners.



#### PATRIOTS RENAISSANCE

Once head coach Bill Belichick implemented his coaching design on the Patriots, his approach has given him the best record of any NFL head coach since 2001 (including the postseason).

# NFL COACHES RECORDS SINCE 2001 (MINIMUM 70 GAMES)

Coach	Team(s)	W	L	T	Pct.
Bill Belichick	New England	289	115	0	.715
Tony Dungy	TB/IND	101	41	0	.711
Jim Harbaugh	San Francisco	49	22	1	.688
Bill Cowher	Pittsburgh	70	35	1	.665
Matt LaFleur	Green Bay	51	26	0	.662

#### ABOVE THE CENTURY MARK

Bill Belichick has an overall record of 331-171, 160 games above the .500 mark. Belichick, Don Shula, George Halas and Andy Reid are the only coaches with 100 more wins than losses.

#### **COACHES WITH 100 OR MORE WINS THAN LOSSES**

<b>Head Coach</b>	Team(s)	W	L	<b>T</b>	Wins above .500
Don Shula	BLT/MIA	347	173	6	174
George Halas	Chicago	324	151	31	173
Bill Belichick	CLE/NE	331	171	0	160
Andy Reid	PHI/KC	275	156	1	119

#### **500+ FOR 3 STRAIGHT YEARS**

Coach Belichick became the first head coach in NFL history to lead his team to three straight 500-point seasons (2010-12) and four overall (2007-589, 2010-518, 2011-513 and 2012-557). St. Louis was the only other team to have done it three consecutive times (1999-526, 2000-540, 2001-503).

#### **BILL BELICHICK'S 500-POINT SEASONS**

Season	Points Scored
2007	589
2010	518
2011	513
2012	557

#### TWO DECADES WITH THE PATRIOTS

The 2023 season is Bill Belichick's 24th season as head coach of the New England Patriots. He is one of seven coaches to coach one team for at least 20 years.

#### 20 YEAR HEAD COACHES WITH ONE TEAM

Head Coach	Years with Team
George Halas	40 with Chicago
Curly Lambeau	29 with Green Bay
Tom Landry	29 with Dallas
Don Shula	26 with Miami
Bill Belichick	24 with New England
Chuck Noll	23 with Pittsburgh
Steve Owen	23 with N.Y. Giants

#### BELICHICK HAS 21 WINNING SEASON AS A HEAD COACH

Bill Belichick secured his 21st winning season as a head coach in 2021, including his 20th winning season as the head coach of the Patriots.

#### **WINNING SEASONS AS A HEAD COACH**

Head coach	Winning Seasons
George Halas	34
Don Shula	27
Curly Lambeau	27
Bill Belichick	21
Tom Landry	20

#### **BETTER THAN AVERAGE**

Coach Belichick led the Patriots to 19 straight seasons with a winning record (2001-19), second all-time behind Tom Landry, whose Dallas Cowboys accomplished the feat 20 straight seasons.

# MOST CONSECUTIVE SEASONS WITH A WINNING RECORD

Head Coach	Team	Years
Tom Landry	Dallas	20 – 1966-85
Bill Belichick	New England	19 – 2001-19
Curly Lambeau	Green Bay	14 – 1934-47
Curly Lambeau	Green Bay	12 – 1921-32
Andy Reid	Kansas City	10 - 2013-22
George Halas	Chicago	10 – 1933-42
John Madden	Oakland	10 – 1969-78

#### **DOUBLE-DIGIT WINS**

Coach Belichick led New England to 17 consecutive seasons with at least 10 wins, an NFL record.

#### **MOST CONSECUTIVE 10-WIN SEASONS**

Team	Years	Consec. Seasons w/10+ Wins
New England	2003-19	17
		16
Indianapolis	2002-10	9
Kansas City	2015-22	8
Dallas	1975-81	7

#### **DIVISIONAL SUCCESS**

# HIGHEST WIN PCT. VS. DIVISION OPPONENTS (SINCE 1970 - MINIMUM 60 GAMES)

Head Coach	Team(s)	W	L	T	Win Pct.
George Allen	LAR/WAS	42	18	2	.700
Bud Grant	Minnesota	69	31	1	.688
Tom Landry	Dallas	101	46	0	.687
Mike Tomlin	Pittsburgh	66	29	1	.693
Mike McCarthy	GB/DAL	64	29	2	.684
Bill Belichick	CLE/NE	119	59	0	.669

#### **MOST WINS VS. DIVISION OPPONENTS SINCE 1970**

Head Coach	Team(s)	Wins vs. Div. Opponents
Don Shula	Miami	132
Bill Belichick	CLE/NE	119
Tom Landry	Dallas	101
Andy Reid	PHI/KC	100
Dan Reeves	DEN/NYG/	ATL95
Marty Schottenheimer	CLE/KC/SI	0/WAS95

### BELICHICK COACHES IN 400TH GAME OVERALL AS HEAD COACH OF THE PATRIOTS

Belichick is the fourth NFL head coach to reach 400 games coached with one team, joining George Halas (506 with Chicago), Tom Landry (454 with Dallas) and Don Shula (422 with Miami).

# MOST GAMES COACHING WITH ONE TEAM (INCLUDING POSTSEASON)

Coach	Total Games	<u>Team</u>
George Halas	506	Chicago
Tom Landry	454	Dallas
Don Shula	422	Miami
Bill Belichick	420	New England

# PATRIOTS OFFENSIVE NOTES



#### **BACK TO NEW ENGLAND**

 When the Patriots acquired OL Trent Brown in 2021 via trade for the second time, he became the fourth NFL player since 1980 to be traded to the same team multiple times.

# PLAYERS TRADED MULTIPLE TIMES TO SAME TEAM (SINCE 1980)

<u>Player</u>	Team	Trade #1	Trade #2
Walter White	Arizona	1980	1980
Mark Hermann	Indianapolis	1983	1988
Jerome Harrison	Philadelphia	2010	2011
Trent Brown	New England	2018	2021



#### THE MEANING BEHIND THE NICKNAME

Demario Douglas is more commonly referred to by his nickname, "Pop". Although the nickname is fitting for his quickness on the field, the name actually comes from family ties. Douglas' granddad passed away on his first birthday. The wide receiver was commonly referred to as 'Poppa' from his granddad — a nickname that was quickly shortened to just 'Pop'.



#### 1,000 YARD SEASONS

The three-time Pro Bowler (2016, 2018 and 2019) has four 1,000-yard seasons, including a career-high and NFL-leading 1,631 rushing yards as a rookie in 2016. He became the fifth rookie since the merger to lead the NFL in rushing, joining Earl Campbell, George Rogers, Eric Dickerson and Edgerrin James. In addition, he rushed for 10 or more touchdowns four times, including 15 rushing touchdowns as a rookie in 2016. In addition, he has 30 100-yard rushing games.

#### MOST CONSECUTIVE SEASONS W/8+ SCRIMMAGE TDS TO START NFL CAREER - ALL-TIME

LaDainian Tomlinson Jim Brown **Ezekiel Elliott** Adrian Peterson

**Emmitt Smith** 

9 (1957 – 1965) **7 (2016 – present)** 7 (2007 – 2013)

9 (2001 - 2009)

7 (1990 – 1996)



#### **MULTI-SPORT ATHLETE**

• The Penn State record holder for most receptions by a tight end in the school's history, believe it or not, did not receive his first recruiting letter from the Penn State football staff, but instead from the men's volleyball head coach Mark Pavlik. Gesicki, a four-year varsity starter on his high school volleyball team, credits the sport as a reason for his incredible 38 ½ inch vertical. "The entire sport, especially the position I was playing, is jumping. Every day, I was jumping up and hitting 50 to 100 balls." he shared with ESPN.



#### HENRY SCORES TWO LONGEST TD PASSES OF HIS CAREER

• TE Hunter Henry scored on a 31-yard touchdown pass from QB Bailey Zappe in the third quarter at Cleveland on Oct. 16, 2022, and had a 37-yard touchdown from Mac Jones at Minnesota in the third quarter on Nov. 24, 2022, the longest touchdown receptions of his career. His previous best was a 30-yard touchdown pass at Jacksonville on Dec. 8, 2019, when he played for the Chargers in 2021.







#### **WHAT TO LOOK FOR IN 2023**

- QB Mac Jones is in seventh place on New England's all-time passing list with 8,439 career passing yards and needs 1,493 passing yards to move past Jim Plunkett (9,932) for sixth place on the list.
- Jones has the highest completion percentage in team history at 66.5
- In 2022, Jones finished with a 65.2 completion percentage for his second season with a completion percentage of at least 65%. He finished his rookie season with a 67.6 completion percentage. Jones joins Justin Herbert and Joe Burrow as the only quarterbacks to have completed at least 65% of their passes in their first two seasons. Herbert and Burrow are the only quarterbacks to accomplish this feat in their first three seasons. He has completed 66.7 of his passes so far in 2023.

#### **SECOND-BEST COMPLETION PERCENTAGE**

 QB Mac Jones had a 66.5 completion percentage through his first two seasons, the second-highest in a quarterback's first two NFL seasons, behind the 68.2 completion percentage that Joe Burrow recorded in 2020 and 2021.

#### HIGHEST PASS COMPLETION IN FIRST TWO SEASONS

 Player
 Completions Percentage

 Joe Burrow
 68.2

 Mac Jones
 66.5

 Deshaun Watson
 66.4

#### JONES SETS CAREER-HIGH WITH 382 YARDS PASSING

 Jones set a career-high with 382 yards passing at Minnesota on Nov. 24, 2022, for his second 300-yard game of the 2022 season. Jones' previous best was 321 yards vs. Baltimore on Sept. 25, 2022. Jones finished 28-of-39 (.718) for 382 yards with two touchdowns for a passer rating of 119.8 against the Vikings.

#### JONES HAD TWO TOUCHDOWNS OF 30 YARDS OR MORE

Jones had two touchdown passes of more than 30 yards vs. Minnesota (11/24/22), completing a 34-yard touchdown pass to WR Nelson Agholor and a 37-yard touchdown pass to TE Hunter Henry. Overall, he had four passes of 30 or more yards against Minnesota, the most he has had in one game, besting the three he had vs. Baltimore on Sept. 25, 2022 and at Miami on Jan. 9, 2022.

#### **CAREER-HIGH WITH .852 COMPLETION PERCENTAGE**

 Jones set a career-high with a .852 completion percentage after completing 23-of-27 passes for 246 yards vs. the New York Jets (11/20/22). It is fourth highest in team history. Jones' previous best was .846 at Atlanta (23-of-26) on Nov. 18, 2021.

### HIGHEST COMPLETION PERCENTAGE IN A GAME/PATRIOTS HISTORY (MINIMUM 20 ATTEMPTS)

.885 Tom Brady vs. Jacksonville, Dec. 27, 2009 (26-23)
.857 Tom Brady vs. Chicago, Oct. 26, 2014 (35-30)
.853 Tom Brady vs. Tennessee, Oct. 18, 2009 (34-29)
.852 Mac Jones vs. N.Y. Jets, Nov. 20, 2022 (27-23)
.846 Mac Jones at Atlanta, Nov. 18, 2021 (26-22)

#### JONES HAS FOURTH GAME ABOVE 80 PERCENT

QB Mac Jones had his fourth career game with a completion percentage of 80 percent against the Buffalo Bills on Oct. 22, 2023, finishing 25-of-30 for 272 yards and two touchdowns for a completion percentage of 83.3.

### HIGHEST COMPLETION PERCENTAGE IN A GAME/MAC JONES (MINIMUM 20 ATTEMPTS)

.852 Mac Jones vs. N.Y. Jets, Nov. 20, 2022 (27-23)
.846 Mac Jones at Atlanta, Nov. 18, 2021 (26-22)
.833 Mac Jones vs. Buffalo, Oct. 22, 2023 (30-25)
.826 Mac Jones vs. Cleveland, Nov. 14, 2021 (23-19)



#### **MAKING A DIFFERENCE**

Ty Montgomery II is making an impact on current individuals aging out of the foster care system, a cause that is close to his heart. "Those who have been in the foster care system will always hold a special place in my heart," Montgomery said. "I know the love they need. I saw it firsthand as my mom raised 17 foster youth alongside me." Montgomery sent 11 young adults aging out of the foster care system to Israel to be a part of a 10-day Jerusalem Encounter tour in the spring. His own charity, My 10 Percent, that Montgomery established in 2018, raised funds to help cover the expenses of the trip. He hopes to continue this initiative in the future and make this an annual event.



#### THE STORY BEHIND THE NUMBER

JuJu Smith-Schuster wears No. 7 for more than just luck. "It kind of represents a lot of things, my mom's favorite number is seven," Smith-Schuster said. "She had seven kids, lucky No. 7, one of my favorite football players in soccer wears No. 7, Vinicius Jr., year seven [in the NFL]. So, it was kind of a number that I picked that represented a lot of things." The number has additional meaning in the 2023 season for the wide receiver with it being his seventh year in the league.



#### WHAT TO LOOK FOR IN 2023

- RB Rhamondre Stevenson recorded his first 1,000-yard rushing season with a career-high 1,040 rushing yards in 2022. He can become the third New England player with back-to-back 1,000-yard rushing seasons in 2023, joining Curtis Martin (1,487 in 1995, 1,152 in 1996 and 1,160 in 1997) and Jim Nance (1,458 in 1966 and 1,216 in 1967).
- Stevenson became the ninth New England running back to lead the team in receptions after finishing with 69 in 2022. He can become the first New England running back to lead the team in two consecutive seasons in 2023.

#### **RHAMONDRE REACHES 1.000 YARDS RUSHING**

Stevenson finished the 2022 season with 1,040 rushing yards, his first career 1,000-yard season and the 17th 1,000-yard season in New England history.

#### PATRIOTS WITH 1,000 YARDS RUSHING IN A SEASON (LISTED CHRONOLOGICALLY)

Player	Yards	<u>Year</u>
Rhamondre Stevenson	1,040	2022
LeGarrette Blount	1,161	2016
Stevan Ridley	1,263	2012
BenJarvus Green-Ellis	1,008	2010
Corey Dillon	1,635	2004
Antowain Smith	1,157	2001
Robert Edwards	1,115	1998
Curtis Martin	1,160	1997
Curtis Martin	1,152	1996
Curtis Martin	1,487	1995
Leonard Russell	1,088	1993
John Stephens	1,168	1988
Craig James	1,227	1985
Tony Collins	1,049	1983
Sam Cunningham	1,015	1977
Jim Nance	1,216	1967
Jim Nance	1,458	1966

Stevenson finished the 2022 season with a team-leading 69 receptions, the fourth-most by a running back in team history. It is the ninth time in team history that a running back has led the team in receptions in a season.

#### MOST RECEPTIONS IN A SEASON BY A PATRIOTS **RUNNING BACK**

Year	<u>Receptions</u>
2018	87
1986	77
2019	72
2022	69
1994	65
	2018 1986 2019 <b>2022</b>

#### PATRIOTS RUNNING BACKS WHO LED THE TEAM IN **RECEPTIONS**

2022 - Rhamondre Stevenson with 69 receptions

2018 - James White with 87 receptions

1988 – Reggie Dupard with 34 receptions

1987 - Tony Collins with 44 receptions 1985 - Tony Collins with 52 receptions

1977 - Sam Cunningham with 42 receptions

1976 - Andy Johnson with 29 receptions

1974 - Mack Herron with 38 receptions

1969 - Carl Garrett with 29 receptions

#### MOST RECEPTIONS BY AN NFL RUNNING BACK IN 2022

<u>Player</u>	Receptions
Austin Ekeler	107
Christian McCaffrey	85
Leonard Fournette	73
Rhamondre Steven	son 69

#### MOST RECEIVING YARDS BY A RUNNING BACK IN 2022

<u>Player</u>	Receiving Yards
Christian McCaffre	ey 741
Austin Ekeler	722
Leonard Fournette	523
Jerick McKinnon	512
Alvin Kamara	490
Joe Mixon	441
Rhamondre Steve	enson 421
Josh Jacobs	400

#### **DEDICATION TO HIS GOALS**

While in high school, Stevenson started gaining attention for the impressive stats he posted as a junior. Unfortunately, due to his grades, Stevenson was academically ineligible to receive a football scholarship despite being recruited. Following his senior year of high school, Stevenson took a year off from football and worked part-time jobs at Wal-Mart and Jimmy John's. But after a year away, he decided to follow a group of his friends and enroll in Cerritos Community College. During his time at Cerritos, he shared a two-bedroom apartment with up to six other guys at times and rode his bicycle 20 minutes to and from practice every day. After putting up monster stats in his second season at Cerriots, he committed to Oklahoma. Oklahoma led him to the 2021 NFL Draft where in the fourth round on the third day the Patriots selected Stevenson. In addition, he worked on his academics and made the Dean's List while at Oklahoma.

#### STEVENSON RECORDS FIRST RECEIVING TOUCHDOWN

Stevenson had his first career touchdown reception on a 3-yard pass from QB Mac Jones in the second quarter vs. Indianapolis on Nov. 6 2022.

#### **CAREER HIGHS IN RECEPTIONS AND RECEIVING YARDS**

Stevenson set career highs in receptions and receiving yards after finishing with nine receptions for 76 yards at Minnesota on Nov. 24, 2022. His previous high in receptions was eight vs. Chicago on Oct. 24, 2022, and his previous high in receiving yards was 72 yards on Oct. 30, 2022, at the New York Jets.

#### STEVENSON HAS CAREER LONG RUNS

Stevenson had a career-long 49-yard run in the first guarter vs. Detroit on Oct. 9, 2022. His previous long was a 21-yard run on Nov. 18, 2021 at Atlanta. It is the longest run by a Patriots running back since RB Damien Harris scored on a 64-yard run at Buffalo on Dec. 6, 2021. Stevenson broke free for a 31-yard touchdown run at Cleveland on Oct. 16, 2022, and a 35-yard run at the New York Jets on Oct. 30, 2022.

#### STEVENSON HAS FOURTH CAREER 100-YARD GAME

 Stevenson had a career-high 172 yards rushing at Las Vegas on Dec. 18, 2022. It was his second 100-yard game of the year and fourth overall. He had 161 yards rushing vs. Detroit on Oct. 9, 2022. It is the 14th time in franchise history that a Patriots player has rushed for 160 yards or more.

#### STEVENSON RECORDS FOURTH CAREER GAME WITH A 6.0-YARD AVERAGE PER CARRY

 Stevenson finished with 19 rushing attempts for 172 yards for a 9.1yard average at Las Vegas on Dec. 18, 2022. It is the fourth time in his career and third time in 2022 he finished with a 6.0-yard average or better

#### **MOST TOUCHES**

 Stevenson had 27 overall offensive touches with 25 rushing attempts and two receptions vs. Detroit (Oct. 9, 2022). It is the most offensive touches since RB Dion Lewis had 32 offensive touches with 26 rushing attempts and six receptions on Dec. 31, 2017, vs. the New York Jets.



#### STRANGE FACEMASK

 2022 first-round draft pick OL Cole Strange started wearing the vertical bar facemask his senior season at Chattanooga. The idea started when the veteran offensive line group, who had been together for four years, wanted to do something different to finish out their final season playing alongside each other. They decided to all wear the same facemask and landed on the vertical bar. Strange brought the bar with him to the NFL and is one of only three NFL regulars to sport the vertical bar in their facemask.



#### THORNTON SCORES FIRST NFL TOUCHDOWN

 2022 second-round draft pick WR Tyquan Thornton scored his first NFL touchdown on a 2-yard pass from QB Bailey Zappe in the third quarter at Cleveland on Oct. 16. 2022.

### THORNTON SCORES SECOND TOUCHDOWN OF THE DAY ON A 19-YARD RUN

Thornton scored his second touchdown of the day on a 19-yard touchdown run in the fourth quarter at Cleveland on Oct. 16. He is the sixth Patriots wide receiver to score on a touchdown run and first since Cordarrelle Patterson in 2018. Thornton is the first Patriots wide receiver with a rushing touchdown and a receiving touchdown in the same game since David Patten at Indianapolis on Oct. 21, 2001.

## RUSHING TOUCHDOWNS BY A PATRIOTS RECEIVER (REGULAR SEASON)

#### Tyquan Thornton

#### 19-yard run at Cleveland on Oct. 16, 2022

Cordarrelle Patterson

5-yard touchdown run vs. Green Bay on Nov. 4, 2018

David Patten

 $29\mbox{-yard}$  touchdown run at Indianapolis on Oct. 21, 2001 Irving Fryar

8-yard touchdown run at Seattle on Nov. 17, 1985

Darryl Stingley

34-yard touchdown run vs. Kansas City on Sept. 18, 1977 Darryl Stingley

23-yard touchdown run vs. Baltimore on Oct. 6, 1974

#### (Postseason)

Deion Branch

23-yard touchdown run in AFC Championship at Pittsburgh Jan. 23, 2005



#### FROM HOUSTON BAPTIST, TO WESTERN KENTUCKY, TO NEW ENGLAND

 QB Bailey Zappe played his first four college seasons at Houston Baptist before playing at Western Kentucky in 2021. While at Western Kentucky, Zappe set new all-time single season FBS records with 5,987 yards and 62 touchdown passes, breaking the record held by Texas Tech's B.J. Symons (5,833 in 2013) and Joe Burrow (60 touchdown passes in 2019).

#### BAILEY ZAPPE THROWS FOR OVER 300 YARDS

• Zappe made his second straight start of the season at Cleveland on Oct. 16, 2022, and finished 24-of-34 for 309 yards with two touchdown passes en route to a 38-15 victory. He became the first Patriots rookie quarterback to win in his first home and first road game after starting in the 29-0 victory at home against Detroit on Oct. 9. Zappe had a passer rating of 118.4 against the Browns. He is the first rookie quarterback to win and record a 100-plus passer rating in his first two starts since Sonny Jurgensen in 1957. Zappe had a passer rating of 100 in his first start against the Lions.





### PRO FOOTBALL HALL OF FAMER RICHARD SEYMOUR SEES GREATNESS AHEAD FOR CHRISTIAN BARMORE

- For a defensive lineman, if Patriots and Pro Football Hall of Famer Richard Seymour is in your corner, there are few better compliments or endorsements.
- "I think he has a ton of ability, natural ability, and he plays hard," Seymour told the Boston Herald. "I think he's going to be a problem for (opposing teams) for a long time to come. Hopefully he stays healthy and continues on the path he's on. I think he has a really bright future."



#### **SECOND-MOST QUARTERBACK PRESSURES**

 Barmore posted the second-most quarterback pressures for a first-year defensive tackle since 2006, according to Pro Football Focus. His 48 pressures in 2021 were two more than Aaron Donald had during his rookie season.



#### **2022 ACCOMPLISHMENTS**

LB Ja'Whaun Bentley set a single-season career-high with 122 tackles in 2022. He surpassed his previous best of 108 total tackles in 2021. He became the 13th New England player to reach at least 120 total tackles in a season and the first Patriots player to do so since Jerod Mayo had 147 total tackles in 2012.



Ja'Whaun and his family were homeless starting his freshman year of high school, living with one set of grandparents, then the other, then an aunt. Ja'Whaun and his brother slept on couches and floors at times over the course of several years. Once Ja'Whaun entered the NFL, he was able to secure permanent housing for his family.



#### **WHAT TO LOOK FOR IN 2023**

DB Kyle Dugger scored three touchdowns in 2022 with two interceptions and a fumble returned for touchdowns. He needs one more defensive touchdown to tie Willie McGinest and Tedy Bruschi for the second-most defensive touchdowns in team history with four. Ty Law has the most defensive touchdowns with six.

# MOST DEFENSIVE TOUCHDOWNS IN A CAREER FOR THE PATRIOTS

Player Touchdo	wns
Ty Law	6
Willie McGinest	4
Tedy Bruschi	4
Kyle Dugger	3
Ty Law	3
Asanti Samuel	3

## PATRIOTS PLAYERS WITH AT LEAST TWO DEFENSIVE TOUCHDOWNS IN A SEASON

<u>Year</u>	Player	Touchdo	vns
2022	Kyle Dugg	jer	3
2019	Stephon (	Silmore	2
2010	Gary Guyt	.on	2
2003	Tedy Brus	chi	2
2002	Tedy Brus	chi	2
2001	Ty Law		2
2001	Otis Smith	ı	2
1996	Willie McG	Sinest	2
1994	Ricky Rey	nolds	2
1992	Vincent B	rown	2
1987	Ronnie Lip	pett	2
1976	Prentice N	/IcCray	2
1963	Bob Suci		2
1961	Don Webl	)	2

#### DUGGER PLAYS ROLE IN FOUR OF THE 7 DEFENSIVE TDS

 Dugger played a major role in four of the NFL-best seven defensive touchdowns in 2022. In addition to his pick-6 against Miami, he returned an interception 16 yards for a touchdown at Las Vegas, returned a fumble 59 yards for a touchdown vs. Detroit and forced a fumble that LB Raekwon McMillan returned 23 yards for a touchdown in the third quarter at Arizona (12/12).

#### **DUGGER EARNS HIS DEGREE**

- Dugger helped put Lenoir-Rhyne University on the map, becoming the highest-drafted athlete in the Division II football program's history.
- Three years after being selected in the second round of the 2020 NFL Draft, a diligent Dugger has worked hard to finish his degree, earning a Bachelor's degree in psychology with the Class of 2023.

#### **DUGGER SCORES ON A 59-YARD FUMBLE RETURN**

 Dugger recovered a fumble vs. Detroit (10/9/22) that was forced on a 13-yard sack by LB Matthew Judon, and returned the ball 59 yards for a touchdown in the second quarter. It is the fourth-longest fumble return in team history. It was Dugger's first career touchdown.

#### LONGEST FUMBLE RETURNS IN TEAM HISTORY

<u>Player</u>	Game	Fumble Return
Shea McClellin	at Miami (Jan. 1, 2017)	69-yard return
Richard Seymou	r at Buffalo (Oct. 3, 2004)	68-yard TD return
Rob Ninkovich	at San Diego (Oct. 24, 2010)	63-yard return
Kyle Dugger	vs Detroit (Oct 9 2022)	59-vard TD return



#### **GONZALEZ RECORDS HIS FIRST CAREER INTERCEPTION**

CB Christian Gonzalez recorded his first NFL interception in the fourth quarter vs. Miami on Sept. 17, 2023 when he picked off a deep pass by Miami QB Tua Tagovailoa intended for Tyreek Hill.

#### **GONZALEZ RECORDS HIS FIRST CAREER INTERCEPTION**

Gonzalez was named the Defensive Rookie of the Month for September by the National Football League, becoming the fifth Patriots player to win a rookie of the month honor and the third defensive player to earn the award. Gonzalez joins QB Mac Jones (November of 2021), DE Chandler Jones (September of 2012), LB Jerod Mayo (October of 2008) and WR Deion Branch (September of 2002).



#### A PICK-6 AND A FORCED FUMBLE IN NFL STARTING DEBUT

Patriots 2022 fourth-round pick Jack Jones was in the starting lineup at cornerback at Green Bay on Oct. 2, 2021, in place of the injured Jalen Mills. It was Jones' first NFL start. He forced and recovered a fumble on WR Romeo Doubs in the first quarter to give the Patriots a first down at the 50-yard line. Later in the second quarter, he intercepted QB Aaron Rodgers pass and returned it 40 yards for a touchdown. It was only the second time that Rodgers has had an interception returned for a touchdown at Lambeau Field (3,511 pass attempts). Jones is the first rookie in NFL history with a forced fumble, a fumble recovered and an interception returned for a touchdown in a single game.

#### JONES HAD SECOND STRAIGHT GAME WITH A PICK

Jones intercepted a QB Jared Goff pass at the New England 3-yard line in the first quarter vs. Detroit (10/9/22) for his second straight game with a pick. At Green Bay, he intercepted QB Aaron Rodgers and returned it 40 yards for a touchdown. Jones is the first New England rookie with a pick in back-to-back games since 2013, when Logan Ryan and Duron Harmon each had games with back-to-back interceptions.



#### **CAREER-HIGH WITH FOURTH INTERCEPTION**

 DB Jonathan Jones intercepted Miami QB Skylar Thompson (01/01/22) in the fourth quarter for his fourth interception of the season, a new single-season career-high. He had three interceptions in 2018.

#### JONES SCORES FIRST NFL TOUCHDOWN

 Jones picked off a pass from Indianapolis QB Sam Ehlinger (11/6/22) in the fourth quarter and returned it 17 yards for his first career touchdown.

#### JONES BLOCK PARTY

Jones returned an interception for a touchdown and blocked a punt vs. Indianapolis on Nov. 6, 2022. He is the fifth player to have a pick-6 and a blocked kick in the same game since 2000 and the first to have a blocked punt and a pick-6 in the same game since Patrick Chung in 2010 with the Patriots at Miami on Oct. 4, 2010.

## PLAYERS WITH A PICK-6 AND A BLOCKED KICK IN THE SAME GAME (SINCE 2000)

<u>Player</u>	Team	Opponent
Jonathan Jones	Patriots	vs Indianapolis (Nov. 6, 2022) – Blocked Punt
Minkah Fitzpatrick	Steelers	at Cincinnati (Sept. 11, 2022) – Blocked Extra Point
Patrick Chung	Patriots	at Miami (Oct. 4, 2010) – Blocked punt and Field Goal
Julius Peppers	Panthers	at Tampa Bay (Nov. 28, 2004) – Blocked Field Goal
Chad Williams	Baltimore	at Cincinnati (Dec. 1, 2002) – Blocked Punt



#### **WHAT TO LOOK FOR IN 2023**

- LB Matthew Judon led the team with a career-high 15½ sacks in 2022 following a team-leading 12½ sacks in 2021. He can join Tony McGee (12 in 1977, 11½ in 1978 and 10½ in 1979) as the only Patriots player with three straight double-digit sack seasons.
- Judon has registered double-digit sack totals in each of his first two seasons in New England and can join Andre Tippett (3) and Tony Mc-Gee (3) as the only Patriots players with three double-digit sack totals.
- Judon registered 28 total sacks in the last two seasons (15½ in 2022 and 12½ in 2021). He needs 16½ sacks in 2023 to match the best three-year total in New England history with 44½ sacks by Andre Tippett (18½ in 1984, 16½ in 1985 and 9½ in 1986).

#### 2022 ACCOMPLISHMENTS

- Judon was selected to represent the New England Patriots in the 2023 NFL Pro Bowl. Judon has earned four consecutive Pro Bowl berths, including two straight with the Patriots.
- PRO BOWL
- Judon led the team with 12½ sacks in 2021 and reached a career-high 15½ sacks in 2022 to become the fourth Patriots player with back-to-back 10-plus sack totals, joining Garin Veris (10 in 1985 and 11 in 1986), Andre Tippett (18½ in 1984 and 16½ in 1985) and Tony McGee (12 in 1977, 11½ in 1978 and 10½ in 1979). Judon also joined Tippett (3), McGee (3), Veris (2) and Chandler Jones (2) as the only Patriots to register more than one double-digit sack total.
- Judon registered a sack in each of the first five games of the 2022 season. He is the first New England player to start a season with at least one sack in each of the first five games to start a season. Patriots and Pro Football Hall of Famer Andre Tippett began the 1986 season with one sack in each of the first four games.
- Pro Football Hall of Famer Andre Tippett is the only Patriots player to record more sacks in a season than Judon's 15½ in 2022, with Tippett recording 18½ in 1984 and 16½ in 1985.

#### WEEK 5 AFC DEFENSIVE PLAYER OF THE WEEK

- Judon was named AFC Defensive Player of the Week by the National Football League for his performance in the Patriots 29-0 shutout victory over the Detroit Lions on Oct. 9, 2022. Detroit entered the game with the top-ranked offense and was averaging 35 points per game. Judon had a 9-yard sack of QB Jared Goff in the second quarter and then forced a fumble on a 13-yard sack later in the second quarter that was returned for a 59-yard touchdown by DB Kyle Dugger.
- It is the second Player of the Week Award for Judon in his career. He earned AFC Defensive Player of the Week honors following a Week 11 performance in 2017 while with Baltimore.

#### 12TH MULTI-SACK GAME: SIX WITH PATS

Judon had two sacks at the New York Jets on Sept. 24, 2023, his 12th multi-sack game, including his sixth with the Patriots.

#### **JUDON'S TWO-SACK GAMES**

Sacks	Opponent	<u>Date</u>
3	Indianapolis	11/06/2022
3	Oakland	11/25/2018
21/2	Chicago	10/24/2022
21/2	New Orleans	9/26/2021
2	at N.Y. Jets	9/24/2023
2	Detroit	10/9/2022
2	at Houston	10/10/2021
2	at Washington	10/04/2020
2	Houston	11/17/2019
2	at Green Bay	11/19/2017
2	Chicago	10/15/2017
2	at N.Y. Jets	10/23/2016

#### **SEVEN ACTIVE LBS WITH 60 CAREER SACKS**

 Judon is one of seven active linebackers with 60 career sacks. He is also fourth in the NFL in sacks since 2021.

#### MOST SACKS AMONG ACTIVE LINEBACKERS

Player	Sacks
Von Miller	123.5
Justin Houston	112.0
Khalil Mack	91.5
T.J. Watt	86.0
Danielle Hunter	81.0
Matthew Judon	66.5
Joey Bosa	64.5

#### MOST SACKS IN THE NFL SINCE 2021

Player	Team
Myles Garrett	40.5
Nick Bosa	37.0
T.J. Watt	36.5
Haason Reddick	33.5
Micah Parsons	32.5
Matthew Judon	32

#### JUDON HITS THE QB

 Judon ranks fourth in the NFL with 136 quarterback hits since 2018. He was tied for fourth in 2022 with 28 quarterback hits.

#### **MOST QUARTERBACK HITS SINCE 2018**

Team	QB Hits
Pittsburgh	165
Cleveland	141
LA Rams	141
Patriots	136
Kansas City	135
San Francisco	125
BAL/GB/MIN/CLE.	117
Indianapolis	107
	Pittsburgh

#### REPRESENTING FAMILY

Judon wore jersey #99 during his five seasons with the Baltimore Ravens, but chose jersey #9 upon joining New England in 2021. Said Judon, "I'm one of 10 children, so I got nine siblings. Every time I go out there, I represent them. I like nine. That's one of the reasons I rock it. Ninety-nine was taken, so I chose to use the new rule and getting on it."

#### **TEAM RECORD FOR MOST SACKS IN FIRST FIVE GAMES**

Judon set a team record with 6½ sacks through the first five games in 2021. He had six sacks in the first five games of the 2022 season. The previous record was 5½ sacks by Chandler Jones in 2015 and Andre Tippett in 1984.

#### JUDON SETS CAREER-HIGH WITH 151/2 SACKS IN 2022

#### **PATRIOTS 10-PLUS SACK SEASONS**

AIRIOIS	IU-PLUS SACK	SEASOI
Sacks	Player	Year
12	Tony McGee	1977
10	Ray Hamilton	1977
111/2	Tony McGee	1978
101/2	Tony McGee	1979
181/2	Andre Tippett	1984
161/2	Andre Tippett	1985
10	Garin Veris	1985
11	Garin Veris	1986
121/2	Andre Tippett	1987
11	Willie McGinest	1995
121/2	Mike Vrabel	2007
10	Tully Banta-Cain	2009
10	Mark Anderson	2011
10	Andre Carter	2011
111/2	Chandler Jones	2013
121/2	Chandler Jones	2015
<b>12</b> ½	Matthew Judon	2021
<b>15</b> ½	Matthew Judon	2022
111/2	Josh Uche	2022

# PATRIOTS DEFENSIVE NOTES



#### THE RISE OF THE GREEN GOBLIN

- DB Jalen Mills has embraced his nickname "The Green Goblin." The
  origins of the nickname started out as a joke during his rookie season
  with Philadelphia when he dyed his hair green. Mills is not sure whether it was a coach or the media, but the spiderman villain nickname
  stuck
- Said Mills, "It just kind of came from my rookie year and then just throughout my years playing for the Eagles, my style of play. That's what I get it from. It's kind of something that I stuck with."

#### A NUMBER CHANGE WITH A STORY

Late in the Eagles' eventual Super Bowl-winning season, Jalen's Uncle Uhkoto lost his battle with cancer. The once-close relatives had long since drifted apart and fallen out of touch. As a result, only in the wake of Uhkoto's death did Jalen learn that his uncle — a man who otherwise shunned sports — could quote his nephew's NFL statistics chapter and verse: every pass breakup, every interception, every tackle, every game, Uhkoto was keeping track of Jalen. The discovery left him with a heavy heart.

"It kind of broke me down," Jalen revealed, "because we had grown apart. We were close at one point in time. It took that moment for me to realize, this is a man I looked up to as a younger kid, and now he was looking up to me, keeping up with sports that he didn't even care about. So, I wanted to honor him in my own quiet way."

In 2021, Mills got that opportunity. After signing his free-agent contract with New England, Jalen learned that the NFL would relax its jersey number restrictions, allowing certain positions beyond kickers, punters and quarterbacks to wear single-digits on their uniforms.

Mills, who wore 31 and 21 at times as an Eagle, chose No. 2 in New England. Almost no one ever called Uhkoto – pronounced uh-COO-too – by his full name. They preferred his shortened nickname: Two.



#### VERSATILITY

- "I'm one of the guys that when you ask me what position I play, I say 'defense.' I want to be able to line up everywhere, and most importantly, I want to be able to produce everywhere."
- Began his career in 2014 in San Diego focusing on special teams and was selected to his first Pro Bowl in 2018 as a special teamer. His 2018 Pro Bowl berth was the only one that Matthew Slater did not get voted to from 2011-2021.
- Started all 16 games at safety in 2020 for the Patriots and led the team in tackles with a career-high 107.



#### ASK AND JAHLANI RECEIVED

LB Jahlani Tavai starred in high school as a nose guard. He was undersized and did not attract the attention of many colleges. But after finding out one of the English teachers at his high school was the son of then-Hawaii coach Norm Chow, he reached out to the teacher, Cameron Chow, and asked if Cameron could tell his dad to scout his tape. Cameron followed up and passed along Jahlani's tape to his dad, and the very next day Jahlani had a scholarship offer. According to Jahlani, his football career would have been over after high school if it wasn't for this connection.



#### WHAT TO LOOK FOR IN 2023

• LB Josh Uche had a career-high 11½ sacks in 2022 and can become the fifth Patriots player with back-to-back 10-plus sack totals, joining Matthew Judon (15½ in 2022 and 12½ in 2021), Garin Veris (10 in 1985 and 11 in 1986), Andre Tippett (18½ in 1984 and 16½ in 1985) and Tony McGee (12 in 1977, 11½ in 1978 and 10½ in 1979). Uche can join Tippett (3), Tony McGee (3), Garin Veris (2), Chandler Jones (2) and Judon (2) as the only Patriots to register more than one double-digit sack total.

#### LB JOSH UCHE WITH CAREER-HIGH 11 1/2 SACKS

Uche finished with a career-high 11½ sacks in 2022.

#### MOST SACKS UNDER BELICHICK WITH THE PATRIOTS

<u>Player</u>	Sacks
Matthew Judon (2022)	151/2
Matthew Judon (2021)	<b>12</b> ½
Chandler Jones (2015)	<b>12</b> ½
Mike Vrabel (2007)	<b>12</b> ½
Josh Uche (2022)	111/2
Chandler Jones (2013)	111/2

#### **CAREER-HIGH THREE SACKS**

Uche registered a career-high three sacks after dropping Indianapolis QB Sam Ehlinger (11/6/22) for a 2-yard loss and an 8-yard loss in the second quarter and a 1-yard sack in the third quarter. He has three career games with at least two sacks. He had his first two-sack game after registering two fourth quarter sacks at the New York Jets on Sept. 19, 2021, and also had two sacks vs. Buffalo on Dec. 1, 2022.

#### **UCHE HAD TWO 3-SACK GAMES IN 2022**

 Uche had his second 3-sack game of the 2022 season at Arizona on Dec. 12. He was named AFC Defensive Player of the Week for his efforts. Uche also had three sacks at the New York Jets on Oct. 30. Andre Tippett (3 in 1985 and 3 in 1987) and Mike Vrabel (2 in 2007) are the only Patriots players with multiple 3-sack games in a season.

#### **UCHE FOLLOWED A 2-SACK GAME WITH 3 SACKS**

 Uche had two sacks vs. Buffalo on Dec. 1, 2022, and followed that game with three sacks against Arizona (12/12/22). He is the first Patriots player since Trey Flowers in 2016 to have back-to-back games with at least two sacks. Flowers had two sacks at Buffalo (10/30) followed by two sacks vs. Seattle (11/13).



#### SECOND TIME TEAM CAPTAIN


 Deatrich Wise Jr. has been named a team captain for the last two seasons.

#### DEATRICH WISE JR. RECORDS THREE SACKS VS. BALTIMORE

- Wise had his first career three-sack game after a 3-yard sack in the first quarter, an 8-yard sack and a 1-yard sack in the second quarter vs. Baltimore on Sept. 25, 2022. His previous best was 1½ sacks, which he accomplished three times vs. Buffalo (12/24/17), vs. Houston (9/9/18) and vs. Cleveland (11/14/21).
- Wise is the fifth Patriots player to register three sacks in a half. DL Henry Thomas had three sacks in the first half at St. Louis on Dec. 13, 1998. LB Tully Banta-Cain had three sacks in the second half at Buffalo on Dec. 20, 2009, DL Jarvis Green had three sacks in the second half at Cincinnati on Oct. 1, 2006, and Josh Uche at Arizona on Dec. 12, 2022.

#### 2022 RON BURTON COMMUNITY SERVICE AWARD WINNER

• Wise was honored with the 2022 Ron Burton Community Service Award at the Patriots Premiere last September for his dedication to serving his community. After receiving the award, Wise said, "You don't go out in the community for the gratification. You just do it because it's in your heart to do. It's an honor to win an award of this prestige and to be in the same group as everybody who's won that before and have my name with the Burton family."







#### FROM WALK-ON TO ALL-AMERICAN

Bryce Baringer had an unconventional path to the NFL. He began his collegiate career by earning a walk-on spot at Illinois in 2018 as a true freshman, but due to being buried on the depth chart and the cost of out-of-state tuition, he transferred home to Michigan State as a regular student. Outside of a four-game stint on the Michigan State team due to injuries on the roster, Baringer did not have a walk-on spot available to him in 2019. After a year serving as the team's photographer to maintain access to the facilities to train, Baringer attended an open tryout with a new coaching staff at the Spartans and made the team, establishing himself as the Spartans top punter in 2020 and going on to have record-breaking seasons in 2021 and 2022. In 2022, he was named the Big 10 Punter of the Year and a consensus All-American by all five major associations.



#### **WHAT TO LOOK FOR IN 2023**

- DB Marcus Jones scored on a 48-yard touchdown reception vs. Buffalo on Dec. 1, 2022. If he scores on offense in 2023, he will join LB Mike Vrabel (8 touchdown receptions) as the only defensive player with more than one touchdown on offense in team history. Vrabel also has the most offensive touchdowns by an NFL defensive player with 10 in the regular season.
- Jones returned a punt 84 yards for a touchdown vs. the New York Jets on Nov. 20, 2022. If he returns a kickoff for a touchdown in 2023, he will become the first New England player to return a punt and a kickoff for a touchdown. He returned 27 kickoffs for 645 yards as a rookie.
- If Jones returns a punt for a touchdown in 2023, he will join Julian Edelman (4), Troy Brown (3), Irving Fryar (3) and Mike Haynes (2) as the only Patriots players with more than one punt returned for a touchdown.
- Jones handled kickoff and punt return duties as a rookie in 2022. He
  will look to become the first Patriots player to ever return a kickoff for
  a touchdown and punt for a touchdown in the same season and the
  first NFL player to accomplish the feat since 2019 when Jamal Agnew
  did so for Detroit
- Jones scored on offense, defense and special teams in 2022. He is
  the only player to score in all three phases in a single season since
  1970. He is one of ten players to score on offense, defense and special teams during their NFL career.

# TEN NFL PLAYERS TO SCORE ON OFFENSE, DEFENSE AND SPECIAL TEAMS IN THEIR CAREER

#### **PLAYERS**

Deion Sanders George Martin Nolan Cromwell Terence Newman Bobby Humphery William White Mike Fuller Marcus Jones

Chris Moore Dale Carter

#### JONES NAMED FIRST-TEAM ALL-PRO

 Jones, who won the 2021 Paul Hornung Award as the nation's most versatile player after returning two punts and two kickoff returns for a touchdown in college in 2021, finished second in the NFL with a 12.5yard punt return average, second in total return yards with 1,007 and seventh in kickoff return average with a 23.9 average. He was named to the Associated Press All-Pro First Team as a punt returner, the first Patriots rookie to be named All-Pro First Team

# HIGHEST PUNT RETURN AVERAGE (MINIMUM OF 20 RETURNS)

<u>Player</u>	Punt Return	<u>Average</u>
Kalif Raymor	nd	13.2
Marcus Jone	es	12.5
DeAndre Ca	rter	11.7

#### MOST TOTAL RETURN YARDS IN THE NFL

Player	Total Return	Yards
Keisean Nixon		1,149
Marcus Jones		1,007
Ray-Ray McClo	ud III	955

# HIGHEST KICKOFF RETURN AVERAGE (MINIMUM OF 23 RETURNS)

<u>Player</u>	KICKOTT RE	<u>eturn Average</u>
Dallas Flo	wers	31.1
Keisean N	Nixon	28.8
Velus Jon	ies Jr.	27.6
Justin Jac	ckson	26.7
Kene Nwa	angwu	26.3
Jerome F	ord	24.1
Marcus J	ones	23.9

#### JONES SCORES ON OFFENSE, DEFENSE AND SPECIAL TEAMS

Jones returned a third quarter interception 69 yards for a touchdown vs. Cincinnati on Dec. 24, 2022. He scored on a punt return for a touchdown, a touchdown reception and an interception returned for a touchdown to become the fourth player in NFL history to do so in a season, joining Frank Bacon (1920), Bill Dudley (1947) and Tommy Harmon (1947). Jones returned a punt 84 yards for a touchdown vs. the New York Jets on Nov. 20 and scored on a 48-yard touchdown pass vs. Buffalo on Dec. 1 in addition to the pick-6 against the Bengals. The only other player in the Super Bowl era to score a 40-plus touchdown in each of those ways in their entire career is Deion Sanders



#### FIRST DB TO CATCH A TD ON OFFENSE SINCE 2000

Jones, who made his first career start on defense vs. Buffalo on Dec. 1, 2022, also lined up on offense and scored on a 48-yard touchdown pass from QB Mac Jones on his first play from scrimmage in the first quarter. Jones became the first defensive back to record a touchdown reception on offense since 2000 when S Marcus Coleman of the New York Jets caught a 45-yard touchdown pass from QB Vinny Testaverde against Buffalo on Sept. 17, 2000. Jones caught 15 passes for 137 yards with one receiving touchdown during his college career. He scored on a 47-yard touchdown pass vs. Navy on Sept. 25, 2021. Jones joins LB Mike Vrabel (six 1-yard touchdowns and four 2-yard touchdowns from Tom Brady), LB Elandon Roberts (38-yard touchdown pass from Brady vs. Miami on Dec. 29, 2019) and LB/DE John Tanner (2-yard as the only pass from QB Jim Plunkett on Nov. 24, 1974 at Baltimore) as the only New England defensive players to catch touchdowns.

#### FIRST PAT TO CATCH A TD ON FIRST RECEPTION SINCE 2019

Jones is the first Patriots player to catch a touchdown on his first reception since LB Elandon Roberts caught a 38-yard touchdown pass in the third quarter vs Miami on Dec. 29, 2019. Jones's 48-yard touchdown on his first offensive play is the longest by a Patriots player on his first play since WR Stephen Starring caught a 73-yard touchdown pass from Steve Grogan on his first offensive play vs. Baltimore on Sept. 4, 1983.

#### 9TH PATRIOT TO SCORE ON FIRST CAREER RECEPTION

 Since 1990, DB Marcus Jones is the ninth Patriots player with a touchdown reception on his first NFL reception.

DB Marcus Jones, vs. Buffalo, Dec. 1, 2022 – 48-yd TD reception LB Elandon Roberts, vs. Miami, Dec. 29, 2019 – 38-yd TD reception TE Matt Lengel, vs. NY Jets, Dec. 24, 2016 – 18-yd TD reception WR Aaron Dobson, vs. NY Jets, Sept. 12, 2013 – 39-yd TD reception TE Rob Gronkowski, vs. Cincinnati, Sept. 12 2010 – 1-yd TD reception OL Tom Ashworth, vs. Tampa Bay, Dec. 17, 2005 – 1-yd TD reception LB Mike Vrabel, at San Diego, Sept. 29, 2002 – 1-yd TD reception TE Lovett Purnell, vs. N.Y. Jets, Sept. 14, 1997 – 10-yd TD reception TE Mike Bartrum, at Baltimore, Oct. 6, 1996 – 1-yd reception

#### JONES MAKES FIRST NFL START

Jones made his first NFL start as a defensive back in a nickel defensive alignment vs. Buffalo on Dec. 1, 2022. He finished the game with one pass defensed. He also had one special teams tackle.

#### JONES RETURNS PUNT 84 YARDS FOR A TOUCHDOWN

Jones returned a fourth quarter punt 84 yards for a touchdown vs. the New York Jets on Nov. 20, 2022 with five seconds to play. It is tied with Julian Edelman (84-yard touchdown return vs. Denver on Nov. 2, 2014) for the fifth-longest punt return in team history. Jones was the first player with a punt return for a touchdown in 2022. Jones' punt return for a touchdown is the first for the Patriots since Gunner Olszewski's 70-yard return at the LA Chargers on Dec. 6, 2020.

#### LAST MINUTE GAME WINNER

Jones is the sixth player in the NFL to record a game-winning punt-return for a touchdown in the final two minutes of regulation or in overtime since 1970, joining Patrick Peterson (Nov. 6, 2011), DeSean Jackson (Dec. 19, 2010), Brian Westbrook (Oct. 19, 2003), Tamarick Vanover (Oct 9, 1995) and Walter Stanley (Nov. 27, 1986).

 Jones' punt return for a touchdown with five seconds remaining vs. the New York Jets (11/20) marked the second-latest game-winning punt return for a touchdown in regulation since 1970, trailing only DeSean Jackson (no time remaining on Dec. 19, 2010) who returned a punt 65-yards for a touchdown in Philadelphia's win at the New York Giants.

#### JONES' 84-YARD PUNT RETURN IS SECOND LONGEST GO-AHEAD TD IN 4TH QUARTER IN TEAM HISTORY

 Jones' 84-yard punt return for a touchdown is the second longest goahead 4th quarter touchdown in team history. The only longer return was the 91-yard missed field goal return for a touchdown by Ron Burton at Denver on Nov. 11. 1962.

#### **WEEK 11 AFC SPECIAL TEAMS PLAYER OF THE WEEK**

Jones was named AFC Special Teams Player of the Week by the National Football League for his performance in the Patriots 10-3 victory over the New York Jets in Week 11.

#### JONES JOINS DEION SANDERS AS TRIPLE-THREAT

 Jones registered his first career interception in the third quarter at Arizona on Dec. 12, 2022. He had a 48-yard touchdown reception vs. Buffalo (12/1/22) and returned a punt 84 yards for a touchdown vs. the New York Jets (11/20/22). The only other NFL player with a receiving touchdown, a punt or kick returned for a touchdown and an interception in the same season is Deion Sanders in 1992.



#### SCHOOLER - SPECIAL TEAMS ACE

 Brenden Schooler recovered his second fumble on the punt return team when he recovered a muffed punt return by WR Chester Rogers in the fourth quarter at Cleveland (10/16/22). Schooler also recovered a muffed punt at Pittsburgh (9/18/22). Schooler had a team-leading 14 special teams tackles in 2022, including 11 solo special teams tackles.

#### SCHOOLER RECORDS 1ST CAREER BLOCKED FIELD GOAL

Schooler blocked a 49-yard field goal attempt in the third quarter vs. Miami on Sept. 17, 2023 for his first career field goal block. It was the Patriots first blocked field goal attempt since DB Cody Davis blocked a 58-yard attempt at the LA Chargers on Dec. 6, 2020 that was returned 44 yards for a touchdown by S Devin McCourty. In 2022, the Patriots had one blocked kick when DB Jonathan Jones blocked a punt vs. Indianapolis on Nov. 6, 2022.





#### **WHAT TO LOOK FOR IN 2023**

- Matthew Slater has earned an NFL record 10 special teams Pro Bowl invitations and will look to add to that in 2023. His 10 Pro Bowl berths with the Patriots are second to the 14 by Tom Brady.
- Slater entered his 16th consecutive season with the Patriots in 2023, tied with Steve Grogan, behind only the 20 by Tom Brady.
- Slater has played in 230 regular season games, behind the 285 by Tom Brady.
- Slater enters the 2023 season having played in 25 postseason games, tied for the ninth-most postseason games played in NFL history.
- Slater has recorded 10 or more special tackles in an NFL-leading 11 seasons since 2000

#### **2022 ACCOMPLISHMENTS**

 Slater recorded 13 special teams tackles in 2022 for his 11th season with double-digit special teams tackles.

### MOST SEASONS WITH 10 OR MORE SPECIAL TEAMS TACKLES SINCE 2000

	IAGINEES SIIVEE E	.000
Player	Seasons with 10 Specia	l Teams Tackles
Matthew SI	ater	11
Larry Izzo		9
Nick Bellore	e	8
Justin Beth	el	8
Garv Stills		8

#### **NOTEWORTHY**

- Slater earned his 10th Pro Bowl invitation in 2021, extending his NFL record for most Pro Bowl selections as a special teamer. Slater has the second-most Pro Bowl selections as a Patriot with 10. Tom Brady holds the franchise record with 14. Slater is one of two active players to be selected to 10 Pro Bowls, joining Aaron Rodgers (10).
- Slater is in his 16th consecutive season in 2023, tied with Steve Grogan for second, behind only the 20 by Tom Brady.
- Slater has played in 114 games at Gillette Stadium, the second-most games played at Gillette as a member of the Patriots, behind Tom Brady (134).
- Slater has played in 25 postseason games, tied for the ninth-most postseason games played in NFL history.

#### REGARDED HIGHLY BY HEAD COACH BILL BELICHICK

• ESPN Patriots beat writer Mike Reiss reported Bill Belichick complimenting Slater on being one of the best on special teams. "[He] will go up there, in the kicking game, with [Tom] Brady on offense and [Lawrence] Taylor on defense. So I feel very, very fortunate to have the opportunity to coach all the players, but I'd say those three in particular."

#### SLATER RANKS SECOND IN GAMES PLAYED

 Slater has played in 231 games with New England). He is one of six Patriots players to reach 200 regular season games.

#### MOST REGULAR SEASON GAMES PLAYED

285	Tom Brady
231	Matthew Slater
212	Bruce Armstrong
206	Julius Adams
205	Devin McCourty
204	Stephen Gostkowski

Slater is one of four Patriots players to play in 100 career regular season games at Gillette Stadium.

### MOST REGULAR SEASON GILLETTE STADIUM GAMES PLAYED FOR THE PATRIOTS

134	Tom Brady
114	Matthew Slater
102	Devin McCourty
102	Stephen Gostkowski

#### LIKE FATHER LIKE SON

Slater is one of 10 sons of Hall of Fame members to be drafted in NFL history.

# HALL OF FAME FATHERS WITH SONS DRAFTED IN THE NFL

Jackie Slater (class of 2001) - son, Matthew Slater (NE)

Bobby Bell (class of 1983) — son, Bobby Bell (NYJ)
Tony Dorsett (class of 1994) — son, Anthony Dorsett (HOU)
Bob Griese (class of 1990) — son, Brian Griese (DEN)
Russ Grimm (class of 2010) — son, Cody Grimm (TB)
Howie Long (class of 2000) — sons Chris Long (STL) and Kyle Long (CHI)
Bruce Matthews (class of 2007) — son, Jake Matthews (ATL)

Don Shula (class of 1997) – son, Mike Shula (TB) Kellen Winslow (class of 1995) – son, Kellen Winslow (CLE)

#### **ELECTED TEAM LEADER**

- Slater has been named to 10 Pro Bowls for his special teams work, but perhaps more revealing of his value to New England is the fact that he was elected a captain by his teammates for the 13th straight season in 2023.
- He shared what it means to be a captain in a story published by The Boston Globe. "You have to be able to put others before yourself. Being a captain and leadership is about serving, and to me, that means a great deal of sacrifice putting aside personal agendas for the greater common goal. Leadership is equated with sacrifice. I think you have to be willing to do whatever it takes for the unit to succeed. I think you need to lead by example. A lot of times, it's about what you do, not what you say."

#### **PRO BOWL RECORD**

Slater has earned 10 Pro Bowl invitations (2011-17, 19-21) as a special teams player. Steve Tasker (1987, 90-95) has the second-most with seven Pro Bowl selections. Slater is also the only special teams player to earn seven consecutive Pro Bowls, which he did from 2011-17.



#### **ALL-STAR COMBINATION**

 Slater was voted to the Pro Bowl for seven straight seasons from 2011-17 and three more from 2019-21. Those 10 selections are three more than the seven that his father earned with the L.A. Rams. The Slater family's 17 combined Pro Bowls are the second-most among father-son contingents to have been voted to at least one Pro Bowl each.

#### MOST FATHER AND SON PRO BOWL SELECTIONS

Players	Pro Bowls
Archie (2), Peyton (14) and Eli Manning (4)	20
Jackie (7) and Matthew Slater (10)	17

#### **SLATER'S EMERGENCE WAS SPECIAL**

• Bill Belichick acknowledged Matthew Slater's role as a gunner on special teams: "Matt is one of the best in the league," Belichick said. "Any time the punt return team has to double somebody, that makes it one less guy they can use somewhere else in the return. He almost always draws two guys out there unless they're in an eight-man rush. Most of the time, there's two guys out there — fourth-and-short, where they're trying to protect the box — but he draws a lot of double teams, and deservedly so. He does an outstanding job of covering punts."

#### **SLATER'S SCORE**

 During a 2007 game against Arizona State, UCLA's Matthew Slater returned a kickoff 89 yards for the final touchdown of his collegiate career. In the Patriots 16-10 win over Buffalo on Sept. 29, 2019, DB J.C. Jackson blocked a punt, which Slater returned 11 yards for his first NFL touchdown, 12 seasons after his last touchdown.

#### SLATER IS THE PATRIOTS ALL-TIME SPECIAL TEAMS LEADER

Slater is the team's all-time leader in special teams tackles with 174.
 Since 1994, Slater is third among all NFL players, behind only Larry Izzo (205) and Keith Burns (197).

#### MOST REGULAR SEASON SPECIAL TEAMS TACKLES

LAIL DEAGGI	OI LOIAL I LAINI
174	Matthew Slate
143	Larry Izzo
91	Nate Ebner

#### SLATER EXTENDS HIS SPECIAL TEAMS LEAD

Slater added two special teams tackles in the 2021 postseason and now has 23 total postseason special teams tackles, the most postseason special teams tackles since the statistic was tracked beginning in 1994.

### PATRIOTS ALL-TIME LEADING POSTSEASON SPECIAL TEAMS TACKLES

<u>Player</u>	Special Teams Tackles
	23
Larry Izzo	17
Eric Alexander	13
Matt Chatham	13
Je'Rod Cherry	12

#### MOST POSTSEASON SPECIAL TEAMS TACKLES IN NFL HISTORY (SINCE 1994)

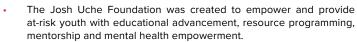
<u>Player</u>	Special Teams Tackles
	23
Larry Izzo	21
Brendon Ayanbadejo	16
Mark Pike	16





# PATRIOTS PLAYER FOUNDATION WORK





- Josh plans to start an annual football camp that incorporates yoga and athletic mobility to show young athletes that there's more to physical fitness than just lifting weights and running fast.
- On top of the introduction of the football camps, Josh Uche is currently in the process of developing a mental health app for athletes.



- Wise Up & Co. is a foundation started by Patriots defensive lineman Deatrich Wise Jr. and his brothers, Daniel and Solomon Wise. The brothers started the foundation to leverage their name off the field with the aim to have a positive impact on the community.
- Deatrich has been a community pillar by supporting organizations that share the same mission, to assist youth, fight hunger, and celebrate individuality. He has been involved with Big Brothers, Big Sisters and on a yearly basis, runs a Thanksgiving and Christmas drive to support those in the local Massachusetts community.
- To support the Wise Up & Co. Foundation or to find out more, scan the QR code.



The Chauxdown Foundation empowers at-risk youth through fitness, literacy and educational programming. The foundation has helped serve and impact over 2,000 youth in the Miami, Fla. and Plaquemine, Louisiana communities. Chauxdown has impacted the community in a variety of ways, from giving children toys to play with, to making sure they have the proper school supplies to receive proper education at school.



- The Lawrence Guy Family Foundation is a 501c(3) organization that provides resources and opportunities for financially disadvantaged families. Lawrence and his wife, Andrea Guy, established the foundation in 2019 with the goal to inspire and help families to achieve their full potential.
- The Guy family hosted their 11th annual "Guy Family Thanksgiving Giveaway" event at Orchard Gardens Boys & Girls Club of Boston on Tuesday, November 16, 2021. The foundation partnered with Roche Bros. Supermarkets to provide 150 families in need with groceries for their Thanksgiving meals. Each family received a turkey, fresh vegetables, sides, and fixings.
- On Tuesday, November 23, 2021, Lawrence & Andrea Guy donated 400 turkeys and Thanksgiving dinners to the students and families of the Martin Luther King School in Dorchester, Mass.

# PATRIOTS PLAYER FOUNDATION WORK



The mission of the Jonathan Jones Next Step Foundation, Inc. is to educate youth on practical life application, to encourage professional development and to empower them through education and mentorship. Established in 2019, the idea was born from Jones' love and recognition for developing youth; whether it is by way of football camps, meal distributions or fundraisers, and to pour back into them. However, he was no stranger to volunteerism; growing up, he would volunteer in the community at a local soup kitchen and became a change agent at a young age. He knew that when he became a professional football player, he would then have the vehicle and platform to give back on a larger scale.



- The Slater Family Foundation was established in 2020 by Matthew Slater and his wife Dr. Shahrzad Slater. The Foundation aims at empowering individuals, churches, schools, and community groups in all aspects of health and well-being including: spiritual, relational, medical, educational, economical, environmental and to the Glory of God.
- In addition to the Foundation, Matthew and Shahrzad have over the years supported a range of non-profit organizations including; International Justice Mission, Compassion International, Ron Burton Training Village, World Vision, the ELISHA Project, Barnabas Fund, Voice of the Martyrs and Open Doors.
- In addition to building a foundation of their own, the Slaters hope to continue to work alongside non-profits, bringing attention to multiple causes and organizations.



- The mission of TB77 Cares is To change lives of under privileged youth by providing effective means and tools that will advance their opportunities and inspire hope.
- During the offseason, Trent visited the Old Colony YMCA for their final Digital Design Class put on in partnership with Ticker and Create. TB77 Cares sponsored the event where students learned how to use the game development platform, The Unreal Engine, to design their own 2D and 3D games.
- Over 450 kids in the Auburn City Schools District face food insecurity
  in the summer months. Trent was asked by his former professor at
  Florida if he wanted to be part of the event run by the Auburn College
  of Human Sciences. Trent agreed to match dollar for dollar of all donations to the Summer Sustenance Project that helped kids get their
  proper nutrition. Kids were able to pick up a week's worth of food and
  snacks each week throughout the summer.

#### **CONSECUTIVE SEASONS AT .500**

The Patriots have 35 seasons in which the team has finished above .500 since the 1970 merger. New England also led the NFL with 19 consecutive winning seasons (2001-19).

#### MOST CONSECUTIVE SEASONS AT .500 OR BETTER

Team	Seasons	Consecutive Seasons
Dallas	1965-85	21
New England	2001-19	19
Pittsburgh	2004-22	19
Cleveland	1957-73	17

#### STRONG IN THE SECOND HALF

Since 2001, the Patriots have done a remarkable job of finishing the season strong, compiling an NFL-best 122-47 (.722) record in games on or after Thanksgiving.

#### PATRIOTS BEFORE AND AFTER THANKSGIVING SINCE 2001

Season	<b>Pre-Thanksgiving</b>	Post-Thanksgiving	Overall
2001	5-5 (.500)	9-0 (1.000)	14-5*
2002	6-5 (.545)	3-2 (.600)^	9-7
2003	9-2 (.818)	8-0 (1.000)	17-2*
2004	9-1 (.900)	8-1 (.889)	17-2*
2005	6-4 (.600)	5-3 (.625)	11-7*
2006	7-3 (.700)	7-2 (.778)	14-5*
2007	10-0 (1.000)	8-1 (.889)	18-1*
2008	7-4 (.636)	4-1 (.800)	11-5
2009	7-3 (.700)	3-4 (.429)	10-7*
2010	8-2 (.800)	6-1 (.857)^	14-3*
2011	7-3 (.700)	8-1 (.889)	15-4*
2012	7-3 (.700)	6-2 (.750)^	13-5*
2013	8-3 (.727)	5-2 (.714)	13-5*
2014	9-2 (.818)	6-2 (.750)	15-4*
2015	10-0 (1.000)	3-5 (.375)	13-5*
2016	8-2 (.800)	9-0 (1.000)	17-2*
2017	8-2 (.800)	7-2 (.778)	15-4*
2018	7-3 (.700)	7-2 (.778)	14-5*
2019	10-1 (.909)	2-4 (.333)	12-5*
2020	4-6 (.400)	3-3 (.500)	7-9
2021	7-4 (.636)	3-4 (.429)	10-8
2022	6-4 (.600)	2-5 (.286)^	8-9
Totals	165-62 (.727)	122-47 (.722)	287-109

<sup>\*-</sup>Includes playoffs ^Includes games played on Thanksgiving

# BEST RECORDS ON OR AFTER THANKSGIVING SINCE 2001 (INCLUDING PLAYOFFS)

Team	W	L	T	Pct.
New England	122	47	0	.722
Pittsburgh	101	55	0	.647
Green Bay	100	56	0	.641
Philadelphia	94	63	0	.599
Seattle	91	66	0	.580

#### **FORCING THE ISSUE**

The Patriots lead the NFL with a plus-236 turnover margin since 1994.

#### **NFL TURNOVER MARGIN SINCE 1994**

New England+236	,
Kansas City+158	
Green Bay+130	,

#### **SHARP AT GILLETTE**

The Patriots not only have the second-best home record at their home stadium in the NFL since 1970, but the club also owns three 20-plus home win streaks in Gillette Stadium history: a 20-game regular season win streak from 2008-11 and two 21-game win streaks that includes the playoffs.

# Gillette STADIUM

# HIGHEST HOME WINNING PERCENTAGE SINCE 1970 (MINIMUM 25 GAMES)

Team	Stadium	W-L-T	Win Pct.
Miami	Orange Bowl	101-22-1	.819
New England	Gillette Stadium	135-38-0	.780
Minnesota	Metropolitan Stadium	64-23-1	.733
Pittsburgh	Three Rivers Stadium	169-67-0	.716
Denver	Mile High Stadium	167-66-4	.715

# LONGEST HOME WINNING STREAK/PATRIOTS HISTORY (REGULAR SEASON ONLY)

Streak	First Win	Last Win
20	Dec. 21, 2008	Oct. 16, 2011
18	Oct. 22, 2017	Nov. 24, 2019
18	Dec. 29, 2002	Sept. 8, 2005
16	Dec. 30, 2012	Dec. 28, 2014
12	Nov. 26, 2006	Sept. 7, 2008
10	Sept. 18, 1976	Oct. 30. 1977

# LONGEST HOME WINNING STREAK/NFL HISTORY (REGULAR SEASON)

Streak	Team
27	Miami (1971-74)
25	Green Bay (1995-98)
24	Denver (1996-98)
20	New England (2008-11)
20	Green Bay (1928-32)

# LONGEST HOME WINNING STREAK/PATRIOTS HISTORY (REGULAR SEASON AND POSTSEASON)

Streak	First Win	Last Win
21	Oct. 22, 2017	Nov. 24, 2019
21	Dec. 29, 2002	Sept. 8, 2005

# LONGEST HOME WINNING STREAK/NFL HISTORY (REGULAR SEASON AND POSTSEASON)

Streak	Team
31	Miami (1971-74)
29	Green Bay (1995-98)
21	New England (2017-19)
21	New England (2002-05)
20	Green Bay (1929-32)

#### **TOP OFFENSE**

The Patriots finished in the top-10 in offense for seven straight seasons (2007-13), third behind the San Francisco 49ers with 15 (1982-96) and the 11 straight by New Orleans (2006-16).

#### **TOP-10 OFFENSE**

Since the 1970 merger, the Patriots offense has finished with a top-10 ranking 23 times, including 13 times under Bill Belichick.

#### **TOP-10 OFFENSE UNDER BILL BELICHICK**

Year	Rank	Yards per Game
2018	5	393.4
2017	1	394.2
2016	4	386.3
2015	6	374.4
2013	7	384.5
2012	1	427.9
2011	2	428.0
2010	8	363.8
2009	3	397.3
2008	5	365.4
2007	1	411.3
2005	7	352.0
2004	7	411.3

#### **BEND DON'T BREAK**

The Patriots finished first in the NFL in total defense for the first time in team history in 2019 and first in points allowed for the third time in team history.

#### PATRIOTS DEFENSIVE RANKINGS SINCE 2000

Year	Avg. Points Allowed	Avg. Yds Allowed
2022	20.4.(11)	322.0(8)
2021	17.8 (2)	310.8 (4)
	22.1 (7)	
	14.0 (1)	
2018	20.3 (7)	359.1 (21)
2017	18.5 (5)	366.0 (29)
2016	15.6 (1)	326.4 (8)
	19.7 (ÌÓ)	
2014	19.5 (8)	344.1 (13)
2013	21.1 (10)	373.1 (26)
2012	20.7 (9t)	373.3 (25)
2011	21.4 (15)	411.1 (31)
	19.6 (8)	
	17.8 (5)	
	19.3 (8)	
2007	17.1 (4)	288.3 (4)
2006	14.8 (2)	294.4 (6)
2005	21.1 (17)	330.2 (26)
2004	16.3 (2t)	310.6 (9)
2003	14.9 (1)	291.6 (7)
	21.6 (ÌŹ)	
	17.0 (6)	
	21.1 (Ì7)	

#### HISTORIC SCORING CLIP

The Patriots had a historic scoring output over a three-game span in October and November 2014. New England tied a team record by scoring 40 or more points in three consecutive games from Oct. 26 to Nov. 16. The Patriots also scored 40 or more in three straight games in 2007. The Patriots have scored 40 or more points 71 times in team history, including 44 times since Bill Belichick became head coach in 2000, and 28 times since 2010.

#### MOST CONSECUTIVE GAMES WITH 40+ POINTS IN PATRIOTS HISTORY

Gm	Year	Game 1	Game 2	Game 3
3	2014	10/26/14 (51-23 v. CHI)	11/02/14 (43-21 v. DEN)	11/16/14 (42-20 @ IND)
3	2007	10/14/07 (48-27 @ DAL)	10/21/07 (49-28 @ MIA)	10/28/07 (52-7 v. WAS)
2	1962	09/21/62 (41-16 v. DEN)	10/06/62 (43-14 @ NYT)	
2	2002	09/15/02 (44-7 @ NYJ)	09/22/02 (41-38 v. KC)	
2	2008	12/14/08 (49-26 @ OAK)	12/21/08 (47-7 v. ARZ)	
2	2010	11/25/10 (45-24 @ DET)	12/06/10 (45-3 v. NYJ)	
2	2012	11/18/12 (59-24 v. IND)	11/22/12 (49-19 @ NYJ)	
2	2015	09/20/15 (40-32 @ BUF)	09/27/15 (51-17 vs. JACK)	

#### **SCORING FLURRY**

The Patriots scored three touchdowns in a 57-second span during the final two minutes of the first half against Chicago on Oct. 26, 2014, turning a 17-7 lead into a 38-7 cushion. It was the fastest three-touchdown flurry in the NFL since the Patriots had three touchdowns in 52 seconds against the New York Jets on Nov. 22, 2012. The Patriots are one of three teams to score three touchdowns in under a minute since the 1970 merger, and are the only team to have achieved the feat twice.

#### NFL TEAMS TO SCORE THREE TDS IN LESS THAN ONE MINUTE

Team	Opponent	Date	
New England	Chicago	10/26/14	
New England	N.Y. Jets	11/22/12	
Seattle	Minnesota	09/29/02	
Atlanta	Carolina	10/04/98	

#### **COMEBACKS FOR THE AGES**

The Patriots have staged two historic come-from-behind victories over the past several seasons:

Bill Belichick coached the Patriots back from a 25-point deficit to win Super Bowl LI. A comeback of that magnitude is extremely rare. There had been 2,656 games in which a team led by 25 points or more in NFL history, including the postseason. Teams leading by 25 had recorded 2,647 wins, seven losses and two ties, a winning percentage of .997.

New England came back from a 24-point deficit to defeat the Broncos, 34-31, in overtime in a Sunday Night Football matchup on Nov. 24, 2013, marking the largest regular season comeback win in team history, after trailing 24-0 at halftime.

New England's previous best comeback win was from a 23-0 deficit to win, 38-23, vs. Seattle (09/16/84). The Patriots also came back from 22 points down to win at the New York Giants, 23-22 (12/21/96). The Patriots have come from 21 points down to win four times, most recently vs. Buffalo (01/01/12).

The Patriots Football Network (PFN) is the full portfolio of media offerings from the six-time Super Bowl Champion New England Patriots. PFN provides Patriots content produced both in-house and with media partners spanning print, television, radio and the Internet.

#### **PATRIOTS ALL ACCESS**

The Emmy Award-winning "Patriots All-Access" airs weekly throughout the season on WBZ-TV Channel 4 in Boston and regional affiliates throughout New England. "Patriots All-Access" features exclusive behind-the-scenes access and in-depth weekly features on Patriots players and personnel. Hosted by WBZ's Steve Burton, the show features weekly sit-downs with Bill Belichick, including the popular "Belestrator" segment where the coach breaks down upcoming opponents with Scott Zolak. T "Patriots All-Access" airs Fridays from 7-8 p.m. on WBZ-TV and Sunday from 9-10 a.m. on myTV38 in Boston. Check local listings for airtime.

#### PATRIOTS THIS WEEK

Insider information. Passionate debate. Timely analysis. That's what "Patriots This Week" delivers. The show is hosted by Bob Socci and features former Patriots QB Scott Zolak and Levin Reid for this fast-paced, half-hour of football talk.

#### **PATRIOTS.COM**

#### **NEWS**

The team's official website offers all the Patriots news and transactions as well as exclusive video, audio, photos and features.

#### **VIDEO**

The Patriots offer video ready for any device with a screen. Live video includes every Bill Belichick and Mac Jones press conference, the Dunkin Pregame Show and the Postgame Show presented by Cyberseason, along with other events such as special episodes of Patriots All Access and the Patriots Hall of Fame induction ceremony. On demand video ranges from daily news updates, special features, player interviews, game highlights, podcasts and Patriots Cheerleaders. Video offerings also include exclusive content such as postgame locker room celebrations and the "Belichick Breakdown" where Coach gives his unique insight into opponents and plays.

#### **AUDIO**

Live, original radio shows and on demand podcasts produced from the studios at Gillette Stadium are available on Patriots.com, the Patriots app, and most of the popular podcast platforms. The lineup includes "Patriots Unfiltered," the team's flagship show featuring the content producers from Patriots.com. Other live shows include "Catch-22" with Evan Lazar and Alex Barth and "Patriots Playbook" with John Rooke. The Patriots podcast offerings include the above shows as well as "Pats From the Past", where Patriots Senior Editor, Paul Perillo and Senior Executive Producer Matt Smith, sit down for extended conversations with former Patriots. The show's long format and Perillo and Smith's combined 40-plus years of experience with the team make for great interviews with fan favorites over the decades. Additional audio and podcast content includes video conferences and conference calls, player interviews, Training Campcast, Patriots Prospect Reports and special live NFL Draft shows. Check Patriots.com for in-season and offseason schedules.

#### **PHOTOS**

The Patriots in-house photographers produce the largest selection of Patriots game action and behind-the-scenes photos in the world. Hundreds of player and cheerleader galleries will keep you clicking!

#### **PATRIOTS SOCIAL MEDIA**

Over 17 million people follow the Patriots on their various social media accounts where content is generated on a daily basis for each platform. The Patriots are active on multiple platforms including Facebook (NewEnglandPatriots), Twitter (@patriots), Instagram (@patriots), Snapchat ('patriots'), YouTube (patriots), TikTok (@patriots), LinkedIn and Pinterest (patriots).

#### PATRIOTS MONDAY ON WEEL

WEEI Sports Radio broadcasts Patriots Monday each week, offering fans unique insight and analysis from Bill Belichick and Patriots players. WEEI will broadcast Patriots Monday each Monday, kicking off with The Greg Hill Morning Show at 6 a.m., followed by Andy Gresh and Christian Fauria at 10 a.m. and Adam Jones and Meghan Ottolini from 2 to 6 p.m.

#### PATRIOTS FRIDAY ON WEEL

WEEI broadcasts Patriots Friday each week, offering fans a look ahead at the weekend's game, match ups and rivalries. Various Patriots players will be featured on air. WEEI will broadcast Patriots Fridays each week throughout the season.

#### 98.5 THE SPORTS HUB PATRIOTS RADIO NETWORK





#### FLAGSHIP STATION OF THE NEW ENGLAND PATRIOTS

98.5 The Sports Hub is the Patriots flagship station, broadcasting every Patriots game across its FM radio network and featuring broadcasting duo Bob Socci and Scott Zolak. Three hours prior to kickoff, during halftime and after the game, Marc Bertrand, Jim Murray and Chris Gasper will be serving up all the pregame news and notes, while Leroy Irvin joins Joe Murray for the postgame show, which includes live sound from the postgame press conferences.

98.5 FM

#### **FLAGSHIP STATION**

**Boston** 

WBZ-FM

MASSAC	HUSETTS		WP
WBZ-FM	Boston	98.5 FM	WS
WAQY	Springfield	102.1 FM	WS
WBEC	Pittsfield	1420 AM	W١
WPKZ	Fitchburg 1280	AM/105.3 FM	WL
WNAW	North Adams	1230 AM	NIW
WBSM	New Bedford	1420 AM	WT
WPVQ	Greenfield	95.3 FM	_
WSAR	Fall River	1480 AM	VE
WXTK	Hyannis	95.1 FM	
WMRC	Milford 103.1 FI	M/1490 AM	WC

Worcester 94.9 FM/580 AM

#### **MAINE**

WTAG

WBLM	Portland	102.9 FM
WEBB	Augusta	98.5 FM
WWMJ	Bangor	92.9 FM
WOZI	Presque Isle	101.9 FM

#### CONNECTICUT

WTIC	Hartford	1080 AM
WINY	Putnam	1350 AM
WGCH	Greenwich14	90AM/105.5FM

#### **NEW HAMPSHIRE**

WFNQ	Nashua		106.3	FΜ
WPKQ	North Conv	vay	103.7	FM
WSAK	Hampton		102.1	FM
WSHK	Portsmouth/I	Dover	105.3	FM
WNNH	Concord		99.1	FM
WLNH	Laconia		98.3	FM
WINQ	Keene		98.7	FΜ
WTSV	Claremont	94.3	, 94.5	FM/
			1230	ΑM

#### VERMONT

WCPV	Burlington	101.3 FM
WDEV	Waterbury550	AM/96.1 FM
WDVT	Rutland	94.5 FM
WINQ	Brattleboro	1490 AM

#### RHODE ISLAND

WPRO	Providence	630, 790 AM
WPRO	Providence	99.7 FM

#### **NEW YORK**

WHTK	Rochester	1280 AN