

## WEEK NINE | METLIFE STADIUM

MONDAY, NOVEMBER 6, 2023

ESPN | 8:15 P.M.

#### **TABLE OF CONTENTS**

#### **GAME INFO**

GAME NOTES	5
GAME PREVIEW	7
BY THE NUMBERS	8
MATCHUP HISTORY	9
PROBABLE STARTERS	10

#### **STAFF BIOS**

ROBERT WOOD JOHNSON	13
CHRISTOPHER W. JOHNSON	14
HYMIEELHAI	15
JOE DOUGLAS	16
ROBERT SALEH	
COACHING CAPSULES	

#### **PLAYER INFO**

PLAYER NOTES	32
JET TO KNOW	51

#### **STATS PACK**

SEASON STATISTICS	53
DEFENSIVE STATISTICS	
PLAYER PARTICIPATION	56
SEASON SUPERLATIVES	58
THE LAST TIME	

#### **ROSTER BREAKDOWN**

BUILDING THE JETS	63
HOMETOWN BREAKDOWN	64
ROSTERTRANSACTIONS	65
DEPTH CHART	68
ALPHA ROSTER	69
NUMERICAL ROSTER	70

## **COMMUNICATIONS CENTER**

To assist in covering the team, the Jets communications staff established the New York Jets Communications Center (<u>https://jets.1rmg.com/</u>).

A convenient, easy-to-use resource for media, the site will provide regularly updated access to:

- Media Schedules
- Press Releases
- Jets in the Community News
- Rosters & Pronunciations
- Player & Coach Bios
- New York Jets Media Information
- NFL Record & Fact Book
- Player/Coach Availability Video & Transcripts
- Statistics
- Game Releases
- Injury Reports

The Communications Center also serves as a gameday resource, where media can access flip cards, in-game stats as well as gamebooks, postgame notes and quotes.

#### **COMMUNICATIONS STAFF**

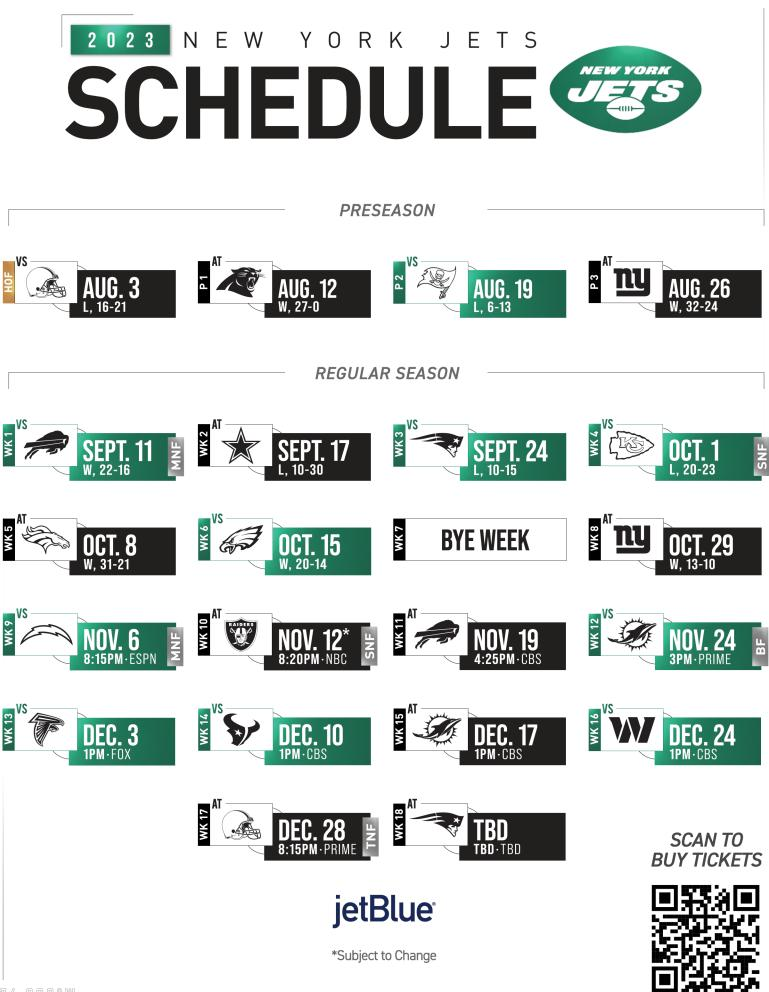












# **GAME INFORMATION**



#### 2023 NEW YORK JETS



Salute to Service is one of the NFL's primary causes that acts to honor, empower, and connect our nation's service members, veterans, and their families. Each year, the Jets champion this cause by working closely with organizations that support the military, promoting special service members and their families, visiting military bases, and coordinating special events to recognize service branches and their members. This season, the Jets are highlighting Salute to Service through several activations, recognitions, and events during the team's Week Nine game versus the Los Angeles Chargers.

To honor salute to Service and all military members, The New York Jets will have different activations around the stadium. At the Tailgate Zone Presented by USVI, there will be a Coast Guard Swift Boat, MQ-1 Drone, US Army E-Sport Gaming Trailer, Interactive games, EOD (Bomb Disposal Units), Air Force interactive tractor trailers, New Jersey Dept. of Veterans Affairs Bus, and booths from West Point and all six branches. To Kick off the game, over 150 Veterans, Gold Star Family Members, Blue Star Family Members, Scholarship Recipients and ROTC Cadets will participate in the unfurling of the American Flag during the National Anthem and Presentation of Colors. West Point Officers will also surprise a local high school senior with his letter of acceptance to the West Point Class of 2028. Additionally, there will be various military presentations throughout the game.

Enlistment Ceremony: Before player introductions, an oath of enlistment ceremony will take place in the end zone for 100 future members of the armed forces. At the completion of the oath of enlistments, which will be administered by Lieutenant General Jody Daniels, Commanding General, U.S. Army Reserve Command, over 825 members of the armed forces would have taken their oath of enlistment at MetLife Stadium.

The Armed Forces ROTC Scholarships: During the game, Lieutenant General Jody Daniels, the first ever women Chief of Army Reserve and Commanding General, U.S. Army Reserve Command will surprise unsuspecting students with Army, Navy, and Air Force with ROTC college scholarships worth a combined over \$1,000,000.00.

SOLDIERS 10 SIDELINES: The Jets will host service members, including active duty, retired and veterans from all military branches, for an in-person and virtual coaching certification seminar leading into the game. Attendees will participate in classroom and on field work in an effort to educate and empower them on how to become football coaches. **DARRELLE REVIS:** During a special halftime ceremony, New York Jets Legend **Darrelle Revis** will receive his **Hall of Fame Ring of Excellence** presented to him by **Pro Football Hall of Fame President Jim Porter.** This past August, the **Hall of Fame** welcomed **Revis** into the **Pro Football Hall of Fame Class of 2023.** 

There are three physical icons that represent an individual's enshrinement into the **Pro Football Hall of Fame**. Each **Hall of Famer** receives their Hall of Fame Gold Jacket on the eve of the enshrinement in Canton. The bronze bust is unveiled during the enshrinement ceremony held inside Pro Football Hall of Fame Field which is then placed permanently on display inside the Hall of Fame. The third symbol, the **Hall of Fame Ring of Excellence**, is presented to the Hall of Famer during a special presentation at his team's stadium.

A four-time first-team All-Pro from 2009-11 and 2014, cornerback Darrelle Revis entered the NFL as a first-round draft choice, by the Jets in the 2007 NFL Draft. During his 11year career, Revis appeared in 145 regular season games with 142 starts for the Jets from 2007-2012, and 2015-16. Revis made an immediate impact on the Jets as he earned a spot on the PFWA All-Rookie Team. He finished his career with 496 tackles, 29 interceptions for 466 yards and three touchdowns, 139 passes defensed, four forced fumbles and 12 fumble recoveries earning him seven Pro Bowl honors from 2008-2011 and 2013-15. He was also named to the NFL's All-Decade Team of the 2010s. A two-time Curtis Martin Team MVP, Revis finished the 2009 season with 31 passes defensed, the most in the NFL since 2000. In 2022, Revis was inducted into the Jets Ring of Honor.



## **GAME NOTES**

## HEADLINES

CONSECUTIVE SCORES: Over the Jets three-game winning streak, running back Breece Hall has scored a touchdown in each game. The second-year running back is now tied for the fifth-longest active streak in the NFL of games with a touchdown.

#### CONSEC. GAMES w/ TOUCHDOWN | TEAM GAME ACTIVE STREAKS

Team	No.
SF	14
MIN	4
JAX	4
MIA	4
Jets	3
CLV	3
LV	3
DEN	3
	SF MIN JAX MIA <b>Jets</b> CLV LV

Additionally, Hall has averaged a League-high 5.7 yards per carry this season, while owning two of the three longest rushes in the League this year.

PASSING DEFENSE: The Jets defense has not allowed a 300yard passer in 25 straight games (2021), the second-longest streak in the NFL (New Orleans - 29 games).

During the Week Eight victory at NYG (10/29), the Jets defense held the Giants to -9 net passing yards, tied for the fewest allowed in the NFL since 2000.

Additionally, the Jets have recorded a 42.2% pressure rate on quarterbacks this season, the second-best in the NFL.

#### PRESSURE RATE | 2023 SEASON

(according to Tru Media)		
Team	Press	Press Rate
Dallas Cowboys	113	46.7%
New York Jets	114	42.2%
Cleveland Browns	92	41.6%
Houston Texans	114	41.6%
San Fransisco 49ers	140	40.6%

Additionally, opposing guarterbacks have recorded a 78.1 passer rating when facing the Jets, the fourth-lowest allowed in the League this season.

TOP FIVE: Linebacker and team captain CJ Mosley has recorded five passes defensed this season, a top five total among linebackers in the NFL and the seventh time in his career he's recorded at least five for the season. Among those in the top five, his seven seasons are the best. This marks the first time in Mosley's career he has had five in the first seven games since his rookie season (2014).

In addition to his drops into coverage, Mosley has produced pressure at a top 10 rate among linebackers this season. His seven QB pressures on 24 pass rush snaps (29.2% pressure rate) is the 10th best among all linebackers with at least 20 pass rush snaps.

Additionally, Mosley has recorded 71 tackles this season, tied for the fifth-most in the NFL among linebackers through seven games.

## **GAME AT A GLANCE**

All-Time Record vs. LAC:	12-23-1
All-Time HOME Record vs. LAC:	6-9-1
First Time vs. LAC	L, 7-21 vs. LAC (11/04/60)
Last Time vs. LAC	L, 28-34 at LAC (11/22/20)
Current Streak:	Lost Four

Coach	Exp.	W/L	Post W/L
Robert Saleh	3rd Season	15-26	0-0
Brandon Staley	3rd Season	22-19	0-1

## **BROADCAST COVERAGE**

#### **TELEVISION: ESPN**

Play-by-Play: <b>Joe Buck</b>	Analysts: <b>Troy Aikman</b>
Sideline: Lisa Salters	Officating Analyst: John Parry
Producer: Steve Ackels	Director: Derek Mobley

JETS RADIO: 98.7 FM WEPN (ESPN Radio) | SiriusXM 158 or 384 Play-by-Play: Bob Wischusen Analyst: Marty Lyons Producer: Joe Loughran

Pre- and Post-Game: Greg Buttle & Dan Graca

NATIONAL RADIO: Westwood One Play-by-play: Kevin Harlan Analyst: Kurt Warner

LOS JETS EN ESPAÑOL: Official Jets App | ESPN New York App | 1050 AM Play-by-play: Clemson Smith-Muñiz Analyst: Roberto Abramowitz

#### PRE-AND POST-GAME PROGRAMMING:

Pregame Central presented by U.S. Virgin Islands (nyjets.com | Official Jets App | Facebook | Twitter | YouTube) Jets Pre and Post Game (SNY)\* Jets Overtime presented by Sirius XM

(nyjets.com | Official Jets App | Facebook | Twitter | YouTube) \* Geographic and device restrictions apply

DOMINATING UPFRONT: In the Week Eight victory at NYG (10/29), linebacker Jermaine Johnson recorded single-game bests with 2.0 sacks and four guarterback hits. It marked one of 11 games this season that a player has produced 2.0+ sacks and four+ QB hits, and the only one where the opposing quarterback dropped back 25 times or less.

#### 2.0+ SACKS & 4+ QB HITS | 2023 Single Games

(according to Tru Media)					
Player	Team	Week	Drpbk	Sacks	Hits
Jermaine Johnson	Jets	8	24	2.0	4
Jadeveon Clowney	BLT	6	30	2.0	4
Myles Garrett	CLV	3	30	3.5	5
Justin Madubuike	BLT	6	30	2.0	4
Micah Parsons	DAL	2	33	2.0	4
T.J. Watt	PIT	1	34	3.0	5
Rashan Gary	GB	2	38	2.0	4
Preston Smith	GB	8	39	2.0	4
Jonathan Greenard	HST	8	40	2.5	4
Khalil Mack	LAC	4	46	6.0	4
Dexter Lawrence	NYG	7	49	2.0	4

Additionally, over the Jets three-game win streak, Johnson has averaged 4.0 pressures per game, the second most of any rookie or second-year player since Week Five.

## **GAME PREVIEW**

### **GAME MATCHUP**

	NEW YORK JETS	
Total Offense		TOP 10
273.3 29th 🗖		
Passing Offense		
164.3 31st		
Rushing Offense		
109.0 18th		
Scoring Offense		
18.0 26th 🗖		
Sacks Allowed		
24.0 25th		
Third Down Offense	ġ.	
23.0% 32nd 🗖		
Red Zone Offense		
26.3% 32nd 🗖		
Total Defense		
329.3 14th 🗖		
Passing Defense		
184.4 5th		
Rushing Defense		
144.9 31st 🗖		
Scoring Defense		
18.4 8th 🗖		
Sacks		
17.0 t-21st 🗖		
Third Down Defense	e	
40.0% t-19th 🗖		
Red Zone Defense		
36.4% 4th 🗖		
Takeaways		
13 t-4th 🗖		
Giveaways		
10 t-14th 🗖		
Time of Possession	1	
26:59 30th 🗖		
<b>STATISTICAL LE</b>	EADERS	
STATISTIC	IF	TS
Passing Yards	Z. Wils	
Completion Pct. (qu		
Passer Rating (qual		
Passing Touchdown		
Rushing Yards	B. H	
0		
Rushing Avg. (quality		
Rushing Touchdowr	ns B. H	dll

_	LOS ANGELES CHARGERS		
TO	P 10	Total I	Defense
		31st	390.9
		Passing I	Defense
		32nd	297.4
		Rushing I	
		6th	93.4
		Scoring I	
		24th	24.0
_			Sacks
		t-9th	23.0
	Iŕ	nird Down	
		13th	37.6%
	R	ed Zone I	
		t-21st	57.1% Offense
		7th	362.4
		Passing	002
		6th	258.9
		Rushing	
		22nd	103.6
		Scoring	
		9th	24.86
		Sacks /	Allowed
		t-8th	15.0
	TI	hird Down	Offense
		12th	41.1%
	F	Red Zone	
		t-4th	66.7%
			eaways
		t-2nd	6
			eaways
		t-10th	.12
	Ti	me of Pos	
		21st	28:54

4.0 3 7 1	Passing Touchdowns Rushing Yards Rushing Avg. (qualified) Rushing Touchdowns Receptions Receiving Yards Receiving Avg. (qualified) Receiving Touchdowns Yards from Scrimmage Tackles Sacks Interceptions Passes Defensed Forced Fumbles	J. Herbert J. Herbert J. Kelley J. Kelley J. Herbert K. Allen J. Palmer K. Allen & D. Parham K. Allen K. Allen K. Murray K. Mack A. Samuel A. Samuel K. Mack	NO. 1,890 68.7% 101.1 13 305 4.3 3 54 643 16.4 4 649 52 7.0 2 6 2 2
7	Passes Defensed Forced Fumbles Special Teams Tackles Punt Return Avg.	A. Samuel	6

#### 2023 NEW YORK JETS GAME INFORMATION

Special Teams Tackles A. Davis & J. Sherwood

G. Wilson

G. Wilson

A. Lazard

G. Wilson

J. Johnson

X. Gipson

X. Gipson

G. Zuerlein

B. Hall

J. Whitehead

J. Whitehead

Five players tied

Qu. Williams & C.J. Mosley

B. Hall

Receptions

Tackles

Scoring

Interceptions

Passes Defensed

Forced Fumbles

Punt Return Avg.

Kick Return Avg.

Scoring • Non-Kicking

Sacks

**Receiving Yards** 

Receiving Avg. (qualified)

**Receiving Touchdowns** 

Yards from Scrimmage

## **BY THE NUMBERS**



## **MATCHUP HISTORY**

<b>OVERALL:</b> 12-23-1 (2-	0 Postseason)			<b>HOME:</b> 6-9-1				<b>AWAY:</b> 6-14 (2-0	Postseason)		
11/04/60	LOS ANGELES	L	7-21	10/05/68	SAN DIEGO	W	23-20	09/22/08	at San Diego	L	29-48
12/18/60	at Los Angeles	L	43-50	11/24/68	at San Diego	W	37-15	01/17/10	at San Diego	W	17-14
10/15/61	SAN DIEGO	L	10-25	10/31/71	at San Diego	L	21-49		(AFC Divisional F	Playoff)	
11/05/61	at San Diego	L	13-48	12/01/74	SAN DIEGO	W	27-14	10/23/11	SAN DIEGO	W	27-21
09/16/62	at San Diego	L	14-40	12/15/75	at San Diego	L	16-24	12/23/12	SAN DIEGO	L	17-27
10/28/62	SAN DIEGO	W	23-3	09/04/83	at San Diego	W	41-29	10/06/14	at San Diego	L	0-31
10/13/63	at San Diego	L	20-24	12/03/89	at San Diego	W	20-17	12/24/17	LOS ANGELES	L	7-14
11/02/63	SAN DIEGO	L	7-53	10/14/90	SAN DIEGO	L	3-39	11/22/20	at Los Angeles	L	28-34
10/03/64	SAN DIEGO	Т	17-17	12/02/90	at San Diego	L	17-38		-		
12/06/64	at San Diego	L	3-38	11/24/91	SAN DIEGO	W	24-3				
10/23/65	SAN DIEGO	L	9-34	12/18/94	SAN DIEGO	L	6-21				
09/28/69	at San Diego	L	27-34	11/03/02	at San Diego	W	44-13				
12/04/65	at San Diego	L	7-38	09/19/04	at San Diego	W	34-28				
10/08/66	SAN DIEGO	W	17-16	01/08/05	at San Diego	W	20-17 (OT)				
12/11/66	at San Diego	L	27-42		(AFC Wild Card	Playoff)					
12/24/67	at San Diego	W	42-31	11/06/05	SAN DIEGO	L	26-31				

Date

Date

09/28/69

12/24/67

12/24/67

10/23/11

#### **SINGLE-GAME RECORDS**

**PASSING TOUCHDOWNS** 

2t. Three Tied, Most Recently

Cmp/Att

29/51

18/26

Yds

344

343

TDs

4

3

PASSING YARDS Player

Joe Namath

Joe Namath

Joe Namath

Mark Sanchez

**RUSHING YARDS** 

Player

1. 2.

1.

#### **LONGEST PLAYS**

#### LONGEST PASSING PLAY

	Player	Yds	Date
1.	LaMont Jordan	61t	11/03/02
2.	Shonn Greene <sup>DIV</sup>	53t	01/17/10
L0	NGEST RUSHING PLAY		
	Player	Yds	Date
1.	Joe Namath to Don Maynard	87t	11/24/68
2.	Chad Pennington to Santana Moss	48	09/19/04

#### THE LAST TIME

	Player	Att	Yds	Date		
1.	Shonn Greene <sup>DIV</sup>	23	128	01/17/10	300-YARD PASSER	
2.	Freeman McNeil	23	120	09/04/83	By JETS:	344, Joe Namath, 09/28/69
RU	SHING TOUCHDOWNS				By OPP:	366, Justin Herbert, 11/22/20
	Player		TDs	Date	100+ QUARTERBACK RATI	NG
1t.	· · · · · · · · · · · · · · · · · · ·				By JETS:	103.3, Brooks Bollinger, 11/06/05
	Shonn Greene		2	12/23/12	By OPP:	116.5, Justin Herbert, 11/22/20
RF	CEPTIONS					(min. 20 attempts)
	Player		Rec	Date	100-YARD RUSHER	
1.	Jerricho Cotchery		10	09/22/08	By JETS:	112, Shonn Greene, 10/23/11
2.	George Sauer		9	09/28/69	By OPP:	114, Branden Oliver, 10/05/14
RE	CEIVING YARDS				100-YARD RECEIVER	
	Player	Rec	Yds	Date	By JETS:	100, Santana Moss, 01/08/05
1.	Don Maynard	6	166	11/24/68	By OPP:	145, Keenan Allen, 11/22/20
2.	Don Maynard	6	157	10/28/62	MULTI-TOUCHDOWN PERF	, , , , , ,
RE	CEIVING TOUCHDOWNS				By JETS:	2 (2 rush), Shonn Green, 12/23/12
	Player		TDs	Date	By OPP:	2 (2 rec.), Antonio Gates, 10/05/14
1t.	Don Maynard		3	12/24/67	_,	
	Plaxico Burress		3	10/23/11		
MC	ST FIELD GOALS					
	Player		FG	Date		
1.	Four Tied, Most Recently					
	John Hall		3/4	11/03/02		

## **PROBABLE STARTERS**

## OFFENSE

WR I

**ALLEN LAZARD** 

5th Season

UFA Signing [2023] • Has started in all seven games this season, recording 17 receptions for 255 yards and a touchdown • Since entering the League in 2018, has never fumbled across 176 receptions, while totaling 2,450 receiving yards and 20 touchdowns.

TE 87	CJ UZOMAH	9th Season

UFA Signing (2022) • Has appeared in all seven games (five starts), recording five receptions for 41 yards and a touchdown • Has appeared in 101 career games, totaling 1,864 yards and 15 touchdowns on 188 receptions.

LT 77	MEKHI BECTON	4th Season /

Selected 11th overall (2020) • Has made starts at both left and right tackle this season • Posted his highest PFF grades this season Week Five at DEN (10/8) in offense, run block, and pass block, and was the fourth highest graded LT • Became the first rookie offensive lineman to start Week One for the Jets since 2006 (2021).

LG <b>78</b>	LAKEN TOMLINSON	9th Season

UFA Signing (2022) • Has started 104 consecutive games at left guard, one of six active players with at least 100 consecutive starts • Has appeared in 136 career games (128 starts), including starts at both left and right guard.

C 66 JOE TIPPMANN Rooki	. /
-------------------------	-----

Second-Round Selection (2023) • Has started at right guard in four games this season, missing Week Eight due to injury • Has not allowed a sack, according to Pro Football Focus, one of just four rookie OL without a sack allowed on 150+ snaps.

<b>RG</b> 54	BILLY TURNER	10th Season

FA Signing (2023)  $\bullet$  Has appeared in all seven games this season, primarily at right tackle  $\bullet$ Has appeared in 97 career games, making starts at LT, RT, LG, and RG.

rt 61	MAX MITCHELL	2nd Season	
-------	--------------	------------	--

Fourth-Round Selection (2022) • Has appeared in four games this season • Appeared in six games (five starts) last season, becoming the 11th Jets offensive lineman to start on Kickoff Weekend since 1970.

TE 83	TYLER CONKLIN	6th Season
5 5	2022) • Started at tight end in five games this	

20 receptions for 227 yards • Has recorded the ninth-most yards after catch per reception among tight ends (5.15) • Has appeared in 86 career games (41 starts), recording 1,576 yards and seven touchdowns on 163 receptions.

WR  7	GARRETT WILSON	2nd Season

Selected 10th Overall (2022) • Leads the team in receptions (39), receiving yards (469), and touchdowns (2) this season • Fastest player in franchise history to record 100 receptions (21 games) • Has recorded four career games with 100+ receiving yards, tied for the 10th-most since entering the League in 2022 • 2022 Offensive Rookie of the Year • 2022 Bill Hampton Award Winner • 2022 Pro Bowl Alternate.

QB	2	ZACH WILSON					3rd	Season
Selected	2nd	Overall	(2021)	•	Recorded	back-to-back	70%+	completion

games (Weeks Four & Five) • Posted top five single-game totals in dropbacks, completions, attempts, passer rating, and passing first downs Week Four vs. KC (10/1) • In his first two seasons, completed six passes of 50+yards with 1.74% of his completions going for 50+ yards, the ninth-best in the NFL since 2000, among quarterbacks in their first two seasons.

<b>RB</b> 20	BREECE HALL	2nd Season	
C 1 D			

Second-Round Selection (2022) • Team leader in carries (78) and rushing yards (443) • Owns two of the three longest rushes in the NFL this season • His 5.7 yards per carry leads the NFL • Recorded 177 rushing yards Week Five at DEN (10/8), the most by a Jet since 2018.

 FB
 43
 NICK BAWDEN
 6th Season

 PS Signing (2021) • Has appeared in all seven matchups this season • Recorded a one-yard touchdown on the first carry of his career during Week Three vs. NE (9/10), becoming just the fifth Jets fullback since 1994 with a rushing touchdown,

## KEY RESERVES

#### 3rd Season

Fourth-Round Selection (2021) • Has appeared in all seven games this season • Averaging 4.8 yards per carry, while gaining 44 yards on nine receptions this season • Since entering the League, has forced missed tackles on 24.2% of his rushing attempts, the fourth-best among all running backs with at least 200 carries since 2021.

**MICHAEL CARTER** 

WR  8	RANDALL COBB	13th Season/

UFA Signing (2023) • Caught a two-point converson Week Six vs. PHI (10/15) • In 161 career games (88 starts) with Jets (2023), GB (2011-18, '21-22), DAL (2019), and HST (2021), has totaled 7,605 yards and 53 touchdowns on 627 receptions, in addition to 364 yards on 63 carries • Selected to the 2014 Pro Bowl after recording single-season bests in receptions (91), receiving yards (1,287), and touchdowns (12).

<b>RB 33</b>	DALVIN COOK	7th Season /

FA Signing (2023 Training Camp) • Has recorded 114 rushing yards on 41 carries this season • Made his Jets debut in the Week One victory vs. BUF (9/11) • In 76 career games (72 starts) with Jets and MIN (2017-22), totaled 6,084 rushing yards and 47 touchdowns on 1,317 carries, while adding 1,827 receiving yards and five touchdowns on 226 receptions • Selected to four straight Pro Bowls (2019-2022).

LT 54	BILLY TURNER	10th Season
	BILLY IUKNER	10th Season

UFA Signing (2023) • Has appeared in every game this season • Has appeared in 98 career games (75 starts), making starts at LT, RT, LG, and RG with MIA (2014-16), DEN (2016-18, 22), and GB (2019-21).

## SPECIALISTS

Ρ

WR 82	XAVIER GIPSON	Rookie	1
drafted Free Age	nt (2023) • Ranks fifth in the NEL in punt retur	n average (12-1) th	is

Undrafted Free Agent (2023) • Ranks fifth in the NFL in punt return average (12.1) this season, among qualified returners • Returned a punt 65 yards for the game-winning score Week One vs. BUF (9/11) in the overtime victory, becoming the 14th player in franchise history with a punt return touchdown and the fourth rookie to do so.

LS 42	THOMAS HENNESSY	7th Season
Acquired via T	ade from IND (2017 Preseason); Contract Exte	nsion (2019, 2023);
Longest Tenur	ed Jet • Has appeared in every game for the J	lets since entering

Longest Tenured Jet • Has appeared in every game for the Jets since entering the League (2017) • Since entering the League in 2017, now has the most special teams tackles among long snappers (21).

5		THO	MAS M	ORSTEAD	15t	h Se	aso	<b>n</b> /

UFA Signing (2023) • A two-time All-Pro (2018, 2012) and 2012 Pro Bowl selection • Seventh in net punting average this season (44.0), the highest single-season net punt average by a player 37+ years old in League history • Tied for fifth in the NFL this season in punts inside the 20-yard line (16) and first in punts inside the 10yard line (9) • Since 2000, has registered 12 seasons with at least five punts inside the 10-yard line, tied for the seventh-most during that span • Spent time with the Jets during the 2021 season.

к 6	GREG ZUERLEIN	12th Season
FA Signing (20	22 Offseason): UFA Re-Signing (2023) • Earned	AFC Special Teams

FA Signing (2022 Offseason); UFA Re-Signing (2023) • Earned AFC Special Teams Player of the Week honors Week Five • Converted a 35-yard field goal to send the Week Eight matchup at NYG (10/29) to overtime, then sealing the victory with a 33-yard field goal conversion in overtime • Converted 16/17 on field goal attempts this season, including a 52-yard conversion Week Three vs. NE (9/24) • In 178 career games, has converted 319 field goals and 379 extra points • Converted a franchise record 60-yard field goal last season • His 45 field goals of 50+ yards are the fourth-most in NFL history • His three career field goals of 60+ yards are the second-most in NFL history • Third-fastest kicker in NFL history to reach 250 field goals made • Since entering the NFL in 2012, his 319 field goals made rank second.

and the first to do so on his first carry.

## **PROBABLE STARTERS**

### DEFENSE DL 95 C

**QUINNEN WILLIAMS** 

5th Season

Selected Third Overall (2019); Contract Extension (2023) • Selected as a captain by his teammates • Second on the team in pressures (27), tied for the fifth-most by an interior lineman this season • Has recorded 27 tackles, 27 pressures, one fumble recovery and two passes defensed this season • 2022 First Team All-Pro • 2022 Pro Bowl Selection • 2022 Curtis Martin Team MVP • 2022 Kyle Clifton "Good Guy" Co-Recipient.

DL | **70 QUINTON JEFFERSON** 8th Season FA Signing (2023 Offseason) • Tied for second on the team in sacks (3.5) • Recorded a fumble recovery Week Five at DEN (10/8) • Has appeared in 96 career games (55 starts), registering 190 tackles, 27.0 sacks, 26 tackles for loss, 188 QB pressures, nine nasses defensed three forced fumbles and three fumble recoveries

nine passes ut	erenseu, un ee forceu fumbles, anu un ee fumble re	ecoveries.
DL 91	JOHN FRANKLIN-MYERS	6th Season /

Waiver Claim from LAR (2019 Cutdowns); Contract Extension (2021) • Has recorded 18 tackles, 18 pressures, and a sack this season and two+ pressures in each of his last eight games • Started all 17 games last season, recording 38 tackles, 5.0 sacks and 18 quarterback hits.

LB	JERMAINE JOHNSON	2nd Season /

First-Round (26th) Selection (2022) • Leads the team in sacks this season (4.0), while also recording 18 pressures, 24 tackles, and three passes defensed • Appeared in 14 games last season, registering 29 tackles, three tackles for loss, 2.5 sacks, five quarterback hits, and 11 QB pressures, while adding a blocked punt and a safety.

LB 44	JAMIEN SHERWOOD	3rd Season
Fifth-Round Se	lection (2021) • Has recorded 15 tackles on the	e season • Tied for

-Round Selection (2021) • Has recorded 15 tackles on the season • Tied for the team lead in special teams tackles (4) • Appeared in all 17 games last season, registering 11 tackles, one tackle for loss, a 0.5 sack, one QB hit, one QB pressure, while adding five tackles on special teams.

LB 57 C	CJ MOSLEY	9th Season

UFA signing (2019) • Selected team captain by his teammates for the third straight season • Tied for first on the team in tackles (71) • Has recorded 39 consecutive games with 5+ tackles, the longest active streak in the NFL • 2022 Pro Bowl Selection • 2022 Second Team All-Pro • Voted by his teammates as the team's 2022 Dennis Byrd Most Inspirational Player • Since entering the League in 2014, is the only player with 900+ tackles, 10.0+ sacks, and 10+ interceptions.

LB 56	QUINCY WILLIAMS	5th Season		
Waiver Claim	from JAX (2021 Cutdowns); UFA Re-Signing (2023	) • Tied for first on		
the team in tackles (71), while also recording 2.0 sacks, eight tackles for loss and				
nine pressure	s this season • Only player in the League this seaso	on to record at least		

70 tackles, 2.0 sacks, and eight tackles for loss.

CB 4 D.J. REED 6th Season UFA Signing (2022) • Missed Weeks Five and Six due to injury • Has recorded 30 tackles on the season • 2022 Pro Bowl Alternate • Started all 17 games last season,

registering single-season bests in tackles (80) and passes defensed (12).



SAUCE GARDNER

Selected Fourth Overall (2022) • Missed Week Six vs. PHI (10/15) due to injury • Started at corner in six matchups this season, recording a forced fumble, three passes defensed, and 24 tackles • 2022 Defensive Rookie of the Year • 2022 First Team All-Pro • 2022 Pro Bowl Selection • Has recorded the second-most passes defensed (23) in the NFL since entering the League (2022-23).

		NICKEL	30	
--	--	--------	----	--

**MICHAEL CARTER II** 4th Season

2nd Season

Fifth-Round Selection (2020) • Has allowed the eighth-lowest passer rating among CBs as the nearest defender in the slot (min. 15 targets) • Has appeared in 40 career games (17 starts), registering 160 tackles, including seven for a loss, two QB hits, 16 passes defensed, two fumble recoveries, and two interceptions.



UFA Signing (2022) • Recorded three interceptions Week One vs. BUF (9/11), the first player in the NFL to do so since 2018 • Has started in all seven matchups this season, recording 39 tackles, one TFL, three interceptions and seven passes defensed • Has appeared in 78 career games (74 starts) • Super Bowl LV Champion with TB.

S 22 TONY ADAM	2nd Season
	Znd Season

Undrafted Free Agent (2022) • Missed Weeks Three and Four due to injury • Has recorded 32 tackles, four pressures, one pass defensed and one interception on PHI season • Recorded an interception with 2:00 remaining in the Week Six vs (10/15), helping secure the victory • One of six undrafted rookie DBs in the NFL to record at least 10 tackles and a quarterback pressure last season.

### 2023 NEW YORK JETS GAME INFORMATION

## **KEY RESERVES**

П

S

#### **ADRIAN AMOS** 9th Season

FA Signing (2023 Offseason) • Started at safety in three matchups this season • Has recorded 16 tackles and one pass defensed on the season • Has appeared in 133 games (125 starts) with CHI (2015-18), GB (2019-22), and Jets (2023), registering 639 tackles, 10 interceptions, 50 passes defensed, 6.0 sacks, 28 tackles for loss, nine quarterback hits, 14 QB pressures, three forced fumbles, and five fumble recoveries. E

DL	72	MICHEAL CLEMONS	2nd Season

Fourth-Round Selection (2022) • Recorded a forced fumble Week One vs. BUF (9/11) • Has appeared in six games this season, recording 11 tackles, a forced fumble and eight pressures.

s 2	s 21 ASHTYN DAVIS		4th Season		son				
<b>T</b> I I I <b>D</b>		(0000)	-						. –

Third-Round Selection (2020) • Recorded his fourth career interception Week Four vs. KC (10/1) • Tied for the team lead in special teams tackles (4) • Converted on a successful fake punt Week Two at DAL (9/17), marking the second successful fake punt conversion of his career • Appeared in 43 career games (18 starts), has recorded 101 tackles, a 0.5 sack, four interceptions, seven passes defensed, three forced fumbles, and one fumble recovery.

св 26	BRANDIN ECHOLS	3rd Season
	· · · · · · · · · · · · · · · · · · ·	

Sixth-Round Selection (2021) • Made his season debut Week Two at DAL (9/17) • Has appeared in 31 games (14 starts), registering 69 tackles, two interceptions - one returned for 20 yards for a touchdown - 11 passes defensed, and two tackles for loss.

св 37	BRYCE HALL	4th Season /

Fifth-Round Selection (2020) • Started at corner Weeks Five and Six due to injury • Helped secure the Jets victory Week Five at DEN (10/8) when he recorded a fumble recovery and returned it for a score late in the fourth quarter • Has allowed a 34.2 passer rating this season, the third-best among the 88 players with 50+ coverage snaps at outside corner.

LB 47	BRYCE HUFF	4th Season

Undrafted FA (2020) • Has recorded a team-high 31 pressures through seven games, tied for the sixth-most in the NFL this season . Forced a safety when he drew a facemask penalty Week Four vs. KC (10/1) • In 42 career games (seven starts), all with the Jets, has recorded 47 tackles, nine tackles for loss, 10.0 sacks, 28 quarterback hits, 72 QB pressures, two passes defensed, and a forced fumble • Has recorded the fifth-best get-off time since 2020, among all players with at least 500 pass rush snaps.

DL 58	CARL LAWSON	7th Season
LIEA Signing (2	021) • Made his season debut Week Two at DAL	2/17) recording two

UFA Signing (2021) • Made his season debut Week Two at DAL (9/17), recording two tackles • Started in all 17 games last season, finishing second on the team with 24 quarterback hits and first with a single-season high 51 QB pressures, ranking in the top 20 League-wide in both.

DL <b>99</b>	WILL McDONALD IV	Rookie
Selected 15th o	overall (2023) • Made his Jets debut Week One vs. E	3UF (9/11) • All time
leader in sack	s at Iowa State (34.0) • Co-led the nation in sacks	s sophomore vear •

Tied sixth all time for the most career sacks in NCAA history.

DL 94	SOLOMON THOMAS	7th Season /

UFA Signing (2022) • Has recorded nine tackles, a sack, and five pressures this season • 2022 Marty Lyons Community Service Award Winner • 2022 Walter Payton Man of the Year Nominee • Has appeared in 89 career games, recording 164 tackles, 94 pressures, 11.0 sacks, two forced fumbles and a fumble recovery.

# **STAFF BIOS**



#### 2023 NEW YORK JETS



**ROBERT WOOD JOHNSON**, a member of the founding family of Johnson & Johnson, has built upon his family's proud legacy of achievement as a successful businessman, compassionate philanthropist, civic leader, and diplomat.

Upon purchasing the team in 2000, Johnson established his commitment to a culture of success built on three key elements: passionate players, supportive fans, and a new stadium. Under his leadership, the Jets entered their new home field, MetLife Stadium, an award-winning venue that has been ranked as the #1 highest grossing venue in the world and recognized by Billboard as stadium of the decade. He also moved the Jets into the Atlantic Health Jets Training Center, a world-class 224,000 square-foot complex that united the entire organization, and provided the perfect facility for everyone—players, coaches, and staff—to continually improve and excel.

In 2017, Johnson was appointed the U.S. Ambassador to the United Kingdom. As ambassador, he strengthened the 'Special Relationship' between the US and the UK, by promoting security and economic prosperity over a range of issues from trade to cyber security policies. While in London, the Ambassador resided in the historic Winfield House, receiving world leaders including Her Majesty Queen Elizabeth II and on multiple occasions, President Donald Trump. Ambassador Johnson led the relocation of over 1,000 employees from the Embassy's historic location at Grosvenor Square to a new state of the art headquarters at Nine Elms. When the pandemic struck London, he then directed those employees in the remote, effective, and efficient operation of the Embassy to continue to serve and promote the United States' interests in the United Kingdom. Throughout his tenure at the Embassy, Ambassador Johnson engaged with government leaders and the British people, traveling extensively throughout the United Kingdom and Northern Ireland to hear local concerns and emphasize the 'Special Relationship.'

Beyond the field, Ambassador Johnson's philosophy of a successful team celebrates the crucial role of fans, as well as the significant role the team plays in the community. In this spirit, the team, through the New York Jets Foundation, positively influences the lives of young people in the area by expanding youth football, preventing bullying, and promoting social justice, particularly in disadvantaged communities. Among the Foundation's programs is the launch of the first Girls High School Flag Football League in New Jersey and first NFL Girls Flag Football League in the United Kingdom.

In 2022, the Jets announced a \$1 million donation to help aid the people of Ukraine, with the money distributed among various organizations, each receiving \$100,000, over the course of a year. For Johnson, the events in Ukraine are personal; his wife, Suzanne, grew up in a Ukrainian neighborhood in New York. Her mother, Marie, was born to Ukrainian immigrant parents while Suzanne's father, Stefan Ircha, was originally from Ternopil, a town outside of Kyiv, and immigrated to the United States after WWII. The Johnson family traveled to Poland last summer to meet with Ukrainian refugees and understand firsthand how the unprovoked invasion has impacted their lives.

Chief among Ambassador Johnson's healthcare initiatives is the support for lupus research. In 1999, he founded the Alliance for Lupus Research (now the Lupus Research Alliance). This was the first organization devoted exclusively to finding new methods to prevent, treat, and ultimately cure lupus. Thanks to his leadership, the organization has dedicated more than \$245 million for research grants and achieved the major milestone of funding research which set the stage for the recent FDA approval of three new treatments for this autoimmune disease.

Over many years, Ambassador Johnson has been active in philanthropy and civic affairs, including past roles as an Honorary Trustee of the Wildlife Conservation Society and a past board member of the National September 11 Memorial & Museum at the World Trade Center and the Peregrine Fund. The Ambassador also served as a Trustee and a Trustee Emeritus of the Robert Wood Johnson Foundation, the nation's largest philanthropic organization devoted exclusively to promoting health and healthcare for Americans.

Currently, the Ambassador is an active member of the NFL's Finance Committee, Investment Committee, and Stadium Committee.



**CHRISTOPHER WOLD JOHNSON**, has overseen pivotal changes within the organization and has been a key part of the New York Jets leadership since 2000.

In his time as Chairman and CEO (2017-2021), Johnson implemented the promotion of team President Hymie Elhai, and hired General Manager Joe Douglas and Head Coach Robert Saleh. In these three, Johnson is confident that he found collaborative leaders who will unify the Jets in their shared goal of building a sustained, winning franchise.

Johnson has developed a strong bond with the players. At a particularly critical time of racial strife, Johnson addressed the team and discussed how they all—Johnson, coaches, executives, and players—could use their powerful platform to influence positive change. He proudly stood with the players and worked with them on initiatives promoting more inclusive social justice. These efforts continue today.

Johnson currently serves as an active member of the NFL's Media Owned and Operated committee.

Johnson is active in various educational endeavors and local philanthropy, supporting a range of initiatives, including charter school construction, youth sports and the encouragement of public discourse and exchange of ideas through debating societies.



**HYMIE ELHAI** begins his fifth season as the president of the New York Jets after his appointment in 2019. Now in his 24th year with the team, Elhai's impact is felt throughout the organization.

Under Elhai, who has garnered League and industry respect by his peers during his tenure, the Jets have solidified their business staff's senior leadership, as he oversees all team business operations. Elhai's leadership has helped the Jets reach unprecedented growth through all aspects of the business, including sponsorship, sales and content, leading to several organizational accolades and industry recognition, including a 2023 NJBIZ Best Places to Work honor.

Elhai has remained committed to redefining the culture of the organization through his steady hand of leadership, strategic planning and various organizational initiatives, including the formation of the Social Justice, Diversity, and Inclusion Team (SJDIT) and the expansion of the Jets Women's Organization (JWO).

Playing a key role in the hiring of the football leadership, Elhai worked with Vice Chairman Christopher W. Johnson to hire General Manager Joe Douglas in 2019, and with both Johnson and Douglas to hire Head Coach Robert Saleh in 2021.

Entrusted by Chairman Woody Johnson, the collaboration among Elhai, Douglas and Saleh, forms the foundation that has moved the Jets toward their goal of being a sustained, winning, and innovative franchise on and off the field. Throughout his time as president, Elhai has worked closely with the football staff, providing counsel and support for various organizationalencompassing objectives. Elhai previously served as the club's senior vice president, business affairs and general counsel, where he was responsible for all legal aspects of the team, including sponsorship, licensing, event, digital media, production and broadcasting agreements, and all employment related matters. Additionally, Elhai helped football administration on all planning initiatives.

A Sports Business Journal Forty Under 40 honoree, Elhai received the Distinguished Alumni Award from Rutgers School of Law at their Alumni Recognition Gala in October 2021. He currently serves as a member of the NFL's CBA player benefits plan committee.

Elhai is a graduate of Rutgers Law School and The Johns Hopkins University.

## JOE DODGGLAS GENERAL MANAGER \* MECHANICSVILLE, VA \* RICHMOND

**JOE DOUGLAS** begins his fifth season as general manager of the New York Jets after being named to the position in June of 2019. Now in his 24th season in the National Football League, Douglas, a three-time Super Bowl winning executive, has put his stamp on the organization.

## "You better know what you're looking for and know what you're looking at."

That was advice Douglas recalled from his mentor, former Ravens General Manager Ozzie Newsome, and he has stayed true to his core principle that successful teams are built by people with the right level of commitment, character, and competence, as Douglas looks to develop and sustain to what he characterizes as, "the best culture in sports."

Since taking the position, Douglas has shown that the search for players never stops. He has added starters and contributors in the NFL Draft and undrafted free agency, signed key free agents, both from the onset and throughout the year, and made steadying in-season moves via waiver claims and trades. Since his appointment, over 97% of the roster was acquired or extended by him, with over 83% coming in the last two years.

For Douglas, roster construction isn't a quick fix. "Ultimately, I think when you look at successful organizations, no matter what the sport, you don't see a lot of teams that build long-term success by buying their way out of it," he said in 2020. "You see the teams, the organizations that have long-term success, they draft well, and they develop their players."

Not long after his hiring, Douglas began implementing a variety of programs and initiatives throughout the organization all with the intent of having the "best culture in sports" at One Jets Drive. Nearly four years later, Douglas and his staff have seen that plan come to fruition. After the success on defense last season, ranking fourth overall in the NFL, and the early contributions of several young offensive players, the culture that Douglas and Saleh have built has become an attractive destination for



players around the League, including four-time NFL MVP, Super Bowl XLV MVP, and 10X Pro Bowler Aaron Rodgers. Since his hire, Douglas has improved the team's financial flexibility and added a number of draft assets, both by trading players with expiring contracts and draft-day deals. Through those deals, most notably the acquisition of two first-round picks and a third-round pick for safety Jamal Adams, as well as a second-round pick, fourthround pick, and sixth-round pick for quarterback Sam Darnold, the Jets have picked in the first two rounds of the 2021, 2022, and 2023 drafts nine times, including six

first-round selections.

Entering any draft, the mission for Douglas is always the same – add difference makers that fit within the culture and scheme. Over his four drafts as the general manager (2020-23), he has done just that, using top 45 picks on both sides of the ball, selecting edge Will McDonald IV (No. 15, 2023), center Joe Tippmann (No. 43, 2023), cornerback Sauce Gardner (No. 4, 2022), wide receiver Garrett Wilson (No. 10, 2022), edge Jermaine Johnson (No. 26, 2022), running back Breece Hall (No. 36, 2022), quarterback Zach Wilson (No. 2, 2021), Alijah Vera-Tucker (No. 14, 2021), and tackle Mekhi Becton (No. 11, 2020), while showing mobility in each draft to target key players via moving up, first with Alijah Vera-Tucker and again in 2022 with Jermaine Johnson and Breece Hall.

Douglas has added starters and depth throughout the draft, highlighted by the selection of the NFL's 2022 Defensive and Offensive Rookies of the Year in first-team All-Pro cornerback Sauce Gardner and wide receiver Garrett Wilson. With both Gardner and Wilson's recognitions, the Jets became just the third team in NFL history to win both awards in the same season. Additionally, Douglas saw 2022 second-round rookie running back Breece Hall become the team's leading rusher last year after averaging 5.8 yards a carry while establishing himself as a playmaker within the League.

## **JOE DOUGLAS**

Despite the added wrinkle that his first draft as general manager (2020) was also the NFL's first ever virtual draft because of the COVID-19 global pandemic, he showed no signs of being a rookie, despite drafting from his home, the first-time G.M. turned eight draft picks and Leonard Williams' expiring contract into 13 players, while also adding key undrafted free agents.

As with the draft picks, matching character and talent has shown to be key when Douglas has used free agency to add to the roster. Over the last two offseasons (2022-23), the Jets added multiple veterans with Super Bowl experience as wide receiver Mecole Hardman Jr., cornerback D.J. Reed, defensive lineman Solomon Thomas, Pro Bowl guard Laken Tomlinson, tight end C.J. Uzomah, and safety Jordan Whitehead have all played in one of the last four Super Bowls.

Prior to the start of training camp (2023), Douglas further exemplified his commitment to players who fit his vision by extending All-Pro and Pro Bowl defensive lineman Quinnen Williams to a four-year contract extension.

Since becoming General Manager in 2019, Douglas has overseen a roster that fielded four players who earned First Team All-Pro recognition, an Offensive and Defensive Rookie of the Year, and seven Pro Bowlers.

Whether through free agency, the draft, or League trades, Douglas has remained committed to exploring every avenue for ways to improve the roster. At his end of year press conference, Douglas shared, "As it pertains to upgrading the roster, we're going to look at every avenue, every position, every different way we can to upgrade the team." Douglas and his staff did just that this offseason, trading for Rodgers.

Among the priorities for Douglas has been transforming both the lines – offensive and defensive – into deep and talented units. Offensively, in addition to adding first and second round picks through the draft – Becton, Vera-Tucker, and Tippmann – has signed free agents, including Pro Bowlers Duane Brown and Tomlinson and veterans Connor McGovern and Wes Schweitzer. On the defensive side, draft picks Johnson and McDonald, along with free agent signings Carl Lawson, Quinton Jefferson, Thomas, Al Woods, have teamed with All-Pro Quinnen Williams to form a strength upfront on the Jets defense.

Throughout his time in the League, Douglas has put in the work and paid his dues, working as both a pro and college scout in Baltimore, Chicago, and Philadelphia, and helping shape three different Super Bowl winning rosters. Before joining the Jets, he spent the previous three seasons as the vice president of player personnel with the Eagles. In Philadelphia, he was a key component in acquiring many of the players that helped win Super Bowl LII, including the game's MVP, quarterback Nick Foles. Using every avenue to help improve the team, Douglas was part of a front office that acquired the players who scored all but two of the team's postseason touchdowns, including four of the five scores in the Super Bowl. A trio of 2017 unrestricted free agent signings - LeGarrette Blount, Foles and Alshon Jeffery – as well as a pair of street free agents – Patrick Robinson and Torrey Smith – all contributed scores on the team's title run. The Eagles' leading receiver in the Super Bowl, running back Corey Clement, was signed as an undrafted free agent, while the team's leading rusher in the game, running back Jay Ajayi, joined the club as a midseason-trade acquisition.

Prior to joining the Eagles, Douglas spent a season as the director of college scouting for Chicago (2015).

Entering the NFL as a player personnel assistant (2000) the year Baltimore won Super Bowl XXXV, Douglas ascended within the Ravens organization, holding various posts in the club's scouting department, serving as a national scout (2012-15), Southeast area scout (2009-11), East Coast area scout (2008) and Northeast area scout (2003-07), helping add a number of prominent players via the draft, including the Super Bowl XLVII MVP, Flacco, as well as a number of Pro Bowl players – Ben Grubbs, C.J. Mosley, Justin Tucker and Marshal Yanda.

An All-Atlantic 10 selection, Douglas started 45-consecutive games at tackle for the University of Richmond. Following his collegiate playing career, he transitioned into a volunteer assistant coach role with the Spiders in 1999.

As an offensive and defensive lineman at Mechanicsville (VA) HS, formerly Lee-Davis, Douglas was recognized as a two-time all-state honoree.

He and his wife, Shannon, have two daughters, Addison and Leighton, and a son, Thomas.

#### FLIGHT PATH

<b>New York Jets</b>	<b>2019-Present</b>
General Manager	2019-Present
<b>Philadelphia Eagles</b>	<b>2016-18</b>
Vice President of Player Personnel	2016-18
<b>Chicago Bears</b>	<b>2015</b>
Director of College Scouting	2015
Baltimore Ravens	<b>2000-14</b>
National Scout	2012-14
Southeast Area Scout	2009-11
East Coast Area Scout	2008
Northeast Area Scout	2003-07
Player Personnel Assistant	2000-02
University of Richmond	<b>1999</b>
Volunteer Assistant Coach	1999

**PLAYING CAREER** 

University of Richmond (Tackle)

1995-98

# ROBERT SALEH HEAD COACH

🕈 DEARBORN, MI 🧦 NO. MICHIGAN

**ROBERT SALEH** (pronounced: SAH-luh) was named the head coach of the New York Jets on January 19, 2021. With Saleh and General Manager Joe Douglas, Chairman Robert Wood Johnson envisioned a synergy to help bring the franchise to their ultimate goal.

"I think you have a synergy of people," Johnson said during the 2022 offseason. "Those two people particularly are on absolutely the same page. That's a positive. Joe knows exactly what Robert needs at every position and they have a long list and criteria that they're looking at." "He is a collaborative leader," Vice Chairman Christopher W. Johnson said in a statement after Saleh's hiring. "I know he will develop the players on our roster, hold them accountable, and put them in a position to succeed. Most importantly, I believe they will connect with him."

Connecting with players has been a constant under Saleh. "They need a personal investment made into them so they can develop into being great football players," he said after being hired. "They want to be rewarded for what they've gone through, and so players should expect that from their coaches, and from the organization. It is an absolute joy to see them hit the pinnacle of their career, where they get rewarded for it. To give that and understand that part is just being human to me." "All Gas, No Brake," for Saleh, it is a mindset that goes beyond the team's practice and preparation to everything they do, on and off the field. More than just the players and coaches, it is about the entire organization stepping on the gas and getting better each and every day.

This past season (2022), Saleh oversaw a team that increased their total by three wins, the sixth largest in the league. Despite using three

#### **FLIGHT PATH**

NFL

19

<b>New York Jets</b>	2021-Present
Head Coach	2021-Present
<b>San Francisco 49ers</b>	<b>2017-20</b>
Defensive Coordinator	2017-20
<b>Jacksonville Jaguars</b>	<b>2014-16</b>
Linebackers	2014-16
Seattle Seahawks	<b>2011-13</b>
Defensive Quality Control	2011-13
Houston Texans	<b>2005-10</b>
Linebackers	2009-10
Defensive Assistant	2006-08
Coaching Intern	2005
University of Georgia	<b>2005</b>
Defensive Assistant/Linebackers	2005
<b>Central Michigan University</b>	<b>2004</b>
Defensive Assistant/Defensive Line	2004
<b>Michigan State University</b>	<b>2002-03</b>
Defensive Assistant/Defensive Line	2003
Offensive Assistant/Tight Ends	2002

#### **PLAYING CAREER**

Northern Michigan University (Tight End) 1997-2001

different starting quarterbacks, they improved in nearly every offensive category. After finishing last in the League in total defense in 2021, Saleh led a defensive unit that finished fourth overall in the NFL. His defenses have now ranked in the top five in three of the last four seasons, including becoming one of just five since 2000 to finish in the top five, a season after ranking 32nd.

While the team found success as a whole this past season, Saleh also helped his players reach multiple individual accolades, including four Pro Bowl selections, two First-Team All-Pro honors, one Second-Team All-Pro honor and both Offensive and Defensive Rookie of the Year selections in wide receiver Garrett Wilson and cornerback Sauce Gardner - becoming one of only three teams in NFL history to do so.

Since becoming head coach, Saleh's group has seen a League-high 9,808 snaps by rookies, including 117 starts, the third-most in the NFL over that span. In his first season with the Jets (2021), Saleh coached the League's youngest roster with an opening day age of 25.13. They became only the second team since the merger led by rookies in passing yards, rushing yards and receiving yards that season and while the results weren't always there, the scars and the experience gained through them were.

"These are all scars that they are getting," Saleh said during his first season. "They're learning. You have to learn not to lose first. Then, once you learn how not to lose, you figure out how to win. Then, once you learn how to win, you have to learn how to close games."

"That's a hard thing for a coaching staff to do with so many young players, I think we all realize that," Douglas said after the 2021

season. "No one dipped their toe in the water, they cannonballed in, they attacked it, the entire staff developed these young players and the whole plan for that is to benefit the future. So, now we have a group of young players that have played a lot of snaps, a lot of quality NFL snaps. When they're called on to help us again, they're going to be ready. What Coach and his staff did, I can't say enough positive things about that."

As the season progressed, the young roster did just that. Seven of the final eight games were within a score in the fourth quarter, compared to four of the first nine games. Playing those close games against six teams that finished with winning records, including three playoff teams, the team also improved their numbers on defense in points per game, yards per play, pass yards per attempt and yards per rush over the final seven weeks. On offense, they averaged 5.19 yards per carry over the final eight weeks, the second best in the League.

Before joining the Jets, Saleh spent four seasons as the defensive coordinator with San Francisco. Since 2017, his group ranked third in the League in passing yards allowed (211.4), holding opposing quarterbacks to the eighth lowest completion percentage (62.9%), while producing Pro Bowl players at linebacker (Fred Warner), cornerback (Richard Sherman), and defensive line (Nick Bosa & DeForest Buckner) - Bosa was also selected as the 2019 Defensive Player of the Year by the Associated Press.

The last two seasons under Saleh, the 49ers defense led the League in passing defense (188.6), ranking in the top 10 in passer rating allowed (85.8), completion percentage allowed (62.4%), tackles for loss (154) and defensive touchdowns (six), while also helping San Francisco advance to Super Bowl LIV.

In his final season with the 49ers (2020), Saleh's unit still finished fifth in the League in total defense and fourth in passing defense, despite an injury-plagued season, getting career years from cornerback Jason Verrett, who started 13 games after playing in just six total the previous four seasons and defensive lineman Kerry Hyder, who started 14 games after logging more than 450 snaps in a season just once in his five previous years in the League. Hyder finished the season as one of just 11 defensive linemen with at least 8.0 sacks, 15 guarterback hits and 40 total tackles.

A key part of the team's Super Bowl LIV run (2019), Saleh's defense finished second in total defense, first in passing defense and third in third-down defense, while producing 48 sacks (tied for the fifth most in the League), and 28 takeaways (the sixth most). The San Francisco defensive line saw four players – Arik Armstead (10.0), Bosa (9.0), Buckner (7.5), and Dee Ford (6.5) – all produce at least 6.5 sacks, the only team in the NFL to have four-or-more players with 6.5-or-more sacks that season. In the postseason, the defense allowed just over 300 yards per game, holding opponents to just 31.4% on third down and producing seven total takeaways, including two interceptions of League MVP Patrick Mahomes in the Super Bowl, the only game Mahomes had more than one interception that season.

In Saleh's second season with the 49ers (2018), the defense was one of six to allow fewer net yards per game, rushing yards per game and passing yards per game than they did the previous season. In 2017, his first as a coordinator, San Francisco allowed .62 yards fewer per play, the third best improvement in the League. Over the final eight weeks, they ranked second in the League in rushing yards allowed and fourth in yards per carry.

Coaching linebackers for three seasons in Jacksonville, Saleh oversaw a linebacker group that included Paul Posluszny and Telvin Smith as the pair each finished in the top five in the League in total tackles between 2015-16 (according to Radar360). The team's linebackers were also a key part of a Jaguars defense that ranked fifth in passing defense and sixth in opponent rushing average in 2016, and fifth in rushing average allowed in 2015.

Prior to his time in Jacksonville, Saleh spent three seasons in Seattle as a defensive quality control coach, responsible for assisting the defensive staff with day-to-day duties with a focus on the linebackers, while learning an important lesson from Head Coach Pete Carroll:

"The biggest influence I took from Coach Carroll is from a philosophy standpoint," Saleh said in 2017. "Understanding who you are as a person. Understanding what's important to you as a person. And, how to apply it to the message that you're trying to deliver. Understanding that everybody has a style and that every style is the right style provided you apply it in the right way. So, just from a philosophy standpoint, speaking to people, handling people is where I have my greatest growth from Coach Carroll."

In those three seasons, he helped develop linebackers Bobby Wagner (2012 second-round pick) and K.J. Wright (2011 fourthround pick) as the two became future Pro Bowl selections. A part of the Seahawks Super Bowl XLVIII winning staff, another of the team's linebackers, seventh-round pick Malcolm Smith, earned MVP honors after Smith registered nine tackles, a fumble recovery and a 69-yard interception returned for a touchdown.

Saleh began his NFL coaching career in Houston as a coaching intern (2005), becoming a defensive assistant (2006-08) and ultimately the linebackers coach (2009-10). Linebackers DeMeco Ryans (2006) and Brain Cushing (2009) each earned Associated Press Defensive Rookie of the Year honors while Saleh was there and were both selected to the Pro Bowl in 2009. That season, the tandem finished in the top 10 in the League in total tackles (according to Radar360).

Before his start as an NFL coach, Saleh spent four seasons coaching college football at Georgia (2005), Central Michigan (2004), beginning his coaching career at Michigan State (2002) as an offensive assistant/tight ends coach before becoming a defensive assistant/defensive line the following season.

A native of Dearborn, MI, Saleh attended Northern Michigan University where he started for four years at tight end. He earned his finance degree, beginning a career as a credit analyst before getting into coaching.

Saleh and his wife, Sanaa, have seven children, sons, Adam, Zane, Michael, Sam, and Jacob, and daughters, Mila and Ella. Born to Lebanese parents, Sam and Fatin, he is considered one of three Arab-American head coaches in NFL history and believed to be the first Muslim-American head coach.



**BRANT BOYER** returns for his eighth season as the special teams coordinator of the New York Jets after initially joining the team in 2016. Under three different head coaches in his time with the Jets, Boyer has transformed the special teams unit into one of the best in the League.

Roster change has been a constant for Boyer, but despite the changes, his group has posted top 10 rankings in total touchdowns (seven – scoring via punt return, kickoff return and via fumble recovery), blocked punts (six), kickoff return average (23.1), punt return average (8.91), and opponent kickoff return average (21.3) since being named special teams coordinator in 2016.

This past season (2022), Boyer's unit finished top five in the NFL in punt return average (11.43) for the second consecutive year. Additionally, the Jets were the only team in the NFL that year to record three blocked kicks and a successful onside kick, one of 17 teams in the League with a recovery since 2000. While the unit found success as a whole, Boyer also helped his players reach individual milestones throughout the year.

After recording a single-season best 14 special teams tackles, team captain Justin Hardee was selected to his first Pro Bowl, becoming just the sixth Jets special teamer to be selected to the Pro Bowl since 1970 and the only core special teamer. Of the six, three have come during Boyer's tenure with all three being their first career selection. Additionally, Boyer has also helped two players earn First-Team All-Pro recognition in both returners Andre Roberts (2018) and Braxton Berrios (2021).

Under Boyer's lead, kicker Greg Zuerlein recorded three of the four longest field goals in franchise history and became one of four Jets to convert multiple field goals of 55+ yards as a Jet. Zuerlein also became one of just five kickers in the NFL to convert a 60+ yard field goal.



<b>New York Jets</b>	2016-Present
Special Teams Coordinator	2016-Present
<b>Indianapolis Colts</b>	<b>2012-15</b>
Assistant Special Teams	2012-15
<b>New York Giants</b>	<b>2010</b>
Training Camp Intern	2010
Cleveland Browns	<b>2009</b>
Training Camp Intern	2009



**NATHANIEL HACKETT** enters his first year with the New York Jets, after being named offensive coordinator on January 26, 2023.

Hackett brings 15 years of NFL coaching experience to the team, most recently serving as the Head Coach of the Denver Broncos (2022). Prior to his stint as head coach, Hackett spent eight of the last 10 years as an offensive coordinator, most recently for the Green Bay Packers (2019-21), after leading the Jacksonville Jaguars (2016-18) and Buffalo Bills (2013-14) offenses.

He had the opportunity because of his life's work as an offensive coordinator and all the different things that he's done in this League and how much respect he's garnered throughout the League, and all his different spots, all the people, all the players he's developed and the people that he's worked with.

#### - Head Coach Robert Saleh (Jan. 2023)



<b>New York Jets</b>	2023-Present
Offensive Coordinator	2023-Present
<b>Denver Broncos</b>	<b>2022</b>
Head Coach	2022
Green Bay Packers	<b>2019-21</b>
Offensive Coordinator	2019-21
<b>Jacksonville Jaguars</b>	<b>2015-18</b>
Offensive Coordinator	2017-18
Quarterbacks/Offensive Coordinator	2016
Quarterbacks	2015
<b>Buffalo Bills</b>	<b>2008-09, 2013-14</b>
Offensive Coordinator	2013-14
Offensive Quality Control	2008-09
<b>Syracuse University</b>	<b>2010-12</b>
Offensive Coordinator/Tight Ends	2011-12
Quarterbacks/Passing Game/Tight Ends	2010
<b>Tampa Bay Buccaneers</b>	<b>2006-07</b>
Offensive Quality Control	2006-07
<b>University of California, Davis</b>	<b>2003-05</b>
Specialists Coach/Recruiting Coordinator	2005
Assistant to Coordinators	2003-04



**JEFF ULBRICH** returns for his third season as the defensive coordinator after joining the New York Jets as part of Robert Saleh's first staff in 2021. Ulbrich, a 10-year NFL veteran linebacker, begins his 14th season as a coach, 11th at the NFL level.

This past season (2022), Ulbrich led a defensive unit that finished fourth overall in the NFL in total defense, allowing 311.1 yards per game, a significant improvement from their 32nd rank and 397.6 average in 2021. Since 2000, the Jets are one of just five teams to finish in the top five in total defense a season after ranking last in the League.

Ulbrich's defense allowed an average of just 18.6 points per game in 2022, the fourth best in the NFL and became the only team in the League to not allow a 300-yard passer. Additionally, the unit only allowed six players to hit 100 rushing or receiving yards in a game, tied for the best in the NFL. Ulbrich saw his team finish top five in the NFL in almost all defensive categories this past season.

Much of the unit's 2022 success was attributed to individual bests that were accomplished throughout the year. Ulbrich saw three key defensive players selected to the Pro Bowl, two first-team and second-team All-Pro selections, a second-team All-Pro honor and a Defensive Rookie of the Year.

Defensive lineman and 2022 Curtis Martin Team MVP Quinnen Williams recorded a career year, registering a single-season best 12.0 sacks, tied for the seventh most in a season by a Jet in franchise history. Rookie cornerback Sauce Gardner finished first in the NFL in passes defensed (20) and became the only rookie in the League to produce at least one pass defensed in each of his first seven games. Veteran linebacker and team captain C.J. Mosley became one of only four players in the NFL last season to record 12 games with nine+ tackles, while his 158 tackles on the year marked his sixth season registering at least 100+ tackles, one of only five active players to do so.



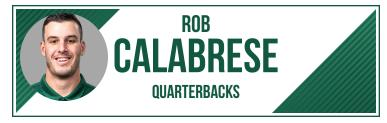
<b>New York Jets</b>	2021-Present
Defensive Coordinator	2021-Present
<b>Atlanta Falcons</b>	<b>2015-20</b>
Interim Defensive Coordinator	2020
Assistant Head Coach / Linebackers	2020
Linebackers	2015-19
<b>UCLA</b>	<b>2012-14</b>
Defensive Coordinator	2014
Asst. Head Coach / LBs / Sp. Teams	2012-13
Seattle Seahawks	<b>2010-11</b>
Special Teams Assistant	2010-11



**ZACH AZZANNI** begins his first year with the New York Jets after being hired as the wide receivers coach in February 2023. Azzanni has coached wide receivers for 26 years, spending the last six seasons coaching that group with Denver (2018-22) and Chicago (2017), following 18 years at the collegiate level.



Denver Broncos	<b>2018-22</b>
Wide Receivers	2018-22
<b>Chicago Bears</b>	<b>2017</b>
Wide Receivers	2017
<b>University of Tennessee</b>	<b>2013-16</b>
Passing Game Coordinator/Wide Receivers	2015-16
Wide Receivers/Recruiting Coordinator	2013-14
University of Wisconsin	<b>2012</b>
Wide Receivers	2012
Western Kentucky University	<b>2011</b>
Offensive Coordinator/Wide Receivers	2011
<b>University of Florida</b>	<b>2009-10</b>
Wide Receivers/Passing Game Coordinator	2009-10
Central Michigan University	<b>2007-09</b>
Assistant Head Coach/Wide Receivers	2007-09
<b>Bowling Green University</b>	<b>2001-06</b>
Wide Receivers	2003-06
Graduate Assistant	2001-02
<b>Valparaiso University</b>	<b>1999-2000</b>
Wide Receivers	1999-2000



**ROB CALABRESE** returns for his third season as the quarterbacks coach, after initially joining the New York Jets as part of Robert Saleh's first staff in 2021. For Calabrese, he continues his work with the Jets quarterbacks after two seasons in Denver.

Under Calabrese's lead this past season (2022), the Jets saw three different quarterbacks record at least two games of 300+ passing yards, becoming the only team in the NFL to do so. Quarterback Mike White became just the fifth player in NFL history to record 350+ passing yards in at least two of their first five career starts, after doing so at Minnesota (12/04/22) and vs. Cincinnati (10/31/21). Additionally, Calabrese helped quarterback Joe Flacco become the first player with two passing touchdowns in the final 2:00 of a fourth quarter during the team's victory at Cleveland (09/18/22), while second-year quarterback Zach Wilson finished the season top 10 in the NFL in a variety of fourth quarter statistics.



<b>New York Jets</b>	2021-Present
Quarterbacks	2021-Present
<b>Senior Bowl</b>	<b>2022</b>
Offensive Coordinator/Quarterbacks	2022
<b>Denver Broncos</b>	<b>2019-20</b>
Offensive Quality Control	2019-20
<b>Wagner College</b>	<b>2016-18</b>
Offensive Coordinator	2017-18
Running Backs/Asst. Special Teams Coor.	2016
University of Central Florida	<b>2014-15</b>
Graduate Assistant	2014-15
<b>Oviedo (FL) HS</b>	<b>2013</b>
Quarterbacks	2013



**KEITH CARTER** begins his first year with the New York Jets after being hired as the offensive line coach/run game coordinator in January 2023. Carter brings 10 years of NFL coaching experience to the Jets and joins the team after spending the last five seasons as the offensive line coach for the Tennessee Titans.

Continually in his time at Tennessee, even with Derrick Henry out, they were still able to spit out top 10 run games, been very effective in the red zone, running the football, getting the ball past the goal line and all that good stuff. Hard-nosed, hard-charging football coach that we're really excited to get.

#### - Head Coach Robert Saleh, 1.26

<b>New York Jets</b>	2023-Present
Offensive Line/Run Game Coor.	2023-Present
<b>Tennessee Titans</b> Offensive Line	<b>2018-22</b> 2018-22
<b>Atlanta Falcons</b>	<b>2015-17</b>
Running Backs	2017
Assistant Offensive Line	2015-16
<b>San Jose State</b> Offensive Line/Run Game	<b>2014</b> 2014
Seattle Seahawks	<b>2012-13</b>
Offensive Quality Control	2012-13
<b>University of San Diego</b>	<b>2009-11</b>
Offensive Line	2010-11
Tight Ends	2009
<b>University of Redlands</b>	<b>2007-08</b>
Offensive Line	2007-08
<b>Wagner College</b> Tight Ends	<b>2006</b> 2006
<b>UCLA</b>	<b>2005</b>
Undergraduate Assistant	2005



**TODD DOWNING** begins his first season with the Jets as passing game coordinator, bringing 24 years of coaching experience to the team. Downing recently served as offensive coordinator for the Titans (2021-22), after initially joining the club as a tight ends coach (2019).



<b>New York Jets</b>	2023-Present
Passing Game Coordinator	2023-Present
<b>Tennessee Titans</b>	<b>2019-22</b>
Offensive Coordinator	2021-22
Tight Ends	2019-20
<b>Minnesota Vikings</b>	<b>2001-05, 2018</b>
Tight Ends	2018
Quality Control - Offense	2005
Football Systems Analyst	2003-04
Intern/Assistant	2001-02
<b>Oakland Raiders</b>	<b>2015-17</b>
Offensive Coordinator	2017
Quarterbacks	2015-16
<b>Buffalo Bills</b>	<b>2014</b>
Quarterbacks	2014
<b>Detroit Lions</b>	<b>2009-13</b>
Quarterbacks	2011-13
Assistant Quarterbacks	2010
Offensive Quality Control	2009
<b>St. Louis Rams</b>	<b>2006-08</b>
Assistant Secondary/Quality Control	2008
Defensive Assistant/Assistant Special Teams	2006-07
<b>Eden Prairie (MN) HS</b>	<b>1999-2000</b>
Assistant Coach	1999-2000





**TAYLOR EMBREE** returns for his third season as the running back coach, after initially joining the New York Jets as part of Robert Saleh's first staff in 2021. For Embree, this is his seventh NFL season and third as a position coach.

In his second season with the Jets (2022), Embree oversaw a group that saw five different backs record at least 25 carries, all recording at least one explosive play. Despite suffering a season-ending injury during Week Seven, rookie Breece Hall led the group in rushing yards (463) and yards per rush (5.8). Additionally, Hall became one of just two rookies in the NFL to record at least 275 rushing yards and 213 receiving yards in their first five games since 1970. Although only appearing in six games this season, Hall was the only player to record at least 100 receiving yards and 95 rushing yards in a game, after doing so at Miami (10/09/22). He became one of just five players in the last decade to do so.

NFL 7 3	
<b>New York Jets</b>	2021-Present
Running Backs	2021-Present
<b>Colorado University</b>	<b>2020</b>
Tight Ends	2020
<b>San Francisco 49ers</b>	<b>2017-19</b>
Quality Control (Offense)	2017-19
Kansas City Chiefs Defensive Assistant	<b>2016</b> 2016
<b>UCLA</b>	<b>2013-14</b>
Graduate Assistant (Offense)	2014
Graduate Assistant (Defense)	2013
<b>UNLV</b>	<b>2012</b>
Graduate Assistant (Offense)	2012



**RICKY MANNING JR.** returns for his third season with the Jets after initially joining the club as part of Robert Saleh's first staff (2021). Manning, Jr. has now been a part of the NFL for 11 years, including six as a player and five as a coach.

During the 2022 season, Manning, Jr. helped contribute to the success of the team's cornerbacks, including D.J. Reed and rookie Sauce Gardner, a duo that ranked top 10 in the NFL in yards per reception, reception percentage, yards after catch, passer rating allowed and total yards allowed. Gardner earned Defensive Rookie of the Year and first-team All-Pro honors, in addition to being selected to the 2022 Pro Bowl, after leading the League in passes defensed (20). While Reed finished with a career-high 12 passes defensed and 80 tackles, the seventh-best rank among all cornerbacks in the NFL last season.



<b>New York Jets</b>	<b>2021-Present</b>
Defensive Backs/Nickels	2023
Defensive Assistant	2021-22
<b>Senior Bowl</b>	<b>2022</b>
Cornerbacks	2022
<b>Clovis North (CA) HS</b>	<b>2018-20</b>
Defensive Coordinator	2020
Defensive Backs	2018-19
<b>San Francisco 49ers</b> Bill Walsh Diversity Coaching Fellowship	<b>2018</b> 2018
Seattle Seahawks	<b>2016-17</b>
Assistant Defensive Backs	2016-17
Fresno State University Graduate Assistant	<b>2015</b> 2015
<b>Denver Broncos</b>	<b>2014</b>
Bill Walsh Diversity Coaching Fellowship	2014
<b>Fresno City College</b>	<b>2013-14</b>
Defensive Backs/Special Teams	2013-14
<b>Edison (CA) HS</b>	<b>2012</b>
Head Coach	2012



**MARQUAND MANUEL** returns for his third season as the defensive backs/safeties coach, after initially joining the New York Jets as part of Robert Saleh's first staff (2021). Manuel has been in the NFL for 19 seasons as a player and coach, earning trips to the Super Bowl as both.

This past season (2022), Manuel helped safety Jordan Whitehead became one of 10 players in the NFL record 85+ tackles, two+ interceptions, four+ tackles for loss, and four+ passes defensed, marking only the third time since 2000 a Jets defensive back has recorded these stats in a season.

<b>New York Jets</b>	2021-Present
Defensive Backs/Safeties	2021-Present
<b>Philadelphia Eagles</b>	<b>2020</b>
Defensive Backs	2020
<b>Atlanta Falcons</b>	<b>2015-18</b>
Defensive Coordinator	2017-18
Secondary Coach/Senior Defensive Asst.	2015-16
<b>Seattle Seahawks</b>	<b>2012-14</b>
Assistant Secondary	2014
Defensive Assistant	2013
Special Teams Assistant	2012



**RON MIDDLETON** returns for his third season as the Jets tight ends coach, after initially joining the team as part of Robert Saleh's first staff (2021). An NFL tight end for 10 seasons, Middleton has been coaching since 1997, including 14 seasons at the NFL level.

This past season (2022), Middleton led a tight end room full of new players, all in their first year with the Jets. The group showcased versatility and reliability, including 80 receptions for 792 yards and five touchdowns.



<b>New York Jets</b>	2021-Present
Tight Ends	2021-Present
<b>Senior Bowl</b>	2022
Head Coach Jacksonville Jaguars	2022 <b>2013-20</b>
Tight Ends	2016-20
Tight Ends/Special Teams Assistant	2013-15
<b>Duke University</b>	<b>2008-12</b>
Assoc. Head Coach/Special Teams Coor./TEs	2008-12
<b>University of Alabama</b>	<b>2007</b>
Tight Ends/Special Teams Coordinator	2007
<b>Tampa Bay Buccaneers</b>	<b>2003-06</b>
Tight Ends/Assistant Special Teams	2004-06
Bill Walsh Diversity Coaching Fellowship	2003
<b>University of Mississippi</b>	<b>1999-2003</b>
Running Backs/Special Teams Coordinator	2002-03
Tight Ends	1999-2001
<b>Troy University</b>	<b>1997-98</b>
Tight Ends/Tackles (Restricted Earnings Coach)	1997-98



**TONY ODEN** returns for his third season as senior defensive assistant/cornerbacks after initially joining the New York Jets as part of Robert Saleh's first staff (2021). A coach in the NFL since 2004, Oden has coached multiple Pro Bowl cornerbacks and safeties over his time in the League.

During the 2022 season, Oden saw D.J. Reed and rookie Sauce Gardner rank top 10 in the NFL in yards allowed per reception, reception percentage allowed, yards after catch allowed, passer rating allowed and total yards allowed.

Oden helped Gardner earn Defensive Rookie of the Year honors, First-Team All-Pro and a Pro Bowl selection, becoming just the third rookie cornerback to start in the Pro Bowl since the merger. Additionally, Gardner became the first rookie in franchise history to receive First-Team All-Pro honors. Gardner also became the only rookie in the NFL to produce at least one pass defensed in each of his first seven games and finished first in the League in passes defensed (20).

New York Jets	2021-Present
Senior Def. Asst. / Cornerbacks	2021-Present
<b>San Francisco 49ers</b>	<b>2020</b>
Defensive Backs/Cornerbacks	2020
<b>Miami Dolphins</b>	<b>2018-19</b>
Safeties	2019
Defensive Backs	2018
<b>Detroit Lions</b>	<b>2014-17</b>
Defensive Backs/Cornerbacks	2014-17
<b>Tampa Bay Buccaneers</b>	<b>2013</b>
Secondary/Cornerbacks	2013
<b>Jacksonville Jaguars</b>	<b>2012</b>
Secondary	2012
<b>New Orleans Saints</b>	<b>2006-11</b>
Secondary	2011
Assistant Secondary	2006-10
Houston Texans	<b>2004-05</b>
Defensive Asst./Asst. Defensive Backs	2004-05
<b>Eastern Michigan University</b>	<b>2003</b>
Defensive Backs	2003
<b>East Carolina University</b>	<b>2000-02</b>
Safeties	2002
Secondary	2001
Outside Linebackers	2000
United States Military Academy	<b>1998-99</b>
Assistant Defensive Backs	1998-99
<b>Boston College</b>	<b>1997</b>
Graduate Assistant	1997
Millersville University	<b>1996</b>
Assistant Defensive Backs	1996



**MIKE RUTENBERG** returns for his third season as the Jets linebackers coach, after initially joining the New York Jets as part of Robert Saleh's first staff (2021). For Rutenberg, 2023 marks his 14th season in the NFL and third as a position coach.

This past season (2022), Rutenberg coached a duo in team captain C.J. Mosley and Quincy Williams who became one of eight linebacker pairs in the NFL to reach record 100+ tackles and the only duo with back-to-back 100+ tackle seasons.

<b>New York Jets</b>	2021-Present
Linebackers	2021-Present
<b>Senior Bowl</b>	<b>2022</b>
Defensive Coordinator/LBs	2022
San Fransisco 49ers	<b>2020</b>
Passing Game Specialist	2020
<b>Jacksonville Jaguars</b>	<b>2013-19</b>
Assistant Linebackers	2018-19
Defensive Assistant	2016-17
Assistant Defensive Backs	2013-15
<b>University of San Diego</b> Defensive Coordinator	<b>2013</b> 2013
<b>New Mexico State University</b>	<b>2009-12</b>
Passing Game Coordinator/Defensive Backs	2012
Defensive Backs	2009-11
<b>UCLA</b>	<b>2006-08</b>
Graduate Assistant/Defense	2007-08
Intern	2006
<b>Washington Football Team</b>	<b>2003-05</b>
Assistant to the Head Coach	2004-05
Player Personnel Intern	2003



**AARON WHITECOTTON** returns for his third season as the defensive line coach, after initially joining the New York Jets as part of Robert Saleh's first staff (2021). Whitecotton is now in his 11th season as an NFL coach and third as a position coach.

This past season (2022), Whitecotton helped coach a defense who finished the season fourth overall in total defense, allowing 311.1 yards per game, a significant improvement from their 397.6 average in 2021. The defensive line recorded 45.0 sacks, the seventh-most in the NFL and a significant improvement from their 33.0 total in 2021. The 45.0 sacks marked the most by a Jets team since 2014 and is tied for the fourth-most in a season in a franchise history. Whitecotton saw 14 different players record at least a 0.5 sack, tied for the ninth-most in the NFL, including 5.0 recorded by rookies, tied for the eighth-most in the League.



<b>New York Jets</b>	2021-Present
Defensive Line	2021-Present
San Francisco 49ers	<b>2020</b>
Assistant Defensive Line	2020
<b>Buffalo Bills</b>	<b>2017-19</b>
Assistant Defensive Line	2018-19
Administrative Assistant to the Head Coach	2017
<b>Jacksonville Jaguars</b>	<b>2013-16</b>
Assistant Defensive Line	2016
Defensive Assistant	2013-15
New Mexico State University Defensive Assistant	<b>2012</b> 2012
<b>Myers Park (NC) HS</b>	<b>2005-11</b>
Def. Coordinator/Linebackers/Def. Line	2005-11



BEN WILKERSON enters his second season with the New York Jets after joining Robert Saleh's staff as the assistant offensive line coach (2022). For Wilkerson, this is his ninth season coaching in the League following a four-year playing career.





PAT BASTIEN enters his second season with the New York Jets after joining Robert Saleh's staff as an offensive assistant in July 2022. This marks Bastien's second year in the NFL, following multiple years at the collegiate level.



<b>New York Jets</b>	2022-Present
Offensive Assistant	2022-Present
<b>Toledo</b>	<b>2022</b>
Linebackers Coach	2022
<b>Western Kentucky</b>	<b>2021</b>
Linebackers Coach	2021
<b>Marshall</b>	<b>2020</b>
Cornerbacks Coach	2020
<b>Georgia</b>	<b>2018-19</b>
Assistant Director of Player Development	2018-19
<b>Southern</b> Linebackers Coach	<b>2018</b> 2018
<b>Georgia Southern</b>	<b>2016-17</b>
Linebackers Coach	2016-17
<b>Central Florida</b>	<b>2014-15</b>
Graduate Assistant Coach	2014-15



2022-Present

2018-21

2015-17 2015-17

2014

2014 2012-13

2012-13

2010-11

2012

2012

2011 2010

2018-21

**Chicago Bears** Assistant Offensive Line

North Shore (TX) Senior HS Assistant Football & Track

**Grambling State University** Assistant Offensive Line

**Pittsburgh Steelers** Bill Walsh Diversity Coaching Fellowship

Louisiana State University Offensive Administrative Assistant Graduate Assistant



SHAQ WILSON joins the New York Jets as an assistant defensive line coach after spending over 10 years coaching at the collegiate level at the University of South Carolina and University of Tennessee.



New York Jets	2023-Present
Assistant Defensive Line	2023-Present
<b>University of South Carolina</b>	<b>2021-22</b>
Defensive Analyst (Defensive Line)	2021-22
University of Tennessee	<b>2018-20</b>
Assistant Director of Sports Performance	2018-20
Tampa Bay Buccaneers	<b>2017</b>
Scouting Intern	2017
<b>University of South Carolina</b>	<b>2013-17</b>
Assistant Director of Football Player Personnel	2017
Assistant Director of Recruiting	2016
Quality Control Coordinator for Defense	2014-15
Graduate Assistant for Defense	2013



**MACK BROWN** returns for his fifth season with the New York Jets, third as an offensive assistant, after two seasons as a defensive assistant. Brown, who initially joined the team in 2019, is now in his third season working with the team's receivers and first with the tight ends, after two years working with the linebackers.

This past season (2022), Brown worked primarily with the wide receivers, including serving as the interim wide receivers coach for the last three games. Rookie wide receiver Garrett Wilson led all rookies in receptions and receiving yards, earning Offensive Rookie of the Year honors. Additionally, Brown served as the team's interim wide receivers coach for the last three games.

NFL 5 🕶 5	
New York Jets	2019-Present
Offensive Assistant	2021-present
Defensive Assistant	2019-20
Senior Bowl Wide Receivers	<b>2019-20</b> <b>2022</b> 2022
<b>Missouri State University</b>	<b>2015-18</b>
Offensive Coordinator/Quarterbacks	2017-18
Co-Offensive Coordinator/Quarterbacks	2016
Wide Receivers	2015
<b>University of Missouri</b>	<b>2012-14</b>
Offensive Graduate Assistant/Tight Ends	2013-14
Offensive QC/Quarterbacks	2012
Lawrence (KS) HS	<b>2011</b>
Offensive Coordinator/Quarterbacks	2011
William Jewell (MO) College	<b>2010</b>
Wide Receivers	2010



**MICHAEL GHOBRIAL** returns for his third season as a special teams assistant after initially joining the New York Jets as part of Robert Saleh's first staff (2021). A special teams coordinator for five seasons at the college level before joining the Jets, Ghobrial joins Special Teams Coordinator Brant Boyer and fellow Special Teams Assistant Leon Washington working with one of the NFL's best special teams units.

With Ghobrial's assistance last season (2022), special teams captain Justin Hardee, one of the NFL's leading special teams tacklers since entering the league (2017), was selected to his first Pro Bowl after posting a single-season best 14 tackles. He became just the sixth Jets special teamer to be selected to the Pro Bowl since 1970 and the only core special teamer. Of the six, two have come in Ghobrial's tenure. Additionally, Kicker Greg Zuerlein recorded three of the four longest field goals in franchise history and became one of four Jets to convert multiple field goals of 55+ yards as a Jet. Zuerlein also became one of just five kickers in the NFL to convert a 60+ yard field goal.

NFL 3 🐨 3	
New York Jets	2021-Present
Assistant Special Teams	2021-Present
Washington State University	<b>2020</b>
Special Teams Coordinator	2020
University of Hawai'i	<b>2018-19</b>
Special Teams Coordinator	2018-19
<b>Detroit Lions</b>	<b>2017</b>
Bill Walsh Diversity Coaching Fellowship	2017
Tarleton State University	<b>2016-17</b>
Special Teams Coordinator/Defensive Line/Outside	Linebackers 2016-17
<b>Colorado Mesa University</b> Co-Sp. Teams Coor./Def. Line/Outside LBs	<b>2015</b> 2015
<b>Syracuse University</b>	<b>2014</b>
Graduate Assistant	2014
<b>UCLA</b>	<b>2009-13</b>
Graduate Assistant	2012-13
Quality Control	2011
Undergraduate Assistant	2009-10



**DAN SHAMASH** returns to the New York Jets for his second season as the situational football/game management coordinator, while also assisting the tight ends. Shamash, who first worked with the Jets in 2008, has been in the NFL for the last 15 seasons, coaching both sides of the ball.



<b>New York Jets</b>	<b>2008, 2022-Present</b>
Situational Football/Game Mgmt. Coor.	2022-Present
Special Events & Game Ops. Intern	2008
<b>Los Angeles Chargers</b>	<b>2017-21</b>
Offensive Assistant	2021
Assistant Tight Ends	2018-20
Quality Control-Offense/Asst. WRs	2017
<b>Jacksonville Jaguars</b>	<b>2014-16</b>
Defensive Quality Control	2014-16
Tampa Bay Buccaneers	<b>2012-13</b>
Quality Control to the Head Coach	2012-13
Cleveland Browns	<b>2009-10</b>
Offensive Assistant	2009-10
<b>Columbia University</b>	<b>2008</b>
Defensive Assistant	2008



**JUNIOR TAYLOR** joins the Jets as an offensive assistant as part of the NFL's Bill Walsh Diversity Coaching Fellowship. Taylor previously participated in the program during the summer of 2020 with the Tennessee Titans.



<b>New York Jets</b>	2023-Present
Offensive Assistant	2023-Present
<b>Northern Arizona</b>	<b>2019-22</b>
Wide Receivers/Pass Game Coordinator	2019-22
<b>Tennessee Titans</b>	<b>2020</b>
Bill Walsh Diversity Coaching Fellowship	2020
Wagner College	<b>2018</b>
Wide Receivers	2018
<b>Mesa (AZ) HS</b>	<b>2010-17</b>
Offensive Coordinator	2016-17
Wide Receivers/Quarterbacks	2010-14



**BILLY VANDEMERKT** returns for a third season as an offensive assistant, after initially joining the New York Jets as part of Robert Saleh's first staff (2021). A coach at the college level for seven seasons, 2023 marks VandeMerkt's third in the NFL.

This past season (2022), VandeMerkt assisted Tight Ends Coach Ron Middleton, leading a room full of new players, all in their first year with the Jets. The group showcased versatility and reliability, including 80 receptions for 792 yards and five touchdowns.

NFL 3 3	
New York Jets	2021-Present
Offensive Assistant	2021-Present
<b>Senior Bowl</b>	<b>2022</b>
Tight Ends	2022
<b>Lenoir-Rhyne University</b>	<b>2020</b>
Quarterbacks	2020
Western Michigan University	<b>2017-19</b>
Offensive Graduate Assistant	2017-19
University of West Florida	<b>2015-16</b>
Running Backs	2015-16
Southwest Minnesota State University	<b>2014</b>
Running Backs	2014
<b>St. Joseph's College</b>	<b>2014</b>
Student Assistant	2014

#### 2023 **New York Jets** Game Information



**LEON WASHINGTON** returns for his third season as a special teams assistant, after initially joining the New York jets as part of Robert Saleh's first staff (2021). For Washington, he returns to the Jets as a coach after four years as a player (2006-09).

With Washington's assistance last season, special teams captain Justin Hardee, one of the NFL's leading special teams tacklers since entering the League in 2017, was selected to his fist Pro Bowl after posting a single-season best 14 tackles. He became just the sixth Jets special teamer to be selected to the Pro Bowl since 1970 and the only core special teamer. Of the six, two have come under Washington's tenure.



<b>New York Jets</b>	2021-Present
Special Teams Assistant	2021-Present
Senior Bowl	<b>2022</b>
Special Teams Coordinator	2022
<b>Detroit Lions</b>	<b>2019-20</b>
WCF Minority Coaching Assistantship	2020
WCF Minority Coaching Asst./Off. & Sp. Teams	2019
<b>Atlanta Falcons</b>	<b>2018</b>
Bill Walsh Diversity Coaching Fellowship	2018
<b>Jacksonville Jaguars</b> Bill Walsh Diversity Coaching Fellowship	<b>2016</b> 2016



**NATHANIEL WILLINGHAM** enters his second season with the New York Jets after joining Robert Saleh's staff as the defensive assistant (2022). For Willingham, this is his fifth season coaching in the NFL after five at the college level.

This past season (2022), Willingham was a part of a defense who finished the season fourth overall in total defense, allowing 311.1 yards per game, a significant improvement from their 397.6 average in 2021. Since 2000, the Jets are one of just five teams to finish in the top five in total defense a season after ranking last in the League.


NFL 5 2	
<b>New York Jets</b>	2022-Present
Defensive Assistant	2022-Present
<b>Denver Broncos</b>	<b>2019-21</b>
Defensive Quality Control	2019-21
<b>Stanford University</b>	<b>2015-18</b>
Football Quality Control Analyst	2018
Defensive Assistant	2016-17
Recruiting Assistant	2015
<b>Menlo College</b>	<b>2014</b>
Tight Ends	2014
<b>Skyline (WA) HS</b>	<b>2008-12</b>
Defensive Line	2011-12
Assistant Linebackers	2010
Defensive Line/Offensive Line (J.V.)	2008-09



# **PLAYER INFO**



#### 2023 NEW YORK JETS



In just his 15th career game, safety Tony Adams intercepted a pass on the first play after the 2:00 warning. After a 45-yard return, the Jets would score the winning points in the 20-14 comeback win. Since 2000, Adams' interception is one of only two in the league to come with 2:00 remaining in the fourth quarter in a game his team was trailing and then ultimately win.

#### INTs IN FINAL 2:00 IN COMEBACK WIN w/ TEAM TRAILING

(since 2000; according to Tru Media)

Player	Date	Time	Return	Score
Tony Adams	10/15/23	2:00	45 Yds	Next Play
Brendan Ayanbadejo	12/20/04	1:52	2 Yds	Four Plays Later

Overall, the interception with their team trailing in the fourth quarter/OT was just the 14th by an undrafted free agent in their first 15 career games since 2000. Of the 14, only three Tony Carter (2012), Rontez Miles (2015) and Adams saw their team win the game.

#### INTS IN 4TH Q/OT W/ TEAM TRAILING | UDFAS SINCE 2000

(first 15 career games; according to Tru Media)

Player Tany Adams	Team	Date	Result
Tony Adams	Jets	10/15/23	W 20 - 14
Quindell Johnson	CHI	09/24/23	L 10 - 41
A.J. Parker	DET	11/21/21	L 10 - 13
Cre'von LeBlanc	CHI	12/11/16	L 17 - 20
Trovon Reed	SD	12/11/16	L 16 - 28
Rontez Miles	Jets	12/06/15	W 23 - 20
Jonathan Anderson	CHI	10/18/15	L 34 - 37
Jackson Jeffcoat	WAS	12/28/14	L 17 - 44
Marcus Williams	Jets	12/21/14	L 16 - 17
Danny Lansanah	ТВ	09/18/14	L 14 - 56
Tony Carter	DEN	10/15/12	W 35 - 24
Joe Young	IND	12/11/11	L 10 - 24
Alvin Porter	BLT	11/18/01	L 17 - 27
Ifeanyi Ohalete	WAS	10/07/01	L 9 - 23





**ALL OVER THE FIELD:** Safety Adrian Amos is one of seven active defensive backs to record 10+ interceptions and 10+ tackles for loss on completed passes. His 13 career TFLs on completed passes are tied for the most in the League since he entered (2015).

#### 10+ INTs & 10+ TFLs on COMPLETIONS | Active Defensive Backs

(according to Tru Media )


. 5			
Player	Team	INTs	TFLs
Adrian Amos	ИҮЈ	10	13
Jalen Ramsey	MIA	20	10
Kareem Jackson	DEN	22	11
Mike Hilton	CIN	11	13
Rasul Douglas	GB	15	11
Rodney McLeod	CLE	18	15
Tyrann Mathieu	NO	30	13

**CONSECUTIVE STREAKS:** Amos is one of four players in the League with four straight seasons of 70+ tackles and five+ passes defensed.

#### CONSEC. SEASONS w/ 70+ TACKLES & 5+ PDs | Active Streaks

(according to Tru Media & NFL GSIS)

Player	Team	No.
Adrian Amos	Jets	5
Kevin Byard	TEN	5
Harrison Smith	MIN	5
Bobby Wagner	SEA	5





**PAVING THE WAY:** With fullback Nick Bawden on the field this season, the Jets offense has produced 5.41 yards per rush and +1.24 net yards over average (NYoA), both the best of any fullback.

#### FULLBACK RUSH AVG. WITH & NYOA/RUSH | 2023 SEASON

(according to NFL GSIS)

Rk	Player	Team	Avg. With	NYoA
1.	Nick Bawden	Jets	5.10	+0.91
2.	Khari Blasingame	СНІ	4.23	+0.24
3.	Patrick Ricard	BLT	4.35	+0.18
4.	Reggie Gilliam	BUF	3.94	+0.10
5.	Keith Smith	ATL	4.35	-0.04
6.	Alec Ingold	MIA	4.01	-0.10
7.	Kyle Juszczyk	SF	4.01	-0.48
8.	Miachael Burton	DEN	3.41	-0.74
9.	Adam Prenetice	NO	3.37	-0.87
10.	Andrew Beck	HST	2.88	-1.22
11.	Jakob Johnson	LV	2.35	-1.41
12.	C.J. Ham	MIN	1.78	-1.98
13.	Jason Cabinda	DET	0.00	-3.42

**FIRST TOUCHDOWN:** Fullback Nick Bawden registered a oneyard touchdown on the first carry of his career Week Three vs. NE. He is only the fifth Jets fullback since 1994 to score a rushing touchdown, and the first to do so on his first career carry.

#### LAST FIVE FULLBACK RUSH TDs | New York Jets

(according to Tru Media & NFL GSIS)

Player	Date	Yds	Career Carry
Nick Bawden	09/24/23	1	1
Sheldon Richardson	12/15/13	1	2
John Conner	01/02/11	16	8
Jerald Sowell	09/25/05	1	61
Richie Anderson	09/04/94	1	2



2023 NEW YORK JETS GAME INFORMATION




**MISSED TACKLES FORCED:** Since entering the League in 2021, running back Michael Carter has been among the League's best at forcing missed tackles. Carter has forced missed tackles on 24.34% of his rushing attempts, tied for the fifth-best among all running backs with at least 250 carries since 2021.

#### MISSED TACKLES PCT. | SINCE 2021

(among RBs w/ 250+ carries; according to Pro Football Focus)

Rk	Player	Team	Att.	Broke	Pct.
1.	Javonte Williams	DEN	340	96	28.24%
2.	Nick Chubb	CLV	558	147	26.34%
3.	Dameon Pierce	HST	329	83	25.23%
4.	Michael Carter	Jets	269	65	24.16%
5.	Travis Etienne Jr.	JAX	402	97	24.13%
6.	Josh Jacobs	LV	702	164	23.36%
7.	Raheem Mostert	MIA	280	65	23.21%
8.	Kenneth Walker III	SEA	360	82	22.78%
9.	Aaron Jones	GB	426	95	22.30%
10.	Khalil Herbert	СНІ	283	63	22.26%





**COMPLETION PERCENTAGE:** Among the 49 players with at least 50 coverage snaps in the slot this season, cornerback Michael Carter II has allowed the ninth-lowest completion percentage at 63.6%.

#### COMPLETION PCT. ALLOWED | 2023 SEASON

(min. 50 coverage snaps as slot corner; according to Next Gen Stats)


Rk.	Player	Tm	Snaps	Tgts	Comp%
1.	Dre Greenlaw	SF	50	10	40.0%
2.	Mike Hilton	CIN	110	18	50.0%
3.	Jourdan Lewis	DAL	94	21	52.4%
4.	Cordale Flott	NYG	86	17	52.9%
5.	Julian Blackmon	IND	65	9	55.6%
6.	James Bradberry	PHI	51	7	57.1%
7.	Michael Carter II	Jets	143	24	58.3%
8t.	Dee Alford	ATL	144	34	58.8%
8t.	Arthur Maulet	BLT	105	17	58.8%
8t.	Ja'Quan McMillian	DEN	111	17	58.8%

**AGAINST THE RUN:** Since entering the league (2021), cornerback Michael Carter II as been on of the league-leaders among slot corners for tackles on run plays.

#### TACKLES ON RUSHING ATT. | SINCE 2021

(as slot corner; according to Tru Media)

	. 5			
Rk	Player	Tm	Tkls	TFLs
1.	Taron Johnson	BUF	42	3
2.	Tavierre Thomas	HST	38	1
3.	Kenny Moore II	IND	37	7
3.	Mike Hilton	CIN	37	4
5.	Michael Carter II	Jets	34	2
6.	Nate Hobbs	LV	29	5
7t.	L'Jarius Sneed	KC	23	1
7t.	Richie Grant	ATL	23	1
9.	Arthur Maulet	BLT	22	3
10t.	Antoine Winfield	ТВ	21	1
10t.	Chandon Sullivan	PIT	21	1
10t.	Troy Hill	CAR	21	2
10t.	Will Harris	DET	21	0





**RUN DEFENSE:** Since entering the league (2022), defensive lineman Micheal Clemons has been among the best in stuff percentage (opposing rushing plays for zero or negative yards).

#### STUFF PERCENTAGE | DEFENSIVE LINEMEN SINCE 2022

(min. 200 run defense snaps; according to Next Gen Stats)

Rk	Player	Team	Snaps	Stuffs	Stuff %
1.	Ed Oliver	BUF	275	24	8.73%
2.	Jonathan Greenard	HST	219	15	6.85%
3.	Aaron Donald	LA	368	24	6.52%
4.	Jonathan Bullard	MIN	281	18	6.41%
5.	Shaq Lawson	BUF	245	15	6.12%
6.	Zach Allen	DEN	386	22	5.70%
7.	Shelby Harris	CLV	286	16	5.59%
8.	Gregory Rousseau	BUF	231	12	5.19%
9.	William Gholston	ТВ	314	16	5.10%
10.	Carl Granderson	NO	337	17	5.04%
11.	Samson Ebukam	IND	299	15	5.02%
12.	Malcolm Roach	NO	221	11	4.98%
13.	Kurt Hinish	HST	312	15	4.81%
14.	Micheal Clemons	Jets	251	12	4.78%
15.	Demarcus Lawrence	DAL	340	16	4.71%





**EXPLOSIVE RECEPTIONS:** Among active players, his 23 explosive receptions in his 10th season or later or tied for the sixth-most in the NFL.

#### EXPLOSIVE REC. (16+ YARDS) | Active Players

(after season 10 or later; according to Tru Media)

Rk	Player	Team	Rec	Expl
1.	Travis Kelce	KC	164	39
2.	Julio Jones	PHI	108	38
3.	DeAndre Hopkins	TEN	95	30
4.	Marcedes Lewis	CHI	119	29
5.	Keenan Allen	LAC	120	27
6t.	Jimmy Graham	NO	103	23
6t.	Randall Cobb	ΝΥЈ	103	23
6t.	Adam Thielen	CAR	127	23
9.	Marquise Goodwin	CLE	30	14
10t.	Mike Evans	TB	33	13
10t.	Davante Adams	LV	46	13

**DUAL THREAT:** A return specialist with multiple kick return touchdowns in his career (two punts, one kickoff), he is one of only five players since 2000 with a 60-yard+ play receiving, rushing and both kickoff and punt return.

#### 60-YARD+ PLAYS REC., RUSH, KOR & PR | SINCE 2000

Player	Rec. Yards	Rush Yards	KOR Yards	PR Yards
Randall Cobb	75t	67	108t	80t
Tyreek Hill	79t	70	86t	95t
Tyler Lockett	74	75t	105t	66
Eddie Royal	93t	71t	95t	85t
Leon Washingt	on 64	61	101t	84t





**AMONG THE BEST:** Since joining the Jets (2022), tight end Tyler Conklin is in the top 12 among tight ends in both five+ receptions games (six games, t-10th), and 50+ receiving yard games (seven games, t-8th).

#### TIGHT END RANKS | SINCE 2022

(according to Tru Media)

Player	Team	5+ Rec	Rk	50+ Yds	Rk
Travis Kelce	KC	19	1	20	1
T.J. Hockenson	MIN	15	2	12	3
Evan Engram	JAX	14	3	10	4
Mark Andrews	BLT	10	5	13	2
Dallas Goedert	PHI	11	4	9	5t
George Kittle	SF	7	9t	9	5t
David Njoku	CLV	8	7t	8	8t
Tyler Higbee	LAR	9	6t	7	10t
Hunter Henry	NE	4	12	9	5t
Gerald Everett	LAC	8	7t	5	11
Tyler Conklin	Jets	6	10t	8	8t
Zach Ertz	ARZ	9	6t	4	12

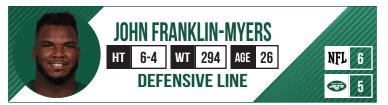
**THIRD DOWN:** Since joining the Jets (2022), tight end Tyler Conklin has caught 29 passes on third down, tied for the third most of any tight end in that span.

#### TIGHT END REC. ON THIRD DOWN | SINCE 2022

(according to Tru Media)

lacc	containing to tha Micula)		
Rk	Player	Team	Rec.
1.	T.J. Hockenson	MIN	44
2.	Travis Kelce	KC	34
3t.	Evan Engram	JAX	29
3t.	Tyler Conklin	NYJ	29
5.	Mark Andrews	BAL	24
6t.	David Njoku	CLE	23
6t.	George Kittle	SF	23
8t.	Gerald Everett	LAC	22
8t.	Cole Kmet	СНІ	22
10t.	Tyler Higbee	LA	21
10t.	Hayden Hurst	CAR	21





**VERSATILE PRESSURE:** Since his first season playing for the Jets (2020), defensive lineman John Franklin-Myers has been one of the league's best at producing pressures whether rushing from an interior defensive line position or from the edge. In that span (since 2020), Franklin-Myers is one of 19 active players with 300 pass rush snaps as both an interior lineman and edge defender and is one of just eight to produce pressure on 10% of his pass rush snaps as both.

#### INT. & EDGE PRESSURE PCT. | SINCE 2020

(min. 300 pass rush snaps, according to Next Gen Stats)

		Interior DL				Edge	
Player	Tm	Snps	Pr	Pct.	Snps	Pr	Pct
Aaron Donald	LA	1365	163	11.9%	429	78	18.2%
Arden Key	TEN	373	56	15.0%	628	89	14.2%
Tyquan Lewis	IND	323	44	13.6%	353	41	11.6%
John Franklin-Myers	Jets	475	62	<b>13.1%</b>	781	95	12.2%
Denico Autry	TEN	588	73	12.4%	835	102	12.2%
Za'Darius Smith	CLV	328	34	10.4%	808	115	14.2%
Charles Omenihu	KC	550	65	11.8%	391	44	11.3%
Leonard Williams	NYG	1226	123	10.0%	326	40	12.3%
J.J. Watt	ARZ	546	69	12.6%	721	67	9.3%
Deatrich Wise	NE	666	60	9.0%	612	79	12.9%
Dawuane Smoot	JAX	358	38	10.6%	788	86	10.9%
Kerry Hyder	HST	410	33	8.0%	581	73	12.6%
Arik Armstead	SF	1010	82	8.1%	357	37	10.4%
Zach Allen	DEN	987	87	8.8%	317	26	8.2%
Yetur Gross-Matos	CAR	387	30	7.8%	533	48	9.0%
Jerry Tillery	LV	909	64	7.0%	344	32	9.3%
Rasheem Green	CHI	607	48	7.9%	498	42	8.4%
DeMarcus Walker	CHI	609	56	9.2%	338	23	6.8%
Jihad Ward	NYG	321	27	8.4%	528	35	6.6%

**CONSISTENT PRESSURE:** Defensive lineman John Franklin-Myers has recorded at least two pressures in each of his last eight games (starting with the 2022 season finale). The active streak is tied for the seventh-longest in league.

#### TWO+ QB PRESSURES IN TEAM GAME | ACTIVE STREAKS

(according to Tru Media)

Rk	Player	Tm
1.	Myles Garrett	CLV
2.	Nick Bosa	SF
3t.	Arden Key	TEN
3t.	Danielle Hunter	MIN
4.	Micah Parsons	DAL
5.	Josh Allen	JAX
6t.	Samson Ebukam	IND
6t.	Bryce Huff	Jets
7t.	Justin Madubuike	BLT
7t.	Bradley Chubb	MIA
7t.	Javon Hargrave	SF
7t.	Denico Autry	TEN
7t.	Jeffery Simmons	TEN
7t.	John Franklin-Myers	Jets
7t.	Sam Hubbard	CIN



**ROOKIE ACCOLADES:** After a record-breaking rookie season in 2022, cornerback Sauce Gardner received First-Team All Pro honors, becoming the first rookie cornerback in 41 years to earn the honor and the first Jets cornerback since Darrelle Revis in 2011. Additionally, he was named Defensive Rookie of the Year he was one of two rookies selected to the 2022 Pro Bowl, and the only starter. He became one of three rookie cornerbacks to start since the merger, joining Everson Walls and Ronnie Lott (both 1981 rookies) • Additionally, since 1970, he is one of just 13 defensive rookies to start the Pro Bowl.

**NO FLY ZONE:** Since entering the league (2022), cornerback Sauce Gardner ranks second among in the NFL in passes defensed.

#### PASS DEFENSED LEADERS • SINCE 2022

(according to Tru Media)

(0.00	, so in a risala,		
Rk	Player	Tm	PDs
1.	Darious Williams	JAX	30
2.	Sauce Gardner	Jets	23
3t.	Denzel Ward	CLV	22
3t.	James Bradberry	PHI	22
5t.	Patrick Peterson	PIT	21
5t.	Martin Emerson	CLV	21
7t.	Levi Wallace	PIT	20
7t.	Charvarius Ward	SF	20
7t.	Darius Slay	PHI	20
7t.	Michael Davis	LAC	20
7t.	Tariq Woolen	SEA	20

**LOCKED UP:** Since 2022, cornerback Sauce Gardner has been targeted five or more times in 11 of 22 career games, allowing under 30 yards in seven of those 11 contests (63.6%), more than twice as good as the league average (28.3%).

Additionally, in those 11, he has allowed an average of 3.3 receptions for 35.4 yards, both top five among the 25 players with at least 10 games of five+ targets.

#### FIVE+ TARGET GAMES | SINCE 2022

No.

20

(outside cornerbacks; according to Next Gen Stats)

Rk	Player	Team	Gms	30+	Pct.
1.	Sauce Gardner	Jets	11	4	36.40%
2t.	Kristian Fulton	TEN	11	5	45.50%
2t.	Tyson Campbell	JAX	11	5	45.50%
4t.	D.J. Reed	Jets	10	5	50.00%
4t.	Tariq Woolen	SEA	10	5	50.00%
6.	James Bradberry	PHI	11	6	54.50%
7.	Xavien Howard	MIA	14	8	57.10%
8.	Denzel Ward	CLV	12	7	58.30%
9.	Charvarius Ward	SF	15	9	60.00%
10t.	A.J. Terrell	ATL	11	7	63.60%
10t.	Derion Kendrick	LAR	11	7	63.60%



**ROOKIE RETURNER:** Among qualified returners (defined as 1.25 returns per team game) this season, undrafted rookie wide receiver/return specialist Xavier Gipson ranks fifth in the league in punt return average.

#### PUNT RETURN AVERAGE | 2023 SEASON

(min. 1.25 returns per team game, according to Tru Media)

Rk	Player	Tm	PR	Yds	TDs	Yd/PR
1.	Rashid Shaheed	NO	13	211	1	16.2
2.	Britain Covey	PHI	15	220	0	14.7
3.	Devin Duvernay	BLT	16	229	0	14.3
4.	DeeJay Dallas	SEA	14	178	0	12.7
5.	Xavier Gipson	Jets	13	157	1	12.1
6.	Derius Davis	LAC	11	128	0	11.6
7.	Jamal Agnew	JAX	11	117	0	10.6
8.	Kalif Raymond	DET	13	138	0	10.6
9.	Jamison Crowder	WAS	15	158	0	10.5
10.	Isaiah McKenzie	IND	14	144	0	10.3



**RUN OFF WIN:** During overtime of Week One vs. BUF, undrafted rookie wide receiver Xavier Gipson returned a punt 65 yards for the game-winning score, earning both AFC Special Teams Player of the Week and Pepsi Rookie of the Week honors. He is the 14th player in franchise history with a punt return touchdown and the fourth rookie (Bill Baird, Terence Mathis, and Kirk Springs). Additionally, only five Jets have returned kicks for touchdowns on kickoff weekend.

### KICKOFF WEEKEND KICK RET. TOUCHDOWNS | New York Jets

(According to Stats Pass)

Player Xavier Gipson	Date 09/11/23	Type Punt	Yards 65
Andre Roberts	09/10/18	Punt	78
Jeremy Kerley	09/09/12	Punt	68
Chad Morton	09/08/02	Kickoff (2)	98,96
Chris Farasopoulos	09/17/72	Punt	65





**EXPLOSIVE:** Since entering the league (2022) as a secondround pick, running back Breece Hall is one of the leaders among running backs in percentage of explosive runs (gains of 12+ yards) and explosive plays (also receptions of 16+ yards).

#### EXPLOSIVE PLAY PCT. | SINCE 2022

(min. 100 touches • according to Tru Media)

Rk	Player	Team	Touch	Expl	Pct.					
1.	J.K. Dobbins	BLT	109	15	13.5%					
2.	Nick Chubb	CLV	361	43	11.6%					
3.	Breece Hall	Jets	196	25	11 <b>.6</b> %					
	EXPLOSIVE RUN PCT.   SINCE 2022 (min. 100 touches • according to Tru Media)									
Rk	Player	Team	Rush	Expl	Pct.					
1.	J.K. Dobbins	BLT	100	14	14.0%					
2.	Bijan Robinson	ATL	92	11	12.0%					
3.	Nick Chubb	CLV	330	39	11.8%					
4.	Breece Hall	Jets	158	18	11.4%					

**YARDS PER CARRY:** Following his performance at DEN (10/8), the 12th game of his career, running back Breece Hall first in yards per carry over a player's first 12 career games (min. 100 carries) since 1970.

278

31

11.2%

MIA

#### YARDS PER CARRY | FIRST 12 CAREER GAMES

(min. 100 carries • according to Tru Media)

Raheem Mostert

5.

Rk	Player	Team	YPC
1.	Breece Hall	Jets	6.34
2.	Franco Harris	PIT	6.32
3.	Phillip Lindsay	DEN	6.08
4.	Adrian Peterson	MIN	5.86
5.	Bo Jackson	OAK	5.79

**TOP SPEED:** During the Week Five matchup at DEN, Hall broke free for a 72-yard touchdown, the third longest rush in the League this season. On this rush, he reached a top speed of 21.50 mph, tied for the ninth-fastest in the League this season.

#### TOP SPEEDS REACHED | 2023 SEASON

(according to Next Gen Stats)

Rk	Player	Team	Pos	Speed	Week
1.	Tyreek Hill	MIA	WR	22.01	5
2.	Devon Achane	MIA	RB	21.93	3
3.	Devon Achane	MIA	RB	21.76	5
4.	Tyreek Hill	MIA	WR	21.66	1
5.	Raheem Mostert	MIA	RB	21.62	2
6.	Kenneth Walker	CLV	RB	21.56	8
7.	Ja'Marr Chase	CIN	WR	21.54	5
8.	Tyreek Hill	MIA	WR	21.52	1
9t.	Breece Hall	Jets	RB	21.50	5
9t.	Devon Achane	MIA	RB	21.50	3

- CONTINUED -

2023 NEW YORK JETS GAME INFORMATION



TOP 10 PERFORMANCE: In his 12th career game, Hall produced the ninth most single-game rushing yards in franchise history with 177 yards at DEN (10/8). Among the top 10 performances, his 8.0 yards per carry is the third highest.

#### SINGLE-GAME RUSHING | New York Jets

(min. 50 touches • according to Tru Media)

Rk	Player	Date	Орр	Att	Yds	Avg	TD
1.	Isaiah Crowell	10/07/18	DEN	15	219	14.6	1
2.	Thomas Jones	10/18/09	BUF	22	210	9.5	1
3.	Curtis Martin	12/03/00	IND	30	203	6.8	1
4.	Adrian Murrell	10/27/96	at ARZ	31	199	6.4	1
5.	Curtis Martin	09/12/04	CIN	29	196	6.8	1
6.	Freeman McNeil	09/15/85	BUF	18	192	10.7	2
7.	Freeman McNeil	11/15/87	at KC	26	184	7.1	0
8.	Matt Snell	10/17/64	HST	31	180	5.8	0
9.	Breece Hall	10/08/23	at DEN	22	177	8.0	1
10.	Curtis Martin	12/14/03	PIT	30	174	5.8	0

Totaling 194 yards from scrimmage, this was his second career game with 190+ scrimmage yards. He is one of just 10 players since 1970 with at least two 190+ scrimmage yard performances in his first 12 career games.

#### MULTIPLE 190-YARD SCRIMMAGE GAMES | FIRST 12 GAMES

(Since 1970, according to Tru Media)

Player	Team	Season(s)	No.
Edgerrin James	IND	1999	3
Fred Taylor	JAX	1998	3
Eric Dickerson	LAN	1983	3
Breece Hall	Jets	2022-23	2
Doug Martin	TB	2012	2
Adrian Peterson	MIN	2007	2
Julius Jones	DAL	2004	2
Joe Delaney	KC	1981	2
Billy Sims	DET	1980	2
Ottis Anderson	STL	1979	2



With all of the different personnel groupings, we were trying to mix-and-match, moving our corners around so they couldn't get a beat on it. You can't do it without a guy like Bryce and his ability to communicate. He's so smart on the football field, managing the back end and making sure we were aligned the way we needed to be every play. He's awesome. He's such a good dude.

- Head Coach Robert Saleh (10/15)

ANSWERING THE CALL: In his second straight start (vs. PHI 10/15) due to injury to DJ Reed, cornerback Bryce Hall allowed a 33.9 passer rating and 42.9% completion percentage on a team-high 40 coverage snaps. The passer rating allowed was the second lowest of his career (min. 25 coverage snaps) and the fifth-lowest completion percentage of his career. Against DeVonta Smith (95 rec. for 1,196 yards in 2022) in coverage, Hall had 10 coverage snaps, was targeted three times and didn't give up a reception and registered his first interception of the season, allowing a 0.0 passer rating.

#### BRYCE HALL IN COVERAGE | SINCE START OF 2022

(according to Next Gen Stats)

	Snaps	Tgts	Rec	Yds	TD	INT	PD Rate
Prev. 22 Weeks	10	3	2	34	1	0	0 144.4
2023 Weeks 5 & 6	69	10	5	72	0	1	2 34.2

Overall this season, Hall has allowed a 34.2 passer rating. Among the 88 players with 50+ coverage snaps as an outside cornerback this season, Hall ranks first in passer rating allowed.

#### PASSER RATING ALLOWED | 2023 SEASON

(min. 50 coverage snaps as outside CB; according to Next Gen Stats)

Rk	Player	Tm	Tgts	Rec	Yds	TD	INT	PD	Rate
1.	Bryce Hall	Jets	10	5	72	0	1	2	34.2
2.	Paulson Adebo	NO	29	14	167	0	2	8	37.6
3.	Daron Bland	DAL	25	13	153	0	2	7	37.6
4.	Martin Emerson	CLV	36	14	235	0	2	6	38.5
5.	D.J. Turner	CIN	11	3	45	0	0	1	44.1
6.	Rock Ya-Sin	BLT	14	5	36	0	0	2	44.3
7.	Joey Porter	PIT	16	5	101	1	1	3	49.2
8.	Denzel Ward	CLV	38	19	184	0	1	7	53.0
9.	Jeff Okudah	ATL	18	7	90	0	0	1	55.3
10.	Jaylon Johnson	CHI	30	16	188	1	2	4	56.0





**UNTIL THE WHISTLE:** Since long snapper Thomas Hennessy was acquired via trade prior to final cutdowns (2017), is tied-first among all NFL long snappers in special teams tackles with 20 • Additionally, he has at least two special teams tackles in each of his first six seasons, one of only two active streaks that long in the league.

#### SPECIAL TEAMS TACKLES • LONG SNAPPERS

(active players since 2017 • according to Tru Media)

Rk	Player	Team	Total
1t.	Thomas Hennessy	Jets	22
2.	Rick Lovato	PHI	20
3t.	Jon Weeks	HST	16
3t.	John Harris	LAC	16
5.	Charley Hughlett	CLV	14

#### ACTIVE SPECIAL TEAMS TACKLES STREAKS • LONG SNAPPERS

(according to Tru Media)

Rk	Player	Team	Total	Streak
1.	J.J. Jansen	CAR	16	11
2.	Thomas Hennessy	Jets	22	7
3.	Josh Harris	LAC	14	5
4t.	Ross Matiscik	JAX	10	4
4t.	Jacob Bobenmoyer	LV	12	4
4t.	Andrew DePaola	MIN	9	4





**ELITE PRESSURE:** This season, defensive lineman Bryce Huff leads all defenders with at least 100 pass rush snaps in pressure percentage, registering a QB pressure on 26.5% of his pass rush snaps.

#### PRESSURE RATE | 2023 SEASON

(min. 100 pass rush snaps; according to Next Gen Stats)

Rk	Player	Team	PRush	QBP	QBP %
1.	Bryce Huff	Jets	117	31	26.50%
2.	Micah Parsons	DAL	196	46	23.47%
3.	Rashan Gary	GB	126	28	22.22%
4.	Myles Garrett	CLV	172	35	20.35%
5.	Osa Odighizuwa	DAL	124	24	19.35%
6.	Trey Hendrickson	CIN	178	34	19.10%
7.	Alex Highsmith	PIT	200	38	19.00%
8.	Josh Allen	JAX	253	48	18.97%
9.	Kyle Van Noy	BLT	108	20	18.52%
10.	Andrew Van Ginkel	MIA	138	25	18.12%

**SUSTAINED STREAK:** Since Week 17 of 2022, defensive lineman Bryce Huff has had at least two+ quarterback pressures in every Jets game. Those eight consecutive games are tied for the sixth-longest active streak in the league.

### TWO+ QB PRESSURES IN TEAM GAME | ACTIVE STREAKS

(according to Tru Media)

	5			
Rk	Player	Tm	Start	No.
1.	Myles Garrett	CLV		20
2.	Nick Bosa	SF		18
3t.	Arden Key	TEN		12
3t.	Danielle Hunter	MIN		12
4.	Micah Parsons	DAL		11
5.	Josh Allen	JAX		10
6t.	Samson Ebukam	IND		9
6t.	Bryce Huff	Jets		9
7t.	Justin Madubuike	BLT		8
7t.	Bradley Chubb	MIA		8
7t.	Javon Hargrave	SF		8
7t.	Denico Autry	TEN		8
7t.	Jeffery Simmons	TEN		8
7t.	John Franklin-Myers	Jets		8
7t.	Sam Hubbard	CIN		8




SHOT OUT OF A CANNON: This season, among the over 100 pass rushers with at least 100 pass rush snap, defensive lineman Bryce Huff has posted the seventh fastest get-off time (defined by Next Gen Stats as the time - in seconds - it takes the defensive player to cross the line of scrimmage after the snap). In the NGS era (since 2016), Huff is also top 15 in career get-off time.

#### AVERAGE GET-OFF TIME | 2023 SEASON

(min. 100 pass rush snaps; according to Next Gen Stats)

Rk	Player	Tm	Career	Press	2023
1.	Myles Garrett	CLV	0.62	35	0.615
2.	Josh Sweat	PHI	0.69	44	0.692
3.	Trey Hendrickson	CIN	0.72	34	0.719
4.	Nick Bosa	SF	0.74	41	0.741
5.	Haason Reddick	PHI	0.68	36	0.741
6.	Jerry Hughes	HST	-	20	0.747
7.	Bryce Huff	Jets	0.67	31	0.750
8.	Leonard Floyd	BUF	-	26	0.759
9.	Will Anderson	HST	-	26	0.762
10.	Kwity Paye	IND	-	19	0.766






STARTING OFF STRONG: With 2.0 sacks in his Jets debut, defensive lineman Quinton Jefferson became just the 12th Jet since 1982 with at least 2.0 sacks on Kickoff Weekend. Jefferson becomes the third Jets player to do so in their debut on Kickoff Weekend.

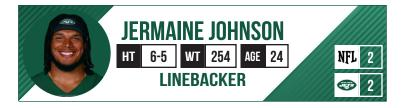
### **KICKOFF WEEKEND SACKS · NEW YORK JETS**

(since 198	2, according StatsPass)		
Rk	Player	Date	Sacks
1.	Mark Gastineau	09/02/84	4.0
2.	Leonard Williams	09/11/16	2.5
3t.	Quinton Jefferson*	09/11/23	2.0
3t.	Marcus Maye	09/13/20	2.0
3t.	Steve McLendon*	09/11/16	2.0
3t.	Bryan Thomas	09/07/08	2.0
3t.	John Abraham	09/04/03	2.0
3t.	Shaun Ellis	09/04/03	2.0
3t.	Bryan Cox*	09/06/98	2.0
3t.	Hugh Douglas	09/01/96	2.0
3t.	Marvin Washington	09/04/94	2.0
3t.	Barry Bennett	09/08/85	2.0
		*New York	lets Debut

'New York Jets Debut



# 2023 NEW YORK JETS GAME INFORMATION



**IN BUNCHES:** Linebacker Jermaine Johnson registered three pressures vs. PHI (10/15), his second straight game with three+ pressures and third this season (all Jets wins). Among first-and second-year players this season, Johnson's three three+ pressure games are tied for the seventh most in the league.

#### THREE+ PRESSURE GAMES | 2023 SEASON

(according to Tru Media)

Rk	Player	Team	Last	No.
1.	George Karlaftis	KC	10/29/2023	7
2t.	Aidan Hutchinson	DET	10/22/2023	6
2t.	Byron Young	LAR	10/15/2023	6
4t.	Travon Walker	JAX	10/29/2023	5
4t.	Nik Bonitto	DEN	10/29/2023	5
4t.	Boye Mafe	SEA	10/29/2023	5
4t.	Jalen Carter	PHI	10/8/2023	5
8t.	Kayvon Thibodeaux	NYG	10/29/2023	4
8t.	Devonte Wyatt	GB	10/29/2023	4
8t.	Jermaine Johnson	Jets	10/29/2023	4
8t.	Bryan Bresee	NO	10/29/2023	4
8t.	Will Anderson	HST	10/15/2023	4
8t.	Tuli Tuipulotu	LAC	10/29/2023	4

**RARE PERFORMANCE:** Additionally, in the game vs. PHI (10/15), linebacker Jermaine Johnson also had a single-game best three passes defensed, the first three PDs of his career. Since 2016 (when pressures were first tracked), Johnson is just the 12th player and only the second Jet (Kony Ealy; Week Four, 2017) with three+ pressures and three+ passes defensed in a game.

#### THREE+ PRESSURE & THREE+ PD GAMES | SINCE 2016 (according to Tru Media)

(abbei anig to it a tio	(according to that found)							
Player	Team	Date	Press	PD				
Jermaine Johnson	Jets	10/15/23	3	3				
A.J. Epenesa	BUF	10/08/23	4	3				
Trent McDuffie	KC	10/08/23	3	3				
Zach Allen	ARZ	10/02/22	3	3				
Maxx Crosby	LV	01/09/22	11	3				
T.J. Watt	PIT	10/17/21	4	3				
T.J. Watt	PIT	11/08/20	10	3				
Joe Schobert	CLV	11/14/19	4	4				
Jordan Whitehead	TB	09/29/19	3	3				
Akiem Hicks	CHI	12/23/18	4	3				
Carlos Dunlap	CIN	09/13/18	5	3				
Kony Ealy	Jets	10/01/17	3	4				
Carlos Dunlap	CIN	12/04/16	6	4				
Jabaal Sheard	NE	12/04/16	3	3				



**THE HITS KEEP COMING:** Among all active NFL Players with at least 50 games played, defensive lineman Carl Lawson ranks in the top 10 in quarterback hits per game.

#### QUARTERBACK HITS PER GAME - ACTIVE PLAYERS (according to Tru Media)

Rk	Player	Team	GP	QB Hits	Hits/Gm
1.	Nick Bosa	SF	59	125	2.12
2.	T.J. Watt	PIT	94	178	1.89
3.	Myles Garrett	CLE	91	159	1.75
4.	Aaron Donald	LA	146	248	1.70
5.	Joey Bosa	LAC	90	142	1.58
6.	Von Miller	BUF	165	247	1.50
7.	Carl Lawson	ΝΥЈ	72	107	1.49
8.	Matt Judon	NE	114	165	1.45
9.	Maxx Crosby	LV	73	102	1.40
10.	Chris Jones	KC	114	158	1.39

**JET SPEED:** In NGS history (since 2016), defensive lineman Carl Lawson has posted the second fastest averaeg get-off time (defined by Next Gen Stats as the time - in seconds - it takes the defensive player to cross the line of scrimmage after the snap) among players with at least 1,000 pass rush snaps. Among the top 10, Lawson is one of just three active players.

#### AVERAGE GET-OFF TIME | NGS HISTORY

(min. 1,000 pass rush snaps • according to Next Gen Stats)

Rk	Player	Active	Snaps	QBP %	Get-Off
1.	Vic Beasley		1,618	11.0%	0.718
2.	Carl Lawson	Jets	1,640	1 <b>4.9</b> %	0.726
3.	Ryan Kerrigan		1,946	14.4%	0.733
4.	Chris Long		1,161	12.5%	0.734
5.	Cameron Wake		1,158	15.5%	0.735
6.	Myles Garrett	CLV	2,732	16.3%	0.746
7.	Cassius Marsh		1,120	11.1%	0.754
8.	Dee Ford		1,333	13.6%	0.763
9.	Vinny Curry		1,346	13.0%	0.767
10.	Derek Barnett	PHI	1,613	12.4%	0.771





**PLAYMAKER:** Over the last four seasons (since 2019), wide receiver Allen Lazard is one of 32 players in the NFL with 50+ explosive plays (receptions of 16+ yards or runs of 12+ yards) and 20 receiving touchdowns.

## 50+ EXPLOSIVE PLAYS & 20+ REC. TDs · SINCE 2019

(explosive reception is 16+ yards | explosive rush is 12+ yards)

Blaver	Team	Tar	TDs	Eval
Player				Expl
Stefon Diggs	BUF	668	41	127
Gabe Davis	BUF	265	25	58
Mike Evans	TB	523	46	120
Tyreek Hill	MIA	640	50	141
Chris Godwin	TB	530	26	99
Davante Adams	LV	696	51	123
Allen Lazard	Jets	287	21	55
Marquise Brown	ARZ	493	28	75
Cooper Kupp	LAR	585	37	109
Diontae Johnson	PIT	578	21	64
A.J. Brown	PHI	523	42	115
Terry McLaurin	WAS	540	24	110
Tyler Lockett	SEA	515	38	93
DK Metcalf	SEA	545	37	98
Deebo Samuel	SF	372	29	108
Brandon Aiyuk	SF	346	22	87
DeAndre Hopkins	TEN	523	28	89
Christian Kirk	JAX	483	25	81
D.J. Chark	CAR	316	20	68
Calvin Ridley	JAX	346	20	80
Amari Cooper	CLV	543	31	99
CeeDee Lamb	DAL	443	25	110
Keenan Allen	LAC	616	29	93
Mike Williams	LAC	423	21	94
Marvin Jones	DET	417	25	75
Adam Thielen	CAR	428	41	70
Justin Jefferson	MIN	529	29	131
Tyler Boyd	CIN	478	21	69
Tee Higgins	CIN	369	21	78
Curtis Samuel	WAS	346	20	67
D.J. Moore	CHI	591	24	122
Ja'Marr Chase	CIN	347	26	58





**PINNED DOWN:** This season, veteran punter Thomas Morstead ranks 13th in yards per punt (47.9), but seventh in net yards per punt (44.4). He has placed 16 punts inside the 20-yard line (5th), nine inside the 10-yard line (1st), and four within the five-yard line (1st).

#### PUNTS INSIDE THE 20, 10, & 5-YARD LINE | 2023 SEASON

(according to Tru Media)

Player	Tm P	unts	In20	Rk	In10	Rk	ln5	Rk
<b>Thomas Morstead</b>	Jets	40	16	5	9	1	4	1
Jordan Stout	BLT	35	17	3	8	3	3	2
Bryce Baringer	NE	40	20	1	6	5	2	5
Logan Cooke	JAX	32	20	1	9	1	1	10
Mitch Wishnowsky	SF	25	14	9	8	3	3	2
Johnny Hekker	CAR	31	11	14	5	9	3	2
A.J. Cole	LV	22	13	10	6	5	0	11
Jack Fox	DET	26	13	10	5	9	1	10
Jake Camarda	ТΒ	33	15	7	4	12	1	10
Lou Hedley	NO	39	17	3	3	17	1	10

**BETTER WITH AGE:** Among punters that were 37+ years of age on September 1st of that season, Thomas Morstead's 44.1 net average is the best among the 68 times a player has had at least 10 punts.

#### NET PUNTING AVERAGE | 37+ YEARS OLD

(min. 10 punts; according to Tru Media)

Rk	Player	Year	Age	Punts	Net Avg.
1.	Thomas Morstead	2023	37.5	40	44.0
2.	Sam Koch	2020	38.1	51	42.5
3.	Andy Lee	2021	39.1	51	41.9
4.	Shane Lechler	2017	41.1	92	41.3
5.	Andy Lee	2019	37.1	61	41.2
6.	Donnie Jones	2017	37.2	67	40.6
7.	Dustin Colquitt	2019	37.3	48	40.3
8.	Scott Player	2007	37.7	13	40.3
9.	Andy Lee	2022	40.1	67	40.3
10.	Jeff Feagles	2008	42.5	64	40.2



**NFL HISTORY:** Punter Thomas Morstead currently ranks in the top 10 in net punting average, averaging 41.6 net yards on his 838 career punts • Has posted a net punting average of at least 40.0 yards in every season since 2011, with his 12 consecutive-season streak is the longest active streak in the league, seven seasons longer than next best active and three seasons longer than any other streak in that span • Additionally, in nine of those 12 seasons, he has ranked in the top 10 in punting average and net punting average, including leading the league in net average in 2018 All-Pro season.

#### **CAREER NUMBERS & RANKS**

(min. 250 career punts • according to StatsPass)

Stat	No.	Rank	Active
Punts	838	40th	2nd
Yards	39,059	32nd	2nd
Average	46.6	11th	7th
Net Average	41.7	5th	5th
In20	313	11th	2nd

#### CAREER NET PUNTING AVERAGE | SINCE 1976

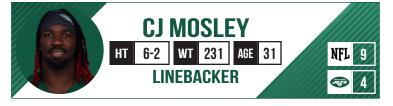
(min. 250 career punts; according to StatsPass)

Rk	Player	Season	Punt	NetAvg
1.	Logan Cooke	2018-Active	359	43.3
2.	Johnny Hekker	2012-Active	831	43.0
3.	Michael Dickson	2018-Active	375	42.9
4.	Cameron Johnston	2018-Active	385	41.9
5.	Thomas Morstead	2009-Active	838	41.7
6.	Tress Way	2014-Active	672	41.4
7.	Bryan Anger	2012-Active	799	41.2
8.	Rigoberto Sanchez	2017-2021	301	41.4
9.	Sam Martin	2013-Active	654	41.2
10.	Mitch Wishnowsky	2012-Active	251	41.0

#### CONSEC. YEARS w/ 40.0+ NET PUNT AVG. • SINCE 2011

(according to Tru Media)

Rk	Player	Team	Start	End
1.	Thomas Morstead	Jets	2011	Active
2.	Dustin Colquitt		2011	2019
3t.	Johnny Hekker	CAR	2013	2019
3t.	Matt Bosher		2012	2018
5t.	Tress Way	WAS	2018	Active
5t.	Michael Dickson	SEA	2018	Active
5t.	Logan Cooke	JAX	2018	Active
5t.	Cameron Johnston	HST	2018	Active
5t.	Brett Kern		2017	2021
5t.	Shane Lechler		2007	2011



**TACKLING MACHINE:** Since entering the league (2014), linebacker and four-time team captain CJ Mosley ranks in the top 10 in tackles per game among all players with at least 50 games played.

#### TACKLES PER GAME | ACTIVE PLAYERS SINCE 2014

(min. 50 games played; according to Tru Media)

Rk	Player	Tm	GP	Tkls
1.	Bobby Wagner	145	1335	9.21
2.	Roquan Smith	86	774	9.00
3.	Luke Kuechly	86	772	8.98
4.	Shaquille Leonard	68	595	8.75
5.	Jordyn Brooks	54	468	8.67
6.	Blake Martinez	84	700	8.33
7.	C.J. Mosley	119	980	8.24
8.	Foyesade Oluokun	89	730	8.20
9.	Lavonte David	141	1128	8.00
10.	Fred Warner	89	704	7.91

**150+ TACKLE SEASON:** With a single-season best 168 tackles in 2021 and 158 tackles in 2022, linebacker and team captain CJ Mosley became just the eighth player (nine occurrences) since 2000 with 150+ tackles in consecutive seasons.

#### CONSECUTIVE SEASONS WITH 150+ TACKLES | SINCE 2000

(according to Tru Media)

Player	Start	End	No.
Luke Kuechly	2012	2014	3
Donnie Edwards	2003	2005	3
Jordyn Brooks	2021	Active	2
CJ Mosley	2021	Active	2
Foye Oluokun	2021	Active	2
Roquan Smith	2021	Active	2
Blake Martinez	2019	2020	2
Zach Thomas	2005	2006	2
Zach Thomas	2002	2003	2

**MORE THAN TACKLES:** Since entering the League in 2014, linebacker and team captain CJ Mosley is the only active player to record 900+ tackles, 10+ sacks, 10+ interceptions. Among active linebackers, Mosley ranks in the top 15 in all three categories, including the top five in tackles and interceptions.

CJ MOSLEY NOS. & RANKS AMONG LBs | CAREER

(active players, according to Tru Media)


Stat	No.	Rk
Tackles	980	4th
Sacks	12	50th
Interceptions	12	t-3rd



**ALL OVER THE FIELD:** Mosley is one of nine Jets players to record at least 10 tackles and at least one interception in a game, after doing so Week Four vs. KC.

# **10 + TACKE AND 1+ INTERCEPTION GAMES • New York Jets** (according to TruMedia)

Rk	Player	Pos.	No. of Gms
1.	Marvin Jones	LB	3
2.	C.J. Mosley	LB	2
3t.	Eric Barton	LB	1
3t.	James Farrior	LB	1
3t.	Victor Green	S	1
3t.	Jaiquawn Jarrett	S	1
3t.	Jon McGraw	S	1
3t.	Kerry Rhodes	S	1
3t.	Jonathan Vilma	LB	1





**AMONG THE BEST:** Over the last three seasons (2021-23), cornerback DJ Reed has ranked in the top 10 among outside cornerbacks with at least 100 targets in passer rating allowed, yards per attempt allowed, yards per snaps allowed, yards after catch per reception allowed.

#### OUTSIDE CBs NOs. & RANKINGS | SINCE 2021

(min. 100 tgts as an outside CB; according to Next Gen Stats)

Stat	No.	Rank
Coverage Snaps	1,141	5th
Targets	178	12th
Passer Rating Allowed	71.6	6th
Yards/Att. Allowed	5.7	3rd
Yards/Snap Allowed	0.9	t-1st
YAC/Rec. Allowed	2.6	6th

**TACKLE LEADER:** Over his last three seasons (2021-23), cornerback DJ Reed has been one of the most active tacklers among outside cornerbacks, both in coverage and run support, ranking first in total tackles and tackle against the run.

#### **OUTSIDE CBs TACKLE LEADERS | SINCE 2021**

(according to Next Gen Stats)

Rk	Player	Team	Run	Run Rk	Total
1.	Charvarius Ward	SF	66	2	188
2.	D.J. Reed	ΝΥЈ	73	1	183
3.	Tyson Campbell	JAX	55	3	160
4.	Michael Davis	LAC	53	t-4	151
5.	Kendall Fuller	WAS	40	9	144
6.	Marco Wilson	ARI	32	t-30	144
7.	Patrick Surtain	DEN	37	t-16	143
8.	Darius Slay	PHI	31	t-32	139
9.	Jamel Dean	ТВ	39	t-12	138
10.	A.J. Terrell	ATL	47	5	136





**IRON LAKEN:** After guard Laken Tomlinson missed the first game of 2017 due to a trade from DET to SF just 10 days prior to the start of the season, he has started every game since, 103 consecutive at left guard, the sixth longest active streak in the league and second among guards.

#### **CONSECUTIVE STARTS** | ACTIVE STREAKS

(according to Tru Media)

	-					
Rk	Player	Pos.	Team	Start	No.	R
1.	Jake Matthews	OL	ATL	09/18/14	153	1
2.	Jason Kelce	OL	PHI	11/02/14	145	1
3.	Charles Leno Jr.	OL	WAS	10/04/15	134	3
4.	Kevin Byard	S	TEN	11/13/16	112	3
5.	Joel Bitonio	OL	CLV	09/10/17	105	3
6.	Laken Tomlinson	OL	Jets	09/17/17	103	3
7t.	Leonard Floyd	DL	BUF	09/09/18	89	3
7t.	Taylor Moton	OL	CAR	09/09/18	89	3
9.	DaQuan Jones	DL	BUF	09/09/18	88	3
						-



2023 NEW YORK JETS GAME INFORMATION




**SHORT GAME:** Since joining the Jets (2022), tight end C.J. Uzomah has registered two one-yard touchdown receptions, the most recent coming vs. KC (10/1) this season. Among the 11 players with multiple one-yard TD receptions, he is one of seven with scores on all of his targets.

#### ONE-YARD TD REC. | SINCE 2022

(according to Tru Media)

Rk	Player	Pos.	Tm	Tar	TDs
1t.	Austin Ekeler	RB	LAC	3	3
1t.	Adam Thielen	WR	CAR	4	3
3t.	Davante Adams	WR	LV	2	2
3t.	Mike Evans	WR	TB	4	2
3t.	Russell Gage	WR	TB	3	2
3t.	Zander Horvath	RB	PIT	2	2
3t.	Travis Kelce	TE	KC	3	2
3t.	Cade Otton	TE	TB	2	2
3t.	Donald Parham	TE	LAC	2	2
3t.	C.J. Uzomah	TE	Jets	2	2
3t.	Shane Zylstra	TE	DET	2	2





**INTERCEPTION MACHINE:** In the 2023 season opener vs. BUF (9/11), safety Jordan Whitehead registered three interceptions of Josh Allen, his first multi-interception game. He is the ninth player in franchise history with a three interception game, and the first since Hall of Famer Ty Law in the 2005 season finale.

#### THREE INTERCEPTION GAMES • NEW YORK JETS

(since 2000 • according to Tru Media)

Player	Date	INTs
Jordan Whitehead	09/11/23	3
Ty Law	01/01/06	3
Marcus Coleman	10/23/00	3
Marcus Turner	11/20/94	3
Erik McMillan	10/23/88	3
Rich Sowells	09/23/73	3
Bill Baird	10/31/64	3
Dainard Pailson	09/28/63	3
Lee Riley	12/08/62	3

**NO FLY ZONE:** This season, safety Jordan Whitehead ranks in the top 10 in passes defensed, including in the top three among safeties.

#### SAFETY PASS DEFENSED LEADERS | 2023 SEASON (according to Tru Media)

lacco	sharing to the Media,			
Rk	Player	Tm	INTs	PDs
1t.	Brandon Stephens	BAL	2	8
1t.	Reed Blankenship	PHI	2	8
3.	Jordan Whitehead	NYJ	3	7
4t.	Antoine Winfield	TB	0	6
4t.	Justin Reid	KC	1	6
4t.	Xavier McKinney	NYG	0	6
4t.	Camryn Bynum	MIN	2	6
8t.	Mike Edwards	KC	1	5
8t.	Geno Stone	BAL	5	5
8t.	Julian Love	SEA	1	5
8t.	Dax Hill	CIN	2	5

# JORDAN WHITEHEAD

**NO RUN ZONE:** In addition to his numbers in pass defense, safety Jordan Whitehead has been one of the league leaders among defensive backs in run stops since joining the Jets. Since 2022, the safety ranks in the top for most stops against the run.

# DEFENSIVE BACK RUN STOP LEADERS | SINCE 2022

(according to Next Gen Stats)

	5			
Rk	Player	Active	Tkls	Stops
1.	Grant Delpit	CLE	101	54
2.	Rayshawn Jenkins	JAX	82	49
3.	Donovan Wilson	DAL	77	45
4.	Richie Grant	ATL	96	40
5.	Jalen Pitre	HOU	99	39
6.	Budda Baker	ARI	70	38
7.	Jordan Whitehead	Jets	70	37
8t.	Jabrill Peppers	NE	53	35
9t.	Derwin James	LAC	81	35
10.	Kamren Curl	WAS	75	34

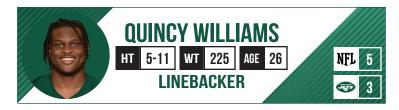
**SAFETY STANDOUT:** Safety Jordan Whitehead finished his first season as a Jet (2022) as one of 11 defensive backs with 80+ tackles, four+ passes defensed, four+ tackles for loss, and two interceptions • Nothing new for him, he has started his career with five consecutive seasons of 60+ tackles, four+ PD, four+ TFLs, one of 14 players with a five+ season streak since 2000 and the only one to do so in their first five years in the NFL.

#### CONSEC. SEASONS w/ 60+ TACKLES, 4+ PD & 4+TFLs

(since 2000 • according to Tru Media)

Player	Pos.	Start	End	No.
Luke Kuechly	LB	2012	2019	8
Lance Briggs	LB	2008	2013	6
Karlos Dansby	LB	2008	2013	6
Ronde Barber	СВ	2008	2012	5
Lavonte David	LB	2012	2016	5
Demario Davis	LB	2018	Active	5
London Fletcher	LB	2008	2012	5
Roman Harper	S	2008	2012	5
James Laurinaitis	LB	2009	2013	5
C.J. Mosley	LB	2014	2018	5
Paul Posluszny	LB	2009	2013	5
Lawrence Timmons	LB	2009	2013	5
Jordan Whitehead	S	2018	Active	5
Patrick Willis	LB	2008	2012	5





**BIG STOPS:** So far this season, 66.2% of linebacker Quincy Williams' tackles have been stops (defined by NGS as tackles that result in a successful play for the defense based on the yards to go by down: 40%+ on first down, 50%+ on second down, conversion on 3rd/4th down), ranking him in the top 10 in the League among linebackers.

#### PCT. OF STOPS ON TACKLES | 2023 SEASON

(Linebackers w/ min. 45 tackles, according to Next Gen Stats)

Rk	Player	Team	Tkls	Stops S	top/Tkl
1.	Nate Landman	ATL	51	34	66.7%
2.	Quincy Williams	NYJ	71	47	66.2%
3.	Frankie Luvu	CAR	51	33	64.7%
4.	Bobby Wagner	SEA	76	49	64.5%
5.	Jordyn Brooks	SEA	67	42	62.7%
6.	Lavonte David	TB	67	42	62.7%
7.	Ja'Whaun Bentley	NE	55	34	61.8%
8.	Jahlani Tavai	NE	47	29	61.7%
9.	Azeez Al-Shaair	TEN	73	44	60.3%
10.	Devin Lloyd	JAX	47	28	59.6%

**LAST SECOND SACKS:** Against DEN (10/8), linebacker Quincy Williams produced two sacks in the final two minutes of the, the second of which was recovered and returned for a game-sealing touchdown. This is only the second time in franchise history that this has occurred, and the ninth time since 2018.

# MULTIPLE SACKS IN FINAL 2:00 MINS | SINCE 2018

	Player	Team	Date	Result	Sacks	FFs
	Quincy Williams	Jets	10/08/23	W 31-21	2.0	1
	Harrison Smith	MIN	10/01/23	W 21-13	2.0	0
	Micah Parsons	DAL	10/23/22	W 24-6	2.0	1
	Malik Reed	DEN	10/31/21	W 17-10	2.0	1
	Josh Uche	NE	09/19/21	W 25-6	2.0	0
	Nate Hall	HST	11/26/20	W 41-25	2.0	1
	Shaquil Barrett	ТВ	12/29/19	L 22-28	2.0	0
	Cameron Jordan	NO	11/28/19	W 26-18	2.0	0
	Kyler Fackrell	GB	09/30/18	W 22-0	2.0	0

- CONTINUED -

# QUINCY WILLIAMS

**PLAYMAKER:** In addition to his tackles, linebacker Quincy Williams is one of just 13 players with at least 250 tackles, 10 passes defensed and five sacks.

#### 250+ TACKLES, 5+ SACKS & 10+ PDs | Since 2021

(according to Tru Media)

Player	Team	Tkls	Sacks	PDs
Lavonte David	TB	288	7.0	10
Devin White	ТВ	299	9.0	10
Demario Davis	NO	268	11.5	16
Patrick Queen	BAL	284	10.5	10
Roquan Smith	BAL	414	9.0	14
Bobby Wagner	SEA	386	9.0	11
Jordyn Brooks	SEA	411	6.0	11
Jordan Hicks	MIN	314	7.0	18
Quincy Williams	Jets	284	7.0	12
T.J. Edwards	CHI	367	5.0	12
Derwin James	LAC	270	6.0	14
Harrison Smith	MIN	254	6.0	18
Eric Kendricks	LAC	320	6.0	12

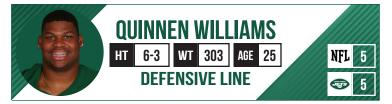
**TACKLING MACHINE:** Linebacker Quincy Williams posted 100 tackles for the second consecutive season while adding a single-season best 12 tackles for loss in 2022 • With 255 tackles and 25 tackles for loss since joining the Jets as a waiver claim (2021), he is one of just eight players with 200+ tackles and 20+ tackles for loss over the last two seasons.

#### 200+ TACKLES & 20+ TFLs · SINCE 2021

(according to Tru Media)

(2000. 20.19 to 1. 2. 102.12,				
Player	Team	Tkls	TFLs	
Matt Milano	BUF	215	28	
Lavonte David	TB	288	22	
Demario Davis	NO	268	27	
Patrick Queen	BAL	284	25	
Roquan Smith	BAL	414	26	
Quincy Williams	NYJ	284	29	
Foyesade Oluokun	JAX	468	20	
Denzel Perryman	HOU	267	21	
Elandon Roberts	PIT	226	20	
Christian Wilkins	MIA	221	30	
Nick Bolton	KC	320	20	





**AGAINST THE RUN & PASS:** Over the last three seasons, team captain and defensive lineman Quinnen Williams, a 2022 first-team All Pro, has been one of the best interior defensive lineman against both the run and pass.

Against the pass, Williams has produced a top five pressure total, at the second-highest rate. Additionally, his pressures have led to four takeways, tied for the fourth most of any interior lineman.

#### QB PRESSURES | SINCE 2021

(snaps as int. DL; according to Next Gen Stats)

Rk	Player	Active	PSnps	QBP	QBP %
1.	Javon Hargrave	SF	1057	157	14.85%
2.	Dexter Lawrence	NYG	1096	146	13.32%
3.	Jonathan Allen	WAS	1161	138	11.89%
4.	Jeffery Simmons	TEN	1329	137	10.31%
5.	Quinnen Williams	Jets	925	118	1 <b>2.76</b> %
6.	DeForest Buckner	IND	1121	112	9.99%
7.	Daron Payne	WAS	1259	111	8.82%
8t.	Aaron Donald	LA	949	105	11.06%
8t.	Ed Oliver	BUF	841	105	12.49%
10.	Chris Jones	KC	926	104	11.23%

Against the run, Williams ranks in the top 15 in stuffs (defined as tackles for no gain or a loss on run plays).

#### RUN STUFFS | SINCE 2021

(snaps as int. DL; according to Next Gen Stats)

Rk	Player	Tm	RSnps	Stuffs	Stuff %
1.	Aaron Donald	LA	693	43	6.2%
2.	Christian Wilkins	MIA	762	40	5.2%
3.	Ed Oliver	BUF	489	37	7.6%
4t.	DeForest Buckner	IND	757	30	4.0%
4t.	Grover Stewart	IND	787	30	3.8%
6t.	Jonathan Allen	WAS	724	29	4.0%
6t.	Harrison Phillips	MIN	697	29	4.2%
8t.	D.J. Jones	DEN	544	26	4.8%
8t.	Quinnen Williams	ΝΥЈ	642	26	4.0%
8t.	Derrick Brown	CAR	780	26	3.3%

Williams joins Jonathan Allen, DeForest Buckner, Aaron Donald, Cam Heyward, Grady Jarrett, and Ed Oliver as the only interior defensive lineman in the top 15 in total pressures and stuffs.



**AMONG THE BEST:** Since entering the league, wide receiver Garrett Wilson has seven games of 90+ receiving yard sin his 23 career games, ranking in the top 10 league-wide since 2022. Among the group, he is the only rookie/second-year player.

#### 90+ RECEIVING YARD GAMES | SINCE 2022

(according to Tru Media)

Rk	Player	Tm	Last	No.
1t.	Stefon Diggs	BUF	10/15/2023	14
1t.	A.J. Brown	PHI	10/29/2023	14
1t.	Justin Jefferson	MIN	09/24/2023	14
4.	Tyreek Hill	MIA	10/29/2023	13
5t.	Travis Kelce	KC	10/22/2023	10
5t.	Davante Adams	LV	09/24/2023	10
7t.	Amari Cooper	CLV	10/15/2023	9
7t.	CeeDee Lamb	DAL	10/29/2023	9
9t.	Christian Kirk	JAX	10/19/2023	8
9t.	Ja'Marr Chase	CIN	10/29/2023	8
9t.	Amon-Ra St. Brown	DET	10/22/2023	8
9t.	Garrett Wilson	Jets	10/29/2023	8

#### GARRETT WILSON 90+ REC. YARD GAMES | SINCE 2022

(according to Tru Media)

Date	Opponent	Rec.	Rec. Yards
09/18/22	at CLV	8	102
10/30/22	vs. NE	6	115
11/06/22	vs. BUF	8	92
11/27/22	vs. CHI	5	95
12/04/22	at MIN	8	162
12/18/22	vs. DET	4	98
10/15/23	vs. PHI	8	90
10/29/23	at NYG	7	100

**STREAKS:** Wide receiver Garrett Wilson has at least one reception in every game the Jets have played since entering the league, tied for the 12th longest active streak in the league. Additionally, he has top 10 active streaks of five+ targets and one+ first down.

#### **GARRETT WILSON NO. & RANKS**

(occurrences since 2022; according to Tru Media)

Stat	Occ.	Rank	Streak	Rank
1+ Rec	24	t-2nd	24	t-2nd
5+ Tgts	20	t-9th	13	t-5th
Rec. 1st Dwn	22	t-5th	17	10th

**CLUTCH GENE:** Wide receiver Garrett Wilson has two touchdowns in the final 5:00 minutes of the fourth quarter in his career, one of 10 players with two TDs in the final five of games his team won by one score. He joins teammate Breece Hall and PIT WR George Pickens as the only three players whose TDs tied or gave their team the lead.

#### TDs IN FINAL 5:00 of ONE-SCORE WINS | SINCE 2022

(according to Tru Media)

Player	Tm	TDs	Last
Breece Hall	Jets	2	10/15/23
Travis Etienne	JAX	2	10/08/23
George Pickens	PIT	2	10/08/23
Garrett Wilson	Jets	2	09/11/23
Justin Jefferson	MIN	2	12/24/22
Jalen Hurts	PHI	2	12/18/22
Dalvin Cook	Jets	2	12/17/22
Ezekiel Elliott	NE	2	12/11/22
Christian Watson	GB	2	12/04/22
Austin Ekeler	LAC	2	11/27/22

**OFFENSIVE ROOKIE OF THE YEAR:** As a rookie (2022), wide receiver Garrett Wilson, the first Offensive Rookie of the Year in team history, finished with franchise records of 1,103 receiving yards on 83 receptions. It also marked just the 23rd time since 1970 that a rookie receiver totaled 1,000+ receiving yards, while his 1,103 total was the 10th highest among all rookie receivers since the merger.

#### **RECEIVING YARDS · ROOKIE SEASON**

(since 1970 • according to TruMedia)

(since 1770 • according to framedia)					
	Rk	Player	Team	Rec.	Rec. Yards
	1.	Ja'Marr Chase	CIN	81	1,455
	2.	Justin Jefferson	MIN	88	1,400
	3.	Anquan Boldin	ARZ	101	1,377
	4.	Randy Moss	MIN	69	1,313
	5.	Odell Beckham Jr.	NYG	91	1,305
	6.	Michael Clayton	ТВ	80	1,193
	7.	Michael Thomas	NO	92	1,137
	8.	Terry Glenn	NE	90	1,132
	9.	Bill Brooks	IND	65	1,131
	10.	Garrett Wilson	Jets	83	1,103








**FOURTH QUARTER SUCCESS:** Since the start of 2022, quarterback Zach Wilson has posted a 92.9 quarterback rating in one score games, the 11th best among all current starting quarterbacks with at least 50 fourth quarter dropbacks. In that span, Wilson has five fourth-quarter ratings of 100+, including a perfect 158.3 in the comeback win vs. BUF (9/11).

#### FOURTH QUARTER PASSING | ONE-Score Games Since 2022

(current starters w/ min. 50 4Q dropbacks • according to Tru Media)

Rk	Player	Tm	Record	Rate
1.	Geno Smith	SEA	6-7	110.1
2.	Dak Prescott	DAL	4-2	107.9
3.	Jared Goff	DET	5-6	107.2
4.	Kirk Cousins	MIN	14-4	105.0
5.	Mac Jones	NE	6-6	101.4
6.	Desmond Ridder	ATL	4-4	97.7
7.	Joe Burrow	CIN	7-4	95.9
8.	Baker Mayfield	TB	2-5	95.9
9.	Joshua Dobbs	ARI	0-4	95.7
10.	Josh Allen	BUF	8-6	93.0
11.	Zach Wilson	Jets	5-5	92.9
12.	Taylor Heinicke	ATL	3-2-1	91.4
13.	Ryan Tannehill	TEN	5-6	91.3
14.	Andy Dalton	CAR	4-5	91.2
15.	Tua Tagovailoa	MIA	7-3	90.4
16.	Sam Howell	WAS	3-3	89.7
17.	Justin Herbert	LAC	9-8	89.3
18.	Patrick Mahomes	KC	10-4	88.7
19.	Jimmy Garoppolo	LV	4-2	88.6
20.	Marcus Mariota	PHI	4-6	86.8





TOP FIVE: Among active players, kicker Greg Zuerlein 294 made field goals are the fifth most, while his 1.75 field goals per game is the second-best average behind Justin Tucker.

#### FIELD GOALS MADE · ACTIVE PLAYERS

(according to Tru Media)

Rk	Player	Team	GP	FGs	FGs/G
1.	Matt Prater	ARZ	241	387	1.61
2.	Justin Tucker	BLT	186	376	2.02
3.	Nick Folk	TEN	218	369	1.69
4.	Graham Gano	NYG	192	324	1.69
5.	Greg Zuerlein	Jets	174	310	1.78
6.	Brandon McManus	JAX	152	240	1.58
7.	Chris Boswell	PIT	123	214	1.74
8.	Jason Myers	SEA	127	209	1.65
9.	Dustin Hopkins	CLV	116	208	1.79
10.	Cairo Santos	CHI	124	196	1.58

**KEEP IT 100:** With 118 points last season (2022), he extended his streak to six-straight seasons with 100+ points scored, the second longest active streak in the League.

#### CONSEC. SEASON w/ 100+ POINTS · Active Streaks

(according to Tru Media)

5			
Player	Team	Start	No.
Justin Tucker	BLT	2012	11
Greg Zuerlein	Jets	2017	6
Brandon McManus	JAX	2019	4
Jason Sanders	MIA	2019	4
Tyler Bass	BUF	2020	3
Daniel Carlson	LV	2020	3
Younghoe Koo	ATL	2020	3
Graham Gano	NYG	2020	3
Nick Folk	NE	2020	3
	Justin Tucker Greg Zuerlein Brandon McManus Jason Sanders Tyler Bass Daniel Carlson Younghoe Koo Graham Gano	Justin TuckerBLTGreg ZuerleinJetsBrandon McManusJAXJason SandersMIATyler BassBUFDaniel CarlsonLVYounghoe KooATLGraham GanoNYG	Justin TuckerBLT2012Greg ZuerleinJets2017Brandon McManusJAX2019Jason SandersMIA2019Tyler BassBUF2020Daniel CarlsonLV2020Younghoe KooATL2020Graham GanoNYG2020

**LONG DISTANCE:** Last season (2022), recorded six field goals of 50+ yards, bringing his career total to 44, the sixth most in NFL history.

#### FIELD GOALS OF 50+ YARDS · NFL HISTORY

laco	cording to Tru Media)		
Rk	Player	Career	Made
1.	Matt Prater	2007-Active	74
2t.	Sebastian Janikowski	2000-2018	58
2t.	Justin Tucker	2012-Active	58
4.	Greg Zuerlein	2012-Active	45
5.	Brandon McManus	2014-Active	44
6t.	Graham Gano	2009-Active	43
6t.	Mason Crosby	2007-Active	43
8.	Phil Dawson	1999-2018	42
9t.	Adam Vinatieri	1995-2021	40
9t.	Matt Bryant	2002-19	40

After converting a franchise-record 60-yard field goal at MIN (12/4), now has three 60+ makes, the second most all time.

#### FIELD GOALS OF 60+ YARDS | NFL HISTORY

(according to StatsPass)

Rk	Player	Made	Long
1.	Brett Maher	4	63
2.	Greg Zuerlein	3	61
3t.	Justin Tucker	2	66
3t.	Matt Prater	2	64
3t.	Sebastian Janikowski	2	63

In his first season with the Jets (2022), recorded three of the four longest field goals in franchise history • He joins Jay Feely, Nick Folk, and Jason Myers as the only kickers with multiple field goals of 55+ yards as a Jet.

#### LONGEST FIELD GOALS | New York Jets History

(according to StatsPass)

Rk	Player	Date	Long
1.	Greg Zuerlein	12/04/22	60
2t.	Greg Zuerlein	11/27/22	57
2t.	Greg Zuerlein	09/18/22	57
2t.	Chandler Catanzaro	10/08/17	57
5t.	Jason Myers	11/04/18	56
5t.	Nick Folk	10/17/10	56
7t.	Sergio Castillo	11/01/20	55
7t.	Jason Myers	11/25/18	55
7t.	Jason Myers	11/11/18	55
7t.	Jason Myers	10/21/18	55
7t.	Jason Myers	09/16/18	55
7t.	Nick Folk	10/25/15	55
7t.	Nick Folk	10/26/14	55
7t.	Jay Feely	11/01/09	55
7t.	Jay Feely	11/09/08	55
7t.	John Hall	08/31/97	55
7t.	Pat Leahy	12/14/85	55

# JET TO KNOW



# PLEASE CLICK THE LINKS BELOW TO LEARN MORE ABOUT EACH PLAYER

ALLEN LAZARD ALLEN LAZARD FLIGHT 23 SHORT

> BREECE HALL BREECE HALL FEATURE BREECE: THE ROAD BACK

BRYCE HUFF BRYCE HUFF NY POST FEATURE

# **CJ MOSLEY**

CJ MOSLEY FLIGHT 23 SHORT CJ MOSLEY NY POST FEATURE CJ MOSLEY NEWSDAY FEATURE

JASON BROWNLEE JASON BROWNLEE AP FEATURE JASON BROWNLEE NY POST FEATURE

JERMAINE JOHNSON JERMAINE JOHNON 1JD FEATURE JERMAINE JOHNSON NY POST FEATURE

JORDAN WHITEHEAD Jordan whitehead ny post feature

MICHAEL CARTER II MICHAEL CARTER NY POST FEATURE MICHEAL CLEMONS MICHEAL CLEMONS YOGA FEATURE

#### **QUINNEN WILLIAMS**

QUINNEN WILLIAMS CONTRACT SIGNING QUINNEN WILLIAMS KID REPORTER INTERVIEW

QUINCY WILLIAMS QUINCY WILLIAMS KID REPORTER INTERVIEW

# **RANDALL COBB**

RANDALL COBB KID REPORTER INTERVIEW RANDALL COBB NY POST FEATURE

> SAUCE GARDNER SAUCE GARDNER 1JD FEATURE

SOLOMON THOMAS SOLOMON THOMAS CBS SPORTS FEATURE

THOMAS MORSTEAD THOMAS MORESTEAD FOOTBALL JOURNEY

WILL McDONALD IV WILL MCDONALD FLIGHT 23 FEATURE

XAVIER GIPSON JOURNEY TO THE NFL XAVIER GIPSON NY POST FEATURE

2023 **New York Jets** game information

# **STATS PACK**



#### 2023 NEW YORK JETS

# **SEASON STATISTICS**

Won 4, Lost 3										Rushing			No.	Yds	Avg	Lo		TD
Date	W/L	-		Score				Oppo	nent	B.Hall			78	443	5.7		83	2
2/11/2023	W			22 - 16			E	Buffalo	Bills	Z.Wilson			23	123	5.3		17	0
2/17/2023	L			10 - 30			at Dalla	as Cov	vboys	D.Cook			41	114	2.8		10	0
24/2023	L			10-15		Nev	w Engla	nd Pa	triots	M.Carter			8	38	4.8		9	0
0/01/2023	L			20-23			Kansas	City C	Chiefs	X.Gipson			4	34	8.5		18	0
0/08/2023	W			31-21			at Denv	er Bro	oncos	G.Wilson			1	6	6.0		6	0
0/15/2023	W			20-14		Р	hiladel	ohia E	agles	A.Davis			1	4	4.0		4	0
10/29/2023	W			13-10			at New			N.Bawden			1	1	1.0		1t	1
			Now	ark la				0		Team			157	763	4.9		83	3
fotol First Downs			New	ork Je	ets 02			Орро		Opponents			237	1014	4.3		48t	3
<b>Total First Downs</b> Rushing				1	<b>UZ</b> 34				<b>140</b> 53	Receiving			No.	Yds	Avg	La	ong	TD
5					58				71	G.Wilson			39	469	12.0		68t	2
Passing					10				16	T.Conklin			20	227	11.4		37	0
Penalty								/		B.Hall			19	189	9.9		50t	1
Brd Down: Made/Att				20/					2/105	A.Lazard			17	255	15.0		39	1
Brd Down Pct.				23.0				2	40.0%	D.Cook			9	46	5.1		15	0
4th Down: Made/Att					3/6			-	1/2	M.Carter			9	44	4.9		10	0
ith Down Pct.				50.0					50.0%	C.Uzomah			9 5	44 41	4.9		10 19	1
Possession Avg.				26:					33:01	J.Ruckert			5	36	8.2 9.0		23	0
otal Net Yards					13				2305	R.Cobb								
vg. Per Game				273					329.3				3	20	6.7		12	0
otal Plays					-00				482	M.Hardman			1	6	6.0		6	0
Avg. Per Play					4.8				4.8	X.Gipson			1	4	4.0		4	0
Net Yards Rushing					'63				1014	Team			127	1337	10.5		68t	5
Avg. Per Game				10					144.9	Opponents			147	1378	9.4		58t	8
Total Rushes					57				237	Interception	S		No.	Yds	Avg	Lo	ong	TD
Vet Yards Passing				11	50				1291	J.Whitehead			3	0	0.0		0	0
wg. Per Game				164	4.3				184.4	T.Adams			1	45	45.0		45	0
acked/Yards Lost				24/1	87				17/87	Q.Williams			1	7	7.0		7	0
Gross Yards				13	37				1396	B.Hall			1	5	5.0		5	Ő
Attempts/Completions				219/1	27			22	8/147	A.Davis			1	1	1.0		1	0
Completion Pct.				58.0	0%			6	64.5%	C.Mosley			1	0	0.0		0	Ő
-lad Intercepted					5				8	Team			8	58	7.3		45	Ő
Punts/Average				40/48	8.0			35	5/43.6	Opponents			5	53	10.6		32	Ő
Net Punting Avg.					44				39.1				-			_		
Penalties/Yards				44/3	20			3	7/317	Punting	No.	Yds	Avg	Net	ТВ	In	Lg	В
Fumbles/Ball Lost					1/5				11/5	T.Morstead	40	1918	48.0	44.0	2	16	58	0
Touchdowns					10				11	Team	40	1918	48.0	44.0	2	16	58	0
Rushing					3				3	Opponents	35	1527	43.6	39.1	0	13	58	0
Passing					5				8	Punt Return	e		Ret	FC	Yds	Avg L	ong	TD
Returns					2				0	X.Gipson	5		13	10	157	-	65t	1
	Q1		Q2	Q3	2	Q4	0		Pts	D.Reed			0	10	0	0.0	0	0
Score By Periods	12		40			41		1 9	126					11	<b>157</b>		65t	
'eam )pponents	47		40	24 16		22		9 0	120	Team Opponents			13 16	14		12.1 7.4	18	1 0
••	47							-		••								-
Scoring		TD	Ru	Pa	Rt	PAT		2pt	Pts	Kickoff Retu	rns		No.	Yds	Avg	Long	g	TD
3.Zuerlein		0	0	0	0		16/17	0	54	X.Gipson			7	165	23.6	3		0
3.Hall		3	2	1	0	0/0	0/0	0	18	Team			7	165	23.6	3	0	0
G.Wilson		2	0	2	0	0/0	0/0	0	12	Opponents			3	35	11.7	2	4	0
N.Bawden		1	1	0	0	0/0	0/0	0	6	Field Goals			1-19	20-29	30-39	/0 //	•	50+
(.Gipson		1	0	0	1	0/0		0	6							40-49		
Br.Hall		1	0	Ő	1	0/0		Ő	6	G.Zuerlein			0/0	4/4	7/7	4/		1/2
A.Lazard		1	Ũ	1	0	0/0		0	6	A.Seibert			0/0	0/0	1/1	0/		0/0
		1	0	1	0	0/0		0	6	Team			0/0	4/4	8/8	4/		1/2
llzomah		0	0	0	0	1/1	1/1	0	4	Opponents			0/0	5/5	6/8	2/	4	3/4
			U						2	Fumbles Los	<b>.</b> 7 \\/il	con 3 F	0.0.1.1	V 0:	1 Total.			
A.Seibert			0	<u> </u>	· ·													
A.Seibert R.Cobb		0	0	0	0	0/0		1						-				
C.Uzomah A.Seibert R.Cobb Z.Wilson		0 0	0	0	0	0/0	0/0	1	2	Opponent Fu				-			Qu. Wil	lliams
A.Seibert R.Cobb		0	-			0/0 <b>7/7</b>		1 2	2		mble R	ecover	' <b>ies:</b> Q. Je	-			Qu. Wil	lliams

Sacks: J.Johnson 4.0, B.Huff 3.5, Q.Jefferson 3.5, Q.Williams 2.0, J.Franklin-Myers 1.0, S.Thomas 1.0, A.Woods 1.0, Qu.Williams 0.5, C. Mosley 0.5 Team: 13.0, Opponents: 20.0

Passing	Att	Cmp	Yds	Cmp%	Yds/Att	TD	TD%	Int	Int%	Long	Sack	Lost	Rating
Z.Wilson	218	127	1337	58.3%	6.1	5	2.3%	5	2.3%	68t	23/	177	74.3
A.Rodgers	1	0	0	0.0%	0.0	0	0.0%	0	0.0%	0	1/	10	39.6
Team	219	127	1337	<b>58.0%</b>	6.1	5	2.3%	5	2.3%	68t	24/	187	74.0
Opponents	228	147	1378	64.5%	6.0	8	3.5%	8	3.5%	58t	17/	87	78.1

# DEFENSIVE STATISTICS DEFENSIVE STATISTICS

LB LB S S	7 7 7	470 482	71 71	55 <sup>3</sup>	16	8	~ ~			-						
S	7 7		71			0	2.0	10	4	9	-	-	6	1	1	-
-	7	101		42	29	3	0.5	1.5	2	7	1	-	5	1	-	-
S		481	39	28	11	3	-	-	-	-	3	-	7	-	-	-
	5	294	32	25	7	2	-	-	-	4	1	45	1	-	-	-
СВ	5	352	30	24	6	-	-	-	-	1	-	-	-	-	-	-
DL	7	335	27	18	9	4	0.5	3	7	27	1	7	2	-	1	-
СВ	7	344	27	19	8	-	-	-	-	1	-	-	2	-	-	-
СВ	6	408	24	17	7	1	-	-	-	-	-	-	3	1	-	-
LB	7	314	24	18	6	6	4.0	22	6	18	-	-	3	1	-	-
DL	7	228	19	8	11	2	3.5	14.5	7	13	-	-	-	-	1	-
DL	7	285	18	8	10	3	1.0	9	8	24	-	-	-	-	-	-
S	7	199	16	14	2	-	-	-	-	-	-	-	1	-	-	-
LB	7	64	15	8	7	2	-	-	-	1	-	-	-	-	-	-
DL	7	166	14	8	6	4	3.5	18	9	31	-	-	-	-	-	-
DL	6	156	11	8	3	1	-	-	-	8	-	-	-	1	-	-
DL	7	181	9	6	3	3	1.0	7	1	5	-	-	-	-	-	-
СВ	5	128	7	5	2	-	-	-	-	-	1	5	2	-	1	39
S	7	60	7	3	4	1	-	-	-	-	1	1	2	-	-	-
DL	6	133	6	4	2	2	1.0	2	2	2	-	-	-	-	-	-
DL	4	71	3	1	2	-	-	-	-	2	-	-	-	-	-	-
СВ	1	13	2	2	-	-	-	-	-	-	-	-	-	-	-	-
EDGE	6	64	2	2	-	-	-	-	-	3	-	-	-	-	-	-
СВ	2	41	1	1	-	-	-	-	-	-	-	-	1	-	-	-
СВ	4	25	1	1	-	-	-	-	-	-	-	-	-	-	-	-
			476	325	151	45	17.0	87.0	46	156	8	58	35	5	4	39
	CB CB LB DL S LB DL DL CB S DL DL CB S DL DL CB EDGE CB	CB       7         CB       6         LB       7         DL       7         DL       7         S       7         LB       7         DL       7         DL       7         DL       6         DL       7         CB       5         S       7         DL       6         DL       6         DL       4         CB       1         EDGE       6         CB       2	CB       7       344         CB       6       408         LB       7       314         DL       7       228         DL       7       285         S       7       199         LB       7       64         DL       7       166         DL       6       156         DL       7       181         CB       5       128         S       7       60         DL       6       133         DL       6       133         DL       4       71         CB       1       13         EDGE       6       64         CB       2       41	CB       7       344       27         CB       6       408       24         LB       7       314       24         DL       7       228       19         DL       7       285       18         S       7       199       16         LB       7       64       15         DL       7       166       14         DL       6       156       11         DL       7       181       9         CB       5       128       7         S       7       60       7         DL       6       133       6         DL       4       71       3         CB       1       13       2         EDGE       6       644       2         CB       2       41       1         CB       4       25       1	CB       7       344       27       19         CB       6       408       24       17         LB       7       314       24       18         DL       7       228       19       8         DL       7       285       18       8         S       7       199       16       14         LB       7       64       15       8         DL       7       166       14       8         DL       7       181       9       6         CB       5       128       7       5         S       7       60       7       3         DL       6       133       6       4         DL       4       71       3       1         CB       1       13       2       2         CB       2       41       1       1         CB       2       41       1       1	CB       7       344       27       19       8         CB       6       408       24       17       7         LB       7       314       24       18       6         DL       7       228       19       8       11         DL       7       285       18       8       10         S       7       199       16       14       2         LB       7       64       15       8       7         DL       7       166       14       8       6         DL       7       166       14       8       3         DL       7       181       9       6       3         CB       5       128       7       5       2         S       7       60       7       3       4         DL       6       133       6       4       2         DL       6       133       2       2       -         CB       1       13       2       2       -         CB       2       41       1       1       -         CB       2 <td><math display="block">\begin{array}{cccccccccccccccccccccccccccccccccccc</math></td> <td>CB       7       344       27       19       8       -         CB       6       408       24       17       7       1       -         LB       7       314       24       18       6       6       4.0         DL       7       228       19       8       11       2       3.5         DL       7       285       18       8       10       3       1.0         S       7       199       16       14       2       -       -         LB       7       64       15       8       7       2       -       -         LB       7       64       15       8       7       2       -       -         LB       7       64       15       8       7       2       -       -         LB       7       166       14       8       3       1       -         DL       6       156       11       8       3       1       -         S       7       60       7       3       4       1       -       -         DL       6       133       &lt;</td> <td>CB       7       344       27       19       8       -       -         CB       6       408       24       17       7       1       -       -         LB       7       314       24       18       6       6       4.0       22         DL       7       228       19       8       11       2       3.5       14.5         DL       7       285       18       8       10       3       1.0       9         S       7       199       16       14       2       -       -       -         LB       7       64       15       8       7       2       -       -         LB       7       64       15       8       7       2       -       -         LB       7       64       15       8       7       2       -       -         DL       7       166       14       8       6       4       3.5       18         DL       6       156       11       8       3       1       -       -       -         S       7       60       7</td> <td>CB       7       344       27       19       8       -       -       -       -         CB       6       408       24       17       7       1        -       -         LB       7       314       24       18       6       6       4.0       22       6         DL       7       228       19       8       11       2       3.5       14.5       7         DL       7       285       18       8       10       3       1.0       9       8         S       7       199       16       14       2       -       -       -       -         LB       7       64       15       8       7       2       -       -       -         LB       7       64       15       8       7       2       -       -       -         DL       7       166       14       8       6       4       3.5       18       9         DL       7       181       9       6       3       3       1.0       7       1         CB       5       128       7</td> <td>CB       7       344       27       19       8       -       -       -       -       1         CB       6       408       24       17       7       1       -       -       -       -         LB       7       314       24       18       6       6       4.0       22       6       18         DL       7       228       19       8       11       2       3.5       14.5       7       13         DL       7       285       18       8       10       3       1.0       9       8       24         S       7       199       16       14       2       -       -       -       -       -         LB       7       64       15       8       7       2       -<!--</td--><td>CB       7       344       27       19       8       -       -       -       -       1       -         CB       6       408       24       17       7       1       -       -       -       -       -       -         LB       7       314       24       18       6       6       4.0       22       6       18       -         DL       7       228       19       8       11       2       3.5       14.5       7       13       -         DL       7       285       18       8       10       3       1.0       9       8       24       -         S       7       199       16       14       2       -       -       -       -       -       -         LB       7       64       15       8       7       2       -       -       1       -         DL       7       166       14       8       6       4       3.5       18       9       31       -         DL       6       156       11       8       3       1.0       7       1       5       -&lt;</td><td>CB       7       344       27       19       8       -       -       -       1       -       -         CB       6       408       24       17       7       1       -       -       -       -       -       -       -         LB       7       314       24       18       6       6       4.0       22       6       18       -       -         DL       7       228       19       8       11       2       3.5       14.5       7       13       -       -         DL       7       285       18       8       10       3       1.0       9       8       24       -       -         S       7       199       16       14       2       -       -       -       -       -       -       -         LB       7       64       15       8       7       2       -       -       -       1       -<!--</td--><td>CB       7       344       27       19       8       -       -       -       -       1       -       -       3         CB       6       408       24       17       7       1       -       -       -       -       -       -       3         LB       7       314       24       18       6       6       4.0       22       6       18       -       -       3         DL       7       228       19       8       11       2       3.5       14.5       7       13       -       -       -         DL       7       285       18       8       10       3       1.0       9       8       24       -       -       -       1         S       7       199       16       14       2       -       -       -       1       -       -       1       1       -       -       1       1       -       -       1       1       -       -       1       1       1       1       1       1       1       1       1       1       1       1       1       <th1< th=""> <th1< th=""> <th1< th=""></th1<></th1<></th1<></td><td>CB       7       344       27       19       8       -       -       -       -       1       -       -       1       -       -       1       -       -       1       -<td>CB       7       344       27       19       8       -       -       -       -       1       -       -       2       -       -         CB       6       408       24       17       7       1       -       -       -       -       -       -       -       3       1       -         LB       7       314       24       18       6       6       4.0       22       6       18       -       -       3       1       -         DL       7       228       19       8       11       2       3.5       14.5       7       13       -       -       -       -       1       -       -       -       1       -       -       -       1       -       -       -       1       -       -       -       1       -       -       -       1       -       -       -       1       1       -       -       -       1       -       -       1       1       -       -       1       1       -       -       1       1       2       -       -       1       1       1       1       1</td></td></td></td>	$\begin{array}{cccccccccccccccccccccccccccccccccccc$	CB       7       344       27       19       8       -         CB       6       408       24       17       7       1       -         LB       7       314       24       18       6       6       4.0         DL       7       228       19       8       11       2       3.5         DL       7       285       18       8       10       3       1.0         S       7       199       16       14       2       -       -         LB       7       64       15       8       7       2       -       -         LB       7       64       15       8       7       2       -       -         LB       7       64       15       8       7       2       -       -         LB       7       166       14       8       3       1       -         DL       6       156       11       8       3       1       -         S       7       60       7       3       4       1       -       -         DL       6       133       <	CB       7       344       27       19       8       -       -         CB       6       408       24       17       7       1       -       -         LB       7       314       24       18       6       6       4.0       22         DL       7       228       19       8       11       2       3.5       14.5         DL       7       285       18       8       10       3       1.0       9         S       7       199       16       14       2       -       -       -         LB       7       64       15       8       7       2       -       -         LB       7       64       15       8       7       2       -       -         LB       7       64       15       8       7       2       -       -         DL       7       166       14       8       6       4       3.5       18         DL       6       156       11       8       3       1       -       -       -         S       7       60       7	CB       7       344       27       19       8       -       -       -       -         CB       6       408       24       17       7       1        -       -         LB       7       314       24       18       6       6       4.0       22       6         DL       7       228       19       8       11       2       3.5       14.5       7         DL       7       285       18       8       10       3       1.0       9       8         S       7       199       16       14       2       -       -       -       -         LB       7       64       15       8       7       2       -       -       -         LB       7       64       15       8       7       2       -       -       -         DL       7       166       14       8       6       4       3.5       18       9         DL       7       181       9       6       3       3       1.0       7       1         CB       5       128       7	CB       7       344       27       19       8       -       -       -       -       1         CB       6       408       24       17       7       1       -       -       -       -         LB       7       314       24       18       6       6       4.0       22       6       18         DL       7       228       19       8       11       2       3.5       14.5       7       13         DL       7       285       18       8       10       3       1.0       9       8       24         S       7       199       16       14       2       -       -       -       -       -         LB       7       64       15       8       7       2       - </td <td>CB       7       344       27       19       8       -       -       -       -       1       -         CB       6       408       24       17       7       1       -       -       -       -       -       -         LB       7       314       24       18       6       6       4.0       22       6       18       -         DL       7       228       19       8       11       2       3.5       14.5       7       13       -         DL       7       285       18       8       10       3       1.0       9       8       24       -         S       7       199       16       14       2       -       -       -       -       -       -         LB       7       64       15       8       7       2       -       -       1       -         DL       7       166       14       8       6       4       3.5       18       9       31       -         DL       6       156       11       8       3       1.0       7       1       5       -&lt;</td> <td>CB       7       344       27       19       8       -       -       -       1       -       -         CB       6       408       24       17       7       1       -       -       -       -       -       -       -         LB       7       314       24       18       6       6       4.0       22       6       18       -       -         DL       7       228       19       8       11       2       3.5       14.5       7       13       -       -         DL       7       285       18       8       10       3       1.0       9       8       24       -       -         S       7       199       16       14       2       -       -       -       -       -       -       -         LB       7       64       15       8       7       2       -       -       -       1       -<!--</td--><td>CB       7       344       27       19       8       -       -       -       -       1       -       -       3         CB       6       408       24       17       7       1       -       -       -       -       -       -       3         LB       7       314       24       18       6       6       4.0       22       6       18       -       -       3         DL       7       228       19       8       11       2       3.5       14.5       7       13       -       -       -         DL       7       285       18       8       10       3       1.0       9       8       24       -       -       -       1         S       7       199       16       14       2       -       -       -       1       -       -       1       1       -       -       1       1       -       -       1       1       -       -       1       1       1       1       1       1       1       1       1       1       1       1       1       <th1< th=""> <th1< th=""> <th1< th=""></th1<></th1<></th1<></td><td>CB       7       344       27       19       8       -       -       -       -       1       -       -       1       -       -       1       -       -       1       -<td>CB       7       344       27       19       8       -       -       -       -       1       -       -       2       -       -         CB       6       408       24       17       7       1       -       -       -       -       -       -       -       3       1       -         LB       7       314       24       18       6       6       4.0       22       6       18       -       -       3       1       -         DL       7       228       19       8       11       2       3.5       14.5       7       13       -       -       -       -       1       -       -       -       1       -       -       -       1       -       -       -       1       -       -       -       1       -       -       -       1       -       -       -       1       1       -       -       -       1       -       -       1       1       -       -       1       1       -       -       1       1       2       -       -       1       1       1       1       1</td></td></td>	CB       7       344       27       19       8       -       -       -       -       1       -         CB       6       408       24       17       7       1       -       -       -       -       -       -         LB       7       314       24       18       6       6       4.0       22       6       18       -         DL       7       228       19       8       11       2       3.5       14.5       7       13       -         DL       7       285       18       8       10       3       1.0       9       8       24       -         S       7       199       16       14       2       -       -       -       -       -       -         LB       7       64       15       8       7       2       -       -       1       -         DL       7       166       14       8       6       4       3.5       18       9       31       -         DL       6       156       11       8       3       1.0       7       1       5       -<	CB       7       344       27       19       8       -       -       -       1       -       -         CB       6       408       24       17       7       1       -       -       -       -       -       -       -         LB       7       314       24       18       6       6       4.0       22       6       18       -       -         DL       7       228       19       8       11       2       3.5       14.5       7       13       -       -         DL       7       285       18       8       10       3       1.0       9       8       24       -       -         S       7       199       16       14       2       -       -       -       -       -       -       -         LB       7       64       15       8       7       2       -       -       -       1       - </td <td>CB       7       344       27       19       8       -       -       -       -       1       -       -       3         CB       6       408       24       17       7       1       -       -       -       -       -       -       3         LB       7       314       24       18       6       6       4.0       22       6       18       -       -       3         DL       7       228       19       8       11       2       3.5       14.5       7       13       -       -       -         DL       7       285       18       8       10       3       1.0       9       8       24       -       -       -       1         S       7       199       16       14       2       -       -       -       1       -       -       1       1       -       -       1       1       -       -       1       1       -       -       1       1       1       1       1       1       1       1       1       1       1       1       1       <th1< th=""> <th1< th=""> <th1< th=""></th1<></th1<></th1<></td> <td>CB       7       344       27       19       8       -       -       -       -       1       -       -       1       -       -       1       -       -       1       -<td>CB       7       344       27       19       8       -       -       -       -       1       -       -       2       -       -         CB       6       408       24       17       7       1       -       -       -       -       -       -       -       3       1       -         LB       7       314       24       18       6       6       4.0       22       6       18       -       -       3       1       -         DL       7       228       19       8       11       2       3.5       14.5       7       13       -       -       -       -       1       -       -       -       1       -       -       -       1       -       -       -       1       -       -       -       1       -       -       -       1       -       -       -       1       1       -       -       -       1       -       -       1       1       -       -       1       1       -       -       1       1       2       -       -       1       1       1       1       1</td></td>	CB       7       344       27       19       8       -       -       -       -       1       -       -       3         CB       6       408       24       17       7       1       -       -       -       -       -       -       3         LB       7       314       24       18       6       6       4.0       22       6       18       -       -       3         DL       7       228       19       8       11       2       3.5       14.5       7       13       -       -       -         DL       7       285       18       8       10       3       1.0       9       8       24       -       -       -       1         S       7       199       16       14       2       -       -       -       1       -       -       1       1       -       -       1       1       -       -       1       1       -       -       1       1       1       1       1       1       1       1       1       1       1       1       1 <th1< th=""> <th1< th=""> <th1< th=""></th1<></th1<></th1<>	CB       7       344       27       19       8       -       -       -       -       1       -       -       1       -       -       1       -       -       1       - <td>CB       7       344       27       19       8       -       -       -       -       1       -       -       2       -       -         CB       6       408       24       17       7       1       -       -       -       -       -       -       -       3       1       -         LB       7       314       24       18       6       6       4.0       22       6       18       -       -       3       1       -         DL       7       228       19       8       11       2       3.5       14.5       7       13       -       -       -       -       1       -       -       -       1       -       -       -       1       -       -       -       1       -       -       -       1       -       -       -       1       -       -       -       1       1       -       -       -       1       -       -       1       1       -       -       1       1       -       -       1       1       2       -       -       1       1       1       1       1</td>	CB       7       344       27       19       8       -       -       -       -       1       -       -       2       -       -         CB       6       408       24       17       7       1       -       -       -       -       -       -       -       3       1       -         LB       7       314       24       18       6       6       4.0       22       6       18       -       -       3       1       -         DL       7       228       19       8       11       2       3.5       14.5       7       13       -       -       -       -       1       -       -       -       1       -       -       -       1       -       -       -       1       -       -       -       1       -       -       -       1       -       -       -       1       1       -       -       -       1       -       -       1       1       -       -       1       1       -       -       1       1       2       -       -       1       1       1       1       1

# **SPECIAL TEAMS STATISTICS**

Player	ST Snaps	Totals	Tackles	Assists
Ashtyn Davis	157	4	3	1
Jamien Sherwood	171	4	2	2
Chazz Surratt	139	3	2	1
Sam Eguavoen	138	2	1	1
Thomas Hennessy	65	2	0	2
Jeremy Ruckert	103	2	1	1
Irvin Charles	33	1	1	0
Brandin Echols	75	1	0	1
Xavier Gipson	79	1	1	0
Justin Hardee	113	1	1	0
C.J. Uzomah	92	1	1	0
		22	13	9
		(a	ccording to	Tru Media)

**SPECIAL TEAMS STATS** 

Touchdowns:	1 X. Gipson vs. BUF (9/11)
Blocked Punt:	-
Blocked Field Goal:	-
Blocked FG Return:	-
Blocked Extra Point:	-
Forced Fumbles:	-
Fumble Recoveries:	1 S. Eguavoen (10/8)
Successful Onside Kick:	-

# **ADDITIONAL STATS**

Touchdowns: Safety:

- 1 B. Hall (Fum. Ret) at DEN (10/8)
- 2 Penalty (B. Huff) vs. KC (10/1) Penalty (A. Woods) at DEN (10/8)

**KEY:** TFL = Tackles for Loss, QH = Quarterback Hits, INT = Interception, PD = Pass Defensed, FF = Forced Fumbles, FR = Fumble Recovery, NWT = Not with Team

# **GAME-BY-GAME STARTERS**

OFF	ENSI	<b>OFFENSIVE STARTERS</b>	RTERS	0,								
Opp.	Date	QB	RB	TE	WR	WR	ΤE	5	LG	C	RG	RT
vs. BUF	9/11	Rodgers	Hall	Uzomah	G. Wilson	Lazard	Conklin	Brown	Tomlinson	McGovern	Vera-Tucker Becton	Becton
at DAL	9/17	Z. Wilson	Hall	Uzomah	G. Wilson	Lazard	Conklin	Brown	Tomlinson	McGovern	Vera-Tucker Becton	Becton
vs. NE	9/24	Z. Wilson	Hall	Cobb wR	G. Wilson	Lazard	Conklin	Becton	Tomlinson	McGovern	Tippmann	Vera-Tucker
vs. KC	10/1	Z. Wilson	Hall	Uzomah	G. Wilson	Lazard	Conklin	Becton	Tomlinson	McGovern		Vera-Tucker
at DEN	10/8	Z. Wilson	Hall	Bawden <sup>FB</sup>	G. Wilson	Lazard	Conklin	Becton	Tomlinson	McGovern		Vera-Tucker
vs. PHI	10/15	Z. Wilson	Hall	Uzomah	G. Wilson	Lazard	Ruckert	Becton	Tomlinson	McGovern		Mitchell
at NYG	10/29	Z. Wilson	Hall	Uzomah	G. Wilson	Lazard	Ruckert	Becton	Tomlinson	McGovern	Schweitzer Mitchell	Mitchell
vs. LAC	11/6											
at LV	11/12											
at BUF	11/19											
vs. MIA	11/24											
vs. ATL	12/3											
vs. HST	12/10											
at MIA	12/17											
vs. WAS												
at CLV	12/28											
at NE	TBD											

DEFE	<b>NSN</b>	<b>IE STA</b>	<b>DEFENSIVE STARTERS</b>									
Opp.	Date	EDGE	PL	DL	EDGE	LB	LB	LB	СВ	СВ	S	S
vs. BUF	9/11	Johnson	Johnson Q. Williams	Jefferson	Franklin-Myers	Mosley	Qu. Williams	Amos <sup>s</sup>	Gardner	Reed	Adams	Whitehead
at DAL	9/17	Johnson	Q. Williams	Jefferson	Franklin-Myers	Mosley	Qu. Williams	Carter II <sup>CB</sup>	Gardner	Reed	Adams	Whitehead
vs. NE	9/24	Johnson	Q. Williams	Jefferson	Franklin-Myers	Mosley	Qu. Williams	Amos <sup>s</sup>	Gardner	Reed	Davis	Whitehead
vs. KC	10/1	Johnson	Q. Williams	Jefferson	Franklin-Myers	Mosley	Qu. Williams	Carter II <sup>CB</sup>	Gardner	Reed	Amos	Whitehead
at DEN	10/8	Johnson	Q. Williams	Jefferson	Franklin-Myers	Mosley	Qu. Williams	Carter II <sup>CB</sup>	Gardner	Hall	Adams	Whitehead
vs. PHI	10/15	Johnson	Q. Williams	Jefferson	Franklin-Myers	Mosley	Qu. Williams	Carter II <sup>CB</sup>	Davis <sup>s</sup>	Hall	Adams	Whitehead
at NYG	10/29	Johnson	Q. Williams	Jefferson	Franklin-Myers	Mosley	Qu. Williams	Davis <sup>s</sup>	Gardner	Reed	Adams	Whitehead
vs. LAC	11/6											
at LV	11/12											
at BUF	11/19											
vs. MIA	11/24											
vs. ATL	12/3											
vs. HST	12/10											
at MIA	12/17											
vs. WAS	12/24											

at CLV at NE

12/28 TBD

# **PLAYER PARTICIPATION**

1 2

				2	3 হিনা	4 [165]	5	6 101	8			IOME		ROA	
NO.	POS.	NAME	9/11	9/17		10/1				11/6         11/12         11/24         12/3         12/10         12/17         12/24         12/28         TBD	GP				PS
25	RB	Abanikanda, Israel	IA	IA	IA	IA	IA	IA	IA		0	0	0	7	0
22	S	Adams, Tony	S	S	IA	IA	S	S	S		5	5	0	2	0
)	S	Amos, Adrian	S	Х	S	S	Х	Х	Х		7	4	0	0	0
0	DL	Anae, Bradlee			r/INJ						0	0	0	0	0
9	СВ	Barnes, Kalon		NWT		NWT	PS	PS	PS		0	0	0	0	3
3	LB	Barnes, Zaire	IA	IA	IA	IA	IA	IA	IA		0	0	0	7	0
8	FB	Bawden, Nick	Х	Х	X	X	FB	Х	Х		7	1	0	0	0
7	T	Becton, Mekhi	RT	RT							7	7	0	0	0
9	S								DNP		0	0	0 5	1	0
' '6	QB T	Boyle, Tim	PS LT	DNP					r/INJ		0 2	0 2		0 0	1
		Brown, Duane		LT							2	2	0 0		0
6 0	WR CB	Brownlee, Jason Carter II, Michael	IA	IA CB	IA X	IA CB	IA CB	IA CB	X X		2 7	4	0	6 0	0 0
2	RB	Carter, Michael	X X	Х	X	Х	Х	Х	X		7	4	0	0	0
∠ 7	WR	Charles, Irvin	IA	NWT	^ PS	^ PS	^ PS*	X	IA		2	0	0	2	3
	S	Clark, Chuck				r/INJ					0	0	0	0	0
23 72	DL	Clemons, Micheal	X	X	X	X	X	IA	X		6	0	0	1	0
2	WR	Cobb, Randall	X	X	WR	X	X	X	IA		6	1	0	1	0
3	TE	Conklin, Tyler	TE	TE	TE	TE	TE	X	X		7	6	0	0	0
33	RB	Cook, Dalvin	X	X	X	X	X	X	X		, 7	0	0	0	0
21	S	Davis, Ashtyn	X	X	s	X	X	ŝ	S		7	3	0	0	0
88	S	Dean, Trey	PS	PS	PS	PS	PS	PS	PS		0	0	0	0	7
26	СВ		r/SUS		X	X	IA	IA	X		4	0	0	2	, 0
52	LB	Eguavoen, Samuel	PS*	PS*	X	X	X	X	X		7	0	0	0	2
71	DL	Franklin-Myers, John	DL	DL	DL	DL	DL	DL	DL		7	7	0	0	0
	CB	Gardner, Sauce	СВ	СВ	СВ	СВ	СВ	IA	СВ		6	6	0	1	0
5	OL	Glaser, Chris		NWT			* NWT				0	0	1	0	2
2	WR	Gipson, Xavier	Х	Х	X	X	Х	Х	Х		7	0	0	0	0
0	СВ	Guidry, Javelin							r/INJ		0	0	0	0	0
0	RB	Hall, Breece	RB	RB	RB	RB	RB	RB	RB		7	7	0	0	0
7	СВ	Hall, Bryce	Х	IA	IA	Х	СВ	СВ	Х		5	2	0	2	0
6	LB	Hall, Maalik	r/INJ	r/INJ	r/INJ	r/INJ	r/INJ	r/INJ	r/INJ		0	0	0	0	0
4	СВ	Hardee, Justin	Х	Х	Х	Х	Х	r/INJ	r/INJ		5	0	0	0	0
	WR	Hardman Jr., Mecole	Х	Х	Х	Х	IA	Х	NWT		5	0	0	1	0
27	СВ	Hayes, Tae	NWT	NWT	NWT	NWT	PS	PS	PS		0	0	0	0	3
42	LS	Hennessy, Thomas	Х	Х	Х	Х	Х	Х	Х		7	0	0	0	0
7	DL	Holmes, Jalyn	PS	PS	PS	PS	PS	NWT	NWT		0	0	0	0	5
47	LB	Huff, Bryce	Х	Х	Х	Х	Х	Х	Х		7	0	0	0	0
31	СВ	James, Craig	PS	PS	PS	NWT	PS*	PS*	PS		2	0	0	0	6
70	DL	Jefferson, Quinton	DL	DL	DL	DL	DL	DL	DL		7	7	0	0	0
43	LB	Johnson, Caleb	PS	PS	PS	PS	PS	PS	PS		0	0	0	0	7
1	LB	Johnson, Jermaine	LB	LB	LB	LB	LB	LB	LB		7	7	0	0	0
36	S	Jones, Tyreque	PS	PS	PS	PS	PS	PS	NWT		0	0	0	0	6
68	OL	Kelly, Dennis		NWT		NWT			PS		0	0	0	0	2
31	ΤE	Kuntz, Zack	PS	PS	PS	PS	PS	PS	PS		0	0	0	0	7
58	DL	Lawson, Carl	IA	Х	Х	Х	IA	Х	IA		5	0	0	3	0
10	WR	Lazard, Allen	WR	WR	WR	WR	WR	WR	WR		7	7	0	0	0
41	LB	McCrary-Ball, Marceline		PS	PS	PS	PS	PS	PS		0	0	0	0	7
35	WR	McCutcheon, Lance		NWT	NWT	NWT			PS		0	0	0	0	1
		McDonald IV, Will	Х	IA	Х	Х	Х	Х	Х		6	0	0	1	0
50	С	McGovern, Connor	С	С	С	С	C	С	C		7	7	0	0	0
1	OL	Mitchell, Max	IA	IA	IA	Х	Х	RT	RT		4	2	0	3	0
33	CB	Moreland, Jimmy									0	0	0	0	0
5	Р	Morstead, Thomas	X	X	X	X	X	Х	X		7	0	0	0	0
57	LB	Mosley, C.J.									7	7	0	0	0
45 / E	LB	Nasirildeen, Hamsah							r/INJ		0	0	0	0	0
5	OL	Newman, Xavier			NWT			PS	PS*		1	0	0	0	3
2	DL	Odenigbo, Ifeadi							r/INJ		0	0	0	0	0
68 4 2	0L	Ogbuehi, Cedric		NWT		PS			NWT		0	0	0	0	2
52 ()	0L	Pankey, Adam	PS	PS	PS	PS			NWT		0	0	0	0	4
54 ,	OL	Poe, Jason	PS CP	PS	PS	PS CP	PS	PS	PS CB		0	0	0	0	7
'+ >	CB	Reed, D.J.	CB		CB	CB		IA r/INL			5 1	5 1	0 0	2 0	0 0
8	QB	Rodgers, Aaron	QB	TUNJ	TANA	ITINJ			r/INJ		1	I	U	U	U

10 11 12 13 14 15 16 17 18

# **PLAYER PARTICIPATION**

					-				-																
				2	3	4	5	6	8	9	10	11	12	13	14	15	16	17	18						
			Town	5.7		49		EN.	<u>n</u> y			Town	54		5*//	E/s	NV		Ę	1	/ H	OME		ROA	D
NO.	POS.	NAME	9/11	9/17	9/24	10/1	10/8	10/15	10/29	11/6	11/12	11/19	11/24	12/3	12/10	12/17	12/24	12/2	B TBD	)	GP	GS	DNP	IA	PS
89	TE	Ruckert, Jeremy	Х	Х	Х	Х	Х	TE	TE												7	2	0	0	0
71	OL	Schweitzer. Wes	X	X	IA	IA	X	X	RG												, 5	1	n	2	0
15	K	Seibert. Austin	NWT	X*	PS	NWT															1	0	0	0	2
40	СВ	Shelton, Nehemiah	PS	PS	PS	PS	NWT	NWT													0	0	0	0	4
44	LB	Sherwood, Jamien	X	X	X	X	X	X	X												7	0	0	0	0
14	QB	Siemian, Trevor	NWT	NWT		PS	PS	PS	PS												0	0	0	0	4
79	DL	Smart, Tanzel	PS	PS	NWT	PS	PS	PS	PS												0	0	0	0	6
50	DL	Smith, Elerson	NWT	NWT		NWT		Х	PS												0	0	0	0	2
51	DL	Spencer, Marquiss	PS	PS	PS	PS	PS	PS	PS												0	0	0	0	7
55	LB	Surratt, Chazz	Х	Х	Х	Х	Х	Х	Х												7	0	0	0	0
65	OL	Swoboda, Ryan	PS	PS	NWT	NWT	NWT	NWT	NWT												0	0	0	0	2
94	DL	Thomas, Solomon	Х	Х	Х	Х	Х	Х	Х												7	0	0	0	0
66	OL	Tippmann, Joe	Х	Х	RG	RG	RG	RG	IA												6	4	0	1	0
78	G	Tomlinson, Laken	LG	LG	LG	LG	LG	LG	LG												7	7	0	0	0
54	Т	Turner, Billy	Х	Х	Х	Х	Х	Х	Х												7	0	0	0	0
87	ΤE	Uzomah, C.J.	TE	TE	Х	TE	Х	TE	TE												7	5	0	0	0
35	RB	Valladay, Xazavian	PS	PS	PS	PS	PS	PS	PS												0	0	0	0	7
75	G	Vera-Tucker, Alijah	RG	RG	RT	RT	RT	r/INJ	r/INJ												5	5	0	0	0
67	Т	Warren, Carter	r/INJ	r/INJ	l r/INJ	r/INJ	r/INJ	DNP	Х												1	0	1	0	0
3	S	Whitehead, Jordan	S	S	S	S	S	S	S												7	7	0	0	0
56	LB	Williams, Quincy	LB	LB	LB	LB	LB	LB	LB												7	7	0	0	0
95	DL	Williams, Quinnen	DL	DL	DL	DL	DL	DL	DL												7	7	0	0	0
17	WR	Wilson, Garrett	WR	WR	WR	WR	WR	WR	WR												7	7	0	0	0
2	QB	Wilson, Zach	Х	QB	QB	QB	QB	QB	QB												7	7	0	0	0
96	DL	Woods, Al	Х	Х	Х	IA	Х	Х	Х												6	0	0	1	0
88	ΤE	Yeboah, Kenny	r/INJ	r/INJ	l r/INJ	r/INJ	r/INJ	r/INJ	r/INJ												0	0	0	0	0
9	Κ	Zuerlein, Greg	Х	IA	Х	Х	Х	Х	Х												6	0	0	1	0

# **PARTICIPATION KEY**

BOLDED	Started
Χ	Played
DNP	Did Not Play
ΙΑ	Inactive
	Practice Squad
*	Elevated from Practice Squad
NWT	Not with Team
r/INJ	On Reserve/Injured List
	On Reserve/Physically Unable to Perform List On Reserve/Suspended List

# **PRONUNCIATION GUIDE**

Robert SALEH	SAH-luh
Israel ABANIKANDA	ah-BON-ECON-duh
ZAIRE Barnes	
MEKHI Becton	meh-KAI
MICHEAL Clemons	
Brandin ECHOLS	eck-ELS
Samuel EGUAVOEN	uh-GWAUV-in
Allen LAZARD	luh-ZARD
Wes SCHWEITZER	SH-Y-tzer
JAMIEN Sherwood	like "Damien"
LAKEN Tomlinson	LAY-ken
C.J. UZOMAH	YOU-zah-muh
XAZAVIEN Valladay	X-ZAY-vee-in
QUINNEN Williams	QUINN-en
Greg ZUERLEIN	ZURR-line

# 2023 NEW YORK JETS GAME INFORMATION

# **SEASON SUPERLATIVES** SINGLE GAME TEAM HIGH & LOWS

# **YARDS/FIRST DOWNS**

	HIGH
Total Net Yards	407 at DEN (10/8)
Total Plays	62 2x, last at NYG (10/29)
First Downs	18 2x, last at DEN (10/8)
RUSHING	
	HIGH
Rushing Yards	234 at DEN (10/8)
Rushing Attempts	32 at DEN (10/8)
Rushing Average	7.3 at DEN (10/8)
PASSING	
	HIGH
Net Passing Yards	228 vs. KC (10/1)
Pass Attempts	39 vs. KC (10/1)
Pass Completions	28 2x, last vs. PHI (10/15)
Yards/Attempt	5.8 at DEN (10/8)
Interceptions Thrown	3 at DAL (9/17)
Sacks Allowed	5 vs. PHI (10/15)
FUMBLES • PENALTIES	
	HIGH
Fumbles Lost	2 at NYG (10/29)
Penalties	9 3x, last at NYG (10/29)
Penalty Yards	85 at NYG (10/29)
POINTS • TIME OF POSSESSI	DN
	HIGH
Points	31 at DEN (10/8)
<b>T</b> 1 1	

Points	31	at DEN (10/8)
Touchdowns	2	2x, last at DEN (10/8)
Time of Possession	34:36	at DEN (10/8)

# SINGLE GAME INDIVIDUAL BESTS

#### RUSHING

Yards Rushing	177	Breece Hall at DEN (10/8)
Rushing Attempts	22	Breece Hall at DEN (10/8)
Longest Run	83	Breece Hall vs. BUF (9/11)
Longest TD Run	72	Breece Hall at DEN (10/8)
PASSING		
Yards Passing (gross)	245	Zach Wilson vs. KC (10/1)
Passes Attempted	39	
Passes Completed	28	Zach Wilson vs. KC (10/1)

Passes Completed Comp. Pct. (min 20 att.) TD Passes

# RECEIVING

Receptions	9	Garrett Wilson vs. KC (10/1)
Yards Receiving	100	. Garrett Wilson at NYG (10/29)
Longest Reception	68	Garrett Wilson at DAL (9/17)
Longest TD Reception	68	Garrett Wilson at DAL (9/17)

# **SPECIAL TEAMS • DEFENSE**

Longest Kick Return	46 Xavier Gipson vs. BUF (9/11)
Longest Punt Return	65tXavier Gipson vs. BUF (9/11)
Longest Field Goal	52 Greg Zuerlein vs. NE (9/24)
Longest FG Att.	52 2x, last Greg Zuerlein vs. KC (10/1)
Most Tackles	13 2x, last CJ Mosley at DEN (10/8)
Sacks	2.0
Pass Intercepted	3 Jordan Whitehead vs. BUF (9/11)

# **NEW YORK JETS**

41	vs. NE (9/24) at DAL (9/17) , last at NYG (10/29)
<b>LOW</b> 38 16 1.7	
21 12 3.4 0 3x,	vs. BUF (9/11) vs. BUF (9/11) at DAL (9/17) vs. NE (9/24) last at NYG (10/29) x, last vs. KC (10/1)
2	last vs. PHI (10/15) vs. BUF (9/11) vs. BUF (9/11)

LOW
10 2x, last vs. NE (9/24)
1 5x, last at NYG (10/29)
17:45 at DAL (9/17)

# **NEW YORK JETS**

LOW

73.0% ......Zach Wilson at DEN (10/8)

2 .....Zach Wilson vs. KC (10/1)

401 83 26	vs. KC (10/1) vs. NE (9/24) at DAL (9/17)	194 57 12	at NYG (10/29) at DEN (10/8) at NYG (10/29)
<b>HIGH</b> 204 52 6.3	vs. KC (10/1) at NYG (10/29) at DEN (10/8)	<b>LOW</b> 80 22 3.0	vs. PHI (10/15) 3x, last vs. PHI (10/15) at DAL (9/17)
HIGH 268 45 31 6.9 3 2: 5	vs. PHI (10/15) vs. PHI (10/15) at DAL (9/17) vs. NE (9/24) x, last vs. PHI (10/15) vs. BUF (9/11)	<b>LOW</b> -9 14 6 -0.5 0 0	at NYG (10/29) at NYG (10/29) at NYG (10/29) at NYG (10/29) 4x, last at NYG (10/29) vs. NE (9/24)

HIGH

HIGH				
3	at DEN (10/8)			
6	3x, last at NYG (10/29)			
73	at NYG (10/29)			

HIGH 30 at DAL (9/17) 2 3x, last vs. PHI (10/15) 42:15 at DAL (9/24)

# **OPPONENTS**

128Saquon Barkley at NYG (10/29) 36Saquon Barkley at NYG (10/29) 48Isiah Pacheco vs. KC (10/1) 48Isiah Pacheco vs. KC (10/1)
280 Jalen Hurts vs. PHI (10/15) 45 Jalen Hurts vs. PHI (10/15) 31 Dak Prescott at DAL (9/17) 81.5% Dak Prescott at DAL (9/17) 2 2x, last Russell Wilson at DEN (10/8)
11DeVonte Smith vs. PHI (10/15) 143CeeDee Lamb at DAL (9/17) 58Pharaoh Brown vs. NE (9/24) 58Pharaoh Brown vs. NE (9/24)
24 Parris Campbell at NYG (10/29) 18 Jabrill Peppers vs. NE (9/24) 55 Brandon Aubrey at DAL (9/17) 57Chad Ryland vs. NE (9/24) 11 Terrel Bernard vs. BUF (9/11)

3.0	Kayvon Thibdaux at NYG (10/29)
1	5x, last Patrick Surtain at DEN (10/8)

# **OPPONENTS**

4x, last at NYG (10/29)

at DEN (10/8)

vs. BUF (9/11)

at NYG (10/29)

at DEN (10/8)

3x, last at NYG (10/29)

LOW

LOW

0

4

10

LOW

25:24

10

1

5x, last Patrick Surtain at DEN (10/8)	

# THE LAST TIME

# TEAM

IEAM		
Won i	n Overtime	
JETS:	13-10, at NYG (Greg Zuerlein 33-yd FG)	10/29/23
OPP:	44-38, vs. GB (16-yd TD by Davante Adams)	12/23/18
Woni	n Last 2:00 of Regulation	
JETS:	20-14, vs. PHI (B. Hall 8-yd TD; 1:46 in 4Q)	10/15/23
OPP:	11-6, at MIA (J. Sanders 50-yd FG; 0:18 in 4Q)	01/08/23
	-	01/00/23
	ame in Last 2:00	
JETS:	10-10, at NYG (Greg Zuerlein 33-yd FG)	10/29/23
OPP:	16-16, vs. BUF (Tyler Bass 50-yd FG; :02 in 4Q)	09/11/23
Won k	y Three-or-Less Points	
JETS:	13-10, at NYG	10/29/23
OPP:	23-20, vs. KC	10/01/23
Won b	y Eight-or-Less Points	
JETS:	13-10, at NYG	10/29/23
OPP:	23-20, vs. KC	10/01/23
Wonk	y 20+ Points	
JETS:	31-10, vs. CHI	11/27/22
<b>OPP:</b>	<b>30-10, at DAL</b>	09/17/23
		07/17/23
	fter Trailing by 20+ Points	
JETS:	40-37, vs. MIA (Trailed 30-7 with 00:12 in 3Q)	
OPP:	31-27, vs. NE(Trailed 21-0 with 5:53 in 2Q)	11/10/96
Won a	fter Trailing by 10+ Points	
JETS:	20-14, vs. PHI (Trailed 14-3 with 5:32 in 2Q)	10/15/23
OPP:	28-24, vs. TB (Trailed 24-10 with 0:29 in 3Q)	01/02/22
Won a	fter Trailing in the Fourth Quarter	
JETS:	13-10, at NYG (Trailed 7-10 with 15:00 in 4Q)	10/29/23
OPP:	20-17, vs. DET (Trailed 17-10 with 4:41 in 4Q)	12/18/22
Won a	fter Trailing at Halftime	
JETS:	20-14, vs. PHI (Trailed 14-9 at Half)	10/15/23
OPP:	22-17, vs. NE (Trailed 6-10 at Half)	10/30/22
011.		10/00/22
OFF	ENSE	
	Total Net Yards (Team)	10/01/01
	511 (97 rush, 414 pass), vs. CIN	10/31/21
OPP:	532 (260 rush, 272 pass), at IND	11/04/21
	Total Net Yards (Team)	
	407 (234 rush, 173 pass), at DEN	10/08/23
OPP:	401 (204 rush, 197 pass), vs. KC	10/01/23
50+ P	oints Scored (Team)	
JETS:	56, vs. ARZ	09/28/08
OPP:	54, at NE	10/24/21
40+ P	oints Scored (Team)	
	40, vs. MIA	10/09/22
OPP:	45, vs. BUF	11/14/21
	rnovers	11/14/21
JETS:		09/24/23
JETS: OPP:	vs. NE at NYG	
		10/29/23
	cks Allowed	1 a 1 a = 1 - 1
	vs. PHI	10/15/23
UPP:	vs. NE	09/24/23

# PASSING

100+ JETS:	<b>Passer Rating (Individual)</b> Zach Wilson (105.2), vs. KC	10/01/23
OPP:	Russell Wilson (103.7), at DEN	10/08/23
400+	Net Passing Yards (Team)	
JETS:	414 (49 att.), vs. CIN	10/31/21
OPP:	405 (50 att.), vs. TB	01/02/22
300+	Net Passing Yards (Team)	
JETS:	366 (58 att.), at MIN	12/04/22
OPP:	405 (50 att.), vs. TB	01/02/22
	Passing Yards (Individual)	.,,
JETS:	Mike White (405 yds), vs. CIN	10/31/21
OPP:	Tom Brady (410 yds), vs. TB	01/02/22
	Passing Yards (Individual)	01/02/22
JETS:	Zach Wilson (317 yds), vs. DET	12/18/22
OPP:	Tom Brady (410 yds), vs. TB	01/02/22
		01/02/22
	assing Attempts (Individual)	10/07/00
JETS: 0PP:	Mike White (57 att.), at MIN Tom Brady (50 att.), vs. TB	12/04/22 01/02/22
		01/02/22
	assing Attempts (Individual)	
JETS:	Mike White (46 att.), at SEA	01/01/23
OPP:	Jalen Hurts (45 att.), vs. PHI	10/15/23
	ass Completions (Individual)	
JETS:	Mike White (31), at MIN	12/04/22
OPP:	Dak Prescott (31), at DAL	09/17/23
25. D		
23+ P	ass Completions (Individual)	
JETS:	Zach Wilson (28), vs. KC	10/01/23
		10/01/23 10/15/23
JETS: 0PP:	Zach Wilson (28), vs. KC	
JETS: 0PP:	Zach Wilson (28), vs. KC Jalen Hurts (45 att.), vs. PHI	
JETS: 0PP: <b>Six+</b> 1	Zach Wilson (28), vs. KC Jalen Hurts (45 att.), vs. PHI <b>Fouchdown Passes (Individual)</b> Brett Favre (6*), vs. ARZ Dan Marino (6), vs. MIA	<b>10/15/23</b> 09/28/08 09/21/86
JETS: OPP: Six+1 JETS: OPP:	Zach Wilson (28), vs. KC Jalen Hurts (45 att.), vs. PHI Touchdown Passes (Individual) Brett Favre (6*), vs. ARZ Dan Marino (6), vs. MIA *Tied F	<b>10/15/23</b> 09/28/08
JETS: OPP: Six+1 JETS: OPP: Five+	Zach Wilson (28), vs. KC Jalen Hurts (45 att.), vs. PHI Touchdown Passes (Individual) Brett Favre (6*), vs. ARZ Dan Marino (6), vs. MIA *Tied F Touchdown Passes (Individual)	<b>10/15/23</b> 09/28/08 09/21/86 Franchise Record
JETS: OPP: Six+1 JETS: OPP: Five+ JETS:	Zach Wilson (28), vs. KC Jalen Hurts (45 att.), vs. PHI Touchdown Passes (Individual) Brett Favre (6*), vs. ARZ Dan Marino (6), vs. MIA *Tied F Touchdown Passes (Individual) Brett Favre (6*), vs. ARZ	<b>10/15/23</b> 09/28/08 09/21/86 Franchise Record 09/28/08
JETS: OPP: Six+1 JETS: OPP: Five+	Zach Wilson (28), vs. KC Jalen Hurts (45 att.), vs. PHI Touchdown Passes (Individual) Brett Favre (6*), vs. ARZ Dan Marino (6), vs. MIA *Tied F Touchdown Passes (Individual) Brett Favre (6*), vs. ARZ Patrick Mahomes (5), at KC	<b>10/15/23</b> 09/28/08 09/21/86 Franchise Record 09/28/08 11/01/20
JETS: OPP: Six+1 JETS: OPP: Five+ JETS: OPP:	Zach Wilson (28), vs. KC Jalen Hurts (45 att.), vs. PHI Touchdown Passes (Individual) Brett Favre (6*), vs. ARZ Dan Marino (6), vs. MIA *Tied F Touchdown Passes (Individual) Brett Favre (6*), vs. ARZ Patrick Mahomes (5), at KC *Tied F	<b>10/15/23</b> 09/28/08 09/21/86 Franchise Record 09/28/08
JETS: OPP: Six+1 JETS: OPP: Five+ JETS: OPP: Four+	Zach Wilson (28), vs. KC Jalen Hurts (45 att.), vs. PHI Touchdown Passes (Individual) Brett Favre (6*), vs. ARZ Dan Marino (6), vs. MIA *Tied F Touchdown Passes (Individual) Brett Favre (6*), vs. ARZ Patrick Mahomes (5), at KC *Tied F	10/15/23 09/28/08 09/21/86 Franchise Record 09/28/08 11/01/20 Franchise Record
JETS: OPP: Six+1 JETS: OPP: Five+ JETS: OPP: Four- JETS:	Zach Wilson (28), vs. KC Jalen Hurts (45 att.), vs. PHI Touchdown Passes (Individual) Brett Favre (6*), vs. ARZ Dan Marino (6), vs. MIA *Tied F Touchdown Passes (Individual) Brett Favre (6*), vs. ARZ Patrick Mahomes (5), at KC *Tied F Touchdown Passes (Individual) Joe Flacco (4), at CLV	<b>10/15/23</b> 09/28/08 09/21/86 Franchise Record 09/28/08 11/01/20 Franchise Record
JETS: OPP: Six+1 JETS: OPP: Five+ JETS: OPP: Four- JETS:	Zach Wilson (28), vs. KC Jalen Hurts (45 att.), vs. PHI Touchdown Passes (Individual) Brett Favre (6*), vs. ARZ Dan Marino (6), vs. MIA *Tied F Touchdown Passes (Individual) Brett Favre (6*), vs. ARZ Patrick Mahomes (5), at KC *Tied F	10/15/23 09/28/08 09/21/86 Franchise Record 09/28/08 11/01/20 Franchise Record
JETS: OPP: Six+1 JETS: OPP: Five+ JETS: OPP: Four- JETS: OPP:	Zach Wilson (28), vs. KC Jalen Hurts (45 att.), vs. PHI Touchdown Passes (Individual) Brett Favre (6*), vs. ARZ Dan Marino (6), vs. MIA *Tied F Touchdown Passes (Individual) Brett Favre (6*), vs. ARZ Patrick Mahomes (5), at KC *Tied F Touchdown Passes (Individual) Joe Flacco (4), at CLV	<b>10/15/23</b> 09/28/08 09/21/86 Franchise Record 09/28/08 11/01/20 Franchise Record
JETS: OPP: JETS: OPP: Five+ JETS: OPP: Four+ JETS: OPP: RUS	Zach Wilson (28), vs. KC Jalen Hurts (45 att.), vs. PHI Touchdown Passes (Individual) Brett Favre (6*), vs. ARZ Dan Marino (6), vs. MIA *Tied F Touchdown Passes (Individual) Brett Favre (6*), vs. ARZ Patrick Mahomes (5), at KC *Tied F Touchdown Passes (Individual) Joe Flacco (4), at CLV Russell Wilson (4), at SEA	<b>10/15/23</b> 09/28/08 09/21/86 Franchise Record 09/28/08 11/01/20 Franchise Record
JETS: OPP: JETS: OPP: Five+ JETS: OPP: Four+ JETS: OPP: RUS 300+	Zach Wilson (28), vs. KC Jalen Hurts (45 att.), vs. PHI Touchdown Passes (Individual) Brett Favre (6*), vs. ARZ Dan Marino (6), vs. MIA *Tied F Touchdown Passes (Individual) Brett Favre (6*), vs. ARZ Patrick Mahomes (5), at KC *Tied F Touchdown Passes (Individual) Joe Flacco (4), at CLV Russell Wilson (4), at SEA	<b>10/15/23</b> 09/28/08 09/21/86 Franchise Record 09/28/08 11/01/20 Franchise Record
JETS: OPP: JETS: OPP: Five+ JETS: OPP: Four+ JETS: OPP: RUS 300+	Zach Wilson (28), vs. KC Jalen Hurts (45 att.), vs. PHI Touchdown Passes (Individual) Brett Favre (6*), vs. ARZ Dan Marino (6), vs. MIA *Tied F Touchdown Passes (Individual) Brett Favre (6*), vs. ARZ Patrick Mahomes (5), at KC *Tied F • Touchdown Passes (Individual) Joe Flacco (4), at CLV Russell Wilson (4), at SEA HING Rushing Yards (Team) 323 (38 att.), vs. DEN	10/15/23 09/28/08 09/21/86 Franchise Record 09/28/08 11/01/20 Franchise Record 09/18/22 12/13/20
JETS: OPP: JETS: OPP: Five+ JETS: OPP: Four- JETS: OPP: RUS 300+ JETS: OPP:	Zach Wilson (28), vs. KC Jalen Hurts (45 att.), vs. PHI Touchdown Passes (Individual) Brett Favre (6*), vs. ARZ Dan Marino (6), vs. MIA *Tied F Touchdown Passes (Individual) Brett Favre (6*), vs. ARZ Patrick Mahomes (5), at KC *Tied F Touchdown Passes (Individual) Joe Flacco (4), at CLV Russell Wilson (4), at SEA HING Rushing Yards (Team) 323 (38 att.), vs. DEN 328 (47 att.), at NE	10/15/23 09/28/08 09/21/86 Franchise Record 09/28/08 11/01/20 Franchise Record 09/18/22 12/13/20
JETS: OPP: JETS: OPP: Five+ JETS: OPP: Four+ JETS: OPP: RUS 300+ JETS: OPP: 200+	Zach Wilson (28), vs. KC Jalen Hurts (45 att.), vs. PHI Touchdown Passes (Individual) Brett Favre (6*), vs. ARZ Dan Marino (6), vs. MIA *Tied F Touchdown Passes (Individual) Brett Favre (6*), vs. ARZ Patrick Mahomes (5), at KC *Tied F Touchdown Passes (Individual) Joe Flacco (4), at CLV Russell Wilson (4), at SEA HING Rushing Yards (Team) 323 (38 att.), vs. DEN 328 (47 att.), at NE Rushing Yards (Team)	10/15/23 09/28/08 09/21/86 Franchise Record 09/28/08 11/01/20 Franchise Record 09/18/22 12/13/20
JETS: OPP: JETS: OPP: Five+ JETS: OPP: Four+ JETS: OPP: RUS 300+ JETS: OPP: 200+	Zach Wilson (28), vs. KC Jalen Hurts (45 att.), vs. PHI Touchdown Passes (Individual) Brett Favre (6*), vs. ARZ Dan Marino (6), vs. MIA *Tied F Touchdown Passes (Individual) Brett Favre (6*), vs. ARZ Patrick Mahomes (5), at KC *Tied F Touchdown Passes (Individual) Joe Flacco (4), at CLV Russell Wilson (4), at SEA HING Rushing Yards (Team) 323 (38 att.), vs. DEN 328 (47 att.), at NE Rushing Yards (Team) 234 (32 att.), at DEN	10/15/23 09/28/08 09/21/86 Franchise Record 09/28/08 11/01/20 Franchise Record 09/18/22 12/13/20
JETS: OPP: JETS: OPP: Five+ JETS: OPP: Four- JETS: OPP: RUS 300+ JETS: OPP: 200+ JETS: OPP:	Zach Wilson (28), vs. KC Jalen Hurts (45 att.), vs. PHI Touchdown Passes (Individual) Brett Favre (6*), vs. ARZ Dan Marino (6), vs. MIA *Tied F Touchdown Passes (Individual) Brett Favre (6*), vs. ARZ Patrick Mahomes (5), at KC *Tied F Touchdown Passes (Individual) Joe Flacco (4), at CLV Russell Wilson (4), at SEA HING Rushing Yards (Team) 323 (38 att.), vs. DEN 328 (47 att.), at NE Rushing Yards (Team) 234 (32 att.), at DEN 203 (52 att.), at NYG	10/15/23 09/28/08 09/21/86 Franchise Record 09/28/08 11/01/20 Franchise Record 09/18/22 12/13/20 10/07/18 09/18/83 10/08/23
JETS: OPP: JETS: OPP: Five+ JETS: OPP: JETS: OPP: BUS 300+ JETS: OPP: 200+ JETS: OPP: 200+	Zach Wilson (28), vs. KC Jalen Hurts (45 att.), vs. PHI Touchdown Passes (Individual) Brett Favre (6*), vs. ARZ Dan Marino (6), vs. MIA *Tied F Touchdown Passes (Individual) Brett Favre (6*), vs. ARZ Patrick Mahomes (5), at KC *Tied F Touchdown Passes (Individual) Joe Flacco (4), at CLV Russell Wilson (4), at SEA HING Rushing Yards (Team) 323 (38 att.), vs. DEN 328 (47 att.), at NE Rushing Yards (Team) 234 (32 att.), at DEN	10/15/23 09/28/08 09/21/86 Franchise Record 09/28/08 11/01/20 Franchise Record 09/18/22 12/13/20 10/07/18 09/18/83 10/08/23

# THE LAST TIME

# **RUSHING** CONTINUED

RU3HING CONTINUED		
	Rushing Yards (Individual)	
JETS: 0PP:	Breece Hall (177 yds), at DEN Saquon Barkley (128), at NYG	10/08/23 10/29/23
	ecutive 100-Yard Rushers (Individual	
JETS:	Chris Ivory (166 yds), at MIA (London)	10/04/15
JEIJ.	Chris Ivory (146 yds), vs. WAS	10/18/15
OPP:	Miles Sanders (120 yds), vs. PHI	12/05/21
	Alvin Kamara (120 yds), vs. NO	12/12/21
	Duke Johnson (107 yds), vs. MIA	12/19/21
50+ R	ushing Attempts (Team)	
JETS:	52 (177 yds), vs. NE	10/20/13
OPP:	52 (203 yds), at NYG	10/29/23
40+ R	ushing Attempts (Team)	
JETS:	49 (157 yds), vs. KC	12/03/17
OPP:	52 (203 yds), at NYG	10/29/23
30+ R	ushing Attempts (Individual)	
JETS:	Matt Forté (30 att.), vs. BLT	10/23/16
<b>0PP</b> :	Saquon Barkley (36), at NYG	10/29/23
	+ Rushing Touchdowns (Individual)	
JETS:	Matt Forté (3 TDs), vs. BUF	09/15/16
OPP:	Nick Chubb (3 TDs), vs. CLV	09/18/22
	Rushing Touchdowns (Individual)	
JETS:	Michael Carter (2 TDs), vs. MIA	10/09/22
OPP:	Josh Allen (2 TDs), vs. BUF	11/06/22
	of 70 Yards or More (Individual)	40/00/00
JETS: OPP:	Breece Hall (72t yds), at DEN	<b>10/08/23</b> 11/04/21
	Jonathan Taylor (78t yds), vs. IND	11/04/21
	of 40 Yards or More (Individual)	10/00/00
JETS: 0PP:	Breece Hall (72t yds), at DEN Isaiah Pacheco (48), vs. KC	10/08/23 10/01/23
011.		10/01/23
REC	EIVING	
10+ R	eceptions (Individual)	
	Le'Veon Bell (10 rec.), vs. CLV	09/16/19
OPP:	CeeDee Lamb (11 rec.), at DAL	09/17/23
200+	Receiving Yards (Individual)	
JETS:	Eric Decker (221 yds), at MIA	12/28/14
OPP:	Darren Waller (200 yds), vs. LV	12/06/20
100+	Receiving Yards (Individual)	
JETS:	Garrett Wilson (100), at NYG	10/29/23
OPP:	AJ Brown (131 yds.), vs. PHI	10/15/23
Conse	ecutive 100-Yard Rec. Games (Individ	•
JETS:	Jamison Crowder (104 yds), vs. DEN	10/01/20
	Jamison Crowder (116 yds), vs. ARZ	10/11/20
OPP:	Stefon Diggs (102 yds), vs. BUF	09/11/23
-	CeeDee Lamb (143 yds), at DAL	09/17/23
	00-Yard Receivers in Same Game	10/00/45
JETS:	Robby Anderson (107 yds), vs. KC	12/03/17
OPP:	Jermaine Kearse (157 yds) Stefon Diggs (162), vs. BUF	11/14/21
011.	Gabriel Davis (105)	11/14/21

#### Three+ Receiving Touchdowns (Individual) JETS: Plaxico Burress (3). vs. SD 10/23/11 OPP: Michael Crabtree (3), vs. OAK 09/17/17 Two+ Receiving Touchdowns (Individual) JETS: C.J. Uzomah (2), vs. DET 12/18/22 09/11/22 OPP: Devin Duvernay (2), vs. BLT Multiple Receivers with Multiple Receiving TDs JETS: Laveranues Coles (3), vs. ARZ 09/28/08 Jerricho Cotchery (2) OPP: Darius Slavton (2). vs. NYG 11/10/19 Golden Tate (2) **Pass Reception of 70 Yards or More** JETS: Breece Hall (79), vs. MIA 10/09/22 OPP: Chris Conley (70t), vs. JAX 10/27/19 Pass Reception of 40 Yards or More JETS: Breece Hall (50), at NYG 10/29/23 OPP: AJ Brown (49), vs. PHI 10/15/23 DEFENSE Shutout JETS: 37-0, vs. CIN 01/03/10 OPP: 26-0, vs. DEN 09/26/21 Game without Allowing an Offensive TD (Team) JETS: 11-6. at MIA 01/08/23 JETS: 11-6, at MIA 01/08/23 Under 200 Total Yards Allowed (Team) JETS: 194 yds, at NYG 10/29/23 3 OPP: 09/24/23 171 yds, vs. NE Under 100 Net Passing Yards Allowed (Team) JETS: -9 yds, at NYG 10/29/23 OPP: 44 yds, at NE 11/20/22 Completion Percentage under 50.0% (Team) JETS: 28.5% (T. DeVito: 2/7), at NYG 10/29/23 OPP: 44.4% (Z. Wilson: 12/27), at DAL 09/17/23 Passer Rating under 50 (Team) JETS: 39.6 (T. DeVito), at NYG 10/29/23 OPP: 38.1 (Z. Wilson), at DAL 09/17/23 Under 50 Rushing Yards Allowed (Team) JETS: 41 (16 att.). vs. CIN 10/31/21 OPP: 38 (22 att.) vs. NE 09/24/23 Five+ Takeaways (Team) JETS: 5 (5 INTs), at DET 09/10/18 OPP: 5 (4 INTs, 1 FRs), vs. BUF 11/14/21 Four+ Takeaways (Team) JETS: 4 (4 INTs), at PIT 10/02/22 OPP: 4 (3 INTs, 1 FR), vs. PHI 10/15/23

# THE LAST TIME

11/15/98

# **DEFENSE** CONTINUED

# Safety (Individual)

Safety	/ (Individual)	
JETS:	R. Wilson intentional grounding, at DEN	10/08/23
OPP:	Z. Wilson sacked in end zone, vs. NE	09/24/23
Six+S	acks (Team)	
JETS:	6.0, vs. NE	11/20/22
OPP:	9.0, at BUF	01/09/22
Three	+ Sacks (Individual)	
JETS:	Jamal Adams (3.0), at WAS	11/17/19
OPP:	Kayvon Thibodeaux (3.0), at NYG	10/29/23
Two+	Sacks (Individual)	
JETS:	Jermaine Johnson (2.0), at NYG	10/29/23
OPP:	Kayvon Thibodeaux (3.0), at NYG	10/29/23
	+ Interceptions (Team)	
JETS:	3, vs. PHI	10/15/23
OPP:	3, at DAL	09/17/23
	Interceptions (Individual)	
JETS:	Jordan Whitehead (3), vs. BUF	09/11/23
OPP:	Devin McCourty (2), vs. NE	10/30/22
	eturned for a Touchdown (Individual	
JETS:	Brandin Echols (T. Tagovailoa) 20 yds, at MIA	
OPP:	Tevaughn Campbell (Joe Flacco) 6 yds, at LAC	
••••		5 11/22/20
	+ Fumble Recoveries (Team)	10/00/00
JETS: OPP:	3, at DEN 3, vs. CIN	<b>10/08/23</b> 09/25/22
		07/20/22
	Forced Fumbles (Individual)	11/0//01
JETS:	Ashtyn Davis (2), at IND	11/04/21
OPP:	Trey Hendrickson (2), vs. CIN	09/25/22
	Fumble Recoveries (Individual)	
JETS:	Darrelle Revis (2), at IND	09/21/15
OPP:	B.J. Hill (2), vs. CIN	09/25/22
Fumb	le Rec. Returned for a TD (Individual	)
JETS:	Bryce Hall (39 yds), at DEN	10/08/23
OPP:	Orlando Scandrick (44 yds), at PHI	10/06/19
СОС		
2LF	CIAL TEAMS	
Block	ed Punt (Individual)	
JETS:	Jermaine Johnson (S. Martin), at BUF	12/11/22

JETS:	Jermaine Johnson (S. Martin), at BUF	12/11/22
OPP:	Cam Lewis (B. Mann), at BUF	01/09/22
Block	ed Punt Returned for a TD (Individual	L)
JETS:	Will Parks (20t yds; P. O'Donnoll), at GB	10/16/22
OPP:	Walt Aikens (11t yds; L. Edwards), vs. MIA	12/17/16
Block	ed Field Goal (Individual)	
JETS:	Q. Williams (47 yds; M. Crosby), at GB	10/16/22
OPP:	S. Richardson (50 yds; S. Ficken), vs. CLV	12/27/20
Block	ed FG Returned for a TD (Individual)	
JETS:	Ray Mickens (72t yds; C. Ford), vs. OAK	09/21/97
OPP:	Mike Haynes (65t yds; P. Leahy), vs. NE	10/05/80

#### **Blocked Extra Point (Individual)** 12/02/18 JETS: Henry Anderson (R. Succop), at TEN Adam Gotsis (E. Piñeiro), vs. JAX OPP: 12/26/21 Missed Extra Point (Individual) JETS: Greg Zuerlein, vs. BLT 09/11/22 OPP: Brandon McManus, at DEN 10/23/22 Kickoff Return for a Touchdown (Individual) JETS: Braxton Berrios (102 yds), vs. JAX 12/26/21 3 OPP: Kenyan Drake (96 yds), at MIA 11/06/16 Kickoff Return of 40+ Yards JETS: Braxton Berrios (42 vds), vs. MIA 10/09/22 Jerome Ford (44 yds), vs. CLV OPP: 09/18/22 3 Punt Return for a Touchdown (Individual) JETS: Xavier Gipson (65t yds), vs. BUF 09/11/23 OPP: Kalif Raymond (47 yds), vs. DET 12/18/22 Punt Return of 20+ Yards (Individual)

Missed FG Returned for a Touchdown (Individual)

JETS: Aaron Glenn (104t yds), at IND

OPP:

Never

(Vanderjagt 63-yard FG attempt)

Funct		
JETS:	Xavier Gipson (65t yds), vs. BUF	09/11/23
OPP:	Kalif Raymond (47 yds), vs. DET	12/18/22
Game	-Winning Field Goal (Last 2:00 of 40 (	or OT)
JETS:	Greg Zuerlein (2x, 35 yds; 0:00 in 4Q, 33 yds in OT), at NYG	10/29/23
OPP:	Jason Sanders (50 yds; 0:18 in 4Q), at MIA	01/08/23
Five+	Field Goals Attempted	
	Greg Zuerlein (5/5), at DEN	10/08/23
OPP:	Riley Patterson (4/5), vs. JAX	12/22/22
Four+	Field Goals Made	
JETS:	Greg Zuerlein (4/4), vs. PHI	10/15/23
OPP:	Riley Patterson (4/5), vs. JAX	12/22/22
Succe	ssful Onsides Kick	
JETS:	B. Mann (J. Hardee rec.), vs. CLV	09/18/22
OPP:	S. Hauschka (S. Thomas rec.), vs. BUF	11/02/17

011.	5. Hudselika (5. Hiofilds rec.), vs. Dor	11/02/17
Failed	l Onsides Kick	
JETS:	B. Mann (J. Peppers rec.), vs. NE	10/30/22
OPP:	D. Hopkins (Illegal Touch Pen.), at WAS	11/17/19

**BOLD** Happened During the 2023 Season

# **ROSTER BREAKDOWN**



#### 2023 NEW YORK JETS

# **BUILDING THE JETS**

DRAFT SELECTIONS 22		22	FREE	AGENTS	23
Year	Player	Round (Overall)	Year	Player	How Acquired
2019	Quinnen Williams	D1 (3)	2019	CJ Mosley	Unrestricted FA (BLT)
2020	Mekhi Becton	D1 (11)	2020	Connor McGovern	Unrestricted FA (DEN)
	Ashtyn Davis	D3a (68)	2021	Nick Bawden	Practice Squad FA
	Bryce Hall	D5 (158))		Carl Lawson	Unrestricted FA (CIN)
2021	Zach Wilson	D1a (2)	2022	Tyler Conklin	Unrestricted Free Agent (MIN)
	Michael Carter	D4 (107)		DJ Reed	Unrestriced Free Agent (SEA)
	Jamien Sherwood	D5a (146)		Chazz Surratt	Practice Squad FA
	Michael Carter II	D5b (154)		Solomon Thomas	Unrestricted FA (LV)
	Brandn Echols	D6b (200)		Laken Tomlinson	Unrestricted Free Agent (SF)
2022	Sauce Gardner	D1a (4)		CJ Uzomah Jordan Whitehead	Unrestricted Free Agent (CIN)
LOLL	Garrett Wilson	D1b (10)		Greg Zuerlein	Unrestricted Free Agent (TB) Free Agent
	Jermaine Johnson	D1c (26)	2023	Adrian Amos	Free Agent
	Breece Hall	D2(36)	2025	Tim Boyle	Unrestricted Free Agent (2023)
	Jeremy Ruckert	D3 (101)		Randall Cobb	Free Agent
	Max Mitchell	D4a(111)		Dalvin Cook	Free Agent
	Micheal Clemons	D4b (117)		Samuel Eguavoen	Free Agent
2023	Will McDonald IV	D45 (117) D1 (15)		Quinton Jefferson	Free Agent
2025	Joe Tippmann	D2 (43)		Allen Lazard	Unrestriced FA (GB)
	Carter Warren	D2 (43) D4 (18)		Thomas Morstead	Unrestriced FA (MIA)
				Wes Schweitzer	Unrestriced FA (WAS)
	Israel Abanikanda	D5a (143)		Billy Turner	Free Agent
	Zaire Barnes	D5b (170)		Al Woods	Free Agent
	Jarrick Bernard-Converse	D6b (204)			10
		E	РКА	CTICE SQUAD	16

# **UNDRAFTED FREE AGENTS**

#### Year Player

2020	Bryce Huff
2022	Tony Adams
	Irvin Charles
2023	Jason Brownlee
	Xavier Gipson

# **TRADES & CLAIMS**

Year	Player
2017	Thomas Hennessy
2019	John Franklin-Myers
2021	Quincy Williams

# 5

3

**How Acquired** 

Claimed (LAR)

Claimed (JAX)

Trade (IND)

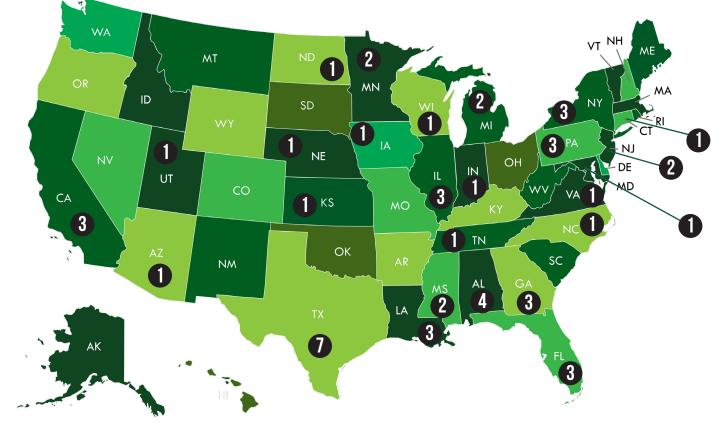
Player Kalon Barnes Trey Dean Tae Hayes Craig James Derrick Kelly Zack Kuntz Marcelino McCrary-Ball Lance McCutcheon Xavier Newman Jason Poe Trevor Siemian Tanzel Smart **Elerson Smith** Marquiss Spencer Malik Taylor Xazavian Valladay

#### A V) F) 1) 3) nt nt 3) nt nt nt nt B) 4) S) nt nt

# 16 **How Acquired**

Free Agent (2023) Undrafted Free Agent (2023) Free Agent (2023) Free Agent (2022) Free Agent (2023) D7 (2023) Free Agent (2020) Free Agent (2023) Free Agent (2022) Free Agent (2023) Practice Squad FA (2023)

# **HOMETOWN BREAKDOWN**



ALABAMA

Bryce Huff C.J. Mosley **Quincy Williams** Quinnen Williams

ARIZONA Wes Schweitzer

# CALIFORNIA

Nick Bawden Ashtyn Davis D.J. Reed

CONNECTICUT

Tim Boyle

#### FLORIDA

Michael Carter Jamien Sherwood Dalvin Cook

### GEORGIA

Michael Carter II Carl Lawson C.J. Uzomah

#### ILLINOIS

Tony Adams Zaire Barnes Laken Tomlinson

INDIANA

Joe Tippmann

Mobile Mobile Birmingham Birmingham

4

1 Scottsdale

3 Los Gatos Santa Cruz Bakersfield

> 1 Hartford 3

Navarre Jensen Beach Opa-locka

> 3 Douglasville Alpharetta Suwanee

> > 3 Belleville Mundelin Chicago

1 Fort Wayne

IOWA Allen Lazard

**KANSAS** Breece Hall

LOUISIANA Jarrick Bernard-Converse Max Mitchell Al Woods

MARYLAND Adrian Amos

MICHIGAN Tyler Conklin Sauce Gardner

**MINNESOTA** Jermaine Johnson **Billy Turner** 

MISSISSIPPI Jason Brownlee Brandin Echols

**NEBRASKA** Greg Zuerlein

**NEW JERSEY** Irvin Charles Carter Warren

**NEW YORK** Israel Abanikanda Thomas Hennessy Jeremy Ruckert

**NORTH CAROLINA** 1 Des Moines Chazz Surratt

> **NORTH DAKOTA** Connor McGovern

PENNSYLVANIA Bryce Hall Quinton Jefferson Jordan Whitehead

1 Baltimore

2 Chesterfield Detroit

1

3

Wichita

Monroe

Jennings

Shreveport

2 Eden Prairie Shoreview

> 2 West Point Southaven

> > Lincoln

2 Sicklerville Paterson

3 East Flatbush Bardonia Lindenhurst Denver 1

TENNESSEE Randall Cobb

#### **TEXAS** Micheal Clemons Samuel Equaveon John Franklin-Myers Xavier Gipson Thomas Morstead Solomon Thomas Garrett Wilson

UTAH Zach Wilson

VIRGINIA Mekhi Becton

WISCONSIN Will McDonald IV 1

Fargo 3

Harrisburg Churchill Aliquippa

> 1 Maryville

# 7

Garland Garland Greenville Dallas Houston Coppell Austin

> 1 Draper

Highland Springs

1 Wakuesha

# **ROSTER TRANSACTIONS**

# **JANUARY 2023**

# DAY POS. PLAYER

DAY	POS.	PLAYER	TRANSACTION
7	S	Will Parks	. Signed from Practice Squad
	DL	Bradlee Anae	. Signed from Practice Squad
	OL	Eric Smith	. Signed from Practice Squad
	OL	Adam Pankey	. Signed from Practice Squad
	WR	Irvin Charles	. Signed from Practice Squad
	S	Lamarcus Joyner	Placed, Reserve/Injured
	СВ	Brandin Echols	Placed, Reserve/Injured
	OL	Duane Brown	Placed, Reserve/Injured
	OL	George Fant	Placed, Reserve/Injured
	OL		Placed, Reserve/Injured
9	OL	Chris Glaser	Signed, Reserve/Future
	СВ	Craig James	Signed, Reserve/Future
	СВ	Jimmy Moreland	Signed, Reserve/Future
	DL	Marquiss Spencer	Signed, Reserve/Future
	QB	Chris Streveler	Signed, Reserve/Future
	LB		Signed, Reserve/Future
	WR	Malik Taylor	Signed, Reserve/Future
10	DL		Signed, Reserve/Future
13	DL		Claimed (SEA)
31	WR	Diontae Spencer	Signed, Reserve/Future

# MARCH

DAY	POS.	PLAYER	TRANSACTION
15	WR	Braxton Berrios	Released
	LB	Quincy Williams	Signed, Free Agent
	S	Chuck Clark	Acquired via Trade (BLT)
16	С	Wes Schweitzer	Signed, Free Agent
	Κ	Greg Zuerlein	Signed, Free Agent
17	WR	Allen Lazard	Signed, Free Agent
18	DL	Solomon Thomas	Signed, Free Agent
22	OL	Trystan Colon	Signed, Free Agent
	FB	Nick Bawden	Signed, Free Agent
23	WR	Mecole Hardman Jr	Signed, Free Agent
	WR	Elijah Moore	Traded (CLV)
	OL	Adam Pankey	Signed, Free Agent
28	RB	Ty Johnson	

# **APRIL**

#### DAY POS. PLAYER TRANSACTION Tim Boyle.....Signed, Free Agent 6 QB DL Quinton Jefferson.....Signed, Free Agent Ρ Thomas Morstead .....Signed, Free Agent 8 13 Ρ Braden Mann.....Released 18 0L Cedric Ogbuehi.....Signed, Free Agent Bryce Huff...... Re-Signed, Restricted Free Agent 20 DL Connor McGovern.....Re-Signed, Free Agent 24 С Ty Johnson......Released 26 RB Aaron Rodgers.....Acquired via Trade (GB) QB Will McDonald IV .....Drafted (Round One, Pick 15) 27 DL 28 С Joe Tippmann ..... Drafted (Round Two, Pick 43) 29 Carter Warren ..... Drafted (Round Four, Pick 120) Т Israel Abanikanda ......Drafted (Round Five, Pick 143) RB

# **APRIL**(CONT.)

- LB Zaire Barnes..... Drafted (Round Six, Pick 184)
- S Jarrick Bernard-Converse.....Drafted (Round Six, Pick 204)
- TF Zach Kuntz..... Drafted (Round Seven, Pick 220)

# MAY

DAY	POS.	PLAYER		TRANSACTION
1	OL	Billy Turner	Signed,	Free Agent
3	WR	Randall Cobb	Signed,	Free Agent
5	WR	Xavier Gipson S	Signed, Undrafted	Free Agent
	WR	TJ Luther S	Signed, Undrafted	Free Agent
	WR	Jason Brownlee	Signed, Undrafted	Free Agent
	RB	Travis Dye S	Signed, Undrafted	Free Agent
	OL	Brent Laing S	Signed, Undrafted	Free Agent
	ΤE	EJ Jenkins S	Signed, Undrafted	Free Agent
	DL	Deslin Alexandre S	Signed, Undrafted	Free Agent
	LB	Maalik Hall S	Signed, Undrafted	Free Agent
	LB	Claude Cherelus	Signed, Undrafted	Free Agent
	LB	Caleb Johnson	Signed, Undrafted	Free Agent
	СВ	Derrick Langford S	Signed, Undrafted	Free Agent
	S	Marquis Waters S	Signed, Undrafted	Free Agent
	S	Trey Dean	Signed, Undrafted	Free Agent
11	DL	Al Woods	Signed,	Free Agent
	OL	Cedric Ogbuehi		Released
15	ΤE	Izaiah Gathings	Signed, Undrafted	Free Agent
16	СВ	Javelin Guidry	Cla	aimed (ATL)
25	WR	Jerome Kapp S	Signed, Undrafted	Free Agent
	DL	Bradlee Anae	Placed, Rese	erve/Injured
30	OL	Yodny Cajuste	Signed,	Free Agent
	01	Eric Smith		Palascad

# JUNE

DAY	POS.	PLAYER	TRANSACTION
13	S	Adrian AmosSigned	, Free Agent

# JULY

DAY POS. PLAYER 19

# TRANSACTION

19	WR		
	S	Chuck Clark	Placed, Reserve/Injured
	WR	Randall Cobb	Placed, Active/PUP
	RB	Breece Hall	Placed, Active/PUP
	S	Jarrick Bernard-Converse	Placed, Active/PUP
	ΤE	CJ Uzomah	Placed, Active/PUP
20	WR	Denzel Mims	
	S	Dane Cruikshank	Signed, Free Agent
	WR	Alex Erickson	Signed, Free Agent
21	DL	Ifeadi Odenigbo	Signed, Free Agent
	RB	Damarea Crockett	Signed, Free Agent
	ΤE	Izaiah Gathings	Released

# **ROSTER TRANSACTIONS**

# AUGUST

DAY	POS.	PLAYER	TRANSACTIO
5	LB	Hamsah Nasirildeen	Waived/Injure
	LB	Maalik Hall	
	LB	Samuel Equavoen	Signed, Free Agen
	LB	Nick Vigil	Signed, Free Agen
	QB		Waived
	DL		Release
	DL		Signed, Free Agen
	DL	•	Signed, Free Agen
	OL		Claimed (TB
	OL		Released
4	DL		Signed, Free Agen
	DL		
6	RB	0	Signed, Free Agen
Ŭ	CB		
7	CB		Signed, Free Agen
<i>'</i>	RB		Released
3	WR		Retire
5	S		Release
8	CB		Placed, Reserve/Injure
0	OL	-	Release
	LB		Release
	LB		
9	DL		Release
9			Release
	LB		Release
~	С	-	Release
9	S	-	Release
	RB	-	Release
	G		Release
	Τ		Release
	TE		
	LB		Release
	WR		Release
	RB	Zonovan Knight	Release
	ΤE		Release
	G	-	Release
	СВ		Release
	WR		Release
	СВ		Release
	DE		Release
	S	Marquis Waters	Release
	RB	Nick Bawden	Release
	QB	Tim Boyle	Release
	LB	Sam Eguavoen	Release
	WR	Alex Erickson	Release
	DT	Bruce Hector	Release
	DE	Jalyn Holmes	Release
	СВ	Craig James	Release
	Ρ		Released
	G		Release
	DT	2	Release
	WR		
0	QB		Signed, Practice Squad
2	DL		Signed, Practice Squad
		ranzet offici t	

	S OL S	Craig James Adam Pankey Trey Dean	. Signed, Practice Squad
	LB	Caleb Johnson	Signed, Practice Squad
	СВ	Nehemiah Shelton	Signed, Practice Squad
	DL	Marquiss Spencer	Signed, Practice Squad
	ΤE	Zach Kuntz	Signed, Practice Squad
31	DL	Jalyn Holmes	Signed, Practice Squad
	S	Tyreque Jones	Signed, Practice Squad
	RB	Xazavian Valladay	Signed, Practice Squad
	0L	Jason Poe	Signed, Practice Squad
	OL	Ryan Swoboda	Signed, Practice Squad
	LB	Marcelino McCrary-Ball	Signed, Practice Squad

# **SEPTEMBER**

### 

DAY	POS.	PLAYER TRANSACTION
12	QB	Aaron RodgersPlaced, Reserve/Injured
	WR	Malik TaylorSigned, Practice Squad
	LB	Caleb Johnson Released from Practice Squad
16	WR	Irvin CharlesReleased
	QB	Tim BoyleSigned to Active Roster (From PS)
	Κ	Austin SiebertSigned, Practice Squad
20	WR	Irvin CharlesSigned, Practice Squad
	DL	Tanzel Smart Released from Practice Squad
21	0L	Cedric OgbuehiSigned, Practice Squad
	OL	Ryan Swoboda Released from Practice Squad
22	0L	Chris GlaserSigned, Practice Squad
	RB	Xazavian Valladay Released from Practice Squad
23	0L	Duane BrownPlaced, Reserve/Injured
	LB	Sam EguaveonSigned to Active Roster (From PS)
	RB	Xazavian ValladaySigned, Practice Squad
26	СВ	Craig James Released from Practice Squad
	QB	Trevor SiemianSigned, Practice Squad
30	Κ	Austin Seibert Released from Practice Squad
	DL	Tanzel SmartSigned, Practice Squad

# **OCTOBER**

DAY	POS.	PLAYER TRANSACTION
3	СВ	Nehemiah Shelton Released from Practice Squad
	OL	Chris Glaser Released from Practice Squad
	OL	Cedric Ogbuehi Released from Practice Squad
	СВ	Craig JamesSigned, Practice Squad
	СВ	Tae HayesSigned, Practice Squad
	СВ	Kalon BarnesSigned, Practice Squad
5	OL	Xavier NewmanSigned, Practice Squad
	OL	Adam PankeySigned, Practice Squad
11	OL	Alijah Vera-TuckerPlaced, Reserve/Injured
	WR	Irvin CharlesSigned to Active Roster (From PS)
	OL	Dennis KellySigned, Practice Squad
	DL	Elerson SmithSigned, Practice Squad
	DL	Jalyn Holmes Released from Practice Squad
14	СВ	Justin HardeePlaced, Reserve/Injured
	OL	Carter WarrenActivated from Reserve/Injured
18	WR	Mecole Hardman JrTraded (KC)


# 2023 NEW YORK JETS GAME INFORMATION

# OCTOBER (CONT.)

- 24 S Tyreque Jones ..... Released from Practice Squad
  - WR Lance McCutcheon.....Signed, Practice Squad

2023 NEW YORK JETS GAME INFORMATION

DB Jarrick Bernard-Converse ... Actived from Reserve/PUP



# **DEPTH CHART**

# DEPTH CHART WAS COMPILED BY THE NEW YORK JETS COMMUNICATIONS DEPARTMENT

# **OFFENSE**

WR	10 Allen Lazard	<u>82</u> Xavier Gipson	<u>16</u> Jason Brownlee	
ΤE	87 C.J. Uzomah	89 Jeremy Ruckert		
LT	77 Mekhi Becton	54 Billy Turner		
LG	78 Laken Tomlinson	71 Wes Schweitzer		
С	60 Connor McGovern	71 Wes Schweitzer		
RG	<u>66</u> Joe Tippmann	71 Wes Schweitzer		
RT	61 Max Mitchell	67 Carter Warren		
ΤE	83 Tyler Conklin	89 Jeremy Ruckert		
WR	17 Garrett Wilson	18 Randall Cobb	19 Irvin Charles	
QB	2 Zach Wilson	7 Tim Boyle		
RB	20 Breece Hall	33 Dalvin Cook	32 Michael Carter	<u>25</u> Israel Abanikanda
FB	48 Nick Bawden			

# DEFENSE

EDGE	11	Jermaine Johnson	58	Carl Lawson	99	Will McDonald IV
DL	95	Quinnen Williams	96	Al Woods		
DL	70	Quinton Jefferson	94	Solomon Thomas		
EDGE	91	John Franklin-Myers	72	Micheal Clemons	47	7 Bryce Huff
LB	44	Jamien Sherwood	<u>53</u>	<u>Zaire Barnes</u>		
LB	57	CJ Mosley	52	Samuel Eguavoen		
LB	56	Quincy Williams	55	Chazz Surratt		
NB	30	Michael Carter II	26	Brandin Echols		
СВ	1	Sauce Gardner	37	Bryce Hall		
СВ	4	D.J. Reed	26	Brandin Echols	<u>29</u>	Jarrick Bernard-Converse
S	3	Jordan Whitehead	21	Ashtyn Davis		
S	22	Tony Adams	0	Adrian Amos		

# **SPECIAL TEAMS**

- Ρ 5 Thomas Morstead
- 5 Thomas Morstead Н
- 82 Xavier Gipson  $\mathsf{PR}$
- 18 Randall Cobb
- 18 Randall Cobb
- 82 Xavier Gipson 42 Thomas Hennessy LS

KEY: Rookie; Injured

KR

# **ALPHA ROSTER**

NO.	NAME	POS	HT	WT	AGE	EXP	COLLEGE	HOMETOWN	HOW ACQ.
25	Abanikanda, Israel	RB	5-10	216 203	21 24	R	Pittsburgh	East Flatbush, NY	D5-23 UdFA-22
22 0	Adams, Tony Amos, Adrian	S S	5-11 6-0	203 214	24 30	2 9	Illinois Penn State	Belleville, IL Baltimore, MD	64-22 FA-23
53	Barnes, Zaire	ĹВ	6-1	227	24	Ŕ	Western Michigan	Mundelein, IL	D6a-23
48	Bawden, Nick	FB	6-2	245	27	6	San Diego State	Las Gatos, CA	FA-21
77 29	Becton, Mekhi Bernard-Converse, Jarrick	T (DR	6-7 6-1	363 205	24 23	4 R	Louisville LSU	Highland Springs, VA Shreveport, LA	D1-20 D6b-23
7	Boyle, Tim	QB	6-4	203	29	5	Eastern Kentucky	Hartford, CT	FA-23
16	Brownlee, Jason	WR	6-3	202	24	R	Southern Mississippi	West Point, MS	UdFA-23
30	Carter II, Michael	CB	5-10	184	24	3 3	Duke North Carolina	Douglasville, GA	D5b-21
32 19	Carter, Michael Charles, Irvin	RB WR	5-8 6-4	201 219	24 26	3	Indiana (PA)	Navarre, FL Sicklerville, NJ	D4-21 UdFA-22
72	Clemons, Micheal	DL	6-5	263	26	2	Texas A&M	Garland, TX	D4b-22
18	Cobb, Randall	WR	5-10	192	33	13	Kentucky	Maryville, TN	FA-23
83 33	Conklin, Tyler Cook, Dalvin	TE RB	6-3 5-10	248 210	28 28	6 7	Central Michigan Florida State	Chesterfield, MI Opa-locka, FL	UFA-22 (MIN) FA-23
21	Davis, Ashtyn	S	6-1	202	27	4	California	Santa Cruz, CA	D3a-20
26	Echols, Brandin	СВ	5-10	179	26	3	Kentucky	Southaven, MS	D6b-21
52	Eguavoen, Samuel	LB	6-1	236	30 27	5	Texas Tech	Garland, TX	FA-23
91 1	Franklin-Myers, John Gardner, Sauce	DL CB	6-4 6-3	288 190	27	6 2	Stephen F. Austin Cincinnati	Greenville, TX Detroit, MI	W-19 (LAR) D1a-22
82	Gipson, Xavier	WR	5-9	189	22	Ŕ	Stephen F. Austin	Dallas, TX	UdFA-23
20	Hall, Breece	RB	5-11	217	22	2	Iowa State	Wichita, KS	D2-22
37 42	Hall, Bryce Hennessy, Thomas	CB LS	6-1 6-2	202 246	25 29	4 7	Virginia Duke	Harrisburg, PA Bardonia, NY	D5-20 T-17 (IND)
42	Huff, Bryce	LB	6-3	240	25	4	Memphis	Mobile, AL	UdFA-20
70	Jefferson, Quinton	DL	6-4	291	32	8	Maryland	Churchill, PA	FA-23
11	Johnson, Jermaine	LB	6-5	254	24	2	Florida State	Eden Prairie, MN	
58 10	Lawson, Carl Lazard, Allen	DL WR	6-2 6-5	265 227	28 27	7 5	Auburn Iowa State	Alpharetta, GA Des Moines, IA	UFA-21 (CIN) FA-23
99	McDonald IV, Will	EDGE	6-4	236	24	R	lowa State	Waukesha, Wi	D1-23
60	McGovern, Connor	С	6-4	306	30	8	Missouri	Fargo, ND	UFA-20 (DEN)
61 5	Mitchell, Max	OL P	6-6 6-4	307 225	24 37	2 14	Louisiana SMU	Monroe, LA Houston, TX	D4a-22 FA-23
5 57	Morstead, Thomas Mosley, C.J.	LB	6-2	223	31	9	Alabama	Mobile, AL	UFA-19 (BLT)
4	Reed, D.J.	СВ	5-9	188	26	6	Kansas State	Bakersfield, CA	UFA-22 (SEA)
89	Ruckert, Jeremy	TE	6-5	250	23	2	Ohio State	Lindenhurst, NY	D3-22
71 44	Schweitzer, Wes Sherwood, Jamien	OL LB	6-4 6-2	300 216	30 23	8 3	San Jose State Auburn	Scottsdale, AZ Jensen Beach, FL	FA-23 D5a-21
55	Surratt, Chazz	LB	6-2	233	26	2	North Carolina	Denver, NC	FA-22
94	Thomas, Solomon	DL	6-3	295	28	7	Stanford	Coppell, TX	FA-23
66 78	Tippmann, Joe Tomlinson, Laken	OL G	6-6 6-3	313 323	22 31	R 9	Wisconsin Duke	Fort Wayne, IN Chicago, IL	D2-23 UFA-22 (SF)
78 54	Turner, Billy	T	6-5	323	32	10	North Dakota State	Shoreview, MN	FA-23
87	Uzomah, C.J.	ΤE	6-6	260	30	9	Auburn	Suwanee, GA	UFA-22 (CIN)
67	Warren, Carter	T	6-5	311	24	R	Pittsburgh	Paterson, NJ	D4-23
3 56	Whitehead, Jordan Williams, Quincy	S LB	5-10 5-11	198 230	26 27	6 5	Pittsburgh Murray State	Aliquippa, PA Birmingham, AL	UFA-22 (TB) FA-23
95	Williams, Quinnen	DL	6-3	303	25	5	Alabama	Birmingham, AL	D1-19
17	Wilson, Garrett	WR	6-0	183	23	2	Ohio State	Austin, TX	D1b-22
2 96	Wilson, Zach Woods, Al	QB DL	6-2	209 330	24 36	3 13	BYU LSU	Draper, UT	D1a-21 FA-23
70 9	Woods, Al Zuerlein, Greg	K	6-3 6-0	330 195	35	13	Missouri Western	Jennings, LA Lincoln, NE	FA-23 FA-23
,	Edertein, oreg		0.0	170	00	12			177 20
							ROSTER - 53		
<b>PRA</b> 39	CTICE SQUAD Barnes, Kalon	CP	4 0	186	27	1	Paulan	Cilchoo TV	FA-23
39	Barnes, Kalon Dean, Trey	CB S	6-0 6-3	200	24 23	R	Baylor Florida	Silsbee, TX Tampa, FL	UdFA-23
27	Hayes, Tae	СВ	5-9	188	26	3	Appalachian State	Decatur, AL	FA-23
31	James, Craig	СВ	5-10	195	27	3	Southern Illinois	Springfield, IL	FA-22
68 81	Kelly, Dennis	OL TE	6-8	321 251	33 24	7 D	Purdue Old Dominion	Chicago Heights, IL	FA-23
41	Kuntz, Zack McCrary-Ball, Marcelino		6-8 6-0	214	24	R R	Indiana	Camp Hill, PA Roswell, GA	D7-23 FA-23
85	McCutcheon, Lance	WR	6-3	202	24	1	Montana State	Bozeman, MT	FA-23
65	Newman, Xavier	OL	6-2	297	24	1	Baylor	DeSoto, TX	FA-23
64 14	Poe, Jason Siemian, Trevor	OL QB	6-2 6-3	295 220	25 31	R 7	Mercer Northwestern	Fitzgerald, GA Danbury, CT	FA-23 FA-23
79	Smart, Tanzel	DL	6-1	295	28	4	Tulane	Baton Rouge, LA	FA-20
50	Smith, Elerson	DL	6-6	252	25	2	Northern Iowa	Minneapolis, MN	FA-23
51	Spencer, Marquiss	DL	6-4	300	26	1	Mississippi State	Greenwood, MS	FA-22
86 35	Taylor, Malik Valladay, Xazavian	WR RB	6-1 6-0	220 198	27 25	2 R	Ferris State Arizona State	Flint, MI Matteson, IL	FA-22 FA-23
00	attaday, nazavian		0.0	170	20			Hatteson, IL	

# 2023 NEW YORK JETS GAME INFORMATION

# **NUMERICAL ROSTER**

NO.	NAME	POS	HT	WT	AGE	EXP	COLLEGE	HOMETOWN	HOW ACQ.
0	Adrian Amos	S	6-0	214	30	9	Penn State	Baltimore, Maryland	FA-23
1	Sauce Gardner	СВ	6-3	190	23	2	Cincinnati	Detroit, MI	D1a-22
2	Zach Wilson	QB	6-2	209	24	3	BYU	Draper, UT	D1a-21
3	Jordan Whitehead	S	5-10	198	26	6	Pittsburgh	Aliquippa, PA	UFA-22 (TB)
4	D.J. Reed	СВ	5-9	188	26	6	Kansas State	Bakersfield, CA	UFA-22 (SEA)
5	Thomas Morstead	P	6-4	225	37	14	SMU	Houston, TX	FA-23
7	Tim Boyle	QB	6-4	234	29	5	Eastern Kentucky	Hartford, CT	FA-23
9	Greg Zuerlein	K	6-0	195	35	12	Missouri Western	Lincoln, NE	FA-23
10	Allen Lazard	WR	6-5	227	27	5	lowa State	Des Moines, IA	FA-23
11	Jermaine Johnson	LB	6-5	254	24	2	Florida State	Eden Prairie, MN	D1c-22 UdFA-23
16	Jason Brownlee	WR	6-3	202	24	R	Southern Mississippi	West Point, MS	D1b-22
17 18	Garrett Wilson Randall Cobb	WR WR	6-0 5-10	183 192	23 33	2 13	Ohio State Kentucky	Austin, TX Maryville, TN	FA-23
19	Irvin Charles	WR	6-4	219	26	13	Indiana (PA)	Sicklerville, NJ	UdFA-22
20	Breece Hall	RB	5-11	217	22	2	lowa State	Wichita, KS	D2-22
21	Ashtyn Davis	S	6-1	202	27	4	California	Santa Cruz, CA	D3a-20
22	Tony Adams	S	5-11	202	24	2	Illinois	Belleville, IL	UdFA-22
25	Israel Abanikanda	RB	5-10	216	21	Ŕ	Pittsburgh	East Flatbush, NY	D5-23
26	Brandin Echols	CB	5-10	179	26	3	Kentucky	Southaven, MS	D6b-21
29	Jarrick Bernard-Converse		6-1	205	23	R	LSÚ	Shreveport, LA	D6b-23
30	Michael Carter II	СВ	5-10	184	24	3	Duke	Douglasville, GA	D5b-21
32	Michael Carter	RB	5-8	201	24	3	North Carolina	Navarre, FL	D4-21
33	Dalvin Cook	RB	5-10	210	28	7	Florida State	Opa-locka, FL	FA-23
37	Bryce Hall	СВ	6-1	202	25	4	Virginia	Harrisburg, PA	D5-20
42	Thomas Hennessy	LS	6-2	246	29	7	Duke	Bardonia, NY	T-17 (IND)
44	Jamien Sherwood	LB	6-2	216	23	3	Auburn	Jensen Beach, FL	D5a-21
47	Bryce Huff	LB	6-3	255	25	4	Memphis	Mobile, AL	UdFA-20
48	Nick Bawden	FB	6-2	245	27	6	San Diego State	Las Gatos, CA	FA-21
52	Samuel Eguavoen	LB	6-1	236	30	5	Texas Tech	Garland, TX	FA-23
53	Zaire Barnes	LB T	6-1	227	24	R	Western Michigan	Mundelein, IL	D6-23
54 55	Billy Turner Chazz Surratt	LB	6-5 6-2	310 233	32 26	10 2	North Dakota State North Carolina	Shoreview, MN	FA-23 FA-22
56	Quincy Williams	LB	5-11	233	20	2 5	Murray State	Denver, NC Birmingham, AL	FA-22 FA-23
57	C.J. Mosley	LB	6-2	230	31	9	Alabama	Mobile, AL	UFA-19 (BLT)
58	Carl Lawson	DL	6-2	265	28	7	Auburn	Alpharetta, GA	UFA-21 (CIN)
60	Connor McGovern	C	6-4	306	30	8	Missouri	Fargo, ND	UFA-20 (DEN)
61	Max Mitchell	ÕL	6-6	307	24	2	Louisiana	Monroe, LA	D4a-22
66	Joe Tippmann	0L	6-6	313	22	R	Wisconsin	Fort Wayne, IN	D2-23
67	Carter Warren	Т	6-5	311	24	R	Pittsburgh	Paterson, NJ	D4-23
70	Quinton Jefferson	DL	6-4	291	32	8	Maryland	Churchill, Pennsylvania	FA-23
71	Wes Schweitzer	OL	6-4	300	30	8	San Jose State	Scottsdale, AZ	FA-23
72	Micheal Clemons	DL	6-5	263	26	2	Texas A&M	Garland, TX	D4b-22
77	Mekhi Becton	Т	6-7	363	24	4	Louisville	Highland Springs, VA	D1-20
78	Laken Tomlinson	G	6-3	323	31	9	Duke	Chicago, IL	UFA-22 (SF)
82	Xavier Gipson	WR	5-9	189	22	R	Stephen F. Austin	Dallas, TX	UdFA-23
	Tyler Conklin	TE	6-3	248	28	6	Central Michigan	Chesterfield, MI	UFA-22 (MIN)
87	C.J. Uzomah	TE	6-6	260	30	9	Auburn	Suwanee, GA	UFA-22 (CIN)
89	Jeremy Ruckert	TE	6-5	250	23	2	Ohio State	Lindenhurst, NY	D3-22
91	John Franklin-Myers	DL	6-4	288	27	6	Stephen F. Austin	Greenville, TX	W-19 (LAR)
94 95	Solomon Thomas Quinnen Williams	DL DL	6-3 6-3	295 303	28 25	7 5	Stanford Alabama	Coppell, TX Birmingham Al	FA-23 D1-19
95 96	Al Woods	DL	6-3 6-3	303	25 36	13	LSU	Birmingham, AL Jennings, LA	FA-23
70 99	Will McDonald IV	EDGE	6-4	236	24	R	lowa State	Waukesha, WI	D1-23
//		LDUL	0-4	200	24	11		waukesha, Wi	D1-23

#### **ROSTER - 53**

PR/	ACTICE SQUAD								
14	Trevor Siemian	QB	6-3	220	31	7	Northwestern	Danbury, CT	FA-23
27	Tae Hayes	СВ	5-9	188	26	3	Appalachian State	Decatur, AL	FA-23
31	Craig James	СВ	5-10	195	27	3	Southern Illinois	Springfield, IL	FA-22
35	Xazavian Valladay	RB	6-0	198	25	R	Arizona State	Matteson, IL	FA-23
38	Trey Dean	S	6-3	200	23	R	Florida	Tampa, FL	UdFA-23
39	Kalon Barnes	СВ	6-0	186	24	1	Baylor	Silsbee, TX	FA-23
41	Marcelino McCrary-Ball	LB	6-0	214	24	R	Indiana	Roswell, GA	FA-23
50	Elerson Smith	DL	6-6	252	25	2	Northern Iowa	Minneapolis, MN	FA-23
51	Marquiss Spencer	DL	6-4	300	26	1	Mississippi State	Greenwood, MS	FA-22
64	Jason Poe	OL	6-2	295	25	R	Mercer	Fitzgerald, GA	FA-23
65	Xavier Newman	OL	6-2	297	24	1	Baylor	DeSoto, TX	FA-23
68	Dennis Kelly	OL	6-8	321	33	7	Purdue	Chicago Heights, IL	FA-23
79	Tanzel Smart	DL	6-1	295	28	4	Tulane	Baton Rouge, LA	FA-20
81	Zack Kuntz	TE	6-8	251	24	R	Old Dominion	Camp Hill, PA	D7-23
85	Lance McCutcheon	WR	6-3	202	24	1	Montana State	Bozeman, MT	FA-23
86	Malik Taylor	WR	6-1	220	27	2	Ferris State	Flint, MI	FA-22

# 2023 NEW YORK JETS GAME INFORMATION